

1

MEDIA GUIDE

2017



OCTOBER / NOVEMBER						
SUN	MON	TUE	WED	THU	FRI	SAT
15	16	17	18	19 TNT NYK 7:00	20	21 FSO UTA 8:00
22 FSO MIN 6:00	23	24	25 FS0 IND 7:00	26	27 FSO MIN 7:00	28 FSO CHI 7:00
29	30	31 FSO MIL 7:00	1	2	3 FSO BOS 8:30	4
FS0 POR 8:00	6	7 FSO SAC 9:00	8	• FSO DEN 9:30	10 FSO LAC 8:00	11
12 FSO DAL 6:00	13	14	15 FSO CHI 7:00	16	17 FSO SAS 7:00	18
19	20 FSO NOP 7:00	21	22 FSO GSW 7:00	23	24 FSO DET 7:00	25 FSO DAL 7:30
26	27	28	29 FSO	30		

			6:00			
		∕_JA	NUA	RA 🖉	X	XX
SUN	MON	TUE	WED	THU	FRI	SAT
		2	3 FSO	4 FSO	5	
			LAL 9:30	LAC 9:30		1 8
7 FSO	8	9 FSO	10 FSO	11	12	13 FSO
PHX 7:00		POR 7:00	MIN 7:00			CHA 4:00
14	15 ^{FSO}	16	17 ^{FSO}	18	19	20 ABC
	SAC 7:00		LAL 7:00			CLE 2:30
21	22	23 FSO	24	25 TNT	26	27 FSO
		BKN 7:00		WAS 7:00		DET 4:00
28 FSO PHI 5:00	29	30 FSO WAS 6:00				00

MARCH TUE WED THU SAT SUN MON FRI FSO FSO PHX POR 8:00 9:00 PHX 7:00 SAS HOU 12 FSO SAC 7:00 FSO ATL LAC 6:30 7:0 FSO FSO 23 BOS MIA 7:00 7:0 25 TNT 30 SAS DEN 7:00 7:00 POR 6:00



FFRRIIARY

			DILOA				
SUN	MON	TUE	WED	THU	FRI	SAT	
				FSO	2 FSO	3	2
				DEN	NOP		
				9:30	8:00		
4 ^{ABC}	5	6 TNT		8 FSO	9		
LAL		GSW		LAL			
1:00		9:30		9:30			
11 FSO	12	13 FSO	14 FSO	15	16		
MEM		CLE	MEM				
6:00		7:00	7:00				
18	19	20	21	22 FSO	23	24 ABC	
ALL STAR 2018				SAC		GSW	
TH MELT				9:00		7:30	
25	26 FSO	27	28 FSO	0. A		74.0	
	ORL		DAL				
	7:00		7:30	10.00			



2017-18 Oklahoma City Thunder Media Guide The 2017-18 Oklahoma City Thunder media guide was written and edited by Matt Tumbleson, John Read, Laila Wani and Shelby Willingham. Special statistical assistance was provided by Elias Sports Bureau. All photos were provided by NBA Entertainment unless otherwise noted. This publication was printed at Southwestern Stationery and Bank Supply, Inc., Oklahoma City, OK. Special thanks to Daren Shepherd for his work on the production, design and layout of the media guide.

The information contained in this publication was compiled by the Oklahoma City Thunder and is provided as a courtesy to fans and the press and may be used only for The motionadit contained in this publication was complete by the Obtaining City in induce and is pipotened as a country to tails and the pipotened as a country to tail and the pipotened as the pipotened of the obtained in the pipotened of the tail and the pipotened as the pipotened of the tail and the pipotened of the pipotened

	30.3	
TION	4	ALL-TIN Year-By
HIP GROUP		All-Time Opening
		All-Time
		High-Lov All-Time Overtime
		Team Re
		Opponer
		Individua
		Opponer

Photo Roster	
Roster	
Alex Abrines	
Steven Adams	
Carmelo Anthony	
Nick Collison	
Raymond Felton	
Terrance Ferguson	
Paul George	
Jerami Grant	
Josh Huestis	
Dakari Johnson	
Patrick Patterson	
Andre Roberson	
Kyle Singler	
Russell Westbrook	
PJ Dozier	
Daniel Hamilton	
How the Thunder was built	57

BASKETBALL OPERATIONS

GENERAL INFORMA

General Information THUNDER OWNERSH

Clayton I. Bennett Board of Directors.....

PLAYERS

Sam Presti	
Billy Donovan	
Adrian Griffin, Maurice Cheeks	
Mark Bryant, Darko Rajakovic, Vin Bhavnani	
Royal Ivey, Billy Schmidt	
Troy Weaver, Rob Hennigan, Will Dawkins	
Paul Rivers, Dr. Donnie Strack	
Joe Sharpe, Marc St. Yves, Matt Tumbleson	
Basketball Operations Staff	
Oklahoma City Blue	
NBA G-Leage Directory	

GENERAL INFORMATION

NBA Cares	7
Thunder in the Community	7
Uniforms and Official Marks	
Rumble the Bison	7
Chesapeake Energy Arena	7
Chesapeake Energy Arena Ticket Map	7

THUNDER STAFF

Danny Barth, Brian Byrnes	
Christine Berney, Tony Driscoll	
Scott Loft, Dan Mahoney	
Katy Semtner	
Thunder Staff	
Staff Directory	

REGULAR SEASON REVIEW

Regular Season Statistics	
Miscellaneous Statistics	
Game-By-Game Results	
Game-By-Game Statistics	
Team Highs and Lows	
Individual Highs	
Individual and Team Highs	
Game Leaders/Back-To-Back Sets	
Injuries/Starting Lineups	
Transactions	

NBA REVIEW

Standings	
League Leaders	
Offense/Defense Statistics	
Award Winners	
NBA Playoffs	
Playoff Structure/Attendance	
All-NBA G League Teams	

ME RECORDS

Year-By-Year Record	
All-Time Coaching Records	
Opening Night	
All-Time Opening-Night Starting Lineups	
High-Low Scoring Games/Win-Loss Streaks	
All-Time Winning-Losing Streaks/Win-Loss Margins	
Overtime Results	
Feam Records	
Opponent Team Records	
ndividual Records	
Opponent Individual Records	
All-Time Career Leaders	
Oklahoma City Team Records	
Oklahoma City Opponent Team Records	
Oklahoma City Individual Records	
Oklahoma City Opponent Individual Records	
Greatest Individual Performances	
Opponent Greatest Individual Performances	
All-Time + Points Performances	
All-Time + Rebounds Performances	
All-Time - Club	
Award Winners	
eague Leaders/All-Stars	
Year-By-Year Statistical Leaders	
Year-By-Year Statistics	
All-Time High Performances	

ALL-TIME PLAYOFF RECORDS

Oklahoma City Era Team Playoff Records	
Oklahoma City Era Individual Playoff Records	
All-Time Thunder Postseason Records	
All-Time Opponent Postseason Records	
All-Time Individual Postseason Records	
All-Time Individual Postseason Records	
All-Time Individual Opponent Postseason Records	
All-Time Postseason Leaders	
In The Playoffs, The Last Time	

THUNDER OPPONENTS

THUNDER OPPONENTS	
Atlanta Hawks	
Boston Celtics	
Brooklyn Nets	
Charlotte Hornets	
Chicago Bulls	
Cleveland Cavaliers	
Dallas Mavericks	
Denver Nuggets	
Detroit Pistons	
Golden State Warriors	
Houston Rockets	
Indiana Pacers	
Los Angeles Clippers	
Los Angeles Lakers	
Memphis Grizzlies	
Miami Heat	
Milwaukee Bucks	
Minnesota Timberwolves	
New Orleans Pelicans	
New York Knicks	
Orlando Magic	
Philadelphia 76ers	
Phoenix Suns	
Portland Trail Blazers	
Sacramento Kings	
San Antonio Spurs	
Toronto Raptors	
Utah Jazz	
Washington Wizards	
A	

MEDIA INFORMATION

Brian Davis, Michael Cage, Lesley McCaslin, Nick Gallo	194
Matt Pinto, Eleno Ornelas	195
Basketball Communications	196
Media Information	197
Media Regularly Covering the Thunder	198
INTEGRIS Thunder Delevlopment Center	198

TABLE OF CONTENTS



GENERAL INFORMATION

Corporate Office Address

INTEGRIS Thunder Developement Center

Home Court Team Colors Television Radio TV Play-by-Play Announcer TV Color Analyst Sideline Reporters Radio Play-by-Play Announcer Website 208 Thunder Drive Oklahoma City, OK 73102 405-208-4800 9600 N. Oklahoma Ave. Oklahoma City, OK 73114 405-208-4800 Chesapeake Energy Arena (18,203) Thunder Blue, Sunset, Yellow and Dark Blue Fox Sports Oklahoma WWLS, 640 AM, 98.1 FM Brian Davis Michael Cage Lesley McCaslin, Nick Gallo Matt Pinto okcthunder.com

Oklahoma City Thunder

2017-18 NATIONAL BASKETBALL ASSOCIATION KEY DATE

October 16	Rosters set for NBA Opening Day
October 17	Start of the 2017-18 NBA Regular Season (NBA Tip-Off 2017)
January 5	
January 10	All contracts are guaranteed for the remainder of the season
January 15	Last day to sign NBA Two-Way contracts
February 8	NBA Trade Deadline (3 p.m. ET)
February 16-18	NBA All-Star 2018 (Los Angeles, CA)
March 1	Playoff Eligibility Waiver Deadline
April 11	Regular Season ends
April 13	Rosters set for NBA Playoffs 2018, 3 p.m. ET
April 14	NBA Playoffs 2018 begin
April 22	NBA Early Entry Eligibility Deadline (11:59 p.m. ET)
April 30/May 1	
May 15-16	Conference Finals begin (possible move up to May 13-14)
May 31	NBA Finals 2017 begin
June 11	NBA Draft Early Entry Entrant Withdrawal Deadline (5 p.m. ET)
June 17	The Finals 2018 latest possible date
June 21	NBA Draft 2018

NBA ALIGNMENT

WESTERN CONFERENCE

NORTHWEST DIVISION Denver Nuggets Minnesota Timberwolves Oklahoma City Thunder Portland Trail Blazers Utah Jazz

EASTERN CONFERENCE

CENTRAL DIVISION Chicago Bulls Cleveland Cavaliers Detroit Pistons Indiana Pacers Milwaukee Bucks PACIFIC DIVISION Golden State Warriors Los Angeles Clippers Los Angeles Lakers Phoenix Suns Sacramento Kings

SOUTHEAST DIVISION


Atlanta Hawks Charlotte Hornets Miami Heat Orlando Magic Washington Wizards SOUTHWEST DIVISION Dallas Mavericks Houston Rockets Memphis Grizzlies New Orleans Pelicans San Antonio Spurs

ATLANTIC DIVISION Boston Celtics New Jersey Nets New York Knicks Philadelphia 76ers Toronto Raptors

THUNDER OWNERSHIP GROUP

THE PROFESSIONAL BASKETBALL CLUB, LLC

PROFESSIONAL BASKETBALL CLUB, LLC



CLAYTON I. BENNETT Chairman, Oklahoman City Thunder Chairman, Dorchester Capital



BOARD OF DIRECTORS



GEORGE B. KAISER President, GBK Corporation Chairman, BOK Financial



G. JEFFREY RECORDS, JR. Chairman and CEO, MidFirst Bank



WILLIAM M. CAMERON Chairman and CEO, American Fidelity Assurance Company



ROBERT E. HOWARD II Chairman, Howard Investments



JAY SCARAMUCCI President, Balon Corporation



EVERETT R. DOBSON Managing Partner, Dobson Partnerships



PLAYERS




PHOTO ROSTER

STEVEN ADAMS

RAYMOND FELTON

















ANDRE

ROBERSON







JOSH

HUESTIS

CARMELO

TERRANCE FERGUSON





JOHNSON



RUSSELL Westbrook





PAUL George



ROSTER

NO	PLAYER	POS	HT	WT	BIRTHDATE	FROM	YEARS PRO		
8	Alex Abrines	G	6-6	190	08/01/1993	FC Barcelona/Spain	2		
12	Steven Adams	С	7-0	255	07/20/1993	Pittsburgh/New Zealand	5		
7	Carmelo Anthony	F	6-8	240	05/29/1984	Syracuse/USA	15		
4	Nick Collison	E.	6-10	255	10/26/1980	Kansas/USA	14		
35	5 PJ Dozier**		6-6	205	10/25/1996	South Carolina/USA	R		
2	2 Raymond Felton		6-1	205	06/26/1984	North Carolina/USA	13		
23	3 Terrance Ferguson		6-7	184	05/17/1998	Adelaide 36ers/USA	R		
13	B Paul George		George F 6-9 220 05/02/1990 Fresno State/L		Fresno State/USA	8			
9	Jerami Grant	F	6-9	220	03/12/1994	Syracuse/USA	4		
25	Daniel Hamilton**	G	6-7	195	08/08/1995	Connecticut/USA	R		
34	Josh Huestis	F	6-7	230	12/19/1991	Stanford/USA	3		
44	Dakari Johnson	С	7-0	255	09/22/1995	Kentucky/USA	R		
54	Patrick Patterson	F	6-9	230	03/14/1989	Kentucky/USA	8		
21	Andre Roberson	G/F	6-7	210	12/04/1991	Colorado/USA	5		
15	Kyle Singler	E P	6-8	228	05/04/1988	Duke/USA	6		
0	Russell Westbrook	G	6-3	200	11/12/1988	UCLA/USA	10		

**Signed to a two-way contract

HEAD COACH

Billy Donovan (Providence)

ASSISTANT COACHES

Adrian Griffin (Seton Hall) Maurice Cheeks (West Texas State) Mark Bryant (Seton Hall) Darko Rajakovic (BK University, Serbia) Vin Bhavnani (USC) **Royal Ivey (Texas)**

DIRECTOR OF QUALITY CONTROL

Billy Schmidt (Wake Forest)

VICE PRESIDENT OF HUMAN & PLAYER PERFORMANCE Dr. Donnie Strack (Indianapolis)

> SENIOR ATHLETIC TRAINER Joe Sharpe (Old Dominion)

SENIOR ATHLETIC PERFORMANCE COACH Andrew Paul (Missouri State)



ALEX ABRINES

POSITION: Guard HEIGHT: 6-6 WEIGHT: 190

BIRTHDATE 8/1/93

BIRTHPLACE Palma, Majorca, Spain

HOW ACQUIRED

Signed by Oklahoma City on 7/23/16. Originally drafted by Oklahoma City as the 32nd overall pick of the 2013 NBA Draft.

CURRENT NBA SEASON 2nd NBA Season



2016-17 AVERAGES

Appeared in 68 games (six starts), averaging 6.0 points and 1.3 rebounds in 15.5 minutes per game.

2016-17 NOTES

Connected on a Thunder rookie record 94 three-pointers (94-of-247, 38.1 percent 3FG). The 38.1 percent from beyond the arc ranked sixth amongst rookies. Led team in scoring once. Scored a career-high with 19 points vs. LA Lakers (2/24) on a career-best 7-of-13 shooting. Was a member of Team World during the Rising Stars Challenage at All-Star 2017 in New Orleans. Scored 10-plus points 17 times. Connected on 3 or more three-pointers 13 times. Nine DNP – Coach's Decision. Two DNP – Inactive (back spasms). Three DNP – Inactive (left knee sprain).

PLAYOFFS

Appeared in five games and averaged 4.8 points and 1.8 rebounds in 16.0 minutes per game. **2017:** Scored the first points of his playoff career on 4/21 vs. Houston.

INTERNATIONAL CAREER

Appeared in 230 games and averaged 7.2 points and 1.6 rebounds in 16.9 minutes. Began playing basketball professionally in his native Spain with Unicaja Malaga during the 2011-12 season. The following year, signed with FC Barcelona and played four seasons there. Named EuroLeague's Rising Star concluding the 2015-16 season. In the same year, received All-Spanish Liga Endesa Honorable Mention honors. As a member of the Spanish National Team, won a gold medal at the 2011 FIBA Europe Under-18 Championship, a bronze medal at the 2012 FIBA Europe Under-20 Championship, and a bronze medal at the 2016 Olympic Games in Rio de Janeiro, Brazil. 2015-16: Appeared in 52 games with FC Barcelona and averaged 9.6 points, 2.2 rebounds. 1.1 assists and 0.7 steals in 19.6 minutes. Made the Spanish National Team. Liga Endesa Finalist and Supercup Winner. 2014-15: Appeared in 50 games with FC Barcelona and averaged 8.5 points, 1.7 rebounds. 1.2 assists and 0.7 steals in 18.7 minutes. Made the Spanish National Team. Spanish Cup Finalist. Liga Endesa Champion. Played in six games during the World Cup in Spain. 2013-14: Appeared in 59 games with FC Barcelona and averaged 7.5 points, 1.5 rebounds and 0.8 assists in 18.1 minutes. Made the Spanish National Under-20 team for the second year and led team to the Euroleague Final Four and Spanish ACB Finals. 2012-13: Appeared in 45 games with FC Barcelona and averaged 4.0 points and 1.0 rebounds in 11.0 minutes. Made the Spanish National Under-20 Team and appeared in six European Championship Under-20 games in Slovenia. 2011-12: Appeared in 24 games with Unicaja Malaga and averaged 4.2 points and 1.5 assists in 15.2 minutes. Made the Spanish National Under-18 Team and led that team to the Spanish Under-18 Championship Semifinals and European Under-18 Championship Finals. Appeared at the FIBA Eurobasket Under-18 All-Star game in Lithuania.

REGULAR SE	ASON Caree	r Highs
Minutes	35 2/26/17	OKC vs New Orleans
Field Goals	72/24/17	OKC vs Los Angeles Lakers
Field Goal Attempts	132/24/17	OKC vs Los Angeles Lakers
Three-Point Field Goals	52/24/170	KC vs Los Angeles Lakers (2 Times)
Three-Point Attempts	11 2/24/170	KC vs Los Angeles Lakers (2 Times)
		OKC at Sacramento (3 Times)
		OKC at Sacramento (3 Times)
		OKC vs Denver
Defensive Rebounds	34/12/17	OKC vs Denver (5 Times)
		OKC vs Denver
Assists		OKC vs Brooklyn (3 Times)
		OKC at Houston
		OKC at Sacramento (6 Times)
		OKC vs Minnesota (9 Times)
		OKC vs Los Angeles Lakers



					3-Pt. FG				R	eboun	ds						A	verage	es
SEASON/TEAM	G-GS	MIN	FGM-FGA	PCT	FGM-FGA	PCT	FTM-FTA	PCT	OFF	DEF	TOT	AST	STL	то	BLK	PTS	RPG	APG	PP
16-17 OKC	68-6	1055	134-341	.393	94-247	.381	44-49	.898	18	68	86	40	37	33	8	406	1.3	0.6	6.
TOTALS	68-6	1055	134-341	.393	94-247	.381	44-49	.898	18	68	86	40	37	33	8	406	1.3	0.6	6
NBA PLA	YOFF	STA	TISTICS																
NDATEA																			
NBATEA					3-Pt. FG				R	eboun	ds						A	verage	s
	G-GS	MIN	FGM-FGA	РСТ	3-Pt. FG FGM-FGA	РСТ	FTM-FTA	РСТ	R OFF	eboun DEF	ds TOT	AST	STL	то	BLK	PTS	A RPG	verage APG	es PP
SEASON/TEAM 16-17 OKC		MIN 80	FGM-FGA 8-23	PCT .348		PCT .294	FTM-FTA 3-4	PCT .750				AST 4	STL 0	то 0	BLK 0	PTS 24			



BIRTHDATE 7/20/93

BIRTHPLACE Rotorua, New Zealand

COLLEGE Pittsburgh

HOW ACQUIRED

Selected by the Oklahoma City Thunder in the first round (No. 12 overall) of the 2013 NBA Draft.

CURRENT NBA SEASON 5th NBA season



CAREER AVERAGES

Appeared in 311 games (247 starts) and averaged 7.5 points, 6.4 rebounds and 1.0 blocks in 23.7 minutes.

2016-17 AVERAGES

Appeared in 80 games (all starts), averaging 11.3 points, 7.7 rebounds, 1.1 assists and 1.11 steals in 29.9 minutes per game.

2016-17 NOTES

Recorded new career highs in points (905), rebounds (613), assists (86), steals (89) and minutes (2389). Shot 57.1 percent from the field (374-of-655), which ranked seventh best in the NBA. Grabbed a career high 10 offensive rebounds vs. Memphis (2/3), setting a new Thunder single-game record. Established a new career high with 24 points alongside 10 rebounds vs. Houston (12/9). Scored 20 or more points seven times. Scored in double figures 48 times, including a streak of six straight games from 12/5-12/17, tied for the longest streak in his career. Recorded 10-plus rebounds 26 times. Registered 16 double-doubles, a single-season career high. One DNP – Concussion. One NWT – Concussion.

NBA CAREER

2015-16: Appeared in 80 games (80 starts) and averaged 7.9 points, 6.7 rebounds and 1.11 blocks in 25.2 minutes. Blocked a career high 89 shots. Scored a then career high with 17 points at San Antonio (4/12). Scored 12 points and 11 rebounds at Philadelphia (3/18). Recorded his first double-double of the season with 11 points and 12 rebounds vs. Portland (12/16). 25 games of double-digit scoring. 12 games of double-digit rebounds. Nine games with three-plus blocked shots. Six double-doubles. Led team in scoring once and rebounds 11 times. Two games DNP - Right Elbow Strain. 2014-15: Selected to participate in the BBVA Compass Rising Stars Challenge at All-Star Weekend for the second consecutive season. Set a career high for blocked shots with six blocks vs. Houston on 11/16. Blocked multiple shots in three consecutive games from 11/14 to 11/18, a career-best multi-block streak. Secured a then-career high 15 rebounds alongside 16 points in a win at San Antonio (12/25). Pulled down a career-best 20 rebounds at Washington (1/21). Career-best streak

of four consecutive double-doubles from 3/18 to 3/25. Ten double-doubles. Grabbed 10-plus rebounds in 24 games. Scored in double figures 22 times. Missed one game due to a migraine. Missed 11 games due to right hand, fourth metacarpal fracture. 2013-14: Appeared in 81 games (20 starts) and averaged 3.3 points, 4.1 rebounds (9th among NBA rookies) and 0.70 blocks (9th among NBA Rookies) in 14.8 minutes. Named to the NBA All-Rookie Second Team. Oklahoma City went 11-9 during his 20 starts. On 1/29, named to the BBVA Compass Rising Stars Challenge as part of All-Star Weekend. Registered a blocked shot in 37 games. Recorded first career double-double with 17 points and 10 rebounds at Detroit (11/8). Made first career start at LA Clippers (11/13). Scored in double figures three times. Set a career high with four blocks vs. Memphis (2/3). Set a career high with six steals at Dallas (3/24). One DNP-Coach's Decision.

PLAYOFFS

Appeared in 41 games (23 starts) and averaged 7.1 points, 6.8 rebounds and 1.1 blocks in 25.4 minutes. **2017:** In 5 games (5 starts), averaged 8.0 points, 6.8 rebounds, 1.8 blocks, 1.4 assists and 1.2 steals in 31.4 minutes. Scored a career high 18 points in Game 4 of the opening round vs. Houston (4/23). **2016:** In 18 games (18 starts), averaging 10.1 points, 9.5 rebounds and 0.9 blocks in 30.7 minutes. Recorded nine consecutive games of double-digit rebounds, from Game 5 of the opening round vs. Dallas (4/25) to Game 2 of the Western Conference

REGULAR SE	ASON Career	Highs
Minutes	44 02/03/17	OKC vs. Memphis
Field Goals	11 01/09/17	OKC at Chicago
Field Goal Attempts	16 10/26/16	OKC at Phoenix
Three-Point Field Goals	\$	
Three-Point Attempts	1 12/13/16	OKC at Portland (3 Times)
Free Throws	8 12/09/16	OKC vs. Houston (Twice)
Free Throw Attempts	12 12/25/14	OKC at San Antonio
Offensive Rebounds	10 02/03/17	OKC vs. Memphis
Defensive Rebounds	16 01/21/15	OKC at Washington
Rebounds	20 01/21/15	OKC at Washington
Assists	4 02/24/17	OKC vs. LA Lakers (3 Times)
		OKC vs. Denver
Turnovers	6 10/28/16	OKC vs. Phoenix
Blocked Shots	6 11/16/14	OKC vs. Houston
Points	24 12/09/16	OKC vs. Houston

Finals (5/18). Scored a then postseason career-best 16 points with 12 rebounds and two blocks in Game 1 of the Western Conference Finals (5/16). Notched 16 points (6-of-8 shooting) with 11 boards and two blocks vs. San Antonio on 5/8. Pulled down a playoff career high 17 rebounds while scoring 12 points in a win at San Antonio on 5/2. Scored 15 points with 10 boards vs. Dallas on 4/25. Six double-doubles. **2014:** Appeared in 18 games and averaged 3.9 points, 4.1 rebounds and 1.3 blocks in 18.4 minutes. Recorded 10 points (5 of 7 shooting) and 11 rebounds in a career-best 40 minutes during a series-clinching win at the Los Angeles Clippers in Game 6 of the Western Conference Semifinals.

COLLEGE

2012-13 (Freshman): Named to the Big East All-Rookie Team as well as Big East Preseason Rookie of the Year. Started in all 32 of his career games played. Ranked first all-time at Pitt in field goal percentage (.571), second in blocked shots (63), and sixth in rebounds for freshman seasons (192). Ranked first on team in rebounds (6.3 rpg) and blocks (2.0 bpg). Ranked fifth on team in scoring with 7.2 points per game. Scored in double figures on six occasions. Scored a career high 16 points along with 10 rebounds against Bethune Cookman. Grabbed a season-high 14 rebounds along with eight points against Duquesne. Scored 13 points along with 11 rebounds in an NCAA Tournament game against Wichita State. Blocked a career high five shots against South Florida.

PERSONAL

First lottery pick and first-round pick to come out of New Zealand in NBA Draft history. One of eighteen siblings, six of whom played basketball for New Zealand. All of his brothers stand around 6-10 to 6-11 and his sisters 6-5 to 6-6. His half-sister, Valerie, is a 2008 and 2016 Olympic champion and four-time world champion in the shot put.

					3-Pt. FG				R	eboun	ıds						A	verage	s
SEASON/TEAM	G-GS	MIN	FGM-FGA	PCT	FGM-FGA	PCT	FTM-FTA	PCT	OFF	DEF	тот	AST	STL	то	BLK	PTS	RPG	APĞ	PP
13-14 OKC	81-20	1197	93-185	.503	0-0		79-136	.581	142	190	332	43	40	71	57	265	4.1	0.5	3.
14-15 OKC	70-67	1771	217-399	.544	0-2	.000	103-205	.502	199	324	523	66	38	99	86	537	7.5	0.9	7
15-16 OKC	80-80	2014	261-426	.613	0-0		114-196	.582	219	314	533	61	42	84	89	636	6.7	0.8	7
16-17 OKC	80-80	2389	374-655	.571	0-1	.000	157-257	.611	281	332	613	86	89	146	78	905	7.7	1.1	11
TOTALS :	311-247	7371	945-1665	.568	0-3	.000	453-794	.571	841	1160	2001	257	209	400	310	2343	6.4	0.8	7
							400 104		•		2001	101	200		510	2010	0.4		
NBA PLA							400 104					207	100		510	2010		verage	
NBA PLA					3-Pt. FG FGM-FGA	РСТ	FTM-FTA	РСТ		teboun		AST	STL	то	BLK	PTS		verage	
NBA PLA	YOFF	STA	TISTICS		3-Pt. FG				R	eboun	Ids						A		es PF
NBA PLA SEASON/TEAM 13-14 OKC	YOFF G-GS	STA	TISTICS	РСТ	3-Pt. FG FGM-FGA	РСТ	FTM-FTA	РСТ	R	eboun DEF	ids TOT			то	BLK	PTS	ARPG	APĞ	PF 3
	YOFF G-GS 18-0	STA MIN 331	FGM-FGA 31-45	PCT .689	3-Pt. FG FGM-FGA 0-0	PCT .000	FTM-FTA 8-23	PCT .348	R OFF 22	boun DEF 52	ids TOT 74	AST 4	STL 1	TO 10	BLK 24	PTS 70	A RPG 4.1	APĞ 0.2	PF





CARMELO ANTHONY

POSITION: Forward HEIGHT: 6-8 WEIGHT: 240

BIRTHDATE 5/29/84

BIRTHPLACE Brooklyn, N.Y.

COLLEGE Syracuse

HOW ACQUIRED Traded for Enes Kanter, Doug McDermott and a second round draft pick on 9/25/17

CURRENT NBA SEASON 15th NBA season



CAREER AVERAGES

Appeared in 976 games (all starts) and averaged 24.8 points, 6.6 rebounds, 3.1 assists and 1.1 steals in 36.2 minutes per game.

2016-17 SEASON AVERAGES

Appeared in 74 games (all starts) and averaged 22.4 points, 5.9 rebounds and 2.9 assists in 34.3 minutes per game.

2016-17 NOTES

Led the Knicks in scoring 43 times, assists 13 times and rebounding 10 times. Scored a season-high 45 points on 1/29 at Atlanta, his 36th career 40+ point game, the most ever for a Knick versus the Hawks. Dished 10 assists on 1/7 at Milwaukeewaukee. Grabbed a season-high 14 rebounds on 11/25 vs. Charlotte. Carmelo Anthony is 25th all-time in scoring in the NBA at 24,156. Anthony is the 25th player in NBA history to eclipse the 24,000-point mark for his career. Over the last two seasons, Anthony passed the likes of Hall-of-Famers Charles Barkley, Larry Bird, Clyde Drexler, Robert Parish and Gary Payton. Anthony is 212 points from passing Allen Iverson for 24th on the all-time scoring list. Anthony eclipsed 10,000 points in his New York Knicks career on Mar. 12 at Brooklyn during the first quarter. He is the seventh player alltime to total 10.000 points in their Knicks tenure. He is the third player in NBA history to score at least 10.000 points with two franchises (Denver & New York Knicks). The other two are Kareem Abdul-Jabbar (L.A. Lakers & Milwaukee) and Elvin Hayes (Houston & Washington). Surpassed the 1000 steal mark and 6000 rebound mark and is now one of six players in NBA history with at least 24,000 points, 6,000 rebounds, 2,500 assists, 1,000 steals and 1,000 3PM. The other five are Kobe Bryant, Vince Carter, LeBron James, Dirk Nowitzki, and Paul Pierce.

NBA CAREER

2015-16: Led Knicks in scoring (21.8), rebounding (7.7), assists (4.2) and mpg (35.1). Recorded careerhighs 299 total assists and 4.2 assists. Ranked 13th in the League in scoring (21.8), marking 12th time in 13 pro seasons in which he ranked among NBA Top 20 in points. Led Knicks in scoring 52 times, assists 33 times, rebounds 20 times. Had 46 20+ scoring games and eight 30+ games (season-high 37 points, twice). Recorded team-highs of 22 double-doubles and 15 20/10 games. On three occasions (12/9 at Utah, 3/8 at Denver, 3/16 at Golden State), was only New York Knicks starter in double-figure scoring. Recorded six 20+ point halves. Scored 21,000th career point on 11/2 vs. San Antonio: 22,000th career point on Feb. 20 at Minnesota, Hit 1,000th career 3PT FGM (86th all-time) on 3/16 at Washington, 2014-15: Played in a career-low 40 games (all starts) and averaged teamhigh 24.2 points. Fifth in NBA in scoring (24.2) at the time his season ended in mid-February, Recorded eight 30+ scoring games and one 40+ game (46 vs. Jazz. 11/14). Double-figure scoring in 39 of his 40 games. Scored 20.000th career point on 11/2 vs. Charlotte. 2013-14: Second in NBA in scoring (27.4). led league in minutes (38.7). Over 77 games (all starts), averaged 27.4 points (second in NBA) and career-high 81 rebounds over League-leading and career-high 38.7 mpg. Had five 40+ scoring games and one 50+ game (career-high and Knicks record 62 vs. Bobcats, 1/24). Scored Knicks single-game record 62 points in win over Bobcats, 1/24 Broke Bernard King's all-time Knicks record (60 on Dec. 25, 1984 vs. Nets), established new NBA scoring mark for Garden IV (topping Kobe Bryant's 61 for Lakers on Feb. 2, 2009) and recorded NBA's single-game scoring high for 2013-14 season, KIA Eastern Conference Plaver of the Month for January. Eastern Conference Player of the Week twice (weeks ending Jan. 12 and Mar. 9). Recorded 22 double-doubles and one 20+ rebound game. Led Knicks in scoring (outright or tied) in each of season's first 27 games, prior to ankle injury. According to Elias, it was longest such streak since Hall of Famer Nate Archibald led the Kansas City Kings in scoring in each of the first 44 games of the 1972-73 season. Shot career-high .848 from the line with three streaks of 20+ FTM. 2012-13: NBA scoring champion. Recorded third-best single-season scoring average in Knicks franchise history (28.7), topped only by King's League-leading 32.9 in 1984-85 and Hall of Famer Richie Guerin's 29.5 in 1961-62. Recorded 31 30+ scoring games and eight 40+ efforts. Scored 20+ points in a half 30 times. 20+ points in a quarter twice. Scored 40+ points in three straight games, 4/2-5, On Apr. 2, 2013, scored season-high 50 points in win over Miami: followed up with 40 at Atlanta. Apr. 3: and 41 vs. Bucks. Apr. 5. Scored 20+ points in franchise record 31 straight games, Nov. 16-Feb. 1, averaging 30.0 points (930); broke team mark of 29 straight by Hall of Famer Richie Guerin in 1961-62. 2011-12: In first full Knicks season, averaged 22.6 points (sixth in NBA). Had team-high 14 30+ scoring games, two 40+ efforts and eight double-doubles. Recorded his second career triple-double (first w/New York Knicks) on 4/17 vs. Celtics (35 pts. 12 rebs. 10 ast), Named KIA Eastern Conference Player of the Month for April (29.8 points); first Knick to be named POTM since Patrick Ewing (January 1995), 2010-11: Combined with Nuggets and Knicks, averaged 25.6 points (third in NBA) in 77 games (all starts). Recorded 24 30+ scoring games (17 with Nuggets, seven with Knicks). With Nuggets,

Minutes		New York at Milwauke
FGM		New York at Charlott
FGA		New York at Atlant
3FGM	91/27/13	New York vs. Atlant
3FGA		New York at Indian
FTM		Denver vs. Houston (3 Times
FTA		Denver at Atlant
OR		Denver vs. Houston
DR		Denver at Phoeni
TR		Denver at Phoeni
Assists		Denver at Oklahoma Cit
Steals		New York at Chicage
то		Denver vs. Chicage
Blocks		w York vs. Washington (3 Times
		New York vs. Charlott

					3-Pt. FG				F	Rebour	nds						A	verage	s
SEASON/TEAM	G-GS	MIN	FGM-FGA	PCT	FGM-FGA	PCT	FTM-FTA	PCT	OFF	DEF	тот	AST	STL	то	BLK	PTS	RPG	APĞ	PPG
03-04 DEN	82-82	2995	624-1465	.426	69-214	.322	408-525	.777	183	315	498	227	97	247	41	1725	6.1	2.8	21.0
04-05 DEN	75-75	26-8	530-1230	.431	42-158	.266	456-573	.796	141	285	426	194	68	224	30	1558	5.7	2.6	20.8
05-06 DEN	80-80	2941	756-1572	.481	37-152	.243	573-709	.808.	122	272	394	216	88	218		2122	4.9	2.7	26.5
06-07 DEN	65-65	2486	691-1453	.476	40-149	.268	459-568	.808.	143	248	391	249	77	234		1881	6	3.8	28.9
07-08 DEN	77-77	2806	728-1481	.492	58-164	.354	464-590	.786	178	393	571	259	98	253	39	1978	7.4	3.4	25.
08-09 DEN	66-66	2277	535-1207	.443	63-170	.371	371-468	.793	106	344	450	222	75	199		1504	6.8	3.4	22.
09-10 DEN	69-69	2634	688-1502	.458	59-187	.316	508-612	.830	152	302	454	222	88	209		1943	6.6	3.2	28.3
10-11 DEN/NYK	77-77	2751	684-1503	.455	95-251	.378	507-605	.838	118	445	563	221	68	206		1970	7.3	2.9	25.
11-12 NYK	55-55	1876	441-1025	.430	68-203	.335	295-367	.804	88	256	344	200	62	144		1245	6.3	3.6	22.
12-13 NYK	67-67	2482	669-1489	.449	157-414	.379	425-512	.830	134	326	460	171	52	175		1920	6.9	2.6	28.
13-14 NYK	77-77	2982	743-1643	.452	167-415	.402	459-541	.848	145	477	622	242	95	198	51	2112	8.1	3.1	27.
14-15 NYK	40-40	1428	358-806	.444	61-179	.341	189-237	.797	72	192	264	122	40	89	17	966	6.6	3.1	24.
15-16 NYK	72-72	2530	567-1307	.434	105-310	.331	334-403	.829	98	458	556	299	62	176		1573	7.7	4.2	21.
16-17 NYK	74-74	2538	602-1389	.433	151-421	.359	304-365	.833	62	376	438	213	60	153		1659	5.9	2.9	22.
TOTALS 9	976-976	35334	8616-19072	.452	1172-3387	.3467	444-15685	.813	1742	4689	6431	3057	1030	2725	4712	4156	6.6	3.1	24.
NBA PLA	YOF	= STA	TISTICS	;															
					3-Pt. FG				F	Rebour	nds						A	verage	s
SEASON/TEAM	G-GS	MIN	FGM-FGA	PCT	FGM-FGA	PCT	FTM-FTA	PCT	OFF	DEF	тот	AST	STL	то	BLK	PTS	RPG	APĞ	PPC
03-04 DEN	4-4	143	21-64	.328	2-11	.182	16-20	.800	7	26	33	11	5	17	0	60	8.3	2.8	15.0
04-05 DEN	5-5	180	35-83	.422	0-1	.000	26-32	.813	14	13	27	10	3	13	1	96	5.4	2.0	19.
05-06 DEN	5-5	193	33-99	.333	0-4	.000	39-52	.750	12	21	33	14	4	15	1	105	6.6	2.8	21.
06-07 DEN	5-5	210	47-98	.480	9-18	.500	31-39	.795	18	25	43	6	5	19	0	134	8.6	1.2	26.
07-08 DEN	4-4	146	32-88	.364	2-8	.250	24-29	.828	19	19	38	8	2	12	1	90	9.5	2.0	22.
08-09 DEN	16-16	612	146-322	.453	24-66	.364	119-144	.826	26	67	93	65	28	37	10	435	5.8	4.1	27.
09-10 DEN	6-6	254	64-138	.464	6-19	.316	50-57	.877	14	37	51	20	12	21	3	184	8.5	3.3	30.
10-11 DEN/NYK	4-4	156	33-88	.375	9-26	.346	29-34	.853	13	28	41	19	5	13	3	104	10.3	4.8	26.
	5-5	204	52-124	.419	4-18	.222	31-41	.756	13	28	41	11	6	14	1	139	8.2	2.2	27.
11-12 NYK																			
11-12 NYK 12-13 NYK TOTALS	12-12 66-66	481 2579	126-310 589-1414	.406 .417	17-57 73-228	.298 .320	77-87 442-535	.885 .826	11 147	68 332	79 479	19 183	13 83	31 192	2 22	346 1693	6.6 7.3	1.6 2.8	28. 25.

added two 40+ scoring games (including 50 pts on 2/7 vs. Rockets). With New York, averaged 26.3 points in 27 games (all starts). According to the Elias Sports Bureau, became third player in NBA history to score at least 25 points in each of his first four games with a team, joining Wilt Chamberlain of 1959-60 Warriors (10 straight games) and Dominique Wilkins of 1993-94 Clippers (four), Named NBA Eastern Conference Player of the Week twice, in back-to-back weeks in April, becoming first Knick ever to win POTW honors in successive weeks Hauled in career-high 22 rebounds at Phoenix, Nov. 15, 2010. 2009-10: Third in NBA with 28.2 points in 69 games (all starts). Had 31 30+ scoring games, seven 40+ games and one 50+ game. Scored team-high 27 points for West in NBA All-Star Game at Dallas, Feb. 14, Western Conference Player of the Month for October/November, 20+ points in each of first 20 games, a club record. 2008-09: Averaged 22.8 points (seventh in NBA) in 66 games (all starts) in injury-shortened season... Dished off career-high 11 assists at Oklahoma City, 2/4, Scored 10.000th career point at Oklahoma City. Feb. 4: thirdvoungest player in NBA history to reach mark (LeBron James, Kobe Brvant, 2007-08; Fourth in NBA in scoring (25.7). Joined Alex English as only players in Nuggets NBA history to average at least 25.0 points for three-consecutive seasons. Started NBA All-Star Game at New Orleans (18 pts). Missed five games in January (left ankle sprain), 2006-07: Scored a careerhigh 28.9 points and was second in NBA in scoring to Lakers' Kobe Bryant (31.6), Western Conference Player of the Month for April (28,5 points), Scored 20 points in first NBA All-Star Game appearance. Feb. 18 at Las Vegas. Tied Alex English's team record of six-consecutive 30+ games twice (Nov. 8-18 and Nov. 22-Dec. 2). Recorded first career triple-double on Feb. 5 vs. Suns (31 pts. 10 reb. 10 ast). 2005-06; All-NBA Third Team, Eighth in NBA with 26.5 points. Western Conference Player of the Month for March. Made five game-winning shots in the last five seconds (1/8 at Houston, 1/10 vs. Phoenix, 2/24 at Minnesota, 3/15 at Indiana, 4/6 vs. Lakers), 2004-05: Four games with double-digit rebounds. Season-high nine assists on 12/10 at Toronto, 68 games scoring in double figures. 44 games with 20+ points. Seven games with 30+ points. Four double-doubles. MVP of got Milwaukeek? Rookie Challenge at All-Star Weekend (31 pts). Missed six early-season games due to sprained ankles. 2003-04: All-Rookie First Team. Finished second in got Milwaukeek? Rookie of the Year voting to Cavs' LeBron James, Unanimous NBA All-Rookie First Team selection. Became first NBA rookie to lead a playoff team in scoring since Spurs' David Robinson in 1989-90. Led NBA rookies and was 12th overall in scoring (21.0). Set Nuggets rookie records for points (1.725). scoring average (21.0), FGM (624), FGA (1,465),

FTM (408), FTA (525) and minutes played (2,995). Named got Milwaukeek? Western Conference Rookie of the Month six consecutive months (November through April), also earned two NBA Player of the Week honors. Competed in got Milwaukeek? Rookie Challenge at All-Star Weekend. Scored Nuggets rookie record 41 points vs. Seattle, Mar. 30, becoming second-youngest NBA player (19 years, 305 days) to score 40 points in a game.

PLAYOFFS

2012-13: Averaged 28.8 points in 2013 Playoffs, second to Thunder's Kevin Durant (30.8 points) on 2013 NBA Playoff leader board. Marked third-highest scoring average in Knicks team history for a Playoff season (Bernard King 34.8 in 1984; Patrick Ewing 29.4 in 1990). Led Knicks in scoring in each of the 12 post-season games. Series-high 29.2 points in first round win over Boston, scoring 175 points for a Knicks Playoff record for a six-game series. Also established Knicks six-game series marks for FGM (61, later broken in Indiana series), FGA (160), FTM (44) and FTA (49). Series-high 36 points twice (Games One and Four). En route to 36 points in Game Four (Apr. 28 at Boston), went 10-35 FGA and 16-20 FTA; 35 FGA tied Bernard King's single-game club Playoff record (1984 vs. Detroit), and 20 FTA set a new club single-game Playoff mark (19 by Latrell Sprewell in 1999 vs. Atlanta). Had 21 points in Game Six series finale at Boston (May 3), including game- and seriesclinching three-point bomb with 1:43 left (NY 84-75). Series-high 28.5 points in East Semis vs. Pacers: 65 FGM established a Knicks Playoff mark for a sixgame series (had tied mark with 61 in the Boston series). 2011-12: Averaged team-high 27.8 points in first-round Playoff loss to Heat. Spearheaded Game Four win with game-high 41 points, recording 14th 40+ scoring game in Knicks Playoff history. 2010-11: Led all scorers with 26.0 points in first-round Playoff loss to Boston, tying all-time Knicks Playoff mark for FGA in a four-game series (88, also by Willis Reed vs. Baltimore in 1969). Tied career playoff high with 42 points, adding Playoff career-high 17 rebounds in Game 2 loss (Apr. 19), 2009-10: Had 30.7 points in six Playoff games, 2008-09; Scored 27.2 points in 16 post-season games as Nuggets drove to West Finals. 2008-09: Led the Nuggets to the Western Conference Finals vs. the Lakers. Scored in double figures in all 16 playoff games. Put forth a 41-point effort at Dallas on 5/11. One double-double. 2007-08: Averaged 22.5 in four Playoff games vs. Lakers. 2006-07: Scored 26.8 points in five Playoff games vs. Spurs. 2005-06: In the opening round vs. the Clippers, scored in double figures in five games. One double-double. 2004-05: Averaged 19.2 points, 5.4 rebounds and 2.0 assists in the opening round versus the Spurs, 2003-04: Became

first NBA rookie to lead a playoff team in scoring since Spurs' David Robinson in 1989-90.

USA BASKETBALL

Four-time U.S. Olympian and three-time Olympic gold medalist. Member of gold medal-winning U.S. Olympic teams in 2008 (Beijing), 2012 (London) and 2016 (Rio); member of bronze medal-winning U.S. squad in 2004 (Athens). Only player in U.S. Olympic basketball history to participate in four Olympics and win three gold medals. All-time career U.S. men's Olympic basketball leader in a multitude of categories, including games (31), points (336), FGM (113), FGA (248), rebounds (125), FTM (53) and FTA (71).

COLLEGE

2002-03 (Freshman): Second Team All-America by The Associated Press as a freshman in 2002-03, leading Orangemen to 30-5 record and school's first NCAA Championship. Named Most Outstanding Player of the 2003 Final Four and East Regional. Consensus national Freshman of the Year. Big East Conference Freshman of the Year and All-Big East First Team selection. Averaged 22.2 points (16th in nation) and 10.0 rebounds (19th). In national championship game victory over Kansas, scored 20 points, adding 10 rebounds and seven assists at New Orleans, Apr. 7, 2003. Scored season-high 33 points. In Final Four win over Texas, Apr. 5. His no. 15 college jersey was retired by Syracuse University on Feb. 23, 2013.

PERSONAL

Carmelo Kyam Anthony. Son of Mary Anthony. Chose the number 7 because his son's birthday is Mar. 7; also because his high school number (22) minus his number at Denver and Syracuse (15) is seven. At Oak Hill Academy, was named First Team All-America by USA Today and Parade Magazine and was named to McDonald's All-American Team.





NICH COLLISON

POSITION: Forward HEIGHT: 6-10 WEIGHT: 255

BIRTHDATE 10/26/80

BIRTHPLACE Orange City, Iowa

COLLEGE Kansas

HOW ACQUIRED Selected by the Seattle SuperSonics in the first round (No. 12 overall) of the 2003 NBA Draft.

CURRENT NBA SEASON 14th NBA season



CAREER AVERAGES

Appeared in 895 games (177 starts) and averaged 6.0 points, 5.2 rebounds and 1.0 assists in 20.7 minutes.

2016-17 SEASON AVERAGES

Appeared in 20 games, averaging 1.7 points and 1.6 rebounds in 6.4 minutes per game.

2016-17 NOTES

Scored season-high seven points twice (12/17 and 3/22). 62 DNP – Coach's Decision.

NBA CAREER

2015-16: Appeared in 59 games (four starts) and averaged 2.1 points and 2.9 rebounds in 11.8 minutes. Pulled down a season-best 11 rebounds (including six on the offensive end) in his first start of the season at Dallas (1/22). Scored a season-high 10 points (4-of-6 shooting) with five rebounds vs. Dallas (11/22). One game of doubledigit scoring. 10-plus rebounds once. Twenty-two games DNP - Coach's Decision. 2014-15: His 16 made three pointers on the year trumped his previous career-best total of four in the 2013-14 season. Matched a career-high with two three-point field goals at Utah (11/18), his fourth game in the season with multiple made three-pointers. Notched 10 points on 5-of-7 shooting along with five rebounds in 16 minutes in a win over Washington (1/2). Tallied a season-high 15 points with nine rebounds and two blocks in 28 minutes vs. Memphis (2/11). Totaled 13 points on 6-for-9 shooting along with five rebounds and two blocks vs. Atlanta (3/20). Scored in double figures 10 times. Six games DNP - Coach's Decision. Nine games DNP - Left Ankle Sprain. 2013-14: Appeared in 81 games and averaged 4.2 points, 3.6 rebounds and 1.3 assists in 16.7 minutes. Scored in double figures three times. Posted a season-high 12 points on 5-of-6 shooting at Philadelphia (1/25). One game on Inactive List. 2012-13: Averaged 5.1 points, 4.1 rebounds and 1.5 assists in 19.5 minutes. On the season, shot 59.5% from the field (176-296 FG). Scored in doubles figures on 11 occasions (including back to back outings on 12/29 & 12/3 and later on 3/22 & 3/24). Oklahoma City went a perfect 11-0 when Collision scored 10 or more points. Set a season-high with 14 points on 5-of-6 shooting during Oklahoma City win at Philadelphia (11/24). Recorded a season-high 10 rebounds on two separate occasions vs. San Antonio (12/17) and at Houston (12/29). Posted lone double-double of the year during win at Houston

(12/29). One game DNP - Inactive. 2011-12: Scored in double figures on four occasions. Registered one doubledouble with 12 points on 6-of-7 shooting and 10 rebounds on 1/8 vs. San Antonio. Drew 28 offensive fouls (15th most in the NBA). 2010-11: Ranked 5th in the NBA in offensive fouls drawn. Scored in double figures six times, including back-to-back outings 3/4 at Atlanta and 3/6 vs. Phoenix. Pulled-down 10+ rebounds on three occasions. Started game a perfect 6-of-6 from the field en route to 13 points 3/25 vs. Minnesota. Recorded lone double-double of the season with 13 points and 10 rebounds during OT win at Philadelphia (3/9). Pulled in a team-high 10 rebounds 2/13 at Golden State. Set a season-high with 19 points on 8-of-10 shooting to go along with a teamhigh nine rebounds 12/19 vs. Phoenix just one game after setting his previous season-high with 12 points on 5-of-6 shooting during win vs. Sacramento (12/17). 2009-10: Appeared in 75 games and averaged 5.9 points, 5.1 rebounds, and .64 blocks in 20.8 minutes per contest. Scored in double-figures 13 times including outing vs. Denver (4/7) in which he led all reserves with 12 points on 4-of-7 FGs. Posted two double-doubles (10 points and 10 rebounds) vs. Dallas (1/15) and (11 points and 10 rebounds) at New Jersey (12/28). Scored in double

REGULAR SEASON Career Highs

Minutes	4901/12/07	Seattle vs. Utah
Field Goals	1201/31/07	Seattle at Houston (Twice)
Field Goal Attempts	1901/31/07	Seattle at Houston
Three-Point Field Goa	ls.211/18/14	OKC at Utah (4 times)
Three-Point Attempts	5 11/18/14	OKC at Utah (Twice)
Free Throws	901/12/07	Seattle vs. Utah
Free Throw Attempts.	1004/07/07	Seattle at Utah (Twice)
Offensive Rebounds	804/08/11	OKC vs. Denver (6 times)
Defensive Rebounds.	16 12/05/07	Seattle vs. L.A. Clippers
Rebounds	2103/26/08	Seattle vs. Washington (Twice)
Assists	501/27/14	OKC vs. Atlanta (9 times)
Steals	404/15/09	OKC at L.A. Clippers
Turnovers	501/07/15	OKC at Sacramento (3 times)
Blocked Shots	412/03/08	OKC at Charlotte (3 times)
Points	2901/09/07	Seattle at Phoenix

NBA REGULAR SEASON STATISTICS 3-Pt. FG FGM-FGA Rebounds OFF DEF TOT Averages RPG APG PP0 G-GS MIN FGM-FGA РСТ РСТ ETM-ETA РСТ AST то SEASON/TEAM
 G-GS
 MIN

 Out for season
 82-4
 1396

 66-27
 1448
 1395

 82-56
 2378
 78-55
 1557

 71-40
 1831
 1831
 63-0
 1307

 63-0
 1307
 81-2
 1583
 81-0
 1363

 81-0
 1363
 66-2
 1101
 59-4
 699

 920-0
 128
 95-5177
 18228
 85-57
 18258

 FGM.FGA
 PCT
 FGM.F

 surgery on both shoulders
 190.354
 537

 190.354
 537
 207.394
 525

 318.636
 500
 322.4641
 502

 243.428
 568
 182.309
 589

 137.242
 566
 120.201
 597

 176.296
 595
 134.241
 556

 134.241
 556
 4
 106.253

 14.23
 509
 14.23
 609

 2199.4127
 533
 21 03-04 Seattle 04-05 Seattle
 50
 463

 35
 493

 66
 790

 60
 767

 50
 584

 48
 439

 31
 329

 28
 284

 30
 412

 28
 338

 25
 273

 16
 123

 2
 33

 469
 5328
 83-118 79-113 154-199 123-167 98-136 4.6 5.6 8.1 9.4 6.9 0-3 .000 .000 .000 .250 .000 .235 .267 .000 .000 .000 .208 .703 .699 .774 .737 .721 .692 .753 .710 .769 .710 32 74 82 113 66 38 69 82 121 104 90 52 12 **935** 34 21 48 47 51 37 42 33 51 30 35 15 2 **446** 62 77 123 118 73 63 55 61 69 71 45 50 4 **861** 0.4 1.1 1.0 1.4 0.9 0.5 1.0 1.3 1.5 1.3 1.4 0.9 0.6 **1.0** 5.6 7.5 9.6 9.8 8.2 5.9 4.6 4.5 5.1 4.2 4.1 2.1 1.7 **6.0** 05-06 Seattle 0-3 0-2 0-2 1-4 0-0 0-1 0-4 4-17 16-60 0-2 0-1 **21-101** 66-27 82-56 78-35 71-40 75-5 71-2 63-0 81-2 81-0 66-2 59-4 20-0 **895-177** 06-07 Seattle 7-08 Seattle)8-09 OKC 09-10 OKC 10-11 OKC 74-107 55-73 44-62 5.1 4.5 4.3 4.1 3.6 3.8 2.9 1.6 **5.2** 11-12 OKC 12-13 OKC 13-14 OKC 60-78 66-93 .692 .697 .625 .726 14-15 OKC 15-16 OKC 23-33 16 17 040 14-23 2199-4127 5-8 909-1252 TOTALS NBA PLAYOFF STATISTICS 3-Pt. FG FGM-FGA Rebounds OFF DEF TOT Averages RPG APG SEASON/TEAM G-GS MIN FGM-FGA PCT РСТ FTM-FTA РСТ AST STI то BLK PTS PPG .607 .333 .632 .647 17-27 3-7 18-23 .630 .429 .783 92 19 114 69 218 128 413 332 22 12 47 30 33 16 51 37 5.0 4.7 5.8 4.6 04-05 Seattle 11-0 37-61 1-1 0-1 0-0 0-0 1.000 55 28 98 67 5 2 15 19 3 5 6 4 13 12 5 1 0.5 0.3 0.9 0.8 8.4 3.2 6.7 5.4 5.0 1.9 1.0 8-24 48-76 .000 .000 .000 09-10 OKC 6-0 17-0 15 5 10-11 OKC 15 20-0 33-51 3-7 .429 12 11-12 OKC 12-13 OKC 13-14 OKC 22-47 12-29 .468 0-0 2-5 0-0 11-12 7-10 .917 26 26 8 12 13 5 10 6 1 11 7 0 55 33 9 4.6 2.2 1.2 11-0 17-2 178 183 .000 25 12 51 38 5 4 1.1 0.8 15-16 OKC 4-6 .667 .000 1-2 3 11 8 0.6 16-17 OKC 0-0 91-2 0 0-0 .000 0-0 .000 0-0 .000 0 0 0 197 348 0 71 0 0 44 391 0.0 4.3 0 52 0 52 0.0 3.8 0.0 **0.8**

figures 2/26 vs. Minnesota as he converted 5-of-6 FG's

en route to 10 points. Hit game-winning free throws with

4.5 seconds remaining in Oklahoma City win vs. Utah

(12/31). Led all Oklahoma City reserves with 14 points on

5-of-8 FG's at Denver (12/14). After missing the previous

four games due to injury (right knee), returned 12/2 vs.

Philadelphia and led all Oklahoma City reserves with a

season-high 18 points on 8-of-9 FG's while pulling-down

a team-high seven rebounds. 2008-09: Appeared in 71

games (40 starts), Recorded 11 double-doubles, Scored

10 or more points 27 times. 20 or more points three times.

Grabbed 10-plus rebounds 14 times. Led or co-led team

in rebounding 22 times. Season-high tving 21 points and

13 rebounds vs. Portland on 2/6. Tied career-high five

assists at San Antonio on 12/14. Tied career-high four

blocks at Charlotte on 12/3. Five games on Inactive

list. Missed 11 games due to injury/illness. 2007-08: Appeared in 78 games (35 starts). Averaged career highs in points (9.8), rebounds (9.4) and assists (1.4). Led or co-led the team in rebounding 41 times. Registered a team-high 23 double-doubles. Shot 50.2 percent (322-641) from the field (T-27th in NBA). Tied career highs with 21 rebounds and five assists vs. Washington on 3/26. Blocked a career-high tving four shots at Charlotte on 11/17, 2006-07: One of three players on the team to appear in all 82 games (Wilcox and Wilkins), starting 56. Averaged 9.6 points, 8.1 rebounds, 1.0 assists, 0.8 blocks and 29.0 minutes. Led team with 66 blocks. Averaged 8.1 rpg (T-18th in NBA). Led or co-led the team in rebounding 33 times. Registered 18 double-doubles. Shot 50.0 percent (318-of-636) from the field (27th in NBA). Posted career highs of 29 points and 21 rebounds at Phoenix on 1/9 to become the 10th player in franchise history to record a 20/20 game, and the 40th overall 20/20 game in team history. Registered 25 points and 13 rebounds vs. Utah on 1/12, 2005-06; Appeared in 66 games, Averaged 7.5 points and 5.6 rebounds. Led the team in rebounding 17 times. Registered eight double-doubles. Shot 52.5 percent (207-394) from the field. Recorded 20 points and 11 rebounds 4/18 at Sacramento. Suffered a partially-torn plantar fascia in his left foot vs. Utah on 3/5 and missed the ensuing 14 games. Recorded back-to-back doubledoubles for the first time in his career with 17 points and a career-high 15 rebounds vs. Atlanta on 2/10 and 12 points and 11 rebounds at New Orleans/Oklahoma City on 2/8. Scored 20 points and grabbed 12 rebounds at Toronto on 11/13. 2004-05: One of only two players on the team to appear in all 82 games (Ridnour). Averaged 5.6 points and 4.6 rebounds in 17.0 minutes. Shot 53.7 percent (190-354) from the field (1st among rookies). Averaged 4.6 rebounds (10th among rookies). Scored in double figures 13 times. Grabbed 10-plus rebounds five times. Led or co-led the team in rebounds 15 times. Registered four double-doubles. Scored 16 points twice (vs. Golden State on 2/16 and vs. the Lakers on 4/8). Grabbed 12 rebounds vs. Golden State on 2/16. Suffered a broken nose vs. Phoenix on 3/6. 2003-04: Missed entire rookie season due to surgery on both shoulders. Had successful left shoulder surgery on 10/14. Had successful surgery on his right shoulder on 2/13.

PLAYOFFS

Appeared in postseason play in eight of his 13 NBA seasons while appearing in 91 playoff games (two starts) and recording averages of 4.3 points and 3.8 rebounds in 16.8 minutes. **2017**: DNP - Coach's Decision. **2016**: In nine games, averaging 1.0 points, 1.2 rebounds and 0.9 steals in 8.8 minutes. **2014**: Appeared in 17 games (two starts) and averaged 1.9 points and 2.2 rebounds in 10.8 minutes. **2013**: During 2013 postseason, appeared in 11 games and averaged 5.0 points, 4.6 rebounds and 1.1

assists in 16.2 minutes. Scored in double figures twice. **2012:** Appeared in 20 games and averaged 3.5 points, 3.4 rebounds and 1.0 assist in 16.6 minutes. Set a 2012 playoff-high with 10 rebounds vs. Miami in Game 1 of the NBA Finals. **2011:** In 17 games averaged 6.7 points and 5.8 rebounds in 24.3 minutes. **2010:** Averaged 3.2 points and 4.7 rebounds in six first round playoff games versus the LA Lakers. **2005:** Averaged 8.4 points and 5.0 rebounds in 11 games. Shot 60.7 percent from the floor (37-61). Scored a playoff-high 15 points and grabbed nine rebounds in Game 5 against Sacramento on 5/3.

COLLEGE HIGHLIGHTS

2003: NCAA All-Final Four Team. NABC National Player of the Year. Associated Press First-Team All-America. John R. Wooden All-American Team. *Basketball Times* First-Team All-American. USBWA First-Team All-American. Big 12 Player of the Year (Coaches). NABC First-Team All-American. First-Team All-Big 12 (AP and Coaches). First-Team Academic All-Big 12. Three-time Big 12 Player of the Week. 2002: Honorable Mention AP All-America. Big 12 All-Tournament Team. Second-team All-Big 12. 2001: Second-team AP All-Big 12. First-team All-Big 12 (coaches). *Sporting News* first-team All-Big 12. Second-team Academic All-Big 12. Two-time Big 12 Player of the Week. 2000: Honorable Mention All-Big 12 (AP). Big 12 All-Freshman Team. Two-time Big 12 Rookie of the Week.

COLLEGE

2002-03 (Senior): Led Kansas to the NCAA title game against Syracuse. Averaged 18.5 points (2nd in Big 12), 10.0 rebounds (3rd in Big 12, 18th in the nation) and 1.9 blocks. Totaled 702 points, the seventh highest single-season total in school history. Scored a career-high 33 points against Duke in the Jayhawks' NCAA Sweet 16 win. Grabbed a career-high 23 rebounds vs. Texas. **2001-02 (Junior):** Named to the All-Big 12 Academic Second Team. Averaged 15.6 points, 8.3 rebounds and 2.2 blocks (1st in Big 12). Shot 59.2 percent from the field (245-414). **2000-01 (Sophomore):** Averaged 14.0 points, 6.7 rebounds and 1.6 blocks. Shot a career-high 59.7 percent from the field (187-313). **1999-2000 (Freshman):** Averaged 10.5 points and 6.9 rebounds. Started every game with the exception of Senior Day.

PERSONAL

Full name is Nicholas John Collison. Served as a member of 2003 USA Basketball World Championship Team that participated in Puerto Rico. Father Dave coached on the high-school level for 23 years, including Nick's team at Iowa Falls. Visited South Africa as part of the NBA's Without Borders program in 2012. Claimed Curb Your Enthusiasm as his favorite show of all-time. Favorite subject as a kid in school was history.



POSITION: Guard HEIGHT: 6-1 WEIGHT: 205

BIRTHDATE 6/26/84

BIRTHPLACE Marion, S.C.

HOW ACQUIRED Signed as a free agent on 7/10/17

CURRENT NBA SEASON 13th NBA season



CAREER AVERAGES

Appeared in 856 games (657 starts) and averaged 11.9 points, 5.7 assists, 3.1 rebounds and 1.3 steals in 31.6 minutes per game.

2016-17 SEASON AVERAGES

Appeared in 80 games (11 starts) and averaged 6.7 points, 2.7 rebounds and 2.4 assists in 21.3 minutes

2016-17 NOTES

Led or tied for the team lead in scoring once, assists six times and steals 16 times. Scored in double-figures 21 times & scored 20+ points once. Scored 10,000th career point at 10:55 in the first quarter on 2/6 at Toronto, becoming the 337th player in NBA history to reach the mark. Shot 7-of-7 from the field on 1/16 vs. Oklahoma City, his most makes without a miss in any career game. Scored 18 points in the third quarter on 12/30 at Houston, the highest scoring quarter of his career.

NBA CAREER

2015-16: Appeared in a team-high 80 games (31 starts), and averaged 9.5 points, 3.2 rebounds, 3.6 assists and 0.9 steals in 27.4 minutes. Shot 84.7% (149-176 FT) from the line, which ranked 29th in the NBA. Tallied three double-doubles. Scored 10+ points 39 times. 15+ points 14 times and 20+ points four times. Tallied 10+ assists three times. Shot a perfect 4-of-4 from 3- point range in the fourth guarter on 11/24 at Memphis, his most made threes in any quarter of his career. Logged lone triple-double of the season (second career) with 10 points, a career-high-tying 11 rebounds (career-high 11 defensive rebounds) and 11 assists in 38 minutes on 12/12 vs. Washington, the first triple-double by a Mayerick since Jason Kidd on 3/1/11 at Philadelphia. On 2/21 vs. Philadelphia, recorded his 1.000th career steal at the 7:10 mark of the 4th guarter, becoming the 151st player in NBA history to reach the milestone. 2014-15: Appeared in 29 games (three starts), and averaged 3.7 points and 1.4 assists in 9.7 minutes. On 1/14 at Denver, made first start of the season, logging 10 points (4-12 FG, 2-2 FT), three rebounds, five assists, one steal and one block in 29 minutes. Made second start of the season on 4/10 at Denver, logging 13 points, including game-winning layup with 1.5 second left in 2OT, along with four rebounds, five assists and two steals in 30 minutes. 2013-14: Appeared in 65 games (65 starts),

and averaged 9.7 points, 3.0 rebounds, 5.6 assists and 1.2 steals in 31.0 minutes. Posted two double-doubles. Scored 10+ points 29 times and 20+ points once. Logged 10+ assists four times...Tallied 3+ steals six times. 2012-13: Appeared in 68 games (all starts), and averaged 13.9 points, 5.5 assists and 1.4 steals in 34.0 minutes. Led Knicks in scoring five times and in assists 39 times. Scored 20+ points 10 times. Tallied 10+ assists four times, the only player to record double-digit assists for the Knicks in 2012-13. Tallied 5+ assists without committing a turnover seven times. 2011-12: Appeared in 60 games (56 starts), and averaged 11.4 points, 6.5 assists and 1.3 steals in 31.8 minutes while shooting a then careerhigh 80.6% (100-of-124 FT) from the line. Ranked 12th in assists among NBA leaders. Scored 20+ points six times, including one 30-point performance. Posted 10+ assists eight times. 2010-11: Appeared in 75 games (54 starts) with New York and Denver, and averaged careerhighs with 15.5 points, 8.3 assists and 1.7 steals in 36.5 minutes. Shot 35.3% (career highs 116-329) from 3-point range and 80.5% (194-241) from the line. Appeared in 54 games (all starts) with New York, and averaged 17.1 points and 9.0 assists in 38.4 minutes. Appeared in 21 games (zero starts) with Denver, and averaged 11.5 points and 6.5 assists in 31.6 minutes. Ranked sixth in

REGULAR	SEASON Career Highs
Minutes	
FGM	
FGA	
3FGM	6 12/6/12 New York at Miami (Twice)
3FGA	11 11/28/10 New York at Detroit
FTM	
FTA	
OR	
DR	
TR	Dallas vs Washington (Twice)
Steals	7 11/20/10 New York at LA Clippers (Twice)
то	
Blocks	
Points	

assists and eighth in steals among NBA leaders. Posted 10+ assists 30 times (27 with New York and three with Denver). Led Knicks in assists 51 times (in 54 games). On 1/11 at Portland, tied Knicks club record by handing out 14 assists without a turnover. 2009-10: Appeared in 80 games (all starts), and averaged 12.1 points, 5.6 assists and 1.5 steals in 33.0 minutes. Shot career-high 45.9% (388-846 FG) from the field, career-high 38.5% (60-156 3FG) from 3-point range. Scored 20+ points six times. Logged 10+ assists five times. 2008-09: Appeared in 82 games (81 starts), and averaged 14.2 points, 6.7 assists, a career-high 3.8 rebounds and 1.5 steals in 37.6 minutes. Appeared in all 82 games for the only time in his career. Logged a single-season career-high 3,086 total minutes. Recorded a career-high 126 total steals. Scored 20+ points 14 times and 30+ points twice. Tallied 10+ assists nine times. 2007-08: Appeared in 79 games (all starts), and averaged 14.4 points and 7.4 assists in 37.6 minutes. Ranked seventh in assists and 22nd in minutes. among NBA leaders. Scored 20+ points 13 times... Tallied 10+ assists 19 times. Ranked seventh in the NBA with 17 points/assists double-doubles. Made 22 straight FT from 2/22 - 3/5. 2006-07: Appeared in 78 games (75 starts). and averaged 14.0 points, 7.0 assists and 1.5 steals in 36.3 minutes. Among NBA leaders, ranked 10th in assists and 14th in steals. Logged 11 points/assists doubledoubles, leading Charlotte to a 9-2 record in such games. Posted 20+ points 11 times. Was one of only six players (S. Nash, D. Williams, J. Kidd, B. Davis & C. Paul) to tally 15+ assists in three or more contests. 2005-06: Appeared in 80 games (54 starts), and averaged 11.9 points and 5.6 assists (21st in NBA) in 30.1 minutes. Named to NBA All-Rookie Second Team and finished 4th in T-Mobile Rookie of Year voting, Named T-Mobile Eastern Conference Rookie of the Month three times (Feburary, March, April). Finished 4th in scoring and 2nd in assists among NBA rookies. Scored 20+ points 11 times and 30+ points twice. Posted 10+ assists 14 times.

NBA RE	GULA	R SE	ASON S	TATI	STICS														
					3-Pt. FG				R	eboun	ds						A	verage	as
SEASON/TEAM	G-GS	MIN	FGM-FGA	PCT	FGM-FGA	PCT	FTM-FTA	PCT	OFF	DEF	тот	AST	STL	то	BLK	PTS	RPG	APG	PPG
05-06 CHA	80-54	2406	345-883	.391	97-271	.358	161-222	.725	77	188	265	446	102	182	8	948	3.3	5.6	11.9
06-07 CHA	78-75	2832	393-1024	.384	103-312	.330	204-256	.797	51	216	267	545	118	230	10	1093	3.4	7.0	14.0
07-08 CHA	79-79	2972	412-997	.413	56-200	.280	260-325	.800	37	199	236	583	96	213	12	1140	3.0	7.4	14.4
08-09 CHA	82-81	3086	442-1083	.408	59-207	.285	219-272	.805	54	256	310	553	126	228	30	1162	3.8	6.7	14.2
09-10 CHA	80-80	2643	388-846	.459	60-156	.385	132-173	.763	53	235	288	446	123	168	22	968	3.6	5.6	12.1
10-11 DEN/NYK	75-54	2737	427-1005	.425	116-329	.353	194-241	.805	48	221	269	625	125	221	11	1164	3.6	8.3	15.5
11-12 POR	60-56	1906	261-642	.407	62-203	.305	100-124	.806	27	122	149	390	78	170	10	684	2.5	6.5	11.4
12-13 NYK	68-68	2313	377-882	.427	93-258	.360	101-128	.789	51	143	194	372	94	155	14	948	2.9	5.5	13.9
13-14 NYK	65-65	2017	240-608	.395	62-195	.318	88-122	.721	54	143	197	365	78	129	27	630	3.0	5.6	9.7
14-15 DAL	29-3	281	43-106	.406	10-34	.294	12-15	.800	2	24	26	41	11	18	4	108	0.9	1.4	3.7
15-16 DAL	80-31	2192	277-682	.406	60-213	.282	149-176	.847	36	222	258	284	68	121	15	763	3.2	3.6	9.5
16-17 LAC	80-11	1700	221-514	.430	46-144	.319	50-64	.781	33	185	218	191	66	83	22	538	2.7	2.4	6.7
TOTALS	856-657	27085	3826-9272	.413	824-2522	.327	1670-2118	.788	523	2154	2677	4841	1085	1918	1851	0146	3.1	5.7	11.9
NBA PL	AYOF	F ST/	ATISTICS	S															
					3-Pt. FG				R	eboun	ds						4	verage	es
SEASON/TEAM	G-GS	MIN	FGM-FGA	РСТ	FGM-FGA	PCT	FTM-FTA	PCT	OFF	DEF	тот	AST	STL	то	BLK	PTS	RPG	APG	PPG
09-10 CHA	4-4	130	17-42	.405	4-13	.308	9-12	.750	3	7	10	20	20	6	0	47	2.5	5.0	11.8
10-11 DEN	5-0	152	18-50	.360	4-16	.250	18-24	.750	0	9	9	21	6	10	0	58	1.8	4.2	11.6
12-13 NYK	12-12	454	72-162	.444	9-28	.321	16-24	.667	17	24	41	56	20	20	5	169	3.4	4.7	14.1
14-15 DAL	3-1	36	4-15	.267	0-4	.000	3-3	1.000	1	6	7	4	0	0	0	11	2.3	1.3	3.7
15-16 DAL	5-4	172	32-69	.464	4-14	.286	7-11	.636	2	21	23	23	6	12	0	75	4.6	4.6	15.0
16-17 LAC	7-0	127	15-32	.469	4-9	.444	5-5	1.000	2	8	10	10	6	3	0	39	1.4	1.4	5.6
TOTALS	36-21	1071	158-370	.427	25-84	.298	58-79	.734	25	85	100	134	40	51	5	399	2.8	3.7	11.1

PLAYOFFS

Appeared in NBA postseason play with five teams in six seasons and averaged 11.1 points, 3.7 assists, 2.8 rebounds and 1.1 steals in 29.8 minutes per game. 2016-17: Saw time in seven games and averaged 5.6 points, 1.4 assists and 1.4 rebounds in 18.1 minutes as a member of the Clippers. 2015-16: Appeared in all five games (four starts) and averaged 15.0 points, 4.6 assists and 4.6 rebounds in 34.4 minutes while shooting 46.4% (32-of-69) from the field. 2014-15: Appeared in three games (one start) and averaged 3.7 points, 2.3 rebounds and 1.3 assists in 12.0 minutes in the Mavericks opening round series against Houston. 2012-13: Appeared in 12 games (all starts), and averaged 14.1 points and 4.7 assists in 37.8 minutes while shooting 44.4% (72-162 FG) from the field. Scored 20+ points twice. Scored in doublefigures in 10-of-12 games. In First Round series vs. Boston, averaged 17.2 points, ranking second on team to Carmelo Anthony (29.2 ppg), 4/26 at Boston, dished out a postseason career-high 10 assists in Game 3 win on the road. 4/28 at Boston, poured in playoff career-high 27 points (10-21 FG, 4-9 3FG) in 48 minutes in Game 4 overtime loss. Averaged 11.0 points (3rd on team) in the Eastern Conference Semi-Finals against Indiana. 2010-11: Averaged 11.6 points, 4.2 assists, 1.2 steals and 30.4 minutes in five First Round playoff games vs. Oklahoma City as a member of the Nuggets. 2009-10: Helped lead Bobcats to first NBA playoff berth in franchise history. Started all four First Round games against Orlando, averaging 11.8 points and 5.0 assists in 32.5 minutes.

COLLEGE

Averaged 12.5 points and 6.9 assists in 101 games over his three-vear career at North Carolina. Became first player in Tar Heels history to total 1,000 points, 600 assists, 300 rebounds, 150 steals and 100 3-pointers. Fourth on Tar Heels list in career assists (698) and 3rd in assists per dame (6.9). In his final (junior) season, was named to NCAA Final Four All-Tournament Team after helping lead North Carolina to 2005 NCAA title. Averaged 13.7 points and 6.8 assists in 2005 NCAA Tournament. Named First Team All-ACC, Honorable Mention All-ACC Defensive and Third Team Associated Press All-American. As a sophomore in 2003-04, led ACC and ranked 5th in the nation with 7.1 assists. In 2002-03, became the first freshman in UNC history to be voted team MVP

PERSONAL

Full name is Raymond Bernard Felton Jr. Has two older sisters, Charmaine and Juvonna. Charmaine attended North Greenville College on a softball scholarship and Juvonna went to Claflin College on a basketball scholarship. Named Naismith Award winner by the Atlanta Tipoff Club as the 2002 National High School

Player of the Year and was also Gatorade National Player of the Year. Led Latta High School (Latta, S.C.) to back-to-back state championships and a 104-9 record in his career. Two-time Mr. Basketball winner in South Carolina. Broke state career scoring record with 2.992 points. Helped lead East to victory in 2002 McDonald's All-America Game at MSG





TERRANCE FERGUSON

POSITION: Guard HEIGHT: 6-7 WEIGHT: 184


BIRTHDATE

5/17/98 BIRTHPLACE

Tulsa, Okla,

HOW ACQUIRED Selected by the Oklahoma City Thunder in the first round (21st overall) of the 2017 NBA Draft.

CURRENT NBA SEASON Rookie



SEASON/TEAM G-GS MIN FGM-FGA 16-17 Adelaide 30-17 454.5 53-139

30-17 454.5

16-17 Adelaide

TOTALS

PCT

53-139 .381

53-139 .381 EGM-EGA

21-67

21-67 .313

.313

INTERNATIONAL CAREER

Played one season with the Adelaide 36ers of Australia's National Basketball League. 2016-17: Played in 30 games and averaged 4.6 points and 1.2 rebounds in 15.2 minutes per game. Scored in double figures four times, including a seasonhigh 13 points twice.

USA BASKETBALL

Part of gold-medal-winning teams in three different FIBA events, going 19-0 in major competitions over his career. At the 2015 FIBA U19 Worlds, averaged 6.1 points and 1.6 rebounds. At the FIBA U17 World Championship, started four of seven games and produced 9.0 points, 1.3 rebounds and 1.6 assists. At the 2013 U16 FIBA Americas, contributed 5.8 points, 3.8 rebounds and 2.0 assists.

HIGH SCHOOL

PCT FTM-FTA PCT OFF DEF TOT AST STL TO BLK PTS

18

18

14 20 34 34

12-20 .600

12-20 .600 14 20

While home schooled, played three years at Prime Prep Academy and his senior season at Advanced Prep International, both based in Dallas. Tallied 10 points and three rebounds in 16 minutes as a senior at the 2016 McDonald's All-American Game. Playing for the U.S. Junior National Select Team at the 2016 Nike Hoop Summit, scored 21 points in 15 minutes. Averaged 15.3 points and 2.3 assists in 28.0 minutes over six games at the 2015 adidas Nations. Shot 45.8 percent from three-point range.

28

8 139

RPG APG PPG

0.6



PAUL GEORGE

POSITION: Forward HEIGHT: 6-9 WEIGHT: 220

BIRTHDATE 5/2/90

BIRTHPLACE Sun Valley, Calif.

COLLEGE Fresno State

HOW ACQUIRED

From the Indiana Pacers in exchange for Victor Oladipo and Domantas Sabonis on 7/6/17.

CURRENT NBA SEASON 8th NBA season



CAREER AVERAGES

A four-time All-Star, appeared in 448 career games (400 starts), averaging 18.1 points, 6.3 rebounds, 3.2 assists and 1.7 steals in 32.8 minutes per game.

2016-17 SEASON AVERAGES

Appeared in 75 games (75 starts), averaging a careerhigh 23.7 points per game, 6.6 rebounds, and 3.3 assists and 1.6 steals over 35.8 minutes per game.

2016-17 NOTES

Posted career highs in all three shooting categories, finishing: 46.1 percent from the field. 39.3 percent from three-point range and a career-best 89.8 percent from the free throw line. Finished the season ranked 15th in the NBA in scoring, fifth in free throw percentage. 12th in three-point field goals made, 31st in three-point percentage, 14th in steals and ninth in minutes per game. His 195 three-point field goals made tied Reggie Miller's 1994-95 season total for the third-most in franchise history, while he teamed with C.J. Miles (169) to make more three-pointers in a season than any pair of Pacers teammates in franchise history. Scored in double figures 73 times, finished with 20 or more 51 times and 30 or more 19 times. Recorded 11 double-doubles on the season, including seven over the final two months of the season. George scored 20 or more points in each of the final 12 games of the season and 19 times over the final 22 outings for an average or 28.5 points per game. He averaged 33.0 points, 7.6 rebounds and 4.8 assists per game while shooting 54.4 percent from the field and 40.8 percent from three-point range while leading Indiana to a 5-1 record in April to help secure a playoff spot. He scored 30 or more points in four of those games with three double-doubles. Finished with a season-high 43 points in the team's double overtime loss at Cleveland, 4/2. He tied his career high with 16 field goals made. He also finished with nine rebounds and a season-high nine assists to become the first Pacers player in NBA franchise history to record 40+ points. 9+ rebounds and 9+ assists in the same game. Scored 37 points as he shot 13-for-27 from the field, 5-for-10 from three-point range and 6-for-7 from the line against Portland, 12/10. He scored 15 straight Indiana points in the fourth guarter to help the Pacers complete the comeback victory. Finished with a gamehigh 33 points in the overtime win over Sacramento. 1/27. as he set a new career high with 16 free throws made while tying his career best with 17 attempts from the line. Earned his fifth Eastern Conference Player of the Week honor - most by any player in Pacers franchise history behind averages of 31.7 points, 9.0 rebounds, 3.3 assists and 2.0 steals per game from April 4-8. Appeared in his fourth All-Star Game as he was selected as an Eastern Conference reserve. He shot 6-for-16 from the field and finished with 12 points, five rebounds and three assists in 22 minutes off the bench for the East in New Orleans on Feb. 19. Passed 7,000 career points in the win over New York, 1/7, and reached the 8,000 point mark in the win at Orlando, 4/8. Missed seven games due to injury.

NBA CAREER

2015-16: After appearing in only six games during the 2014-15 season. George returned to the court to start 81 games while averaging 23.1 points. 7.0 rebounds. 4.1 assists and 1.9 steals in 33.1 minutes per game. Shot 41.8 percent from the field, 37.1 percent from three-point range and 86.0 percent from the free throw line. Among qualified league leaders, he finished 10th in the NBA in scoring. His 1,874 points scored marked the third-highest individual scoring total in Pacers NBA franchise history while his average of 23.1 points per game ranks fifth. Made a career-high 210 three-point field goals during the regular season, sixth in the NBA and second in franchise history behind Reggie Miller's total of 229 set during the 1996-97 season. Attempted more three-pointers (566) than any player in NBA franchise history. Made 454 free throws (sixth in the

REGULAR SE	ASON Caree	r Highs
		Indiana at NYK
Field Goals	1604/02/17	Indiana at CLE (Twice)
Field Goal Attempts	33 04/02/17	Indiana at Cleveland
Three-Point Field Goals	9 11/21/12	Indiana vs. New Orleans
Three-Point Attempts	16 04/02/17	Indiana at Cleveland
Free Throws	16 01/27/17	Indiana vs. Sacramento
Free Throw Attempts	17 01/27/17	Indiana vs. Sacramento
Offensive Rebounds	4 02/06/17	Indiana vs. OKC (7 times)
Defensive Rebounds	16 11/03/12	Indiana vs. Sacramento
Rebounds	17 11/03/12	Indiana vs. Sacramento
Assists	12 02/13/13	Indiana vs. Charlotte
Steals	7 01/10/16	Indiana at Houston
Turnovers	7 03/02/16	Indiana at Milwaukee (6 times)
		Indiana vs. Utah (3 times)
Points	48 12/05/15	Indiana at Utah

NBA REGULAR SEASON STATISTICS

					3-Pt. FG				R	eboun	ds						A	verage	es
SEASON/TEAN	G-GS	MIN	FGM-FGA	PCT	FGM-FGA	PCT	FTM-FTA	PCT	OFF	DEF	TOT	AST	STL	то	BLK	PTS	RPG	APG	PP
10-11 IND	61-19	1265	179-395	.453	41-138	.297	77-101	.762	37	187	224	65	62	70	26	476	3.7	1.1	7
11-12 IND	66-66	1958	281-639	.440	90-234	.385	146-182	.802	56	314	370	158	108	117	38	798	5.6	2.4	12
12-13 IND	79-79	2972	493-1176	.419	170-469	.362	221-274	.807	88	515	603	327	143	233	51	1377	7.6	4.1	17
13-14 IND	80-80	2898	577-1362	.424	182-500	.364	401-464	.864	64	478	542	283	151	224	22	1737	6.8	3.5	21
14-15 IND	6-0	91	18-49	.367	9-22	.409	8-11	.727	4	18	22	6	5	12	1	53	3.7	1.0	8
15-16 IND	81-81	2819	605-1449	418	210-566	.371	454-528	.860	79	484	563	329	152	265	29	1874	7.0	4.1	23
16-17 IND	75-75	2689	622-1348	.461	195-496	.393	336-374	.898	58	434	492	251	119	220	27	1775	6.6	3.3	23
		44000	2775-6418	.432	897-2425	.370	1643-1934	.850	386	2430	2816	2816	740	1141	194	8090	6.3	3.2	18
	448-400	14692			697-2425	.370	1040-1004	.000										0.2	
NBA PLA	YOF		TISTICS		3-Pt. FG	.570	1040-1004	.000		eboun								verage	es
	YOF	STA	TISTICS	РСТ	3-Pt. FG FGM-FGA	РСТ	FTM-FTA	РСТ		eboun	ds TOT	AST	STL	то	BLK	PTS	A RPG	-	es PP
NBA PLA	YOF	STA	FGM-FGA 10-33		3-Pt. FG		FTM-FTA 7-8		R	eboun	ds TOT 25					PTS 30	A	Average APG 1.0	PP 6
NBA PLA	G-GS	STA	TISTICS	РСТ	3-Pt. FG FGM-FGA	РСТ	FTM-FTA	РСТ	R	eboun	ds TOT	AST			BLK	PTS	A RPG	APG	PP 6
NBA PLA SEASON/TEAN 2010-11 IND 2011-12 IND 2012-13 IND	G-GS 5-5	STA MIN 133	FGM-FGA 10-33 37-95 119-277	PCT .303 .389 .430	3-Pt. FG FGM-FGA 3-13 11-41 34-104	PCT .231	FTM-FTA 7-8	PCT .875	R OFF 5	eboun DEF 20 58 125	ds TOT 25	AST 5	STL 7	TO 7	BLK 10	PTS 30 107 365	4 RPG 5.0	APG 1.0 2.4 5.1	es PP 6 9 19
NBA PLA SEASON/TEAN 2010-11 IND 2011-12 IND	G-GS 5-5 11-11	MIN 133 371	FGM-FGA 10-33 37-95 119-277 138-315	PCT .303 .389 .430 .438	3-Pt. FG FGM-FGA 3-13 11-41	PCT .231 .268	FTM-FTA 7-8 22-28	PCT .875 .786	R OFF 5 15	eboun DEF 20 58	ds TOT 25 73	AST 5 26	STL 7 18	TO 7 21	BLK 10 4	PTS 30 107	RPG 5.0 6.6	APG 1.0 2.4 5.1 3.8	es PP 6 9 19 22
NBA PLA SEASON/TEAN 2010-11 IND 2011-12 IND 2012-13 IND	G-GS 5-5 11-11 19-19	MIN 133 371 780	FGM-FGA 10-33 37-95 119-277	PCT .303 .389 .430 .438 .438 .455	3-Pt. FG FGM-FGA 3-13 11-41 34-104	PCT .231 .268 .327	FTM-FTA 7-8 22-28 93-128	PCT .875 .786 .727	R OFF 5 15 16	ebound DEF 20 58 125 132 44	ds TOT 25 73 141 145 53	AST 5 26 96 73 30	STL 7 18 25 41 14	TO 7 21 75	BLK 10 4	PTS 30 107 365	RPG 5.0 6.6 7.4	APG 1.0 2.4 5.1 3.8 4.3	es PP 6 9 19 22 27
NBA PLA SEASON/TEAN 2010-11 IND 2011-12 IND 2012-13 IND 2013-14 IND	G-GS 5-5 11-11 19-19 19-19	MIN 133 371 780 781	FGM-FGA 10-33 37-95 119-277 138-315	PCT .303 .389 .430 .438	3-Pt. FG FGM-FGA 3-13 11-41 34-104 52-129	PCT .231 .268 .327 .403	FTM-FTA 7-8 22-28 93-128 101-128	PCT .875 .786 .727 .789	R OFF 5 15 16 13	ebound DEF 20 58 125 132	ds TOT 25 73 141 145	AST 5 26 96 73	STL 7 18 25 41	TO 7 21 75 49	BLK 10 4 9 7 5 2	PTS 30 107 365 429	RPG 5.0 6.6 7.4 7.6	APG 1.0 2.4 5.1 3.8	

NBA, fourth in franchise history) on 528 attempts (ninth in the NBA, fifth in franchise history) while shooting 86.0 percent from the foul line (21st in the NBA). Recorded a career-high 152 steals. Scored in double figures in 78 games, including new career highs with 51 games of 20 or more points and 21 games with 30 or more. Became the first Pacers player in NBA franchise history to score 40 or more points three times in one season, and the first player since Chuck Person in 1988-89 to score 45 or more points twice. In the win at Washington, 11/24. he scored 40 points and teamed with C.J. Miles (32) to become the first Pacers' duo since the 1977-78 season to post 40+/30+ scoring totals in the same game. Set a new career high with 48 points while shooting 15-27 from the field, 8-11 from three-point range and 10-13 from the free throw line at Utah. 12/5. Scored 20 points and set a new career high with seven steals at Houston on 1/10. Named Eastern Conference Player of the Month for November after averaging 27.2 points, 8.1 rebounds and 4.4 assists per game through the opening month of the season, Earned his fourth-career Eastern Conference Player of the Week honor after averaging 37.3 points, 6.7 rebounds and 2.3 assists per game from Nov. 24-29. He finished 30 or more points in three straight games for the first time in his career while shooting 54.7 percent from the field, 57.1 percent from three-point range and 86.7 percent from the free throw line during that span. Made his third-career All-Star Game appearance in February after being voted as a starter for the second time in his career. Passed the 5,000-point barrier in the win over Miami, 12/11, Grabbed the 3,000th rebound of his career against Milwaukee, 12/31, Recorded the 1,000th assist of his career at Denver, 1/17. Scored his 6,000th point in the win over Boston, 3/15, Recorded one DNP-CD, during the regular season finale at Milwaukee. 4/13. 2014-15: Appeared in the final six games of the regular season, averaging 8.8 points, 3.7 rebounds and 1.0 assists in 15.2 minutes per game. Scored in double figures in four of his six appearances. Placed on the inactive list for the first 76 games of the regular season while rehabilitating a broken right leg. Made his season debut on April 5 as he finished with a season-high 13 points on 5-for-12 shooting and

3-for-6 from three-point range to go with two rebounds, two assists and two steals in 15 minutes off the bench in the win over Miami, 2013-14: Finished ninth in the NBA and fifth in Pacers' NBA-franchise history with a career high 1.737 points during the regular season (21.7 points per game). Led the team and ranked fourth in the league with a career-high 151 steals in the regular season. Set new career highs in free throws made (401), free throw attempts (464), and free throw percentage, finishing ninth in the NBA at 86.4 percent. Tied Danny Granger's 2008-09 mark for third in franchise history with 182 three-point field goals during the regular season. His career-high 500 three-point attempts ranked second behind Reggie Miller (536, 1996-97) in club history. Averaged 6.8 rebounds per game with 13 games with 10 or more boards. Registered 50 games with 20 or more points - most in his career including 11 games with 30 or more. The Pacers posted a 38-12 record when George scored 20+ points and an 8-3 mark when he reached 30 or more. Led the team in scoring in 49 games, rebounding 23 times and assists in 14 games. Became the first Pacer since Jermaine O'Neal (December, 2003) to earn Eastern Conference Player of the Month recognition in November after averaging 23.6 points, 6.1 rebounds, 3.3 assists and 2.1 steals per game in the opening month of the season. Earned Player of the Week honors twice during the regular season, becoming the second player in franchise history to receive the honor twice in one season (Ron Artest, 2003-04). He averaged 25.1 points, 7.9 rebounds and 4.0 assists per game in the week of Nov. 10. Also led the team to a 3-0 mark while averaging 23.2 points and shooting 61.9 percent from three-point range (13-for-21) in the week of Jan. 19. Scored a career-high 43 points at Portland, 12/2. Also set new career-highs by shooting 16-for-30 from the field and hit seven of his career-high 15 three-point attempts. His 15 three-point field goal attempts came one shy of the franchise record for most in one game held by Reggie Miller (at Milwaukee, 4/18/93), Recorded his secondcareer regular season triple-double with 10 points, 12 rebounds and a season-high 10 assists against Chicago. 3/21. Finished with 13 games with 10 or more rebounds and 12 double-doubles during the regular season. 2012-13: The NBA's KIA Most Improved Plaver for the 2012-13 season, he was the only player in the NBA to average at least 17.0 points, 7.5 rebounds, 4.0 assists and 1.75 steals per game Farned All-NBA Third Team and NBA All-Defensive Second Team honors Finished 10th in the NBA with 170 3-pt FG and second in the Eastern Conference behind Atlanta's Kyle Korver (189), Posted a team-high 23 double-doubles, including his first career triple-double vs. Charlotte, 2/13 (23 points, 12 rebounds and a career-high 12 assists). Including three 30-point games, he tallied 20 or more points 34 times. The first Indiana player to be named the NBA Eastern Conference Player of the Week since Danny Granger in 2007-08, he

led the Pacers to a 3-0 record in the week ending Dec. 16 with averages of 23.3 ppg. 7.0 rpg. 4.3 apg and 1.7 spg. Second on the team with an average of 7.6 rebounds per game, his 23 games with 10 or more boards featured a career-best 17 in the Pacers' double-overtime win over Sacramento, 11/3, 2011-12: Finished with averages of 12.1 points. 5.6 rebounds. 2.4 assists and 1.6 steals per game. Shot .440 from the field. .385 from three-point range and .802 from the free throw line. Scored in doublefigures in 43 games, and 20 or more eight times. His 108 steals ranked sixth in the league. Ranked 14th in the NBA with a steals-to-turnover ratio of 0.923-to-1. Recorded a season-high 16 rebounds, including 13 defensive boards. in the Pacers' win over Oklahoma City. 4/6. Scored the 1,000th point of his NBA career against the Knicks, 3/17. 2010-11: Averaged 7.8 points. 3.7 rebounds and 1.1 steals per game to earn NBA All-Rookie Second Team recognition. After making appearances in just eight of the season's first 29 games, and being on the Pacers' inactive list for 15 straight (11/28 to 12/28), he played in every one of the team's remaining 53 games and started the final 19. In his 19 starts, he shot better than 34 percent from 3-pt range (13-38), as opposed to 28 percent (28-100) as a reserve. Scored a season-high 23 points on 9-15 FG and 5-6 3-pt FG to go with six rebounds and four assists vs. Washington, 4/6. Was 7-11 from beyond the arc in the final six games. Shot 76.2 percent (77-101) from the foul line in 2011-12 and ranked eighth among NBA rookies with 50 or more games. Grabbed at least five boards 19 times with a season-high 10 vs. Philadelphia, 3/8.

PLAYOFFS

Appeared in 65 games (65 starts), averaging 19.0 points, 7.3 rebounds. 4.0 assists and 1.7 steals per game in his playoff career. Owns postseason shooting percentages of .423 from the field, .366 from three-point range and .803 from the free throw line. Has recorded 18 playoff doubledoubles, including one triple-double with 23 points, 11 rebounds and 12 assists vs. Atlanta, 4/21/13, 2016-17: Started all four games during Indiana's First Round series against Cleveland and led the team with 28.0 points, 8.8 rebounds and 7.3 assists per game. Shot 38.6 percent from the field, 42.9 percent from three-point range and 86.7 percent from the free throw line. Scored at least 29 points in three of the four games with two games of 30+ points. Led the Pacers with 36 points. 15 rebounds and nine assists in Game 3 against the Cavaliers, 4/20, 2015-16: Started all seven games in Indiana's First Round series against the Raptors. Led all NBA players through the First Round in scoring with an average of 27.3 points per game to go with 7.6 rebounds, 4.3 assists and 2.0 steals per game. Shot 42.7 percent from the field and 41.9 percent from three-point range. Made and attempted at least 10 free throws in four of the team's seven games. Finished with 20 or more points in six games with two

games of 30 or more. Tied his playoff career high with 39 points as he shot 11-for-19 from the field. 5-for-11 from three-point range and 12-for-12 from the free throw line in Game 5 at Toronto, 4/26. Recorded three doubledoubles with a high of 12 rebounds in Game 7. 5/1. 2013-14: Started all 19 games in the Pacers' run to the Eastern Conference Finals, Averaged 22.6 points, 7.6 rebounds. 3.8 assists and 2.2 steals per game. Scored 20 or points in 12 games, including three games with 30 or more. Recorded a double-double in six of the seven games in the First Round series against the Hawks, including one in each of the first five games. Tied a playoff careerhigh with 14 rebounds to go with 12 points in Game 3 at Atlanta, 4/24, Averaged 23.9 points, 10.7 rebounds, 4.6 assists and 2.4 steals per game in seven games against Atlanta. Tied an Indiana-franchise playoff record with seven three-point field goals as he scored a career-high 39 points in the Game 4 road win at Washington, 5/11. Scored 37 points, including 21 in the fourth guarter (most in any period in his playoff career) in Indiana's Game 5 win over Miami, 5/28. 2012-13: Started all 19 playoff games as the Pacers reached the Eastern Conference Finals, Averaged a team-high 19.2 points, 7.4 rebounds. 5.1 assists, and 1.3 steals per game while shooting 43.0 percent from the field. Scored in double figures in 17 of the 19 games with 11 games of 20 or more. Posted five double-doubles, including his first career playoff tripledouble in Game 1 vs. Atlanta, 4/21, with 23 points, 11 rebounds, and a postseason career-high 12 assists. Scored 18 points and set a postseason career-high with 14 rebounds vs. New York, 5/14, Averaged 19,4 points per game and shot 44.1 percent from three-point range in the Eastern Conference Finals against Miami. 2011-12: Started all 11 games as the Pacers reached the Eastern Conference Semifinals, averaging 9.7 points. 6.6 rebounds and 2.4 assists per game while shooting 38.9 percent from the field. Scored in double-figures in six games with a high of 17 points in Game 2 vs. Orlando. 4/30. Recorded two double-doubles, including the first of his playoff career with 10 points and 11 rebounds in the Game 2 win at Miami, 5/15. 2010-11: Started all five games of the Pacers' First Round series with Chicago. averaging 6.0 points, 5.0 rebounds and 2.0 blocks in 26.4 minutes per game. Led the team with 10 blocked shots in the series, including a career-high four blocks in Game 2 at Chicago, 4/18.

ALL-STAR

Selected to appear on the Eastern Conference All-Star team four times and has started twice.

USA BASKETBALL

In his first game action in international play, George helped the United States Men's National Team earn the gold medal at the 2016 Olympic Games in Rio de

Janiero, Brazil. Appeared in all eight games and made two starts during the Olympics while finishing fourth on the team in scoring with 11.3 points per game to go with 4.5 rebounds and 1.9 assists per game. Led the United States with 12 steals. Shot 45.0 percent from the field, 28.0 percent from three-point range and 85.0 percent from the free throw line.

PERSONAL

The son of Paul and Paulette George, he has two older sisters - Teiosha, who played basketball at Pepperdine, and Portala, who played volleyball at CSU-San Bernardino. He enjoys listening to music, fishing, playing video games, hanging out with friends, and bowling. While at Fresno State, he was a participant and volunteer for "Read to Achieve". Spokesperson for the American Heart Association. During his senior season at Pete Knight H.S., he averaged 25 points, 12 rebounds, three assists, and three steals per game. He was named Golden League Most Valuable Player, Antelope Valley Press Player of the Year, and a member of the Daily News 2007-08 All-Area Boys' basketball team. He also participated in the Battle of the Valley All-Star Game.





JERAMI GRANT

POSITION: Forward HEIGHT: 6-9 WEIGHT: 220

BIRTHDATE 3/12/94

BIRTHPLACE Portland, Ore.

College Syracuse

HOW ACQUIRED

Acquired from the Philadelphia 76ers on 11/1/16 along with a trade exception in exchange for forward Ersan Ilyasova and a protected draft pick

CURRENT NBA SEASON 4th NBA season



CAREER AVERAGES

Appeared in 222 games (67 starts), averaging 7.2 points, 3.4 rebounds, 1.2 assists and 1.20 blocks in 22.4 minutes per game.

2016-17 SEASON AVERAGES

Appeared in 80 games (four starts) with Philadelphia and Oklahoma City, averaging 5.5 points, 2.6 rebounds and 0.99 blocks in 19.1 minutes per game. In 78 games (four starts) with the Thunder, averaged 5.4 points, 2.6 rebounds and 0.96 blocks in 19.1 minutes per game.

2016-17 NOTES

Shot 43.1 percent (25-of-58) from corner threepoint range. Scored in double figures nine times. Grabbed five or more rebounds 10 times. Blocked two or more shots 21 times. Seasonhigh tying 15 points twice vs. Atlanta (12/19) and vs. Chicago (2/1). One DNP – Coach's Decision.

NBA CAREER

2015-16: Appeared in 77 games, averaging 9.7 points, 4.7 rebounds, 1.8 assists. Scored a career-high tying 21 points on two separate occasions, against Detroit (1/27) and MIL (4/10). Recorded five blocks in a game on five different occasions. Recorded 127 total blocks. Scored in double-figures 34 times including four efforts of 20-plus points. Three doubledoubles. Three DNP - Coach's Decision. 2014-15: Appeared in 65 games as a rookie (11 starts), averaging 6.3 points, 6.0 rebounds, 1.2 assists and 1.05 blocks in 21.2 minutes per game. Scored 18 points against CLE (2/2). Recorded career-best eight blocks against New York Knicks (1/21). Scored in double figures 15 times. 12 games on the Inactive List. Three games DNP - Coach's Decision.

COLLEGE

2013-14 (Sophomore Season): Started 20

of 32 games in his second season and led the Orange in rebounding and finished third in scoring. He finished eighth in the ACC in rebounding, racked up seven double-doubles and grabbed a career-high 14 rebounds against NC State. In November, he was chosen to the EA Sports Maui Invitational All-Tournament team after helping Syracuse beat Minnesota, California and Baylor for the championship. 2012-13 (Freshman Season): Made his collegiate debut in the season opener against San Diego State. He recorded his first career points versus Wagner. Grant had 13 points against Villanova. He reached double figures for the second consecutive game with 10 points in 35 minutes at Louisville. Recorded 12 points and tied his season high with two steals at Villanova. In his first career start at Pittsburgh he played a season-high 40 minutes. Was 6-for-8 from the field and 2-for-2 from the free-throw line for a season-high 14 points against Notre Dame. He pulled down a season-best nine rebounds at Conneticut. Grant scored five points and tallied eight rebounds against Montana in the first round of the NCAA Tournament. He played 17 minutes and grabbed seven rebounds in the Final Four game with Michigan.

REGULAR	SEASON Career H	lighs
Minutes		Philadelphia vs Milwaukee
FGM		Philadelphia vs Detroit
FGA		Philadelphia vs Indiana
3FGM		OKC vs LA Clippers (7 Times)
3FGA		Philadelphia at Chicago
FTM		Philadelphia vs Washington
FTA		Philadelphia vs Washington
OR		Philadelphia vs Toronto
DR		niladelphia vs Orlando (Twice)
TR		delphia vs LA Clippers (Twice)
Assists	62/10/16	Philadelphia vs Sacramento
Steals		Philadelphia vs Denver
то	54/2/16Phi	ladelphia vs Indiana (4 Times)
Blocks		Philadelphia vs New York
Points		Philadelphia vs Milwaukee



					3-Pt. FG				R	ebound	ds						A	verage	es.
SEASON/TEAM	G-GS	MIN	FGM-FGA	PCT	FGM-FGA	PCT	FTM-FTA	PCT	OFF	DEF	тот	AST	STL	то	BLK	PTS	RPG	APG	PP
14-15 PHI	65-11	1377	124-352	.352	49-156	.314	114-193	.591	49	149	198	79	40	85	68	411	3.0	1.2	6.
15-16 PHI	77-52	2066	251-599	.419	35-146	.240	212-322	.658	99	262	361	135	54	110	127	749	4.7	1.8	9
16-17 PHI	2-0	41	6-17	.353	0-2	.000	4-8	.500	0	6	6	0	0	3	4	16	3.0	0.0	8
16-17 OKC	78-4	1490	146-311	.469	43-114	.377	86-139	.619	38	161	199	46	33	41	75	421	2.6	0.6	5.
TOTALS	22-67	4974	527-1279	.412	127-418	.304	416-662	.628	186	578	764	260	127	239	274	1597	3.4	1.2	7.

NBA PLA	YOFF	STA	TISTICS	\$															
					3-Pt. FG				R	eboun	ds							Average	es
SEASON/TEAM	G-GS	MIN	FGM-FGA	PCT	FGM-FGA	PCT	FTM-FTA	PCT	OFF	DEF	TOT	AST	STL	то	BLK	PTS	RPG	APG	PPG
16-17 OKC	5-0	111	19-31	0.613	2-6	0.333	6-7	0.857	7	12	19	4	1	3	2	46	3.8	0.8	9.2
Totals	5-0	111	19-31	0.613	2-6	0.333	6-7	0.857	7	12	19	4	1	3	2	46	3.8	0.8	9.2
100 C				1.2	C 1	- 25		28			1.24			100			1.00		



BIRTHDATE 12/19/91

BIRTHPLACE Webster. Texas

COLLEGE Stanford

HOW ACQUIRED Selected by Oklahoma City in the first round (No. 29 overall) of the 2014 NBA Draft.

CURRENT NBA SEASON 3rd NBA season



2016-17 SEASON AVERAGES

Appeared in two games, averaging 7.0 points, 4.5 rebounds, 1.5 assists and 1.50 blocks in 15.4 minutes per game.

2016-17

JOSH HUESTIS

POSITION: Forward HEIGHT: 6-7 WEIGHT: 230

Recorded career-high tying seven points in careerhigh 24 minutes vs. Denver (4/12). In that game also blocked a career-best three shots. 73 games on the Inactive List. Seven DNP – Coach's Decision. Was assigned to the Blue on 15 separate occasions. The Blue was 20-12 when he played with the team.

NBA G LEAGUE

2016-17: In 32 games (all starts) with the Blue, averaged 14.6 points, 6.2 rebounds, 1.3 assists and 1.72 blocks in 32.1 minutes. Recorded two doubledoubles. Scored 20-plus points seven times and reached double-figure scoring 25 times. Grabbed 10 or more rebounds three times. Blocked three or more shots nine times. 2015-16: Appeared in 25 games (25 starts) with the Blue and averaged 12.7 points, 5.3 rebounds and 1.44 blocks in 32.1 minutes. Scored in double-figures 17 times including 20-plus points three times. One 10-plus rebounds game. One doubledouble. Led team in scoring twice and rebounds once. 2015-16: Appeared in 25 games (25 starts) with the Blue and averaged 12.7 points, 5.3 rebounds and 1.44 blocks in 32.1 minutes. Scored in double figures 17 times including 20-plus points three times. One 10-plus rebounds game. One double-double. Led team in scoing twice and rebounds once. 2014-15: In 44 games (43 starts) with the Oklahoma City Blue, averaged 10.3 points, 5.7 rebounds, 1.1 assists and 1.6 blocks in 33.1 minutes. Finished 13th overall in the NBAGL for blocks per game (1.6) and 21st in threepointers made per game (1.9). His 1.6 blocks per game ranked second among NBAGL players listed at or below a height of 6-7. One of only two players in the NBAGL to average over 1.5 blocks and 1.5 threepoint field goals per game. Sunk a career-high seven three-pointers en route to a career-best 24 points at lowa on 1/31. Swatted a career-best six shots to go with 17 points and seven rebounds at Austin on 12/6. Scored a then career-high 21 points on 7-of-9 shooting (including 4-of-5 from three) in a win over Rio Grande Valley on 12/10. Grabbed a career-best 11 boards on 1/3 at Texas. Tallied 21 points on 7-of-10 shooting (5of-8 from three) in a win over Austin on 1/24. Scored in double figures in 23 games. Three games of 20+ points. Three double-doubles. Four games of 10+ rebounds.

PLAYOFFS

2017: DNP - Coach's Decision **2016:** Logged 10 minutes of play and averaged 1.5 points and 1.5 rebounds. Scored his first playoff bucket at Dallas on 4/21. Made his NBA postseason debut in Game 1 vs Dallas on 4/16.

COLLEGE

2013-14 (Senior): Averaged 11.2 points, 8.2 rebounds,



NBA REGULAR SEASON STATISTICS

					3-Pt. FG				F	Rebour	ds							Averag	es
SEASON/TEAM	G-GS	MIN	FGM-FGA	PCT	FGM-FGA	PCT	FTM-FTA	PCT	OFF	DEF	TOT	AST	STL	то	BLK	PTS	RPG	APG	PPO
15-16 OKC	5-0	55	5-12	.417	4-6	.667	0-4	.000	2	8	10	0	1	3	2	14	2.0	0.0	2.
16-17 OKC	2-0	31	6-11	.545	2-4	.500	0-1	.000	4	5	9	3	0	9	3	14	4.5	1.5	7.
TOTALS	7-0	86	11-23	.478	6-10	.600	0-5	.000	6	13	19	3	1	19	5	28	2.7	1.5	4.
NBA PLA	YOFF	STA	TISTICS	}															
					3-Pt. FG				F	Rebour	ds						A	verage	es
SEASON/TEAM	G-GS	MIN	FGM-FGA	PCT	FGM-FGA	PCT	FTM-FTA	PCT	OFF	DEF	TOT	AST	STL	то	BLK	PTS	RPG	APG	PPO
15-16 OKC	2-0	10	1-3	.333	1-2	.500	0-0	.000	1	2	3	0	0	0	0	3	1.5	0.0	1.
16-17 OKC	0-0	0	0-0	.000	0-0	.000	0-0	.000	0	0	0	0	0	0	0	0	0.0	0.0	0.
TOTALS	2-0	10	1-3	.333	1-2	.500	0-0	.000	1	2	3	0	0	0	0	3	1.5	0.0	1.
	_	-	_		_					_							-	_	

1.2 assists, 1.9 blocks and 35.2 minutes in 36 games. Named to Pac-12 Defensive Team. Stanford's all-time leading shot blocker. Blocked 69 shots in 2013-14 and 190 over his career. Scored in double figures in 19 of 36 games played. Scored a season-high 22 points twice, against Arizona and UCLA. Scored 18 points twice, against Texas Southern and Northwestern. Blocked a season-high five shots against UCLA. Grabbed a season-high 18 rebounds against USC. Grabbed double digit rebounds in 10 of 36 games played, 2012-13 (Junior): Averaged 10.5 points, 9.0 rebounds, 2.1 blocks and 32.1 minutes in 34 games. Named to Pac-12 Defensive Team. Scored a seasonhigh 22 points against USC. Blocked a season-high 10 shots against Seattle. Blocked eight shots against Belmont. Grabbed a season-high 14 rebounds twice, against Belmont and Lafayette. 2011-12 (Sophomore): Averaged 5.3 points, 4.8 rebounds, 2.1 blocks and 20.1 minutes in 37 games. Named Pac-12 Defensive Team Honorable Mention and Pac-12 All-Academic Honorable Mention. Scored a season-high 13 points twice, against Colorado and Utah. Grabbed a season-high 11 rebounds against Fresno State. 2010-11 (Freshman): Averaged 2.2 points and 2.0 rebounds in 9.9 minutes per game. Scored a seasonhigh 11 points against USC. Grabbed a season-high six rebounds against UC Riverside.

PERSONAL

Given name is Josh Sutton Huestis. Born in Webster, Texas. 2010 graduate of C.M. Russell High School in Great Falls, Mont. Has three brothers - Christian, Derius and Holden, and one sister, Kava.

Minutes	2404/12/17	OKC vs. Denver
Field Goals	304/12/17	OKC vs. Denver (Twice)
Field Goal Attempts	704/12/17	OKC vs. Denvei
Three-Point Field Goa	ls . 204/06/16	OKC at Portland
Three-Point Attempts	202/01/17	OKC vs. Chicago (Twice)
Free Throws		• · · ·
Free Throw Attempts.	204/06/16	OKC at Portland (Twice)
 Offensive Rebounds	204/12/17	OKC vs. Denver (Twice)
Defensive Rebounds.	604/06/16	OKC at Portland
Rebounds	604/06/16	OKC at Portland
Assists	204/12/17	OKC vs. Denver (Twice)
Steals	104/06/16	OKC at Portland
Turnovers	204/06/16	OKC at Portland
Blocked Shots	304/12/17	OKC vs. Denver
Points	704/12/17	OKC vs. Denver (Twice)



BIRTHDATE

BIRTHPLACE Brooklyn, N.Y.

COLLEGE Kentucky

HOW ACQUIRED

Selected by Oklahoma City in the second round (No. 48 overall) of the 2015 NBA Draft.

CURRENT NBA SEASON Rookie

POSITION: Center HEIGHT: 7-0 WEIGHT: 255

DAKARI JOHNSON

2016-17 G LEAGUE AVERAGES

Appeared in 49 games (49 starts) and averaged 18.5 points, 7.9 rebounds, 2.2 assists and 1.27 blocks in 29.0 minutes

2016-17 G LEAGUE NOTES

Named First Team All-NBA G League. Earned Performer of the Week Honors on Feb. 6. Named to the Western Conference G League All-Star Team. Named Second Team All-Showcase. Set a career-high in rebounds with 15 on 12/17 vs. Grand Rapids. Earned Player of the Month honors for November. Set a career high in blocks (5) at Canton on 11/26. Recorded a career-high 30 points vs Texas on December 2. 13 double-doubles, a new single-season career high. Named NBA G League Performer of the Week on Nov. 20.

NBA G LEAGUE

2015-16: Named First Team All-NBA G League. Earned Performer of the Week Honors on Feb. 6. Named to the Western Conference G League All-Star Team. Named Second Team All-Showcase. Set a career-high in rebounds with 15 on 12/17 vs. Grand Rapids. Earned Player of the Month honors for November. Set a career high in blocks (5) at Canton on 11/26. Recorded a career-high 30 points vs Texas on December 2. 13 double-doubles, a new single-season career high. Named NBA G League Performer of the Week on Nov. 20.

COLLEGE

In 78 games at Kentucky, averaged 5.8 points, 4.3 rebounds and 0.8 blocks in 15.2 minutes. 2014-15 (Sophomore): In 39 games, averaged 6.4 points, 4.6 rebounds and 0.9 blocks in 16.3 minutes. Tallied double-figures in scoring in 11 contests and rebounding on three occasions and collected two double-doubles. Recorded four blocks, twice, vs. UCLA and Buffalo. Helped Kentucky become the first team to ever post a 38-0 record before falling to Wisconsin in the Final Four National Semifinal. The win total tied for the most in NCAA history. The Wildcats, who won both the SEC regular-season and tournament crowns, became the first team to reach the NCAA Tournament semifinals with an undefeated record since UNLV in 1991. Played in two consecutive Final Fours. 2013-14 (Freshman): In 39 games (18 starts), averaged 5.2 points and 3.9 rebounds. Started every game in the postseason. Tallied 10 points and seven rebounds - including five on the offensive end -- to help UK get past Wisconsin in the Final Four National Semifinal. Notched a season high in scoring with 15 points. while adding six rebounds in a season-high 31 minutes,

against Louisville in the Sweet 16. Grabbed a career-high 11 rebounds and scored nine points vs. LSU in the SEC Tournament.

PERSONAL

Son of Makini Campbell. Comes from a family of basketball players, including his mother who played collegiately at Long Island University. An uncle (Kojo Campbell) suited up for Stony Brook, while a cousin (Michael Murray) played at Coppin State. Averaged 17.0 points, 11.0 rebounds and 4.3 blocks per game in his only season at Montverde Academy in Florida. Led his high school squad to a national championship at the National High School Invitational where he claimed MVP honors. Named a McDonald's All-American as well as a Jordan Brand Classic selection. Represented the U.S. at the 2012 FIBA U17 World Championship where Team USA compiled an 8-0 record en route to a gold medal.



					3-Pt. FG				F	Rebour	ds						A	verage	es
SEASON/TEAM	G-GS	MIN	FGM-FGA	PCT	FGM-FGA	PCT	FTM-FTA	PCT	OFF	DEF	тот	AST	STL	то	BLK	PTS	RPG	APG	PP
15-16 OKC Blue	50-47	1380	251-474	.530	0-1	.000	0-1	.000	136	268	404	100	33	80	58	617	8.1	2.0	12
16-17 OKC Blue	49-49	1421	344-618	.557	2-12	.167	216-316	.684	150	237	387	112	41	121	62	906	7.9	2.2	18
TOTALS	99-96	2802	595-1092	.545	2-13	.154	331-514	.644	286	505	791	212	74	201	120	1523	8.0	0.7	15
NBA G LI	EAGU	E PL	AYOFF	STAT															
																		verage	
					3-Pt. FG				F F	Rebour	as						A		
SEASON/TEAM	G-GS	MIN	FGM-FGA	РСТ	3-Pt. FG FGM-FGA	РСТ	FTM-FTA	РСТ	OFF	DEF	TOT	AST	STL	то	BLK	PTS	RPG	APG	PF
SEASON/TEAM 16-17 OKC Blue	G-GS 6-6	MIN 179	FGM-FGA 55-87	PCT .632		PCT	FTM-FTA 39-52	PCT .750				AST 8	STL 2	то 16	BLK 5	PTS 149			



BIRTHDATE 3/14/89

BIRTHPLACE Washington D.C.

COLLEGE Kentucky

HOW ACQUIRED Signed on 7/10/17

NBA EXPERIENCE 8th Season



2016-17 SEASON

Appeared in 65 contests, averaging 6.8 points, 4.5 rebounds and 24.6 minutes. Shot .372 (94-253) from three-point range. Inactive for four games, DND 10 times, NWT once and DNP-CD twice. Averaged 5.4 points, 4.1 rebounds and 22.6 minutes in eight games as a starter. Scored in double digits 21 times. Had four games with 10+ rebounds, including one double-double. Topped the bench in scoring 12 times. Led the team in rebounds six times and assists once. Scored 15 points Apr. 9 at New York; tied a season-best with six field goals. Made first start of the season Jan. 10 vs. Boston. Missed four games (Jan. 1-7) with a strained left knee. Left in the second quarter with a strained left knee Dec. 29 at Phoenix. Scored 15 points Dec. 26 at Portland: tied a career high with five made three-pointers on a career-high 11 attempts. Did not play (rest) Dec. 20 vs. Brooklyn. Scored a season-high 17 points (6-8 FG, 4-5 3PT, 1-1 FT) Dec. 3 vs. Atlanta. Recorded 14th career double-double with 14 points and a career high-tying 13 rebounds Nov. 30 vs. Memphis. Had a careerhigh four steals Nov. 23 at Houston. Scored in double figures in consecutive games (Nov. 20-21); totaling 25 points. Contributed 14 points in a season-high 36 minutes Nov. 21 at L.A. Clippers. Blocked a career-high five shots Oct. 31 vs. Denver.

NBA CAREER

Has career averages of 7.9 points, 4.7 rebounds and 24.0 minutes in 477 games (73 starts) with Houston, Sacramento and Toronto. Averaging 8.0 points, 4.7 rebounds and 23.8 minutes as a starter. Shooting .459 (1,516-3,302) from the floor and .368 (411-1,117) from three-point range. Has 11 career 20-point performances. Collected 10 or more rebounds 27 times with 14 career double-doubles. Owns career playoff averages of

8.6 points, 4.5 rebounds and 28.6 minutes in 31 outings. 2015-16: Averaged 6.9 points, 4.3 rebounds and 25.6 minutes in 79 games as a reserve. Made a career-best 106 threepointers (106-293), shooting 36.2 percent. Scored in double figures in 22 games. Paced the squad in bench points 18 times. Dressed but did not play (rest) Apr. 12 vs. Philadelphia. Recorded 12 points with seven boards Apr. 2 at San Antonio. Scored in double figures a season high-tying three straight games (Mar. 25-28). Left the game with a sore left ankle in the fourth quarter Mar. 18 vs. Boston. Scored in double figures in three straight games (Jan. 9-18), averaging 11.3 points. Dished out a season-high five assists Dec. 26 at Milwaukee. Scored a season-best 18 points Dec. 20 vs. Sacramento: made four three-pointers. Led the team with a seasonhigh 10 rebounds Dec. 5 vs. Golden State. Grabbed a team-high nine rebounds Nov. 28 at Washington. Recorded a team high-tying three assists Nov. 4 at Oklahoma City. Led the bench with a then season-high 16 points Nov. 1 vs. Milwaukee. Scored a bench-high

NBA REGULAR	R SEASON	Career Highs
Minutes	42 4/5/13	Houston at Dallas
FGM	11 11/28/12	Houston at OKC
FGA	18 11/28/12	Houston at OKC
3FGM	5 12/26/16	Toronto at Portland (Twice)
3FGA	11 12/26/16	Toronto at Portland
		Toronto at Memphis (Twice)
FTA	711/23/13	Toronto at LA Clippers (3 Times)
OR	712/22/14	Toronto at Chicago
DR	10 11/30/16	Toronto at Memphis (Twice)
TR	13 11/30/16	Toronto at Memphis (6 Times)
Assists	64/3/15	Toronto at Brooklyn (3 Times)
Steals	4 11/23/16	Toronto at Houston
то	4 1/5/14	Toronto at Miami
Blocks	5 10/31/16	Toronto at Denver
Points	27 11/28/12	Houston at OKC

NBA REGULAR SEASON STATISTICS

					3-Pt. FG				R	lebour	ds					A	verage	s	
SEASON/TEAM	G-GS	MIN	FGM-FGA	PCT	FGM-FGA	PCT	FTM-FTA	PCT	OFF	DEF	тот	AST	STL	то	BLK	PTS	RPG	APG	PP
10-11 HOU	52-6	868	149-267	0.558	0-2	0.000	30-42	0.714	86	114	200	41	17	31	37	328	3.8	0.8	6
11-12 HOU	64-1	1483	225-511	0.44	0-3	0	40-57	0.702	112	174	286	53	27	49	36	490	4.5	0.8	7
2-13 HOU/SAC	71-41	1775	319-623	0.512	51-132	0.386	48-63	0.762	113	224	337	81	31	61	40	737	4.7	1.1	10
3-14 SAC/TOR	65-13	1533	225-489	0.46	55-151	0.364	50-71	0.704	117	225	342	78	55	65	37	555	5.3	1.2	8
4-15 TOR	81-4	2156	240-535	0.449	105-283	0.371	63-80	0.788	127	306	433	155	60	54	44	648	5.3	1.9	
15-16 TOR	79-0	2020	204-493	0.414	106-293	0.362	29-34	0.853	77	265	342	94	53	65	32	543	4.3	1.2	6
	65-8	24.6	2.4-5.9	0.401	1.4-3.9	0.372	0.7-0.9	0.717	1	3.6	4.5	1.2	0.6	0.6	0.4	6.8	4.5	1.2	6
16-17 TOR																			
Fotals	477-73	24	3.2-6.9	0.459	0.9-2.3	0.368	0.6-0.9	0.744	1.5	3.2	4.7	1.2	0.6	0.8	0.5	7.9	4.7	1.2	
	477-73	24			8	0.368	0.6-0.9	0.744				1.2	0.6	0.8	0.5				
NBA POS	477-73	24				0.368 PCT	0.6-0.9 FTM-FTA	0.744 PCT		3.2 Rebour		1.2 AST	0.6 STL	0.8 TO	0.5 BLK		4.7 verage RPG		
NBA POS	477-73	24 ASON	STATIS	STICS	3-Pt. FG	РСТ			R	lebour	ds					A	verage	s	P 1
Totals NBA POS EASON/TEAM 3-14 TOR	477-73	24 ASON MIN	FGM-FGA	PCT .542	3-Pt. FG FGM-FGA	PCT .389	FTM-FTA	PCT .778	R	tebour DEF	ds TOT 47	AST 9	STL	то	BLK	APTS	verage RPG	s APG 1.3	P 1
Totals	477-73	24 SON MIN 199	FGM-FGA 26-48 15-27	PCT	3-Pt. FG FGM-FGA 7-18	РСТ	FTM-FTA 14-18	РСТ	R OFF 12	Rebour DEF 35	ds TOT	AST	STL 3	то 6	BLK 3	A PTS 73 41	verage RPG 6.7	s APG	P 1
Totals NBA POS SEASON/TEAM 3-14 TOR 4-15 TOR	477-73 TSEA G-GS 7-0 4-0	24 SON MIN 199 106	FGM-FGA	PCT .542 .556	3-Pt. FG FGM-FGA 7-18 7-15	PCT .389 .467	FTM-FTA 14-18 4-4	PCT .778 1.000	8 0FF 12 46	Bebour DEF 35 10	ds TOT 47 14	AST 9 58	STL 3 3	TO 6 3	BLK 3 0	A PTS 73	verage RPG 6.7 3.5	s APG 1.3 1.3	P 1

eight points during the season-opener Oct. 28 vs. Indiana. 2014-15: Averaged 8.0 points, with career highs of 5.3 rebounds and 26.4 minutes in 79 games. Averaged 8.0 points and 3.3 rebounds, shooting .500 (12-24) from the field in four starts. Grabbed a career-high 433 rebounds. Made a then career-best 105 three-pointers (105-283), shooting a .371 percent. Recorded three double-doubles. Scored in double figures in 37 games. Paced the squad in rebounds 11 times. Tied his career high with six assists in back-to-back games (Apr. 1-3). Recorded a team hightying four assists Mar. 24 at Detroit. Earned his third double-double with 14 points and a career high-tying 13 rebounds Jan. 23 at Philadelphia. Matched his career high with 13 rebounds Jan. 19 at Milwaukee. Gathered a career-high seven offensive rebounds Dec. 22 at Chicago. Scored in double figures in seven consecutive games (Dec. 8-19), averaging 12.7 points and shooting .633 (19-for-30) from three-point range. Set a career high with six assists Dec. 15 vs. Orlando. Recorded a season-high 19 points (five 3FG) with eight rebounds Dec. 8 vs. Denver; sent the game into overtime with a three-pointer with 28.9 seconds left in regulation time. Grabbed fiveor-more rebounds in six straight games (Nov. 21-30), totaling 51 boards. Recorded his second straight double-double with 10 points and a career high-tying 13 rebounds Nov. 30 at L.A. Lakers. Posted his first double-double of the season with 10 points and 12 rebounds Nov. 28 vs. Dallas. Tallied 16 points (7-11 FG) vs. Utah on Nov. 15. Netted 14 points, making four three pointers, Nov. 5 at Boston. 2013-14: Averaged 8.5 points, 5.3 rebounds and 23.6 minutes in 65 games (13 starts) with Sacramento and Toronto. Played in 48 games with the Raptors, averaging 9.1 points, 5.1 rebounds and 23.3 minutes. Averaged 11.4 points and 5.9 rebounds in seven games as a starter with the Raptors. Averaged 6.9 points, 5.8 rebounds and 24.4 minutes in 17 games (six starts) with Sacramento. Totaled 17 points (7-11 FG, 3-5 3FG) and five rebounds Apr. 9 vs. Philadelphia. Collected five-plus rebounds in a career high-tying eight consecutive games (Feb. 7-25). Scored in double figures in five straight games (Feb. 5-18), averaging 14.0 points. Made his first start for Toronto on Feb. 10 vs. New Orleans and scored a season-high 22 points on 7-for-11 shooting from the field. Scored the game-winning basket with 6.0 seconds left Jan. 27 at Brooklyn. Recorded his first double-double of the season Jan. 11 vs. Brooklyn with 14 points and a season-high 12 rebounds. Poured in 20 points Jan. 7 at Indiana; his first 20-point game as a Raptor. Had five points and five boards in his Toronto debut Dec. 13 vs. Philadelphia. Acquired from Sacramento on Dec. 9. Scored in double figures on four occasions with the Kings. 2012-13: Averaged 10.4 points, 4.7 rebounds, 1.1 assists and 25.0 minutes in 71 games (started 41) with Houston and Sacramento. Averaged 8.0 points, 4.8 rebounds, 1.3 assists and 23.2 minutes in 24 games (started three) with Sacramento. Averaged 11.6 points, 4.7 rebounds, 1.1 assists and 25.9 minutes in 47 games (started 38) for the Rockets. Scored in double-figures in 37 games (nine with Kings), 20 or more points in six contests (one with Kings). Grabbed 10 or more rebounds in five games (one with Kings). Recorded four double-doubles (one with Kings). Led Kings in rebounding in three games. Recorded a career-high 27 points (11-18 FG, 2-3 3pt, 3-4 FT), six rebounds, two assists, and one steal in 38 minutes at Oklahoma City on Nov. 28. 2011-12: In his second season with Houston, averaged 7.7 points, 4.5 rebounds and 23.2 mpg in 64 games (one start at center). Reached double-digit scoring 22 times, including one 20-point game. Posted three

double-figure rebounding games. Led (or tied) the Rockets in rebounds seven times. Finished the season with nine points (4-16 FG) and a season-high 11 rebounds vs. New Orleans on Apr. 26. Posted 10 points and 10 rebounds at Sacramento on Apr. 8, marking his lone double-double of the season. Led the Rockets with a then career-high 24 points (10-16 FG) in a 113-106 overtime win vs. Sacramento on Mar. 26; had 12 points (5-6 FG, 2-2 FT) in the fourth guarter and tied the game at 99 on a 22-foot jumper with 8.3 seconds left in regulation. Set a season high with four blocked shots Mar. 18 vs. Boston. Had 14 points and equaled his career-high four assists at Mar. 17 at the L.A. Clippers. Blocked Serge Ibaka at the rim with 1.7 seconds left to preserve a 104-103 win at Oklahoma City on Mar. 13. Pulled down 10 boards Mar. 2 vs. Denver. Made his only start of the season at center vs. Utah on Feb. 19, recording eight points and seven boards. 2010-11: In his rookie season with the Rockets, averaged 6.3 points, 3.8 rebounds in 16.7 mpg in 52 games (six starts). Stood 16th among NBA rookies in scoring average and 11th in rebounds per game. Had 12 double-figure scoring games, including his first career 20-point outing. Notched five double-figure rebounding performances and four double-doubles. Notched his third consecutive double-double with 14 points (7-11 FG) and a career-high 13 rebounds off the bench vs. Utah on Mar. 20; became the first Rockets rookie to record three or more consecutive double-doubles since Yao Ming in 2002-03. Recorded 18 points (8-12 FG), 12 boards and a season-best four blocks in his third start vs. Boston on Mar. 18. Made the first start of his career vs. Phoenix on Mar. 14, registering 12 points and 10 boards. Recorded 18 points (9-12 FG) and a season-high three steals Mar. 8 at Phoenix. Led Houston with a season-high 20 points (8-11 FG), five boards and two blocks Feb. 22 at Detroit. Recorded his first career double-double with 15 points (6-9 FG) and 10 boards vs. Toronto on Dec. 31. Made his NBA regular season debut at Oklahoma City on Dec. 15.

NBA G LEAGUE

Averaged 18.3 points (2010-11), 10.3 rebounds, 1.56 steals and 1.56 blocks in starting all nine games played with Rio Grande Valley. Scored 20 or more points in five contests.

PLAYOFFS

2016-17: Appeared in 10 games (1 start) and averaged 6.6 points, a career-high 3.9 assists, 3.9 rebounds and 1.4 steals in 18.5 minutes. 2015-16: Appeared in 20 games with nine starts. Averaged 7.7 points, 3.9 rebounds and a career playoff-high 29.2 minutes. Scored in double figures in four games, with one doubledouble. Had 10 points and six boards in a May 21 win vs. Cleveland. Started Game 7 on May 15 vs. Miami and recorded a double-double with 11 points and a career playoff-best 11 rebounds. Started Game 7 on May 1 vs. Indiana and totalled 11 points (3-5 3FG), 4 rebounds and 3 assists. Recorded 14 points (5-6 FG, 2-2 3FG, 2-2 FT) and six rebounds Apr. 18 vs. Indiana. 2014-15: Averaged 10.3 points, 3.5 rebounds and 26.5 minutes in the four-game series vs. Washington, Shot .556 (15-27) from the field, .467 (7-15) from threepoint range and 1,000 (4-4) from the foul line. Scored in double figures in three of the four games with 15 points (6-6 FG, 3-3 3FG) in Game 2 (Apr. 21). 2013-14: Averaged 10.4 points, 6.7 rebounds (second on the team) and 28.5 minutes in seven outings off the bench against the Nets. Shot .542 (26-48) from the field. Scored in double figures in three games. Totaled 12 points and a personal series hightving nine rebounds in Game 2 on Apr. 22 in Toronto. Had 17 points, going six-for-seven from the field and three-of-four from threepoint range, in Game 3 at Brooklyn on Apr. 25. Equaled series high with nine boards Apr. 27 in a Game 4 win at Brooklyn. Was a perfect five-for-five from the field and six-for-six from the line en route to 16 points in Game 7 on May 4 at Air Canada Centre; also corralled eight rebounds in a high of 34 minutes.

COLLEGE CAREER

An early entry candidate for the 2010 NBA Draft, finished his three-year career at Kentucky with averages of 16.1 points (.585, 617-1054 FG). 8.2 rebounds and 1.57 block in starting all 97 career games. Was one of five Wildcats picked in the opening round of the 2010 NBA Draft, which was the first time five players from one school were chosen in the first round of the draft. Became the 10th fastest player to reach the 1,000-point club at UK (58 games). Was a two-time All-SEC First Team pick as a junior and sophomore, as well as a second-team selection as a freshman. Earned first-team All-SEC, AP Honorable Mention All-America, USBWA All-District IV Team and NABC All-District 21 Second-Team honors as a junior. Was the only SEC player to rank in the league's top-five in scoring (17.9 points) and rebounding (9.3 rebounds) as a sophomore. Named first-team All-SEC and NABC Second-Team All-District in 2008-09. Led the SEC with 15 double-doubles in 2008-09, as well as becoming the first Wildcats player since Reggie Hanson in 1989 to record four straight double-doubles (Mar. 7-17). Garnered SEC Co-Freshman of the Year accolades by the league coaches. Was also named second-team All-SEC and NABC Second-Team All-District in 2007-08, adding SEC Freshman of the Week honors three times. His six double- doubles were the most for a UK freshman since Jamal Mashburn's six in 1990-91. Missed the final five games of 2007-08 with a stress fracture in his left ankle.

PERSONAL

Full name is Patrick Davell Patterson. Graduated from Kentucky with a degree in communications. Considers himself a movie fanatic and enjoys playing video games. Also played soccer as a youth and was a member of the Cub Scouts. Was a 2007 McDonald's All- American as a high school senior at Huntington High (Huntington, WV). Named the MVP of the 2006 National Basketball Players Association Top-100 Camp.



ANDRE ROBERSON

POSITION: Guard/Forward HEIGHT: 6-7 WEIGHT: 210

BIRTHDATE 12/04/91


BIRTHPLACE Las Cruces, N.M.

COLLEGE Colorado

HOW ACQUIRED

Drafted by Minnesota as the 26th overall pick of the 2013 NBA Draft. Oklahoma City acquired Roberson's draft rights from Golden State (who acquired the pick earlier in the evening from Minnesota) in exchange for the draft rights to Archie Goodwin (selected No. 29 overall) and cash considerations.

CURRENT NBA SEASON 5th NBA season



CAREER AVERAGES

Appeared in 256 games (230 starts) and averaged 4.5 points and 3.9 rebounds in 21.9 minutes.

2016-17 AVERAGES


Appeared in 79 games (all starts), averaging 6.6 points, 5.1 rebounds, 1.0 assist, 1.19 steals and 1.00 blocks in 30.1 minutes per game.

2016-17

Named to the NBA All-Defensive Second Team. When Roberson was on the floor, Oklahoma City had the fourth best defensive rating (106.3). Additoinally, was ranked the 5th best perimeter defender based on real plus-minus (RPM). Ranked in the 95th percentile for block rate. Registered 10-plus rebounds six times and five or more rebounds 38 times. Scored in double figures 16 times. Hit a career-high 3 three-pointers three times: vs. L.A. Lakers (2/24), vs. Atlanta (12/19) and vs. L.A. Clippers (11/11). Recorded two doubledoubles. Scored a career-high 19 points on vs. L.A. Lakers (2/24). One DND – Left Knee Soreness. Two DNP – Coach's Decision.

NBA CAREER

2015-16: Appeared in 70 games (all starts) and averaged 4.8 points and 3.6 rebounds in 22.2 minutes. Established new career-highs in points (337), field goal percentage (.496), three-point field goal percentage (.311), blocks (42), games played (70) and minutes (1553). Shot 28-79 (.354) from corner 3 this season. For the second consecutive season, he increased his three-point field goal perctange by six-plus percentage points. During the month of April he averaged 5.2 points, on .706 shooting from the floor (12-of-17 FG), and 5.4 rebounds in 20.2 minutes per game. Shot 6-of-7 from the field to score 13 points vs. L.A. Clippers (3/9). Pulled down a season-best 11 boards at Golden State Warriors (3/3). Scored a career-high 15 points on 7-of-9 shooting at L.A. Lakers (12/23). Seven games of double-digit scoring. Two game of doubledigit rebounds. Led team rebounding twice. One game DNP - Flu-Like Symptoms. Nine games DNP - Right Knee Sprain. One game DNP - Rest. 2014-15: Recorded his first career double-double with career highs in points (10) and rebounds (12) against Golden



COLLEGE

State (12/18). Followed up the next night by tying his then-career high of 10 points while holding Kobe Bryant to nine points on 3-of-15 shooting at LA Lakers (12/19). Blocked a career-high four shots vs. Brooklyn (11/21). Shot 5-of-6 from the field (2-of-3 from three) to score a career-best 12 points at Denver (2/9). Tied his career high of 12 rebounds in a win over Dallas (2/19). One double-double. Scored in double figures in four games. Two games of 10-plus rebounds. Eight games DNP – Left Foot Sprain. Seven games DNP – Left Ankle Sprain. **2013-14:** Oklahoma City was 12-4 with Roberson in the starting lineup. Only player to start 10 or more games at both the NBA and G League levels. 26 DNP's – Coach's Decision. 16 DNP's – Inactive.

PLAYOFFS

2017: In 20 games (18 starts) averaged 5.0 points, 5.2 rebounds, 1.2 steals and 1.0 blocks in 24.0 minutes. **2016:** In 18 games (18 starts), averaging 5.6 points, 5.6 rebounds, 1.3 steals and 1.1 blocks in 26.2 minutes. Notched his first career postseason double-double with playoff career highs in points (17) and rebounds (12) alongside a career-best five steals in Game 4 vs. Golden State (5/24). Sunk three three-pointers en route to 13 points vs. Golden State in Game 3 (5/22). Produced 14 points and seven rebounds vs. San Antonio in Game 6 (5/12) – shooting 5-of-8 from the field and 3-of-5 from three-point range. One double-double. **2014:** Appeared in two games and averaged 1.0 rebound in 4.5 minutes.

REGULAR SEA	ASON Career	Highs
Minutes	41 02/09/16	OKC vs. Cleveland
Field Goals	8 02/24/17	OKC vs. LA Lakers
Field Goal Attempts	14 12/19/16	OKC at Atlanta
Three-Point Field Goals	3 02/24/17	OKC vs. LA Lakers (3 Times)
Three-Point Attempts	9 12/19/16	OKC vs. Atlanta
Free Throws	5 01/07/17	OKC vs. Denver
Free Throw Attempts	8 01/07/17	OKC vs. Denver
Offensive Rebounds	6 02/19/15	OKC vs. Dallas
Defensive Rebounds	11 10/28/17	OKC vs. Phoenix
Rebounds	12 02/19/15	OKC vs. Dallas (Twice)
Assists	5 11/01/14	OKC vs. Denver
Steals	5 01/13/17	OKC at Minnesota (Twice)
Turnovers	4 11/25/15	OKC vs. Brooklyn (Twice)
Blocked Shots	4 11/13/16	OKC vs. Orlando (3 Times)
		OKC vs. LA Lakers

career 1,000 points (1,012) and rebounds (1,045), 150 blocks (150) and steals (164), and 100 assists (119). Just 10 boards shy of becoming the school's all-time leading rebounder before leaving Colorado. In his tenure, the Buffs put together a schoolrecord three consecutive 20-win seasons. 2012-13 (Junior): The Pac-12 Conference's Defensive Player of The Year and a First-Team All Conference pick. Became the first CU player in 22 years to average a double-double (10.9 ppg, 11.2 rpg) in consecutive years. Finished second nationally in rebounding. Posted two 20-rebound games. His average of 2.2 steals per game ranked 30th in NCAA D-1 and second in the Pac-12. His 1.3 bpg average ranked eighth in the conference. Selected to the John R. Wooden and the Naismith Player of the Year preseason Top-50 Watch lists. 2011-12 (Sophomore): All-Pac-12 First Team, All-Defensive Team and All-Tournament Team. Averaged a double-double on the year (11.6 ppg, 11.1 rpg). Set the CU single-season rebounding record (401). Ranked third nationally and first in the Pac-12 in rebounds per game (11.1). Led the Pac-12 in blocks (1.9 bpg). Finished tied for fifth in NCAA D-1 in double-doubles (20). 2010-11 (Freshman): Set the CU freshman record for rebounds (297) and blocks

The first Colorado player to lead the team in rebounding, blocked shots and steals for three

consecutive seasons. The only CU player with

(42). Only the fourth freshman in Big 12 history to lead his team in rebounds, steals (51) and blocks (42). Tied for second in the league in rebounding despite not starting a single game.

PERSONAL

Full name is Andre Lee Roberson. Son of John and Lisa Roberson. Father played basketball collegiately at New Mexico State (1985-89) and professionally overseas for 12 years. Mother played volleyball at New Mexico State (1985-89). Majored in Communication at Colorado.

					3-Pt. FG				F	leboun	ds					A	verage	s	
SEASON/TEAM	G-GS	MIN	FGM-FGA	PCT	FGM-FGA	PCT	FTM-FTA	PCT	OFF	DEF	тот	AST	STL	то	BLK	PTS	RPG	APG	PPG
13-14 OKC	40-16	399	33-68	.485	2-13	.154	7-10	.700	36	58	94	15	19	19	10	75	2.4	0.4	1.9
14-15 OKC	67-65	1286	92-201	.458	21-85	.247	23-48	.479	60	195	255	70	53	46	29	228	3.8	1.0	3.4
15-16 OKC	70-70	1553	136-274	.496	32-103	.311	33-54	.611	79	172	251	47	53	35	42	337	3.6	0.7	4.8
16-17 OKC	79-79	2376	215-463	0.464	45-184	0.245	47-111	0.423	98	305	403	79	94	51	79	522	5.1	1	6.6
NBA PO	256-230 STSE	5614 ASO		0.473 STIC	100-385 S	0.260	110-223	0.493	273	730	1003	211	219	151	160	1162	3.9	0.8	4.
						0.260	110-223	0.493		730 tebour		211	219	151	160				4.8
					S	0.260 PCT	110-223 FTM-FTA	0.493 PCT				211 AST	219 STL	151 TO	160 BLK		3.9 verage RPG		4.8 PP0
NBA PO	STSE	ASO	N STATI	STIC	S 3-Pt. FG				F	tebour	Ids					A	verage	s	
NBA POS	STSE.		N STATI	STIC PCT	S 3-Pt. FG FGM-FGA	РСТ	FTM-FTA	РСТ	F	teboun	Ids	AST		то	BLK	A	verage RPG	s APG	PPC
NBA POS	G-GS 2-0	ASO MIN 9	FGM-FGA	STIC PCT .000	S 3-Pt. FG FGM-FGA 0-0	PCT	FTM-FTA 0-0	PCT	F OFF 0	boun DEF 2	ids TOT 2	AST 0	STL 0	TO 0	BLK	A PTS 0	verage RPG 1.0	s APG 0.0	PP(0.1



KYLE SINGLER

POSITION: Forward HEIGHT: 6-8 WEIGHT: 228

BIRTHDATE 5/4/88

BIRTHPLACE Medford, Ore.

COLLEGE Duke

HOW ACQUIRED

Acquired from Detroit Pistons on 2/19/15 along with D.J. Augustin in exchange for Reggie Jackson.

CURRENT NBA SEASON 6th NBA season



CAREER AVERAGES

Appeared in 344 games (172 starts) and averaged 6.7 points and 3.0 rebounds in 22.5 minutes.

2016-17 SEASON AVERAGES

Appeared in 32 games (two starts), averaging 2.8 points and 1.5 rebounds in 12.0 minutes per game.

2016-17

Scored in double-figures once. 35 DNP – Coach's Decision. 15 DNP – Inactive.

NBA CAREER

2015-16: Appeared in 68 games (two starts) and averaged 3.4 points and 2.1 rebounds in 14.4 minutes. Tallied 11 points on 3-of-5 shooting from behind the three-point line at Sacramento Kings (2/29). Scored a season-high 11 points on 4-of-4 shooting (3-of-3 from three) vs. Chicago (1/20). Three games of doubledigit scoring. Ten games DNP - Coach's Decision. Three games DNP - Lower Back Soreness. 2014-15: Acquired by Oklahoma City from the Detroit Pistons through trade on 2/19. Swiped a season-high three steals vs. Houston (1/31). Tied a season-high six rebounds vs. Cleveland (1/27). Connected on a careerhigh six three-pointers vs. Philadelphia (1/17). Dished out a career-high five assists vs. Atlanta (1/9). Scored a season-high-tying 21 points vs. Philadelphia (12/6). Recorded his 200th career assist at Toronto (1/25) and recorded his 700th career rebound at Brooklyn (12/21). Scored in double figures in 12 games. Scored 20-plus points on three occasions. One game DNP -Coach's Decision. 2013-14: Played in all 82 games (36 starts) averaging a career-high 9.6 points and 3.7 rebounds in 28.5 minutes per game. Played in all 82 games for the second consecutive season - one of only two Pistons (Greg Monroe) to do so this season. In 36 games as a starter, averaged 11.3 points, 3.8 rebounds and 1.3 assists. Led the team in scoring twice. Scored 10-plus points 42 times and 20-plus four times. Grabbed 10-plus rebounds once and recorded one points/rebounds double-double. Scored a career-high 22 points (9-13 FG) vs. Atlanta (11/22). Tied career-high 10 rebounds vs. Philadelphia (2/1) and dished out a season-high three assists six times. Recorded career-high five steals vs. Sacramento

(3/11) and blocked a season-high three shots at New Orleans (3/11). Made a career-high four 3-pointers three times [at Miami (12/3), vs. Atlanta (2/21) and vs. Cleveland (3/26)]. 2012-13: Named to the 2012-13 NBA All-Rookie Second Team. Played in all 82 games (74 starts) averaging 8.8 points and 4.0 rebounds in 28.0 minutes per game. Was the only Piston to play in all 82 games. His 74 starts were the second-most by a rookie since 1981-82 (Kelly Tripucka - 82). Among NBA rookie league leaders, ranked fourth in scoring (8.8 ppg), sixth in rebounds (4.0 rpg), 10th in assists (0.9 apg), fifth in 3-point field goal percentage (.350), fifth in steals (0.7 spg), sixth in blocks (0.5 bpg) and second in minutes (28.0 mpg). Led the team in scoring once, in rebounds once and in assists twice. Scored 10-plus points 35 times and 20-plus once. Recorded one points/rebounds double-double. Scored then career-high 20 points vs. Cleveland (2/1), grabbed then career-high 10 rebounds vs. Portland (11/26) and dished out career-high tying five assists twice [vs. Portland (11/26) and vs. Boston (1/20)]. Blocked career-high four shots at Houston(11/10) and swiped career-high three steals five times. His 70 3-point field goals are the second most made by a rookie in franchise history (Brandon Knight - 105).

INTERNATIONAL CAREER

Played the 2011-12 season in Spain with CB Lucentum Alicante (10 games) and Real Madrid (32 games including eight Euroleague games). In 10 games with

REGULAR SE	ASON Care	er Highs
Minutes	4603/15/14	Detroit vs. Indiana (Twice)
Field Goals	911/22/13	Detroit vs. Atlanta (Twice)
Field Goal Attempts	1701/10/14	Detroit at Philadelphia (Twice)
Three-Point Field Goals	s . 6 01/17/15	Detroit vs. Philadelphia
Three-Point Attempts	801/17/15	Detroit vs. Philadelphia
Free Throws	802/12/14	Detroit vs. Cleveland
Free Throw Attempts	802/12/14	Detroit vs. Cleveland (3 times)
Offensive Rebounds	502/01/14	Detroit vs. Philadelphia (6 times)
Defensive Rebounds	811/26/12	Detroit vs. Portland
Rebounds	1002/01/14	Detroit vs. Philadelphia (Twice)
Assists	503/29/15	OKC at Phoenix (4 times)
Steals	503/11/14	Detroit vs. Sacramento
Turnovers	601/11/14	Detroit vs. Phoenix
Blocked Shots	411/10/12	Detroit at Houston
Points	2211/22/13	Detroit vs. Atlanta

Alicante, averaged 14.4 points while shooting 46.7% from the field and 3.4 rebounds. Averaged 7.8 points and 2.2 rebounds in 24 Spanish League games for Real Madrid. Played in eight Euroleague games and averaged 8.1 points and 4.3 rebounds while helping Real Madrid reach the Spanish League championship finals.

PLAYOFFS

In 2016, appeared in six games, averaging 1.3 points and 1.2 rebounds in 8.5 minutes. Made his NBA postseason debut vs. Dallas on 4/16, registering six points (2-of-2 from three-point range) with three rebounds.


COLLEGE

Set Duke career records for games played (148-tied), consecutive games played (148), games started (147) and minutes played (4,887). Played in 125 Duke victories throughout his career which ranks second all-time in ACC history. Ranks fourth on Duke's alltime scoring list (2,392) and tied Johnny Dawkins for the school record for double-figure scoring games (129). Joined Art Heyman and Christian Laettner as the only three players in Duke history to top 600 points in three straight seasons and is the 11th player in school history to score 2,000-plus points. Named a honorable mention All-American by The Associated Press twice (sophomore and senior year) and first team All-ACC twice (junior and senior seasons). Was named as a finalist as a senior for the Wooden Award, Oscar Robertson Trophy, Naismith Trophy and Lowe's Senior Class Award. Led Duke to an NCAA title his junior year and was named NCAA Final Four Most Outstanding Player. Was named a second team All-ACC selection as a sophomore as well as ACC Rookie of the Year and third team All-ACC as a freshman. Is the only player in ACC history to amass over 2,000 points, 1,000 rebounds, 300 offensive rebounds, 250 three-point field goals, 200 assists, 100 blocked shots and 100 steals. 2010-11 (Senior): Averaged 16.9 points, 6.8 rebounds, 1.6 assists and

					3-Pt. FG				R	eboun	ds						A	verage	es
SEASON/TEAM	G-GS	MIN	FGM-FGA	PCT	FGM-FGA	PCT	FTM-FTA	PCT	OFF	DEF	TOT	AST	STL	то	BLK	PTS	RPG	APĞ	PPC
12-13 Detroit	82-74	2293	275-642	.428	70-200	.350	100-124	.806	109	221	330	77	57	98	37	720	4.0	0.9	8.8
13-14 Detroit	82-36	2337	269-602	.447	94-246	.382	152-184	.826	116	187	303	75	61	79	38	784	3.7	0.9	9.
14-15 OKC/Detro	t 80-58	1743	172-446	.386	96-241	.398	40-52	.769	33	161	194	85	47	55	21	480	2.4	1.1	6.
15-16 OKC	68-2	977	86-221	0.389	30-97	0.309	29-44	0.659	50	91	141	24	30	32	9	231	2.1	0.4	3.
16-17 OKC	32-2	385	34-83	.410	7-37	.189	13-17	.765	8	40	48	9	7	11	5	88	1.5	0.3	2.
TOTALS	344-172	7735	836-1994	.419	297-821	.362	334-421	.793	316	700	1016	270	202	275	110	2303	3.0	0.8	6.
NBA PLA	YOFF	STA	TISTICS	3															
					3-Pt. FG				R	eboun	ds						A	verage	es
SEASON/TEAM	G-GS	MIN	FGM-FGA	PCT	FGM-FGA	PCT	FTM-FTA	PCT	OFF	DEF	TOT	AST	STL	то	BLK	PTS	RPG	APG	PPC
15-16 OKC	6-0	51	3-9	.333	2-4	.500	0-2	.000	1	6	7	0	1	0	0	8	1.2	0.0	1.3
16-17 OKC	1-0	10	0-1	.000	0-0	.000	0-0	.000	0	1	1	0	0	0	0	0	1.0	0.0	0.
		61				.500	0-2	.000	1	7	8	0			0	8	1.1	0.0	1.1

34.8 minutes in 37 games. Finished fifth in the ACC in scoring, was selected to the ACC All-Tournament first team following Duke's three-game championship run and was a USBWA and NABC First Team All-District choice. Scored 20-plus points 12 times during the year. Matched a career-high with 30 points (5-5 3FG) against Oregon at the Rose Garden in Portland. **2009-10 (Junior):** Averaged a career-high 17.7 points, 7.0 rebounds, 2.4 assists, 1.0 steals and 35.9 minutes per game in a school-record-tying 40 starts. Shot a career-high 39.9% (85-213 3FG) from three-point range. Posted 19 points, nine rebounds and two blocks in the NCAA Championship game win over Butler en route to being named Final Four Most Outstanding Player.

Claimed MVP honors in the ACC Tournament by scoring 20 points (season-high 14-16 FT) vs. Georgia Tech, 27 points, eight rebounds and six assists vs. Miami and 25 points, 10 rebounds and two steals vs. Virginia Tech. Scored a career-high 30 points (8-10 3FG) earlier in the season vs. Georgia Tech in league play. **2008-09 (Sophomore):** Averaged 16.5 points, 7.7 rebounds, 2.4 assists, 1.5 steals, 1.0 blocks and 32.2 minutes per game in 37 games. Recorded nine double-doubles. **2007-08 (Freshman):** Started all 34 games as a freshman and ranked second on the team in scoring (13.3 ppg), three-pointers (51) and minutes played (28.6 mpg). Tied for the team lead in rebounds (5.8 rpg).





RUSSELL WESTBROOK

POSITION: Guard HEIGHT: 6-3 WEIGHT: 200

BIRTHDATE 11/12/88

BIRTHPLACE Long Beach, Calif.

COLLEGE UCLA

HOW ACQUIRED

Selected by the Oklahoma City Thunder in the first round (No. 4 overall) of the 2008 NBA Draft.

CURRENT NBA SEASON 10th NBA season



CAREER AVERAGES

Appeared in 587 games (570 starts) and averaged 21.5 points, 5.6 rebounds, 7.6 assists and 1.7 steals in 34.0 minutes.

2016-17 SEASON AVERAGES

Appeared in 81 games (all starts), averaging 31. 6 points (First in NBA), 10.7 rebounds (Tenth in NBA), 10.4 assists (Third in NBA) and 1.63 steals in 34.6 minutes per game.

2016-17

Named 2017 Kia NBA Most Valuable Player. Became the first player since Oscar Robertson in 1961-62 to average a triple-double for the season. Led the league in scoring for the second time in his career. Earned his 42nd triple double of the season at Denver (4/9), giving him the most single-season triple-doubles in NBA history. It was his 79th career triple-double, moving him to fourth all-time. Recorded his 41st triple-double of his season vs. Milwaukee (4/4), tying Oscar Robertson for most triple-doubles in an NBA season. It was his seventh consecutive triple-double (3/22-4/4), making him the only player in NBA history to have two streaks of seven tripledoubles in one season. Recorded seven straight triple-doubles (11/25-12/9) for the first time in his career, tying Michael Jordan (1989) for the secondlongest streak in NBA history. Became the first player in NBA history to record five straight 30-plus points triple-doubles from 3/26-4/2. Set an NBA record for most points in a triple-double with 57 at Orlando (3/29) to go along with 13 rebounds and 11 assists. Went 6-6 from the field and recorded his 35th triple double of the season vs. Philadelphia (3/22), the first triple-double in NBA history with a perfect field goal percentage. Recorded a career-high 58 points vs. Portland (3/7). Became the third player in the last 40 years to record at least 17 points, 17 rebounds and 17 assists vs. LA Lakers (2/24). Made a season-high 17 free throws without a miss vs. Memphis (2/3), matching his career-high for most foul shots in a game without missing. Earned Western Conference Player of the Month honors for November and Febraury. Earned Western Conference Player of the Week honors four times. Was named to the Western Conference All-Star team for the sixth time in his career. Recorded 30-plus points 44 times, 40plus points 18 times and 50-plus points four times. Four straight games of 40-plus points from 2/26-3/3, longest streak in career, becoming the first player since Kobe Bryant in the 2011-12 season to score 40 or more in four straight games. Streak of 12 straight games with a double-double from 11/18-12-11, longest streak of career. Tallied 15-plus assists in back-to-back games (11/25-11/26) for the first time in his career. Became the first player in NBA history with 100-plus points, 30-plus rebounds and 30-plus assists in first three games of a season. Became the first player since Kareem Abdul-Jabbar (1/19/75) to register a triple-double that included 50-plus points vs. Phoenix (10/28). 42 triple-doubles. 62 doubledoubles, second in the NBA.

NBA CAREER

2014-15: Led the NBA in scoring with an average of 28.1 points and ranked second in steals (2.1) and fourth in assists (8.6). Named to the Western Conference All-Star team for the fourth time. Named the 2015 Kia All-Star MVP after leading the West to a 163-158 win on 41 points, five rebounds and three steals in 26 minutes at Madison Square Garden. Joined Wilt Chamberlain and Michael Jordan as the only three players to score 40 or more points in an

REGULAR SEA	ASON Care	eer Highs
Minutes	50 3/23/12	OKC vs Minnesota
Field Goals	21 3/29/17	OKC vs Orlando
Field Goal Attempts	44 10/28/16 .	OKC vs Phoenix
Three-Point Field Goals.	8 4/5/17	OKC vs Memphis (2 Times)
Three-Point Attempts	16 3/2/17	OKC vs Portland
Free Throws	20 2/1/09	OKC at Sacramento
Free Throw Attempts	22 3/18/15	OKC vs Boston (2 Times)
Offensive Rebounds	8 2/11/09	OKC vs Portland
Defensive Rebounds	17 12/27/17 .	OKC at Miami
Rebounds	19 2/3/16	OKC vs Orlando
Assists	22 12/17/16	OKC vs Phoenix (2 Times)
Steals	8 2/6/10	OKC at Golden State (2 Times)
Turnovers	11 2/11/17	OKC vs Golden State (2 Times)
Blocks	4 4/5/12	OKC vs Denver
Points	58 3/23/12	vs Trail Blazers

NBA All-Star Game, finishing one point shy of Chamberlain's ASG scoring record of 42 points. Named Western Conference Player of Month for April after averaging 32.5 points, 8.0 rebounds, 8.1 assists and 1.63 steals in. Earned Western Conference Player of the Month for March after averaging an NBA-high 30.9 points while ranking second in assists (10.20) and steals (2.5) and totaling four triple-doubles. Named Western Conference Player of the Month for February after averaging 31.2 points, 9.1 rebounds and 10.3 assists, joining Oscar Robertson as the only two players in NBA history to average 30 points, 10 assists and eight rebounds in a calendar month. Scored 20-plus points in a career-best 15 consecutive games (11/28-12/26). Recorded 20-plus points, 5-plus rebounds and 5-plus assists in a career-best nine consecutive games (11/28-12/16). Opened the 2014-15 season with a 38-point performance at Portland (10/29) which represented the second-most points for a Thunder player on opening night in the OKC era. Scored a then-careerhigh-tying 45 points on a career-best 18 made field goals (31 attempts) alongside six rebounds and six assists in a win at New Orleans (2/4). With that performance, he became the first player in the 2014-15 season to post 40-plus points, five-plus rebounds and five-plus assists. Became the fourth player in NBA history with at least 45 points, five rebounds and five assists in back-to-back games (joins Kobe Bryant, Wilt Chamberlain and Elgin Baylor) with performances on 2/4 and 2/6, both against New Orleans. Recorded 21 points, a career-high 17 assists and eight rebounds in just 27 minutes vs. Denver (2/22), joining Magic Johnson as the only two players in NBA history to finish with 20-plus points, 15-plus assists and five-plus rebounds in under 30 minutes played. Recorded his third tripledouble of the season with 20 points, 11 rebounds

					3-Pt. FG				R	eboun	ds						A	verage	es
SEASON/TEAM	G-GS	MIN	FGM-FGA	PCT	FGM-FGA	PCT	FTM-FTA	PCT	OFF	DEF	TOT	AST	STL	то	BLK	PTS	RPG	APG	PPG
08-09 OKC	82-65	2668	436-1095	.398	35-129	.271	349-428	.815	178	221	399	435	110	274	16	1256	4.9	5.3	15.3
09-10 OKC	82-82	2812	485-1160	.418	23-104	.221	329-422	.780	143	258	401	652	108	268	34	1322	4.9	8.0	16.1
10-11 OKC	82-82	2847	614-1390	.442	34-103	.330	531-631	.842	121	258	379	670	155	316	30	1793	4.6	8.2	21.9
11-12 OKC	66-66	2331	578-1266	.457	62-196	.316	340-413	.823	96	205	301	362	112	239	21	1558	4.6	5.5	23.
12-13 OKC	82-82	2861	673-1535	.438	97-300	.323	460-575	.800	111	317	428	607	145	273	24	1903	5.2	7.4	23.2
13-14 OKC	46-46	1412	346-791	.437	68-214	.318	242-293	.826	55	208	263	319	88	177	7	1002	5.7	6.9	21.
14-15 OKC	67-67	2302	627-1471	.426	86-288	.299	546-654	.835	124	364	488	574	140	293	14	1886	7.3	8.6	28.1
15-16 OKC	80-80	2749	656-1444	.454	101-341	.296	465-573	.812	145	481	626	834	163	342	20	1878	7.8	10.4	23.
16-17 OKC	81-81	2802	824-1942	.425	200-583	.343	710-840	.845	137	727	864	840	132	438		2558	10.7	10.4	31.0
																		7.9	
TOTALS	668-651	22786	5239-12093	.433	706-2258	.313	3972-4829	.823	1110	3039	4149	5293	1153	2620	1971	15156	6.2	7.9	22.1
					706-2258	.313	3972-4829	.823	1110	3039	4149	5293	1153	2620	1971	15156	6.2	7.9	22.1
NBA PLA					706-2258	.313	3972-4829	.823	1110	3039	4149	5293	1153	2620	1971	15156	6.2	7.9	22.1
NBA PLA	YOFF	STA	TISTICS	3	3-Pt. FG				R	eboun	ds						4	verage	
NBA PLA				РСТ		.313 PCT	FTM-FTA	.823 PCT		eboun DEF	ds TOT	AST	STL	2620 TO	BLK	PTS		Average	es PPC
NBA PLA SEASON/TEAM	YOFF G-GS 6-6	STA MIN 212	FGM-FGA 43-91	3	3-Pt. FG			PCT .842	R OFF 10	eboun DEF 26	ds TOT 36	AST 36	STL 10			PTS 123	A RPG 6.0	Average APG 6.0	es PP(20.5
NBA PLA SEASON/TEAM 09-10 OKC	YOFF G-GS	STA MIN	TISTICS	РСТ	3-Pt. FG FGM-FGA	РСТ	FTM-FTA	PCT .842 .852	R OFF 10 36	eboun DEF 26 55	ds TOT 36 91	AST	STL 10 24	то		PTS	A RPG 6.0 5.4	Average APG 6.0 6.4	es PPC 20.5 23.8
NBA PLA SEASON/TEAM 09-10 OKC 10-11 OKC	G-GS 6-6 17-17 20-20	STA MIN 212	FGM-FGA 43-91 135-343 177-407	PCT .473	3-Pt. FG FGM-FGA 5-12 14-48 18-65	PCT .417 .292 .277	FTM-FTA 32-38 121-142 89-111	PCT .842 .852 .802	R OFF 10	eboun DEF 26 55 87	ds TOT 36 91 109	AST 36	STL 10	TO 14	BLK 1	PTS 123	A RPG 6.0	Average APG 6.0 6.4 5.8	20.8 20.8 23.8 23.7
NBA PLA SEASON/TEAM 09-10 OKC 10-11 OKC 11-12 OKC 12-13 OKC	G-GS 6-6 17-17 20-20 2-2	MIN 212 638 767 68	FGM-FGA 43-91 135-343 177-407 17-41	PCT .473 .394 .435 .415	3-Pt. FG FGM-FGA 5-12 14-48 18-65 2-9	PCT .417 .292 .277 .222	FTM-FTA 32-38 121-142 89-111 12-14	PCT .842 .852 .802 .857	R OFF 10 36 22 1	eboun DEF 26 55 87 12	ds TOT 36 91 109 13	AST 36 108 117 14	STL 10 24 31 6	TO 14 78 45 8	BLK 1 6 8 0	PTS 123 405 461 48	A RPG 6.0 5.4 5.5 6.5	Average APG 6.0 6.4 5.8 7.0	PP(20.5 23.5 23.5 24.0
NBA PLA SEASON/TEAM 09-10 OKC 10-11 OKC 11-12 OKC 12-13 OKC	G-GS 6-6 17-17 20-20	MIN 212 638 767	FGM-FGA 43-91 135-343 177-407	PCT .473 .394 .435	3-Pt. FG FGM-FGA 5-12 14-48 18-65	PCT .417 .292 .277 .222 .280	FTM-FTA 32-38 121-142 89-111	PCT .842 .852 .802 .857 .884	R OFF 10 36	eboun DEF 26 55 87 12 93	ds TOT 36 91 109	AST 36 108 117	STL 10 24 31 6 41	TO 14 78 45 8 83	BLK 1 6 8	PTS 123 405 461 48 507	A RPG 6.0 5.4 5.5 6.5 7.3	Average APG 6.0 6.4 5.8 7.0 8.1	20.5 20.5 23.7 24.0 26.7
NBA PLA SEASON/TEAM 09-10 OKC 10-11 OKC 11-12 OKC 12-13 OKC 12-13 OKC 13-14 OKC	G-GS 6-6 17-17 20-20 2-2 19-19 18-18	MIN 212 638 767 68	FGM-FGA 43-91 135-343 177-407 17-41 167-398 159-393	PCT .473 .394 .435 .415 .420 .405	3-Pt. FG FGM-FGA 5-12 14-48 18-65 2-9	PCT .417 .292 .277 .222 .280 .324	FTM-FTA 32-38 121-142 89-111 12-14 145-164 116-140	PCT .842 .852 .802 .857 .884 .829	R OFF 10 36 22 1	eboun DEF 26 55 87 12	ds TOT 36 91 109 13 138 124	AST 36 108 117 14 153 198	STL 10 24 31 6 41 46	TO 14 78 45 8	BLK 1 6 8 0	PTS 123 405 461 48 507 468	A RPG 6.0 5.4 5.5 6.5 7.3 6.9	Average APG 6.0 6.4 5.8 7.0 8.1 11.0	20.5 20.5 23.1 23.1 24.1 26.1 26.1
	G-GS 6-6 17-17 20-20 2-2 19-19	MIN 212 638 767 68 735	FGM-FGA 43-91 135-343 177-407 17-41 167-398	PCT .473 .394 .435 .415 .420 .405	3-Pt. FG FGM-FGA 5-12 14-48 18-65 2-9 28-100	PCT .417 .292 .277 .222 .280	FTM-FTA 32-38 121-142 89-111 12-14 145-164	PCT .842 .852 .802 .857 .884	R OFF 10 36 22 1 45	eboun DEF 26 55 87 12 93	ds TOT 36 91 109 13 138	AST 36 108 117 14 153	STL 10 24 31 6 41	TO 14 78 45 8 83	BLK 1 6 8 0 6	PTS 123 405 461 48 507	A RPG 6.0 5.4 5.5 6.5 7.3	Average APG 6.0 6.4 5.8 7.0 8.1	PPC 20.5 23.7 23.7 24.0

and 10 assists in 28 minutes on vs. Indiana (2/24), becoming the fourth player (Larry Bird, Magic Johnson, Fat Lever) in the shot clock era to produce a triple-double in under 30 minutes played on three occasions. Used a career-high 49 points and 15 rebounds along with 10 assists to become the first player since Michael Jordan to four straight tripledoubles vs. Philadelphia (3/4). His 49 points marked the most in a triple-double performance in the past 30 years (tied with Larry Bird). First player in Thunder history to score 40-plus points in three consecutive games (2/28-3/5). Joined Magic Johnson as the only players in NBA history to post 30 points, 11 rebounds, 17 assists and four steals in a game (3/8 vs. Toronto). Recorded his sixth triple-double in an eight game stretch with 29 points, 12 assists and 10 boards vs. Minnesota (3/14). First player since Jason Kidd (2007-08) to have eight or more tripledoubles in a season. Scored a career-high 54 points with nine rebounds and eight assists at Indiana (4/12). Scored in double figures 66 times. Fifty-two games of 20-plus points. Twenty-nine games of 30plus points. Eight games of 40-plus points. Thirtyone double-doubles. Eleven triple-doubles. Fourteen games DNP - Right Second Metacarpal Fracture. One game DNP - Right Zygomatic arch fracture. 2013-14: Scored in double figures on 45 occasions, including 30 20-plus point efforts and seven 30-plus point outings. Posted 11 double-doubles, including two triple-doubles (eight career triple-doubles). Made season-debut vs. Phoenix (11/3) and recorded 21 points to go along with seven assists in 33 minutes. Registered a triple-double vs. New York (12/25), becoming fifth player to post a triple-double on Christmas Day. Returned to Thunder lineup vs. Miami (2/20) after missing the previous 27 games and scored 16 points to go along with five rebounds and three steals in 24 minutes. Recorded the second fastest triple-double in NBA history, logging just 20 minutes of action vs. Philadelphia (3/4) and finishing with 13 points, 10 rebounds and 14 assists. Posted a season-high 36 points on 13-of-22 shooting at Phoenix (3/6). Recorded 34 points, including a game-winning 3-point field goal in OT with 0.1 seconds remaining vs. Golden State (11/29). 2012-13: In 82 games (82 starts), averaged 23.2 points (ranked sixth in the NBA), 5.2 rebounds, 7.4 assits (ranked seventh in NBA), 1.77 steals (ranked ninth in NBA) in 34.9 minutes. Named to the All-NBA Second Team for a third consecutive season. Scored 20-plus points 56 times including 16 30-plus point efforts (Oklahoma City was 12-4 this season when Westbrook scored 30-plus points). Recorded a team-best 23 double-doubles on the season.



Registered first triple-double of the season (sixth of his career) on at Milwaukee (3/30) with 23 points, 13 rebounds and 10 assists. Posted 10 or more assists on 16 occasions. Set a season-high with 38 points (12-23 FGs) on at Denver (3/1). Registered a careerhigh with 27 points during the first half alone on vs. LA Lakers (12/7). On the night, finished with a career-high five made 3-point field goals. At the end of the 2012-13 season, played in 394 consecutive games (longest streak in the NBA). Scored 30-plus points in four consecutive games (1/14-1/20) for the first time in his career. Set a season-high with 14 assists on at Sacramento (1/25). Named a reserve on the 2013 Western Conference All-Star Team (his 3rd consecutive appearance). In All-Star game, recorded 14 points, four rebounds, three assists and a steal in 18 minutes. 2011-12: Named to the All-NBA Second Team for a second consecutive season. Finished the 2011-12 season with the fifthhighest scoring average in the league (23.6 ppg). Currently has the longest active games played streak in the NBA (312 games). Set a career-high with 45 points scored during 2OT win vs. Minnesota (3/23) after recording a career-high 17 made field goals. Along with teammate Kevin Durant, scored 40-plus points in the same game on two occasions (first duo to each score 40-plus points since Michael Jordan and Scottie Pippen accomplished the feat during the 1995-96 season). Recorded 21 points and five rebounds during his second career All-Star appearance in Orlando, Named the NBA's Western Conference Player of the Week on two occasions. Recorded 20-plus points in seven consecutive games (longest streak of his career) from 1/10-1/23. Scored 20-plus points on 43 occasions (Oklahoma City went 31-12 in those games), including 16 30-point efforts and two 40-point efforts. Handed out 10-plus assists four times. Registered 10-plus rebounds three times and tallied seven doubledoubles on the season. Led the Thunder with 5.5 assists per game. 2010-11: Received All-NBA Second Team honors after becoming just the fifth player in NBA history to record 4,000 points, 1,500 assists and 1,000 rebounds through three NBA seasons (Chris Paul, LeBron James, Anfernee Hardaway and Oscar Roberston). Registered three triple-doubles (tied for 2nd most in the NBA) and 31 double-doubles. Ranked 13th in the NBA in scoring, 9th in assists and 4th in steals. Only player to start every game for OKC. Scored 12 points during his first All-Star appearance at STAPLES Center in Los Angeles. Placed second in the Taco Bell Skills Challenge during All-Star weekend. Recorded third triple-double of the season (fifth of his career) during

20T win vs. Washington (1/28). With his 35 points, 13 rebounds and 13 assists vs. Washington he becomes just the third player in the last 25 years to hit all three of those statistical marks. Scored 20+ points on 47 occasions and 30+ 12 times (11-1 OKC record). Scored 20+ points in six straight contests for the first time in his career (1/8 vs. Memphis - 1/22 vs. New York) and then again 2/27 vs. the L.A. Lakers - 3/9 at Philadelphia). Recorded five straight double-doubles for the first time in his career (1/8 vs. Memphis - 1/19 at Denver). Received the NBA's Player of the Week honors for the West Conference on five separate occasions. Scored 38 points including all 13 of OKC's triple overtime points to go along with a career-high 15 rebounds during OKC 3OT win at New Jersey on 12/1. Became the sixth player and just the second guard (Vince Carter) in the last 20 years to record 35+ points, 15+ rebounds and 9+ rebounds in a single game. Netted a careerhigh 43 points (13-14 FGs; 17-18 FTs) during OT win at Indiana (11/26). 2009-10: One of four players to start all 82 games for Oklahoma City. Recorded 24 double-doubles on the season. Set a career-high with 16 assists 4/4 vs. Minnesota. Thunder went 23-5 when Westbrook recorded 10+ assists. Posted team-high assists totals in 67-of-82 games. Tallied 20+ points 24 times and 30+ points 4 times. Posted second career triple-double at Minnesota (2/21). In 38 minutes, tallied 22 points, 10 rebounds and 14 assists. Came one rebound shy of triple-double and finished with 31 points and 10 assists for his 12th double-double of the season at NY (2/20). Participated in T-Mobile Rookie-Sophomore Challenge and Youth Jam at All-Star Weekend in Dallas and led all scorers with 40 points on 18-29 FGs. Named NBA player of the week for contests played between February 1-7. During the seven day span Westbrook helped lead Oklahoma City to a 3-0 week, including two wins on the road (Golden State & New Orleans) while averaging 19.7 points, 9.7 assists, 8.0 rebounds and 3.3 steals. Posted doublefigure assist totals in four straight games (12/28 -1/4) and becomes first OKC player to accomplished the feat since Gary Payton did so in January of 2002 (1/3/02 - 1/10/02). Recorded 8th double-double of the season on 1/2 at Milwaukee with 17 points and 13 assists. With zero turnovers vs. the Bucks he recorded the most assists (13) without a turnover (in franchise history) since April 8, 2001 (Gary Payton; 15 assists, 0 TO's). On 12/26 vs. Charlotte, tallied 22 points and game-high six assists while committing zero turnovers in 35 min. Notched 4th double-double in OKC win at San Antonio (19 pts/11 asst) on 11/14. With his 11 assists and zero turnovers, matched

NBA season-high for most assists without a TO (Andre Miller). Recorded a then career-high with 13 assists during season opener 10/28 vs. Sacramento. With his 13 assists, he matched the entire assist total for the entire Kings' team. Recorded back-to-back double-doubles (pts/ast) in first two games of season. On 11/6 at Houston, set career-high with 14 made field goals and finished with a game-high 33 points. On 11/8 vs. Orlando, recorded third doubledouble of the season (17 points, 10 assists) and matched career-high with three made 3-point FG's. 2008-09: Named to NBA's All-Rookie First Team. Ranked among rookie league-leaders in a number of statistical categories including scoring (4th, 15.3), assists (2nd, 5.3) steals (2nd, 1.36), minutes played (4th, 32.5), rebounds (7th, 4.9) and field-goal percentage (10th, .398). 10 or more points 71 times. 20-plus points 18 times. 30-plus points six times. 10 or more rebounds four times. 10 or more assists nine times. Ten double-doubles. One triple-double. Fiveplus steals three times. Scored 10+ points in 25 consecutive games (1/16 vs. Detroit through 3/14 at Phoenix). Recorded first triple-double in Thunder franchise history with 17 points, 10 rebounds and 10 assists vs. Dallas (3/2). Career-high 12 assists at Minnesota 1/7. Career-high 34 points including career-high 20 free throw makes (20-22 FT) at Sacramento (2/1). The 20 free throw makes represent the most a Kings opponent since they moved to Sacramento. Was named NBA T-Mobile Rookie of the Month in December and February.

PLAYOFFS

Appeared in 82 games (82 starts) and averaged 24.5 points, 6.2 rebounds, 7.6 assists and 1.9 steals in 37.7 minutes. **2016:** In 18 games (18 starts), averaging 26.0 points, 11.0 assists, 6.9 rebounds and 2.6 steals in 37.7 minutes. Became the first player with a 35-point postseason triple-double vs the defending champions since Jerry West in 1969 - posting 36 points, 11 rebounds and 11 assists in Game 4 vs. Golden State (5/24). Scored 19 points in the third quarter of Game 1 of the Western Conference Finals (5/16) – the most points scored



era. In the same game, swiped a seven steals - a career-high and franchise record. Totaled 10 points, four rebounds and three assists in the fourth quarter of Game 5 at San Antonio (5/10), finishing with 35 points, 11 boards and nine assists. The first player since Isaiah Thomas in 1985 to score 25 points with 15 assists in back-to-back playoff games with 26 points and 15 assists at Dallas on 4/21 followed by 25 points and 15 assists two nights later. Six games of 30+ points. Thirteen games of 20+ points. One triple-double. Fifteen double-doubles. Twelve games of 10+ assists, including three with 15+ assists. Four games of 10+ rebounds. 2014: During the 2014 postseason, appeared in 19 games (19 starts) and averaged 26.7 points, 7.3 rebounds, 8.1 assists and 2.2 steals in 38.7 minutes. Recorded three triple-doubles (only player in 2014 playoffs to record a single triple-double), eight double-doubles, 16 games of 20+ points and six games of 30+ points. Dished out a franchise postseason-record 16 assists vs. Memphis on 5/3. 2013: Underwent successful surgery on Apr. 27 to repair a lateral meniscus tear which was suffered in Game 2 vs. Houston in the opening round. Appeared in two games (two starts) during 2013 playoffs and averaged 24.0 points, 6.5 rebounds. 7.0 assists and 3.0 steals in 34.0 minutes. Recorded one double-double with 19 points to go along with 10 assists and eight rebounds during Game 1 vs. HOU. Nine DNP - lateral meniscus tear. 2012: Posted a playoff career-high with 43 points on 20-of-32 shooting during Game 4 of the Finals at Miami. During the Thunder's second round series vs. the L.A. Lakers. Westbrook played a total of 178 minutes and committed a total of four turnovers. Recorded a 2012 playoff-high 12 assists during Game 5 win at San Antonio in the Western Conference Finals. Scored 20+ points 11 times during the 2012 playoffs. 2011: Recorded a tripledouble in Game 7 of the second round vs. Memphis with 14 points, 14 assists (playoff career-high) and 10 rebounds (playoff career-high) in 35 minutes. Westbrook becomes the fifth player in NBA history to register a triple-double in a playoff Game 7 (Scottie Pippen, James Worthy, Larry Bird and Jerry West). Scored a playoff career-high 40 points during Game 4 triple overtime victory over Memphis. Scored 20+ points 11 times while scoring 30+ on five occasions.

in a quarter by a Thunder player during the OKC

ALL-STAR

Selected to appear on the Western Conference All-Star team six times and started in 2016. Named the All-Star MVP in both 2015 and 2016, the first time a player has received the award two consecutive years since Bob Pettit who won it outright in 1958 and shared the honor with Elgin Baylor in 1959. In his six All-Star appearances, averaged 26.7 points, 5.3 rebounds, 3.3 assists and 2.0 steals in 21.2 minutes.

USA BASKETBALL

Won a gold medal in 2012 as a member of the United States Olympic team as the US squad went a perfect 8-0 during Olympic competition. In London, Westbrook appeared in all eight games and posted averages of 8.5 points, 1.6 assists and 1.6 rebounds. In 2010, helped lead the USA Men's National Team to a gold medal during the 2010 FIBA World Championships played in Turkey. Westbrook received player of the game honors during the US win over Lithuania and proved to be integral part of the United States perfect 9-0 mark at the World Championships. He appeared in all nine games and averaged 9.1 points, 2.8 rebounds and 2.6 assists per contest.

COLLEGE

Named Pac-10 Defensive Player of the Year as a sophomore, Earned Third Team All-Pac-10 honors and was named to the conference All-Defensive Team. 2007-08 (Sophomore): Averaged 12.7 points, a team-leading 4.3 assists, 3.9 rebounds and 1.6 steals in each game. Played 1,318 minutes, the most by a Bruin since 1979 (when minutes began being tracked as a statistic). Led team with a career-high 22 points vs. Memphis in the Final Four on 4/5. Posted first career double-double with 14 points and a career-high-tying 11 rebounds vs. Western Kentucky in the Sweet Sixteen of the NCAA Tournament on 3/27. Tallied 16 points, four rebounds, five assists and a career-high five steals vs. Oregon on 2/23. Dished out a career-high nine assists vs. Youngstown State on 11/12. Pulled down a career-high-tying 11 rebounds vs. Stanford in the title game of the Pac-10 Tournament on 3/15. 2006-07 (Freshman): Averaged 3.4 points and 0.7 assists in 9.0 minutes in each game. Scored a season-high 11 points twice. Recorded season highs of five rebounds, four assists and two steals in 32 minutes at West Virginia in his first career start on 2/10.

PERSONAL

Parents are Russell Westbrook and Shannon Horton. Has one younger brother, Raynard. Recently published first fashion book titled, Style Drivers. Predominantly left handed except when it comes to shooting a basketball. Favorite subject in school growing up was math. Received the 2014-15 seasonlong NBA Community Assist Award.

TWO-WAY PLAYERS



BIRTHDATE 10/25/96

BIRTHPLACE Columbia, S.C.

COLLEGE South Carolina

HOW ACQUIRED Signed to a two-way contract on 10/17/17

CURRENT NBA SEASON Rookie



CAREER HIGHLIGHTS

Led South Carolina to their first Final Four berth in school history. Named to the 2017 East Regional All-Tournament Team. Named South Carolina's Mr. Basketball in high school. Played in the 2015 McDonald's All-American Game.

COLLEGE

2016-17 (Sophomore): Appeared in 36 games (all starts) and averaged 13.9 points, 4.8 rebounds, 2.8 assists and 1.67 steals in 29.0 minutes per game. Led South Carolina in assists and ranked second in scoring and steals. During the Gamecocks' Final Four run, averaged 15.6 points, 4.8 rebounds and 2.4 assists. Led the team in scoring 11 times, in assists 17 times and in steals 15 times. Scored in double figures 25 times. Posted nine 20-point performances, including a career-high 26 vs. Clemson in Dec. Posted first career double-double with 15 points and 10 rebounds in win vs. Syracuse in Nov. 2015-16 (Freshman): Appeared in 34 games (28 starts) and averaged 6.7 points, 3.0 rebounds, 2.1 assists and 1.00 steals in 19.0 minutes. Scored in double figures nine times. Scored a season-high nine rebounds to go with 12 points against Hofstra.



BIRTHDATE 8/8/95

BIRTHPLACE Los Angeles, Calif.

COLLEGE Connecticut

HOW ACQUIRED

Drafted by Denver as the 56th overall pick of the 2016 NBA Draft. Oklahoma City acquired Hamilton's draft rights in exchange for cash considerations.

CURRENT NBA SEASON Rookie



2016-17 G LEAGUE AVERAGES

Appeared in 49 games (47 starts) and averaged 14.9 points, 8.0 rebounds and 4.7 assists in 31.2 minutes

2016-17 G LEAGUE NOTES

With the Blue, recorded the first triple-double of his career with 20 points, 12 rebounds and 10 assists on 12/28 vs. Reno. Established a career-high with 31 points on 12/17 vs. Grand Rapids. Set a franchise record with seven steals on 11/29 vs. the Los Angeles D-Fenders. One triple-double. 15 double-doubles. Led team in scoring seven times.

COLLEGE

2015-16 (Sophomore): One of only two Division I players in the country (also LSU's Ben Simmons) with 450 points, 300 rebounds, and 150 assists. Has 12 double-doubles. Led the Huskies in scoring eight times, in rebounding 27 times in assists 26 times and in steals 13 times. Recorded the program's 11th-ever triple-double with an 11-point, 11-rebound, 11-assist effort vs. CCSU on Dec. 23. Set a season-best with 16 rebounds in a win vs. East Carolina (Feb. 7). Named the American Athletic Conference Championship Most Oustanding Player after scoring 63 points and pulling down 34 rebounds in the Huskies' three wins. Scored 28 points with a team-best 18 rebounds in the Huskies' two NCAA Tournament games in Des Moines, Iowa. 2014-15 (Freshman): Ranked third on the team in points (10.9), second in assists (3.66) and first in rebounds (7.6). Led American Athletic Conference in rebounding in league games (9.1) and averaged 11.0 ppg. Led UConn with five double-doubles and scored double figures in 18 games. Scored a career-high 25 points against Memphis (2/19). Grabbed a career-high 17 rebounds against ECU (2/25), the highest total by a UConn player in four years and highest by a UConn freshman in 36 years. Ranked second on UConn in steals (33) and was third in 3-pointers made (46). Named the American Athletic Conference Rookie of the Week on 11/24, 1/26, 2/23, and 3/2. Earned a spot on the Conference Honor Roll after his double-double against Coppin State.

					3-Pt. FG				R	eboun	ds						A	verage	es
SEASON/TEAM	G-GS	MIN	FGM-FGA	PCT	FGM-FGA	PCT	FTM-FTA	PCT	OFF	DEF	TOT	AST	STL	то	BLK	PTS	RPG	APG	PPO
16-17 OKC Blue	49-47	1528	262-615	.426	96-257	.374	112-146	.767	58	336	394	226	63	142	16	732	8.0	4.6	14.
TOTALS	49-47	1528	262-615	.426	96-257	.374	112-146	.767	58	336	394	226	63	142	16	732	8.0	4.6	14.
NBA G LE	AGU	E PL	AYOFF	STAT	ristics														
NBA G LE	AGU	E PL	AYOFF	STAT	ISTICS 3-Pt. FG				R	eboun	ds						А	verage	es
	G-GS		AYOFF	STAT PCT		РСТ	FTM-FTA	РСТ	R OFF	eboun DEF	ds TOT	AST	STL	то	BLK	PTS	A RPG	verage APG	es PP(
NBA G LE SEASON/TEAM 16-17 OKC Blue			FGM-FGA		3-Pt. FG	PCT 0.326		PCT 0.909				AST 39	STL 8	TO 18	BLK 1	PTS 96			



HOW THE THUNDER WAS BUILT

VIA DRAFT:	Steven Adams	2013 NBA Draft – 12th overall pick
\times \times	Alex Abrines	2013 NBA Draft – 32nd overall pick
	Nick Collison	2003 NBA Draft – 12th overall pick
	Terrance Ferguson	2017 NBA Draft – 21st overall pick
XX	Daniel Hamilton	2016 NBA Draft – Acquired Hamilton's draft rights from Denver (selected #56 overall) in exchange for cash
	Josh Huestis	2014 NBA Draft – 29th overall pick
	Dakari Johnson	2015 NBA Draft – 48th overall pick
	Andre Roberson	2013 NBA Draft – Acquired Roberson's draft rights from Golden State (selected #26 overall) in exchange for the draft rights to Archie Goodwin (selected #29 overall) and cash considerations.
	Russell Westbrook	2008 NBA Draft – 4th overall pick
VIA TRADE:	Carmelo Anthony	Acquired from the New York Knicks in exchange for Enes Kanter, Doug McDermott and a second-round draft pick.
	Paul George	Acquired from the Indiana Pacers in exchange for Victor Oladipo and Domantas Sabonis.
\odot	Jerami Grant	Acquired from the Philadelphia 76ers along with a trade exception in exchange for Ersan Ilyasova and a protected draft pick.
	Kyle Singler	Acquired from the Detroit Pistons along with D.J Augustin in exchange for Reggie Jackson. Additionally, as part of a three team trade, the Thunder acquired Enes Kanter and Steve Novak in exchange for Kendrick Perkins, Grant Jerrett and the draft rights to Tibor Pleiss.
VIA FREE AGENCY:	PJ Dozier	Signed to a two-way contract on 10/17/2017
	Raymond Felton	Signed on 7/10/2017
	Patrick Patterson	Signed on 7/10/2017

BASKETBALL OPERATIONS



SAM PRESTI EXECUTIVE VICE PRESIDENT & GENERAL MANAGER

Sam Presti is entering his 11th season with the Oklahoma City Thunder after being named the 11th General Manager in club history on June 7, 2007 at 29 years old. A year into his tenure with the Thunder, Presti was promoted to Executive Vice President and General Manager by Professional Basketball Club Chairman, Clayton I. Bennett.

During his 10-plus seasons with the Thunder, Presti has worked diligently to assemble the building blocks for long term success both on and off the court. Dating back to the start of the 2009-10 season, Presti and his staff have watched the Thunder amass the second-best record in the NBA during this span (behind only San Antonio).

Under Presti's guidance, within the first nine years of their existence, the Thunder has captured five Northwest Division Championships, reached the Conference Finals on four occasions, including the team's trip to the NBA Finals in 2012. Additionally, the Thunder is one of only three teams to finish with a record of .500 or better in each of the last eight seasons.

Throughout his tenure, Presti has led with consistent philosophies and values, but has used a diversity of roster building techniques to sustain several cycles of the Thunder. Over the last decade, Presti and his staff have enjoyed success with respect to the NBA Draft, beginning with the 2007 selection of Kevin Durant with the 2nd overall pick. Presti went on to draft Russell Westbrook and Serge Ibaka in 2008 with the 4th and 24th selections, respectively before taking James Harden with the 3rd overall pick in 2009. Other notable draft selections for Presti include Reggie Jackson with 24th pick in 2011 and the 2013 draft, where he selected franchise cornerstones in Steven Adams with the 12th overall pick and Andre Roberson with the 24th selection.

This past summer Presti completed a pair of landmark trades as the Thunder acquired four-time All-Star Paul George from the Indiana Pacers and 10-time All-Star Carmelo Anthony from the New York Knicks.

Under Presti's guidance, the Thunder advanced to the postseason in seven of the last eight seasons including five straight years (2010-2014) and at the conclusion 2012-13 season, Oklahoma City became just the second team in NBA history (Boston Celtics; 1955-1960) to increase its winning percentage for five consecutive seasons (while maintaining a winning percentage of .700 or better in two of those seasons). Dating back to the 2011-12 season, the Thunder became Western Conference Champions on the heels of the 2010-11 season in which the Thunder became the youngest team in the prior guarter century to reach the NBA's Western Conference Finals.

During the 2009-10 season, Oklahoma City experienced one of the largest turnarounds in NBA history. A year after winning 23 games, the Thunder concluded the 2009-10 season with a 50-32 record (.610) and captured the franchise's first playoff berth in Oklahoma City. The 27-win improvement was tied for the eighth largest improvement in NBA history. Presti was named NBA Executive of the Year by The Sporting News at the conclusion of the season.

Since moving to Oklahoma City in July of 2008, Presti has stressed the importance of community involvement for both Thunder players and staff. Under his leadership, Thunder players have made more than 2,200 community appearances in and around Oklahoma City. Presti has also made it policy for every new player and staff member to tour the Oklahoma City Memorial and Museum soon after joining the organization.

At the request of former NBA Commissioner David Stern and then Deputy Commissioner Adam Silver, Presti was named to the league's first ever Competition Committee in May of 2012. During his term, which will be completed at the end of the 2017-18 campaign, Presti was a part of the committee that enacted several rule changes, such as concussion protocol, a package of rules to increase game flow, player rest policies, anti-flopping rules, deliberate away from the play fouls, modifications to playoff seeding, qualification and tie-breakers, and adjustments to the NBA Finals scheduling format. Additionally, Presti was asked to serve on the NBA's Instant Replay Committee in 2009, which helped to lay the groundwork for rules changes that the Competition Committee would later make regarding instant replay expansion and the expanded use of the replay center.

Prior to joining the Thunder, Presti held a variety of roles with the San Antonio Spurs. After starting in 2000 as a video intern for Gregg Popovich, Presti moved up through the front office ranks in San Antonio before being elevated to the position of Vice President and Assistant General Manager. As a member of the Spurs, Presti was part of NBA Championship teams in 2003, 2005 and 2007, as well as five division titles.

Presti earned his bachelor's degree in 2000 in communications, politics and law and a minor in psychology from Emerson College in Boston, where he was the first Rhodes Scholar nominee in school history. The Concord, Mass. native served as team captain of the Emerson College basketball team during both his junior and senior seasons. In addition, Presti earned All-Academic honors two times and was twice selected to the Great Northeast Athletic Conference All-Tournament team. He was honored with the Emerson College Young Alumnus Award in 2005. Presti has also completed Harvard University's Continuing Education program on leadership and decision making.

Presti currently resides on the board of the Oklahoma City National Memorial and served as chairman of the Oklahoma Standard campaign, a movement built on the foundation of resilience, compassion, consistent acts of honor, service and kindness. In addition, he is also a member of the Oklahoma City Civic Center Board.

With the support of the Thunder, Presti has established the Forward Thinking Leadership Development Program within the Oklahoma City public schools. Presti has also spearheaded an initiative in collaboration with the University of Pennsylvania to bring resiliency and optimism training to local Oklahoma City area youth. Additionally, Presti is actively involved with PeacePlayers International (PPI), a global outreach program focused on bringing children and communities together through the game of basketball. He also serves on the Board of Directors of Shooting Touch, an organization that grants graduating college seniors the opportunity to travel the world and use the platform of basketball to help foster education and influence positive social change in third world global communities.

In 2016 Presti was awarded the Humanitarian Award from the Oklahoma Center for Community and Justice due to his work in the area of diversity and inclusion in the workplace. Additionally, he was named the 2016 Oklahoman of the Year by Oklahoma Magazine. Presti was recognized as Oklahoma City University's 2012-13 recipient of the Abe Lemons/Paul Hansen Award for Sports Excellence and he also won the Oklahoma March of Dimes Sports Headliner Special Award for 2013.

An accomplished drummer, Presti has produced three music CDs with all proceeds benefiting the Extra Ordinary Needs Fund at Children's Hospital in Boston. Also, Presti established the Keenan Smith-Anthony Halls Scholarship Fund at his former high school, Concord-Carlisle, to assist underserved students with their college tuition.

Presti and his wife, Shannon, have a son, Nicholas Rubin. Shannon continues to serve as the Director of Teen Leadership Initiatives for the YMCA of Greater Oklahoma City.







In two seasons with the Thunder, Billy Donovan has guided the Thunder to a record of 102-62 (.622), while becoming the first NBA head coach to win 100-plus games in his first two seasons after coming directly from the college ranks. Moreover, Donovan is one of only three current NBA head coaches to win 100+ games in the first two seasons with their respective teams. During the 2016-17 season, Donovan helped lead the Thunder to a 47-win season and a sixth seed in the Western Conference playoffs.

Donovan concluded his first year as head coach of the Thunder (2015-16) by leading the team to a 55-win season, a Northwest Division title and a spot in the Western Conference Finals. By accomplishing the feat, Donovan became just the third first year head coach in the last 15 years to win 55+ games during his first season.

Donovan was named the third head coach in Thunder history on April 30, 2105 after enjoying an incredibly successful college coaching career that spanned more than two decades.

During the previous 19 years as head coach at the University of Florida, Donovan led the Gators to two National Championships and four trips to the Final Four while amassing a record of 467-186 (.715).

During his tenure at Florida, Donovan led the program to 16 straight 20-win seasons, three 30-win seasons, 17 consecutive trips to the postseason and six SEC Championships. Under Donovan, Florida advanced to the Elite Eight in six of the past 10 seasons.

Donovan concluded his time at Florida with the second most wins for a SEC program (467) in the history of the conference. Additionally, his 35 NCAA tournament wins rank as the most all-time among SEC coaches. Donovan's win total is more than twice that of any other coach in Florida history.

After winning back-to-back national championships (2006 and 2007), Donovan led Florida to 18 straight postseason wins, the longest run for any program since John Wooden led UCLA to 28 straight postseason wins.

Donovan has been the recipient of numerous collegiate coaching awards including ESPN.com's National Coach of the Year (2001), the Wooden Award's "Legends of Coaching" Honor (2010) and SEC Coach of the Year (2011, 2013, 2014).

In addition to his responsibilities at Florida, Donovan has served as head coach of USA Basketball's U18 and U19 National Teams in each of the past three summers. As a head coach with USAB, Donovan's teams have captured three gold medals while going a perfect 19-0 during national team competition. Prior to leading the 2014 FIBA Americas U18 Team to the gold medal last summer in Colorado Springs, CO, Donovan guided the 2013 USA U19 World Championship Team to a perfect 9-0 record and the gold medal in Prague, Czech Republic, and the 2012 USA U18 National Team to a 5-0 slate and gold in Sao Sebastiáo do Paraiso, Brazil.

Donovan's coaching experience dates back to the 1989-90 season where he served as a graduate assistant coach at Kentucky. After five years with the Wildcats, Donovan was hired as head coach at Marshall, where he spent two years before leaving for Florida.

During the 2014-15 season, Donovan became the second youngest coach in NCAA history (Bob Knight) to claim 500 wins.

Prior to joining the coaching ranks, Donovan enjoyed a four-year playing career at Providence where he helped lead the Friars to their best season in school history and a trip to the Final Four in 1987. In addition, Donovan appeared in 44 games as a member of the New York Knicks during the 1987-88 season.



ADRIAN GRIFFIN

ASSISTANT COACH

Adrian Griffin is set to begin his second season with the Thunder after previously serving as assistant coach with the Orlando Magic during the 2015-16 season.

Griffin spent five seasons (2010-15) as an assistant coach with Chicago. During the summer of 2014, he worked with the USA Basketball Men's National Team that captured the gold medal at the FIBA Basketball World Cup. Prior to joining the Bulls, he served as assistant coach/player development for two seasons

(2008-10) with Milwaukee.

As a player, Griffin appeared in 477 career NBA games (179 starts) during nine seasons with Boston, Dallas, Houston, Chicago and Seattle, averaging 4.0 points, 3.2 rebounds and 1.4 assists in 16.8 minutes. He also played in 48 career playoff outings, averaging 3.4 points and 3.0 rebounds in 13.2 minutes and helped Dallas reach the 2006 NBA Finals. Griffin also played one season in Italy and three seasons with Connecticut of the CBA. In 1998-99, he was named CBA Most Valuable Player and also earned CBA Finals MVP, leading Connecticut to the league championship.

Born on July 4, 1974 and a native of Wichita, Kansas, Griffin was a three-year starter at Seton Hall University. He has two daughters, Vanessa and Aubrey, and two sons, Alan and Adrian, Jr.



MAURICE CHEEKS ASSISTANT COACH

Maurice Cheeks is set to begin his third year after returning to the Thunder bench after the start of the 2015-16 season. Cheeks brings more than 30 years of NBA experience to the Thunder bench. Cheeks, who spent four seasons on the Thunder's staff from 2009-2013, returned to Oklahoma City after serving as the head coach of the Detroit Pistons during the 2013-14 season. Overall, Cheeks has amassed a head coaching record of 305-315 (.492) with the Pistons, Philadelphia 76ers and Portland Trail Blazers.

Before joining the Thunder in 2009, Cheeks served as head coach of the 76ers from 2005-2009, amassing a record of 122-147 and securing a playoff appearance in Philadelphia's 2007-08 campaign. Prior to joining the Sixers, Cheeks spent three-plus seasons as head coach of the Portland Trail Blazers (2001-05). During his time in Portland, he posted a 162-139 (.538) mark, accounting for the fourth-highest win total in Blazers coaching history. He helped the Blazers reach the NBA Playoffs twice, and his 2002-03 squad tied for second in the Pacific Division with a 50-32 record.

Preceding his work in Portland, Cheeks spent seven seasons as an assistant coach for the Sixers, working under head coaches John Lucas (1994-96), Johnny Davis (1996-97), and Larry Brown (1997-2001). In 2000-01 under Brown, Cheeks helped guide the 76ers to a record of 56-26 (.683) and a spot in the NBA Finals.

A 15-year NBA veteran, Cheeks retired from the NBA as its all-time leader in steals after playing with Philadelphia, San Antonio, New York, Atlanta and New Jersey. He was selected to the NBA's All-Defensive Team five times (First Team: 1983, 1984, 1985, 1986; Second Team: 1987) and played in four All-Star games (1983, 1986, 1987, 1988). A member of the 76ers' 1983 World Championship team, Cheeks was honored by the club through having his number (10) retired.

As an NBA player, Cheeks compiled career averages of 11.1 ppg, 6.7 apg and 2.1 spg in 1,101 games while shooting .523 from the field and .793 from the free throw line. A native of Chicago, he began his coaching career with the Quad City Thunder of the CBA. In his only season with Quad City, Cheeks helped guide the club to the CBA Championship.

The 1978 West Texas State (currently West Texas A&M) graduate was a four-year starter and three-time MVP in college. He finished his collegiate career third on the Buffs' all-time scoring list, averaging 16.8 points per game while shooting 56.8 percent from the field as a senior. Cheeks was selected in the second round of the 1978 NBA Draft (36th overall by the Sixers).









MARK BRYANT

ASSISTANT COACH

Mark Bryant is set to enter his 11th season as a Thunder assistant coach. During July of 2012, Bryant served as Head Coach of the Thunder's summer league team.

Prior to joining the Thunder's coaching staff, Bryant served as assistant coach/ player development with the Orlando Magic from 2005-07.

Before his time in Orlando, Bryant spent the 2004-05 season with the Dallas Mavericks as a member of its player development staff.

Bryant enjoyed a 15-year playing career as the New Jersey native was a member of 10 different teams during his NBA playing tenure (1988-2003). Originally selected by Portland in the first round (21st pick overall) of the 1988 NBA Draft, Bryant helped the Blazers reach the NBA Finals in 1990 and 1992. He appeared in 797 regular season games during his NBA career with Portland, Houston, Phoenix, Chicago, Cleveland, Dallas, San Antonio, Philadelphia, Denver and Boston, averaging 5.4 ppg and 3.8 rpg in 16.9 mpg. Bryant also appeared in 79 career playoff games, averaging 3.5 ppg and 2.5 rpg in 12.2 mpg.

Bryant was a First Team All-Big East selection as a senior at Seton Hall in 1987-88, averaging 20.5 ppg and 9.1 rpg for the Pirates. The 6-9 forward led the school to it's first-ever berth into the NCAA Tournament.



DARKO RAJAKOVIC ASSISTANT COACH

Darko Rajakovic enters his sixth season with the Oklahoma City Thunder organization and fourth as assistant coach. A Serbian native, Rajakovic spent his first two seasons with the organization as head coach of the Tulsa 66ers. Rajakovic became the first head coach born outside of North America in NBA G League history. The 36-year-old boasts a diverse coaching background with an emphasis in player development.

Rajakovic holds a career NBA G League record of 51-49. During his two seasons with the 66ers, Tulsa has been assigned seven players from Oklahoma City a total of 50 times (the most in the league during that stretch).

Rajakovic has also seen five of his 66ers players receive NBA GATORADE Call-Ups to the NBA, including four to the Thunder (Grant Jerrett, Daniel Orton, Mustafa Shakur and Reggie Williams). He coached 11 Tulsa players over the past two years who were on an NBA roster in the 2013-14 season.

Prior to joining the 66ers, Rajakovic had spent the previous three years as the head coach of Espacio Torrelodones of the Spanish EBA League.

Rajakovic began his coaching career at 16 years old with BC Borac Cacak in Cacak, Serbia where he coached the club to two national tournaments.

Rajakovic received a basketball coaching degree from the Belgrade Basketball Academy in 2004 and a degree in sports management from BK University in Belgrade in 2006. Rajakovic speaks Serbian, Croatian and Bosnian languages as native, but is also fluent in English, Spanish and basic Greek.



VIN BHAVNANI

ASSISTANT COACH

Vin Bhavnani enters his 10th season with Oklahoma City and his second as an assistant coach. Bhavnani spent his past five years with the Thunder organization as Manager of Advance Scouting/Player Development and his first two years serving as the team's Video Coordinator. Prior to joining the Thunder, Bhavnani spent two seasons with the San Antonio Spurs as the assistant video coordinator. He started his NBA career with the Los Angeles Clippers as an intern in the video department in 2004.

Prior to joining the Clippers, Bhavnani spent one season as an assistant coach for the women's basketball team at Santa Monica Junior College. The Los Angeles, California, native is a 2003 graduate of the University of Southern California.



ROYAL IVEY ASSISTANT COACH

Royal lvey is set to begin his second season with the Oklahoma City Thunder as an assistant coach after spending the 2015-16 season as a player development assistant and the 2014-15 season as an assistant coach with the Oklahoma City Blue of the NBA G League. In his role as a player development assistant, lvey became the first former Oklahoma City player to join the Thunder's coaching ranks.

During his season with the Blue, Ivey helped guide the team to a 28-22 record and an appearance in the NBA D-League Playoffs.

Ivey enjoyed a 10-year NBA playing career that included 61 appearances as a member of the Oklahoma City Thunder. In 492 career NBA games (114 starts) with Oklahoma City, Atlanta, Milwaukee and Philadelphia, Ivey averaged 3.3 points, 1.1 rebounds and 1.1 assists. Ivey was a member of the Thunder for a combined 208 regular season and playoff games. After playing Oklahoma City in 2010-11 and 2011-12, Ivey most recently joined the Thunder via a 10-day contract during the 2013-14 season.

Ivey was originally selected with the 37th overall pick in the 2004 NBA Draft by the Atlanta Hawks. Born in New York City, Ivey attended the University of Texas as a four-year starter for the Longhorns basketball team. He holds a bachelor's degree in applied learning and science.



BILLY SCHMIDT DIRECTOR OF QUALITY CONTROL

Billy Schmidt is set to begin his third season with the Thunder where he currently serves as a director of quality control after spending the past two decades coaching at the collegiate level.

Most recently, Schmidt spent the 2014-15 season at the University of Florida where he served under Billy Donovan as assistant to the head coach.

Before making the move to Gainesville, Schmidt spent the prior three seasons at Georgia Tech and eight seasons at the University of Dayton.

During his tenure at Dayton, Schmidt was named associate head coach prior to the start of the 2009-10 season. This came shortly after Schmidt was voted the Atlantic 10's top assistant coach in a poll of league coaches. During his eight seasons with Dayton, Schmidt helped lead the Flyers to 172 victories, two NCAA Tournament appearances and three NIT berths.

Schmidt moved to Dayton after nine seasons coaching in the SEC, Big East and Big Ten. Schmidt enjoyed a pair of coaching stops under Tommy Amaker at Seaton Hall and Michigan.

Prior to Seton Hall, Schmidt worked under former Kevin O'Neill at Northwestern, where he was an assistant coach from 1997-2000, and at Tennessee from 1994-1997. Schmidt joined the Volunteer staff as an administrative assistant in 1994 and was promoted to an assistant coach in 1996.

A native of Stamford, Conn., Schmidt began his coaching career in the high school ranks, serving as an assistant coach to Steve Smith at Oak Hill Academy in Mouth of Wilson, Virginia, for two years (1992-94). During his tenure, Oak Hill won back-to-back national championships.

Schmidt graduated with honors from Wake Forest in 1992 with a Bachelor of Science degree in secondary education. While at Wake Forest, Schmidt was a manager and coaches' aide for the Demon Deacons program for four years (1988-92). He holds a Master's Degree in Sport Management from the University of Tennessee.







TROY WEAVER

VICE PRESIDENT OF BASKETBALL OPERATIONS

Troy Weaver begins his 10th season with Oklahoma City and his first at the team's Vice President of Basketball Operations. Weaver spent the previous seven seasons serving as the Thunder's Vice President/Assistant General Manager. Weaver joined the Thunder in May of 2008 and assists General Manager Sam Presti with roster development and day-today basketball operations. In addition, he coordinates the team's player personnel matters including NBA Draft preparation, player free agency and summer league roster.

Weaver held the position of director of player personnel for the Utah Jazz in 2007-08. He spent three seasons (2004-07) as head scout for the Jazz before his promotion to director of player personnel.

Prior to joining the Jazz, Weaver was an assistant coach at Syracuse University for four seasons (2000-04). The Orangemen won the 2003 NCAA National Championship led by Weaver recruit Carmelo Anthony. In addition to his experience at Syracuse, Weaver spent time as an assistant coach at New Mexico (1999-2000) and Pittsburgh (1996-99).

Prior to his collegiate coaching days, Weaver amassed an 85-17 record as an AAU coach in Washington, D.C. He guided the DC Assault to the 1996 AAU Tournament of Champions.

Weaver graduated with an associate's degree from Prince George's Community College (MD) in 1991, where he also played one season of basketball.



ROB HENNIGAN

VICE PRESIDENT OF INSIGHT & FORESIGHT

Rob Hennigan returns to the Thunder front office after spending the past five seasons as the General Manager of the Orlando Magic. In his current role with the Thunder, Hennigan will oversee key functions that include Strategic Planning, Data Science & Solutions and Information Management & Counsel.

During Hennigan's previous tenure in Oklahoma City (2008-2012), he helped lead a turnaround that saw Oklahoma City go from a 23-win team in 2008-09 to a spot in the NBA Finals in 2012. He most recently served as the team's Assistant General Manager/Player

Personnel.

Prior to joining the Thunder, Hennigan spent four seasons with the San Antonio Spurs. He was named Director of Basketball Operations in September of 2007 after starting with the organization as an intern during the 2004-05 season. The Spurs won the NBA World Championship in 2004-05 and 2006-07.

A native of Worcester, Mass., Hennigan graduated with a degree in broadcast journalism from Emerson College in 2004. He was named a Division III All-American, an Academic All-American as a senior and at the conclusion of his collegiate career, Hennigan finished as Emerson's all-time leading scorer.



WILL DAWKINS

VICE PRESIDENT OF IDENTIFICATION & INTELLIGENCE

Will Dawkins begins his 10th year with the Thunder organization and his first as the team's Vice President of Identification & Intelligence. During Dawkins' 10 seasons, he has served in varying capacities including front office intern, assistant video coordinator, scouting coordinator and the previous five seasons as the team's Director of College Player Personnel.

In his current capacity, Dawkins is responsible for overseeing the professional and amateur evaluation departments both domestically and internationally. He also works closely with the Insight and Foresight department.

A native of Springfield, MA Dawkins led the High School of Commerce to the 2004 Division I State Championship, while earning the honor of Western Massachusetts Player of the Year. He went on to graduate from Emerson College with a degree in Broadcast Journalism. While at Emerson he served as captain of the men's basketball team and became a two time Arthur Ashe Sports Scholar All American. In 2015 he was inducted into the Springfield Massachusetts Sports Hall of Fame.

Dawkins, his wife, Tara and their one-year-old son "Trey" currently reside in Edmond.



PAUL RIVERS VICE PRESIDENT / CHIEF OF STAFF

Paul Rivers enters his 10th season with the Oklahoma City Thunder and his first as the team's Vice President / Chief of Staff. Prior to assuming his elevated position with the Thunder, Rivers served as the team's Director of Basketball Operations and previously spent three seasons with the club serving as Director of Basketball Administration & Technology.

In his current role with the team, Rivers works closely with various facets of the front office and basketball operations while overseeing both long term and day to day initiatives

for the club. Rivers also oversees all aspects of the Thunder technology program and works closely with the Thunder coaching staff and leadership team to keep the organization on the leading edge of technological advances.

The Bloomfield Hills, MI. native was an integral part of the design and construction of the INTEGRIS Thunder Development Center in Northeast Oklahoma City. Rivers oversaw the layout design and overall construction of the facility on behalf of the Thunder organization.

Rivers served as a video coordinator with the Detroit Pistons from 2005-07, assisting the coaching staff during practices and games while also handling all of the club's video operations and footage.

Rivers began his NBA career with the San Antonio Spurs as a video coordinator during the 2004-05 season. Prior to joining the Spurs, he spent two years at Michigan State University. Rivers served as video coordinator under head coach Tom Izzo and the men's basketball team in 2003-04, and for the Spartans' women's basketball team during the 2002-03 season.



DR. DONNIE STRACK

VICE PRESIDENT OF HUMAN & PLAYER PERFORMANCE

Dr. Strack begins his 10th season in Oklahoma City where he currently serves as the Vice President of Human & Player Performance. He is responsible for leading the medical and performance staff in providing comprehensive, evidence-based services for Thunder players through innovation, research, and integration of multiple health care professionals. From 2005-2008. Dr. Strack was in private practice as a physical therapist at Orthopaedic

Physical Therapy Services in Wellesley Hills, Mass. Dr. Strack graduated with a Doctor of videorea from the University of Indiana service in 2005 Lis extend his undergraduated discussion for the University of the Indiana service from the I

Physical Therapy degree from the University of Indianapolis in 2005. He earned his undergraduate degree from the University of Indianapolis in 2002 and was awarded the Athletic Training Department Performance Award that same year.

Dr. Strack's first role with an NBA team came in the sixth grade as a ball boy for the Indiana Pacers. He later served as a Graduate Assistant athletic trainer for the Indiana Pacers from 2002-2005. Dr. Strack also served as an athletic trainer during the 2002 World Basketball Championships in Indianapolis and the RCA Tennis Championships in 2001 and 2002.

In 2010, Dr. Strack completed his post doctorate fellowship in manual therapy from Regis University. He is board certified in Orthopaedic Physical Therapy (OCS) by the American Board of Physical Therapy Specialties and is a Fellow in the American Academy of Orthopaedic Manual Physical Therapists (FAAOMPT).

Dr. Strack lives in Arcadia with his wife, Sarah, and their 6 children – Ellabeth (10), Anderson (8), Lilajean (7), Evaleigh (4), Harrison (2) and Islarose (newborn).

BASKETBALL OPERATIONS



JOE SHARPE SENIOR ATHLETIC TRAINER

Joe Sharpe enters his 10th season with the Thunder where he serves as the senior athletic trainer. Before joining the Thunder organization, Sharpe spent four seasons as head athletic trainer for the Charlotte Bobcats. Prior to Charlotte, Sharpe was the head strength and conditioning coach/assistant athletic trainer with the Minnesota Timberwolves for two seasons, which included the team's Midwest Division title and run to the Western Conference Finals.

Sharpe has been an active participant in the USA Basketball program dating back to 2002. During the summer of 2012 and 2016, Sharpe won a gold medal while serving as athletic trainer for the men's USA Basketball Olympic team.

During his time with USAB, Sharpe served on staff for one Olympic gold medal and two gold medals at the FIBA World championships. His involvement with USAB dates back more than a decade and includes volunteer service at the Under-18, Under-19, and men's national team levels.

In 2007, Sharpe participated in the NBA's Basketball Without Borders camp held in Johannesburg, South Africa.

Sharpe was previously the head basketball athletic trainer at the University of Connecticut during a nineyear stint with the Huskies that included its 1999 NCAA Championship season.

Joe and his wife, Jennifer, have two children, Joseph and Jayme.

MARC ST. YVES

VICE PRESIDENT OF LOGISTICS & ENGAGEMENT

Marc St. Yves enters his 39th season with the club and his first year as Vice President of Logistics & Engagement. He previously held the title of Director of Team Operations for the last nine years and prior to that, served as the team's equipment manager for 25 years.



the last nine years and prior to that, served as the team's equipment manager for 25 years. St. Yves is responsible for all team operations including security, facility operations, equipment and travel. St. Yves travels full time with the team and is responsible for all of the club's logistical needs while on the road. He started his association with the Thunder

organization as a 13-year-old ball boy during the team's 1979-80 season in Seattle. Five years later, he was named assistant equipment manager and became the franchise's primary equipment

years later, he was named assistant equipment manager and became the franchise's primary equipm manager in 1985.

Marc and his wife, Karie, have one son Skylar. St. Yves hobbies include fly fishing, golf and outdoor pursuits.

MATT TUMBLESON



VICE PRESIDENT OF BASKETBALL COMMUNICATIONS & ENGAGEMENT

Matt Tumbleson begins his seventh season with the Oklahoma City Thunder and first as the team's Vice President of Basketball Communications & Engagement. He previously served as the Thunder's Director of Basketball Communications for six years.

Tumbleson and the Basketball Communications staff are responsible for promoting the endeavors of the Thunder players, coaches and front office staff both on and off the

court. He is also responsible for managing the day-to-day requests from local, national and international media. Additionally, Tumbleson oversees the organization's Community and Lifestyle Services function.

Prior to joining the Thunder, Tumbleson served three-plus years as the primary media contact for the Memphis Grizzlies for all business operations, FedExForum and team content away from the court. During the 2010-11 season, Tumbleson took over all team on-court communications initiatives in addition to his previous responsibilities as the Senior Manager of Communications and Publications. Before his stint in Memphis, the Illinois native worked on the team side of communications for the New Jersey Nets and San Antonio Spurs. During the 2005-06 season, Tumbleson worked for both the Spurs media relations and basketball operations department.

Matt resides in Edmond with his wife, Christina, and their three children, Teddy, Audrey and Liv.





BASKETBALL OPERATIONS STAFF



OJ AVWORO

COORDINATOR

MICHAEL ASHTON HYSICAL THERAPIST & ATHLETIC TRAINER



WILLIE CRUZ

ATHLETIC PERFORMANCE COORDINATOR

PAUL JOHNSON

PRO EVALUATION COORDINATOR



PHYSICAL THERAPIST

BRANDON BARNETT

SENIOR PRO EVALUATION SCOUT



ANGELA CHARLTON

JESSE GOULD DATA SCIENCE & SOLUTIONS SCIENTIST DIRECTOR OF PRO EVALUATION



RYAN LAMBERT SENIOR AMATEUR

BRIAN LAPSLEY DATA SCIENCE & SOLUTIONS SOFTWARE DEVELOPER

MICHAEL CHATMAN

AMANDA GREEN

DIRECTOR OF INFORMATION MANAGEMENT & COUNSEL

AYANA LAWSON

CHRIS CONDIT

COORDINATOR

KEVIN HYDE

ATHLETIC PERFORMANCE COACH





SEBASTIAN PRUITI JUDY RIDDLE TRAVEL COORDINATOR



WYNN SULLIVAN



GLENN WONG



he Oklahoma City Blue will begin its 10th season as the Thunder's NBA G League affiliate. Originally purchased In 2008 by the Professional Basketball Club, LLC, the Thunder's development team played its first six seasons as the Tulsa 66ers before being relocated to Oklahoma City in 2014.

The Thunder has displayed a strong history of utilizing its G League affiliate and developing both players and staff. Since Oklahoma City entered a single-affiliate relationship before the 2008-09 season, the Thunder has assigned a player to its G League club 121 times - the most assignments by an NBA team during that span. Nineteen different Thunder players have been assigned in the past eight seasons.

Oklahoma City has been active in "calling up" players from its G League affiliate. The Thunder has called up a player from this club on 13 occasions since 2008 - the most call-ups between associated teams in that stretch.

The Thunder has also utilized its G League team through developing NBA coaches. The past three coaches of this team have received "call-ups" to the NBA ranks. Darko Rajakovic (2012-14) is an assistant coach with Oklahoma City and Dale Osbourne (2011-12) and Nate Tibbets (2009-11) are both assistants with Portland. During the 2015-16 season, current Head Coach Mark Daigneault was elevated to the Thunder bench on Feb. 17 and the Blue finished the season playing under Assistant Coach Jarell Christian.

Throughout last season, Thunder guard Semaj Christon and forward Josh Huestis were assigned to the Blue, as the team advanced to the Western Conference Finals for the first time under Daigneault. Christon was assigned for four games and averaged 18.0 points, 5.3 assists and 3.8 rebounds. Huestis was assigned for a total of 38 games, 32 regular season and six playoff, and averaged 15.1 points, 6.3 rebounds and 1.76 blocks per game.

The Blue will host 24 home games this upcoming season, with 22 games at the Cox Convention Center and two Field Trip Day games, one at the INTRUST Bank Arena in Wichita, Kansas and the other across the street at Chesapeake Energy Arena.



MARK DAIGNEAULT

HEAD COACH

Mark Daigneault (DAYG-nalt) enters his fourth season as head coach of the Oklahoma City Blue

The Blue wrapped up a franchise record-setting season in 2016-17, tallying a franchiserecord 34 wins, finishing as the regular-season Western Conference Champions and advancing to the Western Conference Finals for the first time under Daigneault

In 2015-16, the Blue led the NBA G League in rebounding with 48.1 boards a game. Daigneault joined Billy Donovan's Thunder coaching staff midseason on Feb. 17 in place of

Thunder assistant Maurice Cheeks, who was sidelined for six weeks due to hip surgery. Daigneault remained with the Thunder for the conclusion of the 2015-16 season and entirety of the Thunder's postseason campaign to the Western Conference Finals

In his first season at the helm of the Thunder's NBAG League team, Daigneault led the Blue to a 28-22 record and an appearance in the NBAGL Western Conference Semifinals.

Under his watch the past three seasons, the Blue has seen four players called up to NBA rosters (Semaj Christon, Josh Huestis, Dwight Buycks and Reggie Williams) and five Thunder players assigned (Semaj Christon, Grant Jerrett, Josh Huestis, Mitch McGary and Cameron Payne)

Daigneault came to Oklahoma City after spending his previous four years working under Donovan at the University of Florida, where he most recently held the position of Assistant to the Head Coach. Throughout his four years at Florida, the Gators totaled a record of 120-30 (.800), won three SEC titles and advanced to the Elite Eight each year. In his final season with UF (2013-14), the Gators became the first SEC team to go 18-0 in conference play and went on to win the SEC Championship and advance to the Final Four.

Prior to his time at Florida, Daigneault spent three seasons as an assistant coach at Holy Cross. During Daigneault's tenure, the Crusaders finished as runner-up of the Patriot League Championship in 2008-09.

A 2007 graduate of the University of Connecticut, Daigneault served as a student manager with the Huskies under Jim Calhoun from 2003-07. While at UCONN, the Huskies won the 2004 NCAA Championship and claimed three Big East titles, posting a combined record of 103-32 (.763). A native of Leominster, Mass., Daigneault holds a master's degree in sports management from the University of Florida.







GRANT GIBBS ASSISTANT COACH







JENNY RUSSELL STEVE SCALZI REORMANCE SCIENCE COOPDINATOP PERFORMANCE ANALYSIS



WILSON TAYLOR



STEFFEN THOMAS

COACH



EZRA VAN NEGRI STRATEGI



OLIVER WINTERBONE RECTOR OF PLAYER DEVELOPMENT





ANDREW PAUL TOM PERRY SENIOR ATHLETIC PERFORMANCE COACH





JOHNNY SHULTS **RYAN SHEA** DATA SCIENCE &

SENIOR FACILITY OPERATIONS | FAD







DIRECTOR OF STRATEGIC PLANNING







FORTUNE SOLOMON PLAYER DEVELOPMENT ANALYST



PRO EVALUATION SCOUT







2017-18 NBA OFFICE DIRECTORY

NEW YORK **Olympic Tower** 645 Fifth Avenue New York, NY 10022 Telephone: (212) 407-8000 Fax: (212) 832-3861

NEW JERSEY

100 Plaza Drive Secaucus, NJ 07094 Telephone: (201) 865-1500 Fax: (201) 974-5973

INTERNATIONAL OFFICES

EUROPE

Headquarters - NBA EMEA

Endeavour House 189 Shaftesbury Avenue London, United Kingdom WC2H 8JR Telephone: +44-20-7420-8900

SPAIN

Leganitos Street 6th Floor 28013 Madrid, Spain Ignasi Castello, Communications, Cell: +34-610-200-051

AFRICA

6th Floor GreenPark Corner. Cnr West Road South and Lower Road Morningside 2196 Johannesburg, South Africa Telephone: +27-100-072-668

INDIA

Tower 1 10th Floor Indiabulls Finance Center Senapati Bapat Marg Mumbai Maharashtra 400013 Telephone: +91-22-6124-6100

LATIN AMERICA

BRAZIL Av Borges de Medeiros, 633 Sala 301 - Leblon Rio de Janeiro, RJ, Brazil 22430-041 Telephone: +55-21-3206-6400 Fax: +55-21-2586-6001

MEXICO

Av. Prolongacion Paseo de la Reforma 1236, Planta baja Col. Desarrollo Santa Fe, CP. 05348 Del. Cuaiimalpa de Morelos. Ciudad de Mexico Mexico 01210

CANADA

50 Bay Street Suite 1402 Toronto, Ontario Canada M5J 3A5 Telephone: (416) 682-2000 Fax: (416) 364-0205

ASIA/PACIFIC

HONG KONG

Room 3101. Lee Gardens One 33 Hysan Avenue Causeway Bay, Hong Kong Telephone: +852-2843-9600 Fax: +852-2536-4808

TAIWAN

Suite 1303. No. 88. Section 2 Chung Hsiao East Road Taipei, Taiwan ROC 100 Telephone: +886-2-2397-8000 Fax: +886-2-2358-1098

PHILIPPINES

Unit 1701, World Plaza Building 5th Avenue corner 30th Street Bonifacio Global City Taguig, 1634 Philippines Jandric Lim, Communications; Cell: +63 (917) 791-9457

CHINA-BEIJING

19th Floor, Office Tower 2, China Central Place No. 79 Jianguo Road, Chaoyang District Beijing, China 100025 Telephone: +86-10-5200-8200 Fax: +86-10-5200-8202

CHINA-SHANGHAI

Unit 2703-2708, 27F, Tower 2 Plaza 66 1366 Nanjing West Road, Jing An District Shanghai, China 200040 Telephone: +86-21-6137-2200 Fax: +86-21-6288-9920



Agua Caliente Clippers of Ontario Tel: (909) 409-9090 Arena: Citizens Business Bank Arena Media Relations Contact: TBD Website: TBD NBA Affiliation: LA Clippers

Austin Spurs 13581 Pond Springs Road, Suite 108, Austin, TX 78729 Tel: (512) 236-8333; Fax: (512) 236-8444 Arena: H-E-B Center at Cedar Park Media Relations Contact: Perri Travillion (ptravillion@attcenter.com)

Website: www.austinspurs.com

NBA Affiliation: San Antonio Canton Charge 1101 Market Avenue North; Canton, OH 44702 Tel: (866) 444-1944; Fax: (330) 489-1703 Arena: Canton Memorial Civic Center Media Relations Contact: Sean Wyatt (swyatt@cantoncharge.com) Website: www.cantoncharge.com NBA Affiliation: Cleveland

Delaware 87ers 300 Martin Luther King Blvd, Ste. 200; Wilmington, DE 19801 Tel: (302) 504-7587: Fax: (302)351-5370 Arena: Bob Carpenter Center Media Relations Contact: Amanda Janczak (amandajanczak@sevens.com) Website: www.sevens.com NBA Affiliation: Philadelphia

Erie BayHawks 110 East 8th Street; Erie, PA 16501 Tel: (814) 790-5600; Fax: (814) 790-5608 Arena: Erie Insurance Arena Media Relations Contact: Billy Hartman (billy.hartman@nbaerie.com) Website: www.nbaerie.com NBA Affiliation: Atlanta

Fort Wayne Mad Ants 1910 St. Joe Center Rd, Suite 61; Fort Wayne, IN 46825 Tel: (260) 469-4667; Fax: (260) 469-4674 Arena: Allen County War Memorial Coliseum Media Relations Contact: Ryan Stevens (rstevens@ftwaynemadants.com) Website: www.ftwaynemadants.com NBA Affiliation: Indiana

Grand Rapids Drive 40 Monroe Center NW, Ste 11; Grand Rapids MI 49503 Tel: (844) 473-7483 Arena: DeltaPlex Arena Media Relations Contact: Sarah Parfet Jbara (spj@ nbagrandrapids.com) Website: www.nbagrandrapids.com NBA Affiliation: Detroit

0Greensboro Swarm 2411 West Gate City Blvd.; Greensboro, NC 27403 Tel: (336) 907-3600 Arena: Fieldhouse at the Greensboro Coliseum Complex Media Relations Contact: TBD Website: www.gsoswarm.com NBA Affiliation: Charlotte

Iowa Wolves

730 3rd Street; Des Moines, Iowa 50309 Tel: (515) 564-8550; Fax: (515) 564-8551 Arena: Wells Fargo Arena Media Relations Contact: Seth Nutting (seth.nutting@iawolves.com) Website: www.iawolves.com NBA Affiliation: Minnesota

2017-18 NBA G LEAGUE DIRECTORY

NBA G League Office

Lakeland Magic 701 West Lime Street, Lakeland, FL 33815

Tel: (863) 825-3258; Fax: (863) 825-3279

Long Island Nets 168 39th Street, 8th Floor; Brooklyn, NY 11232 Tel: (718) 215-2299; Fax: (718) 522-3544

Arena: RP Funding Center Media Relations Contact: Ashley Foss

Arena: NYCB Live's Nassau Coliseum

Media Relations Contact: Megan Walsh

550 Forest Avenue; Portland, ME 04012 Tel: (207) 210-6655: Fax: (207) 210-6659

Memphis Hustle 191 Beale Street; Memphis, TN 28103 Tel: (901) 205-1234; Fax: (901) 205-1244

Media Relations Contact: Geoffrey Langham

Northern Arizona Suns 3201 N. Main Street; Prescott Valley, AZ 86314

Arena: Prescott Valley Event Center Media Relations Contact: Jake Withee (jwithee@

Oklahoma City Blue 208 Thunder Drive, Oklahoma City, OK 73102 Tel: (405) 208-4800; Fax: (405) 429-7900

Arena: Cox Convention Center Media Relations Contact: Laila Wani (Iwani@

5600 Rose Cherry Place; Mississauga, ON L4Z4B6 Tel: (416) 815-5600 Fax: (416) 357-9205

Reno Bighorns 50 West Liberty Street, Ste. 201; Reno, NV 89501 Tel: (775) 853-8200

Media Relations Contact: Kyle Jones (kjones@

Rio Grande Valley Vipers 4500 North 10th Street, Suite 315; McAllen, TX 78504

Tel:(956) 972-1144; Fax: (956) 972-1150

Arena: State Farm Arena Media Relations Contact: Anwar Chagollan

Website: www.oklahomacityblue.com

Media Relations Contact: Stefano Toniutti

NBA Affiliation: Oklahoma City

Arena: Hershey Centre

(Stefano.toniutti@mlse.com)

Arena: Reno Event Center

Website: www.renobighorns.com NBA Affiliation: Sacramento

renobighorns.com)

(anwar@rgvfc.com)

NBA Affiliation: Houston

Website: www.rgvipers.com

Website: www.raptors905.com NBA Affiliation: Toronto

Arena: Portland Exposition Building Media Relations Contact: Evans Boston (eboston@

(afoss@lakelandmagic.com) Website: www.lakelandmagic.com NBA Affiliation: Orlando

(mwalsh@brooklynnets.com)

Maine Red Claws

NBA Affiliation: Boston

Arena: The Landers Center

Tel: (928) 772-7867

Website: www.nazsuns.com NBA Affiliation: Phoenix

nazsuns.com)

okcthunder.com)

Raptors 905

Website: www.longislandnets.com NBA Affiliation: Brooklyn

maineredclaws.com) Website: www.maineredclaws.com

(glangham@grizzlies.com) Website: www.memphishustle.com NBA Affiliation: Memphis

Olympic Tower, 645 5th Avenue; New York, NY 10022 Media Relations: Joanna Shapiro (ishapiro@nba.com): Mike Perrelli (mperrelli@nba.com)

> Salt Lake City Stars 301 West South Temple; Salt Lake City, UT 84101 Tel: (801) 325-2500 Arena: Lifetime Activities Center – Bruin Arena Media Relations: Gina Calvert (gina.calvert@slcstars.com) NBA Affiliation: Utah

Santa Cruz Warriors

903 Pacific Avenue, Suite 101; Santa Cruz, CA 95060 Tel: (831) 731-4396; Fax: (831) 466-3201 Arena: Kaiser Permanente Arena Media Relations Contact: Massimo Degaudenzi (massimo@santacruzbasketball.com) Website: www.santacruzbasketball.com NBA Affiliation: Golden State

Sioux Falls Skyforce

2131 South Minnesota Ave; Sioux Falls, SD 57105 Tel: (605) 332-0605; Fax: (605) 332-2305 Arena: Sanford Pentagon Media Relations Contact: Matt Dykstra (mdykstra@skyforceonline.com) Website: www.skyforceonline.com NBA Affiliation: Miami

South Bay Lakers

2275 E. Mariposa Ave.; El Segundo, CA 90245 Tel: (310) 426-6000; Fax: (310) 426-6031 Arena: Toyota Sports Center Media Relations Contact: Noah Camarena (ncamarena@sb-lakers.com) Website: www.sblakers.com NBA Affiliation: Los Angeles Lakers

Texas Legends 2601 Avenue of the Stars, Suite 300; Frisco, TX 75034 Tel: (214) 469-0822; Fax: (214) 469-0823 Arena: Dr. Pepper Arena Media Relations Contact: Britney Wynn (bwynn@texlegends.com) Website: www.texlegends.com NBA Affiliation: Dallas

Westchester Knicks 198 Central Ave.; White Plains, NY 10606 Tel: (914) 559-6888 Arena: Westchester County Center Media Relations Contact: Katie Hatch (Katie.hatch@ msa.com) Website: www.westchesterknicks.com NBA Affiliation: New York

Windy City Bulls 5333 Prairie Stone Parkway; Hoffman Estates, IL 60192 Tel: (847) 396-7070 Arena: Sears Centre Arena Media Relations Contact: Shannon Jones (sjones@bulls.com) Website: www.windycitybulls.com NBA Affiliation: Chicago

Wisconsin Herd

549 High Avenue; Oshkosh, WI 54901 Tel: (920) 233-4374; Fax: (920) 744-0238 Arena: Oshkosh Arena Media Relations Contact: Mallory Steinberg (msteinberg@wisconsinherd.com) Website: www.wisconsinherd.com NBA Affiliation: Milwaukee







NBA Cares is the league's global social responsibility program that builds on the NBA's mission of addressing important social issues. NBA Cares programs and participants have provided more than 4.1 million hours of hands-on service and created more than 1,115 places where kids and families can live, learn or play in communities around the world. The NBA also engages more than 18 million youth annually, inspiring play and teaching the values of the game. NBA Cares works with internationally recognized youth-serving programs that support education, youth and family development, and health-related causes, including: Thurgood Marshall College Fund, Special Olympics, YMCA of the USA, Boys & Girls Clubs of America, UNICEF, the Make-A-Wish Foundation, Share Our Strength and GLSEN.



OKLAHOMA CITY THUNDER IN THE COMMUNITY



Through Thunder programs, player initiatives and the Thunder Cares Foundation, the Thunder directly impacts individuals and organizations throughout the state every day of the year. The team has partnered with hundreds of Oklahoma nonprofits, schools and civic organizations to give an assist to our neighbors in need.

Thunder community programs focus primarily on literacy, STEM education, fit-

ness and nutrition. Through all its efforts, the Thunder strives to spread smiles and share hope throughout the community we call home.

In 2016-17, the Thunder led the league in player community appearances. The Thunder Cares Foundation is on track to complete the building or renovation of 20 basketball courts by the end of this season since the initiative began in 2010.











UNIFORMS AND OFFICIAL MARKS



PRIMARY ICON









BIRTHDATE Unknown

BIRTHPLACE Arbuckle Mountains

DEBUT 02/12/2009

TALENTS/SKILLS

Drums, stilt walking, mini-trampoline dunking, juggling, unicycle, inline skating, belaying

AWARDS

2009 NBA Mascot of the Year (voted by NBA Mascots)



For Rumble appearances, please call 405.208.4800 or go to okcthunder.com/rumble

RUMBLE'S STORY:

For hundreds of years the tale has been told around Native American campfires. A great herd of American bison was lost in the Arbuckle Mountains during a ferocious storm – the kind only Oklahoma can produce.

Hail fell and tornadoes spun all around the herd as they stampeded, trying to find their way down to the safety of the plains.

One lone bison stayed behind as he helped each of his friends escape down a treacherous ravine. Once all of his friends were safe he began his descent only to find his way blocked by fallen boulders.

Lost, he climbed to the tallest peak; left to face the storm alone and searching for a way down the mountain, he was struck by a bolt of lightning.

The bolt did not destroy him, but, by the power of the god of thunder, changed him. Suddenly, he walked on two legs like a man. He possessed amazing strength and agility – he could jump higher, run faster, think more clearly than any beast.

But because he was no longer just a bison – and yet not a man – he was alone.

With many sightings, the legend grew through the years, of a mighty bison, with remarkable powers, roaming the hills alone.

Not until a group of men who carried similar powers came to Oklahoma City did he find somewhere he belonged. These men also possessed the power to jump higher, run faster, and perform acrobatic dunks more spectacular than anyone in the land. They too carried the roar of Thunder every time they took to the court.

So he joined their team. And the new legend of Rumble was born.







CHESAPEAKE ENERGY ARENA

Home to the NBA's Oklahoma City Thunder, Chesapeake Energy Arena also plays host to major concerts, family shows, sporting events and the latest in show-stopping entertainment. While it is managed by SMG, Chesapeake Energy Arena is owned by the City of Oklahoma City and was the premier project of its visionary capital improvement program (MAPS) to finance new and upgraded sports, entertainment, cultural and convention facilities with a onecent sales tax.

IMPROVEMENTS

Oklahoma City voters overwhelmingly approved a one-cent sales tax in 2008 to fund major upgrades to Chesapeake Energy Arena. A series of renovations to the facility were completed in 2013. Upgrades include new state-of-the-art digital signage, a grand entrance, renovated concourses, new concession and restaurant options, team offices and a kids zone.

LOCATION

Located near two major interstates, Chesapeake Energy Arena sits in the heart of a downtown renaissance, just steps away from the Cox Convention Center, as well as hotels, restaurants and entertainment venues in downtown Oklahoma City and Bricktown.

SEATING CAPACITIES

As a multi-purpose sports and entertainment facility, Chesapeake Energy Arena offers a variety of seating configurations with capacities ranging from less than 4,000 to over 18,000. The spacious 586,000-square-foot arena seats up to:

Basketball:	18,203
Concert (360-degree):	16,591
Concert (180-degree):	11,555
Concert (Theatre Style):	3,613

Accessible seats are available on each level of Chesapeake Energy Arena. The arena has a permanent ice floor, portable insulated flooring system and portable basketball floor to accommodate diverse event configurations. Chesapeake Energy Arena also offers an arena curtaining system with rigging capabilities for maximum flexibility.

CHESAPEAKE ENERGY ARENA

SUITES

Suite members enjoy an elevated view of the action and elite privileges from the comfort of a private suite. Suite members enjoy a personal suite attendant for in-suite food and beverage service, perfect for private dining and entertaining guests.

TERRACE SUITES

Our terrace suites serve as an outstanding destination for the best in entertainment, networking, amenities and service. Perched "above the rim" atop Chesapeake Energy Arena's north and south baseline sections, terrace suites offer unparalleled luxury and astounding proximity to the sights, sounds and thrills generated from the action on the floor.

CLUB SEATS

Cox Club Level members enjoy an elevated view of the action, elite privileges and many conveniences offered by our premier facility. These members have exclusive access to the Cox Club Level and its premium restaurants and bars, which are perfect for dining, entertaining and mingling with other club guests.

LOCAL GASTROPUB

Located on the Cox Club Level, Local Gastropub offers upscale versions of traditional pub foods, plus a full-service bar with beer, wine and specialty cocktails. Along with the modern atmosphere, the gastropub features HDTVs and digital video boards. Guests can cap off their experience with a trip to the gelato case.

THE COMMONS

The Commons features a dynamic central bar, upscale bar seating and fresh food options for fans on the Cox Club Level. The space connects the Grand Entrance to the Club Level on the south side of the arena.

COURTSIDE CLUBS AND IN-SEAT SERVICE

Courtside members experience the game in the closest and most personal way possible. In addition to offering unparalleled proximity to the court, courtside memberships come with exclusive access to our premium courtside spaces, the Continental Courtside Club and the Pub, as well as behind-the-scenes views of the action and other exclusive privileges.

THUNDER BOX

Located above Section 305, the Thunder Box offers a unique way to experience events at Chesapeake Energy Arena, perfect for company outings or other group events. With sightlines above all other seats in the arena, this location provides a private, all-inclusive environment, complete with added comfort and amenities not available in other locations.

SKYBOXES AND SUMMIT SPACES

Skyboxes and Summit locations are private suites located above the 300 level, offering a view of every area of the inner bowl. These spaces are available for rent every game night and provide exclusive areas for smaller groups to gather.

OLD NO. 7 CLUB

The Jack Daniel's Old No. 7 Club has transformed into a downtown destination for every event at Chesapeake Energy Arena. Guests at this upscale urban bar can enjoy a fun and energetic atmosphere, which transforms from a contemporary bar during game nights to an intimate postgame club. Top-shelf cocktails and premium beer are served alongside an updated menu of light appetizers to complement each guest's beverage of choice.

BUDWEISER BREW HOUSE

The Budweiser Brew House is the largest restaurant in the arena open to all fans attending Thunder games. Located on the southwest side of Chesapeake Energy Arena and just inside the Grand Entrance, Budweiser Brew House is open on all Thunder game nights. For reservations, fans can call 405.601.4459.

CONCESSION STANDS

Chesapeake Energy Arena features numerous concession stands and specialty vendors throughout the facility, offering guests a wide variety of food and beverage choices.

SCOREBOARD

The scoreboard features a total of 10 full-motion video panels, providing an enhanced video and graphics presentation that keeps every fan in the middle of the action. The board also includes an LED ring to display video and text.

PRESS FACILITIES

Media facilities include courtside seating and a working press area, as well as interview areas, dining areas and provisions for TV broadcast.

LOCKER ROOMS

Chesapeake Energy Arena features four locker rooms, including one for the Oklahoma City Thunder and one for visiting NBA teams.

BOX OFFICE

Chesapeake Energy Arena has a full-service box office located near the northeast entrance. For your convenience, the box office is open Monday through Friday from 10 a.m. to 6 p.m. Evening, weekend and holiday hours vary according to the Chesapeake Energy Arena event schedule. For further information or to purchase tickets online, please visit chesapeakearena.com.



For season or group ticket information, call the Thunder office at 405.208.4800. For single-game tickets sold by the team and authentic tickets from other fans, go to okcthunder.com/tickets.

CHESAPEAKE ENERGY ARENA FACTS AND FIGURES

CHESAPEAKE ENERGY ARENA OWNERSHIP	Chesapeake Energy Arena is owned by the City of Oklahoma City and managed by SMG, which is headquartered in Philadelphia, Pennsylvania.
OPENED	After breaking ground in the spring of 1999, construction began on the new downtown arena funded by MAPS, Oklahoma City's visionary capital improvement program designed to finance new and upgraded sports, entertainment, cultural and convention facilities with a one-cent sales tax. Doors opened June 8, 2002.
FIRST NBA GAME	New Orleans Hornets vs. Sacramento Kings, Nov. 1, 2005.
SEATING CAPACITY FOR THUNDER GAMES	18,203
LOCATION	Located near two major interstates, Chesapeake Energy Arena sits in the heart of a downtown renaissance, just steps away from the Cox Convention Center.
BOX OFFICE	Chesapeake Energy Arena has a full-service box office located near the northeast entrance.
ADDRESS	100 W. Reno Ave. • OKC, OK 73102
PHONE	405.602.8700

BUSINESS OPERATIONS

BUSINESS OPERATIONS



BUSINESS OPERATIONS



EXECUTIVE VICE PRESIDENT AND CHIEF ADMINISTRATIVE OFFICER

An NBA executive since 1997, Danny Barth has served in his current position of executive vice president and chief administrative officer of the Oklahoma City Thunder since the team's inaugural season in 2008. In this role, he oversees all aspects of the team's business operations, driving its emphasis on building community partnerships and creating a first-class fan experience.

After overseeing the moving of the franchise's business operations to Oklahoma City. Barth shifted his focus to the team's growth and

development, including overseeing the remodeling of Chesapeake Energy Arena to not only meet NBA requirements, but also to provide a strong fan-focused environment. The facility upgrades, which were completed in 2013, included new hospitality areas, enhanced seating and sightlines. modernized common areas and concourses, and the team's permanent corporate office.

Under Barth's leadership, the Thunder has become regarded throughout the industry as a leader in sports business and a model for best practices. Within its first five seasons, the team was recognized by ESPN The Magazine in its Ultimate Standings as the No. 1 professional sports franchise in North America and awarded Sports Team of the Year by the Sports Business Awards, presented by the Sports Business Journal. The national Make-A-Wish Foundation has honored the team with a Chris Greicius Celebrity Award, and Leadership Oklahoma has recognized the team with its Statewide Community Leadership Award.

Prior to his work with the Thunder, Barth served as interim president and CEO for two seasons with the Seattle Supersonics, having previously held positions as chief financial officer, vice president and controller for the team. He began his career with Price Waterhouse LLC, spending six years in the audit division in the corporation's Seattle and New York offices, where he specialized in retail and investment banking.

A graduate of Seattle University, Barth resides with his wife Julie and their two sons in Edmond.



BRIAN M. BYRNES SENIOR VICE PRESIDENT, SALES AND MARKETING

Brian Byrnes joined the Thunder organization in April 2005, and developed and executed the strategic sales and marketing efforts to launch business operations in Oklahoma City in 2008. Byrnes' current responsibilities include oversight of ticket sales, retention and operations; luxury suite sales and hospitality; marketing and communications strategies such as brand management, advertising, promotions, graphic design, digital media, e-commerce and event presentation.

Capitalizing on the unique platform of being Oklahoma's first permanent major-league sports team, Byrnes continues to foster programming that

extends the reach of the Thunder brand to fans throughout the region. Initiatives such as Thunder Alley and the Thunder Rewards Zone make the game-day experience accessible to all Thunder fans visiting Chesapeake Energy Arena. Year-round, the Blue Alliance connects local fans in towns across Oklahoma, while the OG&E ThunderBolt brings an interactive Thunder experience to regional fairs and neighborhood celebrations.

Previously, Byrnes served as executive vice president of business operations for the NHL's Phoenix Coyotes, guiding the organization through a rebranding that included a new corporate identity, logos and team uniforms. Prior to joining the Coyotes, Byrnes built nearly 10 years of experience with the NHL's Dallas Stars and MLB's Texas Rangers.

Byrnes is actively involved in the Thunder Cares Foundation, Allied Arts, Leadership Oklahoma City, the National Sports Forum and the Greater Oklahoma City Sports Consortium. A graduate of St. Mary's University in San Antonio, Byrnes and his wife Ashley reside with their three children in Edmond.



CHRISTINE BERNEY VICE PRESIDENT, COMMUNITY RELATIONS AND EXECUTIVE DIRECTOR. THUNDER CARES FOUNDATION

Christine Berney joined the Oklahoma City Thunder in 2008 and currently serves as vice president of Community Relations and executive director of the Thunder Cares Foundation.

During her tenure, Berney has helped establish the Thunder as a leader in the Oklahoma City community and as a partner with nonprofits across the state.

She oversees the many ongoing community outreach programs and events the Thunder runs, as well as the Thunder Cares Foundation, which focuses on building and refurbishing community basketball courts across Oklahoma.

Berney's professional background includes public relations and community relations positions in both the corporate and nonprofit sectors. Originally from California, Berney earned her B.A. in English from Oregon State University and her M.F.A. in Creative Writing from the University of Massachusetts at Amherst.



TONY DRISCOLL VICE PRESIDENT, BUSINESS DEVELOPMENT

Tony Driscoll serves the Thunder organization as vice president of Business Development, having joined the team in 2012. He leads the organization's efforts to foster relationships with existing business partners and to expand sponsorship opportunities.

Driscoll previously worked as vice president of sales and business development for the National Hot Rod Association (NHRA), headquartering out of Charlotte for the California-based organization.

Prior to that, he worked in several roles with the International Speedway Corporation (ISC), which owns and/or operates 13 NASCAR racetracks around the country. Over the course of 10 years with ISC, Driscoll rose to the position of senior director of partnership and integrated media sales, where he successfully developed and executed an expansive strategy to cultivate new partners, renew existing partnerships and integrate sales for numerous media outlets into the organization's corporate sales unit.

Driscoll is a graduate of Eastern Michigan University in Ypsilanti, Michigan.

BUSINESS OPERATIONS



BUSINESS OPERATIONS



SCOTT LOFT

VICE PRESIDENT, TICKET SALES, RETENTION AND DATABASE OPERATIONS

Scott Loft is an industry veteran with more than 25 years of professional sports leadership experience in the National Football League, National Hockey League and National Basketball Association.

Loft joined the Thunder in 2010 after three seasons with the Miami Dolphins and is responsible for the Thunder's overall strategy and tactics for all ticket sales, retention, database operations and business intelligence including season ticket sales, group ticket sales, executive suites and Club

Level memberships.

Loft's sports career started with the NBA's Philadelphia 76ers, where he spent nine seasons, culminating as the director of ticket sales. After his stint with the NBA, Loft became one of the first employees with the NHL's expansion Nashville Predators, where his ticket sales team became the first NHL or NBA franchise to qualify for expansion by selling more than 12,000 season tickets before the NHL franchise was awarded to the city of Nashville.

After five seasons in the NHL, Loft joined the NFL's Jacksonville Jaguars as executive director of ticket sales and marketing. Loft was chosen to be the Jaguars' sole attendee at the inaugural NFL Management Program at Stanford during the 2003 season, and his five years in Jacksonville were highlighted by the local oversight of the ticketing functions for Super Bowl XXXIX, which was played in Jacksonville in 2005. Loft then continued his NFL career with the Miami Dolphins, where he stayed until he joined the Thunder.

Prior to his career in sports, Loft received his undergraduate degree from Ball State University in Muncie, Indiana, and his master's degree from Temple University in Philadelphia. Loft currently lives in Edmond with his wife Cathy; their son, Josh, attends the University of Oklahoma.

DAN MAHONEY

VICE PRESIDENT, BROADCASTING AND CORPORATE COMMUNICATIONS

Dan Mahoney joined the Oklahoma City Thunder in August 2008. In his role of vice president of Broadcasting and Corporate Communications, he oversees the Thunder business public relations efforts, website (okcthunder. com) and broadcasting operations.

Previously Mahoney served as a public relations consultant for the Professional Basketball Club, LLC and the New Orleans Hornets. From 1995-2003 he was director of communications for Oklahoma Governor Frank Keating. He later worked with Gov. Keating as senior vice president of communications and public affairs at the American Council of Life Insurers in Washington, D.C.

Consulting with Gooden Group of Edmond, Okla., Mahoney coordinated public relations efforts for the Skirvin Hilton Hotel, a historic Oklahoma City landmark which reopened in 2007 after being closed for 18 years. He also assisted the Hornets during their relocation and two-year stay in Oklahoma City from 2005-07.

As director of communications for Gov. Keating, Mahoney was responsible for public information coordination for the State of Oklahoma and the Governor's office. That included public information efforts during the 1995 bombing of the Murrah Federal Building in Oklahoma City. Following that tragedy, he consulted for businesses and other government agencies on crisis communications.

Mahoney spent 18 years in radio and television as a news director, news reporter and sportscaster in Richmond, Va.; Albuquerque, N.M.; and Oklahoma City. He is a native of Philadelphia and attended Virginia Commonwealth University and the University of New Mexico.

Mahoney served on the 20-year anniversary committee for the Oklahoma City National Memorial. He has two adult daughters who live in New York City.



KATY SEMTNER VICE PRESIDENT, HUMAN RESOURCES

Katy Semtner joined the Oklahoma City franchise in January 2003. She serves as the team's vice president of Human Resources. Semtner's responsibilities include oversight of payroll, benefits, employee relations, recruitment, selection, orientation, performance management, compensation, policy creation, employment-law compliance and employee development. Prior to joining the franchise. Semtner worked in human resources in the

hospitality and nonprofit industries. She is a certified Senior Professional in Human Resources.

Semtner is a member of the Society for Human Resources Management, the Oklahoma City Human Resources Society and EWF International. The Seattle native is a graduate of the University of California at San Diego and an alumna of Leadership Oklahoma City.



BUSINESS OPERATIONS STAFF



KERRY ADDERLY FAN INTERACTION SPECIALIST



CHRIS BATTLE

ADE AMUDA

MANAGER, EVENTS & ENTERTAINMENT

DEVELOPMENT TEAM

ASHLEY BARNETT MARKETING PROGRAMS & PROMOTIONS COORDINATOR





CONTROLLER

SENIOR ACCOUNT MANAGER

WEBSITE & PUBLICATIONS COORDINATOR









AIMEE CANAVAN COORDINATOR, CORPORATE HOSPITALITY & SERVICES







CLINTON CORLEY VIDEO PHOTOGRAPHER / EDITOR TICKET RETENTION



PAIGE CARTER

DANCE TEAM MANAGER

KAITLYN COX BUSINESS DEVELOPMEN ACCOUNT EXECUTIVE



ASSISTANT CONTROLLER

BRANDON ANKNEY

GRAPHIC DESIGN

SERVICES MANAGER

ZACH BEEKER

STAFF PHOTOGRAPHER & ARCHIVIST

SEASON TICKET

JASE CHILCOAT

VIDEO PRODUCTION MANAGER

JOSEPH CRALL

FRONT-END DEVELOPER

& MANAGER OF DIGITAL

PRODUCTS

BECKY BAUMAN MANAGER, TICKET OPERATIONS



SIMEON BOYLE MOTION GRAPHICS ANIMATOR / EDITOR

DANIELLE BROWN

BUSINESS INTELLIGENCE

ANALYST

JANAKI CASH

ACCOUNT EXECUTIVE

SEASON TICKET SALES







DIRECTOR, DEVELOPMENT TEAM BUSINESS OPERATIONS



KYLE COFER MANAGER, PREMIUM SALES



INSIDE SALES REPRESENTATIVE











SERVICES







KARA HILLE CORPORATE COMMUNICATIONS



SEASON TICKET ACCOUNT MANAGER



WILL EIDAM

PARTNERSHIP ACTIVATION

ACCOUNT MANAGER

VIRIDIANA DIAZ

VIDEO PHOTOGRAPHER &

GRAPHICS EDITOR

NICOLE DOYLE

SEASON TICKET ACCOUNT MANAGER

SEAN HEUSEL SENIOR ACCOUNT EXECUTIVE BUSINESS DEVELOPMENT



MATT HINDERMAN MANAGER, BROADCAST PRODUCTION







SENIOR GRAPHIC DESIGNER



GAME PRESENTATION & ENTERTAINMENT COORDINATOR

ROBYN DUMAS

SEASON TICKET ACCOUNT MANAGER

LAURA FLINTON

SEASON TICKET

ACCOUNT MANAGER

KIM HEUSSNER

ACCOUNT EXECUTIVE

GROUP SALES

RYAN HOCK

ACCOUNT EXECUTIVE.

GROUP SALES

DAVID JONES

MANAGER, BROADCAST &

TECHNICAL OPERATIONS



JIMMY DO WEBSITE & PUBLICATIONS COORDINATOR

MANAGER, GUEST RELATIONS

BUSINESS OPERATIONS STAFF



JODY EAST DIRECTOR, CORPORATE HOSPITALITY

Ø

LAUREN DOGGETT

BUSINESS DEVELOPMENT

COORDINATOR

MICAH FRYSLIE GRAPHIC DESIGNER



TRAVIS HIBDON

MASCOT COORDINATOR

KARINA HENDERSON

DIRECTOR, CORPORATE

COMMUNICATIONS

MARLA HIBDON EXECUTIVE ASSISTAN TO THE CHAIRMAN









DEVELOPMENT TEAM SALES











TERAH BERNARDI ACCOUNT EXECUTIVE, DEVELOPMENT TEAM SALES

BRAXON BALL

INSIDE SALES REPRESENTATIVE



JESSICA EDWARDS MANAGER COURTSIDE



COORDINATOR









BUSINESS OPERATIONS STAFF

KARLIS KEZBERS

DIRECTOR, BUSINESS INTELLIGENCE

& TICKET STRATEGY

JOHN LEACH

DIRECTOR, EVENTS & ENTERTAINMENT

MAC MADDOX

MANAGER, GROUP & SEASON

TICKET SALES

HALEY MCCALEB

ABBY MORGAN

DIRECTOR, PARTNERSHIP

ACTIVATION

GUEST RELATIONS ASSISTANT



ASHLEY KARTHER REVENUE ACCOUNTANT





IT APPLICATIONS COORDINATOR

MATT KELLER

MANAGER, IT OPERATIONS

DIRECTOR, INFORMATION TECHNOLOGY



TEAM

& PUBLICATIONS

MICHAEL MOORE

MARKETING SERVICES

COORDINATOR

AMY NEFF

HR & PAYROLL COORDINATOR

KAYLEE LONSINGER **KAYLAN LOWRIE** GUEST COMMUNICATION BUSINESS OPERATIONS COORDINATOR COORDINATOR, DEVELOPMENT







STEVE MELTON BROADCAST PRODUCER



SEASON TICKET ACCOUNT MANAGER





ASHLEY NEWEY INSIDE SALES REPRESENTATIVE



SALES COORDINATOR

ERIN LEWIS

MANAGER, BRAND MARKETING

WES MARTIN

GUEST RELATIONS TRAINING

COORDINATOR

MANAGER, PARTNERSHIP

ACTIVATION

ALEX MORROW

INSIDE SALES REPRESENTATIVE

LONNIE NICHOLS

PREMIUM SALES

ACCOUNT EXECUTIVE



INSIDE SALES REPRESENTATIVE



ACCOUNTS PAYABLE SPECIALIST



ACCOUNT EXECUTIVE DEVELOPMENT TEAM SALES



EMMA MCNEIL BUSINESS DEVELOPMENT COORDINATOR



KYLE MURPHY BUSINESS DEVELOPMENT ACCOUNT EXECUTIVE



INSIDE SALES REPRESENTATIVE



PHILLIP RIGGS

IT SUPPORT COORDINATOR

DAVID SIMMONS

FACILITIES COORDINATOR





CARLA ROOT

PAYROLL SPECIALIST

JENNIFER SORRELS

OFFICE MANAGER &

EXECUTIVE ASSISTANT



AUSTIN RYAN

ACCOUNT EXECUTIVE, DEVELOPMENT TEAM SALES

CHRIS SORRELS

DIRECTOR SEASON TICKET

RETENTION & PREMIUM ACCOUNT SERVICES

COBY VAN LOAN

SEASON TICKET

BUSINESS OPERATIONS STAFF

JASON QUINTERO SENIOR MANAGER, GAME PRESENTATION &

ENTERTAINMENT



JACKSON REBER

COMMUNITY RELATIONS

COORDINATOR

Ø

MEGAN SALOMONE MANAGER, PARTNERSHIP ACTIVATION

RAYNA STEWART MANAGER SUITE SERVICES

MICHELLE TABRIZI INSIDE SALES REPRESENTATIVE





TICKET OPERATIONS

COORDINATOR

LISA WAITE CREATIVE SERVICES DIRECTOR









KELI WHITE



TANNA ZACH MANAGER, MARKETING OUTREACH

MICHAEL ZUBACH VIDEO PHOTOGRAPHER & GRAPHICS EDITOR

87



PROGRAMS MANAGER



ACCOUNT EXE SEASON TICKET SAI FS









okcthunder.com





JENNIFER WATSON

PRODUCTION

COMMUNITY RELATIONS EVENTS MANAGER















BRITTANY WEAVER

MARCUS WHITE GUEST EXPERIENCE

















GUEST RELATIONS ASSISTANT









	Chairman	Clayton I. Bennet
SKETDA	ALL OPERATIONS	
SKEIDA	Executive Vice President & General Manager	Sam Prest
	Vice President of Basketball Operations	
	Vice President / Chief of Staff	
	Executive Assistant	
GIGHT &	FORESIGHT	
	Vice President of Insight & Foresight	Rob Hennigar
	INFORMATION MANAGEMENT & COUNSEL	
	Director of Information Management & Counsel	Amanda Greer
	DATA SCIENCE & SOLUTIONS	
	Director of Data Science & Solutions	Tom Pern
	Data Science & Solutions Scientist	
	Data Science & Solutions Scientist	
	Data Science & Solutions Scientist	
		Dhan Eupsicy
	STRATEGIC PLANNING	
	Director of Strategic Planning	
	Strategic Planning Analyst	Ezra Van Negr
NTIFICA	TION & INTELLIGENCE	
	Vice President of Identification & Intelligence	Will Dawkins
	AMATEUR EVALUATION	
	Senior Amateur Evaluation Scout	Pyon Lambor
	Senior Amateur Evaluation Scout	
	Amateur Evaluation Scout	
	Amateur Evaluation Scout	
	Amateur Evaluation Scout	
	PRO EVALUATION	
	Director of Pro Evaluation	
	Senior Pro Evaluation Scout	
	Senior Pro Evaluation Scout	
	Pro Evaluation Scout	
	Pro Evaluation Scout	,
	Pro Evaluation Scout	
	Pro Evaluation Coordinator	
	Pro Evaluation Coordinator	OJ Avword
GISTICS	& ENGAGEMENT	
	Vice President of Logistics & Engagement	Marc St. Yves
	LOGISTICS & FACILITY OPERATIONS	
	Senior Facility Operations Lead	Johnny Chulk
	Senior Facility Operations Lead	
	Conject existing Lond	
	Senior Logistics Lead	01-1-0 "
	Senior Logistics Lead Travel & Logistics Coordinator Travel Coordinator	
	Travel & Logistics Coordinator Travel Coordinator	
	Travel & Logistics Coordinator	Judy Riddle

2017-18 THUNDER BASKETBALL OPERATIONS



ASKETBAL	L COMMUNICATIONS & ENGAGEMENT	
	Vice President of Basketball Communications & Engagement	Matt Tumbleso
	BASKETBALL COMMUNICATIONS	
	Senior Basketball Communications Lead	John Rea
	Basketball Communications Coordinator	
	Basketball Communications Coordinator	
	COMMUNITY & LIFESTYLE SERVICES	A
	Director of Community & Lifestyle Services	Ayana Lawso
	AYER PERFORMANCE	
	Vice President of Human & Player Performance	Donald Strack, DPT, AT
	PHYSICAL SCIENCE	AAA
	Senior Performance Science Lead	Blake McLea
	Senior Athletic Performance Coach	
	Senior Athletic Trainer	
	Physical Therapist & Athletic Trainer	
	Athletic Trainer	
	Athletic Performance Coach	Kevin Hyd
	Athletic Performance Coach	Steffen Thomas, DPT, CSC
	Physical Therapist	Mike Davis. DF
	Athletic Performance Coordinator	
	Performance Science Coordinator	
	WELLNESS	
	Director of Wellness	Angele Charlton Dh
SKETBAL	& TEAM PERFORMANCE	
SKETBAL	L & TEAM PERFORMANCE Head Coach	Billy Donova
	Head Coach	Billy Donova
	Head Coach	
	Head Coach	Mark Brya
	Head Coach	
	Head Coach	Mark Brya Maurice Cheel Adrian Griff
	Head Coach	Mark Brya Maurice Cheel Adrian Grift Darko Rajakov
	Head Coach	Mark Brya Maurice Cheel Adrian Griff Darko Rajakov Vin Bhavna
	Head Coach	Mark Brya Maurice Cheel Adrian Griff Darko Rajako Vin Bhavna
	Head Coach THUNDER COACHING Assistant Coach PERFORMANCE ANALYSIS	Mark Brya Maurice Cheel Adrian Griff Darko Rajakov Vin Bhavna Royal Ive
	Head Coach THUNDER COACHING Assistant Coach Assistant Coach Assistant Coach Assistant Coach Assistant Coach Assistant Coach PERFORMANCE ANALYSIS Director of Performance Analysis	Mark Brya Maurice Cheel Adrian Griff Darko Rajakov Vin Bhavna Royal Ive Steve Scal
	Head Coach THUNDER COACHING Assistant Coach PERFORMANCE ANALYSIS	Mark Brya Maurice Cheel Adrian Grift Darko Rajakov Vin Bhavna Royal Ive Steve Scal
	Head Coach THUNDER COACHING Assistant Coach Assistant Coach Assistant Coach Assistant Coach Assistant Coach Assistant Coach PERFORMANCE ANALYSIS Director of Performance Analysis	Mark Brya Maurice Cheel Adrian Grift Darko Rajakov Vin Bhavna Royal Ive Steve Scal
	Head Coach THUNDER COACHING Assistant Coach Assistant Coach Assistant Coach Assistant Coach Assistant Coach Assistant Coach Bereformance Analysis Director of Performance Analysis Senior Performance Analysis Lead & Player Development Coach Opposition Scout QUALITY CONTROL	Mark Brya Maurice Cheel Adrian Griff Darko Rajakov Vin Bhavna Royal Ive Steve Scal Andrew Jones Will Chapma
	Head Coach THUNDER COACHING Assistant Coach Assistant Coach Assistant Coach Assistant Coach Assistant Coach PERFORMANCE ANALYSIS Director of Performance Analysis Senior Performance Analysis Lead & Player Development Coach Opposition Scout	Mark Brya Maurice Cheel Adrian Griff Darko Rajakov Vin Bhavna Royal Ive Steve Scal Andrew Jones Will Chapme
	Head Coach THUNDER COACHING Assistant Coach Assistant Coach Assistant Coach Assistant Coach Assistant Coach Assistant Coach Bereformance Analysis Director of Performance Analysis Senior Performance Analysis Lead & Player Development Coach Opposition Scout QUALITY CONTROL	Mark Brya Maurice Cheel Adrian Griff Darko Rajakov Vin Bhavna Royal Ive Steve Scal Andrew Jones Will Chapme
	Head Coach THUNDER COACHING Assistant Coach PERFORMANCE ANALYSIS Director of Performance Analysis Senior Performance Analysis Lead & Player Development Coach Opposition Scout QUALITY CONTROL Director of Quality Control PLAYER DEVELOPMENT	Mark Brya Maurice Cheel Adrian Griff Darko Rajakov Vin Bhavna Royal Ive Steve Scal Andrew Jones Will Chapma
	Head Coach THUNDER COACHING Assistant Coach PERFORMANCE ANALYSIS Director of Performance Analysis Senior Performance Analysis Lead & Player Development Coach Opposition Scout QUALITY CONTROL Director of Quality Control	Mark Brya Maurice Cheel Adrian Griff Darko Rajakov Vin Bhavna Royal Ive Steve Scal Andrew Jones Will Chapma Billy Schmi
	Head Coach THUNDER COACHING Assistant Coach Sesistant Coach Assistant Coach Sesistant Coach Sesistant Coach Assistant Coach Sesistant Coach Sesior of Player Development Sesior	Mark Brya Maurice Cheel Adrian Griff Darko Rajakov Vin Bhavna Royal Ive Steve Scal Andrew Jones Will Chapma Billy Schmi
	Head Coach THUNDER COACHING Assistant Coach Senior Performance Analysis Senior Performance Analysis Lead & Player Development Coach QUALITY CONTROL Director of Quality Control PLAYER DEVELOPMENT Director of Player Development Analyst BLUE COACHING	Mark Brya Maurice Cheel Adrian Grift Darko Rajakov Vin Bhavna Royal Ive Steve Scal Andrew Jones Will Chapma Billy Schmi Oliver Winterbor Fortune Solomo
	Head Coach THUNDER COACHING Assistant Coach PERFORMANCE ANALYSIS Director of Performance Analysis Lead & Player Development Coach QUALITY CONTROL Director of Quality Control PLAYER DEVELOPMENT Director of Player Development Analyst BLUE COACHING Head Coach of the OKC Blue <td>Mark Brya Maurice Cheel Adrian Griff Darko Rajakov Vin Bhavna Royal Ive Steve Scal Andrew Jones Will Chapma Billy Schmi Oliver Winterbor Fortune Solomo</td>	Mark Brya Maurice Cheel Adrian Griff Darko Rajakov Vin Bhavna Royal Ive Steve Scal Andrew Jones Will Chapma Billy Schmi Oliver Winterbor Fortune Solomo
	Head Coach THUNDER COACHING Assistant Coach PERFORMANCE ANALYSIS Director of Performance Analysis Lead & Player Development Coach Opposition Scout QUALITY CONTROL Director of Quality Control PLAYER DEVELOPMENT Director of Player Development Analyst BLUE COACHING Head Coach of the OKC Blue Assistant Coach of the OKC Blue	Mark Brya Maurice Cheel Adrian Griff Darko Rajako Vin Bhavna Royal Ive Steve Sca Andrew Jones Will Chapma Billy Schmi Oliver Winterbor Fortune Solomo Mark Daigneau David Akinyooy
	Head Coach THUNDER COACHING Assistant Coach Sesior Performance Analysis Senior Performance Analysis Lead & Player Development Coach Opposition Scout QUALITY CONTROL Director of Quality Control PLAYER DEVELOPMENT Director of Player Development Player Development Analyst BLUE COACHING Head Coach of the OKC Blue Assistant Coach of the OKC Blue Assistant Coach of the OKC Blue Assistant Coach of the OKC Blue	Mark Brya Maurice Cheel Adrian Griff Darko Rajakov Vin Bhavna Royal Ive Steve Scal Andrew Jones Will Chapma Billy Schmi Oliver Winterbor Fortune Solomo Mark Daigneau David Akinyoo Jarell Christia
	Head Coach THUNDER COACHING Assistant Coach PERFORMANCE ANALYSIS Director of Performance Analysis Lead & Player Development Coach Opposition Scout QUALITY CONTROL Director of Quality Control PLAYER DEVELOPMENT Director of Player Development Analyst BLUE COACHING Head Coach of the OKC Blue Assistant Coach of the OKC Blue	Mark Brya Maurice Cheel Adrian Griff Darko Rajakov Vin Bhavna Royal Ive Steve Scal Andrew Jones Will Chapma Billy Schmi Oliver Winterbor Fortune Solomo Mark Daigneat David Akinyooy Jarell Christia Taj Fing



2017-18 THUNDER BUSINESS OPERATIONS

EXECUTIVE TEAM

Executive Vice President, Chief Administrative Officer	Danny Barth
Senior Vice President, Sales and Marketing	
Vice President, Community Relations	Christine Berney
Vice President, Business Development Vice President, Ticket Sales, Retention & Database Operations	
Vice President, Ticket Sales, Retention & Database Operations	Ścott Loft
Vice President, Broadcasting & Corporate Communications	Dan Mahoney
Vice President, Human Resources	

ADMINISTRATION

Office Manager & Executive Assistant	Jennifer Sorrels
Executive Assistant to the Chairman	
Facilities Coordinator	David Simmons

BROADCASTING

Play-by-Play Announcer	Brian Davis
Broadcast Analyst	Michael Cage
Sideline and Broadcast Host	Leslev McCaslin
Radio Plav-by-Plav Announcer	
Play-by-Play Announcer Broadcast Analyst. Sideline and Broadcast Host Radio Play-by-Play Announcer. Executive Producer and Director, Television Game Broadcasts	Eric Date
Broadcast Producer	Steve Melton
Director, Broadcast Production	Matthew Wells
Manager, Broadcast & Technical Operations	David Jones
Manager Broadcast Production	Matt Hinderman
Video Photographer / Editor	Clinton Corley
Video Photographer / Editor	Vi Diaz, Michael Zubach
BUSINESS DEVELOPMENT	

BUSINESS DEVELOPMENT

Senior Account Executive, Business Development	
Business Development Account Executive	
	Abby Morgan
	Ashley McClain, Megan Salomone
Business Development Coordinator	Lauren Doggett, Emma McNeil

COMMUNICATIONS

Director, Corporate Communications	
Corporate Communications Coordinator	Kara Hille

COMMUNITY RELATIONS

Community Relations Events Manager	Jennifer Watson
Community Relations Programs Manager	
Community Relations Coordinator	Jackson Reber

CORPORATE HOSPITALITY

Director, Corporate Hospitality	Jody East
Coordinator, Corporate Hospitality and Services	Aimee Canavan

DEVELOPMENT TEAM

Director, Development Team Business Operations	. Jim Brylewski
Manager, Events & Entertainment, Development Team	Ade Amuda
Business Operations Coordinator, Development Team	Kaylan Lowrie

EVENTS & ENTERTAINMENT

Director, Events & Entertainment	John Leach
Senior Manager, Game Presentation & Entertainment	Jason Quintero
Fan Interaction Specialist	
Fan Interaction Specialist	Travis Hibdon
Game Presentation & Entertainment Coordinator Manager, Event Presentation	
Manager, Event Presentation	
Event Presentation Coordinator	
Dance Team Manager	Paige Carter
Dance Team Manager Producer, Media Production	Bill Hooker
Video Production Manager	Jase Chilcoat

Video Production Manager	Jase Chilcoat
Manager, Digital Media Production	Tyrus Taylor
Motion Graphics Animator / Editor	Simeon Boyle

FINANCE

Controller	Stacy Blomstrom
Assistant Controller	Sarah Amyx
Revenue Accountant	Ashley Karther
Accounts Payable Specialist	

2017-18 THUNDER BUSINESS OPERATIONS



Anager, Guest Relations	Joy Dye
	Kaylee Lonsinge
	Marcus Whit
	Haley McCaleb, Brittany Weave
HUMAN RESOURCES	Katrina Wile
HR & Payroll Coordinator	Amy Ne
INFORMATION TECHNOLOGY	
	Matt Kelle
	Todd Lawson
T Support Coordinator	Phillip Rigg
MARKETING Director Marketing & Brand Management	
	Erin Lewi
	Michael Moore
	Ashley Barnei
	Zachary Beeke
Manager, routh Basketball Programs	
	Lisa Waite
Graphic Design Services Manager	
Senior Graphic Designer	
	Micah Fryslie, Robert Poulai
PREMIUM SALES	
Account Executive, Premium Sales	Lonnie Nichol
SEASON TICKET MEMBER RETENTION	
SEASON TICKET MEMBER RETENTION Director, Season Ticket Retention & Premium Account Services	Chris Sorrel
SEASON TICKET MEMBER RETENTION Director, Season Ticket Retention & Premium Account Services Manager, Season Ticket Retention	Chris Sorrel Brent Coffma
SEASON TICKET MEMBER RETENTION Director, Season Ticket Retention & Premium Account Services Manager, Season Ticket Retention Manager, Courtside Services	
SEASON TICKET MEMBER RETENTION Director, Season Ticket Retention & Premium Account Services Manager, Season Ticket Retention Manager, Courtside Services Manager, Suite Services	Chris Sorrel Brent Coffma Jessica Edward Rayna Stewar
SEASON TICKET MEMBER RETENTION Director, Season Ticket Retention & Premium Account Services Manager, Season Ticket Retention Manager, Courtside Services Manager, Suite Services Senior Account Manager	
SEASON TICKET MEMBER RETENTION Director, Season Ticket Retention & Premium Account Services Manager, Season Ticket Retention. Manager, Courtside Services Manager, Suite Services Senior Account Manager	Chris Sorrel: Brent Coffman Jessica Edward: Rayna Stewar Chris Battl Rachel Bradley, Scott Brinson, Nicole Doyle
SEASON TICKET MEMBER RETENTION Director, Season Ticket Retention & Premium Account Services Manager, Season Ticket Retention. Manager, Courtside Services Manager, Suite Services. Senior Account Manager. Season Ticket Account Manager.	Chris Sorrel: Brent Coffman Jessica Edward: Rayna Stewar Chris Battli Rachel Bradley, Scott Brinson, Nicole Doyle Robyn Dumas, Laura Flinton, Sarah Jackson
SEASON TICKET MEMBER RETENTION Director, Season Ticket Retention & Premium Account Services Manager, Season Ticket Retention Manager, Courtside Services Manager, Suite Services Senior Account Manager Season Ticket Account Manager	Chris Sorrel Brent Coffma Jessica Edward Rayna Steward Chris Battl Rachel Bradley, Scott Brinson, Nicole Doyle Robyn Dumas, Laura Flinton, Sarah Jacksor
SEASON TICKET MEMBER RETENTION Director, Season Ticket Retention & Premium Account Services Manager, Season Ticket Retention. Manager, Courtside Services Senior Account Manager Season Ticket Account Manager TICKET OPERATIONS & BUSINESS INTELLIGENCE	Chris Sorrel Brent Coffma Jessica Edward Rayna Stewar Chris Battl Rachel Bradley, Scott Brinson, Nicole Doyle Robyn Dumas, Laura Flinton, Sarah Jacksor Derek Murray, Chris O'Shea, Coby Van Loa
SEASON TICKET MEMBER RETENTION Director, Season Ticket Retention & Premium Account Services Manager, Season Ticket Retention. Manager, Courtside Services Senior Account Manager Season Ticket Account Manager TICKET OPERATIONS & BUSINESS INTELLIGENCE Director, Business Intelligence and Ticket Strategy	Chris Sorrel: Brent Coffman Jessica Edward: Rayna Steward Chris Battli Rachel Bradley, Scott Brinson, Nicole Doyle Robyn Dumas, Laura Flinton, Sarah Jackson Derek Murray, Chris O'Shea, Coby Van Loar Karlis Kezber
SEASON TICKET MEMBER RETENTION Director, Season Ticket Retention & Premium Account Services Manager, Season Ticket Retention. Manager, Courtside Services. Senior Account Manager Season Ticket Account Manager Season Ticket Account Manager TICKET OPERATIONS & BUSINESS INTELLIGENCE Director, Business Intelligence and Ticket Strategy. Manager, Ticket Operations.	Chris Sorrel Brent Coffmar Jessica Edward Rayna Stewar Chris Battl Rachel Bradley, Scott Brinson, Nicole Doyle Robyn Dumas, Laura Flinton, Sarah Jackson Derek Murray, Chris O'Shea, Coby Van Loar Karlis Kezber Becky Baumar
SEASON TICKET MEMBER RETENTION Director, Season Ticket Retention & Premium Account Services Manager, Season Ticket Retention	Chris Sorrell Brent Coffmai Jessica Edward Rayna Stewar Chris Battl Rachel Bradley, Scott Brinson, Nicole Doyle Robyn Dumas, Laura Flinton, Sarah Jackson Derek Murray, Chris O'Shea, Coby Van Loar Karlis Kezber Becky Baumai Dana Bressle
SEASON TICKET MEMBER RETENTION Director, Season Ticket Retention & Premium Account Services Manager, Season Ticket Retention. Manager, Courtside Services Senior Account Manager Season Ticket Account Manager TICKET OPERATIONS & BUSINESS INTELLIGENCE Director, Business Intelligence and Ticket Strategy Manager, Ticket Operations Manager, Premium Ticket Operations Ticket Operations Coordinator	Chris Sorrel Brent Coffmar Jessica Edward Rayna Stewar Chris Battl Rachel Bradley, Scott Brinson, Nicole Doyle Robyn Dumas, Laura Flinton, Sarah Jackson Derek Murray, Chris O'Shea, Coby Van Loar Karlis Kezber Becky Baumar
SEASON TICKET MEMBER RETENTION Director, Season Ticket Retention & Premium Account Services Manager, Season Ticket Retention	Chris Sorrel: Brent Coffman Jessica Edward: Rayna Stewar Chris Battli Rachel Bradley, Scott Brinson, Nicole Doyle Robyn Dumas, Laura Flinton, Sarah Jackson Derek Murray, Chris O'Shea, Coby Van Loar Karlis Kezber Becky Bauman Dana Bressle Clark Wamr
SEASON TICKET MEMBER RETENTION Director, Season Ticket Retention & Premium Account Services Manager, Season Ticket Retention. Manager, Courtside Services	Chris Sorrel Brent Coffma Jessica Edward Rayna Stewar Chris Battl Rachel Bradley, Scott Brinson, Nicole Doyle Robyn Dumas, Laura Flinton, Sarah Jacksor Derek Murray, Chris O'Shea, Coby Van Loa Karlis Kezber Becky Bauma Dana Bressle Clark Wamn Danielle Brown, Jordan Wetherber
SEASON TICKET MEMBER RETENTION Director, Season Ticket Retention & Premium Account Services Manager, Season Ticket Retention. Manager, Courtside Services Senior Account Manager Season Ticket Account Manager TICKET OPERATIONS & BUSINESS INTELLIGENCE Director, Business Intelligence and Ticket Strategy Manager, Premium Ticket Operations Ticket Operations Coordinator. Business Intelligence Analyst TICKET SALES Director, Ticket and Premium Sales	Chris Sorrel Brent Coffma Jessica Edward Rayna Steward Rachel Bradley, Scott Brinson, Nicole Doyle Robyn Dumas, Laura Flinton, Sarah Jacksor Derek Murray, Chris O'Shea, Coby Van Loa Karlis Kezber Becky Bauma Dana Bressle Clark Wamr Danielle Brown, Jordan Wetherbe
SEASON TICKET MEMBER RETENTION Director, Season Ticket Retention & Premium Account Services Manager, Season Ticket Retention. Manager, Courtside Services Senior Account Manager Season Ticket Account Manager TICKET OPERATIONS & BUSINESS INTELLIGENCE Director, Business Intelligence and Ticket Strategy Manager, Ticket Operations. Manager, Ticket Operations. Ticket Operations Coordinator. Business Intelligence Analyst TICKET SALES Director, Ticket and Premium Sales Manager, Group & Season Ticket Sales.	Chris Sorrel Brent Coffma Jessica Edward Rayna Stewa Chris Battl Rachel Bradley, Scott Brinson, Nicole Doyle Robyn Dumas, Laura Flinton, Sarah Jacksor Derek Murray, Chris O'Shea, Coby Van Loa Lerek Murray, Chris O'Shea, Coby Van Loa Karlis Kezber Becky Bauma Dana Bressle Clark Wamr Danielle Brown, Jordan Wetherbe
SEASON TICKET MEMBER RETENTION Director, Season Ticket Retention & Premium Account Services Manager, Season Ticket Retention. Manager, Courtside Services. Senior Account Manager Season Ticket Account Manager TICKET OPERATIONS & BUSINESS INTELLIGENCE Director, Business Intelligence and Ticket Strategy. Manager, Ticket Operations. Ticket Operations Coordinator. Business Intelligence Analyst TICKET SALES Director, Ticket and Premium Sales Account Season Ticket Sales. Account Season Ticket Sales.	Chris Sorrel Brent Coffma Jessica Edward Rayna Stewa Chris Batti Rachel Bradley, Scott Brinson, Nicole Doyle Robyn Dumas, Laura Flinton, Sarah Jacksor Derek Murray, Chris O'Shea, Coby Van Loa Karlis Kezber Becky Bauma Dana Bressle Clark Wamr Danielle Brown, Jordan Wetherbe Travis Herma Mac Maddo
SEASON TICKET MEMBER RETENTION Director, Season Ticket Retention & Premium Account Services Manager, Season Ticket Retention. Manager, Suite Services Senior Account Manager Season Ticket Account Manager TICKET OPERATIONS & BUSINESS INTELLIGENCE Director, Business Intelligence and Ticket Strategy Manager, Ticket Operations Ticket Operations Coordinator Business Intelligence Analyst TICKET SALES Director, Ticket and Premium Sales Manager, Group & Season Ticket Sales Account Executive, Group Sales	Chris Sorrel Brent Coffma Jessica Edward Rayna Stewa Rayna Stewa Rayna Stewa Robyn Dumas, Laura Flinton, Sarah Jacksor Derek Murray, Chris O'Shea, Coby Van Loa Lerek Murray, Chris O'Shea, Coby Van Loa Karlis Kezber Becky Bauma Dana Bressle Clark Wamr Danielle Brown, Jordan Wetherbe Travis Herma Mac Maddo Janaki Cash, Cole Douglas, Clay Shewey, Jennifer Youn Kim Heussner, Ryan Hoc
SEASON TICKET MEMBER RETENTION Director, Season Ticket Retention & Premium Account Services Manager, Season Ticket Retention. Manager, Courtside Services Senior Account Manager Season Ticket Account Manager TICKET OPERATIONS & BUSINESS INTELLIGENCE Director, Business Intelligence and Ticket Strategy Manager, Premium Ticket Operations Ticket Operations Coordinator. Business Intelligence Analyst TICKET SALES Director, Ticket and Premium Sales Manager, Group & Season Ticket Sales. Account Executive, Group Sales For Sales Coordinator.	Chris Sorrel Brent Coffma Jessica Edward Rayna Steward Rayna Steward Robyn Dumas, Laura Flinton, Sarah Jacksor Derek Murray, Chris O'Shea, Coby Van Loa Lerek Murray, Chris O'Shea, Coby Van Loa Karlis Kezber Becky Bauma Dana Bressle Clark Wamr Danielle Brown, Jordan Wetherbe Travis Herma Mac Maddo Janaki Cash, Cole Douglas, Clay Shewey, Jennifer Youn Kim Heussner, Ryan Hoc Lindsay LaFlet
SEASON TICKET MEMBER RETENTION Director, Season Ticket Retention & Premium Account Services Manager, Season Ticket Retention. Manager, Courtside Services Senior Account Manager Season Ticket Account Manager TICKET OPERATIONS & BUSINESS INTELLIGENCE Director, Business Intelligence and Ticket Strategy Manager, Ticket Operations. Ticket Operations Coordinator. Business Intelligence Analyst TICKET SALES Director, Ticket and Premium Sales Account Executive, Group Sales Croup Events & Ticket Sales Coordinator. Manager, Group & Season Ticket Sales Account Executive, Group Sales Group Events & Ticket Sales Coordinator. Manager, Court & Sales Coordinator. Manager, Group & Season Ticket Sales Cocount Executive, Group Sales Director, Inside Sales and Development Team Sales	Chris Sorrel Brent Coffma Jessica Edward Rayna Stewa Chris Battl Rachel Bradley, Scott Brinson, Nicole Doyle Robyn Dumas, Laura Flinton, Sarah Jacksor Derek Murray, Chris O'Shea, Coby Van Loa Lerek Murray, Chris O'Shea, Coby Van Loa Karlis Kezber Becky Bauma Dana Bressle Clark Wamr Danielle Brown, Jordan Wetherbe Travis Herma Mac Maddo Janaki Cash, Cole Douglas, Clay Shewey, Jennifer Youn Kim Heussner, Ryan Hoc Lindsay LaFleu
SEASON TICKET MEMBER RETENTION Director, Season Ticket Retention & Premium Account Services Manager, Season Ticket Retention. Manager, Courtside Services Senior Account Manager Season Ticket Account Manager TICKET OPERATIONS & BUSINESS INTELLIGENCE Director, Business Intelligence and Ticket Strategy Manager, Ticket Operations. Ticket Operations Coordinator. Business Intelligence Analyst TICKET SALES Director, Ticket and Premium Sales Account Executive, Group Sales Croup Events & Ticket Sales Coordinator. Manager, Group & Season Ticket Sales Account Executive, Group Sales Group Events & Ticket Sales Coordinator. Manager, Court & Sales Coordinator. Manager, Group & Season Ticket Sales Cocount Executive, Group Sales Director, Inside Sales and Development Team Sales	Chris Sorrel Brent Coffma Jessica Edward Rayna Stewa Chris Battl Rachel Bradley, Scott Brinson, Nicole Doyle Robyn Dumas, Laura Flinton, Sarah Jacksor Derek Murray, Chris O'Shea, Coby Van Loa Lerek Murray, Chris O'Shea, Coby Van Loa Karlis Kezber Becky Bauma Dana Bressle Clark Wamr Danielle Brown, Jordan Wetherbe Travis Herma Mac Maddo Janaki Cash, Cole Douglas, Clay Shewey, Jennifer Youn Kim Heussner, Ryan Hoc Lindsay LaFleu
SEASON TICKET MEMBER RETENTION Director, Season Ticket Retention & Premium Account Services Manager, Season Ticket Retention. Manager, Suite Services Senior Account Manager Season Ticket Account Manager TICKET OPERATIONS & BUSINESS INTELLIGENCE Director, Business Intelligence and Ticket Strategy Manager, Premium Ticket Operations. Ticket Operations Coordinator. Business Intelligence Analyst TICKET SALES Director, Ticket and Premium Sales Account Executive, Season Ticket Sales Account Executive, Group Sales. Group Events & Ticket Sales Coordinator. Manager, Inside Sales and Development Team Sales Inside Sales Representative.	Chris Sorrel Brent Coffma Jessica Edward Rayna Steward Rayna Steward Robyn Dumas, Laura Flinton, Sarah Jacksor Derek Murray, Chris O'Shea, Coby Van Loa Lerek Murray, Chris O'Shea, Coby Van Loa Karlis Kezber Becky Bauma Dana Bressle Clark Wamr Danielle Brown, Jordan Wetherbe Travis Herma Mac Maddo Janaki Cash, Cole Douglas, Clay Shewey, Jennifer Youn Kim Heusser, Ryan Hoc Lindsay LaFleu Justin Jorda Braxon Ball, Chance Crisler, Jessica Lamothe, Alex Morrow
SEASON TICKET MEMBER RETENTION Director, Season Ticket Retention & Premium Account Services Manager, Season Ticket Retention. Manager, Courtside Services Senior Account Manager Season Ticket Account Manager TICKET OPERATIONS & BUSINESS INTELLIGENCE Director, Business Intelligence and Ticket Strategy Manager, Premium Ticket Operations Ticket Operations Coordinator. Business Intelligence Analyst TICKET SALES Director, Ticket and Premium Sales Manager, Group & Season Ticket Sales Account Executive, Group Sales Group Events & Ticket Sales Coordinator. Manager, Inside Sales and Development Team Sales Inside Sales Representative.	Chris Sorrel Brent Coffma Jessica Edward Rayna Steward Chris Battl Rachel Bradley, Scott Brinson, Nicole Doyle Robyn Dumas, Laura Flinton, Sarah Jacksor Derek Murray, Chris O'Shea, Coby Van Loa Karlis Kezber Becky Bauma Dana Bressle Clark Wamn
SEASON TICKET MEMBER RETENTION Director, Season Ticket Retention & Premium Account Services	Chris Sorrel Brent Coffma Jessica Edward Rayna Steward Rayna Steward Robyn Dumas, Laura Flinton, Sarah Jacksor Derek Murray, Chris O'Shea, Coby Van Loa Lerek Murray, Chris O'Shea, Coby Van Loa Karlis Kezber Becky Bauma Dana Bressle Clark Wamr Danielle Brown, Jordan Wetherbe Travis Herma Mac Maddo Janaki Cash, Cole Douglas, Clay Shewey, Jennifer Youn Kim Heusser, Ryan Hoc Lindsay LaFleu Justin Jorda Braxon Ball, Chance Crisler, Jessica Lamothe, Alex Morrow
SEASON TICKET MEMBER RETENTION Director, Season Ticket Retention & Premium Account Services Manager, Season Ticket Retention. Manager, Courtside Services	Chris Sorrel Brent Coffma Jessica Edward Rayna Stewara Chris Battl Rachel Bradley, Scott Brinson, Nicole Doyle Robyn Dumas, Laura Flinton, Sarah Jackson Derek Murray, Chris O'Shea, Coby Van Loa Derek Murray, Chris O'Shea, Coby Van Loa Karlis Kezber Becky Baumaa Dana Beresle Clark Wamn Danielle Brown, Jordan Wetherber Travis Hermaa Mac Maddo Janaki Cash, Cole Douglas, Clay Shewey, Jennifer Youn Kim Heussner, Ryan Hoc Lindsay LaFleu Justin Jorda Braxon Ball, Chance Crisler, Jessica Lamothe, Alex Morrow Ashley Newey, Chelsey Olson, Michelle Tabriz Terah Bernardi, Josh Karnett, Taylor Mask, Austin Rya
SEASON TICKET MEMBER RETENTION Director, Season Ticket Retention & Premium Account Services Manager, Season Ticket Retention. Manager, Courtside Services Senior Account Manager Season Ticket Account Manager Season Ticket Account Manager TICKET OPERATIONS & BUSINESS INTELLIGENCE Director, Business Intelligence and Ticket Strategy. Manager, Premium Ticket Operations. Ticket Operations Coordinator Business Intelligence Analyst TICKET SALES Director, Ticket and Premium Sales Manager, Group & Season Ticket Sales Account Executive, Group Sales Group Events & Ticket Sales Coordinator Manager, Inside Sales and Development Team Sales Inside Sales Representative Account Executive, Development Team Sales Inside Sales Representative Director, Interactive Media & Publications	Chris Sorrel Brent Coffma Jessica Edward Rayna Steward Rayna Steward Robyn Dumas, Laura Flinton, Sarah Jacksor Derek Murray, Chris O'Shea, Coby Van Loa Karlis Kezber Becky Bauma Dana Bressle Clark Wamr Danielle Brown, Jordan Wetherbe Travis Herma Mac Maddo Janaki Cash, Cole Douglas, Clay Shewey, Jennifer Youn Kim Heussner, Ryan Hoc Lindsay LaFleu Justin Jorda Braxon Ball, Chance Crisler, Jessica Lamothe, Alex Morrow Ashley Newey, Chelsey Olson, Michelle Tabriz Terah Bernardi, Josh Karnett, Taylor Mask, Austin Rya
SEASON TICKET MEMBER RETENTION Director, Season Ticket Retention & Premium Account Services Wanager, Season Ticket Retention. Manager, Courtside Services Senior Account Manager Season Ticket Account Manager TICKET OPERATIONS & BUSINESS INTELLIGENCE Director, Business Intelligence and Ticket Strategy Manager, Premium Ticket Operations Ticket Operations Coordinator. Business Intelligence Analyst TICKET SALES Director, Ticket and Premium Sales Account Executive, Season Ticket Sales Account Executive, Group Sales. Toroup Events & Ticket Sales Coordinator. Manager, Inside Sales and Development Team Sales Inside Sales Representative. Account Executive, Development Team Sales Director, Interactive Media & Publications. Ticket Developer & Manager of Digital Products	Chris Sorrel Brent Coffma Jessica Edward Rayna Steward Rayna Steward Rachel Bradley, Scott Brinson, Nicole Doyle Robyn Dumas, Laura Flinton, Sarah Jacksor Derek Murray, Chris O'Shea, Coby Van Loa Laura Flinton, Sarah Jacksor Derek Murray, Chris O'Shea, Coby Van Loa Karlis Kezber Becky Bauma Dana Bressle Clark Wamr Danielle Brown, Jordan Wetherbe Travis Herma Mac Maddo Janaki Cash, Cole Douglas, Clay Shewey, Jennifer Youn Kim Heussner, Ryan Hoc Lindsay LaFleu Justin Jorda Braxon Ball, Chance Crisler, Jessica Lamothe, Alex Morrov Ashley Newey, Chelsey Olson, Michelle Tabriz Terah Bernardi, Josh Karnett, Taylor Mask, Austin Rya

2016-17 REGULAR SEASON STATISTICS

ODAD AT FINIAL OTATIOTIOD (AT OF



2016-17 REGULAR SEASON REVIEW

2016-17 FIN					LD GOA		-3-P	OINT F	-G	-FREE	THR	ows-	RF	BOUN	DS	1						100
PLAYER	G	GS	MIN	FG	FGA	PCT	FG		PCT		FTA	PCT	OFF	DEF	TOT	AST	PF	DQ	STL	то	BLK	PTS
Westbrook	81	81	2802	824	1941	.425	200	583	.343	710	840	.845	137	727	864	840	190	0	132	437	31	2558
Oladipo	67	67	2223	412	932	.442	127	352	.361		154	.753	39	252	291	176	155	0	78	119	21	1067
Kanter	72	0	1533	402	737	.545	5	38	.132		285	.786	195	287	482	67	154	0	32	123	38	1033
Adams	80	80	2389	374	655	.571	0	1	.000		257	.611	281	332	613	86	195	1	89	146	78	905
Gibson (TOT)	78	71	1989	365	709	.515	3	13	.231		158	.715	158	327	485	73	163	2	41	105	65	846
Gibson (OKC)	23	16	487	89	179	.497	1		1.000	28	39	.718	38	65	103	13	40	0	14	28	15	207
McDermott (TOT)	66	5	1508	222	497	.447	77	208	.370	71	84	.845	20	159	179	58	79	0	13	38	5	592
McDermott (OKC)	22	1	430	56	124	.452	21	58	.362	12	17	.706	6	43	49	13	22	0	2	6	1	145
Huestis	2	0	31	6	11	.545	2	4	.500	0	1	.000	4	5	9	3	0	Ō	0	Ō	3	14
Roberson	79	79	2376	215	463	.464	45	184	.245	47	111	.423	98	305	403	79	204	2	94	51	79	522
Abrines	68	6	1055	134	341	.393	94	247	.381	44	49	.898	18	68	86	40	114	õ	37	33	8	406
Sabonis	81	66	1631	192	481	399	51	159	.321	44	67	.657	46	242	288	82	200	2	39	83	32	479
Morrow	40	7	627	86	223	.386	35	119	.294	23	26	.885	11	18	29	19	40	õ	22	6	2	230
Lauverone	50	0	739	111	244	455	27	78	346	37	58	638	51	132	183	51	71	1	18	40	6	286
Grant (TOT)	80	4	1531	152	328	.463	43	116	.371	90	147	.612	38	167	205	46	149	Ó	33	44	79	437
Grant (OKC)	78	4	1490	146	311	469	43	114	377		139	619	38	161	199	46	144	0	33	41	75	421
Payne	20	0	320	43	130	.331	16	52	.308	4	4	1.000	2	29	31	40	38	ō	10	16	4	106
Ilvasova	3	0	62	6	16	.375	3	12	250	0	0		2	14	16	1	5	0	3	4	1	15
Cole	13	0	125	16	52	308	3	13	231	8	10	800	0	11	11	14	18	Ő	8	7	ò	43
Christon	64	1	973	77	223	.345	12	63	.190	17	31	.548	19	68	87	130	79	Ő	28	43	7	183
Singler	32	2	385	34	83	.410	7	37	.189	13	17	.765	8	40	48	9	29	ő	7	11	5	88
Collison	20	0	128	14	23	.609	0	1	.000	5	8	.625	9	22	31	12	17	0	2	4	2	33
THUNDER	82	-	19805	3237	7169	.452	692		.327		2113	.745			3823		1715	6		1229	408	8741 1
OPPONENTS	82	11	19805	3215	6998	.459		2036	.356		1996	.764			3333		1697	9		1129	400	8679 1
OFFORENTO	02		13003	5215	0550	.400	124 .	2000		1020 1	1550		100	2000	0000	11.00	1051	3	001	1125	400	0013 1
2016-17 FIN			IE G		STAT	ISTI	cs (28-1	3)	-	-		-		-				-			
					LD GOA			OINT F		-FREE	THRO	ws-	RE	BOUN	DS			10	1.1		1	
PLAYER	G	GS	MIN	FG	FGA	PCT	FG		PCT		FTA	PCT	OFF	DEF	TOT	AST	PF	DQ	STL	то	BLK	PTS
Westbrook	41	41	1422	422	962	.439	92	270	.341		400	.848	73	367	440	459	86	0	68	224	15	1275
Oladipo	35	35	1164	222	479	.463	73	183	.399	65	86	.756	14	136	150	99	77	Ō	38	68	6	582
Kanter	35	0	710	193	337	.573	2	16	.125		124	.798	78	144	222	31	72	Ō	16	61	26	487
Adams	41	41	1253	192	329	.584	0	0		91	154	.591	139	169	308	34	86	0	48	67	35	475
Gibson (TOT)	38	34	952	177	341	.519	0	4	.000	52	75	.693	69	161	230	37	81	1	18	44	34	406
Gibson (OKC)	12	8	243	42	86	.488	Ő	Ö		17	23	.739	17	35	52	7	21	0	4	15	9	101
McDermott (TOT)	36	2	815	127	282	.450	37	108	.343	32	35	.914	13	86	99	35	36	ő	8	18	2	323
McDermott (OKC)	12	0	200	34	66	515	10	25	400	6	8	.750	2	20	22	8	10	0	1	3	1	84
Roberson	40	40	1268	133	267	.498	33	109	.303	28	63	.444	51	177	228	39	104	2	54	28	43	327
Huestis	2	0	31	6	11	.545	2	4	.500	0	1	.000	4	5	9	3	0	0	0	0	3	14
Grant (TOT)	41	0	696	87	157	.554	26	55	.473	44	71	.620	17	77	94	18	68	0	15	22	34	244
Grant (OKC)	39	0	655	81	140	.579	26	53	.491	40	63	.635	17	71	88	18	63	0	15	19	30	228
Morrow	20	3	312	46	117	.393	18	64	.281	9	10	.900	6	10	16	12	24	0	10	4	0	119
Abrines	34	3	529	67	171	.392	43	120	.358	23	24	.958	7	38	45	18	54	0	17	12	2	200
Sabonis	41	33	841	94	249	.378	22	78	.282	27	38	.711	22	124	146	41	100	1	21	42	19	237
Lauvergne	25	0	354	54	118	.458	15	44	.341	18	29	.621	25	64	89	22	40	1	9	18	3	141
Payne	9	0	124	19	54	.352	9	20	.450	0	0		0	7	7	16	13	0	2	5	1	47
Christon	33	0	508	43	116	.371	8	31	.258	11	19	.579	11	33	44	69	39	0	16	20	5	105
Cole	5	0	38	6	19	.316	0	3	.000	3	4	.750	0	3	3	5	4	0	3	2	0	15
Ilyasova	2	0	42	2	9	.222	1	7	.143	0	0		1	10	11	0	4	0	2	4	1	5
Singler	14	1	154	11	28	.393	1	13	.077	4	6	.667	1	19	20	3	13	0	2	6	2	27
Collison	12	0	67	9	16	.563	0	1	.000	4	7	.571	7	10	17	6	12	0	0	3	1	22
TEAM	41	-	9915	1676	3574	.469		1041	.341		1059	.740	475	1442	1917	890	822	4	326	621	202	4491 1
OPPONENTS	41	•	9915	1583	3530	.448	345	1028	.336	736	974	.756	400	1242	1642	806	856	7	360	560	186	4247 1
2016-17 FIN		0	DC		CTAT	ICTI	ce /	10.2	2)	-		- 20	-		- 22	-		-	-	-		
2016-17 FIN	AL R	(U/	U G/					OINT F		-FREE		WS.	DE	BOUN	20				-			
	G	GS	MIN	FG	FGA	PCT	FG	FGA	PCT	FT	FTA	PCT	OFF	DEF	TOT	AST	PF	DQ	STL	то	BLK	PTS .
PLAYER		40	1379	402	979	.411	108	313	.345	371	440	.843	64	360	424	381	104	0	64	214	16	1283
PLAYER Westbrook	40		1058	190	453	.419	54	169	.320	51	68	.750	25	116	141	77	78	0	40	51	15	485
Westbrook Oladipo	32	32		000	100	500	2	22	.136		161	.776	117	143	260	36	82	0	16	62	12	546
Westbrook	32 37	0	823	209	400	.523	3				400			163	305	52				70	43	400
Westbrook Oladipo	32		823 1136	182	400 326	.523	0	1	.000	66	103	.641	142		303	52	109	1	41	79		430
Westbrook Oladipo Kanter	32 37	0							.000 .333	66 61	83	.641 .735	142 89	166	255	36	82	1	41 23	79 61	31	430
Westbrook Oladipo Kanter Adams	32 37 39	0 39	1136	182	326	.558	0	1 9													31 6	
Westbrook Oladipo Kanter Adams Gibson (TOT)	32 37 39 40	0 39 37	1136 1036	182 188	326 368 93 7	.558 .511	0 3	1 9	.333	61	83	.735	89	166	255	36	82	1	23	61		440
Westbrook Oladipo Kanter Adams Gibson (TOT) Gibson (OKC)	32 37 39 40	0 39 37 8	1136 1036 244	182 188 47	326 368 93	.558 .511 .505	0 3 1	1 9 1 1	.333 1.000	61 11	83 16	.735	89 21	166 30	255 51	36 6	82 19	1 0	23 10	61 13	6	440 106
Westbrook Oladipo Kanter Adams Gibson (TOT) Gibson (OKC) Ilyasova	32 37 39 40 11 1 30 10	0 39 37 8 0 3 1	1136 1036 244 20 692 230	182 188 47 4 95 22	326 368 93 7 215 58	.558 .511 .505 .571 .442 .379	0 3 1 2 40 11	1 9 1 1 5 100 33	.333 1.000 .400 .400 .333	61 11 0 39 6	83 16 0 49 9	.735 .688 .796 .667	89 21 1 7 4	166 30 4 73 23	255 51 5 80 27	36 6 1 23 5	82 19 1 43 12	1 0 0 0 0	23 10 1 5 1	61 13 0 20 3	6 0 3 0	440 106 10 269 61
Westbrook Oladipo Kanter Adams Gibson (TOT) Gibson (OKC) Ilyasova McDermott (TOT) McDermott (OKC) Abrines	32 37 39 40 11 1 30 10 34	0 39 37 8 0 3 1 3	1136 1036 244 20 692 230 526	182 188 47 4 95 22 67	326 368 93 7 215 58 170	.558 .511 .505 .571 .442 .379 .394	0 3 1 2 40 11 51	1 9 1 1 5 100 33 127	.333 1.000 .400 .400 .333 .402	61 11 0 39 6 21	83 16 0 49 9 25	.735 .688 .796 .667 .840	89 21 1 7 4 11	166 30 4 73 23 30	255 51 5 80 27 41	36 6 1 23 5 22	82 19 1 43 12 60	1 0 0 0	23 10 1 5 1 20	61 13 0 20 3 21	6 0 3 0 6	440 106 10 269 61 206
Westbrook Oladipo Kanter Adams Gibson (TOT) Gibson (OKC) Ilyasova McDermott (TOT) McDermott (OKC)	32 37 39 40 11 1 30 10	0 39 37 8 0 3 1	1136 1036 244 20 692 230	182 188 47 4 95 22	326 368 93 7 215 58	.558 .511 .505 .571 .442 .379	0 3 1 2 40 11	1 9 1 1 5 100 33	.333 1.000 .400 .400 .333	61 11 0 39 6	83 16 0 49 9	.735 .688 .796 .667	89 21 1 7 4	166 30 4 73 23	255 51 5 80 27	36 6 1 23 5	82 19 1 43 12	1 0 0 0 0	23 10 1 5 1	61 13 0 20 3	6 0 3 0	440 106 10 269 61
Westbrook Oladipo Kanter Adams Gibson (TOT) Gibson (OKC) Ilyasova McDermott (TOT) McDermott (OKC) Abrines	32 37 39 40 11 1 30 10 34	0 39 37 8 0 3 1 3	1136 1036 244 20 692 230 526	182 188 47 4 95 22 67	326 368 93 7 215 58 170	.558 .511 .505 .571 .442 .379 .394	0 3 1 2 40 11 51	1 9 1 1 5 100 33 127	.333 1.000 .400 .400 .333 .402	61 11 0 39 6 21	83 16 0 49 9 25	.735 .688 .796 .667 .840	89 21 1 7 4 11	166 30 4 73 23 30	255 51 5 80 27 41	36 6 1 23 5 22	82 19 1 43 12 60	1 0 0 0 0 0	23 10 1 5 1 20	61 13 0 20 3 21	6 0 3 0 6	440 106 10 269 61 206
Westbrook Oladipo Kanter Adams Gibson (TOT) Gibson (OKC) Ilyasova McDermott (TOT) McDermott (OKC) Abrines Sabonis	32 37 39 40 11 1 30 10 34 40	0 39 37 8 0 3 1 3 33	1136 1036 244 20 692 230 526 791	182 188 47 4 95 22 67 98	326 368 93 7 215 58 170 232	.558 .511 .505 .571 .442 .379 .394 .422	0 3 1 2 40 11 51 29	1 9 1 1 5 100 33 127 81	.333 1.000 .400 .400 .333 .402 .358	61 11 0 39 6 21 17	83 16 0 49 9 25 29	.735 .688 .796 .667 .840 .586	89 21 1 7 4 11 24	166 30 4 73 23 30 118	255 51 5 80 27 41 142	36 6 1 23 5 22 41	82 19 1 43 12 60 100	1 0 0 0 0 0 1	23 10 1 5 1 20 18	61 13 0 20 3 21 41	6 0 3 0 6 13	440 106 10 269 61 206 242
Westbrook Oladipo Kanter Adams Gibson (TOT) Gibson (OKC) Ilyasova McDermott (TOT) McDermott (OKC) Abrines Sabonis Lauvergne	32 37 39 40 11 1 30 10 34 40 25	0 39 37 8 0 3 1 3 33 0	1136 1036 244 20 692 230 526 791 384	182 188 47 4 95 22 67 98 57	326 368 93 7 215 58 170 232 126	.558 .511 .505 .571 .442 .379 .394 .422 .452	0 3 1 2 40 11 51 29 12	1 9 1 5 100 33 127 81 34	.333 1.000 .400 .333 .402 .358 .353	61 11 0 39 6 21 17 19	83 16 0 49 9 25 29 29	.735 .688 .796 .667 .840 .586 .655	89 21 1 7 4 11 24 26	166 30 4 73 23 30 118 68	255 51 5 80 27 41 142 94	36 6 1 23 5 22 41 29	82 19 1 43 12 60 100 31	1 0 0 0 0 1 0	23 10 1 5 1 20 18 9	61 13 0 20 3 21 41 22	6 0 3 0 6 13 3	440 106 10 269 61 206 242 145
Westbrook Oladipo Kanter Adams Gibson (TOT) Gibson (OKC) Ilyasova McDermott (TOT) McDermott (OKC) Abrines Sabonis Lauvergne Morrow	32 37 39 40 11 1 30 10 34 40 25 20	0 39 37 8 0 3 1 3 33 0 4	1136 1036 244 20 692 230 526 791 384 315	182 188 47 4 95 22 67 98 57 40	326 368 93 7 215 58 170 232 126 106	.558 .511 .505 .571 .442 .379 .394 .422 .452 .377	0 3 1 2 40 11 51 29 12 17	1 9 1 1 5 100 33 127 81 34 55	.333 1.000 .400 .333 .402 .358 .358 .353 .309	61 11 0 39 6 21 17 19 14	83 16 0 49 9 25 29 29 29 16	.735 .688 .796 .667 .840 .586 .655 .875	89 21 7 4 11 24 26 5	166 30 4 73 23 30 118 68 8	255 51 5 80 27 41 142 94 13	36 6 1 23 5 22 41 29 7	82 19 1 43 12 60 100 31 16	1 0 0 0 0 1 0	23 10 1 5 1 20 18 9 12	61 13 0 20 3 21 41 22 2	6 0 3 0 6 13 3 2	440 106 10 269 61 206 242 145 111
Westbrook Oladipo Kanter Adams Gibson (TOT) Gibson (OKC) Ilyasova McDermott (TOT) McDermott (OKC) Abrines Sabonis Lauvergne Morrow Payne	32 37 39 40 11 1 30 10 34 40 25 20 11	0 39 37 8 0 3 1 3 33 0 4 0	1136 1036 244 20 692 230 526 791 384 315 197	182 188 47 4 95 22 67 98 57 40 24	326 368 93 7 215 58 170 232 126 106 76	.558 .511 .505 .571 .442 .379 .394 .422 .452 .377 .316	0 3 1 2 40 11 51 29 12 17 7	1 9 1 1 5 100 33 127 81 34 55 32	.333 1.000 .400 .333 .402 .358 .353 .309 .219	61 11 0 39 6 21 17 19 14 4	83 16 0 49 9 25 29 29 29 16 4	.735 .688 .796 .667 .840 .586 .655 .875 1.000	89 21 1 7 4 11 24 26 5 2	166 30 4 73 23 30 118 68 8 22	255 51 5 80 27 41 142 94 13 24	36 6 1 23 5 22 41 29 7 24	82 19 1 43 12 60 100 31 16 25	1 0 0 0 0 1 0 0 0	23 10 1 5 1 20 18 9 12 8	61 13 0 20 3 21 41 22 2 11	6 0 3 0 6 13 3 2 3	440 106 10 269 61 206 242 145 111 59
Westbrook Oladipo Kanter Adams Gibson (TOT) Gibson (OKC) Ilyasova McDermott (OKC) Abrines Sabonis Lauvergne Morrow Payne Roberson Grant (TOT)	32 37 39 40 11 1 30 10 34 40 25 20 11 39	0 39 37 8 0 3 1 3 33 0 4 0 39	1136 1036 244 20 692 230 526 791 384 315 197 1108	182 188 47 4 95 22 67 98 57 40 24 82	326 368 93 7 215 58 170 232 126 106 76 196	.558 .511 .505 .571 .442 .379 .394 .422 .452 .377 .316 .418	0 3 1 2 40 11 51 29 12 17 7 12	1 9 1 1 5 100 33 127 81 34 55 32 75	.333 1.000 .400 .333 .402 .358 .353 .309 .219 .160	61 11 0 39 6 21 17 19 14 4 19	83 16 0 49 9 25 29 29 29 16 4 48	.735 .688 .796 .667 .840 .586 .655 .875 1.000 .396	89 21 1 7 4 11 24 26 5 2 47	166 30 4 73 23 30 118 68 8 22 128	255 51 5 80 27 41 142 94 13 24 175	36 6 1 23 5 22 41 29 7 24 40	82 19 1 43 12 60 100 31 16 25 100	1 0 0 0 1 0 0 0 0 0	23 10 1 5 1 20 18 9 12 8 40	61 13 0 20 3 21 41 22 2 11 23	6 0 3 0 6 13 3 2 3 36	440 106 269 61 206 242 145 111 59 195
Westbrook Oladipo Kanter Adams Gibson (TOT) Gibson (TOT) Ilyasova McDermott (TOT) McDermott (OKC) Abrines Sabonis Lauvergne Morrow Payne Roberson	32 37 39 40 11 1 30 10 34 40 25 20 11 39 39	0 39 37 8 0 3 1 3 33 0 4 0 39 4	1136 1036 244 20 692 230 526 791 384 315 197 1108 835	182 188 47 4 95 22 67 98 57 40 24 82 65	326 368 93 7 215 58 170 232 126 106 76 196 171	.558 .511 .505 .571 .442 .379 .394 .422 .452 .377 .316 .418 .380	0 3 1 2 40 11 51 29 12 17 7 12 17	1 9 1 1 5 100 33 127 81 34 55 32 75 61	.333 1.000 .400 .333 .402 .358 .353 .309 .219 .160 .279	61 11 0 39 6 21 17 19 14 4 19 46	83 16 0 49 9 25 29 29 29 16 4 48 76	.735 .688 .796 .667 .840 .586 .655 .875 1.000 .396 .605	89 21 1 7 4 11 24 26 5 2 47 21	166 30 4 73 23 30 118 68 8 22 128 90	255 51 5 80 27 41 142 94 13 24 175 111	36 6 1 23 5 22 41 29 7 24 40 28	82 19 1 43 12 60 100 31 16 25 100 81	1 0 0 0 1 0 0 0 0 0 0	23 10 1 5 1 20 18 9 12 8 40 18	61 13 0 20 3 21 41 22 2 11 23 22	6 0 3 0 6 13 3 2 3 36 45	440 106 10 269 61 206 242 145 111 59 195 193
Westbrock Oladipo Kanter Adams Gibson (TOT) Gibson (OKC) Ujasova McDermott (TOT) McDermott (OKC) Sabonis Lauvergne Morrow Payne Roberson Grant (TOT) Grant (OKC) Cole	32 37 39 40 11 1 30 10 34 40 25 20 11 39 39 39	0 39 37 8 0 3 1 3 33 0 4 0 39 4 4	1136 1036 244 20 692 230 526 791 384 315 197 1108 835 835	182 188 47 4 95 22 67 98 57 40 24 82 65 65	326 368 93 7 215 58 170 232 126 106 76 196 171 171	.558 .511 .505 .571 .442 .379 .394 .422 .452 .377 .316 .418 .380 .380	0 3 1 2 40 11 51 29 12 17 7 12 17 17	1 9 1 1 5 100 33 127 81 34 55 32 75 61 61	.333 1.000 .400 .333 .402 .358 .353 .309 .219 .160 .279 .279	61 11 0 39 6 21 17 19 14 4 19 46 46	83 16 0 49 9 25 29 29 16 4 48 76 76	.735 .688 .796 .667 .840 .586 .655 .875 1.000 .396 .605 .605	89 21 1 7 4 11 24 26 5 2 47 21 21	166 30 4 73 23 30 118 68 8 22 128 90 90	255 51 5 80 27 41 142 94 13 24 175 111 111	36 6 1 23 5 22 41 29 7 24 40 28 28	82 19 1 43 12 60 100 31 16 25 100 81 81	1 0 0 0 0 1 0 0 0 0 0 0 0 0	23 10 1 5 1 20 18 9 12 8 40 18 18	61 13 0 20 3 21 41 22 2 11 23 22 22	6 0 3 0 6 13 3 2 3 3 6 45 45	440 106 10 269 61 206 242 145 111 59 195 193 193
Westbook Oladipo Kanter Adams Gibson (TOT) Gibson (OKC) Ilyasova McDermott (TOT) McDermott (OKC) Abrines Sabonis Lauvergne Morrow Payne Roberson Grant (TOT) Grant (OKC) Cole Singler	32 37 39 40 11 1 30 10 34 40 25 20 11 39 39 39 8 8 18	0 39 37 8 0 3 1 3 3 3 0 4 0 39 4 4 0 1	1136 1036 244 20 692 230 526 791 384 315 197 1108 835 835 835 87 231	182 188 47 4 95 22 67 98 57 40 24 82 65 65 10 23	326 368 93 7 215 58 170 232 126 106 76 196 171 171 33 55	.558 .511 .505 .571 .442 .379 .394 .422 .452 .377 .316 .418 .380 .380 .303 .418	0 3 1 2 40 11 51 29 12 17 7 12 17 17 3	1 9 1 5 100 33 127 81 34 55 32 75 61 61 10 24	.333 1.000 .400 .333 .402 .358 .353 .309 .219 .160 .279 .279 .300 .250	61 11 0 39 6 21 17 19 14 4 9 46 5 9	83 16 0 49 9 25 29 29 16 4 48 76 76 6 11	.735 .688 .796 .667 .840 .586 .655 .875 1.000 .396 .605 .605 .833 .818	89 21 1 7 4 11 24 26 5 2 47 21 21 0 7	166 30 4 73 23 30 118 68 8 22 128 90 90 8 21	255 51 5 80 27 41 142 94 13 24 175 111 111 8 28	36 6 1 23 5 22 41 29 7 24 40 28 28 9 6	82 19 1 43 12 60 100 31 16 25 100 81 81 14 16	1 0 0 0 0 0 0 0 0 0 0 0 0 0 0 0 0 0	23 10 1 5 1 20 18 9 12 8 40 18 18 5 5	61 13 0 20 3 21 41 22 2 11 23 22 22 5 5	6 0 3 0 6 13 3 2 3 3 6 45 45 45 0 3	440 106 10 269 61 206 242 145 111 59 195 193 193 28 61
Westbrook Oladipo Vanter Adams Gibson (TOT) Gibson (OKC) Ilyasova McDermott (TOT) McDermott (OKC) Abrines Sabonis Lauvergne Morrow Payne Roberson Grant (TOT) Grant (OKC) Cole Singler Christon	32 37 39 40 11 1 30 10 34 40 25 20 11 39 39 39 8	0 39 37 8 0 3 1 3 3 3 0 4 0 39 4 4 0	1136 1036 244 20 692 230 526 791 384 315 197 1108 835 835 87	182 188 47 4 95 22 67 98 57 40 24 82 65 65 10	326 368 93 7 215 58 170 232 126 106 76 196 171 171 33	.558 .511 .505 .571 .442 .379 .394 .422 .452 .377 .316 .418 .380 .380 .303	0 3 1 2 40 11 51 29 12 17 7 12 17 7 17 3 6	1 9 1 5 100 33 127 81 34 55 32 75 61 61 10	.333 1.000 .400 .333 .402 .358 .353 .309 .219 .160 .279 .279 .300	61 11 0 39 6 21 17 19 14 4 9 46 46 5	83 16 0 49 9 25 29 29 29 16 4 48 76 6 11 12	.735 .688 .796 .667 .840 .586 .655 .875 1.000 .396 .605 .605 .833	89 21 1 7 4 11 24 26 5 2 47 21 21 0	166 30 4 73 23 30 118 68 8 22 128 90 90 8	255 51 5 80 27 41 142 94 13 24 175 111 111 8	36 6 1 23 5 22 41 29 7 24 40 28 28 9	82 19 1 43 12 60 100 31 16 25 100 81 81 14	1 0 0 0 0 1 0 0 0 0 0 0 0 0 0	23 10 1 5 1 20 18 9 12 8 40 18 18 18 5	61 13 0 20 3 21 41 22 2 11 23 22 22 5	6 0 3 0 6 13 3 2 3 3 6 45 45 45 0	440 106 10 269 61 206 242 145 111 59 195 193 193 28
Westbrook Oladipo Kanter Adams (Gibson (TOT) Gibson (OKC) Ilyasova McDermott (TOT) McDermott (OKC) Abrines Sabonis Lauvergne Abrroson Grant (TOT) Grant (OKC) Cole Singler Christon Collison	32 37 39 40 11 1 30 10 34 40 25 20 11 39 39 39 8 18 31	0 39 37 8 0 3 1 3 33 0 4 0 39 4 4 0 1 1	1136 1036 244 20 692 230 526 791 384 315 197 108 835 835 835 87 231 465	182 188 47 4 95 22 67 98 57 40 24 82 65 65 10 23 34 5	326 368 93 7 215 58 170 232 126 106 76 196 171 171 33 55 107 7	.558 .511 .505 .571 .442 .379 .394 .422 .452 .377 .316 .418 .380 .380 .303 .418 .318 .714	0 3 1 2 40 11 51 29 12 17 7 12 17 7 3 6 4 0	1 9 1 1 5 100 33 127 81 34 55 32 75 61 61 10 24 32 0	.333 1.000 .400 .333 .402 .358 .353 .309 .219 .160 .279 .279 .300 .250 .125 	61 11 0 39 6 21 17 19 44 46 5 9 6 1	83 16 0 49 9 25 29 29 29 16 4 48 76 6 11 12	.735 .688 .796 .667 .840 .586 .655 .875 1.000 .396 .605 .605 .833 .818 .500	89 21 1 7 4 11 24 26 5 2 47 21 21 0 7 8	166 30 4 73 23 30 118 68 8 22 128 90 90 8 21 35 12	255 51 5 80 27 41 142 94 13 24 175 111 111 8 28 43	36 6 1 23 5 22 41 29 7 24 40 28 28 9 6 61 6	82 19 1 43 12 60 100 31 16 25 100 81 81 14 16 40	$ \begin{array}{c} 1 \\ 0 \\ 0 \\ 0 \\ 0 \\ 0 \\ 0 \\ 0 \\ 0 \\ 0 \\ 0$	23 10 1 5 1 20 18 9 12 8 40 18 18 18 5 5 12	61 13 0 20 3 21 41 22 2 11 23 22 22 5 5 23 1	6 0 3 0 6 13 3 2 3 3 6 45 45 45 0 3 2 1	440 106 10 269 61 206 242 145 111 59 195 193 193 28 61 78 11
Westbrock Oladipo Kanter Adams Gibson (TOT) Gibson (OKC) Ujasova McDermott (TOT) McDermott (OKC) Sabonis Lauvergne Morrow Payne Roberson Grant (TOT) Grant (OKC) Cole	32 37 39 40 11 1 30 10 34 40 25 20 11 39 39 8 8 18 31 8	0 39 37 8 0 3 1 3 33 0 4 0 39 4 4 0 1 1	1136 1036 244 20 692 230 526 791 384 315 197 1108 835 835 835 835 835 231 465 60	182 188 47 4 95 22 67 98 57 40 24 82 65 65 10 23 34	326 368 93 7 215 58 170 232 126 106 196 171 171 33 55 107	.558 .511 .505 .571 .442 .379 .394 .422 .452 .377 .316 .418 .380 .380 .303 .418 .318	0 3 1 2 40 11 51 29 12 17 7 12 17 7 12 17 3 6 4 0 337	1 9 1 1 5 100 33 127 81 34 55 32 75 61 61 10 24 32	.333 1.000 .400 .333 .402 .358 .353 .309 .219 .160 .279 .279 .300 .250	61 11 0 39 6 21 17 19 14 4 46 46 5 9 6 1 791 1	83 16 0 49 9 25 29 29 16 4 48 76 6 11 12 1	.735 .688 .796 .667 .840 .586 .655 .875 1.000 .396 .605 .605 .833 .818 .500 1.000	89 21 7 4 11 24 26 5 2 47 21 21 0 7 8 2	166 30 4 73 23 30 118 68 8 22 128 90 90 8 21 35	255 51 5 80 27 41 142 94 13 24 175 111 111 8 28 43 14	36 6 1 23 5 22 41 29 7 24 40 28 28 9 6 6	82 19 1 43 12 60 100 31 16 25 100 81 81 14 16 40 5	1 0 0 0 0 1 0 0 0 0 0 0 0 0 0 0 0 0 0 0	23 10 1 5 1 20 18 9 12 8 40 18 18 18 5 5 12 2	61 13 0 20 3 21 41 22 2 11 23 22 22 5 5 5 23	6 0 3 0 6 13 3 2 3 3 6 45 45 45 0 3 2	440 106 10 269 61 206 242 145 111 59 195 193 193 28 61 78 11



2016-17 MISCELLANEOUS STATISTICS

THUNDER VS. THE NBA IN 2016-17

	RECORD	HOME	ROAD	OT
OVERALL	47-35	28-13	19-22	4-1
Atlantic	9- 1	4-1	5-0	
Central	4-6	3-2	1-4	0- 1
Southeast	5-5	2-3	3-2	2-0
EASTERN	18-12	9-6	9-6	2-1
Southwest	11-7	7-2	4-5	
Northwest	10-6	6-2	4-4	1-0
Pacific	8-10	6-3	2-7	1-0

Head Coach: Billy Donovan

Overall: 2 Years 102 Won 62 Lost .622 Pct. W/Club: 2 Years 102 Won 62 Lost .622 Pct.

TEAM WINNING AND LOSING STREAKS

OVERALL		100	ном	E	ROAD	1
Loss-1			Loss-	1	Win-2	
Long:Win-6			Win-5	5	Win - 3	
Loss-4			Loss-	3	Loss- 7	
	WON	LOST	OFFENSE	VsOPP	HOME ATTENDANCE	
Oct.	3	0	20.2			
Nov.	9	8	100+ 42-18	If Opp W/L to date:	41 Games	
Dec.	9	5	100<	5-17	.500+ 18-21 746,323 Total	
Jan.	7	8	Defense	.500- 28-14	18,203 Average	
Feb.	7	4	100+ 24-32	18,203	High	
Mar.	8	7	100< 23- 3	41 Sellouts		
Apr.	4	3				

THUNDER	MAR	GIN	s oi	= VI	сто	RY/I	DEF	EAT																
MARGINS	1	2	3	4	5	6	7	8	9	10	11	12	13	14	15	16	17	18	19	20	21	22	23	
Won By:	2	4	6	1	1	2	4	4	1	4	4	1	2	1	2	2	1	1	1					
Lost By:	5	2	2	3	1	1	2	1	2	1	2	4	1	1	2	2					×			
	24	25	26	27	28	29	30	31	32	33	34	35	36	37	38	39	40	41	42	43	44	45	46+	
Won By:	1	1	1									1							1					
Lost By:	1	1	1																					

At Start Of:	OVERALL	HOME	ROAD	FG%	OVERALL	HOME	ROAD
2nd-Ahead:	33-12	20-5	13-7	-44%	13-27	4-9	9-18
-Behind:	13-22	8-8	5-14	45-49%	17-5	14-2	3-3
- Tied:	1-1	0-0	1-1	50-54%	15-3	9-2	6-1
3rd-Ahead:	34-8	21-4	13-4	55-59%	2-0	1-0	1-0
-Behind:	9-25	5-8	4-17	+60%	0-0	0-0	0-0
-Tied:	4-2	2-1	2-1				
4th-Ahead:	33-4	22-2	11-2	1. 12			
-Behind:	13-31	5-11	8-20				
-Tied:	1-0	1-0	0-0	25		1.20	

2016-17 GAME-BY-GAME RESULTS



Date	Opponent	Team/Opp	поше	Roau	Total	High Scoring	High Rebounds	High Assists	Opponent Scoring	Atter
Oct 26	@Philadelphia	W103-97	0-0	1-0	1-0	Westbrook-32	Kanter/Westbrook-12	Westbrook-9	Embiid-20	20,48
Oct 28	PHOENIX	W113-110(OT)	1-0	1-0	2-0	Westbrook-51	Westbrook-13	Westbrook-10	Warren-30	18,20
Oct 30	L.A. LAKERS	W113-96	2-0	1-0	3-0	Westbrook-33	Adams-12	Westbrook-16	Russell/Randle-20	18,20
Nov 2	@L.A. Clipper	W85-83	2-0	2-0	4-0	Westbrook-35	Kanter-12	Westbrook-5	Paul-15	19,06
Nov 3	@Golden State	L96-122	2-0	2-1	4-1	Oladipo-21	Lauvergne-7	Westbrook-10	Durant-39	19,59
Nov 5	MINNESOTA	W112-92	3-0	2-1	5-1	Westbrook-28	Kanter-10	Westbrook-8	Towns-33	18,20
Nov 7	MIAMI	W97-85	4-0	2-1	6-1	Kanter-24	Sabonis/ Kanter-10	Westbrook-11	J. Johnson-18	18,20
Nov 9	TORONTO	L102-112	4-1	2-1	6-2	Westbrook-36	Adams-12	Westbrook-7	DeRozan-37	18,20
Nov 11	L.A. ClipperS	L108-110	4-2	2-1	6-3	Westbrook-29	Westbrook-14	Westbrook-9	Griffin-25	18,20
Nov 13	ORLANDO	L117-119	4-3	2-1	6-4	Westbrook-41	Westbrook-12	Westbrook-16	Ibaka-31	18,20
Nov 14	@Detroit	L88-104	4-3	2-2	6-5	Westbrook-33	Westbrook-15	Westbrook-8	Harris-22	14,17
Nov 16	HOUSTON	W105-103	5-3	2-2	7-5	Westbrook-30	Oladipo-10	Westbrook-9	Anderson-14	18,20
Nov 18	BROOKLYN	W124-105	6-3	2-2	8-5	Westbrook-30	Westbrook-10	Westbrook-13	Lopez-22	18,20
Nov 20	INDIANA	L111-115(OT)	6-4	2-2	8-6	Westbrook-31	Westbrook-11	Westbrook-15	Teague-30	18,20
Nov 22	@L.A. LAKERS	L109-111	6-4	2-3	8-7	Westbrook-34	Westbrook-8	Westbrook-13	Clarkson-18	18,99
Nov 23	@Sacramento	L101-116	6-4	2-4	8-8	Westbrook-31	Westbrook-11	Westbrook-9	Cousins-36	17,60
Nov 25	@Denver	W132-129(OT)	6-4	3-4	9-8	Westbrook-36	Westbrook-11	Westbrook-17	Chandler-32	14,32
Nov 26	DETROIT	W106-88	7-4	3-4	10-8	Morrow-21	Westbrook-13	Westbrook-15	Harris-21	18,20
Nov 28	@NEW York	W112-103	7-4	4-4	11-8	Kanter/Westbrook-27	Westbrook-17	Westbrook-14	Rose-30	19,81
Nov 30	WASHINGTON	W126-115(OT)	8-4	4-4	12-8	Westbrook-35	Westbrook-14	Westbrook-11	Beal-31	18,20
Dec 4	NEW ORLEANS		9-4	4-4	13-8	Westbrook-28	Westbrook-17	Westbrook-12	Davis-37	18,20
Dec 5	@Atlanta	W102-99	9-4	5-4	14-8	Westbrook-32	Westbrook-13	Westbrook-12	Millsap-24	14,65
Dec 9	HOUSTON	L99-102	9-5	5-4	14-9	Westbrook-27	Westbrook/Adams-10	Westbrook-10	Harden-21	18,20
Dec 11	BOSTON	W99-96	10-5	5-4	15-9	Westbrook-37	Westbrook-12	Westbrook-6	Horford-19	18,20
Dec 13	@Portland	L95-114		5-5	15-10	Westbrook-20	Sabonis-9	Westbrook-6	Plumlee-18	19,50
Dec 14	@Utah	L89-109	1	5-6	15-11	Westbrook-27	Westbrook-6	Westbrook-5	Hood-25	19,91
Dec 17	PHOENIX	W114-101	11	5-6	16-11	Westbrook-26	Westbrook-11	Westbrook-22	Booker-31	18,20
Dec 19	ATLANTA	L108-110		5-6	16-12	Westbrook-46	Westbrook-11	Westbrook-7	Schroder-31	18,20
Dec 21	@NEW Orleans	W121-110	11-6	6-6	17-12	Westbrook-42	Kanter-13	Westbrook-7	Davis-34	16,37
Dec 23	@Boston	W117-112		7-6	18-12	Westbrook-42	Westbrook/ Adams-11	Westbrook-11	Thomas-34	18,62
Dec 25	MINNESOTA	W112-100	12-6	7-6	19-12	Westbrook-31	Sabonis/Westbrook-7	Westbrook-15	Towns-26	18,20
Dec 27	@Miami	W106- 94	1	8-6	20-12	Westbrook-29	Westbrook-17	Westbrook-11	Richardson-22	19,97
Dec 27	@Memphis	L 80-114	12-0	o-o 8-7	20-12	Westbrook-29	Adams-14	Christon-4	Gasol-25	18,11
Dec 31	L.A. CLIPPERS		12-0			Kanter-23	Westbrook-12			
	1.1	1.1.1			1			Westbrook-14	Speights/ Bass-18	18,20
Jan 2	@Milwaukee	L 94- 98				Westbrook-30	Adams-8	Westbrook-6	Antetokounmpo-26	17,42
Jan 4	@Charlotte	L112-123	13-6		21-15		Westbrook-15	Westbrook-8	Batum-28	18,41
Jan 5	@Houston	L116-118			21-16	Westbrook-49	Kanter-13	Westbrook-5	Harden-26	18,05
Jan 7	DENVER	W121-106			22-16	Westbrook-32	Westbrook-17	Westbrook-11	Chandler-24	18,20
Jan 9	@Chicago	W109- 94			23-16	Adams-22	Kanter-11	Westbrook-14	Wade-22	21,92
Jan 11	MEMPHIS	W103-95	15-6	9-10	24-16	Westbrook-24	Westbrook-13	Westbrook-12	Conley-22	18,20

2016-17 GAME-BY-GAME RESULTS

	Opponent	Team/Opp		Road Total	High Scoring	High Rebounds	High Assists	Opponent Scoring	Atten.
Jan 15	@Sacramento	W122-118	15-6	10-11 25-17	Westbrook-36	Kanter-12	Westbrook-10	Cousins-31	17,608
Jan 16	@L.A. Clipper	L 98-120	15-6	10-12 25-18	Westbrook-24	Lauvergne-9	Sabonis/Westbrook-4	Speights-23	19,060
Jan 18	@Golden State L	100-121	15-6	10-13 25-19	Westbrook-27	Westbrook-15	Westbrook-13	Durant-40	19,596
Jan 23	@Utah	W 97- 95	15-6	11-13 26-19	Westbrook-38	Roberson/Westbrook-11	Westbrook-10	Hayward-17	19,911
Jan 25	@New Orleans	W114-105	15-6	12-13 27-19	Westbrook-27	Westbrook-12	Westbrook-10	Moore-18	15,277
Jan 26	DALLAS	W109- 98	16-6	12-13 28-19	Westbrook-45	Roberson/ Westbrook-8	Oladipo/ Westbrook-3	Barnes-31	18,203
Jan 29	@Cleveland	L 91-107	16-6	12-14 28-20	Westbrook-20	Westbrook-12	Westbrook-10	Irving-29	20,562
Jan 31	@San Antonio	L 94-108	16-6	12-15 28-21	Westbrook-27	Adams-11	Westbrook-14	Leonard-36	18,418
Feb 1	CHICAGO	L100-128	16-7	12-15 28-22	Westbrook-28	Roberson/ Adams-6	Westbrook-8	Butler-28	18,203
Feb 3	MEMPHIS	W114-102	17-7	12-15 29-22	Westbrook-38	Westbrook-13	Westbrook-12	Gasol-31	18,203
Feb 5	PORTLAND	W105- 99	18-7	12-15 30-22	Westbrook-42	Adams-13	Westbrook-8	Lillard-29	18,203
Feb 6	@Indiana	L 90- 93	18-7	12-16 30-23	Westbrook-27	Westbrook-18	Westbrook-9	George-21	16,123
Feb 9	CLEVELAND	W118-109	19-7	12-16 31-23	Westbrook-29	Adams-13	Westbrook-11	Irving-28	18,203
Feb 11	GOLDEN STATE	L114-130	19-8	12-16 31-24	Westbrook-47	Roberson/Westbrook-11	Westbrook-8	Durant-34	18,203
Feb 13 @	Washington	L 98-120	19-8	12-17 31-25	Westbrook/Lauvergne-17	Adams-11	Westbrook/ Lauvergne/ Grant-4	Morris-23	20,356
Feb 15	NEW YORK	W116-105	20-8	12-17 32-25	Westbrook-38	Westbrook-14	Westbrook-12	Anthony-30	18,203
	L.A. LAKERS	W110-93	21-8	12-17 33-25	Abrines/ Roberson-19	Westbrook-18	Westbrook-17	Russell-29	18,203
	NEW ORLEANS			12-17 34-25	Westbrook-41	Westbrook-11	Westbrook-11	Davis-38	18,20
100	UTAH	W109-106		12-17 35-25	Westbrook-43	Westbrook-11	Westbrook-10	Hayward-19	18,203
	@Portland	L109-114		12-18 35-26	Westbrook-45	Kanter-10	Westbrook-10	Lillard-33	19,87
	-	L111-118	1.1			Westbrook-17	Westbrook-9	Bledsoe-18	18,05
	@Phoenix	L 89-104		12-19 35-27	Westbrook-48	Kanter-10	1.7		
100	@Dallas			12-20 35-28			Westbrook-5	Curry-22	20,23
	PORTLAND	L121-126		12-20 35-29	Westbrook-58	Gibson-8	Westbrook-9	Crabbe-23	18,20
100	SAN ANTONIO	W102-92	\sim	12-20 36-29	Westbrook-23	Westbrook-13	Westbrook-13	Leonard-19	18,203
Mar 11	UTAH	W112-104	25-9	12-20 37-29	Westbrook-33	Westbrook-11	Westbrook-14	Exum-22	18,20
Mar 14	@Brooklyn	W122-104	25-9	13-20 38-29	Westbrook-25	Westbrook-12	Westbrook-19	Lopez-25	13,91
Mar 16	@Toronto	W123-102	25-9	14-20 39-29	Westbrook-24	Westbrook-10	Westbrook-16	DeRozan-22	19,80
Mar 18	SACRAMENTO	W110- 94	26-9	14-20 40-29	Westbrook-28	Adams-13	Westbrook-10	Papagiannis-14	18,20
Mar 20	GOLDEN STATE	L 95-111	26-10	14-20 40-30 (Dladipo-17	Kanter-10	Westbrook-7	Thompson-34	18,20
Mar 22	PHILADELPHIA	W122-97	27-10	14-20 41-30	Kanter-24	Westbrook/ Kanter-11	Westbrook-14	Stauskas-20	18,203
Mar 26	@Houston	L125-137	27-10	14-21 41-31	Westbrook-39	Westbrook-11	Westbrook-13	L. Williams-31	18,05
Mar 27	@Dallas	W 92- 91	27-10	15-21 42-31	Westbrook-37	Westbrook-13	Westbrook-10	Noel/ Matthews-15	19,970
Mar 29	@Orlando	W114-106(OT)	27-10	16-21 43-31	Westbrook-57	Westbrook-13	Westbrook-11	Fournier-24	18,40
Mar 31	SAN ANTONIO	L 95-100	27-11	16-21 43-32	Westbrook-32	Westbrook-15	Westbrook-12	Leonard-28	18,20
Apr 2	CHARLOTTE	L101-113	27-12	16-21 43-33	Westbrook-40	Westbrook-13	Westbrook-10	Walker-29	18,203
Apr 4	MILWAUKEE	W110- 79	28-12	16-21 44-33 k	Kanter-17	Westbrook-13	Westbrook-13	Beasley-14	18,20
Apr 5	@Memphis	W103-100	28-12	17-21 45-33	Westbrook-45	Adams-10	Westbrook-10	Gasol-23	17,29
	@Phoenix	L 99-120		17-22 45-34	Westbrook-23	Westbrook-12	Westbrook-8	Booker-37	18,05
Apr 9	@Denver	W106-105	28-12	18-22 46-34	Westbrook-50	Westbrook-16	Westbrook-10	Gallinari-34	19,71
	@Minnesota	W100-98		19-22 47-34	Oladipo-20	Sabonis/Oladipo/Adams-9	Oladipo/Christon-6	Towns-26	19,356
	DENVER	L105-111		19-22 47-35			- adiporter interent of		.0,00

2016-17 GAME-BY-GAME STATISTICS



DATE	тм	@	OPP	WL	0	G	MIN	FG	FGA	FG%	FG3	FG3A	FG3%	FT	FTA	FT%	OREB	DREB	REB	AST	PF	DQ	STL	то	BLK	PTS	PPG
10/26	OKC	0	PHI	W	÷	1	240	39	94	.415	6	22	.273	19	26	.731	13	40	53	19	23	0	7	10	3	103	103.0
10/28	OKC	۷	PHO	W	1	2	265	40	96	.417	5	21	.238	28	38	.737	14	43	57	13	24	0	11	22	3	113	108.0
10/30	OKC	V	LAL	W	÷	3	240	45	95	.474	9	26	.346	14	17	.824	10	35	45	29	22	0	15	20	6	113	109.7
11/02	OKC	@	LAC	W	2	4	240	34	84	.405	5	20	.250	12	20	.600	10	42	52	14	24	0	8	22	4	85	103.5
11/03	OKC	@	GS	L	•	5	240	35	87	.402	10	27	.370	16	28	.571	13	28	41	20	20	0	8	16	6	96	102.0
11/05	OKC	v	MIN	W	1	6	240	45	86	.523	7	16	.438	15	24	.625	11	30	41	24	21	0	9	12	9	112	103.7
11/07	OKC	۷	MIA	W	•	7	240	37	85	.435	9	28	.321	14	17	.824	10	37	47	24	18	0	8	18	5	97	102.7
11/09	OKC	۷	TOR	L	•	8	240	31	74	.419	12	34	.353	28	31	.903	11	28	39	18	21	0	6	21	5	102	102.6
11/11	OKC	V	LAC	L	-	9	240	38	88	.432	16	28	.571	16	19	.842	9	36	45	21	27	0	3	17	1	108	103.2
11/13	OKC	۷	ORL	L	•	10	240	47	92	.511	7	25	.280	16	26	.615	12	30	42	22	19	0	4	11	6	117	104.6
11/14	OKC	@	DET	L	-	11	240	33	88	.375	5	27	.185	17	22	.773	13	38	51	16	21	0	3	15	6	88	103.1
11/16	OKC	v	HOU	W	-	12	240	40	84	.476	12	25	.480	13	14	.929	5	39	44	25	15	0	7	16	7	105	103.3
11/18	OKC	V	BRK	W	÷	13	240	49	89	.551	7	26	.269	19	24	.792	10	36	46	23	24	1	9	16	5	124	104.8
11/20	OKC	۷	IND	L	1	14	265	44	101	.436	10	36	.278	13	18	.722	15	34	49	28	23	0	10	20	7	111	105.3
11/22	OKC	@	LAL	L	•	15	240	45	92	.489	11	27	.407	8	11	.727	11	29	40	29	14	0	11	16	6	109	105.5
11/23	OKC	@	SAC	L	٠.	16	240	32	76	.421	7	25	.280	30	38	.789	5	33	38	18	21	0	7	9	7	101	105.3
11/25	OKC	@	DEN	W	1	17	265	48	96	.500	13	26	.500	23	29	.793	7	33	40	29	21	0	11	12	4	132	106.8
11/26	OKC	v	DET	W	-	18	240	42	83	.506	8	23	.348	14	26	.538	10	33	43	23	16	0	4	11	3	106	106.8
11/28	OKC	0	NY	W	÷	19	240	46	92	.500	8	22	.364	12	18	.667	17	36	53	25	22	0	4	14	7	112	107.1
11/30	окс	v	WAS	W	1	20	265	46	95	.484	12	30	.400	22	31	.710	9	38	47	28	22	0	10	14	4	126	108.0
12/04	OKC	V	NO	W	-	21	240	41	89	.461	6	28	.214	13	26	.500	11	48	59	24	15	0	7	16	5	101	107.7
12/05	окс	@	ATL	W		22	240	37	80	.463	10	31	.323	18	28	.643	8	35	43	26	27	0	9	19	5	102	107.4
12/09	OKC	V	HOU	L	-	23	240	34	81	.420	7	28	.250	24	31	.774	9	37	46	18	19	0	9	18	5	99	107.0
12/11	окс	v	BOS	W	÷	24	240	41	83	.494	3	21	.143	14	27	.519	15	34	49	17	9	0	9	13	7	99	106.7
12/13	OKC	@	POR	L	-	25	240	33	87	.379	8	27	.296	21	28	.750	16	27	43	18	21	0	10	21	2	95	106.2
12/14	ОКС	@	UTA	L	-	26	240	30	82	.366	6	19	.316	23	27	.852	13	25	38	14	18	0	4	10	3	89	105.6
12/17	OKC	۷	PHO	W	÷	27	240	41	81	.506	7	16	.438	25	34	.735	10	32	42	28	21	0	12	14	4	114	105.9
12/19	окс	v	ATL	L.	-	28	240	39	87	.448	10	35	.286	20	26	.769	15	29	44	13	18	0	8	12	3	108	106.0
12/21	OKC	@	NO	W		29	240	45	88	.511	11	28	.393	20	24	.833	13	36	49	22	20	0	8	10	6	121	106.5
12/23	OKC	@	BOS	W	e,	30	240	41	80	.513	11	26	.423	24	36	.667	10	34	44	27	21	0	5	13	6	117	106.8
12/25	OKC	۷	MIN	W	-	31	240	42	82	.512	8	24	.333	20	24	.833	9	33	42	26	24	0	8	15	4	112	107.0
12/27	ОКС	@	MIA	W		32	240	42	82	.512	5	19	.263	17	25	.680	14	32	46	21	21	0	3	17	4	106	107.0
12/29	OKC	@	MEM	L		33	240	25	74	.338	4	22	.182	26	38	.684	14	25	39	9	18	0	5	19	7	80	106.2
12/31	OKC	٧	LAC	W		34	240	37	78	.474	10	29	.345	30	35	.857	8	36	44	25	20	1	9	9	6	114	106.4
01/02	OKC	0	MIL	L		35	240	36	78	.462	9	27	.333	13	19	.684	8	32	40	20	20	0	7	11	5	94	106.0
01/04	OKC	@	CHA	L	0	36	240	42	96	.438	9	30	.300	19	23	.826	14	37	51	22	31	0	6	14	3	112	106.2
01/05	OKC	0	HOU	L		37	240	41	91	.451	12	30	.400	22	27	.815	16	38	54	15	21	0	6	9	9	116	106.5
01/07	OKC	v	DEN	W		38	240	43	89	.483	12	36	.333	23	29	.793	6	43	49	23	20	0	8	12	11	121	106.8
01/09	OKC	0	CHI	W	ì	39	240	47	83	.566	7	24	.292	8	11	.727	6	36	42	30	17	0	5	12	5	109	106.9
01/11	OKC	٧	MEM	W		40	240	36	81	.444	8	26	.308	23	29	.793	11	42	53	21	18	0	5	16	4	103	106.8
01/13				L		41	240	33	85	.388	3	20	.150	17		.810		31	47	19	21		10	19	2	86	106.3
			SAC		2.		240	40	90	11	9	28	.321		41			27	44	20	28		14		4	122	106.7



2016-17 GAME-BY-GAME STATISTICS

DATE	TM	@	OPP	WL	0	G	MIN	FG	FGA	FG%	FG3	FG3A	FG3%	FT	FTA	FT%	OREB	DREB	REB	AST	PF	DQ	STL	то	BLK	PTS	PPG
01/16	OKC	@	LAC	L	÷	43	240	36	85	.424	10	30	.333	16	19	.842	9	27	36	18	15	0	10	15	4	98	106.5
01/18	ОКС	@	GS	.L	6	44	240	38	90	.422	8	28	.286	16	19	.842	13	23	36	23	22	0	11	19	6	100	106.3
01/23	OKC	@	UTA	W	÷	45	240	36	83	.434	6	20	.300	19	25	.760	8	37	45	17	23	0	6	11	6	97	106.1
01/25	OKC	@	NO	W	-	46	240	42	91	.462	10	27	.370	20	28	.714	12	43	55	24	18	0	6	16	11	114	106.3
01/26	OKC	۷	DAL	W	-	47	240	37	72	.514	9	22	.409	26	36	.722	7	36	43	13	17	0	7	17	2	109	106.3
01/29	OKC	@	CLE	L	÷	48	240	37	100	.370	6	26	.231	11	16	.688	13	42	55	20	19	0	5	16	4	91	106.0
01/31	OKC	@	SA	.L	-	49	240	30	85	.353	7	28	.250	27	32	.844	12	38	50	21	30	0	12	20	7	94	105.8
02/01	OKC	٧	CHI	L	•	50	240	38	100	.380	10	37	.270	14	17	.824	11	26	37	17	23	0	6	9	4	100	105.7
02/03	OKC	V	MEM	W	÷	51	240	38	80	.475	13	26	.500	25	33	.758	16	31	47	21	21	0	7	20	3	114	105.8
02/05	OKC	۷	POR	W	÷	52	240	40	98	.408	4	18	.222	21	28	.750	17	39	56	18	17	0	9	12	5	105	105.8
02/06	OKC	@	IND	L	-	53	240	34	88	.386	7	28	.250	15	21	.714	20	41	61	17	21	0	6	16	11	90	105.5
02/09	OKC	۷	CLE	W	•	54	240	50	106	.472	8	27	.296	10	13	.769	17	34	51	24	23	0	10	14	5	118	105.7
02/11	OKC	V	GS	.L	-	55	240	40	83	.482	6	24	.250	28	36	.778	12	31	43	20	23	0	7	19	8	114	105.9
02/13	OKC	@	WAS	L	•	56	240	34	96	.354	7	34	.206	23	30	.767	20	27	47	16	22	0	10	15	2	98	105.8
02/15	OKC	V	NY	W	÷	57	240	41	88	.466	12	23	.522	22	31	.710	12	36	48	21	13	0	10	12	4	116	105.9
02/24	OKC	۷	LAL	W	•	58	240	44	97	.454	10	24	.417	12	17	.706	14	45	59	28	14	0	9	17	6	110	106.0
02/26	OKC	V	NO	W	-	59	240	42	88	.477	6	21	.286	28	37	.757	16	37	53	17	29	1	4	13	0	118	106.2
02/28	OKC	۷	UTA	W	•	60	240	39	76	.513	15	22	.682	16	23	.696	6	36	42	20	17	0	5	14	7	109	106.3
03/02	OKC	@	POR	L	-	61	240	34	86	.395	11	29	.379	30	32	.938	12	28	40	11	25	0	9	12	7	109	106.3
03/03	OKC	@	PHO	L	•	62	240	37	87	.425	9	35	.257	28	35	.800	11	36	47	14	30	1	10	19	5	111	106.4
03/05	OKC	@	DAL	L	-	63	240	33	82	.402	2	22	.091	21	30	.700	13	36	49	19	21	0	4	15	2	89	106.1
03/07	OKC	۷	POR	L	•	64	240	44	85	.518	10	25	.400	23	30	.767	12	27	39	16	25	0	4	17	1	121	106.3
03/09	OKC	V	SA	W	÷	65	240	41	89	.461	6	20	.300	14	21	.667	15	33	48	23	22	0	10	11	3	102	106.3
03/11	OKC	۷	UTA	W	•	66	240	43	86	.500	8	23	.348	18	24	.750	12	31	43	23	20	0	7	12	7	112	106.3
03/14	OKC	@	BRK	W	-	67	240	44	89	.494	10	22	.455	24	34	.706	13	31	44	30	27	0	13	13	6	122	106.6
03/16	OKC	0	TOR	W	1	68	240	47	88	.534	14	25	.560	15	19	.789	10	37	47	33	22	1	10	18	1	123	106.8
03/18	OKC	V	SAC	W	-	69	240	41	82	.500	10	26	.385	18	25	.720	13	36	49	23	21	0	7	16	4	110	106.9
03/20	OKC		GS	.L	N	70	240	37	87	.425	4	21	.190	17		.548	12	28	40	18	19	0	10	11		95	106.7
03/22	OKC		PHI	W	ż	71	240	48	88	.545	4	16	.250	22	30	.733	18	36	54	26	17	0	7	16	8	122	106.9
	OKC	-	HOU	L	•	72	240	47	94	.500	11	30	.367	20	28		15	26	41	27		0	15	16	3	125	107.2
03/27	OKC	0	DAL	W	÷	73	240	37	85	.435	6	23	.261	12	14	.857	11	37	48	17		0	10	18	7	92	107.0
03/29	OKC	@	ORL	W	1	74	265	43	102	.422	10	33	.303	18	28	1	11	46	57	18	1	0	11	12	7	114	107.1
03/31		V	SA	L	-	75	240	33	81	.407	6	21	.286	23	27	.852	13	33	46	21	21	0	7	18	3	95	106.9
	OKC		CHA	L	1	76	240	39	84	.464	12	31	.387	11	12	.917		35	42	19	20	0	10	24	5	101	106.8
		- 1	MIL	W	/	77	240	40	84	.476	9	28	.321	21	25	.840	11	42	53	29	20	0	9	14	7	110	106.9
		-	MEM			78	- 54	37			14	31	.452		24	.625	10	32	44	19		0	8	12	3	103	106.8
04/07						79	240	34	92	.370	7	30	.233	24	33	.727		26	48	13	26		1	10	3	99	106.7
		-	DEN				240	40	96	.417		25	.240		22			36	54	19	19		7	12	<u></u>	106	106.7
04/11						81	240	37	86	.430	7	22	.318	19			18	36	54	22	21		7	17		100	106.6
04/12	OKC .S	۷	DEN	L	1	82	240 19805		101		8	25 2116	.320 .327		17 5 2113			37 2821	51	20 1721	24		10 648	12	8 408	105	106.6

2016-17 THUNDER HIGHS AND LOWS

2016-17 THUNDER TEAM HIGHS/LOWS

	HIGH	LOW
Points		
1st Quarter	40 points; 3/7 vs. POR	13 points; 11/13 vs. ORL
2nd Quarter	38 points; 4/12 vs. DEN	10 points; 3/27 at DAL
3rd Quarter	39 points; 3/16 at TOR	11 points; 1/23 at UTA
4th Quarter	38 points; 11/25 at DEN	18; (3x) MR: 3/5 at DAL
1st Half	69 points; 12/31 vs. LAC	35 points; 3/27 at DAL
2nd Half	70 points; 11/13 vs. ORL	36; (2x) MR: 1/13 at MIN
Overtime	21 points; 11/30 vs. WAS	8 points; 11/20 vs. IND
FG Made	50 FG; 2/9 vs. CLE	25 FG; 12/29 at MEM
FG Attempted	106 FGA; 2/9 vs. CLE	72 FGA; 1/26 vs. DAL
FG Percentage	.566; 1/9 at CHI	.338; 12/29 at MEM
3P Made	16; 11/11 vs. LAC	2; 3/5 at DAL
3P Attempted	37; 2/1 vs. CHI	16; (3x) MR: 3/22 vs. PHI
3P Percentage	.682; 2/28 vs. UTA	.091; 3/5 at DAL
FT Made	33; 1/15 at SAC	8; (2x) MR: 1/9 at CHI
FT Attempted	41; 1/15 at SAC	11; (2x) MR: 1/9 at CHI
FT Percentage	.938; 3/2 at POR	.500; 12/4 vs. NOP
Off. Rebounds	22; 4/7 at PHX	5 (2x) MR: 11/23 at SAC
Def. Rebounds	48; 12/4 vs. NOP	25; (2x) MR: 12/29 at MEN
Tot. Rebounds	61; 2/6 at IND	36; (2x) MR: 1/18 at GSW
Assists	33; 3/16 at TOR	9; 12/29 at MEM
Steals	15 (2x) MR: 3/26 at HOU	1; 4/7 at PHX
Turnovers	24; 4/2 vs. CHA	9 (4x); MR: 2/1 vs. CHI
Blocks	11 (3x) MR: 2/6 at IND	0; 2/26 vs. NOP

2016-17 OPPONENT HIGHS AND LOWS

	HIGH	LOW
Points	19 19 19	
1st Quarter	40 (2x) MR: 11/18 vs. BKN	12 points; 12/31 vs. LAC
2nd Quarter	42; (2x) MR: 3/26 at HOU	13 points; 10/28 vs. PHX
3rd Quarter	39 points; 2/1 vs. CHI	15 points; 12/5 at ATL
4th Quarter	39 points; 1/15 at SAC	13 points; 11/16 vs. HOU
1st Half	79 points; 3/26 at HOU	39; (2x) MR: 4/4 vs. MIL
2nd Half	73 points; 2/1 at CHI	39 points; 11/5 vs. MIN
Overtime	12 points; 11/20 vs. IND	4 points; 3/29 at ORL
FG Made	50 FG; 3/26 at HOU	29 FG; 4/4 vs. MIL
FG Attempted	101 FGA (2x) MR: 2/24 vs. LAL	71 FGA; 3/14 at BKN
FG Percentage	.633; 3/26 at HOU	.358; 4/4 vs. MIL
3P Made	20; 3/26 at HOU	1; 11/26 vs. DET
3P Attempted	42; 12/9 vs. HOU	12; 12/25 vs. MIN
3P Percentage	.591; 12/29 at MEM	.053; 11/26 vs. DET
FT Made	40; 1/4 at CHA	5; 12/11 vs. BOS
FT Attempted	49; 1/4 at CHA	8; 12/11 vs. BOS
FT Percentage	.941; 11/23 at SAC	.429; 2/24 vs. LAL
Off. Rebounds	17; 11/5 vs. MIN	2; 3/26 at HOU
Def. Rebounds	43; (2x) MR: 1/29 at CLE	19; 3/22 vs. PHI
Tot. Rebounds	53; 1/7 vs. DEN	25; 3/22 vs. PHI
Assists	35; 1/18 at GSW	11; 11/26 vs. DET
Steals	18; 4/2 vs. CHA	4 (6x) MR: 12/31 vs. LAC
Turnovers	22; (3x) MR: 1/15 at SAC	5; 11/28 at NYK
Blocks	14; 11/23 at GSW	1 (4x) MR: 2/26 vs. NOP



2016-17 INDIVIDUAL HIGHS

2016-17 THUNDER INDIVIDUAL HIGHS/LOWS

	HIGHS	PLAYER	OPPONENT	DATE
linutes	45 (2x)	MR: Victor Oladipo	vs. WAS	11/30
G Made	21 (2x)	MR: Russell Westbrook	at ORL	3/29
G Attempted	44	Russell Westbrook	vs. PHX	10/28
BP Made	8 (2x)	MR: Russell Westbrook	at MEM	4/5
P Attempted	16	Russell Westbrook	at POR	3/2
T Made	17 (2x)	MR: Russell Westbrook	at PHX	3/3
T Attempted	20	Russell Westbrook	vs. PHX	10/28
Off. Rebounds	11	Steven Adams	vs. MEM	2/3
Def. Rebounds	16 (3x)	MR: Russell Westbrook	vs. LAL	2/24
Fot. Rebounds	18 (2x)	MR: Russell Westbrook	vs. LAL	2/24
Assists	22	Russell Westbrook	vs. PHX	12/17
Steals	5 (3x)	MR: Russell Westbrook	at MEM	4/5
Blocks	5	Jerami Grant	at IND	2/6
Points	58	Russell Westbrook	vs. POR	3/7
Points in Quarter	23	Russell Westbrook	vs. PHX	10/28
Points in a Half	33	Russell Westbrook	vs PHX	10/28

2016-17 OPPONENT INDIVIDUAL HIGHS AND LOWS

	HIGHS	PLAYER	OPPONENT	DATE
FG Made	15 (2x)	MR: Anthony Davis	vs. NOP	2/26
FG Attempted	28	Anthony Davis	vs. NOP	2/26
3P Made	7 (4x)	MR: Lou Williams	at HOU	3/26
3P Attempted	15	Klay Thompson	vs. GSW	3/20
FT Made	15	DeMarcus Cousins	vs. NOP	2/26
FT Attempted	17	DeMarcus Cousins	at SAC	1/15
Off. Rebounds	6 (3x)	MR: Tristan Thompson	at CLE	1/29
Def. Rebounds	15	Karl-Anthony Towns	at MIN	1/13
Tot. Rebounds	17	Karl-Anthony Towns	at MIN	1/13
Assists	15	John Wall	vs. WAS	11/30
Steals	6	Jeff Teague	vs. IND	11/20
Blocks	5 (2x)	MR: Marc Gasol	at MEM	12/29
Points	40	Kevin Durant	at GSW	1/18
Points in Quarter	24	Anthony Davis	vs. NOP	2/26
Points in a Half	29	Kevin Durant	at GSW	11/3

2016-17 INDIVIDUAL AND TEAM HIGHS



											/
PLAYER	MINUTES	FIELD GOALS	FREE THROWS	OFFENSIVE	EBOUNDS DEFENSIVE	TOTAL	ASSISTS	STEALS	TURNOVERS	BLOCKED SHOTS	POINTS
ALEX ABRINES	35C FEB. 26 vs N.O.	7C FEB. 24 vs LA-L	4C(3) JAN. 15 at Sac.	3C APR. 12 vs Den.	3C(7) APR. 12 vs Den.	6C APR. 12 vs Den.	3C(3) MAR. 14 at Brk.	3C MAR. 26 at Hou.	2C(6) JAN. 15 at Sac.	1C(8) APR. 11 at Minn.	19C FEB. 24 vs LA-L
STEVEN ADAMS	44C FEB. 3 vs Mem.	11C JAN. 9 at Chi.	8C(2) DEC. 9 vs Hou.	10C FEB. 3 vs Mem.	9 (3) MAR. 18 vs Sac.	14 DEC. 29 at Mem.	4T FEB. 24 vs LA-L	4 DEC. 13 at Port.	6C OCT. 28 vs Phoe.	4 (3) JAN. 25 at N.O.	24C DEC. 9 vs Hou.
SEMAJ CHRISTON	30C APR. 11 at Minn.	5C JAN. 2 at Milw.	2C(7) APR. 4 vs Milw.	2C(2) MAR. 26 at Hou.	6C APR. 4 vs Milw.	7C APR. 4 vs Milw.	6C(2) APR. 11 at Minn.	2C(6) APR. 2 vs Cha.	4C MAR. 26 at Hou.	1C(7) APR. 4 vs Milw.	11C JAN. 2 at Milw.
NICK COLLISON	16 DEC. 14 at Utah	3 (3) APR. 12 vs Den.	2 FEB. 3 vs Mem.	2 (3) APR. 12 vs Den.	3 (4) APR. 11 at Minn.	5 MAR. 22 vs Phil.	3 NOV. 2 at LA-C	1 (2) MAR. 27 at Dall.	1 (4) FEB. 3 vs Mem.	1 (2) MAR. 22 vs Phil.	7 (2) MAR. 22 vs Phil.
TAJ GIBSON ChiOKC.	40 DEC. 2 vs Clev.	10 DEC. 2 vs Clev.	6 JAN. 27 vs Miami	5 (8) MAR. 7 vs Port.	11 JAN. 14 vs N.O.	15 JAN. 14 vs N.O.	5 DEC. 2 vs Clev.	2 (8) MAR. 29 at Orl.	6T NOV. 20 at LA-L	4 JAN. 27 vs Miami	23 DEC. 2 vs Clev
TAJ GIBSON OKC.	33 MAR. 2 at Port.	8 MAR. 14 at Brk.	5 APR. 12 vs Den.	5 MAR. 7 vs Port.	5 MAR. 11 vs Utah	8 MAR. 7 vs Port.	2 (2) MAR. 2 at Port.	2 (3) MAR. 29 at Orl.	4 MAR. 3 at Phoe.	2 (4) APR. 12 vs Den.	17 MAR. 14 at Brk.
JERAMI GRANT PhiOKC.	34 JAN. 16 at LA-C	5 (4) APR. 12 vs Den.	5 (3) FEB. 15 vs N.Y.	3 FEB. 6 at Ind.	7 (2) APR. 11 at Minn.	8 (2) APR. 11 at Minn.	4 FEB. 13 at Wash.	3 NOV. 18 vs Brk.	2 (8) MAR. 16 at Tor.	5 FEB. 6 at Ind.	15 (2) FEB. 1 vs Chi.
JERAMI GRANT OKC.	34 JAN. 16 at LA-C	5 (4) APR. 12 vs Den.	5 (3) FEB. 15 vs N.Y.	3 FEB. 6 at Ind.	7 (2) APR. 11 at Minn.	8 (2) APR. 11 at Minn.	4 FEB. 13 at Wash.	3 NOV. 18 vs Brk.	2 (7) MAR. 16 at Tor.	5 FEB. 6 at Ind.	15 (2) FEB. 1 vs Chi.
JOSH HUESTIS	24C APR. 12 vs Den.	3C(2) APR. 12 vs Den.	0T APR. 12 vs Den.	2C(2) APR. 12 vs Den.	3 APR. 12 vs Den.	5 APR. 12 vs Den.	2C APR. 12 vs Den.	0 APR. 12 vs Den.	0	3C	7C(2)
ERSAN ILYASOVA	26 OCT. 30 vs LA-L	4 OCT. 26 at Phil.	0 OCT. 30 vs LA-L	1 (2) OCT. 30 vs LA-L	5 (2) OCT. 30 vs LA-L	6 OCT. 26 at Phil.	1 OCT. 30 vs LA-L	1 (3) OCT. 30 vs LA-L	2 (2) OCT. 30 vs LA-L	1 OCT. 26 at Phil.	10
ENES KANTER	34 DEC. 21 at N.O.	12 NOV. 28 at N.Y.	11T DEC. 31 vs LA-C	7 JAN. 15 at Sac.	10 MAR. 29 at Orl.	13 (2) JAN. 5 at Hou.	4 DEC. 25 vs Minn.	3T APR. 4 vs Milw.	4 (7) MAR. 16 at Tor.	3 (2) NOV. 28 at N.Y.	29 JAN. 18 at Sac.
JOFFREY LAUVERGNE	30 JAN. 16 at LA-C	6 (5) FEB. 13 at Wash.	4T(4) FEB. 13 at Wash.	4 (3) FEB. 5 vs Port.	7 (3) FEB. 3 vs Mem.	11 DEC. 4 vs N.O.	4T FEB. 13 at Wash.	2T(4) FEB. 15 vs N.Y.	3 (3) FEB. 3 vs Mem.	1 (6) FEB. 1 vs Chi.	17 FEB. 13 at Wash
DOUG MCDERMOTT ChiOKC.	40C APR. 7 at Phoe.	9 (2) JAN. 15 at Mem.	10C JAN. 15 at Mem.	2 (3) FEB. 24 vs LA-L	8C JAN. 7 vs Tor.	10C JAN. 7 vs Tor.	3 (4) DEC. 31 vs Milw.	1T(13) MAR. 31 vs S.A.	3T(2) JAN. 20 at Atl.	1T(5) APR. 4 vs Milw.	31C JAN. 1 at Mem
DOUG MCDERMOTT OKC.	40C APR. 7 at Phoe.	8 MAR. 18 vs Sac.	2 (4) MAR. 14 at Brk.	2 FEB. 24 vs LA-L	6 APR. 5 at Mem.	7 APR. 5 at Mem.	2 (2) APR. 4 vs Milw.	1T(2) MAR. 31 vs S.A.	2 FEB. 24 vs LA-L	1T APR. 4 vs Milw.	21 MAR. 1 vs Sac
ANTHONY MORROW	31 NOV. 30 vs Wash.	8 NOV. 26 vs Det.	4 JAN. 31 at S.A.	2 NOV. 14 at Det.	2 (4) FEB. 9 vs Clev.	3 DEC. 4 vs N.O.	4 NOV. 30 vs Wash.	2 (5) FEB. 5 vs Port.	1 (6) FEB. 3 vs Mem.	1 (2) NOV. 25 at Den.	21 NOV. 2 vs Det
VICTOR OLADIPO	45 NOV. 30 vs Wash.	12 NOV. 16 vs Hou.	8 JAN. 15 at Sac.	3 (2) APR. 11 at Minn.	12 FEB. 5 vs Port.	12 FEB. 5 vs Port.	7 NOV. 25 at Den.	4 (3) MAR. 14 at Brk.	8 APR. 11 at Minn.	2 (3) FEB. 5 vs Port.	29 NOV. 1 vs Hou
CAMERON PAYNE	25 JAN. 18 at G.S.	6 FEB. 9 vs Clev.	2 (2) JAN. 31 at S.A.	1T(2) FEB. 6 at Ind.	4 (3) JAN. 29 at Clev.	4 (3) JAN. 29 at Clev.	5 FEB. 1 vs Chi.	2 (3) FEB. 13 at Wash.	3 FEB. 13 at Wash.	1T(4) FEB. 5 vs Port.	15 FEB. 9 vs Clev
ANDRE ROBERSON	41C FEB. 9 vs Clev.	8C FEB. 24 vs LA-L	5C JAN. 7 vs Den.	5 (4) MAR. 31 vs S.A.	11C OCT. 28 vs Phoe.	11 (6) MAR. 31 vs S.A.	4 (2) APR. 4 vs Milw.	5C(2) JAN. 13 at Minn.	3 (2) DEC. 23 at Bos.	4T NOV. 13 vs Orl.	19C FEB. 2 vs LA-
DOMANTAS SABONIS	35C JAN. 31 at S.A.	8C DEC. 23 at Bos.	6C APR. 11 at Minn.	3C(3) FEB. 15 vs N.Y.	10C NOV. 7 vs Miami	10C(2) JAN. 31 at S.A.	5C NOV. 5 vs Minn.	2C(6) APR. 12 vs Den.	6C JAN. 31 at S.A.	2C(8) MAR. 14 at Brk.	20C DEC. 2 at Bos
KYLE SINGLER	34 APR. 9 at Den.	4 (2) APR. 11 at Minn.	2 (6) APR. 12 vs Den.	2 (2) APR. 9 at Den.	6 APR. 12 vs Den.	6 APR. 12 vs Den.	3 APR. 9 at Den.	3 APR. 9 at Den.	2 (2) DEC. 17 vs Phoe.	1 (5) APR. 12 vs Den.	11 APR. 1 at Minn
RUSSELL WESTBROOK	45 OCT. 28 vs Phoe.	21T(2) MAR. 29 at Orl.	17 (2) MAR. 3 at Phoe.	6 APR. 7 at Phoe.	17C DEC. 27 at Miami	18 (2) FEB. 24 vs LA-L	22C DEC. 17 vs Phoe.	4 (5) APR. 5 at Mem.	11T FEB. 11 vs G.S.	2 (6) MAR. 22 vs Phil.	58C MAR. vs Port
THUNDER High Games	265 (5) MAR. 29 at Orl.	50 FEB. 9 vs Clev.	33 JAN. 15 at Sac.	22 APR. 7 at Phoe.	48 DEC. 4 vs N.O.	61 FEB. 6 at Ind.	33 MAR. 16 at Tor.	15 (2) MAR. 26 at Hou.	24 APR. 2 vs Cha.	11 (3) FEB. 6 at Ind.	132 NOV. 2 at Den
THUNDER Low Games	240 (77) APR. 12 vs Den.	25 DEC. 29 at Mem.	8 (2) JAN. 9 at Chi.	5 (2) NOV. 23 at Sac.	23 JAN. 18 at G.S.	36 (2) JAN. 18 at G.S.	9 DEC. 29 at Mem.	1 APR. 7 at Phoe.	9 (4) FEB. 1 vs Chi.	0 FEB. 26 vs N.O.	80 DEC. 2 at Mem
OPPONENTS High Games	265 (5) MAR. 29 at Orl.	50 MAR. 26 at Hou.	40 JAN. 4 at Cha.	17 NOV. 5 vs Minn.	43 (2) JAN. 29 at Clev.	53 (2) MAR. 29 at Orl.	35 JAN. 18 at G.S.	18 APR. 2 vs Cha.	23 FEB. 13 at Wash.	14 NOV. 3 at G.S.	137 MAR. 2 at Hou
OPPONENTS Low Games	240 (77) APR. 12 vs Den.	29 APR. 4 vs Milw.	5 DEC. 11 vs Bos.	2 MAR. 26 at Hou.	19 MAR. 22 vs Phil.	25 MAR. 22 vs Phil.	11 NOV. 26 vs Det.	4 (8) FEB. 13 at Wash.	5 NOV. 28 at N.Y.	1 (4) FEB. 26 vs N.O.	79 APR. 4 vs Milw
		1	100	1 C C	100	1000	1.1.1.1.1.1.1.1.1.1.1.1.1.1.1.1.1.1.1.1.		10 March 10	1000	

"C" indicates a new career-high, "T" a tied career-high. Numbers in parentheses indicate the number of games in which a player or team has reached a given total (if more than one).



2016-17 LEADERS/BACK-TO-BACK

2016-17 THUNDER GAME LEADERS

			Do	uble Figu	res		Double-	Doubles	Ga	me Lea	ders	
		10+ Pts	20+ Pts	30+ Pts	10+ Reb	10+ Ast	Pt/Reb	Pt/Ast	Pts	Reb	Ast	
Abrines		16	1	1000	6	100	1		1	1		
Adams		48	7	21	25		16		1	14		
Christon	100	4	100	100	1		100	100	1	<u> </u>	2	
Cole		1	1.1			(N		200	1		100	
Collison		1	100	100	<u></u>		100		100		1000	
Gibson		11	1	1					1	1		
Grant		8					100		1		1	
Huestis		N. 16	1	1000	1.00			Color II				
Kanter		60	13		18		18		7	13	A	
Lauvergne		8	1.1.1	1	1	1.0617	1000		6.00	2	1	
McDermott	1	5	1	- X.		1	- 19 A.			1.00		4
Morrow	0	8	1	167	5		0.000		1	0.00		
Oladipo		56	18	100	2	1.1.1	2	100	3	3	2	
Payne		2	1.1	1	1		C 7		100			
Roberson		16	1.1.1.1	1.00	6		2		1	4		

**Westbrook owns four 50-plus point game and 18 40-plus point games **Westbrook owns four 50-plus point game and 18 40-plus point games

THUNDER BACK-TO-BACK SETS

111011	DER BROR TO BROR DER	9			<u> </u>	
1.	11/2 at L.A. Clippers	W, 85-83	11/3 at Golden State	L, 96-122	1-1	
2.	11/13 vs. Orlando	L, 117-119	11/14 at Detroit	L, 88-104	0-2	
3.	11/22 at L.A. Lakers	L, 109-111	11/23 at Sacramento	L, 101-116	0-2	
4.	11/25 at Denver	W, 132-129(OT)	11/26 vs Detroit)	W, 106-88	2-0	
5.	12/4 vs. New Orleans	W, 101-92	12/5 at Atlanta	W, 102-99	2-0	
6.	12/13 at Portland	L, 95-114	12/14 at Utah	L, 89-109	0-2	
7.	1/4 at Charlotte	L, 112-123	1/5 at Houston	L, 116-118	0-2	
8.	1/15 at Sacramento	W, 122-118	1/16 at L.A. Clippers	L, 98-120	1-1	
9.	1/25 at New Orleans	W, 114-105	1/26 vs. Dallas	W, 109-98	2-0	
10.	1/31 at San Antonio	L, 94-108	2/1 vs. Chicago	L, 100-128	0-2	
11.	2/5 vs. Portland	W, 105-99	2/6 at Indiana	L, 90-93	1-1	
12.	3/2 at Portland	L, 109-114	3/3 at Phoenix	L, 111-118	0-2	
13.	3/26 at Houston	L, 125-137	3/27 at Dallas	W, 92-91	1-1	
14.	4/4 vs. Milwaukee	W, 110-79	4/5 at Memphis	W, 103-100	2-0	
15.	4/11 at Minnesota	W, 100-98	4/12 vs. Denver	L, 105-111	1-1	

(15 back-to-backs: 13-17 record total; 8-7 on the first night and 5-10 on the second night)

2016-17 INJURIES/STARTING LINEUPS

Cameron Payne	10/26-12/31	1. March 1.	34	right foot fra	acture	1.00		
Semaj Christon	11/20	20.0	1	concussion				
Victor Oladipo	12/13-12/29		9	right wrist s				
Steven Adams	1/16-1/18		2	concussion				
Enes Kanter	1/29-2/15		10	fractured rig				
Alex Abrines	1/31-2/3		3	back spasm		1.0		
Victor Oladipo	2/24-3/5		6	back spasm				
Taj Gibson	3/31		1	illness				
Alex Abrines	4/5-4/9		3	left knee sp	rain			
Andre Roberson	4/7		1	left knee so				
Doug McDermott	4/9-4/13		3	left knee so				
boug mobormon								
THUNDER STAR	TING LINEUPS							
FORWARD	FORWARD	CENTER	GUARD	GUARD	GS	w	LO	
Sabonis	Roberson	Adams	Oladipo	Westbrook	48	27	21	
Sabonis	Roberson	Adams	Grant	Westbrook	2	0	2	
Sabonis	Roberson	Adams	Morrow	Westbrook	7	5	2	
Sabonis	Roberson	Grant	Oladipo	Westbrook	2	0	2	
Sabonis	Roberson	Adams	Abrines	Westbrook	6	3	3	
Gibson	Roberson	Adams	Oladipo	Westbrook	14	11	3	
Gibson	McDermott	Adams	Oladipo	Westbrook	1	0	1	
Sabonis	Singler	Adams	Oladipo	Christon	1	1	0	
Singler	Gibson	Adams	Oladipo	Westbrook	1	0	1	
Total: 9 Different	t Starting Lineups			C	1.1	100		
STARTER	GS		w	- / L	- 23		100	1.0
Abrines	6		3	3				
Adams	80	X	47	33		- ×		
Christon	1		1	0				
Collison	A 199		1 N N	U				
Gibson	16		11	5				
Grant	4		0	4				
Huestis			•					
Kanter								
Lauvergne			N. 200					
McDermott	1		0	1				
Morrow	7	N	5	2				
Oladipo	67	- C	39	28				
Payne	01			20				
Roberson	79	100	46	33				
	66		36	30				
	00							
Sabonis Singler	2		1	1				

STE



2016-17 TRANSACTIONS

1		
	June 23	Acquired rights to Daniel Hamilton for cash considerations
	June 23	Acquired Victor Oladipo, Ersan Ilyasova, rights to Domantas Sabonis for Serge Ibaka
	June 24	Exercised contract option of Ersan Ilyasova through 2016-17
	June 30	Team tendered qualifying offer for Dion Waiters, making him a restricted free agent
	July 18	Team rescinded qualifying offer for Dion Waiters, making him unrestricted free agent
	July 23	Signed Alex Abrines to a 3-year, \$18M contract
	August 8	Re-signed Russell Westbrook to a 3-year, \$85.7M contract extension 2017-18 (third year is a player option)
	August 12 August 13	Signed first round pick Domantas Sabonis Signed Ronnie Price to a 2-year contract
	August 19	Signed Komine Frice to a 2-year contract
	August 30	Acquired Joffery Lauvergne for two 2017 second round picks
	September 7	Submitted tender offer to Dakari Johnson
	September 7	Submitted tender offer to Tomislav Zubcic
	September 17	Waived Tomislav Zubcic
	September 18	Tomislav Zubcic rights renounced
	September 22	Signed free agent Alex Caruso
	September 22	Signed free agent Chris Wright
	September 22	Signed free agent Kaleb Tarczewski
	October 17	Waived Alex Caruso
	October 17 October 19	Signed free agent Reggie Williams
	October 24	Waived Reggie Williams Waived Chris Wright
	October 24	Waived Chills Wilght Waived Kaleb Tarczewski
	October 24	Waived Mitch McGary
	October 24	Waived Reggie Williams
	October 24	Waived Ronnie Price
	October 29	Team exercised contract option for Cameron Payne through 2017-18
	October 29	Team exercised contract option for Josh Huestis through 2017-18
	October 31	Re-signed Steven Adams to multi-yearcontract extension
	October 31	Re-signed Victor Oladipo to multi year contract extension
	November 1	Acquired Jerami Grant for Ersan Ilyasova, 2020 first round pick
	November 5	Assigned Josh Huestis to Oklahoma City Blue
	November 5 November 8	Recalled Josh Huestis from Oklahoma City Blue Assigned Josh Huestis to Oklahoma City Blue
	November 8	Recalled Josh Huestis from Oklahoma City Blue
	November 11	Assigned Josh Huestis to Oklahoma City Blue
	November 12	Recalled Josh Huestis from Oklahoma City Blue
	November 15	Assigned Josh Huestis to Oklahoma City Blue
	November 16	Recalled Josh Huestis from Oklahoma City Blue
	November 29	Assigned Josh Huestis to Oklahoma City Blue
	December 3	Recalled Josh Huestis from Oklahoma City Blue
	December 4	Assigned Josh Huestis to Oklahoma City Blue
	December 18 December 20	Recalled Josh Huestis from Oklahoma City Blue
	December 21	Assigned Josh Huestis to Oklahoma City Blue Recalled Josh Huestis from Oklahoma City Blue
	December 27	Assigned Josh Huestis to Oklahoma City Blue
	January 1	Assigned Cameron Payne to Oklahoma City Blue
	January 7	Recalled Cameron Payne from Oklahoma City Blue
	January 12	Assigned Semaj Christon to Oklahoma City Blue
	January 21	Recalled Josh Huestis and Semaj Christion from Oklahoma City Blue
	January 26	Assigned Josh Huestis and Semaj Christion to Oklahoma City Blue
	January 27	Recalled Josh Huestis and Semaj Christion from Oklahoma City Blue
	February 2	Assigned Josh Huestis to Oklahoma City Blue
	February 5 February 23	Recalled Josh Huestis from Oklahoma City Blue Acquired Taj Gibson, Doug McDermott, 2018 second round pick for Cameron Payne, Joffrey Lauvergne
	rebruary 25	and Anthony Morrow
	February 25	Assigned Josh Huestis to Oklahoma City Blue
	February 26	Recalled Josh Huestis from Oklahoma City Blue
	February 27	Assigned Josh Huestis to Oklahoma City Blue
	March 1	Signed unrestricted free agent Norris Cole
	March 8	Recalled Josh Huestis from Oklahoma City Blue
	March 18	Assigned Josh Huestis to Oklahoma City Blue
	March 19	Recalled Josh Huestis from Oklahoma City Blue
	March 23	Assigned Josh Huestis to Oklahoma City Blue
	April 11 April 13	Recalled Josh Huestis from Oklahoma City Blue Assigned Josh Huestis to Oklahoma City Blue
	April 14	Recalled Josh Huestis to Oklahoma City Blue
	April 15	Assigned Josh Huestis to Oklahoma City Blue
	April 20	Recalled Josh Huestis from Oklahoma City Blue





ATLANTIC DIVISION Boston	W 53	L 29	PCT	GB	HOME 30-11	ROAD 23-18	LAST-10 7-3	STREAK Won 3
Toronto New York Philadelphia Brooklyn	53 51 31 28 20	29 31 51 54 62	.640 .622 .378 .341 .244	2 22 25 33	28-13 19-22 17-24 13-28	23-16 23-18 12-29 11-30 7-34	7-3 8-2 4-6 1-9 5-5	Won Won Lost Lost
CENTRAL DIVISION Cleveland Milwaukee ndiana	W 51 42 42 41	L 31 40 40 41	PCT .622 .512 .512 .500	GB 9 9	HOME 31-10 23-18 29-12 25-16	ROAD 20-21 19-22 13-28 16-25	LAST-10 4-6 5-5 6-4 7-3	STREA Lost Lost Won Won
Chicago Detroit SOUTHEAST DIVISION Washington Atlanta	41 37 W 49 43	41 45 L 33 39	.500 .451 PCT .598 .524	10 14 GB - 6	25-16 24-17 HOME 30-11 23-18	10-25 13-28 ROAD 19-22 20-21	7-3 3-7 LAST-10 5-5 6-4	STREA Lost Lost Lost
Miami Charlotte Orlando	41 36 29	41 46 53	.500 .439 .354	8 13 20	23-18 22-19 16-25	18-23 14-27 13-28	6-4 4-6 3-7	Won Lost Won
NBA WESTERN CON			DAT	05	HOME	DOAD	1407 40	OTDE :
SOUTHWEST DIVISION San Antonio Houston Memphis New Orleans Dallas	W 61 55 43 34 33	L 21 27 39 48 49	PCT .744 .671 .524 .415 .402	GB 6 18 27 28	HOME 31-10 30-11 24-17 21-20 21-20	ROAD 30-11 25-16 19-22 13-28 12-29	LAST-10 5-5 5-5 3-7 4-6 2-8	STREA Lost Won Lost Won Won
NORTHWEST DIVISION Utah Oklahoma City Portland Denver Minnesota	W 51 47 41 40 31	L 31 35 41 42 51	PCT .622 .573 .500 .488 .378	GB 4 10 11 20	HOME 29-12 28-13 25-16 22-19 20-21	ROAD 22-19 19-22 16-25 18-23 11-30	LAST-10 7-3 6-4 7-3 5-5 3-7	STREA Won Lost Lost Won Lost
PACIFIC DIVISION Golden State L.A. Clippers Sacramento L.A. Lakers Phoenix	W 67 51 32 26 24	L 15 31 50 56 58	PCT .817 .622 .390 .317 .293	GB 16 35 41 43	HOME 36-5 29-12 17-24 17-24 15-26	ROAD 31-10 22-19 15-26 9-32 9-32	LAST-10 9-1 8-2 5-5 5-5 2-8	STREA Won Won Lost Lost
HEAD-TO-HEAD WIN	GRID			24	12			
ATL BOS EKN CHA CH CLE DV ATLANTIC DIVISION - 4 2 1 2 1 2 1 2 1 2 1 2 1 1 2 1 1 2 1 1 2 NY 1 3 2 3 0 1 PH 0 1 0 1 0 1 0 1 0 1 0 1 0 1 0 1 0 1 0 1 0 1 0 0 0 1 0 0 0 1 0 0 0 0 0 0 0 0 0 0 0 0 0 0 0 0 0 0 0 0 0 0 0 0 0 0 0 0 0 0 0 0 0 0 0 0 <t< th=""><th>0 3 2 3 0 2 1 1</th><th>GS HOU IND LAC 1 1 3 1 0 1 2 1 0 0 3 0 0 0 1 1 0 0 1 1 0 0 1 1</th><th>LAL MEM MIA MI 2 2 4 2 2 1 3 3 1 1 2 1 1 0 2 2 1 1 0 0 1 1 0 0</th><th>2 1 3 0 1 2 4 1 2 0 - 0</th><th>ORL PHI PHO PO 3 3 1 1 2 3 0 2 3 2 0 1 1 - 1 1 1 1 2 0</th><th>$\begin{array}{cccccccccccccccccccccccccccccccccccc$</th><th>IAS W L PCT 2 53 29 .646 2 51 31 .622 0 31 51 .378 2 28 54 .341 0 20 62 .244</th><th>GB LAST-10 STR - 7-3 W 2 8-2 W 22 4-6 W 25 1-9 L 33 5-5 L</th></t<>	0 3 2 3 0 2 1 1	GS HOU IND LAC 1 1 3 1 0 1 2 1 0 0 3 0 0 0 1 1 0 0 1 1 0 0 1 1	LAL MEM MIA MI 2 2 4 2 2 1 3 3 1 1 2 1 1 0 2 2 1 1 0 0 1 1 0 0	2 1 3 0 1 2 4 1 2 0 - 0	ORL PHI PHO PO 3 3 1 1 2 3 0 2 3 2 0 1 1 - 1 1 1 1 2 0	$\begin{array}{cccccccccccccccccccccccccccccccccccc$	IAS W L PCT 2 53 29 .646 2 51 31 .622 0 31 51 .378 2 28 54 .341 0 20 62 .244	GB LAST-10 STR - 7-3 W 2 8-2 W 22 4-6 W 25 1-9 L 33 5-5 L
CENTRAL DIVISION CLE 1 3 4 0 - 1 ML 1 1 4 2 3 1 C ND 2 0 3 2 2 1 1 CH1 1 2 3 2 - 4 C DET 2 1 1 3 2 2 2		$\begin{array}{cccccccccccccccccccccccccccccccccccc$	$\begin{array}{cccccccccccccccccccccccccccccccccccc$	1 1 2 1	3 3 2 1 2 2 2 2 2 4 3 1 1 3 3 1 1 1 2 1 2		2 51 31 .622 1 42 40 .512 1 42 40 .512 1 41 41 .500 1 37 45 .451	- 4-6 L 9 5-5 L 9 6-4 W 10 7-3 W 14 3-7 L
SOUTHEAST DIVISION NNS 3 2 4 3 3 1 0 ATL - 2 2 1 3 3 2 MA 2 0 3 2 1 3 1 CH 3 0 3 - 1 0 3 1 CH 3 0 3 - 1 0 2 1 3 1 CRL 2 0 2 0 1 0 1	2 1 1 2 2 1	$\begin{array}{cccccccccccccccccccccccccccccccccccc$	2 1 0 3 0 1 2 3 1 1 - 3 2 1 2 1 1 1 3 1	0 1 3 1	2 1 2 2 2 4 1 1 1 2 1 0 4 1 1 1 - 3 1 1	1 1 2 0 2 0 1 1 1 0 2 1	49 33 598 1 43 39 5524 4 41 41 500 1 36 46 439 2 29 53 354	- 55 L 6 64 L 8 64 W 13 46 L 20 37 W
SOUTHWEST DIVISION SA 1 2 2 1 2 3 HOU 0 1 2 2 1 4 MEM 1 0 1 1 1 1 2 NO 1 1 1 2 0 1 2	4 1	$\begin{array}{cccccccccccccccccccccccccccccccccccc$	$\begin{array}{cccccccccccccccccccccccccccccccccccc$	$\begin{array}{cccccccccccccccccccccccccccccccccccc$	$\begin{array}{cccccccccccccccccccccccccccccccccccc$	2 2 1 3	2 61 21 .744 2 55 27 .671 1 43 39 .524 0 34 48 .415 2 33 49 .410	- 5-5 Li 6 5-5 Wi 18 3-7 Li 27 4-6 Wi

 NORTHWEST DVISION
 U/A
 2
 1
 2
 1
 2
 3
 2
 1
 2
 3
 2
 1
 2
 3
 2
 1
 2
 3
 2
 1
 2
 3
 2
 1
 2
 3
 2
 1
 2
 3
 2
 1
 2
 3
 2
 1
 2
 3
 2
 1
 2
 3
 2
 1
 2
 3
 2
 1
 2
 3
 2
 1
 2
 3
 2
 1
 2
 3
 2
 1
 2
 3
 2
 1
 2
 3
 2
 1
 2
 3
 2
 1
 2
 3
 2
 1
 2
 3
 2
 1
 2
 3
 1
 1
 1
 1
 1
 2
 3
 2
 1
 2
 2
 3
 2
 1
 3
 4
 2
 1
 3
 1
 4
 1

 PACIFIC DIVISION
 GS
 1
 2
 2
 3
 2
 1
 2
 3
 4
 3
 2
 4
 3
 2
 4
 3
 2
 4
 3
 2
 4
 3
 2
 4
 3
 2
 4
 3
 2
 2
 4
 3
 1
 2
 1
 3
 2
 1
 2
 3
 4
 2
 4
 2
 2
 4
 3
 1
 2
 1
 67
 16
 817
 91
 Wm 1

 SAC
 1
 1
 2
 2
 2
 1
 2
 1
 2
 1
 1
 1
 53
 1
 2
 1
 2
 2
 1
 1
 2
 2
 1
 1
 2
 2
 1
 1
 2
 2
 1
 1
 2
 2
 1
 1
 2
 1
 1
 2
 1
 1
 2
 2
 1

2016-17 NBA REVIEW



2016-17 LEAGUE LEADERS

OFFENSIVE/DEFENSIVE STATS



TEAM G G.S. 82 Hou. 82 Den. 82 Wash. 82 UA-C 82 Post. 82 Phot. 82 Phot. 82 Phot. 82 OKC. 82 Brk. 82 Brk. 82 Minn. 82 S.A. 82 Ind. 82	STATISTICS -FIELD GOALS MADE ATT. PCT. 3532 7140 485 3377 7152 462 3377 7152 469 3375 6963 470 3388 7137 475 3242 6820 475 3168 6977 454 3243 7059 459 3270 7260 450 3271 69452 3102 6987 444 4233 7059 459 3210 6987 444 3233 7169 452 3102 6987 444 3233 645 450 321 6918 464 403 56 922 467 3222 6864 469 3221 6931 465	3-PT FGS MADE ATT, PCT, 982 2562 387 181 3265 387 187 3265 387 186 3265 387 187 3265 387 186 3265 387 186 3265 387 186 2277 384 985 2741 359 852 2272 375 151 615 1854 332 725 1996 383 692 2116 327 801 1723 349 709 1885 376 709 1885 376	-FREE THRC MADE ATT. 1457 1850 1667 2177 1537 1986 1433 1913 1456 2128 1556 2128 1556 2128 1513 1990 1676 2159 1615 2028 1675 2013 1592 2020 1586 1986 1440 1806 1467 1811	PCT. OFF. DEF. 7788 770 2873 7766 892 2746 7774 966 2837 7748 766 2821 7744 766 2821 7784 766 2821 786 738 2790 807 734 2698 780 830 2750 776 871 2676 745 1002 2821 786 871 2676 745 738 2721 788 721 2879 799 938 2540	DS	$\begin{array}{rrrrrrrrrrrrrrrrrrrrrrrrrrrrrrrrrrrr$	NEOUS STL TO BLK 785 1211 555 670 1240 352 568 1226 323 503 1121 327 633 1162 336 617 1086 340 617 1086 4399 677 1041 409 648 1230 408 593 1356 387 648 153 0408 593 1356 387 655 1101 484 699 1130 409	-SCORIN PTS A 9503 1 9458 1 9161 1 9048 1 8953 1 8953 1 8953 1 8857 1 8851 1 8851 1 8857 1 8741 1 8673 1 8657 1 8657 1 8637 1
Ind. 82 Cha. 82 LA-L 82 N.Y. 82 Milw. 82 Milw. 82 Milw. 82 Chi. 82 Chi. 82 Orl. 82 Orl. 82 Utah 82 Dall. 82	$\begin{array}{cccccccccccccccccccccccccccccccccccc$	824 2247 251 750 2110 346 764 2122 348 768 2196 346 709 1946 376 709 1946 376 709 1946 376 719 1946 374 731 1943 340 731 1943 340 711 1915 330 701 2128 322 767 2169 354 767 2473 355	1591 1953 1397 1853 1364 1731 1368 1825 1413 1839 1428 1768 1484 1768 1484 109 1474 1848 1483 1913 1393 1806 1140 1586 1309 1753 1401 1875 1504 1918 1215 1516	815 721 2853 754 983 2723 760 703 2879 766 723 2589 706 872 2705 728 842 2793 778 999 2797 775 715 2652 771 807 2706 771 908 2338 747 771 2774 784 960 2731	3574 1891 3569 1716 3706 1786 3512 1869 3512 1984 3577 1742 3796 1851 3367 1844 3513 1949 3746 1732 3541 1820 3554 1651 3567 1634 35637 1744 3163 1705	1360 7 1698 7 1668 13 1490 5 1660 7 1680 7 1491 5 1455 4 1667 9 1793 10 1467 4 1584 5 1545 7 1840 15	$\begin{array}{cccccccccccccccccccccccccccccccccccc$	8601 1 8575 1 8556 1 8459 1 8460 1 8459 1 8459 1 8435 1 8430 1 8430 1 8430 1 8309 1 8309 1 8288 1 8228 1 8229 1
OPPONEE TEAM G Ulah 2978 SAA 2022 Mamu 2978 Manu 2978 Manu 2978 Manu 2978 Manu 3978 Manu 3978 Manu 3978 Manu 3178 GAC 3168 Ocha 3237 Ind 3175 Bos. 3168 OKC. 3215 Bos. 3168 OKC. 3245 Pont. 3324 Vork. 3334 Hou. 3375 Den. 3444 Hou. 3375 Den. 3445 Mone. 3300 Althew 3416 Monu 3375 Den. 3445 Mone. 3300	HTS' STATIS FIELD GOALS MADE ATT. PCT. 6723 443 671 6835 443 671 6835 443 671 6835 443 671 6837 443 671 6830 446 639 6904 460 639 6830 466 731 6830 466 733 6830 466 733 6831 448 816 7155 444 893 6939 450 733 6939 450 735 6939 459 724 7299 450 685 6938 459 724 7294 450 861 6988 455 860 6148 467 740 7043 457 854 7043 458 860 7043 458 862 <td< td=""><td>Apple Apple Apple 3-PT FCS </td><td>-FREE THRC MADE ATT. 17/01 769 17/02 7711 2020 7872 18970 7727 18970 7727 18960 7777 18960 7777 18960 7717 18960 7711 18953 7720 1990 7767 1990 7777 1990 77777 1990 7777777 1990 777777 1</td><td>PCT. OFF. DEF. 742 2554 3226 8000 2600 3400 777 2737 3527 7787 2573 3524 8433 2686 3541 656 2861 3517 831 2619 3450 843 2686 3641 867 2722 3598 837 2619 3450 837 2696 3551 837 2696 3561 837 7270 3537 767 2598 3333 837 2691 3562 8383 2769 3652 8383 2769 3563 806 2669 3515 8063 2671 3563 8068 2671 3564 8072 3993 372 8088 2661 3529 8088 2671 3568 <</td><td>28</td><td>$\begin{array}{cccccccccccccccccccccccccccccccccccc$</td><td>HEOUS BLK 995 312 7935 1124 333 8047 11124 330 8047 11124 330 8047 11124 330 8047 11124 320 8163 11125 218 8263 11203 327 8401 12003 329 8411 12003 329 8412 12003 326 8559 1071 420 8854 1124 425 8641 1124 425 8641 1124 425 8641 1124 426 8748 1169 419 8748 1160 377 8705 1160 377 8857 1160 319 8824 1225 400 9865 1235 403 949 1205 431 8344 1205 <td< td=""><td>-SCORI 96.8 98.1 100.0 102.4 102.4 102.5 102.6 104.0 104.3 104.4 105.4 105.4 105.4 105.4 105.4 105.4 105.4 105.4 105.4 105.4 105.4 105.4 105.4 105.4 105.4 105.4 105.4 105.4 105.4 105.4 105.4 105.4 105.4 105.4 105.4 105.4 105.4 105.4 105.4 105.4 105.4 105.4 105.4 105.4 105.4 105.4 105.4 105.4 105.4 105.4 105.4 105.4 105.4 105.4 105.4 105.4 105.4 105.4 105.4 105.4 105.4 105.4 105.4 105.4 105.4 105.4 105.4 105.4 105.4 105.4 105.4 105.4 105.4 105.4 105.4 105.4 105.4 105.4 105.4 105.4 105.4 105.4 105.4 105.4 105.4 105.4 105.4 105.4 105.4 105.4 105.4 105.4 105.4 105.4 105.4 105.4 105.4 105.4 105.4 105.4 105.4 105.4 105.4 105.4 105.4 105.4 105.4 105.4 105.4 105.4 105.4 105.4 105.4 105.4 105.4 105.4 105.4 105.4 105.4 105.4 105.4 105.4 105.4 105.4 105.4 105.4 105.4 105.5 105.4 105.5 105.5 105.5 105.5 105.5 105.5 105.5 105.5 105.5 105.5 105.5 105.5 105.5 105.5 105.5 105.5 105.5 105.5 105.5 105.5 105.5 105.5 105.5 105.5 105.5 105.5 105.5 105.5 105.5 105.5 105.5 105.5 105.5 105.5 105.5 105.5 105.5 105.5 105.5 105.5 105.5 105.5 105.5 105.5 105.5 105.5 105.5 105.5 105.5 105.5 105.5 105.5 105.5 105.5 105.5 105.5 105.5 105.5 105.5 105.5 105.5 105.5 105.5 105.5 105.5 105.5 105.5 105.5 105.5 105.5 105.5 105.5 105.5 105.5 105.5 105.5 105.5 105.5 105.5 105.5 105.5 105.5 105.5 105.5 105.5 105.5 105.5 105.5 105.5 105.5 105.5 105.5 105.5 105.5 105.5 105.5 105.5 105.5 105.5 105.5 105.5 105.5 105.5 105.5 105.5 105.5 105.5 105.5 105.5 105.5 105.5 105.5 105.5 105.5 105.5 105.5 105.5 105.5 105.5 105.5 105.5 105.5 105.5 105.5 105.5 105.5 105.5 105.5 105.5 105.5 105.5 105.5 105.5 105.5 105.5 105.5 105.5 105.5 105.5 105.5 105.5 105.5 105.5 105.5 105.5 105.5 105.5 105.5 105.5 105.5 105.5 105.5 105.5 105.5 105.5 105.5 105.5 105.5 105.5 105.5 105.5 105.5 105.5 105.5 105.5 105.5 105.5 105.5 105.5 105.5 105.5 105.5 105.5 105.5 105.5 105.5 105.5 105.5 105.5 105.5 105.5 105.5 105.5 105.5 105.5 105.5 105.5 105.5 105.5 105.5 105.5 105.5 105.5 105.5 105.5 105.5 105.5 105.5 105.5 105.5 105.5 105.5 105.5 105.5 105.5 105.5 105.5 105.5 105.5 105.5 105.5 1</td></td<></td></td<>	Apple Apple Apple 3-PT FCS	-FREE THRC MADE ATT. 17/01 769 17/02 7711 2020 7872 18970 7727 18970 7727 18960 7777 18960 7777 18960 7717 18960 7711 18953 7720 1990 7767 1990 7777 1990 77777 1990 7777777 1990 777777 1	PCT. OFF. DEF. 742 2554 3226 8000 2600 3400 777 2737 3527 7787 2573 3524 8433 2686 3541 656 2861 3517 831 2619 3450 843 2686 3641 867 2722 3598 837 2619 3450 837 2696 3551 837 2696 3561 837 7270 3537 767 2598 3333 837 2691 3562 8383 2769 3652 8383 2769 3563 806 2669 3515 8063 2671 3563 8068 2671 3564 8072 3993 372 8088 2661 3529 8088 2671 3568 <	28	$\begin{array}{cccccccccccccccccccccccccccccccccccc$	HEOUS BLK 995 312 7935 1124 333 8047 11124 330 8047 11124 330 8047 11124 330 8047 11124 320 8163 11125 218 8263 11203 327 8401 12003 329 8411 12003 329 8412 12003 326 8559 1071 420 8854 1124 425 8641 1124 425 8641 1124 425 8641 1124 426 8748 1169 419 8748 1160 377 8705 1160 377 8857 1160 319 8824 1225 400 9865 1235 403 949 1205 431 8344 1205 <td< td=""><td>-SCORI 96.8 98.1 100.0 102.4 102.4 102.5 102.6 104.0 104.3 104.4 105.4 105.4 105.4 105.4 105.4 105.4 105.4 105.4 105.4 105.4 105.4 105.4 105.4 105.4 105.4 105.4 105.4 105.4 105.4 105.4 105.4 105.4 105.4 105.4 105.4 105.4 105.4 105.4 105.4 105.4 105.4 105.4 105.4 105.4 105.4 105.4 105.4 105.4 105.4 105.4 105.4 105.4 105.4 105.4 105.4 105.4 105.4 105.4 105.4 105.4 105.4 105.4 105.4 105.4 105.4 105.4 105.4 105.4 105.4 105.4 105.4 105.4 105.4 105.4 105.4 105.4 105.4 105.4 105.4 105.4 105.4 105.4 105.4 105.4 105.4 105.4 105.4 105.4 105.4 105.4 105.4 105.4 105.4 105.4 105.4 105.4 105.4 105.4 105.4 105.4 105.4 105.4 105.4 105.4 105.4 105.4 105.4 105.4 105.4 105.4 105.4 105.4 105.4 105.4 105.4 105.4 105.4 105.4 105.4 105.4 105.4 105.4 105.4 105.4 105.4 105.4 105.4 105.5 105.4 105.5 105.5 105.5 105.5 105.5 105.5 105.5 105.5 105.5 105.5 105.5 105.5 105.5 105.5 105.5 105.5 105.5 105.5 105.5 105.5 105.5 105.5 105.5 105.5 105.5 105.5 105.5 105.5 105.5 105.5 105.5 105.5 105.5 105.5 105.5 105.5 105.5 105.5 105.5 105.5 105.5 105.5 105.5 105.5 105.5 105.5 105.5 105.5 105.5 105.5 105.5 105.5 105.5 105.5 105.5 105.5 105.5 105.5 105.5 105.5 105.5 105.5 105.5 105.5 105.5 105.5 105.5 105.5 105.5 105.5 105.5 105.5 105.5 105.5 105.5 105.5 105.5 105.5 105.5 105.5 105.5 105.5 105.5 105.5 105.5 105.5 105.5 105.5 105.5 105.5 105.5 105.5 105.5 105.5 105.5 105.5 105.5 105.5 105.5 105.5 105.5 105.5 105.5 105.5 105.5 105.5 105.5 105.5 105.5 105.5 105.5 105.5 105.5 105.5 105.5 105.5 105.5 105.5 105.5 105.5 105.5 105.5 105.5 105.5 105.5 105.5 105.5 105.5 105.5 105.5 105.5 105.5 105.5 105.5 105.5 105.5 105.5 105.5 105.5 105.5 105.5 105.5 105.5 105.5 105.5 105.5 105.5 105.5 105.5 105.5 105.5 105.5 105.5 105.5 105.5 105.5 105.5 105.5 105.5 105.5 105.5 105.5 105.5 105.5 105.5 105.5 105.5 105.5 105.5 105.5 105.5 105.5 105.5 105.5 105.5 105.5 105.5 105.5 105.5 105.5 105.5 105.5 105.5 105.5 105.5 105.5 105.5 105.5 105.5 105.5 105.5 105.5 105.5 105.5 105.5 105.5 105.5 105.5 105.5 105.5 105.5 105.5 105.5 105.5 105.5 105.5 105.5 105.5 105.5 105.5 105.5 1</td></td<>	-SCORI 96.8 98.1 100.0 102.4 102.4 102.5 102.6 104.0 104.3 104.4 105.4 105.4 105.4 105.4 105.4 105.4 105.4 105.4 105.4 105.4 105.4 105.4 105.4 105.4 105.4 105.4 105.4 105.4 105.4 105.4 105.4 105.4 105.4 105.4 105.4 105.4 105.4 105.4 105.4 105.4 105.4 105.4 105.4 105.4 105.4 105.4 105.4 105.4 105.4 105.4 105.4 105.4 105.4 105.4 105.4 105.4 105.4 105.4 105.4 105.4 105.4 105.4 105.4 105.4 105.4 105.4 105.4 105.4 105.4 105.4 105.4 105.4 105.4 105.4 105.4 105.4 105.4 105.4 105.4 105.4 105.4 105.4 105.4 105.4 105.4 105.4 105.4 105.4 105.4 105.4 105.4 105.4 105.4 105.4 105.4 105.4 105.4 105.4 105.4 105.4 105.4 105.4 105.4 105.4 105.4 105.4 105.4 105.4 105.4 105.4 105.4 105.4 105.4 105.4 105.4 105.4 105.4 105.4 105.4 105.4 105.4 105.4 105.4 105.4 105.4 105.4 105.4 105.5 105.4 105.5 105.5 105.5 105.5 105.5 105.5 105.5 105.5 105.5 105.5 105.5 105.5 105.5 105.5 105.5 105.5 105.5 105.5 105.5 105.5 105.5 105.5 105.5 105.5 105.5 105.5 105.5 105.5 105.5 105.5 105.5 105.5 105.5 105.5 105.5 105.5 105.5 105.5 105.5 105.5 105.5 105.5 105.5 105.5 105.5 105.5 105.5 105.5 105.5 105.5 105.5 105.5 105.5 105.5 105.5 105.5 105.5 105.5 105.5 105.5 105.5 105.5 105.5 105.5 105.5 105.5 105.5 105.5 105.5 105.5 105.5 105.5 105.5 105.5 105.5 105.5 105.5 105.5 105.5 105.5 105.5 105.5 105.5 105.5 105.5 105.5 105.5 105.5 105.5 105.5 105.5 105.5 105.5 105.5 105.5 105.5 105.5 105.5 105.5 105.5 105.5 105.5 105.5 105.5 105.5 105.5 105.5 105.5 105.5 105.5 105.5 105.5 105.5 105.5 105.5 105.5 105.5 105.5 105.5 105.5 105.5 105.5 105.5 105.5 105.5 105.5 105.5 105.5 105.5 105.5 105.5 105.5 105.5 105.5 105.5 105.5 105.5 105.5 105.5 105.5 105.5 105.5 105.5 105.5 105.5 105.5 105.5 105.5 105.5 105.5 105.5 105.5 105.5 105.5 105.5 105.5 105.5 105.5 105.5 105.5 105.5 105.5 105.5 105.5 105.5 105.5 105.5 105.5 105.5 105.5 105.5 105.5 105.5 105.5 105.5 105.5 105.5 105.5 105.5 105.5 105.5 105.5 105.5 105.5 105.5 105.5 105.5 105.5 105.5 105.5 105.5 105.5 105.5 105.5 105.5 105.5 105.5 105.5 105.5 105.5 105.5 105.5 105.5 105.5 105.5 105.5 105.5 105.5 105.5 105.5 105.5 1
			cs					
MISCELL		FIELD GOAL	TURNOVERS	REBOUND	BELOW	OVERTIME	DECIDED 3 PTS.	DECIE 10 PT
TEAM Atlanta Boston Boston Cleveland Dallas Denver Dallas Denver Gleveland Dallas Denver Gleveland Dallas Denver Gleveland Dallas Denver Gleveland Dallas Denver Gleveland Dallas Denver Gleveland Dallas Denver Houston Indiana LA Clepers LA Lakers Minnesota New Yorka Minnesota New Orleans Philadelphila Phoenix Portland Sacramento Sacramento Sacramento Data Potento Sacramento Denver Philadelphila Phoenix Potento Sacramento Sacramento Sacramento Data Potento Sacramento Denver Philadelphila Phoenix Potento Sacramento Denver Potento Sacramento Denver Potento Sacramento Denver Potento Sacramento Denver Potento Sacramento Denver Potento Sacramento Denver Potento Sacramento Denver Potento Sacramento Denver Potento Sacramento Denver Potento Sacramento Denver Potento Sacramento Denver Potento Sacramento Denver Potento Sacramento Denver Potento Sacramento Denver Potento Sacramento Denver Potento Sacramento Denver Potento Sacramento Denver Potento Sacramento Denver Potento Sacramento Denver Potento Sacramento Denver Potento Denver Potento Denver Potento Denver Potento Denver Potento Denver Potento Denver Potento Denver Potento Denver Potento Denver Potento Denver Potento Denver Potento Denver Potento Denver Potento Denver Potento Denver Potento Denver Potento Denver Potento Denver Potento Denver Potento Denver Potento Denver Potento Denver Potento Denver Potento Denver Potento Denver Potento Denver Potento Denver Potento Denver Potento Denver Potento Denver Potento Denver Potento Denver Potento Denver Potento Denver Potento Denver Potento Denver Potento Denver Potento Denver Potento Denver Potento Denver Potento Denver Potento Denver Potento Denver Potento Denver Potento Denver Potento Denver Potento Denver Potento Denver Potento Denver Potento Denver Potento Denver Potento Denver Potento Denver Potento Denver Potento Denver Potento Denver Potento Denver Potento Denver Potento Denver Potento Denver Potento Denver Potento Denver Potento Denver Potento Denver Potento Denver Potento Denver Potento Denver Potento Denver Potento				REBOUND PERCENTAGES 0FF DEF 196 761 197 786 198 761 199 798 199 786 191 776 192 753 191 776 191 776 191 776 192 737 193 789 1941 775 195 787 201 775 212 753 223 776 244 775 250 7754 250 756 250 756 250 756 275 754 276 774 277 775 278 774 279 779 279 778 270 776 270 776 270 776 270	BELOW 100 PTS. OWN OPP. 18 233 18 232 24 24 24 24 24 24 25 28 20 21 47 41 22 23 24 27 20 31 28 20 31 28 29 25 26 33 27 29 22 24 37 15 18 11 36 21 32 29 32 249	OVERTIME GAMES W L 22 11 0 22 2 3 2 2 3 2 2 3 2 2 3 3 3 3 3 3 3 3 3 3 4 2 1 1 2 2 3 3 4 2 2 1 3 3 3 5 3 1 2 2 1 1 1 2 2 3 3 1 3 3 3 3 1 3 3 4 2 1 1 4 1 2 2 1 1 4 1 2 2 1 1 1 1 5 2 2 1 1 1 5 2 2 1 1 1 5 2 2 1 1 1 5 2 2 1 1 1 1 5 2 1 1 1 1 5 2 2 1 1 1 1 5 2 2 1 1 1 1 5 2 2 1 1 1 1 5 2 1 5 1 5 1 1 5 2 1 1 1 1 5 2 2 1 1 1 1 1 5 2 2 1 1 1 1 1 5 2 2 1 1 1 1 1 5 2 1 1 1 1 5 1 1 1 1 1 1 1 1 1 1 1 1 1 1 1	$\begin{array}{c} \textbf{DECIDED} \\ \textbf{3 PTS}, \\ \textbf{0 RL ESS} \\ \textbf{0 RL ESS} \\ \textbf{1} \\ \textbf{7} \\ \textbf{7} \\ \textbf{3} \\ \textbf{6} \\ \textbf{9} \\ \textbf{6} \\ \textbf{5} \\ \textbf{3} \\ \textbf{4} \\ \textbf{4} \\ \textbf{3} \\ \textbf{2} \\ \textbf{7} \\ \textbf{7} \\ \textbf{6} \\ \textbf{6} \\ \textbf{7} \\ \textbf{7} \\ \textbf{7} \\ \textbf{6} \\ \textbf{6} \\ \textbf{5} \\ \textbf{7} \\ \textbf{7} \\ \textbf{7} \\ \textbf{6} \\ \textbf{6} \\ \textbf{5} \\ \textbf{7} \\ \textbf{7} \\ \textbf{7} \\ \textbf{6} \\ \textbf{6} \\ \textbf{6} \\ \textbf{5} \\ \textbf{7} \\ \textbf{7} \\ \textbf{6} \\ \textbf{6} \\ \textbf{6} \\ \textbf{6} \\ \textbf{6} \\ \textbf{8} \\ \textbf{8} \\ \textbf{4} \\ \textbf{4} \\ \textbf{6} \\ \textbf{6} \\ \textbf{8} \\ \textbf{8} \\ \textbf{4} \\ \textbf{6} $	DECIL 10 W OR W 17 17 9 9 9 9 9 9 9 19 7 25 4 4 23 3 33 4 8 0 23 3 33 4 17 19 9 21 4 23 8 33 3 33 4 17 17 25 5 4 23 30 33 33 4 17 7 17 9 9 9 9 9 7 7 7 7 7 7 9 9 9 9 7 7 7 7

CORING AVERAGE Vestbrook, OKC. Harden, Hou.	G 81 81	FG 824 674	FT 710 746	PTS 2558 2356	AVG 31.6 29.1	FIELD GOAL PCT. Jordan, LA-C Gobert, Utah	FG 412 413	FGA 577 625	PCT .714 .661	X
nomas, Bos.	76	682	590	2199	29.1	Capela, Hou.	362	563	.643	
avis, N.O.	75	770	519	2099	28.0	Howard, Atl.	388	613	.633	
DeRozan, Tor.	74	721	545	2020	27.3	Gortat, Was.	390	674	.579	
illard, Por.	75	661	488	2024	27.0	Jokic, Den.	494	854	.578	
Cousins, SacN.O.	72	647	517	1942	27.0	Adams, OKC.	374	655	.571	
ames, Cle. .eonard, S.A.	74 74	736 636	358 469	1954 1888	26.4 25.5	Whiteside, Mia.	542 391	973 702	.557 .557	
Curry, G.S.	79	675	325	1999	25.3	Valanciunas, Tor. James, Cle.	736	1344	.548	
rving, Cle.	72	671	297	1816	25.2		100	ion	.010	
owns, Min.	82	802	356	2061	25.1	3-PT FIELD GOAL PCT.	3FG	3GA	PCT	
Durant, G.S.	62	551	336	1555	25.1	Korver, AtlCle.	162	359	.451	
Butler, Chi.	76	570	585	1816	23.9	Crabbe, Por.	134	302	.444	
George, Ind. Viggins, Min.	75 82	622 709	336 412	1775 1933	23.7 23.6	Ingles, Utah Porter, Was.	123 148	279 341	.441 .434	
Valker, Cha.	79	643	304	1830	23.2	Redick, LA-C	201	468	.429	
Vall, Was.	78	647	422	1805	23.1	Curry, Dal.	137	322	.425	
Beal, Was.	77	637	282	1779	23.1	McCollum, Por.	185	439	.421	
AcCollum, Por.	80	692	268	1837	23.0	Harris, Den.	107	255	.420	
						Babbitt, Mia.	87	210	.414	
REBOUNDS PER GAME	G	OFF	DEF	TOT	AVG	Thompson, G.S.	268	647	.414	
Drummond, Det.	81	395	803	1198	14.8	FREE THROW PCT.	FT	FTA	PCT	
Vhiteside, Mia.	77	293	795	1088	14.1	McCollum, Por.	268	294	.912	
Drummond, Det.	81	345	770	1115	13.8	Thomas, Bos.	590	649	.909	
ordan, LA-C	81	298	816	1114	13.8	Irving, Cle.	297	328	.905	
Gobert, Utah	81	314	721	1035	12.8	Gallinari, Den.	349	387	.902	
loward, Atl. owns. Min.	74 82	296 296	644 711	940 1007	12.7 12.3	George, Ind. Curry, G.S.	336 325	374 362	.898 .898	
Davis, N.O.	75	172	712	884	12.3	Lillard, Por.	488	545	.895	
.ove, Cle.	60	148	518	666	11.1	Bogdanovic, BrkWas	217	243	.893	
Cousins, SacN.O.	72	152	642	794	11.0	Belinelli, Cha.	150	168	.893	
Vestbrook, OKC.	81	137	727	864	10.7	Paul, LA-C	232	260	.892	
/ucevic, Orl.	75	176	603	779	10.4		•	OTI	41/0	
Gortat, Was. lokic, Den.	82 73	238 212	611 506	849 718	10.4 9.8	STEALS PER GAME Green, G.S.	G 76	STL 154	AVG 2.03	
alanciunas, Tor.	80	226	533	759	9.5	Wall, Was.	78	157	2.00	
hompson, Cle.	78	286	429	715	9.2	Paul, LA-C	61	119	1.95	
Antetokounmpo, Mil.	80	142	558	700	8.8	Covington, Phi.	67	127	1.90	
ames, Cle.	74	97	542	639	8.6	Butler, Chi.	76	143	1.88	
Randle, LA-L	74 62	150	486	636	8.6	Ariza, Hou.	80 79	147 142	1.84 1.80	
Durant, G.S.	62	39	474	513	8.3	Curry, G.S. Leonard, S.A.	79	142	1.80	
			22		20 M	Rubio, Min.	75	128	1.71	
ASSISTS PER GAME	G	AST	AVG	1.1		McConnell, Phi.	81	134	1.65	
larden, Hou.	81	907	11.2		1. 2			DI II	11/0	
Vall, Was.	78	831	10.7			BLOCKS PER GAME	G 81	BLK 214	AVG 2.64	
Vestbrook, OKC. Paul, LA-C	81 61	840 563	10.4 9.2		100	Gobert, Utah Davis, N.O.	75	214 167	2.04	
aul, LA-C Rubio, Min.	75	503 682	9.2 9.1			Turner, Ind.	81	172	2.23	
ames, Cle.	74	646	8.7			Whiteside, Mia.	77	161	2.09	
eague, Ind.	82	639	7.8	100	1.2	Porzingis, N.Y.	66	129	1.95	
loliday, N.O.	67	488	7.3			Antetokounmpo, Mil.	80	151	1.89	
Green, G.S.	76	533	7.0		100	Jordan, LA-C	81	134	1.65	X
.owry, Tor. Condo, Chi	60	417 461	7.0 6.7			Lopez, Brk. Durant, G.S.	75 62	124 99	1.65 1.60	
Rondo, Chi. Curry, G.S.	69 79	401 524	6.6			Ibaka, OrlTor.	79	124	1.57	
AcConnell, Phi.	81	534	6.6		1.1					
Payton, Orl.	82	529	6.5			MINUTES PER GAME	G	MIN	AVG	
Bledsoe, Pho.	66	418	6.3			James, Cle.	74	2795	37.8	
Schroder, Atl.	79	499	6.3			Lowry, Tor.	60	2244	37.4	
Conley, Mem.	69 77	433 456	6.3 5.9	100	13	Wiggins, Min. Butler, Chi.	82 76	3048 2809	37.2 37.0	
Batum, Cha. Thomas, Bos.	76	450	5.9 5.9			Towns, Min.	82	3031	37.0	
illard, Por.	75	440	5.9		60	Harden, Hou.	81	2947	36.4	1
			0.0		100	Wall, Was.	78	2836	36.4	
						Davis, N.O. Lillard, Por.	75 75	2708 2693	36.1 35.9	



OFFENSIVE/DEFENSIVE STATS

TEAMS'	STA	TIST	FIC ELD	S (I	PEF	t G		E) PT. F.	G '9		5	EDE	E THR	OWS	٩.,	2	DED	BOUNI	ne	2				MISC	ELLA		19	6	
TEAM Atl Bos. Brk. Cha. Chi. Clev. Det. Bos. Ind. Det. Jos. Ind. Jos. Milw. Milw. Milw. Milw. Milw. N.Y. OKC. Ort. Phoe. Port. Phoe. Port. Stac.	G 82 82 82 82 82 82 82 82 82 82 82 82 82	MAD 38.03 37.83 37.83 37.82 39.94 39.94 39.94 39.94 39.94 39.54 39.35 39.94 39.34 39.45 39.45 39.45 39.45 39.45 39.45 39.55 37.85 39.55 37.85 39.55 37.85 39.55 37.85 39.55 37.85 39.55 37.85 39.55 37.85 39.55 37.85 39.55 37.85 39.55 37.85 39.55 37.85 39.55 39.55 39.55 39.55 39.55 39.55 39.55 39.55 39.55 39.55 39.55 39.55 39.55 39.55 39.55 39.55 39.55 39.55 39.55 39.55 39.55 39.55 39.55 39.55 39.55 39.55 39.55 39.55 39.55 39.55 39.55 39.55 39.55 39.55 39.55 39.55 39.55 39.55 39.55 39.55 39.55 39.55 39.55 39.55 39.55 39.55 39.55 39.55 39.55 39.55 39.55 39.55 39.55 39.55 39.55 39.55 39.55 39.55 39.55 39.55 39.55 39.55 39.55 39.55 39.55 39.55 39.55 39.55 39.55 39.55 39.55 39.55 39.55 39.55 39.55 39.55 39.55 39.55 39.55 39.55 39.55 39.55 39.55 39.55 39.55 39.55 39.55 39.55 39.55 39.55 39.55 39.55 39.55 39.55 39.55 39.55 39.55 39.55 39.55 39.55 39.55 39.55 39.55 39.55 39.55 39.55 39.55 39.55 39.55 39.55 39.55 39.55 39.55 39.55 39.55 39.55 39.55 39.55 39.55 39.55 39.55 39.55 39.55 39.55 39.55 39.55 39.55 39.55 39.55 39.55 39.55 39.55 39.55 39.55 39.55 39.55 39.55 39.55 39.55 39.55 39.55 39.55 39.55 39.55 39.55 39.55 39.55 39.55 39.55 39.55 39.55 39.55 39.55 39.55 39.55 39.55 39.55 39.55 39.55 39.55 39.55 39.55 39.55 39.55 39.55 39.55 39.55 39.55 39.55 39.55 39.55 39.55 39.55 39.55 39.55 39.55 39.55 39.55 39.55 39.55 39.55 39.55 39.55 39.55 39.55 39.55 39.55 39.55 39.55 39.55 39.55 39.55 39.55 39.55 39.55 39.55 39.55 39.55 39.55 39.55 39.55 39.55 39.55 39.55 39.55 39.55 39.55 39.55 39.55 39.55 39.55 39.55 39.55 39.55 39.55 39.55 39.55 39.55 39.55 39.55 39.55 39.55 39.55 39.55 39.55 39.55 39.55 39.55 39.55 39.55 39.55 39.55 39.55 39.55 39.55 39.55 39.55 39.55 39.55 39.55 39.55 39.55 39.55 39.55 39.55 39.55 39.55 39.55 39.55 39.55 39.55 39.55 39.55 39.55 39.55 39.55 39.55 39.55 39.55 39.55 39.55 39.55 39.55 39.55 39.55 39.55 39.55 39.55 39.55 39.55 39.55 39.55 39.55 39.55 39.55 39.55 39.55 39.55 39.55 39.55 39.55 39.55 39.55 39.55 39.55 39.55 39.55 39.55 39.55 39.55 39.55 39.55 39.55 39.55 39.55 39.55 39.55 39.55 39.55 39	E A 844 8 844 8 854 8 854 8 855 8 855	SUAL 4.37 5.09 5.21 5.21 5.37 7.09 4.91 2.32 7.73 8.80 7.22 4.41 5.95 5.82 4.41 5.95 5.82 4.41 5.95 5.82 4.41 5.95 5.27 3.54 6.09 2.12 4.37 7.07 7.37 7.37 7.37 7.37 7.37 7.37 7	PCT 451 454 444 444 440 440 440 440 440 440 440		ADE 8.89 12.01 10.70 10.05 7.60 10.05 7.60 10.05 10.05 10.05 10.05 10.05 10.05 10.05 10.05 10.05 10.05 10.05 10.05 10.05 10.05 10.05 10.05 10.05 10.05 10.05 10.05 10.05 10.05 10.05 10.05 10.05 10.05 10.05 10.05 10.05 10.05 10.05 10.05 10.05 10.05 10.05 10.05 10.05 10.05 10.05 10.05 10.05 10.05 10.05 10.05 10.05 10.05 10.05 10.05 10.05 10.05 10.05 10.05 10.05 10.05 10.05 10.05 10.05 10.05 10.05 10.05 10.05 10.05 10.05 10.05 10.05 10.05 10.05 10.05 10.05 10.05 10.05 10.05 10.05 10.05 10.05 10.05 10.05 10.05 10.05 10.05 10.05 10.05 10.05 10.05 10.05 10.05 10.05 10.05 10.05 10.05 10.05 10.05 10.05 10.05 10.05 10.05 10.05 10.05 10.05 10.05 10.05 10.05 10.05 10.05 10.05 10.05 10.05 10.05 10.05 10.05 10.05 10.05 10.05 10.05 10.05 10.05 10.05 10.05 10.05 10.05 10.05 10.05 10.05 10.05 10.05 10.05 10.05 10.05 10.05 10.05 10.05 10.05 10.05 10.05 10.05 10.05 10.05 10.05 10.05 10.05 10.05 10.05 10.05 10.05 10.05 10.05 10.05 10.05 10.05 10.05 10.05 10.05 10.05 10.05 10.05 10.05 10.05 10.05 10.05 10.05 10.05 10.05 10.05 10.05 10.05 10.05 10.05 10.05 10.05 10.05 10.05 10.05 10.05 10.05 10.05 10.05 10.05 10.05 10.05 10.05 10.05 10.05 10.05 10.05 10.05 10.05 10.05 10.05 10.05 10.05 10.05 10.05 10.05 10.05 10.05 10.05 10.05 10.05 10.05 10.05 10.05 10.05 10.05 10.05 10.05 10.05 10.05 10.05 10.05 10.05 10.05 10.05 10.05 10.05 10.05 10.05 10.05 10.05 10.05 10.05 10.05 10.05 10.05 10.05 10.05 10.05 10.05 10.05 10.05 10.05 10.05 10.05 10.05 10.05 10.05 10.05 10.05 10.05 10.05 10.05 10.05 10.05 10.05 10.05 10.05 10.05 10.05 10.05 10.05 10.05 10.05 10.05 10.05 10.05 10.05 10.05 10.05 10.05 10.05 10.05 10.05 10.05 10.05 10.05 10.05 10.05 10.05 10.05 10.05 10.05 10.05 10.05 10.05 10.05 10.05 10.05 10.05 10.05 10.05 10.05 10.05 10.05 10.05 10.05 10.05 10.05 10.05 10.05 10.05 10.05 10.05 10.05 10.05 10.05 10.05 10.05 10.05 10.05 10.05 10.05 10.05 10.05 10.05 10.05 10.05 10.05 10.05 10.05 10.05 10.05 10.05 10.05 10.05 10.05 10.05 10.05 10.05 10.05 10.05 10.05 10.05 10.05 10.05 10.05 10.05 10.05 10.05 10.05 10.05 10.05 10.05 10.05 10.05 10.00	ATT 26.0 33.4 31.6 22.3 33.8 28.6 22.3 33.1 28.8 23.3 31.2 24.3 21.0 26.7 21.0 26.7 21.0 26.7 21.0 26.7 21.0 26.7 21.0 26.7 21.0 26.0 29.7 21.0 26.0 29.7 21.0 20.0 29.7 21.0 20.0 29.7 21.0 20.0 29.7 21.0 20.0 29.7 21.0 20.0 29.7 21.0 20.0 29.7 21.0 20.0 20.0 20.0 20.0 20.0 20.0 20.0	r 63023964542983593186099110045	PCT	1 1 1 1 1 1 1 1 1 1 1 1 1 1	ADE 8.10 9.40 7.98 8.74 9.40 7.98 8.74 8.390 7.98 8.390 7.04 8.34 9.704 8.34 9.704 8.34 9.704 8.34 9.704 8.34 9.596 9.24 8.663 9.596 9.596 9.596 9.596 9.570 9.703 8.805 9.709 7.733	ATT 24.8 23.2 24.6 23.3 22.5 23.3 22.5 22.5 22.5 22.0 22.5 22.0 22.5 22.0 22.5 22.0 22.5 22.0 22.5 22.0 22.5 22.0 22.5 22.0 22.5 22.0 22.5 22.0 22.5 22.0 22.5 22.0 22.5 22.0 22.5 22.0 22.5 22.5	771332443392444339244433924443392444433924444339244444444	CT 728 807 788 8307 798 8307 798 8307 774 8307 774 775 788 8300 745 7554 706 768 878 8750 7755 784 7750 788 7750 777 776 780 777 796 777 784 7780	OFF 10.27 9.06 A.79 8.79 12.18 A.79 11.76 9.34 7.89 11.77 9.39 9.05 9.00 11.38 8.90 10.80 10.80 10.80 10.80 10.80 10.80 10.80 10.80 10.80 10.80 10.80 10.80 10.80 10.80 10.80 10.80 10.80 10.80 10.80 10.80 10.80 10.80 10.80 10.80 10.80 10.80 10.80 10.80 10.80 10.80 10.80 10.80 10.80 10.80 10.80 10.80 10.80 10.80 10.80 10.80 10.80 10.80 10.80 10.80 10.80 10.80 10.80 10.80 10.80 10.80 10.80 10.80 10.80 10.80 10.80 10.80 10.80 10.80 10.80 10.80 10.80 10.80 10.80 10.80 10.80 10.80 10.80 10.80 10.80 10.80 10.80 10.80 10.80 10.80 10.80 10.80 10.80 10.80 10.80 10.80 10.80 10.80 10.80 10.80 10.80 10.80 10.80 10.80 10.80 10.80 10.80 10.80 10.80 10.80 10.80 10.80 10.80 10.80 10.80 10.80 10.80 10.80 10.80 10.80 10.80 10.80 10.80 10.80 10.80 10.80 10.80 10.80 10.80 10.80 10.80 10.80 10.80 10.80 10.80 10.80 10.80 10.80 10.80 10.80 10.80 10.80 10.80 10.80 10.80 10.80 10.80 10.80 10.80 10.80 10.80 10.80 10.80 10.80 10.80 10.80 10.80 10.80 10.80 10.80 10.80 10.80 10.80 10.80 10.80 10.80 10.80 10.80 10.80 10.80 10.80 10.80 10.80 10.80 10.80 10.80 10.80 10.80 10.80 10.80 10.80 10.80 10.80 10.80 10.80 10.80 10.80 10.80 10.80 10.80 10.80 10.80 10.80 10.80 10.80 10.80 10.80 10.80 10.80 10.80 10.80 10.80 10.80 10.80 10.80 10.80 10.80 10.80 10.80 10.80 10.80 10.80 10.80 10.80 10.80 10.80 10.80 10.80 10.80 10.80 10.80 10.80 10.80 10.80 10.80 10.80 10.80 10.80 10.80 10.80 10.80 10.80 10.80 10.80 10.80 10.80 10.80 10.80 10.80 10.80 10.80 10.80 10.80 10.80 10.80 10.80 10.80 10.80 10.80 10.80 10.80 10.80 10.80 10.80 10.80 10.80 10.80 10.80 10.80 10.80 10.80 10.80 10.80 10.80 10.80 10.80 10.80 10.80 10.80 10.80 10.80 10.80 10.80 10.80 10.80 10.80 10.80 10.80 10.80 10.80 10.80 10.80 10.80 10.80 10.80 10.80 10.80 10.80 10.80 10.80 10.80 10.80 10.80 10.80 10.80 10.80 10.80 10.80 10.80 10.80 10.80 10.80 10.80 10.80 10.80 10.80 10.80 10.80 10.80 10.80 10.80 10.80 10.80 10.80 10.80 10.80 10.80 10.80 10.80 10.80 10.80 10.80 10.80 10.80 10.80 10.80 10.80 10.80 10.80 10.80 10.80 10.80 10.80 10.80 10.80 10.80 10.80 10.80 10.80 10.80 10.80 10.80 10.80		DEF 44.06 22.90 44.79 44.79 44.40 0.68 44.60 5.04 44.61 5.04 44.61 5.04 44.61 2.99 44.02 2.95 5.11 1.96 5.11 1.96 5.11 3.21 3.34 3.30 3.07 3.354 4.20 3.354 2.263 3.383 2.57	Ton 44.3 41.9 43.9 43.5 46.2 43.7 38.5 46.3 45.6 43.7 43.6 44.4 43.7 43.6 45.6 45.6 46.3 42.7 43.6 44.3 42.7 43.6 40.3 42.4 44.3 42.2 40.3 42.4 43.6 43.9 43.6 43.9 43.6 43.7 43.6 43.7 43.6 43.7 43.6 43.7 43.6 43.7 43.6 43.7 45.6 46.7 45.6 46.7 45.6 46.7 45.6 46.7 45.6 46.7 45.6 46.7 45.6 46.7 45.6 46.7 45.6 46.7 45.6 46.7 45.6 46.7 45.6 46.7 45.6 46.7 45.6 46.7 45.6 46.7 45.6 46.7 45.6 46.7 45.6 46.7 45.6 46.7 45.6 46.7 45.6 46.7 45.6 46.7 45.6 46.7 45.6 46.7 45.6 46.7 45.6 46.7 45.6 44.7 47.7 45.6 44.7 44.7 45.6 44.7 44.7 44.7 44.7 44.7 44.7 44.7 44	36099478837022729180284866863	AST 23.63 25.23 22.57 22.57 22.76 20.79 25.33 30.38 25.24 22.24 22.249 22.249 22.249 22.249 22.249 22.249 22.220 23.77 19.56 20.99 22.20 23.83 318.50 20.43 22.383 318.50 20.13 23.85	PF 18.11 20.56 21.00 16.55 17.77 18.11 19.11 19.11 19.31 19.93 19.94 19.33 20.7 22.44 20.22 20.00 18.11 20.33 20.9 19.33 20.9 19.33 21.88 24.7(7) 21.80 19.44 20.56 20.57 20.56 20.57 20.56 20.57 20.56 20.57 20.56 20.57 20.56 20.57 20.56 20.57 20.56 20.57 20.56 20.57 20.57 20.57 20.57 20.57 20.57 20.57 20.57 20.57 20.57 20.57 20.57 20.57 20.57 20.57 20.57 20.57 20.57 20.57 20.57 20.57 20.57 20.57 20.57 20.57 20.57 20.57 20.57 20.57 20.57 20.57 20.57 20.57 20.57 20.57 20.57 20.57 20.57 20.57 20.57 20.57 20.57 20.57 20.57 20.57 20.57 20.57 20.57 20.57 20.57 20.57 20.57 20.57 20.57 20.57 20.57 20.57 20.57 20.57 20.57 20.57 20.57 20.57 20.57 20.57 20.57 20.57 20.57 20.57 20.57 20.57 20.57 20.57 20.57 20.57 20.57 20.57 20.57 20.57 20.57 20.57 20.57 20.57 20.57 20.57 20.57 20.57 20.57 20.57 20.57 20.57 20.57 20.57 20.57 20.57 20.57 20.57 20.57 20.57 20.57 20.57 20.57 20.57 20.57 20.57 20.57 20.57 20.57 20.57 20.57 20.57 20.57 20.57 20.57 20.57 20.57 20.57 20.57 20.57 20.57 20.57 20.57 20.57 20.57 20.57 20.57 20.57 20.57 20.57 20.57 20.57 20.57 20.57 20.57 20.57 20.57 20.57 20.57 20.57 20.57 20.57 20.57 20.57 20.57 20.57 20.57 20.57 20.57 20.57 20.57 20.57 20.57 20.57 20.57 20.57 20.57 20.57 20.57 20.57 20.57 20.57 20.57 20.57 20.57 20.57 20.57 20.57 20.57 20.57 20.57 20.57 20.57 20.57 20.57 20.57 20.57 20.57 20.57 20.57 20.57 20.57 20.57 20.57 20.57 20.57 20.57 20.57 20.57 20.57 20.57 20.57 20.57 20.57 20.57 20.57 20.57 20.57 20.57 20.57 20.57 20.57 20.57 20.57 20.57 20.57 20.57 20.57 20.57 20.57 20.57 20.57 20.57 20.57 20.57 20.57 20.57 20.57 20.57 20.57 20.57 20.57 20.57 20.57 20.57 20.57 20.57 20.57 20.57 20.57 20.57 20.57 20.57 20.57 20.57 20.57 20.57 20.57 20.57 20.57 20.57 20.57 20.57 20.57 20.57 20.57 20.57 20.57 20.57 20.57 20.57 20.57 20.57 20.57 20.57 20.57 20.57 20.57 20.57 20.57 20.57 20.57 20.57 20.57 20.57 20.57 20.57 20.57 20.57 20.57 20.57 20.57 20.57 20.57 20.57 20.57 20.57 20.57 20.57 20.57 20.57 20.57 20.57 20.57 20.57 20.57 20.57 20.57 20.57 20.57 20.57 20.57 20.57 20.57 20.57 20.57 20.57 20.57 20.5		NIGC DQ 0.06 1.07 1.10 1.09 1.05 1.10 1.04 1.05 1.05 1.05 1.05 1.06 1.05 1.09 1.05 1.09 1.05 1.09 1.09 1.01 1.00 1.02 1.02 1.02 1.02 1.02 1.02	STL 8.202 7.233 6.96 6.57 7.49 6.93 8.16 7.49 8.16 7.49 8.22 7.49 7.49 8.16 7.49 8.16 7.49 8.22 7.70 7.49 7.49 8.16 7.49 8.16 7.49 8.12 7.23 7.23 8.16 7.23 7.23 8.16 7.24 9.57 7.23 8.16 7.24 9.57 7.23 7.23 8.16 7.24 9.57 7.24 9.57 7.24 9.57 7.24 9.57 7.24 9.57 7.24 9.57 7.24 9.57 7.24 9.57 7.24 9.57 7.24 9.57 7.24 9.57 7.24 9.57 7.24 9.57 7.24 9.57 7.24 9.57 7.24 9.57 7.24 9.57 7.24 9.57 7.24 9.57 7.24 9.57 7.24 9.57 7.24 9.57 7.24 9.57 7.24 9.57 7.24 9.57 7.24 9.57 7.74 9.57 7.74 9.57 7.74 9.57 7.77 7.17 7.17 7.17 7.17 7.17 7.17 7	T(15. 13. 16. 13. 13. 14. 14. 15. 15. 12. 13. 14. 15. 13. 14. 15. 13. 14. 15. 13. 14. 15. 13. 14. 14. 13. 14. 13. 14. 14. 13. 14. 14. 13. 14. 14. 14. 14. 14. 14. 14. 14. 15. 15. 15. 15. 15. 15. 15. 15. 15. 15	0 778 787 5449 5667 885 887 772 7885 8895 877 1278 995 161 914 902 889 0300 66 413 765	BLK 4.44 4.72 4.76 4.79 3.74 4.29 4.23 3.78 6.77 4.29 4.23 3.78 4.20 5.72 5.55 5.55 5.55 5.55 5.55 4.83 3.95 5.90 4.10	PTS 103.2 108.0 108.0 105.8 104.9 102.9 170.3 97.9 110.3 97.9 110.3 97.9 110.3 101.7 105.1 105.1 104.6 100.5 103.2 103.6 104.3 104.3 104.3 104.3 104.3 104.3 104.3 104.3 104.3 105.6 102.4 107.9 102.8 106.6 107.9 105.3 106.6 107.9 105.3 106.6 107.9 105.3 106.6 107.9 105.3 106.6 107.9 105.3 106.6 107.9 105.3 106.6 107.9 105.3 106.6 107.9 105.3 106.6 107.9 105.3 106.6 107.9 105.3 106.6 107.9 105.3 106.6 107.9 107.9 107.9 107.9 105.3 106.6 107.9 107.9 107.9 107.9 107.9 107.9 107.9 107.9 107.9 107.9 107.9 107.9 107.9 107.9 107.9 107.9 107.9 107.9 107.9 107.9 107.9 107.9 107.9 107.9 107.9 107.9 107.9 107.9 107.9 107.9 107.9 107.9 107.9 107.9 107.9 107.9 107.9 107.9 107.9 107.9 107.9 107.9 107.9 107.9 107.9 107.9 107.9 107.9 107.9 107.9 107.9 107.9 107.9 107.9 107.9 107.9 107.9 107.9 107.9 107.9 107.9 107.9 107.9 107.9 107.9 107.9 107.9 107.9 107.9 107.9 107.9 107.9 107.9 107.9 107.9 107.9 107.9 107.9 107.9 107.9 107.9 107.9 107.9 107.9 107.9 107.9 107.9 107.9 107.9 107.9 107.9 107.9 107.9 107.9 107.9 107.9 107.9 107.9 107.9 107.9 107.9 107.9 107.9 107.9
			ELD (GOAL	S	. °-		PT. F.	G.'S			-FRE							DS		AST	PF						BLK	DTS
ТЕАМ Atl. Atl. Bos. Bik. Cea. Cea. Cea. Cea. Deat. Deat. Deat. Deat. Cea. Hou. Ind. Cea. Hou. Ind. Cea. Hou. Ind. Cea. Hou. Ind. Cea. Hou. Ind. Cea. Hou. Ind. Cea. Hou. Ind. Cea. Hou. Ind. Cea. Hou. Ind. Cea. Hou. Ind. Cea. Hou. Ind. Cea. Hou. Ind. Cea. Hou. Ind. Cea. Hou. Ind. Cea. Hou. Ind. Cea. Hou. Ind. Cea. Hou. Ind. Cea. Hou. Ind. Cea. Hou. Ind. Cea. Hou. Ind. Cea. Hou. Ind. Cea. Cea. Hou. Ind. Cea. Hou. Ind. Cea. Hou. Ind. Cea. Hou. N. Cea. Hou. N. Cea. Hou. N. Cea. Hou. N. Cea. Hou. N. Cea. Hou. Hou. N. Cea. Hou. N. Cea. Hou. N. Cea. Hou. N. Cea. Hou. N. Cea. Hou. N. Cea. Hou. N. Cea. Hou. N. Cea. Hou. N. Cea. Hou. N. Cea. Hou. N. Cea. Hou. N. Cea. Hou. N. Cea. Cea. Hou. N. Cea. Cea. Hou. Cea. Cea. Hou. Cea. Cea. Cea. Cea. Cea. Cea. Cea. Cea	G 82 82 82 82 82 82 82 82 82 82 82 82 82	MADD 337.11 338.70 338.65 39.44 39.44 39.44 40.66 39.44 40.66 39.44 39.44 40.66 39.44 38.70 42.11 38.70 42.11 38.70 42.11 38.70 40.21 38.75 38.55 34.93 38.55 34.93 39.55 40.22 39.55 40.22 39.55 40.23 39.55 38.44 36.35 39.55 39.55 39.55 39.55 39.55 39.55 39.55 39.55 39.55 39.55 39.55 39.55 39.55 39.55 39.55 39.55 39.55 39.55 39.55 39.55 39.55 39.55 39.55 39.55 39.55 39.55 39.55 39.55 39.55 39.55 39.55 39.55 39.55 39.55 39.55 39.55 39.55 39.55 39.55 39.55 39.55 39.55 39.55 39.55 39.55 39.55 39.55 39.55 39.55 39.55 39.55 39.55 39.55 39.55 39.55 39.55 39.55 39.55 39.55 39.55 39.55 39.55 39.55 39.55 39.55 39.55 39.55 39.55 39.55 39.55 39.55 39.55 39.55 39.55 39.55 39.55 39.55 39.55 39.55 39.55 39.55 39.55 39.55 39.55 39.55 39.55 39.55 39.55 39.55 39.55 39.55 39.55 39.55 39.55 39.55 39.55 39.55 39.55 39.55 39.55 39.55 39.55 39.55 39.55 39.55 39.55 39.55 39.55 39.55 39.55 39.55 39.55 39.55 39.55 39.55 39.55 39.55 39.55 39.55 39.55 39.55 39.55 39.55 39.55 39.55 39.55 39.55 39.55 39.55 39.55 39.55 39.55 39.55 39.55 39.55 39.55 39.55 39.55 39.55 39.55 39.55 39.55 39.55 39.55 39.55 39.55 39.55 39.55 39.55 39.55 39.55 39.55 39.55 39.55 39.55 39.55 39.55 39.55 39.55 39.55 39.55 39.55 39.55 39.55 39.55 39.55 39.55 39.55 39.55 39.55 39.55 39.55 39.55 39.55 39.55 39.55 39.55 39.55 39.55 39.55 39.55 39.55 39.55 39.55 39.55 39.55 39.55 39.55 39.55 39.55 39.55 39.55 39.55 39.55 39.55 39.55 39.55 39.55 39.55 39.55 39.55 39.55 39.55 39.55 39.55 39.55 39.55 39.55 39.55 39.55 39.55 39.55 39.55 39.55 39.55 39.55 39.55 39.55 39.55 39.55 39.55 39.55 39.55 39.55 39.55 39.55 39.55 39.55 39.55 39.55 39.55 39.55 39.55 39.55 39.55 39.55 39.55 39.55 39.55 39.55 39.55 39.55 39.55 39.55 39.55 39.55 39.55 39.55 39.55 39.55 39.55 39.55 39.55 39.55 39.55 39.55 39.55 39.55 39.55 39.55 39.55 39.55 39.55 39.55 39.55 39.55 39.55 39.55 39.55 39.55 39.55 39.55 39.55 39.55 39.55 39.55 39.55 39.55 39.55 39.55 39.55 39.55 39.55 39.55 39.55 39.55 39.55 39.55 39.55 39.55 39.55 39.55 39.55 39.55 39.55 39.55 39.55 39.55 39.55 39.55 39.55 39.55 39.55 39.55 39.5	5 866 873 6 873 800 8 890 84 8 800 884 8 800 84 8 800 844 8 800 844 8 800 844 8 800 844 8 800 844 8 800 844 8 800 844 8 800 844 8 8 866 8 8 8 8 8 8 8 8 8 8 8 8 8 8 8 8 8 8 8 8 8 8 8 8 8 8 8 8 8 8 8 8 8 8 8 8	NT 5.07 7.26 5.79 0.84 5.57 3.83 3.99 3.39 3.39 3.39 3.10 3.39 3.29 3.10 3.85 5.34 4.20 5.35 5.84 4.20 2.94 4.20 5.35 5.34 5.35 5.34 5.22 2.94 4.20 5.21 1.322 2.94 1.99 5.10	PCT 432 444 450 458 456 458 456 458 456 458 456 458 456 458 456 457 460 435 460 435 459 467 461 452 463 459 467 461 466 458 469 466 443 449 443 466	1	HADE 8,28 8,28 8,96 9,95 9,11,59 9,85 9,35 9,35 9,35 9,35 10,037 9,961 9,95 9,35 10,037 9,961 9,95 9,935 9,935 9,948 10,04 9,918 10,12 9,918 10,12 9,918 8,839 9,85 8,889 10,05 9,95 9,85 9,85 9,85 9,85 9,95 9,12 9,12 9,12 9,12 9,12 9,12 9,12 9,12	ATT 24.43 30.5 26.92 27.22 25.5 27.7 25.22 25.5 27.7 25.2 29.1 29.1 29.2 22.7 28.0 29.2 22.7 28.0 29.2 27.3 28.0 29.2 29.2 27.3 28.0 29.2 29.2 27.2 29.1 29.2 27.2 29.2 27.2 27.2 29.1 29.2 27.2 27.2 27.2 27.2 27.2 27.2 27.2	919217096973378438921353302825	PCT 338 3357 3352 3369 3369 3369 3363 3363 3363 3353 3353 3353 3353 3353 3354 3353 3354 3353 3364 3354 3354 3354 3354 3354 3357 3369 3375 3375 3375 3375 3375 3375 3375 3375 3375 3375 3375 3375 3375 3375 3375 3375 3375 3375 3375 3375 3375 3375 3375 3375 3375 3375 3375 3375 3375 3375 3375 3375 3375 3375 3375 3375 3375 3375 3375 3375 3375 3375 3375 3375 3375 3375 3375 3375 3375 3375 3375 3375 3375 3375 3375 3375 3375 3375 3375 3375 3375 3375 3375 3375 3375 3375 3375 3375 3375 3375 3375 3375 3375 3375 3375 3375 3375 3375 3375 3375 3375 3375 3375 3375 3375 3375 3375 3375 3375 3375 3375 3375 3375 3375 3375 3375 3375 3375 3375 3375 3375 3376 3375 3376 3375 3376 3375 3376 3375 3370 3376 3377 3377 3377 3377 3377 3377 3377 3377 3377 3377 3377 3377 3377 3377 3377 3377 3377 3377 3377 3377 3377 3377 3377 3377 3377 3377 3377 3377 3377 3377 3377 3377 3377 3354 3358 3358 3358 3358 3358 3358 3358 3358 3358 3358 3358 3358 3358 3358 3358 3358 3358 3358 3358 3358 3358 3358 3358 3358 3358 3358 3358 3358 3358 3358 3358 3358 3358 3358 3358 3358 3358 3358 3358 3358 3358 3358 3358 3358 3358 3358 3358 3358 3358 3358 3358 3358 3358 3358 3358 3358 3358 3358 3358 3358 3358 3358 3358 3358 3358 3358 3358 3358 3358 3358 3358 3358 3358 3358 3358 3358 3358 3358 3358 3358 3358 3358 3358 3358 3358 3358 3358 3358 3358 3358 3358 3358 3358 3358 3358 3358 3358 3358 3358 3358 3358 3358 3358 3358 3358 3358 3358 3358 3358 3358 3358 3358 3358 3358 3358 3358 3358 3358 3358 3358 3358 3358 3358 3358 3358 3358 3358 3358 3358 3358 3358 3358 3358 3358 3358 3358 3358 3358 3358 3358 3358 3358 3358 3358 3358 3358 3358 3358 3358 3358 3358 3358 3358 3358 3358 3358 3358 3358 3358 3358 3358 3358 3358 3358 3358 3358 3358 3358 3358 33	1 1 1 1 1 1 1 1 1 1 1 1 1 1	ADE 6.66 6.66 9.28 4.60 5.50 7.21 7.11 6.41 7.26 8.09 8.05 8.02 8.28 8.02 8.28 8.02 7.85 7.70 8.70 7.38 0.22 8.50 7.38 0.27 8.60 7.38 0.27 8.80 8.85 2.55 8.16	ATT 22.002 24.999 18.22 18.920 20.02 24.999 18.22 18.920 20.00 22.21 21.88 22.000 22.21 21.88 23.22 23.31 23.399 23.22 23.31 23.399 23.31 23.399 23.31 23.399 23.31 23.31 24.999 23.22 24.999 23.22 23.31 23.22 24.999 23.22 23.31 23.22 24.999 23.22 23.31 23.22 24.999 23.22 23.31 23.22 24.999 23.22 23.31 23.22 23.31 23.22 24.999 23.22 23.31 23.22 24.999 23.22 23.31 23.22 24.999 23.22 23.31 23.22 24.999 23.22 23.31 23.22 20.22 21.89 23.23 23.299 23.21 24.999 23.22 24.999 23.22 23.31 23.22 20.27 24.999 23.22 24.999 23.22 23.31 23.22 20.27 24.999 23.22 23.31 20.009 20.27 21.89 23.22 23.31 20.009 20.27 21.89 20.009 23.22 23.31 20.009 20.27 21.89 20.20 20.27 21.89 23.22 20.27 21.89 20.20 20.27 21.89 20.20 20.27 21.89 20.20 20.27 21.89 20.20 20.27 21.89 20.20 20.27 20.27 20.27 20.27 20.27 20.27 20.27 20.27 20.27 20.27 20.27 20.27 20.27 20.27 20.27 20.27 20.27 20.27 20.27 20.27 20.27 20.27 20.27 20.77 20.77 20.77 20.77 20.77 20.77 20.77 20.77 20.77 20.77 20.77 20.77 20.77 20.77 20.77 20.77 20.77 20.77 20.77 20.77 20.77 20.77 20.77 20.77 20.77 20.77 20.77 20.77 20.77 20.77 20.77 20.77 20.77 20.77 20.77 20.77 20.77 20.77 20.77 20.77 20.77 20.77 20.77 20.77 20.77 20.77 20.77 20.77 20.77 20.77 20.77 20.77 20.77 20.77 20.77 20.77 20.77 20.77 20.77 20.77 20.77 20.77 20.77 20.77 20.77 20.77 20.77 20.77 20.77 20.77 20.77 20.77 20.77 20.77 20.77 20.77 20.77 20.77 20.77 20.77 20.77 20.77 20.77 20.77 20.77 20.77 20.77 20.77 20.77 20.77 20.77 20.77 20.77 20.77 20.77 20.77 20.77 20.77 20.77 20.77 20.77 20.77 20.77 20.77 20.77 20.77 20.77 20.77 20.77 20.77 20.77 20.77 20.77 20.77 20.77 20.77 20.77 20.77 20.77 20.77 20.77 20.77 20.77 20.77 20.77 20.77 20.77 20.77 20.77 20.77 20.77 20.77 20.77 20.77 20.77 20.77 20.77 20.77 20.77 20.77 20.77 20.77 20.77 20.77 20.77 20.77 20.77 20.77 20.77 20.77 20.77 20.77 20.77 20.77 20.77 20.77 20.77 20.77 20.77 20.77 20.77 20.77 20.77 20.77 20.77 20.77 20.77 20.77 20.77 20.77 20.77 20.77 20.77 20.77 20.77 20.77 20.77 20.77 20.77 20.77 20.77 20.77 20.77 20.77 20.77 20.77 20.77 20.77 20.77 20.77 20.77 20	7200044665588855888566774004448844100499664	CT 755 772 769 777 777 777 777 777 777 777 777 777	OFF 11.51 10.68 8.93 10.22 11.00 8.93 8.00 9.39 8.00 9.39 8.00 9.20 9.20 9.20 11.74 10.22 9.28 8.87 9.29 9.20 10.22 9.28 10.22 10.22 9.28 10.22 10.22 10.22 10.22 10.22 10.22 10.22 10.22 10.22 10.22 10.22 10.22 10.22 10.22 10.22 10.22 10.22 10.22 10.22 10.22 10.22 10.22 10.22 10.22 10.22 10.22 10.22 10.22 10.22 10.22 10.22 10.22 10.22 10.22 10.22 10.22 10.22 10.22 10.22 10.22 10.22 10.22 10.22 10.22 10.22 10.22 10.22 10.22 10.22 10.22 10.22 10.22 10.22 10.22 10.22 10.22 10.22 10.22 10.22 10.22 10.22 10.22 10.22 10.22 10.22 10.22 10.22 10.22 10.22 10.22 10.22 10.22 10.22 10.22 10.22 10.22 10.22 10.22 10.22 10.22 10.22 10.22 10.22 10.22 10.22 10.22 10.22 10.22 10.22 10.22 10.22 10.22 10.22 10.22 10.22 10.22 10.22 10.22 10.23 10.22 10.22 10.22 10.23 10.22 10.23 10.22 10.23 10.22 10.23 10.25 10.25 10.25 10.25 10.25 10.25 10.25 10.25 10.25 10.25 10.25 10.25 10.25 10.25 10.25 10.25 10.25 10.25 10.25 10.25 10.25 10.25 10.25 10.25 10.25 10.25 10.25 10.25 10.25 10.25 10.25 10.25 10.25 10.25 10.25 10.25 10.25 10.25 10.25 10.25 10.25 10.25 10.25 10.25 10.25 10.25 10.25 10.25 10.25 10.25 10.25 10.25 10.25 10.25 10.25 10.25 10.25 10.55 10.55 10.55 10.55 10.55 10.55 10.55 10.55 10.55 10.55 10.55 10.55 10.55 10.55 10.55 10.55 10.55 10.55 10.55 10.55 10.55 10.55 10.55 10.55 10.55 10.55 10.55 10.55 10.55 10.55 10.55 10.55 10.55 10.55 10.55 10.55 10.55 10.55 10.55 10.55 10.55 10.55 10.55 10.55 10.55 10.55 10.55 10.55 10.55 10.55 10.55 10.55 10.55 10.55 10.55 10.55 10.55 10.55 10.55 10.55 10.55 10.55 10.55 10.55 10.55 10.55 10.55 10.55 10.55 10.55 10.55 10.55 10.55 10.55 10.55 10.55 10.55 10.55 10.55 10.55 10.55 10.55 10.55 10.55 10.55 10.55 10.55 10.55 10.55 10.55 10.55 10.55 10.55 10.55 10.55 10.55 10.55 10.55 10.55 10.55 10.55 10.55 10.55 10.55 10.55 10.55 10.55 10.55 10.55 10.55 10.55 10.55 10.55 10.55 10.55 10.55 10.55 10.55 10.55 10.55 10.55 10.55 10.55 10.55 10.55 10.55 10.55 10.55 10.55 10.55 10.55 10.55 10.55 10.55 10.55 10.55 10.55 10.55 10.55 10.55 10.55 10.55 10.55 10.55 10.55 10.55 10.55 10.55 10.55 10.55 10.55 10.55		DEF 4.99 3.3.776 5.2.90 3.2.655 5.2.90 3.2.655 5.1.41 4.899 3.3.555 5.2.93 3.2.55 5.1.41 4.89 3.3.55 5.2.93 3.2.57 3.3.55 5.4.8 2.9.3 2.9.3 2.4.163 3.3.88 2.9.77 3.105 5.4.17 3.8.88 2.7.77 3.2.77 3.2.77 3.3.88 2.2.77 3.3.88 2.2.77 3.3.88 2.2.77 3.3.88 3.2.77 3.3.88 3.2.77 3.3.88 3.2.77 3.3.88 3.2.77 3.3.88 3.2.77 3.3.88 3.2.77 3.3.88 3.2.77 3.3.88 3.2.77 3.3.88 3.2.77 3.3.88 3.2.77 3.3.88 3.2.77 3.3.88 3.2.77 3.3.88 3.2.77 3.3.88 3.2.77 3.3.88 3.2.77 3.3.88 3.2.77 3.3.88 3.2.77 3.3.88 3.2.77 3.3.88 3.2.77 3.3.88 3.2.77 3.3.88 3.2.77 3.3.88 3.2.77 3.3.88 3.2.77 3.3.88 3.2.77 3.3.88 3.2.77 3.3.88 3.2.77 3.3.88 3.2.77 3.3.88 3.2.77 3.3.88 3.2.77 3.3.88 3.2.77 3.3.88 3.2.75 3.2.75 3.2.75 3.2.75 3.2.75 3.2.75 3.2.75 3.2.75 3.2.75 3.2.75 3.2.75 3.2.75 3.2.75 3.2.75 3.2.75 3.2.75 3.2.75 3.2.75 3.2.75 3.2.75 3.2.75 3.2.75 3.2.75 3.2.75 3.2.75 3.2.75 3.2.75 3.2.75 3.2.75 3.2.75 3.2.75 3.2.75 3.2.75 3.2.75 3.2.75 3.2.75 3.2.75 3.2.75 3.2.75 3.2.75 3.2.75 3.2.75 3.2.75 3.2.75 3.2.75 3.2.75 3.2.75 3.2.75 3.2.75 3.2.75 3.2.75 3.2.75 3.2.75 3.2.75 3.2.75 3.2.75 3.2.75 3.2.75 3.2.75 3.2.75 3.2.75 3.2.75 3.2.75 3.2.75 3.2.75 3.2.75 3.2.75 3.2.75 3.2.75 3.2.75 3.2.75 3.2.75 3.2.75 3.2.75 3.2.75 3.2.75 3.2.75 3.2.75 3.2.75 3.2.75 3.2.75 3.2.75 3.2.75 3.2.75 3.2.75 3.2.75 3.2.75 3.2.75 3.2.75 3.2.75 3.2.75 3.2.75 3.2.75 3.2.75 3.2.75 3.2.75 3.2.75 3.2.75 3.2.75 3.2.75 3.2.75 3.2.75 3.2.75 3.2.75 3.2.75 3.2.75 3.2.75 3.2.75 3.2.75 3.2.75 3.2.75 3.2.75 3.2.75 3.2.75 3.2.75 3.2.75 3.2.75 3.2.75 3.2.75 3.2.75 3.2.75 3.2.75 3.2.75 3.2.75 3.2.75 3.2.75 3.2.75 3.2.75 3.2.75 3.2.75 3.2.75 3.2.75 3.2.75 3.2.75 3.2.75 3.2.75 3.2.75 3.2.75 3.2.75 3.2.75 3.2.75 3.2.75 3.2.75 3.2.75 3.2.75 3.2.75 3.2.75 3.2.75 3.2.75 3.2.75 3.2.75 3.2.75 3.2.75 3.2.75 3.2.75 3.2.75 3.2.75 3.2.75 3.2.75 3.2.7	TOT 46.5 43.8 44.5 43.8 44.4 44.4 44.4 44.4 44.4 44.4 44.4 44.4 44.4 43.5 44.4 43.5 44.2 43.5 44.2 43.1 44.2 43.1 44.2 43.1 44.2 43.1 44.2 43.1 44.2 43.1 44.2 43.1 44.2 43.1 44.2 43.1 44.2 44.4 43.1 44.2 44.2 44.2 44.2 44.4 44.4 44.2 44.2 44.4 44.2 <	084608210906734194133528507670	AST 22.05 22.57 23.02 24.54 23.62 24.68 21.26 24.68 21.26 22.71 22.12 22.71 22.13 22.74 22.73 22.74 22.73 22.74 22.73 22.61 22.67 23.12 23.61 22.67 23.61 22.67 23.61 22.67 23.61 22.67 23.61 22.67 23.61 21.78 4 22.67 23.61 21.78 21.78 21.78 21.78 21.78 21.78 21.78 21.78 21.78 21.78 21.78 21.78 21.78 21.78 21.78 21.78 21.78 21.78 21.78 21.78 21.78 21.78 21.78 21.78 21.78 21.78 21.78 21.78 21.78 21.78 21.78 21.78 21.78 21.78 21.78 21.78 21.78 21.78 21.78 21.78 21.78 21.78 21.78 21.78 21.78 21.78 21.78 21.78 21.78 21.78 21.78 21.78 21.78 21.78 21.78 21.78 21.78 21.78 21.78 21.78 21.78 21.78 21.78 21.78 21.78 21.78 21.78 21.78 21.78 21.78 21.78 21.78 21.78 21.78 21.78 21.78 21.78 21.78 21.78 21.78 21.78 21.78 21.78 21.78 21.78 21.78 21.78 21.78 21.78 21.78 21.78 21.78 21.78 21.78 21.78 21.78 21.78 21.78 21.78 21.78 21.78 21.78 21.78 21.78 21.78 21.78 21.78 21.78 21.78 21.78 21.78 21.78 21.78 21.78 21.78 21.78 21.78 21.78 21.78 21.78 21.78 21.78 21.78 21.78 21.78 21.78 21.78 21.78 21.78 21.78 21.78 21.78 21.78 21.78 21.78 21.78 21.78 21.78 21.78 21.78 21.78 21.78 21.78 21.78 21.78 21.78 21.78 21.78 21.78 21.78 21.78 21.78 21.78 21.78 21.78 21.78 21.78 21.78 21.78 21.78 21.78 21.78 21.78 21.78 21.78 21.78 21.78 21.78 21.78 21.78 21.78 21.78 21.78 21.78 21.78 21.78 21.78 21.78 21.78 21.78 21.78 21.78 21.78 21.78 21.78 21.78 21.78 21.78 21.78 21.78 21.78 21.78 21.78 21.78 21.78 21.78 21.78 21.78 21.78 21.78 21.78 21.78 21.78 21.78 21.78 21.78 21.78 21.78 21.78 21.78 21.78 21.78 21.78 21.78 21.78 21.78 21.78 21.78 21.78 21.78 21.78 21.78 21.78 21.78 21.78 21.78 21.78 21.78 21.78 21.78 21.78 21.78 21.78 21.78 21.78 21.78 21.78 21.78 21.78 21.78 21.78 21.78 21.78 21.78 21.78 21.78 21.78 21.78 21.78 21.78 21.78 21.78 21.78 21.78 21.78 21.78 21.78 21.78 21.78 21.78 21.78 21.78 21.78 21.78 21.78 21.78 21.78 21.78 21.78 21.78 21.78 21.78 21.78 21.78 21.78 21.78 21.78 21.78 21.78 21.78 21.78 21.78 21.78 21.78 21.78 21.78 21.78 21.78 21.78 21.78 21.78 21.78 21.78 21.78 21.78 21.78 21.78 21.78 21.78 21.78 21.78 21.78 21.78 21.78	PF 18.222.50 20.322 20.33 19.88 18.75 20.61 19.44 20.11 17.44 19.53 20.44 19.56 22.33 18.56 22.33 18.56 22.32 20.50 19.22 20.50 19.22 20.50 19.22 20.50 19.22 20.50 19.22 20.50 19.50 20.32 20.50 20.50 20.50 20.50 20.50 20.50 20.50 20.50 20.50 20.50 20.50 20.50 20.50 20.50 20.50 20.50 20.50 20.50 20.50 20.50 20.50 20.50 20.50 20.50 20.50 20.50 20.50 20.50 20.50 20.50 20.50 20.50 20.50 20.50 20.50 20.50 20.50 20.50 20.50 20.50 20.50 20.50 20.50 20.50 20.50 20.50 20.50 20.50 20.50 20.50 20.50 20.50 20.50 20.50 20.50 20.50 20.50 20.50 20.50 20.50 20.50 20.50 20.50 20.50 20.50 20.50 20.50 20.50 20.50 20.50 20.50 20.50 20.50 20.50 20.50 20.50 20.50 20.50 20.50 20.50 20.50 20.50 20.50 20.50 20.50 20.50 20.50 20.50 20.50 20.50 20.50 20.50 20.50 20.50 20.50 20.50 20.50 20.50 20.50 20.50 20.50 20.50 20.50 20.50 20.50 20.50 20.50 20.50 20.50 20.50 20.50 20.50 20.50 20.50 20.50 20.50 20.50 20.50 20.50 20.50 20.50 20.50 20.50 20.50 20.50 20.50 20.50 20.50 20.50 20.50 20.50 20.50 20.50 20.50 20.50 20.50 20.50 20.50 20.50 20.50 20.50 20.50 20.50 20.50 20.50 20.50 20.50 20.50 20.50 20.50 20.50 20.50 20.50 20.50 20.50 20.50 20.50 20.50 20.50 20.50 20.50 20.50 20.50 20.50 20.50 20.50 20.50 20.50 20.50 20.50 20.50 20.50 20.50 20.50 20.50 20.50 20.50 20.50 20.50 20.50 20.50 20.50 20.50 20.50 20.50 20.50 20.50 20.50 20.50 20.50 20.50 20.50 20.50 20.50 20.50 20.50 20.50 20.50 20.50 20.50 20.50 20.50 20.50 20.50 20.50 20.50 20.50 20.50 20.50 20.50 20.50 20.50 20.50 20.50 20.50 20.50 20.50 20.50 20.50 20.50 20.50 20.50 20.50 20.50 20.50 20.50 20.50 20.50 20.50 20.50 20.50 20.50 20.50 20.50 20.50 20.50 20.50 20.50 20.50 20.50 20.50 20.50 20.50 20.50 20.50 20.50 20.50 20.50 20.50 20.50 20.50 20.50 20.50 20.50 20.50 20.50 20.50 20.50 20.50 20.50 20.50 20.50 20.50 20.50 20.50 20.50 20.50 20.50 20.50 20.50 20.50 20.50 20.50 20.50 20.50 20.50 20.50 20.50 20.50 20.50 20.50 20.50 20.50 20.50 20.50 20.50 20.50 20.50 20.50 20.50 20.50 20.50 20.50 20.50 20.50 20.50 20.50 20.50 20.50 20.50 20.50 20.50 20.50 20.50 20.50 20.50 20.50 20.50 20.50 20.5		DQ 0.06 1.17 1.12 1.11 1.07 1.07 1.07 1.07 1.07 1.04 1.05 1.13 1.04 1.05 1.13 1.04 1.05 1.13 1.04 1.05 1.13 1.04 1.05 1.13 1.04 1.05 1.13 1.04 1.05 1.13 1.04 1.05 1.13 1.04 1.05 1.13 1.04 1.05 1.13 1.04 1.05 1.13 1.04 1.05 1.13 1.04 1.05 1.13 1.04 1.05 1.13 1.04 1.05 1.13 1.04 1.05 1.13 1.04 1.05 1.13 1.04 1.05 1.13 1.04 1.05 1.13 1.04 1.05 1.13 1.04 1.05 1.13 1.04 1.05 1.13 1.04 1.05 1.13 1.04 1.15 1.12 1.13 1.04 1.15 1.12 1.13 1.04 1.15 1.12 1.13 1.04 1.15 1.12 1.15 1.12 1.15 1.12 1.15 1.12 1.07 1.13 1.04 1.15 1.12 1.07 1.13 1.04 1.15 1.12 1.07 1.13 1.04 1.15 1.12 1.07 1.13 1.04 1.15 1.12 1.07 1.13 1.04 1.15 1.12 1.07 1.13 1.04 1.15 1.12 1.07 1.12 1.07 1.13 1.04 1.15 1.12 1.07 1.12 1.07 1.13 1.07 1.12 1.07 1.13 1.07 1.12 1.07 1.13 1.07 1.13 1.07 1.12 1.07 1.12 1.07 1.12 1.07 1.12 1.07 1.12 1.07 1.12 1.07 1.12 1.04 1.07 1.07 1.07 1.07 1.07 1.04 1.07 1.07 1.07 1.04 1.07 1.07 1.04 1.04 1.07 1.07 1.04 1.04 1.07 1.04 1.04 1.07 1.07 1.04 1.04 1.04 1.04 1.04 1.07 1.04 1.04 1.04 1.04 1.04 1.04 1.04 1.04	STL 8.61 9.00 9.51 6.57 7.34 7.28 8.00 6.52 8.60 8.60 8.60 8.60 8.51 7.64 8.51 7.67 8.59 8.59 8.59 8.59 8.59 8.59 8.59 8.59	TC 165. 13:3.13.13.13.13.13.13.13.13.13.13.14.14.13.11.11.12.15.15.14.14.13.11.11.12.13.11.11.13.11.11.13.11.11.13.11.11.11.	15 399 32 006 400 6094 998 761 506 994 222 499 286 770 265 993 777 04 13 90 833 964 463 13	BLK 5.17 5.18 5.57 5.49 4.61 3.493 4.93 4.93 5.57 5.04 4.26 4.26 4.26 4.26 4.23 4.93 4.93 5.57 5.04 4.26 4.26 4.26 4.26 5.37 5.07 5.08 4.26 5.27 5.09 4.21 5.27 5.20 5.27 5.20 4.21 5.20 5.27 5.20 5.20 5.20 5.20 5.20 5.20 5.20 5.20	PTS 99.2 104.0 105.4 112.5 104.7 102.4 104.7 102.2 100.2 107.2 104.4 105.3 104.4 105.3 104.4 105.3 104.4 105.6 106.4 108.6 108.1 108.5 108.1 108.5 108.1 108.5 108.1 108.5 108.1 102.6 96.8 107.4
ONE TEAM BOTH TEAMS		39.05 78.10	5 85) 17	5.41 0.82	.457 .457	1	9.65 19.31	27.0 54.0	00	.358 .358	1 3	7.84 5.68	23.1 46.2	1	772 772	10.14 20.27	3	3.38 6.76	43.5 87.0	1 3	22.63 45.25	19.90 39.80		.09 .18	7.70 15.41	13. 27.	95 90	4.74 9.49	105.6 211.2
TEAMS' 3 Points/game FG pct. 3-pt FG pct. Off, Reb/gm Rebounds/game Assaists/game Steals/game Turnovers/gm Biocks/gm Du/game	ATL 22 18 28 23 14 10	BOS 7 16 3 14 22 27 4 18 8 23 21 11t	BRK 12 24 9 26 26t 1t 10 20 21 29 18 25 20t	CHA 16 26 1 18 26t 4 16 11 27 1 17 1 14t	23 25 6 24 2 9 3 14 15 12 16 2 3t	CLE 4 5 23 2 21 7t 12 13 30 14 25 4 20t	DAL 30 29 4 16 30 30 27 19 2 30 9t 20t	DEN 3 6 17 11 5 6 2 2 8 23 27 9t 2	DET 26 22 29 28 8 5 4 24 25t 3 29 3 3t	1 11 3 20 3 7 1 22 12 3t	HOU 2 12 20 15 9 15 8 3 8 25 20 15 7t	15 10 2 4 23 21 26 16t 9 16 9 16 9 13 14t	LAC 6 2 7 7 24 11 21 15 20 7 21 14 3t	LAL 17 21 22 7 26 17 26 5 26 28 22 14t	MEM 29 30 13 17 10 27 24 21 13 6 22 29 28t	21 15 30 12 11 20 15 22 22 11 3 20	MIL 20 4 19 10 25 28 29 5 10 18 6 17 14t	13 1 8 5 20 1 6 29 1 9 1 12 1 19 19	IO NY 18t 18t 20 23 22 10 19 21 29 3 1t 15 12 19 16 23 5 17 5 4 5 19 7t 27	OK 11 17 26 30 1 7t 1 25 14 24 100 24 111	27 28 25 29 17t 16 20 18 24 9 15	PHI 25 27 18 25 17t 19 23 8 3 30 7 28 25	PHO 919 15 27 4 18 6 29 6 27 13 30 30	POF 8 14 14 6 15 14 25t 15 10t 26 28t	SAC 24 13 16 5 28 25 28 16t 17 21 26 18 23t	SA 14 7 1 16 12 11 7 11 10 2 7 1	TOR 10 11 8 13 12 23 18 30 4 4 12 23 11t	UTA 28 9 24 9 19 13 19 28 29 13 8 8 14t	WAS 5 3 12 8 13 24 22 6 2 20 24 27 26
	NTS ATL 10	BOS				5, F CLE 20	DAL				HOU	IND	GU LAC	LAL 28			MIL 9	MIN N 18t 1	IO NY	ок 16		24	PHO 30	POF	SAC	SA 2	TOR	UTA	WAS
Points/game FG pct. FT pct. 3-pt FG pct. Off. Reb./gm Def. Reb./gm Rebounds/game Steals/game Turnovers/gm Blocks/gm Pers.Fouls/gm DQ/game	5 16 16 22	15 9 2 25 20 25 12 17 17 23 11 6t	29 18 15 22 27t 29 29 16 30 21 30 9 10t	13 15 21 25 3 26 22 28 2 23 28t 15 16t	14 11 6 17t 12 13 23 10 20 12 25 16t	20 16 20 18 27t 16 20 29 8t 28 8 6 23t	4 27 18 29 2 27 24 5 1 6t 2 1 16t	27 29 26 28 7 3 4 25 22 30 15 13 4t	20 25 21 1 25 10 21 4 27 6 30 29t	11 3 1 30 6 14 14 28 1 4 22 27t	26 23 23 4 23 17 19 27 24 5 17 8 4t	14 10 30 13 24 19 21 11 20 6t 16 20 14	12 11 17 8 14t 13 12 17 7 22 1 1 2t	20 30 5 26 17t 23 23 30 25t 11 26 28 10t	3 32 11 6 11 7 3 6 13 18 4 6t	5 7 27 3 14t 18 15 2 5 19 14 27 23t	17 12 10 19 8 8 26 13 9 9 24	28 8 23 10 2	8 13 9 7 21 29 30 14 30 26 20 8t 11 15 16 25 7 10t 23 29	19 6 14 5 4	24 8 28 28 22 16 24 20	24 21 19 15 26 24 27 13 27 4 27 19 16t	30 26 28 30 16 21 18 10 21 8 25 2 23t	25 12 29 27 12 22 17 4 19 26 24 16 27t	101 22 22 19 11 10 9 24 23 15 21 14 6t	24 14 59 55 614 12 517 29t	6 24 12 13 7 6 8t 3 10 13 10 23t	2 10 17 4 2 1 1 8t 29 3 12 15	24 1 20 9 11 15 12 3 10t 18 2t
COMBINA Pts/game/diff. Off. Reb. Pct. Def. Reb. Pct. Total Reb. Pct.	ATL 19 15 19 16	BOS 8 25 27 27	29 28 18 29	CHA 15 27 2 18	CHI 14 4 11 4	CLE 7 20 22 21	DAL 23 30 7 28	DEN 12 2 5 2	DET 21 12 1 3	GS 1 18 29 22	ST HOU 3 10 21 14	17 17 24 25 26	4 23 10 20	AN 30 7 23 11	MEM 13 9 8 7	MIA	MIL	MIN N 20 2 3 2 20 1 5 3	IO NV	OK 11	C ORL	PHI 27 19 28 23	26 6 15 6	POF 18 17 12 15	25 26 17 24	SA 2 14 6 9	TOR 5 8 16 10	UTA 6 16 4 8	WAS 9 13 24 17

Kia NBA Most Valuable Player Award. Kia NBA Rookie of the Year Award. Kia NBA Defensive Player of the Year A Kia NBA Sixth Man Award. Kia NBA Most Improved PlayerJ. J. Walter Kennedy Citizenship Award NBA Sportsmanship Award. Twyman-Stokes Teammate of the Year / NBA Cares Community Assist Award NBA Cares Community Assist Award NBA Cares Gommunity Avard NBA Austra Game Most Valuable Playe Bill Russell NBA Finals Most Valuable Playe Strong Award	ward Award r ayer						Malcolm Brogdon, Milwauke Draymond Green, Golden State V 	e Bucks Varriors Rockets e Bucks avaliers Hornets avericks Celtics Rockets Varriors Pelicans Varriors
2016-17 ALL-NBA TEAMS		G	Russell Westbrook, O	klahoma City (9	9) 498	G	Isaiah Thomas, Boston	236
First Team votes in parentheses. FIRST TEAM Pos. Player F LeBron James, Cleveland (99) F Kawhi Leonard, San Antonio (96) C Anthony Davis, New Orleans (45) G James Harden, Houston (100) G DeMar DeRozan, Toronto	Pts. 498 490 343 500 62	Pos. F C G	DND TEAM Player Giannis Antetokounm Kevin Durant, Golden Rudy Gobert, Utah (4 Stephen Curry, Golde	State (3) 3)	Pts. 258 239 339 290		D TEAM Player Draymond Green, Golden State (4) Jimmy Butler, Chicago DeAndre Jordan, L.A. Clippers (3) John Wall, Washington	Pts. 134 102 54 125
2016-17 NBA ALL-DEFENSIV First Team votes in parentheses. FIRST TEAM Pos. Player F Draymond Green, Golden S F Kawhi Leonard, San Antonic C Rudy Gobert, Utah (97) G Chris Paul, LA. Clippers (6 G Patrick Beverley, Houston (7	itate (99) o (93) 1)		Pts. 198 192 196 140 110	SECOND T Pos. F C G G	Player Andre Ro Giannis A Anthony E Tony Aller	avis, No.	ew Orleans	Pts. 53 35 58 80 68

2016-17 AWARD WINNERS

2016-17 NBA ALL-ROOKIE TEAM

First Team votes in parentheses. Chosen without regard to position.

FIRST TEAM

April:

Player		
Malcolm	Brogdon, Milwaukee (100)	
Dario Sa	ric, Philadelphia (100)	
Joel Emb	biid, Philadelphia (82)	
Buddy H	ield, Sacramento (63)	
	mangomez, New York (44)	

SECOND TEAM Pts. 200 200 171 Player Jamal Murray, Denver (34) Jaylen Brown, Boston (24) Marquese Chriss, Phoenix (20) 154 128 Brandon Ingram, L.A. Lakers (11) Yogi Ferrell, Dallas (7)

2016-17 MONTHLY AWARD WINNERS

KIA NBA PLA	YERS OF THE MONTH	COACHE October/
November:	LeBron James, Cleveland (Eastern) Russell Westbrook, Oklahoma City (Western)	Novembe
December:	John Wall, Washington (Eastern) James Harden, Houston (Western)	Decembe
January:	Isaiah Thomas, Boston (Èastern) Stephen Curry, Golden State (Western - tie)	January:
February:	Kevin Durant, Golden State (Western - tie) LeBron James, Cleveland (Eastern)	February
March:	Russell Westbrook, Oklahoma City (Western) Giannis Antetokounmpo, Milwaukee (Eastern)	March:
	Damian Lillard, Portland (Western)	April:
April:	Paul George, Indiana (Eastern) Chris Paul, L.A. Clippers (Western)	00000
		COMMU
October/	KIES OF THE MONTH	October: Novembe
November:	Joel Embiid, Philadelphia (Eastern) Jamal Murray, Denver (Western)	Decembe January:
December:	Joel Embiid, Philadelphia (Eastern) Buddy Hield, New Orleans Pelicans (Western)	February: March:
January:	Joel Émbiid, Philadelphia (Eastern) Marguese Chriss, Phoenix (Western)	April:
February:	Dario Saric, Philadelphia (Eastern) Yoqi Ferrell, Dallas (Western)	
March:	Dario Saric, Philadelphia (Eastern)	X.

Buddy Hield, Sacramento (Western)

Willy Hernangomez, New York (Eastern)

COACHES OF October/	THE MONTH
November:	Tyronn Lue, Cleveland (Eastern) Steve Kerr, Golden State (Western)
December:	Dwane Casey, Toronto (Eastern) Mike D'Antoni, Houston (Western)
January:	Scott Brooks, Washington (Eastern) Steve Kerr, Golden State (Western)
February:	Eric Spoelstra, Miami (Eastern) Gregg Popovich, San Antonio (Western)
March:	Jason Kidd, Milwaukee (Eastern) Terry Stotts, Portland (Western)
April:	Nate McMillan, Indiana (Eastern) Doc Rivers, L.A. Clippers (Western)

COMMUNITY ASSIST AWARD October

October:	Tobias Harris, Detroit
November:	CJ McCollum, Portland
December:	Isaiah Thomas, Boston
January:	Zach Randolph, Memphis
February:	Elfrid Payton, Orlando
March:	Jrue Holiday, New Orleans
April:	Jimmy Butler, Chicago



EASTERN CONFERENCE FIRST ROUND

BOSTON VS. CHICAGO

(CELTICS WIN 4-2) Apr. 16 CHI 106 at BOS 102 Apr. 18 CHI 111 at BOS 97 Apr. 21 BOS 104 at CHI 87 Apr. 23 BOS 104 at CHI 95 Apr. 26 CHI 97 at BOS 108 Apr. 28 BOS 105 at CHI 83

CLEVELAND VS. INDIANA (CAVS WIN 4-0)

Apr. 15 IND 108 at CLE 109 Apr. 17 IND 111 at CLE 117 Apr. 20 CLE 119 at IND 114 Apr. 23 CLE 106 at IND 102

TORONTO VS. MILWAUKEE

(RAPTORS WIN 4-2) Apr. 15 MIL 97 at TOR 83 Apr. 18 MIL 100 at TOR 106 Apr. 20 TOR 77 at MIL 104 Apr. 22 TOR 87 at MIL 76 Apr. 24 MIL 93 at TOR 118 Apr. 27 TOR 92 at MIL 89

WASHINGTON VS. ATLANTA

(WIZARDS WIN 4-2) Apr. 16 ATL 107 at WAS 114 Apr. 19 ATL 101 at WAS 109 Apr. 22 WAS 98 at ATL 116 Apr. 24 WAS 101 at ATL 111 Apr. 26 ATL 99 at WAS 103 Apr. 28 WAS 115 at ATL 99

EASTERN CONFERENCE SEMIFINALS

BOSTON VS. WASHINGTON

(CELTICS WIN 4-3) Apr. 30 WAS 111 at BOS 123 May 2 WAS 119 at BOS 129 May 4 BOS 89 at WAS 116 May 7 BOS 102 at WAS 121 May 10 WAS 101 at BOS 123 May 12 BOS 91 at WAS 92 May 15 WAS 105 at BOS 115

CLEVELAND VS. TORONTO

(CAVS WIN 4-0) May 1 TOR 105 at CLE 116 May 3 TOR 103 at CLE 125 May 5 CLE 115 at TOR 94 May 7 CLE 109 at TOR 102

EASTERN CONFERENCE FINALS

CLEVELAND VS. BOSTON (CAVS WIN 4-1) May 17 CLE 117 at BOS 104 May 19 CLE 130 at BOS 86 May 21 BOS 111 at CLE 108 May 23 BOS 99 at CLE 112 May 25 CLE 135 at BOS 102

WESTERN CONFERENCE FIRST ROUND

GOLDEN STATE VS. PORTLAND (WARRIORS WIN 4-0) Apr. 16 POR 109 at GSW 121 Apr. 19 POR 81 at GSW 110 Apr. 22 GSW 119 at POR 113 Apr. 24 GSW 128 at POR 103

HOUSTON VS. OKLAHOMA CITY (ROCKETS WIN 4-1) Apr. 16 OKC 87 at HOU 118 Apr. 19 OKC 111 at HOU 115 Apr. 21 HOU 113 at OKC 115 Apr. 23 HOU 113 at OKC 109 Apr. 25 OKC 99 at HOU 105

SAN ANTONIO VS. MEMPHIS

(SPURS WIN 4-2) Apr. 15 MEM 82 at SAS 111 Apr. 17 MEM 82 at SAS 96 Apr. 20 SAS 94 at MEM 105 Apr. 22 SAS 108 at MEM 110 Apr. 25 MEM 103 at SAS 116 Apr. 27 SAS 103 at SAS 96

UTAH VS. LOS ANGELES CLIPPERS (UTAH WINS 4-3) Apr. 15 UTA 96 at LAC 95 Apr. 18 UTA 91 at LAC 99 Apr. 21 LAC 111 at UTA 106 Apr. 23 LAC 98 at UTA 105 Apr. 25 UTA 96 at LAC 92 Apr. 28 LAC 98 at UTA 93 Apr. 30 UTA 104 at LAC 91

WESTERN CONFERENCE SEMIFINALS

GOLDEN STATE VS. UTAH (WARRIORS WIN 4-0) May 2 UTA 94 at GSW 106 May 4 UTA 104 at GSW 115 May 6 GSW 102 at UTA 91 May 8 GSW 121 at UTA 95

SAN ANTONIO VS. HOUSTON (SPURS WIN 4-2) May 1 HOU 126 at SAS 99 May 3 HOU 96 at SAS 121 May 5 SAS 103 at HOU 92 May 7 SAS 104 at HOU 125 May 9 HOU 107 at SAS 110 May 11 SAS 114 at HOU 75

WESTERN CONFERENCE FINALS

GOLDEN STATE VS. SAN ANTONIO (WARRIORS WIN 4-0) May 14 SAS 111 at GSW 113 May 16 SAS 100 at GSW 136 May 20 GSW 120 at SAS 108 May 22 GSW 129 at SAS 115

2017 NBA FINALS

GOLDEN STATE VS CLEVELAND (WARRIORS WIN 4-1) June 1 CLE 91 at GSW 113 June 4 CLE 113 at GSW 132 June 7 GSW 118 at CLE 113 June 9 GSW 116 at CLE 137 June 12 CLE 120 at GSW 129



2018 NBA PLAYOFF STRUCTURE



Eight teams from each conference qualify for the NBA Playoffs. The three division winners and the team with the next-best record from each conference will receive the top four seeds and will be ranked Nos. 1-4 according to their regular-season records. The remaining four teams in each conference will be seeded 5-8 according to their won-lost records. In each round of the playoffs, the team with the better regular-season won-lost record gets the home-court advantage.

All rounds of the playoffs are a best-of-seven series. Each best-of-seven series will play 2-2-1-1-1 format.

2016-17 FINAL REGULAR SEASON ATTENDANCE

	HC	ME ATTENDA	NCE	R	OAD ATTENDA	NCE
TEAM	G	ATT	AVG	G	ATT	AVG
Atlanta Hawks	41	654,306	15,959	41	730,479	17,817
Boston Celtics	41	760,690	18,553	41	750,843	18,313
Brooklyn Nets	41	632,608	15,429	41	727,958	17,755
Charlotte Hornets	41	710,643	17,333	41	720,119	17,654
Chicago Bulls	41	888,882	21,680	41	739,359	18,033
Cleveland Cavaliers	41	843,042	20,562	41	779,880	19,021
Dallas Mavericks	41	811,336	19,789	41	718,291	17,519
Denver Nuggets	41	605,585	14,770	41	714,236	17,420
Detroit Pistons	41	655,141	15,979	41	725,680	17,770
Golden State Warriors	41	803,436	19,596	41	779,621	19,015
Houston Rockets	41	695,903	16,973	41	743,761	18,141
Indiana Pacers	41	684,578	16,697	41	731,786	17,848
Los Angeles Clippers	41	782,609	19,088	41	733,478	17,890
Los Angeles Lakers	41	776,917	18,949	41	745,860	18,192
Memphis Grizzlies	41	677,314	16,520	41	723,881	17,656
Miami Heat	41	805,400	19,644	41	730,566	17,819
Milwaukee Bucks	41	648,952	15,828	41	735,056	17,928
Minnesota Timberwolves	41	607,203	14,810	41	742,174	18,102
New Orleans Pelicans	41	663,099	16,173	41	740,577	18,063
New York Knickerbockers	41	810,741	19,774	41	735,028	17,928
Oklahoma City Thunder	41	746,323	18,203	41	753,331	18,374
Orlando Magic	41	727,875	17,753	41	710,690	17,334
Philadelphia 76ers	41	710,557	17,331	41	705,569	17,209
Phoenix Suns	41	708,639	17,284	41	722,367	17,619
Portland Trail Blazers	41	792,029	19,318	41	719,788	17,556
Sacramento Kings	41	721,928	17,608	41	717,065	17,489
San Antonio Spurs	41	755,347	18,423	41	743,388	18,131
Toronto Raptors	41	813,050	19,830	41	734,953	17,926
Utah Jazz	41	806,142	19,662	41	705,701	17,212
Washington Wizards	41	697,107	17,003	41	735.927	17,949
National Basketball Association	1230	21,997,412	17,884	1230	21,997,412	17,884
TOTALS	1230	21,997,412	17,884	1230	21,997,412	17,884

ALL-NBA G LEAGUE TEAMS



FIRST TEAM

Quinn Cook – Canton Vander Blue – Los Angeles Keith Benson – Sioux Falls **Dakari Johnson – Oklahoma City** Edy Tavares – Raptors 905

SECOND TEAM

Josh Magette – Los Angeles Briante Weber – Sioux Falls Abdel Nader – Maine Alex Poythress – Fort Wayne Shawn Long – Delaware

THIRD TEAM

Marcus Georges-Hunt – Maine Axel Toupane – Raptors 905 John Holland – Canton Jalen Jones – Maine Eric Moreland – Canton

2016-17 All-NBA G LEAGUE ALL-ROOKIE TEAM

Isaiah Taylor – Rio Grande Valley David Nwaba – Los Angeles Abdel Nader – Maine Jalen Jones – Maine Alex Poythress – Fort Wayne

2016-17 ALL-NBA G LEAGUE ALL-DEFENSIVE TEAM

Briante Weber – Sioux Falls David Nwaba – Los Angeles Eric Moreland – Canton Keith Benson – Sioux Falls Edy Tavares – Raptors 905



YEAR-BY-YEAR RECORD



	Season	Home	Road	Neutral	Overall
	1967-68	9-19	7-24	7-16	23-59
	1968-69	18-18	6-29	6-5	30-52
	1969-70	22-14	10-26	4-6	36-46
	1970-71	27-13	11-30	0-1	38-44
	1971-72	28-12	18-22	1-1	47-35
	1972-73	16-25	10-29	0-2	26-56
	1973-74	22-19	14-27	0-0	36-46
	1974-75	24-17	19-22	0-0	43-39
	1975-76	31-10	12-29	0-0	43-39
	1976-77	27-14	13-28	0-0	40-42
	1977-78	31-10	16-25	0-0	47-35
	1978-79*	31-10	21-20	0-0	52-30
	1979-80	33-8	23-18	0-0	56-26
	1980-81	22-19	12-29	0-0	34-48
	1981-82	31-10	21-20	0-0	52-30
	1982-83	29-12	19-22	0-0	48-34
	1983-84	32-9	10-31	0-0	42-40
	1984-85	20-21	11-30	0-0	31-51
	1985-86	24-17	7-34	0-0	31-51
	1986-87	25-16	14-27	0-0	39-43
	1987-88	32-9	12-29	0-0	44-38
	1988-89	31-10	16-25	0-0	47-35
	1989-90	30-11	11-30	0-0	41-41
	1990-91	28-13	13-28	0-0	41-41
	1990-91	28-13	13-26		41-41
				0-0 2-0	
	1992-93	32-8	21-19		55-27
	1993-94	37-4	26-15	0-0	63-19
	1994-95	32-9	25-16	0-0	57-25
	1995-96	38-3	26-15	0-0	64-18
	1996-97	31-10	26-15	0-0	57-25
	1997-98	35-6	26-15	0-0	61-21
	1998-99	17-8	8-17	0-0	25-25
	1999-00	24-17	21-20	0-0	45-37
	2000-01	26-15	18-23	0-0	44-38
	2001-02	26-15	19-22	0-0	45-37
	2002-03	25-16	15-26	0-0	40-42
	2003-04	20-20	15-25	2-0	37-45
	2004-05	26-15	26-15	0-0	52-30
	2005-06	22-19	13-28	0-0	35-47
	2006-07	20-21	11-30	0-0	31-51
	2007-08	13-28	7-34	0-0	20-62
	2008-09	15-26	8-33	0-0	23-59
	2009-10	27-14	23-18	0-0	50-32
	2010-11	30-11	25-16	0-0	55-27
	2011-12	26-7	21-12	0-0	47-19
	2012-13	34-7	26-15	0-0	60-22
	2013-14	34-7	25-16	0-0	59-23
	2014-15	29-12	16-25	0-0	45-37
	2015-16	32-9	23-18	0-0	55-27
	2016-17	28-13	19-22	0-0	47-35
DTALS	1. A.C.	1330-669	834-1166	22-31	2186-1866
CT.	1. A.	.665	.417	.415	.539

ALL-TIME RECORDS



COACHES RECORDS

SEASON		COACH	W-L	PCT	FINISH	PLAYOFFS PCT
1967-68	Al Bianchi	23-59	.280	5th/West	Did not qualify	
968-69	Al Bianchi	30-52	.366	6th/West	Did not qualify	
969-70 970-71	Lenny Wilkens	36-46 38-44	.439	5th/West 4th/Pacific	Did not qualify	
971-72	Lenny Wilkens Lenny Wilkens	47-35	.403	3rd/Pacific	Did not qualify Did not qualify	
972-73	Tom Nissalke	13-32	.575	SIU/Pacific	Did not quality	
512-15	Bucky Buckwalter	13-24				
	Total	26-56	.317	4th/Pacific	Did not qualify	
973-74	Bill Russell	36-46	.439	3rd/Pacific	Did not qualify	
974-75	Bill Russell	36-46 43-39	.524	2nd/Pacific	4-5	.444
975-76	Bill Russell	43-39	.524	2nd/Pacific	2-4	.333
976-77	Bill Russell	40-42	.488	4th/Pacific	Did not qualify	
977-78	Bob Hopkins	5-17				
	Lenny Wilkens	42-18				
	Total	47-35	.573	3rd/Pacific	13-9	.590
978-79	Lenny Wilkens	52-30	.634	1st/Pacific	12-5	.706
979-80	Lenny Wilkens	56-26	.683	2nd/Pacific	7-8 Did not qualify	.467
980-81 981-82	Lenny Wilkens Lenny Wilkens	34-48 52-30	.415 .634	6th/Pacific 2nd/Pacific	Did not qualify 3-5	.375
981-82 982-83	Lenny Wilkens	48-34	.585	3rd/Pacific	0-2	.375
962-63 983-84	Lenny Wilkens	40-34	.512	3rd/Pacific	0-2 2-3	.400
984-85	Lenny Wilkens	31-51	.378	4th/Pacific	Did not qualify	
985-86	Bernie Bickerstaff	31-51	.378	5th/Pacific	Did not qualify	
986-87	Bernie Bickerstaff	39-43	.475	4th/Pacific	7-7	.500
987-88	Bernie Bickerstaff	44-38	.537	3rd/Pacific	2-3	.400
988-89	Bernie Bickerstaff	47-35	.573	3rd/Pacific	3-5	.375
989-90	Bernie Bickerstaff	41-41	.500	4th/Pacific	Did not qualify	
990-91	K.C. Jones	41-41	.500	5th/Pacific	2-3	.400
991-92	K.C. Jones	18-18				
	Bob Kloppenburg	2-2 27-15				
	George Karl	27-15	570	411.00.00	4.5	
992-93	Total	47-35	.573 .670	4th/Pacific	4-5 10-9	.444 .526
	George Karl	55-27		2nd/Pacific 1st/Pacific	2-3	
993-94 994-95	George Karl George Karl	63-19 57-25	.768 .695	2nd/Pacific	2-3 1-3	.400 .250
995-96	George Karl	64-18	.780	1st/Pacific	13-8	.619
996-97	George Karl	57-25	.695	1st/Pacific	6-6	.500
997-98	George Karl	61-21	.753	1st/Pacific	4-6	.400
998-99	Paul Westphal	25-25	.500	5th/Pacific	Did not qualify	.+00
999-00	Paul Westphal	45-37	.549	4th/Pacific	2-3	.400
000-01	Paul Westphal	6-9				
	Nate McMillan	38-29				
	Total	44-38	.537	5th/Pacific	Did not qualify	
001-02	Nate McMillan	45-37	.549	4th/Pacific	2-3	.400
002-03	Nate McMillan	40-42	.488	5th/Pacific	Did not qualify	
003-04	Nate McMillan	37-45	.451	5th/Pacific	Did not qualify	545
004-05	Nate McMillan	52-30	.634	1st/Northwest	6-5	.545
005-06	Bob Weiss Bob Hill	13-17 22-30	.433			
	Total	22-30 35-47	.423 .427	3rd/Northwest	Did not qualify	
006-07	Bob Hill	30-47 31-51	.427	5th/Northwest	Did not qualify Did not qualify	
007-08	P.J. Carlesimo	20-62	.244	5th/Northwest	Did not qualify	
007-00	P.J. Carlesimo	1-12	.277	ounivolutivest	Did flot quality	
	Scott Brooks	22-47				
	Total	23-59	.280	5th/Northwest	Did not qualify	
009-10	Scott Brooks	50-32	.610	4th/Northwest	2-4	.333
010-11	Scott Brooks	55-27	.671	1st/Northwest	9-8	.529
011-12	Scott Brooks	47-19	.712	1st/Northwest	13-7	.650
012-13	Scott Brooks	60-22	.732	1st/Northwest	5-6	.455
013-14	Scott Brooks	59-23	.720	1st/Northwest	10-9	.526
014-15	Scott Brooks	45-37	.549	2nd/Northwest	Did not qualify	
015-16	Billy Donovan	55-27 47-35	.671	1st/Northwest	11-7	.611 .200
016-17	Billy Donovan	47-35	.573	2nd/Northwest	1-4	.200
OTALS		2186-1866	.539		158-157	.502

Note: Bickerstaff's 1988-89 total includes six games he did not coach due to illness (Tom Newell, 0-1/Bob Kloppenburg, 1-4). McMillan's 2001-02 total includes one game he did not coach due to a family illness (Dwane Casey, 1-0). McMillan's 2004-05 total includes four games he did not coach due to family circumstances (Dwane Casey, 2-2). Hill's 2006-07 total includes one game he did not coach due to illness (Gordon Chiesa, 0-1).

COACHES OVERALL RECORDS

COACH	REGULAR SEASON RECORD	PCT	PLAYOFF RECORD	PCT	
Al Bianchi	53-111	.323	0-0		
Lenny Wilkens	478-402	.543	37-32	.536	
Tom Nissalke	13-32	.289	0-0		
Bucky Buckwalter	13-24	.351	0-0		
Bill Russell	162-166	.494	6-9	.400	
Bob Hopkins	5-17	.227	0-0	14	
Bernie Bickerstaff	202-208	.493	12-15	.444	
K.C. Jones	59-59	.500	2-3	.400	
Bob Kloppenburg	2-2	.500	0-0		
George Karl	384-150	.719	40-40	.500	
Paul Westphal	76-71	.517	2-3	.400	
Nate McMillan	212-183	.551	8-8	.500	
Bob Weiss	13-17	.433	0-0		
Bob Hill	53-81	.396	0-0		
P.J. Carlesimo	21-74	.221	0-0		
Scott Brooks	338-207	.620	39-36	.520	
Billy Donovan	164-102	.622	12-11	.522	
TOTALS	2186-1866	.539	158-157	.502	

IOME OP	ENERS (30-16)		ROAD OF	PENERS (19-27)		
DATE	OPPONENT	RESULT	SCORE	DATE	OPPONENT	RESULT	SCORE
10/20/67	San Diego	L 77	114-121	*10/13/67	San Francisco	κ L.	116-144
10/19/68	San Francisco	L	95-107	*10/7/68	San Diego	L	110-128
10/25/69	L.A. Lakers	L	106-130	*10/14/69	New York	. L.	101-126
10/14/70	Detroit	L	117-123	10/25/70	Milwaukee	L	107-126
10/16/71	Milwaukee	L	91-98	*10/12/71	Buffalo	W	123-90
10/20/72	Golden State	L	92-101	*10/10/72	New York	L	89-113
10/12/73	Capital (Wash.)		103-102	*10/10/73	Phoenix	L -	111-115
10/18/74	Detroit	L	95-100	*10/17/74	Phoenix	× L	97-114
10/24/75	Portland	W	105-97	10/28/75	Chicago	· L	90-101
10/24/76	N.Y. Nets	W	104-93	10/26/76	Indiana	L	90-120
10/21/77	Portland	Ľ.	99-106	*10/19/77	Golden State	Ē.	84-116
10/13/78	Chicago	w	104-86	10/17/78	New York	w	120-109
10/17/79	L.A. Lakers	W	112-110	*10/14/79	San Diego	- L	93-98
10/10/80	L.A. Lakers	ï	98-99	10/12/80	Portland	i.	96-107
10/31/81	Phoenix	W	94-84	11/1/81	Portland	Ľ	94-104
10/29/82	Houston	W	128-95	10/31/82	San Diego	W	127-109
10/28/83	Golden State	L	109-110	10/30/83	Kansas City	w	128-116
10/26/84	Utah	W	102-94	10/30/84	Portland	L	83-115
11/2/85	Chicago	W	118-100	*10/26/85	Dallas	Ľ	95-101
11/1/86	Sacramento	W	114-103	*10/31/86	Portland	W	127-110
11/7/87	Phoenix	W	112-96	*11/6/87	L.A. Lakers	L	109-113
11/5/88	Denver	W	142-141 (OT)		Utah	W	109-113
		W		*11/4/88			
*11/3/89	Minnesota	W	106-94	11/4/89	Sacramento Denver	L	100-107
*11/3/90	Houston		118-106	11/9/90			135-129
*11/1/91	Phoenix	L	95-99	11/7/91	Utah	W	103-95
11/7/92	Houston		89-85	*11/6/92	at Houston	W	111-94
*11/6/93	L.A. Lakers	W	129-101	11/8/93	Utah		101-100
*11/4/94	Utah		110-103	11/15/94	New Jersey	- L	106-112
11/4/95	L.A. Lakers	W	103-89	*11/3/95	Utah	L.	94-112
11/2/96	Portland	W	104-93	*11/1/96	Utah	L	91-99
11/1/97	Dallas	L	81-89	*10/31/97	Portland	W	91-83
*2/5/99	Dallas	W	92-86 (OT)	2/10/99	Golden State	W	89-82
11/4/99	Dallas	W	106-96	*11/2/99	L.A. Clippers	W	104-92
11/1/00	Denver	W	112-99	*10/31/00	Vancouver	L.	88-94
11/1/01	San Antonio	W	114-108	*10/30/01	Sacramento	L	95-101
10/30/02	Phoenix	W	86-73	11/1/02	Golden State	W	106-93
10/30/03	L.A. Clippers	W	109-100	10/31/03	L.A. Clippers	W	124-105
11/5/04	Atlanta	W	106-85	*11/3/04	L.A. Clippers	_ L	84-114
*11/2/05	L.A. Clippers	L	93-101	11/8/05	Memphis	L	69-94
*11/1/06	Portland	L	106-110	11/3/06	L.A. Lakers	L	112-118
11/1/07	Phoenix	L	99-106	*10/31/07	Denver	L.	103-120
10/29/08	Milwaukee	L	87-98	11/1/08	Houston	L	77-89
10/28/09	Sacramento	W	102-89	10/30/09	Detroit	W	91-83
10/27/10	Chicago	W	106-95	10/29/10	Detroit	W	105-104
12/25/11	Orlando	W	97-89	12/26/11	Minnesota	W	104-100
11/2/12	Portland	W	106-92	*11/1/12	San Antonio	L.	84-86
11/3/13	Phoenix	W	103-96	*10/30/13	Utah	W	101-98
	Denver	W	102-91	10/29/14	Portland	L	89-106
11/1/14							
11/1/14 10/28/15	San Antonio	W W	112-106	10/30/15	Orlando	W	139-136 (2C 103-97

Note: In 1992, the team played their opening game in Yokohama, Japan, defeating the Houston Rockets 111-94. In 2003, the team played their opening game in Saitama, Japan, defeating the L.A. Clippers 109-100.

ON OPENING NIGHT





ALL-TIME OPENING-NIGHT STARTING LINEUPS

1967	Walt Hazzard Rod Thorn Bob Rule Bud Olsen Tom Meschery	1977	Don "Slick" Watts Fred Brown Mike Green Paul Silas Bruce Seals	1987	Nate McMillan Dale Ellis Alton Lister Xavier McDaniel Tom Chambers	1997	Gary Payton Hersey Hawkins Aaron Williams Detlef Schrempf Vin Baker	
1968	Art Harris Rod Thorn Bob Rule Al Tucker Tom Meschery	1978	Dick Snyder Fred Brown Tom LaGarde Jack Sikma John Johnson	1988	Nate McMillan Dale Ellis Alton Lister Michael Cage Derrick McKey	1998	Gary Payton Billy Owens Olden Polynice Detlef Schrempf Vin Baker	
1969	Lenny Wilkens Art Harris Bob Rule Bob Boozer Tom Meschery	1979	Dennis Johnson Gus Williams Jack Sikma John Johnson Lonnie Shelton	1989	Nate McMillan Dale Ellis Michael Cage Derrick McKey Xavier McDaniel	1999	Gary Payton Brent Barry Horace Grant Ruben Patterson Vin Baker	
1970	Lenny Wilkens Dick Snyder Bob Rule Don Kojis Tom Meschery	1980	Paul Westphal Vinnie Johnson Jack Sikma Lonnie Shelton John Johnson	1990	Gary Payton Sedale Threatt Michael Cage Derrick McKey Xavier McDaniel	2000	Gary Payton Desmond Mason Patrick Ewing Rashard Lewis Vin Baker	
1971	Lenny Wilkens Dick Snyder Bob Rule Garfield Heard Spencer Haywood	1981	Gus Williams Bill Hanzlik Jack Sikma Wally Walker Lonnie Shelton	1991	Nate McMillan Ricky Pierce Benoit Benjamin Derrick McKey Michael Cage	2001	Gary Payton Brent Barry Calvin Booth Rashard Lewis Vin Baker	
1972	Butch Beard Dick Snyder Jim McDaniels John Brisker Spencer Haywood	1982	Gus Williams David Thompson Jack Sikma Danny Vranes Lonnie Shelton	1992	Gary Payton Ricky Pierce Benoit Benjamin Derrick McKey Shawn Kemp	2002	Gary Payton Brent Barry Predrag Drobnjak Rashard Lewis Reggie Evans	
1973	Fred Brown Dick Snyder Spencer Haywood Jim McDaniels John Brisker	1983	Al Wood Gus Williams Jack Sikma Danny Vranes Tom Chambers	1993	Gary Payton Kendall Gill Sam Perkins Detlef Schrempf Shawn Kemp	2003	Brent Barry Ronald Murray Calvin Booth Rashard Lewis Vladimir Radmanovic	
1974	Fred Brown Archie Clark Jim Fox Kennedy McIntosh Spencer Haywood	1984	Al Wood Gerald Henderson Jack Sikma Danny Vranes Tom Chambers	1994	Gary Payton Kendall Gill Sam Perkins Detlef Schrempf Shawn Kemp	2004	Luke Ridnour Ray Allen Jerome James Rashard Lewis Reggie Evans	
1975	Don "Slick" Watts Fred Brown Tom Burleson Talvin Skinner Leonard Gray	1985	Al Wood Gerald Henderson Jack Sikma Danny Vranes Tom Chambers	1995	Gary Payton Hersey Hawkins Ervin Johnson Detlef Schrempf Shawn Kemp	2005	Luke Ridnour Ray Allen Johan Petro Rashard Lewis Reggie Evans	
1976	Don "Slick" Watts Fred Brown Tom Burleson Bruce Seals Leonard Gray	1986	Michael Phelps Gerald Henderson Alton Lister Xavier McDaniel Tom Chambers	1996	Gary Payton Hersey Hawkins Jim McIlvaine Detlef Schrempf Shawn Kemp	2006	Luke Ridnour Ray Allen Mouhamed Sene Rashard Lewis Chris Wilcox	
2007	Earl Watson Kevin Durant Nick Collison Damien Wilkins Chris Wilcox	2008	Earl Watson Kevin Durant Johan Petro Jeff Green Nick Collison	2009	Russell Westbrook Thabo Sefolosha Kevin Durant Jeff Green Nenad Krstic	2010	Russell Westbrook Thabo Sefolosha Kevin Durant Jeff Green Nenad Krstic	
2011	Russell Westbrook Thabo Sefolosha Kevin Durant Serge Ibaka Kendrick Perkins	2012	Russell Westbrook Thabo Sefolosha Kevin Durant Serge Ibaka Kendrick Perkins	< 2013	Reggie Jackson Thabo Sefolosha Kevin Durant Serge Ibaka Kendrick Perkins	2014	Russell Westbrook Andre Roberson Perry Jones Serge Ibaka Steven Adams	
2015	Russell Westbrook Andre Roberson Kevin Durant Serge Ibaka Steven Adams	2016	Russell Westbrook Andre Roberson Domantas Sabonis Victor Oladipo Steven Adams		\sim	\$		
LEAI	DERS FOR MOST	START	S ON OPENING	NIGHT				
	Payton 12		ussell Westbrook	7	Vin Baker	5	Derrick McKey	5
	Durant 8		red Brown	6	Tom Chambers	5	Dick Snyder	5
I/CAUL								
Jack S	Sikma 8 ard Lewis 7		etlef Schrempf habo Sefolosha	6 5	Serge Ibaka Shawn Kemp	5 5		

HIGH/LOW SCORING GAMES - WIN/LOSS STREAKS



DPPORENT at Milwaukee (5OT) A. Clippers at Phoenix (2OT) Denver (2OT) Phoenix A. Clippers Winnesota (2OT) Philadelphia Denver Denver Denver San Francisco Philadelphia San Francisco	DATE 11/9/89 12/2/88 1/22/06 4/6/08 4/2/88 4/14/94 3/23/12 3/6/93 3/18/83 1/15/91 2/14/71	SCORE 154-155 154-104 152-149 151-147 151-107 150-101 149-93 147-117	POINTS 168 160 155 153 151 151 150 149	OPPONENT at Denver Philadelphia at Milwaukee (5OT) Cin. in Clev. at L.A. Lakers	DATE 3/16/08 12/20/67 11/9/89 11/24/67 2/2/68	SCORE 168-116 122-160 154-155 133-150 113-150
A. Clippers at Phoenix (2OT) Denver (2OT) Phoenix A. Clippers Winnesota (2OT) Philadelphia Denver Denver San Francisco Philadelphia	12/2/88 1/22/06 4/6/08 4/2/88 4/14/94 3/23/12 3/6/93 3/18/83 1/15/91	154-104 152-149 151-147 151-107 150-101 149-140 149-93 147-117	160 155 153 151 151 151 150	Philadelphia at Milwaukee (5OT) Cin. in Clev. at L.A. Lakers	12/20/67 11/9/89 11/24/67 2/2/68	122-160 154-155 133-155 113-157
at Phoenix (2OT) Denver (2OT) Phoenix A. Clippers Minnesota (2OT) Philadelphia Denver Denver San Francisco Philadelphia	4/6/08 4/2/88 4/14/94 3/23/12 3/6/93 3/18/83 1/15/91	151-107 150-101 149-140 149-93 147-117	151 151 150	Cin. in Clev. at L.A. Lakers	11/24/67 2/2/68	133-153 113-151
Denver (2OT) Phoenix A. Clippers Minnesota (2OT) Philadelphia Denver Denver San Francisco Philadelphia	4/2/88 4/14/94 3/23/12 3/6/93 3/18/83 1/15/91	151-107 150-101 149-140 149-93 147-117	151 151 150	Cin. in Clev. at L.A. Lakers	2/2/68	133-153 113-151
Phoenix A. Clippers Minnesota (2OT) Philadelphia Denver Denver San Francisco Philadelphia	4/14/94 3/23/12 3/6/93 3/18/83 1/15/91	151-107 150-101 149-140 149-93 147-117	151 151 150			
Minnesota (2OT) Philadelphia Denver Denver San Francisco Philadelphia	3/23/12 3/6/93 3/18/83 1/15/91	149-140 149-93 147-117	151 150			400 45
Minnesota (2OT) Philadelphia Denver Denver San Francisco Philadelphia	3/23/12 3/6/93 3/18/83 1/15/91	149-140 149-93 147-117	150	at L.A. Lakers	1/21/68	123-15
Philadelphià Denver Denver San Francisco Philadelphia	3/6/93 3/18/83 1/15/91	149-93 147-117		St. Louis in Port.	3/7/68	133-150
Denver Denver San Francisco Philadelphia	3/18/83 1/15/91	147-117		at Phoenix (2OT)	1/22/06	152-149
Denver San Francisco Philadelphia	1/15/91		149	at L.A. Lakers	11/22/70	124-149
San Francisco Philadelphia		146-99	149	Philadelphia	2/14/68	125-149
Philadelphia		146-101	148	at San Diego	11/14/69	112-148
	11/15/69	146-136	147	Denver (20T)	4/6/08	151-14
Surrranoioco	2/11/68	146-118	147	Dallas	11/6/86	124-14
	2/11/00	110 110	147	at Baltimore	2/16/68	118-14
CORING GAMES			OPPONE	NTS LOWEST SCORIN	G GAMES	
OPPONENT	DATE	SCORE	POINTS	OPPONENT	DATE	SCORE
Houston	11/16/14	65-69	56	Utah	2/16/99	71-56
Detroit	3/7/04	65-86	58	Milwaukee	2/21/03	88-58
						84-64
	4/4/08		66	at Cleveland		72-66
		69-94	67			105-67
						79-68
	2/24/07	71-102				88-68
Jtah		71-56	68	Vancouver		92-68
				Houston		69-65
				at Phoenix		97-69
						114-69
						84-70
						85-70
		73-87				117-70
						95-71
at Houston						100-71
			71			90-71
WINNING STREAK						
COACH	10	DATES OF STREAK	END OF S	TREAK STREAK	ENDED BY	SCORE
George Karl		2/3/96 to 3/5/96	3/6/96			88-99
			12/20/12	at Minne		93-99
			11/21/82	New Je		91-111
						89-97
Scott Brooks			2/1/14			81-96
						108-120
					land	90-101
						99-105
						98-104
						102-104
						83-102
		1/2/97 to 1/22/97		at LA (Clippers	100-102
			4/6/96	at Portla	and	92-95
George Karl		3/20/94 to 4/5/94	4/7/94			90-104
Bill Russell		3/26/75 to 10/26/75				90-101
ver two seasons						
		A. 20				
	· · · · ·	DATES OF STREAK	END OF S	TREAK STREAK	ENDED BY	SCORE
	cott Brooks					111-103
	COLL DIOUKS				onio	88-85
						104-95
	Wilkons					129-12
	VVIINEIIS					129-12
	"					105-92
Bernie Bickersta	II					110-93
L. Wilkens/B. Bio	ckerstaff					118-10
Lenny Wilkens						111-96
		11/1/67 to 11/14/67				130-12
	Ħ				5	114-90
					1000	119-11
Lenny Wilkens		3/15/81 to 3/27/81	3/29/81			96-92
Tom Nissalke		12/13/72 to 12/25/72	12/26/72	at Golde	en State	97-95
	Houston Detroit at LA. Clippers Houston at Memphis New Jersey at San Antonio Jtah at LA. Lakers Portland Houston at Leveland at A. Lakers Portland Houston at Cleveland at Milwaukee San Antonio San Antonio George Karl George Karl Georg	Houston 11/16/14 Detroit 37/104 at LA. Clippers 11/18/90 Houston 41/18/90 Houston 11/18/90 How Jersey 11/125/03 at Memphis 11/8/05 Wew Jersey 11/125/03 at San Antonio 2/24/07 Jtah 2/16/99 at LA. Lakers 3/19/96 Portland 4/3/09 Houston 11/29/02 at Cleveland 2/25/97 at Milwaukee 2/27/05 San Antonio 3/6/01 at Houston 41/13/97 at Milwaukee 2/27/05 San Antonio 3/6/01 at Houston 4/13/97 at Denver 10/31/85 WINNING STREAKS COACH George Karl Scott Brooks Coard George Karl George	Houston 11/16/14 65-69 Detroit 37/104 65-86 Detroit 37/104 65-86 H LA. Clippers 11/18/90 65-78 Houston 41/108 66-79 at Memphis 11/18/90 65-78 Houston 41/108 66-79 at Memphis 11/16/14 65-86 at Memphis 11/16/14 67-93 at Antonio 2/24/07 71-102 Jah 2/16/99 71-56 at LA. Lakers 3/19/96 71-94 Ordiand 4/3/09 72-107 Ouston 11/12/902 72-83 an Antonio 12/19/03 73-87 San Antonio 3/6/01 73-101 at Houston 4/13/97 73-113 at Denver 10/31/85 73-90 WINNING STREAKS COACH DATES OF STREAK George Karl 11/16/14 to 1/31/14 George Karl 11/2/9/6 11/12/9/6 Scott Brooks 1/26	Houston 11/16/14 65-69 56 Detroit 37/04 65-86 58 Detroit 37/04 65-86 58 H LA. Clippers 11/18/90 65-78 64 Houston 4/4/08 66-79 66 Houston 4/4/08 66-79 66 At Memphis 11/8/05 69-94 67 Wew Jersey 11/25/03 70-93 68 at Antonio 2/24/07 71-102 68 at LA. Lakers 3/19/96 71-94 69 Ordiand 4/3/09 72-107 69 Ouston 11/29/02 72-83 69 at Cleveland 2/25/97 72-66 70 at Miwaukee 2/27/05 73-99 70 San Antonio 3/6/01 73-113 71 at Houston 4/13/97 73-113 71 at Derver 10/31/85 73-90 71 WINNING STREAKS END OF S END OF S </td <td>Houston 11/16/14 65-69 56 Utah Detroit 3/7/04 65-86 58 Milwaukee At L.A. Clippers 11/18/90 65-78 64 New York Houston 4/4/08 66-79 66 at Cleveland It Memphis 11/8/00 69-94 67 San Antonio Vew Jersey 11/25/03 70-93 68 at New Jersey Jtah 21/6/99 71-56 68 Denver Portland 4/3/09 72-107 69 at Phoenix otouston 11/29/02 72-83 69 Charlotte Son Antonio 12/19/03 73-87 70 at Charlotte San Antonio 12/19/03 73-87 70 at Charlotte San Antonio 12/19/03 73-87 70 at Charlotte San Antonio 12/19/03 73-90 71 Golden State WINNING STREAKS COACH DATES OF STREAK STREAK STREAK Ceorge Karl</td> <td>Jouston 11/16/14 65-69 56 Utah 2/16/99 Detroit 37704 65-86 58 Milwaukee 2/21/03 It A. Clippers 11/18/90 65-78 66 at New York 2/21/03 Homphis 11/80/0 65-79 66 at Cleveland 2/25/97 Homphis 11/80/0 69-94 67 San Antonio 4/18/01 Value San Antonio 2/24/07 71-93 68 at New Jersey 11/17/04 Value San Antonio 2/24/07 71-94 69 Houston 11/16/14 Joritand 4/30/9 71-56 68 Vancouver 1/221/95 Joritand 2/25/97 72-66 7 Phoenix 4/16/03 San Antonio 1/21/90 73-87 70 at Charlotte 1/12/8/90 San Antonio 3/6/07 73-99 70 at Charlotte 2/12/90 San Antonio 3/6/07 73-90 71 Golden State 2/9/99 Vi</td>	Houston 11/16/14 65-69 56 Utah Detroit 3/7/04 65-86 58 Milwaukee At L.A. Clippers 11/18/90 65-78 64 New York Houston 4/4/08 66-79 66 at Cleveland It Memphis 11/8/00 69-94 67 San Antonio Vew Jersey 11/25/03 70-93 68 at New Jersey Jtah 21/6/99 71-56 68 Denver Portland 4/3/09 72-107 69 at Phoenix otouston 11/29/02 72-83 69 Charlotte Son Antonio 12/19/03 73-87 70 at Charlotte San Antonio 12/19/03 73-87 70 at Charlotte San Antonio 12/19/03 73-87 70 at Charlotte San Antonio 12/19/03 73-90 71 Golden State WINNING STREAKS COACH DATES OF STREAK STREAK STREAK Ceorge Karl	Jouston 11/16/14 65-69 56 Utah 2/16/99 Detroit 37704 65-86 58 Milwaukee 2/21/03 It A. Clippers 11/18/90 65-78 66 at New York 2/21/03 Homphis 11/80/0 65-79 66 at Cleveland 2/25/97 Homphis 11/80/0 69-94 67 San Antonio 4/18/01 Value San Antonio 2/24/07 71-93 68 at New Jersey 11/17/04 Value San Antonio 2/24/07 71-94 69 Houston 11/16/14 Joritand 4/30/9 71-56 68 Vancouver 1/221/95 Joritand 2/25/97 72-66 7 Phoenix 4/16/03 San Antonio 1/21/90 73-87 70 at Charlotte 1/12/8/90 San Antonio 3/6/07 73-99 70 at Charlotte 2/12/90 San Antonio 3/6/07 73-90 71 Golden State 2/9/99 Vi

WINNING/LOSING STREAKS & MARGINS OF VICTORY

LONGEST	HOME WINNING STREAKS		20			
STREAK	COACH	DATES OF STREAK		OF STREAK	STREAK ENDED BY	SCORE
29*	Bill Russell	2/11/76 to 12/10/76	12/12	2/76	Houston	92-96
17	George Karl	11/11/94 to 1/24/95	1/26/	95	Utah	108-120
17	Bernie Bickerstaff	11/29/88 to 1/29/89	1/31/		New Jersey	112-118
17 17*	Bernie Bickerstaff Lenny Wilkens	11/18/87 to 1/22/88 2/10/78 to 10/27/79	1/24/ 11/8/		L.A. Lakers New York	109-116 100-104
14	Scott Brooks	1/6/12 to 3/7/12	3/9/1		Cleveland	90-96
14*	George Karl	4/19/93 to 12/21/93	12/23	/93	Phoenix	86-87
14	George Karl	11/21/92 to 1/18/93	1/27/		San Antonio	99-119
13	Scott Brooks	11/3/13 to 12/19/13	12/22		Toronto	98-104
13*	George Karl	3/13/97 to 11/2/97	11/5/	97	Atlanta	95-117
13*	George Karl	3/22/94 to 11/5/94	11/9/		Sacramento	100-108
12	Scott Brooks	11/18/12 to 12/31/12	1/2/1		Brooklyn	93-110
12	George Karl	2/22/98 to 4/2/98	4/6/9		Phoenix	92-102
12 11	George Karl George Karl	11/4/97 to 12/20/97 12/17/96 to 1/22/97	12/23 1/26/		Minnesota L.A. Lakers	103-112 103-104
11	George Karl	1/21/96 to 2/28/96	3/10/		San Antonio	105-104
11	Lenny Wilkens	1/6/84 to 2/15/84	2/17/		Boston	100-111
10	George Karl	12/1/95 to 1/16/96	1/19/		New York	97-100
10	Lenny Wilkens	1/6/82 to 2/18/82	2/19/	82	Atlanta	122-127
10	Lenny Wilkens	10/28/79 to 12/5/79	12/9/	79	Chicago	112-121
10*	Lenny Wilkens	3/4/79 to 10/24/79	10/26	6/79	Phoenix	86-92
* Streak o	ver two seasons					
	ROAD WINNING STREAKS	DATES OF STREAM		OF OTDE AV		00055
STREAK	COACH	DATES OF STREAK		OF STREAK	STREAK ENDED BY	SCORE
10	George Karl	1/3/95 to 2/5/95	2/15/ 1/7/1		at L.A. Lakers at Utah	96-102 101-112
8 8 8 8	Scott Brooks Nate McMillan	12/6/13 to 1/4/14 1/24/02 to 2/27/02	3/1/0		at New York	87-89
8	George Karl	12/9/97 to 1/9/98	1/11/		at New York	87-89 91-92
8	George Karl	11/7/96 to 11/24/96	11/26		at Charlotte	89-97
	Lenny Wilkens	10/31/82 to 11/27/82	12/5/	82	at Kansas City	103-106
8 7 6	George Karl Scott Brooks	2/3/96 to 3/5/96	3/6/9	6	at Washington	88-99
6	Scott Brooks	1/16/14 to 1/31/14	2/1/1	4	at Washington	81-96
6	Nate McMillan	12/8/04 to 1/3/05	1/5/0		at Orlando	87-105
6	Paul Westphal	1/4/00 to 1/20/00	1/21/	00	at Boston	86-111
6 6	George Karl	2/6/93 to 2/26/93 1/2/79 to 1/25/79	3/8/9 1/26/		at Indiana at San Antonio	99-105 108-125
	Lenný Wilkens	112/19 10 1/20/19	1/20/	13	at San Antonio	100-120
LONGEST	HOME LOSING STREAKS COACH	DATES OF STREAK		OF STREAK	STREAK ENDED BY	SCORE
11	P.J.Carlesimo/Scott Brooks	11/5/08 to 12/16/08	12/19		Toronto	91-83
	P.J. Carlesimo/Bob Hill	4/9/07 to 11/28/07	11/30		Indiana	95-93
9 9 6 6 6	Al Bianchi	2/14/68 to 3/18/68	3/19/		Chicago	122-104
6	P.J. Carlesimo	12/31/07 to 1/27/08	1/29/	08	San Antonio	88-85
6	Lenny Wilkens	3/22/85 to 4/11/85	11/2/	85	Chicago	118-100
6	Tom Nissalke	10/29/72 to 11/12/72	11/17		Philadelphia	105-92
6	Al Bianchi	12/24/67 to 1/8/68	1/28/	80	Baltimore	135-126
5 5	Paul Westphal Al Bianchi	3/18/00 to 3/29/00 12/12/68 to 12/29/68	3/31/ 12/30		Sacramento Phoenix	123-108 120-118
		. 2112100 (0 12120/00	12/00			120 110
LONGEST	ROAD LOSING STREAKS COACH	DATES OF STREAK	END (OF STREAK	STREAK ENDED BY	SCORE
15	Bob Hill	12/2/07 to 2/5/07	2/7/0		at Indiana	103-102
14*	Bill Russell	3/23/76 to 12/1/76	12/3/	76	at Philadelphia	121-112
13	Tom Nissalke	11/21/72 to 12/25/72	12/26	5/72	at GoldenState	97-95
12	P.J. Carlesimo	3/4/08 to 4/11/08	4/16/		at Golden State	126-121
12	Bernie Bickerstaff	11/28/89 to 1/31/90 3/15/69 to 11/2/69	2/2/9	0	at Indiana	87-86
11*	Al Bianchi/Lenny Wilkens	3/15/69 to 11/2/69	11/4/	69	at Detroit	116-102
10 10	P.J. Carlesimo	12/15/07 to 2/4/08 3/4/84 to 3/29/84	2/6/0 3/31/		at Sacramento at San Antonio	105-92 124-106
	Lenny Wilkens ver two seasons	5/4/04 10 3/23/04	3/3//		at San Antonio	124-100
	MARGINS OF VICTORY		ADCERT	ARGINS OF DEF	EAT	
MARGIN	OPPONENT DATE	SCORE	MARGIN	OPPONENT		SCORE
56	Philadelphia 3/6/93	149-93	52	at Denver	3/16/08	116-168
56	at Houston 12/6/86	136-80	47	Boston	11/20/68	92-139
50	L.A. Clippers 12/2/88	154-104	44	Dallas	4/11/85	80-124
49	L.A. Clippers 4/14/94	150-101	44	at Milwauke	e 12/19/72	77-121
47	Denver 1/15/91	146-99	42	at Minnesot		87-129
47	at Dallas 11/25/89	117-70	42	Denver Son Antonio	2/27/08	96-138
45	at New Orleans 2/27/13 Charlotte 11/26/12	119-74	41 41	San Antonio		79-120
45 45	Charlotte 11/26/12 San Francisco 2/14/71	114-69 146-101	41 40	at Washing at Boston	ton 11/11/05 2/5/03	96-137 74-114
43	Toronto 1/15/97	122-78	40	at Houston	4/13/97	74-114 73-113
44	Phoenix 4/2/88	151-107	39	at San Anto		91-130
41	at L.A. Clippers 4/15/09	126-85	39	at Milwauke	e 12/11/73	91-130
40	L.A. Lakers 12/19/15	118-78	38	at Atlanta	3/15/72	96-134
40	at Vancouver 4/3/98	138-98	38	at L.A. Lake	ers 2/2/68	113-151
40	Golden State 12/17/96	123-83	38	Philadelphia	a 12/20/67	122-160
40	Philadelphia 3/23/96	129-89				
40 40	at Detroit 3/12/95 Orlando 12/17/94	134-94 124-84				
40 40	Charlotte 11/7/89	124-04				
		120 00				

ALL-TIME OVERTIME RESULTS



DATE	OPPONENT	RESULT	3/13/83	at Kansas City	W, 120-115 (2OT)
10/21/67	at San Diego	W, 117-110	4/5/83	at San Diego	W, 115-109 (2OT)
11/19/67	Detroit	W, 132-130	4/16/83	at Golden State	L, 122-133
2/5/68	Cincinnati (at Phoenix)	W, 132-129	12/30/83	Philadelphia	W, 97-93
11/15/68	Phoenix	W, 128-124 (2OT)	1/31/84	at Utah	L, 94-98
12/6/68	San Francisco	W, 109-100	2/29/84	at Dallas	W, 127-124 (2OT)
1/29/69	Boston (at Philadelphia)	W, 124-122	12/13/84	Los Angeles	W, 124-122
2/25/69	at L.A. Lakers	L, 111-114	11/16/85	at San Antonio	L, 95-97
3/16/69	at Atlanta	L, 127-131	11/30/85	at Denver	W, 131-123 (OT)
12/6/69	Baltimore (at Philadelphia)	W, 132-129	1/18/86	at Sacramento	L, 96-98
1/24/70	L.A. Lakers	L, 121-122	1/23/86	at Portland	L, 107-117 (2OT)
1/30/70	at San Diego	L, 117-119	2/4/86	at San Antonio	L, 119-124
1/22/71	Cincinnati	W, 132-131	2/22/86	at Chicago	L, 125-129 (3OT)
2/5/71	Atlanta	L, 120-121	12/2/86	Chicago	L, 109-115
12/19/71	Phoenix	W, 130-127	1/21/87	0	
2/13/72	at Portland			at Philadelphia Phoenix	L, 123-129
2/29/72	at Baltimore	W, 127-117	1/31/87	at Houston	W, 118-112
		W, 118-117	3/10/87		W, 136-127 (2OT)
10/22/72	Portland	W, 120-119	3/23/87	at New York	W, 126-121
12/3/72	at Cleveland	L, 103-105	4/7/87	Phoenix	L, 125-127
12/13/72	Milwaukee	L, 103-104	1/16/88	at L.A. Clippers	W, 114-112
2/16/73	Golden State	W, 114-108	1/30/88	at San Antonio	L, 102-112 (2OT)
12/19/73	at Houston	W, 124-118	2/15/88	Dallas	L, 122-128
1/4/74	Chicago	W, 103-101	2/23/88	at Chicago	L, 97-104
3/8/74	at Buffalo	W, 123-117	3/8/88	at Golden State	W, 121-116
11/29/74	at Philadelphia	W, 121-119	3/18/88	at San Antonio	W, 118-110
1/1/75	Washington	W, 123-118	4/16/88	at Phoenix	L, 119-121
1/12/75	Chicago	L, 123-127 (2OT)	11/5/88	Denver	W, 142-141
1/16/75	at Houston	W, 127-125	12/23/88	at Cleveland	L, 107-119
2/9/75	Buffalo	L, 93-99	4/17/89	at Golden State	W, 116-109
3/11/75	at Houston	W, 122-117	4/21/89	at L.A. Clippers	W, 139-136
3/21/75	at L.A. Lakers	L, 109-112	11/9/89	at Milwaukee	L, 154-155 (5OT)
11/14/75	Cleveland	W, 100-97	11/14/89	Dallas	L, 109-113
11/25/75	at New York	W, 128-127	2/16/90	at Philadelphia	L, 96-100
1/9/76	at Phoenix	W, 112-110	4/3/90	Portland	W, 136-134
2/8/76	Phoenix	L, 101-107	4/19/90	at Sacramento	W, 130-118
12/21/76	at Chicago	L, 101-103 (2OT)	11/13/90	New York	L, 110-116
1/30/77	San Antonio	L, 118-126	12/1/90	Portland	L, 124-130 (3OT)
2/11/77	Golden State	W, 114-107	2/19/91	at Philadelphia	L, 104-107
2/15/77	at San Antonio	L, 106-109	3/5/91	Cleveland	L, 111-113
11/2/77	at Indiana	W, 106-104	3/15/91	Minnesota	L, 96-100
12/18/77	Washington	W, 111-109	3/16/91	Utah	L, 98-104
2/10/78	Denver	W, 126-123	11/14/91	at Cleveland	L, 109-115
2/28/78	at Kansas City	W, 114-107	11/22/91	Chicago	L, 109-112
2/9/79	at Milwaukee	L, 116-118	11/26/91	Golden State	W, 136-130
3/11/79	at Atlanta	L, 111-113	12/26/91	at Sacramento	W, 115-106
3/30/79	at Phoenix	L, 111-113	1/2/92	Miami	W, 113-109
11/30/79	at Kansas City	W, 107-102	1/14/92	Charlotte	L, 116-117
1/2/80	Washington	L, 134-139 (2OT)	2/27/92	at Utah	W, 130-124
1/20/80	at Boston	W, 108-106 (2OT)	1/22/93	at Golden State	W, 118-114 (2OT)
2/27/80	Philadelphia	L, 98-101	2/4/93	at New Jersey	L, 103-113
11/15/80	Houston	W, 143-139	3/2/93	Cleveland	W, 108-105
1/2/81	Philadelphia	L, 117-120	11/13/93	Atlanta	W, 97-89
1/21/81	at New Jersey	L, 122-126	12/8/93	at San Antonio	W, 109-107
2/10/81	Boston	W, 108-107	DATE	OPPONENT	RESULT
2/19/82	Atlanta	L, 122-127 (40T)	12/10/94	at L.A. Clippers	W, 132-127 (2OT)
3/30/82	at Denver	L, 122-127 (401)	1/10/95	at Golden State	W, 132-127 (201) W, 128-118
	OPPONENT	RESULT	1/10/95	L.A. Lakers	
DATE 4/8/82					L, 121-128
4/8/82	at San Diego Phoenix	W, 117-115 L, 109-114	2/9/95	Chicago at Phoenix	W, 126-118
12/14/02	I HOCHIX	L, 103-114	3/3/95		L, 118-122



ALL-TIME OVERTIME RESULTS


12/12/95	at Dallas	L, 101-112	4/6/08	Denver	W, 151-147 (2OT)
12/30/95	at Phoenix	W, 123-112	1/10/09	at Chicago	W, 109-98
1/19/96	New York	L, 97-100	1/12/09	at New Jersey	L, 99-103
2/3/96	at Houston	W, 104-103	1/28/09	Memphis	W, 114-102
3/5/96	at Cleveland	W, 107-101 (2OT)	2/1/09	at Sacramento	L, 118-122
4/5/96	Phoenix	W, 130-121 (2OT)	2/27/09	at Dallas	L, 108-100
11/20/96	at Washington	W, 115-110 (2OT)	11/3/09	L.A. Lakers	L, 98-101
2/23/97	at Utah	W, 89-87	1/2/10	at Milwaukee	L, 97-103
3/18/97	at Chicago	L, 87-89	1/13/10	San Antonio	L, 108-109
2/13/98	at L.A. Lakers	W, 113-108	2/20/10	at New York	W, 121-118
3/3/98	at Miami	W, 97-91	4/6/10	at Utah	L, 139-140
3/8/98	at Minnesota	W, 99-98	11/4/10	at Portland	W, 107-106
2/5/99	Dallas	W, 92-86	11/26/10	at Indiana	W, 110-106
2/17/99	Sacramento	L, 106-109	12/1/10	at New Jersey	W, 123-120 (3OT)
4/6/99	Sacramento	L, 106-112	1/26/11	at Minnesota	W, 118-117
4/15/99	at Sacramento	W, 99-98	1/28/11	Washington	W, 124-117 (2OT)
1/9/00	at Golden State	W, 100-95	2/8/11	Memphia	L, 101-105
3/5/00	at Minnesota	L, 100-105	3/6/11	Phoenix	W, 122-118
4/10/00	at L.A. Lakers	L, 103-106	3/9/11	at Philadelphia	W, 110-105
4/18/00	at Sacramento	W, 119-112	3/29/11	Golden State	W, 115-114
1/24/01	at L.A. Clippers	W, 114-110	4/13/11	Milwaukee	L, 106-110
3/1/01	at Cleveland	W, 101-99	2/6/12	at Portland	W, 111-107
3/4/01	at Minnesota	L, 111-119	2/19/12	Denver	W, 124-118
3/11/01	at L.A. Lakers	W, 109-97	3/23/12	Minnesota	W, 149-140 (2OT)
4/15/01	Dallas	L, 99-107	4/22/12	at L.A. Lakers	L, 106-114 (2OT)
11/5/01	at Orlando	W, 123-119 (2OT)	11/21/12	L.A. Clippers	W, 117-111
11/6/01	at Miami	L, 85-87	11/24/12	at Philadelphia	W, 116-109
12/7/01	Miami	L, 94-98	12/27/12	Dallas	W, 111-105
12/21/01	at Golden State	W, 111-108	1/18/13	at Dallas	W, 117-114
3/7/02	Charlotte	W, 92-89	1/20/13	at Denver	L, 118-121
11/26/02	at Atlanta	L, 116-119	3/20/13	at Memphis	L, 89-90
12/4/02	Indiana	L, 111-114	11/10/13	Washington	W, 106-105
12/20/02	New Orleans	L, 86-88	11/29/13	Golden State	W, 113-112
1/17/03	Memphis	W, 103-97	3/21/14	at Toronto	W, 119-118 (2OT)
2/3/03	at New Jersey	L, 108-109	3/25/14	at Dallas	L, 119-128
3/21/03	Denver	W, 101-99	11/14/14	Detroit	L, 89-96
4/1/03	at Chicago	W, 101-94	12/23/14	Portland	L, 111-115
12/16/03	at Phoenix	L, 91-92	12/31/14	Phoenix	W, 137-134
1/5/04	Portland	W, 119-108	1/21/15	at Washington	W, 105-103
1/10/04	at Golden State	L, 110-113	2/26/15	at Phoenix	L, 113-117
2/25/04	Utah	L, 92-93	3/4/15	Philadelphia	W, 123-118
3/27/04	at Portland	L, 108-115	10/30/15	at Orlando	W, 139-136 (2OT)
12/1/04	Utah	W, 129-119	12/13/15	Utah	W, 104-98
1/18/05	at Denver	L, 110-116	1/26/16	at New York	W, 128-122
3/25/05	New York	W, 109-101	2/27/16	Golden State	L, 119-123
11/4/05	Minnesota	W, 107-102	4/12/16	at San Antonio	L, 98-102
11/13/05	at Toronto	W, 126-121	10/28/16	Phoenix	W, 113-110
12/13/05	Golden State	L, 107-110	11/20/16	Indiana	L, 111-115
1/22/06	at Phoenix	W, 152-149 (2OT)	11/25/16	at Denver	W, 132-129
2/12/06	Denver	L, 112-120	11/30/16	Washington	W, 126-115
11/11/06	at Atlanta	W, 113-112	3/29/17	Orlando	W, 114-106
12/18/06	at Memphis	L, 126-134 (2OT)			
1/12/07	Utah	W, 122-114	TOTALS	226 OVERTIME GAMES	125-101 (.553)
DATE	OPPONENT	RESULT	(HOME: 55-44	, ROAD: 69-57, NEUTRAL: 3-0)	
3/11/07	at Toronto	L, 119-120	1		
4/4/07	at New Orleans/Oklahoma City	L, 92-101	DOUBLE-OVE	ERTIME: 19-6	
11/16/07	at Atlanta	W, 126-123 (2OT)	TRIPLE-OVER	RTIME: 1-2	
1/14/08	L.A. Lakers	L, 121-123	QUADRUPLE	-OVERTIME: 0-1	
3/2/08	at Minnesota	W, 111-108	QUINTUPLE-0	OVERTIME: 0-1	
	XXX			- X X.	

TEAM RECORDS

					EAI	W RECORD
MOST POIN	TS SCOR	RED		THREE-POINT	FIELD	GOALS ATTEMPTED
Game:	154	at Milwaukee (5OT)	11/9/89	Game:	41	at Boston
	154	L.A. Clippers	12/2/88	X		
Half:	86	at Orlando	10/30/15	REBOUNDS		
	86	Minnesota	3/23/12	Game:	94	Phoenix (2OT)
	86	Miami	1/5/90	Half:	52	L.A. Lakers
	86	Baltimore	2/13/70	Quarter:	28	5 times, last, at Detro
Quarter:	51	Baltimore	2/13/70	Low game:	19	Phoenix
FEWEST PO	DINTS SC	ORED		ASSISTS		
Game:	65	Detroit	3/7/04	Game:	52	Denver
	65	at L.A. Clippers	11/18/90	Half:	28	Milwaukee
Half:	25	at L.A. Clippers	4/16/12	Quarter:	16	Kansas City
	25	Houston	4/4/08	Low game:	6	Portland
	25	at Miami	3/12/04	Lon game.	, in the second se	r ordand
Quarter:	6	Houston	3/8/05	STEALS		
Quarter.	0	Tiousion	0/0/00	Game:	**27	Toronto
FIELD GOA			No.	Half:	15	Toronto
	67		3/18/83	ridii.	15	Minnesota
Game:		Denver		Questan		
Half:	38	Denver	3/18/83	Quarter:	11	Toronto
Quarter:	20	5 times, last, at L.A. Lake		Low game:	0	2 times, last, at Minne
Low game:	20	Houston	11/16/14	BLOCKED SH	OTE	1000
FIELD GOA	S ATTE	MDTED		Game:	16	2 times, last, Golden
Game:	131	Baltimore (at Philadelphia) 12/6/69		0	
Half:	75		1/22/71	Low game:	0	Many times, last, New
	42	Cincinnati		TUDNOVEDO		
Quarter:		Philadelphia	11/20/67	TURNOVERS	00	All. 1.
Low game:	59	at Golden State	2/13/11	Game:	36	Atlanta
	59	Detroit	3/7/04		36	at New York
	59	Denver	2/24/95	Half:	23	New York
				Quarter:	16	at Buffalo
FIELD GOA				Low game:	2	L.A. Lakers
Highest:	.661	at Philadelphia	1/21/02		1	
	(41-62)			* Tied NBA R		
Lowest:	.294	2 times, last, Houston	11/16/14	** NBA Recor	ď	1. All 1.
	(20-68)					
FREE THRC	WS MAD	DE				
Game:	52	Philadelphia	11/15/69	Sec. 5		
Half:	*36	at Denver	4/7/91			
Quarter:	20	4 times, last, vs. Golden S	State12/5/10			
Low game:	1	Detroit	11/14/14			
FREE THRO	WS ATT	EMPTED	X	$\times \cdot \cdot 2$		
Game:	67	Philadelphia	11/15/69			
Half:	45	at New York	2/17/68			
Quarter:	30	Dallas	3/15/92			
Low game:	4	Dallas	1/7/85	\times		
FREE THRC						
	1.000	13 times, last, Miami	1/17/16			
Highest:		is times, last, miami	1/17/10			
	(12-12)	Detroit	11/1 4/4 4	A		1.191
Low game:		Detroit	11/14/14			
	(1-6)	A	1.20	1. A.		ALC: N
THREE-POI	NT FIELD	GOALS MADE				
Game:	18		11/16/04			
	10	Dut	0/00/04			

18 Boston

2/22/04





OPPONENT TEAM RECORDS



MOST POIL	NTS SCO	RED		REBOUNDS			
Game:	168	at Denver	3/16/08	Game:	99	Philadelphia (at New York)	12/12/67
Half:	95	Philadelphia	12/20/67	Half:	52	at Detroit	1/19/68
Quarter:	53	New York (at Philadelphia)	12/26/67	Quarter:	36	at Detroit	1/19/68
	53	Philadelphia	12/20/67	Low game:	23	Minnesota	2/14/96
FEWEST P		00050		1001070			
Game:	56	Utah	2/16/99	ASSISTS	45	L.A. Lakers	2/21/84
Half:	20	New Orleans	1/4/75	Game: Half:	26	Philadelphia	12/20/67
Quarter:	20	New Orleans/Oklahoma City	4/4/07	Quarter:	20 15	4 times, last, at L.A. Lakers	10/24/80
Quarter.	0	New Orleans/Okidhorna City	4/4/07	Low game:	7	twice, last L.A. Lakers	3/26/10
FIELD GOA		F CONTRACTOR	1.17	Low game.	· ' .	twice, last E.A. Eakers	0/20/10
Game:	64	L.A. Lakers	4/12/85	STEALS			
Half:	38	Philadelphia	12/20/67	Game:	23	at Golden State	12/6/75
Quarter:	20	4 times, last, Cleveland	2/5/80	Half:	13	at Golden State	12/6/75
Low game		New York	2/21/97	Low game:	0	L.A. Lakers	3/5/13
Lott game	0		212 1101	Lott gamer	1		0.0110
FIELD GOA	LS ATT	EMPTED		BLOCKED SI	HOTS		
Game:	131	Boston	10/17/70	Game:	20	at Philadelphia	3/9/84
Half:	72	Boston	10/17/70	Half:	15	at New Jersey	2/1/94
Low game	61	at Cleveland	2/25/97	Low game:	0	Many times, last, Sacramento	2/29/16
	61	at Sacramento	4/21/95	X	×		
				TURNOVERS			
FIELD GOA			- X.	Game:	43	at L.A. Lakers	2/15/74
Highest:	.671	Phoenix	1/6/86	Half:	23	New Orleans	1/4/75
	47-70)		4144140	X			
Lowest:	.284	L.A. Lakers	4/11/16				
	23-81)		C. 240				
FREE THR	OWS MA	DE					
Game:	51	Dallas	11/6/86	100 - 2	10		
Half:	31	at L.A. Lakers	4/5/88				
Quarter:	20	Brooklyn	1/2/13				
Low game	2	3 times, last, at Miami	11/9/02				
200	- 2			A			
FREE THR							
Game:	65	Detroit	2/16/79	1 A 1			
	65	San Diego	12/28/67				
Half:	40	Philadelphia	12/20/67	20.0			
Quarter:	24	4 times, last, L.A. Clippers	3/11/15				
Low game	: 4	3 times, last, Portland	2/26/07				
FREE THR	OW PER	CENTAGE					
Highest:	1.000	19 times, last, New Orleans	11/18/15	1200			
	(9-9)		1000				
		D GOALS MADE	1				100
Game:	20	at Houston	3/26/17	X	2		
Jame.	20		5720/11				
THREE-PO	INT FIFI	D GOALS ATTEMPTED					
Game:	45	at Golden State	4/16/08				
000.	10						

POINTS	50	Russell Westbrook	Deatland	2/7/17
Game:	58 58	Fred Brown	Portland at Golden State	3/7/17
11.16				3/23/74
Half:	34	Russell Westbrook	at Minnesota	4/15/15
0	34	Bob Rule	Philadelphia	11/15/69
Quarter:	25	Bob Rule	Philadelphia	11/15/69
REBOUNDS	20.2		\times	100
Game:	30	Jim Fox	L.A. Lakers	12/26/73
Half:	21	Marvin Webster	at Atlanta	11/1/77
Quarter:	12	Jim Fox	at Buffalo	3/2/73
	12	Don Smith	Phoenix	1/15/72
	12	Bob Rule	New York	12/22/67
ASSISTS				
Game:	25	Nate McMillan	L.A. Clippers	2/23/87
Half:	17	Nate McMillan	L.A. Clippers	2/23/87
Quarter:	11	Avery Johnson	Miami	1/5/90
	11	Nate McMillan	L.A. Clippers	2/23/87
200		A. A.		
STEALS Game:	10	Gus Williams	Now Jorsov	2/22/78
Game:	10	Fred Brown	New Jersey	
Half:	10	Gus Williams	at Philadelphia	12/3/76
nall.	-		at Washington	1/23/79
	8	Fred Brown	at Philadelphia	12/3/76
BLOCKED SHOTS	\sim		XXXX	
Game:	11	Serge Ibaka	Dallas	2/19/15
FIELD GOALS MADE		20.20		
Game:	24	Fred Brown	at Golden State	3/23/74
Half:	13	Gary Payton	L.A. Clippers	12/27/01
	13	Fred Brown	at Golden State	3/23/74
	13	Spencer Haywood	at Golden State	12/26/72
Quarter:	10	Gus Williams	at Golden State	11/10/81
	10	Bob Rule	Philadelphia	11/15/69
FIELD GOALS ATTE	MOTED			
Game:	44	Russell Westbrook	Phoenix	10/28/16
Game. Half:	24	Russell Westbrook	Portland	2/5/17
nall.	24 24	Russell Westbrook	at Indiana	2/5/17 4/12/15
	10.2			
THREE-POINT FIELD Game:	O GOALS MADE	Dale Ellis		4/20/90
Game:	9	Dale Ellis	L.A. Clippers	4/20/90
	GOALS ATTEMPTED	6 NO 11		200
Game:	17	Ray Allen	Denver	1/23/07
	17	Gary Payton	at Minnesota	12/23/99
FREE THROWS MAD	DE			
Game:	22	Kevin Durant	at Utah	10/30/13
Half:	16	Russell Westbrook	Boston	3/18/15
Quarter:	12	Shawn Kemp	at Phoenix	4/14/92
FREE THROWS ATT	EMDTED	AA		
Game:	27	Sponger Houwood	Kanaga City Omaha	1/1/73
Game: Half:	18	Spencer Haywood Russell Westbrook	Kansas City-Omaha	
nall.			Boston	3/18/15
	18	Lenny Wilkens	at Philadelphia	11/8/69
Quarter:	15	Shawn Kemp	at Phoenix	4/14/92

OPPONENT INDIVIDUAL RECORDS

POINTS				
Game:	60	Tom Chambers	at Phoenix	3/24/90
Half:	35	Tom Chambers	at Phoenix	3/24/90
Quarter:	25	Gerald Green	at Phoenix	3/6/14
	25	Steve Smith	at Atlanta	3/14/97
REBOUNDS				
Game:	38	Wilt Chamberlain	Philadelphia	12/20/67
Half:	24	Wilt Chamberlain	Philadelphia	12/20/67
Quarter:	14	Bill Russell	at Boston	11/8/68
quarton	14	Wilt Chamberlain	Philadelphia	12/20/67
		Witt Onambertain	1 madeipma	12/20/01
1.1.1.1.1.1.1.1.1.1.1.1.1.1.1.1.1.1.1.1.		Contraction of the second s	All and the second s	
ASSISTS				
Game:	23	Magic Johnson	at L.A. Lakers	2/21/84
Half:	18	Magic Johnson	at L.A. Lakers	2/21/84
Quarter:	12	Magic Johnson	at L.A. Lakers	2/21/84
Quarter.	12	Magic Johnson	at L.A. Lakers	2/21/04
STEALS				
Game:	10	Jerry West	at L.A. Lakers	12/7/73
Half:	6	Thaddeus Young		
naii.	6	Michael Williams	at Philadelphia	1/25/14
	0	Michael Williams	at Minnesota	2/24/93
BLOCKED SHOTS				
		Uslama Olaimura	at Linuation (OT)	2/40/07
Game:	12	Hakeem Olajuwon	at Houston (OT)	3/10/87
Half:	7	Hakeem Olajuwon	Houston (at Japan)	11/7/92
	7	Joel Przybilla	Portland	4/2/06
FIELD GOALS MA	DE			
Game:	23	Antawn Jamison	Golden State	12/3/00
Half:	15	Tom Chambers	at Phoenix	3/24/90
Quarter:	10	Ralph Sampson	Houston	1/6/84
FIELD GOALS AT	TEMPTED			
Game:	44	Kobe Bryant	L.A. Lakers (OT)	1/14/08
	39	Nate Archibald	at Kansas City-Omaha	11/15/72
Half:	24	Elvin Hayes	at San Diego	11/22/68
		2.1.1.1.1.4,000	at call bloge	
	ELD GOALS MADE			
Game:	*12	Stephen Curry	Golden State (OT)	2/27/16
Game.	*12		at L.A. Lakers	1/7/03
	12	Kobe Bryant	at L.A. Lakers	1/1/03
	ELD GOALS ATTEMPTED	A		
Game:	18	Kobe Bryant	at L.A. Lakers	1/7/03
FREE THROWS M				
Game:	21	Connie Hawkins	at Phoenix	1/17/70
Half:	15	Dwight Howard	vs. Orlando	1/13/11
	15	Allen Leavell	at Houston	11/14/82
	15	Connie Hawkins	at Phoenix	1/17/70
Quarter:	12	Allen Leavell	at Houston	11/14/82
FREE THROWS A	TTEMPTED			
Game:	30	Wilt Chamberlain	Philadalphia (at Postar)	10/1/67
			Philadelphia (at Boston)	12/1/67
Half:	18	Wilt Chamberlain	Philadelphia (at New York)	12/12/67
Quarter:	15	Wilt Chamberlain	Philadelphia (at New York)	12/12/67
1				
* Tied NBA Record	rd	A State of S	Acres Acres	A

* Tied NBA Record

ALL-TIME CAREER LEADERS



POINTS			0000		AMES
POINTS 1.	Gary Payton	18,207	SCORIN 1.	IG AVERAGE (MINIMUM 200 (Kevin Durant	3AMES) 27.4
2.	Kevin Durant	17,566	2.	Spencer Haywood	24.9
3.	Russell Westbrook	15,156	3.	Ray Allen	24.9
3 . 4.	Fred Brown	14,018	3. 4 .	Russell Westbrook	24.0
4. 5.	Jack Sikma		4. 5.	Bob Rule	21.5
э. 6.		12,034			
	Rashard Lewis	10,251	6.	Dale Ellis	20.9
7.	Shawn Kemp	10,148	7.	Xavier McDaniel	20.7
8.	Gus Williams	9,676	8.	Tom Chambers	20.4
9.	Dale Ellis	9,405	9.	Gus Williams	20.3
10.	Xavier McDaniel	8,438	10.	Lenny Wilkens	19.5
REBOUN	DS		ASSIST	s	
1.	Jack Sikma	7,729	1.	Gary Payton	7,384
2.	Shawn Kemp	5,978	2.	Russell Westbrook	5,293
3.	Nick Collison	4,681	3.	Nate McMillan	4,893
4.	Kevin Durant	4,518	4.	Fred Brown	3,160
5.	Gary Payton	4,240	5.	Gus Williams	2,865
6.	Russell Westbrook	4,149	6.	Lenny Wilkens	2,777
7.	Michael Cage	3,975	7.	Kevin Durant	2,363
8.	Spencer Haywood	3,954	8.	Jack Sikma	2,345
9.	Serge Ibaka	3,875	9.	Don "Slick" Watts	2,040
9. 10.	Rashard Lewis	3,595	9. 10.	Luke Ridnour	1,805
10.	Tuonara Lomo	0,000	10.	Euro Hanoar	1,000
STEALS		X		ED SHOTS	
1.	Gary Payton	2,107	1.	Serge Ibaka	1,300
2.	Nate McMillan	1,544	2.	Shawn Kemp	959
3.	Russell Westbrook	1,153	3.	Jack Sikma	705
4.	Fred Brown	1,149	4.	Kevin Durant	639
5.	Gus Williams	1,086	5.	Alton Lister	500
6.	Don "Slick" Watts	833	6.	Nick Collison	469
7.	Shawn Kemp	775	7.	Tom Burleson	420
8.	Kevin Durant	774	8.	Derrick McKey	375
9.	Jack Sikma	774	9.	Rashard Lewis	362
10.	Rashard Lewis	708	10.	Nate McMillan	356
GAMES P	PLAYED		MINUTE	s	
1.	Gary Payton	999	1.	Gary Payton	36,858
2	Fred Brown	963	2.	Jack Sikma	24,707
3.	Nick Collison	895	3.	Fred Brown	24,422
4.	Nate McMillan	796	J. 4.	Kevin Durant	24,208
4. 5.	Jack Sikma	796	4. 5.	Russell Westbrook	
					22,786
6.	Russell Westbrook	668	6.	Rashard Lewis	20,921
7.	Kevin Durant	641	7.	Nate McMillan	20,462
8.	Shawn Kemp	625	8.	Shawn Kemp	18,609
9.	Rashard Lewis	617	9.	Nick Collison	18,528
10.	Serge Ibaka	524	10.	Gus Williams	16,262
PERSON	AL FOULS				
1.	Gary Payton	2,577	- A.		
2.	Nick Collison	2,500			
3.	Jack Sikma	2,473	X		
4.	Nate McMillan	2,408			
5.	Shawn Kemp	2,379	1	X	
		1,937			
6.	Fred Brown				
				(), ())	
6. 7. 8.	Fred Brown Russell Westbrook Serge Ibaka	1,616 1,491	$\langle \cdot \rangle$		× .

ALL-TIME CAREER LEADERS



	GOALS MADE			GOALS ATTEMPTED	
1.	Gary Payton	7,292	1.	Gary Payton	15,562
2.	Fred Brown	6,006	2.	Fred Brown	12,568
3.	Kevin Durant	5,912	3.	Kevin Durant	12,228
4.	Russell Westbrook	5,239	4.	Russell Westbrook	12,093
5.	Jack Sikma	4,493	5.	Jack Sikma	9,539
6.	Gus Williams	3,978	6.	Gus Williams	8,374
7.	Rashard Lewis	3,762	7.	Rashard Lewis	8,162
8.	Shawn Kemp	3,672	8.	Dale Ellis	7,246
9.	Dale Ellis	3,611	9.	Xavier McDaniel	7,074
10.	Xavier McDaniel	3,496	10.	Shawn Kemp	7,054
FREE T	HROWS MADE		FREE T	HROWS ATTEMPTED	
1.	Kevin Durant	4,599	1.	Kevin Durant	5,212
2.	Russell Westbrook	3,972	2.	Russell Westbrook	4,829
3.	Jack Sikma	3.044	3.	Shawn Kemp	3.808
4.	Shawn Kemp	2,780	4.	Gary Payton	3,726
5.	Gary Payton	2,706	5.	Jack Sikma	3.641
6.	Tom Chambers	2,150	6.	Tom Chambers	2,603
7.	Lenny Wilkens	1.926	7.	Lenny Wilkens	2,460
8.	Fred Brown	1.896	8.	Gus Williams	2,216
9.	Spencer Haywood	1.795	9.	Fred Brown	2,211
10.	Detlef Schrempf	1,774	10.	Spencer Haywood	2,207
THREE-	POINT FIELD GOALS MADE	\sim	THREE	POINT FIELD GOALS ATTEM	PTED
1.	Kevin Durant	1,143	1.	Kevin Durant	3,008
2.	Rashard Lewis	973	2.	Gary Payton	2,855
3.	Gary Payton	917	3.	Rashard Lewis	2,519
4.	Ray Allen	869	5.	Russell Westbrook	2,258
5.					,
J.	Russell Westbrook	706	5.	Ray Allen	2.252
J. 6.	Russell Westbrook Dale Ellis	706 699	5. 6.	Ray Allen Dale Ellis	
6.	Dale Ellis			Dale Ellis	1,674
6. 7.		699	6.		1,674 1,560
6.	Dale Ellis Brent Barry Sam Perkins	699 669	6. 7.	Dale Ellis Brent Barry Sam Perkins	1,674 1,560 1,549
6. 7. 8.	Dale Ellis Brent Barry	699 669 592	6. 7. 8.	Dale Ellis Brent Barry	1,674 1,560
6. 7. 8. 9. 10.	Dale Ellis Brent Barry Sam Perkins Vladimir Radmanovic Hersey Hawkins	699 669 592 510 469	6. 7. 8. 9. 10.	Dale Ellis Brent Barry Sam Perkins Vladimir Radmanovic Hersey Hawkins	1,674 1,560 1,549 1,352 1,216
6. 7. 8. 9. 10.	Dale Ellis Brent Barry Sam Perkins Vladimir Radmanovic	699 669 592 510 469	6. 7. 8. 9. 10.	Dale Ellis Brent Barry Sam Perkins Vladimir Radmanovic Hersey Hawkins	1,674 1,560 1,549 1,352 1,216
6. 7. 8. 9. 10.	Dale Ellis Brent Barry Sam Perkins Vladimir Radmanovic Hersey Hawkins	699 669 592 510 469 11,000 ATTS.)	6. 7. 8. 9. 10.	Dale Ellis Brent Barry Sam Perkins Vladimir Radmanovic Hersey Hawkins HROW PERCENTAGE (MINIMU Ricky Pierce	1,674 1,560 1,549 1,352 1,216 JM 500 ATTS.)
6. 7. 8. 9. 10. FIELD G 1.	Dale Ellis Brent Barry Sam Perkins Vladimir Radmanovic Hersey Hawkins SOAL PERCENTAGE (MINIMUM James Donaldson	699 669 592 510 469 11,000 ATTS.) .584	6. 7. 8. 9. 10. FREE T 1.	Dale Ellis Brent Barry Sam Perkins Vladimir Radmanovic Hersey Hawkins	1,674 1,560 1,549 1,352 1,216 JM 500 ATTS.) .906
6. 7. 8. 9. 10. FIELD G 1. 2.	Dale Ellis Brent Barry Sam Perkins Vladimir Radmanovic Hersey Hawkins SOAL PERCENTAGE (MINIMUM James Donaldson Steven Adams	699 669 592 510 469 1,000 ATTS.) .584 .568	6. 7. 8. 9. 10. FREE T 1. 2.	Dale Ellis Brent Barry Sam Perkins Vladimir Radmanovic Hersey Hawkins HROW PERCENTAGE (MINIMU Ricky Pierce Ray Allen	1,674 1,560 1,549 1,352 1,216 JM 500 ATTS.) .906 .899
6. 7. 8. 9. 10. FIELD G 1. 2. 3.	Dale Ellis Brent Barry Sam Perkins Vladimir Radmanovic Hersey Hawkins SOAL PERCENTAGE (MINIMUM James Donaldson Steven Adams Enes Kanter	699 669 592 510 469 11,000 ATTS.) .584 .568 .562	6. 7. 8. 9. 10. FREE T 1. 2. 3.	Dale Ellis Brent Barry Sam Perkins Vladimir Radmanovic Hersey Hawkins HROW PERCENTAGE (MINIMU Ricky Pierce Ray Allen Eddie A. Johnson	1,674 1,560 1,549 1,352 1,216 JM 500 ATTS.) 906 899 891
6. 7. 8. 9. 10. FIELD G 1. 2. 3. 4.	Dale Ellis Brent Barry Sam Perkins Vladimir Radmanovic Hersey Hawkins SOAL PERCENTAGE (MINIMUM James Donaldson Steven Adams Enes Kanter Nick Collison Chris Wilcox	699 669 592 510 469 1,000 ATTS.) .584 .568 .562 .562 .533	6. 7. 8. 9. 10. FREE T 1. 2. 3. 4.	Dale Ellis Brent Barry Sam Perkins Vladimir Radmanovic Hersey Hawkins HROW PERCENTAGE (MINIMU Ricky Pierce Ray Allen Eddie A. Johnson Kevin Durant	1,674 1,560 1,549 1,352 1,216 JM 500 ATTS.) .906 .899 .891 .882
6. 7. 8. 9. 10. FIELD G 1. 2. 3. 4. 5.	Dale Ellis Brent Barry Sam Perkins Vladimir Radmanovic Hersey Hawkins SOAL PERCENTAGE (MINIMUM James Donaldson Steven Adams Enes Kanter Nick Collison Chris Wilcox Serge Ibaka	699 669 592 510 469 11,000 ATTS.) .584 .568 .562 .533 .530	6. 7. 8. 9. 10. FREE T 1. 2. 3. 4. 5.	Dale Ellis Brent Barry Sam Perkins Vladimir Radmanovic Hersey Hawkins HROW PERCENTAGE (MINIMU Ricky Pierce Ray Allen Eddie A. Johnson Kevin Durant Hersey Hawkins	1,674 1,560 1,549 1,352 1,216 JM 500 ATTS.) .906 .899 .891 .882 .876
6. 7. 8. 9. 10. FIELD G 1. 2. 3. 4. 5. 6.	Dale Ellis Brent Barry Sam Perkins Vladimir Radmanovic Hersey Hawkins COAL PERCENTAGE (MINIMUM James Donaldson Steven Adams Enes Kanter Nick Collison Chris Wilcox Serge Ibaka Michael Cage	699 669 592 510 469 11,000 ATTS.) .584 .584 .582 .582 .533 .530 .523	6. 7. 8. 9. 10. FREE T 1. 2. 3. 4. 5. 6.	Dale Ellis Brent Barry Sam Perkins Vladimir Radmanovic Hersey Hawkins HROW PERCENTAGE (MINIMU Ricky Pierce Ray Allen Eddie A. Johnson Kevin Durant Hersey Hawkins Fred Brown Luke Ridnour	1,674 1,560 1,549 1,352 1,216 JM 500 ATTS.) .906 .899 .891 .882 .876 .858
6. 7. 8. 9. 10. FIELD G 1. 2. 3. 4. 5. 6. 7.	Dale Ellis Brent Barry Sam Perkins Vladimir Radmanovic Hersey Hawkins SOAL PERCENTAGE (MINIMUM James Donaldson Steven Adams Enes Kanter Nick Collison Chris Wilcox Serge Ibaka	699 669 592 510 469 11,000 ATTS.) .584 .568 .562 .533 .523 .523 .522	6. 7. 8. 9. 10. FREE T 1. 2. 3. 4. 5. 6. 7.	Dale Ellis Brent Barry Sam Perkins Vladimir Radmanovic Hersey Hawkins HROW PERCENTAGE (MINIMU Ricky Pierce Ray Allen Eddie A. Johnson Kevin Durant Hersey Hawkins Fred Brown	1,674 1,560 1,549 1,352 1,216 JM 500 ATTS.) .906 .899 .891 .882 .876 .858 .855
6. 7. 8. 9. 10. FIELD G 1. 2. 3. 4. 5. 6. 7. 8.	Dale Ellis Brent Barry Sam Perkins Vladimir Radmanovic Hersey Hawkins SOAL PERCENTAGE (MINIMUM James Donaldson Steven Adams Enes Kanter Nick Collison Chris Wilcox Serge Ibaka Michael Cage Shawn Kemp	699 669 592 510 469 11,000 ATTS.) .584 .568 .562 .533 .530 .523 .522 .521	6. 7. 8. 9. 10. FREE T 1. 2. 3. 4. 5. 6. 7. 8.	Dale Ellis Brent Barry Sam Perkins Vladimir Radmanovic Hersey Hawkins HROW PERCENTAGE (MINIMU Ricky Pierce Ray Allen Eddie A. Johnson Kevin Durant Hersey Hawkins Fred Brown Luke Ridnour Dick Snyder	1,674 1,560 1,549 1,352 1,216 JM 500 ATTS.) .906 .899 .891 .882 .876 .858 .855 .843

OKLAHOMA CITY TEAM RECORDS



MOST PO	INTS SCOP	RED		THREE-PO	DINT FIELD	GOALS ATTEMPTED	
Game:	149	Minnesota (2OT)	3/23/12	Game:	37	L.A. Lakers	4/11/16
Half:	79	Orlando	1/18/15	Half:	24	Houston	3/22/16
Quarter:	47	Minnesota	4/15/15	Quarter:	16	Houston	3/22/16
			28.5	Low:	3	Minnesota	11/2/08
		X					
	POINTS SC		1			GOAL PERCENTAGE	
Game:	72	Portland	4/3/09	Highest:	.667	4 times, last, Portland	1/21/14
Half:	25	at L.A. Clippers	4/16/12		(10-15)		
Quarter:	9	at Detroit	3/29/16	Lowest:	.000	2 times, last at New Jersey	12/28/09
	ALS MADE				(0-4)		
Game:	60	Minnesota (20T)	3/23/12	REBOUND	15		
Half:	32	at Orlando	1/18/15	Game:	71	Dallas	2/19/15
Quarter:	18	Golden State	1/17/14	Half:	43	Orlando	11/12/08
	20	Houston			43 24		
Low:	20	Houston	11/16/14	Quarter:		3 times, last, Chicago	3/15/15
				Low:	26	at Utah	2/12/13
	ALS ATTEI		2/02/42	4001070			
Game:	113	Minnesota (20T)	3/23/12	ASSISTS			4145100
Half:	59	L.A. Clippers	4/6/11	Game:	36	at L.A. Clippers	4/15/09
Quarter:	33	at Golden State	4/11/10	Half:	21	Denver	2/22/15
Low:	59	at Golden State	2/13/11	Quarter:	13	3 times, last, at Denver	4/5/16
		NTAOF	- X.	Low:	6	Portland	11/1/09
	AL PERCE		1/31/14	PERSONA			
Highest:	.636	Brooklyn	1/31/14				04045
	(49-77)	1	444644	Game:	34	2 times, last, at Dallas	3/16/15
Lowest:	.294	Houston	11/16/14				
	(20-68)			Game:	IFICATIONS	5 times, last, at Dallas	3/16/15
FREE THE	NOWS MAD	F		Game.	×.*	o timos, last, at Dallas	5/10/15
Game:	44	Phoenix (OT)	12/13/14	STEALS			
Half:	30	Golden State	12/5/10	Game:	17	at L.A. Clippers	4/15/09
Quarter:	20	Golden State	12/5/10	Half:	11	3 times, last, Minnesota	3/25/11
Low:	20			Quarter:	8		12/8/15
LOW:	1	Detroit (OT)	11/14/14		0	at Memphis at Minnesota	1/15/16
EREE THE	ROWS ATT	EMPTED		Low:	0	at minnesota	1/15/10
Game:	49	Phoenix (OT)	12/31/14	BLOCKED	SHOTS		
Half:	33	vs. Golden State	12/5/10	Game:	17	at Sacramento	2/9/12
Quarter:	22	at Denver	4/5/11	Half:	11	Houston	11/16/14
Low:	6	Detroit (OT)	11/14/14	Quarter:	8	Houston	11/16/14
LOW.	0	Detroit (OT)	11/14/14	Low:	0	6 times, last, Dallas	2/19/15
FREE THE	NOW PERC	ENTAGE		2011		o unico, lact, Banao	2,10,10
Highest:	1.000	6 times, last, Miami	1/17/16	TURNOVE	RS:		
°	(12-12)			Game:	27	at L.A. Clippers	10/30/14
Lowest:	.167	Detroit (OT)	11/14/14	Half:	18	Dallas	11/6/13
	(1-6)			Quarter:	11	2 times, last, Charlotte	4/10/09
	()			Low:	2	L.A. Lakers	3/5/13
THREE-PO	DINT FIELD	GOALS MADE					
Game:	16	at Miami	1/29/14				
Half:	11	2 times, last, Houston	4/5/15				
Quarter:	7	at Utah	4/6/10	V0. 1	100		
	0	2 times, last, at New Jers					
Low:							



OKLAHOMA CITY OPPONENT TEAM RECORDS

W	U		IT OPI	PUNEN		AW RECOR
MOST PO	DINTS SCO	DRED		THREE-PO	INT FIEL	D GOAL PERCENTAGE
Game:	140	3 times, last Minnesota (201) 3/23/12	Highest:	.714	at Charlotte
Half:	79	at Phoenix	2/20/09		(5-7)	
Quarter:	44	L.A. Clippers	2/23/14	Lowest:	.000	2 times, last, at Washin
	- 2			X	(0-9)	
FEWEST	POINTS S	CORED				
Game:	69	2 times, last, at Phoenix	2/10/13	REBOUND	S	XUL XU
Half:	24	Charlotte	11/26/12	Game:	68	Washington (OT)
Quarter:	7	at Portland	4/12/13	Half:	41	at Memphis
				Quarter:	26	at Memphis
FIELD G	DALS MAD	DE		Low:	25	New Orleans
Game:	56	Dallas	4/1/15			
Half:	30	2 times, last, Dallas	4/1/15	ASSISTS	M.0	10 March 10
Quarter:	17	Boston	3/31/10	Game:	36	at Phoenix
Low:	23	2 times, L.A. Lakers	4/11/16	Half:	22	at Utah
				Quarter:	12	7 times, last, at San An
FIELD G	DALS ATT	EMPTED		Low:	7	L.A. Lakers
Game:	108	Washington (2OT)	1/28/11		<u> </u>	
Half:	57	at Houston	4/3/16	PERSONAL	FOULS	
Quarter:	33	Denver	2/4/09	Game:	35	Phoenix (OT)
Low:	67	2 times, last, Brooklyn	11/21/15			
	1.12			DISQUALIF	ICATION	IS
FIELD G	OAL PERC	ENTAGE		Game:	2	3 times, last, Phoenix (0
Highest:	.615	Dallas	4/1/15			XIIIX
	(56-91)			STEALS		
Lowest:	.284	L.A. Lakers	4/11/16	Game:	18	at Houston
	(23-81)			Half:	11	2 times, last, at L.A. Cli
			1.10	Quarter:	8	2 times, last, Sacramen
FREE TH	ROWS MA	ADE		Low:	0	L.A. Lakers
Game:	38	2 times, last, at Sacramento	4/11/11		1	
Half:	26	at Sacramento	4/11/11	BLOCKED	SHOTS	
Quarter:	20	Brooklyn	1/2/13	Game:	16	2 times, last, L.A. Laker
Low:	3	Detroit	1/16/09	Half:	9	Orlando
				Quarter:	6	Indiana
FREE TH	ROWS AT	TEMPTED		Low:	0	9 times, last, Sacramen
Game:	50	Houston	4/5/15			
Half:	34	Houston	4/5/15	TURNOVER		
Quarter:	24	L.A. Clippers	3/11/15	Game:	26	L.A. Lakers
Low:	8	2 times, last, Chicago	1/27/10	Half:	16	2 times, last, at L.A. Cli
				Quarter:	12	New Jersey
FREE TH	ROW PER	CENTAGE		Low:	4	at Charlotte
Highest:	1.000	11 times, last, New Orleans	11/18/15			
	(9-9)		1000	1	10	
Lowest:	.375	Detroit	1/16/09			
	(3-8)		100			
		D GOALS MADE				
Game:	19	Portland	1/10/16	X	X	
Half:	12	2 times, last, Portland	1/10/16			
Quarter:	9	at Houston	1/16/14			

Game:	19	Portland	1/10/16
Half:	12	2 times, last, Portland	1/10/16
Quarter:	9	at Houston	1/16/14
Low:	0	2 times, last, at Washington	3/14/11

THREE-POINT FIELD GOALS ATTEMPTED

Game:	44	Portland	1/10/16
Half:	25	at Houston	4/3/16
Quarter:	14	3 times, last, at Houston	4/3/16
Low:	5	Memphis (OT)	2/8/11

lighest:	.714 (5-7)	at Charlotte	3/17/10
owest:	.000	2 times, last, at Washington	3/14/11
	(0-9)	121	
REBOUNDS			
Game:	68	Washington (OT)	1/21/15
Half:	41	at Memphis	12/11/09
Quarter:	26	at Memphis	12/11/09
.ow:	25	New Orleans	2/27/13
SSISTS			
Game:	36	at Phoenix	2/20/09
lalf:	22	at Utah	1/30/09
Quarter:	12	7 times, last, at San Antonio	12/25/14
.ow:	7	L.A. Lakers	3/26/10
/	Č.		
ERSONAL			
Game:	35	Phoenix (OT)	12/31/14
DISQUALIFI	CATION	s	
Game:	2	3 times, last, Phoenix (OT)	12/31/14
TEALS			100
	18	at Haustan	11/0/15
Game: Half:	10	at Houston	11/2/15 11/13/13
		2 times, last, at L.A. Clippers	11/9/14
Quarter:	8 0	2 times, last, Sacramento	
.ow:	0	L.A. Lakers	3/5/13
BLOCKED S	HOTS		
Game:	16	2 times, last, L.A. Lakers	11/3/09
lalf:	9	Orlando	11/12/08
Quarter:	6	Indiana	2/19/16
.ow:	0	9 times, last, Sacramento	2/29/16
URNOVER	S:		
Game:	26	L.A. Lakers	11/3/09
Half:	16	2 times, last, at L.A. Clippers	3/3/13
Quarter:	12	New Jersey	12/29/10
.ow:	4	at Charlotte	1/2/16

OKLAHOMA CITY INDIVIDUAL RECORDS



POINTS	5	the second second	1	
Game:	54	Russell Westbrook	at Indiana	4/12/15
	54	Kevin Durant	Golden State	1/17/14
Half:	34	Russell Westbrook	at Minnesota	4/15/15
Quarter:	23	Kevin Durant	at Minnesota	1/4/14
	23	Russell Westbrook	at Minnesota	4/15/15
REBOUNDS	X. X			
Game:	22	Serge Ibaka	Dallas	2/19/15
Half:	13	Steven Adams	at Phoenix	3/29/15
Quarter:	10	3 times, last, Enes Kanter	at Minnesota	4/15/15
ASSISTS				
Game:	19	Russell Westbrook	L.A. Clippers	3/9/16
Half:	12	4 times, last, Russell Westbrook	L.A. Clippers	3/9/16
Quarter:	10	Russell Westbrook	Denver	2/22/15
STEALS	\rightarrow			
Game:	8	Russell Westbrook	at Golden State	2/6/10
Half:	5	5 times, last, Russell Westbrook		4/7/15
Quarter:	4	3 times, last, Reggie Jackson		1/16/14
BLOCKED SHOTS				
Game:	11	Serge Ibaka	Portland (OT)	2/6/12
FIELD GOALS MADE				
Game:	21	Russell Westbrook	at Indiana	4/12/15
Half:	15	Kevin Durant	at L.A. Clippers	1/23/09
Quarter:	9	2 times, last, Russell Westbrook		4/12/15
FIELD GOAL ATTEMP	TED			
Game:	43	Russell Westbrook	at Indiana	4/12/15
Half	22	Russell Westbrook	at Indiana	4/12/15
Quarter:	15	Kevin Durant	at Golden State	4/12/13
THREE-POINT FIELD				
Game:	7	4 times, last, Kevin Durant	Golden State (OT)	2/27/16
Half:	5	11 times, last, Kevin Durant	Orlando	2/3/16
Quarter:	4	9 times, last, Anthony Morrow	Atlanta	3/20/15
THREE-POINT FIELD (GOALS ATTEMPTED			
Game:	15	3 times, last, Russell Westbrook		4/12/15
Half:	10	Kevin Durant	at L.A. Lakers	2/13/14
	10	Kevin Durant	at Utah	1/7/14
Quarter:	7	Russell Westbrook	Houston	4/5/15
FREE THROWS MADE	A 10 A			
Game:	24	Kevin Durant	at L.A. Clippers	1/23/09
Half:	16	Russell Westbrook	Boston	3/18/15
Quarter:	11	Kevin Durant	at Utah	1/7/14
FREE THROWS ATTE	MPTED		× / ×	
Game:	26	Kevin Durant	Golden State	12/8/08
Half:	18	Russell Westbrook	Boston	3/18/15
Quarter:	10	Kevin Durant	Utah	3/23/11
Q.000.001.		. torin Doroni		0,20,11



OKLAHOMA CITY OPPONENT INDIVIDUAL RECORDS

POINTS					
Game:	51	Kevin Love	Minnesota (2OT)	3/23/12	
Half:	32	Tyreke Evans	at New Orleans	4/14/14	
Quarter:	25	Gerald Green	at Phoenix	3/6/14	
REBOUNDS	× .	X X X X		×	
Game:	23	Dwight Howard	at Orlando	12/5/08	
Half:	16	Zach Randolph	at Mempis	12/11/09	
Quarter:	13	Zach Randolph	at Memphis	12/11/09	
ASSISTS					
Game:	19	Rajon Rondo	Sacramento	1/4/16	
Half:	13	Rajon Rondo	Sacramento	1/4/16	
Quarter:	8	4 times, last, Chris Paul	L.A. Clippers	11/21/13	
STEALS					
Game:	8	Thaddeus Young	at Philadelphia	1/25/14	
Half:	6	Thaddeus Young	at Philadelphia	1/25/14	
Quarter:	4	10 times, last, James Johnson	Toronto	3/8/15	
BLOCKED SHO	TS				
Game:	10	Dwight Howard	Orlando	11/12/08	
FIELD GOALS M					
Game:	18	Monta Ellis	at Golden State	2/7/12	
Half:	12	LaMarcus Aldridge	at Portland	12/4/13	
Quarter:	9	Isaiah Thomas	Sacramento	12/14/12	28
FIELD GOAL AT	TEMPTED				
Game:		times, last, DeMarcus Cousins	at Sacramento	2/29/16	
Half:	19	Gerald Wallace	Portland	3/27/11	
Quarter:	15	Lou Williams	at L.A. Lakers	1/8/15	
THREE-POINT F	FIFLD GOALS	MADE			
Game:	12	Stephen Curry	Golden State (OT)	2/27/16	
Half:	7	Damian Lillard	at Portland	1/10/16	
Quarter:	6	Gerald Green	at Phoenix	3/6/14	
THREE-POINT F	IELD GOALS	ATTEMPTED			
Game:	16	Stephen Curry	Golden State (OT)	2/27/16	
Half:	11	Damian Lillard	at Portland	1/10/16	
Quarter:	8	4 times, last, Kobe Bryant	L.A. Lakers	4/11/16	
FREE THROWS	MADE				
Game:	18	DeMarcus Cousins	at Sacramento	4/11/11	
Half:	15	Dwight Howard	Orlando	1/13/11	
Quarter:	9	3 times, last, Kevin Love	Cleveland	2/21/16	
FREE THROWS	ATTEMPTED	XXXXXXXX			
Game:	22	DeAndre Jordan	L.A. Clippers	3/11/15	
Half:	17 2	times, last, DeMarcus Cousins	at Sacramento	4/11/11	2
Quarter:	16	DeAndre Jordan	L.A. Clippers	3/11/15	

GREATEST INDIVIDUAL PERFORMANCES



POINTS			
58	Russell Westbrook	Portland	3/7/17
58	Fred Brown	at Golden State	3/23/74
57	Russell Westbrook	at Orlando	3/29/17
54	Russell Westbrook	at Indiana	4/12/15
54	Kevin Durant	vs. Golden State	1/17/14
54	Ray Allen	Utah (OT)	1/12/07
53	Dale Ellis	at Milwaukee (3OT)	11/9/89
52	Kevin Durant	at Dallas (OT)	1/18/13
51	Kevin Durant	at Toronto (2OT)	3/21/14
51	Kevin Durant	Denver (OT)	2/19/12
51	Spencer Haywood	Kansas City-Omaha	1/3/73
50	Russell Westbrook	at Denver	4/9/17
50	Rashard Lewis	L.A. Clippers (at Japan)	10/31/03
49	Russell Westbrook	at Houston	1/5/17
49	Russell Westbrook	Philadelphia (OT)	3/4/15
49	Dale Ellis	Sacramento	1/5/89
49	Bob Rule	Philadelphia	11/15/69
48	Russell Westbrook	at Phoenix	3/3/17
48	Russell Westbrook	at Memphis	11/16/15
48	Russell Westbrook	New Orleans	2/6/15
48 48	Spencer Haywood Kevin Durant	Cleveland at Utah	1/7/72 1/7/14
48	Kevin Durant Kevin Durant	at Otan at Minnesota	1/4/14
40	Reviil Dulant	at Minnesota	1/4/14
REBOUNDS			
30	Jim Fox	L.A. Lakers	12/26/73
29	Marvin Webster	at Atlanta	11/1/77
29	Jim Fox	Golden State	2/16/73
27	Bob Rule	New York	12/22/67
25	Jack Sikma	at Utah	2/10/83
25	Jack Sikma	Kansas City	12/17/82
25	Spencer Haywood	L.A. Lakers	3/25/73
25	Pete Cross	Portland	1/1/71
24	Chris Wilcox	Houston	4/4/06
24	Marvin Webster	at Indiana (OT)	11/2/77
24	Spencer Haywood	Capital (Washington)	12/14/73
24 24	Spencer Haywood	at Philadelphia	12/12/73
24 24	Spencer Haywood Pete Cross	Portland Cleveland	12/18/71
24	Don Smith	Phoenix	11/13/70 10/21/70
24	Don Sinta	FIDEIIX	10/21/10
ASSISTS			
25	Nate McMillan	L.A. Clipppers	2/23/87
22	Russell Westbrook	Phoenix	12/17/16
21	Nate McMillan	Sacramento	3/31/87
20	Gus Williams	Dallas	12/9/83
19	Russell Westbrook	at Brooklyn	3/14/17
19	Russell Westbrook	L.A. Clippers	3/9/16
19	Nate McMillan	at Portland	2/18/89
19	Lenny Wilkens	L.A. Lakers	10/30/71
19	Lenny Wilkens	Portland	10/23/70
18	Russell Westbrook	Indiana	2/19/16
18	Gary Payton	at Houston	11/5/02
18 18	Avery Johnson	Miami	1/5/90
18	Don "Slick" Watts	at Chicago (2OT) Phoenix	12/21/76 11/29/69
18	Lenny Wilkens Russell Westbrook	Phoenix L.A. Lakers	2/24/17
17	Russell Westbrook	at Denver	2/24/17 11/25/16
17	Russell Westbrook	Miami	3/22/15
17	Russell Westbrook	Toronto	3/8/15
17	Russell Westbrook	Denver	2/22/15
17	Five Others	Denver	LILLIIU



OPPONENT GREATEST INDIVIDUAL PERFORMANCES

POINTS			
60	Tom Chambers	at Phoenix	3/24/90
53	Wilt Chamberlain	Philadelphia	12/20/67
52	Bob McAdoo	Buffalo	3/17/76
52	Wilt Chamberlain	Philadelphia (at Boston)	12/1/67
51	Kevin Love	Minnesota (2OT)	3/23/12
51	Antawn Jamison	Golden State	12/3/00
51	Lew Alcindor	Milwaukee	2/19/71
50	Kobe Bryant	at L.A. Lakers	4/15/07
50	Elvin Hayes	at San Diego	11/20/70
49	Elvin Hayes	at San Diego (OT)	1/30/70
48	Monta Ellis	at Golden State	2/7/12
48	Kobe Bryant	L.A. Lakers (OT)	1/14/08
48	Kiki Vandeweghe	Portland	3/5/87
48	Nate Archibald	at Kansas City-Omaha	1/16/73
48	Hal Greer	Philadelphia	2/5/69
40	nai Greer	Philadelphia	2/5/09
REBOUNDS			
38	Wilt Chamberlain	Philadelphia	12/20/67
37	Wilt Chamberlain	Philadelphia (at Boston)	12/1/67
33	Bob Lanier	at Detroit	12/22/72
33	Wilt Chamberlain	L.A. Lakers	2/12/69
32	Moses Malone	at Houston	2/11/82
32	Bill Bridges	at Philadelphia	3/19/72
30	Michael Cage	at L.A. Clippers	4/24/88
29	Lew Alcindor	Milwaukee	2/19/71
29	Nate Thurmond	San Francisco	11/25/69
29	Nate Thurmond	San Francisco	12/24/67
ASSISTS			
23	Magic Johnson	at L.A. Lakers	2/21/84
23	Gary Grant	at L.A. Clippers	1/18/90
21		at L.A. Lakers	4/23/89
20	Magic Johnson Nick Van Exel		4/23/09
20		at Denver	
19	Lenny Wilkens	at Cleveland Sacramento	11/27/73 1/4/16
	Rajon Rondo		
19	Jason Kidd	Phoenix	3/4/99
19	Tim Hardaway	at Golden State	2/18/95
19	John Stockton	Utah	2/27/92
19	Magic Johnson	at L.A. Lakers	3/4/87
19	Nate Archibald	Kansas City	11/10/72
18	Mike Bibby	Vancouver	1/12/01
18	Jason Kidd	at Dallas (OT)	12/12/95
18	John Stockton	at Utah	1/24/94
18	Tim Hardaway	at Golden State	4/25/93
18	Magic Johnson	L.A. Lakers	4/4/89
18	Reggie Theus	Sacramento	2/25/86
18	Johnny Moore	at San Antonio	11/6/83
18	Nate Archibald	Boston	2/16/83
18	Magic Johnson	at L.A. Lakers	2/16/82
18	Wes Matthews	at Atlanta	3/1/81

ALL-TIME 40+ POINTS PERFORMANCES



PLAYER	OPPONENT	DATE	POINTS	Russell Westbrook	at Memphis	4/5/17	45
Russell Westbrook	Portland	3/7/17	58	Russell Westbrook	at Portland	3/2/17	45
Fred Brown	at Golden State	3/23/74	58	Russell Westbrook	Dallas	1/26/17	45
Russell Westbrook	at Orlando	3/29/17	57	Russell Westbrook	at Boston	12/23/17	45
Russell Westbrook	at Indiana	4/12/15	54	Russell Westbrook	at New Orleans	2/4/15	45
Kevin Durant	vs. Golden State	1/17/14	54	Russell Westbrook	Minnesota (20T)	3/23/12	45
Ray Allen	Utah (OT)	1/12/07	54	Kevin Durant	at Utah (OT)	4/6/10	45
Dale Ellis	at Milwaukee	11/11/89	53	Kevin Durant	San Antonio	3/22/10	45
Kevin Durant	at Dallas (OT)	1/18/13	52	Kevin Durant	Golden State	1/31/10	45
Russell Westbrook	Phoenix	10/28/16	51	Rashard Lewis	Orlando	1/11/06	45
Kevin Durant	at Toronto (20T)	3/21/14	51	Walt Hazzard	Cincinnati (at Phoer	nix)(OT) 2/5/68	45
Kevin Durant	Denver (OT)	2/19/12	51	Walt Hazzard	San Diego	12/28/67	45
Spencer Haywood	Kansas City-Omah	a 1/3/73	51	Bob Rule	at L.A. Lakers	12/14/69	45
Russell Westbrook	at Denver	4/9/17	50	Kevin Durant	Phoenix (OT)	12/31/14	44
Rashard Lewis	L.A. Clippers (at Ja	apan) 10/31/03	50	Kevin Durant	at Indiana	4/6/12	44
Russell Westbrook	at Houston	1/5/17	49	Kevin Durant	Denver	12/25/10	44
Russell Westbrook	Philadelphia (OT)	3/4/15	49	Ray Allen	Denver	1/23/07	44
Dale Ellis	Sacramento	1/5/89	49	Gary Payton	at Minnesota (OT)	3/4/01	44
Bob Rule	Philadelphia	11/15/69	49	Spencer Haywood	at Portland (OT)	2/13/72	44
Russell Westbrook	at Phoenix	3/3/17	48	Russell Westbrook	Utah	2/28/17	43
Russell Westbrook	New Orleans	2/6/15	48	Russell Westbrook	at Chicago	3/5/15	43
Kevin Durant	at Utah	1/7/14	48	Kevin Durant	at Dallas (OT)	3/25/14	43
Kevin Durant	at Minnesota	1/4/14	48	Kevin Durant	at L.A. Lakers	2/13/14	43
Spencer Haywood	Cleveland	1/7/72	48	Kevin Durant	at Minnesota (20	T) 3/23/12	43
Russell Westbrook	Golden State	2/11/17	47	Kevin Durant	New Orleans	2/2/11	43
Kevin Durant	at Minnesota (OT)	1/26/11	47	Russell Westbrook	at Indiana (OT)	11/26/10	43
Dale Ellis	Detroit	1/22/88	47	Gary Payton	L.A. Clippers	12/27/01	43
Dale Ellis	San Antonio	1/9/88	47	PLAYER	OPPONENT	DATE	POINTS
John Brisker	at Kansas City-Om	aha 11/25/73	47	Gary Payton	at Houston	4/16/00	43
Bob Rule	L.A. Lakers	11/21/69	47	Dale Ellis	at Sacramento (O	T) 4/19/90	43
Bob Rule	Cincinnati	3/1/69	47	Russell Westbrook	Portland	2/5/17	42
Kevin Durant	New Orleans	2/17/09	47	Russell Westbrook	at New Orleans	12/21/16	42
Russell Westbrook	Atlanta	12/19/16	46	Kevin Durant	Detroit	4/16/14	42
Kevin Durant	Portland	1/21/14	46	Kevin Durant	Houston	3/11/14	42
Kevin Durant	at L.A. Clippers	1/23/09	46	Kevin Durant	Philadelphia	3/4/14	42
Dale Ellis	at Utah	11/4/88	46	Kevin Durant	L.A. Clippers	2/23/14	42
Tom Chambers	Houston	1/6/88	46	Kevin Durant	at Utah	10/30/13	42
Bob Rule	at Cincinnati	3/13/68	46	Kevin Duant	at L.A. Lakers	1/11/13	42
40+ POINTS L	EADERS			$\times \times$	N (80)		
Kevin Durant	43	Gary Payton	6	Walt Hazzard		awn Kemp	1
Russell Westbroo		Fred Brown	5	Xavier McDaniel		k Snyder	1
Dale Ellis		Gus Williams	4 3	James Harden Vin Baker		ny Wilkens mien Wilkins	1
Ray Allen	8	Rashard Lewis					



ALL-TIME 40+ POINTS PERFORMANCES, CONT.

Kevin Durant	at Golden State	4/16/08	42	Kevin Durant	Miami	2/14/13	40
Ray Allen	at Phoenix (2OT)	1/22/06	42	Kevin Durant	Dallas	12/27/12	40
Ray Allen	Portland (OT)	1/5/04	42	James Harden	at Phoenix	4/18/12	40
Shawn Kemp	at L.A. Clippers (2OT)	12/10/94	42	Kevin Durant	Minnesota (2OT)	3/23/12	40
Dale Ellis	L.A. Lakers	1/3/89	42	Russell Westbrook	Denver (OT)	2/19/12	40
Dale Ellis	at Sacramento	1/26/88	42	Kevin Durant	Washington (2OT)	1/28/11	40
Tom Chambers	Sacramento	12/17/87	42	Kevin Durant	Memphis	1/8/11	40
Tom Chambers	at Houston (2OT)	3/10/87	42	Kevin Durant	at Golden State	4/11/10	40
Gus Williams	Utah	1/15/82	42	Kevin Durant	Minnesota	4/4/10	40
Fred Brown	at Cleveland	12/30/76	42	Kevin Durant	Indiana	1/9/10	40
Spencer Haywood	at Golden State	12/26/72	42	Kevin Durant	at New Jersey	12/28/09	40
Bob Rule	San Diego (at Eugene)	2/18/70	42	PLAYER	OPPONENT	DATE	POINTS
Bob Rule	Detroit	11/16/68	42	Kevin Durant	L.A. Clippers	11/15/09	40
Russell Westbrook	New Orleans	2/26/17	41	Ray Allen	New York (OT)	3/25/05	40
Russell Westbrook	Orlando	11/13/16	41	Ray Allen	Utah (OT)	2/25/04	40
Kevin Durant	New York	2/9/14	41	Ray Allen	at L.A. Clippers	3/1/03	40
Kevin Durant	Atlanta	1/27/14	41	Gary Payton	Indiana (OT)	12/4/02	40
Kevin Durant	at Phoenix	1/14/13	41	Gary Payton	at Vancouver	3/13/00	40
Kevin Durant	at Atlanta	12/19/12	41	Dale Ellis	at Utah	2/1/88	40
Kevin Durant	Golden State	12/8/08	41	Xavier McDaniel	at New York (OT)	3/23/87	40
Damien Wilkins	at Atlanta (20T)	11/16/97	41	Dale Ellis	at Sacramento	3/15/87	40
Rashard Lewis	at Toronto (OT)	11/13/05	41	Dale Ellis	at Phoenix	2/28/87	40
Ray Allen	L.A. Clippers	1/24/04	41	Dale Ellis	at Philadelphia (OT)	1/21/87	40
Gary Payton	Washington	2/15/00	41	Spencer Haywood	Portland	3/30/75	40
Vin Baker	Indiana	2/4/98	41	Fred Brown	at Philadelphia (OT)	11/29/74	40
Xavier McDaniel	Portland (3OT)	12/1/90	41	Fred Brown	at Portland	11/23/74	40
Xavier McDaniel	New York	1/20/88	41	Spencer Haywood	L.A. Lakers	10/30/74	40
Dale Ellis	at L.A. Clippers (OT)	1/16/88	41	Spencer Haywood	Buffalo	2/11/73	40
Dale Ellis	at L.A. Clippers	4/16/87	41				
Gus Williams	at San Diego (OT)	4/8/82	41				
Gus Williams	at Phoenix	3/21/82	41				
Gus Williams	Phoenix	11/28/79	41		100		
Fred Brown	at New Orleans	11/9/75	41	6- N			
Dick Snyder	at Atlanta	1/1974	41				
Lenny Wilkens	Atlanta	11/29/70	41		7		20
Bob Rule	Boston	12/26/69	41				
Walt Hazzard	at Detroit	1/19/68	41				
Russell Westbrook	Charlotte	4/2/17	40				
Russell Westbrook	Houston	4/5/15	40				
Russell Westbrook	at Portland	2/27/15	40		C. / C.		
Russell Westbrook	at Denver	2/9/15	40		XXX		1
Russell Westbrook	at at New York	1/28/15	40				
1 M 1	Portland (OT)	12/23/14	40				

ALL-TIME 20+ REBOUNDS PERFORMANCES



							-	\sim
PLAYER	OPPONENT	DATE	REBOUNDS	PLAYER	OPPONENT	DATE	REB	OUN
Jim Fox	L.A. Lakers	12/26/73	30	James Bailey	L.A. Lakers	12/12/80		21
Marvin Webster	at Atlanta	11/1/77	29	Jack Sikma	at Kansas City (OT) 11/30/79		21
Jim Fox	Golden State (OT)	2/16/73	29	Marvin Webster	at Philadelphia	2/12/78		21
Bob Rule	New York	12/22/67	27	Marvin Webster	at L.A. Lakers	12/16/77		21
Jack Sikma	at Utah	2/10/83	25	Spencer Haywood	at Buffalo	3/8/74		21
Jack Sikma	Kansas City	12/17/82	25	Spencer Haywood	at Detroit	3/1/74		21
Spencer Haywood	L.A. Lakers	3/25/73	25	Jim Fox	Chicago	1/4/74		21
Pete Cross	Portland	1/1/71	25	Spencer Haywood	Cincinnati	2/26/72		21
Chris Wilcox	Houston	4/4/06	24	Pete Cross	Cincinnati	2/10/72		21
Marvin Webster	at Indiana (OT)	11/2/77	24	Don Smith	at Philadelphia	12/01/71		21
Spencer Haywood	Capital	12/14/73	24	Pete Cross	at Cincinnati	1/9/71		21
Spencer Haywood	at Philadelphia	12/12/73	24	Tom Black	San Diego	12/20/70		21
Spencer Haywood	Portland	12/18/71	24	Don Smith	Portland	10/23/70		21
Pete Cross	Cleveland	11/13/70	24	Bob Rule	Detroit	11/19/67		21
Don Smith	Phoenix	10/21/70	24	George Wilson	at St. Louis	11/8/67		21
Michael Cage	Minnesota	12/6/91	23	Enes Kanter	at Portland	4/6/16		20
Jack Sikma	Denver	1/5/79	23	Serge Ibaka	Golden State (OT)	2/27/16		20
Marvin Webster	Washington	12/18/77	23	Steven Adams	at Washington (OT)			20
Spencer Haywood	at L.A. Lakers	12/7/73	23	Serge Ibaka	at Milwaukee	11/16/13		20
Spencer Haywood	Detroit	10/28/73	23	Serge Ibaka	Phoenix	3/7/12		20
Serge Ibaka	Dallas	2/19/15	23	Shawn Kemp	at Houston (in Japar			20
Chris Wilcox	Washington	3/21/07	22	Michael Cage	at Washington	11/19/91		20
Shawn Kemp	at Dallas (OT)	12/12/95	22	Michael Cage	Sacramento	2/23/90		20
	Indiana	11/9/91	22		Phoenix	12/13/88	12	20
Michael Cage Jack Sikma	Portland	12/18/84	22	Michael Cage Jack Sikma	Houston	4/8/84		20
Jack Sikma	Cleveland	3/2/79	22	Jack Sikma	Denver	2/7/84		20
		10/24/73	22	Jack Sikma		2///04		
Spencer Haywood	Atlanta at Buffalo				Utah			20
Jim Fox		3/2/73	22	Jack Sikma	at Detroit	1/26/83		20
Spencer Haywood	Atlanta	2/23/73	22	Jack Sikma	at L.A. Lakers	1/3/82		20
Spencer Haywood	Boston	2/16/72	22	Jack Sikma	Phoenix	10/25/80		20
Don Smith	Phoenix	1/15/72	22	Jack Sikma	San Antonio	11/2/79		20
Pete Cross	Cincinnati	1/22/71	22	Jack Sikma	at San Diego (OT)	4/4/79		20
Pete Cross	at Portland	10/30/70	22	Jack Sikma	at Philadelphia	12/2/78		20
Pete Cross	San Francisco	11/27/70	22	Jack Sikma	at Kansas City	2/28/78		20
Tom Meschery	Phoenix (20T)	11/15/68	22	Tom Burleson	at Philadelphia	12/3/76		20
Bob Rule	Philadelphia	12/18/68	22	Tom Burleson	at Golden State	2/7/76		20
Nick Collison	Washington	3/26/08	21	Spencer Haywood	Philadelphia	2/25/74		20
Nick Collison	at Phoenix	1/9/07	21	Spencer Haywood	at Detroit	1/17/73		20
Reggie Evans	Charlotte	2/5/05	21	Pete Cross	Detroit	2/23/72		20
Shawn Kemp	at Detroit	11/15/95	21	Spencer Haywood	Detroit	2/23/72		20
Shawn Kemp	at Charlotte	1/31/92	21	Don Smith	Buffalo	10/28/71		20
Vichael Cage	at L.A. Clippers	4/1/90	21	Spencer Haywood	Detroit	3/11/71		20
Alton Lister	Cleveland	3/2/87	21	Spencer Haywood	San Francisco	2/14/71		20
Alton Lister	Phoenix (OT)	1/31/87	21	Spencer Haywood	at Detroit	1/19/71		20
Jack Sikma	Houston	12/9/84	21	Pete Cross	Baltimore	1/17/71		20
Jack Sikma	Portland	4/13/82	21	Pete Cross	L.A. Lakers	12/11/70	10	20
Jack Sikma	Phoenix	4/6/82	21	Bob Rule	Milwaukee	11/28/68		20
Jack Sikma	at Denver	1/9/82	21	Bob Rule	at Milwaukee	11/12/68		20
Jack Sikma	Portland	11/25/81	21	TOTAL: 97				
20+ REBOUNDS	LEADERS							
Jack Sikma	21 Man	vin Webster	5	Alton Lister	2 Enes Kant	ter	1	
Spencer Haywood	18 Jim		4	Chris Wilcox	2 Tom Meso		1	
Pete Cross		wn Kemp	4	Steven Adams	1 George W		1	
Michael Cage		e Ibaka	4	James Bailey	1 TOTAL:		97	
Bob Rule		Burleson	2	Tom Black	1		51	
Don Smith		Collison	2	Reggie Evans	1			
Don oniul	J NICK	CONSUL	1	Reggie Lydiis	1000			
		A			2X			

ALL-TIME 20-20 CLUB

PLAYER		DATE		OPPONENT	POINTS	REBOUNDS
Bob Rule		11/19/67		New York (OT)	31	21
Bob Rule		11/12/68	- 24	at Milwaukee	28	20
Bob Rule		11/28/68		Milwaukee	27	20
Bob Rule		12/18/68		Philadelphia	36	22
Spencer Haywo	od	1/19/71		at Detroit	24	20
Spencer Haywo	od	2/14/71		San Francisco	25	20
Spencer Haywo	od	3/11/71		Detroit	28	20
Spencer Haywo	od	12/18/71		Portland	32	24
Spencer Haywo	od	2/16/72		Boston	26	22
Spencer Haywo	od	2/23/72		Detroit	38	20
Spencer Haywo	od	2/26/72	- 21	Cincinnati	38	21
Spencer Haywo	od	1/17/73		at Detroit	28	20
Spencer Haywo	od	2/23/73		Atlanta	29	22
Spencer Haywo	od	3/25/73		L.A. Lakers	25	25
Spencer Haywo	od	10/24/73	- 24	Atlanta	21	22
Spencer Haywo	od	10/28/73		Detroit	22	23
Spencer Haywo	od	12/7/73		at L.A. Lakers	29	23
Spencer Haywo	od	12/14/73		Capital (Washington)	26	24
Jim Fox		12/26/73		L.A. Lakers	25	30
Spencer Haywo	od	2/23/74		Philadelphia	37	20
Spencer Haywo	od	3/8/74		at Buffalo (OT)	31	21
Tom Burleson		2/7/76		at Golden State	26	20
Marvin Webster		12/18/77		Washington	21	23
Jack Sikma		12/2/78		at Philadelphia	29	20
Jack Sikma		1/5/79		Denver	23	23
Jack Sikma		10/25/80		Phoenix	22	20
Jack Sikma		4/13/82		Portland	22	21
Jack Sikma		12/12/82		Kansas City	26	25
Jack Sikma		1/26/83		at Detroit	26	20
Jack Sikma		2/10/83		at Utah	39	25
Jack Sikma		12/28/83		Utah	20	20
Jack Sikma	- N	4/8/84	1.1	Houston	29	20
Jack Sikma		12/18/84		Portland	27	22
Michael Cage		11/9/91		Indiana	23	22
Michael Cage		11/19/91		at Washington	20	20
Shawn Kemp		1/31/92		at Charlotte	22	21
Shawn Kemp		11/7/92	1	at Houston (in Japan)	29	20
Shawn Kemp		11/15/95		at Detroit	23	21
Chris Wilcox		4/4/06		Houston	26	24
Nick Collison		1/9/07		at Phoenix	29	21
Chris Wilcox	. X	3/21/07	- 21	Washington	27	22
Serge Ibaka		2/19/15		Dallas	21	22
Enes Kanter		4/6/16		at Portland	33	20
TOTAL: 43						
Spencer Haywo	od 16	Chris Wilcox	2	Enes Kanter	1	See Se
Jack Sikma	10	Serge Ibaka	1	Marvin Webster	1	
Bob Rule	4	Tom Burleson	1	TOTAL:	43	
Shawn Kemp	3	Nick Collison	1			
Michael Cage	2	Jim Fox	1			

XXX2	A	WARD WINNERS
AM	2011-12	Serge Ibaka (First Team)
Spencer Haywood (First Team)	2012-13	Serge Ibaka (First Team)
Spencer Haywood (First Team)	2013-14	Serge Ibaka (First Team)
Spencer Haywood (Second Team)	2016-17	Andre Roberson (Second Team)
Spencer Haywood (Second Team)		
Dennis Johnson (Second Team)	NBA ALL-R	OOKIE TEAM
Gus Williams (Second Team)	1967-68	Bob Rule (First Team)
Gus Williams (First Team)		Al Tucker (First Team)
Dale Ellis (Third Team)	1968-69	Art Harris (First Team)
Shawn Kemp (Second Team)	1974-75	Tom Burleson (First Team)
Gary Payton (Third Team)	1977-78	Jack Sikma (First Team)
Shawn Kemp (Second Team)	1985-86	Xavier McDaniel (First Team)
Gary Payton (Second Team)	1987-88	Derrick McKey (First Team)
Detlef Schrempf (Third Team)	1990-91	Gary Payton (Second Team)
Shawn Kemp (Second Team)	2000-01	Desmond Mason (Second Team
Gary Payton (Second Team)	2001-02	Vladimir Radmanovic (Second T
Gary Payton (Second Team)	2007-08	Kevin Durant (First Team)
Gary Payton (First Team)		Jeff Green (First Team)
Vin Baker (Second Team)	2008-09	Russell Westbrook (First Team)
Gary Payton (Second Team)	2009-10	James Harden (Second Team)
Gary Payton (First Team)	2013-14	Steven Adams (Second Team)
Gary Payton (Third Team)		
Gary Payton (Second Team)		OST VALUABLE PLAYER
Ray Allen (Second Team)	2016-17 2013-14	Russell Westbrook
Kevin Durant (First Team)	2013-14	Kevin Durant
Kevin Durant (First Team)	T-MOBILE N	NBA ROOKIE OF THE YEAR
Russell Westbrook (Second Team)	2007-08	Kevin Durant
Kevin Durant (First Team)		
Russell Westbrook (Second Team)	NBA DEFEN	NSIVE PLAYER OF THE YEAR
Kevin Durant (First Team)	1995-96	Gary Payton
Russell Westbrook (Second Team)	1.1	
Kevin Durant (First Team)		IMPROVED PLAYER
	1986-87	Dale Ellis

ALL-NBA TEAM

Russell Westbrook (Second Team)

Russell Westbrook (First Team)

Russell Westbrook (First Team)

Don "Slick" Watts (First Team)

Dennis Johnson (First Team)

Dennis Johnson (First Team)

Lonnie Shelton (Second Team) Jack Sikma (Second Team)

Danny Vranes (Second Team)

Nate McMillan (Second Team)

Nate McMillan (Second Team)

Gary Payton (First Team)

Thabo Sefolosha (Second Team)

Kevin Durant (Second Team)

1971-72

1972-73

1973-74

1974-75

1979-80

1981-82

1988-89

1993-94

1994-95

1995-96

1996-97

1997-98

1998-99

1999-00

2000-01

2001-02

2004-05

2009-10

2010-11

2011-12

2012-13

2013-14

2014-15

2015-16

2016-17

1975-76

1978-79

1979-80

1981-82

1984-85

1993-94

1994-95

1995-96

1996-97

1997-98

1998-99

1999-00

2000-01

2001-02

2009-10

NBA ALL-DEFENSIVE TEAM



am

Serge Ibaka (First Team)
Serge Ibaka (First Team)
Andre Roberson (Second Team)
OKIE TEAM
Bob Rule (First Team)
Al Tucker (First Team)
Art Harris (First Team)
Tom Burleson (First Team)
Jack Sikma (First Team)
Xavier McDaniel (First Team)
Derrick McKey (First Team)
Gary Payton (Second Team)
Desmond Mason (Second Team)
Vladimir Radmanovic (Second Te
Kevin Durant (First Team)
Jeff Green (First Team)

VALUABLE PLAYER

KIA SIXTH MAN OF THE YEAR 2011-12 James Harden

NBA COACH OF THE YEAR 1986-87 Bernie Bickerstaff Scott Brooks 2009-10

NBA FINALS MOST VALUABLE PLAYER 1979 Dennis Johnson

J. WALTER KENNEDY CITIZENSHIP AWARD 1975-76 Don "Slick" Watts

NBA EXECUTIVE OF THE YEAR 1982-83 Zollie Volchok

Bob Whitsitt 1993-94

NBA SPORTMANSHIP AWARD 1998-99 Hersey Hawkins 2002-03 Ray Allen

SEASON-LONG KIA COMMUNITY ASSIST AWARD 2014-15 Russell Westbrook



LEAGUE LEADERS/ALL-STARS

LEAGUE LEADERS		
PLAYER	YEAR	CATEGORY
Lenny Wilkens	1969-70	Assists
Don "Slick" Watts	1975-76	Assists
Don "Slick" Watts	1975-76	Steals
Fred Brown	1979-80	Three-Point FG Pct.
Dana Barros	1991-92	Three-Point FG Pct.
Nate McMillan	1993-94	Steals
Gary Payton	1995-96	Steals
Dale Ellis	1997-98	Three-Point FG Pct.
Brent Barry	2000-01	Three-Point FG Pct.
Kevin Durant	2009-10	Points
Kevin Durant	2010-11	Points
Kevin Durant	2011-12	Points
Serge Ibaka	2011-12	Blocks
Kevin Durant	2012-13	Free Throw Pct.
Serge Ibaka	2012-13	Blocks
Kevin Durant	2013-14	Points
Russell Westbrook	2014-15	Points
Russell Westbrook	2016-17	Points
NBA RECORD HOLD		
PLAYER	DATE/SEASON	CATEGORY
Nate McMillan	2/23/87	Assists
. AU		
Dale Ellis	11/9/89	Minutes
	X	X
Ray Allen	2005-06	Three-pointers made
Russell Westbrook	2016-17	Triple-doubles
ALL-STAR GAME F	PARTICIPANTS	1997
1968	Walt Hazzard	
1969	Lenny Wilkens*	1998
1970	Bob Rule, Lenny Wilkens	A
1971	Lenny Wilkens#	
1972	Spencer Haywood*	Mark Mark
1973	Spencer Haywood*	2000
1974	Spencer Haywood	2000
1975 1976	Spencer Haywood* Fred Brown	2001
1979	Dennis Johnson, Jack Sikma	2002
1010	Coaches Lenny Wilkens,	2003
	Les Habegger	2004
1980	Dennis Johnson, Jack Sikma	2005
	Coaches Lenny Wilkens,	- C
	Les Habeger,	2006
1981	Trainer Frank Furtado	2007 2010
1982	Paul Westphal*, Jack Sikma Lonnie Shelton*, Jack Sikma,	2010
1302	Gus Williams*	2011
1983	David Thompson*, Jack Sikma,	2012
	Gus Williams	
1984	Jack Sikma	2010 2010
1985	Jack Sikma	
1987	Tom Chambers*#	0010
1988	Trainer Frank Furtado	2013
1989	Xavier McDaniel Dale Ellis*	2014
1993	Shawn Kemp	2014
1994	Shawn Kemp*, Gary Payton	
	Coaches George Karl,	
	Bob Kloppenburg,	2015
	Tim Grgurich, Terry Stotts	
1995	Shawn Kemp*, Gary Payton	2016
1006	Detlef Schrempf	2017
1996	Shawn Kemp*, Gary Payton, Coaches George Karl,	* Starter
	Dwane Casey, Tim Grgurich,	# All-Star Game Mos
	Terry Stotts, Bob Weiss	
	,,	And And

30.1	
27.7	
28.0	
3.65	
.905	
3.03	
32.0	
28.1	
31.6	
DECODD	
RECORD	
Tied rookie single-game	
record: 25	
Broke record for most minutes	
played in a single game: 69	
Broke record for most three-	
pointers made in a season: 269	
Broke record for most triple-doubles	in a
season: 42	
Shawn Kemp*, Gary Payton*,	
Detlef Schrempf Gary Payton*, Vin Baker	
Coaches George Karl,	
Dwane Casey, Tim Grgurich,	
Terry Stotts, Bob Weiss,	
Trainer Frank Furtado	
Gary Payton	
Gary Payton	
Gary Payton	
Trainer Mike Shimensky	
Gary Payton	
Ray Allen	
Ray Allen	
Rashard Lewis	
Ray Allen	
Ray Allen Kevin Durant	
Kevin Durant*	
Russell Westbrook	
Kevin Durant*#	
Russell Westbrook	
Coaches Scott Brooks	
Maurice Cheeks, Rex Kalamian	
Mark Bryant, Brian Keefe	
Kevin Durant*	
Russell Westbrook	
Kevin Durant*	
Coaches Scott Brooks	
Rex Kalamian, Robert Pack,	
Mark Bryant, Brian Keefe	
Kevin Durant Russell Westbrook#	
Kevin Durant*	
Russell Westbrook*#	
Russell Westbrook	
ost Valuable Player	

AVG/PCT 9.1

8.1 3.18

.443 .446

2.96

2.85 .464 .476 30.1

86-87

87-88

88-89

89-90

90-91

91-92

Alton Lister

Alton Lister

Michael Cage

Michael Cage

Shawn Kemp

Michael Cage

75 705

82 627

80 765

82 821

81 679

82 728 9.4

7.6

9.6

10.0

8.4

8.9

11-12

12-13

13-14

14-15

15-16

16-17

Kevin Durant

Kevin Durant

Serge Ibaka

Enes Kanter

Steven Adams

Russell Westbrook

YEAR-BY-YEAR STATISTICAL LEADERS



					100				
SCORIN	IG								
MINIMUM 7	O GAMES OR 1,400 POINTS	1.0							
YEAR	PLAYER	G	PTS	AVG	YEAR	PLAYER	G	PTS	AVG
67-68	Walt Hazzard	79	1894	24.0	92-93	Ricky Pierce	77	1403	18.2
68-69	Bob Rule	82	1965	24.0	93-94	Shawn Kemp	79	1431	18.1
69-70	Bob Rule	80	1695	24.6	94-95	Gary Payton	82	1689	20.6
70-71	Lenny Wilkens	71	1403	19.8	95-96	Shawn Kemp	79	1550	19.6
71-72	Spencer Haywood	73	1914	26.2	96-97	Gary Payton	82	1785	21.8
72-73	Spencer Haywood	77	2251	29.2	97-98	Vin Baker	82	1574	19.2
73-74	Spencer Haywood	75	1761	23.5	98-99	Gary Payton	50	1084	21.7
74-75	Spencer Haywood	68	1525	22.4	99-00	Gary Payton	82	1982	24.2
75-76	Fred Brown	76	1757	23.1	00-01	Gary Payton	79	1823	23.1
76-77	Fred Brown	72	1236	17.2	01-02	Gary Payton	82	1815	22.1
7-78	Gus Williams	79	1431	18.1	02-03	Rashard Lewis	77	1396	18.1
78-79	Gus Williams	76	1457	19.2	03-04	Rashard Lewis	80	1421	17.8
79-80	Gus Williams	82	1816	22.1	04-05	Ray Allen	78	1867	23.9
30-81	Jack Sikma	82	1530	18.7	05-06	Ray Allen	78	1955	25.1
31-82	Gus Williams	80	1875	23.4	06-07	Ray Allen	55	1454	26.4
32-83	Gus Williams	80	1600	20.0	07-08	Kevin Durant	80	1624	20.3
33-84	Jack Sikma	82	1563	19.1	08-09	Kevin Durant	74	1871	25.3
34-85	Tom Chambers	81	1739	21.5	09-10	Kevin Durant	82	2472	30.1
35-86	Jack Sikma	80	1371	17.1	10-11	Kevin Durant	78	2161	27.7
36-87	Dale Ellis	82	2041	24.9	11-12	Kevin Durant	66	1850	28.0
87-88	Dale Ellis	75	1938	25.8	12-13	Kevin Durant	81	2280	28.1
8-89	Dale Ellis	82	2253	27.5	13-14	Kevin Durant	81	2593	32.0
39-90	Xavier McDaniel	69	1471	21.3	14-15	Russell Westbrook	67	1886	28.1
90-91	Derrick McKey	73	1115	15.3	15-16	Kevin Durant	72	2029	28.2
91-92	Ricky Pierce	78	1690	21.7	16-17	Russell Westbrook	81	2558	31.6
REBOU	NDING								
	70 GAMES OR 800 REBOUND	DS							
ÆAR	PLAYER	G	REB	AVG	I YEAR	PLAYER	G	REB	AVG
67-68	Tom Meschery	82	840	10.2	92-93	Shawn Kemp	78	833	10.7
68-69	Bob Rule	82	941	11.5	93-94	Shawn Kemp	79	851	10.8
69-70	Bob Rule	80	825	10.3	94-95	Shawn Kemp	82	893	10.9
70-71	Pete Cross	79	949	12.0	95-96	Shawn Kemp	79	904	11.4
71-72	Spencer Haywood	73	926	12.7	96-97	Shawn Kemp	81	807	10.0
2-73	Spencer Haywood	77	995	12.9	97-98	Vin Baker	82	656	8.0
73-74	Spencer Haywood	75	1007	13.4	98-99	Olden Polynice	50	488	8.9
74-75	Tom Burleson	82	572	7.0	99-00	Horace Grant	76	593	7.8
75-76	Tom Burleson	82	742	9.0	00-01	Patrick Ewing	79	585	7.4
76-77	Tom Burleson	82	551	6.7	01-02	Rashard Lewis	71	498	7.0
7-78	Marvin Webster	82	1035	12.6	02-03	Rashard Lewis	77	503	6.5
78-79	Jack Sikma	82	1033	12.0	02-03	Rashard Lewis	80	518	6.5
79-80	Jack Sikma	82	908	11.1	04-05	Reggie Evans	79	736	9.3
30-81	Jack Sikma	82	852	10.4	04-05	Rashard Lewis	78	390	5.0
31-82	Jack Sikma	82	1038	12.7	05-00	Nick Collison	82	666	8.1
32-83	Jack Sikma	02 75	856	12.7	07-08	Nick Collison	78	730	9.4
33-84	Jack Sikma	82	911	11.4	07-08	Jeff Geen	78	730 519	9.4 6.7
34-85	Tom Chambers	oz 81	579	7.1	08-09	Kevin Durant	82	623	0.7 7.6
84-85 85-86		80	579 748	9.4			82 82	623	7.6
00-00	Jack Sikma	80	748	9.4	10-11	Serge Ibaka	82	622	7.0

8.0

7.9

8.8

7.5

8.1

10.7

66

81 640

81

70 523

78 664

81 864

527

709



YEAR-BY-YEAR STATISTICAL LEADERS

ASSISTS

	70 GAMES OR 400 ASSISTS								
YEAR	PLAYER	G	AST	AVG	YEAR	PLAYER	G	AST	AVG
67-68	Walt Hazzard	79	493	6.2	92-93	Nate McMillan	73	384	5.3
68-69	Lenny Wilkens	82	674	8.2	93-94	Gary Payton	82	494	6.0
69-70	Lenny Wilkens	75	683	9.1	94-95	Gary Payton	82	583	7.1
70-71	Lenny Wilkens	71	654	9.2	95-96	Gary Payton	81	608	7.5
71-72	Lenny Wilkens	80	766	9.6	96-97	Gary Payton	82	583	7.1
72-73	Fred Brown	79	438	5.5	97-98	Gary Payton	82	679	8.3
73-74	Fred Brown	82	414	5.1	98-99	Gary Payton	50	436	8.7
74-75	Don "Slick" Watts	82	499	6.1	99-00	Gary Payton	82	732	8.9
75-76	Don "Slick" Watts	82	661	8.1	00-01	Gary Payton	79	642	8.1
76-77	Don "Slick" Watts	79	630	8.0	01-02	Gary Payton	82	737	9.0
77-78	Gus Williams	79	294	3.7	02-03	Gary Payton	52	457	8.8
78-79	John Johnson	82	358	4.4	03-04	Antonio Daniels	71	298	4.2
79-80	John Johnson	81	424	5.2	04-05	Luke Ridnour	82	483	5.9
80-81	Vinnie Johnson	81	341	4.2	05-06	Luke Ridnour	79	550	7.0
30-01 81-82	Gus Williams	80	547	6.8	05-00	Earl Watson	77	437	5.7
32-83	Gus Williams	80	643	0.0 8.0	07-08	Earl Watson	78	531	6.8
32-03 33-84	Gus Williams	80	675	8.4	07-08	Russell Westbrook	82	435	5.3
34-85	Gerald Henderson	00 79	675 559		08-09	Russell Westbrook	82		5.5 8.0
		79 82	559 487	7.1			82 82	652	8.0
85-86	Gerald Henderson			5.9	10-11	Russell Westbrook		670	
36-87	Nate McMillan	71	583	8.2	11-12	Russell Westbrook	66	362	5.5
87-88	Nate McMillan	82	702	8.6	12-13	Russell Westbrook	82	607	7.4
38-89	Nate McMillan	75	696	9.3	13-14	Kevin Durant	81	445	5.5
89-90	Nate McMillan	82	598	7.3	14-15	Russell Westbrook	67	574	8.6
90-91	Gary Payton	82	528	6.4	15-16	Russell Westbrook	80	834	10.4
91-92	Gary Payton	81	506	6.2	16-17	Russell Westbrook	81	840	10.4
-	S PLAYED	01	500	0.2	10-17	Russell Westbrook	81	040	10.4
MINUTE		ć	500	0.2	10-17	Russell Westbrook	81	040	10.4
MINUTE	S PLAYED	ć	MIN	o.z	16-17	PLAYER	G	MIN	AVG
MINUTE MINIMUM 7	S PLAYED	s							
MINUTE MINIMUM I YEAR	ES PLAYED 70 GAMES OR 2,000 MINUTE: PLAYER	s G	MIN	AVG	YEAR	PLAYER	G	MIN	AVG
MINUTE MINIMUM 1 YEAR 67-68 68-69	S PLAYED 70 GAMES OR 2,000 MINUTE PLAYER Tom Meschery	s G 82	MIN 2857	AVG 34.8	YEAR 92-93	PLAYER Shawn Kemp	G 78	MIN 2582	AVG 33.1
MINUTE MINIMUM 7 YEAR 67-68 68-69 69-70	TO GAMES OR 2,000 MINUTES PLAYER Tom Meschery Lenny Wilkens	S G 82 82	MIN 2857 3463	AVG 34.8 42.2	YEAR 92-93 93-94	PLAYER Shawn Kemp Gary Payton	G 78 82	MIN 2582 2881	AVG 33.1 35.1
MINUTE MINIMUM 3 YEAR 67-68 68-69 69-70 70-71	S PLAYED 70 GAMES OR 2,000 MINUTE PLAYER Tom Meschery Lenny Wilkens Bob Rule Lenny Wilkens	G 82 82 82 80	MIN 2857 3463 2959	AVG 34.8 42.2 37.0	YEAR 92-93 93-94 94-95	PLAYER Shawn Kemp Gary Payton Gary Payton Gary Payton	G 78 82 82	MIN 2582 2881 3015	AVG 33.1 35.1 36.8
MINUTE MINIMUM 7 YEAR 67-68 68-69 69-70 70-71 71-72	To GAMES OR 2,000 MINUTE PLAYER Tom Meschery Lenny Wilkens Bob Rule Lenny Wilkens Spencer Haywood	G 82 82 80 71	MIN 2857 3463 2959 2641 3167	AVG 34.8 42.2 37.0 37.2 43.4	YEAR 92-93 93-94 94-95 95-96 96-97	PLAYER Shawn Kemp Gary Payton Gary Payton Gary Payton Gary Payton	G 78 82 82 81	MIN 2582 2881 3015 3162 3213	AVG 33.1 35.1 36.8 39.0 39.2
MINUTE MINIMUM 3 YEAR 67-68 68-69 69-70 70-71 71-72 72-73	To GAMES OR 2,000 MINUTES PLAYER Tom Meschery Lenny Wilkens Bob Rule Lenny Wilkens Spencer Haywood Spencer Haywood	s G 82 82 80 71 73 77	MIN 2857 3463 2959 2641 3167 3259	AVG 34.8 42.2 37.0 37.2 43.4 42.3	YEAR 92-93 93-94 94-95 95-96 96-97 97-98	PLAYER Shawn Kemp Gary Payton Gary Payton Gary Payton Gary Payton Gary Payton	G 78 82 82 81 82 82 82	MIN 2582 2881 3015 3162 3213 3145	AVG 33.1 35.1 36.8 39.0 39.2 38.4
MINUTE MINIMUM 7 YEAR 67-68 68-69 69-70 70-71 70-71 71-72 72-73 73-74	To GAMES OR 2,000 MINUTE PLAYER Tom Meschery Lenny Wilkens Bob Rule Lenny Wilkens Spencer Haywood Spencer Haywood Spencer Haywood	G 82 82 80 71 73 77 75	MIN 2857 3463 2959 2641 3167 3259 3038	AVG 34.8 42.2 37.0 37.2 43.4 42.3 40.5	YEAR 92-93 93-94 94-95 95-96 96-97 97-98 98-99	PLAYER Shawn Kemp Gary Payton Gary Payton Gary Payton Gary Payton Gary Payton Gary Payton	G 78 82 82 81 82 82 82 50	MIN 2582 2881 3015 3162 3213 3145 2008	AVG 33.1 35.1 36.8 39.0 39.2 38.4 40.2
MINUTE MINIMUM 7 YEAR 67-68 68-69 69-70 70-71 71-72 72-73 73-74 74-75	To GAMES OR 2,000 MINUTE PLAYER Tom Meschery Lenny Wilkens Bob Rule Lenny Wilkens Spencer Haywood Spencer Haywood Spencer Haywood Spencer Haywood	s G 82 82 80 71 73 77 75 68	MIN 2857 3463 2959 2641 3167 3259 3038 2529	AVG 34.8 42.2 37.0 37.2 43.4 42.3 40.5 37.2	YEAR 92-93 93-94 94-95 95-96 96-97 97-98 98-99 99-00	PLAYER Shawn Kemp Gary Payton Gary Payton Gary Payton Gary Payton Gary Payton Gary Payton Gary Payton Gary Payton	G 78 82 82 81 82 82 82 50 82	MIN 2582 2881 3015 3162 3213 3145 2008 3425	AVG 33.1 35.1 36.8 39.0 39.2 38.4 40.2 41.8
MINUTE MINIMUM 3 YEAR 67-68 68-69 69-70 70-71 71-72 72-73 73-74 74-75 75-76	S PLAYED 70 GAMES OR 2,000 MINUTE PLAYER Tom Meschery Lenny Wilkens Bob Rule Lenny Wilkens Spencer Haywood Spencer Haywood Spencer Haywood Spencer Haywood Spencer Haywood Don "Slick" Watts	s G 82 82 80 71 73 77 75 68 82	MIN 2857 3463 2959 2641 3167 3259 3038 2529 2776	AVG 34.8 42.2 37.0 37.2 43.4 42.3 40.5 37.2 33.8	YEAR 92-93 93-94 94-95 95-96 96-97 97-98 98-99 99-00 00-01	PLAYER Shawn Kemp Gary Payton Gary Payton Gary Payton Gary Payton Gary Payton Gary Payton Gary Payton Gary Payton Gary Payton	G 78 82 82 81 82 82 82 50 82 79	MIN 2582 2881 3015 3162 3213 3145 2008 3425 3244	AVG 33.1 35.1 36.8 39.0 39.2 38.4 40.2 41.8 41.1
MINUTE MINIMUM 3 YEAR 67-68 68-69 69-70 70-71 71-72 72-73 73-74 74-75 75-76 75-76 76-77	S PLAYED 70 GAMES OR 2,000 MINUTE PLAYER Tom Meschery Lenny Wilkens Bob Rule Lenny Wilkens Spencer Haywood Spencer Haywood Spencer Haywood Spencer Haywood Don "Slick" Watts Don "Slick" Watts	s G 82 82 80 71 73 77 75 68 82 79	MIN 2857 3463 2959 2641 3167 3259 3038 2529 2776 2627	AVG 34.8 42.2 37.0 37.2 43.4 42.3 40.5 37.2 33.8 33.3	YEAR 92-93 93-94 94-95 95-96 96-97 97-98 98-99 99-00 00-01 01-02	PLAYER Shawn Kemp Gary Payton Gary Payton Gary Payton Gary Payton Gary Payton Gary Payton Gary Payton Gary Payton Gary Payton Gary Payton	G 78 82 82 81 82 82 82 50 82 79 82	MIN 2582 2881 3015 3162 3213 3145 2008 3425 3244 3301	AVG 33.1 35.1 36.8 39.0 39.2 38.4 40.2 41.8 41.1 40.3
MINUTE MINIMUM 7 YEAR 67-68 68-69 69-70 70-71 71-72 72-73 73-74 74-75 75-76 75-76 76-77 77-78	S PLAYED 70 GAMES OR 2,000 MINUTE PLAYER Tom Meschery Lenny Wilkens Bob Rule Lenny Wilkens Spencer Haywood Spencer Haywood Spencer Haywood Spencer Haywood Don "Slick" Watts Don "Slick" Watts Marvin Webster	s G 82 82 80 71 73 77 75 68 82 79 82	MIN 2857 3463 2959 2641 3167 3259 3038 2529 2776 2627 2910	AVG 34.8 42.2 37.0 37.2 43.4 42.3 40.5 37.2 33.8 33.3 35.5	YEAR 92-93 93-94 94-95 95-96 96-97 97-98 98-99 99-00 00-01 01-02 02-03	PLAYER Shawn Kemp Gary Payton Gary Payton Gary Payton Gary Payton Gary Payton Gary Payton Gary Payton Gary Payton Gary Payton Gary Payton	G 78 82 82 81 82 82 82 50 82 79 82 52	MIN 2582 2881 3015 3162 3213 3145 2008 3425 3244 3301 2123	AVG 33.1 35.1 36.8 39.0 39.2 38.4 40.2 41.8 41.1 40.3 40.8
MINUTE MINIMUM 7 YEAR 67-68 68-69 69-70 70-71 71-72 72-73 73-74 74-75 75-76 75-76 76-77 77-78 78-79	To GAMES OR 2,000 MINUTE PLAYER Tom Meschery Lenny Wilkens Bob Rule Lenny Wilkens Spencer Haywood Spencer Haywood Spencer Haywood Spencer Haywood Don "Slick" Watts Don "Slick" Watts Marvin Webster Jack Sikma	s <u>G</u> 82 82 80 71 73 77 75 68 82 79 82 82	MIN 2857 3463 2959 2641 3167 3259 3038 2529 2776 2627 2910 2958	AVG 34.8 42.2 37.0 37.2 43.4 42.3 40.5 37.2 33.8 33.3 35.5 36.1	YEAR 92-93 93-94 94-95 95-96 96-97 97-98 98-99 99-00 00-01 01-02 02-03 03-04	PLAYER Shawn Kemp Gary Payton Gary Payton Gary Payton Gary Payton Gary Payton Gary Payton Gary Payton Gary Payton Gary Payton Gary Payton Rashard Lewis	G 78 82 82 81 82 82 82 50 82 79 82 52 80	MIN 2582 2881 3015 3213 3145 2008 3425 3244 3301 2123 2931	AVG 33.1 35.1 36.8 39.0 39.2 38.4 40.2 41.8 41.1 40.3 40.8 36.6
MINUTE MINIMUM 7 YEAR 67-68 68-69 69-70 70-71 71-72 72-73 73-74 74-75 75-76 75-76 76-77 77-78 78-79 79-80	S PLAYED 70 GAMES OR 2,000 MINUTE PLAYER Tom Meschery Lenny Wilkens Bob Rule Lenny Wilkens Spencer Haywood Spencer Haywood Spencer Haywood Spencer Haywood Spencer Haywood Don "Slick" Watts Don "Slick" Watts Marvin Webster Jack Sikma Dennis Johnson	s B2 82 80 71 73 77 75 68 82 79 82 82 81	MIN 2857 3463 2959 2641 3167 3259 3038 2529 2776 2627 2910 2958 2937	AVG 34.8 42.2 37.0 37.2 43.4 42.3 40.5 37.2 33.8 33.3 35.5 36.1 36.3	YEAR 92-93 93-94 94-95 95-96 96-97 97-98 98-99 99-00 00-01 01-02 02-03 03-04 04-05	PLAYER Shawn Kemp Gary Payton Gary Payton Gary Payton Gary Payton Gary Payton Gary Payton Gary Payton Gary Payton Gary Payton Gary Payton Rashard Lewis Ray Allen	G 78 82 82 81 82 82 50 82 79 82 52 80 78	MIN 2582 2881 3015 3162 3213 3145 2008 3425 3244 3301 2123 2931 3064	AVG 33.1 35.1 36.8 39.0 39.2 38.4 40.2 41.8 40.2 41.8 41.1 40.3 40.8 36.6 39.3
MINUTE MINIMUM 7 YEAR 67-68 68-69 69-70 70-71 71-72 72-73 73-74 73-74 73-74 73-74 75-76 75-76 75-76 76-77 77-78 78-79 79-80 80-81	S PLAYED 70 GAMES OR 2,000 MINUTE PLAYER Tom Meschery Lenny Wilkens Bob Rule Lenny Wilkens Spencer Haywood Spencer Haywood Spencer Haywood Spencer Haywood Spencer Haywood Spencer Haywood Spencer Haywood Spencer Haywood Don "Slick" Watts Marvin Webster Jack Sikma Dennis Johnson Jack Sikma	s G 82 82 80 71 73 77 75 68 82 79 82 82 81 82	MIN 2857 3463 2959 2641 3167 3259 3038 2529 2776 2627 2910 2958 2937 2920	AVG 34.8 42.2 37.0 37.2 43.4 42.3 40.5 37.2 33.8 33.3 35.5 36.1 36.3 35.6	YEAR 92-93 93-94 94-95 95-96 96-97 97-98 98-99 99-00 00-01 01-02 02-03 03-04 04-05 05-06	PLAYER Shawn Kemp Gary Payton Gary Payton Gary Payton Gary Payton Gary Payton Gary Payton Gary Payton Gary Payton Gary Payton Gary Payton Rashard Lewis Ray Allen	G 78 82 82 81 82 82 82 50 82 79 82 52 80 78 76	MIN 2582 2881 3015 3162 3213 3145 2008 3425 3244 3301 2123 2931 3064 3022	AVG 33.1 35.1 36.8 39.0 39.2 38.4 40.2 41.8 41.1 40.3 40.8 36.6 39.3 38.3
MINUTE MINIMUM : YEAR 67-68 68-69 69-70 70-71 71-72 72-73 73-74 74-75 75-76 75-76 76-77 77-78 78-79 79-80 80-81 81-82	S PLAYED 70 GAMES OR 2,000 MINUTE PLAYER Tom Meschery Lenny Wilkens Bob Rule Lenny Wilkens Spencer Haywood Spencer Haywood Spencer Haywood Spencer Haywood Spencer Haywood Don "Slick" Watts Don "Slick" Watts Marvin Webster Jack Sikma Dennis Johnson Jack Sikma	G 82 82 80 71 73 77 75 68 82 79 82 82 81 82 82	MIN 2857 3463 2959 2641 3167 3259 3038 2529 2776 2627 2910 2958 2937 2920 3049	AVG 34.8 42.2 37.0 37.2 43.4 42.3 40.5 37.2 33.8 33.3 35.5 36.1 36.3 35.6 37.2	YEAR 92-93 93-94 94-95 95-96 96-97 97-98 98-99 99-00 00-01 01-02 02-03 03-04 04-05 05-06 06-07	PLAYER Shawn Kemp Gary Payton Gary Payton Rashard Lewis Ray Allen Ray Allen	G 78 82 82 81 82 82 82 50 82 79 82 52 80 78 76 55	MIN 2582 2881 3015 3162 3213 3145 2008 3425 3244 3301 2123 2931 3064 3022 2219	AVG 33.1 35.1 36.8 39.0 39.2 38.4 40.2 41.8 40.2 41.1 40.3 40.8 36.6 39.3 38.3 40.3
MINUTE MINIMUM : YEAR 67-68 68-69 69-70 70-71 71-72 72-73 73-74 74-75 75-76 75-76 76-77 77-78 78-79 79-80 80-81 81-82 82-83	S PLAYED 70 GAMES OR 2,000 MINUTES PLAYER Tom Meschery Lenny Wilkens Bob Rule Lenny Wilkens Spencer Haywood Spencer Haywood Spencer Haywood Spencer Haywood Spencer Haywood Don "Slick" Watts Don "Slick" Watts Marvin Webster Jack Sikma Dennis Johnson Jack Sikma Gus Williams	5 G 82 80 71 73 77 55 88 82 79 82 82 81 82 82 80	MIN 2857 3463 2959 2641 3167 3259 3038 2529 2776 2627 2910 2958 2937 2920 3049 2761	AVG 34.8 42.2 37.0 37.2 43.4 42.3 40.5 37.2 33.8 33.3 35.5 36.1 36.3 35.6 35.6 35.6 35.6 37.2 34.6	YEAR 92-93 93-94 94-95 95-96 96-97 97-98 98-99 99-00 00-01 01-02 02-03 03-04 04-05 05-06 06-07 07-08	PLAYER Shawn Kemp Gary Payton Gary Payton Rashard Lewis Ray Allen Ray Allen Kevin Durant	G 78 82 82 81 82 82 82 82 80 82 52 80 78 78 78 80 55 80	MIN 2582 2881 3015 3162 3213 3145 2008 3425 3244 3301 2123 2931 3064 3022 2219 2768	AVG 33.1 35.1 36.8 39.0 39.2 38.4 40.2 41.8 41.1 40.3 40.8 36.6 39.3 38.3 40.3 34.6
MINUTE MINIMUM 3 YEAR 67-68 68-69 69-70 70-71 71-72 72-73 73-74 74-75 75-76 76-77 77-78 78-79 79-80 80-81 81-82 82-83 83-84	S PLAYED 70 GAMES OR 2,000 MINUTE PLAYER Tom Meschery Lenny Wilkens Bob Rule Lenny Wilkens Spencer Haywood Spencer Haywood Spencer Haywood Spencer Haywood Spencer Haywood Don "Slick" Watts Don "Slick" Watts Marvin Webster Jack Sikma Dennis Johnson Jack Sikma Gus Williams Jack Sikma	5 G 82 80 71 73 77 75 68 82 79 82 82 81 82 82 80 82	MIN 2857 3463 2959 2641 3167 3259 3038 2529 2776 2627 2910 2958 2937 2920 3049 2761 2993	AVG 34.8 42.2 37.0 37.2 43.4 42.3 40.5 37.2 33.8 33.3 35.5 36.1 36.3 35.6 37.2 34.6 36.5	YEAR 92-93 93-94 94-95 95-96 96-97 97-98 98-99 99-00 00-01 01-02 02-03 03-04 04-05 05-06 06-07 07-08 08-09	PLAYER Shawn Kemp Gary Payton Gary Payton Rashard Lewis Ray Allen Ray Allen Kevin Durant Kevin Durant	G 78 82 82 81 82 82 82 82 82 99 82 52 80 78 78 78 78 78 74	MIN 2582 2881 3015 3162 3213 3145 2008 3425 3244 3301 2123 2931 3064 3022 2219 2768 2885	AVG 33.1 35.1 36.8 39.0 39.2 38.4 40.2 41.8 40.2 41.8 40.2 41.8 36.6 39.3 34.3 34.3 34.6 39.0
MINUTE MINIMUM 7 YEAR 67-68 68-69 69-70 70-71 71-72 72-73 73-74 73-74 75-76 75-76 75-76 75-76 75-77 77-78 78-79 79-80 80-81 81-82 83-84 83-84 84-85	S PLAYED 70 GAMES OR 2,000 MINUTE PLAYER Tom Meschery Lenny Wilkens Bob Rule Lenny Wilkens Spencer Haywood Spencer Haywood Spencer Haywood Spencer Haywood Don "Slick" Watts Don "Slick" Watts Marvin Webster Jack Sikma Dennis Johnson Jack Sikma Gus Williams Jack Sikma Tom Chambers	S S B 82 82 80 71 73 77 75 68 82 79 82 82 82 81	MIN 2857 3463 2959 2641 3167 3259 3038 2529 2776 2627 2910 2958 2937 2920 3049 2761 2993 2923	AVG 34.8 42.2 37.0 37.2 43.4 42.3 40.5 37.2 33.8 33.3 35.5 36.1 36.3 35.6 37.2 34.6 36.5 36.1	YEAR 92-93 93-94 94-95 95-96 96-97 97-98 98-99 99-00 00-01 01-02 02-03 03-04 04-05 05-06 06-07 07-08 08-09 09-10	PLAYER Shawn Kemp Gary Payton Gary Payton Gary Payton Gary Payton Gary Payton Gary Payton Gary Payton Gary Payton Gary Payton Gary Payton Rashard Lewis Ray Allen Ray Allen Ray Allen Kevin Durant Kevin Durant Kevin Durant	G 78 82 82 81 82 82 50 82 79 82 52 80 78 80 76 55 80 74 82	MIN 2582 2881 3015 3162 3213 3145 2008 3425 3244 3301 2123 2931 3064 3022 2219 2768 2885 3239	AVG 33.1 35.1 36.8 39.0 39.2 38.4 40.2 41.8 36.6 39.3 38.3 40.3 38.3 40.3 33.3 34.6 39.0 39.5
MINUTE MINIMUM 7 YEAR 67-68 68-69 69-70 70-71 71-72 72-73 73-74 73-74 75-76 75-76 75-76 75-76 75-77 77-78 78-79 79-80 80-81 81-82 83-84 83-84 84-85	S PLAYED 70 GAMES OR 2,000 MINUTE PLAYER Tom Meschery Lenny Wilkens Bob Rule Lenny Wilkens Spencer Haywood Spencer Haywood Spencer Haywood Spencer Haywood Spencer Haywood Don "Slick" Watts Don "Slick" Watts Marvin Webster Jack Sikma Dennis Johnson Jack Sikma Gus Williams Jack Sikma	5 G 82 80 71 73 77 75 68 82 79 82 82 81 82 82 80 82	MIN 2857 3463 2959 2641 3167 3259 3038 2529 2776 2627 2910 2958 2937 2920 3049 2761 2993 2923 2923 2790	AVG 34.8 42.2 37.0 37.2 43.4 42.3 40.5 37.2 33.8 33.3 35.5 36.1 36.3 35.6 37.2 34.6 36.5 36.1 36.5 36.1 34.9	YEAR 92-93 93-94 94-95 95-96 96-97 97-98 98-99 99-00 00-01 01-02 02-03 03-04 04-05 05-06 06-07 07-08 08-09	PLAYER Shawn Kemp Gary Payton Gary Payton Rashard Lewis Ray Allen Ray Allen Kevin Durant Kevin Durant	G 78 82 82 81 82 82 82 82 82 99 82 52 80 78 78 78 78 78 74	MIN 2582 2881 3015 3162 3213 3145 2008 3425 3244 3301 2123 2931 3064 3022 2219 2768 2885	AVG 33.1 35.1 36.8 39.0 39.2 38.4 40.2 41.8 40.2 41.8 40.3 38.3 40.3 38.3 40.3 38.3 40.3 39.0 39.5 38.9
MINUTE MINIMUM 7 YEAR 67-68 58-69 69-70 70-71 71-72 72-73 73-74 75-76 76-77 75-76 76-77 75-76 76-77 77-78 78-79 79-80 80-81 81-82 83-83 83-84 84-85 83-86	S PLAYED 70 GAMES OR 2,000 MINUTE PLAYER Tom Meschery Lenny Wilkens Bob Rule Lenny Wilkens Spencer Haywood Spencer Haywood Spencer Haywood Spencer Haywood Don "Slick" Watts Don "Slick" Watts Marvin Webster Jack Sikma Dennis Johnson Jack Sikma Gus Williams Jack Sikma Tom Chambers	S S B 82 82 80 71 73 77 75 68 82 79 82 82 82 81	MIN 2857 3463 2959 2641 3167 3259 3038 2529 2776 2627 2910 2958 2937 2920 3049 2761 2993 2923	AVG 34.8 42.2 37.0 37.2 43.4 42.3 40.5 37.2 33.8 33.3 35.5 36.1 36.3 35.6 37.2 34.6 36.5 36.1	YEAR 92-93 93-94 94-95 95-96 96-97 97-98 98-99 99-00 00-01 01-02 02-03 03-04 04-05 05-06 06-07 07-08 08-09 09-10	PLAYER Shawn Kemp Gary Payton Gary Payton Gary Payton Gary Payton Gary Payton Gary Payton Gary Payton Gary Payton Gary Payton Gary Payton Rashard Lewis Ray Allen Ray Allen Ray Allen Kevin Durant Kevin Durant Kevin Durant	G 78 82 82 81 82 82 50 82 79 82 52 80 78 80 76 55 80 74 82	MIN 2582 2881 3015 3162 3213 3145 2008 3425 3244 3301 2123 2931 3064 3022 2219 2768 2885 3239	AVG 33.1 35.1 36.8 39.0 39.2 38.4 40.2 41.8 36.6 39.3 38.3 40.3 38.3 40.3 33.3 34.6 39.0 39.5
MINUTE MINIMUM 7 YEAR 67-68 68-69 69-70 70-71 71-72 72-73 73-74 74-75 75-76 75-76 75-76 75-76 77-78 80-81 81-82 82-83 83-84 83-84 83-84 84-85 85-86 86-87	S PLAYED 70 GAMES OR 2,000 MINUTE PLAYER Tom Meschery Lenny Wilkens Bob Rule Lenny Wilkens Spencer Haywood Spencer Haywood Spencer Haywood Spencer Haywood Don "Slick" Watts Don "Slick" Watts Marvin Webster Jack Sikma Dennis Johnson Jack Sikma Gus Williams Jack Sikma Tom Chambers Jack Sikma	s 82 82 80 71 73 77 75 68 82 79 82 82 82 81 82 80 82 81 80	MIN 2857 3463 2959 2641 3167 3259 3038 2529 2776 2627 2910 2958 2937 2920 3049 2761 2993 2923 2923 2790	AVG 34.8 42.2 37.0 37.2 43.4 42.3 40.5 37.2 33.8 33.3 35.5 36.1 36.3 35.6 37.2 34.6 36.5 36.1 36.5 36.1 34.9	YEAR 92-93 93-94 94-95 95-96 96-97 97-98 98-99 99-00 00-01 01-02 02-03 03-04 04-05 05-06 06-07 07-08 08-09 09-10 10-11	PLAYER Shawn Kemp Gary Payton Gary Payton Gary Payton Gary Payton Gary Payton Gary Payton Gary Payton Gary Payton Gary Payton Rashard Lewis Ray Allen Ray Allen Ray Allen Kevin Durant Kevin Durant Kevin Durant	G 78 82 82 81 82 82 50 82 79 82 52 80 78 74 82 78	MIN 2582 2881 3015 3162 3213 3145 2008 3425 3244 3301 2123 2931 3064 3022 2219 2768 2885 3239 3038	AVG 33.1 35.1 36.8 39.0 39.2 38.4 40.2 41.8 40.2 41.8 40.3 30.3 38.3 40.3 38.3 40.3 39.0 39.5 38.9
MINUTE MINIMUM 7 YEAR 67-68 68-69 69-70 70-71 71-72 72-73 73-74 74-75 75-76 75-76 75-76 75-76 75-76 77-78 78-79 79-80 80-81 81-82 82-83 83-84 83-84 83-84 85-86 86-87 87-88	S PLAYED 70 GAMES OR 2,000 MINUTE PLAYER Tom Meschery Lenny Wilkens Bob Rule Lenny Wilkens Spencer Haywood Spencer Haywood Spencer Haywood Spencer Haywood Don "Slick" Watts Don "Slick" Watts Marvin Webster Jack Sikma Dennis Johnson Jack Sikma Gus Williams Jack Sikma Tom Chambers Jack Sikma Dale Ellis	s G 82 82 80 71 73 77 75 68 82 82 82 81 82 82 81 82 80 82 81 82 80 82 81 82 82 83 80 80 80 80 80 80 80 80 80 80	MIN 2857 3463 2959 2641 3167 3259 3038 2529 2776 2627 2910 2958 2937 2920 3049 2761 2933 2923 2790 3073	AVG 34.8 42.2 37.0 37.2 43.4 42.3 40.5 37.2 33.8 33.3 35.5 36.1 36.3 35.6 37.2 34.6 36.5 36.1 34.9 37.5	YEAR 92-93 93-94 94-95 95-96 96-97 97-98 98-99 99-00 00-01 01-02 02-03 03-04 04-05 05-06 06-07 07-08 08-09 09-10 10-11 11-12	PLAYER Shawn Kemp Gary Payton Gary Payton Gary Payton Gary Payton Gary Payton Gary Payton Gary Payton Gary Payton Gary Payton Gary Payton Rashard Lewis Ray Allen Ray Allen Ray Allen Kevin Durant Kevin Durant Kevin Durant Kevin Durant Kevin Durant	G 78 82 82 81 82 82 82 82 82 82 99 82 52 80 78 76 55 80 74 82 78 66	MIN 2582 2881 3015 3162 3213 3145 2008 3425 3244 3301 2123 2931 3064 3022 2219 2768 2885 3239 3038 2546	AVG 33.1 35.1 36.8 39.0 39.2 38.4 40.2 41.8 40.3 40.3 36.6 39.3 38.3 40.3 34.6 39.0 39.5 38.9 38.9 38.9 38.9 38.9 38.9 38.9 38.9
MINUTE MINIMUM 7 YEAR 67-68 68-69 69-70 70-71 71-72 72-73 73-74 74-75 75-76 76-77 77-78 78-79 79-80 80-81 81-82 82-83 83-84 83-84 85-86 85-86 85-86 85-88 88-87 87-88 88-89	S PLAYED 70 GAMES OR 2,000 MINUTE PLAYER Tom Meschery Lenny Wilkens Bob Rule Lenny Wilkens Spencer Haywood Spencer Haywood Spencer Haywood Spencer Haywood Spencer Haywood Don "Slick" Watts Don "Slick" Watts Marvin Webster Jack Sikma Dennis Johnson Jack Sikma Jack Sikma Tom Chambers Jack Sikma Dale Ellis Dale Ellis	s s c 82 82 82 80 71 73 77 75 68 82 82 81 82 82 81 82 82 81 82 82 81 82 82 81 82 82 80 82 80 80 82 80 80 80 80 80 80 80 80 80 80	MIN 2857 3463 2959 2641 3167 3259 3038 2529 276 2627 2910 2958 2937 2920 3049 2761 2923 2923 2790 3073 2790	AVG 34.8 42.2 37.0 37.2 43.4 42.3 40.5 37.2 33.8 33.3 35.5 36.1 36.3 35.6 37.2 34.6 36.5 36.5 36.5 36.1 34.9 37.5 37.2	YEAR 92-93 93-94 94-95 95-96 96-97 97-98 98-99 99-00 00-01 01-02 02-03 03-04 04-05 05-06 06-07 07-08 08-09 09-10 10-11 11-12 12-13	PLAYER Shawn Kemp Gary Payton Gary Payton Gary Payton Gary Payton Gary Payton Gary Payton Gary Payton Gary Payton Gary Payton Gary Payton Rashard Lewis Ray Allen Ray Allen Ray Allen Ray Allen Kevin Durant Kevin Durant Kevin Durant Kevin Durant Kevin Durant Kevin Durant Kevin Durant	G 78 82 82 82 82 82 82 79 82 52 80 78 76 55 80 78 76 55 80 78 76 81	MIN 2582 2881 3015 3162 3213 3145 2008 3425 3244 3301 2123 2931 3064 3022 2219 2768 2855 3239 3038 2546 3119	AVG 33.1 35.1 36.8 39.0 39.2 38.4 40.2 41.8 40.2 41.8 40.2 41.8 36.6 39.3 38.3 40.3 34.6 39.3 34.6 39.0 39.5 38.9 38.6 38.5
MINUTE MINIMUM 7 YEAR 67-68 68-69 69-70 70-71 71-72 72-73 73-74 74-75 75-76 75-76 76-77 77-78 78-79 79-80	S PLAYED 70 GAMES OR 2,000 MINUTE PLAYER Tom Meschery Lenny Wilkens Bob Rule Lenny Wilkens Spencer Haywood Spencer Haywood Jack Sikma Gus Williams Jack Sikma Tom Chambers Jack Sikma Dale Ellis Dale Ellis Dale Ellis	s 6 82 82 82 80 71 73 77 75 68 82 82 81 82 82 81 82 82 81 82 82 81 82 82 81 82 82 82 83 83 83 83 83 83 83 83 83 83	MIN 2857 3463 2959 2641 3167 3259 3038 2529 2776 2627 2910 2958 2937 2920 3049 2761 2993 2923 2790 3073 2790 3193	AVG 34.8 42.2 37.0 37.2 43.4 42.3 40.5 37.2 33.8 33.3 35.5 36.1 36.3 35.6 37.2 34.6 36.5 36.1 34.9 37.5 37.2 38.9	YEAR 92-93 93-94 94-95 95-96 96-97 97-98 98-99 99-00 00-01 01-02 02-03 03-04 04-05 05-06 06-07 07-08 08-09 09-10 10-11 11-12 12-13 13-14	PLAYER Shawn Kemp Gary Payton Gary Payton Rashard Lewis Ray Allen Ray Allen Ray Allen Ray Allen Kevin Durant Kevin Durant Kevin Durant Kevin Durant Kevin Durant Kevin Durant Kevin Durant Kevin Durant Kevin Durant Kevin Durant	G 78 82 82 82 82 82 82 79 82 50 82 79 82 52 80 78 76 55 80 74 82 78 80 78 81 81	MIN 2582 2881 3015 3162 3213 3145 2008 3425 3244 3001 2123 2931 3064 3022 2219 2768 2885 3239 3038 2546 3119 3122	AVG 33.1 35.1 36.8 39.0 39.2 38.4 40.2 41.8 40.2 41.8 40.2 41.8 40.3 36.6 39.3 38.3 40.3 34.6 39.0 39.5 38.9 38.6 38.5 38.5

YEAR-BY-YEAR STATISTICAL LEADERS

STEALS	6								
MINIMUM 7	70 GAMES OR 125 STEALS	1		1					
YEAR	PLAYER	G	ST	AVG	YEAR	PLAYER	G	ST	AVG
73-74	Fred Brown	82	136	1.66	95-96	Gary Payton	81	231	2.85
74-75	Don "Slick" Watts	82	190	2.32	96-97	Gary Payton	82	197	2.40
75-76	Don "Slick" Watts	82	261	3.18	97-98	Gary Payton	82	185	2.26
76-77	Don "Slick" Watts	79	214	2.71	98-99	Gary Payton	50	109	2.18
77-78	Gus Williams	79	185	2.34	99-00	Gary Payton	82	153	1.87
78-79	Gus Williams	76	158	2.10	00-01	Gary Payton	79	127	1.61
79-80	Gus Williams	82	200	2.44	01-02	Brent Barry	81	147	1.81
80-81	Fred Brown	78	88	1.13	02-03	Brent Barry	75	113	1.51
81-82	Gus Williams	80	172	2.15	03-04	Rashard Lewis	80	99	1.24
82-83	Gus Williams	80	182	2.28	04-05	Luke Ridnour	82	94	1.15
83-84	Gus Williams	80	189	2.36	05-06	Luke Ridnour	79	123	1.56
84-85	Gerald Henderson	79	140	1.77	06-07	Earl Watson	77	99	1.29
85-86	Gerald Henderson	82	138	1.68	07-08	Kevin Durant	80	78	0.98
86-87	Nate McMillan	71	125	1.76	08-09	Russell Westbrook	82	110	1.34
87-88	Nate McMillan	82	169	2.06	09-10	Kevin Durant	82	112	1.37
88-89	Nate McMillan	75	156	2.08	10-11	Russell Westbrook	82	155	1.89
89-90	Nate McMillan	82	140	1.71	11-12	Russell Westbrook	66	112	1.70
90-91	Gary Payton	82	165	2.01	12-13	Russell Westbrook	82	145	1.77
91-92	Gary Payton	81	165	2.04	13-14	Kevin Durant	81	103	1.27
92-93	Nate McMillan	73	173	2.37	14-15	Russell Westbrook	67	140	2.09
93-94	Nate McMillan	73	216	2.96	15-16	Russell Westbrook	80	163	2.04
94-95	Gary Payton	82	204	2.49	16-17	Russell Westbrook	81	132	1.63

BLOCK	ED SHOTS									
MINIMUM	70 GAMES OR 100 BLOCKED	SHOTS								
YEAR	PLAYER	G	BS	AVG	YEAR	PLAYER	G	BS	AVG	
73-74	Spencer Haywood	75	106	1.41	95-96	Shawn Kemp	79	127	1.61	
74-75	Tom Burleson	82	153	1.87	96-97	Jim McIlvaine	82	164	2.00	
75-76	Tom Burleson	82	150	1.83	97-98	Jim McIlvaine	78	137	1.76	
76-77	Mike Green	76	129	1.70	98-99	Vin Baker	34	34	1.00	
77-78	Marvin Webster	82	162	1.98	99-00	Vin Baker	79	66	0.84	
78-79	Dennis Johnson	80	97	1.21	00-01	Patrick Ewing	79	91	1.15	
79-80	Dennis Johnson	81	82	1.01	01-02	Rashard Lewis	71	40	0.56	
80-81	James Bailey	82	143	1.74	02-03	Predrag Drobnjak	82	38	0.46	
81-82	James Donaldson	82	139	1.70	03-04	Calvin Booth	71	101	1.42	
82-83	James Donaldson	82	101	1.23	04-05	Jerome James	80	111	1.39	
83-84	Jack Sikma	82	92	1.12	05-06	Rashard Lewis	78	50	0.64	
84-85	Jack Sikma	68	91	1.34	06-07	Nick Collison	82	66	0.80	
85-86	Jack Sikma	80	73	0.91	07-08	Kevin Durant	80	75	0.94	
86-87	Alton Lister	75	180	2.40	08-09	Kevin Durant	74	53	0.72	
87-88	Alton Lister	82	139	1.70	09-10	Serge Ibaka	73	97	1.33	
88-89	Alton Lister	82	180	2.20	10-11	Serge Ibaka	82	198	2.41	
89-90	Derrick McKey	80	81	1.01	11-12	Serge Ibaka	66	241	3.65	
90-91	Shawn Kemp	81	123	1.52	12-13	Serge Ibaka	80	243	3.03	
91-92	Shawn Kemp	64	124	1.94	13-14	Serge Ibaka	81	219	2.70	
92-93	Shawn Kemp	78	146	1.87	14-15	Serge Ibaka	64	155	2.42	
93-94	Shawn Kemp	79	166	2.10	15-16	Serge Ibaka	78	148	1.90	
94-95	Shawn Kemp	82	122	1.49	16-17	Andre Roberson	79	79	1.00	

DE



YEAR-BY-YEAR STATISTICAL LEADERS

FIELD GOAL PERCENTAGE

	250 FG MADE	- 2			() × i				
YEAR	PLAYER	FG	FGA	PCT	YEAR	PLAYER	FG	FGA	PCT
67-68	Bob Rule	568	1162	.489	92-93	Derrick McKey	387	780	.496
68-69	Bob Rule	776	1655	.469	93-94	Shawn Kemp	533	990	.538
69-70	Dick Snyder	456	863	.528	94-95	Shawn Kemp	545	997	.547
70-71	Dick Snyder	645	1215	.531	95-96	Shawn Kemp	526	937	.561
71-72	Dick Snyder	496	937	.529	96-97	Shawn Kemp	526	1032	.510
72-73	Jim Fox	316	613	.515	97-98	Vin Baker	631	1164	.542
73-74	Dick Snyder	572	1189	.481	98-99	Detlef Schrempf	259	549	.472
74-75	Archie Clark	455	919	.495	99-00	Ruben Patterson	354	661	.536
75-76	Fred Brown	742	1522	.488	00-01	Ruben Patterson	370	749	.494
76-77	Fred Brown	534	1114	.479	01-02	Brent Barry	401	790	.508
77-78	Marvin Webster	427	851	.502	02-03	Brent Barry	264	577	.458
78-79	Lonnie Shelton	446	859	.519	03-04	Ray Allen	447	1017	.440
79-80	Lonnie Shelton	425	802	.530	04-05	Rashard Lewis	532	1151	.462
30-81	Vinnie Johnson	419	785	.534	05-06	Rashard Lewis	538	1151	.467
81-82	James Donaldson	255	419	.609	06-07	Chris Wilcox	433	819	.529
32-83	James Donaldson	289	496	.583	07-08	Chris Wilcox	334	638	.524
33-84	Danny Vranes	258	495	.521	08-09	Kevin Durant	661	1390	.476
84-85	Tim McCormick	269	493	.557	09-10	Nenad Krstic	281	560	.502
35-86	Tim McCormick	209	403	.570	10-11	Serge Ibaka	335	617	.543
36-87	Dale Ellis	785	1530	.516	11-12	Serge Ibaka	262	490	.535
37-88	Dale Ellis	764	1519	.503	12-13	Serge Ibaka	446	778	.595
38-89	Derrick McKey	487	970	.503	13-14	Serge Ibaka	524	978	.536
39-90	Sedale Threatt	303	599	.502	14-15	Serge Ibaka	374	786	.330
90-91	Sedale Threatt	433	835	.500	14-15	Steven Adams	261	426	.613
90-91 91-92	Michael Cage	433 307	542	.566	16-17	Steven Adams	374	655	.571
	HROW PERCENTAG								
-			273		1.00	1000 - 100		100	
MINIMUM	125 FT MADE	1	_	DOT	VEAD		_		DOT
MINIMUM YEAR	125 FT MADE PLAYER	FT	FTA	PCT	YEAR	PLAYER	FT	FTA	PCT
Minimum Year 67-68	125 FT MADE PLAYER Bob Weiss	FT 213	254	.838	92-93	Eddie Johnson	234	257	.911
MINIMUM YEAR 67-68 68-69	125 FT MADE PLAYER Bob Weiss Lenny Wilkens	FT 213 547	254 710	.838 .770	92-93 93-94	Eddie Johnson Ricky Pierce	234 189	257 211	.911 .896
MINIMUM YEAR 67-68 68-69 69-70	125 FT MADE PLAYER Bob Weiss Lenny Wilkens Bob Boozer	FT 213 547 263	254 710 320	.838 .770 .822	92-93 93-94 94-95	Eddie Johnson Ricky Pierce Detlef Schrempf	234 189 437	257 211 521	.911 .896 .839
MINIMUM YEAR 67-68 68-69 69-70 70-71	125 FT MADE PLAYER Bob Weiss Lenny Wilkens Bob Boozer Dick Snyder	FT 213 547 263 302	254 710 320 361	.838 .770 .822 .837	92-93 93-94 94-95 95-96	Eddie Johnson Ricky Pierce Detlef Schrempf Hersey Hawkins	234 189 437 247	257 211 521 283	.911 .896 .839 .873
MINIMUM 7 YEAR 57-68 58-69 59-70 70-71 71-72	125 FT MADE PLAYER Bob Weiss Lenny Wilkens Bob Boozer Dick Snyder Dick Snyder	FT 213 547 263 302 218	254 710 320 361 259	.838 .770 .822 .837 .842	92-93 93-94 94-95 95-96 96-97	Eddie Johnson Ricky Pierce Detlef Schrempf Hersey Hawkins Hersey Hawkins	234 189 437 247 258	257 211 521 283 295	.911 .896 .839 .873 .875
MINIMUM YEAR 67-68 68-69 69-70 70-71 71-72 72-73	125 FT MADE PLAYER Bob Weiss Lenny Wilkens Bob Boozer Dick Snyder Dick Snyder Dick Snyder	FT 213 547 263 302 218 186	254 710 320 361 259 216	.838 .770 .822 .837 .842 .861	92-93 93-94 94-95 95-96 96-97 97-98	Eddie Johnson Ricky Pierce Detlef Schrempf Hersey Hawkins Hersey Hawkins Hersey Hawkins	234 189 437 247 258 177	257 211 521 283 295 204	.911 .896 .839 .873 .873 .875 .868
MINIMUM YEAR 67-68 68-69 69-70 70-71 71-72 72-73 73-74	125 FT MADE PLAYER Bob Weiss Lenny Wilkens Bob Boozer Dick Snyder Dick Snyder Dick Snyder Dick Snyder	FT 213 547 263 302 218 186 194	254 710 320 361 259 216 224	.838 .770 .822 .837 .842 .861 .866	92-93 93-94 94-95 95-96 96-97 97-98 98-99	Eddie Johnson Ricky Pierce Detlef Schrempf Hersey Hawkins Hersey Hawkins Hersey Hawkins Hersey Hawkins	234 189 437 247 258 177 119	257 211 521 283 295 204 132	.911 .896 .839 .873 .875 .868 .902
MINIMUM YEAR 67-68 68-69 69-70 70-71 71-72 72-73 73-74 74-75	125 FT MADE PLAYER Bob Weiss Lenny Wilkens Bob Boozer Dick Snyder Dick Snyder Dick Snyder Dick Snyder Archie Clark	FT 213 547 263 302 218 186 194 161	254 710 320 361 259 216 224 193	.838 .770 .822 .837 .842 .861 .866 .834	92-93 93-94 94-95 95-96 96-97 97-98 98-99 99-00	Eddie Johnson Ricky Pierce Detlef Schrempf Hersey Hawkins Hersey Hawkins Hersey Hawkins Hersey Hawkins Brent Barry	234 189 437 247 258 177 119 127	257 211 521 283 295 204 132 157	.911 .896 .839 .873 .875 .868 .902 .809
YEAR 67-68 68-69 69-70 70-71 71-72 72-73 73-74 74-75 75-76	125 FT MADE PLAYER Bob Weiss Lenny Wilkens Bob Boozer Dick Snyder Dick Snyder Dick Snyder Dick Snyder Archie Clark Fred Brown	FT 213 547 263 302 218 186 194 161 273	254 710 320 361 259 216 224 193 314	.838 .770 .822 .837 .842 .861 .866 .834 .869	92-93 93-94 94-95 95-96 96-97 97-98 98-99 99-00 00-01	Eddie Johnson Ricky Pierce Detlef Schrempf Hersey Hawkins Hersey Hawkins Hersey Hawkins Brent Barry Rashard Lewis	234 189 437 247 258 177 119 127 176	257 211 521 283 295 204 132 157 213	.911 .896 .839 .873 .875 .868 .902 .809 .826
YEAR 57-68 58-69 59-70 70-71 71-72 72-73 73-74 73-74 74-75 75-76 76-77	125 FT MADE PLAYER Bob Weiss Lenny Wilkens Bob Boozer Dick Snyder Dick Snyder Dick Snyder Dick Snyder Archie Clark Fred Brown Fred Brown	FT 213 547 263 302 218 186 194 161 273 168	254 710 320 361 259 216 224 193 314 190	.838 .770 .822 .837 .842 .861 .866 .834 .869 .884	92-93 93-94 94-95 95-96 96-97 97-98 98-99 99-00 00-01 01-02	Eddie Johnson Ricky Pierce Detlef Schrempf Hersey Hawkins Hersey Hawkins Hersey Hawkins Brent Barry Rashard Lewis Desmond Mason	234 189 437 247 258 177 119 127 176 201	257 211 521 283 295 204 132 157 213 237	.911 .896 .839 .873 .875 .868 .902 .809 .826 .848
MINIMUM YEAR 67-68 68-69 69-70 70-71 71-72 72-73 73-74 72-73 73-74 74-75 75-76 76-77 77-78	125 FT MADE PLAYER Bob Weiss Lenny Wilkens Bob Boozer Dick Snyder Dick Snyder Dick Snyder Dick Snyder Archie Clark Fred Brown Fred Brown Fred Brown	FT 213 547 263 302 218 186 194 161 273 168 176	254 710 320 361 259 216 224 193 314 190 196	.838 .770 .822 .837 .842 .861 .866 .834 .869 .884 .898	92-93 93-94 94-95 95-96 96-97 97-98 98-99 99-00 00-01 01-02 02-03	Eddie Johnson Ricky Pierce Detlef Schrempf Hersey Hawkins Hersey Hawkins Hersey Hawkins Brent Barry Rashard Lewis	234 189 437 247 258 177 119 127 176 201 138	257 211 521 283 295 204 132 157 213 237 150	.911 .896 .839 .873 .875 .868 .902 .809 .826 .848 .920
MINIMUM YEAR 67-68 68-69 69-70 70-71 71-72 72-73 73-74 72-73 73-74 74-75 75-76 76-77 77-78	125 FT MADE PLAYER Bob Weiss Lenny Wilkens Bob Boozer Dick Snyder Dick Snyder Dick Snyder Dick Snyder Archie Clark Fred Brown Fred Brown	FT 213 547 263 302 218 186 194 161 273 168	254 710 320 361 259 216 224 193 314 190 196 206	.838 .770 .822 .837 .842 .861 .866 .834 .869 .884	92-93 93-94 94-95 95-96 96-97 97-98 98-99 99-00 00-01 01-02	Eddie Johnson Ricky Pierce Detlef Schrempf Hersey Hawkins Hersey Hawkins Hersey Hawkins Brent Barry Rashard Lewis Desmond Mason	234 189 437 247 258 177 119 127 176 201	257 211 521 283 295 204 132 157 213 237	.911 .896 .839 .873 .875 .868 .902 .809 .826 .848 .920 .904
YEAR 67-68 68-69 69-70 70-71 71-72 72-73 73-74 74-75 75-76 76-77 77-78 78-79	125 FT MADE PLAYER Bob Weiss Lenny Wilkens Bob Boozer Dick Snyder Dick Snyder Dick Snyder Dick Snyder Archie Clark Fred Brown Fred Brown Fred Brown	FT 213 547 263 302 218 186 194 161 273 168 176	254 710 320 361 259 216 224 193 314 190 196	.838 .770 .822 .837 .842 .861 .866 .834 .869 .884 .898	92-93 93-94 94-95 95-96 96-97 97-98 98-99 99-00 00-01 01-02 02-03	Eddie Johnson Ricky Pierce Detlef Schrempf Hersey Hawkins Hersey Hawkins Hersey Hawkins Brent Barry Rashard Lewis Desmond Mason Ray Allen	234 189 437 247 258 177 119 127 176 201 138	257 211 521 283 295 204 132 157 213 237 150	.911 .896 .839 .873 .875 .868 .902 .809 .826 .848 .920
MINIMUM YEAR 67-68 68-69 69-70 70-71 71-72 72-73 73-74 74-75 75-76 75-76 76-77 77-78 78-79 79-80	125 FT MADE PLAYER Bob Weiss Lenny Wilkens Bob Boozer Dick Snyder Dick Snyder Dick Snyder Dick Snyder Dick Snyder Archie Clark Fred Brown Fred Brown Fred Brown Fred Brown	FT 213 547 263 302 218 186 194 161 273 168 176 183	254 710 320 361 259 216 224 193 314 190 196 206	.838 .770 .822 .837 .842 .861 .866 .834 .869 .884 .869 .884 .898 .888	92-93 93-94 94-95 95-96 96-97 97-98 98-99 99-00 00-01 01-02 02-03 03-04	Eddie Johnson Ricky Pierce Detlef Schrempf Hersey Hawkins Hersey Hawkins Hersey Hawkins Brent Barry Rashard Lewis Desmond Mason Ray Allen Ray Allen	234 189 437 247 258 177 119 127 176 201 138 245	257 211 521 283 295 204 132 157 213 237 150 271	.911 .896 .839 .873 .875 .868 .902 .809 .826 .848 .920 .904
MINIMUM YEAR 57-68 58-69 59-70 70-71 71-72 72-73 73-74 74-75 75-76 76-77 77-78 78-79 79-80 50-81	125 FT MADE PLAYER Bob Weiss Lenny Wilkens Bob Boozer Dick Snyder Dick Snyder Dick Snyder Dick Snyder Dick Snyder Archie Clark Fred Brown Fred Brown Fred Brown Jack Sikma	FT 213 547 263 302 218 186 194 161 273 168 176 183 235	254 710 320 361 259 216 224 193 314 190 196 206 292	.838 .770 .822 .837 .842 .861 .866 .834 .869 .884 .898 .888 .898 .888	92-93 93-94 94-95 95-96 96-97 97-98 98-99 99-00 00-01 01-02 02-03 03-04 04-05	Eddie Johnson Ricky Pierce Detlef Schrempf Hersey Hawkins Hersey Hawkins Hersey Hawkins Brent Barry Rashard Lewis Desmond Mason Ray Allen Luke Ridnour	234 189 437 247 258 177 119 127 176 201 138 245 159	257 211 521 283 295 204 132 157 213 237 150 271 180	.911 .896 .839 .873 .875 .868 .902 .809 .826 .848 .920 .904 .883
YEAR 67-68 68-69 69-70 71-72 72-73 73-74 74-75 75-76 76-77 77-78 78-79 79-80 80-81 31-82	125 FT MADE PLAYER Bob Weiss Lenny Wilkens Bob Boozer Dick Snyder Dick Snyder Dick Snyder Dick Snyder Archie Clark Fred Brown Fred Brown Fred Brown Jack Sikma Fred Brown	FT 213 547 263 302 218 186 194 161 273 168 176 183 235 173	254 710 320 361 259 216 224 193 314 190 196 206 292 208	.838 .770 .822 .837 .842 .861 .866 .834 .869 .884 .898 .888 .805 .832	92-93 93-94 94-95 95-96 96-97 97-98 98-99 99-00 00-01 01-02 02-03 03-04 04-05 05-06	Eddie Johnson Ricky Pierce Detlef Schrempf Hersey Hawkins Hersey Hawkins Hersey Hawkins Brent Barry Rashard Lewis Desmond Mason Ray Allen Luke Ridnour Ray Allen	234 189 437 247 258 177 119 127 176 201 138 245 159 324	257 211 521 283 295 204 132 157 213 237 150 271 180 359	.911 .896 .839 .873 .875 .868 .902 .809 .826 .848 .920 .904 .883 .903
MINIMUM 57-68 58-69 59-70 70-71 71-72 72-73 73-74 74-75 75-76 76-77 77-78 78-79 79-80 80-81 81-82 82-83	125 FT MADE PLAYER Bob Weiss Lenny Wilkens Bob Boozer Dick Snyder Dick Snyder Dick Snyder Dick Snyder Archie Clark Fred Brown Fred Brown Fred Brown Jack Sikma Fred Brown Jack Sikma	FT 213 547 263 302 218 186 194 161 273 168 176 183 235 173 447	254 710 320 361 259 216 224 193 314 190 196 206 292 208 523	.838 .770 .822 .837 .842 .861 .866 .834 .869 .884 .898 .888 .805 .832 .855	92-93 93-94 94-95 96-97 97-98 98-99 99-00 00-01 01-02 02-03 03-04 04-05 05-06 06-07	Eddie Johnson Ricky Pierce Detlef Schrempf Hersey Hawkins Hersey Hawkins Hersey Hawkins Brent Barry Rashard Lewis Desmond Mason Ray Allen Luke Ridnour Ray Allen Ray Allen Ray Allen	234 189 437 247 258 177 119 127 176 201 138 245 159 324 279	257 211 521 283 295 204 132 157 213 237 150 271 180 359 309	.911 .896 .839 .873 .875 .868 .902 .809 .826 .848 .920 .904 .883 .903 .903
MINIMUM YEAR 67-68 68-69 69-70 70-71 71-72 72-73 73-74 74-75 75-76 76-77 77-78 78-79 79-80 80-81 81-82 82-83 33-84	125 FT MADE PLAYER Bob Weiss Lenny Wilkens Bob Boozer Dick Snyder Dick Snyder Dick Snyder Dick Snyder Archie Clark Fred Brown Fred Brown Fred Brown Fred Brown Jack Sikma Jack Sikma	FT 213 547 263 302 218 186 194 161 273 168 176 183 235 173 447 400	254 710 320 361 259 216 224 193 314 190 196 206 292 208 523 478	.838 .770 .822 .837 .842 .861 .866 .834 .869 .884 .898 .884 .898 .888 .805 .832 .855 .837	92-93 93-94 94-95 95-96 96-97 97-98 98-99 99-00 00-01 01-02 02-03 03-04 04-05 05-06 06-07 07-08	Eddie Johnson Ricky Pierce Detlef Schrempf Hersey Hawkins Hersey Hawkins Hersey Hawkins Brent Barry Rashard Lewis Desmond Mason Ray Allen Ray Allen Ray Allen Ray Allen Ray Allen Kay Allen Kay Allen Kay Allen	234 189 437 247 258 177 119 127 176 201 138 245 159 324 279 391	257 211 521 283 295 204 132 157 213 237 150 271 180 359 309 448	.911 .896 .839 .873 .875 .868 .902 .809 .826 .848 .920 .904 .883 .903 .903 .873
MINIMUM YEAR 57-68 58-69 59-70 70-71 71-72 72-73 73-74 74-75 75-76 76-77 77-78 78-79 79-80 80-81 81-82 82-83 83-84 83-85	125 FT MADE PLAYER Bob Weiss Lenny Wilkens Bob Boozer Dick Snyder Dick Snyder Dick Snyder Dick Snyder Archie Clark Fred Brown Fred Brown Fred Brown Fred Brown Jack Sikma Jack Sikma Jack Sikma	FT 213 547 263 302 218 186 194 161 273 168 176 183 235 173 447 400 411	254 710 320 361 259 216 224 193 314 190 196 206 292 208 523 478 480	.838 .770 .822 .837 .842 .866 .834 .866 .834 .869 .884 .898 .888 .805 .832 .855 .837 .856	92-93 93-94 94-95 95-96 96-97 97-98 98-99 99-00 00-01 01-02 02-03 03-04 04-05 05-06 06-07 07-08 08-09	Eddie Johnson Ricky Pierce Detlef Schrempf Hersey Hawkins Hersey Hawkins Brent Barry Rashard Lewis Desmond Mason Ray Allen Ray Allen Ray Allen Ray Allen Ray Allen Kay Allen Kay Allen Kay Allen Kay Allen Kay Allen	234 189 437 247 258 177 119 127 176 201 138 245 159 324 279 391 452	257 211 521 283 295 204 132 157 213 237 150 271 180 359 309 448 524	.911 .896 .839 .873 .875 .868 .902 .809 .826 .848 .920 .904 .883 .903 .903 .873 .863
MINIMUM YEAR 638-69 69-70 70-71 71-72 72-73 73-74 72-73 73-74 74-75 75-76 76-77 77-78 78-79 99-80 30-81 31-82 23-83 33-84 34-85 35-86	125 FT MADE PLAYER Bob Weiss Lenny Wilkens Bob Boozer Dick Snyder Dick Snyder Dick Snyder Dick Snyder Archie Clark Fred Brown Fred Brown Fred Brown Fred Brown Jack Sikma Jack Sikma Jack Sikma	FT 213 547 263 302 218 186 194 161 273 168 176 183 235 173 447 440 441 335	254 710 320 361 259 216 224 193 314 190 196 206 292 208 523 478 480 393	.838 .770 .822 .837 .842 .861 .866 .834 .869 .834 .869 .884 .898 .888 .805 .832 .855 .837 .856 .852	92-93 93-94 94-95 95-96 96-97 97-98 98-99 99-00 00-01 01-02 02-03 03-04 04-05 05-06 06-07 07-08 08-09 09-10	Eddie Johnson Ricky Pierce Detlef Schrempf Hersey Hawkins Hersey Hawkins Hersey Hawkins Brent Barry Rashard Lewis Desmond Mason Ray Allen Ray Allen Ray Allen Ray Allen Ray Allen Kevin Durant Kevin Durant Kevin Durant	234 189 437 247 258 177 119 127 176 201 138 245 159 324 279 391 452 756	257 211 521 283 295 204 132 157 213 237 150 271 180 359 309 448 524 840	.911 .896 .839 .873 .875 .868 .902 .809 .826 .848 .920 .904 .883 .903 .873 .863 .900
MINIMUM YEAR 57-68 58-69 59-70 70-71 71-72 72-73 73-74 74-75 75-76 76-77 77-78 78-79 79-80 30-81 81-82 82-83 83-84 43-85 53-86 36-87	125 FT MADE PLAYER Bob Weiss Lenny Wilkens Bob Boozer Dick Snyder Dick Snyder Dick Snyder Dick Snyder Dick Snyder Archie Clark Fred Brown Fred Brown Fred Brown Fred Brown Jack Sikma Jack Sikma Jack Sikma Jack Sikma Tom Chambers	FT 213 547 263 302 218 186 194 161 273 168 168 168 168 168 176 183 235 173 447 400 411 335 5355	254 710 320 361 259 216 224 193 314 190 196 206 292 208 523 478 480 393 411 630	.838 .770 .822 .837 .842 .861 .866 .834 .869 .884 .898 .888 .805 .832 .855 .837 .856 .852 .864 .849	92-93 93-94 94-95 95-96 96-97 97-98 98-99 99-00 00-01 01-02 02-03 03-04 04-05 05-06 06-07 07-08 08-09 09-10 10-11 11-12	Eddie Johnson Ricky Pierce Detlef Schrempf Hersey Hawkins Hersey Hawkins Hersey Hawkins Brent Barry Rashard Lewis Desmond Mason Ray Allen Luke Ridnour Ray Allen Ray Allen Ray Allen Kevin Durant Kevin Durant Kevin Durant Kevin Durant Kevin Durant Kevin Durant	234 189 437 247 258 177 119 127 176 201 138 245 159 324 279 391 452 756 594 431	257 211 521 283 295 204 132 157 213 237 150 271 180 359 309 448 524 840 675 501	.911 .896 .839 .873 .875 .868 .902 .809 .826 .809 .826 .848 .920 .904 .8483 .903 .873 .863 .903 .863 .900 .8800 .8800 .8800 .8800 .8800 .8800 .8800 .8800 .8800 .8733 .875 .8755 .8755 .8755 .8755 .8755 .8755 .8755 .8755 .8755 .8755 .8755 .8755 .8755 .8755 .8755 .8755 .8755 .8755 .8755 .8755 .8755 .8755 .8755 .8755 .8755 .8755 .8755 .8755 .8755 .8755 .8755 .8755 .8755 .8755 .8755 .8755 .8755 .8755 .8755 .8755 .8755 .8755 .8755 .8755 .8755 .8755 .8755 .8755 .8755 .8755 .8755 .8755 .8755 .8755 .8755 .8755 .8755 .8755 .8755 .8755 .8755 .8755 .8755 .8755 .8755 .8755 .8755 .8755 .8755 .8755 .8755 .8755 .8755 .8755 .8755 .8755 .8755 .8755 .8755 .8755 .8755 .8755 .8755 .8755 .8755 .8755 .8755 .8755 .8755 .8755 .8755 .8755 .8755 .8755 .8755 .8755 .8755 .8755 .8755 .8755 .8755 .8755 .8755 .8755 .8755 .8755 .8755 .8755 .8755 .8755 .8755 .8755 .8755 .8755 .8755 .8755 .8755 .8755 .8755 .8755 .8755 .8755 .8755 .8755 .8755 .8755 .8755 .8755 .8755 .8755 .8755 .8755 .8755 .8755 .8755 .8755 .8755 .8755 .8755 .8755 .8755 .8755 .8755 .8755 .8755 .8755 .8755 .87555 .87555 .87555 .87555 .87555 .87555 .875555 .875555 .875555 .8755555 .875555555555
MINIMUM YEAR 57-68 58-69 59-70 70-71 71-72 72-73 73-74 74-75 75-76 75-76 75-76 75-76 75-76 75-76 75-76 75-76 80-81 81-82 82-83 83-84 84-85 55-86 636-87 37-88	125 FT MADE PLAYER Bob Weiss Lenny Wilkens Bob Boozer Dick Snyder Dick Snyder Dick Snyder Dick Snyder Dick Snyder Dick Snyder Archie Clark Fred Brown Fred Brown Fred Brown Jack Sikma Jack Sikma Jack Sikma Jack Sikma Jack Sikma Tom Chambers Tom Chambers	FT 213 547 263 302 218 186 194 161 273 168 168 168 176 183 235 173 447 400 411 335 535 535 535 419	254 710 320 361 259 216 224 193 314 190 196 206 292 208 523 478 480 393 411 630 519	.838 .770 .822 .837 .842 .861 .866 .834 .869 .884 .898 .884 .898 .888 .898 .832 .855 .837 .856 .852 .864 .849 .807	92-93 93-94 94-95 95-96 96-97 97-98 98-99 99-00 00-01 01-02 02-03 03-04 04-05 05-06 06-07 07-08 08-09 09-10 10-11 11-12 12-13	Eddie Johnson Ricky Pierce Detlef Schrempf Hersey Hawkins Hersey Hawkins Hersey Hawkins Brent Barry Rashard Lewis Desmond Mason Ray Allen Luke Ridnour Ray Allen Ray Allen Ray Allen Kevin Durant Kevin Durant Kevin Durant Kevin Durant Kevin Durant Kevin Durant Kevin Durant Kevin Durant	234 189 437 247 258 177 119 127 176 201 138 245 159 324 279 391 452 594 451 554 431 679	257 211 521 283 295 204 132 157 213 237 150 271 180 359 309 448 524 840 675 501 750	.911 .896 .839 .873 .875 .868 .902 .809 .826 .848 .920 .904 .848 .920 .904 .848 .903 .903 .873 .863 .900 .860 .880 .880 .880 .803 .905
MINIMUM YEAR 57-68 58-69 59-70 70-71 71-72 72-73 73-74 77-77 72-73 73-74 74-75 75-76 75-76 75-76 75-76 75-76 77-77 80 -80 80-81 81-82 82-83 83-84 84-85 55-86 636-87 37-88 838-89	125 FT MADE PLAYER Bob Weiss Lenny Wilkens Bob Boozer Dick Snyder Dick Snyder Dick Snyder Dick Snyder Dick Snyder Archie Clark Fred Brown Fred Brown Fred Brown Jack Sikma Jack Sikma Jack Sikma Jack Sikma Jack Sikma Tom Chambers Tom Chambers Dale Ellis	FT 213 547 263 302 218 186 194 161 273 168 255 173 447 400 411 335 555 535 419 377	254 710 320 361 259 216 224 193 314 190 196 206 292 208 523 478 480 393 411 630 519 462	.838 .770 .822 .837 .842 .861 .866 .834 .869 .884 .898 .884 .898 .888 .805 .832 .855 .837 .856 .852 .8664 .849 .807 .816	92-93 93-94 94-95 95-96 96-97 97-98 98-99 99-00 00-01 01-02 02-03 03-04 04-05 05-06 06-07 07-08 08-09 09-10 10-11 11-12 12-13 13-14	Eddie Johnson Ricky Pierce Detlef Schrempf Hersey Hawkins Hersey Hawkins Hersey Hawkins Brent Barry Rashard Lewis Desmond Mason Ray Allen Luke Ridnour Ray Allen Ray Allen Ray Allen Ray Allen Kevin Durant Kevin Durant	234 189 437 247 258 177 119 127 176 201 138 245 159 324 279 391 452 756 431 679 158	257 211 521 283 295 204 132 157 213 237 150 271 180 359 309 448 524 840 675 501 750 750 177	.911 .896 .839 .873 .875 .868 .809 .802 .809 .826 .848 .920 .904 .848 .920 .904 .848 .920 .904 .848 .863 .903 .873 .863 .800 .800 .800 .800 .800 .803 .801 .802 .802 .802 .802 .802 .802 .802 .802
	125 FT MADE PLAYER Bob Weiss Lenny Wilkens Bob Boozer Dick Snyder Dick Snyder Dick Snyder Dick Snyder Dick Snyder Dick Snyder Archie Clark Fred Brown Fred Brown Fred Brown Jack Sikma Jack Sikma Jack Sikma Jack Sikma Jack Sikma Tom Chambers Tom Chambers	FT 213 547 263 302 218 186 194 161 273 168 168 168 176 183 235 173 447 400 411 335 535 535 535 419	254 710 320 361 259 216 224 193 314 190 196 206 292 208 523 478 480 393 411 630 519	.838 .770 .822 .837 .842 .861 .866 .834 .869 .884 .898 .884 .898 .888 .898 .832 .855 .837 .856 .852 .864 .849 .807	92-93 93-94 94-95 95-96 96-97 97-98 98-99 99-00 00-01 01-02 02-03 03-04 04-05 05-06 06-07 07-08 08-09 09-10 10-11 11-12 12-13	Eddie Johnson Ricky Pierce Detlef Schrempf Hersey Hawkins Hersey Hawkins Hersey Hawkins Brent Barry Rashard Lewis Desmond Mason Ray Allen Luke Ridnour Ray Allen Ray Allen Ray Allen Kevin Durant Kevin Durant Kevin Durant Kevin Durant Kevin Durant Kevin Durant Kevin Durant Kevin Durant	234 189 437 247 258 177 119 127 176 201 138 245 159 324 279 391 452 594 451 554 431 679	257 211 521 283 295 204 132 157 213 237 150 271 180 359 309 448 524 840 675 501 750	.911 .896 .839 .873 .875 .868 .902 .809 .826 .848 .920 .904 .848 .920 .904 .848 .903 .903 .873 .863 .900 .860 .880 .880 .880 .803 .905

YEAR-BY-YEAR STATISTICS

																4	\sim
Year	G	FGM	FGA	РСТЗ	FGM	3FGA	РСТ	FTM	FTA	РСТ	REB	AST	STL	то	BS	PTS	AVG
67-68	82	3772	8593	.439				2188	3042	.719	5338	1998				9732	118.7
68-69	82	3543	8149	.435	-	-	ę	2105	2979	.707	4498	1927	4		2	9191	112.1
69-70	82	3709	8029	.462				2171	2851	.761	4312	2214		-		9589	116.9
70-71	82	3664	8034	.456	-	2	4	2101	2790	.753	4456	2049	4	-	2	9429	115.0
71-72	82	3461	7457	.464				2035	2659	.765	4123	1976				8957	109.2
72-73	82	3447	7681	.449	-	4	1	1606	2080	.772	4161	1958	-	-	4	8500	103.7
73-74	82	3584	8056	.445				1606	2095	.767	4029	2106	689	1622	294	8774	107.0
74-75	82	3488	7653	.456	4	1	4	1475	1970	.749	3721	1997	837	1610	378	8451	103.1
75-76	82	3542	7730	.458				1642	2309	.711	3715	1935	866	1615	355	8726	106.4
76-77	82	3439	7639	.450	4	4	2	1646	2386	.690	3788	1772	932	1759	503	8524	104.0
77-78	82	3445	7715	.447				1675	2352	.712	4057	1799	782	1636	429	8565	104.5
78-79	82	3504	7484	.468	-	24	4	1732	2298	.754	3901	1973	690	1586	398	8740	106.6
79-80	82	3554	7565	.470	59	189	.312	1730	2253	.768	3930	2043	750	1496	428	8897	108.5
80-81	82	3343	7145	.468	32	117	.274	1813	2376	.763	3601	1945	628	1524	438	8531	104.0
81-82	82	3505	7178	.488	38	153	.248	1747	2362	.740	3647	2103	691	1351	460	8795	107.3
82-83	82	3597	7277	.494	29	138	.210	1796	2459	.730	3721	2278	677	1533	437	9019	110.0
83-84	82	3460	7083	.488	27	140	.193	1918	2460	.780	3396	2233	636	1360	350	8865	108.1
84-85	82	3277	6910	.474	45	185	.243	1777	2305	.771	3306	2185	649	1493	343	8376	102.1
85-86	82	3335	7059	.472	79	300	.263	1815	2331	.779	3401	1977	745	1435	295	8564	104.4
86-87	82	3593	7451	.482	191	571	.335	1948	2571	.758	3768	2184	705	1509	450	9325	113.7
87-88	82	3544	7443	.476	221	638	.346	1826	2442	.748	3627	2146	775	1376	447	9135	111.4
88-89	82	3564	7478	.477	293	774	.379	1775	2379	.746	3635	2083	864	1403	494	9196	112.1
89-90	82	3466	7243	.479	231	650	.355	1606	2167	.741	3578	1874	701	1336	335	8769	106.9
90-91	82	3500	7117	.492	136	427	.319	1608	2143	.750	3395	2042	861	1404	380	8744	106.6
91-92	82	3380	7128	.474	205	647	.317	1772	2263	.783	3539	1877	775	1323	448	8737	106.5

ALL-TIME	HIGH F	PERFOR	MANCES
----------	---------------	--------	--------



EAR-BY-YEAR	STATISTICS
-------------	-------------------

Y

fear	G	FGM	FGA	PCT3	BFGM	3FGA	PCT	FTM	FTA	РСТ	REB	AST	STL	то	BS	PTS	AVG
92-93	82	3473	7140	.486	218	610	.357	1720	2259	.761	3476	1906	944	1267	409	8884	108.3
93-94	82	3338	6901	.484	242	722	.335	1769	2374	.745	3381	2112	1053	1262	365	8687	105.9
94-95	82	3310	6741	.491	491	1305	.376	1944	2564	.758	3405	2115	917	1295	392	9055	110.4
95-96	82	3074	6401	.480	581	1596	.364	1843	2424	.760	3403	1999	882	1441	393	8572	104.5
96-97	82	2995	6415	.467	559	1583	.353	1725	2295	.752	3281	1931	904	1231	388	8274	100.9
97-98	82	3052	6458	.473	621	1569	.396	1521	2109	.721	3156	1986	804	1145	376	8246	100.6
98-99	50	1756	3976	.442	309	899	.344	922	1354	.681	2098	1087	393	765	201	4743	94.9
99-00	82	3108	6946	.447	546	1611	.339	1363	1960	.695	3525	1878	657	1152	345	8125	99.1
00-01	82	3029	6649	.456	466	1169	.399	1454	1986	.732	3421	1792	657	1252	409	7978	97.3
01-02	82	3131	6681	.469	489	1292	.378	1263	1672	.755	3301	1926	698	1124	364	8014	97.7
02-03	82	2887	6599	.437	456	1291	.353	1325	1780	.744	3348	1775	679	1085	295	7555	92.1
)3-04	82	2939	6590	.446	723	1936	.373	1363	1782	.765	3225	1782	661	1188	387	7964	97.1
04-05	82	2882	6498	.444	666	1824	.365	1683	2131	.790	3352	1487	553	1113	338	8113	98.9
)5-06	82	3077	6711	.459	605	1631	.371	1652	2104	.785	3246	1696	622	1208	306	8411	102.6
06-07	82	3047	6628	.460	525	1451	.362	1511	1911	.791	3250	1695	631	1268	301	8130	99.1
07-08	82	3125	7032	.444	313	939	.333	1436	1866	.770	3659	1748	531	1310	400	7999	97.5
08-09	82	2999	6716	.447	328	949	.346	1626	2069	.786	3469	1663	608	1330	371	7952	97.0
)9-10	82	3063	6629	.462	418	1229	.340	1778	2210	.805	3567	1639	654	1227	481	8322	101.5
10-11	82	3066	6609	.464	487	1403	.347	1977	2401	.823	3507	1672	654	1156	487	8596	104.8
11-12	66	2462	5228	.471	472	1317	.358	1406	1744	.806	2883	1224	498	1079	539	6802	103.1
12-13	82	3126	6504	.481	598	1588	.377	1819	2196	.828	3579	1753	679	1253	624	8669	105.7
13-14	82	3194	6782	.471	664	1839	.361	1653	2052	.806	3668	1794	678	1256	501	8705	106.2
14-15	82	3184	7119	.447	632	1864	.339	1524	2020	.754	3896	1681	598	1205	454	8524	104.0
15-16	82	3372	7082	.476	678	1946	.348	1616	2067	.782	3987	1883	603	1305	487	9038	110.2
16-17	82	3237	7169	.452	692	2116	.327	1575	2113	.745	3823	1721	648	1230	408	8741	106.6

ALL-TIME SEASON-HIGH TEAM	PERFORMANCE	S		
Points	9,732	1967-68	Avg. 118.7	
Field Goals Made	3,772	1967-68	Avg. 46.0	
Field Goals Attempted	8,593	1967-68	Avg. 104.8	
Field Goal Percentage	.494	1982-83		
Three-Point Field Goals Made	723	2003-04	Avg. 8.8	
Three-Point Field Goals Attempted	2116	2016-17	Avg. 25.8	
Three-Point Field Goal Percentage	.399	2000-01		
Free Throws Made	2,171	1969-70	Avg. 26.5	
Free Throws Attempted	3,042	1967-68	Avg. 37.1	
Free Throw Percentage	.828	2012-13		
Offensive Rebounds	1,456	1977-78	Avg. 17.8	
Defensive Rebounds	2,916	2015-16	Avg. 35.6	
Total Rebounds	5,338	1967-68	Avg. 65.1	
Assists	2,278	1982-83	Avg. 27.8	
Steals	1,053	1993-94	Avg. 12.8	
Blocked Shots	624	2012-13	Avg. 7.61	
Most Turnovers	1,759	1976-77	Avg. 21.5	
Fewest Turnovers	1,085	2002-03	Avg. 13.2	
Personal Fouls	2,380	1987-88	Avg. 29.0	
X X X				
ALL-TIME SEASON-HIGH INDIVI		ANCES		
Points	2.593	Kevin Durant	2013-14	1
Scoring Average	32.0	Kevin Durant	2013-14	
Field Goals Made	889	Spencer Haywood	1972-73	
Field Goals Attempted	1,941	Russell Westbrook	2016-17	
Field Goal Percentage	.613	Steven Adams	2015-16	
Three-Point Field Goals Made	269	Ray Allen	2005-06	
Three-Point Field Goals Attempted	653	Ray Allen	2005-06	
Three-Point Field Goal Percentage	.514	Detlef Schrempf	1994-95	
Free Throws Made	756	Kevin Durant	2009-10	
Free Throws Attempted	840	Russell Westbrook	2016-17	
		Kevin Durant	2009-10	
Free Throw Percentage	.925	Ricky Pierce	1990-91	
Offensive Rebounds	361	Marvin Webster	1977-78	
Defensive Rebounds	815	Jack Sikma	1981-82	
Total Rebounds	1,038	Jack Sikma	1981-82	
Average Rebounds	13.4	Spencer Haywood	1973-74	
Assists	840	Russell Westbrook	2016-17	
Average Assists	10.425	Russell Westbrook	2015-16	
Steals	261	Don "Slick" Watts	1975-76	
Average Steals	3.18	Don "Slick" Watts	1975-76	
Blocked Shots	242	Serge Ibaka	2012-13	
Average Blocked Shots	3.65	Serge Ibaka	2011-12	1
Minutes Played	3,463	Lenny Wilkens	1968-69	
Average Minutes Played	43.4	Spencer Haywood	1971-72	
MISCELLANEOUS INDIVIDUAL R	RECORDS			
Most Consecutive Free Throws Made:	75	Ricky Pierce	11/15/91 to 12/11/91	
Most Consecutive Field Goals Made in a	a Game: 14	Gary Payton	1/4/95 at Cleveland	
Malo E. F. Houle Mal	47	E. K.L	0105140 1 0100140	-

17

17

Enes Kanter

Lonnie Shelton

Most Consecutive Field Goals Made:

2/25/16 to 2/29/16

3/15/79 to 3/17/79



ALL-TIME PLAYOFF RECORDS



OKLAHOMA CITY ERA TEAM PLAYOFF RECORDS

Thunder Records

MOST PO	DINTS SCORE	D:	
Game:	133 133	Golden State at Memphis (3OT)	5/22/16 5/9/11
Half:	73	at Dallas	4/21/16
Quarter:	45	Golden State	5/22/16
FIELD GO	DALS MADE:		
Game:	46	Golden State	5/22/16
	46	Houston	4/21/17
Half:	28	Dallas	5/23/11
Quarter:	17	Golden State	5/22/16
FIELD GO	DALS ATTEM	PTED:	
Game:	97	at Houston	4/19/17
Half:	51	LA Lakers	5/21/12
Quarter:	29	at Houston	4/19/17
FREE TH	ROWS MADE	:	
Game:	42	at Memphis (3OT)	5/9/11

Game:	42	at Memphis (3OT)	5/9/11
	42	LA Lakers	4/24/10
Half:	27	at Dallas	5/17/11
Quarter:	15	Golden State	5/24/16
	15	at Dallas	5/17/11
	15	at Memphis	5/9/11

FREE TH	ROWS ATTE	MPTED:	
Game:	50	at Memphis (3OT)	5/9/11
Half:	31	at Dallas	5/17/11
Quarter:	20	Golden State	5/24/16

Game:	15	at Dallas	4/21/16
REBOUN	DS:		
Game:	58	at Memphis (OT)	4/26/14
Half:	34	Dallas	5/23/11
Quarter:	23	Lakers	5/21/12
ASSISTS	:		
Game:	28	at Dallas	4/21/16
	28	Houston	4/21/13
Half:	16	at Dallas	4/21/16
Quarter:	10	at LA Clippers	5/9/14
STEALS:			
Game:	16	Golden State	5/24/16
Half:	9	Golden State	5/24/16
	9	at San Antonio	5/27/12
Quarter:	6	Houston	4/21/17
	6	Golden State	5/24/16
	6	at Miami	6/17/12
	6	at San Antonio	6/4/12

BLOCKS:			
Game:	17	at L.A. Lakers	4/20/10
Half:	10	Houston	5/1/13
Quarter:	8	Houston	5/1/13
TURNOVE	RS:		-
Game:	25	Dallas (OT)	5/23/11
Half:	13	at Memphis	4/26/14
	13	Dallas	5/23/11
Low Game:	4	LA Lakers	5/14/12
Low Half:	1	LA Lakers	5/14/12
	1	Memphis	4/21/14

Opponent Records

	NTS SCORE	ED:	
Game:	124	at San Antonio	4/30/16
Half: Quarter:	73 43	at San Antonio at San Antonio	4/30/16 4/30/16
		at San Antonio	4/30/10
	ALS MADE:		1/20/142
Game: Half:	51 29	at San Antonio at San Antonio	4/30/16 4/30/16
riali.	29	at San Antonio	5/19/14
Quarter:	18	at San Antonio	4/30/16
FIELD GO	ALS ATTEM	PTED:	-
Game:	111	at Memphis (3OT)	5/9/11
Half:	49	Houston	4/24/13
Quarter:	28	Houston	4/24/13
FREE THR	OWS MADE	:	
Game:	41	at LA Lakers	5/18/12
Half:	26	at LA Lakers	5/18/12
Quarter:	17	at LA Lakers	5/18/12
	OWS ATTEN	A REAL PROPERTY OF THE PROPERT	4/02/44
Game: Half:	45 30	at Denver at Denver	4/23/11 4/23/11
Quarter:	20	at Denver	4/23/11
			4/23/11
	1 No. 1	GOALS MADE:	
Game:	21	Golden State	5/28/16
REBOUND			
Game:	57	Houston	4/24/13
Half:	31 31	Houston Memphis	4/24/13 5/7/11
	31	LA Lakers	4/20/10 (2nd
	31	LA Lakers	4/20/10 (1st)
Quarter:	20	at Houston	4/16/17
ASSISTS:		() () () () () () () () () ()	
Game:	39	at San Antonio	4/30/16
Half:	22	at San Antonio	4/30/16
Quarter:	13	at San Antonio	4/30/16
STEALS:			
Game:	15	Dallas (OT)	5/23/11
Half: Quarter:	9 6	Dallas Denver	5/23/11 4/22/11
Quarter.	6	at LA Lakers	4/27/10
BLOCKS:			
Game:	12	at Houston	4/27/13
Half:	7	at L.A. Lakers	4/27/10
Quarter:	5	at Houston	4/27/13
- NA	5	at L.A. Lakers	4/27/10
TURNOVE			
Game:	22	at Houston	4/29/13
Half:	13 13	Golden State	5/24/16
	13	at San Antonio San Antonio	5/27/12 5/31/12
Low Game:	6	Memphis	4/19/14
Low Game: Low Half:	6 6 1	at LA Clippers Memphis	4/19/14 5/9/14 4/19/14

OKLAHOMA CITY ERA INDIVIDUAL PLAYOFF RECORDS

Thunder Records

Opponent Records

POINTS:				POINTS	:	
Game:	51	Russell Westbrook at Houston	4/19/17	Game:	48	Dirk Nowitzki at Dallas
Half:	29	Russell Westbrook at Houston	4/25/17	Half:	27	Dirk Nowitzki at Dallas
	29	Russell Westbrook at Houston	4/19/17	Quarter:	19	Klay Thompson vs. Gold
	29	Kevin Durant vs. San Antonio	5/8/16	Xi	19	Klay Thompson vs. Gold
Quarter:	20	Russell Westbrook at Houston	4/25/17	1		
REBOUN	ns.	ALL ALL ALL	-	REBOU		Man Good at Manakia
Game:	19	Kevin Durant vs. LA Lakers	4/22/10	Game:	21 21	Marc Gasol at Memphis Zach Randolph at Memp
Half:	13	Kevin Durant vs. Dallas	5/23/11	Half:	17	Marc Gasol at Memphis
Quarter:	8	Kevin Durant at LA Clippers	5/15/14	Quarter:	10	Marc Gasol at Memphis
Quartor.	8	Kevin Durant vs. Dallas	5/23/11	Quartor.	10	
	1	1000	1	ASSIST	S:	
ASSISTS				Game:	16	Chris Paul at LA Clippers
Game:	16	Russell Westbrook vs. Memphis	5/3/14	Half:	10	Tony Parker vs. San Ante
Half:	8	Russell Westbrook at LA Clippers	5/15/14	Quarter:	7	Zaza Pachulia vs. Dallas
(10 C	8	Russell Westbrook vs. Memphis	5/3/14	1	6	
Quarter:	7	Russell Westbrook at LA Clippers	5/15/14	STEALS	S:	
		a fair a fair a	<u></u>	Game:	7	Jason Kidd vs. Dallas
STEALS:			_	Half:	5	Patrick Beverley vs. Hou
Game:	7	Russell Westbrook at Golden State	5/16/16		5	Tony Allen vs. Memphis
	(·)	MR: Russell Westbrook at Golden State			5	Jason Kidd vs. Dallas
Quarter:	4	Thabo Sefolosha vs. San Antonio	5/31/12	Quarter:	5	Patrick Beverley vs. Hou
	4	Thabo Sefolosha vs. San Antonio	5/27/12	BLOCK	e.	10 No 10 No.
BLOCKS				Game:	5. 6	Marc Gasol at Memphis
Game:	9	Serge Ibaka vs. Denver	4/27/11	Half:	4	Marc Gasol at Memphis
Half:	5	Andre Roberson vs. Houston	4/23/17	riun.	4	Tim Duncan vs. San Ant
nun.	5	Serge Ibaka vs. LA Lakers	5/16/12	Quarter:	3	Clint Capela at Houston
	5	Serge Ibaka vs. Denver	4/27/11	quarton	3	Danny Green at San Ant
Quarter:	5	Serge Ibaka vs. Denver	4/27/11		3	Marc Gasol at Memphis
FIELD GO	ALS	MADE	100	EIELD (S MADE:
Game:	20		6/19/12	Game:	18	Kobe Bryant vs. LA Lake
Half:	11	Russell Westbrook at Miami	6/19/12	Half:	12	LaMarcus Aldridge at Sa
i iuii.	11	Kevin Durant vs. San Antonio	6/2/12	Quarter:	7	Kawhi Leonard at San A
Quarter:	7	Kevin Durant at Golden State	5/18/16	Quarter.	7	LaMarcus Aldridge at Sa
Quartor.	7	Kevin Durant vs. LA Clippers	5/7/14		7	Tony Parker vs. San Ante
	7	Russell Westbrook at Miami	6/19/12		7	Dirk Nowitzki at Dallas
	7	Kevin Durant vs. San Antonio	6/2/12		_	Binnionialin at Bando
	56		1	FIELD 0	OAL	S ATTEMPTED:
		ATTEMPTED:		Game:	33	Kobe Bryant vs. LA Lake
Game:	43	Russell Westbrook at Houston	4/19/17	Half:	20	James Harden at Housto
Half:	28	Russell Westbrook at Houston	4/19/17	Quarter:	11	(6x) MR: James Harden
	18	Russell Westbrook at Houston	4/19/17	EDEE T		WS MADE:
FREE TH	ROW	S MADE:		Game:	24	Dirk Nowitzki at Dallas
Game:	18	Kevin Durant at Dallas	5/17/11	Half:	19	Dirk Nowitzki at Dallas
Half:	14	Kevin Durant at Dallas	5/17/11	Quarter:	13	Dirk Nowitzki at Dallas
Quarter:	8	Kevin Durant at Dallas	5/17/11			
		A	1	FREE T	HROV	VS ATTEMPTED:
		S ATTEMPTED:		Game:	24	Dirk Nowitzki at Dallas
Game:	19	Kevin Durant at Dallas	5/17/11	Half:	19	Dirk Nowitzki at Dallas
Half:	14	Kevin Durant at Dallas	5/17/11	Quarter:	16	Omer Asik vs. Houston
Quarter:	9	Kevin Durant vs. Memphis	5/15/13	- X.		X
	9	Kevin Durant vs. Houston	5/1/13			
	-					
	9 9	Kevin Durant at Dallas Russell Westbrook at Denver	5/17/11 4/23/11			

ter:	27 19 19	Dirk Nowitzki at Dallas Klay Thompson vs. Golden State Klay Thompson vs. Golden State	5/17/11 5/28/16 5/24/16
	100		5/2 1/10
80U e:	NDS: 21	Marc Gasol at Memphis (3OT)	5/9/11
0.	21	Zach Randolph at Memphis (OT)	5/7/11
	17	Marc Gasol at Memphis	5/9/11
ter:	10	Marc Gasol at Memphis	5/9/11
SIST	S:		
e:	16	Chris Paul at LA Clippers	5/9/14
	10	Tony Parker vs. San Antonio	6/6/12
ter:	7	Zaza Pachulia vs. Dallas	4/25/16
ALS	S:		
e:	7	Jason Kidd vs. Dallas	4/28/12
	5	Patrick Beverley vs. Houston	4/23/17
	5	Tony Allen vs. Memphis	5/7/13
	5	Jason Kidd vs. Dallas	4/28/12
ter:	5	Patrick Beverley vs. Houston	4/23/17
OCK			
e:	6	Marc Gasol at Memphis	5/13/13
	4	Marc Gasol at Memphis	5/13/13
	4	Tim Duncan vs. San Antonio	5/31/12
ter:	3	Clint Capela at Houston	4/19/17
	3	Danny Green at San Antonio	4/30/16
	3	Marc Gasol at Memphis	5/13/13
LD G	OAL	S MADE:	
e:	18	Kobe Bryant vs. LA Lakers	5/21/12
	12	LaMarcus Aldridge at San Antonio	4/30/16
ter:	7	Kawhi Leonard at San Antonio	5/10/16
	7	LaMarcus Aldridge at San Antonio	4/30/16
	7	Tony Parker vs. San Antonio	6/6/12
	7	Dirk Nowitzki at Dallas	5/19/11
LD G		S ATTEMPTED:	
e:	33	Kobe Bryant vs. LA Lakers	5/21/12
	20	James Harden at Houston	4/16/17
ter:	11	(6x) MR: James Harden at Houston	4/16/17
ET	HROV	VS MADE:	
e:	24	Dirk Nowitzki at Dallas	5/17/11
	19	Dirk Nowitzki at Dallas	5/17/11
ter:	13	Dirk Nowitzki at Dallas	5/17/11
ET	HROV	VS ATTEMPTED:	
e:	24	Dirk Nowitzki at Dallas	5/17/11
	19	Dirk Nowitzki at Dallas	5/17/11
ter:	16	Omer Asik vs. Houston	5/1/13
		A. A. A. A.	

5/17/11



ALL-TIME THUNDER POSTSEASON RECORDS

MOST POINT	S SCORE	D:	
Game:	133	Golden State	5/22/16
	133	at Memphis (3OT)	5/9/11
Half:	73	at Dallas	4/21/16
Quarter:	45	Golden State	5/22/16
FEWEST POI	NTS SCO	RED:	1
Game:	68	L.A. Lakers	5/6/98
Half:	26	at San Antonio	5/3/02
Quarter:	10	2 times, MR at MEM	5/7/11
FIELD GOAL	S MADE:		
Game:	52	at Dallas	4/23/87
Half:	29	Houston	4/21/82
Quarter:	17	Golden State	5/22/16
Fewest Game:	25	L.A. Lakers	5/6/98
FIELD GOAL	S ATTEM	PTED:	1.00
Game:	107	at Dallas	4/23/87
Half:	63	at Dallas	4/23/87
Quarter:	35	Milwaukee	4/15/80
Fewest Game:	53	at Utah	5/26/96
FIELD GOAL	PERCEN	TAGE:	
Highest:	.615	Golden State	4/28/92
Lowest:	.318	L.A. Lakers	4/29/95
FREE THROW	NS MADE	:	
Game:	47	at Denver	5/5/78
Half:	32	Portland	4/2/80
Quarter:	20	Phoenix	5/17/79
Fewest Game:	5	at San Antonio	5/21/14
FREE THROW	NS ATTEN	MPTED:	1
	Sec. March	and the second second	S

FREE THROW	VSAILE	MPTED:	
Game:	62	at Denver	5/5/78
Half:	36	Portland	4/2/80
Quarter:	25	at Phoenix	5/17/79
Fewest Game:	9	at Utah	5/6/93

FREE THROW PERCENTAGE: Highest: 1.000 at Houston

1.000	at Houston	5/3/13
.478	at Washington	5/20/79
	1.000 .478	

REBOUNDS:			
Game:	71	Portland	4/23/78
Half:	37	at Dallas	4/24/84
Quarter:	23	L.A. Lakers	5/21/12
Fewest Game:	25	at Denver	5/2/94
1	25	at Phoenix	6/1/93
ASSISTS:			
Game:	38	Houston	5/14/87
Half:	24	Houston	4/21/82
Quarter:	14	Houston	4/21/82
Fewest Game:	10	at Chicago	6/7/96
STEALS:	100		
Game:	18	at Golden State	4/16/75
Fewest Game:	1	at LA Clippers	5/9/14
BLOCKS:			
Games:	17	at L.A. Lakers	4/20/10
Half:	14	Houston	4/23/17
Fewest Game:	1	16 times, MR: MEM	5/3/14
TURNOVERS	:		
Game:	31	at Phoenix	5/6/79
Half:	18	at Phoenix	4/18/76
Quarter:	11	at Phoenix	5/8/79
	11	at Phoenix	4/20/76
	11	at Golden State	4/16/75

ALL-TIME OPPONENT POSTSESON RECORDS



4/14/78

6/4/78

4/8/75 4/28/92

4/30/16

4/30/16 4/30/16

5/16/12

4/22/02

4/6/80

4/14/75

4/14/75

4/15/76

5/24/93

5/24/93

4/16/16

4/12/75

4/12/75 4/26/96

5/9/14

MOST POINT	S SCORE	D:		REBOUNDS:		
Game:	151	at Dallas	4/23/87	Game:	64	at L.A. Lakers
Half:	77	at Dallas	4/23/87	Half:	39	at Washington
Quarter:	43	at San Antonio	4/30/16	Quarter:	21	Detroit
	43	at Dallas	4/23/87	Fewest Game:	22	Golden State
FEWEST POI	NTS SCO	RED:		ASSISTS:		-
Game:	70	Dallas	4/16/16	Game:	39	at San Antonio
Half:	29	L.A. Lakers	4/27/96	Half:	22	at San Antonio
Quarter:	10	Houston	4/25/82	Quarter:	13	at San Antonio
				Fewest Game:	11	LA Lakers
FIELD GOALS	S MADE:			5 - X	11	at San Antonio
Game:	59	at Dallas	4/23/87		11	Portland
Half:	31	at Dallas	4/23/87		20	
Quarter:	18	at San Antonio	4/30/16	STEALS:		
Fewest Game:	21	Phoenix	4/27/97	Game:	22	at Golden State
				Half:	13	at Golden State
FIELD GOALS	S ATTEM	PTED:		Fewest Game:	0	Phoenix
Game:	114	at Golden State	4/22/75			
Half:	62	at Golden State	4/22/75	BLOCKS:		
Quarter:	32	at Golden State	4/22/75	Games:	16	at Phoenix
Fewest Game:	64	L.A. Lakers	5/12/98	Half:	9	at Phoenix
				Fewest Game:	0 (3x)	MR: Dallas
FIELD GOAL	PERCEN	TAGE:				
Highest:	.615	at Phoenix	4/27/76	TURNOVERS	:	
Lowest:	.269	Phoenix	4/27/97	Game:	27	Detroit
				Half:	18	Detroit
FREE THROV	VS MADE	8		Quarter:	12	Sacramento
Game:	57	at Phoenix	6/5/93	Fewest Game:	6	3x, MR: at LAC
Half:	39	at Phoenix	6/5/93			
Quarter:	24	at Phoenix	6/5/93			
Fewest Game:	5	at Golden State	5/30/16			
FREE THROV	VS ATTEN	MPTED:		×		
Game:	64	at Phoenix	6/5/93			
Half:	41	at Phoenix	6/5/93			
Quarter:	24	at Phoenix	6/5/93			1 N.A.
Fewest Game:	8	at Golden State	5/30/16			
FREE THROV	V PERCE	NTAGE:		N. 2		

Highest:

Lowest:

1.000

.462

at Dallas

Houston

4/19/84

5/4/96



ALL-TIME INDIVIDUAL POSTSEASON RECORDS

Thunder Records

POINTS	:			POINTS	3:	
Game:	51	Russell Westbrook at Houston	4/19/17	Game:	50	1
Half:	31	Gus Williams at Dallas	4/17/84	Half:	27	I
	31	Fred Brown vs. Phoenix	4/15/76		27	1
Quarter:	23	Gus Williams at Dallas	4/17/84	Quarter:	19 (4x)	1
REBOU	NDS:			REBOU	NDS:	
Game:	23	Marvin Webster at Denver	4/6/80	Game:	25	1
Half:	15	Marvin Webster vs. Portland	4/23/76	Half:	15	1
Quarter:	10	Paul Silas at Milwaukee	4/18/80	Quarter:	12	1
ASSIST	S:			ASSIST	S:	
Game:	16	Russell Westbrook vs. Memphis	5/3/14	Game:	19	1
	16	Nate McMillan vs. Houston	5/14/87	Half:	11	d
Half:	11	Nate McMillan vs. LA Lakers	5/25/87		11	1
Quarter:	8	Gus Williams vs. Dallas	4/21/84	Quarter:	8	1
STEALS	8:			STEALS	S:	Ì
Game:	7	Russell Westbrook at Golden State	5/16/16	Game:	8	1
Half:	5	Nate McMillan vs. Phoenix	5/20/93	100	8	1
	5	Gus Williams vs. Dallas	4/21/84	Half:	5	
	5	Lonnie Shelton vs. LA Lakers	4/27/80		5	Ľ,
			100		5	J
BLOCK	S:				5	1
Game:	9	Serge Ibaka vs. Denver	4/27/11	BLOCK	e.	
Half:	5	Andre Roberson vs. Houston	4/23/17			÷
	5	Serge Ibaka vs. LA Lakers	5/16/12	Game:	8	1
	5	Serge Ibaka vs. Denver	4/27/11		8	2
	5	Shawn Kemp at Phoenix	5/26/93		8	
	5	Dennis Johnson at Washington	5/28/78	Half:	8 6	1
FIELD G	OAL	S MADE:	-	Tion.	Ū	
Game:	20	Russell Westbrook at Miami	6/19/12	FIELD (GOALS	٨
	20	Xavier McDaniel vs. LA Lakers	5/23/87	Game:	19	1
Half:	14	Gus Williams at Dallas	4/27/84	Half:	12	1
Quarter:	11	Gus Williams at Dallas	4/17/84	Quarter:	8	1
FIELD G	OAL	S ATTEMPTED:	1	FIELD (GOALS	A
Game:	43	Russell Westbrook at Houston	4/19/17	Game:	33	
Half:	28	Russell Westbrook at Houston	4/19/17		33	1
10.0	X		20	Half:	18	0
1. Contract (1997)		VS MADE:	54344	FREE T	HROW	\$
Game:	18	Kevin Durant at Dallas	5/17/11			9
Half:	14	Kevin Durant at Dallas	5/17/11	Game:	24	ł
Quarter:	10	Shawn Kemp vs. Golden State	4/28/92	Half:	19	1
	10	Gus Williams vs. LA Lakers	4/25/79	Quarter:	19 13	ſ
	HROV	VS ATTEMPTED:		Quartor.		
FREE I	19	Kevin Durant at Dallas	5/17/11	FREE T	HROW	s
Game:						
	14	Kevin Durant at Dallas	5/17/11	Game:	24	
Game:		Kevin Durant at Dallas Shawn Kemp vs. Golden State	5/17/11 4/28/92	Game: Half:	24 20	ł

Opponent Records

1.520			
POINTS	:		
Game:	50	Karl Malone at Utah	4/22/00
Half:	27	Dirk Nowitzki at Dallas	5/17/11
	27	Michael Jordan vs. Chicago	6/9/96
Quarter:	19 (4x)	MR: Klay Thompson vs. Golden State	5/28/16
REBOU	NDS:		
Game:	25	Hakeem Olajuwon vs. Houston	5/14/87
Half:	15	Charles Barkley at Phoenix	6/5/93
Quarter:	12	Charles Barkley at Phoenix	6/5/93
ASSIST	S:		
Game:	19	Norm Nixon at LA Lakers	4/22/79
Half:	11	Magic Johnson vs. LA Lakers	5/25/87
	11	Norm Nixon at LA Lakers	4/22/79
Quarter:	8	Magic Johnson vs. LA Lakers	5/25/87
STEALS	S:		
Game:	8	Tim Hardaway vs. Golden State	4/30/92
	8	Rick Barry at Golden State	4/14/75
Half:	5	Jason Kidd vs. Dallas	4/28/12
	5	Tim Hardaway vs. Golden State	4/30/92
- 20	5	Rick Barry at Golden State	4/14/75
	5	Dave Bing at Detroit	4/10/75
BLOCK	S:		
Game:	8	Shaquille O'Neal vs. LA Lakers	5/12/98
	8	Dikembe Mutombo vs. Denver	5/7/94
	8	Hakeem Olajuwon vs. Houston	5/16/93
	8	George Johnson vs. Golden State	4/24/75
Half:	6	George Johnson vs. Golden State	4/24/75
FIELD (GOALS	MADE:	
Game:	19	Hakeem Olajuwon vs. Houston	5/14/87
Half:	12	LaMarcus Aldridge at San Antonio	4/30/16
Quarter:	8	James Worthy at LA Lakers	5/19/87
FIELD (GOALS	ATTEMPTED:	
Game:	33	Kobe Bryant vs. LA Lakers	5/21/12
	33	Hakeem Olajuwon vs. Houston	5/14/87
Half:	18	Kobe Bryant vs. LA Lakers	5/21/12
FREE T	HROWS	S MADE:	-
Game:	24	Dirk Nowitzki at Dallas	5/17/11
Half:	19	Dirk Nowitzki at Dallas	5/17/11
	19	Charles Barkley at Phoenix	6/5/93
Quarter:	13	Dirk Nowitzki at Dallas	5/17/11
FREE T	HROWS	SATTEMPTED:	- 63
Game:	24	Dirk Nowitzki at Dallas	5/17/11
Half:	20	Charles Barkley at Phoenix	6/5/93
Quarter:	16	Omer Asik vs. Houston	5/1/13
sound.	10	Chief Acit V3. Houston	0/1/10

ALL-TIME INDIVIDUAL POSTSEASON RECORDS

E



				XONON	
POINT	S:		FIELD	GOALS ATTEMPTED:	
51	Russell Westbrook at Houston	4/19/17	43	Russell Westbrook at Houstn	4/19/17
45	Fred Brown vs. Phoenix	4/15/76	33	Kevin Durant vs. Dallas	4/18/16
43	Russell Westbrook at Miami Heat	6/19/12	33	Russell Westbrook at Memphis	5/9/11
43	Dale Ellis vs. Dallas	4/28/87	33	Gus Williams vs. LA Lakers	4/18/79
42	Xavier McDaniel vs. LA Lakers	5/23/87	32	Russell Westbrook at Miami	6/19/12
41 41	Kevin Durant vs. San Antonio	5/8/16	31	Kevin Durant vs. Golden State	5/28/16
41	Kevin Durant at Houston Kevin Durant vs. Denver	4/27/13 4/27/11	31 30	Russell Westbrook vs. Memphis Kevin Durant at Golden State	4/29/14 5/16/16
41	Kevin Durant vs. Denver	4/27/11	30	Kevin Durant at Houston	4/27/13
40	Russell Westbrook vs. San Antonio	5/27/14	30	Russell Westbrook at Denver	4/25/11
40	Kevin Durant at LA Clippers	5/11/14	30	Dale Ellis at Houston	5/12/87
40	Kevin Durant at Dallas	5/17/11	30	Fred Brown vs. Washington	5/21/78
40	Russell Westbrook at Memphis	5/9/11			
39	Kevin Durant at LA Clippers	5/15/14	FREE	THROWS MADE:	
39	Kevin Durant vs. Memphis	5/15/11	18	Kevin Durant at Dallas	5/17/11
<u></u>			17	Russell Westbrook vs. San Antonio	5/31/14
REBO	UNDS:		16	Kevin Durant at Memphis	5/9/11
23	Marvin Webster vs. Portland	4/23/78	15	Kevin Durant at LA Clippers	5/11/14
20	Shawn Kemp at Phoenix	5/1/97	14	Russell Westbrook vs. San Antonio	5/27/14
20	Shawn Kemp vs. Golden State	4/20/92	14	Russell Westbrook vs. LA Clippers	5/13/14
20	Tom Burlson at Phoenix	4/20/76	14	Kevin Durant at Memphis	5/1/14
19	Kevin Durant vs. LA Lakers	4/22/10	14	Kevin Durant vs. Dallas	4/30/12
19	Shawn Kemp at Golden State	4/25/92	14	Russell Westbrook at Dallas	5/17/11
19	Marvin Webster vs. Washington	6/7/78	14	Kevin Durant vs. LA Lakers	4/30/10
18	Shawn Kemp at LA Lakers	5/4/95	14	Shawn Kemp vs. Houston	5/9/97
18	Shawn Kemp at Houston	5/10/96	14	Shawn Kemp at Chicago	6/5/96
18	Shawn Kemp at LA Lakers	5/4/95	14	Benoit Benjamin vs. Portland	4/30/91
	100 - 100 - 100	1000	14 14	Tom Chambers vs. Houston	5/14/87
ASSIS	TS:		14	Jack Sikma vs. San Antonio	4/27/82
16	Russell Westbrook vs. Memphis	5/3/14	EDEE	THROWS ATTEMPTED:	
16	Nate McMillan vs. Houston	5/14/87			E 14 7 14 4
15	Russell Westbrook vs. San Antonio	5/8/16	19	Kevin Durant at Dallas	5/17/11
15 15	Russell Westbrook at Dallas Russell Westbrook at Dallas	4/23/16 4/21/16	18 18	Russell Westbrook vs. San Antonio	5/31/14 5/11/14
15	Nate McMillan vs. LA Lakers	5/23/87	18	Kevin Durant at LA Clippers Russell Westbrook at Dallas	5/17/11
15	Gus Williams vs. Dallas	4/21/84	18	Kevin Durant at Memphis	5/9/11
14	Russell Westbrook vs. Memphis	5/15/11	17	Marvin Webster at Denver	5/5/78
14	Gary Payton at Phoenix	5/1/97	16	Russell Westbrook vs. LA Clippers	5/13/14
14	Gus Williams vs. Dallas	4/26/84	16	Kevin Durant vs. Houston	5/1/13
13	Russell Westbrook at Golden State	5/30/16	16	Kevin Durant vs. Dallas	4/30/12
13	Russell Westbrook at LA Clippers	5/9/14	16	Shawn Kemp vs. Houston	5/9/97
13	Russell Westbrook vs. Memphis	4/29/14	16	Shawn Kemp at Phoenix	5/1/97
13	Gary Payton at LA Lakers	5/10/98	16	Shawn Kemp at Chicago	6/7/96
13	Gary Payton at LA Lakers	5/8/98	16	Shawn Kemp at Chicago	6/5/96
13	Gary Payton vs. Houston	5/15/97	16	Gary Payton vs. Sacramento	4/46/96
13	John Johnson vs. Washington	5/27/79	16	Tom Chambers vs. Houston	5/14/87
			16	Gus Williams at Phoenix	4/6/79
STEAL	the second se		16	Marvin Webster at Phoenix	6/7/78
7	Russell Westbrook at Golden State	5/16/16			
6	Russell Westbrook vs. San Antonio	5/31/14			
6	Thabo Sefolosha vs. San Antonio	5/31/12		No. No. No.	
6	Hersey Hawkins at Houston	5/7/97			
6 6	Shawn Kemp at Sacramento Nate McMillan vs. Phoenix	5/2/96			
6	Sedale Threatt vs. LA Lakers	5/30/93 5/12/89			
6	Dennis Johnson vs. Portland	4/6/80			
6	Slick Watts at Detroit	4/10/75			
FIELD	GOALS MADE:				
20	Russell Westbrook at Miami	6/19/12			
20	Xavier McDaniel vs. LA Lakers	5/23/87			
19	Fred Brown vs. Phoenix	4/15/76		X	
18	Dale Ellis vs. Dallas	4/28/87			
17	Gus Williams at Dallas	4/17/87			
17	Gus Williams vs. LA Lakers	4/18/79	1.10	A	
15	Russell Westbrook at LA Lakers	5/19/12			
15	Russell Westbrook at Memphis	5/9/11			
15 15	Dale Ellis vs. Dallas Fred Brown at LA Lakers	5/14/87 4/22/80			
15	Gus Williams at Denver	4/22/80 5/14/78			
15	Gus Williams at Portland	4/21/78		2	
13		7/21/10	~		



ALL-TIME INDIVIDUAL OPPONENT POSTSEASON RECORDS

~~			6 C	
POINTS:		-	FIELD	GOALS MADE:
50	Karl Malone at Utah	4/22/00	19	Hakeem Olajuw
49	Hakeem Olajuwon vs. Houston	5/14/87	18	LaMarcus Aldric
48	Dirk Nowitzki at Dallas	5/17/11	18	Kobe Bryant vs.
44	Charles Barkley at Phoenix	6/5/93	18	Karl Malone at U
43	Charles Barkley at Phoenix	6/1/93	16	Tony Parker at S
42	Kobe Bryant vs. LA Lakers	5/21/12	16	Charles Barkley
42	Rex Chapman vs. Phoenix	4/25/97	16	James Worthy v
41	Klay Thompson vs. Golden State	5/28/16	16	David Thompso
41	LaMarcus Aldridge at San Antonio	5/2/16	16	Paul Westphal a
40	Dirk Nowitzki vs. Dallas	5/23/11	16	Rick Barry at Go
39	Kobe Bryant at LA Lakers	4/20/10	15	LaMarcus Aldric
39	Shaquille O'Neal at LA Lakers	5/10/98	15	Shaquille O'Nea
39	Clyde Drexler at Portland	4/26/91	15	James Worthy v
39	James Worthy vs. LA Lakers	5/23/87	15	George Gervin a
39	Paul Westphal at Phoenix	4/20/76	15	Kareem Abdul-J
39	Rick Barry at Golden State	4/14/75	15	Lionel Hollins vs
			15	Kareem Abdul-J
REBOUN	DS:		<u> </u>	. X
25	Hakeem Olajuwon vs. Houston	5/14/87		GOALS ATTEMP
24	Charles Barkley at Phoenix	6/5/93	33	Kobe Bryant vs.
23	Moses Malone at Houston	4/23/82	33	Hakeem Olajuw
21	Marc Gasol at Memphis	5/9/11	32	Karl Malone at L
21	Zach Randolph at Memphis	5/7/11	31	Klay Thompson
20	Charles Barkley at Houston	5/13/97	31	George Gervin a
20	Dennis Rodman at Chicago	6/7/96	30	Alex English at
20	Elvin Hayes at Washington	5/28/78	30	Paul Westphal v
19	Dennis Rodman at Chicago	6/16/96	29	Kobe Bryant vs.
19	Brian Williams vs. Denver	5/7/94	29	Karl Malone at l
		1 A. M.	29	Tim Hardaway v
ASSISTS:			28	Kobe Bryant at
19	Norm Nixon at LA Lakers	4/22/79	28	Kobe Bryant at
17	John Stockton at Utah	5/14/92	28	Moses Malone a
16	Chris Paul at LA Clippers	5/9/14	28	Kareem Abdul-J
15	John Stockton at Utah	5/6/93	28	Lionel Hollins vs
15	John Stockton at Utah	5/6/92	28	Kareem Abdul-J
14	Chris Paul vs. LA Clippers	5/13/14	100	
14	Jason Kidd at Phoenix	5/1/97	FREE	THROWS MADE:
14	John Stockton at Utah	5/8/92	24	Dirk Nowitzki at
14	Magic Johnson vs. LA Lakers	5/12/89	19	Charles Barkley
14	Magic Johnson vs. LA Lakers	5/7/89	18	Kobe Bryant at
14	Johnny Moore vs. San Antonio	4/28/82	17	James Harden
13	Lebron James at Miami	6/21/12	17	Karl Malone at U
13	John Stockton vs. Utah	5/12/92	16	Zach Randolph
10		0/12/02	15	Sarunas Marciu
STEALS:	Anna Anna Anna	_	14	Kobe Bryant at I
	-		14	Dirk Nowitzki vs
8	Tim Hardaway vs. Golden State	4/30/92	14	Tim Duncan at \$
7	Jason Kidd vs. Dallas	4/28/12	14	Kevin Johnson
6	Magic Johnson at LA Lakers	4/23/80		
5	Tony Allen vs. Memphis	5/7/13	EDEE	THROWS ATTEM
5	James Harden at Houston	4/29/13		
5	Jason Kidd at Dallas	5/19/11	24	Dirk Nowitzki at
5	John Stockton at Utah	5/14/92	22	Charles Barkley
5	Magic Johnson at LA Lakers	5/7/89	20	James Harden
5	Quinn Buckner vs. Milwaukee	4/20/80	20	Shaquille O'Nea
5	Paul Westphal vs. Phoenix	4/25/76	18	Omer Asik vs. H
5	Paul Westphal at Phoenix	4/20/76	18	Kobe Bryant at I
5	Butch Beard at Golden State	4/16/75	18	Karl Malone at U
5	Rick Barry at Golden State	4/22/75	17	Kobe Bryant at I
5	Dave Bing at Detroit	4/10/75	17	Zach Randolph
			17	Calvin Natt vs. F

19	Hakeem Olajuwon vs. Houston	5/14/87
18	LaMarcus Aldridge at San Antonio	4/30/16
18	Kobe Bryant vs. LA Lakers	5/21/12
18	Karl Malone at Utah	4/22/00
16	Tony Parker at San Antonio	5/29/12
16	Charles Barkley at Phoenix	6/1/93
16	James Worthy vs. LA Lakers	5/23/87
16	David Thompson at Denver	5/14/78
16	Paul Westphal at Phoenix	4/20/76
16	Rick Barry at Golden State	4/14/75
15	LaMarcus Aldridge at San Antonio	5/2/16
15 15	Shaquille O'Neal at LA Lakers	5/10/98
15	James Worthy vs. LA Lakers	5/14/89 4/30/82
15	George Gervin at San Antonio Kareem Abdul-Jabbar at LA Lakers	4/30/82
15	Lionel Hollins vs. Portland	4/25/80
15	Kareem Abdul-Jabbar vs. LA Lakers	4/20/78
10	Narceni Abdul-babbai va. EA Eakera	110/10
FIELD GO	ALS ATTEMPTED:	
33	Kobe Bryant vs. LA Lakers	5/21/12
33	Hakeem Olajuwon vs. Houston	5/14/87
32	Karl Malone at Utah	4/22/00
31	Klay Thompson vs. Golden State	5/28/16
31	George Gervin at San Antonio	4/30/82
30	Alex English at Denver	4/29/88
30	Paul Westphal vs. Phoenix	5/4/79
29	Kobe Bryant vs. LA Lakers	4/22/10
29	Karl Malone at Utah	5/24/96
29	Tim Hardaway vs. Golden State	4/30/92
28	Kobe Bryant at LA Lakers	5/19/12
28	Kobe Bryant at LA Lakers	4/20/10
28	Moses Malone at Houston	4/23/82
28 28	Kareem Abdul-Jabbar at LA Lakers Lionel Hollins vs. Portland	4/23/80 4/26/78
28	Kareem Abdul-Jabbar at LA Lakers	4/20/70
20		4/10/70
FREE THR	OWS MADE:	
24	Dirk Nowitzki at Dallas	5/17/11
19	Charles Barkley at Phoenix	6/5/93
18	Kobe Bryant at LA Lakers	5/18/12
17	James Harden vs. Houston	4/24/13
17	Karl Malone at Utah	5/14/92
16	Zach Randolph at Memphis	5/9/11
15	Sarunas Marciulionis vs. Golden State	4/28/92
14	Kobe Bryant at LA Lakers	5/19/12
14	Dirk Nowitzki vs. Dallas	5/23/11
14 14	Tim Duncan at San Antonio Kevin Johnson vs. Phoenix	4/22/02
14	Kevin Johnson vs. Phoenix	6/5/93
FREE THR	OWS ATTEMPTED:	
24	Dirk Nowitzki at Dallas	5/17/11
22	Charles Barkley at Phoenix	6/5/93
20	James Harden vs. Houston	4/24/13
20	Shaquille O'Neal at LA Lakers	5/10/98
18	Omer Asik vs. Houston	5/1/13
18	Kobe Bryant at LA Lakers	5/18/12
18	Karl Malone at Utah	5/14/92
17	Kobe Bryant at LA Lakers	5/19/12
17	Zach Randolph at Memphis	5/9/11
17	Calvin Natt vs. Portland	4/22/83

ALL-TIME POSTSEASON LEADER

8.

POI	NTS		AS	SISTS	
1.	Kevin Durant	2,620	1.	Russell Westbrook	680
2.	Russell Westbrook	2,199	2.	Gary Payton	572
3.	Gary Payton	1,668	3.	Nate McMillan	505
4.	Gus Williams	1,602	4.	Gus Williams	365
5.	Shawn Kemp	1,386	5.	Kevin Durant	340
6.	Fred Brown	1,197	6.	John Johnson	266
7.	Jack Sikma	1,035	7.	Dennis Johnson	198
8.	Serge Ibaka	971	8.	Fred Brown	193
9.	Dennis Johnson	967	9.	Detlef Schrempf	169
10.	Detlef Schrempf	868	9. 10.	Jack Sikma	165
REE	BOUNDS		BLO	DCKED SHOTS	200
1.	Shawn Kemp	789	1.	Serge Ibaka	222
2.	Kevin Durant	730			
3.	Jack Sikma	677	2.	Shawn Kemp	133
3. 4.	Serge Ibaka	599	3.	Kevin Durant	106
4. 5.	Russell Westbrook	569	4.	Dennis Johnson	59
			5.	Marvin Webster	58
6. 7.	Gary Payton	412	6.	Jack Sikma	57
	Sam Perkins	375	7.	Sam Perkins	55
B.	Kendrick Perkins	364	8T.	Kendrick Perkins	49
9.	Paul Silas	360	8T.	Derrick McKey	49
10.	Nick Collison	348	10.	Steven Adams	47
STE	ALS		MIN	IUTES	-
1.	Russell Westbrook	170	1.	Kevin Durant	3,816
2.	Gary Payton	156			
3.	Gus Williams	139	2.	Gary Payton	3,627
4.	Nate McMillan	131	3.	Russell Westbrook	3,288
5.	Kevin Durant	99	4.	Serge Ibaka	2,761
6.	Shawn Kemp	93	5.	Shawn Kemp	2,678
0. 7.	Dennis Johnson	78	6.	Gus Williams	2,485
			7.	Jack Sikma	2,473
8.	Hersey Hawkins	75	8.	Nate McMillan	2,186
9.	Fred Brown	74	9.	Sam Perkins	2,112
10.	Thabo Sefolosha	73	10.	Dennis Johnson	2,100
GAN	MES PLAYED		EE	LD GOALS MADE	
1.	Nate McMillan	98	1.		077
2.	Gary Payton	94		Kevin Durant	877
ТЗ.	Nick Collison	91	2.	Russell Westbrook	757
ТЗ.	Kevin Durant	91	3.	Gary Payton	657
5.	Serge Ibaka	89	4.	Gus Williams	648
6.	Russell Westbrook	87	5.	Fred Brown	499
7.	Fred Brown	83	6.	Shawn Kemp	471
	Shawn Kemp		7.	Serge Ibaka	402
8.		74	8.	Jack Sikma	400
9.	Sam Perkins	71	9.	Dennis Johnson	357
10T.		69	10.	Detlef Schrempf	303
10T.	Jack Sikma	69	10.	Bouor Boundhip:	000
10T.	Gus Williams	69	FIE	LD GOALS ATTEM	PTED
sco	RING AVG (MIN. 1	0 GMS)	1.	Kevin Durant	1,926
1.	Kevin Durant	28.8	2.	Russell Westbrook	1,825
2.	Ray Allen	26.5	3.	Gary Payton	1,447
3.	Russell Westbrook	25.3	4.	Gus Williams	1,339
3. 4.	Gus Williams	23.2	5.	Fred Brown	1,082
			6.	Shawn Kemp	933
5.	Tom Chambers	21.6	7.	Jack Sikma	891
6.	Tom Burleson	20.7	8.	Dennis Johnson	840
7.	Xavier McDaniel	20.0	9.	Serge Ibaka	784
B.	Dale Ellis	18.8	10.	Sam Perkins	645
9.	Shawn Kemp	18.2	10.		010
10.	Dennis Johnson	17.9			

EADERS	
EE THROWS MADE	
Kevin Durant	682
Russell Westbrook	571
Shawn Kemp	411
Gus Williams	301
Gary Payton	250
Dennis Johnson	248
Jack Sikma	235
	EE THROWS MADE Kevin Durant Russell Westbrook Shawn Kemp Gus Williams Gary Payton Dennis Johnson

211

190

186

FRE	EE THROWS ATTEN	IPTED
1.	Kevin Durant	804
2.	Russell Westbrook	679
3.	Shawn Kemp	555
4.	Gus Williams	411
5.	Gary Payton	357
6.	Dennis Johnson	330
7.	Jack Sikma	290
8.	Detlef Schrempf	264
9.	Fred Brown	227
10.	James Harden	225

Detlef Schrempf

9. James Harden

10. Fred Brown

3-P0	DINT FIELD GOAL	S MADE
1.	Kevin Durant	184
2.	Russell Westbrook	114
3.	Gary Payton	104
4.	Sam Perkins	102
5.	Hershey Hawkins	66
6.	James Harden	61
7.	Derek Fisher	54
8.	Detlef Schrempf	51
9.	Dale Ellis	42
10T.	Serge Ibaka	41
10T.	Serge Ibaka	41

3-P	OINT FIELD GOALS	S ATT.
1.	Kevin Durant	559
2.	Russell Westbrook	388
3.	Gary Payton	291
4.	Sam Perkins	271
5.	James Harden	170
5.	Hersehy Hawkins	166
7.	Thabo Sefolosha	149
8.	Derek Fisher	140
9.	Nate McMillan	128
10.	Detlef Schrempf	124



IN THE PLAYOFFS, THE LAST TIME THE THUNDER ...

W, 115-113

Houston, 4/21/17

Scored 110+ points Scored 120+ points Shot 50% or higher Shot 55% or higher Shot 60% or higher Shot 80% from the free throw line Shot 90% from the free throw line Made 10+ three-pointers Made 15+ three-pointers Shot 50% or higher from three-point range Shot 60% or higher from three-point range Grabbed 50+ rebounds Grabbed 55+ rebounds Grabbed 60+ rebounds Handed out 25+ assists Handed out 30+ assists Had 10+ steals Had 15+ steals Had 10+ blocks Had five starters score in double-figures Had six players score in double-figures Had two players score 20+ points Had three players score 20+ points Had four players score 20+ points Had two players score 30+ points Had a player score 20+ points and 30+ points Had a player score 30+ points and 40+ points Had two players record a double-double

Had three players record a double-double

Had a reserve score 20+ points

Had a reserve score 30+ points

Had a player foul out Had a player ejected

Golden State, 5/22/16 Houston, 4/21/17 at Dallas, 4/21/16 Memphis, 5/3/14 Houston, 4/19/17 San Antonio, 5/6/16 at Houston, 4/25/17 at Dallas: 4/21/16 at Dallas; 4/21/16 at L.A. Lakers, 5/10/98 Golden State, 5/24/16 Dallas; 4/18/16 at Memphis, 5/9/12 at Dallas, 4/23/16 at Phoenix, 5/1/97 Houston, 4/23/17 Golden State, 5/24/16 Golden State, 5/28/16 Golden State, 5/24/16 Golden State, 5/24/16 Houston, 4/21/17 at Dallas, 4/21/16 at Phoenix, 4/27/76 at Golden State, 5/26/16 Houston, 4/21/17 at Golden State, 5/26/16 Golden State, 5/24/16 Durant (26 pts, 11 reb) Golden State, 5/24/16 at Dallas, 4/23/16 at Memphis, 4/26/14 at Golden State, 5/26/16

at Dallas, 4/23/16

W, 133-105 .554 (46-83); W, 115-113 .577 (45-78); W, 131-102 .609 (42-69); W, 120-109 .857 (24-28); L, 111-115 .900 (18-20): L. 96-100 10 3-PT FG; L, 99-105 15 3-PT FG; W, 131-102 .556 (15-27); W, 131-102 .615 (8-13); L, 100-112 54 rebounds: W. 118-94 56 rebounds; W, 108-70 62 rebounds; W, 133-123 (3OT) 26 assists: W. 119-108 33 assists; W, 122-115 (OT) 13 steals; L, 109-113 16 steals; W, 118-94 10 blocks: L. 101-108 Adams, Durant, Ibaka, Roberson, Westbrook Adams, Durant, Ibaka, Roberson, Waiters, Westbrook Westbrook (32), Gibson (20) Durant (34), Westbrook (26, Kanter (21) Seals (24), Watts (24), Brown (22), Burleson (22) Durant (40), Westbrook (31) Westbrook (32), Gibson (20) Durant (40), Westbrook (31) Westbrook (36 pts/11 ast/11 reb) Roberson (17 pts/12 reb) Westbrook (36 pts/11 ast/11 reb) Durant (26 pts, 11 reb) Roberson (17 pts/12 reb) Kanter (28) Jackson (32) Roberson Durant

IN THE PLAYOFFS, THE LAST TIME THE THUNDER...



IN THE PLAYOFFS, THE LAST TIME A THUNDER PLAYER.


Scored 30+ points	Russell Westbrook, at Houston, 4/25/17	47 points
Scored 40+ points	Russell Westbrook, at Houston, 4/25/17	47 points
Grabbed 15+ rebounds	Steven Adams, at San Antonio, 5/2/16	17 rebounds
Grabbed 20+ rebounds	Shawn Kemp, at Phoenix, 5/1/97	20 rebounds
Handed out 10+ assists	Russell Westbrook, vs. Houston, 4/23/17	14 assists
Handed out 15+ assists	Russell Westbrook, vs. San Antonio, 5/8/16	15 assists
Had a 20/20 game	Shawn Kemp, at Phoenix, 5/1/97	24 pts/20 rebs

IN THE PLAYOFFS, THE LAST TIME A THUNDER OPPONENT PLAYER...

Scored 30+ points Scored 40+ points Scored 50+ points Grabbed 15+ rebounds Grabbed 20+ rebounds Handed out 10+ assists Handed out 15+ assists Had a 20/20 game

James Harden, at Houston, 4/25/17 James Harden, vs. Houston, 4/21/17 Karl Malone, at Utah, 4/22/00 Tim Duncan, vs. San Antonio, 5/31/14 Marc Gasol, at Memphis, 5/9/11 Tony Parker, at San Antonio, 4/30/16 Chris Paul, at LA Clippers, 5/9/14 Marc Gasol, at Memphis, 5/9/11

34 points 44 points 50 points 16 rebounds 21 rebounds 12 assists 16 assists 26 pts/21 rebs



THUNDER OPPONENTS



ATLANTA HAWKS

CENTENNIAL TOWER 101 Marietta Street, Suite 1900 Atlanta, GA 30303 · 404-878-3800

12/22/17

2015-16 VS. HAWKS

Site

OKC

Atlanta

TOTAL

0-8

2-4

2-5

2-3

4-1

1-3

0-4

1-3

3-1

1-1

1-1

1-1

1-1

1-1

2016-17 Overall 1-1 Home 0-1 Road 1-0

3/3/18

Date

12/5/16

YEAR

1967-68

1968-69

1969-70

1970-71

1971-72

1972-73

1973-74

1974-75

1975-76

1988-89

1989-90

1990-91

1991-92

1992-93

12/19/16

2017-18 VS. HAWKS (All TIMES CENTRAL)

W/L

W

L

at OKC

Score

102-99

108-110

YEAR

1993-94

1994-95

1995-96

1996-97

1997-98

1998-99

1999-00

2000-01

2001-02

2014-15

2015-16

Totals

2016-2017

vs. St. Louis

vs. Atlanta

at Atlanta

Friday

Tuesday

THUNDER VS. HAWKS ALL-TIME



7:00 p.m.

6:30 p.m.

TOTAL

1-1

2-0

2-0

1-1

1-1

Did Not Play

1-1

1-1

2-0

1-1

1-1

2-0

2-0

2-0

1-1

1-1

2-0

2-0

0-1

1-1

2-0

1-1

1-1

1-1

65-65

0-8

64-56

DIRECTORY

Principal Owner & Chair of Board of Directors/NBA
Governor: Tony Ressler
Vice Chair of Board of Directors: Grant Hill
Alternate NBA Governor: Steven Price
General Manager/Head of Basketball Operations: Travis
Schlenk
Head Coach: Mike Budenholzer
Assistant Coaches: Darvin Ham, Taylor Jenkins,
Charles Lee, Patrick St. Andrews, Ben Sullivan
Head Athletic Trainer: Scottie Parker
Senior Vice President of Public Relations: Garin Narain
Senior Director of Media Relations: Jon Steinberg
Senior Manager of Media Relations: Jason Roose

GENERAL INFORMATION

1976-77	2-1	2002-03
1977-78	1-2	2003-04
1978-79	3-1	2004-05
1979-80	2-0	2005-06
1980-81	1-1	2006-07
1981-82	1-1	2007-08
1982-83	1-1	2008-09
1983-84	1-1	2009-10
1984-85	1-1	2010-11
1985-86	1-1	2011-12
1986-87	0-2	2012-13
1987-88	0-2	2013-14
	1977-78 1978-79 1979-80 1980-81 1981-82 1982-83 1983-84 1984-85 1985-86 1985-86	1977-78 1-2 1978-79 3-1 1979-80 2-0 1980-81 1-1 1981-82 1-1 1982-83 1-1 1983-84 1-1 1984-85 1-1 1985-86 1-1 1985-86 1-1 1986-87 0-2

LARGEST WINNING MARGIN

OKC:	24	4/3/93	at Seattle	129-105
Atlanta:	38	3/15/72	at Atlanta	96-134

CURRENT STREAKS VS. HAWKS

SITE	LAST WIN	SCORE	LAST LOSS	SCORE	STREAK	
At Home	12/10/15	107-94	12/19/16	108-110	Lost 1	
At Atlanta	12/5/16	102-99	11/30/15	100-106	Won 1	
Overall	12/5/16	102-99	12/19/16	108-110	Lost 1	

ALL-TIME OKLAHOMA CITY VS. ATLANTA

11/9/08 VS 12/23/08 @ 2008-09 Overall 0-2 Home 0-1	ATL ATL Road 0-1	L 85-89 L 88-99	11/4/12 12/19/12 2012-13	VS @ Overall 1-1	ATL ATL Home 1-0 Road 0-1	L 95-104 W 100-92
1/18/10 @ 2/2/10 VS 2009-10 Overall 2-0 Home 1-0	ATL ATL Road 1-0	W 94-91 W 106-99	12/10/13 1/27/14 2013-14	@ VS Overall 2-0	ATL ATL Home 1-0 Road 1-0	W 101-92 W 111-109
12/31/10 vs 3/4/11 @ 2010-11 Overall 2-0 Home 1-0	ATL ATL Road 1-0	W 103-94 W 111-104	1/23/15 3/20/15 2014-15	@ VS Overall 1-1	ATL ATL Home 1-0 Road 0-1	L 93-103 W 123-115
3/3/12 @ 2011-12 Overall 0-1 Home 0-0	ATL Road 0-1	L 90-97	11/30/15 12/10/15	@ vs	ATL ATL	L 100-106 W 107-94
			2015-16	Overall 1-1	Home 1-0 Road 0-1	
		X X.	12/5/16 12/19/16	@ vs	ATL ATL	W 102-99 L 108-110



BOSTON CELTICS

226 Causeway Street, 4th Floor Boston, MA 02114 • 617-854-8000



8:30 p.m.

7:00 p.m.

TOTAL

1-1

1-1

2-0

1-1

2-0

2-0

1-1

2-0

62-69

DIRECTORY

		IKELI	UKT					MES CENTR	AL)
Managing P	artner, C	Governor & Cl	hief Executive	Officer:	11/3/17	Friday		OKC	
Wyc Grousb	eck				3/20/18	Tuesda	y at	Boston	
		ball Operation	ns: Danny Aind	e	2016-17 V	S. CELTICS			
Head Coach					Date	Site	W/L	Score	
			Jay Larranaga		12/11/16	OKC	W	99-96	
			y, Jerome Allen		12/23/16	Boston	W	117-112	
Athletic Tra			y, scronic Alich		12.20.10	Dooton	<u> </u>		
			Alumni Relat	lana	1.000	0.000			
Jeff Twiss	ent or w	eula Services	Alumni Kelat	ions.	THUNDE	R VS. CE	LTICS	ALL-TIME	
	Desertete				YEAR	TOTA	L	YEAR	
	Preside	nt of Commu	nications: Chr	istian	1967-68	1-6	120	1992-93	
Megliola					1968-69	3-3		1993-94	
					1969-70	1-5		1994-95	
					1970-71	2-3		1995-96	
					1971-72	3-2		1996-97	
					1972-73	0-4		1997-98	
100				1.1	1973-74	2-2		1998-99	Di
GE	NER/	AL INFO	DRMATI	ON	1974-75	2-2		1999-00	
		rden (18,624)			1975-76	2-2		2000-01	
Radio: CBS					1976-77	2-2		2001-02	
Sean Grand					1977-78	4-0		2002-03	
Television:					1978-79	2-2	- 260	2003-04	
			Chin, Brian So	alahrina	1979-80	2-0		2004-05	
					1980-81	1-1		2005-06	
leam Color	s: Green	i, Gold, Black,	Brown, Beige a	and white	1981-82	2-0		2006-07	
					1982-83	1-1		2007-08	
					1983-84	0-2		2008-09	
					1984-85	1-1		2009-10	
	1		1.10		1985-86	0-2		2010-11	
		NG MARGI		100	1986-87	0-2		2011-12	
OKC:	39	12/29/95	at Seattle	124-85	1987-88	1-1		2012-13	
Boston:	47	11/20/68	at Seattle	92-139	1988-89	2-0		2013-14	
					1989-90	0-2		2014-15	
					1990-91	0-2		2015-16	
					1991-92	0-2		2016-2017	
								Totals	
CURRENT	STRE	AKS VS. CE	LTICS						
SITE	L	AST WIN	SCORE	LAST LOSS	SCOP	RE	STREAK		
At Home	12	2/11/16	99-96	11/15/15	85-10	0	Won 1		
At Boston	12	2/23/16	117-112	11/23/12	100-1	08	Won 3		
Overall	12	2/23/16	117-112	11/15/15	85-10	0	Won 3		

ALL-TIME OKLAHOMA CITY VS. BOSTON

11/5/08	OKC	VS	BOS	L 83-96	11/23/12	OKC	@	BOS	L 100-108
3/29/09	OKC	@	BOS	L 84-103	3/10/13	OKC	VS	BOS	W 91-79
2008-09				2 04 100		Overall 1-1			
2000-03	Overall 0-2	nome o-i	Road 0-1		2012 10	overall i i		• 110000 • 1	
12/4/09	OKC	VS	BOS	L 87-105	1/5/14	OKC	VS	BOS	W 119-96
3/31/10	OKC	@	BOS	W 109-104	1/24/14	OKC	@	BOS	W 101-83
	Overall 1-1			103-104					11 101 00
2009-10	Overall 1-1	Home 0-1	Road 1-0		2013-14	Overall 2-0	Home 1-	o Roau I-o	
11/7/10	OKC	VS	BOS	L 83-92	11/12/14	OKC	@	BOS	W 109-94
11/19/10	OKC	@	BOS	W 89-84	3/18/15	OKC	VS	BOS	W 122-118
2010-11				W 03-04		Overall 2-0			W ILL IIO
2010-11	Overall 1-1	Home 0-1	Road 1-0		2014-15	Overall 2-0	Home 1-	o Roau 1-0	
1/16/12	OKC	@	BOS	W 97-88	11/15/15	OKC	VS	BOS	L 85-100
2/22/12	OKC	VS	BOS	W 119-104	3/16/16	OKC	@	BOS	W 130-109
				VV 115-104		Overall 1-1			100 100
2011-12	Overall 2-0	Home 1-0	Road 1-0		2015-16	Overall 1-1	Home u-	A Road 1-0	
					12/11/16	OKC	vs	BOS	W 99-96
					3/16/16	OKC	@	BOS	W 117-112
					5/10/10	ONC	<i>w</i>	003	vv 11/-11Z

3/16/16 OKC @ BOS 2015-16 Overall 1-1 Home 0-1 Road 1-0

2-0 2-0 1-1 2-0 2-0 1-1 Did Not Play 1-1 0-2 1-1 0-2 1-1 0-2 2-0 1-1 0-2 0-2

2017-18 VS. CELTICS (ALL TIMES CENTRAL)



Bret Brielmaier

BROOKLYN NETS

390 Murray Hill Parkway East Rutherford, NJ 07073 • 201-935-8888

12/7/17

1/23/18

Date

11/18/16

3/14/17

YEAR

1976-77

1977-78

1978-79

1979-80

1980-81

1981-82

1982-83

1983-84

1984-85

1985-86

1986-87

1987-88

1988-89

1989-90

1990-91

2016-17 VS. NETS

Site

OKC

Brooklyn

THUNDER VS. NETS ALL-TIME

TOTAL

3-1

2-2

4-0

1-1

1-1

2-0

0-2

1-1

0-2

2-0

2-0

2-0

0-2

2-0

1-1

2017-18 VS. NETS (ALL TIMES CENTRAL)

W/L

W

W

at Brooklyn

at Oklahoma City

Score

124-105

122-104

YEAR

1997-98

1998-99

1999-00

2000-01

2001-02

2002-03

2003-04

2004-05

2005-06

2006-07

2007-08

2008-09

2009-10

2010-11

2011-12

2012-13

2013-14

2014-15

2015-16

2016-17

Totals

Thursday

Tuesday



9:00 p.m.

7:00 p.m.

TOTAL

2-0

0-1

2-0

1-1

1-1

1-1

0-2

2-0

1-1

2-0

0-2

1-1

2-0

2-0

1-0

1-1

1-1

0-2

1-1

2-0

54-32



CHARLOTTE HORNETS TIME WARNER CABLE ARENA

12/11/17

1/3/18

Date

1/4/17

4/2/17

YEAR

2004-05

2005-06

2015-16

2016-17

Totals

333 East Trade Street Charlotte, NC 28202 • (704) 688-8600

Steve Clifford Head Coach

2017-18 VS. HORNETS (ALL TIMES CENTRAL)

W/I

Έ.

L.

THUNDER VS. HORNETS ALL-TIME

TOTAL

2-0

1-1

2-0

0-2

1-1

1-1

2-0

1-0

2-0

2-0

2-0

2-0

0-2

18-7

2016-17 Overall 0-2 Home 0-1 Road 0-1

at OKC

at Charlotte

Score

112-123

101-113

Monday

2016-17 VS. HORNETS

Site

OKC

Charlotte

Saturday



7:00 p.m.

4:00 p.m.

DIRECTORY

Chairman: Michael Jordan
General Manager: Rich Cho
Head Coach: Steve Clifford
Associate Head Coach: Stephen Silas
Assistant Coaches: Stephen Silas, Pat Delany, Steve
Hetzel, Mike Batiste, Bruce Kruetzer, Eddie Jordan
Head Athletic Trainer: Steve Stricker
Vice President, Communications: Mike Cristaldi
Director, Communications: Josh Rosen
Senior Manager, Communications: Brian Travis

GENERAL INFORMATION

GENERAL INFORMATION	
	2006-07
Home Court: Spectrum Center (19,077)	2007-08
Radio: WFNZ	2008-09
Steve Martin, Matt Carroll	2009-10
Television: FOX Sports Southeast	2010-11
Eric Collins, Dell Curry, Stephanie Ready	2011-12
Team Colors: Purple, Teal, Black, Cool Gray, and Light Blue	2012-13
	2013-14
	2014-15

LARGEST WINNING MARGIN

OKC:	27	3/10/12	at OKC	122-95	
Charlotte:	13	2/6/06	at Charlotte	106-119	

CURRENT STREAKS VS. HORNETS

SITE	LAST WIN	SCORE	LAST LOSS	SCORE	STREAK
At Home	1/20/16	109-95	4/2/17	101-113	Lost 1
At Charlotte	1/2/16	109-90	1/4/17	112-123	Lost 1
Overall	1/20/16	109-95	4/2/17	101-113	Lost 2

ALL-TIME OKLAHOMA CITY VS. CHARLOTTE

12/3/08 4/10/09 2008-09	OKC OKC	@ VS Home 1-0	CHA CHA Road 0-1	L 97-103 W 84-81	2	11/26/12 3/8/13 2012-13	OKC OKC Overall 2-0	VS @ Home 1-	CHA CHA 0 Road 1-0	W 114-69 W 116-94
12/26/09 3/17/10 2009-10	OKC OKC	vs @	CHA CHA	W 98-91 L 92-100	Χ.	12/27/13 3/2/14 2013-14	OKC OKC Overall 2-0	@ VS Home 1-	CHA CHA 0 Road 1-0	W 89-85 W 116-99
12/21/10 3/18/11 2010-11	OKC OKC Overall 2-0	@ VS Home 1-0	CHA CHA Road 1-0	W 99-81 W 99-82	1	12/26/14 2/21/15 2014-15	OKC OKC Overall 2-0	VS @ Home 1-	CHA CHA 0 Road 1-0	W 98-75 W 110-103
3/10/12 2011-12	OKC Overall 1-0	VS Home 1-0	CHA Road 0-0	W 122-95	>	1/2/16 1/20/16 2015-16	OKC OKC Overall 2-0	@ VS Home 1-	CHA CHA 0 Road 1-0	W 109-90 W 109-95
0.0					×	1/4/17 4/2/17	OKC OKC	vs @	CHA CHA	L 112-123 L 101-113

GENERAL INFORMATION

Assistant Coaches: Jacque Vaughn, Chris Fleming,

Senior Director of Public Relations: Aaron Harris

Senior Manager of Public Relations: Eli Pearlstein Senior Manager of Public Relations: Mitch Heckart Public Relations Coordinator: Megan Walsh

Head Athletic Trainer/Physical Therapist: Lloyd Beckett

DIRECTORY

Home Court: Barclays Center (17,732)
Radio: WFAN (660AM/101.9 FM)
Chris Carrino, Tim Capstraw
Television: YES Network: TBD
Team Colors: Black, White

Principal Owner: Mikhail Prokhorov

General Manager: Sean Marks Head Coach: Kenny Atkinson

ARGEST WINNING MARGIN

LARGES		NING MARG	SIN		1991-92	2-0	
OKC:	30	11/21/89	at Seattle	114-84	1992-93	1-1	
Brooklyn:	35	11/11/00	at New Jersey	91-126	1993-94	1-1	
					1994-95	1-1	
					1995-96	2-0	
					1996-97	1-1	

CURRENT STREAKS VS. NETS

SITE	LAST WIN	SCORE	LAST LOSS	SCORE	STREAK
At Home	11/18/16	124-105	11/21/14	92-94	Won 2
At Brooklyn	3/14/17	122-104	1/24/16	106-116	Won 1
Overall	3/14/17	122-104	1/24/16	106-116	Won 2

ALL-TIME OKLAHOMA CITY VS. BROOKLYN

1/12/09	OKC	@	NJN	L 99-103 (OT)	1/2/13	OKC	VS	BRK	L 93-110	
1/26/09	OKC	vs	NJN	W 94-85	2012-13	Overall 0-1	Home 0-1	Road 0-0		
2008-09	Overall 1-1	Home 1-	0 Road 0-1	A						
					1/2/14	OKC	VS	BRK	L 93-95	
12/28/09	OKC	@	NJN	W 105-89	1/31/14	OKC	@	BRK	W 120-95	
3/12/10	OKC	vs	NJN	W 104-102	2013-14	Overall 1-1	Home 0-1	Road 1-0		
2009-10	Overall 2-0	Home 1-	0 Road 1-0		44/0/44	01/0	0	DDI	1 05 440	
					11/3/14	OKC	@	BRK	L 85-116	
12/1/10	OKC	0	NJN	W 123-120 (3OT)	11/21/14	OKC	VS	BRK	L 92-94	
12/29/10	OKC	vs	NJN	W 114-93	2014-15	Overall 0-2	Home 0-1	Road 0-1		
2010-11	Overall 2-0	Home 1-	0 Road 1-0			1.1		1000		
					11/25/15	OKC	VS	BRK	W 110-99	
1/21/12	OKC	0	NJN	W 84-74	1/24/16	OKC	0	BRK	L 106-116	
12/4/12	OKC	00	BRK	W 117-111	2015-16	Overall 1-1	Home 1-0	Road 0-1		
2011-12	Overall 2-0	Home 1-	0 Road 1-0							
					11/18/16	OKC	VS	BRK	W 124-105	
					3/14/17	OKC	a,	BRK	W 122-104	
					2016-17	Overall 2-0	Home 1-0	Road 1-0		



CHICAGO BULLS

UNITED CENTER 1901 West Madison Street Chicago, IL 60612 • 312-455-4000



DIRECTORY	2017-18 V	S. BULLS (ALI	L TIMES CENTRAL	
	10/28/17	Saturday	at Chicago	7:00 p.m.
Chairman: Jerry Reinsdorf	11/15/17	Wednesday	/ at OKC	7:00 p.m.
Executive Vice President-Basketball Operations: John Paxson				
General Manager: Gar Forman	2016-17 V	S. BULLS		
Head Coach: Fred Hoiberg	Date		V/L Score	
Associate Head Coach: Jim Boylen	1/9/17	Chicago V	V 109-94	
Assistant Coaches: Pete Myers, Randy Brown,	2/1/17	OKC L	100-128	
Mike Wilhelm, Charlie Henry				
Head Athletic Trainer: Jeff Tanaka	THUNDE	R VS. BULL	SALL TIME	
Senior Director of Public and Media Relations: Tim Hallam	YEAR	TOTAL	YEAR	TOTAL
Senior Manager of Public and Media Relations: Matt Yob	1967-68	5-3		
Manager of Public and Media Relations: Beth Esler	1967-66	5-3 3-4	1994-95 1995-96	2-0 1-1
	1968-69	3-4	1995-96	0-2
Manager of Public and Media Relations: Kristen Deahl	1969-70	3-4 2-4	1996-97	0-2 1-1
	1970-71	0-4	1997-98	1-1
	1974-75	0-4 3-2	1998-99	1-1
GENERAL INFORMATION	1975-76	2-2	2000-01	2-0
Home Court: United Center (20,917)	1970-77	2-2	2000-01	2-0
Radio: WLS (AM 890)	1977-78	4-0	2001-02	2-0
Chuck Swirsky, Bill Wennington	1978-79	4-0	2002-03	2-0
Spanish Radio: WRTO (1200 AM)	1979-80	4-2	2003-04 2004-05	2-0
Omar Ramos, Matt Moreno	1980-81	1-1	2004-05	2-0
Television: WGN (Ch. 9), NBC Sports Chicago	1982-83	2-0	2005-00	0-2
	1983-84	2-0	2000-07	0-2
Neil Funk, Stacey King	1984-85	0-2	2008-09	1-1
Team Colors: Red, Black, White	1985-86	1-1	2009-10	1-1
	1986-87	0-2	2010-11	1-1
	1987-88	1-1	2010-11	1-0
	1988-89	0-2	2012-13	2-0
LARGEST WINNING MARGIN	1989-90	1-1	2012-13	2-0
OKC: 36 2/28/70 at Seattle 140-104	1990-91	0-2	2014-15	1-1
Chicago: 33 1/11/69 at Chicago 86-119	1991-92	0-2	2014-15	0-2
	1992-93	0-2	2015-10	1-1
	1993-94	1-1	Totals	70-73

CURRENT	STREAKS	S. BULLS			
SITE	LAST WIN	SCORE	LAST LOSS	SCORE	STREAK
At Home	3/15/15	109-100	2/1/17	100-128	Lost 1
At Chicago	1/9/17	109-94	11/5/15	98-104	Won 1
Overall	1/9/17	109-94	2/1/17	100-128	Lost 1

ALL-TIME OKLAHOMA CITY VS. CHICAGO

1/10/09 3/18/09 2008-09	OKC OKC Overall 1-1	@ VS Home 0-1	CHI CHI Road 1-0	W 109-98 (OT) L 96-103	11/8/12 2/24/13 2012-13	OKC OKC Overall 2-0	@ VS Home 1-	CHI CHI 0 Road 1-0	W 97-91 W 102-72
1/4/10 1/27/10 2009-10	OKC OKC Overall 1-1	@ VS Home 0-1	CHI CHI Road 1-0	W 98-85 L 86-96	12/19/13 3/17/14 2013-14	OKC OKC Overall 2-0	VS @ Home 1-	CHI CHI 0 Road 1-0	W 107-95 W 97-85
10/27/10 12/6/10 2010-11	OKC OKC Overall 1-1	VS @ Home 1-0	CHI CHI Road 0-1	W 106-95 L 90-99	3/5/15 3/15/15 2014-15	OKC OKC Overall 1-1	@ VS Home 1-	CHI CHI 0 Road 0-1	L 105-108 W 109-100
4/1/12 2011-12	OKC Overall 1-0	VS Home 1-0	CHI Road 0-0	W 92-78	11/5/15 12/25/15 2015-16	OKC OKC Overall 0-2	@ VS Home 0-	CHI CHI 1 Road 0-1	L 98-104 L 96-105
	2		2		1/9/17 2/1/17 2016-17	OKC OKC Overall 1-1	@ VS Home 0-	CHI CHI 1 Road 1-0	W 109-94 L 100-128



CLEVELAND CAVALIERS QUICKEN LOANS ARENA

2017-18 VS. CAVALIERS (ALL TIMES CENTRAL)

One Center Court Cleveland, OH 44115 • 216-420-2000 216-420-2000



DIRECTORY

				1/20/18	Saturday	/ at	Cleveland	2:30 p.m
	ner/Chairman:			2/13/18	Tuesday		OKC	7:00 p.m
	ager: Kobe Altr	man			· accoury	u		
Head Coach				2016-17 V	S. CAVALIE	RS		
	ead Coach: Lar			Date	Site	W/L	Score	
Assistant Co	oaches: Jim Boy	ylan, Mike Longabard	i,	1/19/17	Cleveland	L	91-107	
James Posey	, Damon Jones			2/9/17	OKC	W	118-109	
Head Athleti	c Trainer: Stepl	hen Spiro						
Senior Vice	President, Com	munications: Tad C	arper	THUNDE	R VS. CA		RS ALL-TIN	IE .
Director of B	asketball Com	munications: B.J. Ev	vans	YEAR	TOTAL		YEAR	TOTAL
Basketball C	ommunication	s Senior Manager:		1970-71	4-0	1.0	1994-95	2-0
Jeff Schaefer				1970-71	4-0		1994-95	2-0
Basketball C	ommunication	s Coordinator: Cher	ome Owens	1972-73	1-3		1996-97	2-0
Basketball C	ommunication	s Assistant: Alyssa I	Dombrowski	1973-74	2-2		1997-98	2-0
C				1974-75	2-2		1998-99	Did Not Play
				1975-76	1-3		1999-00	2-0
OF				1976-77	1-3		2000-01	2-0
		NFORMATI	UN	1977-78	1-3		2001-02	2-0
		s Arena (20,562)		1978-79	2-2		2002-03	1-1
Radio: WTAN	M (1100 AM)			1979-80	2-0		2003-04	0-2
John Michael	, Jim Chones, N	/like Snyder		1980-81	2-0		2004-05	2-0
Spanish Rad	lio: LA MEGA (8	37.7 FM)		1981-82	2-0	- 24	2005-06	1-1
Rafael Herná	ndez Brito			1982-83	1-1		2006-07	1-1
Television: F	OX Sports Ohio	0		1983-84	1-1		2007-08	1-1
Fred McLeod	, Austin Carr, Al	lie Clifton	100	1984-85	1-1		2008-09	0-2
Team Colors	Wine, Gold			1985-86	1-1		2009-10	0-2
				1986-87	1-1		2010-11	2-0
				1988-89	1-1		2011-12	0-1
LADOLOT				1989-90	1-1		2012-13	1-1
			110.00	1990-91	1-1		2013-14	1-1
OKC:	35 11/3/		118-83	1991-92	1-1		2014-15	1-1
Cleveland:	35 11/26	5/08 at Cleveland	82-117	1992-93	1-1		2015-16	0-2
				1993-94	1-1		2016-17	1-1
							Totals	62-47
		S. CAVALIERS						
SITE	LAST WIN	SCORE	LAST LOSS	SCOP		STRE		
At Home	2/9/17	118-109	12/17/15	100-1		Won 1		
At Cleveland	3/20/14	102-95	1/19/17	91-10		Lost 3		
Overall	2/9/17	118-109	1/19/17	91-10	7	Won 1		

ALL-TIME OKLAHOMA CITY VS. CLEVELAND

11/26/08	окс	@	CLE	L 82-117	11/11/12	OKC	vs	CLE	W 106-91	
12/21/08	OKC	VS	CLE	L 91-102	2/2/13	OKC	@	CLE	L 110-115	
2008-09	Overall 0-2	Home 0-	1 Road 0-1	March M	2012-13	Overall 1-1	Home 1-	0 Road 0-1		
12/13/09	OKC	VS	CLE	L 89-102	2/26/14	OKC	VS	CLE	L 104-114	
1/23/10	OKC	@	CLE	L 99-100	3/20/14	OKC	0	CLE	W 102-95	
2009-10	Overall 0-2		1 Road 0-1		2013-14	Overall 1-1		0 Road 0-1		
12/12/10	OKC	VS	CLE	W 106-77	12/11/14	окс	vs	CLE	W 103-94	
3/13/11	OKC	0	CLE	W 95-75	1/25/15	OKC	@	CLE	L 98-108	
2010-11	Overall 2-0	Home 1-	0 Road 1-0		2014-15	Overall 1-1	Home 1-	0 Road 0-1		
3/9/12	OKC	VS	CLE	L 90-96	12/17/15	окс	@	CLE	L 100-104	
2011-12	Overall 0-1	Home 0-	1 Road 0-0		2/21/16	OKC	VS	CLE	L 92-115	
					2015-16	Overall 0-2	Home 0-	1 Road 0-1		
					1/29/17	окс	@	CLE	L 91-107	
					2/9/17	OKC	vs	CLE	W 118-109	

okcthunder.com 169



DALLAS MAVERICKS

2500 Victory Avenue Dallas, TX 75219 • 214-665-4660

3/5/17

3/27/17

DIRECTORY

Owner: Mark Cuban President of Basketball Operations/GM: Donn Nelson Head Coach: Rick Carlisle Assistant Coaches: Kaleb Canales, Melvin Hunt, Jamahl Mosley, Darrell Armstrong, Larry Shyatt Head Athletic Trainer: Casey Smith Vice President of Basketball Communications: Sarah Melton

			nead obac	
2017-18 V	S. MAVERIO	KS (AL	L TIMES CE	NTRAL)
11/12/17	Sunday	at	OKC	
11/25/17	Saturday	/ at	Dallas	
12/31/17	Sunday	at	OKC	
2/28/18	Wednes	day at	Dallas	
2016-17 V	S. MAVERIO	ĸs		
Date	Site	W/L	Score	
1/26/17	OKC	W	109-98	

Rick Carlisle

Head Coach

89-104

92-91

6:00 p.m.

7:30 p.m.

6:00 p.m.

7:30 p.m.

THUNDER VS. MAVERICKS ALL-TIME

L

W

Dallas

Dallas

					100 March 100 Ma	THUNDE	:R V5. IV	AVE	KICKS AL		
						YEAR	тот	AL	YEA	R	TOTAL
1.1.1		100		(S	1980-81	4-	1	1999	-00	3-1
GE	NER	AL	INFO	RMATI	DN	1981-82	4-	1	2000	-01	1-3
Home Cou	urt: Amori	can Air	lines Cente	r (10 200)		1982-83	3-	2	2001		1-3
				(19,200)		1983-84	4-		2002		2-2
Radio: ES						1984-85	4- 0-		2002		1-3
Chuck Coo	operstein,	Brad D	Davis								
Spanish R	adio: ES	PN De	portes (154	0 AM)		1985-86	2-		2004		1-3
Victor Villa	lba		C.S.			1986-87	0-		2005		0-3
Television		orte Sc	uthwest	- A	<i> </i>	1987-88	2-	3	2006	-07	0-4
			er, Jeff Wad	de la		1988-89	2-	2	2007	-08	1-3
				ie .	1.00	1989-90	2-	2	2008	-09	1-2
Team Colo	ors: Blue,	васк,	Silver			1990-91	2-	2	2009	-10	2-2
						1991-92	4-	0	2010	-11	1-2
						1992-93	3-		2011		3-1
						1993-94	4-		2012		4-0
LARGES	T WINN								2012		
OKC:	47		1/25/89	at Dallas	117-70	1994-95	4-				1-2
						1995-96	2-		2014		1-3
Dallas:	44	4/	/11/85	at Seattle	80-124	1996-97	3-		2015		4-0
						1997-98	2-		2016		2-1
						1998-99	3-	0	Tota	ls	79-71
CURRENT	STREAM	SVS.	MAVERIC	KS							
SITE	LAST	WIN	SCOR	E	LAST LOSS	SCOF	RE	S	REAK		
At Home	1/26/1	7	109-98		4/1/15	131-1	35	W	on 3		
At Dallas	3/27/1		92-91		3/5/17	89-10			on 1		
Overall	3/27/1		92-91		3/5/17	89-10			on 1		
ALL-TIM		ном		S. DALLAS	1						
						11/6/13	OKC	VS	DAL	W 10	
12/13/08	OKC	00	DAL	L 99-103		3/16/14	OKC	VS	DAL	L 86-	
2/27/09	OKC		DAL	L 108-110	(OT)	3/25/14	OKC	@	DAL	L 119	-128 (OT)
3/2/09	OKC	VS	DAL	W 96-87	100	2013-14	Overall 1-2	Home 1-	1 Road 0-1		
2008-09	Overall 1-2	Home 1-	0 Road 0-2			10/00/11	OKC		DAL	1 107	110
10/10/00	OVC		DAL	1 00 100		12/28/14 2/19/15	OKC OKC	@ vs	DAL DAL	L 107 W 10	
12/16/09 1/15/10	OKC	VS	DAL DAL	L 86-100 L 98-99		3/16/15	OKC	@	DAL	L 115	
2/16/10	OKC OKC	@ vs	DAL	W 99-86		4/1/15	OKC	vs	DAL	L 131	
4/3/10	OKC	@	DAL	W 121-116			Overall 1-3			LIU	1-100
	Overall 2-2			VV 121-110	,	2014-13	Overall 1-5	nome r-	r Road 0-2		- V.C.
2009-10	Overall 2-2	Home I-	Noau I-I			11/22/15	OKC	VS	DAL	W 11	7-114
11/24/10	OKC	VS	DAL	L 103-111		1/13/16	OKC	VS	DAL	W 10	8-89
12/27/10	OKC	VS	DAL	L 93-103	1 No.	1/22/16	OKC	@	DAL	W 10	9-106
1/6/11	OKC	@	DAL	W 99-95		2/24/16	OKC	ă	DAL		6-103
2010-11	Overall 1-2		2 Road 1-0			2015-16	Overall 4-0	Home 2-	0 Road 2-0		
12/29/11	OKC	VS	DAL	W 104-102	2	11/22/15	OKC	VS	DAL		7-114
1/2/12	OKC	00	DAL	L 87-100		1/13/16	OKC	VS	DAL	W 10	
2/1/12	OKC		DAL	W 95-86		1/22/16	OKC	00	DAL		9-106
3/5/12	OKC	VS	DAL	W 95-91	1 . A	2/24/16	OKC		DAL	VV 11	6-103
2011-12	Overall 3-1	Home 2-	0 Road 1-1			2015-16	Overall 4-0	Home 2-	0 Road 2-0		
12/27/12	окс	VC	DAL	W 111-105		1/26/17	ОКС	vs	DAL	W 10	9-98
1/18/13	OKC	VS	DAL	W 117-114		3/5/17	OKC		DAL	L 89	
2/4/13	OKC	@ vs	DAL	W 112-91	(01)	3/27/17	OKC	00	DAL	W 92	
2/4/13	OKC	Ø	DAL	W 107-10	1		Overall 2-1				



DENVER NUGGETS

1000 Chopper Circle Denver, CO 80204 • 303-405-1100



DIRECTORY Owner: E. Stanley Kroenke

President of Basketball Operations: Tim Connelly

Assistant Coaches: Wes Unseld Jr., Micah Nori,

Assistant Director of Media Relations: Nick O'Hayre

General Manager: Arturas Karnisovas

Jordi Fernandez, Ryan Bowen, Bob Weiss

Head Athletic Trainer: Dan Shimensky

Director of Media Relations: Tim Gelt

Head Coach: Michael Malone

2012-13 Overall 1-3 Home 1-1 Road 0-2

11/9/17	Thursday	ALL TIMES CENTF at Denver	9:30 p.m.
12/18/17	Monday	at OKC	7:00 p.m.
2/1/18	Thursday	at Denver	9:30 p.m.
3/30/18	Friday	at OKC	7:00 p.m.

.....

2016-17 VS. NUGGETS

Date	Site	W/L	Score	
11/25/15	Denver	W	132-129	
1/7/17	OKC	W	121-106	
4/9/17	Denver	W	106-105	
4/12/17	OKC	L	105-111	

THUNDER VS. NUGGETS ALL-TIME

					A.	YEAR 1976-77	TOTA 0-4	L	YEA 1998		TOTAL 2-2
						1977-78	3-1		1999		3-1
GE	NER/		NFO	RMATI	ON	1978-79	1-3		2000		2-2
Home Cou						1979-80	5-1		2000		1-3
				and the second s		1980-81	2-3		2001		3-1
Radio: Altit		Netwo	огк				2-3				2-2
Jason Kosr						1981-82			2003		
Television:	Altitude S	Sports &	& Enterta	ainment		1985-86	3-2		2004		2-2
Chris Marlo	we, Scott	Hasting	gs, Ally S	Sturm		1986-87	3-2	- 58	2005		2-2
Team Colo	rs: Blue. (Gold	1			1987-88	1-4		2006		1-3
						1988-89	2-2		2007		1-3
		- 7		1000	100	1989-90	2-2		2008		0-4
						1990-91	4-0		2009		1-3
						1991-92	3-1		2010	-11	3-1
LARGES						1992-93	3-1		2011	-12	2-1
OKC:	47	1/15/		at Seattle	146-99	1993-94	2-2		2012	-13	1-3
Denver:	54	3/16/		at Denver	116-168	1994-95	3-1		2013	-14	3-1
Deriver.	54	3/10/	00	at Deriver	110-100	1995-96	3-1		2014	-15	3-1
						1996-97	4-0		2015		4-0
						1997-98	4-0		2016		3-1
						1001 00	40		Tota		95 - 76
CURRENT	STREAK	eve N	ULCOFT	re					Tota	13	55 - 70
SITE	LAST		SCO		LAST LOSS	SCOR	-	OT	REAK		
At Home	1/7/17		121-1		4/12/17	105-11			st 1		
At Denver	4/9/17		106-1		11/19/14	100-10			on 3		
Overall	4/9/17		106-1	105	4/12/17	105-11	1	Los	st 1		
1/2/09 2/4/09 3/11/09 4/8/09	OKC OKC OKC OKC OKC OVerall 0-4	vs vs @@	DEN DEN DEN DEN	VS. DENVE L 120 122 L 113-114 L 99-112 L 112-122	2	11/18/13 12/17/13 1/9/14 3/24/14 2013-14	OKC OKC OKC OKC OVerall 3-1	VS @ VS ome 2-0	DEN DEN DEN DEN DEN D Road 1-1	W 115 W 109 L 88-7 W 117	5-93 101
12/14/09	окс	@	DEN	L 93-102		11/1/14	OKC	VS	DEN	W 10	2-91
1/29/10	OKC	VS	DEN	W 101-84		11/19/14	OKC	@	DEN	L 100	
3/3/10	OKC	@	DEN	L 90-119		2/9/15	OKC	õ.	DEN	W 124	4-114
4/7/10	OKC	VS	DEN	L 94-98		2/22/15	OKC	VS	DEN	W 119	9-94
2009-10	Overall 1-3 H	lome 1-1	Road 0-2		- Colores - Colo	2014-15	Overall 3-1 H	ome 2-0	Road 1-1		
					- CO.		01/0	1	DEN		
12/25/10 1/19/11	OKC	VS	DEN	W 114-10 L 107-112		11/1/15 12/27/2015	OKC OKC	VS VS	DEN DEN	W 117 W 12	
4/5/11	OKC OKC	00	DEN DEN	W 101-94		1/19/2016	OKC	@	DEN	W 110	
4/8/11	OKC	vs	DEN	W 101-94		4/5/2016	OKC	a Ø	DEN	W 124	
	Overall 3-1 H			VV 104-03			Overall 4-0 H			VV 12-	4-102
2010-11	Overall 3-1 H	101110 2-0	Roau 1-1			2013-10	overall 4-0 II	01110 2-0	rtoau 2-0		
2/19/12	OKC	VS	DEN	W 124-11	8 (OT)	11/25/16	OKC	@	DEN	W 13	2-129
3/15/12	OKC	@	DEN	W 103-90		1/7/17	OKC	vs	DEN	W 12	
4/25/12	OKC	vs	DEN	L 101-106	3	4/9/17	OKC	@	DEN	W 10	
2011-12	Overall 2-1 H	lome 1-1	Road 1-0			4/12/17	OKC	VS	DEN	L 10	5-111
1110110	01/0		-		100	2016-17	Overall 4-0 H	ome 2-0	Road 2-0		
1/16/13	OKC	VS	DEN	W 117-97			1.1				X
1/20/13	OKC	00	DEN	L 118-121							
3/1/13 3/19/13	OKC OKC		DEN DEN	L 103-105 L 104-114							
5/19/15	UNU	VS	DEN	L 104-114							

3/17/13

@

DAL

W 107-101

OKC

2012-13 Overall 4-0 Home 2-0 Road 2-0



2010-11 Overall 2-0 Home 1-0 Road 1-0

2011-12 Overall 1-0 Home 1-0 Road 0-0

W 99-79

1/23/12 OKC vs DET

DETROIT PISTONS THE PALACE OF AUBURN HILLS

6 Championship Dr. Auburn Hills, MI 48326 • 248-377-0100

NS	0
	25
Stan Van Gundy Head Coach	- Yes

	DID	ECTO			2017 18 1		(ALL T	IMES CENTRAL)	
		ECTO	KT		11/24/17	Friday		OKC	7:00 p.m.
Owner: To	m Gores				1/28/18	Saturday		Detroit	6:00 p.m.
President	of Basketball	Operations/	lead Coach		1/20/10	Saturday	al	Detroit	6.00 p.m.
Stan Van G			1 A A A A A A A A A A A A A A A A A A A	- X-					
	Head Coach:	Roh Bever			2015-16 V	S. PISTONS			
	Coaches: Mal		Jardaway		Date	Site	W/L	Score	
					11/14/16	Detroit	L	88-104	
	ask, Aaron Gra				11/26/16	OKC	W	106-88	
	f Sports Medie	cine/Head At	nietic Traine	er:					
Jon Ishop					THUNDE	DVC DIC	TONE		
Vice Presi	dent, Public R	elations: Ke	vin Grigg		HUNDE	ER VS. PIS	IONS	ALL-TINE	
Senior Dir	ector, Public I	Relations: Cl	etus Lewis		YEAR	TOTAL		YEAR	TOTAL
Manager,	Public Relatio	ns: Michelle	Fikany		1967-68	1-6		1992-93	2-0
	Public Relatio				1968-69	2-4		1993-94	1-1
			loran	100	1969-70	3-3		1994-95	2-0
					1970-71	1-3		1995-96	1-1
					1971-72	4-0		1996-97	1-1
			. N		1972-73	4-2		1997-98	2-0
-	NEDAL	INFO	DAAT!	ON	1973-74	1-5		1998-99	0-1
	NERAL				1974-75	2-2		1999-00	0-2
Home Cou	urt: Little Caesa	ars Arena (20	,491)		1975-76	2-2		2000-01	0-2
Radio: WX	(YT 97.1 FM				1976-77	3-1		2000-01	1-1
George Bla	aha, Mark Char	npion, Rick N	lahorn			3-1			1-1
	: FS Detroit				1977-78		100	2002-03	
	aha, Greg Kels	ar			1978-79	3-0		2003-04	1-1
					1979-80	2-0		2004-05	1-1
Team Cold	ors: Red, White	, Blue	×	1000	1980-81	2-0		2005-06	0-2
					1981-82	1-1		2006-07	0-2
					1982-83	2-0		2007-08	0-2
					1983-84	1-1		2008-09	1-1
					1984-85	1-1		2009-10	2-0
				100 C	1985-86	0-2		2010-11	2-0
LARGES	T WINNING	MARGIN			1986-87	0-2		2011-12	1-0
OKC:	40 3/	12/95 at	Detroit	134-94	1987-88	1-1		2012-13	2-0
Detroit:	31 10	/26/70 at	Detroit	111-142	1988-89	0-2		2013-14	2-0
					1989-90	1-1		2014-15	1-1
					1990-91	1-1		2015-16	1-1
		1000		1.00	1990-91	1-1		2016-17	1-1
					1991-92	1-1		Totals	68-65
CURRENT	STREAKS VS	PISTONS		10 Y 10		2010	- 201		
SITE	LAST WIN	SCORE		LAST LOSS	SCO	RE	STRE	AK	
At Home	11/26/16	106-88		11/14/14		6 (OT)	Won 2		
At Detroit	12/7/14	96-94	1 M 1	11/14/16	88-10		Lost 3		
Overall	11/26/16	106-88		11/14/16	88-10		Won 1		
Overall	11/20/10	100-00		11/14/10	00-10	4	WUTT		
ALL-TIM	E OKLAHOM	IA CITY VS	. DETROI	Т					
100 C		A	1000	100	11/0/10	01/0			
12/26/08	OKC @	DET	L 88-90		11/9/12	OKC	VS	DETW 105-94	
1/16/09	OKC vs	DET	W 89-79		11/12/12	OKC	@	DETW 92-90	
2008-09	Overall 1-1 Home	1-0 Road 0-1		100	2012-13	Overall 2-0 Ho	me 1-0 R	bad 1-0	
10/30/09	OKC @	DET	W 91-83		11/8/13	OKC	@	DETW 119-110	
12/18/09	OKC vs	DET	W 109-98	1.000	4/16/14	OKC	vs	DETW 112-111	
	Overall 2-0 Home				2013-14	Overall 2-0 Ho	me 1-0 R		
					10 N				
10/29/10	OKC @	DET	W 105-104	4	11/14/14	OKC	VS	DETL 89-96 (OT)	
3/11/11	OKC vs	DET	W 104-94		12/7/14	OKC	@	DETW 96-94	
	0	A Deed A A				Overall 1-1 Ho	me 0.1 R	0.1 0.60	

12/7/14 OKC @ DETW 96-94 2014-15 Overall 1-1 Home 0-1 Road 1-0 11/27/15 OKC DETW 103-87 VS @ DETL 82-88 3/29/16 OKC 2015-16 Overall 1-1 Home 1-0 Road 0-1

OKC @ DETL 88-104 OKC vs DETW 106-88 11/14/16 3/29/16 2016-17 Overall 1-1 Home 1-0 Road 0-1



GOLDEN STATE WARRIORS

1011 Broadway Oakland, CA 94607 • 510-986-2200

Steve Kerr Head Coach

2017-18 VS. WARRIORS (ALL TIMES CENTRAL)



DIRECTORY

Owner & CEO: Joe Lacob Owner: Peter Guber		11/22/17 2/6/18 2/24/18	Wednesday Tuesday	at OKC at Golden	
President, Basketball Operations/Gene Bob Myers	ral Manager:	2/24/18 4/3/18	Saturday Tuesday	at Golden at OKC	State 7:30 p.m 7:00 p.m
Head Coach: Steve Kerr		2016-17 V	S. WARRIORS		
Assistant Coaches: Ron Adams, Mike Br	rown Jarron Collins	Date	Site	W/L S	Score
Head Athletic Trainer: Drew Yoder		11/3/16	Golden State	L S	96-122
Vice President, Communications: Raym	ond Ridder	1/18/17	Golden State	L	100-121
		2/11/17	OKC		114-130
		3/20/17	OKC	L s	95-111
		THUNDE	ER VS. WARF	RIORS ALL	-TIME
		YEAR	TOTAL	YEAF	
		1967-68	1-7	1993-	
CENEDAL INCODA	IATION	1968-69 1969-70	3-4 4-3	1994- 1995-	
GENERAL INFORM	ATION	1970-71	4-3 3-3	1995-	
Home Court: ORACLE Arena (19,596)		1971-72	2-4	1997-	
Radio: KGMZ (95.7 The Game)		1972-73	3-4	1998-	
Tim Roye		1973-74	3-3	1999-	
Television: NBC Sports Bay Area Bob Fitzgerald, Jim Barnett,		1974-75 1975-76	3-4 3-4	2000- 2001-	
Team Colors: Warriors Royal Blue, Califo	rnia Golden Yellow	1976-77	3-1	2002-	
		1977-78	2-2	2003-	
		1978-79	1-3	2004-	
		1979-80 1980-81	6-0 3-3	2005- 2006-	
		1981-82	5-1	2000-	
		1982-83	3-3	2008-	
		1983-84	2-4	2009-	
LARGEST WINNING MARGIN		1984-85 1985-86	3-3 4-2	2010- 2011-	
OKC: 45 2/14/71 at Seattl Golden State: 36 3/15/75 at Golde		1986-87	2-4	2011-	
Golden State: 36 3/15/75 at Golde	In State 04-120	1987-88	5-1	2013-	-14 2-1
		1988-89	4-2	2014-	
		1989-90 1990-91	3-2 1-3	2015- 2016-	
		1991-92	2-3	Totals	
		1992-93	4-1	vs. Sa	an Fran. 11-17
				vs. G.	.S. 124-91
CURRENT STREAKS VS. WARRIO					
SITE LAST WIN SCORE At Home 1/16/15 127-115	LAST LOSS 3/20/17	SCOI 95-11		OST 3	
At Golden State 4/11/13 116-97	1/18/17	100-1		ost 7	
Overall 1/16/15 127-115	3/20/17	95-11		ost 5	
ALL-TIME OKLAHOMA CITY VS. C	GOLDEN STATE	11/18/12 1/23/13	OKC vs OKC @	GSW GSW	W 119-109 L 99-104
12/8/08 OKC vs GSW L	102-112	2/6/13	OKC vs	GSW	W 119-98
12/31/08 OKC vs GSW V 1/21/09 OKC @ GSW V	N 107-100 N 122-121	4/11/13	OKC @ Overall 3-1 Home 2	GSW	W 116-97
	120-133	2012-13	Overall 3-1 Home 2		
2008-09 Overall 2-2 Home 1-1 Road 1-1		11/14/13	OKC @	GSW	L 115-116
12/7/09 OKC vs GSW V	N 104-88	11/29/13 1/17/14	OKC vs OKC vs	GSW GSW	W 113-112 (OT) W 127-121
1/31/10 OKC vs GSW V	N 112-104		Overall 2-1 Home		W 127 121
2/6/10 OKC @ GSW V	N 104-95	44/00/44	01/0	00144	1.00.04
4/11/10 OKC @ GSW L 2009-10 Overall 3-1 Home 2-0 Road 1-1	_ 117-120	11/23/14 12/18/14	OKC vs OKC @	GSW GSW	L 86-91 L 109-114
		1/5/15	OKC @	GSW	L 91-117
	N 114-109	1/16/15	OKC vs	GSW	W 127-115
	_94-100 N 115-114 (OT)	2014-15	Overall 1-3 Home	1-1 Road 0-2	
2010-11 Overall 2-1 Home 2-0 Road 0-1		2/6/16	OKC @	GSW	L 108-116
1/27/12 OKC @ COW	N 120 100	2/27/16 3/3/16	OKC vs OKC @	GSW GSW	L 118-121 (OT)
	N 120-109 N 119-116		OKC @ Overall 0-3 Home (L 106-121
2/17/12 OKC vs GSW V	N 110-87				1 00 105
2011-12 Overall 3-0 Home 1-0 Road 2-0		11/3/16	OKC @	GSW GSW	L 96-122 L 100-121
		1/18/17 2/11/17	OKC vs OKC vs	GSW	L 114-130 L 95-111



HOUSTON ROCKETS

1510 Polk Street Houston, TX 77002 • 713-758-7200



	\sim >	2017-18 V 12/25/17	S. ROCKETS Monday		S CENTRAL) Ioma City	':00 p.m.
Owner: Leslie Alexander General Manager: Daryl Morey		3/6/18	Tuesday			:00 p.m.
Head Coach: Mike D'Antoni	- X.	4/7/18	Saturday	at Houst		:30 p.m.
Assistant Coaches: Jeff Bzdelik, Roy Rogers, Bre	ett Gunning					
Head Athletic Trainer: Jason Biles	and broken	2016-17 V	S. ROCKET	S		
Senior Director, Media & Player Relations: Trace Manager, Media Relations: Sean McCloskey	ey Hugnes	Date	Site	W/L Sco		
Coordinator, Media Relations: Sean McCloskey	100	11/16/16	OKC		5-103	
Coordinator, media Relations. Jenny Zenentiter		12/9/16 1/5/17	OKC Houston		102 -118	
		3/26/17	Houston		5-137	
		THUNDE	R VS. ROC	WETC ALL	TIME	
	1.00	YEAR	TOTAL	YEI S ALI		
GENERAL INFORMATI	ON	1967-68	5-3		3-94 2-	2
		1968-69	3-3		4-95 4	0
Home Court: Toyota Center (18,055) Radio: Sports Talk 790 (KBME 790 AM)	10.00	1969-70 1970-71	2-4 1-5		95-96 4- 96-97 1-	
Craig Ackerman, Matt Thomas		1971-72	3-3		97-98 3-	
Spanish Radio: La Ranchera (KEYH 850 AM)		1972-73	2-2		98-99 1·	
Adrian Chavarria		1973-74 1974-75	3-1 3-1		99-00 3- 00-01 2-	
Television: AT&T SportsNet:	- · · · ·	1974-75	2-2)1-02 2·	
Bill Worrell, Matt Bullard, Clyde Drexler, Craig Acke	erman	1976-77	1-3	200	2-03 2-	
Team Colors: Red, White, Silver		1977-78 1978-79	4-0 2-2)3-04 3-)4-05 1-	
	100	1979-80	1-1	200	05-06 1-	
		1980-81	1-4	200	06-07 0-	
		1981-82	3-2		07-08 0-	
		1982-83 1983-84	4-1 2-3		08-09 0- 09-10 1-	
	S. 6.	1984-85	2-3		0-11 3-	
LARGEST WINNING MARGIN OKC: 56 12/6/86 at Houston	136-80	1985-86	2-3 4-1		1-12 2-	
Houston: 40 4/13/97 at Houston	73-113	1986-87 1987-88	2-3		2-13 2- 3-14 3-	
	10 110	1988-89	2-2	201	4-15 0-	3
		1989-90	2-2		5-16 2-	
	100	1990-91 1991-92	2-2 3-1		16-17 1- TALS 107-	
		1992-93	3-1		San Diego 11-	17
CURRENT STREAKS VS ROCKETS			3-1			17
CURRENT STREAKS VS. ROCKETS SITE LAST WIN SCORE	LAST LOSS				San Diego 11-	17
	LAST LOSS 12/9/16	1992-93		VS.	San Diego 11-	17
SITE LAST WIN SCORE At Home 11/16/16 105-103 At Houston 1/16/14 104-92	12/9/16 3/26/17	1992-93 SCOF 99-10 125-1	2 37	vs. STREAK Lost 1 Lost 6	San Diego 11-	17
SITE LAST WIN SCORE At Home 11/16/16 105-103	12/9/16	1992-93 SCOF 99-10	2 37	vs. STREAK Lost 1	San Diego 11-	17
SITE LAST WIN SCORE At Home 11/16/16 105-103 At Houston 1/16/14 104-92	12/9/16 3/26/17	1992-93 SCOF 99-10 125-1	2 37	vs. STREAK Lost 1 Lost 6 Lost 3	San Diego 11-	17
SITE LAST WIN SCORE At Home 11/16/16 105-103 At Houston 1/16/14 104-92	12/9/16 3/26/17 3/26/17	1992-93 SCOF 99-10 125-1 125-1 11/28/12 12/29/12	е 2 37 37 37 ОКС V ОКС Ф	vs. STREAK Lost 1 Lost 6 Lost 3 s HOU to HOU	San Diego 11- Houston 96- W 120-98 W 124-94	17
SITE LAST WIN SCORE At Home 11/16/16 105-103 At Houston 1/16/14 104-92 Overall 11/16/16 105-103	12/9/16 3/26/17 3/26/17	1992-93 SCOF 99-10 125-1 125-1 11/28/12 12/29/12 2/20/13	е 2 37 37 ОКС v ОКС v ОКС б	vs. STREAK Lost 1 Lost 6 Lost 3 S HOU HOU HOU	San Diego 11- Houston 96- W 120-98	17
SITE LAST WIN SCORE At Home 11/16/16 105-103 At Houston 1/16/14 104-92 Overall 11/16/16 105-103 ALL-TIME OKLAHOMA CITY VS. HOUST 11/1/08 OKC HOU L 77-89 11/17/08 OKC vs HOU L 77-89	12/9/16 3/26/17 3/26/17	1992-93 SCOF 99-10 125-1 125-1 11/28/12 12/29/12 2/20/13 2012-13	E 2 37 37 37 OKC V OKC (OKC (OKC (OVerall 2-1 Hor	vs. STREAK Lost 1 Lost 6 Lost 3 s HOU b HOU b HOU b HOU b HOU	San Diego 11. Houston 96- W 120-98 W 124-94 L 119-122	17
SITE LAST WIN SCORE At Home 11/16/16 105-103 At Houston 1/16/14 104-92 Overall 11/16/16 105-103 AtL-TIME OKLAHOMA CITY VS. HOUST 11/16/16 11/17/08 OKC HOU L77-89 11/17/08 OKC vs HOU L92-100 11/19/09 OKC vs HOU L96-98	12/9/16 3/26/17 3/26/17	1992-93 SCOF 99-10 125-1 125-1 11/28/12 12/29/12 2/20/13 2012-13 12/29/13	CKC V OKC C OKC C OKC C OVerall 2-1 Horr	vs. STREAK Lost 1 Lost 6 Lost 3 s HOU b HOU	San Diego 11. Houston 96- W 120-98 W 124-94 L 119-122 W 117-86	17
SITE LAST WIN SCORE At Home 11/16/16 105-103 At Houston 1//16/14 104-92 Overall 11/16/16 105-103 ALL-TIME OKLAHOMA CITY VS. HOUST 11/1/08 OKC W 11/17/08 OKC VS	12/9/16 3/26/17 3/26/17	1992-93 SCOF 99-10 125-1 12/29/12 2/20/13 2012-13 12/29/13 1/16/14	Coverall 2-1 Hor OKC V OKC C OVerall 2-1 Hor OKC V OKC V	vs. STREAK Lost 1 Lost 6 Lost 3 S HOU MOU HOU HOU HOU HOU HOU	San Diego 11. Houston 96- W 120-98 W 124-94 L 119-122 W 117-86 W 104-92	17
SITE At Home LAST WIN 11/16/16 SCORE 105-103 At Houston 11/16/16 105-103 Overall 11/16/16 105-103 ALL-TIME OKLAHOMA CITY VS. ALL-TIME OKC @ 11/17/08 OKC W 11/17/08 OKC vs 11/9/09 OKC vs 2008-09 Overall 0-3 How 11/6/09 OKC @ 11/6/09 OKC @	12/9/16 3/26/17 3/26/17	1992-93 SCOF 99-10 125-1 125-1 12/29/12 2/20/13 20/21/3 12/29/13 11/6/14 3/11/14 4/4/14	E 2 37 37 OKC V OKC © Overall 2-1 Hor Okc V OKC V OKC © OKC V	vs. STREAK Lost 1 Lost 6 Lost 3 s HOU b HOU b HOU s HOU s HOU b HOU s HOU b HOU b HOU b HOU	San Diego 11. Houston 96- W 120-98 W 124-94 L 119-122 W 117-86	17
SITE LAST WIN SCORE At Home 11/16/16 105-103 At Houston 11/16/14 104-92 Overall 11/16/16 105-103 ALL-TIME OKLAHOMA CITY VS. ALL-TIME OKLAHOMA CITY VS. 11/108 OKC W 11/17/08 OKC vs 10/9/09 OKC vs 2008-09 Overall 9-3 Home 0-2 Road 0-1 11/6/09 OKC vs 11/29/09 OKC vs	12/9/16 3/26/17 3/26/17	1992-93 SCOF 99-10 125-1 125-1 12/29/12 2/20/13 20/21/3 12/29/13 11/6/14 3/11/14 4/4/14	Corrent 2-1 Corrent 2-1 Corre	vs. STREAK Lost 1 Lost 6 Lost 3 s HOU b HOU b HOU s HOU s HOU b HOU s HOU b HOU b HOU b HOU	San Diego 11. Houston 96- W 120-98 W 124-94 L 119-122 W 117-86 W 104-92 W 106-98	17
SITE LAST WIN SCORE At Home 11/16/16 105-103 At Houston 11/16/14 104-92 Overall 11/16/16 105-103 Atterview 11/16/16 105-103 Atterview 11/16/16 105-103 Atterview 11/16/16 105-103 Atterview 11/16/16 105-103 11/17/08 OKC HOU L77-89 11/17/08 OKC vs HOU L96-98 2008-09 Overall 0-3 Home 0-2 Road 0-1 105 102 11/29/09 OKC vs HOU L94-105 11/29/09 OKC vs HOU L94-105 12/19/09 OKC HOU L94-100 12/19/09	12/9/16 3/26/17 3/26/17	1992-93 SCOF 99-10 125-1 125-1 12/29/12 2/20/13 20/21/3 12/29/13 11/6/14 3/11/14 4/4/14	E 2 37 37 OKC v OKC © Overall 2-1 Horr OKC v OKC v OKC v OKC © OKC © OKC (OKC)	vs. STREAK Lost 1 Lost 6 Lost 3 s HOU b HOU	San Diego 11. Houston 96- W 120-98 W 124-94 L 119-122 W 104-92 W 106-98 L 107-111	17
SITE LAST WIN SCORE At Home 11/16/16 105-103 At Houston 11/16/14 104-92 Overall 11/16/16 105-103 ALL-TIME OKLAHOMA CITY VS. HOUSTON 11/1/08 OKC W 11/17/08 OKC VS 11/17/08 OKC VS 10/9/09 OKC VS 2008-09 Overall 0-3 Home 0-2 Read 0-1 11/6/09 OKC VS 11/29/09 OKC VS	12/9/16 3/26/17 3/26/17	1992-93 SCOF 99-10 125-1 125-1 11/28/12 2/29/12 2/20/13 2012-13 1/16/14 3/11/14 4/4/14 2013-14 11/16/14 11/15/15	E 2 37 37 OKC V OKC © OKC © OKC V OKC V OKC V OKC V OKC V OKC V OKC Q	vs. STREAK Lost 1 Lost 6 Lost 3 s HOU b HOU	San Diego 11- Houston 96- W 120-98 W 124-94 L 119-122 W 117-86 W 104-92 W 106-98 L 107-111 L 65-69 L 101-112	17
SITE LAST WIN SCORE At Home 11/16/16 105-103 At Houston 11/16/16 105-103 Overall 11/16/16 104-92 Overall 11/16/16 105-103 At Houston 11/16/16 105-103 At Houston 11/16/16 105-103 At Houston 11/16/16 105-103 ALL-TIME OKLAHOMA CITY VS. HOUSTIC 100 11/17/08 OKC W 11/17/08 OKC VS HOU 127-89 11/17/09 OKC VS HOU 196-98 2008-09 Overall 0-3 Home 0-2 Read 0-1 11 11/16/09 OKC W 11/29/09 OKC W HOU 194-105 11/29/09 12/19/09 12/19/09 OKC W HOU 190-95 3/24/10 3/24/10 OKC W HOU 190-95 3/24/10 2009-10 Overall 1-3 Home 1-1 Road 0-2 100 100	12/9/16 3/26/17 3/26/17 ON	1992-93 SCOF 99-10 125-1 125-1 11/28/12 12/29/12 2/20/13 2012-13 12/29/13 1/16/14 3/11/14 4/4/14 2013-14 11/15/15	E 2 37 37 OKC V OKC © Overall 2-1 Hor OKC V OKC © Overall 3-1 Hor OKC V OKC V OKC V OKC V	vs. STREAK Lost 1 Lost 6 Lost 3 s HOU b B HOU b HOU b B HOU b HOU b B H	San Diego 11. Houston 96- W 120-98 W 124-94 L 119-122 W 117-86 W 104-92 W 106-98 L 107-111 L 65-69	17
SITE LAST WIN SCORE At Home 11/16/16 105-103 At Houston 11/16/14 104-92 Overall 11/16/16 105-103 At Houston 11/16/16 105-103 At Houston 11/16/16 105-103 At LL-TIME OKLAHOMA CITY VS. 11/1/08 OKC W 11/17/08 OKC VS 11/16/09 OKC VS 11/6/09 OKC W 11/6/09 OKC W 12/29/09 OKC W 3/24/10 OKC HOU 190-95 3/24/10 OKC VS HOU 192-100 2009-00 Overail 1-3 Home 1-1 Road 0-2 W 122-10	12/9/16 3/26/17 3/26/17 ON	1992-93 SCOF 99-10 125-1 125-1 11/28/12 12/29/12 2/20/13 2012-13 12/29/13 1/16/14 3/11/14 4/4/14 2013-14 11/15/15	E 2 37 37 OKC V OKC © OKC © OKC V OKC V OKC V OKC V OKC V OKC V OKC Q	vs. STREAK Lost 1 Lost 6 Lost 3 s HOU b B HOU b HOU b B HOU b HOU b B H	San Diego 11- Houston 96- W 120-98 W 124-94 L 119-122 W 117-86 W 104-92 W 106-98 L 107-111 L 65-69 L 101-112	17
SITE LAST WIN At Home SCORE 11/16/16 At Houston 11/16/16 105-103 At Houston 11/16/14 104-92 Overall 11/16/16 105-103 ALL-TIME OKLAHOMA CITY VS. HOUSTON HOU L77-89 11/17/08 OKC VS HOU L78-90 11/17/08 OKC VS HOU L96-98 2008-09 Overall 0-3 Home 0-2 Road 0-1 L96-98 202-10 11/6/09 OKC VS HOU L91-100 12/19/09 OKC VS HOU L91-100 12/16/10 OKC VS HOU L90-95 3/24/10 OKC VS HOU L92-10 2009-10 Overall 1-3 Home 1-1 Road 0-2 W 112-10 UN 116-99 11/17/10 OKC VS HOU W 116-99 12/15/10 OKC WS HOU W 117-10	12/9/16 3/26/17 3/26/17 ON	1992-93 SCOR 99-10 125-1 125-1 12/29/12 2/20/13 2012-13 12/29/13 12/29/13 12/29/13 11/16/14 3/11/14 4/4/14 2013-14 11/15/15 4/5/15 2014-15 11/2/15	E 2 37 37 OKC V OKC © Overall 2-1 Horr OKC V OKC V Overall 3-1 Horr OKC V OKC V OKC 0 OKC V OKC 0 OKC 4 OKC V	vs. STREAK Lost 1 Lost 6 Lost 3 S HOU HOU HOU HOU HOU S HOU S HOU	San Diego 11. Houston 96- W 120-98 W 124-94 L 119-122 W 117-86 W 104-92 W 106-98 L 107-111 L 65-69 L 101-112 L 112-115 L 105-110	17
SITE LAST WIN SCORE At Home 11/16/16 105-103 At Houston 11/16/16 105-103 Overall 11/16/16 105-103 Houston 11/16/16 105-103 Att Houston 11/16/16 105-103 Atterview 11/16/16 105-103 ALL-TIME OKLAHOMA CITY VS. HOUSTON HOU L 89-100 11/17/08 OKC VS HOU L 98-910 11/17/09 OKC VS HOU L 96-98 2008-09 Overail 0-3 Home 0-2 Road 0-1 11/29/09 11/29/09 OKC W HOU L 94-105 11/29/09 OKC WS HOU W 122-10 2009-10 Overall 1-3 Home 1-1 Road 6-2 W122-10 W122-10 11/17/10 OKC <td>12/9/16 3/26/17 3/26/17 ON</td> <td>1992-93 SCOF 99-10 125-1 125-1 11/28/12 2/29/12 2/20/13 2012-13 12/29/13 2012-13 1/16/14 3/11/14 4/4/14 2013-14 11/16/14 11/21/15 11/29/16</td> <td>E 2 37 37 OKC V OKC © Overall 2-1 Horr OKC V OKC © OVerall 3-1 Horr OKC V OKC V OKC V OKC V OKC V OKC V OKC V</td> <td>vs. STREAK Lost 1 Lost 6 Lost 3 s HOU b HOU h HOU h HOU h HOU b HOU</td> <td>San Diego 11- Houston 96- W 120-98 W 124-94 L 119-122 W 117-86 W 104-92 W 106-98 L 107-111 L 65-69 L 101-112 L 112-115 L 105-110 W 116-108</td> <td>17</td>	12/9/16 3/26/17 3/26/17 ON	1992-93 SCOF 99-10 125-1 125-1 11/28/12 2/29/12 2/20/13 2012-13 12/29/13 2012-13 1/16/14 3/11/14 4/4/14 2013-14 11/16/14 11/21/15 11/29/16	E 2 37 37 OKC V OKC © Overall 2-1 Horr OKC V OKC © OVerall 3-1 Horr OKC V OKC V OKC V OKC V OKC V OKC V OKC V	vs. STREAK Lost 1 Lost 6 Lost 3 s HOU b HOU h HOU h HOU h HOU b HOU	San Diego 11- Houston 96- W 120-98 W 124-94 L 119-122 W 117-86 W 104-92 W 106-98 L 107-111 L 65-69 L 101-112 L 112-115 L 105-110 W 116-108	17
SITE LAST WIN At Houston SCORE 11/16/16 SCORE 105-103 At Houston 11/16/16 105-103 Overall 11/16/16 105-103 At Houston 11/16/16 105-103 At Houston 11/16/16 105-103 ALL-TIME OKC MILL 105-103 ALL-TIME OKC WS HOU 11/1/108 OKC WS HOU 11/1/109 OKC VS HOU 12099-09 Overall 0-3 Home 0-2 Road 0-1 L96-98 2008-09 Overall 0-3 Home 0-2 Road 0-1 L94-105 11/29/09 OKC VS HOU L91-100 12/19/09 OKC VS HOU L91-100 12/19/09 OKC VS HOU L91-100 2009-10 Overall 1-3 Home 1-1 Road 0-2 W112-210 2009-10 OVEC Y HOU L91-99 11/21/0 OKC WS HOU W 117-00 2009-10 OVEC HOU W 118-11 2011 OKC @ HOU	12/9/16 3/26/17 3/26/17 0N	1992-93 SCOR 99-10 125-1 125-1 12/29/12 2/20/13 2012-13 12/29/13 12/29/13 12/29/13 11/16/14 3/11/14 4/4/14 2013-14 11/15/15 4/5/15 2014-15 11/2/15	E 2 37 37 OKC V OKC © Overall 2-1 Horr OKC V OKC V Overall 3-1 Horr OKC V OKC V OKC 0 OKC V OKC 0 OKC 4 OKC V	vs. STREAK Lost 1 Lost 6 Lost 3 s HOU b B	San Diego 11. Houston 96- W 120-98 W 124-94 L 119-122 W 117-86 W 104-92 W 106-98 L 107-111 L 65-69 L 101-112 L 112-115 L 105-110	17
SITE LAST WIN SCORE At Home 11/16/16 105-103 At Houston 11/16/16 105-103 Overall 11/16/16 104-92 Overall 11/16/16 105-103 At Houston 11/16/16 105-103 At Houston 11/16/16 105-103 ALL-TIME OKLAHOMA CITY VS. HOUSTON L97-89 11/17/08 OKC W HOU L77-89 11/17/08 OKC VS HOU L96-98 2008-09 Overall 0-3 Home 0-2 Road 0-1 L91-100 L91-100 11/26/10 OKC W HOU L94-105 11/26/09 OKC W HOU L91-100 2009-10 Overall 1-3 Home 1-1 Road 0-2 W 1122-10 2009-10 Overall 1-3 Home 1-1 Road 0-2 W 116-99 11/28/10 OKC W HOU W 116-99 11/28/10 OKC W HOU W 116-99 11/28/10 OKC W HOU W 117-10 11/28/10 OKC W HOU <	12/9/16 3/26/17 3/26/17 0N	1992-93 SCOF 99-10 125-1 125-1 12/29/12 2/20/13 2012-13 12/29/13 12/29/13 1/16/14 3/11/14 4/4/14 2013-14 11/16/14 11/15/15 4/5/15 2014-15 11/2/15 1/22/16 3/22/16 4/3/2016	E 2 37 37 OKC V OKC © Overall 2-1 Hor OKC V OKC	vs. STREAK Lost 1 Lost 6 Lost 3 S HOU HOU HOU HOU HOU HOU S HOU S HOU S HOU S HOU S HOU S HOU S HOU S HOU S HOU S HOU S HOU S HOU S HOU S HOU S HOU S HOU S HOU S HOU S HOU S HOU S HOU S HOU S HOU S HOU S HOU S HOU S HOU S HOU S HOU S HOU S HOU S HOU S HOU S HOU S HOU S HOU S HOU S HOU S HOU S HOU S HOU S HOU S HOU S HOU S HOU S HOU S HOU S HOU S HOU S HOU S HOU S HOU S HOU S HOU S HOU S HOU S HOU S HOU S HOU S HOU S HOU S HOU S HOU S HOU S HOU S HOU S HOU S HOU S HOU S HOU S HOU S HOU S HOU S HOU S HOU S HOU S HOU S HOU S HOU S HOU S HOU S HOU S HOU S HOU S HOU S HOU S HOU S HOU S HOU S HOU S HOU S HOU S HOU S HOU S HOU S HOU S HOU S HOU S HOU S HOU S HOU S HOU S HOU S HOU S HOU S HOU S HOU S HOU S HOU S HOU S HOU S HOU S HOU S HOU S HOU S HOU S HOU S HOU S HOU S HOU S HOU S HOU S HOU	San Diego 11. Houston 96- W 120-98 W 124-94 L 119-122 W 104-92 W 104-92 W 106-98 L 107-111 L 65-69 L 101-112 L 112-115 L 105-110 W 116-108 W 111-107	17
SITE LAST WIN SCORE At Home 11/16/16 105-103 At Houston 11/16/16 105-103 Overall 11/16/16 105-103 At Houston 11/16/16 105-103 At Houston 11/16/16 105-103 ALL-TIME OKLAHOMA CITY VS. HOUST 11/17/08 OKC W 11/17/08 OKC Vs 10/9/09 OKC Vs 2008-09 Overall 0-3 Home 0-2 Road 0-1 11/6/09 OKC W 11/29/09 OKC W 2009-10 Overall 1-3 Home 1-1 Road 0-2 2009-10 Overall 1-3 Home 1-1 Road 0-2 11/17/10 OKC Vs 2009-10 Overall 1-3 Home 1-1 Road 0-2 11/17/10 OKC Vs 12/15/10 OKC W 2010-11 Overall 1-3 Home 2-0 Road 1-1 1/16/12 OKC Ws 1/16/12 OKC Ws 1/16/12 OKC W HOU	12/9/16 3/26/17 3/26/17 0N	1992-93 SCOR 99-10 125-1 125-1 125-1 12/29/12 2/20/13 2012-13 12/29/13 12/29/13 1/16/14 3/11/14 4/4/14 2013-14 11/15/15 4/5/15 2014-15 11/2/15 1/29/16 3/22/16 4/3/2016 2015-16	E 2 37 37 OKC V OKC © OKC © OKC V OKC V OKC © Overall 2-1 Horr OKC V OKC © OVerall 0-3 Horr OKC V OKC © OKC V OKC © OKC V OKC © OKC V OKC 0 OKC V OKC 0 OKC V OKC 0 OKC V OKC 0 OVerall 2-2 Horr	vs. STREAK Lost 1 Lost 6 Lost 3 S HOU B HOU B HOU B HOU C 20 Road 01 S HOU S HOU	San Diego 11. Houston 96- W 120-98 W 124-94 L 119-122 W 117-86 W 104-92 W 106-98 L 107-111 L 65-69 L 101-112 L 112-115 L 105-110 W 116-108 W 111-107 L 110-118	17
SITE LAST WIN SCORE At Home 11/16/16 105-103 At Housion 11/16/16 105-103 Overall 11/16/16 104-92 Overall 11/16/16 105-103 At Housion 11/16/16 105-103 At Housion 11/16/16 105-103 At Housion 11/16/16 105-103 ALL-TIME OKLAHOMA CITY VS. HOUSTION L97-89 11/17/08 OKC W HOU L97-89 11/17/08 OKC VS HOU L96-98 2008-09 Overall 0-3 Home 0-2 Road 0-1 L91-100 L91-100 11/26/10 OKC W HOU L94-105 11/29/09 OKC W HOU L90-95 3/24/10 OKC W HOU W 112-10 2009-10 Overall 1-3 Home 1-1 Road 0-2 11/28/10 OKC 11/28/10 OKC W HOU W 116-99 11/28/10 OKC W HOU W 118-11 201/21/10 OKC W HOU	12/9/16 3/26/17 3/26/17 ON 04 5 2	1992-93 SCOR 99-10 125-1 125-1 11/28/12 12/29/12 2/20/13 2012-13 12/29/13 12/29/13 1/16/14 3/11/14 4/4/14 2013-14 11/16/14 11/16/15 12/29/16 2015-16 12/9/16	E 2 37 37 OKC V OKC © Overail 2-1 Horr OKC V OKC © Overail 3-1 Horr OKC V OKC © Overail 3-1 Horr OKC V OKC © Overail 3-1 Horr OKC V OKC © Overail 3-1 Horr OKC © Overail 3-1 Horr OKC © Overail 2-2 Horr OKC V OKC © OVerail 2-2 Horr	vs. STREAK Lost 1 Lost 6 Lost 3 S HOU B HOU B HOU B HOU B HOU C 20 Road 1-1 S HOU B HOU C 20 Road 1-1 S HOU B HOU B HOU B HOU C 20 Road 0-1 C 20 Road 0-2 S HOU B HOU B HOU C 20 Road 0-2 S HOU B HOU B HOU C 20 Road 0-2 S HOU B HOU C 20 Road 0-2 S HOU S HOU C 20 Road 0-2 S HOU S HOU	San Diego 11. Houston 96- W 120-98 W 124-94 L 119-122 W 104-92 W 106-98 L 107-111 L 65-69 L 101-112 L 112-115 L 105-110 W 116-108 W 1105-103 L 99-102	17
SITE LAST WIN SCORE At Home 11/16/16 105-103 At Houston 1/16/14 104-92 Overall 11/16/16 105-103 At Houston 1/16/14 104-92 Overall 11/16/16 105-103 AtLTIME OKLAHOMA CITY VS. HOUST 105-103 11/17/08 OKC HOU 177-89 11/17/08 OKC vs HOU 189-100 19/09 OKC vs HOU 196-98 2008-09 Overall 0-3 Home 0-2 Road 0-1 144-105 11/29/09 OKC ws HOU 194-105 11/29/09 OKC ws HOU 191-100 2009-10 Overall 1-3 Home 1-1 Road 0-2 W 122-10 11/21/10 OKC ws HOU 198-99 12/15/10 OKC ws HOU 198-99 12/15/10 OKC ws HOU W 118-11 2010-11 Overall 3-1 Home 2-0 Road 1-1 W 118-11 1/26/12 OKC ws HOU W 109-94 <t< td=""><td>12/9/16 3/26/17 3/26/17 ON 04 5 2</td><td>1992-93 SCOF 99-10 125-1 125-1 11/28/12 12/29/12 2/20/13 2012-13 12/29/13 1/16/14 3/11/14 4/4/14 2013-14 11/16/14 3/2016 2015-16 11/26/16 11/16/16</td><td>E 2 37 37 OKC V OKC © Overall 2-1 Horr OKC V OKC © Overall 3-1 Horr OKC V OKC © OVerall 3-1 Horr OKC V OKC V OKC</td><td>VS. STREAK Lost 1 Lost 6 Lost 3 S HOU HOU HOU HOU HOU HOU HOU HOU</td><td>San Diego 11. Houston 96- W 120-98 W 124-94 L 119-122 W 117-86 W 104-92 W 106-98 L 107-111 L 65-69 L 101-112 L 112-115 L 105-110 W 116-108 W 111-107 L 110-118 W 105-103</td><td>17</td></t<>	12/9/16 3/26/17 3/26/17 ON 04 5 2	1992-93 SCOF 99-10 125-1 125-1 11/28/12 12/29/12 2/20/13 2012-13 12/29/13 1/16/14 3/11/14 4/4/14 2013-14 11/16/14 3/2016 2015-16 11/26/16 11/16/16	E 2 37 37 OKC V OKC © Overall 2-1 Horr OKC V OKC © Overall 3-1 Horr OKC V OKC © OVerall 3-1 Horr OKC V OKC	VS. STREAK Lost 1 Lost 6 Lost 3 S HOU HOU HOU HOU HOU HOU HOU HOU	San Diego 11. Houston 96- W 120-98 W 124-94 L 119-122 W 117-86 W 104-92 W 106-98 L 107-111 L 65-69 L 101-112 L 112-115 L 105-110 W 116-108 W 111-107 L 110-118 W 105-103	17



Head Coach: Nate McMillan

Senior Director of Medical Operations/ Head Athletic Trainer: Josh Corbeil

INDIANA PACERS BANKERS LIFE FIELDHOUSE

125 S. Pennsylvania St. Indianapolis, IN 46204 • 317-917-2500



TOTAL

7:00 p.m.

6:00 p.m.

DIRECTORY Owner, Chariman & CEO: Herbert Simon

Assistant Coaches: Bill Bayno, Dan Burke, Popeye Jones

Director of Indiana Pacers Media Relations: David Benner

President of Basketball Operations: Kevin Pritchard

2017-18 VS. PACERS (ALL TIMES CEN	NTRAL)
10/25/17 Wednesday at OKC	
12/13/17 Wednesday at Indiana	

2016-17 VS. PACERS

Date	Site	W/L	Score
11/20/16	OKC	L	111-115
2/6/17	Indiana	L	90-93

THUNDER VS. PACERS ALL-TIME

YEAR

TOTAL

					1976-77	2-2	1997-98	2-0
GE	NED		ORMAT	ION	1977-78	3-1	1998-99	Did Not Play
_			-		1978-79	4-0	1999-00	1-1
		ers Life Fieldho	ouse (17,923)		1979-80	2-0	2000-01	1-1
Radio: 107	70 The Fa	an/107.5 FM			1980-81	2-0	2001-02	2-0
Mark Boyle	e, Bob Le	onard			1981-82	1-1	2002-03	0-2
Television	: FSN Ind	diana			1982-83	1-1	2003-04	0-2
Quinn Bucl	kner, Chr	is Denari, Jere	miah Johnson		1983-84	1-1	2004-05	2-0
Team Colo	ors: Navy	Blue, Gold			1984-85	2-0	2005-06	1-1
					1985-86	0-2	2006-07	2-0
					1986-87	1-1	2007-08	1-1
		- A.M.	1000	1.1	1987-88	1-1	2008-09	0-2
					1988-89	1-1	2009-10	1-1
					1989-90	1-1	2010-11	2-0
LARGES	T WINN	ING MARG	IN		1990-91	1-1	2011-12	0-1
OKC:	24	12/8/13	at OKC	118-94	1991-92	2-0	2012-13	2-0
Indiana:	30	10/26/77	at Indiana	120-90	1992-93	0-2	2013-14	1-1
					1993-94	1-1	2014-15	1-1
					1994-95	1-1	2015-16	1-1
					1995-96	0-2	Totals	48-35
					1996-97	1-1		

YEAR

CURRENT STREAKS VS. PACERS

SITE	LAST WIN	SCORE	LAST LOSS	SCORE	STREAK
At Home	2/24/15	105-92	11/20/16	111-115	Lost 2
At Indiana	3/19/16	115-111	2/6/17	90-93	Lost 1
Overall	3/19/16	115-111	2/6/17	90-93	Lost 2

ALL-TIME OKLAHOMA CITY VS. INDIANA

11/10/08 OKC @ IND 4/5/09 OKC vs IND 2008-09 Overall 0-2 Home 0-1 Road 0-1	L 99-107 L 99-117	12/9/12 4/5/13 2012-13	OKC OKC Overall 2-0	VS @ Home 1-0	IND IND Road 1-0	W 104-93 W 97-75
1/9/10 OKC vs IND 3/21/10 OKC @ IND 2009-10 Overall 1-1 Home 1-0 Road 0-1	W 108-102 L 101-121	12/8/13 4/13/14 2013-14	OKC OKC Overall 1-1	VS @ Home 1-0	IND IND Road 0-1	W 118-94 L 97-102
11/26/10 OKC @ IND 3/2/11 OKC vs IND 2010-11 Overall 2-0 Home 1-0 Road 1-0	W 110-106 (OT) W 113-89	2/24/15 4/12/15 2014-15	OKC OKC Overall 1-1	VS @ Home 1-0	IND IND Road 0-1	W 105-92 L 104-116
4/6/12 OKC @ IND 2011-12 Overall 0-1 Home 0-0 Road 0-1	L 98-103	2/19/16 3/19/16 2015-16	OKC OKC Overall 1-1	VS @ Home 0-1	IND IND Road 1-0	L 98-101 W 115-111
	53	11/20/16 2/6/17 2016-17	OKC OKC Overall 0-2	VS @ Home 0-1	IND IND Road 0-1	L 111-115 L 90-93



LOS ANGELES CLIPPERS LOS ANGELES CLIPPERS TRAINING CENTER

6951 S. Centinela Ave. Playa Vista, CA 90094 • (310) 862-6000 Glenn "Doc" Rivers Head Coach



DIRECTOR	V X	N X		S. CLIPPER			NTRAL	
Owner: Steve Ballmer	5. All		11/10/17 1/4/18	Friday Thursday	at C at L			8:00 p.m. 9:30 p.m.
President, Basketball Operations & He Glenn "Doc" Rivers	ead Coach:	X	3/16/18	Friday	at L at C			9:30 p.m. 7:00 p.m.
Assistant Coaches: Mike Woodson, Sa	m Cassell,			S. CLIPPER				
Brenden O'Connor, Armond Hill, Patrick	Sullivan, Jo	hn Welch	Date	Site	W/L	Score		
Director of Medical Services/Head Ath	letic Traine	er:	11/2/16 11/11/16	L.A. OKC	W	85-83 108-110		
Jasen Powell			12/31/16	OKC	W	114-88		
Vice President, Basketball Communic	ations: Set	h Burton	1/16/17	L.A.	L	98-120		
	1 10							
			YEAR	R VS. CLII TOTAL	PPERS	ALL-III YEAR	ME	TOTAL
		- A.	1970-71	3-1		1995-96		4-0
			1971-72	4-0		1996-97		3-1
GENERAL INFOR		DN N	1972-73	2-2		1997-98		4-0
Home Court: STAPLES Center (19,060))	1 A	1973-74 1974-75	2-2 1-3		1998-99		3-0 3-1
Radio: AM 570			1974-75	2-2		1999-00 2000-01		4-0
Brian Sieman			1976-77	1-3		2001-02		3-1
Spanish Radio: ESPN Deportes (1330 / Armando Garcia	-(1/1)		1977-78	3-1		2002-03		3-1
Televison: Prime Ticket	. N	- X	1978-79	2-2	100	2003-04		4-0
Ralph Lawler, Michael Smith			1979-80 1980-81	3-3 1-5		2004-05 2005-06		1-2 1-3
Team Colors: Red, White, Blue, Black		100	1981-82	5-1		2006-07		2-2
			1982-83	6-0		2007-08		1-2
			1983-84	3-3		2008-09		1-3
			1984-85 1985-86	4-2 3-3		2009-10 2010-11		2-1 2-2
			1986-87	4-2		2010-11		1-3
LARGEST WINNING MARGIN	X		1987-88	5-1		2012-13		3-0
	Seattle	154-104	1988-89	4-1		2013-14		2-2
L.A. Clippers: 30 11/3/04 at L	os Angeles	84-114	1989-90	2-3		2014-15		1-2
			1990-91 1991-92	3-2 3-2		2015-16 2016-17		3-1 2-2
			1992-93	4-1		Totals		132-75
			1993-94	4-1		vs. Buffa	lo	18-14
			1994-95	5-0		vs. San I	Diego	20-14
CURRENT STREAKS VS. CLIPPERS						vs. L.A.		94-47
SITE LAST WIN SCORE		LAST LOSS	SCOR		STREA	к		
At Home 12/31/16 114-88 At L.A. 11/2/16 85-83	X	11/11/16 1/16/17	108-11 98-120		Won 1 Lost 1			
Overall 12/31/16 114-88		1/16/17	98-120		Lost 1			
		- X						
ALL-TIME OKLAHOMA CITY VS.	L.A. CLIP	PERS	11/21/12	OKC V	s LA	AC	W 117-1	11 (OT)
		100	1/22/13	OKC (a) LA	AC	W 109-9	7 ` ´
11/19/08 OKC vs LAC 12/16/08 OKC vs LAC	L 88-108 L 88-98		3/3/13	OKC (@ LA		W 108-1	04
1/23/09 OKC @ LAC	L 104-107		2012-13	Overall 3-0 Hor	ne 1-0 Roa	id 2-0		
4/15/09 OKC @ LAC 2008-09 Overall 1-3 Home 0-2 Road 1-1	W 126-85		11/13/13				L 103-11	
			11/21/13 2/23/14				W 105-9 L 117-12	
11/11/09 OKC @ LAC	W 83-79	1200	4/9/14	OKC (D LA	AC	W 107-1	
11/15/09 OKC vs LAC 3/5/10 OKC @ LAC	L 93-101 W 104-87		2013-14	Overall 2-2 Hor	ne 1-1 Roa	id 1-1		
2009-10 Overall 2-1 Home 0-1 Road 2-0			10/30/14	OKC (D LA		L 90-93	
11/3/10 OKC @ LAC	L 92-107		2/8/15				W 131-1	
2/22/11 OKC vs LAC	W 111-88		3/11/15	OKC V Overall 1-2 Hor		AC 1d 0-1	L 108-12	20
4/2/11 OKC @ LAC	L 92-98							
4/6/11 OKC vs LAC 2010-11 Overall 2-2 Home 2-0 Road 0-2	W 112-108		12/21/15 3/2/16	OKC (W 100-9 L 98-103	
		- A	3/9/16	OKC V	vs LA		W 120-1	
1/30/12 OKC @ LAC 3/21/12 OKC vs LAC	L 100-112 W 114-91		3/31/16				W 119-1	17
4/11/12 OKC vs LAC	L 98-100	North		Overall 3-1 Hor	ne 2-0 Roa	ia 1-1		
4/16/12 OKC @ LAC	L 77-92		11/2/16			AC	W 85-83	
2011-12 Overall 1-3 Home 1-1 Road 0-2			11/11/16 12/31/16				L 108-11 W 114-8	
			1/16/17				L 98-12	
			2016-17	Overall 2-2 Hon	ne 1.1 Roa	d 1-1		

2016-17 Overall 2-2 Home 1-1 Road 1-1



President/Governor: Jeanie Buss

General Manager: Rob Pelinka

Head Coach: Luke Walton Associate Head Coach: Brian Shaw

2011-12 Overall 2-1 Home 1-0 Road 1-1

LOS ANGELES LAKERS

555 N. Nash St. El Segundo, CA 90245 • 310-426-6000

Luke Walton Head Coach



DIRECTORY

President, Basketball Operations: Magic Johnson

Assistant Coaches: Brian Keefe, Jesse Mermuys, Mark Madsen, Jed Buechler, Miles Simon Athletic Trainer: Marco Nunez Director, Media Relations: Alison Bogli

2016-17 V	S. LAKERS (AL	L TIMES CENTRAL	
1/3/18	Wednesday	at L.A.	9:30 p.m.
1/17/18	Wednesday	at OKC	7:00 p.m.
2/4/18	Sunday	at OKC	1:00 p.m.
2/8/18	Thursday	at L.A.	9:30 p.m.

2015-16 VS. LAKERS

Date	Site	W/L	Score
10/30/16	OKC	W	113-96
11/22/16	L.A.	L	109-111
2/24/17	OKC	W	110-93

THUNDER VS. LAKERS ALL-TIME

	THOREER	VO. LAILLI	O ALL-TIM	-
	YEAR	TOTAL	YEAR	TOTAL
	1967-68	4-4	1992-93	4-1
GENERAL INFORMATION	1968-69	1-5	1993-94	5-0
	1969-70	0-6	1994-95	5 1-4
Home Court: STAPLES Center (18,997)	1970-71	2-4	1995-96	
Radio: ESPNLA Radio (710 AM)	1971-72	1-5	1996-97	
John Ireland, Mychal Thompson	1972-73	0-6	1997-98	
Spanish Radio: ESPN Deportes (1330 AM)	1973-74	3-4	1998-99	
Fernando Gonzalez, Jose "Pepe" Mantilla	1974-75	6-2	1999-00	
Television: Spectrum SportsNet	1975-76	3-3	2000-01	
	1976-77	1-3	2001-02	2 1-3
Bill McDonald, Stu Lantz	1977-78	3-1	2002-03	2-2
Spanish Television: Spectrum Deportes	1978-79	2-2	2003-04	1-3
Adrian Garcia Marguez, Francisco Pinto	1979-80	2-4	2004-05	
Team Colors: Purple, Gold	1980-81	0-6	2005-06	
ream obiors. r arpic, cold	1981-82	2-4	2005-00	
	1982-83	1-5	2007-08	
	1983-84	3-3	2008-09	
	1984-85	3-3	2009-10	
LARGEST WINNING MARGIN	1985-86	2-4	2010-11	1-2
	1986-87	2-4	2011-12	2-1
OKC: 40 12/19/15 at Oklahoma City 118-78	1987-88	2-4	2012-13	3-1
L.A. Lakers: 38 2/2/68 at Los Angeles 113-151	1988-89	2-4	2013-14	
	1989-90	0-4	2014-15	
	1990-91	2-3	2015-16	
	1991-92	4-1	Totals	100-139
CURRENT STREAKS VS. LAKERS SITE LAST WIN SCORE LAST LOSS At Home 2/24/17 110-93 2/27/11 At L.A. 1/8/16 117-113 11/22/16 Overall 2/24/17 110-93 11/22/16	SCORE 87-90 109-111 109-111	Wc Los	REAK on 10 st 1 on 1	
ALL-TIME OKLAHOMA CITY VS. L.A. LAKERS	12/7/12	OKC vs	LAL	W 114-108
	1/11/13	OKC @	LAL	W 116-101
2/10/09 OKC @ LAL L 98-105	1/27/13		LAL	L 96-105
2/24/09 OKC vs LAL L 93-107	3/5/13	OKC vs	LAL	W 122-105
3/24/09 OKC vs LAL L 89-107	2012-13 0	verall 3-1 Home 2-0	Road 1-1	
2008-09 Overall 0-3 Home 0-2 Road 0-1	10/10/10	OKC III	LAL	W 122-97
11/3/09 OKC vs LAL L 98-101 (OT)	12/13/13	OKC vs		W 107-103
	2/13/14	OKC @	LAL	
11/22/09 OKC @ LAL L 85-101 12/22/09 OKC @ LAL L 108-111	3/9/14	OKC @	LAL	L 110-114
3/26/10 OKC vs LAL W 91-75	3/13/14	OKC vs	LAL	W 131-102
	2013-14 O	verall 3-1 Home 2-0	Road 1-1	
2009-10 Overall 1-3 Home 1-1 Road 0-2				
	12/19/14	OKC @	LAL	W 104-103
1/17/11 OKC @ LAL L 94-101	3/1/15	OKC @	LAL	W 108-101
2/27/11 OKC vs LAL L 87-90	3/24/15	OKC vs	LAL	W 127-117
4/10/11 OKC @ LAL W 120-106	2014-15 0	verall 3-0 Home 1-0	Road 2-0	
2010-11 Overall 1-2 Home 0-1 Road 1-1				
	12/19/15	OKC vs	LAL	W 118-78
2/23/12 OKC vs LAL W 100-85	12/23/15	OKC @	LAL	W 120-85
3/29/12 OKC @ LAL W 102-93 4/22/12 OKC @ LAL L 106-114 (2OT)	1/8/16	OKC @	LAL	W 117-113
4/22/12 OKC @ LAL L 106-114 (2OT)	4/11/16	OKC vs	LAL	W 112-79



MEMPHIS GRIZZLIES

191 Beale Street Memphis, TN 38103 • 901-205-1234



DIRECTORY2017-18 VS. GRIZZLIES (ALL TIMES CENTRAL) 12/9/178:00 p.mControlling Owner: Robert J. Pera General Manager: Chris Wallace Head Coach: David Fizdale8:00 p.mHead Coach: David Fizdale2/11/18Sunday at OKC6:00 p.mAssistant Coaches: Keith Smart, Bob Bender, Nick Van Exel, Adam Mazarei8:00 p.m2/14/18Wednesday at OKC6:00 p.mHead Athletic Trainer: Jim Scholler2/14/18Wednesday at OKC7:00 p.mDirector of Communications and Publications: Asso Wooden2016-17 VS. GRIZZLIES2016-17 VS. GRIZZLIESManager of Communications and Publications: Ross Wooden2/11/17OKCW114-102Coordinator, Communications and Publications: Magie Yang2/3/17OKCW114-102Magie YangTHUNDER VS. GRIZZLIES ALL-TIMEYEARTOTAL 1995-96YEARTOTAL 1997-98YEARTOTAL 1200-011:3Peter Pranica, Brevin Knight, Sean Tuohy, Rob Fischer, Chris Vermon2000-013:12010-111:3Tem Colors: Memphis Midnight, Beale Street Blue,2000-013:12012-131:22001-024:02013-143:11:3
Controlling Owner: Robert 3, Pera 2/11/18 Sunday at OKC 6:00 p.m General Manager: Chris Wallace 2/14/18 Wednesday at Memphis 7:00 p.m Head Coach: David Fizdale 4/11/18 Wednesday at Memphis 7:00 p.m Associate Head Coach: J.B. Bickerstaff 4/11/18 Wednesday at OKC 7:00 p.m Assistant Coaches: Keith Smart, Bob Bender, Nick Van Exel, Adam Mazarei 4/11/18 Wednesday at OKC 7:00 p.m Head Athletic Trainer: Jim Scholler Director of Communications and Publications: 2016-17 VS. GRIZZLIES Date Site W/L Score Jason Wallace 2/29/16 Memphis L 80-114 1/11/17 OKC W 103-95 2/3/17 OKC W 103-95 2/3/17 OKC W 103-100 2/3/17 OKC W 103-100 4/5/17 Memphis Wemphis Wemph
Head Coach: David Fizdale 2/14/16 Wednesday at Wenphils 7.00 p.m Assistant Coaches: Keith Smart, Bob Bender, Nick Van Exel, Adam Mazarei 4/11/18 Wednesday at OKC 7:00 p.m Adam Mazarei Head Athletic Trainer: Jim Scholler Director of Communications and Publications: 2016-17 VS. GRIZZLIES Date Site W/L Score Manager of Communications and Publications: Jason Wallace 2/3/17 OKC W 103-95 Manager of Communications and Publications: Date Site W/L Score 12/29/16 Memphis L 80-114 11/11/17 OKC W 103-95 Geoff Langham Coordinator, Communications and Publications: 1/3/17 OKC W 103-100 Geoff Langham Coordinator, Communications and Publications: Memphis Wednesday 1/3 1/3 Maggie Yang THUNDER VS. GRIZZLIES ALL-TIME YEAR TOTAL YEAR TOTAL Hend Coart: FedExForum (18,119) The Seeline, Hank McDowell, Elliot Perry, Michael Wallace 1998-96 3-1 2
Associate Head Coach: J.B. Bickerstaff Associate Head Coach: J.B. Bickerstaff Assistant Coaches: Keith Smart, Bob Bender, Nick Van Exel, Adam Mazarei Head Athletic Trainer: Jim Scholler Director of Communications and Publications: Jason Wallace Manager of Communications and Publications: Manager of Communications and Publications: Coordinator, Communications and Publications: Magie Yang THUNDER VS. GRIZZLIES Date Site W/L Score 12/29/16 Memphis L 80-114 1/11/17 OKC W 103-95 2/3/17 Memphis W 103-100 THUNDER VS. GRIZZLIES Date Site W/L Score 12/29/16 Memphis U 103-95 2/3/17 Memphis W 103-100 THUNDER VS. GRIZZLIES Date Site W/L Score 12/29/16 Memphis W 103-100 THUNDER VS. GRIZZLIES Date Site W/L Score 12/29/16 Memphis W 103-100 THUNDER VS. GRIZZLIES Date Site W/L Score 12/29/16 Memphis W 103-100 TOTAL 1995-96 3-1 2007-08 1-3 1996-97 4-0 2008-09 3-1 21 21 21 21 21 21 21 21 21 2
Assistant Coaches: Keith Smart, Bob Bender, Nick Van Exel, Adam Mazarei Adam Mazarei Head Athletic Trainer: Jim Scholler Director of Communications and Publications: 2016-17 VS. GRIZZLIES Jason Wallace Date Site W/L Score Manager of Communications and Publications: 1/11/17 OKC W 103-95 Ross Wooden 2/3/17 OKC W 114-102 Coordinator, Communications and Publications: 2/3/17 OKC W 114-102 Geoff Langham 2/3/17 OKC W 103-95 Coordinator, Communications and Publications: 2/3/17 Memphis W 103-100 Margie Yang THUNDER VS. GRIZZLIES ALL-TIME Memcourt: FedExForum (18,119) YEAR TOTAL YEAR TOTAL Radio: ESPN (92.9 FM/680 AM) 1996-96 3-1 2007-08 1-3 1999-96 3-1 2007-08 1-3 1999-97 4-0 2008-09 3-1 Eric Hasseltine, Hank McDowell, Elliot Perry, Michael Wallace 1999-99 2-1 2010-11 1-3 1999-90 4-0 2011-12 3-1
Adam Mazarei Head Athletic Trainer: Jim Scholler 2016-17 VS. GRIZZLIES Director of Communications and Publications: Date Site W/L Score Jason Wallace 12/29/16 Memphis L 80-114 Manager of Communications and Publications: 12/29/16 Memphis L 80-114 Coordinator, Communications and Publications: 12/23/17 OKC W 114-102 Geoff Langham 2/3/17 OKC W 114-102 Coordinator, Communications and Publications: W 103-100 VEX Maggie Yang THUNDER VS. GRIZZLIES ALL-TIME VEX YEAR TOTAL Memphis V 103-100 100-08 1-3 Maggie Yang Second Manger
Head Athletic Trainer: Jim Scholler Director of Communications and Publications: 2016-17 VS. GRIZZLIES Jason Wallace Date Site W/L Score Manager of Communications and Publications: 12/29/16 Memphis L 80-114 11/11/17 OKC W 103-95 2/3/17 OKC W 1103-95 Coordinator, Communications and Publications: Geoff Langham OKC W 114-102 4/5/17 Memphis W 103-95 Coordinator, Communications and Publications: Marger Value W 103-100 100 100 100 Coordinator, Communications and Publications: Marger Value Nemphis W 103-100 100 Coordinator, Communications and Publications: Marger Value Score Value 100 100 100 100 100 100 100 100 100 100 100 100 100 100 100 100 100 100 100 100 100 100 100 100 100 100 100 100 100 100 100 100 100
Director of Communications and Publications: Jason Wallace 2016-17 VS. GRIZZLIES Manager of Communications and Publications: Ross Wooden Date Site W/L Score Coordinator, Communications and Publications: Geoff Langham 1/11/17 OKC W 103-95 Coordinator, Communications and Publications: Maggie Yang 2/3/17 OKC W 114-102 For Coordinator, Communications and Publications: Maggie Yang 2/3/17 OKC W 103-100 THUNDER VS. GRIZZLIES ALL-TIME Memphis L 200-01 3-1 2007-08 1-3 Manager Selfine, Hank McDowell, Elliot Perry, Michael Wallace Television: FOX Sports Southeast 1999-90 2-1 2010-11 1-3 Pete Pranica, Brevin Knight, Sean Tuohy, Rob Fischer, Chris Vernon 2000-01 3-1 2012-13 1-2 2001-02 4-0 2013-14 3-1
Jason Wallace Date Site W/L Score Manager of Communications and Publications: 1/2/29/16 Memphis L 80-114 Nass Wooden 1/11/17 OKC W 103-95 Coordinator, Communications and Publications: 2/3/17 OKC W 114-102 Geoff Langham 4/5/17 Memphis W 103-100 Coordinator, Communications and Publications: W 103-100 Very Memphis W 103-100 Geoff Langham THUNDER VS. GRIZZLIES ALL-TIME Very Memphis
Manager of Communications and Publications: 12/29/16 Memphis L 80-114 Ross Wooden 2/3/17 OKC W 103-95 Coordinator, Communications and Publications: 2/3/17 OKC W 114-102 Geoff Langham 4/5/17 Memphis W 103-100 Coordinator, Communications and Publications: Magie Yang W 103-100 THUNDER VS. GRIZZLIES ALL-TIME GENERAL INFORMATION YEAR TOTAL YEAR TOTAL Name Court: FedExForum (18,119) 1995-96 3-1 2007-08 1-3 Radio: ESPN (92.9 FM/680 AM) 1999-97 4-0 2008-09 3-1 Eric Hassettine, Hank McDowell, Elliot Perry, Michael Wallace 1998-99 2-1 2010-11 1-3 Television: FOX Sports Southeast 1999-00 4-0 2011-12 3-1 Pete Pranica, Brevin Knight, Sean Tuohy, Rob Fischer, 2000-01 3-1 2012-13 1-2 Chris Vernon 201-02 4-0 2013-14 3-1
Ross Wooden 17/17/7 OKC W 103-95 Coordinator, Communications and Publications: Geoff Langham 2/3/17 OKC W 114-102 Coordinator, Communications and Publications: Maggie Yang THUNDER VS. GRIZZLIES ALL-TIME THUNDER VS. GRIZZLIES ALL-TIME GENERAL INFORMATION YEAR TOTAL YEAR TOTAL Nome Court: FedExForum (18,119) 1995-96 3-1 2007-08 1-3 Radio: ESPN (92.9 FM/680 AM) 1997-98 4-0 2008-09 3-1 Eric Hasseltine, Hank McDowell, Elliot Perry, Michael Wallace 1998-99 2-1 2010-11 1-3 Television: FOX Sports Southeast 1999-00 4-0 2011-12 3-1 Pete Pranica, Brevin Knight, Sean Tuohy, Rob Fischer, Chris Vernon 2000-01 3-1 2012-13 1-2
Coordinator, Communications and Publications: Geoff Langham 4/5/17 Memphis W 103-100 Coordinator, Communications and Publications: Maggie Yang THUNDER VS. GRIZZLIES ALL-TIME THUNDER VS. GRIZZLIES ALL-TIME YEAR TOTAL YEAR TOTAL Additionation: 1995-96 3-1 2007-08 1-3 Radio: ESPN (92.9 FM/680 AM) 1997-98 4-0 2008-09 3-1 Eric Hasseltine, Hank McDowell, Elliot Perry, Michael Wallace 1998-99 2-1 2010-11 1-3 Television: FOX Sports Southeast 1999-00 4-0 2011-12 3-1 Pete Pranica, Brevin Knight, Sean Tuohy, Rob Fischer, Chris Vernon 2001-02 4-0 2012-13 1-2
Geoff Langham Coordinator, Communications and Publications: Maggie Yang THUNDER VS. GRIZZLIES ALL-TIME YEAR TOTAL YEAR TOTAL Mome Court: FedExForum (18,119) 1996-97 4-0 2008-09 3-1 Radio: ESPN (92.9 FM/680 AM) 1997-98 4-0 2009-10 2-1 Eric Hasseltine, Hank McDowell, Elliot Perry, Michael Wallace 1998-99 2-1 2010-11 1-3 Television: FOX Sports Southeast 1999-00 4-0 2011-12 3-1 Pete Pranica, Brevin Knight, Sean Tuohy, Rob Fischer, Othris Vernon 2001-02 4-0 2012-13 1-2
Maggie Yang THUNDER VS. GRIZZLIES ALL-TIME GENERAL INFORMATION YEAR TOTAL YEAR TOTAL 1995-96 3-1 2007-08 1-3 Radio: ESPN (92.9 FM/680 AM) 1997-98 4-0 2008-09 3-1 Eric Hasseltine, Hank McDowell, Elliot Perry, Michael Wallace 1998-99 2-1 2010-11 1-3 Pete Pranica, Brevin Knight, Sean Tuohy, Rob Fischer, 2000-01 3-1 2012-13 1-2 Chris Vernon 2001-02 4-0 2013-14 3-1
THUNDER VS. GRIZZLIES ALL-TIME TEAR TOTAL YEAR TOTAL Mome Court: FedExForum (18,119) Radio: ESPN (92.9 FM/680 AM) 1995-96 3.1 2007-08 1-3 Padio: ESPN (92.9 FM/680 AM) 1996-97 4-0 2008-09 3-1 Eric Hasseltine, Hank McDowell, Elliot Perry, Michael Wallace 1998-99 2-1 2010-11 1-3 Television: FOX Sports Southeast 1999-00 4-0 2011-12 3-1 Pete Pranica, Brevin Knight, Sean Tuohy, Rob Fischer, 2000-01 3-1 2012-13 1-2 Chris Vernon 201-02 4-0 2013-14 3-1
GENERAL INFORMATION YEAR 1995-96 TOTAL 3-1 YEAR 2007-08 TOTAL 1-3 Home Court: FedExForum (18,119) 1995-96 3-1 2007-08 1-3 Radio: ESPN (92.9 FM/680 AM) 1997-98 4-0 2008-09 3-1 Eric Hassettine, Hank McDowell, Elliot Perry, Michael Wallace 1998-99 2-1 2010-11 1-3 Television: FOX Sports Southeast 1999-00 4-0 2011-12 3-1 Pete Pranica, Brevin Knight, Sean Tuohy, Rob Fischer, Chris Vernon 2000-102 4-0 2012-13 1-2
GENERAL INFORMATION YEAR 1995-96 TOTAL 3-1 YEAR 2007-08 TOTAL 1-3 Home Court: FedExForum (18,119) 1995-96 3-1 2007-08 1-3 Radio: ESPN (92.9 FM/680 AM) 1997-98 4-0 2008-09 3-1 Eric Hassettine, Hank McDowell, Elliot Perry, Michael Wallace 1998-99 2-1 2010-11 1-3 Television: FOX Sports Southeast 1999-00 4-0 2011-12 3-1 Pete Pranica, Brevin Knight, Sean Tuohy, Rob Fischer, Chris Vernon 2000-102 4-0 2012-13 1-2
Home Court: FedExForum (18,119) 1995-96 3-1 2007-08 1-3 Radio: ESPN (92.9 FM/680 AM) 1996-97 4-0 2008-09 3-1 Eric Hasseltine, Hank McDowell, Elliot Perry, Michael Wallace 1998-99 2-1 2010-11 1-3 Television: FOX Sports Southeast 1999-00 4-0 2011-12 3-1 Pete Pranica, Brevin Knight, Sean Tuohy, Rob Fischer, 2000-01 3-1 2012-13 1-2 Chris Vernon 201-02 4-0 2013-14 3-1
Home Court: FedExForum (18,119) 1996-97 4-0 2008-09 3-1 Radio: ESPN (92.9 FM/680 AM) 1997-98 4-0 2009-10 2-1 Eric Hasseltine, Hank McDowell, Elliot Perry, Michael Wallace 1998-99 2-1 2010-11 1-3 Television: FOX Sports Southeast 1999-00 4-0 2011-12 3-1 Pete Pranica, Brevin Knight, Sean Tuohy, Rob Fischer, 2000-01 3-1 2012-13 1-2 Chris Vernon 2001-02 4-0 2013-14 3-1
Radio: ESPN (92.9 FM/680 AM) 1997-98 4-0 2009-10 2-1 Eric Hasseltine, Hank McDowell, Elliot Perry, Michael Wallace 1998-99 2-1 2010-11 1-3 Television: FOX Sports Southeast 1999-00 4-0 2011-12 3-1 Pete Pranica, Brevin Knight, Sean Tuohy, Rob Fischer, 2000-01 3-1 2012-13 1-2 Chris Vernon 2001-02 4-0 2013-14 3-1
Eric Hassettine, Hank McDowell, Elliot Perry, Michael Wallace 1998-99 2-1 2010-11 1-3 Television: FOX Sports Southeast 1999-00 4-0 2011-12 3-1 Pete Pranica, Brevin Knight, Sean Tuohy, Rob Fischer, 2000-01 3-1 2012-13 1-2 Chris Vernon 2001-02 4-0 2013-14 3-1
Pete Pranica, Brevin Knight, Sean Tuohy, Rob Fischer, 2000-01 3-1 2012-13 1-2 Chris Vernon 2001-02 4-0 2013-14 3-1
Chris Vernon 2001-02 4-0 2013-14 3-1
Team Colors: Memphis Midnight, Beale Street Blue, 2002-03 3-1 2014-15 1-3
Smoke Blue, Grizzlies Gold 2003-04 3-1 2015-16 2-1
Smoke Blue, Grizzlies Gold 2003-04 3-1 2015-16 2-1 2004-05 3-0 2016-17 3-1
2005-06 1-3 Totals 56-26
2006.07 2.1 volver 20.2
LARGEST WINNING MARGIN 2000-07 2-1 Vs. Validouver 20-3 OKC: 40 4/3/98 at Vancouver 138-98 vs. Memphis 36-23
Memphis: 34 12/29/16 at Memphis 80-114
CURRENT STREAKS VS. GRIZZLIES
SITE LAST WIN SCORE LAST LOSS SCORE STREAK
At Home 2/3/17 114-102 11/7/14 89-91 Won 4
At Memphis 4/5/17 103-100 12/29/16 80-114 Won 1 Overall 4/5/17 103-100 12/29/16 80-114 Won 3
Overall 4/3/17 103-100 12/23/10 00-114 W013
ALL-TIME OKLAHOMA CITY VS. MEMPHIS
11/29/08 OKC @ MEM W 111-103 11/14/12 OKC vs MEM L 97-107
12/10/08 OKC vs MEM L 102-108 1/31/13 OKC vs MEM W 106-89
12/10/08 OKC vs MEM L 102-108 1/31/13 OKC vs MEM W 106-89 1/28/09 OKC vs MEM W 114-102 (OT) 3/20/13 OKC @ MEM L 89-90 (OT)
12/10/08 OKC vs MEM L 102-108 1/31/13 OKC vs MEM W 106-89 1/28/09 OKC vs MEM W 114-102 (OT) 3/20/13 OKC @ MEM L 89-90 (OT) 2/28/09 OKC @ MEM W 99-92 2012-13 Overall 1-2 Home 1-1 Road 0-1 2008-09 Overall 3-1 Home 1-1 Road 2-0
12/10/08 OKC vs MEM 1/12/108 1/31/13 OKC vs MEM W 106-89 1/28/09 OKC vs MEM W 114-102 (OT) 3/20/13 OKC @ MEM L 89-90 (OT) 2/28/09 OKC @ MEM W 99-92 2012-13 Overall 1-2 Home 1-1 Road 0-1 2008-09 Overall 3-1 Home 1-1 Road 2-0 12/11/13 OKC @ MEM W 116-100
12/10/08 OKC vs MEM L 102-108 1/31/13 OKC vs MEM W 106-89 1/28/09 OKC vs MEM W 114-102 (OT) 3/20/13 OKC vs MEM L 89-90 (OT) 2/28/09 OKC @ MEM W 99-92 2012-13 Overall 1-2 Home 1-1 Road 0-1 2008-09 Overall 3-1 Home 1-1 Road 2-0 12/11/13 OKC @ MEM W 116-100 12/11/09 OKC @ MEM W 102-94 1/14/14 OKC MEM L 87-90
12/10/08 OKC vs MEM L102-108 1/31/13 OKC vs MEM W 106-89 1/28/09 OKC vs MEM W 114-102 (OT) 3/20/13 OKC ws MEM L89-90 (OT) 2/28/09 OKC @ MEM W 99-92 2012-13 Overall 1-2 Home 1-1 Read 9-1 2008-09 Overall 3-1 Home 1-1 Read 9-0 12/11/13 OKC @ MEM W 116-100 12/11/09 OKC @ MEM W 102-94 1/1/4/14 OKC @ MEM L87-90 1/22/10 OKC @ MEM L84-86 2/3/14 OKC W EM W 86-77 4/14/10 OKC ws MEM W 114-105 2/28/14 OKC vs MEM W 113-107
12/10/08 OKC vs MEM L 102-108 1/31/13 OKC vs MEM W 106-89 1/28/09 OKC vs MEM W 114-102 (OT) 3/20/13 OKC @ MEM L 89-90 (OT) 2/28/09 OKC @ MEM W 99-92 2012-13 Overall 1-2 Home 1-1 Road 0-1 2008-09 Overall 3-1 Home 1-1 Road 2-0 12/11/13 OKC @ MEM W 116-100 12/11/09 OKC @ MEM W 102-94 1/14/14 OKC @ MEM L 87-90 1/22/10 OKC @ MEM L 84-86 2/3/14 OKC vs MEM W 86-77
12/10/08 OKC VS MEM L 102-108 1/31/13 OKC vs MEM W 106-89 1/28/09 OKC vs MEM W 114-102 (OT) 3/20/13 OKC ws MEM L 89-90 (OT) 2/28/09 OKC @ MEM W 99-92 2012-13 Overall 3-1 Home 1-1 Road 9-1 2008-09 Overall 3-1 Home 1-1 Road 2-0 12/11/13 OKC @ MEM W 106-99 1/22/10 OKC @ MEM W 102-94 1/1/4/14 OKC @ MEM W 86-77 1/22/10 OKC vs MEM L 84-86 2/3/14 OKC vs MEM W 86-77 4/14/10 OKC vs MEM W 114-105 2/28/14 OKC vs MEM W 113-107 2009-10 Overall 2-1 Home 1-0 Road 1-1 2013-14 Overall 2-1 Home 2-0 Road 1-1
12/10/08 OKC VS MEM L 102-108 1/31/13 OKC vs MEM W 106-89 1/28/09 OKC vs MEM W 114-102 (OT) 3/20/13 OKC vs MEM L 89-90 (OT) 2/28/09 OKC @ MEM W 99-92 2012-13 Overall 1-2 Home 1-1 Road 0-1 2008-09 Overall 3-1 Home 1-1 Road 2-0 12/11/13 OKC @ MEM W 102-94 1/22/10 OKC @ MEM W 102-94 1/1/4/14 OKC @ MEM L 87-90 1/22/10 OKC W MEM W 102-94 1/1/4/14 OKC W EM L 87-90 1/2/11/10 OKC W EM W 114-105 2/3/14 OKC W EM W 86-77 2/09-10 Overall 2-1 Home 1-9 Road 1-1 2013-14 Overall 3-1 Home 2-9 Road 1-1 113/171 OVerall 2-1 Home 1-9 Road 1-1 1/4/11 OKC W MEM W 109-100 1/3/1/15 OKC W EM
12/10/08 OKC vs MEM L 102-108 1/31/13 OKC vs MEM W 106-89 1/28/09 OKC vs MEM W 114-102 (OT) 3/20/13 OKC vs MEM L 89-90 (OT) 2/28/09 OKC @ MEM W 99-92 2012-13 Overall 1-2 Home 1-1 Read 9-1 2008-09 Overall 3-1 Home 1-1 Read 9-0 1/2/11/13 OKC @ MEM W 116-100 12/11/09 OKC @ MEM W 102-94 1/1/4/14 OKC @ MEM L 87-90 1/22/10 OKC @ MEM W 112-94 2/3/14 OKC Vs MEM L 87-90 1/22/10 OKC @ MEM W 112-94 2/3/14 OKC Vs MEM L 87-90 1/22/10 OKC @ MEM W 112-105 2/2/3/14 OKC Vs MEM W 86-77 2009-10 Overall 2-1 Home 1-0 Road 1-1 2013-14 OKC
12/10/08 OKC vs MEM L 102-108 1/31/13 OKC vs MEM W 106-89 1/28/09 OKC vs MEM W 114-102 (OT) 3/20/13 OKC vs MEM L 89-90 (OT) 208-09 Overall 3-1 Home 1-1 Road 0-1 10/2-108 1/2/11/13 OKC MEM L 89-90 (OT) 12/21/0 OKC @ MEM W 102-94 1/1/14/14 OKC MEM W 116-100 1/2/11/09 OKC @ MEM L 84-86 2/3/14 OKC vs MEM W 86-77 4/14/10 OKC @ MEM W 114-105 2/28/14 OKC vs MEM W 113-107 209-10 Overall 2-1 Home 1-9 Road 1-1 2013-14 Overall 3-1 Home 2-9 Read 1-1 1/4/11 OKC @ MEM L 105-110 11/7/14 OKC vs MEM L 89-91 1/8/11 OKC vs MEM <
12/10/08 OKC vs MEM L 102-108 1/31/13 OKC vs MEM W 106-89 1/28/09 OKC vs MEM W 114-102 (OT) 3/20/13 OKC vs MEM L 89-90 (OT) 208-09 OKC @ MEM W 99-92 2012-13 Overall 1-2 Home 1-1 Road 9-1 1201/10 OKC @ MEM W 102-94 1/14/14 OKC @ MEM L 87-90 1/22/10 OKC @ MEM W 102-94 1/14/14 OKC @ MEM L 87-90 1/22/10 OKC @ MEM W 116-105 2/2/3/14 OKC vs MEM W 116-100 1/2/11/10 OKC @ MEM W 114-105 2/2/3/14 OKC vs MEM W 113-107 2009-10 Overall 2-1 Home 1-0 Road 1-1 2013-14 OKC vs MEM W 105-100 1/3/1/15 OKC Vs MEM L 40-91 2/3/1/1 0/2/3/11/1
12/10/08 OKC VS MEM L 102-108 1/31/13 OKC VS MEM W 106-89 1/28/09 OKC VS MEM W 114-102 (OT) 3/20/13 OKC VS MEM L 89-90 (OT) 2/28/09 OKC W MEM W 99-92 2012-13 Overall 1-2 Home 1-1 Road 0-1 2008-09 Overall 3-1 Home 1-1 Road 2-0 12/11/109 OKC @ MEM W 99-92 1/22/10 OKC @ MEM W 102-94 1/1/4/14 OKC @ MEM L 87-90 1/22/10 OKC W MEM L 94-86 2/3/14 OKC VS MEM W 86-77 1/14/10 OKC VS MEM W 114-105 2/28/14 OKC VS MEM W 113-107 2009-10 Overall 2-1 Home 1-0 NCC W EM W 109-100 1/3/1/5 OKC W EM K 89-91 1/8/11 OKC VS MEM L 101-105 (OT) 2/11
12/10/08 OKC vs MEM L 102-108 1/31/13 OKC vs MEM W 106-89 1/28/09 OKC vs MEM W 114-102 (OT) 3/20/13 OKC vs MEM L 89-90 (OT) 208-09 Overall 3-1 Home 1-1 Road 2-0 1/2/11/09 OKC @ MEM W 99-92 2012-13 Overall 1-2 Home 1-1 Road 0-1 12/21/10 OKC @ MEM W 102-94 1/14/14 OKC @ MEM L 87-90 1/22/10 OKC @ MEM W 112-94 1/14/14 OKC W EM L 87-90 1/22/10 OKC @ MEM W 114-105 2/28/14 OKC Vs MEM W 116-100 1/2/11/10 OKC @ MEM W 114-105 2/28/14 OKC Vs MEM W 113-107 2009-10 Overall 2-1 Home 1-0 Road 1-1 2013-14 OKC Vs MEM L 89-91 1/4/11 OKC W MEM <

OKC OKC OKC

OKC

2016-17 Overall 3-1 Home 2-0 Road 1-1

@

vs vs @

12/19/16 1/11/17

2/3/17

4/5/17

L 80-114 W 103-95 W 114-102

W 103-100

MEM

MEM

MEM

MEM



MIAMI HEAT 601 Biscayne Blvd. Miami, FL 33132 • 786-777-4328

2016-17 VS. HEAT

Site

OKC

Miami

3/23/18

4/9/18

Date

11/7/16

12/27/16

2017-18 VS. HEAT (ALL TIMES CENTRAL)

W/L

W

W

at Miami

Score

97-85

106-94

at OKC

Friday

Monday



7:00 p.m.

6:30 p.m.

DIRECTORY

Managing General Partner: Micky Arison President: Pat Riley Head Coach: Erik Spoelstra Assistant Coaches: Dan Craig, Juwan Howard Head Athletic Trainer: Jay Sabol Vice President, Sports Media Relations: Tim Donovan

GENERAL INFORMATION

	INERAL INFORMATION	THUNDE	R VS. HEAT AL	L-TIME	
) The Ticket (AM 790/FM 104.3 HD-2)	YEAR	TOTAL	YEAR	TOTAL
Mike Inglis	John Crotty, Jonathan Zaslow, Tommy Tighe, Ron	1988-89	4-0	2003-04	0-2
Rothstein	, , , , , , , , , , , , , , , , , , , ,	1989-90	2-0	2004-05	2-0
	adio: WAQI (710 AM)	1990-91	2-0	2005-06	0-2
	da, Joe Pujala	1991-92	1-1	2006-07	0-2
	: FOX Sports Sun	1992-93	1-1	2007-08	1-1
	Tony Fiorentino, Jason Jackson, John Crotty, Will	1993-94	1-1	2008-09	0-2
		1994-95	2-0	2009-10	2-0
	n Rothstein	1995-96	2-0	2010-11	1-1
Team Cold	ors: Red, Yellow, Black, White	1996-97	2-0	2011-12	1-1
		1997-98	2-0	2012-13	0-2
		1998-99	Did Not Play	2013-14	1-1
LADOES	T WINNING MARGIN	1999-00	1-1	2014-15	2-0
		2000-01	1-1	2015-16	1-1
OKC:	32 1/12/96 at Seattle 113-81	2001-02	0-2	2016-17	2-0
Miami:	22 2/20/14 at OKC 81-103	2002-03	2-0	Totals	36-22

CURRENT STREAKS VS. HEAT

SITE	LAST WIN	SCORE	LAST LOSS	SCORE	STREAK
At Home	11/7/16	97-85	2/20/14	81-103	Won 3
At Miami	12/27/16	106-94	12/3/15	95-97	Won 1
Overall	12/27/16	106-94	12/3/15	95-97	Won 3

ALL-TIME OKLAHOMA CITY VS. MIAMI

12/6/08 OKC @ MIA 1/18/09 OKC vs MIA 2008-09 Overall 0-2 Home 0-1 Road 0-1	L 99-105 L 94-104	12/25/12 OKC @ MI 2/14/13 OKC vs MI 2012-13 Overall 0-2 Home 0-1 Road	A L 100-110
11/17/09 OKC @ MIA 1/16/10 OKC vs MIA 2009-10 Overall 2-0 Home 1-0 Road 1-0	W 100-87 W 98-80	1/29/14 OKC @ MI 2/20/14 OKC vs MI 2013-14 Overall 1-1 Home 0-1 Road	A L 81-103
1/30/11 OKC vs MIA 3/16/11 OKC @ MIA 2010-11 Overall 1-1 Home 0-1 Road 1-0	L 103-108 W 96-85	1/20/15 OKC @ MI 3/22/15 OKC vs MI 2014-15 Overall 2-0 Home 1-0 Road	A W 93-75
3/25/12 OKC vs MIA 4/4/12 OKC @ MIA 2011-12 Overall 1-1 Home 1-0 Road 0-1	W 103-87 L 93-98	12/3/15 OKC @ MI 1/17/16 OKC vs MI 2015-16 Overall 1-1 Home 1-0 Road	A W 99-74
	363	11/7/16 OKC vs MI 12/27/16 OKC @ MI 2016-17 Overall 2-0 Home 1-0 Road	A W 106-94

2011-12 Overall 3-1 Home 1-1 Road 2-0



11/20/10

4/13/11

4/9/12

OKC

OKC

2010-11 Overall 1-1 Home 0-1 Road 1-0

2011-12 Overall 1-0 Home 0-0 Road 1-0

@

VS

OKC @ MIL

MIL

MIL

W 82-81

W 109-89

L 106-110 (OT)

MILWAUKEE BUCKS

BMO HARRIS BRADLEY CENTER 1001 N. Fourth Street Milwaukee, WI 53203 • 414-227-0500



1	DIRECT	OPY	6. N	2016-17 V	S. BUCKS (ALL TIN	IES CENT	RAL)
Owners: Wes Edens				1/2/17	Monday		Milwaukee	
General Manager: J			- C	4/4/17	Tuesday	at	Oklahoma	City 7:00 p.m
Head Coach: Jason		- 10 C	- X				1.0	
Assistant Coaches		ric Hughes Gra	a Fostor	2015-16 V	S. BUCKS			
Sean Sweeney, Stac		inc nugries, Gre	eg Foster,	Date	Site	W/L	Score	
Head Athletic Train				12/29/15	OKC	W	131-123	
Vice President of P				3/6/16	Milwaukee	W	104-96	
Public Relations As			in the second seco	1.000	0.000			
Fublic Relations As	Sistant. Line i	COMPECK		THUNDE	ER VS. BU	CKS A	LL-TIME	
				YEAR	TOTAL		YEAR	TOTAL
				1968-69	5-3		1992-93	2-0
				1969-70	1-5		1993-94	2-0
			100	1970-71	1-5		1994-95	2-0
CENED		ORMATI	ON	1971-72	0-6		1995-96	2-0
				1972-73	1-5		1996-97	1-1
Home Court: BMO H	larris Bradley	Center (18,717)		1973-74	2-4		1997-98	1-1
Radio: 620 WTMJ				1974-75	3-1		1998-99	0-1
Ted Davis, Dennis Kr				1975-76	3-2		1999-00	1-1
Television: FOX Spo				1976-77	3-1		2000-01	2-0
Jim Paschke, Gus Jo	1977-78	3-1		2001-02	2-0			
Team Colors: Good	1978-79	2-2	1.00	2002-03	1-1			
Great Lakes Blue, Bu	icks Black			1979-80	4-2		2003-04	1-1
				1980-81	0-2		2004-05	1-1
	- /	1.1	1.0	1981-82 1982-83	2-0 2-0		2005-06	1-1
				1962-65	2-0		2006-07 2007-08	1-1 1-1
				1983-84	0-2		2007-08	0-2
				1985-86	0-2		2000-09	1-1
LARGEST WINN	NG MARGI	N		1986-87	0-2		2010-11	1-1
OKC: 31	1/22/91	at Seattle	132-101	1987-88	1-1		2011-12	1-0
Milwaukee: 44	12/19/72	at Milwaukee	77-121	1988-89	1-1		2012-13	1-1
				1989-90	0-2		2013-14	2-0
				1989-90	0-2		2014-15	1-1
				1990-91	1-1		2015-16	2-0
	100		100	1991-92	1-1		Totals	68-67
CURRENT STREAK			A	A	S. 199			
SITE LAST		ORE	LAST LOSS	SCO		STRE/		
At Home 12/29/		-123	4/17/13	89-95		Won 3		
At Milwaukee 3/6/16 Overall 3/6/16	104 104		11/11/14 11/11/14	78-85 78-85		Won 1 Won 3		
Overall 3/6/16	104	-96	11/11/14	/8-85)	won 3		
ALL-TIME OKLA	HOMA CITY	VS. MILWAL	JKEE					
10/29/08 OKC	vs MIL	L 87-98	100	3/30/13				W 109-99
4/11/09 OKC	@ MIL	L 98-115		4/17/13				L 89-95
2008-09 Overall 0-2	Home 0-1 Road 0-	1		2012-13	Overall 1-1 Ho	me 0-1 Ro	ad 1-0	
11/27/09 OKC	vs MIL	W 108-90		11/16/13	окс	a 1	MIL .	W 92-79
1/2/109 OKC	@ MIL	L 97-103		1/11/14	OKC	vs I		W 101-85
2009-10 Overall 1-1				2013-14	Overall 2-0 Ho	me 1-0 Ro	ad 1-0	
					1			

11/11/14

12/29/15

3/6/16

12/9/14

OKC

OKC

OKC

2014-15 Overall 1-1 Home 1-0 Road 0-1

OKC @

2015-16 Overall 2-0 Home 1-0 Road 1-0

@

VS

VS

MIL

MIL

MIL

MIL

L 78-85

W 114-101

W 131-123

W 104-96



Radio: WCCO-AM 830

Television: Fox Sports North

37

37

1/15/16

1/27/16

1/27/16

Dave Benz, Jim Peterson

Alan Horton

OKC:

At Home

Overall

At Minnesota

Minnesota: 42

MINNESOTA TIMBERWOLVES TARGET CENTER 600 First Avenue North

Minneapolis, MN 55403 • 612-673-1600



5:00 p.m.

7:00 p.m.

7:00 p.m.

7:00 p.m.

2016-17 VS. TIMBERWOLVES (ALL TIMES CENTRAL)

at Oklahoma City

at Oklahoma City

at Minnesota

at Minnesota

Score

101-96

113-93

96-99

126-123

DIRECTORY **Owner:** Glen Taylo

DIRECTORI	11/5/10		
Owner: Glen Taylor	11/5/16	Saturday	
	12/25/16	Sunday	at C
President of Basketball Operations/Head Coach:	1/13/17	Friday	at M
Tom Thibodeau	4/11/17	Tuesday	
Assistant Coaches: Andy Greer, Ryan Saunders,		ruesuay	ativ
Rick Brunson		XIII-	
Director of Medical Operations/Head Athletic Trainer:			
Gregg Farnam	2015-16 v	s. TIMBERW	OLVES
Vice President of Communications: Brad Ruiter	Date	Site	W/L
Senior Public Relations Manager: Aaron Seehusen	1/12/16	Minnesota	W
Communications Manager: Dan Bell	1/15/16	OKC	W
	1/27/16	Minnesota	W
Public Relations Coordinator: Alex King	3/11/16	OKC	1.5

GENERAL INFORMATION THUNDER VS. TIMBERWOLVES ALL-TIME Home Court: Target Center (19,356) YEAR TOTAL YEAR TOTAL 1989-90 3-1 2003-04 1-3 1990-91 2-2 2004-05 3-1 2005-06 1991-92 4-0 2-2 1992-93 4-0 2006-07 3-1 Team Colors: Blue, Green, Silver 1993-94 2007-08 4-0 3-1 1994-95 4-0 2008-09 2-2 1995-96 4-0 2009-10 4-0 1996-97 4-0 2010-11 4-0 LARGEST WINNING MARGIN 1997-98 3-1 2011-12 3-0 1998-99 2012-13 2-2 at Seattle 130-93 1-2 1999-00 2013-14 at Seattle 124-87 2-2 3-1 2000-01 2014-15 4-0 at Minnesota 87-129 1-3 2001-02 2-2 2015-16 3-1 2002-03 2-2 Totals 77-29 CURRENT STREAKS VS. TIMBERWOLVES 113-93 96-99 Lost 1 3/11/16 126-123 11/1/13 81-100 Won 5 126-123 11/1/13 81-100 Lost 1

ALL-TIME OKLAHOMA CITY VS. MINNESOTA

2/14/96

12/5/92

1/7/09

11/2/08 11/28/08 1/7/09 3/22/09	OKC OKC OKC OKC	vs vs @@	MIN MIN MIN MIN	W 88-85 L 103-105 L 87-129 W 97-90	12/20/12 1/9/13 2/22/13 3/29/13	OKC OKC OKC OKC	@ vs vs @	MIN MIN MIN MIN	L 93-99 W 106-84 W 127-111 L 93-101
2008-09					2012-13	Overall 2-2	Home 2-	0 Road 0-2	
1/20/10 2/21/10 2/26/10 4/4/10	OKC OKC OKC OKC	@@ vs vs	MIN MIN MIN MIN	W 94-92 W 109-107 W 109-92 W 116-108	11/1/13 12/1/13 1/4/14 2/5/14	OKC OKC OKC OKC	@ vs @ vs	MIN MIN MIN MIN	L 81-100 W 113-103 W 115-111 W 106-97
2009-10		lome 2-0			2013-14	Overall 3-1	Home 2-	0 Road 1-1	
11/22/10 12/8/10 1/26/11 3/25/11	OKC OKC OKC OKC	∨s @@	MIN MIN MIN MIN	W 117-107 W 111-103 W 118-117 (OT) W 111-103	12/12/14 1/26/15 3/13/15 4/15/15	OKC OKC OKC OKC	@ vs vs @	MIN MIN MIN MIN	W 111-92 W 92-84 W 113-99 W 138-113
2010-11	Overall 4-0	lome 2-0	Road 2-0		2014-15	Overall 4-0	Home 2-	0 Road 2-0	
12/26/11 3/23/12 4/14/12 2011-12	OKC OKC OKC Overall 3-0	@ VS @ Home 1-0	MIN MIN MIN Road 2-0	W 104-100 W 149-140 (2OT) W 115-110	1/12/16 1/15/2016 1/27/2016 3/11/2016	OKC OKC OKC OKC	@ vs @ vs	MIN MIN MIN MIN	W 101-96 W 113-93 W 126-123 L 96-99
					2015-16	Overall 3-1	Home 1-	1 Road 2-0	



NEW ORLEANS PELICANS

5800 Airline Drive Metairie, LA 70003 • 504-593-4700

11/20/17

2/2/18

4/1/18

Date

12/4/16

1/25/17

2/26/17

12/21/16

Alvin Gentry

Head Coach

at New Orleans

at New Orleans

Score

101-92

121-110

114-105

118-110

at OKC

W/L

w

W

W

W

7:00 p.m.

8:00 p.m.

5:00 p.m.

2017-18 VS. PELICANS (ALL TIMES CENTRAL)

Monday

Friday

2016-17 VS. PELICANS

Site

OKC

OKC

Sunday

New Orleans

New Orleans

THUNDER VS. PELICANS ALL-TIME

DIRECTORY

Owner: Tom Benson
General Manager: Dell Demps
Head Coach: Alvin Gentry
Assistant Coaches: Darren Erman, Chris Finch, Fred
Vinson, Kevin Hanson, Jamelle McMillan, Elvis Valcarcel
Head Athletic Trainer: Duane Brooks
Director of Basketball Communications: Matt Ryan
Basketball Communications Manager: Will McClaran
Basketball Communications Coordinator: Chris Trahant

GENERAL INFORMATION

GEN	ER/	AL INF	ORMATI	ON	YEAR	TOTAL	YEAR	TOTAL
Home Court:					1988-89	1-1	2004-05	3-0
Radio: WRNO		0	,		1989-90	4-0	2005-06	1-3
Sean Kelley, J					1990-91	2-0	2006-07	2-2
			ans		1991-92	1-1	2007-08	0-3
Television: Fox Sports New Orleans Joel Myers, David Wesley, Jen Hale Team Colors: Blue, Gold, Red				1992-93	1-1	2008-09	0-4	
				1993-94	2-0	2009-10	2-1	
ream colors:	Blue,	Gold, Red	2		1994-95	0-2	2010-11	3-1
					1995-96	2-0	2011-12	3-0
				100	1996-97	0-2	2012-13	4-0
					1997-98	1-1	2013-14	2-1
					1998-99	Did Not Play	2014-15	1-3
LARGEST V	VINNI	NG MARG	SIN		1999-00	1-1	2015-16	2-1
OKC:	40	11/7/89	at Seattle	128-88	2000-01	2-0	2016-17	4-0
New Orleans:	31	1/16/08	at New Orleans	92-123	2001-02	1-1	Totals	47-31
			X		2002-03	0-2	vs. Charlotte	18-10
					2003-04	2-0	vs. New Orleans	29-21

SITE	LAST WIN	SCORE	LAST LOSS	SCORE	STREAK
At Home	2/26/17	118-110	2/6/15	113-116	Won 4
At New Orlea	ns 1/25/17	114-105	2/25/16	119-123	Won 2
Overall	2/26/17	118-110	2/25/16	119-123	Won 4

ALL-TIME OKLAHOMA CITY VS. NEW ORLEANS

11/21/08 OKC vs NOH L 80-1 11/22/08 OKC @ NOH L 97-1 2/17/09 OKC vs NOH L 98-1 3/7/09 OKC @ NOH L 98-1 2008-09 Overall 0-4 Home 0-2 Road 0-2	09 12/1/12 OKC @ NOH W 100-79 00 12/12/12 OKC vs NOH W 92-88
1/6/10 OKC vs NOH L 92-9 2/3/10 OKC @ NOH W 103 3/10/10 OKC vs NOH W 98-1 2009-10 Overall 2-1 Home 1-1 Read 1-0	-99 4/11/14 OKC vs NOP W 116-94
11/29/10 OKC vs NOH W 95-4 12/10/10 OKC @ NOH W 97-4 1/24/11 OKC @ NOH L 89-9 2/2/11 OKC vs NOH W 104 2010-11 Overall 3-1 Home 2-9 Road 1-1	92 12/21/14 OKC vs NOP L 99-101 1 2/4/15 OKC @ NOP W 102-91
1/11/12 OKC @ NOH W 95- 1/25/12 OKC vs NOH W 101 2/20/12 OKC vs NOH W 101 2011-12 Overall 30 Home 2-0 Read 1-0	-91 2/11/16 OKC vs NOP W 121-95
	12/4/16 OKC vs NOP W 101-92 12/21/16 OKC @ NOP W 121-110 1/25/17 OKC @ NOP W 114-105 2/26/17 OKC vs NOP W 118-110 2016-17 Overall 4-0 Home 2-0 Road 2-0



Company: James L. Dolan

Ed Cohen, Brendan Brown

Television: MSG Network

Associate Head Coach: Kurt Rambis

Head Athletic Trainer: Roger Hinds

President: Steve Mills Head Coach: Jeff Hornacek

Jerry Sichting

Executive Chairman, The Madison Square Garden

Assistant Coaches: Howard Eisley, Corey Gaines,

Vice President, Public Relations: Jonathan Supranowitz

NEW YORK KNICKS MADISON SQUARE GARDEN

Two Pennsylvania Plaza New York, NY 10121 • 212-465-6471

DIRECTORY

2017-18 VS	S. KNICKS (AL	L TIMES CENTRAL	.)
10/19/17	Thursday	at OKC	7:00 p.m.
12/16/17	Saturday	at New York	6:30 p.m.
2016-17 VS	S. KNICKS		
Date	Site W	//I Score	

112-103

116-105

2000-01

2004-05

2005-06

2006-07

2007-08

2008-09

2009-10

2010-11

2011-12

TOTAL

0-2

1-1

1-1

2-0

1-1

2-0

1-1

Did Not Play

0-2

1-1

2-0

0-2

1-1

2-0

1-1

2-0

1-1

1-0

Jeff Hornacek

Head Coach

THUNDER VS. KNICKS ALL-TIME YEAR TOTAL YEAR 1967-68 3-4 1991-92 1968-69 0-6 1992-93 1969-70 2-4 1993-94 1970-71 3-2 1994-95 **GENERAL INFORMATION** 1971-72 2-3 1995-96 Home Court: Madison Square Garden (19,812) 1972-73 0-4 1996-97 Radio: ESPN Radio (98.7 FM) 0-4 1973-74 1997-98 1974-75 2-2 1998-99 1975-76 1999-00 4-0

11/28/16

2/15/17

New York

2-1

1-2

2-2

2-0

0-2

2-0

1-1

1-1

0-2

OKC

W

W

Mike Breen, Walt Frazier, Rebecca Harlow 1976-77 1977-78 Team Colors: Orange, Blue, White 1978-79 1979-80 1980-81 1981-82 1982-83 1983-84 1984-85 LARGEST WINNING MARGIN

OKC: New York:	29 34	12/25/13 11/3/67	at New York at Seattle	123-94 100-134	1985-86 1986-87	1-1 2-0	2012-13 2013-14	1-1 2-0
New TOR.	54	11/3/07	al Seallie	100-134	1987-88	2-0	2014-15	1-1
					1988-89	1-1	2015-16	1-1
					1989-90	1-1	2016-17	2-0
					1990-91	1-1	Totals	63-65

CURRENT STREAKS VS. KNICKS

SITE	LAST WIN	SCORE	LAST LOSS	SCORE	STREAK
At Home	2/15/17	116-105	11/20/15	90-93	Won 1
At New York	11/28/16	112-103	1/28/15	92-100	Won 2
Overall	2/15/17	116-105	11/20/15	90-93	Won 1

ALL-TIME OKLAHOMA CITY VS. NEW YORK

11/14/08 OKC @ NYK	L 106-116	3/7/13	OKC	@ NY	
1/6/09 OKC vs NYK	W 107-99	4/7/13	OKC	vs NY	′K L 120-125
2008-09 Overall 1-1 Home 1-0 Road 0-1	ALC: NO	2012-13	Overall 1-1 H	ome 0-1 Road	± 1-0
1/11/10 OKC vs NYK	W 106-88	12/25/13	OKC	@ NY	
2/20/10 OKC @ NYK	W 121-118 (OT)	2/9/14	OKC	vs NY	′K W 112-100
2009-10 Overall 2-0 Home 1-0 Road 1-0		2013-14	Overall 2-0 H	ome 1-0 Road	± 1-0
12/22/10 OKC @ NYK	L 98-112	11/28/14	окс	vs NY	′K W 105-78
1/22/11 OKC vs NYK	W 101-98	1/28/15	OKC	@ NY	
2010-11 Overall 1-1 Home 1-0 Road 0-1		2014-15	Overall 1-1 H	0	
1/14/12 OKC vs NYK	W 104-92	11/20/15	окс	vs NY	′K L 90-93
2011-12 Overall 1-0 Home 1-0 Road 0-0		1/26/16	OKC	@ NY	
			Overall 1-1 H	0	,
	No. No.	11/28/16	окс	@ NY	K W 112-103
		2/15/17	OKC	VS NY	
			Overall 2-0 H		
		2010 11	01010112 0 11	onne i e nout	



Senior Chairman: Rich DeVos

Head Coach: Frank Vogel

Jay Hernandez, Matt Hill

Athletic Trainer: Keon Weise

General Manager: John Hammond

DIRECTORY

GENERAL INFORMATION

President of Basketball Operations: Jeff Weltman

Assistant Coaches: Chad Forcier, Corliss Willliamson,

Chief Communications Officer: Joel Glass

Home Court: Amway Center (18,846)

Radio: ESPN 580 Orlando (580 AM)

Dennis Neumann, Richie Adubato

ORL

W 105-102

2011-12 Overall 2-0 Home 1-0 Road 1-0

vs @

OKC

3/1/12

ORLANDO MAGIC

AMWAY CENTER 8701 Maitland Summit Blvd. Orlando, FL 32810 • 407-916-2400

11/29/17

2016-17 VS. MAGIC

Site

OKC

Orlando

THUNDER VS. MAGIC ALL-TIME

TOTAL

2-0

3-1

1-1

2-0

2/26/18

Date

11/13/16

3/29/17

YEAR

1989-90

1990-91

1991-92

1992-93



6:00 p.m.

7:00 p.m.

TOTAL

2-0

1-1

1-1

0-2



PHILADELPHIA 76ERS WELLS FARGO CENTER

3601 South Broad Street Philadelphia, PA 19148 • 215-339-7666

Brett Brown Head Coach

2017-18 VS. 76ERS (ALL TIMES CENTRAL)



DIRECTORY

	IKELI	UKI				TIMES CENTRAL)				
Co-Managing Owne	r: Josh Harris			12/15/17	Friday	at Philadelphia	6:00 p.m.			
Co-Managing Owne				1/28/18	Sunday	at OKC	5:00 p.m.			
Presdient of Basket			angelo							
Head Coach: Brett B		Jila. Diyan Ook	angelo	2016-17 V						
Assistant Coach: Ji		aud Diaraa Kau	in Vouna	Date		V/L Score				
			nn roung,	10/26/16	Philadelphia V					
Billy Lange, John Tov				3/22/17	OKC V	V 122-97				
Head Athletic Traine										
Public Relations: Da		Patrick Rees, Re	ob King, Lara	THUNDER VS. 76ERS ALL-TIME						
Toscani Weems, Zac	k Neiner			YEAR	TOTAL	YEAR	TOTAL			
			6 N	1967-68	0-7	1992-93	1-1			
				1968-69	0-6	1993-94	2-0			
				1969-70	6-0	1994-95	2-0			
			100	1970-71	2-3	1995-96	2-0			
				1971-72	1-4	1996-97	2-0			
CENED		ODAAT	ION	1972-73	3-1	1997-98	2-0			
GENER/				1973-74	4-0	1998-99	1-0			
Home Court: Wells F		(20,328)		1974-75	2-2	1999-00	0-2			
Radio: The Fanatic (95.7 FM)			1975-76	2-2	2000-01	1-1			
Tom McGinnis				1976-77	2-2	2001-02	1-1			
Television: NBC Spo	orts Philadelp	hia:		1977-78	1-3	2002-03	1-1			
Mark Zumoff, Alaa Ab				1978-79	3-1	2003-04	1-1			
Team Colors: Red, V		· · · · · · · ·		1979-80	1-1	2004-05	1-1			
				1980-81	0-2	2005-06	1-1			
	1.1			1981-82	0-2	2006-07	0-2			
				1982-83	0-2	2007-08	0-2			
				1983-84	1-1	2008-09	1-1			
				1984-85	0-2	2009-10	2-0			
		1000		1985-86	1-1	2010-11	2-0			
LARGEST WINNI			Salar	1986-87	0-2	2011-12	1-0			
OKC: 56	3/6/93	at Seattle	149-93	1987-88	1-1	2012-13	2-0			
Philadelphia: 38	12/20/67	at Seattle	122-160	1988-89	1-1	2013-14	2-0			
				1989-90	1-1	2014-15	2-0			
				1990-91	1-1	2015-16	2-0			
				1991-92	0-2	2016-17	2-0			
	- 2010	1.1	1.00			Totals	67-63			
CURRENT STREAK	SVS 76ERS	1								
SITE LAST		ORE	LAST LOSS	SCOR	F	STREAK				
At Home 3/22/1		2-97	12/31/07	90-98		Von 8				
Jan 10110 0/22/1	12		12/01/01	00-90						

85-110

85-110

Co-Managing Owner: Josh Harris

	nish Ra	idio: Sals	a 98.1	FM (WN	UE-FM)	0.20	1992-93 1993-94		2-0 1-1	2006 2007	7-08	0-2 0-2	Home Cou	rt: Wells	Fargo (
		FOX Spo	rts Flor	ida			1994-95		2-0	2008		0-2	Radio: The		(95.7 F	M)
		e, Jeff Tur			chitelli		1995-96		1-1	2009		1-1	Tom McGir			
		s: Blue, S					1996-97		1-1	2010		1-1	Television			
icu		0. Diuc, c	511101, 0		- X.		1997-98		1-1	2011		2-0	Mark Zumo			
							1998-99		lot Play	2012		2-0	Team Colo	rs: Red,	White,	Blue
							1999-00		1-1	2013		1-1	1000			
LA	RGEST		NG M	ARGIN	1000	1000	2000-01		1-1	2014		2-0	N			
OKC):	40	12/17	7/94	at Seattle	124-84	2001-02		2-0	2015		2-0				
Orla	ndo:	31	2/18/			93-124	2002-03	(0-2	2016		1-1	1			
										Tota	IS	34-22	1. A 1997			
		STREAK			\times	<u>×</u>	×	\odot	4				LARGES OKC: Philadelphi	56	3/6/9	
SITE		LAST		SCOR		LAST LOSS	SCO			TREAK						
At H		10/30/1			36 (2OT)	11/13/16	117-1			ost 1			1.1			
	rlando	3/29/1			06 (OT)	2/7/14	102-1			Von 3			1.0			
Over	all	3/29/1	/	114-10	06 (OT)	11/13/16	117-1	19	V	Von 1						
ALI	L-TIME	OKLAH	юма		S. ORLANE	0		4						STREA		76ERS SCOR
11/1	2/08	окс	VS	ORL	L 92-109		3/15/13	окс	VS	ORL	W 117-10	14	At Home	3/22	/17	122-97
12/5		OKC	@	ORL	L 89-98		3/22/13	OKC	@	ORL	W 97-89)4	At Philadelp	nia 10/2	6/16	103-97
		Overall 0-2 H			20000	1.0				0 Road 1-0	11 01 00		Overall	3/22	/17	122-97
													1.1.1.1			
11/8		OKC	VS	ORL	W 102-74		12/15/13	OKC	VS	ORL	W 101-98					
11/1		OKC	@	ORL	L 94-108		2/7/14	OKC	@	ORL	L 102-10	3				
	2009-10 0	Overall 1-1 H	lome 1-0	Road 0-1			2013-14	Overall 2-0	Home 1-	0 Road 0-1			ALL-TIM	OKL	HOM	
1/13	/11	OKC	vs	ORL	W 125-124		1/18/15	OKC	@	ORL	W 127-99	9	ALL-IIW			A CIT I V
2/25		OKC	@	ORL	L 88-111		2/2/15	OKC	VS	ORL	W 104-9		11/15/08	OKC	@	PHI
1	2010-11 O	Overall 2-0 H	lome 1-0	Road 0-1			2014-15	Overall 2-0	Home 1-	0 Road 1-0			3/8/09	OKC	VS	PHI
10/0		01/0			14/ 07 00	X	10/00/115	01/0		0.01		(00T)	2008-09	Overall 2-0	Home 1-0	Road 1-0
12/2	5/11	OKC	VS	ORL	W 97-89		10/30/15	OKC	@	ORL	W 139-13	36 (201)	1 - 1 - 1 - 1 - 1 - 1 - 1 - 1 - 1 - 1 -			

2017-18 VS. MAGIC (ALL TIMES CENTRAL)

Monday

Wednesday at Orlando

W/I

L

W

at OKC

Score

117-119

YEAR

2003-04

2004-05

2005-06

2006-07

114-106 (OT)

W 139-136 (2OT) W 117-114 10/30/15 OKC @ ORL OKC ORI 2/3/16 VS 2015-16 Overall 2-0 Home 1-0 Road 1-0 11/13/16 OKC ORL L 117-119 VS 3/29/17 OKC Q ORL W 116-105 2016-17 Overall 1-1 Home 0-1 Road 1-0

ME OKLAHOMA CITY VS. PHILADELPHIA

103-97

122-97

11/15/08 OKC @ PHI L 85-110 3/8/09 OKC vs PHI W 89-74 2008-09 Overall 2-0 Home 1-0 Road 1-0	11/24/12 OKC @ PHI W 116-109 (OT) 1/4/13 OKC vs PHI W 109-85 2012-13 Overal 2-0 Home 1-0 Road 1-0
12/2/09 OKC vs PHI W 117-10 3/30/10 OKC @ PHI W 111-93 2009-10 Overall 2-0 Home 1-0 Road 1-0	
11/10/10 OKC vs PHI W 109-10 3/9/11 OKC @ PHI W 110-10: 2010-11 Overall 2-0 Home 1-0 Road 1-0	
2/29/12 OKC @ PHI W 92-88 2011-12 Overall 2-0 Home 1-0 Road 1-0	11/13/15 OKC vs PHI W 102-85 3/18/16 OKC @ PHI W 111-97 2015-16 Overall 2-0 Home 1-0 Road 1-0
	10/26/16 OKC @ PHI W 103-97

11/15/08

11/15/08

Won 8

Won 16

okcthunder.com 185

W 122-97



PHOENIX SUNS

US AIRWAYS CENTER 201 E. Jefferson Street Phoenix, AZ 85004 • 602-379-7900



DIRECTORY Managing Partner: Robert Sarver	28.2	2017-18 V 1/7/18 3/2/18	S. SUNS (A Sunday Friday	at	S CENTR/ Phoenix Phoenix	AL) 7:00 p.m 8:00 p.m
General Manager: Ryan McDonough Head Coach: Earl Watson	A STATE	3/8/18	Thursda		OKC	7:00 p.m
Assistant Coaches: Tyrone Corbin, Nate Bjo	rkgren,					
Marlon Garnett		2016-17 V Date	S. SUNS Site	W/L	Score	
Senior Vice President of Athletic Care/Hea Trainer: Aaron Nelson	d Athletic	10/28/16	OKC	W	113-110	
Vice President, Basketball Communication	s: Julie Fie	12/17/16	OKC	W	114-101	
Vice President, Communications and Cont		3/3/17 4/7/17	Phoenix Phoenix	1	111-118 99-120	
Taggatz	X 2		THOOMA	24	00 120	
		THUNDE	R VS. SU	NS AL	L-TIME	
		YEAR	TOTAL		YEAR	TOTAL
GENERAL INFORMA	TION	1968-69 1969-70	3-3 3-4		1993-94 1994-95	3-2 1-4
Home Court: Talking Stick Resort Arena (18,		1970-71 1971-72	2-3 2-3		1995-96 1996-97	4-0 2-2
Radio: Arizona Sports 98.7 FM		1972-73	2-4		1997-98	2-2
Al McCoy, Tim Kempton		1973-74 1974-75	3-4 3-4		1998-99 1999-00	0-3 2-2
Spanish Radio: KSUN 1400 AM Arturo Ochoa, Jorge Moreno, Enrique Cortes		1975-76 1976-77	3-4 1-3		2000-01 2001-02	1-3 2-2
Television: Fox Sports Arizona	A = A	1977-78	2-2	200	2002-03	3-1
Kevin Ray, Eddie Johnson, Ann Meyers Dryso	lale,	1978-79 1979-80	3-1 2-4		2003-04 2004-05	2-2 1-2
Lindsey Smith Team Colors: Purple, Orange, Black, Gray, Y	ellow	1980-81 1981-82	1-5 3-3		2005-06 2006-07	2-2 1-2
		1982-83 1-5			2007-08	0-4
		1983-84 1984-85	4-2 1-5		2008-09 2009-10	0-4 2-1
		1985-86	1-5		2010-11	3-1 3-0
LARGEST WINNING MARGIN	100	1986-87 1987-88	5-1 4-2		2011-12 2012-13	4-0
OKC: 44 4/2/88 at Seattl Phoenix: 30 12/25/71 at Phoer		1988-89 1989-90	1-4 2-3		2013-14 2014-15	1-2 3-1
FIDENIX. 30 12/23/11 at FIDE	IIX 00-110	1990-91 1991-92	2-3 2-3		2015-16 2016-17	3-0 2-2
	1	1992-93	3-2		Totals	106-126
CURRENT STREAKS VS. SUNS SITE LAST WIN SCORE	LAST LOSS	SCOP	2F	STRE	AK	
At Home 12/17/16 114-101	12/19/10	110-1		Won 1		
At Phoenix 2/8/16 122-106 Overall 12/17/16 114-101	4/7/17 4/7/17	99-12 99-12		Lost 2 Lost 2		
Overall 12/17/10 114-101	4///17	99-12	0	LUSI Z		
	20.2					
ALL-TIME OKLAHOMA CITY VS. PHO	DENIX	12/31/12				W 114-96
11/25/08 OKC vs PHO L 98		1/14/13 2/8/13	OKC	vs F	PHO N	W 102-90 W 127-96
	2-110 3-140	2/10/13	OKC Overall 4-0 Ho		чно и	W 97-69
3/14/09 OKC @ PHO L 95						
2008-09 Overall 0-4 Home 0-2 Road 0-2		11/3/13 3/6/14				W 103-96 L 122-128
	17-113 2-104	4/6/14		ā F	HO I ad 0-2	L 115-122
4/9/10 OKC vs PHO W 90						
2010-11 Overall 2-1 Home 1-1 Road 0-1	1.	12/14/14 12/31/14		vs F vs F		W 112-88 W 137-134 (OT)
	D-113 1-107	2/26/15 3/29/15	OKC	@ F	PHO I	L 113-117 (OT) ′ W 109-97
3/6/11 OKC vs PHO W 12	22-118 (OT)		Overall 3-1 Ho			** 103-31
3/30/11 OKC @ PHO W 1* 2011-12 Overall 3-1 Home 1-1 Road 2-0	16-98	11/8/15	окс	vs F	но и	W 124-103
	07-97	12/31/15 2/8/16	OKC	vs F	PHO N	W 110-106
3/7/12 OKC vs PHO W 11	15-104		OKC Overall 3-0 Ho			W 122-106
4/18/12 OKC @ PHO W 10 2012-13 Overall 3-0 Home 2-0 Road 1-0)9-97	10/28/16	окс	vs F	но и	W 113-110
		12/17/16	OKC	vs F	но и	W 114-101
		3/3/17 4/7/17				L 111-118 L 99-120
					ad 0-2	

2016-17 Overall 2-2 Home 2-0 Road 0-2



Owner: Paul Allen

Head Coach: Terry Stotts

PORTLAND TRAIL BLAZERS One Center Court, Suite 200

Portland, OR 97227 • 503-234-9291



Vice President of Basketball Communications: Jim Taylor

President of Basketball Operations: Neil Olshey

Dale Osbourne, John McCullough, Jim Moran Head Athletic Trainer: Geoff Clark

Assistant Coaches: David Vanterpool, Nate Tibbetts,

Basketball Communications Director: Collin Romer

2017-18 VS	5. TRAIL BLA	ZERS (ALL TIMES CENTR.	AL)
12/13/16	Tuesday	at Portland 9:30 p.m.	
2/5/17	Sunday	at Oklahoma City	2:00 p.m.
3/2/17	Thursday	at Portland	9:30 p.m.
3/7/17	Tuesday	at Oklahoma City	7:00 p.m.

Terry Stotts

Head Coach

2015-16 VS. TRAIL BLAZERS

Date	Site	W/L	Score
12/13/16	Portland	L	95-114
2/5/17	OKC	W	105-99
3/2/17	Portland	L	109-114
3/7/17	OKC	L	121-126

					THUNDER	R VS. TRAIL I	BLAZERS ALL	-TIME
GE	NER	AL INF	ORMAT	ION	YEAR 1970-71	TOTAL 4-2	YEAR 1994-95	TOTAL 3-2
Home Cou	rt: Moda	Center (19,44	41)		1971-72	6-0	1995-96	3-1
Radio: Rip			,		1972-73	4-3	1996-97	3-1
					1973-74	3-3	1997-98	4-0
		ael Holton (He			1974-75	6-2	1998-99	2-2
Television:	CSN: K	evin Calabro,	Lamar Hurd		1975-76	3-3	1999-00	0-4
Team Colo	rs: Scarl	et, Black, Whi	te		1976-77	1-3	2000-01	2-2
					1977-78	1-3	2001-02	1-3
					1978-79	3-1	2002-03	0-4
					1979-80	5-1	2003-04	2-2
		- V.		1.1	1980-81	2-4	2004-05	3-1
					1981-82	3-3	2005-06	3-1
					1982-83	3-3	2006-07	2-2
					1983-84	2-4	2007-08	2-2
					1984-85	2-4	2008-09	1-3
LARGES	T WINN	IING MARG	IN		1985-86	1-5	2009-10	1-3
OKC:	39	4/2/06	at Seattle	122-83	1986-87	2-4	2010-11	3-1
Portland:	35	4/28/99	at Portland	84-119	1987-88	3-3	2011-12	3-1
Fortianu.	55	4/20/33	atronianu	04-115	1988-89	4-2	2012-13	4-0
					1989-90	2-3	2013-14	2-2
					1990-91	0-4	2014-15	1-3
					1991-92	1-4	2015-16	2-2
					1992-93	3-2	2016-17	1-3
				1.00	1993-94	4-1	Totals	116-112

SITE	LAST	WIN	SCORE	LAST LOSS	SCORE		ST	REAK	
At Home	2/5/17		105-99	3/7/17	121-12	6	Lo	ist 1	
At Portland	2/11/14	1	98-95	3/2/17	109-11	4	10	st 5	
Overall	3/14/10		128-94	3/2/17	109-11-			ist 3	
ALL-TIME		нома		. PORTLAND	11/2/12 1/13/13 3/24/13 4/12/13	OKC OKC OKC	vs @ vs @	POR POR POR POR	W 106-92 W 87-83 W 103-83 W 106-90
					2012-13	Overall 4-0		0 Road 2-0	
2/6/09	OKC	VS	POR	W 102-93					
2/11/09 4/3/09 4/13/09	OKC OKC OKC	@ vs @	POR POR POR	L 92-106 L 72-107 L 83-113	12/4/13 12/31/13 1/21/14	OKC OKC OKC	@ vs vs	POR POR POR	L 104-111 L 94-98 W 105-97
2008-09 0	Jverall 1-3 P	nome 1-1	Road 0-2		2/11/14	OKC	@	POR	W 98-95
11/1/09	OKC	vs	POR	L 74-83	2013-14 0	Overall 2-2	Home 1-	1 Road 1-1	
2/9/10 3/28/10 4/12/10	OKC OKC OKC OKC	@ vs @	POR POR POR	W 89-77 L 87-92 L 95-103	10/29/14 12/23/14 2/27/15 4/13/15	OKC OKC OKC OKC	@ vs @ vs	POR POR POR POR	L 89-106 L 111-115 (OT) L 112-115 W 101-90
11/1/10	ovo	-	DOD	MI 407 400 (OT)	2014-15 0	Overall 1-3	Home 1-	1 Road 0-2	
11/4/10 11/12/10 3/27/11 4/1/11 2010-11	OKC OKC OKC OKC OKC	@ VS VS @ Home 2-0	POR POR POR POR Road 1-1	W 107-106 (OT) W 110-108 W 99-90 L 91-98	12/16/2015 1/10/2016 3/14/2016 4/6/2016	OKC OKC OKC OKC	vs @ vs @	POR POR POR POR	W 106-90 L 110-115 W 128-94 L 115-120
1/2/12	OVC		DOD	1 02 102	2015-16 0	Overall 2-2	Home 2-	0 Road 0-2	
1/3/12 2/6/12 3/18/12 3/27/12 2011-12	OKC OKC OKC OKC OKC	VS @ VS @ Home 1-1	POR POR POR POR Road 2-0	L 93-103 W 111-107 (OT) W 111-95 W 109-95	12/13/16 2/5/17 3/2/17 3/7/17	OKC OKC OKC OKC	@ vs @ vs	POR POR POR POR	L 95-114 W 105-99 L 109-114 L 121-126
					2016-17 (Home 1-	1 Road 0-2	



SACRAMENTO KINGS

One Sports Parkway Sacramento, CA 95834 • 916-928-0000

11/7/17

1/15/18

2/22/18

3/12/18

11/23/16

1/15/17

3/18/17

4/9/16

YEAR

1967-68

1968-69

1969-70 1973-74 1974-75 1975-76 1976-77 1977-78

1978-79

1979-80

1980-81

1981-82

1982-83

1983-84

1984-85

1985-86

1986-87

1987-88

1988-89

1989-90 1990-91

1991-92 1992-93 1993-94 1994-95

YEAR

Date

2016-17 VS. KINGS

Site

OKC

2017-18 VS. KINGS (ALL TIMES CENTRAL)

W/L

W

Tuesday

Monday

Thursday

Monday

Sacramento L

Sacramento W

Sacramento L

THUNDER VS. KINGS ALL-TIME

TOTAL

1-6

3-3 2-4 4-2 3-1 3-2 3-1 3-1 2-2 3-3 3-2 3-2 3-2 4-1 4-1

2-3 0-5 3-2 4-1 5-1 2-2 4-1 4-1 4-1 5-0 2-3

TOTAL

at Sacramento

at Sacramento

Score

101-116

122-118

110-94

112-114

1995-96

1996-97

1997-98

1998-99

1999-00 2000-01 2001-02

2002-03 2003-04

2004-05

2005-06

2006-07

2007-08

2008-09

2009-10

2010-11

2011-12

2012-13

2013-14 2014-15 2015-16 2016-17

Totals vs. Cincinnati vs. K.C./Omaha vs. Sacramento

at OKC

at OKC



9:00 p.m.

2:00 p.m.

9:00 p.m.

7:00

4-0

 $\begin{array}{c} 3\text{-}1\\ 3\text{-}1\\ 2\text{-}2\\ 2\text{-}2\\ 2\text{-}2\\ 2\text{-}2\\ 2\text{-}2\\ 2\text{-}2\\ 2\text{-}2\\ 1\text{-}3\\ 3\text{-}1\\ 1\text{-}3\\ 1\text{-}3\\ 2\text{-}1\\ 3\text{-}0\\ 3\text{-}1\\ 3\text{-}0\\ 3\text{-}0\\ 3\text{-}1\\ 3\text{-}0\\ 3\text{-}0\\$

2-2 3-1 **144-85** 18-11 39-25 87-49

DIRECTORY	X0×11

Ownership: Vivek Ranadive
Vice President of Basketball Operations &
General Manager: Vlade Divac
Head Coach: Dave Joerger
Assistant Coaches: Elston Turner, Bryan Gates,
Bob Thornton, Jason March, Duane Ticknor
Head Athletic Trainer: Manny Romero
Vice President, Communications: Joelle Terry
Director, Media Relations: Chris Clark
Coordinator, Media Relations: Rahsaan Gethers

GENERAL INFORMATION Home Court: Golden 1 Center (17,500) Radio: KHTK 1140 (1140 AM)

Radio: KHTK 1140 (1140 AM) Gary Gerould Television: NBC Sports California: Grant Napear, Jerry Reynolds, Doug Christie, Kayte Christensen Team Colors: Black, Silver, White

LARGEST	WINN	ING MARGI	IN
OKC:	35	12/20/90	at Sacramento 110-75
Sacramento:	33	2/18/00	at Sacramento 85-118

SITE	LAST WIN	SCORE	LAST LOSS	SCORE	STREAK
At Home	3/18/17	110-94	1/4/16	104-116	Won 1
t Sacramento	1/15/17	122-118	11/23/16	101-116	Won 1
Overall	3/18/17	110-94	11/23/16	101-116	Won 2

ALL-TIME OKLAHOMA CIT	VS. SACRAMENTO	12/14/12 1/25/13	OKC	vs @	SAC SAC	W 113-103 W 105-95
		4/15/13	OKC	VS	SAC	W 104-95
2/1/09 OKC @ SAC		2012-13	Overall 3-0	Home 2-	0 Road 1-0	
2/8/09 OKC vs SAC		10/0/10	01/0	~	~ ~ ~	144 07 05
3/10/09 OKC @ SAC		12/3/13	OKC	@	SAC	W 97-95
2008-09 Overall 2-1 Home 1-0 Road	-1	1/19/14	OKC	VS	SAC	W 108-93
		3/28/14	OKC	VS	SAC	W 94-81
10/28/09 OKC vs SAC		4/8/14	OKC	@	SAC	W 107-92
11/10/09 OKC @ SAC		2013-14	Overall 4-0	Home 2-	0 Road 2-0	
3/2/10 OKC vs SAC	W 113-107					
3/7/10 OKC @ SAC	W 108-102	11/9/14	OKC	VS	SAC	W 101-93
2009-10 Overall 3-1 Home 2-0 Road	-1	12/16/14	OKC	00	SAC	W 104-92
		1/7/15	OKC	@	SAC	L 83-104
12/17/10 OKC vs SAC	W 102-87	4/10/15	OKC	VS	SAC	W 116-103
2/12/11 OKC @ SAC	W 99-97	2014-15	Overall 3-1	Home 2-	0 Road 1-1	
2/15/11 OKC vs SAC	W 126-96					
4/11/11 OKC @ SAC	W 120-112	12/6/15	OKC	VS	SAC	W 98-95
2010-11 Overall 4-0 Home 2-0 Road	-0	1/4/16	OKC	VS	SAC	L 104-116
		2/29/16	OKC	@	SAC	W 131-116
2/9/12 OKC @ SAC	L 101-106	4/9/16	OKC	00	SAC	L 112-114
4/13/12 OKC vs SAC	W 115-89	2015-16	Overall 2-2	Home 1-	1 Road 1-1	
4/20/12 OKC @ SAC			S			
4/24/12 OKC vs SAC		11/23/16	OKC	a.	SAC	L 101-116
2011-12 Overall 3-1 Home 2-0 Road		1/15/17	OKC	00	SAC	W 122-118
		3/18/17	OKC	vs	SAC	W 110-94
		2016-17	Overall 2-1	Home 1-	0 Road 1-1	



Gregg Popovich

Tom James

SAN ANTONIO SPURS

One AT&T Center San Antonio, TX 78219 • 210-444-5500 Gregg Popovich Head Coach



DIRECTORY Chairman & CEO: Julianna Hawn Holt

2017-18 V	S. SPURS (ALI	L TIMES CENTRAL)	
11/17/17	Friday	at San Antonio	7:00 p.m.
12/3/17	Sunday	at Oklahoma City	6:00 p.m.
3/10/18	Saturday	at Oklahoma City	7:30 p.m.
3/29/18	Thursday	at San Antonio	7:00 p.m.

President of Sports Franchises/General Manager: R.C. Buford Assistant Coaches: Ettore Messina, Ime Udoka, James Borrego, Chip Engelland, Becky Hammon, Will Hard

Senior Director of Basketball Communications:

Head Athletic Trainer: Will Sevening

President of Basketball Operations/Head Coach:

dy	2016-17	S. SPURS		
	Date	Site	W/L	Score
	1/31/17	San Antonio	L	94-108
	3/9/17	OKC	W	102-92
	3/31/17	OKC	L	95-100

		THUNDER	VS. SPURS	ALL-TIME	
GENERAL INFO	DMATION	YEAR	TOTAL	YEAR	TOTAL
		1976-77	1-3	1997-9	
Home Court: AT&T Center (18,418		1977-78	2-2	1998-9	9 1-2
Radio: WOAI (1200 AM)		1978-79	2-2	1999-0	
Bill Schoening		1979-80	1-1	2000-0	
		1980-81	2-3	2001-0	
Spanish Radio: KCOR (1350 AM)		1981-82	1-4	2002-0	3 1-3
Paul Castro		1982-83	4-1	2003-0	
Television: KENS (Ch. 5), KMYS (C	h. 35), FOX Sports	1983-84	3-2	2004-0	
Southwest		1984-85	1-4	2005-0	
	1 N. 12 N.	1985-86	3-2	2006-0	
Bill Land, Sean Elliott, Andrew Mona	co	1986-87	4-1	2007-0	
Team Colors: Silver, Black, White		1987-88	2-3	2008-0	
		1988-89	4-0	2009-1	0 1-3
		1989-90	1-3	2010-1	
		1990-91	1-3	2011-1	2 1-2
LARGEST WINNING MARGIN		1991-92	1-3	2012-1	3 2-2
		1992-93	1-3	2013-1	4 4-0
OKC: 38 4/18/01	at Seattle 105-67	1993-94	4-0	2014-1	5 1-2
San Antonio: 41 3/25/07	at Seattle 79-120	1994-95	2-2	2015-1	6 2-2
		1995-96	2-2	2016-1	7 1-2
		1996-97	4-0	Totals	73-90
CURRENT STREAKS VS. SPURS					
SITE LAST WIN SCO	RE LAST LOSS	SCORE	ST 51	REAK	
At Home 3/9/17 102-	3/31/17	95-100	10	st 1	
At San Antonio 12/25/14 114-		94-108		st 4	
Overall 3/9/17 102-		95-100		st 1	
Overall 3/9/17 102-	3/31/17	95-100	LO	SUI	
		11/1/12	OKC @	SAS	L 84-86
		12/17/12	OKC vs	SAS	W 107-93
ALL-TIME OKLAHOMA CITY	IN SAN ANTONIO	3/11/13	OKC @	SAS	L 93-105
ALE-TIME OKLAHOWA CITT	VS. SAN ANTONIO	4/4/13	OKC vs	SAS	W 100-88
12/14/08 OKC @ SAS	L 104-109		verall 2-2 Home 2-		
3/16/09 OKC vs SAS	W 78-76				
3/31/09 OKC @ SAS	W 96-95	11/27/13	OKC vs	SAS	W 94-88
4/7/09 OKC vs SAS	L 89-99	12/21/13	OKC @	SAS	W 113-100
2008-09 Overall 2-2 Home 1-1 Road 1-1	200 00	1/22/14	OKC @	SAS	W 111-105
2000-03 Overall 2-2 Home 1-1 Road 1-1		4/3/14	OKC vs	SAS	W 106-94
11/14/09 OKC @ SAS	W 101-98	2013-14 0	verall 4-0 Home 2-		
1/13/10 OKC vs SAS	L 108-109 (OT)		2.1		
2/24/10 OKC @ SAS	L 87-95	12/25/14	OKC @	SAS	W 114-106
3/22/10 OKC vs SAS	L 96-99	3/25/15	OKC @	SAS	L 91-130
0.11. 0 010 10 0A0	2 30 00	1/7/15	OKC VS	242	1 88 113

2008-09 Overall 2-2	2 Home 1-1 Road 1-1		4/3/14	OKC	vs	SAS	W 106-94
11/14/09 OKC 1/13/10 OKC	@ SAS vs SAS	W 101-98 L 108-109 (OT)	2013-14	Overall 4-0	Home 2-	0 Road 2-0	
2/24/10 OKC 3/22/10 OKC	@ SAS vs SAS	L 87-95 L 96-99	12/25/14 3/25/15	OKC	88	SAS SAS	W 114-106 L 91-130
2009-10 Overall 1-3	3 Home 0-2 Road 1-1		4/7/15	OKC	VS	SAS	L 88-113
			2013-14	Overall 1-2	Home 0-	1 Road 1-1	
11/14/10 OKC 1/1/11 OKC 2/23/11 OKC 2010-11 Overall 0-3	VS SAS @ SAS @ SAS 3 Home 0-1 Road 0-2	L 104-117 L 74-101 L 105-109	10/28/15 3/12/16 3/26/16 4/12/2016	OKC OKC OKC OKC	vs @ vs @	SAS SAS SAS SAS	W 112-106 L 85-93 W 111-92 L 98-102 (OT)
1/8/12 OKC	vs SAS	W 108-96		Overall 2-2			200 102 (01)
2/4/12 OKC 3/16/12 OKC 2011-12 Overall 1-2	@ SAS VS SAS 2 Home 1-1 Road 0-1	L 96-107 L 105-114	1/31/17 1/1/11	OKC OKC	@ vs	SAS SAS	L 94-108 W 102-92
			2/23/11	OKC	VS	SAS	L 95-100



TORONTO RAPTORS

50 Bay Street, Suite 500 Toronto, Canada M5J 2L2 • 416-815-5600

Dwane Casey Head Coach

7:00 p.m.

12:00 p.m.

TOTAL

1-1 1-1 1-1

2-0

0-2

1-0

2-0

1-1

1-1 1-1

1-1 25-16

					-
2	2017-18 VS 12/27/17 3/18/18	RAPTOR Wednese Sunday	day at	TIMES CENTR Oklahoma City Toronto	RAL) (
Ľ	2015-16 VS Date 11/9/16 3/16/17	. RAPTOR Site OKC Toronto	S W/L L W	Score 102-112 123-102	
	THUNDER	R VS. RA	PTORS	SALL-TIME	
ion hilton 78 4	YEAR 1995-96 1996-97 1997-98 1998-99 1999-00 2000-01 2001-02 2002-03 2003-04 2004-05 2005-06	TOTAL 1-1 2-0 Did Not P 0-2 0-2 2-0 2-0 2-0 1-1 2-0 1-1		YEAR 2006-07 2007-08 2008-09 2009-10 2010-11 2011-12 2012-13 2013-14 2014-15 2015-16 2016-17 Totals	
T LOSS /16 /14 /16	SCORE 102-112 88-100 102-112	2	STRE Lost 1 Won 1 Won 1		

2016-17 Overall 1-1 Home 0-1 Road 1-0

Coordinator, Media Relations: Phil Summers **GENERAL INFORMATION**

DIRECTORY

Chairman of the Board & NBA Governor:

Mahlalela, Patrick Mutombo, JIm Sann

Director, Media Relations: TBD

Head Athletic Trainer: Scott McCullough

Manager, Media Relations: Roven Yau

President, Basketball Operations: Masai Ujiri

Assistant Coaches: Rex Kalamian, Nick Nurse, Jama

Lawrence M. Tanenbaum, O.C.

Head Coach: Dwane Casey

	19
Home Court: Air Canada Centre (19,800)	19
Radio: TSN Radio 1050, Sportsnet 590 The FAN	19
Paul Jones, Eric Smith, Jack Armstrong, Sherman Hamilton	19
Television: TSN and Sportsnet:	19
Matt Devlin, Leo Rautins, Jack Armstrong, Sherman Hamilton	20
Team Colors: Red, Black, Silver	20

LARGEST WINNING MARGIN

OKC:	44	1/15/97	at Seattle	122-78
Toronto:	17	1/23/00	at Toronto	77-94
TOPOTILO.	17	1/23/00	at ioronio	11-94

CURRENT STREAKS VS. RAPTORS

SITE	LAST WIN	SCORE	LAST LOSS	SCORE	STREAK	
At Home	3/28/16	119-100	11/9/16	102-112	Lost 1	
At Toronto	3/16/17	123-102	11/4/14	88-100	Won 1	
Overall	3/16/17	123-102	11/9/16	102-112	Won 1	

ALL-TIME OKLAHOMA CITY VS. TORONTO

12/19/08 OKC vs TOR W 91-83	11/6/12 OKC vs TOR W 108-88
3/27/09 OKC @ TOR L 96-112	1/6/13 OKC @ TOR W 104-92
2008-09 Overall 1-1 Home 1-0 Road 0-1	2012-13 Overall 2-0 Home 1-0 Road 1-0
2/28/10 OKC vs TOR W 119-99	12/22/13 OKC vs TOR L98-104
3/19/10 OKC @ TOR W 115-89	3/21/14 OKC @ TOR W 119-118 (2OT)
2009-10 Overall 2-0 Home 1-0 Road 1-0	2013-14 Overall 1-1 Home 0-1 Road 1-0
12/3/10 OKC @ TOR L 99-111	11/4/14 OKC @ TOR L88-100
3/20/11 OKC vs TOR L 93-95	3/8/15 OKC vs TOR W 108-104
2010-11 Overall 0-2 Home 0-1 Road 0-1	2014-15 Overall 1-1 Home 1-9 Road 0-1
4/8/12 OKC vs TOR W 91-75 2011-12 Overall 1-0 Home 1-0 Road 0-0	11/4/15 OKC vs TOR L98-103 3/28/16 OKC @ TOR W 119-100 2015-16 Overall 1-1 Home 0-1 Road 1-0
	11/9/16 OKC vs TOR L 102-112 3/16/17 OKC @ TOR W 123-102



2011-12 Overall 2-1 Home 1-0 Road 1-1

UTAH JAZZ ENERGYSOULTIONS ARENA 310 W. South Temple Salt Lake City, UT 84101 • 801-325-2500

Quin Snyder Head Coach



	200				201	
DIRECTORY Avmer: eail Miller Beneral Manager: Dennis Lindsey. Head Coach: Quin Snyder Massistant Coaches: Johnnie Bryant, Alex Jensen, Igor Kokoskov, Antonio Lang, Mike Wells Head Athletic Trainer: Eric Waters Benior Vice President, Communications: Frank Zaz Director, Communications: Derek Garduño Manager, Communications: Danny Franks	ang	2017-18 V3 10/21/17 12/5/17 12/20/17 12/23/17 2016-17 V3 Date 12/14/16 1/23/17 2/28/17 3/11/17	S. JAZZ (AL Saturday Tuesday Wednesda Saturday S. JAZZ Site Utah Utah Utah OKC OKC	at at y at	CENTRAL) Utah Oklahoma City Oklahoma City Utah Score 89-109 97-95 109-106 112-104	8:00 p.m. 7:00 p.m. 7:00 p.m. 7:00 p.m.
		THUNDE	R VS. JAZ	Z ALL-	TIME	
	117-83 11-127	YEAR 1974-75 1975-76 1976-77 1977-78 1978-79 1979-80 1980-81 1981-82 1982-83 1983-84 1984-85 1985-86 1985-86 1986-87 1987-88 1988-89 1989-90 1990-91 1991-92 1992-93	TOTAL 3-1 3-1 3-1 2-2 3-0 5-1 4-1 5-0 1-4 3-2 2-3 3-2 1-4 3-1 1-3 3-1 2-2 2-3 3-2 2-3 3-2 2-3 3-2 2-3 3-2 2-3 3-2 2-3 3-2 2-3 3-2 2-3 3-2 2-3 3-2 2-3 3-1 2-2 2-3 3-1 2-2 2-3 3-1 2-2 2-3 3-1 2-2 2-3 3-1 2-2 2-3 3-1 2-2 2-3 3-2 2-3 3-2 2-3 3-2 2-3 3-2 2-3 3-2 2-3 3-2 2-3 3-2 2-3 3-2 2-3 3-2 2-3 3-2 2-4 2-3 3-2 2-4 3-2 2-3 3-2 2-4 3-2 2-3 3-2 2-4 3-1 3-2 2-3 3-2 2-2 3-2 2-2 3-2 2-2 3-2 2-3 3-2 2-2 3-2 2-2 3-2 2-2 3-2 2-2 3-2 2-2 3-2 2-2 3-2 2-2 3-2 2-2 3-2 2-2 3-2 2-2 3-2 2-2 3-2 2-2 3-2 2-2 3-2 2-2 3-2 2-2 3-2 2-2 3-2 2-2 3-2 2-2 3-2 2-2 3-2 2-2 3-2 2-2 3-2 2-2 3-2 2-2 3-2 2-2 3-2 2-2 3-2 2-2 3-2 2-2 3-2 2-2 3-2 2-2 3-2 2-2 3-2 2-2 3-2 2-2 3-2 2-2 3-2 2-2 3-2 2-2 3-2 2-2 3-2 2-2 3-2 2-2 3-2 3	×	YEAR 1997-98 1998-99 1998-99 2000-01 2001-02 2002-03 2003-04 2004-05 2006-07 2007-08 2008-09 2009-10 2007-08 2009-10 2007-08 2009-10 2010-11 2011-12 2013-14 2013-14 2013-16	TOTAL 2-2 2-2 2-2 2-2 2-2 1-3 2-2 1-3 3-1 2-2 0-4 1-3 3-1 3-1 2-1 3-1 2-1 3-1 2-1 3-1 2-1 3-1 2-1 3-1 2-1 3-1 2-1 3-1 2-2 2-4-0.
		1993-94 1994-95 1995-96 1996-97	3-1 1-3 3-1 1-3		2016-17 Totals vs. New Orleans vs. Utah	3-1 103-77 14-5 89-72
At Home 3/11/17 112-104 At Utah 1/23/17 97-95	LAST LOSS 10/31/10 12/14/16 3/28/15	SCOR 99-12(89-109 89-94	0	STREAN Won 12 Won 1 Won 3	4	
ALL-TIME OKLAHOMA CITY VS. UTAH 11/7/08 OKC @ UTA L 97-104 1/14/09 OKC vs UTA W 114-93 1/30/09 OKC @ UTA L 90-110	\geq	11/30/12 2/12/13 3/13/13 4/9/13 2012-13	OKC (/S U1 @ U1 /S U1 @ U1 ne 2-0 Road	FA L 94-10 FA W 110- FA W 90-8	9 87
3/20/09 OKC vs UTA L94-101 2006-09 Overall 1-3 Home 1-1 Road 0-2 11/24/09 OKC @ UTA W 104-94 12/31/09 OKC vs UTA W 87-86 3/14/10 OKC vs UTA W 119-111 4/6/10 OKC @ UTA L 139-140 (0 2009-10 Overall 3-1 Home 2-9 Road 1-1	от)	11/18/14	OKC V OKC V OKC V Overall 3-1 Hor OKC (@ U1	FA W 95-7 FA L 101-1 FA W 116- 9 1-1 FA L 81-98	3 12 96
10/31/10 OKC vs UTA L99-120 11/15/10 OKC @ UTA W115-108 2/5/11 OKC @ UTA W121-105 3/23/11 OKC vs UTA W106-94 2010-11 Overall 3-1 Home 1-1 Road 2-9	X	11/23/15	OKC (OKC (Overall 2-2 Hor OKC (@ U1	ΓΑ ₩ 99-9 ΓΑ L 89-94 1∙0-2 ΓΑ ₩ 111-1	4 39
2010-11 Overall 3-1 Home 1-1 Road 2-0 2/10/12 OKC @ UTA W 101-87 2/14/12 OKC vs UTA W 111-85 3/20/12 OKC @ UTA L 90-97	\leq	12/11/15 12/13/15 3/24/2016	OKC OKC	@ U1 /s U1 /s U1	TA W 94-9 TA W 104- TA W 113-	0 98 (OT)

OKC OKC OKC

12/14/16 1/23/17 2/28/17

L 89-109 W 97-95 W 109-106 W 112-104



WASHINGTON WIZARDS VERIZON CENTER 601 F Street NW Scott Brooks

Washington, DC 20004 • 202-661-5000

1/25/18

1/30/18

YEAR

1967-68

1968-69

1969-70

1970-71

1971-72

1983-84

DIRECTORY

Majority Owner: Ted Leonsis President: Ernie Grunfeld Head Coach: Scott Brooks Assistant Coaches: Tony Brown, Sidney Lowe, Chad Iske, Mike Terpstra, Maz Trakh Athletic Trainer: Corey Bennett Vice President, Communications: Scott Hall Director, Media Relations: DeAndre Phillips Manager, Corporate Communications: Ketsia Colimon

2016-17 VS. WIZARDS Date Site W/L Score 11/30/16 OKC W 126-115 2/13/17 Washington L 98-120 THUNDER VS. WIZARDS ALL-TIME

TOTAL

2-5

2-4

4-2

2-3

3-2

0-4

2-2

1-3

1-3

3-1

1-3

2-2

1-1

1-1

1-1

1-1

1-1

Tuesday

2017-18 VS. WIZARDS (ALL TIMES CENTRAL) Thursday

at OKC

at Washington

YEAR

1992-93

1993-94

1994-95

1995-96

1996-97

1997-98

1998-99

1999-00

2000-01

2001-02

2002-03

2003-04

2004-05

2005-06

2006-07

2007-08

2008-09

Head Coach

7:00 p.m.

6:00 p.m.

TOTAL

2-0

2-0

2-0

1-1

2-0

1-1

0-1

2-0

2-0

1-1

1-1

1-1

0-2

1-1

0-2

0-2

1-1

2-0 2-0 0-1 1-1

1-1 2-0

2-0

1-1 71-60

GENERAL INFORMATION

GENERAL INFORMATION	1972-73
Home Court: Verizon Center (20,356)	1973-74
Radio: WNEW (99.1 FM)/ WFED (1500 AM):	1974-75
Dave Johnson, Glenn Consor	1975-76
Television: NBC Sports Washington	1976-77
Steve Buckhantz, Chris Miller	1977-78
Team Colors: Red, White, Blue	1978-79
	1979-80
	1980-81
	1981-82
	1982-83

					1984-85	2-0	2009-10
LARGES		ING MARG	IN .	- N.C.	1985-86	1-1	2010-11
OKC:	29	10/25/78	at Seattle	121-92	1986-87	1-1	2011-12
	29	2/15/00	at Seattle	114-85	1987-88	2-0	2012-13
Washington	: 41	11/11/05	at Washingto	on 96-137	1988-89	1-1	2013-14
					1989-90	2-0	2014-15
					1990-91	2-0	2015-16
					1991-92	2-0	2016-17
							Totals

REAKS VS. V	WIZARDS			1.1
LAST WIN	SCORE	LAST LOSS	SCORE	STREAK
11/30/16	126-115	3/26/08	99-104	Won 8
11/10/15	125-101	2/13/17	98-120	Lost 1
11/30/16	126-115	2/13/17	98-120	Lost 1
	LAST WIN 11/30/16 11/10/15	11/30/16126-11511/10/15125-101	LAST WIN SCORE LAST LOSS 11/30/16 126-115 3/26/08 11/10/15 125-101 2/13/17	LAST WIN SCORE LAST LOSS SCORE 11/30/16 126-115 3/26/08 99-104 11/10/15 125-101 2/13/17 98-120

ALL-TIME OKLAHOMA CITY VS. WASHINGTON

12/27/08 3/4/09	OKC OKC	@ vs	WAS WAS	L 95-104 W 88-83	1/7/13 3/27/13	OKC OKC	@ vs	WAS WAS	L 99-101 W 103-80
2008-09	Overall 1-1	Home 1-	0 Road 0-1		2012-13	Overall 1-1	Home 1-	0 Road 0-1	
11/20/09 12/29/09	OKC OKC	vs @	WAS WAS	W 127-108 W 110-98	11/10/13 2/1/14	OKC OKC	vs @	WAS WAS	W 106-105 (OT) L 81-96
2009-10	Overall 2-0	Home 1-	0 Road 1-0		2013-14	Overall 1-1	Home 1-	0 Road 0-1	
1/28/11 3/14/11	OKC OKC	vs @	WAS WAS	W 124-117 (2OT) W 116-89	1/2/15 1/21/15	OKC OKC	vs @	WAS WAS	W 109-102 W 105-103 (OT)
2010-11	Overall 2-0	Home 1-	0 Road 1-0		2014-15	Overall 2-0	Home 1-	0 Road 1-0	
1/18/12	OKC Overall 1-0	@ Home 0-	WAS Road 1-0	L 102-105	11/10/15 2/1/16	OKC OKC	@ vs	WAS WAS	W 125-101 W 114-98
					2015-16	Overall 2-0	Home 1-	0 Road 1-0	
				$\times \times$	11/30/16 2/13/17	OKC OKC	vs @	WAS WAS	W 126-115 L 98-120
					2016-17	Overall 1-1	Home 1-	0 Road 0-1	

MEDIA INFORMATION

3

2

THUNDER BROADCASTERS



Oklahoma City Thunder radio broadcaster Matt Pinto is a veteran NBA play-by-play announcer who



BRIAN DAVIS THUNDER BROADCASTER

Brian Davis is entering his 10th season as the television voice for the Oklahoma City Thunder. He serves as part of a Thunder broadcasting team on FOX Sports Oklahoma that has been awarded five regional Heartland Emmy Awards since 2008.

A veteran basketball broadcaster, Davis returned to the NBA in 2004 as host of Seattle Sonics broadcasts. He regularly covered the Chicago Bulls during the Michael Jordan era and became a contributor to NBA Radio, hosting game broadcasts and serving as sideline reporter for the network during the Playoffs,

ame including the NBA Finals. He later hosted Bulls broadcasts on FSN Chicago and occasionally called Sonics games in Seattle. He has an extensive play-by-play resume at the college level, including the Big Ten, Pac-10, Conference USA and the Mid-American Conference.

Davis has called games at the professional level in three other sports: football, as radio voice of the Seattle Seahawks; hockey, in a reserve role with Chicago Blackhawks; and soccer, with Major League Soccer's Chicago Fire. He has also worked as a preseason play-by-play announcer for the NFL's Arizona Cardinals.

As a sports anchor for CBS Radio and its Chicago all-news affiliate, Davis covered major events including the Olympics, NBA Finals and Stanley Cup Finals. His resume includes play-by-play on national college football broadcasts for Westwood One Radio. He is an accomplished interviewer and talk show host and has won several professional awards, including one for investigative journalism during his days as a news reporter in Chicago.

Davis holds a journalism degree from Northwestern University. He and his wife, Judy, have two adult children and make their home in Oklahoma City.

MICHAEL CAGE

THUNDER TELEVISION ANALYST

Michael Cage joined the Thunder broadcasting team in 2014 as its television analyst for all FOX Sports Oklahoma broadcasts.



Cage played 15 seasons from 1984-2000 as a power forward in the NBA with the Los Angeles. Clippers, Seattle Supersonics, Cleveland Cavaliers, Philadelphia 76ers and New Jersey Nets. He led the NBA in rebounding in 1988, capturing the title by grabbing 30 rebounds in the final game of the regular season.

A native of West Memphis, Arkansas, Cage was a first-round draft pick of the Clippers in 1984 following a successful career at San Diego State University. At SDSU he was named a second-team All-American in 1984 and twice was selected as Western Athletic Conference Player of the Year. The Aztecs retired his jersey (No. 44) in 1984. He was also a member of the gold-medal winning 1983 United States team in the Pan American Games, and he is a member of both the Arkansas Sports Hall of Fame and the San Diego State Hall of Fame.

Following his playing career, Cage has worked as both a broadcaster and a high school and AAU basketball coach. His broadcasting experience includes serving as TV analyst for the Memphis Grizzlies, FOX Sports West, ESPN, Prime Ticket and Westwood One radio. Cage coached Mater Dei High School in Los Angeles to back-to-back state titles in 2013-14 and a national championship in 2014. He also served as a guest coach for the Cleveland Cavaliers at the 2013 NBA Summer League in Las Vegas.

Cage has a long history of giving back to the community during and after his NBA playing career. The Michael Cage Foundation works with young athletes to mentor, teach and share life lessons.

LESLEY MCCASLIN



THUNDER BROADCAST HOST AND SIDELINE REPORTER

Lesley McCaslin joined the Thunder in 2012 and serves as the team's broadcast host and sideline reporter on FOX Sports Oklahoma.

McCaslin came to the Thunder from Dallas, where she has worked as an anchor and reporter on FOX Sports Southwest, covering the Dallas Mavericks, Texas Rangers, and Big 12 and Conference USA football. Her career also includes Texas high school football broadcasts and local TV sports reporting in Texas markets Austin and Abilene. She grew up in Lubbock, Texas, and graduated from the University of Texas at Austin. In addition to her duties with the Thunder, she covers college football as a sideline reporter fils in on the Texas Paraere broadcasts.

for FOX Sports and fills in on the Texas Rangers broadcasts.

In her current role, McCaslin anchors the team's pregame and postgame "Thunder Live" programs, provides courtside reports during the game broadcasts and is a frequent video contributor to the team website, okcthunder.com, covering Thunder Basketball and community events.



NICK GALLO DIGITAL & BROADCAST REPORTER

Nick Gallo joined the Thunder in 2012 as the team's digital reporter. Since the 2014-15 season, he has regularly provided courtside reports for FOX Sports Oklahoma game broadcasts, serving in the sideline reporter role for 35 games apiece in 2016-17 and 2017-18. He also writes daily articles for the Thunder website, okcthunder.com, including practice reports, game previews, game recaps, features and community stories. In print, he contributes as a writer to Thunder Magazine and the game-night program. He also serves as the daily video reporter and producer for okcthunder.com, frequently contributes to the "Thunder Insider" show on FOX Sports Oklahoma and served as reporter on the Steven Adams documentary. "The Kiwi Way."

Prior to his arrival in Oklahoma City, Gallo worked as a reporter for the New York Jets website for two seasons. Before that, he reported for the Tennessee Titans website for two seasons while attending Vanderbilt University in Nashville, Tennessee. He also covered sports for the Vanderbilt Hustler before graduating in 2010 and wrote for the Chapel Hill News while growing up in his hometown of Durham, North Carolina.

Gallo and his wife Maddie were married in September 2017 and live in Oklahoma City.



has been with the franchise since 2007. Prior to joining the franchise, Pinto was in Los Angeles, where he has served as the radio voice of the NBA's Clippers for two seasons. From 1997-2005, Pinto was on the Dallas Mavericks' broadcast team, serving as the radio play-by-play voice from 1997-2001 and the television voice from 2001-05. While in Dallas, Pinto also worked as a talk show host for KESN radio and was the play-by-play announcer of the NCAA Division IAA regional game of the week for The Football Network. In 1997, Pinto was named best

play-by-play announcer for the state of Texas by the Associated Press. From 1990-97, Pinto was the radio play-by-play voice of the NBA's Charlotte Hornets, where he was recognized in 1992 as the Premier Sportscaster in North Carolina by the Charlotte Observer. Pinto was also the television play-by-play voice of UNC-Charlotte basketball games and was an occasional host of ESPN national sports talk shows, as well as serving as the play-by-play voice of Westwood One college basketball.

Before joining the NBA ranks, Pinto worked in the sports broadcasting field in Honolulu, Boston, Los Angeles and Amarillo, Texas.

During his time with the Thunder, Pinto has been twice honored with a Heartland Regional Emmy Award for his contributions to Oklahoma City Thunder telecasts. Matt and his lovely wife, Becky, have six children: Tamara, Daryl, Blaine, Tyler, Nash and Gabriela. They live in Edmond with Nash, 8, and Gabriela, 6, and are proud grandparents to Jackson.



ELENO ORNELAS

THUNDER SPANISH RADIO PLAY-BY-PLAY ANNOUNCER

Eleno Ornelas joined the Thunder in 2009 as the Spanish radio play-by-play announcer, calling all Thunder home games.

Ornelas also serves as the Texas Rangers coordinator of Spanish broadcasting and the play-by-play announcer for all Rangers Spanish radio broadcasts. He joined the Rangers Spanish radio broadcast team in 2000, contributing both play-by-play and analysis before becoming the full-time play-by-play announcer in 2003. He has done radio play-by-play for the Dallas Mavericks and covered the Dallas Cowboys.

Ornelas, is a native of Juarez, Mexico and was a professional baseball announcer in that country before coming to Texas. He has an extensive background as an administrator in the Mexican amateur

baseball leagues in north Texas, serving as president of the Dallas League from 1993-98.

2017-18 OKLAHOMA CITY THUNDER RADIO NETWORK

Flagship:	
KWPN	
WKY (930 A	AM) Oklahoma City (Spanish-language broadcast – home games only)
KJCM	(100.3 FM) Sports Animal Altus/Hobart
KVSO	(1240 AM) Sports Animal Ardmore
KKBI	
KADS	(1240 AM) Sports Animal Elk City
KCRC	
	(1210 AM) Guymon
KXCA	
КМСО	
KSEK	(1340 AM) FOX Sports Radio, Pittsburg, Kansas
KYAL	
KITO, KGND	(96.1 FM, 1470 AM) Sports Animal Vinita
KSIW	(1450 AM) Sports Animal Woodward
Live stream ava	ilable within 75-mile radius of OKC via the Thunder Mobile App and
	WWLS - The Sports Animal app and website.





BASKETBALL COMMUNICATIONS STAFF



MATT TUMBLESON

VICE PRESIDENT OF BASKETBALL COMMUNICATIONS & ENGAGEMENT

Matt Tumbleson begins his seventh season with the Oklahoma City Thunder and first as the team's Vice President of Basketball Communications & Engagement. He previously served as the Thunder's Director of Basketball Communications for six years.

Tumbleson and the Basketball Communications staff are responsible for promoting the endeavors of the Thunder players, coaches and front office staff both on and off the court. He is also responsible for managing the day-to-day requests from local, national and international media. Additionally. Tumbleson oversees the organization's Community and Lifestvle Services function.

Prior to joining the Thunder, Tumbleson served three-plus years as the primary media contact for the Memphis Grizzlies for all business operations, FedExForum and team content away from the court. During the 2010-11 season, Tumbleson took over all team on-court communications initiatives in addition to his previous responsibilities as the Senior Manager of Communications and Publications. Before his stint in Memphis, the Illinois native worked on the team side of communications for the New Jersey Nets and San Antonio Spurs. During the 2005-06 season, Tumbleson worked for both the Spurs media relations and basketball operations department.

Matt resides in Edmond with his wife, Christina, and their three children, Teddy, Audrey and Liv.

JOHN READ



SENIOR BASKETBALL COMMUNICATIONS LEAD

John Read enters his tenth season with the Oklahoma City Thunder where he currently serves as the team's Senior Basketball Communications Lead. He previously held the title of Manager of Basketball Communications for six years following a three-year stint as the Thunder's Basketball Communications Coordinator. In his current role with the team, Read serves as a liaison between the Thunder players, coaches, front office and the media. The Mission Viejo, CA native is a 2006 graduate of Loyola Marymount University with a

degree in Business Finance. Read joined the Thunder in March of 2009 after starting the 2008-09 NBA season with the Dallas Mavericks front office. His NBA experience dates back to 2004 when he began working as an intern with the Los Angeles Lakers Public Relations Department.

LAILA WANI

BASKETBALL COMMUNICATIONS COORDINATOR

Laila Wani enters her second season as Basketball Communications Coordinator. Prior to the Thunder, she worked for the Miami Marlins, where she helped execute communications strategies for the Marlins during the 2016 MLB season.

Previous to her time in baseball, the Mustang, Oklahoma native served as communications intern for the Rocky Mountain Athletic Conference and also spent time in the Athletic Communications department for the University of Oklahoma. Wani is a graduate

of the University of Oklahoma, where she earned her bachelor's degree in Public Relations in 2014.



SHELBY WILLINGHAM BASKETBALL COMMUNICATIONS COORDINATOR

Shelby Willingham returns to the Thunder for her first year as Basketball Communications Coordinator. Previously, she spent the 2016-17 season as the Basketball Communications Assistant for the San Antonio Spurs before being promoted to Corporate Communications Coordinator.

Prior to her time in San Antonio, Willingham spent the 2014-15 and 2015-16 campaigns interning for the Thunder's communications department. The Oklahoma State graduate also interned in the university's athletic marketing and promotions department for two and a half years before graduating with a bachelor's degree in Spanish and Secondary Education. The following information has been established to assist in your coverage of the Oklahoma City Thunder and to provide a professional working environment for all members of the media.

PR HOTLINE 405-208-4801

The Oklahoma City Thunder PR Hotline is updated daily with practice times, shoot-around times and media availability times.

CHESAPEAKE ENERGY ARENA is located in downtown Oklahoma City at the corner of Reno Avenue and Robinson Avenue. Chesapeake Energy Arena sits in the heart of a downtown renaissance, just steps away from the Cox Convention Center, as well as hotels, restaurants and entertainment venues in downtown Oklahoma City and Bricktown.

PARKING is available on a limited basis and can be requested by calling the Basketball Communications Department. <u>Please confirm your credential and parking spot prior to arriving</u> <u>at the game.</u> Media parking is located in the Cox Convention Center parking garage located just north of the Chesapeake Energy Arena. Media with confirmed parking should enter the Cox Center parking garage off Robinson street just north of Reno.

TELEPHONES are provided in the media workroom and, on a limited basis, courtside. A request for a dedicated phone line can be made by calling the public relations department 24 hours prior to tip-off.

MEDIA SEATING is located on the scorer's table, the second row scorer's table, setion 116 and section 103. Media seats will be assigned by the Basketball Communications department and we ask that you please do not switch assigned seats without prior approval from the Basketball Communications department. Seating charts can be found in the media workroom.

MEDIA DINING is provided to working media and will be served in the media dining area 3 hours prior to tip-off on game day.

PHOTOGRAPHERS can find photo charts with their assigned spots in the media workroom. All lanes are assigned and photographers cannot switch assigned lanes without approval from a member of the Basketball Communications department. Please be considerate of fans seated directly behind you. For the safety of players, and in accordance with league rules, rubber lenses must be used and photographers are not allowed on the floor at anytime during the game. Remote cameras and tripods are not allowed on the floor. Use of a flash bulb is prohibited. **PHOTOGRAPHERS ARE PROHIBITED TO SHOOT FROM THE GRANDSTAND AREA WITHOUT PRIOR APPROVAL FROM THE PUBLIC RELATIONS DEPARTMENT.**

INTERVIEW REQUESTS requiring special accommodations should be made in advance by contacting the public relations department. For player and coach interview requests, please contact Matt Tumbleson at mtumbleson@okcthunder.com.

GAME NOTES AND STATISTICS are available in the media room two hours before each game, during the game and after the game. Statistics are distributed to the media seating areas after each quarter. Statisticians for radio and television broadcasts can be arranged by contacting the basketball communications department.



MEDIA INFORMATION

MEDIA COVERING THE THUNDER



KWTV-TV



BRIAN BRINKLEY KFOR-TV

CLIFF BRUNT ASSOCIATED PRESS



THE OKLAHOMAN



BRETT DAWSON THE OKLAHOMAN



NORMAN TRANSCRIPT THE OKLAHOMAN



BRYAN KEATING косо-ту



MICHAEL KINNEY

YUKON REVIEW

STEVE McGEHEE KWTV-TV



KOKH-TV

MYRON PATTON



RANDY RENNER INSIDETHUNDER.COM




JOHN ROHDE **ROHDE ON SPORTS**



BERRY TRAMEL THE OKLAHOMAN



ROYCE YOUNG ESPN.COM



INTEGRIS Thunder Development Center

The Oklahoma City Thunder began calling the INTEGRIS Thunder Development Center home just prior to the start of the 2011-12 season. The 53,000 square foot state-of-the-art practice facility features two full-sized basketball courts. a

27-seat team classroom and a hydrotherapy area which was designed to benefit the Thunder's medical and training in the staff prevention and rehabilitation of injuries.

Funding for

the construction of the practice facility and renovations to the team's Chesapeake Energy Arena comes from a one-cent sales tax approved by Oklahoma City voters on March 4, 2008. The 15-month tax took effect on January 1, 2009 and ran

through March 31, 2010. As part of the lease agreement, the Thunder will make an annual rent payment to the City of Oklahoma City.

During the groundbreaking ceremony in August of 2009, Oklahoma City Mayor



Mick Cornett commented. "Having the Thunder in **Oklahoma** City has been a tremendous sense of pride for our community. When the citizens of Oklahoma City passed the

Big League City initiative to renovate the city's downtown arena and build an NBAleading practice facility, we all looked forward to this day."

INTEGRIS is the official health care provider of the Oklahoma City Thunder.

