

HISTORY & RECORD BOOK

***UPDATED THROUGH 2015 SEASON**

TABLE OF CONTENTS

National Championships.....	2-13
NCAA Tournament Summary.....	14-15
Career Records	16
Season Records	17
Single-Game Records.....	18
NCAA Tournament Records	18
Annual Scoring Leaders	19
Individual Honors.....	20-22
Year-by-Year Results	23-28
Series Records.....	29-30
Alumni (Field Players)	31-33
Alumni (Goalkeepers)	34
Annual Team Awards	35
Billikens in the Pros.....	36-37
US Soccer/Hall of Fame	38



NATIONAL CHAMPIONSHIP SEASONS



1959

Head Coach: Bob Guelker
Overall Record: 11-1-0

NCAA Tournament Ledger
Saint Louis 4, San Francisco 0 (FR)
Saint Louis 6, CC-New York 2 (SF)
Saint Louis 5, Bridgeport 2 (F)



1960

Head Coach: Bob Guelker
Overall Record: 14-1-0

NCAA Tournament Ledger
Saint Louis 2, California 0 (FR)
Saint Louis 2, West Chester 1 (SF)
Saint Louis 3, Maryland 2 (F)



1962

Head Coach: Bob Guelker
Overall Record: 12-0-1

NCAA Tournament Ledger
Saint Louis 9, Stanford 3 (FR)
Saint Louis 2, Michigan State 0 (SF)
Saint Louis 4, Maryland 3 (F)



1963

Head Coach: Bob Guelker
Overall Record: 13-1-0

NCAA Tournament Ledger
Saint Louis 2, Michigan State 0 (FR)
Saint Louis 3, San Francisco 2 (QF)
Saint Louis 7, Maryland 3 (SF)
Saint Louis 3, Navy 0 (F)



1965

Head Coach: Bob Guelker
Overall Record: 14-0-0

NCAA Tournament Ledger
Saint Louis 2, Ohio 1 (FR)
Saint Louis 5, San Francisco 2 (QF)
Saint Louis 3, Navy 1 (SF)
Saint Louis 1, Michigan State 0 (F)



NATIONAL CHAMPIONSHIP SEASONS



1967

Head Coach: Harry Keough
Overall Record: 8-3-2

NCAA Tournament Ledger
Saint Louis 6, Colorado Coll. 1 (FR)
Saint Louis 4, San Jose St. 3 (QF)
Saint Louis 1, Navy 0 (SF)
Saint Louis 0, Michigan State 0 (F)
(Co-Champions were declared due to inclement weather)



1969

Head Coach: Harry Keough
Overall Record: 13-0-0

NCAA Tournament Ledger
Saint Louis 4, SIUE 0 (SR)
Saint Louis 2, Cleveland St. 1 (QF)
Saint Louis 2, Harvard 1 (SF)
Saint Louis 4, San Francisco 0 (F)



1970

Head Coach: Harry Keough
Overall Record: 14-0-1

NCAA Tournament Ledger
Saint Louis 7, Akron 0 (SR)
Saint Louis 2, SIUE 1 (QF)
Saint Louis 1, Hartwick 0 (SF)
Saint Louis 1, UCLA 0 (F)



1972

Head Coach: Harry Keough
Overall Record: 15-2-3

NCAA Tournament Ledger
Saint Louis 2, Bowling Green 0 (SR)
Saint Louis 3, Ohio 1 (QF)
Saint Louis 2, Howard 1 (SF)
Saint Louis 4, UCLA 2 (F)



1973

Head Coach: Harry Keough
Overall Record: 15-2-3

NCAA Tournament Ledger
Saint Louis 6, Bowling Green 0 (SR)
Saint Louis 3, SIUE 0 (QF)
Saint Louis 3, Brown 1 (SF)
Saint Louis 2, UCLA 1 (ot) (F)



1959 NATIONAL CHAMPIONS

This is it," exulted John Dueker. "You can feel no more. There is no more to feel." A player for the first Billiken varsity soccer team, Dueker made those comments after SLU captured the first NCAA soccer championship in 1959.

The Billikens defeated the University of Bridgeport 5-2 on Saturday, Nov. 28, in Storrs, Conn., on a day so powerfully wrought with wind and rain that the score was kept inside a plastic bag.

Dueker had plenty to crow about. It was the first year that soccer was a varsity sport at Saint Louis. The team was comprised entirely of St. Louisans as compared to semifinalist City College of New York (CCNY), which had 14 foreign-born players on a roster of 16. The SLU team budget was \$200. The players had to kick in for their shoes, and head coach Bob Guelker volunteered his services. That was a good thing, because he was the only one who owned a ball.

The Billikens entered that inaugural NCAA Tournament with an 8-1-0 record after outscoring their opponents 56-6. But the NCAA handicapped the Bills by ruling two Billiken starters ineligible. Starters Bob Kauffman and Bob Pisoni both were ruled ineligible under the 10-semester rule.

Additionally, the Billikens lost scoring leader George Endler for the tournament. Endler led the club with 24 goals in the nine regular season games, but was injured in the regular season finale against Purdue. Except for a few minutes, he would watch the tournament from the bench.

That left Jack Dueker, captain Jerry Knobbe, Tom Trost and Don Range as the key players in the NCAA trophy hunt. Gene Block was the goalkeeper. Bob Malone, Tom Richmond, John Fuchs, John Michalski and John Klein were other important cogs in the machine.

Nevertheless, Guelker had to hunt for some talent. He found a SLU student who was tearing up the local Catholic Youth Council league, and the young man graciously accepted the invitation to help the Billikens in their championship quest.

"I was attending Saint Louis University and working," said Michael Shanahan, who would go on to become chairman of the National Hockey League's St. Louis Blues and chairman of the University's board of trustees. "I got four goals in a game one day, and that must have caught Guelker's eye. He called me and asked why I wasn't playing for the Bills.



Jerry Knobbe and coach Bob Guelker

"I said that I was working and didn't have time for the practices. He invited me to come out. He said he was losing two guys because of eligibility. I took him up."

Shanahan ended up contributing goals in each of the last two victories as the Bills rolled to the first of their record 10 NCAA titles. "That was a great team," he said. "It had such great talent. I was lucky to be on it. I just wanted to play."

But it was Guelker who held it all together. Soccer had been a club sport at Saint Louis until Guelker approached then-athletic director Bob Stewart with an offer to coach the team for free.

Stewart had been a soccer player at Syracuse University and was looking for a fall replacement for football, which the University had dropped after 1949. Stewart leaned on some boosters to accumulate a little more than \$200, and the Billikens were in business. Posters were put up in the West Pine Gym on campus announcing tryouts ... "just bring your own equipment and don't be looking for scholarships."

Guelker passed away in 1986 after a Hall of Fame coaching career that concluded at SIU Edwardsville. "I think Guelker had more influence on soccer in the United States than anybody else in any other sport," said former athletic trainer Kim Tucci, who now is owner of The Pasta House Co. restaurants in St. Louis. "Not so much in tactical skills, but what he got from his players and the organization of the game."

Saint Louis opened the tourney with a convincing 4-0 whitewash of an impressive University of San Francisco side before an estimated crowd of 3,000 at the old Public Schools Stadium on North Kingshighway in St. Louis. That put the Billikens in the final four, which was played during the Thanksgiving holiday.

Range gave thanks on Thursday, Nov. 26, with a two-goal effort that rallied the Bills past CCNY. In the other semifinal, Bridgeport prevailed over West Chester 2-1 in a battle that carried on for two days. While Bridgeport and West Chester waged their war, the Bills enjoyed a day off by seeing the sights of New York City.

The championship match was played in horrible conditions as an all-day rain turned the pitch into a quagmire. Trost commended Guelker for some strategic moves, "He brought Dueker up to the forward line," he recalled. "Jack ended up scoring a couple of goals." An All-American in '59, Dueker netted a hat trick as the Billikens rolled to a 5-2 triumph. Bridgeport coach John McKeon was impressed by the Saint Louis performance. "It would take an all-star team picked from the other three semifinalists to give the Billikens anything like a close game," McKeon said.

Most of the preceding information was accumulated from the St. Louis Post-Dispatch in a 30th anniversary article that was printed Sept. 27, 1989.



1960 NATIONAL CHAMPIONS

In 1959, the Saint Louis University soccer team set the standard for what it takes to win a national championship. The 1959 Billikens that won the first NCAA championship in history had depth, no individual playmakers, and they were unselfish.

So it came as no surprise that coach Bob Guelker's 1960 Billiken outfit had the same qualities as the 1959 team.

"We've got a team just like last year's – well-rounded, no individual stars and good bench strength," said All-American co-captain John Klein. "That's what makes a team. If all the players are good, you've got depth, and that's what makes for a winning combination."

That winning combination carried SLU to a 14-1 record and its second national championship in as many years.

Gerry Balassi, Bob Malone, Tom McDonnell, All-American Don Range and Bob Trigg headed the potent Billiken attack in Guelker's 5-3-2 offensive-minded setup. Balassi spearheaded the Billiken juggernaut. He tallied a team-high 19 goals and 14 assists. Range, an inside right forward, was equally dominant up front. The senior scored 16 goals while adding 12 assists. Trigg knocked in 14 goals to complete the arsenal of goal-scoring up front.

McDonnell and Malone chipped in nine and four goals, respectively. Tom Barry came off the bench and added four goals. The Billikens scored 73 goals in 15 games, averaging 4.87 goals per game. But perhaps the most stunning aspect of the Billiken frontline was its ability to pass the ball. Of the team's 73 goals, assists were registered on 64.

The unselfish trio of Klein, John Michalski and Tom Richmond anchored the midfield for the Billikens. Contrary to most modern-day teams, Guelker used his midfield as a go-between for the defense and the frontline. Klein, Michalski and Richmond's main task was retrieving the ball from the defense and getting it up to the quick and aggressive Billiken forwards. One need to only look at the statistics to realize how unselfish the three players were. Klein chalked up three goals and one assist. Richmond had one goal and one assist. Michalski tallied only one assist on the year.

Defenders Mike Shanahan and Tom Hennessy and goalie Bill Mueller resembled a brick wall in the defensive end. The Billikens allowed only 11 goals and 129 shots.

The year didn't start out too well for the defending champs. In addition to finding out that George Endler, the 1959 leading scorer, would not return from a knee injury, SLU dropped its first match of the season to Fairleigh-Dickinson 3-2.

But coach Guelker didn't worry. Despite the loss, he said, "The team is definitely developing into a fine ballclub."

"Fine" turned out to be an inadequate term. The Billikens rebounded from the loss by posting three consecutive shutouts over Wheaton College (4-0), Illinois (3-0) and Indiana (12-0). After defeating Washington (Mo.) University 5-1, the Billikens faced their stiffest challenge of the year: a match with the Michigan State Spartans.

Many people across the country thought that the Spartans-Billikens contest could determine the national champion. The Spartans were leading the Eastern Division of the Midwestern Collegiate Conference with a 6-0 mark, and the Billikens were in first place in the Western Division at 5-1. The game was huge in determining which team could represent the Midwest Region in the NAAs. If both teams finished with identical records at the end of the conference season, the winner of the game likely would represent the Midwest Region in the NCAA Tournament.

The Spartans didn't provide too much of a challenge for the Billikens. Trigg notched three goals and an assist, and Range added one goal to lead SLU to a 4-0 win. The team credited the decisive win to Guelker. He decided to tinker

with the forward line, moving Range and Trigg to the center-forward positions and dropping Malone behind the front line. The tactic paid off as Michigan State had trouble defending two center-forwards.

The early-season victory over a highly touted opponent seemed to lift the Billikens. After handling Pittsburgh 4-0 – a game which Trigg said SLU needed to win in order to bring SLU's soccer prestige in the East back to its old level – the Billikens rolled through their next four games. Air Force, Navy Pier, Chicago and Purdue couldn't disrupt the Billikens as they made their NCAA Tournament run.

After a 5-3 victory over Akron, the other soccer power in the Midwest, the Midwest Collegiate Conference picked SLU to represent the region in the eight-team NCAA field.

Guelker's Billikens started the tourney at Fairgrounds Park in St. Louis with a quarterfinal match against the California Bears. The Billikens overpowered the Bears, winning the game 2-0. Balassi and Trigg notched the goals as the Bills outshot the Bears 38-12. Mueller only had to make two saves on the afternoon.

In the semifinal versus West Chester, the Billikens pelted the West Chester goalkeeper, forcing him to make 23 saves. The only two other shots that the Billikens took were goals. After West Chester tied the game, Balassi kicked in the game-winner to give the Billikens a 2-1 win.

Maryland awaited SLU in the final. Mike Quinn replaced Mueller in goal, and he gave up an early goal to give the Terrapins a 1-0 lead. But Range and Balassi soon found their scoring touch. Range tacked on the Billikens' first goal. Balassi got the second, and Range added another. Maryland scored a late goal to trim the lead to 3-2 but couldn't get any more. The Billikens had won their second national championship.



Tom McDonnell



1962 NATIONAL CHAMPIONS

West Chester College snapped Saint Louis University's two-year stranglehold on the national championship in 1961. But it didn't deter coach Bob Guelker's Billikens from making another assault on the crown.

Guelker and his Bills picked up their third championship in four years with a 4-3 victory over Maryland in the championship game. The win completed SLU's first unbeaten season as the Billikens went 12-0-1.

Guelker had pointed to 1962 as a rebuilding year. The Billikens lost 10 lettermen from the 1961 finalist team, including All-American Bob Malone and John Michalski from the forward line. They returned only four starters: Tom Klein, Bob Trigg, Tom McDonnell and Gerry Balassi.



But those four took over the offensive duties for SLU. Balassi led the club with 16 goals and 14 assists. Trigg, who missed three games in the middle of the season, scored 12 goals while tacking on four assists. Klein picked up nine goals, and McDonnell added four while dishing out 10 assists. Tim Knox and Tom Mataya each subbed in on the forward line and supplied the team with 16 goals between them.

Seniors Al Toczylowski and Ed Oswald, along with goalie Roger Rupp, all stood tall in the defensive end for the Bills. With backs Don Ceresia, Joe Hennessy and Bill Vieth, they yielded 14 goals on 104 shots. They came up big in pushing aside last-minute attacks from Notre Dame, Harris Teachers College, Washington (Mo.) University, Michigan State and Maryland.

The Bills started the 1962 season much like they began the past two seasons—slowly. In 1960, SLU lost to Fairleigh Dickinson to begin the season, and the Bills lost to Akron in the second game of the year in 1961. In 1962, SLU topped Indiana in the first contest of the year. But the Billikens tied Notre Dame 3-3 in the second game, and they barely squeaked by Harris Teachers College 2-1. The Bills appeared to be in a little rut.

Guelker noted before the season began that his team lacked "that basic harmony that's always been ours in the past."

His squad soon began to gel and motor through the season. After routing Navy Pier, Indiana Tech and Illinois by a combined score of 27-1, SLU edged Washington (Mo.) University 2-1.



After dispatching Chicago 13-0 and Wheaton 3-0, the Billikens beat Michigan State 2-1 thanks to two goals by Tom Klein. He scored the game-winner late in the fourth quarter to send the Bills into the NCAA tourney. The Billikens played their best soccer of the year in the contest.

"From the standpoint of skill, it was definitely our best game," Guelker said. "And we were up so much for it. I doubt that we could have lost."

SLU thumped Stanford 9-3 in the quarterfinals, placing them in the semifinals for a rematch with Michigan State. The Billikens had emotions running high for the game. Not only was the contest a rematch with Michigan State and for a berth in the finals, but also the Bills were playing the game in memory of Mike Quinn. Quinn, who was in the nets when SLU defeated Maryland for the 1960 title, was killed in a car accident the week before the game. "We played this one for Mike," Guelker said.

Oswald scored his only goal of the year on a volley shot over his head in the first quarter. Balassi added a penalty-kick goal to secure a 2-0 win. Cliff Stevenson, a member of the NCAA rules committee, said of the game, "Saint Louis was passing well, and Michigan State had only individual efforts – no teamwork."

In the Maryland match, the Billikens snagged an early 2-0 lead in the first quarter on two goals by Balassi. But the Bills sat back in a defensive shell for the next three quarters. Their attack never truly got going, and Maryland took advantage. The Terrapins scored a goal late in the first period and then tallied two more right before the half to take a 3-2 lead.

The squads played a scoreless third quarter and 13 scoreless minutes in the fourth. It looked as though Maryland would win its first title. But Balassi stole the ball at midfield and dribbled 40 yards to the Terps' goal. Rob Williamson made the initial save on Balassi's first shot, but Balassi headed the rebound past the keeper to tie the game.

Then, just as in the Michigan State semifinal, a fullback knocked in the game-winning goal. Hennessy moved up from the back line and into the penalty area for a corner kick. Balassi struck the ball from the spot and Hennessy buried his shot to give the Bills a 4-3 win. Like Oswald, it was Hennessy's first goal of the season.

"At the beginning of the season I predicted that this would be a rebuilding year; next year was to be our big one," Guelker said. "However, I'm glad I was wrong this time."



1963 NATIONAL CHAMPIONS

The Saint Louis University Billiken soccer squad had a lot to live up to in 1963. In the four previous seasons of Billiken soccer, coach Bob Guelker's Bills were an aggressive, high-scoring machine that averaged 5.2 goals per game. Meanwhile, the defense shut down opponents, yielding only 0.71 goals per game in four years. On top of that, the Billikens had to try to uphold the past four squads' winter tradition of bringing back championship hardware from the NCAA tournament.

The 1963 club accomplished all of the above and more. In winning the program's fourth title in five years, the Billikens established a school record with 94 goals scored in 14 games, an average of 6.7 per game. Sophomore forward Carl Gentile netted 30 of those goals, also a school record. Forward Pat McBride, a fellow sophomore, collected 17 assists, which was a school record until Matt McKeon broke that mark in 1995. McBride also scored 18 goals. And the defense posted nine shutouts while giving up 12 goals.

The Billikens defeated Navy 3-0 in the championship match to gain the title, capping a 13-1-0 season.

Nearly everything was perfect for SLU during the season – except for a late-season loss to rival Michigan State. The offense clicked in every game with great passing and all-around solid forward play. Tom McDonnell added 11 goals and nine assists to Gentile and McBride's 48 goals. Reserve Tom Layton tallied seven goals and four assists. Terry Knox scored five goals and assisted on nine. Tom Mataya knocked in three goals and added five assists, while Tim Knox added two goals and five assists. In all, 14 Billikens scored at least one goal.

The defensive bunch of Don Ceresia, Joe Hennessy, Dan Leahy, Jack Gilsinn and Bill Vieth teamed with Roger Rupp to frustrate the opposition. Ceresia, Hennessy, Rupp and Vieth started on the 1962 team. They used their valuable experience as a cohesive unit to shut down rival attacks. And when they shut down the opposition, the defense quickly turned things around on the other side for the counterattack.

"Everybody deserves a lot of credit, but the way Bill Vieth, Don Ceresia, Joe Hennessy, Jack Gilsinn and Dan Leahy give you the ball, you can't miss up front," said McBride. "You just feel relaxed, and then you have a goalie like Roger Rupp – why, we have everything going for us."

The Bills blitzed through the early part of the regular season. SLU shut out Air Force (4-

0), MacMurray (3-0) and Ball State (12-0) to start the year. After giving up the first goal of the year to Notre Dame in an 8-1 victory, the Billikens continued to blank their opponents. In a four-game stretch, SLU notched 39 goals while holding Wheaton, Chicago, Washington (Mo.) University and Miami scoreless. The Bills then pounded Illinois 10-2 before the big contest with Michigan State.

The Spartans clipped the Bills in the game, winning 4-3. But SLU avenged the loss the next week in the first round of the NCAA playoffs with a 2-0 win in East Lansing.


The San Francisco Dons faced the Billikens in the quarterfinal round. The Bills came from behind twice in the game to tie the score. Gentile evened the score at 1-1 right before the half, and McBride drew level terms in the second half at 2-2. In sudden-death overtime, Gentile booted in the game-winner to send SLU to the semifinals.

After playing three close games in a row, the Bills were looking to break out a little. Maryland was the unlucky recipient of a SLU rampage. The Billikens rocked the Terps 7-3, prompting Terrapins coach Doyle Royal to say, "That's the fastest and best college team I've ever seen."

SLU battled Navy in the final. McBride set the tone early by scoring his 18th goal of the year in the first four minutes of the game. Gentile and Terry Knox bagged one goal apiece in the third quarter to put the game out of reach. Rupp made nine saves on the day, several of them saving goals.

The Billikens earned rave reviews at the tourney final.

"Those boys could have played on equal terms with some of the best in Europe today," said Navy coach Glen Warner after the championship game. "We were outrun from the start, and the way Saint Louis sped those forward-moving passes, we didn't have a chance."





1965 NATIONAL CHAMPIONS

Six years of soccer competition. Six NCAA appearances. Four NCAA championships. A cumulative record of 74-6-2.

Those numbers translated into domination of the collegiate soccer scene for the Saint Louis University Billikens in the early 1960s. But while coach Bob Guelker's Billikens were becoming the superpower of soccer, one thing eluded the soccer program: a perfect season.

That changed in 1965, as the Bills picked up their fifth NCAA championship in seven years by rolling through the season with a 14-0-0 record. And this from a team that was supposed to undergo a rebuilding year.

Entering the 1965 season, Guelker returned only three seniors from the 1964 semifinalist squad: Carl Gentile, Pat McBride and Jack Gilsinn. Besides those three, goalkeeper Don Brennan was the only returning Billiken with game action. Fourteen juniors and six sophomores filled out the remainder of the Billiken outfit.


Everyone knew that Gentile and McBride would be dangerous up top. The two forwards had compiled phenomenal numbers in their first two years on the varsity. Gentile ripped the cords 57 times in two years, establishing the school's scoring record, and McBride scored 36 goals in two years. Jack Kinealy, Jay Moore and Wally Werner filled out the forward line for Guelker. Offense was never a problem in the past, and generating offense was the least of Guelker's worries in 1965.

But everyone thought that the Billikens' defense would have holes. All-American Don Ceresia and co-captain Dan Leahy graduated, leaving Gilsinn as the only Billiken with experience in the back. Gene Baker, Tim McAuliffe, Bill Murphy and Joe Westhus were to try to provide relief.

The defense proved everyone wrong. Gilsinn, Brennan and company held opponents to 10 goals on the year and posted seven shutouts, including five straight to open the season. SLU knocked off Illinois, Wheaton, Northwestern, Notre Dame and Air Force to start the year.

"When the season started, everyone said this would be our off year," said Brennan. "Well, no one is going to outplay this squad."

The undefeated Miami Hurricanes looked to be a tough opponent for the Billikens in their sixth game. SLU brushed aside the 'Canes, but Miami did something no other team had done: it scored twice on the vaunted Bills defense in a 6-2 loss.



After a friendly match with SLU alumni, the Billikens faced their toughest challenge of the year in Michigan State. SLU was 6-1-1 against the Spartans in the past six years, knocking them out of the playoffs in 1962 and 1963. MSU was favored by two goals in this matchup, as coach Gene Kenney's squad had goal-scorer and St. Louisan Guy Busch at the forward spot.

SLU took a 1-0 lead on a goal by Kinealy in the first quarter. The Spartans responded with a tally from Busch in the first frame. Busch's second goal in the third quarter gave MSU a 2-1 lead. It was the first time that the Bills had trailed all year. In the fourth quarter, the forward line got rolling. Gentile scored and then set up Kinealy's game-winner at 16:45 to hand SLU a 3-2 win. Guelker was ecstatic after the victory.

"It was a tremendous team effort to make a come-from-behind win like that," said Guelker. "Our boys were up for this one just a little more than Michigan State and perhaps hungrier for the victory."

In the NCAAs, the Billikens faced Ohio University at Fairgrounds Park in St. Louis. Guelker warned his Billikens not to take the Bobcats lightly, as they only lost to Michigan State 2-0. SLU fell behind 1-0 in the first quarter.

Ohio tried to protect its lead by falling back into a defensive mode. It didn't work. Kinealy came up big in the third quarter, knocking in a 12-yard shot past the Bobcat keeper. Then McBride scored in the first minute of the fourth quarter on a shot that squeaked by the keeper for a 2-1 triumph.

The Billikens headed west to tackle the San Francisco Dons in a quarterfinal match. For

the second game in a row, SLU trailed in the early going. USF grabbed a 1-0 advantage in the first quarter on a goal by Tam Sagastami. After tying the game in the second quarter, the Bills erupted for three goals in the third period. Kinealy's hat trick paced the Bills, placing them in the semifinals for a seventh consecutive year.

Navy, the 1964 national champs, awaited SLU in the semifinals at Fairgrounds Park. The Midshipmen had eliminated the Bills in last year's tournament in the semis and were looking to continue a 28-game unbeaten streak.

SLU knocked off Navy 3-1 to advance to the championship game with Michigan State, which had defeated Army. Werner, Gentile and Kinealy scored for SLU.

The championship was almost like a St. Louis Catholic Youth Council reunion match, as SLU's roster was full of locals, and Michigan State had eight St. Louisans. The local flavor and the fact that the match was in St. Louis could have contributed to the feistiness of the players. The contest was plagued with a load of fouls, and there were a couple of near brawls.

The physical play led to the lone goal of the match. MSU's Nick Krat took down McBride in the penalty box, and the referee awarded a penalty kick. Gentile converted to give the Billikens a 1-0 lead in the third quarter. Gentile missed another PK minutes later, but the Billiken defense held tight. SLU won its fifth title in seven years while continuing its mastery of MSU.

"I thought we outplayed them and had more opportunities to score," Guelker said. "But if it had to be on a penalty kick, we're just glad we won. And we're champions."



1967 NATIONAL CHAMPIONS

"The day of domination in college soccer is over," said coach Bob Guelker after his Billikens lost 2-1 in four overtimes to San Francisco in the 1966 NCAA quarterfinals. It was the first time in Saint Louis University's soccer history that the team failed to make it to the semifinals of the national tournament.

"With more teams in the circuits, no team will dominate," Guelker said. "With these better teams coming up, the competition will get keen throughout the season, not just during the tourney."

SLU certainly did not dominate the opposition in the 1967 season under new coach Harry Keough. The Bills posted a record of 8-3-2. SLU tallied only 31 goals in 13 games, its lowest production in the program's history. The Billikens also gave up a school-record 19 goals.

But the team was good enough to string together a couple of wins in the tournament, reach the NCAA final against Michigan State and continue SLU's domination of the sport. In a driving thunderstorm and on a field already filled with puddles, the Spartans and Billikens played to a scoreless tie in 42 minutes of action. The NCAA called the game right before halftime because of the terrible conditions, naming Michigan State and SLU co-champions. It was SLU's sixth title and Michigan State's first.

"I wish we could have won it, but at least we upheld the tradition of the school," said Keough after the game. "I don't believe you could single out an outstanding star in that mud. Everyone gave his best."

Keough had trouble singling out anyone as his star player in 1967; it was a complete team effort. Forwards John Pisani, Wally Werner and Gene Geimer led the team in scoring, notching six goals apiece. Tom Bokern was a threat as well, scoring four goals while adding three assists. Dave Schlitt knocked in two goals as did substitute Jack Galmiche.

The defensive corps of Gary Rensing, Tom Rich, Brad Melchoir, Steve Frank and Bill McDermott bent in the early games but didn't break in the late-season contests. It wasn't a glamorous club, but everyone came together to win the title.

The Billikens had ups and downs throughout Keough's first season. SLU lost goalkeeper Don Brennan from the 1966 squad, leaving Keough without an experienced goalie. The problem proved to be serious in the early part of the season. Jim Conley gave up four goals on 11 shots in the alumni game. He picked up the

win in a 4-1 victory over Air Force, but he broke his finger. Bill Donley filled in as the replacement.

Donley won his first match against South Florida but struggled against SIU-Carbondale. He surrendered five goals on only seven shots. Donley hung tough, though, and was starting to come around when another setback occurred. He was ruled ineligible for the NCAA playoffs, throwing Conley back into the fire. Conley fared well in the tourney, picking up three wins and the championship tie.

Just when Donley started to excel after the SIUC debacle, the offense suffered a setback. Charles Zoeller, who had scored three goals on the year, broke his ankle in the Quincy match. That forced Dave Schlitt to move up from the back line to the forward line. As a result, McDermott took over in the back.


The schedule gave the Billikens all they could handle as well. After falling to the alumni, SLU knocked off Air Force at home and South Florida on the road. But the Salukis shocked the Billikens in Carbondale for a 5-4 win.

The Bills were a little lucky to pick up wins in back-to-back contests against Rockhurst and Quincy. After 88 minutes of play in the Rockhurst game, the score was tied 1-1. Rockhurst, an NAIA member, was forbidden to play overtime by its member association. But they decided to try to take down the Bills.

Schlitt took exception to the fact the Hawks weren't satisfied with the tie. He assisted on Bokern's game-winner and then added a goal of his own to secure a 3-1 win. Against Quincy, Bokern was fouled in the penalty area in the fourth quarter. Werner made the penalty kick to give SLU a 1-0 win.

SLU twice erased two-goal deficits against undefeated Michigan State to tie the Spartans 3-3 in East Lansing.

SLU captured an easy 4-0 victory over Indiana. But Keough's club followed that with a loss to South Florida. Although SLU stubbed its



toe, the NCAA awarded the Bills their ninth consecutive berth in the playoffs.

The Billikens clobbered Colorado College 6-1 in their first-round game. Then in a seesaw contest with San Jose State, the Bills edged the Spartans 4-3, placing them in the semifinals against an old playoff foe, Navy.

Before a classic semifinal with the Midshipmen, Keough said, "We have as good a chance as any club. If standing up under pressure means anything, we've been through lots of it this season."

On a muddy field, the Middies and the Billikens scrapped and clawed at each other through 87 minutes of scoreless soccer. But then Galmiche sent a shot at the Navy goal. Goalie Dan Bowler couldn't get a handle on the ball, and it fell to the foot of Werner. He calmly tapped the ball in with 21 seconds left in regulation to send SLU to the final against MSU.

The final, if it had continued, probably would have been just as good as the semifinal. The teams were even in every category. Shots were 5-5; corner kicks were 3-3; saves were even at 8-8; and both squads had two great scoring opportunities. But the rain was too much. The teams agreed to halt the action and declare each other co-champions.



1969 NATIONAL CHAMPIONS

In 1969, the Saint Louis Billikens were in the midst of a run that would result in five NCAA soccer championships in seven seasons. The 1969 team itself triggered the most dominating stretch in collegiate soccer until Virginia won four consecutive titles during the '90s.

From 1969-73, Saint Louis set high standards for collegiate soccer. The Billikens posted a 74-5-7 (.901) record, outscored their opponents 276-56, had winning streaks of 24 and 19 games, posted a 45-game unbeaten streak that stretched over three seasons and won four championships. Only Howard's 2-1 victory over Saint Louis in the 1971 NCAA title match prevented the Bills from hoisting five consecutive championship banners. The NCAA later vacated the title when Howard was ruled to have used ineligible players.

Individually, Al Trost won the first of his two national Player of the Year awards that would lead to the award landing at Saint Louis for five straight seasons.

The Billikens cruised through a 9-0-0 unbeaten regular season in 1969 by dominating their opponents 36-5. Saint Louis entered the NCAA Tournament with a wary eye on first-round opponent and archrival SIU Edwardsville.

Top-ranked Saint Louis dispatched the Cougars 4-0 and marched through the second round by handling Cleveland State 2-1 in a quarterfinal match played in Akron, Ohio.

In the national semifinals in San Jose, Calif., Saint Louis hooked up with unbeaten Harvard on Dec. 5. The Crimson also entered the match unbeaten at 14-0.

Freshman Mike Seerey, who like Trost would eventually win two national Player of the Year awards, put the Billikens on top with an eight-yard strike to the left corner of the goal late in the first quarter.

Riding the outstanding play of goalkeeper Bill Meyers, Harvard staved off the Saint Louis University attack despite being outshot 27-11. The Crimson tied the match midway through the second quarter as Charlie Thomas beat Billiken keeper Don Copple, who yielded only his seventh goal of the season. But the Billiken defense was so tenacious that Copple only had to make two saves for the game.

Trost pumped in the game-winner with 1:58 remaining in regulation time. Trost converted a rebound of Gene Geimer's hard shot that Meyers had turned away.

San Francisco got past Maryland 1-0 in the other semifinal as the Dons handed the Terps their first shutout in four years.

The Billikens overcame a sluggish first half in the final to overwhelm the Dons 4-0 at San Jose State's Spartan Field on Dec. 7.

Head coach Harry Keough, who was thrown fully clothed into the showers by his celebrating players, thought his team played a so-so game in the first half. "Maybe our boys were a little tight," he said. "Our passing was ragged.

"We had a little get-together at the half. We improved and started to move the ball better in the second half.

"The whole key was San Francisco's failure to take advantage of our inability to play well in the first half. I don't think that we ever got up to the level that we did in beating Harvard."

Trost got the Bills on the board with a penalty kick two minutes into the third period. When USF keeper John Camacho stopped Trost's first attempt, the referee ruled that Camacho moved his foot before the kick and gave Trost a second attempt, which he converted.

The Billikens carried that one-goal advantage to the fourth period and then broke the game

open. Jim Leeker tallied from six yards just two minutes into the period. Six minutes later, Jim Pisani connected off a cross from Seerey. Gary Rensing closed the scoring on a penalty kick with five minutes remaining.

The Dons complained bitterly to the referee about the final PK and saw three players – Camacho, center back Carlos Martin and defender Hans Friessen – ejected.

"The game was rugged all the way, and tempers ran high toward the end on both sides," Keough said.

In a wide-open affair, the Bills outshot the Dons 24-18, but Copple was called upon to make only two saves. Camacho made seven stops for the Dons.

Trost was named offensive MVP, and freshman defender Pat Leahy was named defensive MVP.



Gene Geimer



1970 NATIONAL CHAMPIONS

During Bob Guelker's tenure as coach of the Billikens, there were two constants in Billiken soccer – an explosive offense and a solid defense. Under coach Harry Keough, who took over the program in 1967, those constants remained. They were especially present during the 1970 season when the Billikens won their eighth NCAA title in 11 years with a 1-0 victory over UCLA.

The Billikens rolled through the season undefeated, recording a 14-0-1 mark. SLU gave up only six goals during the season, two of which came in an exhibition game with the St. Louis Stars. Goalies Don Copple and Al Steck posted 10 shutouts, which at the time were the most in Billiken history. The Billikens destroyed the competition during the regular season by averaging 4.1 goals per game. They were in the midst of a 45-game unbeaten streak, with the only blemish coming from a scoreless tie with Quincy in 1970.

"They have skill, speed, brilliant ball movement and tight defense," said Hartwick head coach Al Miller after his team's 1-0 semifinal loss to the Bills. "They've got everything."

Al "The Hawk" Trost led "The Big Blue Machine." He received the Robert Hermann Award for outstanding college player in the nation for a second consecutive year. Trost patrolled the midfield for SLU, knocking in nine goals and adding five assists. Second-team All-American Joe Hamm joined Trost in the midfield. Both players were adept at ballhandling and had tremendous poise. They were considered the reasons why the Billikens were so successful.

The team also was loaded with freshmen starters. Dan Counce was the team's leading scorer as a center-forward with 14 goals and eight assists. The other starting freshmen were defenders. Denny Werner, Bob Matteson and Mark Demling teamed up with senior Ed Neusel to form a formidable back line that allowed few shots on Copple. Jim Bokern and Denny Hadican, who scored the game-winning goal against UCLA, subbed on the forward line.

Sophomore Mike Seerey, named "Mr. Striker" by his teammates, was the other center-forward with Counce. Seerey scored the decisive goal in the Hartwick contest in the fourth quarter to lift the Billikens, and he assisted on the game-winner in the championship. Jim Draude and Joe Leeker played the wings in Keough's 4-2-4 system. Both of those players joined the other opportunistic Bills in raiding the opponents' goal.

Coach Keough and assistant Val Pelizarro preached ball control, patience and conditioning to their players. Undoubtedly, those were the things that made the Billikens champions. It was something that every coach noted when his team tried to challenge SLU.

"Besides the skill of the players, they have tremendous anticipation of ball movement, don't yield an inch and keep up constant pressure," said West Chester coach Jerry Yeagley. "This is the best Billiken team among many good ones I've seen in the last nine years."


The Billikens were on their way to the NCAA Tournament as the No. 1-ranked team in the nation when they ran into the SIU Edwardsville Cougars in the Midwest Regional. SLU had defeated SIUE in the regular season 3-1, but the Cougars sought revenge.

In a defensive struggle, SIUE went up three minutes and 38 seconds into the fourth quarter on a goal by Chris Carena. But SLU attacked relentlessly to get the equalizer. Hamm crossed a ball to Counce, who knocked in the tying goal at 9:45 of the period. Then with 10 seconds left in the game, Counce inadvertently notched the game-winning goal.

"I think I would have been hit squarely in the face or head by (Pat) Leahy's boot," said Counce, "so I dove down and tried to get a piece of it with my head and deflect it. I guess I was as surprised as anyone else when it went over (goalie) Benben's head and into the cords."

The Billikens faced a confident UCLA team in the final before 8,000 fans at SIU Edwardsville's Cougar Field. After defeating Howard 4-3 in the semifinals, UCLA coach Dennis Storer said, "We have the best offensive team in the country. I don't think the Billikens will shut us out."

UCLA, full of foreign-born players, was certainly quick and played a fast-paced game. But in the championship game, the Bruins played a more deliberate style. They played long balls down the flanks, trying to get their strikers behind the Billiken defense. But the back four of Neusel, Werner, Matteson and Demling stymied UCLA, allowing only 12 shots. Meanwhile, the Bruin defense and goalie Steve Burnside were just as



Denny Hadican

effective in stopping SLU. The score was 0-0 at the half.

In the third quarter, the Bills broke through. Seerey sent a cross from the left side into a circle of players in the box. The ball somehow found Hadican, who headed home the game-winner at 11:36 of the third quarter. Interestingly, Counce was just getting ready to enter the game to replace Hadican. The goal was Hadican's second of the year.



1972 NATIONAL CHAMPIONS

Dan Counce was a junior on the 1972 Saint Louis University soccer team and was a major cog in one of the greatest runs in NCAA soccer history. Counce was a part of three title teams and one runner-up. He saw a group that knew how to win. "We all had a winning attitude," he recalled. "Most of our guys had won national championships at the amateur, high school or club level. This was a group that truly refused to lose."

"We also prided ourselves in being American players, homegrown players, because most of the good college teams were dominated by foreign players."

When the Bills dropped the 1971 title match to Howard, it was their first loss in 45 games dating back to 1968. Billiken alumnus and ESPN soccer analyst Bill McDermott calls the '72 team part of the halcyon era of SLU soccer. "This group truly put Billiken soccer on the map," he said. "They captured that nationwide notoriety for the Saint Louis program and the city that we still enjoy to this day."

Joe Clarke, a freshman defender on that 1972 team, would later go on to coach the Billikens for 14 years. There never was any doubt in his mind that the Billikens would reclaim the title that year. "If we didn't win it all, our season would have been a failure," Clarke noted.

Clarke knew he was about to join a special group of players. "That team was big, fast and hard," he recalled. "We were awfully strong up the middle with Counce, (Denny) Hadican and Bob Matteson, who made game-breaking plays regularly. Plus, we had the best goalie in the history of the program in Chuck (Zorumski). We wouldn't have won it without Chuck."

Under the guidance of legendary SLU coach and soccer Hall of Famer Harry Keough, the Billikens began their run to a ninth national championship on Nov. 24, 1972 – Thanksgiving Day. Saint Louis opened the NCAA Tournament by eliminating Bowling Green 2-0 at Musial Field in St. Louis. Midfielder Tim Logush put the Bills in front at 24:03 when he headed a well-placed cross from Denny Hadican into the right corner of the net. Sophomore defender Bruce Hudson made it 2-0 at 31:06 on a penalty kick.

Saint Louis advanced to the regional final in Athens, Ohio, where it was challenged by Ohio University. Despite a 16-day layoff, the Bills overwhelmed the Bobcats with three first-half goals and swamped OU 3-1.

Twenty minutes into the match, Mike Seerey, an All-American who was on his way to



winning his second consecutive Hermann Trophy as the nation's outstanding collegiate player, put Saint Louis on top with an assist from defender Dale Harmon. Only 10 minutes later, Bruce Hutton built the margin to two goals on a penalty kick after Seerey was fouled. Counce scored the Bills' final goal off a pass from defender Mark Demling.

The Billikens qualified for their fourth straight final four and found Howard, Cornell and UCLA left in their path. The semifinal was a rematch of the previous year's title game that saw Howard upset the two-time defending champion Billikens. Howard was eventually stripped of the championship for using ineligible players.

The Billikens grabbed the early lead at 21:19 when Hadican scored unassisted by rifling a 10-footer past Howard keeper Andemichael Selassie. But the Bison answered at 24:32 on an Ian Bain 20-footer.

The teams battled on even terms for the next 74 minutes before Hadican passed to Counce, who headed the ball into the upper right corner after 8:37 of sudden death OT. It was Howard's first loss of the season after 14 wins and a tie.

Beating Howard in the return match was a huge moment for Counce and the Billikens. "When they were stripped of the 1971 title, we didn't want a championship handed to us, because we felt as if we lost that match," he said. "We wanted to beat them on our own merits."

UCLA dispatched Cornell 1-0 and set up a rematch of the 1970 championship match when the Bills beat the Bruins. The title game was hard fought. Counce again put the Bills on top first at 41:52 on a cross played by Clarke. Early in the second half, the Bills moved to a two-goal margin when Hadican converted a breakaway off a Logush throw-in.

Then it got a little testy. UCLA's Tekeda Alemu tallied the Bruins' first goal on a header, but exchanged punches with defender Denny Werner following the goal. Both benches emptied, and it was 15 minutes before play was restored. Although no one was ejected, two Billikens had to leave the game. Zorumski suffered a gashed lip that required stitches, and Hudson departed with a mild concussion.

The Bruins began to apply heavy pressure on backup keeper Al Steck, but Seerey came through with two goals within a 61-second span to secure the outcome. The 1971 national Player of the Year tallied his first on a rebound of Logush's free kick. The second came on a pass from Counce.

Saint Louis triumphed 4-2 to finish 15-2-3. It was only the second time in 20 games that the Billikens had surrendered two goals.

Counce was named the tournament's Most Valuable Offensive Player. He recalled the thrill of winning a national championship. "It's the pinnacle to win a title," he stated. "I was fortunate to win three, and words can't describe the feeling. You have to experience it."

McDermott remembers Counce. "He always was the big man in the big games," he said. "Between Counce and Seerey, that was a formidable duo. They were two bona fide goal scorers who gave as much physically as they took."

"They both had the entire package for goal scorers. They were dynamic with the ball at their feet and had the improvisational skills to move off the ball. Plus, they had that arrogance and nasty streak that all great goal scorers have."



1973 NATIONAL CHAMPIONS

In the storied history of Saint Louis University soccer, there was arguably no greater run than the four-year dominance of the Class of '74. That senior class played in four NCAA championship matches and won three of them, including its final title in 1973.

That four-year era produced a record of 61-5-7, a winning percentage of .884. The Bills' prolific attack scored 228 goals, while solid defense yielded just 49.

The Billikens tuned up for their 10th title run with an eight-match international tour. SLU played three games in Brazil and one each in Colombia, Chile, Argentina, Uruguay and Mexico.

In the NCAA title match at Miami's Orange Bowl, UCLA jumped out to an early advantage on a Firooz Fowzi goal at 4:24 after a Billiken miscue. Billiken All-America midfielder Bob Matteson mis-hit a ball when he attempted to knock a back pass to goalkeeper Chuck Zorumski. Fowzi intercepted and put UCLA on top.

The Billikens picked up the offensive tempo in an attempt to tie the game and outshot the Bruins 34-12 after the early UCLA goal. SLU finally tied the game at 54:44. Denny Hadican's long through-ball sent Dan Counce in on UCLA keeper Fred Decker. Living up to his big-game reputation, Counce beat Decker high to send the game to overtime.

The 1972 tournament offensive MVP, Counce again made the play to set up the game-winner. He picked up a free ball in front of the UCLA net and knocked it in at 5:43 of the overtime session to give SLU its 10th national championship. Fittingly, Counce was the Bills'



The Billikens acknowledge the crowd before an exhibition match in Bogota, Columbia.

leading scorer with 11 goals and four assists. He also claimed the Hermann Award as the nation's outstanding player.

Billiken head coach Harry Keough thought it was an outstanding title match. "There were no losers here tonight," he said. "(UCLA head coach) Dennis Storer's players pushed our team to play their best soccer in order to win this game."

The Billikens reached the final by rolling past Brown 3-1 in the semifinals. Counce converted a pretty passing sequence as Matteson, Jim Bokern and Tim Logush all had touches before the Billiken All-American finished the play. The Bills' second goal was a superlative individual effort by Matteson, who dribbled 75 yards before beating BU keeper Mike Hampden.

Saint Louis turned the game into a rout when freshman midfielder Bruce Rudroff scored on an indirect free kick with Matteson picking up an assist.

Zorumski lost his shutout when the Bears' Lamin Sarr converted a 2-on-1 break at 82:51. That set up the meeting with UCLA, which had dispatched Clemson 2-1 in overtime in the other semifinal.

The Billikens carried the No. 1 ranking and a 12-2-3 record into the NCAA Tournament. They grabbed the top ranking by blanking then-No. 1 SIU Edwardsville 1-0 in the annual

Bronze Boot match. A rematch with the second-ranked Cougars in the regional final loomed after the Bills dispatched Bowling Green 6-0 in a first-round game. This time, the Billikens overpowered the Cougars 3-0 to earn their fifth straight appearance in the final four.

The senior group's talent was undeniable. Both Counce and Matteson played in the Senior Bowl in Orlando the day after the championship match. Counce was the game's MVP as he scored the only goal of the game to give the West side a 1-0 victory.

Seven Billiken seniors were drafted by North American Soccer League teams following the season. First-round picks included Counce by Boston, Mark Demling by San Francisco and Matteson by Dallas. Jim Bokern was selected by his hometown St. Louis Stars, Denny Hadican went to Seattle, and Denny Werner joined Counce in Boston. Zorumski passed on an opportunity to play professionally with Denver to pursue his medical career.



Bob Matteson



NCAA TOURNAMENT SUMMARY

1959 • NATIONAL CHAMPIONS

St. Louis, Mo.
Saint Louis 4, San Francisco 0 (FR)
Storrs, Conn.
Saint Louis 6, CC-New York 2 (SF)
Saint Louis 5, Bridgeport 2 (F)

1960 • NATIONAL CHAMPIONS

St. Louis, Mo.
Saint Louis 2, California 0 (FR)
Brooklyn, N.Y.
Saint Louis 2, West Chester 1 (SF)
Saint Louis 3, Maryland 2 (F)

1961

San Francisco, Calif.
Saint Louis 1, San Francisco 0 (FR)
St. Louis, Mo.
Saint Louis 6, Rutgers 1 (SF)
West Chester 2, Saint Louis 0 (F)

1962 • NATIONAL CHAMPIONS

St. Louis, Mo.
Saint Louis 9, Stanford 3 (FR)
Saint Louis 2, Michigan St. 0 (SF)
Saint Louis 4, Maryland 3 (F)

1963 • NATIONAL CHAMPIONS

St. Louis, Mo.
Saint Louis 2, Michigan State 0 (FR)
Saint Louis 3, San Francisco 2 (SR)
New Brunswick, N.J.
Saint Louis 7, Maryland 3 (SF)
Saint Louis 3, Navy 0 (F)

1964

St. Louis, Mo.
Saint Louis 5, San Jose St. 0 (QF)
Providence, R.I.
Navy 2, Saint Louis 1 (SF)

1965 • NATIONAL CHAMPIONS

St. Louis, Mo.
Saint Louis 2, Ohio 1 (FR)
San Francisco, Calif.
Saint Louis 5, San Francisco 2 (QF)
St. Louis, Mo.
Saint Louis 3, Navy 1 (SF)
Saint Louis 1, Michigan St. 0 (F)

1966

Colorado Springs, Colo.
Saint Louis 5, Colorado Coll. 1 (FR)
San Francisco, Calif.
San Francisco 2, Saint Louis 1 (QF)

1967 • NATIONAL CHAMPIONS*

St. Louis, Mo.
Saint Louis 6, Colorado Coll. 0 (FR)
San Jose, Calif.
Saint Louis 4, San Jose St. 3 (QF)

Saint Louis 1, Navy 0 (SF)
Saint Louis 0, Michigan St. 0 (F)
*Co-champions

1968

St. Louis, Mo.
Saint Louis 3, West Virginia 2 (FR)
College Park, Md.
Maryland 3, Saint Louis 1 (SR)

1969 • NATIONAL CHAMPIONS

St. Louis, Mo.
Saint Louis 4, SIU Edwardsville 0 (SR)
Akron, Ohio
Saint Louis 2, Cleveland St. 1 (QF)
Edwardsville, Ill.
Saint Louis 2, Harvard 1 (SF)
Saint Louis 4, San Francisco 0 (F)

1970 • NATIONAL CHAMPIONS

Edwardsville, Ill.
Saint Louis 7, Akron 0 (SR)
Saint Louis 2, SIU Edwardsville 1 (QF)
Saint Louis 1, Hartwick 0 (SF)
Saint Louis 1, UCLA 0 (F)

1971

Edwardsville, Ill.
Saint Louis 4, Ohio 0 (SR)
Saint Louis 3, SIU Edwardsville 1 (QF)
Miami, Fla.
Saint Louis 3, San Francisco 2 (SF)
Howard 3, Saint Louis 2 (F)
Howard vacated title due to ineligible players

1972 • NATIONAL CHAMPIONS

St. Louis, Mo.
Saint Louis 2, Bowling Green 0 (SR)
Athens, Ohio
Saint Louis 3, Ohio 1 (QF)
Miami, Fla.
Saint Louis 2, Howard 1 (ot) (SF)
Saint Louis 4, UCLA 2 (F)

1973 • NATIONAL CHAMPIONS

St. Louis, Mo.
Saint Louis 6, Bowling Green 0 (FR)
Saint Louis 3, SIU Edwardsville 0 (QF)
Miami, Fla.
Saint Louis 3, Brown 1 (SF)
Saint Louis 2, UCLA 1 (ot) (F)

1974

St. Louis, Mo.
Saint Louis 1, Cleveland St. 0 (FR)
Edwardsville, Ill.
Saint Louis 2, SIU Edwardsville 1 (ot) (QF)
St. Louis, Mo.
Saint Louis 1, UCLA 1 (ot) (SF)
Howard 2, Saint Louis 1 (ot) (F)

1975

Edwardsville, Ill.
Saint Louis 2, Akron 1 (SR)
SIU Edwardsville 2, Saint Louis 1 (QF)

1976

Edwardsville, Ill.
SIU Edwardsville 2, Saint Louis 1 (SR)

1977

Cleveland, Ohio
Cleveland St. 2, Saint Louis 0 (SR)

1978

St. Louis, Mo.
SIU Edwardsville 3, Saint Louis 2 (3ot) (SR)

1979

Edwardsville, Ill.
SIU Edwardsville 2, Saint Louis 1 (FR)

1980

St. Louis, Mo.
Saint Louis 3, Southern Methodist 1 (SR)
San Francisco 3, Saint Louis 2 (QF)

1981

Charleston, Ill.
Eastern Illinois 1, Saint Louis 0 (SR)

1983

St. Louis, Mo.
Saint Louis 2, Southern Methodist 1 (FR)
Charleston, Ill.
Saint Louis 2, Eastern Illinois 1 (SR)
Bloomington, Ind.
Indiana 4, Saint Louis 2 (QF)

1984

St. Louis, Mo.
Saint Louis 5, Southern Methodist 3 (RC)
Bloomington, Ind.
Indiana 2, Saint Louis 1 (TR)

1986

St. Louis, Mo.
Saint Louis 2, California 0 (FR)
Dallas, Texas
Southern Methodist 3, Saint Louis 1 (SR)

1987

St. Louis, Mo.
San Diego State 2, Saint Louis 1 (FR)

1988

St. Louis, Mo.
Southern Methodist 2, Saint Louis 1 (2ot) (FR)



NCAA TOURNAMENT SUMMARY

1989

St. Louis, Mo.
Fresno St. 2, Saint Louis 1 (FR)

1990

St. Louis, Mo.
Saint Louis 1, George Mason 0 (FR)
Bloomington, Ind.
Indiana 2, Saint Louis 1 (SR)

1991

St. Louis, Mo.
Saint Louis 4, North Carolina 0 (SR)
Saint Louis 3, North Carolina St. 0 (TR)
Tampa, Fla.
Virginia 3, Saint Louis 2 (3ot) (SF)

1992

St. Louis, Mo.
Saint Louis 2, Bowling Green 1 (FR)
Durham, N.C.
Duke 4, Saint Louis 3 (SR)

1993

Portland, Ore.
Saint Louis 0, Portland 0
(SLU advances on PKs 3-2)
San Francisco, Calif.
San Francisco 2, Saint Louis 1 (FR)

1994

St. Louis, Mo.
Creighton 2, Saint Louis 1 (FR)

1995

Dallas, Texas
Southern Methodist 4, Saint Louis 1 (ot) (FR)

1997

St. Louis, Mo.
Saint Louis 2, Missouri State 0 (FR)
Saint Louis 1, Creighton 0 (SR)
Dallas, Texas
Saint Louis 0, Southern Methodist 0 (OT) (QF)
(SLU advances on PKs 5-3)
Richmond, Va.
Virginia 3, Saint Louis 1 (SF)

1998

St. Louis, Mo.
Creighton 4, Saint Louis 1 (2ot) (FR)

1999

St. Louis, Mo.
Saint Louis 3, Illinois-Chicago 2 (FR)
UCLA 2, Saint Louis 0 (SR)

2000

St. Louis, Mo.
Saint Louis 0, Kentucky 0 (OT) (FR)
(UK advances on PKs 4-2)

2001

St. Louis, Mo.
Saint Louis 2, UMKC 1 (FR)
Saint Louis 3, Loyola (Md.) 0 (SR)
Palo Alto, Calif.
Stanford 1, Saint Louis 0 (QF)

2002

St. Louis, Mo.
Saint Louis 1, New Mexico 0 (SR)
College Park, Md.
Maryland 1, Saint Louis 0 (ot) (TR)

2003

St. Louis, Mo.
Saint Louis 1, Binghamton 0 (ot) (SR)
Saint Louis 3, Washington 2 (ot) (TR)
College Park, Md.
Maryland 4, Saint Louis 2 (QF)

2006

St. Louis, Mo.
Northwestern 1, Saint Louis 0 (SR)

2007

St. Louis, Mo.
Saint Louis 0, Illinois-Chicago 0 (FR)
(UIC advances on PKs 6-5)

2008

St. Louis, Mo.
Saint Louis 1, Drake 0 (2OT) (FR)
Bloomington, Ind.
Indiana 2, Saint Louis 0 (SR)

2009

St. Louis, Mo.
Saint Louis 2, Missouri State 1 (FR)
Tulsa, Okla.
Tulsa 4, Saint Louis 3 (OT) (SR)

2012

St. Louis, Mo.
Fairleigh Dickinson 2, Saint Louis 1 (2OT) (SR)

2014

St. Louis, Mo.
Saint Louis 2, Tulsa 0 (FR)
Louisville 2, Saint Louis 1 (SR)

NCAA Facts

NCAA Championships Won: 10
NCAA Title Game Appearances: 13
NCAA Final Four Appearances: 16
NCAA Appearances: 48
Overall NCAA Record: 68-36-5

Key

FR – First Round
SR – Second Round
TR – Third Round
QF – Quarterfinal
SF – Semifinal
F – Final



CAREER RECORDS

Points in a Career

	G	A	Pts
1. Brian McBride (1990-93)	72	40	184
2. Carl Gentile (1963-65)	67	26	160
3. Gerry Balassi (1960-62)	52	39	143
4. Matt McKeon (1992-95)	47	46	140
5. Pat McBride (1963-65)	46	38	130
6. Mike Seerey (1969-72)	54	19	127
7. Dan Counce (1970-73)	45	22	112
8. John Hayes (1978-81)	48	11	107
9. Bob Trigg (1960-62)	40	24	104
10. Dan Walters (1984-87)	41	19	101
Jack Jewsbury (1999-02)	38	25	101
12. Jack Kinealy (1964-66)	46	7	99
13. Robert Kristo (2011-14)	41	15	97
14. Don Huber (1975-78)	34	28	96
15. Steve Sullivan (1977-80)	43	9	95
16. Tom Hayes (1982-85)	35	13	83
17. Tom McDonnell (1960-63)	24	28	76
18. Denny Hadican (1970-73)	23	27	73
Kyle Patterson (2005-08)	29	15	73
20. Don Range (1959-60)	27	18	72
John DiRaimondo (2003-06)	22	28	72

Goals in a Career

1. Brian McBride (1990-93)	72
2. Carl Gentile (1963-65)	67
3. Mike Seerey (1969-72)	54
4. Gerry Balassi (1960-62)	52
5. John Hayes (1978-81)	48
6. Matt McKeon (1992-95)	47
7. Pat McBride (1963-65)	46
Jack Kinealy (1964-66)	46
9. Dan Counce (1970-73)	45
10. Steve Sullivan (1977-80)	43

Assists in a Career

1. Matt McKeon (1992-95)	46
2. Brian McBride (1990-93)	40
3. Gerry Balassi (1960-62)	39
4. Pat McBride (1963-65)	38
5. Mike Sorber (1989-92)	29
6. John DiRaimondo (2003-06)	28
Tom McDonnell (1960-63)	28
Don Huber (1975-78)	28
9. Terry Knox (1962-64)	27
Denny Hadican (1970-73)	27
11. Carl Gentile (1963-65)	26
12. Jack Jewsbury (1999-02)	25
13. David Graydon (2012-15)	24
Alex Sweetin (2009-13)	24
Steve Kickham (1986-89)	24
Bob Trigg (1960-62)	24

Career Goalkeeping Wins (since 1984)

1. Kevin Johnston (1987-90)	52
2. Casey Klipfel (1994-97)	40
3. Nick Shackelford (2010-13)	39
4. Ross Kaufman (2006-09)	33
5. John Politis (1998-2001)	32
Martin Hutton (2002-04)	32
7. Paul Nagy (1997-2000)	30
Steve Fuchs (1983-86)	25

Career GAA (since 1974)

	G	GA	GAA
1. John Politis ('98-01)	42	24	0.59
2. Rob Vallero ('74-76)	53	39	0.74
3. Pat Disbennett ('04-08)	42	29	0.75
4. Jay Zaber ('89-92)	35	23	0.77
5. Dale Smith ('79-80)	26	22	0.80
6. Ross Kaufman (2006-09)	52	42	0.89
7. Kevin Johnston ('87-90)	77	70	0.90
8. Nick Shackelford ('10-13)	64	61	0.92
9. Sascha Otte (2014-p.)	37	39	1.01
10. Martin Hutton ('02-04)	49	53	1.03
Jim Tietjens ('78-79)	35	37	1.03

Minimum 25 matches

Career Saves

1. Pat Baker ('81-84)	320
2. Steve Fuchs ('83-86)	292
3. Kevin Johnston ('87-90)	280
4. Rob Vallero ('74-76)	253
5. Casey Klipfel ('94-97)	252

Career Coaching Ledger

	W-L-T
Bob Guelker ('59-66)	95-10-5
Harry Keough ('67-82)	213-50-23
Joe Clarke ('83-96)	205-75-29
Bob Warming ('97-00)	60-17-10
Dan Donigan ('01-09)	118-42-23
Mike McGinty ('10-present)	67-39-10

Career Winning Percentage

	PCT
1. Bob Guelker ('59-66)	.886
2. Harry Keough ('67-82)	.785
3. Bob Warming ('97-00)	.747
4. Joe Clarke ('83-96)	.710
5. Dan Donigan ('01-09)	.708
6. Mike McGinty ('10-present)	.621

Career Wins

	Wins
1. Harry Keough ('67-82)	213
2. Joe Clarke ('83-96)	205
3. Dan Donigan ('01-09)	118
4. Bob Guelker ('59-66)	95
5. Mike McGinty ('10-present)	67
6. Bob Warming ('97-00)	60

MISCELLANEOUS RECORDS

All-Time Record

758-233-99

Consecutive Winning Seasons

37 (1959-95)

Most Wins

20-2-2 (1991)

Fewest Wins

5-10-3 (1996)

Most Improved W-L Record

+8.0 (1997) 16-5-4 after 5-10-3 (1996)

Longest Winning Streak

1. 24 games (1970-71)

2. 19 games (1969-70)

Longest Unbeaten Streak

45 games (1969-71)

Longest Losing Streak

5 games (1996)

Longest Winless Streak

7 (1996)

Consecutive Home Wins

26 (2001-03)

Consecutive Road Wins

14 (1970-71)

Most Overtime Games

11 (2003)

Most Overtime Wins

7 (2003)

Consecutive Shutout Games

1.7 (1974)

2.6 (1988)

3.5 (1993), (2002), (2008)

Fewest Time Between Goals/One Player

Matt McKeon vs. Dayton (9/6/93), 00:22

Fastest Goal to Start a Game

Matt McKeon vs. UALR (10/21/94), 00:14

Consecutive Shutout Minutes

John Politis (9/15/00 - 11/4/00) 554:48



SEASON RECORDS

Points in a Season

	G	A	Pts
1. Carl Gentile (1963)	30	10	70
2. Carl Gentile (1964)	27	7	61
3. Brian McBride (1993)	24	9	57
4. Mike Seerey (1971)	24	7	55
5. Matt McKeon (1995)	17	20	54
Dipsy Selolwane (2001)	25	4	54
7. Pat McBride (1963)	18	17	53
8. Gerry Balassi (1960)	19	14	52
9. Gerry Endler (1959)	24	3	51
10. Brian McBride (1991)	20	9	49
Brian McBride (1992)	16	17	49
Jack Kinealy (1965)	24	1	49
Don Huber (1978)	17	15	49
14. Gerry Balassi (1962)	16	14	46
Matt McKeon (1993)	15	16	46
16. Tom Hayes (1983)	19	7	45
Gerry Balassi (1961)	17	11	45
18. Don Range (1960)	16	12	44
Pat McBride (1964)	18	8	44
Steve Sullivan (1979)	20	4	44

Goals in a Season

1. Carl Gentile (1963)	30
2. Carl Gentile (1964)	27
3. Dipsy Selolwane (2001)	25
4. Jack Kinealy (1965)	24
George Endler (1959)	24
Mike Seerey (1971)	24
Brian McBride (1993)	24
8. Steve Sullivan (1979)	20
Brian McBride (1991)	20
10. Steve Sullivan (1980)	19
Tom Hayes (1983)	19
Gerry Balassi (1960)	19

Assists in a Season

1. Matt McKeon (1995)	20
2. Pat McBride (1963)	17
Mike Sorber (1991)	17
Brian McBride (1992)	17
5. Matt McKeon (1993)	16
6. Don Huber (1978)	15
7. Gerry Balassi (1962)	14
Gerry Balassi (1960)	14
Brad Davis (2001)	14
10. Tom Trost (1959)	13
Pat McBride (1965)	13
Tom Malle (1979)	13
Denny Hadican (1971)	13
Kevin Quigley (1997)	13

Goalkeeping Wins in a Season

1. Kevin Johnston (1988, 1990)	18
John Politis (2001)	18
3. Jay Zaber (1992)	17
4. Nick Shackelford (2012)	16
Casey Klipfel (1997)	16
Paul Nagy (1999)	16
7. Sascha Otte (2014)	14
Nick Shackelford (2013)	14
9. Shaun Fogarty (1991)	15
Martin Hutton (2002)	15

Goals Against Average in a Season

1. Rob Vallero (1974)	0.45
2. Eddie L'Hommedieu (1993)	0.55
3. John Politis (2000)	0.57
4. Rob Vallero (1976)	0.61
5. Casey Klipfel (1997)	0.65
6. Ross Kaufman (2007)	0.66
7. John Politis (2001)	0.67
8. Kevin Johnston (1988)	0.73
Shaun Fogarty (1991)	0.73
10. Nick Shackelford (2013)	0.77

Saves in a Season

1. Rob Vallero (1974)	141
2. Jim Tietjens (1979)	118
3. Rick Apodaca (1977)	113
4. Jim Tietjens (1978)	107
5. Pat Baker (1982)	104

Shutouts in a Season

1. Kevin Johnston (1988)	16
2. Sascha Otte (2014)	12
Kevin Johnston (1990)	12
4. Shaun Fogarty (1991)	10
5. Nick Shackelford (2012)	9
Eddie L'Hommedieu (1993)	9

Points in a Season (Team)

1. 1964	240
2. 1962	205

Goals in a Season (Team)

1. 1963	94
2. 1964	88
3. 1960, 1962	73
5. 1959	71

Assists in a Season (Team)

1. 1991	71
2. 1960	64
3. 1992	62

Goals Allowed in a Season (Team)

1. 1994	33
2. 1996	32
3. 1987	30
4. 2011	28
4. 1983	26
5. 1985, 1992, 1999	25

Shutouts in a Season (Team)

1. 1988	16
2. 1991	13
3. 1989, 1990, 1993, 2014	12
7. 2008	11

Saves in a Season (Team)

1. 1979	154
2. 1974	152
3. 1983	132

HERMANN STADIUM RECORDS

SINGLE GAME

Goals

SLU: 9 (twice) last vs. Vanderbilt (9/1/00)
Opp: 4 (4x) last vs. Akron (9/10/11)

Shots on Goal

SLU: 28 vs. Memphis State (9/6/93)
Opp: 12 (twice) last vs. Tulsa (9/26/09)

Total Shots

SLU: 39 vs. Westminster (9/1/99)
Opp: 24 vs. Tulsa (9/26/09)

Corner Kicks

SLU: 17 (twice) last vs. Air Force (10/9/02)
Opp: 17 vs. Fla. International (9/13/03)

Goalie Saves

SLU: 10 vs. Charlotte (11/5/11)
Opp: 15 (thrice) last vs. Cincinnati (10/3/91)

SINGLE SEASON

Most Wins: 13 (1991, 2002)

Most Losses: 5 (2015)

Most Ties: 3 (2000 and 2008)

Most SLU Goals: 40 (1991)

Most Opponent Goals: 13 (1999)

Fewest SLU Goals: 12 (1990)

Fewest Opponent Goals: 2 (2014)

Unbeaten Seasons:

13-0-0 (2002)

13-0-1 (1991)

12-0-0 (2001)

11-0-0 (2014)

9-0-0 (1993)

6-0-3 (2010)

7-0-1 (2013)



SINGLE-GAME RECORDS

Points in a Game

1. Carl Gentile vs. Chicago (10/13/63) 12
2. George Endler vs. Dayton (1959) 10
George Endler vs. MacMurray (1959) 10
Tim Knox vs. Indiana Tech (10/17/62) ... 10

Goals in a Game

1. Carl Gentile vs. Chicago (10/13/63) 6
2. George Endler vs. Dayton (1959) 5
George Endler vs. MacMurray (1959) 5
4. 12 players tied with 4
- last Vedad Ibisevic vs. UAB (11/14/03)

Assists in a Game

1. John DiRaimondo vs. St. Joe's (10/9/05) 3
John DiRaimondo vs. Cinc. (11/18/03).... 3
Brad Davis vs. Vanderbilt (9/1/00) 3
Matt McKeon vs. UAB (10/10/93) 3
Matt McKeon vs. Stanford (10/3/93) 3
Mike Seerey vs. Rider (9/21/70) 3
John Pisani vs. SIU-C (10/4/67) 3
Tom Bokern vs. MacMurray (10/15/66) .. 3
Gerry Balassi vs. Akron (11/15/61) 3

Shots in a Game

1. George Endler vs. Chicago (1959) 20
2. George Endler vs. MacMurray (1959) 19
3. Bob Trigg vs. Indiana (9/29/62) 18
4. Jack Kinealy vs. Air Force (9/24/66) 14
Jack Kinealy vs. Indiana (9/30/66) 14
6. Carl Gentile vs. Wheaton (10/2/65) 13
Gerry Balassi vs. Wash. (10/25/62) 13
Bob Trigg vs. Notre Dame (10/6/62) 13

Saves in a Game

1. Rob Vallero vs. Howard (12/5/74) 17
2. Casey Klipfel vs. SMU (11/19/95) 14
Pat Baker vs. Alabama A&M (9/19/81) .. 14
4. Rob Vallero vs. Quincy (10/19/74) 13
5. Martin Hutton vs. Virginia (8/31/03)..... 12
Steve Fuchs vs. UMSL (10/29/85) 12
Pat Baker vs. Wisconsin (10/4/81) 12
Rob Vallero vs. Washington (10/11/74) 12

Points in a Game (Team)

1. vs. Illinois (10/3/64) 44
2. vs. Indiana Tech (10/17/62) 39
3. vs. Chicago (10/13/63) 32
4. vs. Vanderbilt (9/1/00) 27
5. vs. Chicago (10/27/62) 26

Goals in a Game (Team)

1. vs. Chicago (10/13/63) 16
vs. Illinois (10/3/64) 16
3. vs. Indiana Tech (10/17/62) 14
4. vs. Chicago (10/27/62) 13
5. vs. Washington (10/19/63) 12

Goals Allowed (Team)

1. vs. Southern Illinois (10/4/67) 5
vs. San Francisco (9/20/75) 5
vs. Indiana (10/10/76) 5
vs. Clemson (10/4/87) 5

Shots in a Game (Team) (since '76)

1. vs. Westminster (9/1/99) 39
2. vs. Cleveland State (9/19/76) 35
3. vs. Ill.-Chicago (11/7/76) 33
4. vs. SIU Edwardsville (9/8/95) 30
vs. UMSL (9/9/84) 30
6. vs. Washington (Mo.) (8/31/86) 29
vs. Western Illinois (9/12/76) 29

Assists in a Game (Team)

1. vs. Purdue (11/12/60) 12
vs. Illinois (10/3/64)
3. vs. Indiana Tech (10/17/62) 11
4. vs. Bradley (10/19/88) 9
vs. Vanderbilt (9/1/00)
vs. UMSL (9/1/04)

Saves in a Game (Team)

1. vs. Howard (12/5/74) 17
2. vs. SMU (11/19/95) 14
3. vs. Quincy (10/19/74) 13
4. vs. Virginia (8/31/03) 12
vs. UMSL (10/29/85)
vs. Wisconsin (10/4/81)
vs. Washington (10/11/74)

NCAA TOURNAMENT RECORDS

INDIVIDUAL

Goals

- 3 John Hayes vs. SMU (11/30/80)
John Pisani vs. Colorado St. (11/18/67)
Carl Gentile vs. San Jose St. (11/28/64)
Tom Klein vs. Stanford (11/17/62)

Assists

- 2 Michael Robson vs. Tulsa (11/22/09)
Will John vs. Maryland (12/7/03)
Jeff DiMaria vs. UIC (11/21/99)
Brian McBride vs. BGSU (11/15/92)
Mike Sorber vs. NC State (11/30/91)
David Fernandez vs. SMU (11/23/84)
Denny Hadican vs. Ohio (11/27/71)
Al Trost vs. Akron (11/21/70)
Tom Klein vs. Stanford (11/17/62)
Gerry Balassi vs. Stanford (11/17/62)

Points

- 8 Tom Klein vs. Stanford (11/17/62)

Shots

- 13 Roger Rupp vs. Stanford (11/17/62)

Saves

- 17 Casey Klipfel vs. SMU (11/19/95)

TEAM

Goals

- 9 vs. Stanford (11/17/62)

Assists

- 7 vs. Stanford (11/17/62)

Points

- 25 vs. Stanford (11/17/62)

Shots

- 48 vs. Colorado College (11/18/67)

Corner Kicks

- 18 vs. SIU Edwardsville (11/19/78)

DON COPPLE HOLDS NCAA RECORD

Former Saint Louis University goalkeeper Don Copple, who was in the nets during SLU's national championship titles in 1969 and 1970, holds the lowest career goals against average in NCAA Tournament play. In eight games in 1969 and 1970, Copple posted a 0.38 GAA, yielding just three goals in 720 minutes of action.

The Billikens' nine goals versus Stanford in the 1962 NCAA first-round match is tied for first in NCAA Tournament play.



ANNUAL SCORING LEADERS

GOALS

1959	George Endler	24
1960	Gerry Balassi	19
1961	Gerry Balassi	17
1962	Gerry Balassi	16
1963	Carl Gentile	30
1964	Carl Gentile	27
1965	Jack Kinealy	23
1966	Jack Kinealy	11
1967	John Pisani	6
1968	John Pisani	8
1969	Al Trost	11
1970	Dan Counce	14
1971	Mike Seerey	24
1972	Mike Seerey	14
1973	Dan Counce	11
1974	Kevin Handlan, Tim Logush	8
1975	Don Aubuchon	12
1976	Tom Malle	7
1977	Don Huber	5
1978	Don Huber	17
1979	Steve Sullivan	20
1980	Steve Sullivan	19
1981	John Hayes	17
1982	Joe Olwig	7
1983	Tom Hayes	19
1984	Dan Walters	13
1985	Dan Walters	10
1986	Tim Miramonti	8
1987	Dan Walters	10
1988	Dave Toural	16
1989	Dave Toural	13
1990	Brian McBride	12
1991	Brian McBride	20
1992	Brian McBride	16
1993	Brian McBride	24
1994	Matt McKeon	12
1995	Matt McKeon	17
1996	Tim Leonard	7
1997	Brian Benton	7
1998	Dominic DaPra	8
1999	Jeff DiMaria, Jason Mims	9
2000	Jack Jewsbury	13
2001	Dipsy Selolwane	25
2002	Jason Cole	18
2003	Vedad Ibisevic	18
2004	Will John	10
2005	John DiRaimondo	9
2006	John DiRaimondo	5
2007	Kyle Patterson	10
2008	Kyle Patterson	12
2009	Mike Roach	11
2010	Five tied	3
2011	Robert Kristo	6
2012	Robert Kristo	11
2013	Robert Kristo	10
2014	Robert Kristo	14
2015	Vince Ciccirelli	6

ASSISTS

1959	Tom Trost	13
1960	Gerry Balassi	14
1961	Tony Tieber	12
1962	Gerry Balassi	14
1963	Pat McBride	17
1964	Terry Knox	9
1965	Pat McBride	13
1966	Tom Bokern	8
1967	John Pisani	6
1968	Tom Bokern	6
1969	Gene Geimer	7
1970	Dan Counce	8
1971	Denny Hadican	13
1972	Bob O'Leary	8
1973	Tim Logush	5
1974	Don Aubuchon, Pete Collico	7
1975	Don Aubuchon	7
1976	Larry Hulcer	6
1977	Ty Keough	7
1978	Don Huber	15
1979	Tom Malle	13
1980	Mike O'Mara, Joe Olwig	7
1981	John Hayes	5
1982	Dave Fernandez	4
1983	Steve Maurer	12
1984	Dan Walters	7
1985	Steve Hunsicker, Tim Strange	6
1986	Tim Strange	6
1987	Steve Kickham	10
1988	John Johnson	12
1989	John Johnson	12
1990	Brian McBride, Mark Santel	5
1991	Mike Sorber	17
1992	Brian McBride	17
1993	Matt McKeon	16
1994	Matt McKeon	7
1995	Matt McKeon	20
1996	Tim Leonard	4
1997	Kevin Quigley	13
1998	Jason Mims	8
1999	Marty Tappel, Brian Hadican	9
2000	D. Beck, B. Davis, N. Walls	6
2001	Brad Davis	14
2002	Kevin Wickart	12
2003	John DiRaimondo	10
2004	Danny Wynn	6
2005	John DiRaimondo	10
2006	John DiRaimondo, Casey Spiess	5
2007	Brandon Barklage	5
2008	Brandon Barklage	10
2009	Alex Sweetin	6
2010	Jon Roeckle	5
2011	Mike Roach	4
2012	David Graydon	7
2013	Alex Sweetin	9
2014	David Graydon/Marco Heskamp	6
2015	Joe Saad	5

POINTS

1959	George Endler	51
1960	Gerry Balassi	52
1961	Gerry Balassi	45
1962	Gerry Balassi	46
1963	Carl Gentile	70
1964	Carl Gentile	61
1965	Jack Kinealy	47
1966	Jack Kinealy	24
1967	John Pisani	18
1968	John Pisani	18
1969	Al Trost	25
1970	Dan Counce	36
1971	Mike Seerey	55
1972	Mike Seerey	32
1973	Dan Counce	26
1974	Kevin Handlan, Tim Logush	22
1975	Don Aubuchon	31
1976	Don Huber, Tom Malle	17
1977	Don Huber	15
1978	Don Huber	49
1979	Steve Sullivan	44
1980	Steve Sullivan	42
1981	John Hayes	39
1982	Joe Olwig	17
1983	Tom Hayes	45
1984	Dan Walters	33
1985	Dan Walters	22
1986	Dan Walters, Tim Miramonti	19
1987	Dan Walters	25
1988	Dave Toural	36
1989	Dave Toural	30
1990	Brian McBride	29
1991	Brian McBride	49
1992	Brian McBride	49
1993	Brian McBride	57
1994	Matt McKeon	31
1995	Matt McKeon	54
1996	Tim Leonard	18
1997	Kevin Quigley	23
1998	Dominic DaPra	20
1999	Jeff DiMaria	26
2000	Jack Jewsbury	31
2001	Dipsy Selolwane	54
2002	Jason Cole	42
2003	Vedad Ibisevic	40
2004	Will John	24
2005	John DiRaimondo	28
2006	John DiRaimondo	15
2007	Kyle Patterson	24
2008	Kyle Patterson	29
2009	Mike Roach	24
2010	Three tied	8
2011	Robert Kristo	14
2012	Robert Kristo	27
2013	Robert Kristo	25
2014	Robert Kristo	30
2015	Vince Ciccirelli	14



INDIVIDUAL HONORS

Hermann Trophy

Al Trost	1969
Al Trost	1970
Mike Seerey	1971
Mike Seerey	1972
Dan Counce	1973

MAC National Player of the Year

Matt McKeon	1995
-------------	------

All-America

Jerry Knobbe (2nd)	1959
Jack Dueker (1st)	1959
Tom Trost	1959
John Klein (2nd)	1960
Bob Malone (1st)	1961
Gerry Balassi (2nd)	1961
John Michalski (HM)	1961
Gerry Balassi (1st)	1962
Bill Vieth (1st)	1962
Joe Hennessey (1st)	1963
Bill Vieth (HM)	1963
Don Ceresia (1st)	1964
Pat McBride (1st)	1964
Carl Gentile (1st)	1965
Pat McBride (1st)	1965
Jack Kinealy (1st)	1966
Steve Rick (HM)	1966
Wally Werner (1st)	1967
Steve Frank (2nd)	1968
Al Trost (2nd)	1969
Al Trost (1st)	1970
Joe Hamm (HM)	1970
Mike Seerey (1st)	1971
Joe Hamm (HM)	1971
Bob Matteson (HM)	1971
Bob Matteson (HM)	1973
Dan Counce (HM)	1973
Bruce Hudson (1st)	1974
Bruce Rudroff (HM)	1974
Joe Clarke (HM)	1975
Ty Keough (HM)	1975
Don Droege (HM)	1975
Ty Keough (1st)	1976
Bruce Rudroff (HM)	1976
Ty Keough (HM)	1977
Ty Keough (1st)	1978
Don Huber (HM)	1978
Larry Hulcer (HM)	1978
Steve Sullivan (2nd)	1979
Jim Tietjens (2nd)	1979
Bill McKeon (2nd)	1979
Mark Frederickson (HM)	1979
John Hayes (HM)	1979
Bill McKeon (1st)	1980
John Hayes (2nd)	1980
Mark Frederickson (2nd)	1980
John Hayes (1st)	1981
Chris Kenny (2nd)	1983
Steve Fuchs (2nd)	1986
Mark Santel (1st)	1988
John Johnson (2nd)	1988
John Johnson (2nd)	1989

Mark Santel (2nd)	1989
Mark Santel (1st)	1990
Steve Kuntz (2nd)	1991
Brian McBride (2nd)	1992
Brian McBride (1st)	1993
Shane Battelle (1st)	1993
Matt McKeon (HM)	1993
Matt McKeon (1st)	1994
Matt McKeon (1st)	1995
Kevin Quigley (3rd)	1997
Kevin Kalish (1st)	1998
Jeff DiMaria (1st)	1999
Brad Davis (FR)	2000
Jack Jewsbury (3rd)	2000
Dipsy Selolwane (1st)	2001
Brad Davis (2nd)	2001
Jason Cole (HM)	2001
Jack Jewsbury (2nd)	2002
Jason Cole (3rd)	2002
Vedad Ibisevic (1st)	2003
John DiRaimondo (3rd)	2006
Calum Angus (2nd)	2007
Calum Angus (1st)	2008
Tim Ream (3rd)	2009
Robert Kristo (3rd)	2012
Robert Kristo (3rd)	2013
Robert Kristo (1st)	2014

NSCAA All-Region

Jack Jewsbury	2000
Joe Hammes	2000
Jason Cole	2000
Brad Davis	2000
Brad Davis (1st)	2001
Dipsy Selolwane (1st)	2001
Marty Tappel (1st)	2001
Jack Jewsbury (2nd)	2001
Mike Hill (3rd)	2001
Jason Cole (3rd)	2001
John Politis (3rd)	2001
Jason Cole (1st)	2002
Jack Jewsbury (1st)	2002
Nick Gannon (2nd)	2002
Kevin Wickart (2nd)	2002
Vedad Ibisevic (1st)	2003
John DiRaimondo (2nd)	2003
Will John (2nd)	2003
Martin Hutton (3rd)	2003
John DiRaimondo (2nd)	2004
Will John (2nd)	2004
Tim Ward (2nd)	2004
John DiRaimondo (1st)	2005
Ryan Wileman (2nd)	2005
John DiRaimondo (1st)	2006
Eric Sweetin (1st)	2006
Dan Guffey (2nd)	2006
Calum Angus (3rd)	2006
Calum Angus (1st)	2007
Dado Hamzagic (1st)	2007
Kyle Patterson (1st)	2007
Tim Ream (1st)	2007
Eric Sweetin (1st)	2007
Kyle Patterson (1st)	2008

Brandon Barklage (2nd)	2008
Tim Ream (2nd)	2008
Rob Viviano (HM)	2008
Tim Ream (1st)	2009
Mike Roach (1st)	2009
Alex Sweetin (3rd)	2009
Calum Angus (1st)	2008
Michael Robson (2nd)	2010
Robert Kristo (1st)	2012
Anthony Manning (1st)	2012
David Graydon (2nd)	2012
Robert Kristo (1st)	2013
Alex Sweetin (1st)	2013
Anthony Manning (2nd)	2013
David Graydon (3rd)	2013
Robert Kristo (1st)	2014
David Graydon (2nd)	2014
Anthony Manning (2nd)	2014
Raymond Lee (3rd)	2014
Tyler David (2nd)	2015

Academic All-America

Steve Bee	1990-91
Casey Klipfel	1997
Kevin Quigley	1997
Kevin Kalish	1998-99
Jeff DiMaria	1999-2000
Jack Jewsbury	2002
Nick Gannon	2003
John DiRaimondo	2006
John DiRaimondo	2007
Dan Guffey	2007
Pat Disbennett	2008

Academic All-District

Jack Jewsbury	2002
Andy Pusateri	2002
Martin Hutton	2003
Andy Pusateri	2003
John DiRaimondo	2004
John DiRaimondo	2005
Jeff Sackman	2005
John DiRaimondo	2006
Dan Guffey	2006
Pat Disbennett	2008
Kyle Hayes	2008
James Dice	2010
Nick Maglasang	2011
Adnan Gabeljic	2012
Nick Maglasang	2012
Adnan Gabeljic	2013
Marco Heskamp	2014
Kingsley Bryce	2014

MCC All-League

Tim Miramonti (1st)	1987
Tom Strunk (1st)	1987
Dan Walters (1st)	1987
John Johnson (1st)	1988
Kevin Johnston (1st)	1988
Mark Santel (1st)	1988
Tom Strunk (1st)	1988
Dave Toural (1st)	1988

John Johnson (1st)	1989
Kevin Johnston (1st)	1989
Mark Santel (1st)	1989
Dave Toural (1st)	1989
Steve Kickham (2nd)	1989
Steve Kuntz (2nd)	1989
Rich Bright (1st)	1990
Steve Kuntz (1st)	1990
Brian McBride (1st)	1990
Mark Santel (1st)	1990
Steve Bee (2nd)	1990
Kevin Johnston (2nd)	1990

MCC All-Newcomer Team

Steve Bee	1989
Scott McDaniel	1989
Jeff Davis	1990
Brian McBride	1990

MCC All-Tournament Team

John Johnson	1989
Mark Santel	1989
Dave Toural	1989
Jason Huber	1990
John Lynn	1990
Scott McDaniel	1990
Mark Santel	1990

MCC Coach of the Year

Joe Clarke	1989
------------	------

MCC Player of the Week

Kevin Johnson	10/17/88
Dave Toural	9/25/89

C-USA Offensive Player of the Year

Matt McKeon	1995
Jack Jewsbury	2000
Dipsy Selolwane	2001
Jason Cole	2002

C-USA Defensive Player of the Year

Marty Tappel	2001
--------------	------

C-USA Freshman of the Year

Jacob Thomas	1995
Brad Davis	2000
Vedad Ibisevic	2003

C-USA All-Conference

Eric Cherveney (1st)	1995
Matt McKeon (1st)	1995
Jacob Thomas (1st)	1995
Kevin Quigley (2nd)	1995
Mike Moriarty (HM)	1995
Pat Moriarty (HM)	1995
Mark Filla (1st)	1996
Tim Leonard (2nd)	1996
Kevin Quigley (2nd)	1996
Ken Costello (3rd)	1996
Mike Moriarty (3rd)	1996
Kevin Quigley (1st)	1997
Kevin Kalish (1st)	1997



INDIVIDUAL HONORS

Mike Moriarty (2nd)	1997	Marty Tappel	1998	Mike Moriarty (DEF)	10/12/98	Jeff Sackman (HM)	2005
Casey Klipfel (2nd)	1997	Jason Cole	1999	Vedad Alagic (OFF)	11/2/98	John DiRaimondo (1st)	2006
Brian Benton (3rd)	1997	Jack Jewsbury	1999	Paul Nagy (DEF)	9/7/99	Dan Guffey (1st)	2006
Ken Costello (3rd)	1997	Brad Davis	2000	Paul Nagy (DEF)	9/21/99	Eric Sweetin (1st)	2006
Tim Tedoni (3rd)	1997	Andy Pusateri	2000	Jason Cole (DEF)	9/28/99	Calum Angus (2nd)	2006
Jeff DiMaria (1st)	1998	Cooper McKee	2002	Jack Jewsbury (OFF)	10/4/99	Casey Spiess (2nd)	2006
Kevin Kalish (1st)	1998	Danny Wynn	2002	Jason Mims (OFF)	11/1/99	Dado Hamzagic (HM)	2006
Brian Benton (2nd)	1998	Vedad Ibisevic	2003	Joe Hammes (DEF)	11/8/99	Calum Angus (1st)	2007
Jason Mims (2nd)	1998	John DiRaimondo	2003	Brad Davis (OFF)	10/2/00	Kyle Patterson (1st)	2007
Mike Moriarty (2nd)	1998	Will John	2003	John Politis (DEF)	10/2/00	Dado Hamzagic (1st)	2007
Jeff DiMaria (1st)	1999	Brian Grazier	2003	Jason Cole (DEF)	10/9/00	Eric Sweetin (1st)	2007
Jason Mims (1st)	1999	Brandon Gasparovic	2004	John Politis (DEF)	10/30/00	Tim Ream (2nd)	2007
Paul Nagy (1st)	1999	Tim Ward	2004	Jack Jewsbury (OFF)	11/6/00	Scott Wisniewski (2nd)	2007
Jason Cole (2nd)	1999			Brad Davis (OFF)	9/4/01	Rob Viviano (HM)	2007
David Williams (2nd)	1999	C-USA Tourney Most Valuable F		Dipsy Selolwane (OFF)	9/10/01	Calum Angus (1st)	2008
Vedad Alagic (3rd)	1999	Matt McKeon	1995	Mike Kirchoff (DEF)	9/10/01	Kyle Patterson (1st)	2008
Joe Hammes (3rd)	1999	Tim Leonard	1997	John Politis (DEF)	10/15/01	Brandon Barklage (2nd)	2008
Jack Jewsbury (1st)	2000	Nick Walls	2000	Dipsy Selolwane (OFF)	10/22/01	Pat Disbennett (2nd)	2008
Brad Davis (1st)	2000	Dipsy Selolwane	2001	Nick Gannon (DEF)	9/23/02	Tim Ream (2nd)	2008
Joe Hammes (1st)	2000	C-USA Tourney Most Valuable MF		Jason Cole (OFF)	9/30/02	Tim Ream (1st)	2009
Mike Hill (2nd)	2000	Jacob Thomas	1995	Martin Hutton (DEF)	9/30/02	Mike Roach (2nd)	2009
Jason Cole (2nd)	2000	Kevin Quigley	1997	Andy Pusateri (DEF)	10/7/02	Josh Aranda (HM)	2009
John Politis (2nd)	2000	Jeff DiMaria	1999	Jack Jewsbury (OFF)	10/14/02	Benny Estes (2nd)	2010
Marty Tappel (3rd)	2000	Brad Davis	2000	David Peplinski (OFF)	9/2/03	Michael Robson (2nd)	2010
Dipsy Selolwane (1st)	2001	Brad Davis	2001	Will John (OFF)	9/8/03	Alex Sweetin (2nd)	2010
Brad Davis (1st)	2001			Andy Pusateri (DEF)	9/8/03	Michael Robson (HM)	2011
Mike Hill (1st)	2001	C-USA Tourney Most Valuable D		Martin Hutton (DEF)	9/15/03	Chad Vandegriffe (HM)	2011
Jason Cole (1st)	2001	Kevin Kalish	1997	Will John (OFF)	10/13/03	Robert Kristo (1st)	2012
Marty Tappel (1st)	2001	Jeff DiMaria	1999	Nick Gannon (DEF)	10/13/03	Anthony Manning (2nd)	2012
John Politis (1st)	2001	Joe Hammes	2000	John DiRaimondo (OFF)	11/3/03	Jon Roeckle (2nd)	2012
Jack Jewsbury (2nd)	2001	Marty Tappel	2001	Will John (OFF)	9/7/04	Alex Sweetin (2nd)	2012
David Beck (2nd)	2001	C-USA Tourney Most Valuable GK		Will John (OFF)	9/13/04	Robert Kristo (1st)	2013
Mike Kirchoff (3rd)	2001	Casey Klipfel	1997	Will John (OFF)	10/11/04	Anthony Manning (1st)	2013
Jason Cole (1st)	2002	John Politis	2001	A-10 Offensive Player of the Year		Alex Sweetin (1st)	2013
Jack Jewsbury (1st)	2002	C-USA All-Tournament Team		John DiRaimondo	2005	Kingsley Bryce (2nd)	2013
Joe Hammes (1st)	2002	Jason Cole	2002	Kyle Patterson	2007	Tyler David (2nd)	2013
Nick Gannon (1st)	2002	Andy Pusateri	2002	Robert Kristo	2014	David Graydon (2nd)	2013
Nick Walls (2nd)	2002	Nick Walls	2002	A-10 Defensive Player of the Year		David Graydon (1st)	2014
Kevin Wickart (2nd)	2002	Kevin Wickart	2002	Calum Angus	2007	Robert Kristo (1st)	2014
Mike Kirchoff (3rd)	2002	Vedad Ibisevic	2003	Tim Ream	2009	Anthony Manning (1st)	2014
Martin Hutton (3rd)	2002	Nick Gannon	2003	Anthony Manning	2013	Tyler David (2nd)	2014
Vedad Ibisevic (1st)	2003	Martin Hutton	2003	Anthony Manning	2014	Raymond Lee (2nd)	2014
Nick Gannon (1st)	2003	Andy Pusateri	2003	A-10 Midfielder of the Year		Tyler David (1st)	2015
Will John (2nd)	2003	Brett Branam	2004	Alex Sweetin	2013	Vince Ciccirelli (2nd)	2015
John DiRaimondo (2nd)	2003	Alex Matteson	2004	David Graydon	2014	Filip Pavisic (2nd)	2015
Brian Grazier (2nd)	2003	C-USA Coach of the Year		A-10 Rookie of the Year		A-10 All-Rookie Team	
Andy Pusateri (2nd)	2003	Dan Donigan	2001	Eric Sweetin	2005	Calum Angus	2005
Martin Hutton (2nd)	2003	C-USA Player of the Week		Rob Viviano	2006	Dado Hamzagic	2005
Cooper McKee (3rd)	2003	Matt McKeon	9/11/95	Alex Sweetin	2009	Kyle Patterson	2005
Will John (1st)	2004	Matt McKeon	10/2/95	A-10 Student-Athlete of the Year		Eric Sweetin	2005
John DiRaimondo (1st)	2004	Matt McKeon	10/9/95	John DiRaimondo	2005	Rob Viviano	2006
Ryan Wileman (1st)	2004	Casey Klipfel (DEF)	9/8/97	A-10 All-Conference		Beau Bellomy	2007
Brett Branam (2nd)	2004	Kevin Quigley (OFF)	9/22/97	John DiRaimondo (1st)	2005	Alex Johnston	2008
Tim Ward (2nd)	2004	Kevin Quigley (OFF)	10/27/97	Ryan Wileman (1st)	2005	Benny Estes	2009
		Jeff DiMaria (OFF)	9/14/98	Danny Wynn (1st)	2005	Alex Sweetin	2009
C-USA All-Freshman Team		Jeff DiMaria (OFF)	9/21/98	Eric Sweetin (2nd)	2005	Jon Roeckle	2010
Ken Costello	1995	Brian Benton (OFF)	10/12/98	Calum Angus (HM)	2005	Raymond Lee	2011
Mike Moriarty	1995					Robert Kristo	2011
Pat Moriarty	1995					David Graydon	2012
Jacob Thomas	1995					Max Karcher	2014
Nick Bokern	1996					Sascha Otte	2014
Dave Williams	1996					Anthony Brown	2015
Dominic DaPra	1998						



INDIVIDUAL HONORS

Lennart Hein 2015

A-10 Academic All-Conference

John DiRaimondo 2005
 Jeff Sackman 2005
 John DiRaimondo 2006
 Ross Kaufman 2007
 Pat Disbennett 2008
 Kyle Hayes 2008
 Ross Kaufman 2009
 James Dice 2010
 Adnan Gabeljic 2012
 Adnan Gabeljic 2013
 Kingsley Bryce 2014

A-10 Championship MOP

Mike Roach 2009
 Kingsley Bryce 2012

A-10 All-Championship Team

Alex Matteson 2005
 Eric Sweetin 2005
 Ryan Wileman 2005
 Calum Angus 2006
 Alex Matteson 2006
 Eric Sweetin 2006
 Dado Hamzagic 2007
 Tim Ream 2007
 Eric Sweetin 2007
 Calum Angus 2008
 Tim Ream 2008
 Josh Aranda 2009
 Mike Roach 2009
 Tim Ream 2009
 Chad Vandegriffe 2010
 Kingsley Bryce 2012
 Adnan Gabeljic 2012
 Robert Kristo 2012
 Nick Shackelford 2012
 Kingsley Bryce 2013
 David Graydon 2013
 Anthony Manning 2013
 Alex Sweetin 2013
 Kingsley Bryce 2014
 Robert Kristo 2014

A-10 Player of the Week

John DiRaimondo 10/10/05
 Ryan Wileman 10/17/05
 John DiRaimondo 9/5/06
 Casey Spiess 10/30/06
 Kyle Patterson 9/17/07
 Kyle Patterson 10/8/07
 Kyle Patterson 11/5/07
 Kyle Patterson 9/8/08
 Tim Ream 10/6/08
 Kyle Patterson 10/20/08
 Tim Ream 10/12/09
 Nick Maglasang 9/27/10
 Alex Johnston 9/6/11
 Robert Kristo 10/15/12
 Kingsley Bryce 10/21/13
 Robert Kristo 11/4/13

Tyler David 9/15/14
 Robert Kristo 9/22/14
 Anthony Manning 10/20/14
 Kingsley Bryce 11/3/14
 Robert Kristo 11/10/14
 Vince Ciciarelli 8/31/15
 Vince Ciciarelli 9/8/15

A-10 Rookie of the Week

Dado Hamzagic 9/6/05
 Dado Hamzagic 10/3/05
 Larry Geraghty 10/10/05
 Kyle Patterson 10/24/05
 Ross Kaufman 9/18/06
 Ross Kaufman 10/23/06
 Beau Bellomy 11/5/07
 Jonas Reiter 9/8/08
 Nick Maglasang 9/14/09
 Alex Sweetin 10/12/09
 Jake Brown 11/9/09
 Raymond Lee 9/6/11
 Kingsley Bryce 9/19/11
 Robert Kristo 10/17/11
 David Graydon 9/4/12
 Sascha Otte 9/2/14
 Sascha Otte 9/22/14

A-10 Coach of the Year

Dan Donigan 2006
 Dan Donigan 2007
 Mike McGinty 2012
 Mike McGinty 2013

NSCAA Region Coach of the Year

Dan Donigan 2003
 Dan Donigan 2007
 Mike McGinty 2012

NSCAA Region Asst. Coach of the Year

Mike Sorber 2006
 Jason O'Keefe 2012

CSN National Team of the Week

Joe Hammes 9/23/02
 Martin Hutton 9/2/03
 Will John 9/8/03
 Will John 10/13/03
 Kevin Wickart 11/3/03
 Vedad Ibisevic 11/17/03
 John DiRaimondo 9/7/04
 Ryan Wileman 10/10/04
 Ryan Wileman 10/16/05
 Dan Guffey 9/3/06
 Calum Angus 10/1/06
 Kyle Patterson 9/16/07
 Dado Hamzagic 9/30/07
 Tim Ream 10/28/07
 Kyle Patterson 11/4/07
 Brandon Barklage 11/11/07
 Kyle Patterson 9/7/08
 James Jaramillo 9/21/08
 Kyle Hayes 11/23/08

Tim Ream 10/11/09
 Mike Roach 11/15/09
 Raymond Lee 9/24/12
 David Graydon 9/2/13
 Tyler David 9/14/14
 Robert Kristo 11/9/14
 Vince Ciciarelli 6/6/16



YEAR-BY-YEAR RESULTS

1959
Record: 11-1-0
Head Coach: Bob Guelker
 ▶NCAA Champions

S26 at Dayton	A	W	10-0
O3 at Illinois	A	W	6-1
O7 MacMurray	H	W	11-1
O11 Indiana	H	W	5-0
O17 at Michigan State	A	W	4-2
O24 Chicago	H	W	6-0
O31 Navy Pier	H	W	8-0
N7 Wheaton	A	L	1-2
N14 Purdue	H	W	5-0
N22 San Francisco #	H	W	4-0
N26 CCNY #	N	W	6-2
N28 Bridgeport #	N	W	5-2

NCAA Tournament (N-site at Storrs, Conn.)

1960
Record: 14-1
Head Coach: Bob Guelker
 ▶NCAA Champions

S17 Fairleigh Dickinson	A	L	2-3
S24 Wheaton	H	W	4-0
O1 Illinois	A	W	3-0
O8 Indiana	H	W	12-0
O11 Washington (Mo.)	H	W	5-1
O15 Michigan State	A	W	4-0
O22 Pittsburgh	H	W	4-0
O28 Air Force	A	W	3-1
N5 Navy Pier	A	W	2-0
N6 Chicago	A	W	10-0
N12 Purdue	H	W	12-0
N18 Akron	H	W	5-3
N21 California #	H	W	2-0
N25 West Chester #	N	W	2-1
N26 Maryland #	N	W	3-2

NCAA Tournament (N-site at Brooklyn, N.Y.)

1961
Record: 13-2-0
Head Coach: Bob Guelker
 ▶NCAA Runner-Up

S23 Navy Pier	H	W	4-1
S30 Akron	H	L	2-3
O8 Illinois	H	W	4-0
O12 Washington (Mo.)	H	W	4-3
O14 Indiana	H	W	8-1
O21 Indiana Tech	H	W	12-0
O21 Pittsburgh	A	W	4-0
O28 Air Force	H	W	4-1
N4 Wheaton	A	W	2-0
N5 Chicago	A	W	10-1
N11 Michigan State	A	W	1-0
N15 Akron	H	W	7-2
N18 San Francisco #	A	W	1-0
N23 Rutgers #	H	W	6-1
N25 West Chester #	H	L	0-2

NCAA Tournament

1962
Record: 12-0-1
Head Coach: Bob Guelker
 ▶NCAA Champions

S29 Indiana	A	W	6-1
O6 Notre Dame	A	T	3-3
O10 Harris Teachers	H	W	2-1
O13 Navy Pier	A	W	6-1
O17 Indiana Tech	A	W	14-0
O20 Illinois	H	W	7-0
O25 Washington (Mo.)	H	W	2-1
O27 Chicago	H	W	13-0

N3 Wheaton	H	W	3-0
N10 Michigan State	H	W	2-1
N17 Stanford #	H	W	9-3
N22 Michigan State #	H	W	2-0
N24 Maryland #	H	W	4-3

NCAA Tournament

1963
Record: 13-1-0
Head Coach: Bob Guelker
 ▶NCAA Champions

S21 Air Force	H	W	4-0
S25 MacMurray	H	W	3-0
S28 Ball State	H	W	12-0
O4 Notre Dame	H	W	8-1
O12 Wheaton	A	W	5-0
O13 Chicago	A	W	16-0
O19 Washington (Mo.)	A	W	12-0
O26 Miami (Fla.)	A	W	6-0
N2 Illinois	A	W	10-2
N9 Michigan State	A	L	3-4
N22 Michigan State #	H	W	2-0
N27 San Francisco #	H	W	3-2
D5 Maryland #	N	W	7-3
D7 Navy #	N	W	3-0

NCAA Tournament (N-site at N. Brunswick, N.J.)
 *denotes overtime session

1964
Record: 11-1-1
Head Coach: Bob Guelker
 ▶NCAA Semifinals

S26 Air Force	A	W	4-2
O3 Illinois	A	W	16-0
O7 MacMurray	A	W	8-1
O10 Navy Pier	A	W	10-0
O11 Marquette	A	W	10-1
O17 Washington (Mo.)	H	W	5-0
O24 Miami (Fla.)	H	W	7-0
O31 Georgia Tech	H	W	7-0
N7 Michigan State	H	T	1-1
N14 Wheaton	H	W	6-0
N18 Indiana	H	W	8-2
N28 San Jose State #	H	W	5-0
D3 Navy #	N	L	1-2

NCAA Tournament (N-site at Providence, R.I.)

1965
Record: 14-0-0
Head Coach: Bob Guelker
 ▶NCAA Champions

S25 Illinois	A	W	6-0
O2 Wheaton	A	W	1-0
O3 Northwestern	A	W	4-0
O9 Notre Dame	A	W	10-0
O16 Air Force	H	W	4-0
O23 Miami (Fla.)	A	W	6-2
O30 Alumni	H	W	6-1
N6 Michigan State	A	W	3-2
N10 MacMurray	H	W	5-1
N13 Marquette	H	W	10-0
N20 Ohio #	H	W	2-1
N27 San Francisco #	A	W	5-2
D2 Navy #	H	W	3-1
D4 Michigan State #	H	W	1-0

NCAA Tournament (N-site at ???)

1966
Record: 7-4-3
Head Coach: Bob Guelker
 ▶NCAA Quarterfinals

S24 Air Force	A	W	2-0
---------------	---	---	-----

S28 Quincy	A	L	1-2
S30 Indiana	A	T	2-2
O2 Rockhurst	A	L	0-1
O8 British Columbia	H	W	1-0
O9 Kutis	H	L	1-2
O15 MacMurray	A	W	5-0
O22 Miami (Fla.)	H	W	9-0
O23 Northwestern	H	W	6-0
O29 Alumni	H	T	0-0
N5 Michigan State	H	T	1-1
N12 Illinois	A	W	4-1
N20 Colorado College #	A	W	5-1
N26 San Francisco #	A	L	1-2

NCAA Tournament

1967
Record: 8-3-3
Head Coach: Harry Keough
 ▶NCAA Co-Champions

S16 Alumni	H	L	0-4
S23 Air Force	H	W	4-1
O4 SIU Carbondale	A	L	4-5
O11 South Florida	A	W	1-0
O14 Rockhurst	H	W	3-1
O21 Quincy	H	W	1-0
O30 Michigan State	A	T	3-3
N4 Indiana	H	W	4-0
N11 South Florida	H	L	0-1
N18 Colorado College #	H	W	6-1
N25 San Jose State #	A	W	4-3
N30 Navy #	N	W	1-0
D2 Michigan State #	N	T	0-0

NCAA Tournament (N-site at San Jose, Calif.)

1968
Record: 10-1-1
Head Coach: Harry Keough
 ▶NCAA Second Round

S20 Air Force	A	W	1-0
S22 Colorado College	A	W	4-0
Alumni	H	W	4-0
O5 South Florida	H	W	3-1
O13 Rockhurst	A	W	3-1
O15 SIU Carbondale	H	W	6-0
O19 Quincy	A	W	2-1
O26 Michigan State	H	T	0-0
N2 Indiana	A	W	5-0
N10 Washington (Mo.)	A	W	6-0
N16 West Virginia #	H	W	3-2
N22 Maryland #	A	L	1-3

NCAA Tournament

1969
Record: 13-0-0
Head Coach: Harry Keough
 ▶NCAA Champions

S20 Alumni	H	W	2-1
S25 West Berlin	H	W	3-1
S27 SLCC-Flo. Valley	H	W	2-0
O4 Northern Illinois	H	W	8-0
O11 Rockhurst	H	W	6-1
O18 Quincy	H	W	2-1
O25 Michigan State	A	W	2-0
N1 Washington (Mo.)	H	W	8-0
N8 South Florida	A	W	3-1
N22 SIUE #	H	W	4-0
N29 Cleveland State #	A	W	2-1
D4 Harvard #	N	W	2-1
D6 San Francisco #	N	W	4-0

NCAA Tournament (N-site at Edwardsville, Ill.)

1970
Record: 14-0-1
Head Coach: Harry Keough
 ▶NCAA Champions

S19 Saint Joseph's	A	W	4-0
S21 Rider	A	W	6-0
S25 Air Force	H	W	3-0
O3 St. Louis Stars	H	W	4-2
O10 Rockhurst	A	W	3-0
O13 Eastern Illinois	H	W	5-0
O17 Quincy	A	T	0-0
O24 South Florida	A	W	5-1
O25 British Columbia	H	W	5-1
O31 Indiana	H	W	8-0
N7 SIUE	A	W	3-1
N21 Akron #	N	W	7-0
N28 SIUE #	A	W	2-1
D3 Hartwick #	N	W	1-0
D5 UCLA #	N	W	1-0

NCAA Tournament (N-site at Edwardsville, Ill.)

1971
Record: 17-1-0
Head Coach: Harry Keough
 ▶NCAA Runner-Up

S4 Alumni	H	W	2-1
S11 Mo.-St. Louis	H	W	2-1
S18 Wooster	A	W	8-0
S19 Cleveland State	A	W	5-2
S25 Murray State	H	W	11-0
S29 MacMurray	H	W	9-1
O2 Wheaton	A	W	3-0
O5 Eastern Illinois	A	W	2-0
O9 Rockhurst	H	W	4-0
O16 Quincy	H	W	2-0
O23 South Florida	A	W	4-1
O30 Northern Illinois	A	W	5-1
N6 SIU Edwardsville	H	W	2-1
N20 Illinois-Chicago	A	W	4-1
N27 Ohio #	N	W	4-0
D4 SIUE #	A	W	3-1
D30 San Francisco #	N	W	3-2
D30 Howard #	N	L	2-3

NCAA Tournament (N-site at Miami, Fla.)

1972
Record: 15-2-3
Head Coach: Harry Keough
 ▶NCAA Champions

S9 Mo.-St. Louis	A	L	0-1
S16 UW-Green Bay	H	W	1-0
S19 MacMurray	A	W	11-0
S23 Air Force	A	W	5-1
S24 Metropolitan St.	A	W	7-1
S25 Washington	A	T	0-0
S26 Seattle Pacific	A	T	1-1
S28 San Francisco	A	W	1-0
S30 San Francisco	A	W	4-1
O7 Wheaton	H	W	5-0
O8 Cleveland State	H	W	4-1
O14 Rockhurst	A	W	3-0
O21 Quincy	A	L	0-1
O28 South Florida	H	W	1-0
N5 SIU Edwardsville <	N	T	1-1
N18 Illinois-Chicago	H	W	7-0
N23 Bowling Green #	H	W	2-0
D8 Ohio #	A	W	3-1
D27 Howard #	N	W	2-1
D29 UCLA #	N	W	4-2

NCAA Tournament (N-site at Miami, Fla.)
 *denotes overtime session
 < game played at Busch Stadium (St. Louis, Mo.)



YEAR-BY-YEAR RESULTS

1973

Record: 15-2-3
Head Coach: Harry Keough
►NCAA Champions

S8	Mo.-St.Louis	H	T	3-3
S13	Springfield	A	W	2-0
S15	Pennsylvania	?	W	2-0
S17	Connecticut	A	W	2-1
S20	National Uruguay	H	L	1-2
S22	Davis & Elkins !	N	W	2-0
S23	West Virginia !	N	W	4-1
S29	Quincy	H	W	5-2
O6	UW-Green Bay	A	L	0-1
O8	Cleveland State	A	T	1-1
O13	Rockhurst	H	W	2-1
O27	South Florida	A	W	2-1
O29	Rollins	A	W	3-1
N3	SIUE	H	W	1-0
N17	Illinois-Chicago	A	T	0-0
N19	American	H	W	1-0
N24	Bowling Green #	H	W	6-0
D9	SIUE < #	N	W	3-0
J2	Brown #	N	W	3-1
J4	UCLA • #	N	W	2-1

! Quincy Tournament (Quincy, Ill.)
NCAA Tournament (N-site at Miami, Fla.)
< game played at Busch Stadium (St. Louis)
• denotes overtime session

1974

Record: 18-3-1
Head Coach: Harry Keough
►NCAA Runner-Up

S7	Western Illinois	H	W	2-0
S13	Mo.-St.Louis <	N	W	2-1
S20	Rollins	A	W	1-0
S21	Miami (Fla.)	A	W	8-1
S23	Florida International	A	W	1-0
S28	Philadelphia Textile !	N	L	0-1
S29	UW-Parkside !	N	W	3-1
O4	UCLA <	N	W	4-1
O6	Cleveland State	H	W	2-1
O10	Santa Clara	A	W	4-0
O11	Washington	A	W	3-0
O12	San Jose State	A	W	1-0
O19	Quincy	A	T	0-0
O25	Clemson <	N	W	2-0
O27	UW-Green Bay	H	W	6-0
N2	South Florida	H	W	1-0
N8	SIUE <	N	L	0-1
N10	Illinois-Chicago	H	W	2-1
N24	Cleveland State #	H	W	1-0
N29	SIUE *** #	A	W	2-1
12/5	UCLA •• < #	N	W	2-1
12/7	Howard *** < #	N	L	1-2

! Quincy Tournament (Quincy, Ill.)
NCAA Tournament (N-site at Miami, Fla.)
< game played at Busch Stadium (St. Louis)
• denotes overtime session

1975

Record: 13-5-2
Head Coach: Harry Keough
►NCAA Quarterfinals

S6	Mo.-St.Louis •	H	L	2-4
S11	Springfield	A	W	2-0
S13	Connecticut •	A	W	2-1
S15	Brown	A	W	2-0
S20	San Francisco	H	L	2-5
S21	British Columbia	H	W	3-1
S27	Cleveland State	A	W	2-1
O3	UCLA	H	W	2-0

O5	Clemson	A	L	1-2
O11	Indiana	H	W	4-1
O12	Rockhurst	H	W	3-1
O18	Western Illinois	A	W	1-0
O24	Quincy • <	N	T	1-1
O26	SMU	H	W	6-2
O30	Rollins •	A	W	2-0
N1	South Florida •	A	T	0-0
N7	SIU Edwardsville <	N	L	1-2
N9	Illinois-Chicago	A	W	6-0
N22	Akron	N	W	2-1
N29	SIU Edwardsville	A	L	1-2

< game played at Busch Stadium (St. Louis)
NCAA Tournament (N-site at Edwardsville, Ill.)
• denotes overtime session

1976

Record: 14-4-1
Head Coach: Harry Keough
►NCAA Second Round

S10	Mo.- St.Louis	H	W	1-0
S12	Western Illinois	H	W	1-0
S19	Cleveland State	H	W	6-0
S24	San Francisco	A	T	1-1
S25	San Jose State	A	W	1-0
S28	Santa Clara	A	W	4-1
S30	Westmont	A	W	2-0
O2	UCLA	A	L	1-2
O3	California	A	W	5-1
O9	Rockhurst	A	W	2-0
O10	Indiana	A	L	1-5
O15	Quincy	A	W	2-1
O22	Clemson <	H	L	1-3
O30	UW-Green Bay	A	W	2-0
O31	South Florida	H	W	2-0
N6	SIU Edwardsville <	N	W	1-0
N7	Chicago •	H	W	4-3
N12	SMU	A	W	3-0
N21	SIUE #	A	L	1-3

< game played at Busch Stadium (St. Louis)
NCAA Tournament
• denote overtime session

1977

Record: 13-5-0
Head Coach: Harry Keough
►NCAA Second Round

S2	Mo.- St.Louis	H	W	1-0
S8	Springfield	A	W	2-1
S10	Connecticut	A	W	1-0
S12	Brown	A	W	2-1
S17	Akron	A	W	2-1
S19	Cleveland State	A	L	0-1
S23	San Francisco	H	W	2-1
O9	Rockhurst	H	W	2-0
O12	Harris-Stowe	H	W	3-0
O15	Northern Illinois	A	W	3-0
O21	Quincy •	H	W	3-2
O23	Clemson	A	L	1-3
O27	Rollins	A	W	3-2
O29	South Florida	A	W	2-1
N4	SIUE	H	L	2-3
N8	Western Illinois	A	W	3-2
N13	Indiana	H	L	0-1
N18	Cleveland State #	A	L	0-2

NCAA Tournament
• denotes overtime session

1978

Record: 16-4-1
Head Coach: Harry Keough
►NCAA Second Round

A25	Evansville	A	W	4-2
S4	Covenant	A	W	8-1
S8	Mo.-St.Louis	A	W	2-1
S10	Eastern Illinois	W	H	2-0
S15	Cleveland State	H	W	2-0
S17	Cincinnati	H	W	7-0
S22	San Francisco !	N	L	2-3
S23	San Jose State !	A	W	3-1
S30	James Madison%	N	W	9-0
O1	Loyola (Md.)%	A	W	3-2
O8	Indiana	A	L	0-2
O11	North Texas State •	H	T	2-2
O14	Quincy	A	L	0-1
O17	Harris-Stowe	H	W	3-2
O20	Fairleigh-Dickinson	H	W	3-1
O22	UW-Milwaukee	H	W	5-0
O29	Rollins	H	W	3-1
O31	South Florida	H	W	2-1
N5	Western Illinois	H	W	4-1
N11	SIUE <	H	W	1-0
N19	SIUE *** #	H	L	2-3

! Shrine Tournament (San Jose, Calif.)
% Loyola Tournament (Baltimore, Md.)
< game played at Busch Stadium (St. Louis)
NCAA Tournament game
• denotes overtime session

1979

Record: 14-5-0
Head Coach: Harry Keough
►NCAA First Round

A31	Mo.- St.Louis	H	W	3-0
S2	UCLA	H	W	2-0
S8	Connecticut	H	W	2-1
S10	Boston College	A	W	2-0
S14	Evansville	H	W	3-0
S16	Cleveland State	A	W	2-1
S21	Loyola (Md.)	H	W	3-1
S25	Harris-Stowe	A	W	5-0
S29	Rockhurst	A	W	5-0
O5	Indiana	H	L	1-3
O7	Cincinnati	A	W	5-0
O12	Hartwick	H	W	2-1
O14	Quincy	H	L	0-1
O18	Long Island	A	W	1-0
O20	Fairleigh Dickinson	A	L	0-1
O25	Rollins	A	W	2-1
O27	South Florida	A	W	4-2
N2	SIUE <	N	L	0-2
N17	SIUE #	A	L	1-2

< game played at Busch Stadium (St. Louis)
NCAA Tournament game

1980

Record: 13-5-2
Head Coach: Harry Keough
►NCAA Quarterfinals

S1	Marquette #	N	W	2-1
S2	UW-Milwaukee #	A	L	0-1
S5	Connecticut	A	L	0-2
S7	Mo.-St.Louis	A	W	3-0
S12	Cleveland State •	H	W	1-0
S14	Notre Dame	H	W	6-1
S19	SMU	A	W	2-0
S21	TCU	A	W	4-0
S27	Hartwick	A	W	3-1
S29	Penn State	A	L	2-3
O5	Indiana	A	W	3-0

O11	Quincy	A	W	4-2
O13	San Francisco	H	L	0-1
O17	South Florida	H	W	2-1
O19	Rockhurst	H	T	1-1
O24	Avila •	H	T	1-1
O26	Rollins	H	W	7-0
O30	SIUE <	N	W	5-1
N30	SMU #	H	W	3-1
D7	San Francisco #	H	L	2-3

! Wis.-Milwaukee Tournament
< game played at Busch Stadium (St. Louis)
NCAA Tournament game
• denotes overtime session

1981

Record: 11-3-4
Head Coach: Harry Keough
►NCAA Second Round

S2	Connecticut •	A	L	3-4
S4	Fairleigh Dickinson	A	W	4-1
S12	Cleveland State •	A	W	2-1
S13	Notre Dame •	A	L	3-4
S16	Evansville •	A	T	3-3
S19	Alabama A&M	H	W	2-1
S21	SMU •	H	T	2-2
S26	Rockhurst	H	W	2-0
O2	Indiana	H	W	1-0
O4	Wisconsin •	H	T	0-0
O6	North Texas State	H	W	2-0
O9	Quincy	H	W	3-1
O22	Rollins	A	T	1-1
O24	South Florida	A	W	2-1
O30	SIUE <	N	W	2-1
N8	Brown	H	W	4-0
N10	Mo.-St.Louis	H	W	3-1
N20	Eastern Illinois #	A	L	0-1

< game played at Busch Stadium (St. Louis)
NCAA Tournament game
• denotes overtime session

1982

Record: 9-7-2
Head Coach: Harry Keough

S2	Mo.-St.Louis	A	W	3-0
S5	Quincy	H	W	4-1
S10	North Texas State	A	T	1-1
S12	SMU	A	L	1-2
S15	Philadelphia Textile •	H	T	0-0
S17	Santa Clara	A	L	0-3
S18	San Jose State	A	W	3-0
S24	Alabama A&M	H	W	3-2
S26	Cleveland State	H	L	1-2
O2	Indiana	A	L	0-4
O9	Quincy	A	W	4-1
O15	Eastern Illinois	A	L	0-1
O16	Western Illinois !	N	W	3-0
O19	Avila	H	W	3-2
O22	Rockhurst	H	W	3-1
O24	Crighton	H	W	2-0
O29	SIUE	A	L	0-2
O31	Rollins	H	L	0-1

• denotes overtime session
! game played in Charleston, Ill.

1983

Record: 15-4-2
Head Coach: Joe Clarke
►NCAA Third Round

S3	Loyola Chicago !	H	W	8-1
S4	NE Louisiana !	H	W	3-2
S10	Mo.-St.Louis	H	W	3-1
S16	at Western Illinois	A	W	3-0



YEAR-BY-YEAR RESULTS

S18 Quincy	A	W	2-1
S20 Illinois State	A	W	5-1
S23 North Texas State	H	W	5-1
S25 SMU	H	W	3-1
S30 Indiana	H	T	2-2
O2 Rockhurst	A	W	1-0
O7 Quincy	H	W	3-1
O16 Alabama A&M	A	L	0-4
O19 Tulsa	H	W	4-1
O22 Eastern Illinois	H	L	0-3
O28 SIU Edwardsville <	N	W	3-1
N4 Evansville	A	W	1-1
N6 Rollins	A	W	5-1
N9 South Florida	A	L	0-1
N16 SMU #	H	W	2-1
N20 Eastern Illinois #	A	W	2-1
N27 Indiana #	A	L	1-2

! adidas All-Star Invitational (St. Louis)
< game played at Busch Stadium (St. Louis)
NCAA Tournament game

1984
Record: 11-5-3
Head Coach: Joe Clarke
 ►NCAA Third Round

S1 Creighton	H	W	5-0
S9 Mo.-St. Louis •	A	W	2-1
S13 Eastern Michigan	H	W	7-0
S15 Loyola (Md.) •	H	T	1-1
S18 Western Illinois	H	W	2-1
S21 North Texas State	A	L	0-2
S23 SMU	A	W	1-0
S28 Indiana •	A	T	2-2
S30 San Francisco	H	L	1-2
O7 Notre Dame	H	W	3-1
O12 Wisconsin	H	W	4-1
O14 Michigan State	H	L	1-3
O17 Quincy	A	W	1-0
O21 Eastern Illinois	A	L	0-1
O26 SIUE • <	N	W	1-0
N2 South Carolina •!	N	T	0-0
N3 at Florida Int'l.!	A	W	2-1
N23 SMU #	H	W	5-3
D2 Indiana #	A	L	2-4

! Florida International Tournament
< game played at Busch Stadium (St. Louis)
NCAA Tournament game
 • denotes overtime session

1985
Record: 10-7-4
Head Coach: Joe Clarke

S1 Creighton	H	W	3-2
S3 at Northern Illinois	A	W	2-0
S6 N.C. State •!	H	T	1-1
S7 Penn State!	H	L	1-2
S13 California \$	N	L	0-2
S14 San Francisco • \$	A	T	0-0
S20 North Texas State %	N	L	0-1
S21 SMU	H	L	0-2
S27 Indiana <	N	W	2-1
O1 Western Illinois	A	L	0-1
O5 Michigan State	H	W	2-0
O11 Marquette	A	W	4-1
O13 Wisconsin	A	W	1-0
O16 Quincy	H	W	4-0
O19 Eastern Illinois	H	W	3-2
O25 SIU Edwardsville <	N	W	4-1
O29 Mo.-St. Louis	H	W	4-2
11/1 Boston College	A	L	0-1
11/3 Connecticut •	A	L	2-3
11/6 Illinois State •	H	T	2-2

N10 Evansville •	A	T	1-1
------------------	---	---	-----

! SLU Puma Invitational (St. Louis)
\$ MetLife Invitational (San Francisco, Calif.)
% game played in Edwardsville, Ill.
< game played at Busch Stadium (St. Louis)
 • denotes overtime session

1986
Record: 13-5-2
Head Coach: Joe Clarke
 ►NCAA Second Round

A31 Washington (Mo.)	A	W	2-0
S6 Clemson	H	T	2-2
S9 Mo.-St. Louis	A	W	2-0
S13 Fresno State \$	N	L	1-2
S14 San Francisco \$	A	W	1-0
S19 Evansville	H	L	1-2
S20 South Carolina	H	L	2-3
S26 Michigan State	A	T	1-1
S28 Indiana	A	W	3-1
O4 Florida Int'l.!	N	W	3-0
O5 Old Dominion!	N	W	2-1
O8 Illinois State	H	W	2-1
O11 Northern Illinois	H	W	2-1
O14 Quincy	A	W	2-0
O18 Eastern Illinois	A	W	3-0
O24 North Texas State	A	W	1-0
O26 SMU	A	L	0-2
N1 SIUE	A	W	1-0
N8 Western Illinois	W	H	3-2
N16 California #	H	W	2-0
N23 SMU #	A	L	1-3

\$ MetLife Invitational (San Francisco, Calif.)
! Purple Aces Classic (Evansville, Ind.)
NCAA Tournament game

1987
Record: 12-7-4 (No MCC reg-season)
Head Coach: Joe Clarke
 ►NCAA First Round

S1 Washington (Mo.)	A	T	3-3
S5 Wisconsin!	N	W	2-0
S6 UW-Milwaukee!	A	W	1-0
S11 Loyola Chicago	H	W	3-1
S17 Quincy	H	L	2-4
S20 Evansville	A	W	1-0
S25 Air Force	H	W	3-1
S27 Indiana	H	L	1-3
O2 Penn State \$	N	W	4-1
O4 Clemson \$	A	L	1-5
O8 Illinois State	A	L	1-2
O10 Northern Illinois	H	W	2-1
O12 Mo.-St. Louis	H	W	2-1
O16 San Francisco %	N	T	1-1
O18 Virginia %	N	T	1-1
O21 Bradley	H	W	7-0
O23 North Texas State	H	T	1-1
O25 SMU	H	L	1-2
O30 SIU Edwardsville	H	W	2-0
N4 Eastern Illinois	H	W	1-0
N7 Dayton ^	N	W	4-0
N8 Evansville ^	N	L	1-2
N15 San Diego State #	H	L	1-2

Wis.-Milwaukee Tournament
\$ Clemson Umbro Tournament
% SMU Soccer Classic
^ MCC Tournament (Indianapolis, Ind.)
NCAA Tournament game

1988
Record: 18-4-2 (No MCC reg-season)
Head Coach: Joe Clarke
 ►NCAA Second Round

S2 Washington (Mo.)	A	W	2-0
S4 Mo.-St. Louis	A	W	1-0
S7 Ohio State	H	W	2-0
S10 Evansville	H	T	2-2
S13 Quincy •	A	W	1-0
S16 Air Force •	A	L	2-3
S18 New Mexico	N	W	4-0
S23 Xavier	A	W	4-0
S25 Indiana	A	L	0-3
S28 Missouri State	H	W	4-0
O2 Loyola Chicago	H	W	2-0
O5 Illinois State	H	W	1-0
O8 SIUE	A	W	5-0
O11 Akron	H	W	2-0
O14 Princeton!	N	W	4-1
O16 Rutgers!	H	W	2-0
O19 Bradley	H	W	11-0
O21 North Texas	A	W	2-1
O23 SMU	A	T	0-0
O27 Eastern Illinois •	A	W	4-3
O30 Western Illinois	H	W	5-0
N5 Dayton ^ +	H	W	1-0
N6 Notre Dame ^	H	L	0-2
N20 SMU •• #	H	L	1-2

! Played at Air Force
Rutgers MetLife Classic
^ MCC Tournament (St. Louis, Mo.)
 + Dayton forfeits, actual score 2-0
 # NCAA Tournament match
 • denotes overtime session

1989
Record: 18-5-2 (5-1-0 MCC)
Head Coach: Joe Clarke
 ►NCAA First Round

S2 Notre Dame!	N	W	2-0
S3 Indiana!	A	T	1-1
S6 Washington (Mo.)	A	W	1-0
S8 Mo.-St. Louis	H	W	3-0
S10 Evansville*	A	L	0-3
S13 Western Illinois •	A	W	3-1
S15 Xavier*	A	W	4-0
S17 Dayton*	A	W	1-0
S20 Quincy	H	W	3-2
S22 Xavier*	H	W	4-0
S24 Evansville*	H	W	3-0
S29 SIUE •	H	W	3-1
O1 Northern Illinois	H	W	2-0
O4 Illinois State	A	W	1-0
O7 Dayton*	H	W	3-0
O13 Loyola (Md.)	A	L	1-3
O15 George Mason	A	T	0-0
O20 North Texas	H	W	3-2
O22 SMU	H	L	0-1
O26 Eastern Illinois	H	W	4-1
O29 Akron	A	W	1-0
N2 Detroit ^	H	W	3-1
N3 Notre Dame ^	H	W	2-1
N5 Evansville ^	H	L	1-4
N12 Fresno State #	H	L	1-2

! adidas MetLife Classic (Bloomington, Ind.)
 *Midwestern Collegiate Conference match
 ^ MCC Tournament (St. Louis, Mo.)
 # NCAA Tournament
 • denotes overtime session

1990
Record: 18-5-2 (5-1-0 MCC)
Head Coach: Joe Clarke
 ►NCAA Second Round

S1 Evansville*	H	L	0-1
S4 Loyola Chicago*	H	W	1-0
S7 vs. Virginia#	N	T	1-1

S8 San Francisco#	N	W	3-2
S12 Western Illinois	H	W	3-0
S14 Notre Dame*	A	W	3-2
S16 Detroit*	A	W	5-1
S21 Marquette*	H	W	1-0
S23 Indiana	H	L	1-2
S29 SIUE	A	W	3-2
O3 Illinois State	H	W	2-1
O5 Xavier*	A	W	2-0
O7 Dayton*	A	W	3-0
O12 Howard %	H	W	1-0
O13 Loyola (Md.) %	H	W	1-0
O16 Butler*	H	L	1-2
O19 North Texas	A	W	3-2
O21 SMU	A	T	1-1
O26 Northern Illinois	H	W	3-0
O26 Quincy	A	W	3-0
O29 Notre Dame ^	H	W	1-0
N1 Marquette ^	H	W	2-0
N2 Evansville ^	H	L	0-1
N11 George Mason #	H	W	1-0
N17 at Indiana	A	L	1-2

Indiana MetLife Classic
% Saint Louis Classic
 *Midwestern Collegiate Conference match
 ^ MCC Tournament (St. Louis, Mo.)

1991
Record: 20-2-2 (5-0-0 MCC)
Head Coach: Joe Clarke
 ►NCAA Semifinals
 ►GMW Tournament Champions
 ►GMW Reg.-Season Champions

S6 Penn State!	N	W	2-1
S8 Stanford •!	N	T	1-1
S11 Tulsa	H	W	3-0
S13 Notre Dame	H	W	2-0
S15 Evansville	A	W	2-0
S20 DePaul*	A	W	3-1
S22 Indiana	A	L	1-2
S27 SIUE	H	W	3-2
O2 Illinois State	A	W	2-1
O5 San Diego State • \$	H	T	0-0
O6 Quincy \$	H	W	3-0
O12 UAB*	? W	1-0	
O13 Marquette* •	A	W	2-1
O18 North Texas	H	W	3-0
O20 SMU	H	W	2-0
O23 Memphis State*	H	W	6-2
O26 Northern Illinois	A	T	2-2
O30 Eastern Illinois	A	W	1-0
N3 Cincinnati*	H	W	3-1
N9 Marquette ^	H	W	5-0
N10 Cincinnati ^	H	W	5-0
N23 North Carolina #	H	W	4-0
N30 N.C. State #	H	W	3-0
D6 Virginia ••• #	N	L	2-3

! adidas MetLife Classic (Bloomington, Ind.)
\$ St. Louis Soccer Master-Umbro Classic
**Great Midwest Conference match*
 ^ GMW Tournament (St. Louis, Mo.)
 # NCAA Tournament (N-site at Tampa, Fla.)
 • denotes overtime session

1992
Record: 18-4-1 (4-0-1 GMW)
Head Coach: Joe Clarke
 ►NCAA Second Round
 ►GMW Tournament Champions

S5 South Florida!	N	W	2-0
S7 Florida International	A	W	4-3
S10 Northern Illinois	H	W	3-0



YEAR-BY-YEAR RESULTS

S13	South Carolina	A	L	1-3
S18	Eastern Illinois	H	W	2-1
S20	Indiana	H	W	2-0
S26	SIUE *	A	W	1-0
O2	Creighton • \$	H	L	1-2
O3	Boston College \$	H	W	3-0
O7	Evansville •	H	W	3-1
O10	Memphis State* •	A	T	1-1
O11	UAB* %	N	W	3-0
O14	Quincy •	A	W	4-2
O16	DePaul*	H	W	4-0
O17	Marquette*	H	W	3-0
O23	SMU	A	W	3-1
O25	North Texas	A	L	1-4
O30	Illinois State •	H	W	2-0
N1	Cincinnati*	A	W	1-0
N7	Cincinnati ^	H	W	7-1
N8	Memphis State ^	H	W	4-1
N15	Bowling Green #	A	W	2-1
N22	Duke #	A	L	3-4

! game played in Miami, Fla.
 \$ St. Louis Soccer Master-Umbro Classic
 * Great Midwest Conference match
 ^ GMW Tournament (St. Louis, Mo.)
 # NCAA Tournament
 • denotes overtime session

1993
Record: 16-5-1 (6-0-0 GMW)
Head Coach: Joe Clarke

▶ NCAA Second Round				
▶ GMW Tournament Champions				
S4	Loyola Chicago	H	W	4-1
S6	Dayton*	H	W	9-0
S11	Creighton	A	L	0-1
S17	Memphis State*	H	W	4-0
S19	Indiana	A	L	0-3
S24	SIUE	H	W	3-0
S26	Quincy	H	W	3-1
O1	San Francisco • !	N	L	2-3
O3	Stanford !	A	W	3-0
O5	Evansville	A	W	1-0
O10	UAB*	H	W	5-1
O12	Tulsa	H	W	5-3
O15	DePaul*	A	W	3-0
O17	Marquette*	A	W	3-0
O22	SMU	H	W	2-0
O24	North Texas	H	W	4-0
O29	Illinois State	A	W	1-0
O31	Cincinnati*	H	W	6-0
N6	Dayton ^	N	W	5-1
N7	Memphis State • ^	A	L	0-1
N14	Portland • # +	A	T	0-0
N20	San Francisco #	A	L	1-2

! Stanford Tournament
 * Great Midwest Conference match
 ^ GMW Tournament (Memphis, Tenn.)
 # NCAA Tournament
 + SLU advances on PKs
 • denotes overtime session

1994
Record: 16-6-0 (5-1-0 GMW)
Head Coach: Joe Clarke

▶ NCAA First Round				
S3	North Carolina • !	N	W	2-1
S4	South Carolina !	N	W	1-0
S7	DePaul*	H	W	8-3
S10	Marquette*	H	W	1-0
S16	Charlotte	H	W	2-1
S18	Indiana	H	L	0-4
S23	Dayton* •	A	W	3-1

S25	Cincinnati*	A	W	6-0
O4	Tulsa	A	W	3-2
O7	Memphis*	A	W	3-2
O9	UAB*	A	L	0-4
O12	Furman	A	W	1-0
O15	SIUE	A	W	4-1
O17	Quincy	A	W	2-0
O21	UALR !	N	W	4-2
O23	SMU	A	L	2-4
O29	Creighton •	H	W	2-1
N2	Illinois State	H	W	2-1
N5	Evansville	H	L	0-2
N10	Dayton ^	N	W	2-1
N11	Marquette ^	N	L	0-1
N20	Creighton #	H	L	1-2

! adidas MetLife Classic (Bloomington, Ind.)
 \$ at SMU (Dallas, Texas)
 * Great Midwest Conference match
 ^ GMW Tournament (Birmingham, Ala.)

1995
Record: 15-6-1 (6-1-1 C-USA)
Head Coach: Joe Clarke

▶ NCAA First Round				
▶ C-USA Tournament Champions				
S2	Boston U. !	N	L	0-2
S3	N.C. State !	N	W	5-1
S8	SIU Edwardsville	H	W	4-0
S10	Cincinnati	H	W	4-1
S14	Charlotte*	A	W	4-3
S17	Indiana	A	L	0-1
S22	DePaul*	A	W	6-1
S27	Eastern Illinois	H	W	4-0
S30	South Florida*	H	W	4-0
O3	Evansville	A	W	3-1
O6	Memphis*	H	W	4-0
O8	Quincy	H	W	5-1
O14	Davidson \$	N	W	3-1
O15	South Carolina \$	A	L	3-4
O20	UAB* • %	H	T	0-0
O22	SMU %	H	L	1-2
O28	Louisville*	A	W	2-0
N3	Marquette*	A	L	0-1
N9	Memphis ^	N	W	1-0
N10	South Florida ^	N	W	3-2
N12	Charlotte ^	N	W	2-0
N19	SMU • #	A	L	1-4

! adidas MetLife Classic (Bloomington, Ind.)
 \$ MetLife Classic (Columbia, S.C.)
 % Saint Louis Umbro Tournament
 * Conference USA match
 ^ C-USA Tournament (Milwaukee, Wis.)
 # NCAA Tournament
 • denotes overtime session

1996
Record: 5-10-3 (5-2-1 C-USA)
Head Coach: Joe Clarke

A31	Marquette	H	W	5-0
S6	American !	N	L	0-2
S8	Virginia • !	A	L	1-2
S14	Creighton \$	N	L	1-3
S15	SMU \$	A	L	1-4
S21	South Florida*	A	L	1-3
S25	Cincinnati* •	A	T	0-0
S29	Ohio State •	H	T	4-4
O2	DePaul*	H	W	3-0
O5	Loyola Chicago	H	L	1-2
O11	Louisville*	H	W	4-1
O13	Memphis*	A	W	1-0
O18	UAB*	A	L	1-2
O20	Charlotte*	H	W	3-2
O25	CSU-Fullerton • %	N	T	0-0

O27	UCLA %	A	L	2-3
N3	Evansville	H	L	1-3
N12	Memphis ^	H	L	0-1

! Virginia Tournament (Charlottesville, Va.)
 \$ SMU Tournament (Dallas, Texas)
 % UCLA Tournament (Los Angeles, Calif.)
 * Conference USA match
 ^ C-USA Tournament

1997
Record: 16-5-4 (5-2-1 C-USA)
Head Coach: Bob Warming

▶ NCAA Semifinals				
▶ C-USA Tournament Champions				
A29	#6 Creighton •	H	T	1-1
A31	#6 Creighton	A	L	0-1
S5	#20 Clemson !	N	W	2-1
S6	#7 Rutgers • !	N	W	2-1
S12	Missouri State • \$	H	T	1-1
S14	#1 UCLA \$	H	L	0-2
S19	UMKC	H	W	3-0
S21	South Florida*	H	W	3-1
S26	Memphis* •	A	W	2-1
S28	Ohio State	A	W	1-0
O3	Louisville*	A	L	0-1
O5	Cincinnati* •	A	T	1-1
O10	Charlotte*	A	L	1-2
O12	UAB*	A	W	3-0
O19	Evansville	A	W	1-0
O24	#17 Marquette*	H	W	2-1
O26	DePaul* •	H	W	2-1
O31	Butler	H	W	1-0
N8	Louisville ^	H	W	1-0
N14	#13 Marquette ^	N	W	2-0
N16	South Florida • ^	A	W	3-1
N23	#18 Missouri State #	H	W	2-0
N30	#7 Creighton #	H	W	1-0
D7	#2 SMU ••• # +	A	T	0-0
D12	#6 Virginia #	N	L	1-3

! adidas Foot Locker Tourney (Bloomington, Ind.)
 \$ SLU Umbro Classic
 * Conference USA match
 ^ C-USA Tournament (N-site at Tampa, Fla.)
 + SLU advances on PKs
 # NCAA Tournament (N-site at Richmond, Va.)
 • denotes overtime session

1998
Record: 14-5-1 (6-1-1 C-USA)
Head Coach: Bob Warming

▶ NCAA First Round				
▶ C-USA Reg.-Season Co-Champs.				
S1	Tulsa	H	W	3-0
S4	#10 Creighton !	A	L	0-1
S6	Drake !	N	W	2-1
S9	Missouri State	H	W	2-1
S11	Hartford \$	N	L	0-1
S13	California \$	N	W	2-0
S18	Evansville	H	W	3-2
S20	#1 SMU	H	W	3-0
S25	Marquette* •	A	W	2-1
S27	DePaul* •	A	W	3-2
O2	Louisville* •	H	W	1-0
O4	Cincinnati* •	A	T	1-1
O9	#23 Charlotte*	H	W	1-0
O11	UAB*	H	W	2-0
O16	Memphis*	H	W	2-0
O23	South Florida* •	A	L	1-2
O26	#19 Butler	A	W	3-0
O30	UMKC	H	W	5-2
N7	Memphis • ^	H	L	0-1
N22	#11 Creighton •• #	H	L	1-4

Creighton Ameritas Kickoff Classic

\$ UAB Nike Classic (Birmingham, Ala.)
 * Conference USA match
 # NCAA Tournament

1999
Record: 17-4-2 (7-1-0 C-USA)
Head Coach: Bob Warming

▶ NCAA Second Round				
▶ C-USA Reg.-Season Co-Champs.				
S1	Westminster	H	W	4-0
S3	#14 Butler !	N	W	2-0
S5	#1 Indiana • !	N	W	1-0
S9	Missouri State •	H	T	1-1
S12	#6 Creighton	H	L	0-1
S17	#7 SMU • \$	A	W	1-0
S18	Charleston \$	N	W	3-0
S25	Memphis*	H	W	4-0
S30	Tulsa	H	W	5-0
O3	#16 Cincinnati*	A	W	1-0
O6	DePaul*	A	W	2-1
O9	South Florida*	H	W	3-2
O13	UMKC •	H	W	2-1
O17	Charlotte*	A	W	2-1
O24	UAB*	A	L	2-3
O27	Marquette* •	H	W	4-3
O30	Louisville*	H	W	4-1
N6	#25 California • %	A	T	1-1
N7	#17 Stanford %	N	W	2-0
N12	Cincinnati ••• ^	N	W	3-2
N14	#22 UAB	A	L	0-4
N21	Illinois-Chicago #	H	W	3-2
N28	#3 UCLA #	H	L	0-2

! adidas Classic (Bloomington, Ind.)
 \$ SMU Tournament (Dallas, Texas)
 % adidas Tournament (Berkeley, Calif.)
 * Conference USA match
 ^ C-USA Tournament (N-site at Birmingham, Ala.)
 # NCAA Tournament
 • denotes overtime session

2000
Record: 13-3-3 (6-1-1 C-USA)
Head Coach: Dan Donigan

▶ NCAA First Round				
▶ C-USA Reg.-Season Champions				
▶ C-USA Tournament Champions				
S1	Vanderbilt	H	W	9-0
S8	California !	H	W	3-0
S10	SMU !	H	L	2-3
S15	James Madison \$	N	L	1-2
S17	Cornell \$	N	W	3-1
S23	Missouri State •	H	T	1-1
S27	DePaul*	H	W	4-0
S30	UAB*	H	W	1-0
O6	Rutgers • %	A	W	2-1
O8	#3 St. John's • %	N	W	1-0
O14	Louisville*	A	W	3-1
O18	Cincinnati* •	H	T	0-0
O21	Charlotte*	H	L	0-2
O24	Marquette*	A	W	1-0
O28	Memphis* •	A	W	1-0
N4	South Florida*	A	W	4-3
N10	Memphis ^	H	W	3-2
N12	UAB ^	H	W	2-1
N18	Kentucky ••• # +	H	T	0-0

Saint Louis Nike Classic
 \$ Vanderbilt Classic
 % Rutgers adidas Classic
 * Conference USA match
 ^ C-USA Tournament
 # NCAA Tournament
 + Kentucky advances on PKs
 • denotes overtime session



YEAR-BY-YEAR RESULTS

2001

Record: 18-2-0 (9-1-0 C-USA)

Head Coach: Dan Donigan

- ▶ NCAA Quarterfinals
- ▶ C-USA Reg.-Season Champions
- ▶ C-USA Tournament Champions

S1	Eastern Illinois	H	W	4-1
S7	#10 Rutgers!	H	W	1-0
S9	#4 North Carolina!	H	W	2-1
S23	East Carolina*	A	W	5-1
S26	Missouri State	H	W	2-1
S29	TCU*	H	W	4-0
O3	DePaul*	A	W	3-0
O6	Memphis*	H	W	3-2
O13	Cincinnati*	A	W	4-0
O20	#25 South Florida*	H	W	5-1
O24	UAB*	A	L	0-1
O27	Louisville*	H	W	2-1
O31	Western Illinois	H	W	2-0
N3	Marquette*	H	W	2-1
N7	Charlotte*	A	W	3-1
N16	Charlotte ^	N	W	4-1
N18	Marquette ^	N	W	2-0
N25	UMKC #	H	W	2-1
D1	Loyola (Md.) #	H	W	3-0
D7	#2 Stanford #	A	L	0-1

! Saint Louis Nike Classic

*Conference USA match

^ C-USA Tournament (Tampa, Fla.)

NCAA Tournament

2002

Record: 15-4-2 (7-2-1 C-USA)

Head Coach: Dan Donigan

- ▶ NCAA Third Round
- ▶ C-USA Reg.-Season Champions
- ▶ C-USA Tournament Champions

A31	#24 Wake Forest •!	N	T	1-1
S2	#4 North Carolina!	A	L	1-2
S7	Marquette*	A	L	0-1
S13	Missouri State \$	H	W	2-1
S15	James Madison \$	H	W	3-1
S21	UAB*	H	W	3-0
S25	Charlotte*	H	W	2-0
S28	Louisville*	A	W	2-0
O2	Eastern Illinois*	H	W	4-0
O5	#10 Furman	H	W	2-0
O9	Air Force	H	W	4-2
O12	Cincinnati*	H	W	2-1
O19	South Florida*	A	L	1-2
O23	TCU* •	A	T	3-3
O30	DePaul*	H	W	5-1
N2	Memphis*	A	W	2-1
N9	East Carolina*	H	W	6-0
N15	Louisville ^	H	W	3-1
N17	Cincinnati ^	H	W	3-2
N27	New Mexico #	H	W	1-0
D2	#2 Maryland • #	A	L	0-1

! UNC Nike Classic

\$ SLU Nike Classic

*Conference USA match

^ C-USA Tournament

NCAA Tournament

• denotes overtime session

2003

Record: 15-4-3 (6-2-1 C-USA)

Head Coach: Dan Donigan

- ▶ NCAA Quarterfinals
- ▶ C-USA Reg.-Season Co-Champs.
- ▶ C-USA Tournament Champions

A29	Akron!	N	W	1-0
-----	--------	---	---	-----

A31	#14 Virginia •!	A	W	3-2
S5	#19 Clemson \$	N	W	2-0
S7	#14 Furman • \$	A	W	1-0
S13	#16 Fla. International	H	W	1-0
S20	Charlotte* •	A	W	2-0
S24	Western Illinois •	H	T	4-4
S27	Louisville*	H	L	0-2
O1	Marquette* •	H	T	0-0
O5	East Carolina*	A	W	2-1
O8	DePaul*	A	W	1-0
O11	USF* •	H	W	2-1
O18	#21 Cincinnati* •	A	L	3-4
O24	#24 Indiana	A	L	1-2
O29	Memphis* •	H	W	2-1
N2	Bradley	H	W	-0
N8	#20 UAB*	A	W	3-1
N14	#24 UAB ^	N	W	5-1
N16	Charlotte • ^ +	N	T	2-2
N26	Binghamton • #	H	W	1-0
N30	#13 Washington • #	H	W	3-2
D7	#2 Maryland #	A	L	2-4

! Virginia adidas Classic

\$ Furman Soccer Classic

*Conference USA match

^ C-USA Tournament (Memphis, Tenn.)

+ SLU wins C-USA championship on PKs

NCAA Tournament

• denotes overtime session

2004

Record: 9-8-1 (5-3-1 C-USA)

Head Coach: Dan Donigan

S1	UMSL	H	W	8-0
S4	Marquette*	H	W	3-0
S10	#24 SMU •!	H	L	0-1
S12	#11 Virginia!	H	W	2-1
S17	George Mason \$	N	L	0-3
S18	#7 St. John's \$	A	L	0-1
S25	#16 South Florida* •	A	T	2-2
S29	DePaul*	H	W	4-0
O2	Charlotte*	H	L	0-2
O6	Missouri State	H	W	3-2
O9	#24 UAB*	H	W	2-1
O16	Louisville*	A	W	3-0
O20	Cincinnati*	H	L	0-1
O23	#22 Memphis*	A	L	0-2
O29	East Carolina*	H	W	1-0
O31	#8 Indiana •	H	L	1-2
N12	South Florida ^	N	W	2-0
N13	Memphis ^	N	L	0-1

*Conference USA match

! SLU Nike Classic

\$ St. John's Nike Classic

^ C-USA Tournament (Louisville, Ky.)

• denotes overtime session

2005

Record: 9-5-5 (6-1-2 A-10)

Head Coach: Dan Donigan

▶ A-10 Reg.-Season Co-Champs.

S1	UMKC	H	W	3-0
S3	#3 Duke	H	L	1-3
S9	#1 Indiana •!	N	T	1-1
S11	#17 Notre Dame •!	A	L	0-1
S16	SMU \$	A	W	4-2
S17	Tulsa \$	N	L	1-4
S24	Northern Illinois	H	L	0-1
O1	Michigan	H	W	2-1
O7	Temple*	H	W	2-1
O9	Saint Joseph's*	H	W	8-0
O14	Rhode Island* •	H	W	2-1
O16	Massachusetts*	H	W	5-0
O22	Duquesne* •	A	W	3-2

O28	George Washington*	A	L	0-2
O30	La Salle* ••	A	T	1-1
N4	Charlotte* ••	A	T	1-1
N6	Richmond*	A	W	3-0
A-10 Tournament / St. Louis, Mo.				
N11	Dayton •• ^ +	H	T	1-1
N13	Rhode Island •• ^ @	H	T	2-2

! Notre Dame Tournament

\$ SMU Classic

*Atlantic 10 Conference match

^ A-10 Tournament (St. Louis, Mo.)

+ SLU advances on PKs

@ URI advances on PKs

• denotes overtime session

2006

Record: 13-5-2 (8-0-1 A-10)

Head Coach: Dan Donigan

▶ NCAA Second Round

▶ A-10 Reg.-Season Champions

A26	Illinois-Chicago	H	L	0-1
S1	Notre Dame •!	N	T	0-0
S3	#2 Connecticut!	N	W	5-1
S8	#12 Santa Clara	A	L	1-4
S10	Navy %	N	W	2-0
S15	#9 Indiana	H	W	1-0
S22	#3 SMU	H	L	0-3
S26	Missouri State	H	W	1-0
S30	Duquesne*	H	W	1-0
O6	St. Bonaventure*	H	W	4-2
O8	#12 Fordham*	H	W	1-0
O13	Xavier* ••	H	T	2-2
O15	Dayton*	H	W	2-0
O20	Saint Joseph's*	A	W	2-0
O22	Temple*	A	W	1-0
O27	UMass*	A	W	3-1
O29	Rhode Island*	A	W	3-1
N3	Duquesne ^	N	W	1-0
N5	Rhode Island ^	N	L	0-2
N16	Northwestern #	H	L	0-1

\$ Indiana adidas Classic

% played at Santa Clara

*Atlantic 10 Conference match

^ A-10 Tournament (Charlotte, N.C.)

NCAA Tournament

• denotes overtime session

2007

Record: 12-2-5 (8-1-0 A-10)

Head Coach: Dan Donigan

▶ NCAA First Round

▶ A-10 Reg.-Season Champions

A31	#8 SMU ••	A	T	1-1
S7	NC State •!	N	T	1-1
S9	#2 Duke!	A	L	0-2
S13	Loyola Marymount \$	H	W	1-0
S15	#2 Indiana \$	H	W	2-1
S22	Bradley	A	W	2-0
S29	Central Florida	H	W	3-0
O6	Buffalo ••	H	T	3-3
O12	St. Bonaventure*	A	W	1-0
O14	Duquesne*	A	W	1-0
O19	UMass*	H	L	0-1
O21	Rhode Island*	H	W	3-1
O26	Richmond*	A	W	2-0
O28	George Washington*	A	W	3-1
N2	Saint Joseph's*	H	W	8-0
N4	Temple*	H	W	5-1
N10	Charlotte*	H	W	5-1
N16	vs. Charlotte •• ^ +	N	T	0-0
N23	Ill.-Chicago •• # @	H	T	0-0

! Duke/adidas Classic

\$ SLU/Nike Classic

*Atlantic 10 Conference match

^ A-10 Tournament (Dayton, Ohio)

+ CHA advances on PKs

NCAA Tournament

@ UIC advances on PKs

• denotes overtime session

2008

Record: 12-5-5 (6-3-0 A-10)

Head Coach: Dan Donigan

▶ NCAA Second Round

A29	San Diego (ot)!	N	T	1-1
A31	Loy. Marymount •!	A	T	2-2
S5	UC Riverside \$	N	W	3-0
S7	Portland \$	N	W	5-1
S13	#4 Connecticut ••	H	T	0-0
S20	Denver	H	W	1-0
S27	Missouri State	H	W	3-0
S30	#3 Northwestern ••	H	T	0-0
S4	#5 Creighton ••	H	T	0-0
O10	La Salle*	A	W	3-2
O12	Fordham*	A	L	0-1
O17	Xavier*	H	W	3-0
O19	Dayton*	H	L	0-1
O25	#23 Charlotte*	A	W	3-2
O31	St. Bonaventure*	H	W	4-0
N2	Duquesne*	H	W	4-2
N7	Massachusetts* ••	A	L	1-2
N9	Rhode Island*	A	W	5-0
N13	Fordham ^	N	W	2-0
N14	UMass ^	N	L	0-2
N21	#25 Drake •• #	H	W	1-0
N25	#12 Indiana #	A	L	0-2

LMU Fall Classic

\$ Creighton Diadora Challenge

*Atlantic 10 Conference match

^ A-10 Tournament (Pittsburgh, Pa.)

NCAA Tournament

• denotes overtime session

2009

Record: 15-7-0 (7-2-0 A-10)

Head Coach: Dan Donigan

▶ NCAA Second Round

▶ A-10 Tournament Champions

S1	New Mexico	H	L	0-3
S4	Washington!	N	W	2-1
S6	Portland!	A	L	1-3
S12	Loyola Chicago %	N	W	3-1
S18	Fla. International \$	N	W	1-0
S20	#1 Akron \$	A	L	0-4
S26	Tulsa ••	H	L	3-4
S30	UMKC	H	W	3-2
O3	Clemson •	H	W	1-0
O9	Richmond*	H	W	1-0
O11	George Washington*H	H	W	4-1
O17	#13 Charlotte*	H	L	1-2
O23	Fordham*	H	W	4-1
O25	La Salle*	H	W	1-0
O30	Xavier*	A	W	2-1
N1	Dayton*	A	L	0-1
N6	Temple*	A	W	1-0
N8	Saint Joseph's*	A	W	3-0
N13	Rhode Island ^	N	W	3-2
N15	Dayton ^	N	W	2-0
N19	#19 Missouri State #	H	W	2-1
N22	#17 Tulsa • #	A	L	3-4

! Portland Nike Invitational

% at Toyota Park (Bridgeview, Ill.)

\$ Akron Tournament

*Atlantic 10 Conference match

^ A-10 Tournament (Kingston, R.I.)

NCAA Tournament

• denotes overtime session



YEAR-BY-YEAR RESULTS

2010

Record: 9-7-3 (5-3-1 A-10)

Head Coach: Mike McGinty

S1	New Mexico	A	L	2-3
S4	South Florida **	H	T	0-0
S10	Oral Roberts	H	W	5-2
S17	#2 Tulsa	A	L	1-4
S25	Drake **	H	W	1-0
S28	Missouri State **	H	T	0-0
O1	Clemson	A	L	0-1
O8	Duquesne*	A	W	1-0
O10	St. Bonaventure* *	A	L	0-1
O15	Richmond*	A	L	0-1
O17	George Washington* A	W	1-0	
O22	#21 Charlotte*	A	L	1-3
O26	UMKC *	H	W	2-1
O29	Temple*	H	W	3-0
O31	Saint Joseph's*	H	W	3-0
N5	Rhode Island*	H	W	1-0
N7	Massachusetts* **	H	T	2-2
N11	St. Bonaventure ^	N	W	2-1
N12	La Salle ^	N	L	0-2

*Atlantic 10 Conference match
^ A-10 Tournament (Charlotte, N.C.)
• denotes overtime session

2011

Record: 6-10-1 (4-5-0 A-10)

Head Coach: Mike McGinty

A27	Northern Illinois	H	L	1-2
S2	#18 Indiana!	A	L	1-3
S4	#10 Notre Dame **!	N	W	2-1
S10	#4 Akron	H	L	0-4
S16	#17 South Florida \$	A	W	2-1
S18	Florida Gulf Coast \$	N	L	0-1
S24	Missouri State **	H	T	1-1
O1	Drake	A	L	3-4
O7	Rhode Island*	A	L	0-1
O9	Massachusetts*	A	L	0-1
O14	Duquesne*	H	W	2-1
O16	St. Bonaventure*	H	W	1-0
O21	Fordham*	A	W	2-1
O23	La Salle* **	A	L	2-3
O28	Dayton*	H	W	3-1
O30	Xavier* **	H	L	0-1
N5	Charlotte* **	H	L	1-2

! adidas/IU Credit Union Classic
\$ USF Tournament
*Atlantic 10 Conference match
• denotes overtime session

2012

Record: 16-5-0 (7-2-0 A-10)

Head Coach: Mike McGinty

► NCAA Second Round

► A-10 Tournament Champions

A24	#12 Indiana!	H	L	1-2
A26	Drake!	H	W	1-0
S1	UMKC	H	W	3-1
S4	#18 Louisville	H	W	1-0
S8	Denver	A	L	1-2
S15	Evansville	H	W	4-1
S22	#7 Creighton	A	W	3-1
S29	Central Arkansas	H	W	3-0
O5	#17 Xavier*	A	L	2-3
O7	Dayton*	A	W	1-0
O12	#21 VCU* **	H	W	3-2
O14	Richmond	H	W	2-1
O19	Saint Joseph's	A	W	1-0
O21	Temple	A	W	3-1
O26	#22 Charlotte	H	L	0-1
O28	George Washington	H	W	5-0

N4	Butler	H	W	4-0
N8	La Salle ^	N	W	3-1
N9	Xavier ^	N	W	1-0
N11	#19 VCU ^	N	W	3-0
N18	F. Dickinson ** #	H	L	1-2

! Billiken Classic
* Atlantic 10 Conference match
^ A-10 Tournament (Charlotte, N.C.)
NCAA Tournament
• denotes overtime session

2013

Record: 14-5-2 (6-0-2 A-10)

Head Coach: Mike McGinty

► A-10 Reg.-Season Champions

A30	Oral Roberts	H	W	3-1
S6	Cincinnati!	A	W	4-0
S8	Northern Illinois **!	N	W	1-0
S11	Evansville	A	L	1-2
S14	Denver	H	W	1-0
S21	#12 Connecticut	A	L	1-2
S28	Central Arkansas	H	W	4-1
O2	#3 Creighton	H	W	1-0
O6	VCU	A	L	1-2
O11	Fordham*	H	W	2-0
O13	G. Washington* **	H	T	1-1
O19	#24 Dayton*	H	W	3-1
O25	St. Bonaventure* **	A	T	2-2
O27	Duquesne*	A	W	2-0
O31	#11 Louisville	A	L	2-3
N3	Saint Joseph's*	H	W	4-1
N8	Rhode Island*	A	W	5-0
N10	Massachusetts*	A	W	2-1
N14	Massachusetts ^	N	W	2-0
N15	La Salle ^	N	W	2-1
N17	George Mason ^	N	L	0-1

! Bearcat Soccer Classic (Cincinnati, Ohio)
* Atlantic 10 Conference match
^ A-10 Tournament (Dayton, Ohio)
• denotes overtime session

2014

Record: 14-5-2 (5-1-2 A-10)

Head Coach: Mike McGinty

► NCAA Second Round

A29	Tulsa	H	W	1-0
A31	Virginia Tech	H	W	3-1
S6	Memphis	A	L	0-4
S9	#5 Louisville	H	W	1-0
S13	Evansville	H	W	3-1
S16	UMKC	H	W	2-0
S20	#3 Creighton *	A	W	1-0
S27	Central Arkansas	H	W	2-0
O1	#16 Indiana	A	L	1-3
O5	St. Bonaventure*	H	W	3-0
O10	Davidson* **	A	T	0-0
O12	George Mason*	A	L	2-3
O17	Duquesne*	H	W	1-0
O19	Massachusetts*	H	W	5-0
O25	Dayton* **	A	T	2-2
N2	#21 Rhode Island*	H	W	1-0
N7	VCU*	A	W	1-0
N13	La Salle ^	N	W	3-1
N14	Fordham ^	N	L	1-2
N20	Tulsa #	H	W	2-0
N23	#13 Louisville #	A	L	1-2

*Atlantic 10 Conference match
^ A-10 Tournament (Richmond, Va.)
NCAA Tournament
• denotes overtime session

2015

Record: 8-7-2 (4-2-2 A-10)

Head Coach: Mike McGinty

A28	Tulsa *	A	W	1-0
S4	Memphis	H	W	3-0
S11	#11 Akron	A	L	2-3
S15	#10 Louisville *	A	W	3-2
S18	#15 Denver	H	L	0-1
S26	Central Arkansas	H	W	3-1
S30	Indiana **	H	L	2-3
O3	Rhode Island* **	A	T	1-1
O7	Dayton* *	H	L	2-3
O10	Massachusetts* **	A	T	0-0
O14	Wisconsin **	H	L	1-2
O17	Fordham	H	W	1-0
O21	VCU	H	W	2-0
O24	Davidson	H	W	1-0
O31	St. Bonaventure	A	W	1-0
N7	George Washington* **	H	L	0-1
N12	Rhode Island ^	N	L	2-4

*Atlantic 10 Conference match
^ A-10 Tournament (Fairfax, Va.)
• denotes overtime session



SERIES RECORDS

OPPONENT	W-L-T	LAST	OUTCOME	OPPONENT	W-L-T	LAST	OUTCOME
Air Force	12-1-0	2002	SLU 4-2 (H)	Illinois-Chicago	7-1-2	2007	Tie 0-0 (H)
Akron	8-4-0	2015	UA 3-2 (A)	Illinois State	9-1-1	1994	SLU 2-1 (H)
Alabama A&M	2-1-0	1983	A&M 4-0 (A)	Indiana	17-22-5	2015	IU 2-3 2OT (H)
American	1-1-0	1996	AU 2-0 (N)	Indiana Tech	2-0-0	1962	SLU 14-0 (A)
Arkansas-Little Rock	1-0-0	1994	SLU 5-2 (N)	James Madison	2-1-0	2002	SLU 3-1 (H)
Avila	1-0-1	1982	SLU 3-2 (H)	Kentucky	0-0-1	2000	Tie 0-0 (H)
Ball State	1-0-0	1963	SLU 12-0 (H)	La Salle	5-2-1	2014	SLU 3-1 (N)
Binghamton	1-0-0	2003	SLU 1-0 OT (H)	Long Island	1-0-0	1979	SLU 1-0 (A)
Boston College	2-1-0	1992	SLU 3-0 (H)	Louisville	13-4-0	2015	SLU 3-2 OT (A)
Boston University	0-1-0	1995	BU 2-0 (N)	Loyola Chicago	6-1-0	2009	SLU 3-1 (N)
Bowling Green State	3-0-0	1992	SLU 2-1 (H)	Loyola (Md.)	4-1-1	2001	SLU 3-0 (H)
Bradley	4-0-0	2007	SLU 2-0 (A)	Loyola Marymount	1-0-1	2008	Tie 2-2 OT (A)
Bridgeport	1-0-0	1959	SLU 5-3 (N)	MacMurray	6-0-0	1972	SLU 11-0 (H)
British Columbia	3-0-0	1975	SLU 3-1 (H)	Marquette	20-3-1	2004	SLU 3-0 (A)
Brown	4-0-0	1981	SLU 4-0 (H)	Maryland	3-3-0	2003	UM 4-2 (A)
Buffalo	0-0-1	2007	Tie 3-3 (H)	Massachusetts	5-4-2	2015	Tie 0-0 (A)
Butler	4-1-0	2012	SLU 4-0 (H)	Memphis	16-6-1	2015	SLU 3-0 (H)
California	5-1-1	2000	SLU 3-0 (H)	Metropolitan State	1-0-0	1972	SLU 7-1 (H)
California-Riverside	1-0-0	2008	SLU 3-0 (N)	Miami (Fla.)	5-0-0	1974	SLU 8-1 (A)
Cal State-Fullerton	0-0-1	1996	Tie 0-0 (N)	Michigan	2-0-0	2005	SLU 2-1 (H)
Central Arkansas	4-0-0	2015	SLU 3-1 (H)	Michigan State	9-2-6	1986	Tie 1-1 (A)
Central Florida	1-0-0	2007	SLU 3-0 (H)	UMKC	9-0-0	2014	SLU 2-0 (H)
Charlotte	12-7-3	2012	CHA 0-1 (H)	UMSL	17-2-1	2004	SLU 8-0 (H)
Chicago	5-0-0	1963	SLU 16-0 (A)	Missouri State	9-0-5	2011	Tie 1-1 (H)
Cincinnati	15-2-4	2013	SLU 4-0 (A)	Murray State	1-0-0	1971	SLU 11-1 (H)
City College of New York	1-0-0	1959	SLU 6-2 (N)	National Uruguay	0-1-0	1973	NU 2-1 (H)
Clemson	4-5-1	2010	CLEM 1-0 (A)	Naval Academy	4-1-0	2006	SLU 2-0 (N)
Cleveland State	11-3-1	1982	CSU 2-1 (H)	Navy Pier	5-0-0	1964	SLU 10-0 (H)
College of Charleston	1-0-0	1999	SLU 3-0 (N)	New Mexico	2-2-0	2010	UNM 3-2 (A)
Colorado College	3-0-0	1968	SLU 4-0 (A)	North Carolina	3-1-0	2002	UNC 2-1 (A)
Connecticut	5-4-1	2013	UCONN 2-1 (A)	North Carolina State	2-0-2	2007	Tie 1-1 (N)
Cornell	1-0-0	2000	SLU 3-1 (N)	Northeastern Louisiana	1-0-0	1983	SLU 3-2 (H)
Covenant	1-0-0	1978	SLU 8-1 (A)	Northern Illinois	11-2-0	2013	SLU 2-1 OT (N)
Creighton	8-8-2	2014	SLU 1-0 (A)	North Texas	8-3-3	1993	SLU 4-0 (H)
Davidson	2-0-1	2015	SLU 1-0 (H)	Northwestern	2-1-1	2008	Tie 0-0 (H)
Davis & Elkins	1-0-0	1973	SLU 2-0 (N)	Notre Dame	10-3-2	2011	SLU 2-1 (N)
Dayton	15-3-2	2015	DAY 2-3 OT (H)	Ohio University	3-0-0	1972	SLU 3-1 (A)
Denver	2-2-0	2015	DEN 1-0 (H)	Ohio State	2-0-1	1997	SLU 1-0 (A)
DePaul	14-0-0	2004	SLU 4-0 (H)	Old Dominion	1-0-0	1986	SLU 2-1 (N)
Detroit	2-0-0	1990	SLU 5-1 (A)	Oral Roberts	2-0-0	2013	SLU 3-1 (H)
Drake	4-1-0	2012	SLU 1-0 (H)	Penn State	2-2-0	1991	SLU 2-1 (N)
Duke	0-3-0	2007	DU 2-0 (A)	Pennsylvania	1-0-0	1973	SLU 2-0 (N)
Duquesne	9-0-0	2014	SLU 1-0 (H)	Philadelphia Textile	0-1-1	1982	Tie 0-0 OT (H)
East Carolina	4-0-0	2004	SLU 1-0 (H)	Pittsburgh	2-0-0	1961	SLU 4-0 (H)
Eastern Illinois	14-4-0	2002	SLU 4-0 (H)	Portland	1-1-1	2009	UP 3-1 (A)
Eastern Michigan	1-0-0	1984	SLU 7-0 (H)	Princeton	1-0-0	1988	SLU 4-1 (N)
Evansville	12-8-5	2014	SLU 3-1 (H)	Purdue	2-0-0	1960	SLU 12-0 (H)
Fairleigh Dickinson	3-2-0	2012	FDU 1-2 2OT (H)	Quincy	24-5-3	1995	SLU 5-1 (H)
Florida Gulf Coast	0-1-0	2011	FGCU 1-0 (N)	Rhode Island	8-3-2	2015	URI 4-2 (N)
Florida International	6-0-0	2009	SLU 1-0 (N)	Richmond	4-1-0	2012	SLU 2-1 (H)
Fordham	6-2-0	2015	SLU 1-0 (A)	Rider	1-0-0	1970	SLU 6-0 (A)
Fresno State	0-2-0	1989	FSU 2-1 (H)	Rockhurst	14-1-1	1983	SLU 1-0 (A)
Furman	3-0-0	2003	SLU 1-0 OT (A)	Rollins	8-1-1	1983	SLU 5-1 (A)
George Mason	1-3-1	2014	GM 2-3 (A)	Rutgers	5-0-0	2001	SLU 1-0 (H)
George Washington	4-2-1	2015	GW 1-0 2OT (H)	St. Bonaventure	7-1-1	2015	SBU 1-0 (A)
Georgia Tech	1-0-0	1964	SLU 7-0 (H)	St. John's	1-1-0	2004	SJ 1-0 (A)
Harris-Stowe State	4-0-0	1979	SLU 5-0 (H)	Saint Joseph's	8-0-0	2013	SLU 4-1 (H)
Hartford	0-1-0	1998	UH 1-0 (N)	SLCC-Florissant Valley	1-0-0	1969	SLU 2-0 (H)
Hartwick	3-0-0	1980	SLU 3-1 (A)	San Diego	0-0-1	2008	Tie 1-1 OT (N)
Harvard	1-0-0	1969	SLU 2-1 (A)	San Diego State	0-1-1	1991	Tie 0-0 OT (H)
Howard	2-2-0	1990	SLU 1-0 (H)	San Francisco	11-8-3	1993	USF 2-1 (A)
Illinois	8-0-0	1966	SLU 4-1 (A)	San Jose State	6-0-0	1982	SLU 3-0 (A)



SERIES RECORDS

OPPONENT	W-L-T	LAST	OUTCOME
Santa Clara	2-2-0	2006	SCU 4-1 (A)
Seattle Pacific	0-0-1	1972	Tie 1-1 (A)
South Carolina	1-3-1	1995	USC 4-3 (A)
Southern Illinois	1-1-0	1968	SLU 6-0 (H)
SIU Edwardsville	25-9-1	1995	SLU 4-0 (H)
Southern Methodist	14-14-5	2007	Tie 1-1 (A)
South Florida	25-5-3	2011	SLU 2-1 (A)
Springfield	3-0-0	1977	SLU 2-1 (A)
Stanford	3-1-1	2001	SU 1-0 (A)
TCU	2-0-1	2002	Tie 3-3 OT (A)
Temple	6-0-0	2012	SLU 3-1 (A)
Tulsa	9-4-0	2015	SLU 1-0 OT (A)
UAB	11-5-1	2004	SLU 2-1 (H)
UCLA	7-4-0	1999	UCLA 2-0 (H)
Vanderbilt	1-0-0	2000	SLU 9-0 (H)
VCU	4-1-0	2015	SLU 2-0 (H)
Virginia	2-3-2	2004	SLU 2-1 (H)
Virginia Tech	1-0-0	2014	SLU 3-1 (H)
Wake Forest	0-0-1	2002	Tie 1-1 (N)
Washington	3-0-1	2009	SLU 2-1 (N)
Washington (Mo.)	10-0-1	1989	SLU 1-0 (A)
West Berlin	1-0-0	1969	SLU 3-1 (H)
West Chester State	1-1-0	1961	WCS 2-0 (N)
West Virginia	2-0-0	1973	SLU 4-1 (N)
Western Illinois	13-1-1	2003	Tie 4-4 (H)
Westmont	1-0-0	1976	SLU 2-0 (A)
Westminster	1-0-0	1999	SLU 4-0 (H)
Wheaton	8-1-0	1972	SLU 5-0 (H)
Wisconsin	3-1-1	2015	WIS 1-2 2OT (A)
UW-Green Bay	3-1-0	1976	SLU 2-0 (A)
UW-Milwaukee	2-1-0	1987	SLU 1-0 (A)
UW-Parkside	1-0-0	1974	SLU 3-1 (A)
Wooster	1-0-0	1971	SLU 8-0 (A)
Xavier	7-2-1	2012	SLU 1-0 (N)



ALUMNI (FIELD PLAYERS)

• A •		
Adams, Jacob	1996-97	0-0-0
Alagic, Vedad	1997-2000	13-14-40
Amann, Harry	1968	NA
Angus, Calum	2005-08	7-5-19
Apodaca, Joe	1981-82	0-0-0
Aranda, Josh	2006-09	0-4-4
Aubuchon, Don	1974-77	22-16-60

• B •		
Badolato, Mike	1987	0-0-0
Baggett, Travis	1997	DNP
Baker, Gene	1964-65	0-0-0
Baker, Pat	1981-84	0-1-1
Balassi, Gerry	1960-62	52-39-143
Balmer, John	1964	NA
Barklage, Brandon	2007-08	10-15-35
Barry, Tom	1959-61	10-8-28
Basecke, Graham	2010-11	0-0-0
Battelle, Shane	1991-93	13-16-42
Bayer, Bill	1963	3-0-6
Beaudoin, Paul	1981-83	4-5-13
Beck, David	2000-01	4-13-21
Bee, Steve	1989-90	0-5-5
Behnen, Dave	1963	NA
Bellomy, Beau	2007, 09-11	7-3-17
Benne, Mo	2003-06	0-4-4
Benton, Brian*	1997-98	13-11-37
Boemecke, Josh	2007	0-0-0
Bokern, Jim	1970-73	18-15-51
Bokern, Nick	1996-99	8-17-33
Bokern, Tom	1966-68	4-8-16
Bonavides, Flavio	2014	DNP
Bortolon, Stephen	2009-10	3-5-11
Bovill, John	2014	DNP
Boyd, Fred	1961-64	9-0-18
Bozdeck, Dave	1984-87	4-10-18
Branan, Brett	2004	0-2-2
Brassil, Tim	1967	NA
Brcic, Gary	1974-76	0-0-0
Briggs, Christian	2010-12	3-1-7
Bright, Richie	1987-90	4-7-15
Brown, Bill	1963-64	2-2-6
Brown, Jake	2009-10	1-3-5
Brown, Mike	1996	1-1-3
Bryce, Charles	2007-08, 10	1-0-2
Bryce, Kingsley	2011-14	23-12-58
Bryon, Jim	1961-63	5-2-12
Buford, Carlos	1978	0-0-0
Burdge, Eric	1989-91	0-0-0
Butler, John	1961-63	8-4-20
Byrne, Mike	1991-93	9-13-31

• C •		
Carroll, Derek	1993-94	8-3-19
Carroll, Mark	1986	0-0-0
Ceresia, Don	1962-64	3-0-6
Cherveny, Eric	1992-95	8-9-25
Cicciarelli, Vince	2015	6-2-14
Ciminieri, Jon	1999-01	0-0-0
Clarke, Joe	1972-75	4-8-16
Cole, Jason	1999-2002	22-13-57

Collico, Pete	1974-77	11-16-27
Conley, Jim	1966-67	NA
Conroy, Pat	2013	0-0-0
Conway, Tim	1972-75	1-0-1
Corbett, Craig	1994-97	16-11-43
Costello, Ken	1995-98	0-1-1
Counce, Dan	1970-73	45-22-112
Cronin, Larry	1961-63	5-0-10

• D •		
Dames, Rory	1991-94	1-3-5
DaPra, Dominic	1998-99	10-7-27
David, Tyler	2012-15	3-0-6
Davis, Brad	2000-01	21-20-62
Davis, Jeff	1990-92	7-12-26
DeGrand, Ryan	1990-93	0-2-2
Delgado, Andy	1987	0-0-0
Delgado, Jose	1986-89	3-6-12
Demling, Mark	1970-73	1-3-5
De Sa Queen, Doug	1971	0-1-1
Deschler, Len	1973	1-1-3
Dice, James	2007-10	3-0-6
Diekemper, Jerry	1966	NA
DiMaria, Jeff	1997-99	15-11-41
DiRaimondo, John	2003-06	22-28-72
Dix, Tom	1961	1-2-4
Dominice, Mark	1987	0-0-0
Domino, Tom	1995	0-0-0
Donley, Bill	1967-68	NA
Donnelly, Mike	1986-87	3-3-9
Doran, Dan	1978-81	5-6-16
Doran, Daryl	1981	0-1-1
Doran, Don	1975-76	0-0-0
Dorrian, John	1983-84	1-1-3
Drake, Vince	1965-67	0-0-0
Draude, Jim	1968-71	NA
Droege, Don	1973-76	9-5-23
Dueker, John	1959	9-8-26
Duggan, Pat	1964	NA
Dutko, Terry	1988-89	0-1-1

• E •		
Eilerman, John	1969-72	9-1-19
Eise, Steve	1985-88	13-5-31
Endler, George*	1959	24-3-51
Endler, Robert*	1959	NA
Ernst, Bob	1962-64	0-1-1
Estaque, Yann	2005	0-0-0
Estes, Benny	2009-10	5-1-11
Evans, Jim	1968-70	0-0-0

• F •		
Fernandez, David	1981-84	11-15-37
Filla, Joe	1978-81	9-8-26
Filla, Mark	1995-96	9-9-27
Finnegan, Mike	1970-71	NA
Fischer, Wayne	1967-68	NA
Fletcher, Frank	1965	NA
Flynn, Dan T.	1975-77	4-5-13
Flynn, Dan M.	2000-01	0-0-0
Flynn, Tim	1968-71	NA
Frale, Isaac	2012-13	DNP

Frank, Steve	1967-69	NA
Frederickson, Mark	1978-81	9-18-36
Fuchs, John	1959	0-0-0

• G •		
Gabeljic, Adnan	2010-13	14-7-35
Galmiche, Jack	1967-69	NA
Gannon, Nick	2000-03	0-2-2
Garcia, Bob	1964-66	NA
Garcia, Patrick	2002-05	2-0-4
Gasparovic, Brandon	2004-07	1-1-3
Geerling, Dave	1985	0-0-0
Geimer, Gene	1967-69	NA
Gentile, Carl	1963-65	67-26-160
Gilsinn, Jack	1963-65	5-4-14
Goegel, Mark	1969-70	NA
Goforth, Mike	1986-87	3-3-9
Goldschmidt, Don	1974-77	8-3-19
Gonzalez, Andy	1979-82	0-1-1
Gonzalez, Bill	1969-70	0-0-0
Goudie, Chas	2007	DNP
Graham, Justin	2014	0-0-0
Grasso, Sal	1965	NA
Graydon, David	2012-15	7-24-38
Grazier, Brian	2003-07	1-7-9
Griffard, Pat	1959-61	1-0-2
Groark, Kevin	1985	4-3-11
Guarino, Gary	1973-77	11-7-29
Guttmann, Jim	1970-73	1-8-10
Guzman, Chris	1991-95	1-2-4

• H •		
Hadican, Brian	1997-2000	2-11-15
Hadican, Denny	1970-73	23-27-73
Hadican, Patrick	2007	0-0-0
Hagerty, Chad	2005	0-1-1
Hajderovic, Faik	2015	2-2-6
Hamm, Joe	1969-72	11-8-30
Hammes, Joe	1998-2002	5-8-18
Hampp, Wesley	1986-87	1-1-3
Hamzagic, Dado	2005-08	15-18-48
Handlan, Kevin	1973-76	22-18-62
Hankey, Joe	1998-99	0-0-0
Hansmann, Brad	1994-98	2-5-9
Harmon, Dale	1971-72	2-1-5
Hayes, John	1978-81	48-11-107
Hayes, Kyle	2006-09	12-5-29
Hayes, Tom	1982-85	35-13-83
Hellesen, Brent	2008	1-0-2
Hennessey, Dan	1983	0-1-1
Hennessey, Joe	1961-63	1-1-3
Hennessey, Tom	1960-61, 65	0-0-0
Herald, Matt	1999-2001	DNP
Herd, Casey	2007	0-0-0
Heskamp, Marco	2012-15	0-13-13
Hidalgo, William	2011-14	6-6-18
Hill, Mike	1999-2001	3-10-16
Hoerdeman, Bob	1967	NA
Hoffmann, Tim	1972-75	3-4-10
Holloway, Joda	2009-12	0-0-0
Holmes, Jimmy	2006-10	11-4-26
Hopson, Kyle	2002-03	0-0-0



ALUMNI (FIELD PLAYERS)

Horton, Jeff	1986-89	20-13-53
Hotfelder, Dan	1992	0-2-2
Huber, Don	1975-78	34-28-96
Huber, Jason	1989-92	19-10-48
Hudson, Bruce	1971-74	12-4-28
Hulcer, Larry	1975-78	13-18-44
Hunsicker, Steve	1982-85	3-8-14

• I •

Ibisevic, Vedad	2003	18-4-40
Imig, Gary	1992-93	0-0-0

• J •

Tom Janisch	1981-82	0-0-0
Jaramillo, James	2008-09	4-7-15
Jewsbury, Jack	1999-2002	38-25-101
John, Will	2003-04	19-9-47
Johnson, Johnny	1988-89	20-22-62
Johnson, Ron	1965-66	5-3-13
Johnston, Alex	2008-11	6-6-18
Johnston, Kevin	1987-90	0-1-1
Jones, Jack	2003-04	DNP

• K •

Kalish, Kevin	1997-98	0-3-3
Kamer, Jerry	1979	NA
Kandzetic, Emir	2009	0-0-0
Karl, Khalil	2012-13	0-0-0
Kaschner, Rudy	1961	4-3-11
Kauffman, Bob	1959	0-2-2
Kavanaugh, Jim	1981-85	7-9-23
Kekec, David	2007-08	0-0-0
Kelly, Kevin	1963-64	NA
Kenny, Chris	1982-83	3-2-8
Keough, Ty	1975-78	14-20-48
Kerber, Bob	1964-66	0-0-0
Kickham, Steve	1986-89	10-24-44
Kiely, Jay	1974-77	2-2-6
Kinealy, Jack	1964-66	46-7-99
Kirchhoff, Mike	2000-02	8-6-22
Klein, Al	1960-61	0-0-0
Klein, John	1959-60	4-4-12
Klein, John	1985-86	1-1-3
Klein, Tom	1961-62	24-14-62
Knobbe, Jerry*	1959	1-5-7
Knopf, Keith	1987	6-1-13
Knox, Terry	1962-64	13-27-53
Knox, Tim	1962-64	21-17-59
Kocel, Scott	2009	0-0-0
Koenig, Joe	1983-86	2-0-4
Kohring, Josh	2012-14	0-0-0
Kristo, Robert	2011-14	41-15-97
Kruckmeyer, Bob	1978-80	0-0-0
Kuenzel, Dave	1977-78	0-0-0
Kuntz, Steve	1988-91	9-12-30
Kustura, Dan	1979-80	1-5-7

• L •

Lacey, Lohn	1964	NA
Ladi, Steve	1980-82	0-3-3
Lawler, Shane	1994	0-0-0
Layton, Tom	1963	7-4-18

Leahy, Dan	1962-64	1-4-6
Leahy, Pat	1969-72	11-5-27
Ledbetter, Rich	1993	0-0-0
Lee, Raymond	2011-14	14-6-34
Leeker, Jim	1966-69	NA
Leeker, Joe	1968-70	NA
Leonard, Tim	1993-97	18-17-53
Lipski, Ed	1964	2-0-4
Logush, Tim	1971-74	24-22-70
Luzacky, Jim	1980-83	0-1-1
Lynn, John	1988-91	11-5-27

• M •

MacDonald, Scott	1979-80	0-3-3
Mach, Matt	2005	0-0-0
Madeiros, Andre	1993-95	2-1-5
Maglasang, Nick	2009-12	4-8-16
Malle, Tom	1976-79	22-22-66
Malone, Bob	1959-61	17-22-56
Malone, Terry	1959	2-1-5
Mann, Raymond	1962-63	11-2-24
Manna, Lee	1959	0-0-0
Manning, Anthony	2011-14	5-2-12
Mannion, Dan	1964	3-4-10
Manta, Luis	2013-14	0-0-0
Mataya, Tom	1962-64	13-13-39
Matteson, Alex	2003-06	13-7-33
Matteson, Bob	1970-73	7-9-23
Maurer, Steve	1982-85	15-17-47
McAuliffe, Tim	1964-66	1-3-5
McAvin, Matt	1993-94	7-11-25
McBride, Brian	1990-93	72-40-184
McBride, Pat	1963-65	46-38-130
McCarthy, Joe	1970	NA
McDermott, Bill	1967-69	NA
McDonald, Bob	1978	0-0-0
McDoniel, Scott	1989-92	8-15-31
McDonnell, Tom	1960-63	24-28-76
McKee, Cal	2011	0-0-0
McKeon, Bill	1979-82	5-10-20
McKeon, Matt	1992-95	47-46-140
McMahon, Mark	1974	0-0-0
McNabb, Tyler	2008	0-0-0
McPartland, Shannon	1994-96	12-6-30
Meagher, Dan	1982-83	13-6-32
Meek, John	1988-89	0-2-2
Melchior, Brad	1966-67	1-2-4
Menendez, Mike	1981-84	7-17-31
Merlo, Dan	1988-91	17-5-39
Merubia, George	1967	NA
Michalski, John	1959-61	0-1-1
Michler, Tom	1980-81	1-0-1
Mika, Jeff	1988-92	3-4-10
Mims, Jason	1997-99	10-16-36
Miramonti, Bob	1965-66	2-1-5
Miramonti, Tim	1984-87	21-16-58
Moore, Jay	1964-66	19-14-52
Moore, Jeremy	1992-94	6-4-16
Moore, Mike	1961-63	1-1-3
Moriarty, Mike	1995-98	10-6-26
Moriarty, Pat	1995-98	0-5-5
Moses, Andrew	2002-05	1-4-6

Moses, Ryan	2009-10	0-0-0
Mueller, Irvin	1967	NA
Murphy, Jim	1964-66	1-2-4
Murray, Tim	1994	0-1-1

• N •

Nagy, Paul	1997-2000	0-2-2
Neusel, Ed	1968-70	NA
Neusel, Tom	1973-75	0-0-0
Newport, Devon	2009-10	3-2-8
Newport, Ian	2009	0-0-0
Newsham, John	1978-80	1-3-5
Niehoff, Jim	1968-69	NA
Nikodem, Steve	1984	2-1-5
Norwood, Mark	1983-85	2-0-4

• O •

O'Connell, Bobby	1998-2001	1-1-3
Odrizola, Inigo	1989	1-2-4
O'Leary, Bob	1971-72	4-10-18
Olwig, Joe	1979-82	12-13-37
Olwig, Dan	2009-10	0-0-0
O'Mara, Mike	1980-81	10-10-30
Osborne, Jordan	2007	DNP
Oswald, Ed	1960-62	1-1-3
O'Toole, Tim	1968-69	NA

• P •

Palomarez, Jeffrey	2015	0-0-0
Parker, Eddie	2003-05	1-1-3
Paskiewicz, Mike	1979	0-0-0
Patterson, Kyle	2005-08	29-15-73
Pavisc, Filip	2013-15	6-8-20
Pelizzaro, Matt	1978	0-1-1
Pelizzaro, Mike	1985-88	0-0-0
Pelizzaro, Tom	1972-75	1-2-4
Pelizzaro, Tony	1987-90	0-0-0
Pepper, Adam	2003-04	0-0-0
Pickett, Steve	1978	1-0-2
Pinon, Ed	1991-92	1-0-2
Pisani, John	1967-69	NA
Pisoni, Bob	1959*	6-7-19
Platas, Alberto	2001	0-0-0
Popovic, Nebojsa	2015	0-0-0
Poston, Mike	1967	NA
Proost, Mike	1983-84	0-0-0
Pryzbeck, Zack	2005-06	0-0-0
Pusateri, Andy	2000-03	2-10-14

• Q •

Quigley, Kevin	1994-97	15-21-51
Quigley, Mike	2000-01	0-0-0

• R •

Ramos, Carlos	1984	0-0-0
Range, Don	1959-60	27-18-72
Ream, Tim	2006-09	6-12-24
Reeder, Andrew	2004-07	0-0-0
Reinhardt, Loren	1999-2002	1-2-4
Reis, Greg	1985-88	4-8-16
Reiter, Jonas	2008	2-0-4



ALUMNI (FIELD PLAYERS)

Renaud, Tom*	1972-75	2-0-4
Rensing, Gary	1967-69	NA
Reyes, Hansel	2011	0-0-0
Reyes, Miguel	1990	0-0-0
Rich, Tom	1966-68	NA
Richmond, Tom	1959-60	1-0-2
Rick, Jim	1962-63	0-0-0
Rick, Steve	1965-66	0-0-0
Riggs, Brian	1993-96	0-1-1
Roach, Mike	2009-11	14-7-35
Robinson, Mark	1997-1999	2-1-5
Robson, Michael	2009-12	3-6-12
Rodriguez, Alberto	2001	0-0-0
Roeckle, Jon	2010-13	7-15-29
Roeslein, John	1973-74	6-5-17
Roeslein, Rudolph	1967-69	NA
Roettgers, Mike	2010	0-0-0
Rogers, Mike	1987	0-0-0
Rooney, Colin	2005	0-1-1
Roseman, Jeff	1995-96, 98	3-9-15
Rozanski, Stan	1967-68	NA
Rudroff, Bruce	1973-76	10-8-28
Rupp, Tanner	1994-97	16-5-37

• S •

Salvat, Santiago	1995	0-0-0
Sanders, Jim	1975-78	0-1-1
Santel, Chris	1991-94	15-17-47
Santel, Mark	1986-90	17-16-50
Sartori, Tim	1998-2001	0-1-1
Sasieta, Sito	2010	1-0-2
Schell, Mark	1976-79	0-0-0
Schlitt, Dave	1965-67	NA
Schneider, Blake	2011	0-0-0
Schoenbeck, Tom	1964	1-0-2
Schuler, Frank	1975-78	3-4-10
Schulte, Matt	1983-84	0-2-2
Schultz, Pete	1996	0-0-0
Schulze, Dan	1995-98	8-3-19
Schwalbe, Gerry	1962-64	1-1-3
Seerey, Denny	1978-81	7-4-18
Seerey, Mike	1969-72	54-19-127
Selolwane, Dipsy	2001	25-4-54
Shanahan, Michael	1960	2-2-6
Singer, Ben	1995-96	0-0-0
Sirinek, David	1963-64	0-0-0
Small, Fred	1992	0-0-0
Smith, Keegan	2008	0-0-0
Sorber, Mike	1989-92	13-29-55
Spieß, Casey	2003-06	5-9-19
Stahl, Tom	1965-67	NA
Steck, Al	1970-73	0-0-0
Stephan, Ben	2007	DNP
Stockmann, Greg	1974-77	0-0-0
Stooksberry, Lee	1992-96	5-9-19
Strange, Tim	1985-89	17-19-53
Strunk, Tom	1985-88	5-11-21
Stumpf, Gene	1981-83	0-1-1
Stumpf, Mike	1983-87	6-5-17
Sullivan, Steve	1977, 79-80	43-9-95
Svigos, Jonathan	2009-12	1-1-3
Sweetin, Alex	2009-13	18-24-60

Sweetin, Eric	2005-08	0-2-2
---------------	---------	-------

• T •

Tangaro, Tom	1978-80	8-3-19
Tappel, Marty	1998-2001	3-19-25
Tedoni, Tim	1997-99	0-2-2
Thomas, Jacob	1995	7-8-22
Tieber, Tony	1960-61	5-14-24
Toczyłowski, Al	1961-62	1-0-2
Torretti, Tom	1970-73	0-0-0
Toural, Dave	1988-89	29-8-66
Trigg, Bob	1960-62	40-24-104
Trost, Al	1968-70	26-9-61
Trost, Tim	1996	0-0-0
Trost, Tom	1959	6-13-25
Tsambo, Ntando	2002	1-0-2

• U •

Usina, Flynt	1983	1-1-3
--------------	------	-------

• V •

Vallero, Rob	1974-76	0-1-1
Van der Velde, Dirk	2012-13	0-0-0
Vandegriffe, Chad	2010-11	1-2-4
Vanderzalm, Adrian	1963	0-0-0
Vargas, Jamie	1972	0-0-0
Vierling, Steve	1967	NA
Vieth, Bill	1961-63	6-8-20
Vieth, Bill Jr.	1982-85	7-6-20
Vieth, Bob	1965	0-0-0
Vijil, Jason	1998-99	11-5-27
Vilmer, Jason	2003-06	0-0-0
Vizcaino, Francisco	2013-14	4-5-13
Vitale, Vince	2004	1-0-2
Viviano, Rob	2006-09	0-4-4
Vorst, Scott	1977	0-0-0
Voss, Corey	1987-90	1-2-4

• W •

Walls, Nick	1999-2002	18-17-53
Walsh, Tom	1966	0-0-0
Walters, Dan	1984-87	41-19-101
Ward, Tim	2004	0-4-4
Warren, Larry	1966-68	NA
Weaver, Dan	1980-81	0-1-1
Werkmeister, Ryan	1996-98	0-3-3
Werley, Richard	1960	0-1-1
Werner, Denny	1970-73	3-4-10
Werner, Wally	1965-67	NA
Westerfield, Brendan	2011	0-0-0
Westhus, Joe	1964-66	1-0-2
Wickart, Kevin	2002-03	3-12-18
Wileman, Ryan	2002-05	18-9-45
Wiley, Jim	1961	1-0-2
Williams, David	1996-99	1-4-6
Williams, Johnny	2000-01	DNP
Wilmering, Bobby	2006-07	0-0-0
Wilson, Brad	1993	1-4-6
Winecoff, John	1960	0-1-1
Winkelmann, Paul	1982-85	1-3-5
Wisniewski, Scott	2006-09	11-8-30
Wombacher, Tim	2003	DNP

Wolff, Jordan	2009-10	0-0-0
Wrzosek, Daniel	2009	0-0-0
Wynn, Danny	2002-05	3-14-20

• Y •

Young, Christian	2014	DNP
------------------	------	-----

• Z •

Zoeller, Chuck	1967-69	NA
----------------	---------	----

Listing is Name, Years played and G-A-P

MISSING SOMEONE?

If you or someone you know played soccer at the University but isn't listed above, please send the name and seasons played to bkunderm@slu.edu.



ALUMNI (GOALKEEPERS)

GP	SV	GA	SHO	W-L-T	GP	SV	GA	SHO	W-L-T	GP	SV	GA	SHO	W-L-T
Andre, David – 2013-15 4 8 4	0	0-2-0	Johnston, Kevin – 1987-90 78 280 70	32	52-17-7	Seefeld, Bryan – 2013-14 DNP								
Apodaca, Rick – 1975-77 25 134 29	3		Kamm, Travis – 1998-2002 4 1 1	0	0-0-0	Shackelford, Nick – 2010-93 64 246 61	21	39-20-5						
Baker, Pat – 1981-84 40 320 64	14		Kelly, Dan – 1995-96 14 32 14	2	4-4-1	Schaller, Mike – 1993-96 16 20 6	0	4-3-0						
Billman, Nick – 2006 7 12 5	1	1-2-1	Kaufman, Ross – 2006-09 52 147 42	20	33-10-3	Smith, Dale – 1979-80 26 136 22	7							
Block, Gene – 1959 NA			Klipfel, Casey – 1994-97 67 252 77	20	40-19-6	Spurlin, Mike – 1992 2 4 3	0	1-0-0						
Brcic, Dave – 1976 6 45 5	3		LeGrand, Jeff – 1977-80 10 17 2	0	0-0-0	Steitz, David – 2006-07 0 0 0	0	0-0-0						
Brennan, Don – 1964-66 NA			L'Hommedieu, Ed – 1990-93 17 56 10	7	12-3-1	Tietjens, Jim – 1978-79 35 225 37	6							
Cashel, Tim – 1987 14 70 16	4	8-3-3	Long, Sean – 2006-07 0 0 0	0	0-0-0	Tocco, Tony – 1965-66 NA								
Cherish, Jason – 1999-2002 1 0 0	0	0-0-0	Meinhardt, Dan – 1985-86 3 0 0	0	0-0-0	Vallero, Rob – 1974-76 53 253 39	18							
Copple, Don – 1968-70 56			Molski, Todd – 1991 1 0 0	0	0-0-0	Vassel, Roman – 2013-15 DNP								
Disbennett, Pat – 2004-08 42 122 29	12	18-9-8	Mueller, William – 1959-61 NA			Werner, Jay – 1981 0 0 0	0	0-0-0						
Dutko, Terry – 1988-89 11 22 5	4	6-1-0	Murray, Terry – 1987 1 1 0	0	0-0-0	Wozniak, J.J. – 1993-94 16 42 18	2	8-4-0						
Ellinger, Ed – 1982 3 5 1	1		Nagy, Paul – 1997-2000 46 156 52	11	30-10-5	Wright, Evan – 2012 0 0 0	0	0-0-0						
Fogarty, Shaun – 1991 18 42 16	6	15-2-1	O'Connell, Kevin – 1964 NA			Zaber, Jay 1989-92 34 107 23	9	22-4-2						
Fuchs, Steve – 1983-86 58 292 71	11	25-14-7	Otis, Steve – 1974 8 11 3	0	0-0-0	Zorumski, Chuck – 1972-73 29 148								
Genovese, Tim – 1985 5 9 4	2	2-1-1	Pais, Mark – 2009-11 19 82 33	5	9-8-1									
Goga, Rob – 1986-89 5 3 0	0	0-0-0	Politis, John – 1998-2001 42 135 24	18	32-4-2									
Gladstone, Jordan – 2010-12 0 0 0	0	0-0-0	Quinn, Mike NA											
Greathouse, David – 2003-05 0 0 0	0	0-0-0	Robben, Dave – 1961 NA											
Grow, Steven – 2007 1 0 0	0	0-0-0	Rupp, Roger – 1961-63 NA											
Herleth, Bob – 1971-73 13 25			Sackman, Jeff – 2001-05 28 88 33	2	12-6-6									
Hutton, Martin – 2002-04 49 200 51	14	32-11-5	Saffle, Dillon – 2010-12 2 1 0	0	0-0-0									
Johnson, Evan – 2008														



TEAM AWARDS

Most Valuable Player

The player most vital to the team's success, as chosen by the players

1973	Chuck Zorumski
1974	Bruce Hudson
1975	Joe Clarke
1976	Bruce Rudroff
1977	Dan Flynn
1978	Larry Hulcer
1979	Steve Sullivan
1980	Steve Sullivan/John Hayes
1981	John Hayes
1983	Tom Hayes
1984	Dan Walters
1985	Steve Fuchs/Dan Walters
1986	Steve Fuchs
1987	Dan Walters
1988	Steve Eise
1989	David Toural/John Johnson
1990	Mark Santel
1991	Steve Kuntz
1992	Brian McBride
1993	Brian McBride/Shane Battelle
1994	Matt McKeon
1995	Matt McKeon
1996	Tim Leonard
1997	Kevin Quigley
1998	Mike Moriarty
1999	Jeff DiMaria
2000	Joe Hammes/Jack Jewsbury
2001	Dipsy Selolwane
2002	Jack Jewsbury
2003	Vedad Ibisevic
2004	Will John
2005	John DiRaimondo
2006	Dan Guffey
2007	Kyle Patterson
2008	Brandon Barklage/Kyle Patterson
2009	Tim Ream
2010	Michael Robson
2011	Michael Robson
2012	Robert Kristo
2013	Alex Sweetin
2014	Robert Kristo
2015	Filip Pavisic

12th Man

Recognition for meritorious service and support of Billiken soccer

1984	Bill Hopfinger
1985	Bill McDermott
1986	Dan Flynn
1987	Fred Weber
1988	Glenn Jamboretz
1989	Dr. Robert Burdge
1990	Rev. Lawrence Biondi, SJ
1991	Jim Liebe
1992	William & Jack Massa
1993	Tom DeGrand
1994	Steve Santel
1995	Jan Mangelsdorf
1996	John Kuntz
1997	Joe Westhus

1998	Paul Stark, SJ
1999	Rich Moffitt/Jim Anthony
2000	Steve Bee/Jason Huber/Dan Merlo/Jeff Mika/Jay Zaber
2001	Meaghan Westhus
2002	Dan Kelly, Pete Sorber
2003	Art and Laurie Pusateri
2004	Doug McIlhagga
2005	Jack Stapleton
2006	Dr. Scott Goldman/Jim Whalen/ The St. Louis Sports Commission
2007	Janet Oberle
2008	Jim Murphy

Alumni Achievement

Recognition of former players or staff for professional and personal achievements after graduation

1985	Pat Leahy
1986	Al Trost
1987	Mike Shanahan/J. Kim Tucci
1988	Brad Melchoir
1989	John Eilerman
1990	Bill McDermott
1991	Steve Frank
1992	Dan Leahy
1993	Denny Hadican
1994	Mike Sorber/Ty Keough/Bob Albus/Dan Flynn/Bill McDermott
1995	Jim Bokern
1996	Jim Tietjens
1997	Dan Counce
1998	Brian McBride/Jim Kavanaugh/ Bruce Hudson
1999	Daryl Doran/John Johnson
2000	Don Brennan, Ph.D.
2001	Joe Clarke
2002	Harry Keough/Val Pelizzaro
2003	Carl Gentile/Pat McBride
2004	Chuck Zorumski, M.D.
2005	David Schlitt, M.D.
2006	Kevin Kalish
2007	Mark Demling/Jim Murphy
2008	Mark Santel

Mark Demling Award

The player who puts the team first and foremost, and gives everything he has to the team, as chosen by the players

1983	Chris Kenny
1984	Steve Hunsicker
1985	Steve Hunsicker
1986	Tim Miramonti
1987	Richie Bright
1988	Tom Strunk
1989	Richie Bright
1990	Richie Bright/Steve Bee
1991	Steve Kuntz
1992	Shane Battelle/Scott McDoniel
1993	Shane Battelle
1994	Chris Santel
1995	Eric Cherveney
1996	Ken Costello

1997	Mike Moriarty
1998	Ken Costello
1999	Jason Mims
2000	Mike Hill/Bobby O'Connell
2001	Mike Kirchoff
2002	Andy Pusateri
2003	Nick Gannon
2004	Jeff Sackman
2005	Jeff Sackman
2006	Nick Billman
2007	Brian Grazier
2008	Josh Aranda/Ross Kaufman
2009	Josh Aranda
2010	James Dice
2011	Blake Schneider
2012	Michael Robson
2013	Kingsley Bryce
2014	Kingsley Bryce
2015	Tyler David

Goal of the Year

Best goal of the season as chosen by the players

1986	Mike Donnelly vs. Indiana
1987	Dan Walters vs. Eastern Illinois
1988	Tie - Mark Santel vs. Evansville; Jason Huber vs. SIU Edwardsville
1989	Mark Santel vs. Detroit
1990	Jason Huber vs. Northern Illinois
1991	Brian McBride vs. N.C. State
1992	Jeff Davis vs. Quincy
1993	Shane Battelle vs. San Francisco
1994	Matt McAvin vs. North Carolina
1995	Matt McKeon vs. Charlotte
1996	Mark Filla vs. UCLA
1997	Brian Hadican vs. South Florida
1998	Mike Moriarty vs. UAB
1999	Jeff DiMaria vs. Indiana
2000	Brad Davis vs. St. John's
2001	Bobby O'Connell vs. Marquette
2002	Jason Cole vs. Missouri State
2003	Will John vs. UAB
2004	Ryan Wileman vs. UAB
2005	Kyle Patterson vs. Duquesne
2006	Alex Matteson vs. Indiana
2007	Brandon Barklage vs. Loyola Marymount
2008	Brandon Barklage at Loyola Marymount
2009	Tim Ream vs. Rhode Island
2010	Nick Maglasang vs. Drake
2011	Alex Johnston vs. Notre Dame
2012	Robert Kristo vs. Creighton
2013	Alex Sweetin vs. Creighton
2014	Robert Kristo vs. Indiana
2015	Faik Hajderovic vs. Louisville



BILLIKENS IN THE PROS

BILLIKENS ACTIVE IN MLS (2015 SEASON)

Kingsley Bryce (Chicago Fire) | **Brad Davis** (Houston Dynamo) | **Jack Jewsbury** (Portland Timbers) | **Raymond Lee** (Philadelphia Union) | **Anthony Manning** (Portland Timbers)

ACTIVE PLAYERS IN USL (2015 SEASON)

Brandon Barklage (Saint Louis FC) | **Adnan Gabeljic** (Sacramento Republic) | **Mark Pais** (Saint Louis FC) | **Mike Roach** (Saint Louis FC) | **Chad Vandegriffe** (Saint Louis FC)

ACTIVE PLAYERS PLAYING OVERSEAS (2015 SEASON)

Vedad Ibisevic (VfB Stuttgart) | **Robert Kristo** (Spezia Calcio) | **Tim Ream** (Bolton Wanderers)

Brandon Barklage – A two-time All-Conference selection at SLU, Barklage was taken by D.C. United in the third round of the 2009 MLS SuperDraft. He appeared in 11 matches with D.C. United over a three-year span despite being hampered with injuries. In 2012, he signed a free agent contract with the New York Red Bulls. He enjoyed a successful two-year stint there as a right back. He also played for the San Jose Earthquakes of MLS. He was signed by Saint Louis FC of USL in time for the club's inaugural season in 2015. He is one of four former Billikens on the roster.

Kingsley Bryce – An All-Conference performer and 2012 A-10 Championship MVP, Bryce was drafted by the Chicago Fire in the second round (28th overall) of the 2015 MLS SuperDraft. Following a successful trial, he was signed by the Fire in March of 2015.

Brad Davis – After two All-American seasons for the Bills, Davis turned professional in January 2002. He was the first-round draft choice of the MetroStars.

Davis was a finalist for the 2002 MLS Rookie of the Year award with 11 points (4G, 3A) for the MetroStars. He was traded in 2003 to Dallas and was a starter in the Burn's midfield. After being traded to San Jose in 2005, Davis was called to the U.S. National Team for the CONCACAF Gold Cup Tournament. He netted the winning shootout PK in the title match against Panama.

Davis moved with the San Jose franchise when it relocated to Houston in 2006. He is among the MLS' all-time leaders in assists, a five-time MLS All-Star, a four-time Dynamo Team MVP, the 2011 MLS MVP runner-up and the Dynamo's all-time leader in games played, starts and assists.

The pinnacle of Davis' career, to this point, came in 2014 when he was named the United States' FIFA World Cup team. He started for the United States against Germany.

Adnan Gabeljic – The four-year Billiken was selected in the second round of the 2014 MLS SuperDraft by Sporting Kansas City. After trial with Sporting KC, Gabeljic played with the Oklahoma City Energy of USL and had a brief stint with a professional club in Croatia. For the 2015 season, he signed with the Sacramento Republic of USL.

Vedad Ibisevic – Ibisevic played for the Billikens in 2003 before opting to turn professional. That year, he tied for fourth nationally in scoring with 40 points (18G, 4A). His first stop on the professional circuit was with Paris St. German in France.

Ibisevic moved to Hoffenheim, where he became the top scorer in the Bundesliga for a portion of the 2008-09 campaign before an injury forced him to miss the rest of the season. Overall, he recorded 48 goals in 123 appearances for Hoffenheim.

Early in 2012, Ibisevic moved from Hoffenheim to VfB Stuttgart in the Bundesliga. According to reports, the transfer was agreed to for a fee of \$7.2 million. That is believed to be a record transfer fee for any player who has played U.S. college soccer.

Ibisevic was a member of the Bosnia and Herzegovina national team in the 2014 FIFA World Cup. He scored his country's first goal ever in the World Cup in a 2-1 loss to Argentina.

Jack Jewsbury – The Billikens' 2002 MVP, Jewsbury was a fifth-round choice in the MLS SuperDraft by Kansas City. He worked his way up from the developmental squad to become a mainstay in the Wizards' lineup.

Jewsbury was traded to the Portland Timbers in 2010, where he was immediately named captain and has become a fan favorite. He was named an MLS All-Star in 2011.

Robert Kristo – The three-time All-American and two-time A-10 Offensive Player of the Year jumped straight to Italy's Serie B when he signed a contract with AC Spezia in February 2015. Kristo, who accumulated 97 points (41G, 15A) during his illustrious SLU career, was also drafted in the third round by Columbus in the 2015 MLS SuperDraft.

Raymond Lee – A serviceable four-year player for the Billikens, Lee was selected in the fourth round (71st overall) of the 2015 MLS SuperDraft

by the Philadelphia Union. He inked a contract with the club in March of 2015.

Anthony Manning – A two-time A-10 Defensive Player of the Year, Manning was selected in the third round (52nd overall) of the 2015 MLS SuperDraft. He was impressive during preseason camp and signed a contract with the club in March of 2015.

Mark Pais – A former Billiken keeper, Pais signed his first pro contract and is a member of the inaugural Saint Louis FC club of the USL. Pais played for the Bills for three years before transferring to Tulsa to finish out his career. He returned and served as a GA on Mike McGinty's staff in 2014.

Tim Ream – A 2009 All-American and Atlantic 10 Conference Defender of the Year, Ream burst onto the soccer scene in 2010 after being drafted by the New York Red Bulls. Ream was a finalist for Rookie of the Year in 2010, and drew attention from the U.S. National Team, with whom he has earned multiple caps.

Ream signed a 3-1/2 year deal with the Bolton Wanderers in January 2012. He played for Bolton in the English Premier League in 2012, becoming the first St. Louis-born player to play in the EPL, and the second Billiken, with Brian McBride being the other.

Mike Roach – Roach played three seasons at Saint Louis after transferring from Indiana following his freshman campaign. He was drafted by the New England Revolution in the 2012 MSL Supplemental Draft. He was signed to the club in March of 2012. Roach was signed by Saint Louis FC of USL in time for the club's inaugural season in 2015. He is one of four former Billikens on the roster.

Chad Vandegriffe – A two-year starter for the Billikens, Vandegriffe began his professional career with the St. Louis Ambush of MISL. He was signed by Saint Louis FC of USL in time for the club's inaugural season in 2015. Vandegriffe is one of four former Billikens on the roster.



BILLIKENS IN THE PROS

Calum Angus	• A - D • Wilmington Hammerheads, GAIS (Sweden)	Denny Hadican Joe Hammes Dado Hamzagic Kevin Handlan	Seattle Sounders Milwaukee Wave FK Sarajevo (Bosnia) Tulsa, San Jose, St. Louis, Chicago, Kansas City	Bob O'Leary Mike O'Meara Mark Pais Kyle Patterson	• O - Z • St. Louis, California St. Louis Steamers Saint Louis FC Los Angeles Galaxy, Tamworth
Pat Baker	Tacoma Stars, St. Louis Steamers	John Hayes Tom Hayes	St. Louis Steamers St. Louis Steamers, Louisville Thunder	Ed Pinon	Colorado Foxes, Kansas City Attack
Brandon Barklage	D.C. United, NY Red Bulls, Saint Louis FC	Don Huber	Minnesota, Tulsa, Baltimore	John Pisani Kevin Quigley	St. Louis Stars Nashville Metros, St. Louis Steamers
Shane Battelle	Columbus Crew	Bruce Hudson Larry Hulcer	St. Louis Stars Los Angeles, New York, St. Louis Steamers	Don Range Tim Ream	St. Louis Stars NY Red Bulls, Bolton Wanderers
Mo Benne	Chicago Storm	Steve Hunsicker Martin Hutton	St. Louis Steamers Kansas City Wizards, Houston Dynamo	Gary Rensing Mike Roach	St. Louis Stars, Chicago New England Revolution, Saint Louis FC
Jim Bokern	St. Louis Stars	Vedad Ibisevic	Paris St. Germain, Alemania Achenn, 1899 Hoffenheim, VfB Stuttgart	John Roselein	New Jersey, Indianapolis
Brett Branen	Minnesota (A League)	Jack Jewsbury	Kansas City Wizards, Portland Timbers	Bruce Rudroff	Seattle, Hartford, Memphis
David Brcic	NY Cosmos, Wichita Wings, L.A. Lazers	Will John	Chicago Fire, Kansas City Wizards, Randers FC	Tanner Rupp Mark Santel	L.A. Zodiac St. Louis Storm, Colorado Foxes, Dallas Burn, Kansas City Wizards
Kingsley Bryce	Chicago Fire, Saint Louis FC	Johnny Johnson	St. Louis Steamers	Dave Schlitt Frank Schuler Mike Seerey Dipsy Selolwane	St. Louis St. Louis Steamers Miami, St. Louis Stars Chicago Fire, Real Salt Lake, Ajax Cape Town, Supersport United, Pretoria
Derek Carroll	St. Louis Ambush	Kevin Kalish	• K - N • Kansas City Wizards, St. Louis Ambush	Mike Sorber	Kansas City Wizards, NY/NJ MetroStars, Chicago Fire
Don Ceresia	St. Louis Stars	Jim Kavanaugh	L.A. Lazers, St. Louis Steamers	Tom Strunk Steve Sullivan Jacob Thomas	St. Louis Steamers St. Louis Steamers Braunschweig, Germany Columbus Crew Ft. Lauderdale, Kansas City
Joe Clarke	St. Louis Stars, Calif. Surf, St. Louis Steamers	Chris Kenny	Chicago, St. Louis Steamers	Jim Tietjens	St. Louis Stars, Seattle, California Surf
Jason Cole	Syracuse FC Cincinnati (A League)	Ty Keough	Cincinnati, San Diego, St. Louis Steamers	Al Trost	Saint Louis FC Los Angeles, St. Louis Steamers
Pete Collico	St. Louis Steamers	Jack Kinealy Mike Kirchhoff	St. Louis Stars St. Louis Steamers	Chad Vandegriffe Scott Vorst	Milwaukee Wave, Chicago Fire
Craig Corbett	Lafayette Swampcats	Casey Klipfel Robert Kristo	Nashville Metros St. Louis Stars	Tim Ward	NY/NJ MetroStars, Columbus Crew, Colorado Rapids
Ken Costello	St. Louis Steamers	Steve Kuntz	St. Louis Ambush, Milwaukee Rampage	Denny Werner Ryan Wileman Brad Wilson Danny Wynn Chuck Zorumski	Indianapolis Rochester Raging Rhinos L.A. Galaxy New England Revolution St. Louis Stars
Dan Counce	Boston, San Antonio, Hawaii, California, Toronto, St. Louis Steamers	Tom Layton Raymond Lee Jim Leeker Tim Leonard	St. Louis Stars Philadelphia Union St. Louis Stars Nashville Metros, Hershey (A League)		
Brad Davis	NY/NJ Metrostars, Dallas Burn, San Jose Earthquakes, Houston Dynamo	Tim Logush	St. Louis, New Jersey, Indianapolis		
Jeff Davis	Colorado Foxes, St. Louis Steamers, Kansas City Comets	Scott MacDonald Anthony Manning Bob Matteson Steve Maurer Brian McBride	St. Louis Steamers Portland Timbers St. Louis Stars Cleveland, Canton Milwaukee Rampage, Wolfsvurg, Germany, Columbus Crew		
Mark Demling	San Jose, San Diego, San Francisco	Pat McBride Scott McDoniel	Fulham FC, England, Chicago Fire		
Jeff DiMaria	Colorado Rapids, St. Louis Steamers	Bill McKeon Matt McKeon	St. Louis Stars St. Louis Ambush, Milwaukee Rampage, St. Louis Steamers		
John DiRaimondo	Colorado Rapids, D.C. United	Jay Moore Ed Nuesel	Kansas City Kansas City Wizards, Colorado Rapids		
Daryl Doran	St. Louis Steamers, St. Louis Storm, St. Louis Ambush		Dallas St. Louis Stars		
Jim Draude	St. Louis Steamers				
Don Droeger	Rochester, Washington, Atlanta, Tulsa, Tampa Bay, St. Louis Steamers				
	• E - J •				
Steve Eise	St. Louis Steamers				
Dave Fernandez	L.A. Lazers, Louisville Thunder				
Joe Filla	Kansas City Comets				
Steve Frank	St. Louis Stars				
Mark Frederickson	Kansas City Comets, St. Louis Steamers, St. Louis Storm				
Adnan Gabeljic	Sporting Kansas City, Sacramento Republic				
Jack Galmiche	St. Louis Stars				
Gene Geimer	St. Louis, Boston, Chicago				
Carl Gentile	St. Louis Stars				
Brian Grazier	Colorado Rapids				



U.S. SOCCER / HALL OF FAME

BILLIKENS IN US SOCCER

Player	Caps (G)	Era
Joe Clarke	8	1975-80
Dan Counce	6	1974-76
Brad Davis	14	2005-
Dan Donigan*	1	1990
Don Droege	9	1977-79
Steve Frank	1	1973
Gene Geimer	6 (1)	1972-73
Carl Gentile	8 (4)	1964-68
Joe Hamm	7 (1)	1971-72
John Hayes	2	1979-80
Bruce Hudson	3	1975
Larry Hulcer	11 (1)	1979-80
Harry Keough*	18 (1)	1949-57
Ty Keough	14	1979-80
Jack Kinealy	2	1967
Tim Logush	1	1975
Bob Matteson	2	1974
Brian McBride	95 (30)	1993-2006
Pat McBride	9	1964-75
Bill McKeon	4	1979-80
Matt McKeon	2	1999
Bob O'Leary	1	1973
Val Pellizaro*	2	1957
John Pisani	3	1963
Tim Ream	8	2010-11
Bruce Rodroff	2	1979
Mark Santel	10 (1)	1988-93
Mike Seerey	8 (4)	1972
Al Trost	24 (3)	1971-78

* SLU coaches

Dan Flynn (1973-77)

U.S. Soccer CEO/Secretary General
2000-present

Bob Guelker (SLU coach 1959-66)

U.S. Soccer President – 1967-69

Mike Sorber (1989-92)

U.S. Men's National Team
Assistant Coach – 2007-11

NATIONAL SOCCER HALL OF FAME (YEAR INDUCTED)

Al Trost (2006)
Harry Keough (1976)
Brian McBride (2014)
Pat McBride (1994)

BILLIKEN HALL OF FAME

Player	Year Inducted
Gene C. Baker	1998
Gerry Balassi	1995
Shane Battelle	1999
Jim Bokern	1996
Donald Brennan	1998
Don Ceresia	1994
Joe Clarke	1995
Jason Cole	2013
Dan Counce	1994
Brad Davis	2009
Mark Demling	1999
Jeff DiMaria	2007
John DiRaimondo	2015
Vince Drake	1999
Don Droege	1995
Jack Dueker	1994
John Eilerman	2002
Dan Flynn	2000
Steve Frank	1995
Mark Frederickson	1995
Steve Fuchs	1995
Gene Geimer	2004
Carl Gentile	1994
Jack Gilsinn	2015
Bob Guelker	1979
Dennis Hadican	2001
Joe Hamm	1995
John Hayes	1995
Joe Hennessy	1994
Don Huber	1995
Bruce Hudson	1995
Larry Hulcer	1995
Jack Jewsbury	2011
John Johnson	1995
Kevin Johnston	2011
Kevin Kalish	2007
Jim Kavanaugh	2015
Chris Kenny	1995
Harry Keough	1994
Ty Keough	1994
Jack Kinealy	1994
John Klein	1995
Jerry Knobbe	1995
Steve Kuntz	1997
Dan Leahy	1994
Pat Leahy	1994
Tim Logush	2007
Bob Malone	1995
Tom Mataya	2005
Bob Matteson	1995
Brian McBride	1999
Pat McBride	1994
Bill McDermott	1992
Bill McKeon	1995

Matthew McKeon	2002
John Michalski	1995
Ed Neusel	1999
Kevin Quigley	2005
Gary Rensing	1997
Steve Rick	1995
Bruce Rudroff	1995
Mark Santel	1996
Mike Seerey	1994
Dipsy Selolwane	2009
Mike Sorber	1998
Steve Sullivan	1995
Jim Tietjens	1995
Tony Tocco	2000
Bob Trigg	1995
Al Trost	1994
Tom Trost	1995
Bill Vieth	1995
Denny Werner	2002
Wally Werner	1995

FIFA WORLD CUP APPEARANCES

Player	Year
Mike Sorber (U.S.)	1994
Brian McBride (U.S.)	1998
Brian McBride (U.S.)	2002
Brian McBride (U.S.)	2006
Brad Davis (U.S.)	2014
Vedad Ibisevic (Bosnia)	2014

Assistant Coach

Mike Sorber (U.S.)	2010
--------------------	------