

PROVINCIAL VOTING INTENTIONS

MARCH 2018

Winnipeg Free Press



ABOUT THE PROBE RESEARCH OMNIBUS

For more than two decades, Probe Research Inc. has undertaken quarterly omnibus surveys of random and representative samples of Manitoba adults. These scientific telephone surveys have provided strategic and proprietary insights to hundreds of public, private and not-for-profit clients on a range of social, cultural and public policy topics. The Probe Research Omnibus Survey of 1,000 Manitoba adults is the province's largest and most trusted general population survey.

SURVEY INSTRUMENT

The survey instrument was designed by Probe Research in close consultation with the Winnipeg Free Press.

METHODOLOGY

Between March 12 and April. 13, 2018, over two waves of the quarterly Omnibus, Probe Research surveyed a random and representative sampling of 2,000 adults residing in Manitoba.



With a sample of 2,000, one can say with 95 percent certainty that the results are within ± 2.2 percentage points of what they would have been if the entire adult population of Manitoba had been surveyed. The margin of error is higher within each of the survey's population sub-groups.



Modified random digit dialing, including both landline and wireless numbers, ensured all Manitoba adults had an equal opportunity to participate in this Probe Research survey. A CATI-to-web approach was employed whereby a live-voice operator randomly recruited respondents by telephone, inviting them to complete the survey via a secure online questionnaire.



Minor statistical weighting has been applied to this sample to ensure that age and gender characteristics properly reflect known attributes of the province's population. All data analysis was performed using SPSS statistical analysis software.

FOR MORE INFORMATION:

SCOTT MACKAY

PRESIDENT

PR BE

211 – 10 Fort St. Winnipeg, MB R3C 1C4 (204) 926-6565 Cell: (204) 955-9777

Scott@probe-research.com

FB: www.facebook.com/proberesearch Twitter: @proberesearch

www.probe-research.com

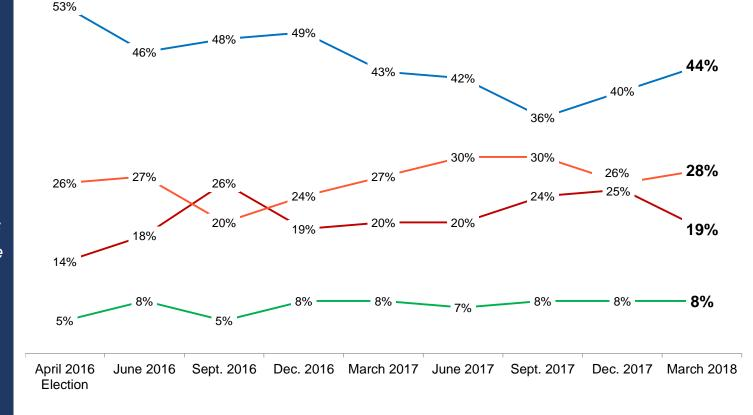
KEY FINDINGS

- With the endorsement of 44 per cent of decided voters province-wide, Manitoba's governing Progressive Conservatives are clearly the province's most popular political party. The NDP is well back at 28 per cent while the Liberals are currently supported by 19 per cent of provincial voters. Twenty-three per cent of Manitoba's eligible voters were unable or unwilling to declare a party preference at this time.
- The Brian Pallister-led PCs are holding firmly onto similar levels of popular support they enjoyed this time last year. Meanwhile, support for the NDP is unchanged since December and is roughly on-par with its April 2016 election performance. For its part, Manitoba's Liberal party has seen a six-point decline in popularity since December. However, its current level of popular support is higher than its actual 2016 election results.
- Rural Manitoba voters remain overwhelmingly on-side with the Tories,
 while there is a far more competitive, three-way contest in Winnipeg.
- In Winnipeg, the PCs are most heavily favoured in Northeast and Southeast neighbourhoods, while the NDP out-polls its rivals only in the Core area. The three parties are highly competitive in Southwest Winnipeg.

PC —Liberal —NDP —Green

PARTY SUPPORT IN MANITOBA

Q1. "If a provincial election were held tomorrow, which party's candidate would you be most likely to support?" (n=2,000)



Base: Manitoba adults

 Support for the NDP is highest among women (35%) and Indigenous people (42%).

among those with high school or less (54%).

Support for the PCs is highest in rural Manitoba (59%), among men (51%) and

 Support for the Liberals is highest among Winnipeggers (25%) and those in lower-income households (33%).

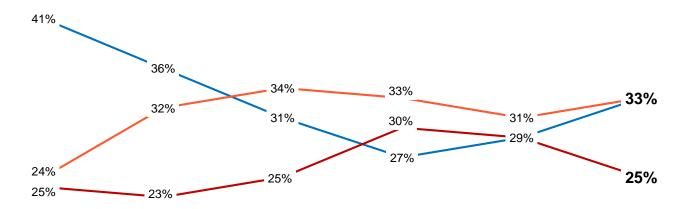


PARTY SUPPORT IN WINNIPEG

Q1. "If a provincial election were held tomorrow, which party's candidate would you be most likely to support?" (n=1,200)

Base: Winnipeg adults







Dec. 2016 March 2017 June 2017 Sept. 2017 Dec. 2017 March 2018

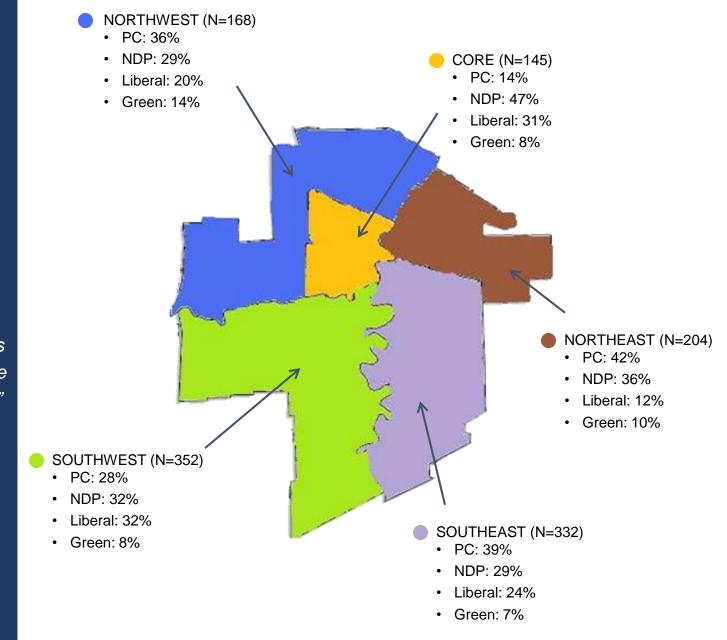
In Winnipeg, support for the NDP is highest among women (41%) and Indigenous people (42%).



PARTY SUPPORT ACROSS WINNIPEG REGIONS

Q1. "If a provincial election were held tomorrow, which party's candidate would you be most likely to support?" (n=1,200)

Base: Winnipeg adults





PARTY SUPPORT BY DEMOGRAPHIC SUBGROUP

Q1. "If a provincial election were held tomorrow, which party's candidate would you be most likely to support? (n=2,000)

Valid responses only DK/NS removed

| Р | R | В | E |
|---|----|---|---|
| 1 | 17 | ע | L |

| | Total | Gender | | | | Age | | |
|---------|------------|-----------|------|----------------|--------------|-------|-------------|--------------|
| | Total | Ме | en | Women | 18-34 | 3 | 5-54 | 55+ |
| (Base) | (2,000) | (96 (% | | (1,031) (%) | (662) (%) | , | 747) (%) | (591) (%) |
| PC | 44 | 5′ | 1 | 36 | 43 | | 44 | 44 |
| NDP | 28 | 21 | | 35 | 27 | | 29 | 29 |
| Liberal | 19 | 19 | | 19 | 19 | | 19 | 19 |
| Green | 8 | 8 | | 8 11 | | | 7 | 7 |
| | Education | | | | Region | | | |
| | HS or Less | | Some | | . Wini | nipeg | Rest | of Manitoba |

| | HS or Less | Some Post-Sec. | Post-Sec. Grad | Winnipeg | Rest of Manitoba | |
|---------|--------------|-------------------|-------------------|----------------|------------------|--|
| (Base) | (332) (%) | (431) (%) | (1,170) (%) | (1,200) (%) | (800) (%) | |
| PC | 54 | 50 | 39 | 33 | 59 | |
| NDP | 20 | 28 | 30 | 33 | 21 | |
| Liberal | 17 | 14 | 22 | 25 | 12 | |
| Green | 8 | 8 | 9 | 9 | 8 | |

| | Income | | | | | |
|---------|--------------|---------------|---------------|--------------|--|--|
| | <\$30K | \$30K - \$59K | \$60K - \$99K | \$100K + | | |
| (Base) | (184) (%) | (333) (%) | (534) (%) | (565) (%) | | |
| PC | 25 | 47 | 41 | 47 | | |
| NDP | 30 | 25 | 30 | 28 | | |
| Liberal | 33 | 19 | 19 | 18 | | |
| Green | 12 | 8 | 8 | 6 | | |