

Turkish Journal of Botany

http://journals.tubitak.gov.tr/botany/

Turk J Bot (2016) 40: 402-411 © TÜBİTAK doi:10.3906/bot-1508-2

Alyssum amasianum (Brassicaceae), a new species from North Anatolia, Turkey

Osman KARABACAK^{1,*}, Ahmet DURAN², Mustafa ÇELİK³

¹Department of Biology, Polatlı Faculty of Science and Literature, Gazi University, Ankara, Turkey ²Department of Biology, Faculty of Science, Selçuk University, Konya, Turkey ³Department of Biotechnology, Faculty of Science, Selçuk University, Konya, Turkey

Received: 03.08.2015	•	Accepted/Published Online: 05.02.2016	٠	Final Version: 07.06.2016
----------------------	---	---------------------------------------	---	---------------------------

Abstract: Herein a new species, *Alyssum amasianum*, is described and illustrated from North Anatolia. The new species is very similar to *A. hirsutum* subsp. *caespitosum* but differs in the shape and indumentum of leaves, trichome type of the fruits, and margin of the seeds. The ecology, biogeography, and conservation status of the new species are discussed. The leaf, fruit, and seed surface micromorphology of *A. amasianum*, *A. hirsutum* subsp. *caespitosum*, *A. hirsutum* subsp. *hirsutum*, *A. strigosum* subsp. *strigosum*, and *A. xanthocarpum* were also examined by scanning electron microscope.

Key words: Alyssum, Alysseae, Cruciferae, SEM, Turkey

1. Introduction

The family Brassicaceae is distributed worldwide across all continents except for Antarctica (Koch and Kiefer, 2006). It consists of 49 tribes, about 321 genera, and 3660 species (Al-Shehbaz, 2012). The Brassicaceae, or mustard family, is easily distinguished from other flowering plant families with floral and fruit morphology by the cruciform corolla, tetradynamous stamens, and a siliqua often with a septum (Koch et al., 2012).

The tribe Alysseae is composed of 24 genera and about 277 species, 114 of which are placed in Alyssum (Warwick et al., 2006; Al-Shehbaz, 2012; Španiel et al., 2015). The genus Alyssum is distributed primarily in Europe, Southwest Asia, and northern Africa (Al-Shehbaz, 1987; Al-Shehbaz et al., 2006). However, a few species are dispersed in Central Asia, Siberia, and North America (Dudley, 1964a, 1964b). In a recent taxonomic and phylogenetic study of the genus (Španiel et al., 2015), two sections of Alyssum were raised to genus level, i.e. Alyssum sect. Odontarrhena and A. sect. Meniocus. In addition, A. homalocarpum and A. antiatlanticum were described in the new genus Cuprella Salmerón-Sánchez, Mota & Fuertes. Based on the latest taxonomic situation (Španiel et al., 2015) and having this new species addition, the number of Alyssum species has reached 54 in Turkey, 25 of which are endemic. This further stresses that Turkey is the main center of diversity for the genus (Dudley, 1965; Davis et al., 1988; Yıldırımlı, 2000; Mutlu, 2012; Özhatay et al., 2013). After separation

of the genus *Alyssum*, there are 38 species in *Odontarrhena* and 7 species in *Meniocus* in Turkey.

In the latest taxonomic position, *Alyssum* s.str. includes two clades; one of them is taxa of *A*. sect. *Alyssum* that are mostly annual and perennial and the other one is *A*. sect. *Gamosepalum*, a few perennials of *A*. sect. *Alyssum*, and annual *A*. *dasycarpum* (Resetnik et al., 2013; Španiel et al., 2015).

The members of the section *Alyssum* are characterized by monomorphic sepals free; unilaterally or bilaterally winged, dentate, or appendaged filaments; dehiscent monomorphic or dimorphic indumentum or, rarely glabrous and valves equally or unequally inflated fruits; and biovulate loculi (Dudley, 1964a, 1964b). The section *Alyssum* contains 43 taxa in Turkey, 19 of which are endemic (Dudley, 1965; Orcan and Mısırdalı, 2000; Orcan and Binzet, 2006, 2009).

Interesting specimens of *Alyssum* belongs to the sect. *Alyssum* were collected during field trips in Borabay village (Amasya, North Anatolia) in 2013 and 2014. They were found distinct from all known species and most similar to *A. hirsutum* subsp. *caespitosum*. The present study aimed to describe a new *Alyssum* species from Turkey based on morphology and micromorphology of leaf, fruit, and seed features.

2. Materials and methods

The specimens were cross-checked with the keys from *Flora Iranica* (Hedge, 1968), *Flora of Iraq* (Townsend,

1980), *Flore du Liban and De La Syrie* (Bouloumoy, 1930), *Flora of USSR* (Bush, 1970), *Flora of Cyprus* (Meikle, 1977), and *Flora Europaea* (Ball and Dudley, 1964) and additional literature sources were investigated (Dudley, 1965; Davis et al., 1988; Orcan and Mısırdalı, 2000; Yıldırımlı, 2000; Orcan and Binzet, 2006, 2009; Mutlu, 2012; Özhatay et al., 2013). The specimens were cross-checked with the material housed at various herbaria (E, B, W, K, GAZI, EGE, HUB, KNYA, and ANK).

For the scanning electron microscope (SEM) investigations, leaves, fruit, seed, and pollen were directly mounted on prepared stubs and coated with gold. Photographs were taken using a JEOL-JSM-6490 LV SEM after being coated with a Hummle VII Sputter Coater. The averages and standard deviations of the measurements were calculated. The terminology given by Stearn (1996), Prentince (1979), Barthlott (1981), and El Naggar (2005) was used for the description of the SEM aspects. The terminology used for pollen description has been followed as suggested by Erdtman (1952).

Alyssum amasianum Karabacak & A.Duran *sp. nov.* (Figures 1–2).

Type: Turkey. A5 Amasya: Taşova, Borabay village to Başyurt Yayla, 9 km, 1382 m, serpentine slopes, roadsides, 16.08.2013, 40°48'011"N 36°07'005"E, *A.Duran* 9733 & *O.Karabacak* (holotype: KNYA; isotypes: GAZI, ANK).

Diagnosis: Alyssum amasianum is similar to A. hirsutum subsp. caespitosum. It mainly differs from A. hirsutum subsp. caespitosum because it has petals $5 \times 1.5-2$ mm, retuse or slightly emarginate (not 4.5×1 mm, deeply emarginate); long filament appendage connate for about half of their length (not dilated at the base); short filament appendage apex acute (not tridentate); fruiting pedicel 3–4 mm (not 5–6 mm); fruit 8–9 mm and stellate trichomes with mostly 8–10 subequal adpressed rays and bigger tuberculate trichomes with 3–6 unequal rays (not 5–6 mm, sparsely covered with smaller stellate trichomes with 8–10 subequal adpressed rays and much longer spreading simple tuberculate trichomes); style 3–4 mm (not 2–2.5 mm); seed dark brown, 3–3.5 × 2–2.5 mm (not pale brown, 2 × 1.5 mm).

Description: Annual or rarely biennial herb, up to 7 cm long, mostly branched below. Stem erect and leaves densely covered with unequally branched stellate trichomes. Leaves oblanceolate, entire; lower surface of leaves densely stellate, 8-12 subequal rays with tuberculate; lower cauline leaves $15-20 \times 6-10$ mm; upper cauline leaves $6-15 \times 2-8$ mm. Inflorescence raceme, 5-10-flowered, condensed at anthesis, fruiting raceme slightly elongated. Sepals narrowly ovate, deciduous, $4 \times 1.5-2$ mm, with a thin scarious margin, outer surface sparsely stellate and branched tuberculate trichomes. Petals yellow, $5 \times 1.5-2$

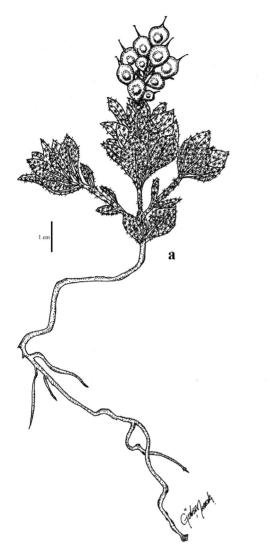


Figure 1. Alyssum amasianum (photo by A Duran).

mm, retuse or shortly emarginate, outer surface stellate trichome; limbs narrow, about twice as broad as claw. Long filaments 4 mm, appendages connate for about half of their length, acute; short filaments 3.5 mm, appendage 1 mm joined at the base then c. 1.5 mm free, acute. Anthers 1–1.25 mm, yellow. Style 3–4 mm long and dilated at the base, stellate trichome, stigma truncate. Fruiting pedicels 3–4 mm, erect to patent, densely stellate pubescent. Fruits 8–9 × 6–8 mm, suborbicular in outline, indumentum consisting of stellate trichomes with mostly 8–10 subequal subpatent rays and bigger tuberculate trichomes with 3–6 unequal rays, c. 2 mm long, loculi 2 ovulate. Seeds dark brown, elliptic, 3×2 mm, wing c. 0.2–0.3 mm wide, slightly undulate. Fl. & Fr. August and September.

Distribution and ecology: Alyssum amasianum is an endemic species that is confined to the Başyurt plateau in Borabay village (Amasya Province). It is a Euro-Siberian element. Alyssum amasianum grows in open forest of Pinus nigra Arn. together with Rubus canescens DC. var. canescens, Scutellaria salviifolia Bentham, Sedum pallidum M.Bieb. var. pallidum, Hypericum perforatum L., Astragalus plumosus Willd. var. nitens (Freyn & Bornm.) Chamb. & Matthews, Anthemis kotschyana Boiss. var. kotschyana, Salvia tomentosa Miller, Dryopteris filix-mas (L.) Schott, Linaria sp., and Campanula sp.

International Union for Conservation of Nature (**IUCN**) **red list category:** *Alyssum amasianum* is known from the type locality and this area is smaller than 2.5 km² (Criteria B1). Animals are overgrazing in this area. Because of this, the species is under threat. Groundwater and surface streams are seasonally overflowing because of heavy rainfall. Hence, their destruction is leading to the reduction in the number of plants (Criteria A). The mature individual members of the population constitute 250 specimens of flowers (Criteria C2). Therefore, it should be considered critically endangered (CR) according to the IUCN Red List Criteria (IUCN, 2010).



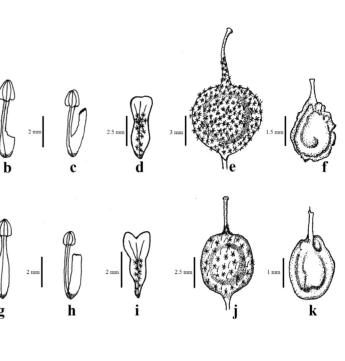


Figure 2. Alyssum amasianum (from the holotype). a- habit, b- long filament, c- short filament, d- petal, e- fruit, f- seed. Alyssum hirsutum subsp. caespitosum: g- long filament, h- short filament, i- petal, j- fruit, k- seed.

3. Discussion

Alyssum amasianum is very similar to *A. hirsutum* subsp. *caespitosum*. However, there are some significant morphological and ecological differences between them (Table).

In the tribe Alysseae, trichome morphology has been usually used as a diagnostic character (Dudley, 1964b; Al-Shehbaz, 1987; Ančev, 1991; Ančev and Goranova, 2006). Alysseae is characterized by having most often adpressed or subpatent stellate indumentum (trichomes with 3 or more rays originating from one point), sometimes an admixture of simple trichomes can be observed, and rarely trichomes are malpighiaceous (Warwick et al., 2008).

On fruit surface, *Alyssum amasianum* has tuberculate and stellate dimorphic trichomes. Tuberculate trichomes stalked with 3–6 unequal rays with tuberculate surface and smooth base. Stellate trichomes with subequal 8–10 rays, mostly straight and tapering on the tip. On the other hand, both *A. hirsutum* subsp. *caespitosum* and *A. hirsutum* subsp. *hirsutum* have simple, unequally bifurcate tuberculate (rare), and stellate trichomes that have 8–10 subequal rays. Both *Alyssum strigosum* subp. *strigosum* and *A. xanthocarpum* have 2 equally bifurcate tuberculate trichomes. However, the first one has stellate trichomes with 6 subequal rays; the latter one has 8–10 subequal rays (Figure 3).

In leaf indumentum, *A. amasianum* has stellate trichomes with 8–12 subequal rays, but *A. hirsutum* subsp. *hirsutum* has stellate trichomes with 6–8 subequal rays. *Alyssum hirsutum* subsp. *caespitosum*, *A. strigosum* subsp. *strigosum*, and *A. xanthocarpum* have stellate trichomes with 6 subequal rays and tuberculate trichomes with 2 (–4) arms and smooth surface (Figure 4).

Characters	Alyssum amasianum	Alyssum hirsutum subsp. caespitosum		
Stems	to 7 cm tall, branched	3–4 cm tall, unbranched		
Leaves	oblance olate, densely stellate trichome, lower 15–20 \times 6–10 mm and upper 6–15 \times 2–8 mm	lower obovate and upper oblance olate, sparsely stellate and 2 (–4) arms tuberculate trichome, 8–10 \times 2–3 mm		
Sepals	4×1.5 –2 mm, deciduous, outer surface sparsely stellate and branched tuberculate trichomes	3×1 mm, deciduous, outer surface sparsely stellate trichomes		
Petals	5×1.5 –2 mm, retuse or shortly emarginated	4.5×1 mm, deeply emarginated		
Long filaments	4 mm and appendages connate for about half of their length	3.5 mm dilated at the base		
Short filaments	3.5 mm and appendage free, acute	c. 3 mm and appendage free, tridentate		
Anthers	1–1.25 mm	0.5–0.6 mm		
Fruit pedicels	3–4 mm	5 mm		
Fruits	8–9 mm, stellate and 3–6 unequal rays with tuberculate trichomes	5–6 mm, sparsely stellate and simple or rarely unequally bifurcate tuberculate trichomes		
Styles	3–4 mm	2–2.5 mm		
Seeds	dark brown, $3-3.5 \times 2-2.5$ mm, margin irregular	pale brown, 2×1.5 mm, margin smooth		

Table. Diagnostic characters of Alyssum amasianum and A. hirsutum subsp. caespitosum.

Alyssum amasianum, A. hirsutum subsp. caespitosum, and A. hirsutum subsp. hirsutum have tricolpate apertures with reticulate tecta and perprolate pollen grains (Figure 5). Based on the exine sculpturing pattern, size, and shape of the pollen grains, there are no significant differences among the taxa.

Alyssum amasianum has dark brown seeds with irregular margins. On the other hand, A. hirsutum subsp. caespitosum, A. hirsutum subsp. hirsutum, A. strigosum subsp. strigosum, and A. xanthocarpum have pale brown seeds with smooth margins. Based on the epidermal cell patterns of testae obtained from SEM, three different surface sculpturing patterns are seen: reticulate, reticulatepapillate, and papillate. While A. amasianum, A. hirsutum subsp. hirsutum, and A. xanthocarpum have reticulate sculpturing patterns, A. hirsutum subsp. caespitosum has a reticulate-papillate and A. strigosum subsp. strigosum has only a papillate sculpturing pattern. While Alyssum amasianum and A. xanthocarpum have similar anticlinal cell boundaries (i.e. flat and raised), their periclinal cell walls differ from one another. For example, A. amasianum has flat, but A. xanthocarpum has convex periclinal cell walls. Both A. hirsutum subsp. caespitosum and A. hirsutum subsp. hirsutum have raised anticlinal cell boundaries; however, they differ from one another by their periclinal cell wall development as A. hirsutum subsp. caespitosum has a papillate pattern and A. hirsutum subsp. hirsutum has concave periclinal cell walls with some intercellular area. In addition, A. strigosum subsp. strigosum has channeled anticlinal cell boundaries and raised-papilate periclinal cell walls (Figure 6).

Alyssum amasianum is located in a transitional zone between the Euro-Siberian and Irano-Turanian phytogeographical regions. However, A. hirsutum subsp. caespitosum and A. hirsutum subsp. hirsutum are distributed in the Irano-Turanian phytogeographical region. In addition, there is a phenologic difference between A. amasianum, A. hirsutum subsp. caespitosum, and A. hirsutum subsp. hirsutum. While Alyssum amasianum flowers in August, the latter two taxa flower from May to June.

3.1. Additional specimens examined (paratypes): Turkey: A5 Amasya: Taşova, Borabay village to Başyurt Yayla, 9 km, 1363 m, 26.08.2014, 256966 N, 4520721 E (UTM), *O.Karabacak & M.Çelik* 9294 (GAZI, KNYA).

3.2. Additional specimens examined (similar taxa):

A. hirsutum subsp. caespitosum: Turkey: C2 Muğla: Köyceğiz, Sultaniye, Günlük bucağı çevresi, 15 m, aluviyal düzlük, 15.04.1991, A. Güner 8610 & M. Vural, H.Duman, A.Dönmez, B.Mutlu (HUB); C2 Muğla: Köyceğiz Sultaniye arası, Günlük bucağı çevresi, 10 m, metamorfik çakıllı arazi, aluviyal düzlük, 17.03.1991, A.Güner 8209 & H.Duman, H.Şağban (GAZI); C2 Muğla: Köyceğiz, Sultaniye, Kersele köyü, 20 m, serpentin taşlık arazi, 14.04.1992, A.Güner 10426 & H.Duman, A.Dönmez, H.Şağban (HUB); C2 Muğla: Köyceğiz, Ekincik köyü, İskele-Kurşuncuk feneri-Karaçay arası, 0–30 m, kayalık yamaçlar, kızıl çam ormanı, 05.04.1991, A.Güner 8293 & H.Duman, H.Şağban (HUB);

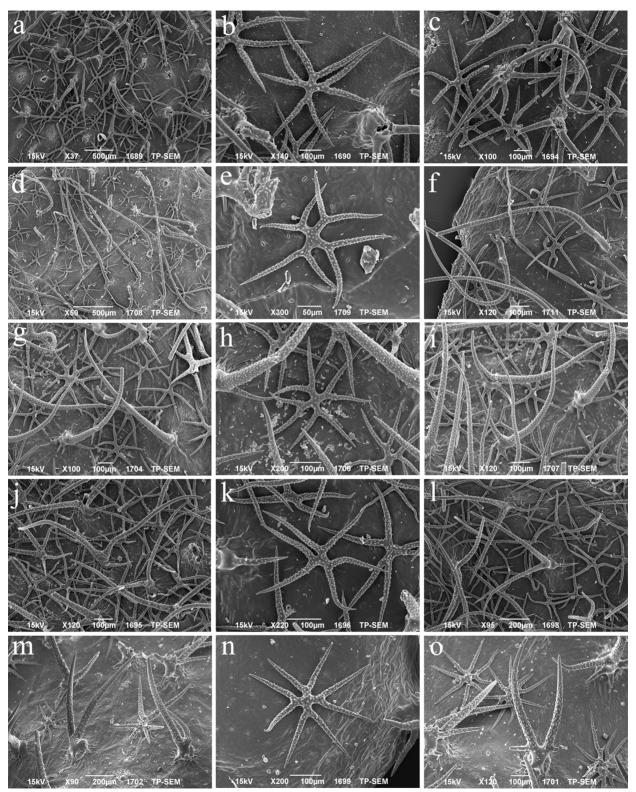


Figure 3. Scanning electron micrographs of the fruits. *Alyssum amasianum*: a- indumentum of fruit, b- stellate trichomes, c- tuberculate trichomes; *A. hirsutum* subsp. *caespitosum*: d- indumentum of fruit, e- stellate trichomes, f- tuberculate trichomes; *A. hirsutum* subsp. *hirsutum*: g- indumentum of fruit, h- stellate trichomes, i- tuberculate trichomes; *A. strigosum* subsp. *strigosum*: j- indumentum of fruit, k- stellate trichomes, l- tuberculate trichomes; *A. strigosum* subsp. *strigosum*: j- indumentum of fruit, k- stellate trichomes, l- tuberculate trichomes; *A. strigosum* subsp. *strigosum*: j- indumentum of fruit, k- stellate trichomes, l- tuberculate trichomes; *A. strigosum*: m- indumentum of fruit, n- stellate trichomes, o- tuberculate trichomes.

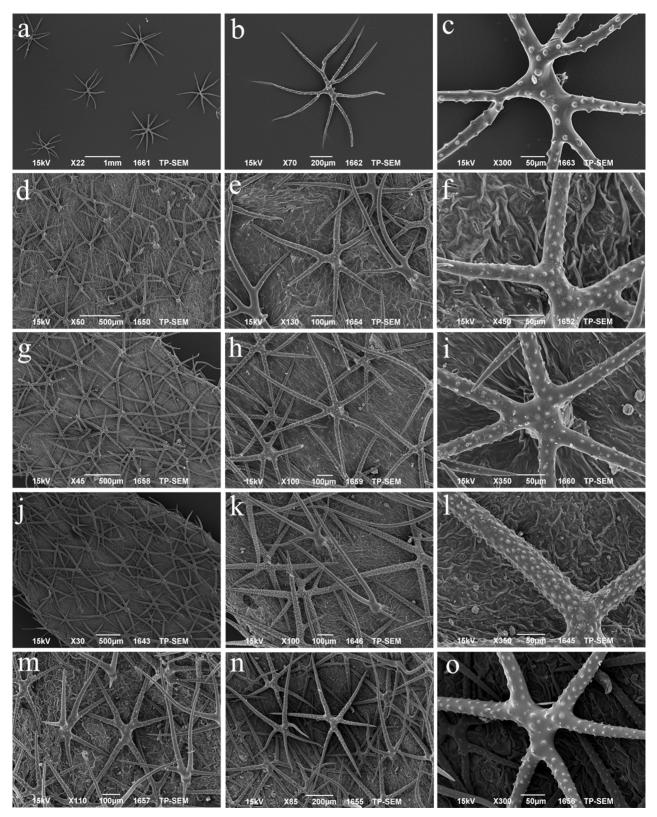


Figure 4. Scanning electron micrographs of the leaf trichomes. *Alyssum amasianum* (a–c); *A. hirsutum* subsp. *caespitosum* (d–f); *A. hirsutum* subsp. *hirsutum* (g–i); *A. strigosum* subsp. *strigosum* (j–l); *A. xanthocarpum* (m–o).




Figure 5. Scanning electron micrographs of the pollens. *Alyssum amasianum*: a- general shape of pollen, b- pollen ornamentation; *A. hirsutum* subsp. *caespitosum*: c- general shape of pollen, d- pollen ornamentation; *A. hirsutum* subsp. *hirsutum*: e- general shape of pollen, f- pollen ornamentation.

C4 Konya: Beyşehir, 1 km E of Nazım Bey tepesi, 1150 m, stony pastures, among *Astragalus*, 29.04.1961, *H.Demiriz* 4459 (E).

A. hirsutum subsp. *hirsutum*: Turkey: B5 Niğde: Aksaray, Ihlara vadisi, 17.06.1986, *S.Erik* 3844 & *İ.Verten* (HUB); B3 Ankara: Polatlı, Polatlı'nın 18 km batısı, Acıkır mevkii (topçu atış okulu), 850 m, korunmuş step, 16.05.1991, *T.Ekim* 3793 & *Z.Aytaç*, *H.Duman* (GAZI); B5/6 Yozgat: *Pinus sylvestris* orman açıklığı, c. 1400–1500 m, kalkerli alan, 04.06.1980, *T.Ekim* 4953 (ANK); B3 Akşehir: Sultan dağları, Cankurtaran köyü karşısı, 1600– 1700 m, *Y.Akman* 13830 (ANK); B4 Ankara: Elmadağ-Kırıkkale, approx. 7–10 km W of Kırıkkale, on S side of river, serpentine rock slope above highway, 21.05.1996, *R.D.Reeves* 1678 & *U.Krämer* (E).

A. strigosum subsp. *strigosum*: Turkey: B4 Ankara: Polatlı, Mehmet Akif mahallesi çevresi, step, 17.04.2015, 39°35'922″N 32°08'331″E, 923 m, G134 (KNYA).

A. xanthocarpum: Turkey: B9 Van: Erciş, Şehirpazarı köyü çevresi, step, 26.06.2005, 39°13'935"N 43°25'725"E,

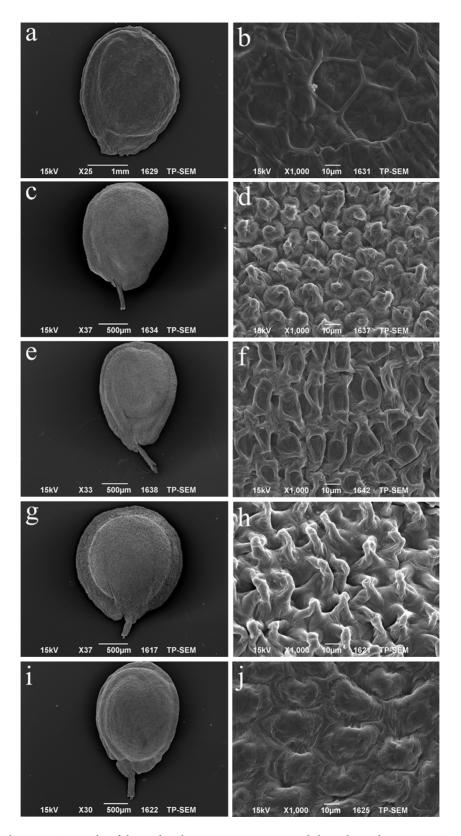


Figure 6. Scanning electron micrographs of the seeds. *Alyssum amasianum*: a- seed shape, b- seed ornamentation; *A. hirsutum* subsp. *caespitosum*: c- seed shape, d- seed ornamentation; *A. hirsutum* subsp. *hirsutum*: e- seed shape, f- seed ornamentation; *A. strigosum* subsp. *strigosum* g- seed shape, h- seed ornamentation; *A. xanthocarpum* i- seed shape, j- seed ornamentation.

2250 m, OK 3722 (KNYA); Taşkapı köyü ile Ganissipi Y. arası, step, 29.06.2006, 39°18'158"N 43°26'648"E, 2200 m, OK 4854 (KNYA).

Acknowledgments

Many thanks go to Dr Hasan Yıldırım, who took the pictures of the fruit from Kew (K) herbarium; Dr Ferhat

References

- Al-Shehbaz IA (1987). The genera of Alysseae (Cruciferae; Brassicaceae) in the Southeastern United States. J Arnold Arboretum 68: 185-240.
- Al-Shehbaz IA (2012). A generic and tribal synopsis of the Brassicaceae (Cruciferae). Taxon 61: 931-954.
- Al-Shehbaz IA, Beilstain MA, Kellogg EA (2006). Systematics and phylogeny of the Brassicaceae (Cruciferae): an overview. Plant Syst Evol 259: 89-120.
- Ančev ME (1991). Genus Alyssum L. In: Kozhukharov SI, Kuzmanov BA, editors. Bulgarian flora. In Evolution of Flowering Plants and Florogenesis: Asteraceae, Brassicaceae, Poaceae, Cyperaceae. Sofia: Bulgaria, Bulgarian Academy of Sciences, pp. 85-117.
- Ančev ME, Goranova V (2006). Trichome morphology of eleven genera of the tribe Alysseae (Brassicaceae). Willdenowia 36: 193-204.
- Ball PW, Dudley TR (1964). Alyssum L. In: Tutin TG, Heywood VH, Burges NA, Valentine DH, Walters SM, Webb DA editors. Flora Europaea, Vol. 1. Cambridge, UK: Cambridge University Press, pp. 297-304.
- Barthlott W (1981). Epidermal and seed surface characters of plant: systematic applicability and some evolutionary aspects. Nord J Bot 1: 345-355.
- Bouloumoy SJ (1930). Flore du Liban et de la Syrie. Paris, France: Vigot Frères Editions.
- Bush NA (1970). Alyssum L. In: Komarov VL editor. Flora of USSR, Vol. 8. Jerusalem, Israel: Israel Program for Scientific Translations, pp. 252-266.
- Davis PH, Mill RR, Tan K (1988). Alyssum L. In: Davis PH, Mill RR, Tan K editors. Flora of Turkey and the East Aegean Islands (Suppl. I), Vol. 10. Edinburgh, UK: Edinburgh University Press, pp. 48.
- Dudley TR (1964a). Studies in *Alyssum*: near eastern representatives and their allies. J Arnold Arboretum 45: 57-100.
- Dudley TR (1964b). Synopsis of the genus *Alyssum*. J Arnold Arboretum 45: 358-373.
- Dudley TR (1965). *Alyssum* L. In: Davis PH editor. Flora of Turkey and the East Aegean Islands, Vol. 1. Edinburgh, UK: Edinburgh University Press, pp. 362-409.
- El Naggar SMI (2005). Seed coat micro-sculpturing and the systematic of the Egyptian Brassicaceae (Magnoliopsida). Flora Mediterranea 15: 581-598.

Celep and Ihsan Al-Shehbaz, for their valuable suggestions; and Gülşen Irmak, for illustrations. We would like to thanks the curators of the ANK, E, EGE, GAZI, HUB, K, and KNYA herbaria for allowing access to their *Alyssum* material for study.

- Erdtman G (1952). Pollen Morphology and Plant Taxonomy Angiosperm, An Introduction to Palynology, Vol. 1. Stockholm, Sweden: Almqvist and Wiksell.
- Hedge IC (1968). *Alyssum* L. In: Rechinger KH editor. Flora Iranica, Vol. 57 Graz, Austria: Akademische Druck-u. Verlagsanstalt, pp. 146-170.
- IUCN (2010). IUCN Red List Categories and Criteria version 8.1. Prepared by the IUCN Species Survival Commission, Gland Switzerland and Cambridge UK.
- Koch MA, Kiefer C (2006). Molecules and migration: biogeographical studies in cruciferous plants. Plant Syst Evol 259: 121-142.
- Koch MA, Kiefer M, German DA, Al-Shehbaz IA, Franzke A, Mummenhoff K, Schmickl R (2012). BrassiBase: Tools and biological resources to study characters and traits in the Brassicaceae—version 1.1. Taxon 61: 1001-1009.
- Meikle RD (1977). Flora of Cyprus. Vol. 1. Royal Botanic Gardens, Kew, pp. 133-134.
- Mutlu B (2012). Alyssum L. In: Güner A, Aslan S, Ekim T, Vural M, Babaç MT editors. Türkiye Bitkileri Listesi (Damarlı Bitkiler). İstanbul: Turkey, Nezahat Gökyiğit Botanik Bahçesi ve Flora Araştırmaları Derneği Yayını, pp. 249-256 (in Turkish).
- Orcan N, Binzet R (2006). A new record for the flora of Turkey: *Alyssum idaeum* Boiss. & Heldr. Pak J Bot 38: 931-933.
- Orcan N, Binzet R (2009). *Alyssum misirdalianum* (Brassicaceae), a new species from southern Turkey. Novon 19: 494-496.
- Orcan N, Mısırdalı H (2000). *Alyssum lenense* Adams (Brassicaceae): a new record for the flora of Turkey. Botanika Chronika 13: 409-412.
- Özhatay FN, Kültür Ş, Gürdal MB (2013). Check-list of additional taxa to the (suppl. VI) Flora of Turkey. İstanbul Eczacılık Fakültesi Dergisi 43: 33-82.
- Prentice HC (1979). Numerical analysis of infraspecific variation in European *Silene alba* and *S. dioica* (Caryophyllaceae). Bot J Linn Soc 78: 181-212.
- Rešetnik I, Satovic Z, Schneewiss GM, Liber Z (2013). Phylogenetic relationships in Brassicaceae tribe Alysseae inferred from nuclear ribosomal and chloroplast DNA sequence data. Mol Phylogenet Evol 69: 772-786.

- Španiel S, Kempa M, Salmerón-Sánchez E, Fuertes-Aguilar J, Mota JF, Al-Shehbaz IA, German DA, Olšavská K, Šingliarová B, Zozomová-Lihová J et al. (2015). AlyBase: database of names, chromosome numbers, and ploidy levels of Alysseae (Brassicaceae), with a new generic concept of the tribe. Plant Syst Evol 301: 2463-2491.
- Stearn WT (1996). Botanical Latin, 4th ed., London, UK: Nelson. pp. 489-491.
- Townsend CC (1980). Alyssum L. In: Townsend CC editor. Flora of Iraq. Vol. 4. Baghdad, Iraq: Ministry of Agriculture, pp. 959-984.
- Warwick SI, Francis A, Al-Shehbaz IA (2006). Brassicaceae: species checklist and database on CD-Rom. Plant Syst Evol 259: 249-258.
- Warwick SI, Sauder CA, Al-Shehbaz IA (2008). Phylogenetic relationship in the tribe Alysseae (Brassicaceae) based on nuclear ribosomal ITS DNA sequences. Botany 86: 315-336.
- Yıldırımlı Ş (2000). Alyssum L. In: Güner A, Özhatay N, Ekim T, Başer KHC editors. Flora of Turkey and the East Aegean Islands (Suppl. II), Vol. 11. Edinburgh: UK, Edinburgh University Press, pp. 35-37.