

# **INFORMATION BOX INDEX**

1-0 Games	.317	Manager, All-Time Records	19
100 RBI Seasons	. 100	Mariner Moose	93
1-Hitters	. 206	Mariners Care	89
17+ Wins in Season	98	Mariners Firsts	
25 Home Runs	. 257	Mariners Hall of Fame, Criteria	25
5-Hit Mariners	. 301	Mariners Hall of Fame, Members	34
Attendance, Top 10	.218	MarinersMedia.com	.188
Batting First At Home	91	Minor League All-Stars, 2016	232
Baseball America League Top Prospects	. 231	Minor League All-Time Affiliates	240
Baseball Museum of the Pacific Northwest.	. 337	Multi-Hit Games, Consecutive	255
Best Record (by Month)		Naming the Mariners	
Birthdays		No-Hitters, Mariners	85
By the Numbers		No-Hitters, Opponents	
Consecutive Records		Opening Day Records	213
Cvcle		Organizational Standings, 2016	230
Designated Hitters, 2016		Ownership History	172
Doubleheaders		Perfect Games	
Draft, 2016		Pinch-Hitters, 2016.	165
Draft, All-Time No. 1 Selections		Pitchers Who Have Batted	
ERA, Lowest 2-Year Span		Players Who Have Pitched	
Extra Base Hits, 4 in a Game		Pre-Game Workout Schedule	
Fishel Award Recipients		Qualifying Numbers	
Futures Game		Quality Start, Definition	
Game Definitions		Record by Decade	
Game Ending Hits		Record, 2016 Breakdown	
General Managers, History		Roof, Safeco Field	
Gold Glove Legacy		Rookie Qualifications	
Grand Slams		Safeco Field, High Batting Average	
Ground Rules		Safeco Field, Inaugural Game Lineup	
Hall of Fame		Safeco Field, Low ERA	
Hitting Streaks, Mariners Longest		Safeco Field, Outfield Wall Dimensions	
Hitting Streaks, 2016		Save Rule	
Home Run Notes		Saves, Consecutive	
Home Runs, Both Sides of the Plate		Saves, Single Season	
Home Runs, by AL & NL Park		Scoreless Innings Streak All-Time	
Home Runs, Inside-the-Park		Scoreless Streaks, Reliever	
Home Runs, Leaders by Position		Season Leaders by Position	
Home Runs, Most in a Game		Seattle Baseball History	
Home Runs, Opponents at Safeco Field		Strikeouts, 4 in Inning	
Home Runs, Safeco Field		Strikeouts, Consecutive Games by Reliever.	
Homegrown Mariners		Strikeouts, Single Game Pitching	
How To Figure		Ticket Information	
Interleague Play		Ties	
		Triple Plays	
International Players		Two-Time Mariners	
Kingdome Farewell		Winning & Losing Streaks	
Logos Through the Years		Wins, First Season with Club	
Longest Games		Wins, Rookies with 10 Wins	
Longtime Mariners		Youngest Mariners Debuts	
Low Hit Games	. ააა	TOUTINGS INITITIES DEDUCE	∠აა



On The Cover: The 2017 Seattle Mariners Information Guide features the 40th Anniversary logo, surrounded by iconic Mariners players and moments from throughout the four decades since the club's inception in 1977. The organization will commemorate the anniversary by celebrating both team and individual achievements throughout the 2017 Championship Season.





















# MINOR LEAGUES | MISCELLANEOUS

# 2017 INFORMATION GUIDE **TABLE OF CONTENTS**

AL Club Stats	163
Attendance Information:	
2016 at Home	177-178
All-Time	218
Award Winners, Mariners	202-204
Batting:	
2016	164
40 Season Totals	193
Leaders Year-by-Year	196
All-Time Top 10	
Behind the Scenes	30-33
Broadcasters	344-345
Coaches Biographies, MLB	20-28
Day-by-Day, 2016	
Directory, Front Office	
Directory, Public Relations	
Draft, 2016	
Executive Biographies	
Fielding:	
2016	165
40 Season Totals	195
Fill Box IndexInside	e Front Cover
Finishes	192
Highlights, 2016 Team	
Highs & Lows, 2016	
Hotels	
Last Time It Happened	
League Leaders, 2016 AL & NL	
Manager's Biography	
Minor League:	
Directory	228
2016 Team Stats	
Minor League Staff	
Team Profiles	
Player Biographies	
3,0. 2.09.00	

0 ' D I'
Opening Day Lineups
Opponents
Phone Numbers in Seattle332
Pitching:
2016164
40 Season Totals194
Leaders Year-by-Year196
All-Time Top 10201
Player Biographies 35-147
Postseason
Promotions Schedule, 2016352
Pronunciation Guide Inside Back Cover
Radio/TV Information346
Records, Club:
Batting205-206
Pitching207
General208
Fielding209
Rookie210
Roster:
2017 Spring 157-159
All-Time
Safeco Field
Schedule, 2017Back Cover
Scouting
Seattle Baseball History350
Spring Training Info and Records 340-343
Standings, 2016 Major League Final162
Transactions, 2016 175-176
Won-Lost Breakdown:
2016172
All-Time192
vs. Each Club
10. 200. 0.00

#### **CONNECTING WITH THE MARINERS**

Mailing address: P.O. Box 4100 Seattle, WA 98194

Home Park: Safeco Field 1250 First Ave. S. Seattle, WA 98134

Telephone: (206) 346-4000 Fax Number: (206) 346-4400

Internet: www.Mariners.com Media Website: MarinersMedia.com

## **CREDITS**

Editor	Tim Hevly
Graphic Design	Carl Morton & Katie Abram
Contributors	Fernando Alcalá, Kelly Munro
Ryan Hueter, F	Randy Adamack, Rebecca Hale
Printing	DCG ONE; Seattle, WA

Photography...... Ben Van Houten, Getty Images, Bill Mitchell, MLB Photos Special Thanks......Elias Sports Bureau, STATS, Inc., Baseball-Reference, David Vincent

# STATISTICAL LEGEND

# MLB rehab \* led league + tied for league lead Ages listed for Major League players are as of March 1, 2017

# **FRONT OFFICE DIRECTORY**

BOARD OF DIRECTORS

John Stanton, Chairman; John Ellis & Howard Lincoln, Chairman Emeriti; Chris Larson, Jeff Raikes, Frank Shrontz, Buck Ferguson

#### **OFFICERS**

Chairman & Chief Executive Officer.....

President & Chief Executive Officer	John Stanton
Chairmen Emeriti	
Chairman, NW Sports Net LLC (ROOT Sports NW)	
Executive Assistant – Chairman, President & Ownership	
BASEBALL OPER	RATIONS
Executive Vice President & General Manager – Baseball Operations	Jerry Dinoto
Vice President & Assistant General Manager – Baseball Operations	
Vice President - Scouting	Tom Allison
Special Assistant to the GM	
Director – Baseball Operations	
Director – Baseball Operations	
Director – Player Development	
Director – International Scouting	
Director – Team Travel	
Director - Major League Operations	
Director – Baseball Analytics	Jesse Smith
Player Personnel Coordinator	Brandon Domaracki, Iodd Donovan, Jason Karegeannes
Director – Dominican Republic Administration	
Supervisor – Dominican Republic Scouting	
Supervisor – Venezuelan Scouting	
Coordinator - Special Projects International	Ted Heid
Coordinator – Video Advance Scouting	
Administrator – Player Development	
Medical Director	
Team Physician	
Senior Director of Athletic Training	
Athletic Trainers	
Assistant Athletic Trainer - Rehab	
Director – Player Performance	
Major League Performance Specialist	
Visiting Clubhouse Manager	
Home Clubhouse Manager	Ryan Stiles
	Billy Sepich Pete Fortune
Assistant Clubhouse Managers	
Assistant Clubhouse Managers	Jimmy Hartley
Assistant Clubhouse Managers	Jimmy Hartley
Assistant Clubhouse Managers Video Coordinator – Major Leagues Video Coordinator – Minor Leagues Pacific Rim Liaison Assistant / Interpreter	Jimmy Hartley Craig Manning Antony Suzuki
Assistant Clubhouse Managers	Jimmy Hartley Craig Manning Antony Suzuki Tim Stanton
Assistant Clubhouse Managers Video Coordinator – Major Leagues Video Coordinator – Minor Leagues Pacific Rim Liaison Assistant / Interpreter Coordinator, Amateur Scouting	Jirmny Hartley Craig Manning Antony Suzuki Tim Stanton Ian Shaw
Assistant Clubhouse Managers	Jirmny Hartley Craig Manning Antony Suzuki Tim Stanton Ian Shaw
Assistant Clubhouse Managers Video Coordinator – Major Leagues Video Coordinator – Minor Leagues Pacific Rim Liaison Assistant / Interpreter Coordinator, Amateur Scouting Coordinator, Professional & International Scouting Quantitative Analyst	Jimmy Hartley Craig Manning Antony Suzuki Tim Stanton Ian Shaw Dan Meyer, Joel Firman
Assistant Clubhouse Managers. Video Coordinator - Major Leagues. Video Coordinator - Minor Leagues. Pacific Rim Liaison Assistant / Interpreter Coordinator, Amateur Scouting.	Jimmy Hartley Craig Manning Antony Suzuki Tim Stanton Ian Shaw Dan Meyer, Jole Firman
Assistant Clubhouse Managers. Video Coordinator - Major Leagues. Video Coordinator - Minor Leagues. Pacific Rim Liaison Assistant / Interpreter Coordinator, Arnateur Scouting Coordinator, Professional & International Scouting Quantitative Analyst Coordinator, Player Development	Jimmy Hartley Craig Manning Antony Suzuki Tim Stanton Jan Shaw Dan Meyer, Joel Firman James Roche
Assistant Clubhouse Managers Video Coordinator - Major Leagues Video Coordinator - Minor Leagues Pacific Rim Liaison Assistant / Interpreter Coordinator, Amateur Scouting Coordinator, Professional & International Scouting Quantitative Analyst Coordinator, Player Development	Jimmy Hartley Craig Manning Antony Suzuki Tim StantonI an ShawDan Meyer, Joel FirmanJames Roche
Assistant Clubhouse Managers Video Coordinator - Major Leagues Video Coordinator - Minor Leagues Pacific Rim Liaison Assistant / Interpreter Coordinator, Amateur Scouting Coordinator, Professional & International Scouting Quantitative Analyst Coordinator, Player Development  BUSINESS OPEF Executive Vice President - Business Operations	Jimmy Hartley Craig Manning Antony Suzuki Tim Stanton Ian Shaw Dan Meyer, Jode Firman James Roche  RATIONS  Bob Aylward
Assistant Clubhouse Managers Video Coordinator - Major Leagues Video Coordinator - Minor Leagues Pacific Rim Liaison Assistant / Interpreter Coordinator, Amateur Scouting Coordinator, Professional & International Scouting Quantitative Analyst Coordinator, Player Development	Jimmy Hartley Craig Manning Antony Suzuki Tim Stanton Ian Shaw Dan Meyer, Jode Firman James Roche  RATIONS  Bob Aylward
Assistant Clubhouse Managers. Video Coordinator – Major Leagues. Video Coordinator – Minor Leagues. Pacific Rim Liaison Assistant / Interpreter Coordinator, Amateur Scouting Quantitative Analyst Coordinator, Player Development  BUSINESS OPEF Executive Vice President – Business Operations Executive Administrative Assistant	Jimmy Hartley Craig Manning Antony Suzuki Tim Stanton Ian Shaw Dan Meyer, Joel Firman James Roche  RATIONS  Bob Aylward Judy Vaught
Assistant Clubhouse Managers Video Coordinator - Major Leagues Video Coordinator - Minor Leagues Pacific Rim Liaison Assistant / Interpreter Coordinator, Professional & International Scouting Coordinator, Professional & International Scouting Quantitative Analyst Coordinator, Player Development  BUSINESS OPEF Executive Vice President - Business Operations Executive Administrative Assistant  CORPORATE BUSINESS & SALES, 6	Jimmy Hartley Coraig Manning Antony Suzuki Tim Stanton Ian Shaw Dan Meyer, Joel Firman James Roche  RATIONS  Bob Aylward Judy Vaught  COMMUNITY RELATIONS
Assistant Clubhouse Managers. Video Coordinator - Major Leagues. Video Coordinator - Minor Leagues. Pacific Rim Liaison Assistant / Interpreter Coordinator, Professional & International Scouting. Quantitative Analyst Coordinator, Player Development  BUSINESS OPER Executive Vice President - Business Operations. Executive Administrative Assistant  CORPORATE BUSINESS & SALES, 6 Vice President - Corporate Business & Community Relations.	Jimmy Hartley Craig Manning Antony Suzuki Tim Stanton Jan Meyer, Joel Firman James Roche  RATIONS Bob Aylward Judy Vaught  COMMUNITY RELATIONS Jimmy Hartley Jimmy Hartley Jimmy Hartley James Roche James Roche James Roche James Roche Joel Chard
Assistant Clubhouse Managers. Video Coordinator – Major Leagues Video Coordinator – Minor Leagues Pacific Rim Liaison Assistant / Interpreter Coordinator, Professional & International Scouting Quantitative Analyst Coordinator, Player Development  BUSINESS OPEF Executive Vice President – Business Operations Executive Administrative Assistant  CORPORATE BUSINESS & SALES, 0 Senior Director – Corporate Business & Community Relations Senior Director – Corporate Business	Jimmy Hartley Craig Manning Antony Suzuki Tim Stanton Ian Shaw Dan Meyer, Joel Firman James Roche  RATIONS Bob Aylward Judy Vaught  COMMUNITY RELATIONS Joe Chard Ingrid Russell-Narcisse
Assistant Clubhouse Managers. Video Coordinator - Major Leagues. Video Coordinator - Major Leagues. Pacific Rim Liaison Assistant / Interpreter Coordinator, Professional & International Scouting. Quantitative Analyst. Coordinator, Player Development  BUSINESS OPEF Executive Vice President - Business Operations. Executive Administrative Assistant  CORPORATE BUSINESS & SALES, O Vice President - Corporate Business & Community Relations. Senior Director - Community Relations.	Jimmy Hartley Craig Manning Antony Suzuki Tim Stanton Ian Shaw Dan Meyr, Joel Firman James Roche  RATIONS Bob Aylward Judy Vaught  COMMUNITY RELATIONS Ingrid Russell-Narcisse Gina Hasson
Assistant Clubhouse Managers. Video Coordinator – Major Leagues. Video Coordinator – Mior Leagues. Pacific Rim Liaison Assistant / Interpreter Coordinator, Professional & International Scouting. Quantitative Analyst Coordinator, Player Development  BUSINESS OPEF Executive Vice President – Business Operations. Executive Administrative Assistant  CORPORATE BUSINESS & SALES, 0 Vice President – Corporate Business & Community Relations. Senior Director – Community Relations. Senior Director – Community Relations. Kristin Harwood, Albert Ja	Antony Hartley Craig Manning Antony Suzuki Tim Stanton Ian Shaw Dan Meyer, Joel Firman James Roche  RATIONS Bob Aylward Judy Vaught  COMMUNITY RELATIONS Joe Chard Ingrid Russell-Narcisse Gina Hasson Imes, Mike Farrington, Bill Aanenson, Tim Sexton, Kevin Williams
Assistant Clubhouse Managers Video Coordinator – Major Leagues Video Coordinator – Mior Leagues Pacific Rim Liaison Assistant / Interpreter Coordinator, Professional & International Scouting Coordinator, Professional & International Scouting Quantitative Analyst Coordinator, Player Development  BUSINESS OPEF Executive Vice President – Business Operations. Executive Administrative Assistant  CORPORATE BUSINESS & SALES, 0 Vice President – Corporate Business & Community Relations. Senior Director – Community Relations. Senior Director – Community Relations. Account Executive	COMMUNITY RELATIONS  Joe Chard  Ingrid Russell-Narcisse  Ingrid Russell-Narcisse  Gina Hasson  Jimmy Hartley  Craig Manning  Antony Suzuki  Tim Stanton  Ian Shaw  Dan Meyer, Joel Firman  James Roche  RATIONS  Bob Aylward  Judy Vaught  COMMUNITY RELATIONS  Joe Chard  Ingrid Russell-Narcisse  Gina Hasson  imes, Mike Farrington, Bill Aanenson, Tim Sexton, Kevin Williams  Sean Grindley
Assistant Clubhouse Managers. Video Coordinator – Major Leagues. Video Coordinator – Minor Leagues. Pacific Rim Liaison Assistant / Interpreter Coordinator, Professional & International Scouting Quantitative Analyst Coordinator, Player Development  BUSINESS OPEF Executive Vice President – Business Operations Executive Vice President – Business Operations  CORPORATE BUSINESS & SALES, 0 Vice President – Corporate Business & Community Relations Senior Director – Corporate Business Account Executive	COMMUNITY RELATIONS  Bob Aylward  Jinmy Hartley  Craig Manning  Antony Suzuki  Tim Stanton  James Roche  BATIONS  Bob Aylward  Judy Vaught  COMMUNITY RELATIONS  Ingrid Russell-Narcisse  Gina Hasson  Jimes, Mike Farrington, Bill Aanenson, Tim Sexton, Kevin Williams  Sean Grindley  Demetrius Grant
Assistant Clubhouse Managers. Video Coordinator – Major Leagues. Video Coordinator – Mior Leagues. Pacific Rim Liaison Assistant / Interpreter Coordinator, Professional & International Scouting. Quantitative Analyst Coordinator, Player Development  BUSINESS OPEF Executive Vice President – Business Operations. Executive Administrative Assistant  CORPORATE BUSINESS & SALES, 0 Vice President – Corporate Business & Community Relations. Senior Director – Corporate Business Senior Director – Community Relations Kristin Harwood, Albert Ja Manager – Community Programs Coordinator – Community Services.	Antony Hartley Craig Manning Antony Suzuki Tim Stanton Ian Shaw Dan Meyer, Joel Firman James Roche  RATIONS Bob Aylward Judy Vaught  COMMUNITY RELATIONS Joe Chard Ingrid Russell-Narcisse Gina Hasson imes, Mike Farrington, Bill Aanenson, Tim Sexton, Kevin Williams Sean Grindley Demetrius Grant Korey Traynor
Assistant Clubhouse Managers. Video Coordinator - Major Leagues. Video Coordinator - Major Leagues. Pacific Rim Liaison Assistant / Interpreter Coordinator, Professional & International Scouting Quantitative Analyst Coordinator, Professional & International Scouting Quantitative Analyst Coordinator, Player Development  BUSINESS OPEF Executive Vice President - Business Operations Executive Administrative Assistant  CORPORATE BUSINESS & SALES, 0 Vice President - Corporate Business & Community Relations Senior Director - Corporate Business Senior Director - Community Relations Account Executive	Antony Hartley Craig Manning Antony Suzuki Tim Stanton Ian Shaw Dan Meyer, Joel Firman James Roche  RATIONS Bob Aylward Judy Vaught  COMMUNITY RELATIONS Joe Chard Ingrid Russell-Narcisse Gina Hasson imes, Mike Farrington, Bill Aanenson, Tim Sexton, Kevin Williams Sean Grindley Demetrius Grant Korey Traynor
Assistant Clubhouse Managers. Video Coordinator – Major Leagues. Video Coordinator – Minor Leagues. Pacific Rim Liaison Assistant / Interpreter Coordinator, Professional & International Scouting. Quantitative Analyst. Coordinator, Player Development  BUSINESS OPER Executive Vice President – Business Operations. Executive Administrative Assistant  CORPORATE BUSINESS & SALES, 0 Vice President – Corporate Business & Community Relations. Senior Director – Community Relations. Senior Director – Community Relations. Kristin Harwood, Albert Ja Manager – Community Programs. Coordinator – Community Services. Coordinator – Community services. Administrative Assistant – Client Services.	Antony Hartley Craig Manning Antony Suzuki Tim Stanton Ian Shaw Dan Meyer, Joel Firman James Roche  RATIONS Bob Aylward Judy Vaught  COMMUNITY RELATIONS Joe Chard Ingrid Russell-Narcisse Gina Hasson imes, Mike Farrington, Bill Aanenson, Tim Sexton, Kevin Williams Sean Grindley Demetrius Grant Korey Traynor
Assistant Clubhouse Managers Video Coordinator - Major Leagues Video Coordinator - Mior Leagues Pacific Rim Liaison Assistant / Interpreter Coordinator, Professional & International Scouting Quantitative Analyst Coordinator, Professional & International Scouting Quantitative Analyst Coordinator, Player Development  BUSINESS OPEF Executive Vice President - Business Operations. Executive Administrative Assistant  CORPORATE BUSINESS & SALES, ( Vice President - Corporate Business & Community Relations Senior Director - Corporate Business Senior Director - Community Relations Account Executive	COMMUNITY RELATIONS  Bob Aylward Jurgi Revision  Bob Aylward Judy Vaught  COMMUNITY RELATIONS  Bob Aylward Judy Vaught  COMMUNITY RELATIONS  Joe Chard Ingrid Russell-Narcisse Gina Hasson imes, Mike Farrington, Bill Aanenson, Tim Sexton, Kevin Williams Sean Grindley Demetrius Grant Korey Traynor Melissa Wallace
Assistant Clubhouse Managers. Video Coordinator – Major Leagues. Video Coordinator – Minor Leagues. Pacific Rim Liaison Assistant / Interpreter Coordinator, Professional & International Scouting. Quantitative Analyst. Coordinator, Professional & International Scouting. Quantitative Analyst. Coordinator, Player Development  BUSINESS OPEF Executive Vice President – Business Operations. Executive Administrative Assistant  CORPORATE BUSINESS & SALES, OF Vice President – Corporate Business & Community Relations. Senior Director – Corporate Business Senior Director – Community Relations. Account Executive Manager – Community Programs. Coordinator – Community Programs. Coordinator – Community and Client Services. Administrative Assistant – Client Services.  SALES Vice President – Sales.	COMMUNITY RELATIONS  Joe Chard  Ingrid Russell-Narcisse  Joe Chard  Ingrid Russell-Narcisse  Gina Hasson  Jimmy Hartley  Code Firman  Dan Meyer, Joel Firman  James Roche  RATIONS  Bob Aylward  Judy Vaught  COMMUNITY RELATIONS  Joe Chard  Ingrid Russell-Narcisse  Gina Hasson  Joe Chard  Ingrid Russell-Narcisse  Gina Hasson  Joe Chard  Ingrid Russell-Narcisse  Gina Hasson  Melissa Wallace  Frances Traisman
Assistant Clubhouse Managers. Video Coordinator – Major Leagues. Video Coordinator – Minor Leagues. Pacific Rim Liaison Assistant / Interpreter Coordinator, Professional & International Scouting. Quantitative Analyst. Coordinator, Professional & International Scouting. Quantitative Analyst. Coordinator, Player Development  BUSINESS OPER Executive Vice President – Business Operations. Executive Administrative Assistant  CORPORATE BUSINESS & SALES, 0 Vice President – Corporate Business & Community Relations. Senior Director – Community Relations Account Executive.  Kristin Harwood, Albert Ja Manager – Community Programs Coordinator – Community Services Coordinator – Community Services Administrative Assistant – Client Services  SALES Vice President – Sales. Director – Ticket Sales.	Jimmy Hartley Craig Manning Antony Suzuki Tim Stanton Jan Meyer, Joel Firman James Roche  RATIONS Bob Aylward Judy Vaught  COMMUNITY RELATIONS Joe Chard Ingrid Russell-Narcisse Gina Hasson imes, Mike Farrington, Bill Aanenson, Tim Sexton, Kevin Williams Sean Grindley Demetrius Grant Korey Traynor Melissa Wallace  Frances Traisman Cory Carbary
Assistant Clubhouse Managers Video Coordinator – Major Leagues Video Coordinator – Mior Leagues Pacific Rim Liaison Assistant / Interpreter Coordinator, Professional & International Scouting Quantitative Analyst Coordinator, Professional & International Scouting Quantitative Analyst Coordinator, Player Development  BUSINESS OPEF Executive Vice President – Business Operations. Executive Administrative Assistant  CORPORATE BUSINESS & SALES, ( Vice President – Corporate Business & Community Relations. Senior Director – Comprorate Business Senior Director – Community Relations. Account Executive	Jimmy Hartley Craig Manning Antony Suzuki Tim Stanton Ian Shaw Dan Meyer, Joel Firman James Roche  RATIONS Bob Aylward Judy Vaught  COMMUNITY RELATIONS Joe Chard Ingrid Russell-Narcisse Gina Hasson imes, Mike Farrington, Bill Aanenson, Tim Sexton, Kevin Williams Sean Grindley Demetrius Grant Korey Traynor Melissa Wallace Frances Traisman Cory Carbary Bob Hellinger
Assistant Clubhouse Managers. Video Coordinator – Major Leagues. Video Coordinator – Minor Leagues. Pacific Rim Liaison Assistant / Interpreter Coordinator, Professional & International Scouting. Quantitative Analyst. Coordinator, Professional & International Scouting. Quantitative Analyst. Coordinator, Player Development.  BUSINESS OPEF Executive Vice President – Business Operations. Executive Administrative Assistant  CORPORATE BUSINESS & SALES, 0 Vice President – Corporate Business & Community Relations. Senior Director – Corporate Business Senior Director – Community Relations. Account Executive.  Manager – Community Programs. Coordinator – Community Services Administrative Assistant – Client Services Administrative Assistant – Client Services  Vice President – Sales. Director – Ticket Sales. Director – Ticket Sales. Director – Ticket Sales. Director – Group Business Development.	Jimmy Hartley Craig Manning Antony Suzuki Tim Stanton James Roche  RATIONS  Bob Aylward Judy Vaught  COMMUNITY RELATIONS  Joe Chard Ingrid Russell-Narcisse Gina Hasson Jimes, Mike Farrington, Bill Aanenson, Tim Sexton, Kevin Williams Sean Grindley Demetrius Grant Korey Traynor Melissa Wallace  Frances Traisman Cory Carbary Bob Hellinger Nicholete Larson
Assistant Clubhouse Managers. Video Coordinator – Major Leagues. Video Coordinator – Mior Leagues. Pacific Rim Liaison Assistant / Interpreter Coordinator, Professional & International Scouting. Quantitative Analyst. Coordinator, Player Development  BUSINESS OPEF Executive Vice President – Business Operations. Executive Vice President – Business Operations. Executive Administrative Assistant  CORPORATE BUSINESS & SALES, 0 Vice President – Corporate Business & Community Relations. Senior Director – Corporate Business. Senior Director – Community Relations. Kristin Harwood, Albert Ja Manager – Community Programs. Coordinator – Community Arvices.  SALES Vice President – Sales. Director – Ticket Sales. Director – Ticket Sales. Director – Group Business Development. Senior Manager – Customer Engagement. Manager – Client Sales & Services.	Jimmy Hartley Craig Manning Antony Suzuki Tim Stanton Jan Meyer, Joel Firman James Roche  RATIONS Bob Aylward Judy Vaught  COMMUNITY RELATIONS Joe Chard Ingrid Russell-Narcisse Gina Hasson imes, Mike Farrington, Bill Aanenson, Tim Sexton, Kevin Williams Sean Grindley Demetrius Grant Korey Traynor Melissa Wallace  Frances Traisman Cory Carbary Bob Hellinger Nicholette Larson Tami Tomsic
Assistant Clubhouse Managers. Video Coordinator - Major Leagues. Video Coordinator - Minor Leagues. Pacific Rim Liaison Assistant / Interpreter Coordinator, Professional & International Scouting. Quantitative Analyst. Coordinator, Professional & International Scouting. Quantitative Analyst. Coordinator, Player Development.  BUSINESS OPEF Executive Vice President - Business Operations. Executive Vice President - Business Operations. Executive Administrative Assistant.  CORPORATE BUSINESS & SALES, 0 Vice President - Corporate Business & Community Relations. Senior Director - Corporate Business & Community Relations. Account Executive. Kristin Harwood, Albert Ja Manager - Community Programs. Coordinator - Community Programs. Coordinator - Community and Client Services. Administrative Assistant - Client Services.  SALES Vice President - Sales. Director - Ticket Sales. Director - Ticket Sales. Director - Cinqup Business Development. Senior Manager - Customer Engagement Manager - Cient Sales & Services. Sales Business Analyst	Jimmy Hartley Craig Manning Antony Suzuki Jimmy Hartley Craig Manning Antony Suzuki Tim Stanton Jan Meyer, Joel Firman James Roche  RATIONS  Bob Aylward Judy Vaught  COMMUNITY RELATIONS  Joe Chard Ingrid Russell-Narcisse Gina Hasson imes, Mike Farrington, Bill Aanenson, Tim Sexton, Kevin Williams Sean Grindley Demetrius Grant Korey Traynor Melissa Wallace Frances Traisman Cory Carbary Bob Hellinger Nicholette Larson Tami Tomsic Joe Chang
Assistant Clubhouse Managers. Video Coordinator – Major Leagues. Video Coordinator – Minor Leagues. Pacific Rim Liaison Assistant / Interpreter Coordinator, Professional & International Scouting. Quantitative Analyst. Coordinator, Professional & International Scouting. Quantitative Analyst. Coordinator, Player Development  BUSINESS OPEF Executive Vice President – Business Operations. Executive Administrative Assistant  CORPORATE BUSINESS & SALES, 0 Vice President – Corporate Business & Community Relations. Senior Director – Corporate Business Senior Director – Community Relations. Account Executive.  Manager – Community Programs. Coordinator – Community Services. Coordinator – Community Services. Coordinator – Community Services.  SALES Vice President – Sales. Director – Ticket Sales. Director – Ticket Sales. Director – Ticket Sales. Director – Group Business Development. Senior Manager – Qustomer Engagement Manager - Client Sales & Services. Sales Business Data Analyst.	Jimmy Hartley Craig Manning Antony Suzuki Tim Stanton Jan Meyer, Joel Firman James Roche  RATIONS Bob Aylward Judy Vaught  COMMUNITY RELATIONS Joe Chard Ingrid Russell-Narcisse Gina Hasson Jimes, Mike Farrington, Bill Aanenson, Tim Sexton, Kevin Williams Sean Grindley Demetrius Grant Korey Traynor Melissa Wallace Frances Traisman Cory Carbary Bob Hellinger Nicholette Larson Tami Tomsic Joe Chard Joer Chard Train Tomsic Joe Chard Train Tomsic
Assistant Clubhouse Managers. Video Coordinator - Major Leagues. Video Coordinator - Mior Leagues. Pacific Rim Liaison Assistant / Interpreter Coordinator, Professional & International Scouting. Quantitative Analyst. Coordinator, Professional & International Scouting. Quantitative Analyst. Coordinator, Player Development  BUSINESS OPEF Executive Vice President - Business Operations. Executive Administrative Assistant  CORPORATE BUSINESS & SALES, (Vice President - Corporate Business & Community Relations. Senior Director - Corporate Business & Community Relations. Senior Director - Community Relations. Account Executive.  Kristin Harwood, Albert Ja Manager - Community Programs. Coordinator - Community Services Coordinator - Community Services  Coordinator - Community Services  Vice President - Sales. Director - Ticket Sales. Director - Group Business Development. Senior Manager - Qustomer Engagement Manager - Quistomer Engagement Manager - Guestomer Engagement Manager - Guestomer Engagement Manager - Guestomer Engagement Manager - Guestomer Engagement Manager - Group Events.	Jimmy Hartley Craig Manning Antony Suzuki Tim Stanton Jan Meyer, Joel Firman James Roche  RATIONS  Bob Aylward Judy Vaught  COMMUNITY RELATIONS  Joe Chard Ingrid Russell-Narcisse Gina Hasson Jimms, Mike Farrington, Bill Aanenson, Tim Sexton, Kevin Williams Sean Grindley Demetrius Grant Korey Traynor Melissa Wallace  Frances Traisman Cory Carbary Bob Hellinger Nicholette Larson Tami Tomsic Joe Chang Grant Jostol
Assistant Clubhouse Managers. Video Coordinator - Major Leagues. Video Coordinator - Mior Leagues. Pacific Rim Liaison Assistant / Interpreter Coordinator, Professional & Interpreter Coordinator, Professional & International Scouting. Quantitative Analyst. Coordinator, Player Development  BUSINESS OPEF Executive Vice President - Business Operations. Executive Administrative Assistant  CORPORATE BUSINESS & SALES, 0 Vice President - Corporate Business & Community Relations. Senior Director - Corporate Business & Community Relations. Account Executive  Kristin Hanwood, Albert Ja Manager - Community Programs. Coordinator - Community Services Administrative Assistant - Client Services Administrative Assistant - Client Services  Vice President - Sales. Director - Ticket Sales. Director - Ticket Sales. Director - Ticket Sales & Services Sales Business Analyst. Manager - Croup Sales. Manager - Group Sales.	Jimmy Hartley Craig Manning Antony Suzuki Tim Stanton Jan Shaw Dan Meyer, Joel Firman James Roche  RATIONS Bob Aylward Judy Vaught  COMMUNITY RELATIONS Joe Chard Ingrid Russell-Narcisses Ginal Hasson imes, Mike Farrington, Bill Aanenson, Tim Sexton, Kevin Williams Sean Grindley Demetrius Grant Korey Traynor Melissa Wallace  Frances Traisman Cory Carbary Bob Hellinger Nicholtel Larson Tami Tomsic Joe Chang Grant Jostol Joe Chang Grant Jostol
Assistant Clubhouse Managers. Video Coordinator – Major Leagues. Video Coordinator – Major Leagues. Pacific Rim Liaison Assistant / Interpreter Coordinator, Professional & International Scouting. Quantitative Analyst. Coordinator, Professional & International Scouting. Quantitative Analyst. Coordinator, Player Development  BUSINESS OPEF Executive Vice President – Business Operations. Executive Administrative Assistant  CORPORATE BUSINESS & SALES, 0 Vice President – Corporate Business & Community Relations. Senior Director – Corporate Business Senior Director – Community Relations. Account Executive.  Manager – Community Programs. Coordinator – Community Services. Coordinator – Community Services. Administrative Assistant – Client Services.  SALES Vice President – Sales. Director – Ticket Sales. Director – Group Business Development. Senior Director – Client Sales & Services. Sales Business Analyst Business Data Analyst. Manager – Group Sales. Manager – Season Ticket Sales.	Jimmy Hartley Craig Manning Antony Suzuki Tim Stanton Jan Shaw Dan Meyer, Joel Firman James Roche  RATIONS Bob Aylward Judy Vaught  COMMUNITY RELATIONS Joe Chard Ingrid Russell-Narcisse Gina Hasson imes, Mike Farrington, Bill Aanenson, Tim Sexton, Kevin Williams Sean Grindley Demetrius Grant Korey Traynor Melissa Wallace  Frances Traisman Cory Carbary Bob Hellinger Shicholette Larson Tami Tomsic Joe Charg Grant Jostol Elizabeth McCloskey Marc Mahoney J P Pyan
Assistant Clubhouse Managers. Video Coordinator - Major Leagues. Video Coordinator - Major Leagues. Pacific Rim Liaison Assistant / Interpreter Coordinator, Professional & Interpreter Coordinator, Professional & International Scouting. Quantitative Analyst. Coordinator, Player Development.  BUSINESS OPEF Executive Vice President - Business Operations. Executive Vice President - Business Operations. Executive Administrative Assistant  CORPORATE BUSINESS & SALES, 0 Vice President - Corporate Business & Community Relations. Senior Director - Corporate Business. Senior Director - Composte Business. Senior Director - Community Relations. Account Executive.  Manager - Community Programs. Coordinator - Community Programs. Coordinator - Community and Client Services. Administrative Assistant - Client Services.  SALES Vice President - Sales. Director - Ticket Sales. Director - Ticket Sales. Director Manager - Customer Engagement. Manager - Client Sales & Services. Sales Business Analyst. Manager - Group Events. Manager - Group Events. Manager - Group Sales. Manager - Group Sales. Manager - Business Development.	Jimmy Hartley Craig Manning Antony Suzuki Tim Stanton Jan Meyer, Joel Firman James Roche  RATIONS  Bob Aylward Judy Vaught  COMMUNITY RELATIONS  Joe Chard Ingrid Russell-Narcisse Gina Hasson imes, Mike Farrington, Bill Aanenson, Tim Sexton, Kevin Williams Sean Grindley Demetrius Grant Korey Traynor Melissa Wallace  Frances Traisman Cory Carbary Bob Hellinge Nicholette Larson Tami Tomsic Joe Chang Grant Jostol Elizabeth McCloskey Marc Mahoney JP Ryan Brett Breece Brett Breece Brett Breece Brett Breece Brett Breece  Andro Mahoney JP Ryan Brett Breece Brett Breece
Assistant Clubhouse Managers. Video Coordinator – Major Leagues. Video Coordinator – Mior Leagues. Pacific Rim Liaison Assistant / Interpreter Coordinator, Professional & International Scouting. Quantitative Analyst. Coordinator, Professional & International Scouting. Quantitative Analyst. Coordinator, Player Development  BUSINESS OPEF Executive Vice President – Business Operations. Executive Administrative Assistant  CORPORATE BUSINESS & SALES, O Vice President – Corporate Business & Community Relations Senior Director – Corporate Business Senior Director – Community Relations Account Executive.  Manager – Community Programs Coordinator – Community Services Administrative Assistant – Client Services Administrative Assistant – Client Services  Vice President – Sales. Director – Ticket Sales. Director – Ticket Sales. Director – Group Business Development Manager – Client Sales & Services Sales Business Analyst Business Data Analyst Manager – Group Events. Manager – Bremium Experience	Jimmy Hartley Craig Manning Antony Suzuki Tim Stanton Jan Meyer, Joel Firman James Roche  RATIONS Bob Aylward Judy Vaught  COMMUNITY RELATIONS Joe Chard Ingrid Russell-Narcisse Gina Hasson Jimes, Mike Farrington, Bill Aanenson, Tim Sexton, Kevin Williams Sean Grindley Demetrius Grant Korey Traynor Melissa Wallace Frances Traisman Cory Carbary Bob Hellingen Jicholet Helingen Joe Chang Grant Jostol Elizabeth McCloskey Marc Mahoney JP Ryan Brett Breece
Assistant Clubhouse Managers. Video Coordinator - Major Leagues. Video Coordinator - Major Leagues. Pacific Rim Liaison Assistant / Interpreter Coordinator, Professional & International Scouting. Coordinator, Professional & International Scouting. Quantitative Analyst. Coordinator, Player Development  BUSINESS OPEF Executive Vice President - Business Operations. Executive Administrative Assistant  CORPORATE BUSINESS & SALES, ( Vice President - Corporate Business & Community Relations. Senior Director - Corporate Business. Senior Director - Community Relations. Account Executive	Jimmy Hartley Craig Manning Antony Suzuki Tim Stanton Jan Shaw Dan Meyer, Joel Firman James Roche  RATIONS Bob Aylward Judy Vaught  COMMUNITY RELATIONS Joe Chard Ingrid Russell-Narcisse Gina Hasson imes, Mike Farrington, Bill Aanenson, Tim Sexton, Kevin Williams Sean Grindley Demetrius Grant Korey Traynor Melissa Wallace  Frances Traisman Cory Carbary Bob Hellinger Nicholette Larson Tami Tomsic Joe Charg Grant Jostol Elizabeth McCloskey Marc Mahoney JP Ryan Brett Breece Monica Pavelka-Agbalog Dennis da Silva, Dan Souder, Shawana Lee, Casey Cochran
Assistant Clubhouse Managers. Video Coordinator - Major Leagues. Video Coordinator - Minor Leagues. Pacific Rim Liaison Assistant / Interpreter Coordinator, Professional & International Scouting. Quantitative Analyst. Coordinator, Professional & International Scouting. Quantitative Analyst. Coordinator, Player Development.  BUSINESS OPEF Executive Vice President - Business Operations. Executive Vice President - Business Operations. Executive Administrative Assistant  CORPORATE BUSINESS & SALES, 0 Vice President - Corporate Business & Community Relations Senior Director - Corporate Business & Community Relations Account Executive Kristin Harwood, Albert Ja Manager - Community Programs. Coordinator - Community Programs. Coordinator - Community and Client Services Administrative Assistant - Client Services  SALES Vice President - Sales. Director - Ticket Sales. Director - Ticket Sales. Director - Ticket Sales. Director - Customer Engagement Manager - Customer Engagement Manager - Group Business Development. Senior Manager - Group Sales. Manager - Group Sales. Manager - Group Sales. Manager - Group Sales. Manager - Premium Experience Premium Sales Senior Account Manager - Client Services.	Jimmy Hartley Craig Manning Antony Suzuki Tim Stanton Jan Meyer, Joel Firman James Roche  RATIONS Bob Aylward Judy Vaught  COMMUNITY RELATIONS Joe Chard Ingrid Russell-Narcisse Gina Hasson imes, Mike Farrington, Bill Aanenson, Tim Sexton, Kevin Williams Sean Grindley Demetrius Grant Korey Traynor Melissa Wallace Frances Traisman Cory Carbary Bob Hellinger Nicholette Larson Tami Tomsic Joe Chard Eizabeth McCloskey Marc Mahoney JP Ryan Brett Breece Monica Pavelka-Agbalog Bennis da Silva, Dan Souder, Shawana Lee, Casey Cochran Jib Dahlen, Chuck Viltz Jib Dahlen, Chuck Viltz Jib Dahlen, Chuck Viltz
Assistant Clubhouse Managers. Video Coordinator – Major Leagues. Video Coordinator – Minor Leagues. Pacific Rim Liaison Assistant / Interpreter Coordinator, Professional & International Scouting. Quantitative Analyst Coordinator, Professional & International Scouting. Quantitative Analyst Coordinator, Player Development  BUSINESS OPEF Executive Vice President – Business Operations. Executive Administrative Assistant  CORPORATE BUSINESS & SALES, O Vice President – Corporate Business & Community Relations Senior Director – Corporate Business Senior Director – Community Relations Account Executive.  Kristin Harwood, Albert Ja Manager – Community Programs Coordinator – Community Services Administrative Assistant – Client Services  Vice President – Sales. Director – Ticket Sales. Director – Ticket Sales. Director – Group Sales & Services Sales Business Analyst Business Data Analyst Manager – Group Events. Manager – Group Events. Manager – Season Ticket Sales. Manager – Permium Experience Premium Sales Senior Account Executive – Season Ticket Sales Milke Aceto, Cc	Jimmy Hartley Craig Manning Antony Suzuki Tim Stanton James Roche  RATIONS  Bob Aylward Judy Vaught  COMMUNITY RELATIONS  Joe Chard Ingrid Russell-Narcisse Gina Hasson Jimes, Mike Farrington, Bill Aanenson, Tim Sexton, Kevin Williams Sean Grindley Demetrius Grant Korey Traynor Melissa Wallace  Frances Traisman Cory Carbary Bob Hellinger Richald Larson Joe Chard Ingrid Russell-Narcisse Joe Chard Ingrid Russell-Narcisse Gina Hasson Jean Grindley Demetrius Grant Korey Traynor Melissa Wallace  Frances Traisman Cory Carbary Bob Hellinger Richolet Larson Joe Chang Grant Jostol Elizabeth McCloskey Marc Mahoney JP Ryan Brett Breece Briden Agbalog Dennis da Silva, Dan Souder, Shawana Lee, Casey Cochran Jill Dahlien, Chuck Vitz Jili MacDonald, Brittany McGinnis, Carlee Norquist, Ben Thielsen
Assistant Clubhouse Managers. Video Coordinator - Major Leagues. Video Coordinator - Minor Leagues. Pacific Rim Liaison Assistant / Interpreter Coordinator, Professional & International Scouting. Quantitative Analyst. Coordinator, Professional & International Scouting. Quantitative Analyst. Coordinator, Player Development  BUSINESS OPEF Executive Vice President - Business Operations. Executive Administrative Assistant  CORPORATE BUSINESS & SALES, (Vice President - Corporate Business & Community Relations. Senior Director - Corporate Business & Community Relations. Senior Director - Corporate Business. Senior Director - Community Relations. Account Executive.  Kristin Harwood, Albert Ja Manager - Community Services. Coordinator - Community Services. Coordinator - Community Services.  Coordinator - Community Services.  SALES Vice President - Sales. Director - Ticket Sales. Director - Group Business Development. Senior Manager - Customer Engagement Manager - Group Events. Manager - Group Events. Manager - Group Sales. Manager - Business Development. Manager - Business Development. Manager - Premium Experience Premium Sales. Senior Account Kacutives - Season Ticket Sales. Mike Aceto, Cc Account Executives - Season Ticket Sales. Mike Aceto, Cc Account Executives - Season Ticket Sales. Mike Aceto, CC	Jimmy Hartley Craig Manning Antony Suzuki Tim Stanton Jan Meyer, Joel Firman James Roche  RATIONS  Bob Aylward Judy Vaught  COMMUNITY RELATIONS  Joe Chard Ingrid Russell-Narcisse Gina Hasson imes, Mike Farrington, Bill Aanenson, Tim Sexton, Kevin Williams Sean Grindley Demetrius Grant Korey Traynor Melissa Wallace  Frances Traisman Cory Carbary Bob Hellinger Nicholette Larson Tami Tornsic Joe Charg Grant Jostol Elizabeth McCloskoy Marc Mahoney JP Ryan Brett Breece Monica Pavelka-Agbalog Dennis da Silva, Dan Souder, Shawana Lee, Casey Cochran Jill Dahlen, Chuck Viltz Din MacDonald, Brittany McGinnis, Carlee Norquist, Ben Thielsen Just, Max Manix, Brady Milletich, Jordan Paul, Brittary Williams Joel Charg Dennis da Silva, Dan Souder, Shawana Lee, Casey Cochran Jill Dahlen, Chuck Viltz Din MacDonald, Brittany McGinnis, Carlee Norquist, Ben Thielsen
Assistant Clubhouse Managers. Video Coordinator – Major Leagues. Video Coordinator – Minor Leagues. Pacific Rim Liaison Assistant / Interpreter Coordinator, Professional & International Scouting. Quantitative Analyst Coordinator, Professional & International Scouting. Quantitative Analyst Coordinator, Player Development  BUSINESS OPEF Executive Vice President – Business Operations. Executive Administrative Assistant  CORPORATE BUSINESS & SALES, O Vice President – Corporate Business & Community Relations Senior Director – Corporate Business Senior Director – Community Relations Account Executive.  Kristin Harwood, Albert Ja Manager – Community Programs Coordinator – Community Services Administrative Assistant – Client Services  Vice President – Sales. Director – Ticket Sales. Director – Ticket Sales. Director – Group Sales & Services Sales Business Analyst Business Data Analyst Manager – Group Events. Manager – Group Events. Manager – Season Ticket Sales. Manager – Permium Experience Premium Sales Senior Account Executive – Season Ticket Sales Milke Aceto, Cc	Jimmy Hartley Craig Manning Antony Suzuki Tim Stanton Janes Roche  RATIONS  Bob Aylward Judy Vaught  COMMUNITY RELATIONS  Joe Chard Ingrid Russell-Narcisse Gian Hasson Jims, Mike Farrington, Bill Aanenson, Tim Sexton, Kevin Williams Sean Grindley Demetrius Grant Korey Traynor Melissa Wallace  Frances Traisman Cory Carbary Bob Hellinger Nicholette Larson Tami Tornsic Joe Chard Gingtid Russell-Narcisse Joe Chard Hordingtid Russell-Narcisse Gian Hasson Jeen Hasson Jeen Hasson Melissa Wallace  Frances Traisman Cory Carbary Bob Hellinger Nicholette Larson Tami Tornsic Joe Chang Grant Jostol Elizabeth McCloskey JP Ryan Brett Breece Marc Mahoney JP Ryan Brett Breece Marc Mahoney JP Ryan Brett Breece Monica Pavelka-Agbalog Dennis da Silva, Dan Souder, Shawana Lee, Casey Cochran Jili Dahlen, Chuck Viltz Jethan Drigotas, Kylie Gacek, Taylor Marie Trobaugh

Senior Vice President – Communications	COMMUNICATIONS
Senior Director – Baseball Information	
nrector – Public Information	Rebecca Hale Carl Mortor
Senior Manager - Reseball Information	Kelly Munro
Senior Manager - Baseball Information	Fernando Alcala
Coordinator - Baseball Information	Ryan Huete Katie Abran
Manager – Graphic Design	Katie Abran
Coordinator - Broadcasting/Marketing	
xecutive Producer/Engineer, Radio	Kevin Cremir
lelevision Director	Carissa Hun Carissa Hun Kevin Cremir Jim Armintrou Rick Rizzs, Aaron Goldsmith, Dave Sims, Mike Blowers
Gas Descident Manufaction	MARKETING & PROMOTIONS  Kevin Martinez
apior Director – Marketing	
Director – Mariners Productions	Ben Merten
Senior Manager - Marketing	Mandy Lincoln
Senior Manager - Marketing	
Senior Manager – Digital Marketing	Nathan Rauschenber Mike Graci
Manager – Game Entertainment	Mike Grace
Digital Media Producer	Dominic Campesi Colin O'Keefe
Doordinator – Digital Marketing	lako Anderse
Senior Manager - Productions	Jake Andersor Olav Nossun
/ideo Editor	Chase Decke
Mascot Coordinator	John Behrle
Public Address Announcer	
LEGA	L & GOVERNMENTAL AFFAIRS  Melissa Robertson
Associate General Counsel	
/ice President - Human Resources	HUMAN RESOURCES Lisa Winsb
Director – Internal Audit Operations	
Director - Human Resources	Jeremy Wei
Director – Payroll	Ginger Oldhan Therese Baxte
vianager – workers Compensation and Liability	Therese Baxte
	lara Liriusa Michelle Merri
Scheduling Coordinator	Barb Hackmann
Coordinator - Housekeeping	Barb Hackmanı Britney Carlson
Reception Desk	
FINAN	CE & BALLPARK OPERATIONS Tim Kornega
/ice President - Finance	FINANCE Greg Massey
Controller	Brooke Sullivan
Vault Manager/Sr. Accountant	Terry Jemtegaard
inancial Accounting Manager	Terry Jemtegaard Monica Marmolejd
Accounts Payable Supervisor Staff Accountant	
D.	ALL DADY EVENTS & ODEDATIONS
Vice President – Ballpark Operations	Trevor Gooby
Senior Director – Ballpark Operations	Tony Pereira
Director - Engineering and Maintenance	Ryan van Maarti
	Chris Elli
Director - Salety and Security	
Director – Ballpark Sales and Marketing	Michael Hilburg
Director – Ballpark Sales and Marketing Senior Manager – Ballpark Event Operations Senior Manager – Guest Experience	Michael Hilburi Amy Swishe
Director – Ballpark Sales and Marketing Senior Manager – Ballpark Event Operations Senior Manager – Guest Experience Senior Manager – Security	Michael Hilbun Amy Swishe Erik Hackman
Senior Manager – Guest Experience	Erik Hackmani
Senior Manager – Guest Experience	Erik Hackmani
Senior Manager – Guest Experience	Erik Hackmani
Senior Manager – Security  Manager – Ballpark Event Operations  Zoordinator – Ballpark Operations  Zoordinator – Ballpark Operations  Zoordinator – Events	Firl y ownste Firl Hackman Jack DeShav Drew Mille Ngoc D Christina Giorvas, Jordan McClellio
Senior Manager – Security  Manager – Ballpark Event Operations.  Coordinator – Ballpark Operations.  Coordinator – Ballpark Operations.  Coordinator – Events.  Covernations – Events.	
Selliof Wallager – Security Manager – Security Manager – Ballpark Event Operations. Oordinator – Ballpark Operations Oordinator – Ballpark Operations Oordinator – Events Vent Sales Assistant Manager Facility Services.	Frik Hackman Jack DeShav Drew Mille Ngoc D Christina Giorvas, Jordan McClellio Kendall Collin Jonathon Arnol
Senior Manager – Security Manager – Security Manager – Ballpark Event Operations. Doordinator – Ballpark Operations Doordinator – Ballpark Operations Doordinator – Events Coordinator – Events Vent Sales Assistant Manager – Facility Services lead Groundskeeper. Sessistant Head Groundskeepers	Erik Hackman Jack DeSha Drew Mille Ngoc D. Christina Giorvas, Jordan McClellio Kendall Collin Jonathon Arnol Bob Christofferso Tir Wilson
Belliof Wallager – Security Manager – Security Manager – Ballpark Event Operations. Doordinator – Ballpark Operations. Doordinator – Ballpark Operations. Doordinator – Events. User Sales Assistant Manager – Facility Services. Lead Groundskeeper. Sessistant Head Groundskeepers.	Erik Hackman Jack DeSha Drew Mille Ngoc D. Christina Giorvas, Jordan McClellio Kendall Collin Jonathon Arnol Bob Christofferso Tir Wilson
Belliof Wallager – Security Manager – Security Manager – Ballpark Event Operations. Doordinator – Ballpark Operations Doordinator – Ballpark Operations Doordinator – Bellpark Operations Doordinator – Events. Event Sales Assistant Manager – Facility Services. Head Groundskeeper Security Services Uniding Electricians	Erik Hackman Jack DeShav Drew Mille Ngoc D Christina Giorvas, Jordan McClellio Lendal Collin Jonathon Arnolo Bob Christofferson Tim Wilson Josh Dreye, Paul Fulle
Belliof Wallager – Security Manager – Security Manager – Ballpark Event Operations. Doordinator – Ballpark Operations Doordinator – Ballpark Operations Doordinator – Events. User Sales Assistant Manager – Facility Services. Head Groundskeeper Security Services Sulding Electricians	Erik Hackman Jack DeShav Drew Mille Ngoc D Christina Giorvas, Jordan McClellio Lendal Collin Jonathon Arnolo Bob Christofferson Tim Wilson Josh Dreye, Paul Fulle
Belliof Wallager – Security Manager – Security Manager – Ballpark Event Operations. Doordinator – Ballpark Operations Doordinator – Ballpark Operations Doordinator – Events. User Sales Assistant Manager – Facility Services. Head Groundskeeper Security Services Sulding Electricians	Erik Hackman Jack DeShav Drew Mille Ngoc D Christina Giorvas, Jordan McClellio Lendal Collin Jonathon Arnolo Bob Christofferson Tim Wilson Josh Dreye, Paul Fulle
Belliof Wallager – Security Manager – Security Manager – Ballpark Event Operations. Doordinator – Ballpark Operations Doordinator – Ballpark Operations Doordinator – Events. User Sales Assistant Manager – Facility Services. Head Groundskeeper Security Services Sulding Electricians	Erik Hackman Jack DeShav Drew Mille Ngoc D Christina Giorvas, Jordan McClellio Lendal Collin Jonathon Arnolo Bob Christofferson Tim Wilson Josh Dreye, Paul Fulle
Belliof Wallager – Security Manager – Security Manager – Ballpark Event Operations. Doordinator – Ballpark Operations Doordinator – Ballpark Operations Doordinator – Events. User Sales Assistant Manager – Facility Services. Head Groundskeeper Security Services Sulding Electricians	Erik Hackman Jack DeShav Drew Mille Ngoc D Christina Giorvas, Jordan McClellio Lendal Collin Jonathon Arnolo Bob Christofferson Tim Wilson Josh Dreye, Paul Fulle
Belliof Wallager – Security Manager – Security Manager – Ballpark Event Operations. Doordinator – Ballpark Operations Doordinator – Ballpark Operations Doordinator – Events. User Sales Assistant Manager – Facility Services. Head Groundskeeper Security Services Sulding Electricians	Erik Hackman Jack DeShav Drew Mille Ngoc D Christina Giorvas, Jordan McClellio Lendal Collin Jonathon Arnolo Bob Christofferson Tim Wilson Josh Dreye, Paul Fulle Josh Dreye, Paul Fulle
Senior Manager – Security Manager – Selipark Event Operations Coordinator – Ballpark Operations Coordinator – Selipark Operations Coordinator – Selipark Operations Wanager – Facility Services Wanager – Facility Services Wanager – Facility Services Wanager – Facility Services Was descriptions Wanager – Services Wanager – Wanager	
Senior Manager – Security  Jenior Manager – Ballpark Operations  Jenior Manager – Ballpark Operations  Jenior Manager – Ballpark Operations  Jenior Manager – Facility Services  Jenior Manager – Jenior Manager – Jenior Manager  Jenior Manager – Jenior Manager  Je	
Senior Manager – Security Manager – Ballpark Event Operations. Oordinator – Ballpark Operations. Oordinator – Ballpark Operations. Oordinator – Ballpark Operations. Oordinator – Ballpark Operations. Oordinator – Events. Head Groundskeeper. Assistant Head Groundskeepers. Building Plumbers Assistant Head Groundskeepers. Building Plumbers Maintenance Specialist HVAC Technicians. Ooncrete Technician Concrete Technician Security. Odministrative Assistant – Security. Administrative Assistant – Engineering & Mainten Senior Manager – Housekeeping	Ally owisite Erik Hackmann Jack DeShaw Drew Mille Drew Mille Drew Halle Drew Mille Drew Mille Drew Mille Drew Mille Christina Giorvas, Jordan McGellor Rendall Collina Jonathon Arnole Bob Christoffersor Tim Wilsor Don Honeyer, Paul Fulle Kenny Stanton, Jamie Whittake Kenny Stanton, Jamie Whittake Kenny Stanton, Jamie Whittake Chris Corsi, Dave Randolph, Michael Winchester, Jeromey Campbel Don Henneke, Chris Hunsaker, Steve Monson, Ron Pattor Chris Corsi, Dave Randolph, Michael Winchester, Jeromey Campbel Don Henneke, Chris Hunsaker, Steve Monson, Ron Pattor Chris Corsi, Dave Randolph, Michael Winchester, Jeromey Campbel Don Henneke, Chris Hunsaker, Steve Monson, Ron Pattor Christopher McDaniel Drew Mille Miller Drew Miller Drew Miller Lisa McLeoc Megan Elliot Brandon Burtor Carlos Avila, Elizabeth Duncan, John McBride Carlos Avila, Elizabeth Duncan, John McBride
Senior Manager – Security Manager – Ballpark Event Operations.  Coordinator – Ballpark Operations.  Coordinator – Ballpark Operations.  Coordinator – Ballpark Operations.  Coordinator – Events.  Coordinator – Coordi	Rilly owisite Erik Hackmann Jack DeShaw Drew Mille Robert
Senior Mainager – Security Manager – Ballpark Operations Doordinator – Ballpark Operations Doordinator – Ballpark Operations Doordinator – Ballpark Operations Doordinator – Events Manager – Facility Services Head Groundskeeper Manager – Facility Services Head Groundskeepers Mulding Electricians Mulding Electricians Mulding Electricians Mulding Electricians Maintenance Specialist MAC Technicians Doornete Technician Medinistrative Assistant – Engineering & Mainten Medinistrative Assistant – Engineering & Mainten Manager – Housekeeping Manager – Housekeeping Manager – Housekeeping Menager – Information Services Director – Information Services Director – Information Services	
Senior Manager – Security  Jenior Manager – Ballpark Operations  Jenior Manager – Ballpark Operations  Jenior Security  Jenior Security  Jenior Security  Jenior Manager – Facility Services  Jead Groundskeeper  Jead Groundskeeper  Jenior Manager – Security  Jenior Manager – Mouskeepers  Jenior Manager – Mouskeepers  Jenior Manager – Mouskeepers  Jenior Manager  Jenior Manager  Jenior Manager  Jenior Manager  Jenior Manager  Jenior Manager  Jenior Manager – Housekeeping  Jenior Manager – Housekeeping  Jice President – Information Services  Jirector – Information Systems  Jirector – Information Systems  Jirector – Jenioses	Erik Hackman Jack DeShau Drew Mille  Christina Giorvas, Jordan McCiello  Christina Giorvas, Jordan McCiello  Christina Giorvas, Jordan McCiello  Rendali Collin Jonathon Arnoli  Jonathon Arnoli  Bob Christofferso  Tim Wilso  Josh Dreyer, Paul Fulle  Kenny Stanton, Jamie Whittake  Vance Akres, Rob Wolfor  Chris Corsi, Dave Randolph, Michael Winchester, Jeromey Campbe  Don Henneke, Chris Hunsaker, Steve Monson, Ron Patto  Christopher McDaniel  Frank Diss, Ed Mumphrey, Zac Price, Louis Newsom, Charles White, Angel Diaz, Rick Sherida  Lisa McLeo  ance  Megan Elilot Brandon Burto  Carlos Avila, Elizabeth Duncan, John McBrid  INFORMATION SERVICES  David Cur  Oliver Ro  Justin Stolmeie
Senior Manager – Security  Jenior Manager – Ballpark Operations  Jenior Manager – Ballpark Operations  Jenior Security  Jenior Security  Jenior Security  Jenior Manager – Facility Services  Jead Groundskeeper  Jead Groundskeeper  Jenior Manager – Security  Jenior Manager – Mouskeepers  Jenior Manager – Mouskeepers  Jenior Manager – Mouskeepers  Jenior Manager  Jenior Manager  Jenior Manager  Jenior Manager  Jenior Manager  Jenior Manager  Jenior Manager – Housekeeping  Jenior Manager – Housekeeping  Jice President – Information Services  Jirector – Information Systems  Jirector – Information Systems  Jirector – Jenioses	Erik Hackman Jack DeShav Drew Mille  Christina Giorvas, Jordan McClello  Christina Giorvas, Jordan McClello  Christina Giorvas, Jordan McClello  Christina Giorvas, Jordan McClello  Bob Christofferso  Josh Dreyer, Paul Fulle  Kenny Stanton, Jamie Whittake  Vance Akres, Rob Wolfor  Chris Corsi, Dave Randolph, Michael Winchester, Jeromey Campbe  Don Henneke, Chris Hunsaker, Steve Monson, Ron Patto  Christopher McDaniel  Frank Diss, Ed Mumphrey, Zac Price, Louis Newsom, Charles White, Angel Diaz, Rick Sherida  Lisa McLeo  ance  Megan Eliot Brandon Burtou  Carlos Avila, Elizabeth Duncan, John McBrid  INFORMATION SERVICES  David Curr  Oliver Rob  Justin Stolmeie
Senior Manager – Security  Jenior Manager – Ballpark Operations  Jenior Manager – Ballpark Operations  Jenior Security	Erik Hackman Jack DeShav Drew Mille  Robel Av  Special Collins  Christina Giorvas, Jordan McCiellio  Christina Giorvas, Jordan McCiellio  Rendali Collin Jonathon Arnoli  Jonathon Arnoli  Bob Christofferso  Tim Wilson  Josh Dreyer, Paul Fulle  Kenny Stanton, Jamie Whittake  Vance Akres, Rob Wolfor  Chris Corsi, Dave Randolph, Michael Winchester, Jeromey Campbe  Don Henneke, Chris Hunsaker, Steve Monson, Ron Patto  Christopher McDaniel  Frank Diss, Ed Mumphrey, Zac Price, Louis Newsom, Charles White, Angel Diaz, Rick Sherida  Lisa McLeoa  ance  Megan Eliot Brandon Burtou  Carlos Avila, Elizabeth Duncan, John McBrid  INFORMATION SERVICES  David Curr  Oliver Rob  Justin Stolmeie  Shelley Separovich, Lyte Hazle  Ben Nakamure  Shelley Separovich, Lyte Hazle
Senior Manager – Security Jenior Manager – Ballpark Operations Jenior Selection Jenior – Jenior – Jenior – Jenior – Jenior Manager – Housekeeping Jine President – Information Services Jinector – Information Systems Jenior Developer Jenior Manager – Systems Administration	Erik Hackmann Jack DeShav Drew Mille  Christina Giorvas, Jordan McClelio  Christina Giorvas, Jordan McClelio  Christina Giorvas, Jordan McClelio  Rendall Collin  Josh Derey Fix  In Wilso  Christoffersor  In Wilso  Christoffersor  Chris Corsi, Dave Randolph, Michael Winchester, Jerome Carlother  Carlother Winchester, Jerome Carlother  Justin Stolenie  Shelley Separovich, Lyle Hazli  Ben Nakamura  Dexter Clostermal
Senior Manager – Security  Jenior Manager – Ballpark Operations  Jenior Manager – Ballpark Operations  Jenior Security	Erik Hackman Jack DeShav Drew Mille  Christina Giorvas, Jordan McClello  Christina Giorvas, Jordan McClello  Christina Giorvas, Jordan McClello  Rendall Collin Jonathon Arnolo  Bob Christofferso  Tim Wilson  Josh Dreyer, Paul Fulle  Kenny Stanton, Jamie Whittake  Vance Akres, Rob Wolfor  Chris Corsi, Dave Randolph, Michael Winchester, Jeromey Campbe  Don Henneke, Chris Hunsaker, Steve Monson, Ron Patto  Christopher McDaniel  Frank Diss, Ed Mumphrey, Zac Price, Louis Newsom, Charles White, Angel Diaz, Rick Sherida  Lisa McLeoa  ance  Megan Eliot Brandon Burtou  Carlos Avila, Elizabeth Duncan, John McBrid  INFORMATION SERVICES  David Curr  Oliver Rob  Justin Stolmeie  Shelley Separovich, Lyle Hazl Ben Nakamur  Dexter Closterma  Albert Tyshle
Senior Manager – Security  Jenior Manager – Ballpark Operations  Jenior Manager – Ballpark Operations  Jenior Security  Jenior Security  Jenior Security  Jenior Manager – Facility Services  Jead Groundskeeper  Jenior Manager – Security  Jenior Manager – Mouskeepers  Jenior Manager – Mouskeepers  Jenior Manager – Mouskeepers  Jenior Manager – Mouskeepers  Jenior Manager – Housekeeping  Jenior Manager – Housekeeping  Jice President – Information Services  Jirector – Information Systems  Jirector – Information Systems  Jirector – Jenior Manager – Mouskeeping  Jenior Manager – Mouskeeping  Jirector – Jenior Manager – Mouskeeping  Jirector – Jenior Manager – Mouskeeping  Jirector – Database and Applications  Jenior Developers  Jenior Manager – Mouskeeping  Jenior	Erik Hackman Jack DeShau Drew Mille  Christina Giorvas, Jordan McClello  Christina Giorvas, Jordan McClello  Rendall Collin Jonathon Arnolu  Josh Dreyer, Paul Fulle  Kenny Stanton, Jamie Whitzke  Vance Akres, Rob Wolfon  Chris Corsi, Dave Randollph, Michael Winchester, Jeromey Campbe  Don Henneke, Chris Hunsaker, Steve Monson, Ron Patto  Christopher McDaniel  Frank Diss, Ed Mumphrey, Zac Price, Louis Newsom, Charles White, Angel Diaz, Rick Sherida  Lisa McLeo  ance  Megan Elilot  Brandon Burtol  Carlos Avila, Elizabeth Duncan, John McBrid  INFORMATION SERVICES  David Cur  Oliver Ro  Justin Stolmeie  Shelley Separovich, Lyle Hazl Ben Nakamur  Dexter Closterma  Albert Tyshel  Josh Wittnie  Jeznie Blue  Josh Wittnie  Jeznie Blue  Josh Wittnie  Jeznie Blue  Jeznie
Senior Manager – Security  Manager – Sellpark Event Operations.  Joordinator – Ballpark Operations.  Joordinator – Events.  Joordinator – Events.  Joordinator – Events.  Joordinator – Events.  Joordinator – Sellpark Operations.  Joordinator – Sellpark Operations.  Joordinator – Manager – Manager – Sellpark Operations.  Joordinator – Joordinator – Sellpark Operations.  Joordinator – Joord	
Senior Manager – Security Manager – Security Manager – Security Manager – Ballpark Event Operations. Doordinator – Ballpark Operations. Doordinator – Ballpark Operations. Doordinator – Ballpark Operations. Doordinator – Events. Vent Sales Assistant Manager – Facility Services. Head Groundskeeper. Sesistant Head Groundskeepers. Suilding Electricians Suilding Electricians Suilding Electricians Suilding Flumbers Roof Operations Doorder Erchnician Daryl Chadderdon Administrative Assistant – Engineering & Mainten Security McManager – Housekeeping.  Mice President – Information Services. Director – Information Services. Director – Database and Applications. Senior Developers Systems Administrator Developer Systems Administrator Developer Systems Administrator Systems Administrator Systems Administrator Systems Administrator Manager – Systems Administrator Systems Administrator Manager – Mousekeeping.	Erik Hackman Jack DeShav Drew Mille Erik Hackman Jack DeShav Drew Mille Christina Giorvas, Jordan McClello Christina Giorvas, Jordan McClello Rendall Collin Jonathon Arnolo Bob Christofferso Tim Wilson Josh Dreye; Paul Fulle Kenny Stanton, Jamie Whitake Vance Akres, Rob Wolfor Chris Corsi, Dave Randolph, Michael Winchester, Jeromey Campbe Don Henneke, Chris Hunsaker, Steve Monson, Faon Patto Don Henneke, Chris Hunsaker, Steve Monson, Faon Patto Christopher McDaniel Frank Diss, Ed Mumphrey, Zac Price, Louis Newsom, Charles White, Angel Diaz, Rick Sherida Lisa McLeo ance Megan Elliot Rendon Burto Carlos Avila, Elizabeth Duncan, John McBridt INFORMATION SERVICES David Curr Joliver Ro Joliver Ro Shelley Separovich, Lyle Hazi Ben Nakamun Dexter Closterma Albert Tyshel Josh Wittnie Veznin Blu Reznin Blu Reznin Blu Reznin Blu Scott Thoma:
Senior Manager – Security Manager – Ballpark Event Operations.  Soordinator – Ballpark Operations.  Soordinator – Ballpark Operations.  Soordinator – Ballpark Operations.  Soordinator – Ballpark Operations.  Soordinator – Events.  Coordinator – Events.  Soordinator – Events.  Soordinator – Events.  Senior Selections.  Manager – Facility Services.  Head Groundskeeper.  Assistant Head Groundskeepers.  Building Plumbers.  Roof Operations.  Maintenance Specialist.  HVAC Technicians.  Concrete Technician  Security.  Daryl Chadderdon  Administrative Assistant – Security.  Administrative Assistant – Engineering & Mainten  Senior Manager – Housekeeping.  Wice President – Information Services.  Director – Information Systems.  Director – Database and Applications.  Senior Developer.  Manager – Systems Administrator.  Developer  Sesistant Applications Developer.  Systems Administrator.  Manager – Audio & Video Engineering  Manager – Manager – Housekeeping.  Manager – Manager – Mellogering Mellogering  Manager – Systems Administrator.  Developer  Vice President – Information Specific President – Manager – Mellogering Mideo Maintenance Technician.	Erik Hackmann Jack DeShaw Dew Mille Erik Hackmann Jack DeShaw Dew Mille Christina Giorvas, Jordan McGellor Rendall Collina Jonathon Arnole Bob Christofferson Tim Wilson Jonathon Arnole Bob Christofferson Tim Wilson Josh Dreyer, Paul Fulle Kenny Stanton, Jamie Whittake Kenny Stanton, Jamie Whittake Kenny Stanton, Jamie Whittake Vance Akres, Rob Wolfor Chris Corsi, Dave Randolph, Michael Winchester, Jeromey Campbel Don Henneke, Chris Hunsaker, Steve Monson, Ron Pattor Chris Corsi, Dave Randolph, Michael Winchester, Jeromey Campbel Don Henneke, Chris Hunsaker, Steve Monson, Ron Pattor Chris Corsi, Dave Randolph, Michael Winchester, Jeromey Campbel Don Henneke, Chris Hunsaker, Steve Monson, Ron Pattor Chris Corsi, Dave Randolph, Michael Winchester, Jeromey Campbel Don Henneke, Chris Hunsaker, Jeromey Campbel Lisa McLeoc Megan Elibto Brandon Burtor Carlos Avila, Elizabeth Duncan, John McBrid INFORMATION SERVICES  David Curr Oliver Roy Justin Stolmele Shelley Separovich, Lyle Hazla Ben Nakamura Dexter Closterman Albert Tyshle Josh Wittine Remin Blue Scott Thomas Scott Thomas PROCUREMENT
Senior Manager – Security  Manager – Selipark Event Operations.  Joordinator – Ballpark Operations.  Joordinator – Events.  Joordinator – Events.  Joordinator – Events.  Joordinator – Selipark Operations.  Journal of Selipark Operations.  Journal of Selipark Operations.  Journal of Selipark Operations.  Joordinator	An I y swiste  Erik Hackman  Jack De Sha  Drew Mille  Christina Giorvas, Jordan McClelio  Christina Giorvas, Jordan McClelio  Rendall Collin  Jonathon Arrolio  Bob Christofferso  In Wilso  Josh Dreye, Paul Fulle  Kenny Stanton, Jamie Whitzke  Vance Akres, Rob Wolfon  Chris Corsi, Dave Randolph, Michael Winchester, Jeromey Campbe  Don Henneke, Chris Hunsaker, Steve Monson, Ron Patto  Don Henneke, Chris Hunsaker, Steve Monson, Ron Patto  Christopher McDaniel  Frank Diss, Ed Mumphrey, Zac Price, Louis Newsom, Charles White, Angel Diaz, Rick Sherida  Lisa McLeo  ance  Megan Eliiol  INFORMATION SERVICES  David Cur  Carlos Avila, Elizabeth Duncan, John McBrid  INFORMATION SERVICES  David Cur  Shelley Separovich, Lyle Hazi  Ben Nakamur  Dexer Closterma  Albert Tyshle  Josh Withnie  Vezmin Blu  Scott Thoma  PROCUREMENT  Norma Canto  Casey Tage  Casey Tage
Senior Manager – Security Manager – Selipark Event Operations.  Coordinator – Ballpark Operations.  Coordinator – Ballpark Operations.  Coordinator – Ballpark Operations.  Coordinator – Ballpark Operations.  Coordinator – Events.  Event Sales Assistant.  Manager – Facility Services.  Head Groundskeeper.  Head Groundskeepers.  Building Electricians.  Building Elect	Erik Hackmann Jack DeShaw Drew Mille  Christina Giorvas, Jordan McCiellion  Christina Giorvas, Jordan McCiellion  Rendall Collin Jonathon Arnolio  Bob Christoffersor Tim Wilsor  Tim Wilsor  Chris Corsi, Dave Randolph, Michael Winchester, Jeromey Campbel Don Henneke, Chris Hunsaker, Steve Monson, Ron Pattor Don Henneke, Chris Hunsaker, Steve Monson, Ron Pattor Chris Corsi, Dave Randolph, Michael Winchester, Jeromey Campbel Don Henneke, Chris Hunsaker, Steve Monson, Ron Pattor Chris Corsi, Dave Randolph, Michael Winchester, Jeromey Campbel Don Henneke, Chris Hunsaker, Steve Monson, Ron Pattor Christopher McDaniel  Frank Diss, Ed Mumphrey, Zac Price, Louis Newsom, Charles White, Angel Diaz, Rick Sheridar Lisa McLeoo  ance  Megan Eliot Brandon Burtor Carlos Avila, Elizabeth Duncan, John McBridd INFORMATION SERVICES  David Cur  Carlos Avila, Elizabeth Duncan, John McBridd INFORMATION SERVICES  Pavil Cur  Shelley Separovich, Lyle Hazta  Albert Tyshle Josh Wittnie  Josh Wittnie  Albert Tyshle Josh Wittnie  Nezmin Blue Scott Thomat  PROCUREMENT  Norma Cantt Casey Tage Austin Benson Jasen Eliot Benson Jasen Eliot Benson Jasen Eliot Brandon Burtor  Rocaey Tage Austin Benson Jasen Eliot Benson Jasen Eliot Brandon Burtor  Rocaey Tage Austin Benson Jasen Eliot Benson Jasen Eliot Brandon Burtor  Rocaey Tage Austin Benson Jasen Eliot Brandon Burtor  Jasen Eliot Brandon Burtor  Jasen Eliot Brandon Burtor  Rocaes Tage Austin Benson Jasen Eliot Brandon Burtor  Jasen Eliot Brandon Burtor  Jasen Blandon  Rocaes Tage  Austin Benson  Jasen Eliot Brandon Burtor  Jasen Blandon  Rocaes Tage  Austin Benson  Jasen Eliot Brandon Burtor
Senior Manager – Security Manager – Ballpark Event Operations. Oordinator – Ballpark Operations. Oordinator – Ballpark Operations. Oordinator – Ballpark Operations. Oordinator – Ballpark Operations. Coordinator – Events. Operations. Oordinator – Events. Oordinator – Events. Oordinator – Events. Oordinator – Events. Manager – Facility Services. Head Groundskeeper. Assistant Head Groundskeepers. Building Ietertricians. Building Ietertricians. Building Plumbers. Roof Operations. Maintenance Specialist. HVAC Technicians. Concrete Technician. Security. Daryl Chadderdon Administrative Assistant – Security. Administrative Assistant – Engineering & Mainten Senior Manager – Housekeeping. Manager – Housekeeping. Manager – Housekeeping. Manager – Housekeeping. Manager – Systems Administrativo. Developer. Senior Developers. Sesiori Developers. Systems Administrativo. Developer. Manager – Audio & Video Engineering. Video Maintenance Technician.  Senior Director – Procurement. Procurement Manager/Buyer Procurement Manager/Buyer Procurement Massistant Buyer Procurement Assistant Buyer Procurement Assistant Buyer	David Curr  David Curr  Oliver Roj  Justin Stolmeie  Shelley Separovich, Lyle Hazie  Ben Nakamure  Dexter Clostermar  Albert Tyshle  Josh Wittnie  Yezmin Blue  Scott Thomat  PROCUREMENT  Norma Cantt  Casey Tage  Austin Benson  Jean Elliot  Jim Rehe  Jim Rehe  Jim Rehe  Jin Rehe  Jin Rehe  John Stermann  Jean Elliot  Jim Rehe  Jim Reh  Jim Rehe  Jim Rehe  Jim Reh  Jim Reh
Senior Manager – Security Manager – Selipark Event Operations. Coordinator – Ballpark Operations. Coordinator – Ballpark Operations. Coordinator – Ballpark Operations. Coordinator – Ballpark Operations. Coordinator – Events. Event Sales Assistant. Manager – Facility Services. Head Groundskeeper. Head Groundskeeper. Building Electricians. Buil	Erik Hackmann Jack DeShaw Drew Mille  Christina Giorvas, Jordan McCiellion  Christina Giorvas, Jordan McCiellion  Rendall Collin Jonathon Arnolio  Bob Christoffersor Tim Wilsor  Tim Wilsor  Chris Corsi, Dave Randolph, Michael Winchester, Jeromey Campbel Don Henneke, Chris Hunsaker, Steve Monson, Ron Pattor Don Henneke, Chris Hunsaker, Steve Monson, Ron Pattor Chris Corsi, Dave Randolph, Michael Winchester, Jeromey Campbel Don Henneke, Chris Hunsaker, Steve Monson, Ron Pattor Chris Corsi, Dave Randolph, Michael Winchester, Jeromey Campbel Don Henneke, Chris Hunsaker, Steve Monson, Ron Pattor Christopher McDaniel  Frank Diss, Ed Mumphrey, Zac Price, Louis Newsom, Charles White, Angel Diaz, Rick Sheridar Lisa McLeoo  ance  Megan Eliot Brandon Burtor Carlos Avila, Elizabeth Duncan, John McBridd INFORMATION SERVICES  David Cur  Carlos Avila, Elizabeth Duncan, John McBridd INFORMATION SERVICES  Pavil Cur  Shelley Separovich, Lyle Hazta  Albert Tyshle Josh Wittnie  Josh Wittnie  Albert Tyshle Josh Wittnie  Nezmin Blue Scott Thomat  PROCUREMENT  Norma Cantt Casey Tage Austin Benson Jasen Eliot Benson Jasen Eliot Benson Jasen Eliot Brandon Burtor  Rocaey Tage Austin Benson Jasen Eliot Benson Jasen Eliot Brandon Burtor  Rocaey Tage Austin Benson Jasen Eliot Benson Jasen Eliot Brandon Burtor  Rocaey Tage Austin Benson Jasen Eliot Brandon Burtor  Jasen Eliot Brandon Burtor  Jasen Eliot Brandon Burtor  Rocaes Tage Austin Benson Jasen Eliot Brandon Burtor  Jasen Eliot Brandon Burtor  Jasen Blandon  Rocaes Tage  Austin Benson  Jasen Eliot Brandon Burtor  Jasen Blandon  Rocaes Tage  Austin Benson  Jasen Eliot Brandon Burtor

# FRONT OFFICE DIRECTORY (continued)

N	<b>IFR</b>	CH	ΔN	IDI	ISI	NG

WENCHANDIO	1114
Senior Director – Retail Operations	Julie McGillivray
Senior Director – Retail Operations	
Director - Retail Merchandising	
Manager - Game Used & Memorabilia/Sr. Buyer	Shawn Wert
Manager - Retail Marketing/Buyer	Mary Beeman
Manager - Distribution Center	Jordan Seiher
Manager - Safeco Field Team Store Manager - Safeco Field Souvenirs	Kelly Walsh
Manager - Safeco Field Souvenirs	Seth Wyler
Managers - Team Store	Jonald Darnbrough, Yuko Iwahashi, Bhys Stanley, Tashina Willard
Assistant Buyer - Merchandise	Caitlin Finnegan
Assistant Buyer - Merchandise Assistant Manager - Safeco Field Team Store Assistant Manager - Distribution Center	Sean Guinev
Assistant Manager - Distribution Center	Trevor Weimer
Merchandise Assistant	Caitlin Finnegan
	9
TICKET SERVI	
Senior Director – Ticket and Parking Operations	Malcolm Rogel
Director – Ticket Services	Jennifer Sweigert
Manager – Ticket Operations	Lincoln Loeber
Director – Ticket Services Manager – Ticket Operations Manager – Box Office	Bob Brunner
Coordinator – Ticket Services	Tracy Koletzky
Coordinator – Ticket Services	
Supervisor – Parking Operations	Jerry Johnson
Assistant Supervisor – Parking Operations	Steve Mitchell

# 2017 PUBLIC RELATIONS DIRECTORY AMERICAN LEAGUE

Team	Contact	Area Code	Office	Direct
Baltimore	Kristen Hudak	410	547-6100	547-6159
	Jim Misudek	410	547-6100	547-6106
Boston	Kevin Gregg	617	226-6000	226-6759
	Abby DeCicco	617	226-6000	226-6214
Chicago	Bob Beghtol	312	674-1000	674-5303
	Ray Garcia	312	674-1000	674-5306
Cleveland	Bart Swain	216	420-4238	420-4386
	Court Berry-Tripp	216	420-4238	420-4391
Detroit	Ron Colangelo	313	471-2000	471-2024
	Chad Crunk	313	471-2000	471-2092
Houston	Gene Dias	713	259-8000	259-8985
	Steve Grande	713	259-8000	259-8990
Kansas City	Mike Swanson	816	921-9000	504-4713
	Mike Cummings	816	921-9000	504-4368
Los Angeles	Tim Mead	714	940-2000	940-2003
	Eric Kay	714	940-2000	940-2173
Minnesota	Dustin Morse	612	659-3400	659-3472
	Mitch Hested	612	659-3400	659-3473
New York	Jason Zillo	718	579-4460	579-4515
	Michael Margolis	718	579-4460	579-4503
Oakland	Mike Selleck	510	638-4900	563-2233
	Zak Basch	510	638-4900	563-2236
SEATTLE	Tim Hevly	206	346-4000	346-4402
	Kelly Munro	206	346-4000	346-4401
	Fernando Alcalá	206	346-4000	346-4404
	Ryan Hueter	206	346-4000	346-4403
Tampa Bay	Dave Haller	727	825-3137	825-3485
	Craig Vanderkam	727	825-3137	825-3473
Texas	John Blake	817	273-5203	273-5208
	Rich Rice	817	273-5203	273-5204
Toronto	Jay Stenhouse	416	341-1303	341-1248
	Mal Romanin	416	341-1303	341-1249
MLB	Pat Courtney	212	931-7800	931-7878
	Mike Teevan	212	931-7800	931-7879

# **NATIONAL LEAGUE**

Team	Contact	Area Code	Office	Direct
Arizona	Josh Rawitch	602	462-6500	462-6746
Atlanta	Brad Hainje	404	522-7630	614-1307
Chicago	Peter Chase	773	404-2827	404-4021
Cincinnati	Rob Butcher	513	765-7000	765-7090
Colorado	Warren Miller	303	312-2325	312-2326
Florida	Matt Roebuck	305	626-7400	626-7476
Los Angeles	Joe Jareck	323	224-1500	224-1549
Milwaukee	Mike Vassallo	414	902-4500	902-4473
New York	Jay Horwitz	718	507-6387	565-4330
Philadelphia	Greg Casterioto	215	463-6000	218-5297
Pittsburgh	Jim Trdinich	412	323-5000	325-4728
St. Louis	Brian Bartow	314	345-9600	345-9313
San Diego	Shana Wilson	619	795-5000	795-5261
San Francisco	Matt Chisholm	415	972-2000	972-2441
Washington	Amanda Comak	202	640-7000	640-7417





Mariners Chairman and Chief Executive Officer John Stanton

# **OFFICERS**



#### JOHN STANTON

#### Chairman & Chief Executive Officer

John Stanton was named Chairman and Chief Executive Officer on Aug. 19, 2016. Stanton joined the Mariners ownership group in December of 2000, and became a member of the Board of Directors in 2016.

Born in Seattle and raised in Bellevue, WA, Stanton is considered a wireless industry pioneer, co-founding three national wireless operators in the United States over the past four decades.

He is currently Chairman of the Trilogy Partnerships, a private investment firm, and also serves on the boards of Columbia Sportswear, Microsoft Corporation and Costco Wholesale Corporation. He is Chairman of Year Up (a non-profit program for youth in Seattle), and a member of the board of the Institute for Health Metrics and Evaluation, after previously serving as chair (or co-chair) of the boards of Whitman College, the Business Partnership for Early Learning, the United Way of King County campaign, the Washington Roundtable and the Regional Transportation Commission.

John and his wife Terry Gillespie currently own indirect interests in the Tacoma Rainiers (AAA Pacific Coast League) and in the Walla Walla Sweets and Yakima Pippins of the West Coast Collegiate Baseball League. He has been active in youth baseball in the area for over 15 years.

John earned a B.A. from Whitman College (Walla Walla, WA) and an MBA from Harvard Business School. John and Terry have two grown sons.



## **KEVIN MATHER**

#### **President & Chief Operating Officer**

Kevin Mather was named Seattle Mariners President and Chief Operating Officer on Feb. 1, 2014.

Mather joined the Mariners in 1996 as the Vice President of Finance and Administration. He was promoted to Executive Vice President of Finance and Ballpark Operations in 1999.

In 2016, Mather was named to Commissioner Rob Manfred's Long-Term Strategic Planning Committee, Revenue Sharing Definitions Committee and the

chairman of the Internal Audit Committee. During his career with the Mariners, Mather worked closely with executives and members of the ownership group who served on key Major League Baseball committees to address issues of league-wide concern including finance & compensation, MLB's long-term investment fund and insurance coverages.

Prior to the Mariners, Mather worked for the Minnesota Twins from 1989-1996 where he served as Director and then Vice President of Finance. Before his career in baseball, Mather was with the Certified Public Accounting firm of Deloitte, Haskins & Sells for four years, and The Pohlad Companies of Minneapolis for one year.

Mather grew up listening to Bob Uecker as a Milwaukee Brewers fan in Madison, Wisconsin. He is a 1984 graduate of the University of Wisconsin where he received his B.A. degree in accounting and risk/insurance. He is on the Executive Board of Junior Achievement of Washington. His hobbies include his family, golf and his two dogs.

He and his wife Shannon live in Issaquah and have three grown sons: J.P., David and Steven.

#### OFFICERS (continued)



# HOWARD LINCOLN Chairman Emeritus

A key player in the formation of the ownership group that saved the Mariners for Seattle in 1992, Howard Lincoln served as Chairman and Chief Executive Officer from Sept. 27, 1999 to Aug. 19, 2016, when he was named Chairman Emeritus. His service was recognized with the Seattle Mariners Franchise Achievement Award in 2016. Lincoln continues as a member of the board of directors.

On Feb. 14, 2000 Lincoln retired from his position as chairman of Nintendo of America, Inc. to devote his full efforts to the Mariners. Lincoln joined Nintendo as

its senior vice president and general counsel in January 1983. In February 1994, he was elected to the board of Nintendo of America, Inc. and appointed chairman of the company.

Philanthropy plays an important role in Lincoln's life. In addition to his strong support of the Mariners Care Foundation, he is a former chairman of the Children's Hospital Foundation. He was the Campaign Chair of United Way of King County's 2003/04 Annual Campaign. Lincoln is a board member of The Washington Roundtable.

Lincoln is a graduate of the University of California at Berkeley, and holds a law degree from Boalt Hall, the University of California School of Law. Following graduation from law school, Lincoln served as a Lieutenant in the U.S. Navy Judge Advocate General's Corps from 1966 to 1970. He practiced law in Seattle from 1970 to 1983. He and his wife, Grace, reside on Mercer Island. Their son, Brad, and his wife, Kim, have two children: Ethan and Benjamin.



# JOHN ELLIS Chairman Emeritus

A life-long resident of the Seattle area, John Ellis led the efforts to keep Major League Baseball in the Pacific Northwest. Upon transfer of the Mariners franchise to the new ownership group, Ellis became its first chairman and CEO, serving from June 29, 1992 until September 27, 1999, when he was named Chairman Emeritus. Ellis continues as a member of the Mariners Board of Directors.

During the seven full seasons of his tenure, the Mariners only finished below .500 once, while winning two Division titles and narrowly missing a third. Com-

munity and fan support improved enormously – attendance grew from 1,651,398 in 1992 to 3,507,975 in 2001. The greatest accomplishment under his leadership was the construction of our world-class ballpark, Safeco Field.

His service was recognized with the Seattle Mariners Franchise Achievement Award in 2016.

Ellis has served variously on the MLB Executive Council, the International, Ownership and Compensation & Finance Committee and he chaired the Baseball Endowment Limited Partnership (BELP) Committee.

John started his career as a lawyer with Perkins Coie in 1953 (where he is now of counsel). He then joined Puget Sound Power & Light Company (now Puget Sound Energy) in 1970, where he served variously as President, C.E.O. and Chairman until his retirement in 1993. During his utility career he served nationally as Chair of the Edison Electric Institute, and the Electric Power Research Institute.

Although a loyal Husky, he was also Chair of the Board of Regents of Washington State University and Seattle University, uniquely at the same time. He and his wife, Doris, have 4 children and 8 grandchildren – all Mariners fans.

# **BASEBALL OPERATIONS**



#### **JERRY DIPOTO**

# Executive Vice President & General Manager, Baseball Operations

Jerry Dipoto (dih-POH-toe) was named as the ninth General Manager in Seattle Mariners history after being hired on Sept. 28, 2015.

In his first months on the job, Dipoto completely remade the Mariners Major League roster, as well as revamping the Mariners Major League staff, scouting and

player development departments. From his hiring to Feb. 9, 2017, Jerry and his staff

completed a MLB-high 39 separate trades (involving 99 players), including 13 trades (involving 35 players) from the end of the 2016 season to Feb. 9.

The reshaping of the roster and minor league system resulted in the 2016 Mariners organization playing 927 total games (at all levels) and only one -- the final regular season game for the big league club -- not having playoff implications.

The Mariners were in the race through 161 games, and each of the seven minor league affiliates advanced to the postseason.

the seven minor league affiliates advanced to the postseason.

Prior to being hired by Seattle, Dipoto was working as a Special Assistant for the Boston Red Sox.

He joined the Sox after resigning from his position as the Los Angeles Angels General Manager on July

1, 2015. Dipoto was the Angels GM from Oct. 29, 2011-July 1, 2015, helping guide the club to the American League West title in 2014, finishing with the most wins (98) in the Majors. Notable acquisitions during his Angels tenure included trades for All-Stars Huston Street, Zack Greinke, David Freese and Hector Santiago, and the free agent signings of Albert Pujols (2011) and C.J. Wilson (2011).

A veteran of 15 seasons as a baseball executive, he got his start immediately after retiring as a player in 2001. He was a special assistant for the Colorado Rockies (2001-02), followed by two seasons working in the scouting department for the Boston Red Sox (2003-04). He returned to the Rockies as the Director of Player Personnel (2005) and then moved to the Arizona organization as Vice President of Player Personnel (2006-10) and was appointed the Diamondbacks interim General Manager on July 1, 2010. he spent the 2011 season as the D-Backs Sr. VP of Scouting and Player Development.

Dipoto appeared in 390 Major League games, all in relief, with the Indians (1993-94), New York Mets (1995-96) and Colorado Rockies (1997-2000). The right-handed pitcher compiled a career 27-24 record with 49 saves and a 4.05 ERA prior to retiring during spring training in 2001 with a bulging disc in his neck.

He was originally selected by the Cleveland Indians in the 3rd round of the 1989 June Draft out of Virginia Commonwealth University (Richmond, VA). Dipoto led the Rams to their first appearance in the NCAA Tournament in 1988 and remains in the top 10 in VCU history in several pitching categories. Dipoto played high school baseball at Toms River High School North in New Jersey.

Jerry and his wife, Tamie, reside in Mercer Island, WA. They have two daughters: Taylor and Jordan, and one son, Jonah.

Ocattic mariner	, Citio
Lou Gorman	1977-80
Dan O'Brien	1981-83
Hal Keller	1984-85
Dick Balderson	1986-88
Woody Woodward	1988-99
Pat Gillick	2000-03
Bill Bavasi	2004-08
Jack Zduriencik	2009-15
Jerry Dipoto	2015-

Seattle Mariners GMs

#### 

**JERRY DIPOTO CAREER TIMELINE** 

2015-current...Mariners Executive Vice President & General Manager of Baseball Operations (hired Sept. 28, 2015)



#### **JEFF KINGSTON**

#### Vice President & Assistant General Manager

Jeff Kingston is entering his eighth full season with the Mariners, his second since being promoted to Vice President & Assistant General Manager of Baseball Operations on Oct. 29, 2015. He was originally hired by Seattle as Assistant General Manager on Sept. 17, 2009.

Jeff assists Jerry Dipoto in all player acquisitions, contract negotiations and player evaluations while overseeing the Player Development department. Last season, all seven of the Mariners minor league affiliates advanced to the postseason.

He's also actively involved with Major League roster, payroll and budget management.

Jeff played a key role in the construction of the Mariners new facility in the Dominican Republic and the remodeled Spring Training complex in Peoria, AZ.

Kingston spent nine seasons (2001-09) working with the San Diego Padres. Jeff was originally hired by the Padres as an intern in the corporate development department in the summer of 1999. After spending 2000 working for an Internet company, he returned to the Padres in 2001 as an Assistant to the Director of Player Development. He was promoted to Director of Baseball Operations in Nov. 2002, a position he held until being hired by the Mariners.

Jeff is a 1999 graduate of Dickinson College in Carlisle, PA, where he earned a degree in economics. He is married and has three children.



# JUSTIN HOLLANDER

Director, Baseball Operations

Justin Hollander is in his first full year with the Mariners after being hired as the team's Director of Baseball Operations on September 23, 2016.

In his current role, Justin assists Jerry Dipoto and Jeff Kingston with player procurement, negotiations of Major League contracts, arbitration, 40-man roster composition and baseball statistical research.

Prior to joining the Mariners, Justin spent the previous nine seasons in the Los Angeles Angels front office, serving several different roles in the Angels baseball

operations department.

He began his career with the Angels in January, 2008, as a player development & scouting assistant. In that role, he worked closely with department heads in several different aspects of baseball operations, including arbitration, research and advance scouting. He was promoted to Director, Baseball Operations in 2012 and served as the Director, Player Personnel in 2016.

Prior to his time with the Angels, Hollander worked for one year as an associate attorney with the Ducker Spradling Metzger & Wynne Law Corporation in San Diego and as a statistical stringer for MLB. com (2005-08).

A native of Dayton, OH, Hollander is a 2001 graduate of Ohio State University (B.S., business administration and marketing) and received his law degree from the University of San Diego in 2004.

Justin, and his wife Whitney, reside in Seattle with their son, Elliott and daughter, Lucy.



#### **JOE BOHRINGER**

#### Special Assistant to the General Manager

Joe Bohringer was named to his current position on Oct. 29, 2015. This season will be his 28th year in professional baseball.

He spent the previous four seasons (2012-2015) as the Chicago Cubs Director of Professional Scouting. Joe served as a pro scout for the Arizona Diamondbacks (2006-11) where he evaluated professional players at all levels and assisted with crosschecking amateur players for the Arizona drafts in 2009 & 2010. He previously spent five seasons as an area scouting supervisor for the Seattle Mariners from

2002-06, first in California and then in the upper Midwest. Before beginning his scouting career, he spent three seasons as Senior Manager of Player Development for the Los Angeles Dodgers (1998-2001). Prior to joining the Dodgers, Joe worked with minor league clubs in Buffalo, New York and Ottawa.

Joe graduated from the Massachusetts Institute of Technology in 1993 with a business degree from MIT's Sloan School of Management and began his baseball career with internships with the New York Yankees and Pittsburgh Pirates while a student at MIT.

He resides in Western Springs, IL, with his wife, Kathleen and daughter, Lauren.



## **ROGER HANSEN**

#### Special Assistant to the General Manager

Roger Hansen was named to his current position on Sept. 12, 2011. Prior to his promotion, he spent the previous 18 years working in Mariners player development, and an additional three seasons as a player in the Mariners minor league system.

Hansen spent nine seasons (2003-2011) as the Mariners Catching Coordinator, overseeing catching throughout the Seattle minor league system.

He was the Mariners bullpen coach in 1992, spending the season as the youngest coach in the Majors. Roger returned to the Major League coaching staff on Aug. 9, 2010 and remained through the end of the 2010 season as the interim bench coach.

Roger spent the 1998-2001 seasons as the Major League catching instructor for the Orix Blue Wave organization in Japan.

Hansen originally signed as the Royals second-round selection in the 1980 June Draft, and spent the final three seasons of his professional career in the Mariners minor league system. In all, he played nearly 900 minor league games, and was a career .272 hitter.

Roger, his wife Lynn, and their two children reside in Stanwood, WA. He graduated from Rio Mesa High School in Camarillo, Calif., in 1980.



# **TOM McNAMARA**

# Special Assistant to the General Manager

The 2017 season will be Tom McNamara's first as a Special Assistant to the General Manager.

Tom was promoted to his new role on Sept. 2, 2016 and is responsible for continuing to scout amateur players in preparation for the annual June draft, but will now also evaluate professional players and be used to scout players around the globe.

McNamara spent eight seasons as the Mariners Director of Amateur Scouting after being named to the position on November 10, 2008. McNamara has overseen the

club's last eight drafts that have produced 23 Major League players including Kyle Seager (2009), James Paxton (2010), Mike Zunino & Edwin Diaz (2012).

McNamara was the recipient of the 2015 A.B. "Turk" Karam Award, as voted by New York city area scouts. McNamara was previously an Area Scout for the Mariners from 1994-2000, covering the Northeast. McNamara signed with the Mariners in 1988 as a non-drafted free agent and played one year in the Northwest League with the Bellingham Mariners.

Following his playing career, McNamara spent three years coaching baseball at Rockland Community College in Suffern, NY. McNamara has 21 years scouting experience. He spent three years working in Milwaukee – two years as an Area Scout (2001-02) and one year as the East Coast Supervisor (2008). McNamara also spent four years as a Professional Scout with the San Diego Padres. McNamara signed several Major League players including All-Star first baseman Prince Fielder.

In 1988, McNamara graduated from Dominican College in Blauvelt, NY with a Bachelor of Arts degree in Humanities. As a center fielder he set the NY State College record for most stolen bases in a season with 71 in 1988. He is a member of the Rockland Community College and Dominican College Athletic Hall of Fame.

McNamara grew up in Pearl River, NY. He has one son, Martin, and currently resides in New York City.



# **TOM ALLISON**

#### Vice President, Scouting

Tom Allison is in his fifth season with the Mariners, his second in his current role of overseeing all three branches of the Mariners scouting operation. Tom was originally hired as the Mariners Director of Professional Scouting on Sept. 26, 2012. Allison has over 21 years of scouting experience.

In his current role, Tom oversees all aspects of the Mariners scouting operation: Professional, Amateur and International.

Before joining the Mariners, Allison served as a Regional Crosschecker for the Boston Red Sox amateur scouting department (2011-2012). Prior to that, he was the Director of Scouting for the Arizona Diamondbacks (2007-10), where he oversaw several top draft classes, including the 2009 draft that was tabbed by *Baseball America* and ESPN.com as the No. 1 draft in MLB.

Allison's extensive scouting background also includes seven seasons as a Regional Crosschecker for the Milwaukee Brewers (2000-06), and 10 years in the New York Mets organization as an Area Scouting Supervisor (1996-99) and Assistant Scouting Director (1995-96).

Allison played and coached in the Mets minor league system from 1990-94.

Allison graduated from Chapman University (Orange, CA) with a BA in legal studies. He played college baseball at Loyola Marymount University, and was a member of the Lions squad that advanced to the 1986 College World Series. A Northwest native, Allison grew up in the Vancouver (WA) area. He currently resides in Phoenix, Ariz., with his wife, Katie, and children Lyndi (12) and Teagan (8).



#### **SCOTT HUNTER**

#### **Director, Amateur Scouting**

Scott Hunter was promoted to Director, Amateur Scouting for the Mariners on Sept. 26, 2016.

He spent the previous three seasons (2014-2016) as the Mariners international cross checker. Overall, Hunter has over 22 seasons in professional baseball.

Prior to joining the Mariners, Hunter spent 10 seasons as a coach or scout in the New York Mets organization, including four years as a northeast regional scouting supervisor and crosschecker from 2009 - 2013. Hunter was a coach with A Brooklyn

in 2006 and rookie Gulf Coast League Mets in 2005. He also served as an area scout for the Mets in the Delaware, Maryland, New Jersey, New York and Pennsylvania areas from 2004 - 2009.

After being named a USA Today All American as well as a Gatorade All American in 1993, Hunter was selected by the Los Angeles Dodgers in the 5th round of the 1993 MLB First-Year Player Draft out of Northeast High School (Philadelphia, PA). He played nine seasons in the minor leagues, primarily as an outfielder, from 1994 – 2002 in the Dodgers (1994-95), Mets (1995-99 & 2001-02), Expos (1999-2000), Indians (2000) and Orioles (2002) organizations.

Scott and his wife, Kari, have two sons, Cade and Grant.



# **TIM KISSNER**

#### Director, International Operations

Tim Kissner was named Director, International Operations for the Mariners on Oct. 29, 2012. He is responsible for overseeing all aspects of the Mariners international scouting operation, including all international scouts, and works hand-inhand with the Mariners Player Development Department once international players are signed.

Kissner has over 18 years of scouting experience. He spent the 2011-2012 seasons as the Chicago Cubs West Coast crosschecker. He worked for the Philadelphia

Phillies from 2000-2010, including working as the Pacific Rim coordinator from the end of the 2008 season through the 2010 season. Kissner had also scouted the Northwest and Southern California for the Phillies. He began his scouting career with the Cleveland Indians as an area scout in 1999-2000.

Kissner, who resides in Kirkland, WA, played baseball at Oregon State University, where he graduated in 1994. He is a native of Juneau, Alaska.



# **ANDY McKAY**

#### **Director, Player Development**

Andy McKay was named Director of Player Development on Oct. 21, 2015.

He is responsible for overseeing all aspects of the Mariners minor league system, including roster management and skills development.

In 2016, his first season overseeing player development, the Mariners seven minor league affiliates combined for a 451-314 (.590) record, all seven advanced to the postseason and two (AA Jackson and AZL Mariners) claimed league titles.

McKay was the Peak Performance Coordinator for the Colorado Rockies minor league system from Sept. of 2012 until being hired by Seattle.

Prior to joining the Rockies, Andy was the Head Baseball Coach at Sacramento City College for 14 seasons (1999-2012). He compiled a record of 427-205-2 (.675) with 8 League Titles, and finished in the top-3 in the State of California 3 times, including 1 State Championship. He was the Assistant Coach at Sacramento City College from 1994-1998, after spending one season as a Player/Coach at the Univ. of Tampa in 1993. Tampa won the Division II National Title in his only season there.

McKay has also coached in the summers in the Cape Cod League and the Northwoods League.

Andy, a Sacramento native, is a graduate of Del Campo HS (Sacramento), Sacramento City College and Sacramento State University. He earned his MBA in Organizational Behavior Studies from Sacramento State in 1996.

In addition to coaching at Sacramento City College, McKay taught classes in Physical Education and Business.

McKay and his wife, Anne, have two children: Hank and Gabrielle.



# **JACK MOSIMANN**

#### Director, Major League Operations

Jack Mosimann was promoted to Director, Major League Operations prior to the 2017 season.

In his new role, Jack is responsible for serving as the liaison between the Major League team, manager, coaches and staff and the front office. He also oversees clubhouse operations and video operations.

Jack was the Mariners Player Development assistant from February, 2013, until being promoted to his current position. In 2016 the Mariners seven minor league

affiliates combined for a 451-314 (.590) record, all seven advanced to the postseason and two (AA Jackson and AZL Mariners) claimed league titles. He began his Mariners career in March, 2012, as the Clinton LumberKings' video coordinator.

A native of Lee's Summit, MO, Jack graduated from Kansas State University in 2011 with a B.A. in finance. He resides in Seattle.



# **JESSE SMITH**

## **Director, Quantitative Analysis**

Jesse Smith was promoted to Director, Quantitative Analysis prior to the 2017 season.

In his current role, he is responsible for leading the Mariners baseball analytics group and devising strategy and research to maximize the information available to the team and turn it into strategies to assist with player acquisition, development and on field advantage for the Major League club.

Jesse began his career with the Mariners as an intern in the baseball operations department in Feb., 2012. He was hired full-time as Baseball Operations Quantitative Analyst in Oct., 2012 and spent four years in that role prior to being promoted to Manager of Analytics in April, 2015.

A Seattle native, Smith graduated from the University of Chicago in 2008. After spending 2009 working in the cognitive psychology research lab at the University of Chicago, he spent two years founding and running a concert promotion company based in Portland, OR, that operated in 20 cities.

He resides in Seattle.



# **RON SPELLECY**

#### **Director, Team Travel**

Ron Spellecy is in his 20th season with the Mariners, after joining the club in December 1997. As Director of Team Travel, Spellecy is responsible for planning and implementing all of the club's travel requirements, travels on every trip and is responsible for Seattle's spring training camp in Arizona, including the spring training schedule.

Spellecy was previously Executive Director of the Lake Tahoe Visitors Authority in South Lake Tahoe. Prior to that, he was VP of Sales and Marketing with the

Phoenix Convention and Visitors Bureau for eight years (1988-96). Spellecy spent 20 years with Westin Hotels, including working at the Westin Seattle from 1982-1988.

Spellecy, a Spokane, WA, native, graduated from Washington State University with a BA in communications in 1968. He resides in Kirkland, WA, with his wife, Cynthia. He has two adult sons: Sean and Ryan, and three grandchildren.



# KEN GRIFFEY JR. Special Consultant to the Franchise

Ken Griffey Jr., a 2016 inductee into the National Baseball Hall of Fame, was named Special Consultant to the Franchise in 2011. He assists in numerous areas of the Mariners operations including, but not limited to, Major League Baseball Operations, player development, minor league system, marketing, broadcasting and community relations. In each of the past five springs (2011-2016), he has spent time working with Mariners outfielders and minor league players at Spring Training, a role he will fill again this year.

Ken has always been active in the community. The Ken Griffey Jr. Family Foundation supports local, regional and national causes, including the Boys and Girls Clubs of America and the Children's Hospital in Seattle, Orlando, Cincinnati and elsewhere. He's on the National Board of Directors for the Boys and Girls Clubs of America, and has been honored by a variety of causes for his personal support, including the Make-A-Wish Foundation and the Baseball Assistance Team (BAT).

"Junior" was named on a record 99.3% (437 of 440) of ballots cast in his first year of eligibility for the Hall of Fame. His election was announced on Jan. 6, 2015, and he was inducted on July 24, 2016. His No. 24 was retired at all levels of the Seattle organization in a pre-game ceremony on Aug. 8, 2016, the first number ever retired by the franchise. (Jackie Robinson's No. 42 has been retired by all of baseball).

Griffey was selected first overall in the June 1987 draft by the Mariners and less than two years later, at age 19, he was in center field on Opening Night in 1989. He had a 22-year MLB career with the Mariners (1989-1999, 2009-2010), Cincinnati (2000-2008) and Chicago-AL (2008).

Griffey was elected to the Mariners Hall of Fame in 2013, and to the Reds Hall of Fame in 2014.

Griffey retired from baseball on June 2, 2010. Among his achievements: 1997 American League MVP (unanimous selection) and RBI leader; 13-time All-Star; 10-time Gold Glove winner; 7-time Silver Slugger winner; 4-time AL home run leader; 3-time MLB All-Star Home Run Derby champ; 630 career home runs. Ken is near the top in every offensive category in the Mariners record book.

In 1999, he was one of 30 players named to the All-Century Team, a roster of the greatest players at each position in the history of MLB.

Griffey resides in Orlando, FL, with his wife, Melissa and their three children: Trey, Taryn and Tevin. Trey graduated from the Univ. of Arizona where he played football for four seasons, and Taryn plays college basketball at the U. of A.

# **MARINERS MEDICAL STAFF**

#### E. Edward Khalfayan, MD, Medical Director

**Dr. Ed Khalfayan** has been the Mariners Medical Director and Orthopedic Surgeon since 2006. He specializes in sports medicine and arthroscopic surgery. Dr. Khalfayan is a clinical instructor at the University of Washington School of Medicine and is an editorial reviewer for the American Journal of Sports Medicine. He is also the head team physician and has been an orthopedic surgeon for the NFL Seattle Seahawks since 1996. Dr. Khalfayan did his pre-medical education at Boston College, and graduated from St. Louis University School of Medicine.

#### Mitchel Storey, DO, Team Physician

**Dr. Mitch Storey** has been a Mariners team physician since 1985. He specializes in non-surgical treatment of throwing and other sports injuries. Dr. Storey is a founding member of the American Medical Society of Sports Medicine, past president of the American Osteopathic Association of Sports Medicine, and a member of the Professional Baseball Team Physicians Association. Dr. Storey earned his medical degree from the Philadelphia College of Osteopathic Medicine.

# **EXECUTIVES**



#### **BOB AYLWARD**

# Executive Vice President, Business Operations & Chairman, NW Sports Net LLC

Bob Aylward was promoted to his current position as Executive Vice President, Business Operations & Chairman, NW Sports Net LLC (the regional sports network ROOT SPORTS NW) on February 1, 2014.

A veteran of over 40 years in Major League Baseball, Bob joined the Mariners in June 1997 as Vice President of Business and Sales. He was promoted to Ex-

ecutive Vice President in December 1999. Aylward is responsible for the Mariners revenue producing efforts, including corporate sponsorships, ticket sales, signage and advertising sales, as well as having oversight of the Mariners communications and broadcasting departments. Additionally, he chairs the board of directors for the Mariners regional sports network. Bob was instrumental in the acquisition of ROOT SPORTS NW in 2013.

He currently serves on the Board of Directors for the non-profit organization Washington Global Health Alliance and the Metropolitan Seattle Chamber of Commerce.

Before the Mariners, Aylward served as business affairs consultant with the Tampa Bay Rays for two years, planning and developing the team's marketing, sales and broadcasting. Concurrently, he was also President of Entertainment, Sports and Facilities Associates, Inc., which specialized in services to sports teams, broadcasting entities and new facility design.

Prior to Tampa Bay, he spent 17 years with the Baltimore Orioles, including the last 10 as vice president of business affairs. Aylward oversaw the Orioles marketing, sales and broadcasting efforts and was deeply involved with the architects in the design and construction of Oriole Park at Camden Yards. He began his career with the Orioles in 1976 as an intern in the ticket office.

A native of Pace, MS, Aylward is a graduate of Vanderbilt University and also attended Ohio University's graduate program for sports administration.

Aylward resides in Mercer Island, with his wife, Elizabeth. They have two daughters, Laura and Caitlin.



# TIM KORNEGAY

# **Executive Vice President, Finance**

Tim Kornegay is in his 23rd season with the Mariners, his first since being promoted to Executive Vice President, Finance, on Jan. 12, 2017.

Tim was promoted to Sr. Vice President, Finance in October, 2014. He was promoted to Vice President, Finance in 2004.

His responsibilities include managing the club's financial reporting, budgeting, banking, tax return and projections. Tim also manages the Mariners relationship with Centerplate, Safeco Field's concessionaire, and is responsible for the operations of

the ticket office and parking garage and now oversees the merchandising and procurement departments.

Kornegay was originally hired in February 1995 as the club's Director of Strategic Planning as the team

planned to develop Safeco Field. He was promoted to Controller in 1997.

Prior to joining the Mariners, Tim worked as a manager in Cooper & Lybrand's Convention, Sports and Leisure practice. He was the controller for a private development company in Texas prior to that.

A native of St. Louis, MO, Tim graduated from the University of Illinois with a degree in accounting. He resides in Bellevue with his wife, Beth, and children, Ted and Jane.



#### RANDY ADAMACK

#### **Senior Vice President, Communications**

Randy Adamack has been with the Mariners for 40 of their 41 seasons. He was promoted to Sr. Vice President of Communications in January 2013 after serving as Vice President of Communications since September 1990. Adamack directs the club's broadcasting, public information and public relations efforts, and serves on the board of ROOT SPORTS NW.

Randy was honored with the Fishel Award for Public Relations Excellence in December 2005. The award goes to the "active, non-uniformed representative of

Major League Baseball whose ethics, character, dedication, service, professionalism and humanitarianism best represent the standards propounded by Robert O. Fishel."

In 2001, Adamack organized the local efforts for Major League Baseball's All-Star Week in Seattle.

Adamack joined the Mariners in 1978 as director of public relations and was promoted to director of marketing in 1983. In 1987, he was named senior director of communications.

A native of Conneaut, OH, Randy served the Cleveland Indians as director of public relations from 1975-78. Following his 1973 graduation from Wittenberg University in Springfield, OH, he attended the sports administration graduate program at Ohio University.

Adamack and his wife, Morgan, live in Seattle. He has a daughter, Elizabeth, and a son, Joe.



## **JOE CHARD**

# Vice President, Corporate Business & Community Relations

Joe Chard is in his 27th season with the Mariners, his 16th since being promoted to Vice President of Corporate Business & Community Relations in December 2001. Chard oversees the Mariners corporate sponsorship and radio sales, as well as all aspects of the Mariners community relations efforts.

Chard was originally hired as Director of Community Relations by the club in September 1990. He was instrumental in establishing Mariners Care, the club's

non-profit foundation, which has become a national model. Last season Mariners Care provided over \$1 million to local charities, thousands of tickets to Mariners games and hundreds of personal visits by players to hospitals, schools and youth organizations throughout the Northwest. Joe was promoted to Director of Corporate Business in 1998, and to Director, Corporate Business & Community Relations in 2000.

Prior to joining the Mariners, Chard was Executive Director of the Cystic Fibrosis Foundation of Washington. A Seattle native, Chard graduated from Carroll College in Montana. He resides in Seahurst, Wash., with his wife. LisaJo. He has a daughter. AshLee, and a son. Creed.



# **DAVE CURRY**

## **Vice President, Information Services**

Dave Curry is in his 20th season with the Mariners, his 10th since being promoted to VP, Information Services in December 2007. His responsibilities include overseeing all the technology needs for the Mariners facilities, including the data and phone networks, computers and applications, PBX and IP phone systems, and the audio and video systems. Curry was originally hired in March 1998 as the club's Network Manager to help design and build Safeco Field's technology infrastructure as well as update the Mariners existing computer environment. He was promoted

to Director of Information Services in 2001 and to Senior Director in 2006.

Prior to joining the Mariners, Dave began his career with AccessOne as a network and sales engineer. A native of Seattle, Dave attended the University of Nevada Reno. He resides in Snoqualmie with his wife, Trina, and their two children: daughter Delaney and son Deklan.



# **TREVOR GOOBY**

#### **Vice President, Ballpark Operations**

Trevor was named Vice President of Ballpark Operations for the Mariners on Oct. 4, 2016. He oversees all Safeco Field maintenance, operations, and capital projects, as well as security, non-baseball events, game day staff, grounds keeping and the team's sustainability operations.

Trevor was previously the Pittsburgh Pirates Sr. Director of Operations in Florida and the Dominican Republic, after originally being hired by Pittsburgh in 2004 to oversee the team's Spring Training operations in Bradenton, FL. He began his baseball

career with the Los Angeles Dodgers, spending seven years as the GM of the Vero Beach Dodgers while overseeing baseball operations at Dodgertown.

A native of Ipswich, MA, Gooby is a 1998 graduate of Emerson College where he received his B.S. in Communication and Media Studies. He and his wife, Christina, reside in Seattle. Trevor has three children: Devin, Ava and London.



#### **KEVIN MARTINEZ**

#### Vice President, Marketing

Kevin Martinez is in his 26th season with the Mariners, his 16th since being promoted to Vice President of Marketing in December 2001. Martinez oversees the Mariners marketing and promotions activities, including branding, advertising, social media, digital content creation, research, in-park entertainment, fan experience and special events. The Mariners television ad campaign has been featured nationally and recognized for advertising excellence in the sports industry by USA Today Baseball Weekly and at the ProMaxBDA Sports Media Marketing Summit and the National Sports Forum.

Martinez was originally hired as the club's Promotions Manager in 1990. He was promoted to Director of Promotions in 1993. Kevin was the Boston Celtics Director of Promotions & Special Events from 1994-96; responsibilities included planning and executing promotions and marketing for the final season in Boston Garden and the Inaugural Season in the FleetCenter, now the TD Banknorth Garden. Martinez returned to the Mariners in 1996 as Director of Marketing. Prior to joining the Mariners, Kevin worked for the ABC Television Network in New York.

A native of Edison, New Jersey, Martinez graduated from the S.I. Newhouse School of Public Communications at Syracuse University. Martinez resides in Seattle.



#### FRANCES TRAISMAN

#### Vice President, Sales

Frances Traisman is in her 22nd season with the Mariners, her 10th since being promoted to Vice President, Sales in Dec. 2007. Traisman oversees all aspects of Mariners ticket sales, including season and group tickets, suite and premium tickets, customer retention and service and analytics. She plays a key role in the planning, development, sales and marketing of ballpark enhancements including the Press Box Suite, The All-Star Club, The 'Pen and the Terrace Club Patio. Traisman works closely with Major League Baseball on online initiatives, and currently serves as a member of the league's committee exploring utilization of technology to enhance the fan experience.

Traisman began her career with the Mariners in January 1996 as a Sales Account Executive. She was promoted to Director of Ticket Sales Administration in 2002 and Sr. Director of Sales in 2004. Prior to joining the Mariners, Frances lived in Washington, D.C. and worked as Ticket Sales Manager for the US Senior Open Golf Tournament.

A native of Saratoga Springs, New York, Frances graduated from Hope College in Michigan with a degree in English and a focus in biochemistry. She resides in Seattle with her husband, Clifford, and their three sons, Quinn, Leo & Ellis, and daughter, Nora.



# **GREG MASSEY**

#### Vice President, Finance

Greg Massey is in his 20th season with the Mariners, his first since being promoted to Vice President, Finance in Jan. 2017. Greg oversees the day-to-day operations of the finance department, as well as managing the Mariners insurance, treasury, external audit and accounting functions. He also monitors the teams diversified investment portfolio.

Massey was originally hired in 1998 as Assistant Controller and was promoted to Controller in 2004. Prior to joining the Mariners, Greg worked in public accounting and private business.

Massey was born in San Francisco, California, but moved to Washington in his teens. He graduated from Washington State University (B.A., Business Administration with an emphasis in Accounting) and is a Certified Public Accountant (CPA). Massey resides in Seattle.



# **LISA WINSBY**

#### Vice President, Human Resources

Lisa joined the Mariners as Vice President of Human Resources on Nov. 28, 2016. She oversees all aspects of human resources management including strategy development and implementation, talent management and acquisition, learning and development, succession planning, employee relations, worker's compensation, total rewards, employee engagement and recognition, regulatory compliance and employee benefits, payroll and compensation administration for a full-time staff of 450, including those working internationally.

Winsby previously spent 10 years leading the human resources function of the Bartell Drug Company, starting as a Director of Human Resources in 2006. She was promoted to Vice President, Human Resources in 2007 and was named Sr. Vice President, Human Resources in 2014. Prior to Bartells, Lisa spent 9 years with MTC, a federal contractor that provides academic, technical and social skills training and job placement to young adults.

A native of Sacramento, California, Winsby has a business degree from San Francisco State University and she earned an SPHR designation in 2004. Winsby resides in Bellevue, WA.





# THE MANAGER



# **SCOTT SERVAIS (9)**

**POSITION:** Manager, former catcher

AGE: 49, turns 50 June 4 BORN: 6-4-67 in LaCrosse, WI

2016-

2012-2015

**BATTED:** Right **THREW: Right** 

NAMED MANAGER: Oct. 23, 2015

#### **MANAGING HIGHLIGHTS:**

- Led Seattle to a 86-76 (.531) record in his first season as a Major League manager.
- The Mariners improved their win total by 10 games over the 2015 club; was the 5thlargest improvement from 2015 to 2016 in the Major Leagues (Boston: 15, Cleveland: 13, Detroit and Washington: 12).
- · Became the 5th manager in club history to lead the Mariners to a .500 or better record in his first year as skipper...joined Bob Melvin (93-69, 2003), Lloyd McClendon (87-75, 2014), Don Wakamatsu (85-77, 2009) and Lou Piniella (82-80, 1993).

SEATTLE MARINERS

LOS ANGELES ANGELS

- Had the club in contention for a postseason berth until the penultimate day of the season...finished regular three games back in the wild card race despite going 16-8 in Seattle's final 24 games.
- Led the Mariners to a 18-11 record in September/

Asst. GM, Scouting & Player Development 2006-2011 TEXAS RANGERS Sr. Director, Player Development 2005 COLORADO ROCKIES Pro Scout 2003-2004 CHICAGO CUBS Roving Catching instructor 1991-2001 4 MAJOR LEAGUE TEAMS Player 1988-1991 Houston Astros Minor League Player

SERVAIS' CAREER

Manager

- October, tied for the 3rd-best winning percentage in the Majors over the final four-plus weeks of the season. · Skippered the club to a 4.00 team ERA while setting a single-season club record for
- pitchers used (32), including 13 different starting pitchers, T7th-most in franchise history. Averaged 4.74 runs per game, 6th-best in the Majors while setting a single-season club
- record for players used (54). • 2016 marked his first season as a manager at any level.
- Named the 20th manager (17th full-time) in Mariners history on October 23, 2015.

#### COACHING/PLAYER DEVELOPMENT HIGHLIGHTS:

- Prior to being hired as manager, spent 10 years (2006-2015) in high level player development positions, building and managing staffs, evaluating players, and coaching players at spring and during minor league regular season...spent four seasons (2012-2015) as Assistant General Manager, Scouting and Player Development with the Los Angeles Angels.
- Was the Texas Rangers Sr. Director of Player Development from 2006-2011.
- During time in Texas, was also responsible for instructing catchers on Rangers Major League roster.
- Worked as a pro scout for the Rockies in 2005.
- Began coaching career as the Chicago Cubs Roving Catching Instructor in 2003 and 2004.

PERSONAL: Scott Daniel Servais...pronounced 'service'...resides in Larkspur, CO...Scott and his wife, Jill, have three children: son Tyler graduated from Princeton University where he played four seasons of baseball (was drafted by the Detroit Tigers) and currently works in Seattle...daughter Jacqueline graduated from UNC Charlotte where she played volleyball; she's held internships with the Seattle Seahawks, Carolina Panthers and Los Angeles Angels and is currently at graduate school at the University of Mississippi... daughter Victoria attends the University of Mississippi, where she is a cheerleader...Scott played college baseball at Creighton University (his head coach was former Cubs GM Jim Hendry) and was inducted into the Creighton Athletic Hall of Fame in 2003...was a member of Team USA, winning a Silver Medal in the Pan Am Games in 1987 and a Gold Medal in the 1988 Olympics (Seoul, South Korea)...earned USA Baseball's Alumni Award in 1994....was selected in the third round of the 1988 June Draft following his junior year of college...Scott is a native of Coon Valley, WI and graduated from Westby High School (WI) in 1985...was drafted by the New York Mets in the second round (scout: Terry Ryan) out of high school but did not sign.

#### SERVAIS (continued)

PLAYING CAREER: Scott had an 11-year Major League playing career (1991-2001) with the Houston Astros (1991-95, 2001), Chicago Cubs (1995-98), San Francisco Giants (1999-2000) and Colorado Rockies (2000)...batted .245 with 130 doubles, 63 home runs and 319 RBI in 820 career MLB games...ranked among the top-three National League catchers in fielding percentage in three separate seasons (1996, 1997 & 1998).

SEB/	/ΔΙς٬	<b>PLAYI</b>	NIC E	RECC	)BD
JLIN	IAIS				

YEAR	CLUB	AVG	G	AB	R	Н	TB	2B	3B	HR	RBI	SH	SF	HB	BB	S0	SB	CS	SLG	OBP
1989	Osceola	.268	46	153	16	41	56	9	0	2	23	0	5	2	16	35	0	2	.366	.335
	Columbus	.236	63	199	20	47	55	5	0	1	22	1	4	3	19	42	0	3	.276	.307
1990	Tucson	.218	89	303	37	66	98	11	3	5	37	3	4	4	18	61	0	0	.323	.267
1991	Tucson	.324	60	219	34	71	89	12	0	2	27	3	1	6	13	19	0	4	.406	.377
	HOUSTON	.162	16	37	0	6	9	3	0	0	6	1	0	0	4	8	0	0	.243	.244
1992	HOUSTON	.239	77	205	12	49	58	9	0	0	15	6	0	5	11	25	0	0	.283	.294
1993	HOUSTON	.244	85	258	24	63	107	11	0	11	32	3	3	5	22	45	0	0	.415	.313
1994	HOUSTON	.195	78	251	27	49	93	15	1	9	41	7	3	4	10	44	0	0	.371	.235
1995	HOUSTON	.225	28	89	7	20	33	10	0	1	12	1	1	1	9	15	0	1	.371	.300
	CHICAGO-NL	.286	52	175	31	50	98	12	0	12	35	1	2	2	23	37	2	1	.560	.371
1996	CHICAGO-NL	.265	129	445	42	118	171	20	0	11	63	3	7	14	30	75	0	2	.384	.327
1997	CHICAGO-NL	.260	122	385	36	100	139	21	0	6	45	7	3	6	24	56	0	1	.361	.311
1998	CHICAGO-NL	.222	113	325	35	72	110	15	1	7	36	3	1	5	26	51	1	0	.338	.289
1999	SAN FRANCISCO		69	198	21	54	79	10	0	5	21	3	0	3	13	31	0	0	.399	.327
	Fresno #	.273	3	3	11	3	30	3	3	6	2	0	0	0	0	1	0	0	.545	.273
2000	COLORADO	.218	33	101	6	22	29	4	0	1	13	0	1	1	7	16	0	1	.287	.273
	Colorado Springs		20	65	7	19	32	2	1	3	12	1	0	1	4	8	0	1	.492	.343
	SAN FRANCISCO		7	8	1	2	2	0	0	0	0	0	0	0	2	1	0	0	.250	.400
2001	HOUSTON	.375	11	16	1	6	6	0	0	0	0	0	0	0	2	3	0	0	.375	.444
Minor	Lg Totals	.260	281	942	125	247	360	42	7	19	123	8	14	16	70	166	0	10	.382	.428
ML To	tals	.245	820	2493	243	611	934	130	2	63	319	35	21	46	183	407	3	6	.375	.306

<sup>#</sup> MLB Rehab Assignment

# **DIVISION SERIES**

YEAR CLUB, OPP	AVG	G	AB	R	Н	TB	2B	3B	HR	RBI	SH	SF	HB	BB	S0	SB	CS	SLG	OBP	
1998 CHI vs. ATL	667	1	3	0	2	2	0	0	0	0	0	Ω	0	0	0	0	0	667	667	

M	<b>IARINERS MANAGERIA</b>	AL MARKS	
Manager	Years	W-L	Pct
Darrell Johnson	1977-8/3/1980	226-362	.384
Maury Wills	8/4/1980-5/5/1981	26-56	.317
Rene Lachemann	5/6/1981-6/24/1983	140-180	.438
Del Crandall	6/25/1983-8/31/1984	93-131	.415
Chuck Cottier	9/1/1984-5/7/1986	98-119	.452
* Marty Martinez	5/8/1986	0-1	.000
Dick Williams	5/9/1986-6/5/1988	159-192	.453
* Jim Snyder	6/6/1988-10/2/1988	45-60	.429
Jim Lefebvre	1989-91	233-253	.479
Bill Plummer	1992	64-98	.395
Lou Piniella	1993-2002	840-711	.542
Bob Melvin	2003-2004	156-168	.481
Mike Hargrove	2005-7/1/2007	192-210	.478
John McLaren	7/2/2007-6/19/2008	68-88	.436
Jim Riggleman	6/20/2008-9/28/2008	36-54	.400
Don Wakamatsu	2009-8/8/10	127-147	.464
* Daren Brown	8/9/2010-10/3/2010	19-31	.380
Eric Wedge	2011-2013	213-273	.438
Lloyd McClendon	2014-15	163-161	.503
Scott Servais	2016-	86-76	.531
* interim manager			

# THE COACHES



# **MANNY ACTA (14)**

POSITION: Third Base Coach, former infielder

AGE: 48

BORN: 1-11-69 in San Pedro de Macoris, DR
BATTED: Right
THREW: Right

**PERSONAL:** Manuel Elias Acta...resides in Madeira Beach, Florida, with wife Cindy...has two children: Jennifer and Leslie...graduated from San Esteban Episcopal School in San Pedro de Macoris...earned

US Citizenship in 1999 (holds dual citizenship in US and Dominican Republic)...founded the impACTA Kids Foundation in November, 2007 which focuses on providing opportunities for children in the US and Dominican Republic by emphasizing the importance of education, health and athletics.

MANAGING/COACHING CAREER: In second season with the Mariners as third base coach but 2017 is his 13th season as a big league coach or manager...also responsible for defensive positioning...worked as an analyst for ESPN and ESPN Deportes 2013-2015...Cleveland manager from 2010-12, compiling a 215-266 mark...team improved from 69 wins to 80 wins in his second season despite having 11 different players make their MLB debuts...was manager of Washington Nationals for two-and-a-half seasons 2007-July, 2009...second manager in WASH franchise history (following Frank Robinson)...was 37 years old when hired, voungest manager in Majors...

# ACTA'S COACHING & MANAGING CAREER

se Coach

se Coach se Coach

2016-	SEATTLE MARINERS	Third Ba
2010-12	CLEVELAND INDIANS	Manager
2007-09	WASHINGTON NATIONALS	Manager
2005-06	NEW YORK METS	Third Bas
2002-04	MONTREAL EXPOS	Third Ba
2001	New Orleans Zephyrs (AAA)	Coach
1998-2000	Kissimmee Cobras (A)	Manager
1997	Quad City River Bandits (A)	Manager
1993-96	Auburn Astros/Doubledays (A)	Manager
1992	Asheville Tourists (A)	Coach
VEAD CITE	P 10	14/

YEAR	CLUB	LG	W	L	PCT	FINISH
1993	Auburn	NY Penn	30	46	.395	4th
1994	Auburn	NY Penn	45	31	.592	2nd
1995	Auburn	NY Penn	40	34	.541	2nd
1996	Auburn	NY Penn	37	39	.487	3rd
1997	Quad City	Midwest	59	75	.440	6th/2nd
1998	Kissimmee	Florida State	64	75	.466	4th/3rd
1999	Kissimmee	Florida State	71	66	.518	3rd/1st
2000	Kissimmee	Florida State	73	66	.525	3rd/2nd
2007	WASHINGTON	NL	73	89	.451	4th
2008	WASHINGTON	NL	59	102	.366	5th
2009	WASHINGTON	NL (1)	26	61	.296	5th
2010	CLEVELAND	AL	69	93	.426	4th
2011	CLEVELAND	AL	80	82	.494	2nd
2012	CLEVELAND	AL (2)	65	91	.417	4th
Minor L	eague Totals		419	492	.492	
MLB To	otals		372	518	.418	
1 Reliev 2 Reliev	ed of duties July 13 ed of duties Sept. 27					

finished 6th in NL Manager of the Year voting his first season...prior to joining Nationals was New York Mets third base coach for two seasons (2005-2006)...began big league coaching career as Montreal Expos third base coach in 2002, a position he held through 2004...was a coach or manager in the Houston Astros minor league system for 10 seasons from 1992-2001...began managing career with four seasons (1993-96) in Auburn, compiling a 152-150 mark...moved to Quad City in 1997...spent three seasons (1998-2000) in Kissimmee, posting a 208-207 mark and winning a FSL title in 1999; was named FSL Manager of the Year in 1999...spent 2001 season as a coach at AAA New Orleans...has managed in the Dominican Winter League, and is currently GM of Licey.

**PLAYING CAREER:** Career spanned six seasons in the Houston Astros organization after being signed as an undrafted free agent infielder...best season was in 1988 with A Osceola in the Florida State League.

#### **ACTA'S PLAYING RECORD**

YFAR	CLUB	AVG	G	AB	R	н	TB	2B	3B	HR	RBI	SH	SF	НВ	BB	S0	SB	CS	SLG	OBP
1986	DSL Astros	7100		- 110	S	TATIST	ICS NO												0_0	02.
1987	Sarasota	.268	59	235	37	63	78	5	2	2	13	3	0	2	13	37	5	10	.332	.312
1988	Osceola	.255	107	333	32	85	101	10	3	0	40	6	4	2	24	62	10	9	.303	.306
1989	Osceola	.000	5	11	- 1	0	0	0	0	0	3	0	0	0	4	0	0	0	.000	.214
	Columbus	.130	36	77	8	10	15	2	0	- 1	9	1	0	2	5	15	1	0	.195	.202
1990	Osceola	.206	44	126	12	26	29	3	0	0	2	0	0	1	15	16	3	0	.230	.296
	Columbus	.239	41	109	15	26	33	4	0	- 1	10	1	0	1	5	23	0	1	.303	.278
1991	Burlington	.257	78	276	27	71	93	14	1	2	35	0	3	3	16	40	0	1	.337	.302
Minor	La Totals	.241	370	1167	132	281	349	38	6	6	109	11	7	11	81	197	19	21	.299	.295



# TIM BOGAR (27)

POSITION: Bench Coach, former infielder

**AGE: 50** 

BORN: 10-28-66 in Indianapolis, IN

BATTED: Right THREW: Right

PERSONAL: Timothy Paul Bogar...resides in Trophy Club, TX, with wife, Wendy; they have four children: sons T.J. and Ty, and daughters Aralee

Anne and Jesse Lynn...graduated

from Buffalo Grove (IL) High School in 1984...attended Eastern Illinois University where he was named Mid-Continent Conference MVP in 1987... selected in the 8th round of the 1987 Draft by New York Mets.

#### MANAGING/COACHING CAREER:

Entering his second season as the Mariners bench coach, his fourth season as a big league bench coach, and his eighth season as an MLB coach overall...also works with infielders...spent the 2015 season as a Special Assistant to the GM in Los Angeles (AL)... started the 2014 season as Texas Rangers bench coach; named interim manager on Sept. 5 and posted a 14-8 record in remainder of month...was on big league staff in Boston for four seasons (2009-12) as first base ('09), third base ('10-'11) and bench coach ('12)...first big

# BOGAR'S COACHING & MANAGING CAREER

2016- 2014 2013 2012 2010-2011 2009 2008 2006-2007 2005 2004	BOSTON RE BOSTON RE BOSTON RE TAMPA BAY Akron Aeros Lexington L Greeneville	avelers (AA) D SOX D SOX D SOX RAYS S (AA) egends (A)	Ber Inte Ma Ber Thi Firs Qua Ma Ma	nager nch Coa rd Base st Base	ach / anager (1 ach e Coach	•
YEAR CLU	IB	LG	W	L	PCT	FINISH
2004 Gree	eneville	APPY	41	26	.612	1st (2)
2005 Lexi	ington	SAL	81	58	.5831	Γ1st/2nd (3)
2006 Akr	on	Eastern	87	55	.613	1st (4)
2007 Akr	on	Eastern	80	61	.567	2nd (5)
2013 Arka	ansas	Texas	73	66	.525	3rd/1st (6)
2014 TEX	AS	AL	14	8	.636	- 1 1

- (0) May Application I array Title O array to 1, array Marray of the Very
- (3) -- Best overall record in league, but did not advance to postseason. Named Manager of the Year.
- 5) -- Lost championship series 3 games to 2.

league coaching job was as quality assurance coach in Tampa in 2008...spent 5 seasons managing in the minor leagues, compiling an overall mark of 362-266 (.576), and taking teams to championship series four times...won Appalachian League title and was named Manager of the Year with Greeneville in 2004 in his first year as manager...had South Atlantic League's best overall record and again named Manager of the Year in 2005 with Lexington...spent 2006 and 2007 managing Akron in the Eastern League; had best overall record and was Manager of the Year in 2006; lost in championship series 3-2 in both 2006 and 2007...led Arkansas to Texas League championship series in 2013 .

**MLB TOTALS** 

PLAYING CAREER: Was primarily a shortstop during nine-year Major League career with Mets (1993-96), Astros (1997-2000) and Dodgers (2001)...was part of three consecutive N.L. Central titles with the Astros from 1997-99...was 3-for-4 with a 2B, RBI, BB in 1999 Division Series, his only post-season action.

#### **BOGAR'S PLAYING RECORD**

												•	_							
YEAR	CLUB	AVG	G	AB	R	Н	TB	2B	3B	HR	RBI	SH	SF	HB	BB	S0	SB	CS	SLG	OBP
1987	Little Falls	.234	58	205	31	48	57	9	0	0	23	0	2	3	18	39	2	2	.278	.303
1988	Columbia	.282	45	142	19	40	57	4	2	3	21	1	2	3	22	29	5	3	.401	.385
	St. Lucie	.275	76	236	34	65	80	7	1	2	30	4	1	2	34	57	9	7	.339	.370
1989	Jackson	.266	112	406	44	108	143	13	5	4	45	3	5	7	41	57	8	3	.352	.340
1990	Tidewater	.162	33	117	10	19	21	2	0	0	4	4	0	1	8	22	1	1	.179	.222
1991	Williamsport	.251	63	243	33	61	83	12	2	2	25	2	4	2	20	44	13	8	.342	.309
	Tidewater	.257	65	218	23	56	70	11	0	1	23	4	2	1	20	35	1	0	.321	.320
1992	Tidewater	.279	129	481	54	134	183	32	1	5	38	5	0	3	14	65	7	7	.380	.303
1993	NEW YORK-NL	.244	78	205	19	50	72	13	0	3	25	1	1	3	14	29	0	1	.351	.300
1994	NEW YORK-NL	.154	50	52	5	8	14	0	0	2	5	2	1	0	4	11	1	0	.269	.211
	Norfolk	.105	5	19	0	2	2	0	0	0	1	0	0	0	1	4	0	0	.105	.150
1995	NEW YORK-NL	.290	78	145	17	42	52	7	0	1	21	2	1	0	9	25	1	0	.359	.329
1996	NEW YORK-NL	.213	91	89	17	19	23	4	0	0	6	3	2	2	8	20	1	3	.258	.287
1997	HOUSTON	.249	97	241	30	60	94	14	4	4	30	3	4	3	24	42	4	1	.390	.320
1998	HOUSTON	.154	79	156	12	24	33	4	1	1	8	1	1	2	9	36	2	1	.212	.208
1999	HOUSTON	.239	106	309	44	74	106	16	2	4	31	0	3	4	38	52	3	5	.343	.328
2000	HOUSTON	.207	110	304	32	63	97	9	2	7	33	5	4	3	35	56	1	1	.319	.292
2001	LOS ANGELES-NL		12	15	4	5	13	2	0	2	2	0	0	0	2	1	0	0	.867	.412
	Las Vegas	.250	16	52	8	13	18	5	0	0	4	0	0	0	3	11	0	1	.346	.291
Minor	League Totals	.258	602	2119	256	546	714	95	11	17	214	23	16	22	181	363	46	32	.337	.320
MLB 1	TOTALS	.228	701	1516	180	345	504	69	9	24	161	17	17	17	143	272	13	12	.332	.298



# **SCOTT BROSIUS (29)**

**POSITION:** Assistant Coach, former infielder

**AGE:** 50, turns 51 Aug. 15 **BORN:** 8-15-66 in Hillsboro, OR

BATTED: Right THREW: Right

PERSONAL: Scott David Brosius...resides in McMinnville, OR, with wife Jennifer and children Allison, Megan, and David...graduated from Rex Putnam (Milwaukie, OR) High School in 1984 where he starred in football, basketball and baseball...attended Linfield (OR) College...

selected in the 20th round of the 1987 Draft by Oakland Athletics.

#### MANAGING/COACHING CAREER:

Begins his first season as the Big League assistant coach, his second year in the Mariners organization... spent 2016 as the hitting coach for AAA Tacoma...prior to joining the Mariners organization began his coaching career at Linfield College as an assistant coach in 2002 and was named manager prior to

# BROSIUS'S COACHING & MANAGING CAREER

2017- SEATTLE MARINERS
2016 Tacoma Rainiers
2008-15 Linfield College
2002-2007 Linfield College

Assistant Coach Hitting Coach Head Coach Assistant Coach

the 2008 season...in eight seasons as manager, Brosius compiled a 270-96 win-loss record while leading the Wildcats to a national championship, four regional titles and five Northwest Conference crowns...led Linfield to the playoffs a total of six times, including three straight years from 2013-15, for a total postseason record of 29-14... under his reign, Linfield captured its first NCAA baseball title in 2013 and returned to the Finals in 2014, achieving the first back-to-back national appearances in program history...was named West Region Coach of the Year in 2013 and 2014 and Northwest Conference coach of the year five times (2008, 2010, 2011, 2013 & 2014)...Brosius, twice named USA Baseball Coach of the Year, coached the USA 18-under national team to gold medals in the 2011 COPABE Pan American AAA/U18 Championships and the 2012 IBAF World Championships.

PLAYING CARÉER: Appeared in parts of 11 Major League seasons with Oakland (1991-1997) and New York-AL (1998-2001), batting .257 (1001x3889) with 544 runs scored, 200 doubles, 8 triples, 141 home runs and 531 RBI over 1,146 career games...was originally selected by Oakland in the 20th round of the 1987 amateur draft out of Linfield College and made Major League debut with the Athletics on Aug. 7, 1991 vs. Seattle (2x4, R, HR, RBI)...was part of three winning World Series teams with the Yankees (1998, 1999 and 2000)...Gold Glove award recipient in 1999...named the Most Valuable Player of the 1998 World Series and played in the 1998 All-Star Game...combined to hit .314 (22x70) with 3 doubles, 4 home runs and 13 RBI in 20 combined World Series games.

#### **BROSIUS's PLAYING RECORD**

YEAR	CLUB	AVG	G	AB	R	Н	TB	2B	3B	HR	RBI	SH	SF	HB	BB	S0	SB	CS	SLG	0BP
1987	Medford	.286	65	255	34	73	102	18	1	3	49	1	7	0	26	36	5	2	.400	.344
1988	Madison	.304	132	504	82	153	212	28	2	9	58	4	4	3	56	67	13	12	.421	.374
1989	Huntsville	.271	128	461	68	125	172	22	2	7	60	6	6	5	58	62	4	6	.373	.355
1990	Huntsville	.296	142	547	94	162	274	39	2	23	88	7	9	1	81	81	12	3	.501	.382
	Tacoma	.143	3	7	2	1	3	0	1	0	0	0	0	0	1	3	0	0	.429	.250
1991	Tacoma	.286	65	245	28	70	116	16	3	8	31	- 1	2	2	18	29	4	2	.473	.337
	OAKLAND	.235	36	68	9	16	27	5	0	2	4	1	0	0	3	11	3	1	.397	.268
1992	Tacoma	.237	63	236	29	56	96	13	0	9	31	0	4	1	23	44	8	5	.407	.303
	OAKLAND	.218	38	87	13	19	33	2	0	4	13	0	1	2	3	13	3	0	.379	.258
1993	Tacoma	.297	56	209	38	62	103	13	2	8	41	2	3	4	21	50	8	5	.493	.367
	OAKLAND	.249	70	213	26	53	83	10	1	6	25	3	2	1	14	37	6	0	.390	.296
1994	OAKLAND	.238	96	324	31	77	135	14	1	14	49	4	6	2	24	57	2	6	.417	.289
1995	OAKLAND	.262	123	389	69	102	176	19	2	17	46	1	4	8	41	67	4	2	.452	.342
1996	Edmonton	.625	3	8	5	5	6	1	0	0	0	0	0	0	3	1	0	0	.750	.727
	OAKLAND	.304	114	428	73	130	221	25	0	22	71	1	5	7	59	85	7	2	.516	.393
1997	Modesto	.333	2	3	1	1	1	0	0	0	1	0	1	1	1	0	0	0	.333	.500
	OAKLAND	.203	129	479	59	97	152	20	1	11	41	5	4	4	34	102	9	4	.317	.259
1998	NEW YORK-AL	<b>★</b> .300	152	530	86	159	250	34	0	19	98	8	3	10	52	97	11	8	.472	.371
1999	Tampa	.333	1	3	0	1	1	0	0	0	0	0	0	0	0	0	0	0	.333	.333
	NEW YORK-AL	.247	133	473	64	117	196	26	1	17	71	2	9	6	39	74	9	3	.414	.307
2000	Tampa	.250	2	4	0	1	1	0	0	0	0	0	0	0	1	0	0	0	.250	.400
	NEW YORK-AL	.230	135	470	57	108	176	20	0	16	64	0	2	2	45	73	0	3	.374	.299
2001	NEW YORK-AL	.287	120	428	57	123	191	25	2	13	49	6	5	5	34	83	3	1	.446	.343
Minor	League Totals	.286	662	2482	381	710	1087	150	13	67	359	21	36	17	289	373	54	35	.438	.360
MLB 1	<u> </u>	.257	1146	3889	544	1001	1640	200	8	141	531	31	41	47	348	699	57	30	.422	.323



# **CASEY CANDAELE (43)**

POSITION: First Base Coach, former infielder/outfielder

**AGE:** 56

BORN: 1-12-61 in Lompoc, CA

BATTED: Both THREW: Right

PERSONAL: Casey Todd Candaele (can-DELL)...resides in San Luis Obispo, CA, with wife Christy, and three children: Dylan, Brady and Reece...graduated from Lompoc (CA) High School...attended University of

Arizona and was a member of the 1980 NCAA Championship team... originally signed with Montreal in 1982...his mother, Helen Callaghan, was a member of the All-American Girls Professional Baseball League ...following his career, while coaching

# CANDAELE'S COACHING CAREER

2016-SEATTLE MARINERS2015Texas Rangers2011-2014Texas Rangers

First Base Coach minor league field coordinator minor league infield & baserunning coordinator

high school and college, he also established his own plumbing company (2000-2010).

MANAGING/COACHING CAREER: In his second season as the Mariners first base coach, and his second season as a big league coach, overall...in addition to first base coaching duties, works with outfielders and on baserunning...spent 2015 as the Texas Rangers minor league field coordinator, overseeing all on-field instruction for minor league position players...was the Rangers minor league infield and baserunning coordinator from 2011-2014...from 2000 to 2010 he held various coaching positions at San Luis Obispo (CA) High School and in summer collegiate baseball leagues.

PLAYING CAREER: Originally signed with Montreal in 1982...he had an 18-year professional career from 1983-2000, appearing in the Majors with Montreal (1986-88), Houston (1988, 1990-93) and Cleveland (1996-97)...appeared at every position except pitcher and catcher in big leagues...he batted a combined .250 with 86 doubles, 11 homers and 139 RBI in 754 career MLB games...appeared in 2 games in 1996 ALDS (walked in only PA and scored 1 run).

#### CANDAELE'S PLAYING RECORD

YEAR	CLUB	AVG	G	AB	R	Н	TB	2B	3B	HR	RBI	SH	SF	НВ	BB	S0	SB	CS	SLG	OBP
1983	W. Palm Beach	.305	127	511	77	156	200	26	9	0	45	8	1	2	51	44	22	17	.391	.370
	Memphis	.211	5	19	4	4	5	- 1	0	0	1	0	0	0	1	3	1	0	.263	.250
1984	Jacksonville	.273	132	532	68	145	178	23	2	2	53	5	6	1	30	35	26	18	.335	.309
1985	Indianapolis	.259	127	390	55	101	124	13	5	0	35	11	1	0	44	33	13	10	.318	.333
1986	Indianapolis	.302	119	480	77	145	195	32	6	2	42	11	2	1	46	29	16	10	.406	.363
	MONTREAL	.231	30	104	9	24	30	4	1	0	6	0	1	0	5	15	3	5	.288	.264
1987	MONTREAL	.272	138	449	62	122	156	23	4	1	23	4	2	2	38	28	7	10	.347	.330
1988	Indianapolis	.264	60	239	23	63	92	11	6	2	36	1	7	0	12	20	5	1	.385	.291
	MONTREAL	.172	36	116	9	20	27	5	1	0	4	2	0	0	10	11	1	0	.233	.238
	Tucson	.258	17	66	8	17	20	3	0	0	5	0	0	0	4	6	4	2	.303	0.3
	HOUSTON	.161	21	31	2	5	8	3	0	0	1	1	0	0	1	6	0	1	.258	.188
1989	Tucson	.218	68	206	22	45	53	6	1	0	17	4	1	0	20	37	6	3	.257	.286
1990	Tucson	.214	7	28	2	6	7	1	0	0	2	1	0	1	3	2	1	2	.250	.313
	HOUSTON	.286	130	262	30	75	104	8	6	3	22	4	0	1	31	42	7	5	.397	.364
1991	HOUSTON	.262	151	461	44	121	167	20	7	4	50	1	3	0	40	49	9	3	.362	.319
1992	HOUSTON	.213	135	320	19	68	85	12	1	1	18	7	6	3	24	36	7	1	.266	.269
1993	Tucson	.296	6	27	4	8	9	1	0	0	4	0	0	0	3	2	1	2	.333	.367
	HOUSTON	.240	75	121	18	29	40	8	0	1	7	0	0	0	10	14	2	3	.331	.298
1994	Indianapolis	.282	131	511	66	144	201	31	7	4	52	3	4	0	32	65	8	6	.393	.322
1995	Buffalo	.247	97	364	50	90	126	10	7	4	38	4	7	2	22	42	9	2	.346	.289
	Albuquerque	.259	12	27	2	7	7	0	0	0	2	1	1	0	4	4	0	1	.259	.344
1996	Buffalo	.311	94	392	66	122	166	22	2	6	37	3	3	1	27	35	3	5	.423	.355
	CLEVELAND	.250	24	44	8	11	16	2	0	1	4	0	0	0	1	9	0	0	.364	.267
1997	Buffalo	.228	79	311	39	71	113	21	0	7	38	4	4	1	31	43	1	6	.363	.297
	CLEVELAND	.308	14	26	5	8	9	1	0	0	4	0	0	0	1	1	1	0	.346	.333
1998	Nashville	.272	44	147	18	40	52	5	2	1	15	1	0	1	13	19	1	1	.354	.335
	New Orleans	.290	66	221	36	64	82	11	2	1	25	0	2	0	18	34	2	0	.371	.340
1999	New Orleans	.266	126	467	56	124	185	34	3	7	42	2	0	3	47	54	3	9	.396	.337
2000	Nashua	.276	81	308	54	85	111	18	1	2	29	2	4	3	49	30	5	7	.360	.376
	Calgary	.214	22	84	11	18	26	4	2	0	11	0	2	1	11	5	4	1_	.310	.306
	Lg Totals	.273	1420	5330	738	1455	1952	273	55	38	529	61	45	17	468	542	131	103	.366	.331
AL Tota		.271	38	70	13	19	25	3	0	1	8	0	0	0	2	10	1	0	.357	.292
NL Tot	als	.249	716	1864	193	464	617	83	20	10	131	19	12	6	159	201	36	28	.331	.308
ML TO	ITALS	.250	754	1934	206	483	642	86	20	11	139	19	12	6	161	211	37	28	.332	.308



# **MIKE HAMPTON (46)**

POSITION: Bullpen Coach, former pitcher

AGE: 44, turns 45 Sept. 9 BORN: 9-9-72 in Brooksville, FL

BATTED: Right THREW: Left

**PERSONAL:** Michael William Hampton...resides in Arcadia, AZ, with his wife, Monique...has four children: Michael Gage, Griffin, Harper and Beau... graduated from Crystal River (FL) High School; was a two-time all-state selection in football and baseball: offered a combined football/baseball

scholarship by Florida State but chose to sign after being drafted by Seattle in the 6th round of the 1990 June Draft.

MANAGING/COACHING CAREER:
In his second season as the Mariners bullpen coach, and his second year as a big league coach, overall...was

# HAMPTON'S COACHING CAREER

2016-SEATTLE MARINERSBullpen Coach2013-2014Arkansas Travelers (AA)Pitching Coach

AA pitching coach with Arkansas Travelers (Angels organization) in 2013 and 2014.

PLAYING CAREER: In 16 Major League seasons with Seattle (1993), Houston (1994-99, 2009), New York-NL (2000), Colorado (2001-02), Atlanta (2003-05, 08) and Arizona (2010), he compiled a 148-115 record with a 4.06 ERA (1024 ER, 2268.1 IP) with 1387 strikeouts in 419 games including 355 starts...had five straight seasons of 200.0-plus innings (1997-2001) and made 32+ starts in each of those seasons...he appeared in the postseason six times with Houston (1997, 1998, 1999), New York-NL (2000) & Atlanta (2003, 2004), combining to go 2-4 with a 3.74 ERA (27 ER, 65.0 IP) with 53 strikeouts in 11 games (10 starts)...was the NLCS MVP with the Mets in 2000...the two-time All-Star (1999 with Houston & 2001 with Colorado) won five Silver Slugger Awards (1999-2003) and won a Gold Glove in 2003...in 2003 he became the first pitcher to win a Gold Glove and a Silver Slugger in the same season...finished second in the 1999 Cy Young Award voting when he went 22-4 with a 2.90 ERA with the Houston Astros...made his Major League debut with Seattle in 1993, appearing in 13 games, including 3 starts.

#### HAMPTON'S PLAYING RECORD

Year	Team	W-L	ERA	G	GS	CG	Sh0	SV	INN	Н	R	ER	HR	HB	BB	S0	WP	BK
1990	Mariners AFL	7-2	2.66	14	13	0	0	0	64.1	52	32	19	0	4	40	59	10	6
1991	San Bernardin	0 1-7	5.25	18	15	1	1	0	73.2	71	58	43	3	6	47	57	12	3
	Bellingham	5-2	1.58	9	9	0	0	0	57.0	32	15	10	0	0	26	65	6	3
1992	San Bernarding	0 13-8	3.12	25	25	6	2	0	170.0	163	75	59	8	3	66	132	10	4
	Jacksonville	0-1	4.35	2	2	1	0	0	10.1	13	5	3	0	0	1	6	0	0
1993	SEATTLE	1-3	9.53	13	3	0	0	1	17.0	28	20	18	3	0	17	8	1	1
	Jacksonville	6-4	3.71	15	14	1	0	0	87.1	71	43	36	3	4	33	84	2	4
1994	HOUSTON	2-1	3.70	44	0	0	0	0	41.1	46	19	17	4	2	16	24	5	1
1995	HOUSTON	9-8	3.35	24	24	0	0	0	150.2	141	73	56	13	4	49	115	3	1
1996	HOUSTON	10-10	3.59	27	27	2	1	0	160.1	175	79	64	12	3	49	101	7	2
1997	HOUSTON	15-10	3.83	34	34	7	2	0	223.0	217	105	95	16	2	77	139	6	1
1998	HOUSTON	11-7	3.36	32	32	1	1	0	211.2	227	92	79	18	5	81	137	4	2
1999	HOUSTON ★	*22-4	2.90	34	34	3	2	0	239.0	206	86	77	12	5	101	177	9	0
2000	NEW YORK-NL	15-10	3.14	33	33	3	1	0	217.2	194	89	76	10	8	99	151	10	0
2001	COLORADO ★	14-13	5.41	32	32	2	1	0	203.0	236	138	122	31	8	85	122	6	0
2002	COLORADO	7-15	6.15	30	30	0	0	0	178.2	228	*135	122	24	7	91	74	9	2
2003	ATLANTA	14-8	3.84	31	31	1	0	0	190.0	186	91	81	14	1	78	110	10	1
2004	ATLANTA	13-9	4.28	29	29	1	0	0	172.1	198	86	82	15	1	65	87	3	2
2005	ATLANTA	5-3	3.50	12	12	1	1	0	69.1	74	28	27	5	0	18	27	1	0
	Richmond#	0-0	2.25	1	1	0	0	0	4.0	4	1	1	0	0	0	3	0	0
	GCL Braves	0-0	0.00	1	1	0	0	0	5.0	6	0	0	0	0	0	4	0	0
2006									oid not p	itch - in	jured							
2007									oid not p	itch - in	jured							
2008	Richmond#	0-1	1.42	2	2	0	0	0	6.1	6	1	1	0	0	3	6	0	0
	Mississippi#	0-0	3.86	2	2	0	0	0	7.0	7	3	3	1	0	1	6	0	0
	Myrtle Beach#		0.00	1	1	0	0	0	5.0	5	0	0	0	0	0	6	0	0
	Rome#	0-0	9.00	1	1	0	0	0	3.0	8	4	3	0	0	0	5	1	0
	Braves-GCL#	0-0	0.00	2	2	0	0	0	5.2	4	0	0	0	0	0	4	0	0
	atlanta	3-4	4.85	13	13	0	0	0	78.0	83	45	42	10	1	28	38	0	0
2009	HOUSTON	7-10	5.30	21	21	0	0	0	112.0	128	71	66	13	2	46	74	1	0
2010	Reno	1-0	2.70	4	0	0	0	0	3.1	3	1	1	0	0	2	1	0	0
	ARIZONA	0-0	0.00	10	0	0	0	0	4.1	3	0	0	0	0	1	3	0	0
Minor	Lg Totals	33-25	3.25	97	88	9	3	0	502.0	442	238	181	15	18	219	439	41	20
AL Tot	als	1-3	9.53	13	3	0	0	1	17.0	28	20	18	3	0	17	8	1	1
NL Tot	als 1	47-112	4.02	406	352	21	9	0	2251.1	2342	1137	1006	197	49	884	1379	74	12
ML TO	TALS 1	48-115	4.06	419	355	21	9	1	2268.1	2370	1157	1024	200	49	901	1387	75	13
→ ∧II	Ctor * Lod Loc		Tind for	Longue	hool	# 1/1	D Doho	h Ann	ianmont									

CAREER HITTING AVG G AΒ R н TB 2B 3B HR RBI SH SF HB BB SO SB ML TOTALS .246 425 725 97 178 258 22 5 16 79 63 5 5 47 195



#### **Guidelines for Selection to the Mariners Hall of Fame**

The Mariners Hall of Fame was established in 1997 to honor the great players and other individuals who make positive contributions to the history of the Mariners franchise.

- Eligible Candidates To be eligible for consideration, uniformed personnel (player, manager or coach) should meet the following requirements:
  - A. Active in a Mariners' uniform for at least five seasons;
  - B. Ceased to be active in the Major Leagues at least two seasons preceding the selection, but may be otherwise connected with baseball.

To be eligible for consideration, non-uniformed personnel should meet the following requirements:

- **A.** Full-time employee of the Mariners for at least five seasons.
- **B.** Made significant contributions to Mariners baseball and the franchise, either on or off the field.
- II. Method of Selection The Mariners governing board, the Board of Directors of Baseball of Seattle, Inc., makes the selections for the Mariners Hall of Fame. Such selections may be made at the initiative of the Board, or at the recommendation of the Chief Executive Officer and the President of the Mariners, the Mariners front office, Mariners players, members of the media or the fans.
- III. Criteria for Selection The primary criterion for inclusion in the Mariners Hall of Fame for players shall be the on-field impact a player had while in a Mariners' uniform. The measure of a player's impact shall primarily be the statistical record created by the player.

The Mariners will consider other factors, such as:

- Statistical impact on the field while in a non-Mariners uniform, whether before or after his tenure with the Mariners;
- A player's positive impact on the Northwest community outside the game of baseball; and
- A player's positive impact in enhancing the image of the Seattle Mariners or Major League Baseball.
- IV. Time of Selection The Board will consider recommendations of eligible candidates at least once each year, typically at its annual business meeting each fall. There may be more than one selection in a given year, and there may be no selection at all.
- V. Retirement of Uniform Number The Mariners plan to retire uniform numbers only very selectively and subject to substantially higher expectations than those applied to the Mariners Hall of Fame. To be eligible to have one's number retired, in addition to the criteria outlined above, the former Mariners should have either a) been elected to the National Baseball Hall of Fame and been in a Mariners uniform for at least five years, or b) come close to such election and spent his entire career or a substantial portion of his career with the Mariners. Eligibility shall not commence until after the former player has been voted on once for the National Baseball Hall of Fame, which for all practical purposes means six years after retirement. In this regard, the Mariners will take into consideration the policy of other American League clubs in retiring uniform numbers. This determination will also be made by the Board.
- VI. Amendments The Seattle Mariners reserve the right to alter and amend these guidelines at any time.



# **EDGAR MARTINEZ (11)**

POSITION: Hitting Coach, former designated hitter

**AGE:** 54

BORN: 1-2-63 in New York, NY BATTED: Right THREW: Right YEARS WITH MARINERS: 1987-2004

**PERSONAL:** Edgar Martinez...resides in Bellevue, WA with wife Holli, son Alexander and daughters Tessa and Jacqueline...graduated from high school in Dorado, PR in 1979...attended American College in

2015-

Puerto Rico...following the 2004 season he was recognized with the Roberto Clemente Award, and in 2007 he was inducted into the World Sports Humanitarian Hall of Fame...gives generously to the greater Seattle community through *The Martinez* 

# MARTINEZ'S COACHING CAREER

SEATTLE MARINERS Hitting Coach

Foundation; the foundation is primarily focused on helping to provide resources and encouragement to highly-qualified young teachers and student-teachers of color to help provide underserved populations with educational opportunities...Mariners will retire his number (11) on Aug. 12 in a pre-game ceremony; he'll join Ken Griffey Jr. as only two Mariners with number retired...received 58.6% of vote in 2017 HOF balloting.

**COACHING CAREER:** In his third year as MLB hitting coach, his second full season... Mariners were 6th in MLB in runs/game (4.74) and 3rd in MLB in HR (223) in 2016...was named Mariners hitting coach June 20, 2015...prior to being named hitting coach served as a guest instructor during spring training and special assistant.

PLAYING CAREER: Retired at the end of the 2004 season after playing his entire 18-year Major League career for the Seattle Mariners...inducted into the Mariners Hall of Fame on June 2, 2007...over his career made seven All-Star appearances, (1992, 1995, 1996, 1997, 2000, 2001, 2003), won two batting titles (.343, 1992, .356, 1995) and five Designated Hitter of the Year Awards (1995, 1997, 1998, 2000, 2001)...after retiring, MLB announced that the Designated Hitter of the Year Award would be renamed the Edgar Martinez Award...is the Mariners all-time leader in doubles (514), walks (1,283) and games played (2,055)...also among the top 10 in several other categories including batting average (.312), hits (2,247), at-bats (7,213), runs (1,219), home runs (309), RBI (1,261), total bases (3,718) and extra-base hits (838)...in 2010, Edgar's name appeared for the first time on the National Baseball Hall of Fame ballot (2010 - 36.2%, 2011 - 32.9%, 2012 - 36.5%, 2013 - 35.9%, 2014 - 25.2%, 2015 - 27.0%)...in October 2004, the City of Seattle renamed a section of S. Atlantic St., which abuts the south side of Safeco Field, Edgar Martinez Drive...originally signed by the Mariners as a non-drafted free agent on December 19, 1982; signed by Marty Martinez and Coco LaBoy.

#### **CAREER HIGHLIGHTS:**

- 2 American League Batting Titles: 1992 (.343) and 1995 (.356)
- 3 American League On-Base Percentage Titles: 1995 (.479), 1998 (.429), 1999 (.447)
- 5 Silver Slugger Awards: 1992, 1995, 1997, 2001, 2003
- 5 Designated Hitter of the Year Awards: 1995, 1997, 1998, 2000, 2001
- 6 Top-10 finishes in AL in Slugging Percentage: 1992, 1995, 1996, 1997, 2000, 2001
- 7 All-Star Game Appearances: 1992, 1995, 1996, 1997, 2000, 2001, 2003
- 7 Top-10 finishes in AL in Average: 1990, 1992, 1995, 1996, 1997, 1998, 1999
- 11 Top-10 finishes in AL On-Base Pct: 1990-92, 1995-2001, 2003
- .300+ AVG, .400+ OBP, 300+ HR, 500+ 2B, 1,000+ BB: One of only 10 players in Major League history to have collected 300+ HR, 500+ doubles, 1000+ walks, boast an average over .300 and an on-base percentage over .400.
- Roberto Clemente Award: 2004

POSTSEASON EXPERIENCE: Appeared in all 34 of Mariners postseason games and hit *The Double* in the 1995 ALDS...scorched the Yankees in the 1995 Division Series, batting .571 (12x21) in 5 games, setting the ALCS 5-game record for hits in a series...became first player in history to drive in 7 runs during a single post-season game in Game 4... slugged a 3-run HR in the 3rd inning to slice Yankees lead to 5-3, then drilled a grand slam to center off John Wetteland in the 8th inning to give Seattle a 10-6 lead... was 3-for-6 in Game 5, including doubling home the tying and winning runs in the 11th inning off Jack McDowell to send Seattle to the ALCS...batted .364 (4x11) with home run and 2 RBI in

#### MARTINEZ (continued)

2000 ALDS vs. Chicago...started all 10 of Seattle's post-season games in 2001...hit .313 (5x16) with 2 home runs and 5 RBI in the ALCS vs. Cleveland...home run in Game 4 in Cleveland was estimated at 458 feet.

AWARDS: All-Star Games: 1992, 1995 (starter), 1996, 1997 (starter), 2000, 2001 (starter), 2003 (starter)...Silver Slugger: 1992, 1997, 2001, 2003...AL Designated Hitter of the Year: 1995, 1997, 1998, 2000, 2001...Sporting News AL All-Star: 1992, 1995, 1997, 2001... AP MLB All-Star: 1995, 1998...AL Player of the Week: 6 times, last: May 22, 2000...AL Player of the Month: 5 times, last: May, 2003...named the Mariners MVP by the Seattle Chapter of the BBWAA in 1992 and 1995...voted the Seattle P-I Sports Star of the Year in 1992...2004 Roberto Clemente Award...Edgar Martinez DH of the Year Award: 1995, 1997, 1998, 2000, 2001.

#### MARTINEZ'S PLAYING RECORD

VΕΛR	CLUB	AVG	G	AB	R	Н	ТВ	2B	3B	HR	RBI	SH	SF	НВ	ВВ	SO	SB	CS	SLG	OBP
1983	Bellingham	.173	32	104	14	18	21	1	1	0	5	1	1	2	18	24	1	3	.202	.304
1984	Wausau	.303	126	433	72	131	212	32	2	15	66	7	6	3	84	57	11	9	.490	.414
1985	Chattanooga	.258	111	357	43	92	126	15	5	3	47	10	12	5	71	30	1	3	.353	.378
1000	Calgary	.353	20	68	8	24	33	7	1	0	14	0	.0	0	12	7	- 1	0	.485	.450
1986	Chattanooga	.264	132	451	71	119	176	29	5	6	74	5	6	2	89	35	2	5	.390	.383
1987	Calgary	.329	129	438	75	144	207	31	1	10	66	6	3	2	82	48	3	5	.473	.434
	SEATTLE	.372	13	43	6	16	25	5	2	0	5	0	Ō	1	2	5	0	Ō	.581	.413
1988	Calgary	*.363	95	331	63	120	171	19	4	8	64	2	5	3	66	40	9	1	.517	.467
	SEATTLE	.281	14	32	0	9	13	4	0	0	5	1	1	0	4	7	0	0	.406	.351
1989	SEATTLE	.240	65	171	20	41	52	5	0	2	20	2	3	3	17	26	2	1	.304	.314
	Calgary	.345	32	113	30	39	59	11	0	3	23	1	2	3	22	13	2	2	.522	.457
1990	SEÄTTLE	.302	144	487	71	147	211	27	2	11	49	1	3	5	74	62	1	4	.433	.397
1991	SEATTLE	.307	150	544	98	167	246	35	1	14	52	2	4	8	84	72	0	3	.452	.405
1992	SEATTLE ★	*.343	135	528	100	181	287	+46	3	18	73	1	5	4	54	61	14	4	.544	.404
1993	SEATTLE	.237	42	135	20	32	51	7	0	4	13	1	1	0	28	19	0	0	.378	.366
	Jacksonville #	.357	4	14	2	5	8	0	0	1	3	0	0	0	2	0	0	0	.571	.438
1994	SEATTLE	.285	89	326	47	93	157	23	1	13	51	2	3	3	53	42	6	2	.482	.387
1995	SEATTLE ★	*.356	+145	511	+121	182	321	+52	0	29	113	0	4	8	116	87	4	3	.628	*.479
1996	SEATTLE ★	.327	139	499	121	163	297	52	2	26	103	0	4	8	123	84	3	3	.595	.464
1997	SEATTLE ★	.330	155	542	104	179	300	35	1	28	108	0	6	11	119	86	2	4	.554	.456
1998	SEATTLE	.322	154	556	86	179	314	46	1	29	102	0	7	3	106	96	1	1	.565	*.429
1999	SEATTLE	.337	142	502	86	169	278	35	1	24	86	0	3	6	97	99	7	2	.554	*.447
2000	SEATTLE ★	.324	153	556	100	180	322	31	0	37	*145	0	8	5	96	95	3	0	.579	.423
2001	SEATTLE ★	.306	132	470	80	144	255	40	- 1	23	116	0	9	9	93	90	4	1	.543	.423
2002	SEATTLE	.277	97	328	42	91	159	23	0	15	59	0	6	6	67	69	1	1	.485	.403
2003	SEATTLE ★	.294	145	497	72	146	243	25	0	24	98	0	7	7	92	95	0	1	.489	.406
2004	SEATTLE	.263	141	486	45	128	187	23	0	12	63	0	3	2	58	107	1	0	.385	.342
_	Lg Totals	.300	681	2309	378	692	1013	145	19	46	362	32	35	20	446	254	30	28	.439	.412
ML To	tals	.312	2055	7213	1219	2247	3718	514	15	309	1261	10	77	89	1283	1202	49	30	.515	.418

<sup>★</sup> All-Star \* Led League + Tied for League Lead # MLB Rehab Assignment

#### **DIVISION SERIES**

YEAR CLUB, OP	P AVG	G	AB	R	Н	TB	2B	3B	HR	RBI	SH	SF	НВ	BB	S0	SB	CS	SLG	OBP
1995 SEA vs. N	YY .571	5	21	6	12	21	3	0	2	10	0	0	0	6	2	0	0	1.000	.667
1997 SEA vs. B	AL .188	4	16	2	3	9	0	0	2	3	0	0	0	0	3	0	0	.563	.188
2000 SEA vs. C	NS .364	3	11	2	4	8	1	0	1	2	0	0	0	2	1	0	0	.727	.462
2001 SEA vs. Cl	E .313	5	16	3	5	12	1	0	2	5	0	0	0	5	2	1	0	.750	.476
DS Totals	.375	17	64	13	24	50	5	0	7	20	0	0	0	13	8	1	0	.781	.481

#### LEAGUE CHAMPIONSHIP SERIES

YEAR CLUB, OPP	AVG	G	AB	R	Н	TB	2B	3B	HR	RBI	SH	SF	HB	BB	S0	SB	CS	SLG	OBP
1995 SEA vs. CLE	.087	6	23	0	2	2	0	0	0	0	0	0	1	2	5	1	1	.087	.192
2000 SEA vs. NYY	.238	6	21	2	5	9	1	0	1	4	0	0	0	3	5	0	0	.429	.333
2001 SEA vs. NYY	.150	5	20	1	3	4	1	0	0	0	0	0	0	1	6	0	0	.200	.190
I CS Totals	.156	17	64	3	10	15	2	0	1	4	0	0	1	6	16	1	1	.234	.239

#### **ALL-STAR GAME**

YEAR	CLUB, SITE	AVG	G	AB	R	Н	TB	2B	3B	HR	RBI	SH	SF	HB	BB	S0	SB	CS	SLG	OBP
1992	AL, San Diego	.000	1	1	0	0	0	0	0	0	0	0	0	0	0	0	0	0	.000	.000
1995	AL, Texas	.000	1	3	0	0	0	0	0	0	0	0	0	0	0	1	0	0	.000	.000
1996	AL, Philadelphia	.000	1	1	0	0	0	0	0	0	0	0	0	0	0	0	0	0	.000	.000
1997	AL, Cleveland	1.000	1	2	1	2	5	0	0	1	1	0	0	0	0	0	0	1	2.500	1.000
2000	AL, Atlanta	.000	1	1	0	0	0	0	0	0	0	0	0	0	0	0	0	0	.000	.000
2001	AL, Seattle	.000	1	2	0	0	0	0	0	0	0	0	0	0	0	1	0	0	.000	.000
2003	AL, Chicago-AL	.000	1	2	0	0	0	0	0	0	0	0	0	1	0	2	0	0	.000	.333
ASG T	otals	.167	7	12	1	2	5	0	0	1	1	0	0	1	0	4	0	1	.417	.231



# **MEL STOTTLEMYRE (30)**

POSITION: Pitching Coach, former pitcher

**AGE:** 53

BORN: 12-28-63 in Prosser, WA

BATTED: Right THREW: Right

**PERSONAL:** Melvin Leon Stottlemyre Jr...resides in Lewiston, ID, with his wife, Lisa...has 3 children: Maleigha, Colton and Blaise...graduated from Davis High School in Yakima, WA, in 1982...drafted by Seattle following his

senior year of high school, but did not sign...attended Univ. of Nevada-Las Vegas...was the Astros 1st round selection in the 1985 January Draft...with his father, Mel owns Stotts Fishing Adventures on the Clearwater River near Lewiston, ID...father, Mel Sr., was a 5-time AL All-Star (1965-66, '68-70) and went 164-139 with a 2.97 ERA over 11 Major League seasons with the

# STOTTLEMYRE'S COACHING CAREER

	<b>-</b>	
2016-	SEATTLE MARINERS	Pitching Coach
2014-2015	ARIZONA DIAMONDBACKS	Bullpen Coach
2011-2013	Arizona Diamondbacks	Minor League Pitching Coordinator
2009-2010	ARIZONA DIAMONDBACKS	Pitching Coach
2007-2009	Arizona Diamondbacks	Minor League Pitching Coordinator
2005-2006	Missoula Osprey (A)	Pitching Coach
2004	El Paso Diablos (AA)	Pitching Coach
2003	Lancaster JetHawks (A)	Pitching Coach
2002	Yakima Bears (short-A)	Pitching Coach

Yankees...achieved 20 wins on 3 occasions (1965, '68-69)...served as pitching coach for the Yankees from 1996-2005 and the Mariners in 2008...brother, Todd, was 138-121 with a 4.28 ERA in 15 Major League seasons with the Blue Jays (1988-94), A's (1995), Cardinals (1996-98), Rangers (1998) and D-backs (1999-2002).

COACHING CAREER: Is in his second season as the Mariners Pitching Coach, his fourth season as a big league pitching coach, and his sixth season as a MLB coach, overall... Mariners posted a 4.00 ERA in 2016 despite using single-season club record for pitchers used (32); included 13 different starters...spent 2002-15 in the Arizona Diamondbacks organization, most recently as its bullpen coach (2014-15) following stints as its minor league pitching coordinator (2011-13), Major League pitching coach (2009-10), minor league pitching coordinator (2007-09), and minor league pitching coach with affiliates in Missoula (2005-06), El Paso (2004), Lancaster (2003) and Yakima (2002)...began his coaching career as the pitching coach with the University of Nevada-Las Vegas (his alma mater) in 2001.

PLAYING CAREER: Pitched in six minor league seasons in the Houston (1985-1987) and Kansas City (1987-1990) organizations, combining to go 25-24 with a 3.50 ERA (162 ER, 416.2 IP) with 24 saves in 122 appearances including 57 starts...pitched briefly in Majors with Kansas City, going 0-1 with a 4.88 ERA (17 ER, 31.1 IP) in 13 games, including 2 starts, in 1990...was originally selected by Houston in first round of 1985 January Draft... was previously drafted by Seattle in 28th round of 1982 June Draft, but did not sign.

#### STOTTLEMYRE'S PLAYING RECORD

Year	Team	W-L	ERA	G	GS	CG	Sh0	SV	INN	Н	R	ER	HR	HB	BB	S0	WP	BK
1985	Asheville	5-4	2.75	14	13	1	0	0	78.2	65	33	24	4	0	38	70	4	0
1986	Asheville	3-1	2.10	7	7	2	1	0	34.1	32	13	8	3	0	12	28	2	0
	Osceola	0-7	7.82	9	8	0	0	0	35.2	48	38	31	3	0	26	25	5	0
1987	Columbus	7-6	4.31	20	20	4	1	0	127.2	125	68	61	12	0	41	85	2	0
1988	Memphis	3-2	2.40	7	7	1	0	0	45.0	41	18	12	1	0	14	29	1	0
1989	Baseball City	1-2	4.94	13	2	0	0	4	23.2	30	14	13	1	0	9	25	3	0
	Memphis	3-0	1.59	16	0	0	0	6	22.2	15	4	4	0	0	9	18	1	0
	Omaha	1-1	2.35	7	0	0	0	1	7.2	6	4	2	1	0	3	9	1	0
1990	Omaha	2-1	1.51	29	0	0	0	13	41.2	26	9	7	0	0	11	33	1	0
	KANSAS CITY	0-1	4.88	13	2	0	0	0	31.1	35	18	17	3	0	12	14	0	0
Minor	Lg Totals	25-24	3.50	122	57	8	2	24	417.0	388	201	162	25	0	163	322	20	0
ML TO	TALS	0-1	4.88	13	2	0	0	0	31.1	35	18	17	3	0	12	14	0	0



# **FLEMING BAEZ (66)**

POSITION: Bullpen Catcher, former catcher

Fleming is in his second season as the Mariners Major League bullpen catcher...played in the minors, and independent leagues, from 1999-2009, concluding his career with two seasons (2008-2009) in the Mariners organization where he made stops at Everett, Clinton, High Desert, West Tenn and Tacoma...spent bulk of his time catching, but also appeared in the outfield and at first and third base...had one pitching appearance, with Pulaski in 2002.



# **NASUSEL CABRERA (89)**

**POSITION:** Batting Practice Pitcher, former pitcher

Nasusel is in his third season as the Mariners batting practice pitcher after joining the club at mid-season in 2015...was previously the Mariners Latin America pitching coordinator...spent 2014 as pitching coach in Everett, after spending 2009-2013 as pitching coach in Pulaski...was pitching coach of Seattle's Dominican club in 2007... prior to joining Mariners organization spent 18 seasons as a pitching coach in the Dominican...pitched in the Oakland organization from 1986-88 prior to beginning his coaching career.

Nasusel resides in Lynnwood, WA, with wife Milvia, son Nassuel and daughter Nasmil.



## **CHRIS PRIETO (88)**

**POSITION:** Special Projects Coach, former outfielder

Chris is in his fourth season on the Mariners Major staff, his first as a special projects coach...is Seattle's replay point person...spent three years as quality assurance coach...he managed the Mariners Pulaski team (Appy League) to a 41-27 mark in 2013, and spent 2011 and 2012 as a coach in the Padres minor league system....had a 13-year career in the minors and appeared in two big league games with the Angels in 2005...during his minor league career in the Padres, Astros, A's, Cardinals, Dodgers and Angels system, was a career .282

(1340x5625) hitter in 1,339 games.

Chris graduated from Carmel (CA) high school and attended the University of Nevada prior to being drafted. He played alongside his twin brother, Rick, in the Padres system. He and his wife, Laryn, have three children: daughters Averi & Logyn and son, Parx.



#### **ANTONY SUZUKI**

**POSITION:** Pacific Rim Liason Assistant / Interpreter

Antony is entering his 13th Major League season, his 12th as an interpreter with the Mariners. In 2016, he took on additional responsibilities in the Pacific Rim. He began his career with the San Diego Padres and has worked with six Japanese players in the Majors (Hisashi Iwakuma, Ichiro Suzuki, Kenji Johjima, Norichika Aoki, Munenori Kawasaki and San Diego's Akinori Otsuka). Suzuki's duties include interpretation for players and assisting with on and

off field needs. Antony works closely with the advance scouting staff to translate reports for meetings, etc., assists the Baseball Information department with Japanese media, and helps the manager and coaching staff with communicating with Japanese-speaking players, including being part of mound visits with the pitching coach or manager during games.

Antony was a part of the Japan-America All-Star Series in 2006 and 2014, and worked with Team Japan in the World Baseball Classic in 2009 and 2013 as Official Team Interpreter.

Antony Hiroaki Suzuki was born in Honolulu, HI, but attended high school in Chiba, Japan to play/study Japanese baseball and culture. He graduated from Komazawa University (Tokyo). Antony and his wife, Yuko, reside in Renton, WA, with their daughter Malia.

# **BEHIND THE SCENES**



#### **RICK GRIFFIN**

#### Head Athletic Trainer, Sr. Director of Athletic Training

Rick Griffin is in his 35th season as only the second athletic trainer in Mariners history. He was promoted to his current position as Senior Director on Jan. 3, 2014. In 2014, Rick will worked his 5,500th regular-season game this season; he's missed only 11 games in his 35 years with the club. He has also worked all 34 postseason games. Prior to joining the team on February 3, 1983, he worked as a full-time athletic trainer at the Sports Medicine Clinic in Seattle.

A native of Brigham City, Utah, Rick earned a B.S. from Utah State in health education and followed with a M.S. from the University of Oregon. His baseball background includes four years (1977-81) as athletic trainer with the then Cincinnati Reds affiliate Eugene Emeralds of the Northwest League. Also in Eugene, he served as an instructor and athletic trainer at Winston Churchill High School.

In 1982 toured Australia speaking on sports medicine topics. In November of 1994, 1995, 2000, 2003, 2004, 2006, 2014 & 2015 Rick went to Japan and lectured to the Japanese Baseball Athletic Trainers Society. Rick has been an athletic trainer for the American League All-Star Team four times (1987, 1995, 2001 in Seattle & 2010). In December 1989, he was elected as the American League representative of the Professional Baseball Athletic Trainers Society, a position he held for six years. In Oct. 1996, Rick toured Japan with a group of All-Stars that played Japanese All-Stars in a series of exhibition games. Following the 1999 season the Professional Baseball Athletic Trainers Society named Rick and his staff the Major League Baseball Athletic Training Staff of the Year, and following the 2013 season Rick and his staff were honored with the Martin-Monahan Award as the best medical staff in MLB.

Rick is a member of the American College of Sports Medicine, National Athletic Trainers Society and the National Strength and Conditioning Association. He enjoys hunting, fishing, golf and providing medical coverage at professional rodeos in the off-season.

Rick, and his wife Rachel, reside in Bothell, WA.



## **ROB NODINE**

#### **Assistant Athletic Trainer**

Rob Nodine enters his 11th season as the Assistant Athletic Trainer at the Major League level after spending 14 years in the Mariners system. Rob joined the organization in 1993 as Athletic Trainer at Riverside (A). He spent four seasons as an Athletic Trainer for the Mariners affiliate in the California League before moving to Double-A in 1997. Rob spent four years (1997-2001) as the Double-A ATC and was the Athletic Trainer for the West Division Team in the 2001 Texas League All-Star Game. He moved to AAA Tacoma in 2002. Rob served

on the PBATS Executive Board from 2009-2015.

Following the 2013 season the Mariners Athletic Training Staff was honored with the Martin-Monahan Award as the best medical staff in MLB.

Rob received his B.S. degree in Athletic Training from the University of Nevada, Las Vegas in 1992. He worked as a student Athletic Trainer for the baseball, football, basketball and track teams, among others, while a student at UNLV. Nodine is a member of the National Athletic Trainers Association and is licensed in the states of Arizona and Washington.

Rob, and his wife Summer, reside in Edmonds, Wash. He has four children: Olivia, McKenna, Charlotte and Shelby.



#### **MATT TOTH**

#### Assistant Athletic Trainer - Rehabilitation

Matt Toth is in his sixth season in the Majors, but his 12th in the Mariners organization. He works as a part of the athletic training staff, but his focus is on rehabilitating injured players. Following the 2013 season the Mariners Athletic Training Staff was honored with the Martin-Monahan Award as the best medical staff in MLB.

Matt is a graduate of John Carroll (OH) University and has an M.S. in Health and Human Performance from Oregon State. Matt spent the 2009-2011 seasons as the athletic trainer for (AA) Jackson. He was with (A) Wisconsin in 2008, after spending 2006 (Inland Empire)

and 2007 (High Desert) in the California League. Matt was an athletic trainer with the OSÚ football and baseball teams in 2004. He worked as an athletic trainer in the Milwaukee organization in 2002-03 after beginning his career in the Cubs organization in 2001. Matt resides in Issaquah, Wash., with his wife, Annie, son Alex and daughter Ellie.



#### JAMES CLIFFORD

#### **Director, Player Performance**

James Clifford is in his 20th season in the Mariners front office, his sixth since joining the Major League staff and his first as Director, Player Performance. He spent the previous 14 seasons as Sports Science & Performance Coordinator and was responsible for implementing weight training programs at all levels of Seattle's minor league system.

James had a six-year Minor League career playing in the Mariners minor league system from 1992-98. June, 2016 marked 25 years in the Seattle Organization for James.

A Seattle native, he graduated from Ingraham High School in 1988, where he was an all-state selection in football and baseball. He was drafted out of high school by the Mariners in 19th round in 1988, but elected to attend the University of Washington where he starred in baseball and football. James led the Pac-10 in tackles (164) in 1989 as an inside linebacker and was a member of the Huskies 1991 National Championship team. He played one season of college baseball in 1992 and led the Huskies to their first postseason appearance since 1959. James resides in Peoria, Ariz., with wife Kimberley and daughters Kaelyn, Kennedy and Kinley.



# **CHAD UIHLEIN**

#### Major League Performance Specialist

Chad Uihlein is in his fourth season on the Major League strength staff working with James Clifford. He is in his eighth season in the Mariners organization, returning after serving on the strength staff in the Pittsburgh Pirates organization from 2010-2012.

Uihlein was the AA West Tennessee strength and conditioning coach in 2007 and 2009 and served in the same capacity with AAA Tacoma in 2008. He has a B.S. in international business and kinesiology, and a M.S. in human movement from A.T. Still University.



# YOSHIHIRO NAKAZAWA

#### **Assistant Athletic Trainer**

Yoshi Nakazawa is in his fourth season in the Mariners organization, his ninth season as an Assistant Athletic Trainer/Massage Therapist. He spent the 2013 season with the Texas Rangers. Yoshi began his big league career with the Chicago Cubs from 2008-2011, moving to the Cleveland Indians midway through the 2011 season.

Nakazawa worked with the Chunichi Dragons in the Japan Professional Baseball League from 1993-2008. He began his athletic training career with the NTT Tokai Volleyball Team in the Japan Industrial League.

Yoshi's education includes formal training in Japanese Oriental Medicine and Acupuncture. He is a certified athletic trainer, certified massage and shiatsu therapist, certified acupuncturist and a licensed moxibustion therapy specialist.



#### **RYAN STILES**

#### **Equipment Manager**

Ryan Stiles is in his 19th year in the Mariners organization and his fifth since being promoted to equipment manager. Stiles is responsible for all home clubhouse operations for the team. His duties include purchasing and maintaining all club baseball equipment while attending to the day-to-day needs of the Mariners players, coaches and staff.

Ryan spent the previous 10 seasons as the team's minor league equipment manager, working out of the Mariners Spring Training Complex in Peoria, Ariz.

Prior to moving to Arizona, he spent three years working in the Mariners finance department. A Longview, WA, native, Ryan graduated from RA Long High School, where he played football and baseball, in 1992. He graduated from Central Washington University in 1997. Rvan resides in Issaguah. WA. He has two children: Luke and Jack.



# **BILL SEPICH**

#### **Assistant Equipment Manager**

"Billy" Sepich begins his 23rd season with the Mariners organization, his 15th as the assistant equipment manager in the home clubhouse. He began as an assistant in the visiting clubhouse in 1995, and served as the visiting clubhouse manager in 2002. He moved over to the home side beginning in 2003. In addition to assisting with other clubhouse duties, Sepich oversees inventory on much of the baseball equipment and supplies. Sepich, an avid golfer who sports an eight handicap, attended Eastern Illinois University. He resides in Seattle.



#### PETE FORTUNE

#### **Clubhouse Assistant**

Pete Fortune is in his 32nd year in Major League Baseball, his 28th with the Mariners, all spent working in the home clubhouse.

He was originally hired in April 1985 as a Mariners bat boy, and served as a clubhouse assistant from 1986-89. After spending four seasons (1990-93) as a New York Yankees clubhouse assistant, he returned to Seattle in 1994 where he has remained.

Fortune, an Edmonds (WA) native, graduated from Edmonds High School in 1984. He has one son (Jalil, 15) and resides in Seattle.



# **JEFF BOPP**

## **Visiting Clubhouse Manager**

Jeff Bopp is in his 10th year with the Mariners, his second since being named Visiting Clubhouse Manager in January, 2016.

Jeff spent the previous eight years working in the Mariners home clubhouse. He was the clubhouse manager for AAA Tacoma in 2002-08.

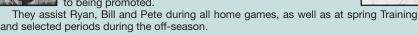
Bopp is a native of Longview, WA. He graduated from Mark Morris High School in 1982 and graduated from Washington State University with a degree in psychology. Jeff has one daughter (Chloe, 10) and resides in Longview.



#### **MARINERS CLUBHOUSE STAFF**

Chris DeWitt (left) is in his 12th season working in the home clubhouse while Joe Van Vleck (right) is in his fifth.

Both Chris and Joe began their careers as bat boys prior to being promoted.





#### JIMMY HARTLEY

#### **Video Coordinator**

Jimmy Hartley is in his seventh season with the Mariners after joining the club in January 2011. He spent the previous five seasons (2006-2010) with the Colorado Rockies, working as the assistant video coordinator.

Jimmy oversees all video operations for the organization, helps players and coaches with their day-to-day preparation, and works closely with the Mariners advance scouting staff throughout the season.

With the Rockies, Hartley assisted with all video operations at the Major League level and worked closely with the player development department

during both Spring Training and the fall instructional league.

A native of Vinita, Okla., Hartley is a graduate of Oklahoma State University, where he earned his bachelor's degree in business administration in 2003 and his MBA in 2008. His previous work experience includes time with the Oklahoma State University and University of Texas baseball programs, Baseball Info Solutions, and as the Director of Baseball Operations at North Carolina State University.



## **CRAIG MANNING**

#### Assistant Video Coordinator

Craig Manning is in his 11th season with the Mariners after joining the club in January 2007. He spent the 2004-2006 seasons working as an intern with the Mariners MLB Video Coordinator. He was the Tacoma Rainiers video coordinator from 2002-2004.

Craig assists the video coordinator, and is responsible for coordinating all minor league video as well as assisting the scouting department.

Craig is a native of Gig Harbor. He graduated from Central

Washington University and currently resides in Renton.



#### **BOB CHRISTOFFERSON**

## **Head Groundskeeper**

Bob Christofferson was hired July 1, 2000 as the Mariners head groundskeeper.


In December, 2015, Bob was elected to the Tacoma Pierce County Hall of Fame. In December, 2008, Bob received the "Dedication to Baseball Award" from the Washington State Baseball Coaches Association. Following the 2005 season, Bob was honored with the Harry C. Gill Memorial Award by the Sports Turf Managers Association. The award honors an individuals long-term service and commitment

as well as their professional excellence.

Christofferson spent 20 years prior to being hired by the Mariners as the stadium manager and head groundskeeper of Cheney Stadium for the Triple-A Tacoma franchise of the Pacific Coast League. His father, Bob, joined the original Cheney Stadium grounds crew in 1960. Christofferson was a three-time winner of the PCL Groundskeeper of the Year Award, including the first-ever award in 1992 and back-to-back honors in 1998 & 1999, despite having to battle the Northwest's fickle weather. His tenure included overseeing the Goodwill Games competition when Cheney Stadium was host to 24 games in six days, the world fastpitch softball championship in 1980 and numerous state high school playoffs.

Bob graduated from Stadium HS in Tacoma and Central Washington University, where he played baseball. He was a social studies teacher and varsity baseball coach at Foss HS from 1976-80. Christofferson and his wife, Cyndy, reside in Puyallup with their two children: Tyler and Lauren.
























Alvin Davis (1997) Dave Niehaus (2000) Jay Buhner (2004) Edgar Martinez (2007) Randy Johnson (2012) Dan Wilson (2012) Ken Griffey Jr. (2013) Lou Piniella (2014) Jamie Moyer (2015)

# 2017 SEATTLE MARINERS PLAYERS



Kyle Seager and Robinson Canó combined to form one of the best left-handed hitting duos in the Majors last season.

ANNIVERSAR



# **DAN ALTAVILLA (53)**

**POSITION: Right-handed pitcher** 

AGE: 24, turns 25 on Sept. 8 BORN: 9-8-92 in McKeesport, PA **THROWS:** Right **BATS:** Right **HEIGHT:** 5-11 **WEIGHT: 200** 

ML SERVICE: 0 years, 37 days

**CONTRACT STATUS:** Signed through 2017

ACQUIRED: Mariners 5th round selection in the 2014 MLB First-Year

Player Draft; signed by Mariners scout Mike Moriarty

PRONUNCIATION: Altavilla (all-tuh-VIL-uh)

- The Totals Went 0-0 with a 0.73 ERA (1 ER. 12.1 IP) with 10 strikeouts in 15 relief appearances.
- **Debut** Made his MLB debut on Aug. 27 at Chicago-AL, tossing 1.0 ShO inning...struck out Todd Frazier to end 8th inning...selected from AA Jackson earlier that day (8/27).
- Minor Totals Went 7-3 with 16

# **ALTAVILLA'S CAREER HIGHS**

MOST STRIKEOUTS:

2 - 2 times, last: 10/2/16 vs. OAK **LOW-HIT GAME: None LONGEST WINNING STREAK: None LONGEST LOSING STREAK: None** MOST INNINGS: 1.2 - 9/16/16 vs. HOU

- saves with a 1.91 ERA (12 ER, 56.2 IP) with 65 strikeouts in 43 relief outings with AA Jackson.
- Leader At the time of his selection (8/28), ranked T4th in the Southern League with 16 saves.
- Save It His 16 saves were 2nd-most in Seattle minor league system this season.
- Try & Hit It Posted a .196 (40x204) opponents' average against, including .155 (16x103) mark vs. left-handed batters in minors.
- Left Out Lefties managed just 3 extra-base hits in 103 at-bats against him last season.
- Ring 'Em Up Posted 10.32 strikeouts/9.0 innings pitched (65 K, 56.2 IP) in the minors.
- Strong Finish Over his last 21 minor league games (6/25-8/24), went 3-2 with 8 saves and a 1.33 ERA (4 ER, 27.0 IP)...during that time frame, tallied 35 strikeouts and 9 walks.
- PERSONAL: Daniel Altavilla...graduated from Elizabeth Forward (PA) High School in 2011... attended Mercyhurst (PA) College from 2011-2014...won the inaugural Brett Tomko Award given to NCAA Division II's Most Outstanding Pitcher...named the 2014 ABCA/ Rawlings Division II National Pitcher of the Year...named to the ABCA/Rawlings First Team All-American Team...became the highest draft pick in Mercyhurst program history after his 5th round selection...highest drafted college player in 2014 to not attend a D1 college.
- CAREER: Spent entire 3-year professional career with the Mariners after being selected in the 5th round of the 2014 MLB First-Year Player Draft...made his Major League debut on Aug. 27 at Chicago-AL...is 0-0 with a 0.73 ERA (1 ER, 12.1 IP) with 10 strikeouts and 1 walk in 15 career relief appearances.
- 2014: Began professional career with Everett...averaged 9.0 strikeouts per 9.0 IP, including striking out a season-high 9 batters in 6.0 innings on Aug. 23 vs. Eugene (6.0,4,2,1,0,9,HR)...recorded first career win on July 25 vs. Boise (6.0,4,1,1,2,5,HR)... went 5-1 with a 3.07 ERA (14 ER, 41.0 IP) in final 7 starts of the season (7/25-8/29).
- 2015: Spent season with Bakersfield...led the Cal League in starts (28), while also ranking T1st in shutouts (1), 2nd in opponent batting average (.246), T3rd in complete games (1), 4th in strikeouts (134) and innings pitched (148.1) and 6th in ERA (4.07) and WHIP (1.29)... tossed first career shutout on July 12 at Visalia (9.0,7,0,0,2,6)...struck out at least 8 batters in 12 starts, including a season-high 9 strikeouts on June 4 vs. Visalia (7.0,5,2,2,1,9,HR).

#### **POSTSEASON EXPERIENCE:** None.

## ALTAVILLA'S PLAYING RECORD

YEAR	CLUB	W-L	ERA	G	GS	CG	SHO	SV	IP	Н	R	ER	HR	HB	BB	S0	WP	BK
2014	Everett	5-3	4.36	14	14	0	0	0	66.0	74	36	32	7	4	32	66	4	0
2015	Bakersfield	6-12	4.07	28	28	1	1	0	148.1	138	82	67	11	7	53	134	13	2
2016	Jackson	7-3	1.91	43	0	0	0	16	56.2	40	15	12	3	3	22	65	2	0
	SEATTLE	0-0	0.73	15	0	0	0	0	12.1	11	1	1	0	1	1	10	1	0
Minor	Lg Totals	18-18	3.69	85	42	1	1	16	271.0	252	133	111	21	14	107	265	19	2
ML To	tals	0-0	0.73	15	0	0	0	0	12.1	11	1	1	0	1	1	10	1	0

#### ALTAVILLA'S CAREER TRANSACTIONS

- Selected by Seattle in the 5th round of the 2014 MLB First-Year Player Draft...signed by Mariners scout Mike Moriarty.



# **ROBINSON CANÓ (22)**

**POSITION: Second Baseman** 

**AGE: 34** 

BORN: 10-22-82 in San Pedro de Macoris, Dominican Republic
BATS: Left THROWS: Right HEIGHT: 6-0 WEIGHT: 212

ML SERVICE: 11 years, 153 days

**CONTRACT STATUS:** Signed through 2023

ACQUIRED: Signed as a free agent on Dec. 12, 2013

PRONUNCIATION: Canó (kah-NOH)

#### 2016:

- Totals Hit .298 (195x655) with 107 runs, 33 doubles, 2 triples, 39 home runs, 103 RBI in 161 games.
- All-Star Named to 7th All-Star Game...competed in Home Run Derby for 4th time (also: 2011-13).
- Leaderboard Among AL leaders ranked 2nd in total bases (349), 2nd in at-bats (655), 3rd in multi-hit games (59), 4th in hits (195), T4th in games (161), 7th in home runs (39), T8th in XBH (74), 10th in slugging (.533), 11th in RBI (103), 11th in OPS (.882) and 13th in average (.298).

# **CANÓ'S CAREER HIGHS**

**MOST HITS:** 

5 — 2 times; last 8/16/15 at BOS MOST HOME RUNS: 2 — 20 times; last 9/30/16 vs. OAK MOST RBI: 6 — 3 times; last 4/26/16 vs. HOU

MOST STOLEN BASES: 1 — 50 times; last 7/3/15 at OAK

LONGEST HITTING STREAK: 23 — 6/24-7/20/12 (with NYY) CAREER GRAND SLAMS:

10 - last: 4/26/16 vs. HOU

- This is WAR Posted WAR of 7.3 (Baseball Reference), 6th-best in Majors among position players, behind Mike Trout-LAA (10.6), Mookie Betts-BOS (9.6), Jose Altuve-HOU (7.7), Kris Bryant-CHC (7.7) and Josh Donaldson-TOR (7.3)...marked the 4th-highest WAR of his career and the best since posting a 7.8 WAR in 2013 with New York-AL.
- 100 & 100 Scored 100+ runs and had 100+ RBI for third time in career (also: 2010 & 2011 w/NYY)...one of 5 players in MLB to reach those marks (also: Nolan Arenado-COL, Mike Trout-LAA, Mookie Betts-BOS & Kris Bryant-CHC)...one of 4 players to post 3+ such seasons since 2010 (also: Miguel Cabrera-5, Jose Bautista-4 & Ryan Braun-3)...7th Mariners player (done 19x) to do so (last: Raul Ibañez, 103 R & 123 RBI in 2006).
- Age is Only a Number His 39 home runs tied Rogers Hornsby (39 HR, 1929) for the most home runs by a 2nd baseman in his age-33 season or older.
- Good Company Hit career-best 39 home runs, the most in a single season by a 2nd baseman in club history (previous: Bret Boone 37 HR, 2001)...joins Boone (35 HR, 2003 & 37 HR, 2001) as only Mariners 2nd basemen to hit 30+ home runs in a single season.
- Clutch Homers Tied for Major League lead with 16 go-ahead home runs (also: Nolan Arrenado-COL, Jose Bautista-TOR, Chris Carter-MIL, Freddie Freeman-ATL, David Ortiz-BOS & Albert Pujols-LAA)...T5th-most in club history (also: Alex Rodriguez, 1998).
- Left on Left T1st in MLB among lefty hitters (also: K. Seager) in homers vs. lefties (11).
- Extra! Led MLB with 3 extra inning home runs, tying Jay Buhner (1991) for club record.
- First-Pitch Swinging T1st in MLB in home runs (11) on first pitch (also: Chris Davis-BAL, Freddie Freeman-ATL & Adam Jones-BAL)...2nd in RBI with 31, behind Altuve (32).
- Multi-Hit 59 multi-hit games, 3rd-most in AL behind Mookie Betts (67), Jose Altuve (63).
- Late & Great T6th in MLB in home runs in 7th frame or later with 12 and T10th with 35 RBI.
- Houston, You Have a Problem Had 25 RBI vs. Houston, most RBI by any player vs. single opponent in Majors in 2016...trails Bret Boone's 27 RBI vs. Texas in 2001 for the club record...3rd all-time in RBI vs. Houston in a single-season, trailing Willie Stargell's 28 RBI with Pittsburgh in 1966 and Darryl Strawberry's 27 RBI with Los Angeles-NL in 1991.
- Elite 2nd Baseman 450th career double on May 2 at Oakland, becoming 5th second baseman in MLB history with 2,000 hits, 450 doubles, 200 home runs and 1,000 RBI (also: Roberto Alomar, Craig Biggio, Jeff Kent and Rogers Hornsby).
- Happy Totals Doubled in 8th inning on Aug. 20 vs. Milwaukee, giving him 3,500 total bases in career...according to STATS, Inc., is fifth player in AL history with 3,500 bases in first 12 seasons, joining Joe DiMaggio (3,773-1936-1950), Al Simmons (3,770-1924-1935), Lou Gehrig (3,674 1923-1934) and Alex Rodriguez (3,576 1994-2005).

- Keystone Power Hit 247th career home run as 2nd baseman on June 17 at Boston, passing Joe Gordon for most at keystone in AL history.
- Milestone Recorded 1,000th career RBI in 1,707th career game on April 26 vs. Houston, the 5th fastest 2nd baseman to reach 1,000 career RBI (Tony Lazzeri: 1,417; Jeff Kent: 1,486; Bobby Doerr: 1,552 & Charlie Gehringer: 1,593)...recorded 6 RBI in that game (4/26), equaling career-high (3x, last: 10/3/12 vs. BOS w/NYY).
- 1,000-1,000 1,000th career run on June 5 at Texas...since RBI became official stat in 1920, is 1 of 6 players with 1,000+ runs and 1,000+ RBI through first 12 MLB seasons (also: Lance Berkman, Miguel Cabrera, Matt Holiday, Carlos Lee & Albert Pujols).
- Double Time Doubled to left field in 1st inning on Sept. 3 vs. Angels, his 12th consecutive season with 30+ doubles...one of four players in MLB history to record 12 or more straight seasons with 30+ doubles, joining Stan Musial (16 seasons: 1942–1958, DNP in 1945), Tris Speaker (12: 1916–1927) and Honus Wagner (12: 1899–1910)...only player in MLB history with 30+ doubles in each of first 12 seasons (STATS Inc.).
- Happy 50 Homered on August 2 vs. Boston, giving him 12 consecutive seasons with 50+ extra-base hits...is 4th player in MLB history with 50+ XBH in first 12 seasons, joining Carlos Lee-CWS/MIL/TEX/HOU (13, 1999-2011), Albert Pujols-STL/LAA (12, 2001-2012) & Eddie Mathews-MIL (12, 1952-1963)...is first 2nd baseman (primary career position) in MLB history to record 12 seasons with 50 or more extra-base hits.
- **Double Up** Has 479 doubles through first 12 MLB seasons, 4th in MLB history through first 12 seasons...trails Albert Pujols (505), Joe Medwick (483) & Paul Waner (481).
- XBH Club Has 790 extra-base hits as 2nd baseman, 8th-most at keystone...trails Craig Biggio (1,014), Rogers Hornsby (1,011), Jeff Kent (984), Charlie Gehringer (904), Nap Lajoie (902), Joe Morgan (813) and Roberto Alomar (794).
- 30 Rock Hit 30+ home runs for 2nd time (33 HR, 2012 w/NYY)...one of 5 AL 2nd basemen with multiple 30+ home run seasons (Alfonso Soriano-3, Ian Kinsler-2, Bret Boone-2 & Joe Gordon-2) and one of 10 2nd baseman in MLB history with multiple seasons with 30+ homers (also: Dan Uggla, 5x: 2007-11, Rogers Hornsby, 3x: 1922, 1925 & 1929, Jeff Kent, 3x: 1998, 2000 & 2002, Chase Utley, 3x: 2006, 2008-09 and Ryne Sandberg, 2x: 1989-90)...joins Boone as only Mariners 2nd baseman with multiple seasons of 30+.
- Start It Up Homered in first 3 games of season at Texas, including multi-homer game
  April 6...only player in club history to homer in first three games to start season...first
  time to homer in first 3 games...first 2nd baseman to homer in team's first 3 games since
  Bobby Doerr (1941)...his 4 home runs are most by Mariners player through first 3 games.
- 32 in 30 Recorded 32 RBI in the Mariners first 30 games of the season, 2nd-most in club history through the team's first 30 games...the only Mariners player with more RBI through the team's first 30 games is Ken Griffey Jr. (35, 1997).
- Who's On First Reached base in career-best 34 straight games, April 30–June 5...during streak, hit .324 (45x139) with 30 runs, 11 doubles, 1 triple, 8 home runs, 24 RBI, 9 walks... T5th-longest on-base streak in MLB in 2016 (also: Dustin Pedroia BOS, June 21-July 31).
- Player of the Week Named American League Player of the Week (May 2 8), after batting .516 (16x31) with 8 runs, 3 doubles, 4 home runs, 9 RBI and a 1.516 OPS in 7 games...marks his 7th career Player of the Week honor, first with the Mariners.
- Power Hit 39 home runs, 6th MLB second baseman with 20+ homers in 7+ years, joins Jeff Kent (12), Dan Uggla (7), Craig Biggio (7), Joe Gordon (7) & Rogers Hornsby (7).

PERSONAL: Robinson Jose Canó...resides in San Pedro de Macoris, Dominican Republic... played basketball and baseball at San Pedro Apostol High School...father, Jose, was a pitcher in the Yankees, Braves and Astros organizations; appeared in 6 games with the Astros (3 starts) in 1989...along with his mother, Claribel, and father, established the RC22 Foundation in 2011 designed to provide hope to sick and underprivileged children in New York City and the Dominican Republic...in 2015, opened the RC22 DREAM School and early childhood education center in San Pedro de Macoris...visited the residence of the U.S. Ambassador to the Dominican Republic on 1/27/11 as part of MLB's "Dominican Baseball Families" initiative to support projects undertaken by the MLB Dominican Development Alliance...among 30 finalists for the 2006 Roberto Clemente Award, given annually to the Major League Baseball player who combines outstanding skills on the baseball field with devoted work in the community...received 2010 "Joe DiMaggio Toast of the Town" Award from New York Chapter of the BBWAA...was also given the 2010 "Player Citizen of the Year" Award from latinobaseball.com.

- CAREER: Seven-time All-Star, including starter at second base from 2010-14...won 5 Silver Slugger Awards (2006, 2010, 2011, 2012, 2013) and 2 Gold Gloves (2010, 2012)...finished in top 6 in voting for A.L. MVP from 2010-13, including 3rd in 2010, 6th in 2011 and 4th in 2012...over last 10 seasons (since 2007), appeared in 1,594 of 1,620 possible games... ranks 1st in the Majors in games played since 2007...team record in games played is 1,042-807 (.564)...over last 8 seasons (since 2009), combined to bat .308 (1539x4992) with 762 runs, 328 doubles, 18 triples, 216 home runs, 777 RBI and .875 OPS (.511 SLG, .364 OBP)...562 extra-base hits over this span are 2nd-most in baseball behind Miguel Cabrera (580), while his 328 doubles are the most in baseball...along with Dan Uggla (2006-10), only second MLB 2B with five straight seasons with 25 2B & 25 HR (2009-13).
- 2001: Made professional debut...hit .230 (46x200) with 3 home runs and 34 RBI in 57 games with GCL Yankees...also played 2 games for Staten Island in the New York-Penn League.
  2002: Hit .276 (131x474) in 113 games with A Greensboro...led team in hits (131), RBI (66)
- 2002: Hit .276 (131x474) in 113 games with A Greensboro...led team in hits (131), RBI (66) and total bases (211)...named starting shortstop for South squad in the South Atlantic League All-Star Game...tied for 2nd in the SAL with 9 triples.
- 2003: Split the season between A Tampa and AA Trenton...combined to bat .277 (147x530) with 25 doubles, 4 triples, 6 home runs and 63 RBI in 136 games...played in the All-Star Futures Game...ranked by Baseball America as the Yankees No. 6 prospect.
- 2004: Split season between AA Trenton and AAA Columbus...combined to hit .283 (144x508) with 29 doubles, 10 triples, 13 home runs and 74 RBI in 135 games...played in All-Star Futures Game in Houston...Yankees No. 2 prospect by Baseball America after season.
- 2005: Finished second behind Oakland's Huston Street in A.L. Rookie of the Year voting... hit .297 (155x522) with 14 home runs and 62 RBI in 132 games with Yankees after his May recall...led A.L. with .335 road batting average...led AL rookies in batting average, runs (78), hits, doubles (34), multi-hit games (47) and total bases (239)...ranked second with 52 extra-base hits and a .534 slugging percentage, 4th in RBI and 5th in home runs... began season with AAA Columbus and hit .333 (36x108) with 8 doubles, 3 triples, 4 home runs and a club-high 24 RBI in 24 games...recalled from Columbus May 3 and made MLB debut that night at Tampa Bay...named AL Rookie of the Month for September, batting .381 (40x105) with 22 runs, 9 doubles, 2 triples, 5 home runs and 16 RBI...hit .263 (5x19) in 5 Division Series games vs. the Angels with a team-leading 5 RBI.
- 2006: Batted .342 (165x482) with 41 doubles, 15 home runs and 78 RBI in 122 games (115 starts at 2B, 4 at DH)...earned first Silver Slugger Award and was selected to his first American League All-Star team (replaced on roster due to injury)...ranked 3rd in overall batting average (.342) and T9th with 41 doubles...his .342 batting average was the 3rd-highest for a Yankee in second season in Majors (minimum: 400 AB)...only Joe DiMaggio (.346 in 1937) and Don Mattingly (.343 in 1984) posted higher marks in sophomore year... on 15-day disabled list from June 27-Aug. 8 with strained left hamstring (missed 35 games)...named A.L. Player of the Month for September, batting .373 (41x110).
- 2007: Hit .306 (189x617) with 93 runs, 41 doubles, 7 triples, 17 home runs, 97 RBI and 39 walks in 160 games...tied (with Jeter) for 4th in A.L. with 61 multi-hit games, T6th with 160 games played, 7th with a .329 batting average at night and 10th with 189 hits, 301 total bases and 617 at-bats...led AL second basemen with 97 RBI...batted .328 (63x192) against lefties, the 2nd-highest average in the Majors for a left-handed batter against left-handed pitching...involved in 136 double plays, most in Majors by a second baseman since Cleveland's Carlos Baerga in 1992 (138)...named AL co-Player of the Week for period ending July 22 (.500/17x34, 8 R, 2 HR, 9 RBI)...named AL co-Player of the Week for period ending Aug. 5 (.478/11x23, 9 R, 3 HR, 9 RBI)...
- 2008: Hit .271 (162x597) with 35 doubles, 3 triples, 14 home runs and 72 RBI in 159 games with the Yankees (154 starts at 2B)...struck out 65 times, tied with Ichiro for the 4th-fewest K's among AL players with at least 600 PA...had 800 total chances, most among AL second basemen...played for Estrellas de Oriente in the Dominican Winter League.
- 2009: Hit .320 (204x637) with 103 runs, a team-high 48 doubles, 2 triples, 25 home runs, 85 RBI in 161 games...ranked 3rd in AL in hits, T3rd in doubles and 4th in total bases (331)... recorded 67 multi-hit games, 2nd-most in Majors behind Ichiro's 73...collected 203 hits and 25 home runs as a second baseman, joining Bret Boone (2001) and Alfonso Soriano (2002) as the third second baseman since Rogers Hornsby retired in 1937 to have 200+ hits and 25+ home runs in a season...played with Dominican Republic in 2009 WBC.

2010: Hit .319 (200x626) with 103 runs, 41 doubles, 3 triples, 29 home runs and 109 RBI in 160 games...ranked 2nd in the Majors in hits...among AL leaders, ranked 5th in batting, T6th in runs, 7th in RBI and slugging percentage (.534), 9th in on-base percentage (.420) and T9th in doubles and home runs...led all AL second basemen in average, runs, hits, doubles, HR, RBI, slugging and on-base percentage...received his first career Gold Glove Award, second Silver Slugger Award (also '06) and placed third in AL MVP voting... named to the Sporting News 2010 All-Star team... became seventh second baseman to win Gold Glove and Silver Slugger in same season, joining Dustin Pedroia (2008), Placido Polanco (2007), Bret Boone (2003), Roberto Alomar (1992, '96, '99-2000), Chuck Knoblauch (1997), Frank White (1986) and Lou Whitaker (1983-85)...finished season with 200 hits, reaching plateau in his final at-bat of season...became first Yankees second baseman with back-to-back 200 hit seasons, and first second baseman in the Majors to accomplish

#### **ELITE SINCE 2009**

Over the last 8 seasons (since 2009) Robinson has combined to bat 308 (1539x4992) with 762 runs scored, 328 doubles, 18 triples, 216 home runs, 777 RBI and an .875 OPS (.511 SLG, .364 OBP) in 1,275 games...here is a look at his statistical rankings during that span:

Category	MLB Ranking
Hits	1st (1,539)
Doubles	1st (328)
WAR (Baseball-Reference.com)	1st (51.5)
Runs	3rd (762)
Games	1st (1,275)
At-Bats	1st (4,992)
RBI	5th (777)
Batting Avg (min. 2,250 PA)	4th (.308)
Slugging Pct (min. 2,250 PA)	14th (.509)
Home Runs	10th (216)
OPS (min. 2,250)	14th (.875)

the feat since Cleveland's Carlos Baerga in 1992-93 (205 and 200, respectively)...led AL second basemen in fielding percentage (.996), committing just 3 errors in 776 total chances...established a franchise record with 81 consecutive errorless games at second base from April 23-July 26...was elected to start in his first career All-Star Game...named AL April Player of the Month...hit safely in 27 straight April games from April 12, 2009-April 16, 2010, the longest such streak in AL history and one shy of the Major League Modern Era record held by the New York Giants' Dan McGann (28 straight April games from 1903-06)...hit his 100th career home run June 13 vs. Houston off Brian Moehler...named AL co-Player of the Week with Tampa Bay's Evan Longoria for week ending Aug. 22...hit .343 (12x35) with 8 runs, 4 home runs and 6 RBI in postseason...hit all four home runs in the ALCS, becoming the first Yankee to hit four home runs in a single ALCS and fifth to do so in a single postseason series (also Reggie Jackson-5 HR in 1977 WS, Hank Bauer-4 HR in 1958 WS, Lou Gehrig-4 HR in 1928 WS and Babe Ruth-4 HR in 1926 WS).

2011: Hit .302 (188x623) with 104 runs, 46 doubles, 28 home runs and 118 RBI in 159 games...set career high in RBI, ranking 4th in Majors...did not go more than two straight games without a hit...won his third Silver Slugger Award and was named to Sporting News All-Star team...ranked 2nd in Majors with 81 extra-base hits, trailing only Jacoby Ellsbury (83)...started at second base for A.L. in All-Star Game...won Home Run Derby with 32 total home runs...appeared in his 1,000th Major League game Aug. 1 at Chicago (AL), tallying 1,197 career hits and appearing in 588 wins...since 1950, the only Major Leaguers to reach those totals through their 1,000th career game were Derek Jeter and Johnny Pesky...was 3-for-5 with 2 doubles, a grand slam and six RBI in the Game 1 win, matching franchise record for RBI in a postseason game...became third Major Leaguer with 3+ extra-base hits and 6+ RBI in a postseason series opener, joining San Francisco's Will Clark (1989 NLCS) and Boston's Mo Vaughn (1998 ALDS)...following the season participated in MLB All-Star Series in Taiwan.

2012: Hit .313 (196x627) with 105 runs, 48 doubles, 33 home runs and 94 RBI in 161 games... established a career high in home runs...finished 4th in AL MVP balloting...earned his fourth career Silver Slugger Award and third straight (also 2006, '10-11)...received his second career Gold Glove Award (also 2010) at 2B...named Yankees winner of inaugural Wilson Defensive Player of the Year Award...led Major League second basemen in games played (161), hits (196), doubles (48), home runs (33), RBI (94) and batting average (.313)...named to his fourth career All-Star Game...also served as AL's Home Run Derby captain (did not homer)...recorded 300th career double May 16 at Toronto...hit safely in a career-high—and 2012 AL-best—23 straight games from June 24-July 20...A.L. Player of the Week for period ending July 1 (.414/12x29, 5 R, 2 2B, 4 HR, 10 RBI).

- 2013: Hit .314 (190x605) with 81 runs, 41 doubles, 27 home runs and 107 RBI...A.L.'s starting second baseman in All-Star Game at Citi Field, with 5,369,141 votes (HBP, left with contusion of right quadriceps)...5th in MVP voting (150.0)...5th Sliver Slugger Award, his fourth straight ...eighth straight Opening Day start at second for Yankees...2nd-most consecutive starts by Yankees second baseman (Willie Randolph, 13, 1976-88)...344th career double May 4 vs. Oakland, tying Mickey Mantle (344) for 8th in club history...1,500th hit May 9 at Colorado, eight years and six days after MLB debut (on 5/3/05), the shortest span from a player's first Major League game to 1,500 hits in club history (Derek Jeter, 8.079)...at 30 years, 199 days old, became 5th Yankee to reach 1,500 hits before 31st birthday, joining Mickey Mantle (1960, 28 years, 305 days), Derek Jeter (2003, 29 years, 51 days), Lou Gehrig (1932, 29 years, 52 days) and Don Mattingly (1991, 30 years, 94 days)...200th career home run Aug. 20 (G#1) vs. Toronto...played for Dominican Republic in World Baseball Classic, winning WBC Tournament MVP after batting .469 (15x32)...set record for most hits in single WBC tournament...named to WBC All-Tournament team.
- 2014: Hit .314 (187x595) with 77 runs, 37 doubles, 2 triples, 14 home runs, 82 RBI...Mariners nominee for Hank Aaron Award...Mariners BBWAA MVP...finalist for Rawlings Gold Glove Award...had 37 doubles (T7th in AL)...had at least one hit in 120 of 157 games, 3rd-most games with hit: J. Altuve (127) and M. Brantley (123)...6th in hits (187), on-base (.382) and batting average (.314), 4th in multi-hit games (56), 77th in doubles (37)...led team and T11th in AL with 12 game-winning RBI...6th among A.L. position players with 6.4 WAR Baseball-Reference.com..reached base (via H or BB) in then career-high 31 straight games (27 via hit), April 20-May 24, 3rd-longest by AL player in 2014...missed 4 games (May 29-June 1) with left hand contusion...first time since 2006 to not start in four straight games...800th career run March 31 at LAA...elected by fans as AL starting second baseman...5th consecutive All-Star Game starting for AL at second base...first AL second baseman to start 5 straight All-Star games since Roberto Alomar (1996-2000).
- 2015: Hit .287 (179x624) with 82 runs, 34 doubles, 1 triple, 21 home runs and 79 RBI in 156 games...2,000th career hit Sept. 23 at Kansas City, 14th player in MLB history with 2,000 hits within first 11 seasons...5th-youngest active player (32 years, 336 days) with 2,000 hits...hit .330 (109x330) with 52 runs, 15 doubles, 1 triple, 17 home runs, 55 RBI & a .920 OPS in final 82 games (since July 1)...in first 74 games hit .238 (70x294)...hit 19 of 21 home runs in final 89 games...finished season on 16-game hit streak (Sept. 16-end), longest to end season in club history...led Mariners with 179 hits...ranked 7th in A.L. in hits (179) & T7th in multi-hit games (51)...had 56 extra-base hits...T7th in A.L. with 51 multi-hit games; 7th season with 50+...nominee for Marvin Miller Man of the Year Award.
- POSTSEASON EXPERIENCE: Appeared in postseason in 7 of 12 seasons (11 series)... in 51 postseason games has hit .222 (45x203) with 10 doubles, 3 triples, 8 home runs and 33 RBI...batted .343 (12x35) with 4 HR in 9 playoff games in 2010 (4 HR in ALCS vs. Texas, becoming first Yankee to hit 4 HR in single ALCS and 5th to do so in postseason series...part of 2009 World Championship squad...bases-clearing double in first career playoff at-bat in 2005 ALDS G#1 at LAA...grand slam and recorded 6 RBI in G#1 of 2011 ALDS vs. Detroit...6 RBI tied the Yankees single-game postseason record (4th player).
- WORLD BASEBALL CLASSIC: Played for Dominican Republic in 2009 and 2013 WBC... WBC Tournament MVP after hitting .469 (15x32) with 4 doubles, 2 home runs and 6 RBI... set record for most hits in single WBC tourney...named to WBC All-Tournament team.
- AWARDS: All-Star (AL): 2006 (DNP), 2010 (starter), 2011 (starter), 2012 (starter), 2013 (starter), 2014 (starter), 2016...Home Run Derby: 2011, 2012 (winner), 2013, 2016...AL Gold Glove: 2010, 2012...AL Silver Slugger: 2006, 2010, 2011, 2012, 2013...AL Player of the Week: Sept. 12-18, 2005 (co), July 16-22, 2007 (co), July 30-Aug. 5, 2007 (co), May 24-30, 2010, Aug. 16-22, 2010 (co), June 25-July 1, 2012, May 2-8, 2016...AL Player of Month: April 2010...AL Rookie of the Month: Sept. 2005...MLB.com Rookie of Year: 2005...MLB Futures Game: 2003, 2004...Robert Clemente Award Finalist: 2006...Hank Aaron Award Finalist: 2013, 2014...World Baseball Classic: 2009, 2013 (MVP & All-Tournament).

# **CANÓ'S CAREER TRANSACTIONS**

- Signed by New York (AL) as a non-drafted free agent, Jan. 5, 2001.
- On the 15-day disabled list June 26-Aug. 8, 2006 with a strained left hamstring...included rehab assignment at GCL Yankees and AA Trenton.
- Signed by Seattle as a free agent, December 12, 2013.

# **CANÓ'S PLAYING RECORD**

YEAR	CLUB	AVG	G	AB	R	Н	TB	2B	3B	HR	RBI	SH	SF	HB	BB	S0	SB	CS	SLG	OBP
2001	GCL Yankees	.230	57	200	37	46	73	14	2	3	34	0	2	3	28	27	11	2	.365	.330
	Staten Island	.250	2	8	0	2	2	0	0	0	2	0	0	0	0	2	0	0	.250	.250
2002	Greensboro	.276	113	474	67	131	211	20	9	14	66	0	1	3	29	78	2	1	.445	.321
	Staten Island	.276	22	87	11	24	34	5	1	1	15	1	0	0	4	8	6	1	.391	.308
2003	Tampa	.276	90	366	50	101	138	16	3	5	50	0	3	4	17	49	1	1	.377	.313
	Trenton	.280	46	164	21	46	60	9	1	1	13	2	0	6	9	16	0	0	.366	.341
2004	Trenton	.301	74	292	43	88	145	20	8	7	44	0	4	3	24	40	2	4	.497	.356
	Columbus	.259	61	216	22	56	87	9	2	6	30	3	2	1	18	27	0	1	.403	.316
2005	Columbus	.333	24	108	19	36	62	8	3	4	24	0	0	0	6	13	0	0	.574	.368
	NEW YORK-AL	.297	132	522	78	155	239	34	4	14	62	7	3	3	16	68	1	3	.458	.320
2006	NEW YORK-AL ★	.342	122	482	62	165	253	41	1	15	78	1	5	2	18	54	5	2	.525	.365
	GCL Yankees #	.400	1	5	0	2	2	0	0	0	1	0	0	0	0	0	0	0	.400	.400
	Trenton #	.500	3	10	1	5	7	2	0	0	2	0	0	0	3	1	0	0	.700	.615
2007	NEW YORK-AL	.306	160	617	93	189	301	41	7	19	97	1	4	8	39	85	4	5	.488	.353
2008	NEW YORK-AL	.271	159	597	70	162	245	35	3	14	72	1	5	5	26	65	2	4	.410	.305
2009	NEW YORK-AL	.320	+161	637	103	204	331	48	2	25	85	0	4	3	30	63	5	7	.520	.352
2010	NEW YORK-AL ★	.319	160	626	103	200	334	41	3	29	109	0	5	8	57	77	3	2	.534	.381
2011	NEW YORK-AL ★	.302	159	623	104	188	332	46	7	28	118	0	8	12	38	96	8	2	.533	.349
2012	NEW YORK-AL ★	.313	161	627	105	196	345	48	1	33	94	0	2	7	61	96	3	2	.550	.379
2013	NEW YORK-AL ★	.314	160	605	81	190	312	41	0	27	107	0	5	6	65	85	7	1	.516	.383
2014	SEATTLE ★	.314	157	595	77	187	270	37	2	14	82	0	3	6	61	68	10	3	.454	.382
2015	SEATTLE	.287	156	624	82	179	278	34	1	21	79	0	4	3	43	107	2	6	.446	.334
2016	SEATTLE ★	.298	161	655	107	195	349	33	2	39	103	0	5	8	47	100	0	1	.533	.350
Minor	Lg Totals	.278	493	1930	271	537	821	103	29	41	281	6	12	20	138	261	22	10	.425	.331
Marin	ers Totals	.299	474	1874	266	561	897	104	5	74	264	0	12	17	151	275	12	10	.479	.355
ML To	tals	.307	1848	7210	1065	2210	3589	479	33	278	1086	10	53	71	501	964	50	38	.498	.355

<sup>★</sup> All-Star \* Led League # MLB Rehab Assignment

#### **DIVISION SERIES**

YEAR	CLUB, OPP	AVG	G	AB	R	Н	TB	2B	3B	HR	RBI	SH	SF	HB	BB	S0	SB	CS	SLG	OBP
2005	NYY vs. LAA	.263	5	19	3	5	8	3	0	0	5	0	0	0	2	4	0	1	.421	.333
2006	NYY vs. DET	.133	4	15	0	2	2	0	0	0	0	0	0	0	0	1	0	0	.133	.133
2007	NYY vs. CLE	.333	4	15	3	5	12	1	0	2	3	0	0	0	1	1	0	1	.800	.375
2009	NYY vs. MIN	.167	3	12	1	2	2	0	0	0	1	0	0	0	0	1	0	0	.167	.167
2010	NYY vs. MIN	.333	3	12	3	4	6	0	1	0	1	0	0	0	0	0	0	0	.500	.333
2011	NYY vs. DET	.318	5	22	2	7	15	2	0	2	9	0	0	0	2	4	0	0	.682	.375
2012	NYY vs. BAL	.091	5	22	1	2	4	2	0	0	4	0	0	0	1	3	0	0	.182	.130
DS To	tals	.231	29	117	13	27	49	8	1	4	23	0	0	0	6	14	0	2	.419	.268

# **LEAGUE CHAMPIONSHIP SERIES**

YEAR C	CLUB, OPP	AVG	G	AB	R	Н	TB	2B	3B	HR	RBI	SH	SF	HB	BB	S0	SB	CS	SLG	OBP
2009 N	IYY vs. LAA	.261	6	23	4	6	11	1	2	0	4	0	0	2	4	3	0	0	.478	.414
2010 N	VYY vs. TEX	.348	6	23	5	8	21	1	0	4	5	0	0	0	1	3	0	0	.913	.375
2012 N	IYY vs. DET	.056	4	18	0	1	- 1	0	0	0	0	0	0	0	0	3	0	0	.056	.056
LCS Tota	als	.234	16	64	9	15	33	2	2	4	9	0	0	2	5	9	0	0	.516	.310

# **WORLD SERIES**

YEAR CLUB, OPP	AVG	G	AB	R	Н	TB	2B	3B	HR	RBI	SH	SF	HB	BB	S0	SB	CS	SLG	OBP
2009 NYY vs. PHI	.136	6	22	0	3	3	0	0	0	1	0	1	0	0	5	0	0	.136	.130

# **ALL-STAR GAME**

YEAR	CLUB, SITE	AVG	G	AB	R	Н	TB	2B	3B	HR	RBI	SH	SF	HB	BB	S0	SB	CS	SLG	OBP
2006	AL, Pittsburgh					lnj	jured -	Did N	Not P	lay										
2010	AL, LA (AL)	.000	1	1	0	0	0	0	0	0	1	0	1	0	0	0	0	0	.000	.000
2011	AL, Arizona	.000	1	2	0	0	0	0	0	0	0	0	0	0	0	0	0	0	.000	.000
2012	AL, Kansas City	.500	1	2	0	1	1	0	0	0	0	0	0	0	0	0	0	0	.500	.500
2013	AL, New York (NL	_)	1	0	0	0	0	0	0	0	0	0	0	1	0	0	0	0		1.000
2014	AL, Minnesota	.000	1	2	0	0	0	0	0	0	0	0	0	0	0	2	0	0	.000	.000
2016	AL, San Diego		1	0	0	0	0	0	0	0	0	0	0	0	1	0	0	0		1.000
ASG T	otals	.143	6	7	0	1	1	0	0	0	1	0	1	1	1	2	0	0	.143	.300

# **WORLD BASEBALL CLASSIC**

YEAR CLUB	AVG	G	AB	R	Н	TB	2B	3B	HR	RBI	SH	SF	HB	BB	S0	SB	CS	SLG	OBP
2009 Dom. Repi	ublic .231	3	13	2	3	3	0	0	0	0	0	0	0	1	1	0	0	.231	.286
2013 Dom. Repi	ublic .469	8	32	6	15	25	4	0	2	6	0	0	0	3	7	0	0	.781	.514
WBC Totals	.400	11	45	8	18	28	4	0	2	6	0	0	0	4	8	0	0	.622	.449



# **STEVE CISHEK (31)**

POSITION: Right-Handed Pitcher AGE: 30, turns 31 June 18 BATS: Right THROWS: Right

ML SERVICE: 6 years, 143 days

CONTRACT STATUS: Signed through 2017
ACQUIRED: Signed as free agent on Dec. 14, 2015

PRONUNCIATION: Cishek (SEE-shek)

#### 2016:

- Totals Was 4-6 with 25 saves and a 2.81 ERA (20 ER, 64.0 IP) with 76 strikeouts in 62 relief appearances.
- Outings Led Mariners relievers in appearances (62) and innings (64.0).
- Setup After move to set-up role Aug. 20, was 2-0 with 1.10 ERA (2 ER, 16.1 IP) with 14 strikeouts in 18 games.
- The D.L. On 15-day disabled list with a left hip labrum tear on Aug. 4 (retroactive to Aug. 2)-Aug. 19.

# **CISHEK's CAREER HIGHS**

**HEIGHT:** 6-6

BORN: 6-18-86 in Falmouth, MA

**WEIGHT: 217** 

MOST STRIKEOUTS:

4 — 2 times, last: 7/2/11 at TEX LONGEST WINNING STREAK:

6 — 7/2/11-5/4/12

**LONGEST LOSING STREAK:** 

5 — 2 times, last: 5/13-8/1/16 **MOST INNINGS:** 

3.0 - 3 times, last: 5/4/12 at SD

- Rehab Made 2 rehab starts w/Short-A Everett...allowed 2 runs in 1st on 8/17 vs. Tri-City (1.0,3,2,2,0,2)...L#1 on 8/15 vs. Salem-Keizer (1.0,2,1,1,0,3).
- Short Struggle Was 0-2, going 5-for-7 in save opportunities with a 7.20 ERA (8 ER, 10.0 IP) with 16 strikeouts in 10 relief appearances from July 7-Aug. 1.
- Save It Through Aug. 1 (before D.L.), his 25 saves ranked T3rd in A.L. & T9th in Majors.
- Flip Posted a 3.74 ERA (14 ER, 33.2 IP) with 45 strikeouts in 32 games with a save situation...in non-save situations, had a 1.78 ERA (6 ER, 30.1 IP) with 31 strikeouts.
- **Up & Down** Was 2-1 with 11 saves in 12 chances with 0.98 ERA (2 ER, 18.1 IP) with 22 strikeouts in first 16 relief outings, converting first 9 save chances...in final 28 games before DL, was 0-5 with 14 saves in 19 chances with 4.91 ERA (16 ER, 29.1 IP).
- Long Ball Allowed a career-high 8 home runs (prev: 4 in 2015) but none after D.L. stint.
- No Hits Limited opponents to .190 (44x232) batting average, 10th-best by A.L. reliever.
- Climbing His 21 saves during first half, were a personal first-half high (20, 2014).
- **PERSONAL:** Steven R. Cishek...he and wife Marissa have two daughters, Emmie and Avery...attended Carson-Newman College (TN)...graduated from Falmouth High School (MA)...hosts The Steve Cishek Winter Whiffleball Classic in offseason with proceeds benefitting youth in hometown of Falmouth.
- CAREER: Enters the season with 120 career saves, including three seasons of 25+ saves (34 in 2013, 39 in 2014 & 25 in 2016)...has made 55+ relief appearances in each of the last five seasons (68 in 2012, 69 in 2013, 67 in 2014, 59 in 2015 & 62 in 2016).
- 2007: Pro debut with rookie level Jamestown, going 1-2 with 9 saves, 1.95 ERA (7 ER, 32.1 IP) with 30 strikeouts in 25 relief outings...led club in appearances and was 2nd in ERA.
- 2008: Was 3-5 with 2 saves, 4.66 ERA (39 ER, 75.1 IP) with 75 strikeouts in 50 relief games.
  2009: With High-A Jupiter, was 3-4 with 2 saves and 2.84 ERA (18 ER, 57.0 IP) with 45 strikeouts in 37 games...posted 1.45 ERA (6 ER, 37.1 IP) in first 24 games; 5.59 ERA in final 13 outings...on minor league DL Aug. 13-end of season with right elbow inflammation.
- 2010: Split season between A Jupiter and AA Jacksonville before being selected to Majors on Sept. 20...with Jupiter, was 0-6 with a 2.83 ERA (11 ER, 35.0 IP) with four saves in 26 games...with Jacksonville, was 3-1 with 4.31 ERA (15 ER, 31.1 IP) in 22 games...MLB debut Sept. 26 at Milwaukee (2.0 ShO IP)...appeared in 11 games with Phoenix in AFL.
- 2011: Was 2-1 with 3 saves and a 2.63 ERA (16 ER, 54.2 IP) in 45 games after recall May 24... with AAA New Orleans, was 1-1 with a 2.35 ERA (6 ER, 23.0 IP) in 15 relief appearances... season debut with Marlins May 28...established club record for most consecutive scoreless innings to start career (16.0), including 4.1 innings in 2010 (previous: Matt Turner, 11.2 in 1993)...among N.L. rookie reliever leaders in ERA (2nd), innings (6th), average against (8th) and strikeouts (T8th)...his 9.05 K/9.0 IP was 8th among N.L. rookie relievers and 6th in club history...recorded the last inning pitched by Marlins pitcher at Sun Life Stadium...named Rookie of the Year by the South Florida Chapter of the BBWAA.

2012: Was 5-2 with 15 saves (19 opps) and a 2.69 ERA (19 ER, 63.2 IP)...over his first 24 games, was 4-0 with one save and 1.14 ERA (3 ER, 23.2 IP)...had a 3.60 ERA (16 ER, 40.0 IP) with 14 saves (16 opps) June 4-end of season...tossed team-best 16.0 consecutive scoreless innings June 27-Aug. 11 and was 6-for-6 in save opportunities...among N.L. relievers (min. 40 G), his .185 average against right-handed hitters was 11th-best.

2013: Was 4-6 with 2.33 ERA (18 ER, 69.2 IP) and 34 saves in 69 games...started season 1-4 with a 4.50 ERA (12 ER, 24.0 IP) in first 24 games...converted 29 consecutive save chances (June 8-end) to set club record (T. Jones, 27 in 2005), the longest active streak in Majors to end season and one of three streaks of 29+ that season; Craig Kimbrel (37) & Greg Holland (31)...career-best 17.0-inning scoreless streak June 8-July 14...with Jose Fernandez, earned N.L. Co-Player of the Week honors July 22-28 (5-for-5)...his 94.4 save percentage was T1st in MLB (C. Janssen), and 2nd-best in club history (R. Nen, 15-for-15 in 1994)...honored by South Florida Chapter of BBWAA with Marlins Good Guy Award.

2014: Was 4-5 with 39 saves (43 opportunities) and 3.17 ERA (23 ER, 65.1 IP)...established career highs in saves and strikeouts (84)...in N.L. was T4th in save percentage (90.7) and T5th in saves...blown save April 25 at Mets, ended club record of 33 straight saves, the longest in Majors since Craig Kimbrel (37 in 2013)...named co-N.L. Player of the Week for July 21-27 with Mets Jacob deGrom, posting 1.80 ERA (1 ER, 5.0 IP) with five saves, becoming first closer in club history to record five saves in seven-game road trip and first in MLB to do so since Addison Reed (6 in seven-game trip) Aug. 15-22, 2013 (STATS LLC)... had save in first game back from trip, his sixth in eight-games, becoming first reliever in club history to do so (credit: Elias)...recorded 30th save of season Aug. 11 vs. St. Louis, becoming third pitcher in club history with consecutive 30+ save seasons (Juan Carlos Oviedo, 2010-11 & Robb Nen, 1996-97)...recipient of 2014 All Heart Award, presented to Marlins player who best exemplifies the team's commitment to South Florida community by making a positive impact on the youth and serving as a role model for others.

2015: Was 2-6 with 4 saves and a 3.58 ERA (22 ER, 55.1 IP) with 48 strikeouts in 59 combined relief outings with Miami and St. Louis...was 1-1 with a 1.75 ERA (7 ER, 36.0 IP) with 31 strikeouts in final 40 games of the season...began season 1-5 with a 6.98 ERA (15 ER, 19.1 IP) in first 19 games before being sent to AA Jacksonville (June 1-13)...traded to St. Louis on July 24 in exchange for Kyle Barraclough (rhp)...his 1.75 ERA from June 14-end of season was 5th-best in National League amongst relievers (min. 35.0 IP).

**POSTSEASON EXPERIENCE: None.** 

#### CISHEK'S PLAYING RECORD

YEAR	CLUB	W-L	ERA	G	GS	CG	SH0	SV	IP	Н	R	ER	HR	HB	BB	S0	WP	BK
2007	Jamestown	1-2	1.95	25	0	0	0	9	32.1	20	13	7	1	2	19	30	3	0
2008	Greensboro	3-5	4.66	50	0	0	0	2	75.1	69	40	39	8	10	34	75	6	0
2009	Jupiter	3-4	2.84	37	0	0	0	2	57.0	36	23	18	2	9	16	45	6	2
2010	Jupiter	0-6	2.83	26	0	0	0	4	35.0	29	15	11	0	6	19	28	2	0
	Jacksonville	3-1	4.31	22	0	0	0	2	31.1	30	16	15	0	5	10	34	6	0
	FLORIDA	0-0	0.00	3	0	0	0	0	4.1	1	0	0	0	0	1	3	0	0
2011	New Orleans	1-1	2.35	15	0	0	0	0	23.0	18	7	6	1	2	12	19	2	0
	FLORIDA	2-1	2.63	45	0	0	0	3	54.2	45	18	16	1	3	19	55	5	0
2012	MIAMI	5-2	2.69	68	0	0	0	15	63.2	54	26	19	3	6	29	68	1	1
2013	MIAMI	4-6	2.33	69	0	0	0	34	69.2	53	19	18	3	2	22	74	1	0
2014	MIAMI	4-5	3.17	67	0	0	0	39	65.1	58	26	23	3	1	21	84	1	0
2015	MIAMI	2-6	4.50	32	0	0	0	3	32.0	37	19	16	2	0	14	28	0	0
	Jacksonville	0-0	0.00	5	0	0	0	2	6.0	5	0	0	0	0	0	4	0	0
	ST. LOUIS	0-0	2.31	27	0	0	0	1	23.1	18	7	6	2	1	13	20	1	0
2016	SEATTLE	4-6	2.81	62	0	0	0	25	64.0	44	21	20	8	4	21	76	4	0
	Everett #	0-1	13.50	2	2	0	0	0	2.0	5	3	3	0	0	0	5	0	0
Minor	Lg Totals	11-20	3.40	182	2	0	0	21	262.0	212	117	99	12	34	110	240	25	2
NL Tot	als	17-20	2.82	311	0	0	0	95	313.0	266	115	98	14	13	119	332	9	1
AL Tota	als	4-6	2.81	62	0	0	0	25	64.0	44	21	20	8	4	21	76	4	0
ML To	tals	21-26	2.82	373	0	0	0	120	377.0	310	136	118	22	17	140	408	13	1

#### CISHEK's CAREER TRANSACTIONS

- Selected by Florida in the 5th round of the 2007 First-Year Player Draft...Signed by Marlins scout Brian Bridges.
- Acquired by St. Louis from Miami in exchange for Kyle Barraclough (rhp) July 24, 2015.
- Signed by Seattle as a free agent, Dec. 14, 2015.
- On 15-day disabled list Aug. 4 (retro to Aug. 2)-Aug. 19 with a left hip labrum tear...
   included rehab assignment with Short-A Everett.



# **NELSON CRUZ (23)**

**POSITION:** Outfielder/Designated Hitter

**AGE:** 36, turns 37 July 1

BORN: 7-1-80 in Las Matas de Santa Cruz, Dominican Republic
BATS: Right THROWS: Right HEIGHT: 6-2 WEIGHT: 230

ML SERVICE: 9 years, 82 days

**CONTRACT STATUS:** Signed through 2018

ACQUIRED: Signed as a free agent on December 4, 2014

#### 2016:

- The Totals Hit .287 (169x589) with 96 runs, 27 doubles, 1 triple, 43 home runs, 105 RBI, a .360 OBP & a .555 slugging percentage in 155 games.
- Run Producer Collected 105 RBI, trailing only his career-high of 108 RBI set in 2014 with Baltimore.
- Designated Hit 33 home runs as a designated hitter, 2nd-most in club history (Edgar Martinez, 37 in 2000).
- All Right vs. Left Led Majors with 19 home runs vs. lefties...the 19 homers vs. lefties are 3rd-most in single season in club history, trailing Ken Griffey Jr. (21 in 1998 & 21 in 1996).

#### **CRUZ'S CAREER HIGHS**

MOST HITS: 5 — 7/5/14 vs. BOS (with BAL)

MOST HOME RUNS:

2 — 21 times; last 9/25/16 at MIN **MOST RBI:** 

8 — 2 times; last 5/25/12 vs. TOR (with TEX)

MOST STOLEN BASES:
3 — 4/20/10 vs. BOS (with TEX)

LONGEST HITTING STREAK: 21 - 7/21-8/11/2015 CAREER GRAND SLAMS:

9 - last: 7/23/16 at TOR

- Roadie Led Majors in road home runs (26), 2nd in slugging (.616), 4th in road RBI (62).
- Home Run Clip Ranked 4th in Majors in at-bats/home run of 13.70 (589 AB, 43 HR).
- In the Clutch Ranked T4th in Majors (also: Miguel Cabrera-DET) with 13 home runs in the 7th inning or later...since 2014, leads MLB with 42 home runs in 7th or later.
- Two Strikes, So What Ranked T4th in MLB (also: Manny Machado) with 15 2-strike home runs, trailing Todd Frazier (20), Chris Carter (16) & Mark Trumbo (16).
- Multi-Hit Madness Recorded a career-high 52 multi-hit games (previous: 49, 2015).
- Record-Setter Hit 10 home runs in 19 games against Los Angeles AL this season, the most homers vs. any single opponent in a single season in club history.
- Prolific Power Has hit 87 home runs in his first 2 seasons with Seattle (2015: 44 HR & 2016: 43 HR), a club record for most home runs in a player's first 2 seasons ahead of Richie Sexson (73, 2005: 39 HR & 2006: 34 HR).
- 100 & 300 One of 6 players with 100+ home runs and 300+ RBI over last 3 years (2014-16)... Nolan Arenado, Josh Donaldson, Edwin Encarnacion, David Ortiz and Mike Trout.
- In With a Boom Hit 87 home runs in first two seasons with Seattle (44 HR in 2015 & 43 HR in 2016) behind only Ken Griffey Jr. in 1996-97 (105 total HR-49 in '96 & 56 in '97), 1997-98 (112 total 56 in '97 & 56 in '98) and 1998-99 (104 total 56 in '98 & 48 in '99).
- Milestone Homer Recorded his 250th career home run on May 20 at Cincinnati.
- Booming Reached All-Star Break with 23 home runs, 2nd-most in career in first half (28 HR in 2014 w/BAL)...1 of 7 Mariners (done 12 times) to collect 23 or more home runs before break, joining Ken Griffey Jr. (5x), Alex Rodriguez (2x), Bret Boone, Raul Ibanez, Jay Buhner and Edgar Martinez...third player in club history with 20+ home runs before

Break in age-35 or older season (also: E. Martinez, 23 HR, 2000– age-37 season & R. Ibanez, 24 HR, 2013– age-41 season).

 Hall of Fame Company - Had 7 RBI on July 23 at Toronto, the 3rd time in career with 7+ RBI vs. Toronto (also: 8, July 22, 2011 & May 25, 2012 w/Texas)...joins Hall of Famer Ralph Kiner as only two players in MLB history to drive in 7+ runs vs. single opponent at least three times...Kiner did so vs. Brooklyn three times (8, June 25, 1950 & 7, May 9, 1950 & July 18, 1951).

#### 2016 HOME RUN LEADERS

**Nelson** ranked 2nd in the Majors with 43 home runs last season:

	Player	HR	AB/HR
1.	Mark Trumbo	47	13.04
2.	Nelson Cruz	43	13.70
3.	Khris Davis	42	13.21
	Brian Dozier	42	14.64
	Edwin Encarnacion	42	14.31
6.	Nolan Arenado	41	15.07
	Chris Carter	41	13.39

#### CRUZ (continued)

- Home Away From Home Reached base safely via a hit or walk in 25 consecutive road games, June 23-Aug. 27, hitting .304 (28x92) with 18 runs, 1 double, 10 home runs, 18 RBI and 11 walks...from June 23 through end of season, recorded a hit or walk in 37 of 39 road games.
- Destroyed 493-foot homer off Tyler Duffey Sept. 24 at Minnesota...according to Statcast, was 2nd-longest home run of 2016, trailing Miami's Giancarlo Stanton (504 off Chad Bettis on Aug. 6 at Colorado).

# PLAYERS WITH 20+ HR IN EACH SEASON, 2009-2016

**Nelson** is one of 3 players to hit at least 20 home runs in each season since 2009...262 HR since 2009 ranks as T3rd-most in MLB (HR since 2009 listed in parenthesis):

Albert Pujols (272) Miguel Cabrera (271) **Nelson Cruz (262)** Jose Bautista (262) David Ortiz (252) Edwin Encarnacion (244) Chris Davis (224) Curtis Granderson (221)

PERSONAL: Nelson Ramon Martinez Cruz Jr...resides in Las Matas de Santa Cruz, Dominican Republic...married to Solanyi Genao and they have a daughter, Giada...also has a son, Nelson David....both his parents were school teachers...played basketball for the Dominican Republic Junior National Team...was the recipient of the 2010 Harold McKinney Good Guy Award by Texas media...started the Boomstick Foundation to help his communities in Seattle, New York and in the Dominican Republic.

CAREER: Originally signed by New York-NL as non-drafted free agent on Feb. 23, 1998... hit 284 career home runs over parts of 12 Major League seasons with Brewers (2005), Rangers (2006-2013), Orioles (2014) & Mariners...4-time American League All-Star (2009, 2013, 2014, 2015)...one of 3 players to hit 20 or more HR in each of last 8 seasons (since 2009)...career .292 hitter (45x154) with 16 home runs in 41 postseason games.

1998: Made his professional debut with the Mets affiliate in the Dominican Summer League. 1999: Played two Mets affiliates in DSL...hit .244 with 1 HR, 32 RBI, 20 steals in 71 games. 2000: With Mets Eastern Division affiliate in DSL led league with 15 HR and 80 RBI in 69 games.

**2001:** Spent first season in the United States and his first season in the A's organization following August 30, 2000 trade from Mets...hit a grand slam Aug. 23 vs. AZL Giants.

2002: Led Vancouver (short-season A) in doubles (14) and steals (12), T2nd in hits (59).2003: With Kane County (A), ranked 4th in Midwest League and A's farm system in home runs (20)...recorded pair of 3-homer games: April 14 at Beloit and August 24 at Peoria.

2004: Combined to bat .326 with 26 HR and 100 RBI in 137 games for Oakland's Modesto (High-A), Midland (AA) and Sacramento (AAA) clubs...ranked among minor leaguers in runs (T4th, 109), total bases (5th, 301), and hits (T6th, 175).

2005: Brewers Robin Yount Performance Award for Minor League Player of Year...combined to hit .289 (132x456) with 27 HR and 81 RBI with AA Huntsville and AAA Nashville...MLB debut Sept. 17 at Houston...first ML hit Sept. 28 vs. Cincinnati with double in 8th off Aaron Harang...promoted to Nashville June 29...PCL Championship Series MVP (4 HR, 11 RBI)...8th-best prospect in Brewers organization by Baseball America.

2006: Spilt season between AAA Nashville (MIL) and Texas...acquired by Texas in 6-player trade with Milwaukee, July 28...spent rest of season with Texas, hit .223 in 41 games... first MLB home run July 31 at Minnesota...2-HR game Sept. 5 at Oakland, including inside-the-park HR...hit .302 with 20 HR and 73 RBI in 104 games with Nashville...at time of trade, T2nd in PCL in HR and T4th in RBI...started for PCL in Triple-A All-Star Game.

**2007:** Made first Opening Day roster...optioned to Oklahoma on June 5...recalled on July 27 and hit .276 (45x163) with 6 home runs and 22 RBI in 53 games after recall...finished 2nd in HR (15) with Oklahoma City despite playing in only 44 games.

2008: Pacific Coast League MVP and Texas' Tom Grieve Minor League Player of Year with AAA Oklahoma...led minors with .693 slugging pct and was 2nd in home runs (T4th, 37)... DFA'd on March 30 at end of spring, cleared waivers, and was outrighted to Triple-A April 3...won or shared Rangers Minor League Player of the Month honors in April, June, and July...named PCL All-Star...on MiLB DL, August 2-20, with strained right quad...selected by Texas on Aug. 25 and started final 31 games in right field...had 1.030 OPS from Aug. 25-end of season, the 2nd-highest in AL...played for Cibao in DWL, batting .362 with 8 HR and 30 RBI in regular season and .354 with 4 HR and 19 RBI in 23 playoff contests.

2009: In first full MLB season, led Texas in home runs (33) and slugging (.524)...tied for 8th in the AL in HR...selected to AL All-Star team as an injury replacement for LAA's Torii Hunter...defeated by Prince Fielder in final round of State Farm All-Star Home Run Derby...on 15-day DL, August 4-18, with left ankle sprain...T4th in AL with 11 OF assists.

#### CRUZ (continued)

- 2010: Among A.L. players (400+ PA), ranked 5th in slugging (.576), 6th in batting (.318) and OPS (.950)...missed 51 games during 3 stints on 15-day DL: April 27-May 13 (right hamstring strain), May 29-June 21 (left hamstring strain) and August 15-29 (left hamstring strain)...2nd player since 1920 to homer in 7+ of his team's first 11 games of season (also ARI's Luis Gonzalez-7 in first 10 games-in 2001)...AL Player of the Week, May 17-23 (.458/11x24, 5 R, 5 2B, 2 HR, 12 RBI)...hit .317 (19x60) and with 13 runs, 7 doubles, 6 home runs and 11 RBI in playoffs...13 XBH were T2nd-most ever in one postseason, while 7 doubles ranked T3rd-most...hit safely in 15 of first 16 postseason games, with 12-game hitting streak to begin playoffs, T3rd-longest hit ever to begin a postseason career.
- 2011: Ranked among AL leaders in slugging (11th, .509) and home runs (T13th, 29)...home run every 16.38 at-bats, 7th-best in league...on 15-day DL, May 4-22 (strained left quad) and Aug. 29-Sept. 12 (strained left hamstring)...ALCS MVP vs. Detroit, batting .364 (8x22) with 2 doubles, 6 home runs and 13 RBI; 6 HR and 13 RBI were most in any single playoff series...hit first postseason walk-off slam in MLB history in 11th of G#2 of ALCS vs. Detroit...also hit 3-run HR in 11th inning of Game 4 at Detroit, the first ever with multiple extra-inning HR in a postseason series...hit .200 (5x25) in World Series vs. St. Louis.
- 2012: Ranked among AL leaders in doubles (4th, 45), extrá-base hits (9th, 69), games (T10th, 159)...T8th in AL 9 OF assists...played for Cibao in DWL (.286/12x42 in 11 games).
- 2013: AL All-Star, hitting 27 HR in 109 games...7th in AL with 5.43 AB/RBI ratio (min. 400 AB)...on restricted list Aug. 5-Sept. 29 (50-game suspension-MLB-Joint Drug Prevention and Treatment Program)...reinstated for Wild Card, game #163, Sept. 30 vs. TB.
- 2014: Led Majors with 40 home runs...named Orioles MVP by members of Baltimore media...made AL All-Star Team for 3rd time, earning first fan-elected start as DH with over 3-million votes...finished 7th in AL MVP voting (102.0 points)...named A.L. Player of the Week May 26-June 1 (.476/10x21, 5 R, 3 2B, 4 HR, 8 RBI) & Sept. 1-7 (.407/11x27, 6 R, 2B, 3B, 4 HR, 12 RBI)...finished 3rd in A.L. in RBI (108), extra-base hits (74) and total bases (322), 6th in slugging (.525)...set then single-season career-highs in plate appearances (678), runs (87), hits (166), home runs (40), RBI (108), walks (55), extra-base hits (74), and total bases (322) and tied career-high with 159 games played...established Orioles May record with 13 home runs...Baltimore debut March 31 vs. Boston with eventual game-winning home run in 7th off Jon Lester.
- 2015: Hit .302 (178x590) with 90 runs, 22 doubles, 1 triple, 44 home runs, 93 RBI, a .369 on-base percentage in 152 games...among AL leaders: 2nd in HR (44), 3rd in SLG (.566), 4th in OPS (.936), T11th in multi-hit games (49), T8th in average (.302), T12th in RBI (93), T10th in XBH (67)...T5th in A.L. with 27 go-ahead RBI and T7th with 14 game-winning RBI...led team in runs (90), home runs (44), RBI (93), walks (59), average (.302), on-base (.369) & slugging (.566)...4th player in Mariners history with 40-HR season: Ken Griffey Jr. (6), Jay Buhner (3), Alex Rodriguez (3)...2nd player to record 40-HR season during Safeco Field era (opened July 1999)...voted as starting DH for American League...4th All-Star game selection (2009, 2013-2015) and second start (2014)...reached base safely in career-high 37 straight games July 18-Aug. 27 (previous best: 25 G in 2010)...on-base streak was 3rd-longest in A.L. in 2015 and 6th-longest in Majors...during streak hit .355 (54x152) with 32 runs, 9 doubles, 18 home runs...streak was 12th-longest in club history, and longest since Ichiro (43 in 2009)...record is 47 by Alvin Davis in 1984)...extra-base hit in 9 straight games July 31-Aug. 9, 2nd-longest streak in club history (Ken Griffey Jr., 10, July 19-29, 1993)...tied Jay Buhner (1996) for club record with 44 home runs by righthander...ranked 3rd in A.L. & 4th in Majors hitting .357 (60x168) with 9 doubles, 1 triple, 14 home runs, 27 RBI vs. lefties; his .673 slugging mark and 14 home runs led A.L. (tied in HR with Todd Frazier)...MLB leading 27 home runs on road, T3rd-most in club history behind Ken Griffey Jr. (29 in 1997), Alex Rodriguez (28 in 2000) & tied with Jay Buhner (1997)...April AL Player of Month...first career POM Award & first Mariners position player since Ichiro (Aug. 2004)...A.L. Player of the Week for April 13-19 (.500, 12x24, 7 R, 6 HR, 10 RBI)...200th career home run April 13 at Los Angeles-NL...homered in 5 straight games July 31-Aug. 4...5th player in MLB history to homer in 5+ straight twice in same season: Harmon Killebrew (1970 Twins), Frank Thomas (1994 White Sox), Barry Bonds (2001 Giants), Chase Utley (2008 Phillies)...HR in 5 straight April 11-15 (6 HR), T2ndlongest streak in club history: Griffey Jr., 8; Cruz, Buhner (2x), Zisk, A. Rodriguez all 5 games...10 HR in April were 3rd-most in club history (Ken Griffey Jr. - 13 in '97, 11 in '98).

POSTSEASON EXPERIENCE: Appeared in 9 postseason series (2010-12 with TEX, 2014 with BAL)...career .292 hitter (45x154) with 10 doubles, 16 home runs and 34 RBI in 41 games...named MVP of 2011 ALCS vs. Detroit (.364/8x22, 2 2B, 6 HR, 13 RBI)...played in World Series in 2010-2011 with Texas...8 home runs in 2011 postseason are tied for most in MLB history in single postseason with Barry Bonds (2002 Giants) and Carlos Beltran (2004 White Sox)...13 RBI in the 2011 ALCS are the most in any postseason series.

WORLD BASEBALL CLASSIC: Played for Dominican Republic in 2009, 2013 & 2017 World Baseball Classic...member of 2013 WBC championship team with Robinson Canó.
AWARDS: AL All-Star: 2009 (DNP), 2013, 2014 (starter), 2015...AL Player of the Month: April 2015...AL Player of the Week: May 17-23, 2010, May 26-June 1, 2014, Sept. 1-7, 2014, April 13-19, 2015...World Baseball Classic: 2009, 2013.

#### **CRUZ'S PLAYING RECORD**

YEAR	CLUB	AVG	G	AB	R	Н	TB	2B	3B	HR	RBI	SH	SF	НВ	BB	S0	SB	CS	SLG	OBP
1998	DSL Mets	.271	30	70	10	19	22	0	0	1	13	0	0	3	7	21	6	0	.314	.363
1999	DSL Mets	.200	35	90	7	18	24	4	1	0	11	0	1	1	6	21	6	1	.267	.255
	DSL Mets-2	.278	36	115	20	32	41	4	1	1	21	0	2	1	16	27	14	0	.357	.366
2000	DSL Mets	.351	69	259	60	91	158	14	4	15	80	4	4	8	33	56	17	4	.610	.434
2001	AZL Athletics	.250	23	88	11	22	36	3	1	3	16	1	0	0	4	29	6	3	.409	.283
2002	Vancouver	.276	63	214	23	59	85	14	0	4	25	4	1	4	9	58	12	1	.397	.316
2003	Kane County	.238	119	470	65	112	202	26	2	20	85	1	6	9	29	128	10	5	.430	.292
2004	Modesto	.345	66	261	54	90	152	27	1	11	52	0	1	4	24	73	8	4	.582	.407
	Midland	.313	67	262	51	82	142	14	2	14	45	0	0	1	26	69	8	3	.542	.377
	Sacramento	.231	4	13	4	3	7	1	0	1	2	0	0	0	1	7	0	0	.538	.286
2005	Huntsville	.306	68	248	45	76	143	19	0	16	54	0	3	4	31	71	10	3	.577	.388
	Nashville	.269	60	208	33	56	102	13	0	11	27	0	0	8	30	62	9	4	.490	.382
	MILWAUKEE	.200	8	5	1	1	2	1	0	0	0	0	0	0	2	0	0	0	.400	.429
2006	Nashville	.302	104	371	68	112	196	22	1	20	73	0	4	6	42	100	17	6	.528	.378
	TEXAS	.223	41	130	15	29	50	3	0	6	22	0	1	0	7	32	1	0	.385	.261
2007	TEXAS	.235	96	307	35	72	118	15	2	9	34	1	1	2	21	87	2	4	.384	.287
	Oklahoma	.352	44	162	32	57	113	9	1	15	45	0	2	2	21	34	1	2	.698	.428
2008	Oklahoma	.342	103	383	93	131	266	18	3	37	99	0	4	5	56	87	24	8	.695	.429
	AZL Rangers	.250	1	4	1	1	2	1	0	0	1	0	0	0	2	1	0	0	.500	.500
	TEXAS	.330	31	115	19	38	70	9	1	7	26	0	0	1	17	28	3	1	.609	.421
2009	TEXAS ★	.260	128	462	75	120	242	21	1	33	76	0	2	2	49	118	20	4	.524	.332
	Oklahoma City #	.000	3	10	0	0	0	0	0	0	0	0	0	0	1	5	1	0	.000	.091
2010	TEXAS	.318	108	399	60	127	230	31	3	22	78	1	6	1	38	81	17	4	.576	.374
	Oklahoma City #	.211	5	19	1	4	5	1	0	0	4	0	1	0	2	5	0	0	.263	.273
	Frisco #	.364	3	11	1	4	5	1	0	0	1	0	1	0	1	0	1	0	.455	.385
2011	TEXAS	.263	124	475	64	125	242	28	1	29	87	0	3	2	33	116	9	5	.509	.312
	Frisco #	.182	3	11	1	2	3	1	0	0	1	0	0	0	1	0	0	0	.273	.250
	Round Rock #	.455	3	11	3	5	14	0	0	3	4	0	0	0	2	1	0	0	1.273	.538
2012	TEXAS	.260	159	585	86	152	269	45	0	24	90	0	4	5	48	140	8	4	.460	.319
2012	TEXAS	.260	159	585	86	152	269	45	0	24	90	0	4	5	48	140	8	4	.460	.319
2013	TEXAS ★	.266	109	413	49	110	209	18	0	27	76	0	4	4	35	109	5	1	.506	.327
2014	BALTIMORE ★	.271	159	613	87	166	322	32	2	40	108	0	5	5	55	140	4	5	.525	.333
2015	SEATTLE ★	.302	152	590	90	178	334	22	1	44	93	0	1	5	59	164	3	2	.566	.369
2016	SEATTLE	.287	155	589	96	169	327	27	1	43	105	0	7	9	62	159	2	0	.555	.360
Minor	Lg Totals	.298	909	3280	583	976	1718	192	17	172	659	10	30	56	344	855	150	44	.524	.371
AL Tot	als	.275	1262	4678	676	1286	2413	251	12	284	795	2	34	36	424	1174	74	30	.516	.338
NL Tot	als	.200	8	5	1	1	2	1	0	0	0	0	0	0	2	0	0	0	.400	.429
Marine	ers Totals	.294	307	1179	186	347	661	49	2	87	198	0	8	14	121	323	5	2	.561	.365
ML To	tals	.275	1270	4683	677	1287	2415	252	12	284	795	2	34	36	426	1174	74	30	.516	.338

<sup>★</sup> All-Star # MLB Rehab Assignment \* Led League

#### **WILD CARD**

YEAR CLUB, OPP	AVG	G	AB	R	Н	TB	2B	3B	HR	RBI	SH	SF	HB	BB	S0	SB	CS	SLG	OBP
2012 TEX vs. BAL	.500	1	4	0	2	2	0	0	0	0	0	0	0	0	0	0	0	.500	.500

#### **DIVISION SERIES**

YEAR	CLUB, OPP	AVG	G	AB	R	Н	TB	2B	3B	HR	RBI	SH	SF	HB	BB	S0	SB	CS	SLG	OBP
2010	TEX vs. TB	.400	5	20	5	8	19	2	0	3	3	0	0	0	0	6	1	0	.950	.400
2011	TEX vs. TB	.067	4	15	1	1	1	0	0	0	0	0	0	0	0	5	0	0	.067	.067
2014	BAL vs. DET	.500	3	12	4	6	12	0	0	2	5	0	0	0	0	3	0	0	1.000	.500
DS Tot	als	.319	12	47	10	15	32	2	0	5	8	0	0	0	0	14	1	0	.681	.319

#### LEAGUE CHAMPIONSHIP SERIES

YEAR CLUB, OPP	AVG	G	AB	R	Н	TB	2B	3B	HR	RBI	SH	SF	HB	BB	S0	SB	CS	SLG	OBP
2010 TEX vs. NYY	.350	6	20	6	7	16	3	0	2	5	0	0	0	3	6	0	0	.800	.435
2011 TEX vs. DET	.364	6	22	7	8	28	2	0	6	13	0	0	1	2	4	0	1	1.273	.440
2014 BAL vs. KC	.250	4	16	1	4	5	1	0	0	2	0	0	0	2	2	0	0	.313	.333
LCS Totals	.328	16	58	14	19	49	6	0	8	20	0	0	1	7	12	0	1	.845	.409

#### **WORLD SERIES**

YEAR CLUB, OPP	AVG	G	AB	R	Н	TB	2B	3B	HR	RBI	SH	SF	HB	BB	S0	SB	CS	SLG	OBP
2010 TEX vs. SF	.200	5	20	2	4	9	2	0	1	3	0	0	0	0	5	0	0	.450	.200
2011 TEX vs. STL	.200	7	25	5	5	11	0	0	2	3	0	0	0	5	5	0	0	.440	.333
WS Totals	.200	12	45	7	9	20	2	0	3	6	0	0	0	5	10	0	0	.444	.280

#### **ALL-STAR GAME**

YEAR	CLUB, SITE	AVG	G	AB	R	Н	TB	2B	3B	HR	RBI	SH	SF	HB	BB	S0	SB	CS	SLG	OBP
2009	AL, St. Louis						S	electe	ed - D	old No	t Play									
2013	AL, New York (NL)	.000	1	1	0	0	0	0	0	0	0	0	0	0	1	0	0	0	.000	.500
2014	AL, Minnesota	.000	1	2	0	0	0	0	0	0	0	0	0	0	0	1	0	0	.000	.000
2015	AL, Cincinnati	.000	1	2	0	0	0	0	0	0	0	0	0	0	0	1	0	0	.000	.000
ASG T	otals	.000	3	5	0	0	0	0	0	0	0	0	0	0	1	2	0	0	.000	.167

#### WORLD BASEBALL CLASSIC

YEAR CLUB	AVG	G	AB	R	Н	TB	2B	3B	HR	RBI	SH	SF	НВ	BB	S0	SB	CS	SLG	OBP
2009 Dom. Republic	.273	3	11	2	3	6	0	0	1	1	0	0	0	2	3	0	0	.545	.385
2013 Dom. Republic	.303	8	33	3	10	14	4	0	0	6	0	0	0	1	5	0	0	.424	.324
WBC Totals	.295	11	44	5	13	20	4	0	1	7	0	0	0	3	8	0	0	.455	.340

#### **CRUZ'S CAREER TRANSACTIONS**

- Signed by New York (NL) as a non-drafted free agent, Feb. 17, 2008.
- Acquired by Oakland in exchange for Jorge Velandia (inf), Aug. 30, 2000.
- Acquired by Milwaukee from Oakland, along with Justin Lehr (rhp) in exchange for Keith Ginter (INF), Dec. 15, 2004.
- Acquired by Texas from Milwaukee, along with Carlos Lee (of) in exchange for Kevin Mench (of), Laynce Nix (of), Francisco Cordero (rhp) & Julian Cordero (lhp), July 28, 2006.
- On 15-day disabled list Aug. 14-19, 2009 with a left ankle sprain...included rehab assignment at AAA Oklahoma City.
- On 15-day disabled list April 27-May 14, 2010 with a right hamstring strain...included rehab assignment at AAA Oklahoma City.
- On 15-day disabled list May 29-June 22, 2010 with a left hamstring strain...included rehab assignment at AAA Oklahoma City.
- On 15-day disabled list Aug. 15-30, 2010 with a left hamstring strain...included rehab assignment at AA Frisco.
- On 15-day disabled list May 4-23, 2011 with a strained right quadriceps muscle...
   included rehab assignment at AA Frisco and AAA Round Rock.
- On 15-day disabled list Aug. 29-Sept. 13, 2011 with a left hamstring strain.
- On MLB Suspended list Aug. 5-Sept. 30, 2013.
- Signed by Baltimore as a free agent. Feb. 24, 2014.
- Signed by Seattle as a free agent, Dec. 4, 2014.

#### **ALL-TIME POSTSEASON HOME RUNS**

**Nelson** has hit 16 home runs in 41 career playoff games, tied for 9th-most in MLB history...Nelson's 8 home runs in 17 games in the 2011 playoffs are tied for the most in any single postseason with Carlos Beltran (2004 with HOU) and Barry Bonds (2002 with SF):

Rank	Player	HR	G	Rank	Player	HR	G
1.	Manny Ramirez	29	111	7.	David Ortiz	17	82
2.	Bernie Williams	22	121		Jim Thome	17	71
3.	Derek Jeter	20	158	9.	Nelson Cruz	16	41
4.	Albert Pujols	19	77		Carlos Beltran	16	55
5.	Reggie Jackson	18	77	11.	Babe Ruth	15	41
	Mickey Mantle	18	65		Jayson Werth	15	58



# **ZAC CURTIS (62)**

**POSITION:** Left-handed pitcher **AGE:** 24, turns 25 on July 4

BATS: Left THROWS: Left ML SERVICE: 0 years, 71 days

**CONTRACT STATUS:** Signed through 2017

**ACQUIRED:** In trade with Arizona along with Jean Segura (inf) and Mitch Haniger (of) in exchange for Taijuan Walker (rhp) and Ketel Marte (inf) on Nov. 23, 2016

#### 2016:

- The Totals Went 0-1 with a 6.75 ERA (10 ER, 13.1 IP) with 10 strikeouts and 13 walks in 21 games with Arizona.
- Minor Beginnings Began the season with advanced-A Visalia, where he went 1-0 with 2 saves and a 5.23 ERA (6 ER, 10.1 IP) with 22 strikeouts in 8 games.

# **CURTIS' CAREER HIGHS**

**HEIGHT:** 5-9

BORN: 7-4-92 in Panama City Beach, FL

**WEIGHT: 192** 

**MOST STRIKEOUTS:** 

2 — 2 times, last: 5/25/16 at PIT w/ARI LOW-HIT GAME: None LONGEST WINNING STREAK: None LONGEST LOSING STREAK:

1 - 7/29/16-current

**MOST INNINGS:** 1.1 - 5/5/16 at MIA w/ARI

- Debut Made Major League debut on April 30 vs. Colorado (0.2 IP)...selected from advanced-A Visalia earlier that day (4/30).
- Scoreless Streak Did not allow a run in his first 10 career ML games (8.1 IP), 4/30 5/30.
- Rocky Road Allowed 1+ run in 4 straight games, June 1-14 (2.0 IP, 6 R, 4 H, 2 BB, 1 K, 1 HR).
   With Mobile Optioned to AA Mobile on June 15 (postgame 6/14)...in 19 games with Mo-
- bile, went 0-1 with 4 saves and a 3.20 ERA (7 ER, 19.2 IP) with 30 strikeouts and 6 walks.
  Back in the Bigs Recalled from Mobile on July 6...finished the season with Arizona, posting a record of 0-1 with a 12.00 ERA (4 ER, 4.0 IP) with 2 strikeouts and 7 walks in 7 games.

PERSONAL: Zachary Aaron Curtis...graduated from Hendersonville (TN) HS...began collegiate career at Volunteer State Community College (TN)...earned Volunteer State Player of the Year honors and First-Team All-Conference honors as freshman in 2011 after going 4-2 with a 3.80 ERA (18 ER, 42.2 IP) with 54 strikeouts in 7 starts (3 CG & 1 SHO)... after 2 seasons at Volunteer State, transferred to Middle Tennessee State University... went 9-3 with a 1.89 ERA (24 ER, 114.0 IP) with 136 strikeouts and 29 walks in 15 starts (5 CG & 2 SHO) as a senior in 2014...his 136 strikeouts ranked 2nd in NCAA D-I baseball... named First-Team All-Conference USA and ABCA Second-Team All-Central Region... selected as a semifinalist for the Grego Olson Award (college breakout player of the year).

CAREER: Played three minor league seasons in Arizona organization (2014-16)...selected by Arizona in 6th round of 2014 MLB First-Year Player Draft...made his Major League debut with Arizona on April 30, 2016 vs. Colorado (0,2 IP).

2014: Began his pro career with Short-A Hillsboro...went 2-1 with 14 saves and a 1.00 ERA (3 ER, 27.0 IP) with 42 strikeouts in 24 games...Northwest League midseason All-Star.

2015: Went 4-4 with 33 saves and a 1.33 ERA (8 ER, 54.0 IP) with 75 strikeouts in 53 games with A Kane County...led full-season A pitchers in saves...Midwest League mideason All-Star. POSTSEASON EXPERIENCE: None.

#### **CURTIS' PLAYING RECORD**

YEAR	CLUB	W-L	ERA	G	GS	CG	SH0	SV	IP	Н	R	ER	HR	HB	BB	S0	WP	BK
2014	Hillsboro	2-1	1.00	24	0	0	0	14	27.0	18	5	3	0	0	12	42	1	0
2015	Kane County	4-4	1.33	53	0	0	0	33	54.0	33	9	8	2	1	12	75	5	0
2016	Visalia	1-0	5.23	8	0	0	0	2	10.1	12	8	6	0	1	5	22	3	0
	Mobile	0-1	3.20	19	0	0	0	4	19.2	17	7	7	3	0	6	30	0	0
	ARIZONA	0-1	6.75	21	0	0	0	0	13.1	13	10	10	2	3	13	10	0	0
Minor	Lg Totals	7-6	1.95	104	0	0	0	53	111.0	80	29	24	5	2	35	169	9	0
ML To	tals	0-1	6.75	21	0	0	0	0	13.1	13	10	10	2	3	13	10	0	0

# **CURTIS' CAREER TRANSACTIONS**

- Selected by Arizona in the 6th round of the 2014 MLB First-Year Player Draft...signed by Diamondbacks scout Nate Birtwell.
- Acquired by Seattle from Arizona along with Jean Segura (inf) and Mitch Haniger (of) in exchange for Taijuan Walker (rhp) and Ketel Marte (inf), Nov. 23, 2016.



# **EDWIN DIAZ (39)**

POSITION: Right-handed pitcher

AGE: 22, turns 23 March 22 BORN: 3-22-94 in Humacao, PR BATS: Right THROWS: Right HEIGHT: 6-3 WEIGHT: 165

ML SERVICE: 0 years, 121 days

**CONTRACT STATUS:** Signed through 2017

ACQUIRED: Mariners 3rd (98th overall) round selection in the 2012 MLB First-Year Player Draft; signed by Mariners scout Noel Sevilla

#### 2016:

- The Totals Went 0-4 with 18 saves (in 21 opportunities) with a 2.79 ERA (16 ER, 51.2 IP) with 88 strikeouts in 49 relief appearances.
- Closing Time Was 0-2 with 18 saves (in 21 chances) with 3.71 ERA (11 ER, 26.2 IP) with 39 strikeouts after move to closer role Aug. 1.
- Save It Went 0-1 with 18 saves with a 4.22 ERA (10 ER, 21.1 IP) with 33 strikeouts in 21 games whe

## **DIAZ's CAREER HIGHS**

MOST STRIKEOUTS: 5 — 6/14/16 at TB LOW-HIT GAME: None

LOW-HIT GAME: None
LONGEST WINNING STREAK: None
LONGEST LOSING STREAK:

4 — 6/19/16-active **MOST INNINGS:** 2.2 — 6/14/16 at TB

- with 33 strikeouts in 21 games when entering in a save situation.
- Leading the Way His 18 saves from Aug. 1 through the end of the regular season led MLB, ahead of Mark Melancon-WAS (17), Sam Dyson-TEX (16) & Kenley Jansen-LAD (16).
- Strikeout Record His 15.33 strikeout per 9.0 inning rate is the best in club history (min. 50.0 IP), ahead of Danny Farquhar (12.77 in 2013).
- The Setup Went 0-2 with 13 holds and a 1.80 ERA (5 ER, 25.0 IP) with 49 strikeouts in 24 games before moving to closer role (through July 31).
- Close the Door Converted first 11 save opps (8/2-26), and 7 of last 10 to end season.
- Punch-Outs Recorded 88 strikeouts, 3rd-most in club history by a Mariners rookie reliever behind Enrique Romo (92) and Carson Smith (92), and T8th-most in club history by a reliever (also: Jeff Nelson, 88 K, 2001).
- First Save Earned his first ML save and struck out 3 on Aug. 2 vs. Boston (1.0 IP, BB, 3 K).
- That's A Record Recorded his 50th career strikeout in 25.1 IP, the fastest of any pitcher to make his Major League debut since 1893 (Elias Sports Bureau).
- High Rates Struck out 15.33 batters per 9.0 innings, the 2nd-best rate among relievers behind New York's Dellin Betances (15.53) and 8th-best in MLB history...ranks 2nd-best by a rookie reliever in MLB history, trailing Kenley Jansen-LAD (16.10/96 K, 53.2 IP, 2011).
- Yer Out Struck out 2+ batters in 29 of 49 outings and had at least one in 42 of 49 games.
- Mowing 'Em Down Recorded 11 straight outs via strikeout June 28-July 6, setting a club record (previous: 10, Randy Johnson, July 18-24, 1997).
- Distance Season-bests with 5 strikeouts and 2.2 shutout frames June 14 at Tampa Bay.
- Call-Up Selected from AA Jackson June 4...MLB debut June 6 vs. Cleveland (1.0 ShO IP, 1 K).
- With Jackson Went 3-3 with 1 save and a 2.21 ERA (10 ER, 40.2 IP) with 54 strikeouts in 16 games including 6 starts with AA Jackson.
- Minor Pen After move to bullpen May 10, was 1-0 with 1 save and 0.00 ERA (0 ER, 11.2 IP), striking out 16.
- Starters Began season in rotation, was 2-3 with 3.00 ERA (10 ER, 30.0 IP) with 38 in 6 starts. PERSONAL: Edwin Orlando Diaz...graduated from Caguas Military Academy in June, 2012.
- **CAREER:** Spent entire 5-year professional career with the Mariners after being selected in the 3rd round (98th overall) of the 2012 MLB First-Year Player Draft...is 0-4 with 18 saves and a 2.79 ERA (16 ER, 51.2 IP) with 88 strikeouts and 15 walks in 49 career games.
- **2012:** Began pro career with AZL Mariners...recorded first career win in relief on June 29 vs. AZL Mariners (1.0,0,0,0,0,3)...participated in the Mariners Instructional League.
- 2013: Made 13 starts with Pulaski...Appalachian League Pitcher of the Year...ranked among league leaders in ERA (1st, 1.43), strikeouts (1st, 79), starts (T1st, 13), innings (2nd, 69.0), WHIP (1st, 0.91) and opponents average (2nd, .191) and among starters in strikeouts per 9.0 innings (3rd, 10.30) and fewest baserunners per 9.0 innings (1st, 8.74)...opened season with 19.0 scoreless innings (snapped on July 7 at Princeton)...struck out careerhigh 10 batters on July 29 vs. Bristol and Aug. 20 at Bluefield...Appalachian League Pitcher of the Week, June 24-30...participated in Mariners Instructional League.

2014: Spent season with Clinton and named by the Mariners as Starting Pitcher of the Year...limited opponents to a .226 (96x224) average...allowed 2 earned runs or less in 17 games, including not allowing a run in 6 starts...tossed first complete game shutout on Aug. 3 at Burlington in Clinton's 1-0 win (9.0,3,0,0,0,5)...among starters in the Midwest League, ranked 4th in strikeouts per 9.0 innings (8.59) and T4th in lowest opponents batting average (.226)...named by Baseball America as the Mariners #6 top prospect.

2015: Split season between High-A Bakersfield (4/9-5/12) and AA Jackson (5/13-end of season), going 7-10 with 3.82 ERA (60 ER, 141.1 IP) in 27 starts...member of World Team in 2015 MLB Futures Game (0.2,3,2,2,0,1)...named by Seattle Mariners as the organization's Starting Pitcher of the Year, for 2nd straight season...led Mariners farmhands with 145 strikeouts...also finished T3rd with 7 wins...among all minor league players ranked 9th in strikeouts per 9.0 innings (9.23) and T13th in strikeouts (145)...recorded his first AA win on June 12 at Mobile (7.0,3,1,1,3,5)...went 2-0 with a 1.70 ERA (7 ER, 37.0 IP) in 7 starts with Bakersfield (April 9-May 12)...limited opponents to a .167 (21x126) average, while walking 9 and striking out 42...at the time of promotion to AA on May 13, ranked among the California League pitching leaders in opponent batting average (1st, .167), WHIP (1st, 0.81), ERA (3rd, 1.70), strikeouts (5th, 42) and innings pitched (10th, 37.0)...the Mariners #2 prospect by Baseball America heading into 2016 season.

**POSTSEASON EXPERIENCE: None.** 

#### DIAZ'S PLAYING RECORD

YEAR	CLUB	W-L	ERA	G	GS	CG	SH0	SV	IP	Н	R	ER	HR	HB	BB	S0	WP	BK
2012	AZL Mariners	2-1	5.21	9	1	0	0	0	19.0	12	13	11	2	5	17	20	0	0
2013	Pulaski	5-2	1.43	13	13	0	0	0	69.0	45	14	11	5	4	18	79	2	0
2014	Clinton	6-8	3.34	24	24	1	1	0	116.0	96	50	43	5	10	42	111	5	2
2015	Bakersfield	2-0	1.70	7	7	0	0	0	37.0	21	7	7	3	4	9	42	2	0
	Jackson	5-10	4.57	20	20	0	0	0	104.1	102	56	53	5	7	37	103	2	1
2016	Jackson	3-3	2.21	16	6	0	0	1	40.2	32	13	10	3	2	7	54	2	1
	SEATTLE	0-4	2.79	49	0	0	0	18	51.2	45	16	16	5	3	15	88	6	1
Minor	Lg Totals	23-24	3.15	89	71	1	1	1	386.0	308	153	135	23	32	130	409	13	4
ML To	tals	0-4	2.79	49	0	0	0	18	51.2	45	16	16	5	3	15	88	6	1

BATTING	AVG	AB	R	Н	TB	2B	3B	HR	RBI	SH	SF	HB	BB	S0	SB	CS	SLG	OBP
Career	.000	1	0	0	0	0	0	0	0	0	0	0	0	0	0	0	.000	.000

Last Hit - None

Last Home Run - None

# **DIAZ'S CAREER TRANSACTIONS**

 Selected by Seattle in the 3rd round (98th overall) in the 2012 MLB First-Year Player draft...signed by Mariners scout Noel Sevilla.

#### OPPONENT NO-HITTERS VS. MARINERS

There have been three no-hitters thrown against the Mariners, two individual (Dwight Gooden & Philip Humber), and one combined no-hitter:

Pitcher(s)	Date	Орр.	Score	ΙP	Н	R	ER	BB	SO
Langston & Witt	4/11/90	at CAL	0-1	9.0	0	0	0	4	5
Dwight Gooden	5/14/96	at NYY	0-2	9.0	0	0	0	6	5
Philip Humber*	4/21/12	vs. CWS	0-4	9.0	0	0	0	0	9
* Perfect Game									

#### NAMING THE MARINERS

The nickname "Mariners" was selected by the ownership of the Seattle franchise after a "Name the Team Contest" that resulted in over 15,000 entries and over 600 different names being submitted.

When the name "Mariners" was chosen, all the entries suggesting the name were reviewed for their reasons (in 25 words or less).

The winner was Roger Szmodis of Bellevue, WA. His entry read "I've selected Mariners because of the natural association between the sea and Seattle and her people, who have been challenged and rewarded by it."



# **JARROD DYSON (1)**

POSITION: Outfielder

AGE: 32, turns 33 on Aug. 15 BORN: 8-15-84 in McComb, MS **THROWS:** Right BATS: Left **HEIGHT:** 5-10 **WEIGHT: 160** 

ML SERVICE: 5 years, 88 days

**CONTRACT STATUS: Signed through 2017** 

**ACQUIRED:** In trade from Kansas City in exchange for Nathan Karns

(rhp) on Jan. 6, 2017

PRONUNCIATION: Jarrod (juh-ROD)

#### 2016:

- Totals Hit .278 (83x299) with 46 runs, 14 doubles, 8 triples, 1 home run, 25 RBI and 30 stolen bases in 107 games with Kansas City.
- players to record 30 or more seasons in at least 4 of the last 5 seasons.
- Take Me to Your Leader T2nd in A.L. (also: Jose Altuve & Mike Trout) in stolen bases with 30.
- For Starters Hit .311 (32x103) from the leadoff spot, 4th-best in the AL (min. 100 AB).
- Speed Racer Tallied at least 30 stolen bases for the 4th time in the last 5 seasons (2012-16)...is one of 5
- **MOST HOME RUNS:** 1 7 times, last: 7/18/16 vs. CLE w/KC MOST RBI: 4 - 7/18/16 vs. CLE w/KC **MOST STOLEN BASES:** 3 - 3 times, last: 4/27/15 at CLE w/KC LONGEST HITTING STREAK: 10 - 9/2-17/16 w/KC **CAREER GRAND SLAMS:** 1 - 7/18/16 vs. CLE w/KC

DYSON's CAREER HIGHS

MOST HITS: 3 - 17 times, last:

10/1/16 vs. CLE w/KC

- Drive 'Em In With runners in scoring position, posted a .311/.411/.525 triple slash...his .311 (19x61) average with RISP ranked 2nd on the Royals (min. 60 AB with RISP).
- Highs Career highs in at-bats (299), hits (83), doubles (14), triples 8), RBI (25) and average (.278).
- On a Roll Hit safely in a career-best 10 consecutive games, Sept. 2-17, batting .372 (16x43) with 10 runs, 1 double, 1 triple, 3 RBI and 5 stolen bases.
- Speed Kills Stolen base in a career-high 5 straight games (7 steals), Aug. 26-Sept. 2.
- Grand Salami Time Hit his first career grand slam home run on July 18 in the 8th inning off Cleveland's Jeff Manship...went 2-for-3 with 1 run, 1 triple, 1 home run, 4 RBI and 1 walk...marked a career-high with 4 RBI...became the 2nd Royals player in club history with a triple and a grand slam in the same game (also: Carlos Beltran: 8/22/01 vs. CWS).
- Leaderboard Recorded his 165th career stolen base in the top of the 1st on Aug. 26 at Boston, surpassing Carlos Beltran for the 6th-most steals in Royals franchise history.
- DL Stint Began season on 15-day disabled list through April 19 with a right oblique strain...in 7 rehab games with AAA Omaha, hit .318 (7x22) with 7 runs, 1 RBI and 4 steals.
- PERSONAL: Jarrod Martel Dyson...has a son, Jarrod Jr....graduated from McComb HS (MS) in 2004...played two seasons at Southwest Mississippi Junior College (2005-06)... in his final season with the Bears, equaled the program record with 7 triples and set a then-program record with 47 runs.
- CAREER: Played parts of 7 Major League seasons, all with the Royals (2010-16), where he compiled a career average of .260 (355x1365) with 211 runs, 48 doubles, 29 triples, 7 home runs, 101 RBI and 176 stolen bases in 550 career games...selected by Kansas City in the 50th round of the 2006 MLB First-Year Player Draft; signed by Royals scout Brian Rhees...made his Major League debut with Kansas City on Sept. 7, 2010 at Minnesota; drew a walk and scored a run in his only plate appearance.
- 2006: Began his professional career with AZL Royals after being selected in the 50th round of the MLB First-Year Player Draft out of Southwest Mississippi Junior College...in 51 games, hit .273 (44x161) with 40 runs, 4 doubles, 6 triples, 19 RBI and 19 stolen bases.
- 2007: In 10 games with A Burlington, hit .270 (10x37) with 6 runs, 1 double and 3 stolen bases...placed on the bereavement list twice (4/9 & 4/26).
- 2008: Spent the season with advanced-A Wilmington, where he hit .260 (75x288) with 40 runs, 8 doubles, 24 RBI and 39 stolen bases in 93 games...hit safely in 13 straight games, July 19-Aug. 10, batting .364 (16x44) with 5 runs, 1 double, 3 RBI and 5 stolen bases.
- 2009: Started year with A Burlington and hit .343 (23x67) with 14 runs, 2 doubles, 1 triple, 5 RBI and 9 steals in 17 games before promotion to AA Northwest Arkansas where he appeared in 63 games, batting .258 (64x248) with 38 runs, 7 doubles, 4 triples, 14 RBI and 37 stolen bases...added to the Royals Major League, 40-man, roster in November.

2010: Tabbed by Baseball America as the fastest baserunner in Kansas City organization entering season...in 6 rehab games with AZL Royals, hit .520 (13x25) with 4 runs, 1 double, 1 triple, 6 RBI and 3 steals...hit .327 (16x49) with 7 runs, 6 doubles, 2 triples, 9 RBI and 5 steals in 12 games with High-A Wilmington... transferred to AA Northwest Arkansas on July 15, where he hit .240 (6x25) with 6 runs, 6 RBI and 3 stolen bases...joined AAA Omaha on July 23 and went on to hit .272 (53x195) with 33 runs, 10 doubles, 1 triple, 1 home run, 19 RBI and 13 steals in 46 games...recalled by Kansas City on Sept. 6...appeared in 18 games with Kansas City, batting .211 (12x57) with 11 runs, 4 doubles, 2 triples, 1 home run, 5 RBI and 9 stolen bases...MLB debut on Sept. 7 at Minnesota and scored a run after drawing a walk in his only plate appearance.

2011: On Kansas City's Opening Day roster for first time...in three stints with Kansas City, hit .205 (9x44) with 8 runs, 1 double, 3 RBI and 11 stolen bases in 26 games... scored 2 runs in 8th inning on April 30 vs. Minnesota, becoming 3rd Royals player in club history to score 2 runs in same inning

#### ON THE MOVE

Since 2012, **Jarrod** has recorded 156 stolen bases, T6th-most in the Majors (also: Ben Revere) during that time span...has been successful on 84.8% (156x184) of his stolen base attempts over the last 5 seasons, 2nd-best in the Majors over that time:

Stol	en Bases since 2012:	
1.	Dee Gordon	194
2.	Jose Altuve	192
3.	Rajai Davis	188
4.	Billy Hamilton	184
5.	Starling Marte	160
6.	Jarrod Dyson	156
	Ron Povoro	156

#### **IN A PINCH**

**Jarrod** has stolen 37 bases as a pinch runner in his career...that leads all active players and ranks 5th-most of any player since 1974:

Sto	len Bases as pinch runner sind	e 1974:
1.	Matt Alexander (1974-81)	90
2.	Otis Nixon (1983-99)	65
3.	Miguel Dilone (1974-85)	52
4.	Larry Lintz (1974-78)	48
5.	Jarrod Dyson (2010-c)	

(also: Bobby Floyd, 9/22/71 at LAA & Joe Simpson, 8/16/83 vs. DET)...optioned to AAA Omaha on May 19...hit .279 (89x319) with 69 runs, 10 doubles, 3 triples, 3 home runs, 26 RBI and 38 stolen bases in 83 games with Omaha.

2012: Began season with AAA Omaha and appeared in 7 games before being recalled to Kansas City on April 13...appeared in 2 games before being optioned back to Omaha on April 15...recalled to Kansas City for remainder of the season on April 27...in 102 games with Kansas City, hit .260 (76x292) with 52 runs, 8 doubles, 5 triples, 9 RBI and 30 stolen bases...among American League leaders, ranked 9th in steals (30)...was successful on 30-of-35 (85.7%) stolen bases attempts, 8th-best in the AL...overall, appeared in 15 games with Omaha, batting .333 (21x63) with 12 runs, 3 doubles, 3 triples, 5 RBI and 7 steals.

2013: After being named to Kansas City's Opening Day roster, hit .258 (55x213) with 30 runs, 9 doubles, 4 triples, 2 home runs, 17 RBI and 34 stolen bases in 87 games with the Royals...ranked 7th in AL with 34 stolen bases, including 22 steals after All-Star Break... sustained sprained right ankle on May 15 at Los Angeles-AL...placed on 15-day disabled list May 17...appeared in 15 games on rehab assignment with AAA Omaha, batting .154 (8x52) with 8 runs, 2 doubles, 1 RBI and 5 stolen bases...activated from DL on June 22.

2014: Appeared in 120 games with Kansas City in first full season in Majors...hit .269 (70x260) with 33 runs, 4 doubles, 4 triples, 1 home run, 24 RBI and 36 stolen bases...career-high 36 stolen bases ranked T3rd in AL (also: Rajai Davis)...led Majors in stolen bases in 7th inning or later with 22...postseason debut in AL Wild Card Game vs. Oakland; pinch-ran in 9th inning and scored tying run after stealing 3rd base...also scored the winning run in the 6th inning of Game 3 of the ALCS vs. Baltimore...overall, appeared in 13 postseason games, including 3 starts in center field in the World Series vs. San Francisco.

2015: In 90 games with Kansas City, hit .250 (50x200) with 31 runs, 8 doubles, 6 triples, 2 home runs, 18 RBI and 26 stolen bases...set a career-high in triples (6)...among American League leaders, ranked T3rd (also: Billy Burns) in stolen bases with 26...appeared in 6 postseason games, including 3 in the World Series...scored the winning run in the decisive Game 5 of the World Series after pinch-running for in the 12th inning.

POSTSEASON EXPERIENCE: Has played in 19 postseason games in two different seasons (2014 & 2015), including a World Series championship season with Kansas City in 2015. AWARDS: None.

#### **DYSON'S PLAYING RECORD**

YEAR	CLUB	AVG	G	AB	R	Н	TB	2B	3B	HR	RBI	SH	SF	HB	BB	S0	SB	CS	SLG	OBP
2006	AZL Royals	.273	51	161	40	44	60	4	6	0	19	2	3	5	18	30	19	4	.373	.358
2007	Burlington	.270	10	37	6	10	11	1	0	0	0	0	0	0	2	12	3	1	.297	.308
2008	Wilmington	.260	93	288	40	75	83	8	0	0	24	8	1	2	32	60	39	9	.288	.337
2009	Burlington	.343	17	67	14	23	27	2	1	0	5	2	0	1	5	14	9	4	.403	.397
	Northwest Arkansa	s .258	63	248	38	64	79	7	4	0	14	8	0	0	27	54	37	6	.319	.331
2010	AZL Royals	.520	6	25	4	13	16	1	1	0	6	0	0	0	0	3	3	1	.640	.520
	Wilmington	.327	12	49	7	16	26	6	2	0	9	0	2	0	1	9	5	1	.531	.327
	Northwest Arkansa	s .240	7	25	6	6	6	0	0	0	6	0	1	1	5	2	3	3	.240	.375
	0maha	.272	46	195	33	53	68	10	1	1	19	5	2	1	16	32	13	3	.349	.327
	KANSAS CITY	.211	18	57	11	12	23	4	2	1	5	2	0	0	6	16	9	1	.404	.286
2011	KANSAS CITY	.205	26	44	8	9	10	1	0	0	3	1	1	0	7	14	11	1	.227	.308
	0maha	.279	83	319	69	89	114	10	3	3	26	12	0	3	35	47	38	2	.357	.356
2012	0maha	.333	15	63	12	21	30	3	3	0	5	4	0	0	4	5	7	1	.476	.373
	KANSAS CITY	.260	102	292	52	76	94	8	5	0	9	4	3	1	30	56	30	5	.322	.328
2013	KANSAS CITY	.258	87	213	30	55	78	9	4	2	17	3	1	1	21	45	34	6	.366	.326
	Omaha #	.154	15	52	8	8	10	2	0	0	1	1	0	2	3	12	5	0	.192	.228
2014	KANSAS CITY	.269	120	260	33	70	85	4	4	1	24	6	2	0	22	52	36	7	.327	.324
2015	KANSAS CITY	.250	90	200	31	50	76	8	6	2	18	6	1	4	14	37	26	3	.380	.311
2016	Omaha #	.318	7	22	7	7	7	0	0	0	1	1	0	2	4	4	4	0	.318	.464
	KANSAS CITY	.278	107	299	46	83	116	14	8	1	25	8	1	3	26	39	30	7	.388	.340
Minor	Lg Totals	.277	425	1551	284	429	537	54	21	4	135	43	9	17	152	284	185	35	.346	.346
ML To	tals	.260	550	1365	211	355	482	48	29	7	101	30	9	9	126	259	176	30	.353	.325

#### **WILD CARD**

YEAR CLUB, OPP	AVG	G	AB	R	Н	TB	2B	3B	HR	RBI	SH	SF	HB	BB	S0	SB	CS	SLG	OBP
2014 KC vs OAK	_	1	0	1	Ω	0	0	0	0	0	1	Ω	0	0	0	1	0	_	_

#### **DIVISION SERIES**

YEAR CLUB, OPP	AVG	G	AB	R	Н	TB	2B	3B	HR	RBI	SH	SF	HB	BB	S0	SB	CS	SLG	OBP
2014 KC vs. LAA	.000	3	2	0	0	0	0	0	0	0	0	0	0	0	0	0	0	.000	.000
2015 KC vs. HOU	.000	2	1	0	0	0	0	0	0	0	0	0	0	0	1	2	0	.000	.000
DS Totals	.000	5	3	0	0	0	0	0	0	0	0	0	0	0	1	2	0	.000	.000

#### LEAGUE CHAMPIONSHIP SERIES

YEAR CLUB, OPP	AVG	G	AB	R	Н	TB	2B	3B	HR	RBI	SH	SF	HB	BB	S0	SB	CS	SLG	OBP
2014 KC vs. BAL	.000	4	4	1	0	0	0	0	0	0	0	0	0	1	2	0	2	.000	.200
2015 KC vs. TOR	-	1	0	0	0	0	0	0	0	0	0	0	0	0	0	0	0	-	_
LCS Totals	.000	5	4	1	0	0	0	0	0	0	0	0	0	1	2	0	2	.000	.200

#### **WORLD SERIES**

YEAR CLUB, OPP	AVG	G	AB	R	Н	TB	2B	3B	HR	RBI	SH	SF	HB	BB	S0	SB	CS	SLG	OBP
2014 KC vs. SF	.200	5	10	0	2	2	0	0	0	0	0	0	0	1	2	0	0	.200	.273
2015 KC vs. NYM	.000	3	3	1	0	0	0	0	0	0	0	0	0	0	1	1	0	.000	.000
WS Totals	.154	8	13	1	2	2	0	0	0	0	0	0	0	1	3	1	0	.154	.214

#### DYSON'S CAREER TRANSACTIONS

- Selected by Kansas City in the 50th round of the 2006 MLB First-Year Player Draft...
   signed by Royals scout Brian Rhees.
- On 15-day disabled list with a right ankle sprain May 17-June 22, 2013...included rehab assignment with AAA Omaha.
- On bereavement/family medical emergency list April 18-21, 2014.
- On 15-day disabled list with a right oblique strain March 25-April 19...included rehab assignment with AAA Omaha.
- Acquired by Seattle from Kansas City in exchange for Nathan Karns (rhp), Jan. 6, 2017.

#### TRIPLE PLAYS

There have been 20 triple plays involving the Mariners. Seattle has turned 11 triple plays and also hit into 9 triple plays...here are the last ones in club history:

**Last Turned:** July 26, 2015 vs. Toronto (3-6-2-2) **Last Hit Into:** Sept. 2, 2006 at Tampa Bay (2-6-2)



# **CASEY FIEN (38)**

**POSITION: Right-Handed Pitcher** 

**AGE:** 33 BORN: 10-21-83 in Santa Rosa, CA

**BATS:** Right **THROWS:** Right **HEIGHT:** 6-2

ML SERVICE: 4 years, 118 days

**CONTRACT STATUS:** Signed through 2017

ACQUIRED: Signed as a free agent on Dec. 3, 2016

**PRONUNCIATION:** Fien (FEEN)

- Totals Combined to go 1-1 with a 5.49 ERA (24 ER, 39.1 IP) with 35 strikeouts in 39 relief appearances with Minnesota and Los Angeles-NL.
- Start Began the season with Minnesota, where he went 1-0 with a 7.90 ERA (12 ER, 13.2 IP) with 12 strikeouts and 3 walks in 14 games.
- New Start Claimed off waivers from Twins by Los Angeles-NL on May 7.
- Under the Sun Went 0-1 with a 4.21 ERA (12 ER, 25.2 IP) with 23

#### FIEN'S CAREER HIGHS **MOST STRIKEOUTS:**

WEIGHT: 212

4 - 2 times, last: 7/26/13 at SEA (w/MIN) **LOW-HIT GAME: None** LONGEST WINNING STREAK: 7 - 7/19/13 - 4/23/14

LONGEST LOSING STREAK:

 $4 - \frac{5}{7} \cdot \frac{14 - 6}{18} \cdot \frac{14}{14}$ MOST INNINGS:

3.0 - 3 times, last: 7/15/12 vs. OAK

strikeouts and 7 walks in 25 relief appearances with Los Angeles-NL. • Strikes - In 39 games, had 1-or-fewer walks in 38 games...30 outings with zero walks.

PERSONAL: Casey Michael Fien...he and his wife, JoAnn have a daughter, Jordan Avery, and a son, Shane Maddux...2002 graduate of John F. Kennedy High School in La Palma, CA...attended William Penn University in Oskaloosa, IA, where he went 6-3, 2.48 ERA in 2003...also attended Golden West College in Huntington Beach, CA, where he went 3-2, 2.93 ERA in 2004; and Cal Poly, San Luis Obispo from 2005-06...along with a childhood friend, created a social media polling app called QVO (stands for Question/Vote) in 2012, with the purpose to collect instant polling data via Twitter, Facebook, email and texting... involved with Cheerful Givers which supports helping children in need.

CAREER: Prior to last season (39), had three consecutive seasons with 60-plus appearances (73 in 2013, 73 in 2014 and 62 in 2015)...enters season with 4.38-to-1 strikeout-to-walk ratio in his Major League career...has spent time with Detroit (2006-10), Houston (2011), Minnesota (2012-16) and Los Angeles-NL (2016) organizations.

2006: Pro debut with A Oneonta...eight straight scoreless games July 4-26 (17.0 IP).

2007: Spent season with A West Michigan...during Midwest League playoffs, appeared in four games with three saves (7.2 ShO IP, 13 K)...led ML relievers with 11.36 K/9.0 IP.

2008: Started season at AA Erie...converted 11 straight save opportunities for Erie May 27-July 20...named to Eastern League's Midseason All-Star team...promoted to AAA Toledo July 28...transferred AA Erie August 28, but did not appear before returning to Toledo August 30...named 11th best prospect in Detroit organization by Baseball America after season...played for Mesa in AFL, going 2-0, 1.84 ERA (3 ER, 14.2 IP) in 12 games.

2009: Began season at AAA Toledo...contract purchased by Detroit July 25 and made MLB debut July 26 vs. Chicago-AL (2.1 ShO IP, 2 K)...optioned to Toledo August 4... recalled by Detroit (Sept. 1-end of season)...2nd among International League relievers with 10.24 strikeouts-per-9.0 innings pitched, 3rd with a 1.86 walks-per-9.0 and 4th with 10.55 baserunners-per-9.0-innings...named 27th best prospect in Tigers organization by Baseball America...appeared in five games for Ponce in Puerto Rican Winter League.

2010: Was in spring camp with Detroit when claimed off waivers by Boston March 1 and then Toronto March 4...released by Blue Jays March 17...returned to Detoit as minor league free agent March 19...began season with AAA Toledo...contract selected by Detroit June 29 and played one game before being optioned back to Toledo July 3...rejoined Tigers July 20...designated for assignment by Detroit July 25 before being outrighted to Toledo July 28...signed a minor league contract with Houston November 12.

2011: Invited to Houston spring training...started season with AAA Oklahoma...placed on 7-day DL with right elbow strain April 30...rehab assignment with GCL Astros June 25, reinstated June 30...pitched in 12 games for Oklahoma and was released on August 2.

#### FIEN (continued)

- 2012: Signed by Minnesota as minor league free agent January 3...invited to Twins spring training...with AAA Rochester went 2-5, 4.30 ERA (22 ER, 46.0 IP) with nine saves in 12 opportunities in 33 games...contract selected by Minnesota July 5...Twins debut July 8 at Texas (1.0 IP)...first MLB win July 20 at Kansas City...7th in AL in ERA (2.12) after All-Star break and 10th in opponent average (.194)...28 of 35 appearances were scoreless.
- 2013: Made Opening Day roster for first time in career...walked just one batter in a 28-game span (26.2 IP) May 28-August 3, including 20 straight games (18.2 IP) May 28-July 13...allowed two runs in 30-game span (28.1 IP) May 28-August 9...had career-high 73 appearances, tied for 7th most in AL...led Twins relievers with five wins.
- 2014: Made Twins Opening Day roster...20 of first 22 appearances were scoreless March 31-May 27, posting a 1.71 ERA (4 ER, 21.0 IP)...earned three wins in a four-game span April 13-23...first career save June 11 at Toronto (1.1 ShO IP)...had 15 holds pre-All-Star break, T3rd-most in AL and T9th in Majors...career-high with 73 games and set career-highs in innings (63.1) and wins (5, tied)...posted a walks-per-9.0 innings ratio of 1.42, seventh best in the AL among relievers...3rd in AL in holds (26)...T5th in AL in games.
- 2015: Made Twins Opening Day roster for third straight season...made nine appearances before going on 15-day disabled list April 30 with a right shoulder strain...had rehab with AAA Rochester May 23-27 before being reinstated May 29...third straight season of 60-plus appearances...his eight walks tied John Candelaria's 1990 club record and the 1.14 BB-per-9.0 IP ratio set a club record for a reliever.

**POSTSEASON EXPERIENCE: None.** 

#### FIEN'S PLAYING RECORD

YEAR	CLUB	W-L	ERA	G	GS	CG	SH0	SV	IP	Н	R	ER	HR	НВ	BB	S0	WP	BK
2006	Oneonta	1-1	2.74	20	0	0	0	1	42.2	39	17	13	1	0	8	37	2	0
2007	West Michigan	6-1	3.10	39	0	0	0	6	61.0	55	28	21	4	3	10	77	2	0
2008	Erie	3-3	2.96	40	0	0	0	12	45.2	38	16	15	5	0	12	42	1	0
	Toledo	2-0	2.40	12	0	0	0	1	15.0	14	4	4	2	1	4	17	1	0
2009	Toledo	2-1	3.41	42	0	0	0	14	58.0	51	23	22	5	2	15	66	2	1
	DETROIT	0-1	7.94	9	0	0	0	0	11.1	13	11	10	2	0	6	9	0	0
2010	Toledo	3-3	2.60	44	0	0	0	8	62.1	54	21	18	8	1	13	44	0	0
	DETROIT	0-0	10.12	2	0	0	0	0	2.2	4	3	3	2	0	0	0	0	0
2011	Oklahoma City	2-2	4.81	21	0	0	0	3	24.1	28	15	13	7	0	8	24	0	0
	GCL Astros	1-0	0.00	2	0	0	0	0	2.0	1	0	0	0	0	0	3	0	0
2012	Rochester	2-5	4.30	33	0	0	0	9	46.0	39	23	22	5	0	14	42	1	0
	MINNESOTA	2-1	2.06	35	0	0	0	0	35.0	25	9	8	3	1	9	32	0	0
2013	MINNESOTA	5-2	3.92	73	0	0	0	0	62.0	51	28	27	9	0	12	73	2	0
2014	MINNESOTA	5-6	3.98	73	0	0	0	1	63.1	64	29	28	7	0	10	51	2	0
2015	MINNESOTA	4-6	3.55	62	0	0	0	0	63.1	61	26	25	6	0	8	41	0	0
	Rochester #	0-0	0.00	3	1	0	0	0	3.0	0	0	0	0	0	1	3	0	0
2016	MINNESOTA	1-0	7.90	14	0	0	0	0	13.2	21	12	12	5	0	3	12	1	0
	Oklahoma City	1-0	4.35	8	0	0	0	1	10.1	11	5	5	1	0	2	13	1	0
	LOS ANGELES-N		4.21	25	0	0	0	0	25.2	24	12	12	8	0	7	23	0	0
	AZL Dodgers #	0-0	0.00	2	2	0	0	0	3.0	1	0	0	0	0	0	4	0	0
	Rancho Cucamonga	a# 0-0	4.50	2	0	0	0	0	2.0	4	1	1	0	0	0	3	0	0
		23-16	3.21	268	3	0	0	55	375.1	335	153	134	38	7	87	375	10	1
AL Tota		17-16	4.05	268	0	0	0.0	1	251.1	239	118	113	34	1	48	218	5	0
NL Tota	als	0-1	4.21	25	0	0	0.0	0	25.2	24	12	12	8	0	7	23	0	0
ML To	tals	17-17	4.06	293	0	0	0	1	277.0	263	130	125	42	1	55	241	5	0

# MLB Rehab Assignment

#### FIEN'S CAREER TRANSACTIONS

- Selected by Detroit in 20th round of 2006 MLB First-Year Player Draft; signed by scout Tim McWilliam.
- Claimed by Boston off waivers on March 1, 2010.
- Claimed by Toronto off waivers on March 4, 2010.
- Signed by Detroit as minor league free agent on March 20, 2010.
- Signed by Houston as a minor league free agent on Nov. 5, 2010.
- Signed by Minnesota as a minor league free agent on Jan. 3, 2012.
- On 15-day disabled list April 30-May 29, 2015 with a right shoulder strain...included a rehab assignment with AAA Rochester.
- Claimed by Los Angeles-NL off waivers on May 7, 2016.
- On 15-day disabled list July 17-Aug. 15, 2016 with right elbow tendinitis...included a rehab assignment with AZL Dodgers and A Rancho Cucamonga.
- Signed by Seattle as a free agent on Dec. 3, 2016.



# **MIKE FREEMAN (6)**

POSITION: Infielder

AGE: 29, turns 30 Aug. 4 BORN: 8-4-1987, Orlando, FL BATS: Left THROWS: Right HEIGHT: 6-0 WEIGHT: 195

ML SERVICE: 0 years, 38 days

**CONTRACT STATUS:** Signed through 2017

ACQUIRED: Claimed off waivers from Arizona on August 1, 2016

#### 2016:

- MLB Totals Hit .227 (5x22) with 1 run, 1 double and 1 RBI in 21 games with Seattle (13 G) and Arizona (8 G).
- With Seattle Went 5-for-13 (.385) with 1 run, 1 double and 1 RBI in 13 games over three stints (8/7-9, 8/25-27 & 9/12-10/2) with Seattle.
- Arrival Claimed off waivers from Arizona on Aug. 1...recalled from AAA Tacoma Aug. 7; made Seattle debut that day vs. Angels.

# FREEMAN'S CAREER HIGHS

MOST HITS: 2 – 2 times; last: 10/2/16 vs. OAK
MOST HOME RUNS: None
MOST RBI: 1 – 8/7/16 vs. LAA
MOST STOLEN BASES: None
LONGEST HITTING STREAK:
2 – 10/1-2/16
CAREER GRAND SLAMS: None

- Debut MLB debut July 17 with Arizona...went 0-for-9 with 2 walks in 8 games with Arizona.
- Big Day First Major League hit and his first RBI in Mariners debut, Aug. 7 vs. Angels.
- AAA Recap With AAA Reno (Arizona), hit .317 (108x341) with 56 runs, 17 doubles, 6 triples, 1 home run, 24 RBI, and a .387 on-base mark in 88 games...in 26 games with AAA Tacoma, hit .305 (32x105) with 15 runs, 6 doubles, 3 home runs, 15 RBI, a .378 on-base mark.
- PERSONAL: Michael Barrett Freeman...resides in Charleston, SC with wife, Caroline... graduated from Edgewater High School in Orlando, FL...attended the University of Georgia and Clemson University...graduated from Clemson with a degree in financial management...named to the 2010 All-Atlantic Coast Conference Second-Team...also garnered All-Academic ACC honors from 2008-2010...played for Brewster in Cape Cod League in 2008 and received the league's Citizenship Award...drafted by San Diego in 41st round of the 2006 MLB First-Year Player Draft and by Arizona in 36th round of the 2009 but did not sign...selected by Arizona in 11th round of 2010 MLB First-Year Player Draft; signed by Arizona scout George Swain.
- **CAREER:** Played in 7 professional seasons with Arizona (2010-16) and Seattle (2016-current)...has appeared defensively at 6 positions in the minors (1B, 2B, SS, LF, CF, RF) and appeared in 5 Major League games at third base in 2016 with Seattle
- **2010:** Made professional debut with Short-A Yakima and hit .333 (63x189) with 9 doubles, 1 home run, 23 RBI and 20 stolen bases...among Northwest League leaders ranked 2nd in batting average (.333), 4th in on-base percentage (.403) and T4th in steals (20).
- 2011: Played in 70 games for A South Bend, hitting .261 (67x257) with 15 doubles and 27 RBI before being placed on disabled list with sprained left knee July 2-end of season.
- **2012:** Spent entire season with A Visalia, hitting .309 (166x537) with 24 doubles, 5 triples, 3 home runs, 59 RBI and 30 stolen bases...in the California League ranked 1st in hits (166), 1st in games (135) 6th in runs (91), 7th in steals (30) and 11th in batting average (.309).
- 2013: Entered season ranked by Baseball America as having the Best Strike Zone Discipline in Arizona system...spent entire season with AA Mobile and hit .247 (112x454) with 20 doubles, 1 home run and 29 stolen bases...named to Southern League midseason All-Star Team...in the Southern League ranked T6th in stolen bases and T9th in walks (65)... played with Salt River in the Arizona Fall League, hitting .268 (15x56) with 10 RBI.
- 2014: Split the season between AA Mobile and AAA Reno, hitting a combined .263 (109x414) with 6 home runs and 13 stolen bases...named Southern League Player of the Week for April 21-27 after hitting .400 (10x25) with 3 home runs, 7 RBI and 1 stolen base.
- 2015: Combined to hit .314 (128x408) with 80 runs, 24 doubles, 5 triples, 3 home runs, 41 RBI, 35 walks, 10 steals and a .369 on-base percentage with AAA Reno and A Hillsboro...on Reno's 7-day DL with a knee injury on June 27...T9th in runs (79) in PCL...hit .317 (126x398) with 79 runs, 23 doubles, 5 triples, 3 home runs and 41 RBI in 113 games with Reno.
- POSTSEASON EXPERIENCE: None.

#### FREEMAN'S PLAYING RECORD

YEAR	CLUB	AVG	G	AB	R	Н	TB	2B	3B	HR	RBI	SH	SF	HB	BB	S0	SB	CS	SLG	OBP
YEAR	CLUB	AVG	G	AB	R	Н	TB	2B	3B	HR	RBI	SH	SF	HB	BB	S0	SB	CS	SLG	OBP
2010	Yakima	.333	53	189	39	63	77	9	1	1	23	0	3	0	24	29	20	3	.407	.403
2011	South Bend	.261	70	257	35	67	86	15	2	0	27	5	5	2	27	39	16	2	.335	.330
2012	Visalia	.309	135	537	91	166	209	24	5	3	59	6	5	2	60	88	30	4	.389	.377
2013	Mobile	.247	131	454	61	112	135	20	0	1	40	6	5	6	65	84	29	10	.297	.345
2014	Mobile	.214	52	196	27	42	70	7	3	5	16	2	1	2	20	41	7	1	.357	.292
	Reno	.307	71	218	37	67	95	11	7	1	25	0	2	0	21	25	6	0	.436	.365
2015	Reno	.317	113	398	79	126	168	23	5	3	41	1	1	1	34	51	10	0	.422	.371
	Hillsboro	.200	3	10	1	2	3	1	0	0	0	0	0	0	1	2	0	0	.300	.273
2016	Reno	.317	88	341	56	108	140	17	6	1	24	2	1	2	38	75	11	1	.411	.387
	ARIZONA	.000	8	9	0	0	0	0	0	0	0	0	0	0	2	5	0	0	.000	.182
	Tacoma	.305	26	105	15	32	47	6	0	3	15	0	1	0	13	19	1	0	.448	.378
	Seattle	.385	13	13	1	5	6	1	0	0	1	0	0	0	0	2	0	0	.462	.385
Minor	Lg Totals	.290	742	2705	441	785	1030	133	29	18	270	22	24	15	303	453	130	21	.381	.362
ML To	tals	.227	21	22	1_	5	6	1	0	0	1_	0	0	0	2	7	0	0	.273	.292

# MLB Rehab Assignment

# FREEMAN'S CAREER TRANSACTIONS

- Selected by San Diego in 41st round of 2006 MLB First-Year Player Draft but did not sign.
- Selected by Arizona in 36th round of 2009 MLB First-Year Player Draft but did not sign.
- Selected by Arizona in 11th round of 2010 MLB First-Year Player Draft; signed by Arizona scout George Swain.
- Claimed off waivers by Seattle from Arizona on August 1, 2016.

	LONGE	ST MARINERS GAME	S - INNI	NGS	
INN.	DATE	OPPONENT	W/L	SCORE	TIME
20*	9/3-4/81	at Boston	W	8-7	6:01
20*	4/13-14/82	at California	L	3-4	6:06
19	8/1/00	vs. Boston	W	5-4	5:34
18	9/18/12	vs. Baltimore	L	2-4	5:44
18	6/24/04	at Texas	L	7-9	5:47
17	5/11/84	at New York	W	4-3	5:02
17	7/30/98	vs. Cleveland	L	8-9	5:23
16	7/18/14	at LA Angels	L	2-3	5:14
16	5/15/78	at Detroit	L	2-4	4:30
16	4/11/82	at Oakland (#1)	W	6-3	5:18
16	5/5/91	vs. New York	W	5-4	5:31
16	9/25/92	at Texas	W	4-3	5:08
16	5/4/04	vs. Minnesota	W	4-3	4:48
16	6/5/13	vs. Chicago (AL)	L	5-7	5:42
*Suspend	ed games				



# PAUL FRY (68)

POSITION: Left-Handed Pitcher

AGE: 24, turns 25 July 27 BORN: 7-26-92 in Pontiac, MI BATS: Left THROWS: Left HEIGHT: 6-0 WEIGHT: 205

ML SERVICE: None

**CONTRACT STATUS:** Signed through 2017

ACQUIRED: Selected in 17th round of 2013 MLB First-Year Player

Draft; signed by Mariners scout Brian Williams

#### 2016:

- MiLB Totals Went 3-1 and 2.78 ERA (17 ER, 55.0 IP) in 48 games (1 start) with AAA Tacoma.
- Shutdown Limited opponents to .238 (48x202) average, walking 31 and striking out 65.
- Limiting Damage Allowed only 8 extra-base hits all season, including only 1 home run.
- Ranked Finished T15th in the Pacific Coast League with 48 relief appearances.
- Strong Run Went 0-1 with 2.16 ERA (4 ER, 16.2 IP) in 14 appearances, April 17-June 1.
   K's Struck out at least 1 batter in 35 of 48 games, including 18 multi-strikeout games.
- High Struck out season-high 6 batters in 4.0 innings Sept. 1 vs. Fresno (4.0,0,0,0,2,6,HB).
- Strong Finish Did not allow a run in 19 of final 21 appearances, July 7-Sept. 5, going 2-0 with a 1.08 ERA (3 ER, 25.0 IP); limiting opponents to a .174 (15x86) average, while walking 14 and striking out 31.
- Left & Right Limited left-handed batters to a .242 (22x91) average, while walking 10 and striking out 34...vs. righties limited opponents to a .234 (26x111) average.
- Lone Start Made 6th career start and only one of the season on Aug. 23 vs. Las Vegas, a no decision, in 3.0 hitless innings with four strikeouts.

PERSONAL: Paul Raymond Fry...resides in Waterford, MI...graduated from Waterford Kettering (MI) High School in 2010...attended St. Clair Community College.

**CAREER:** Has spent his four pro seasons in the Mariners organization after being drafted in the 2013 MLB First-Year Player Draft, appearing almost exclusively as a reliever.

**2013:** Began pro career with Mariners in the Arizona League...recorded first career win on June 28 at AZL Reds (3.0,4,1,0,0,2)...participated in the Mariners Instructional League.

2014: Made 38 relief appearances with Clinton...allowed 1 earned run or less in 35 of 38 games, including 23 straight games, June 25-Aug. 29 (3-3-1, 1.47 ERA)...went 3-1 with a 0.67 ERA (2 ER, 27.0 IP) over final 18 games (7/12-8/29)...limited opponents to a .221 (52x235) average, while walking 33 and striking out 77.

2015: Was named the Mariners minor league Relief Pitcher of the Year...went 4-5 with 9 saves and a 2.03 ERA (18 ER, 80.0 IP) in 50 combined relief appearances with High-A Bakersfield and AA Jackson...limited opponents to .230 average (68x296), while striking out 113...with Jackson he was 0-2 with 7 saves and a 1.80 ERA (5 ER, 25.0 IP) in 22 relief appearances, including allowing only 1 earned run over his final 17.1 innings (0.52 ERA)... among minor leaguers his strikeout rate (12.71 K/9.0 IP) was 3rd-highest (min. 75.0 IP).

**POSTSEASON EXPERIENCE:** None.

# FRY's PLAYING RECORD

YEAR	CLUB	W-L	ERA	G	GS	CG	SH0	SV	IP	Н	R	ER	HR	HB	BB	S0	WP	BK
2013	AZL Mariners	2-3	4.50	14	4	0	0	1	34.0	41	22	17	3	2	8	34	2	0
2014	Clinton	4-4	2.73	38	0	0	0	2	66.0	52	23	20	1	1	33	77	9	0
2015	Bakersfield	4-3	2.13	28	1	0	0	2	55.0	46	15	13	0	3	14	70	2	0
	Jackson	0-2	1.80	22	0	0	0	7	25.0	22	6	5	0	1	10	43	2	0
2016	Tacoma	3-1	2.78	48	1	0	0	0	55.0	48	23	17	1	4	31	65	3	0
Minor	Lg Totals	13-13	2.76	150	6	0	0	12	235.0	209	89	72	5	11	96	289	18	0

#### FRY's CAREER TRANSACTIONS

 Selected in 17th round of 2013 MLB First-Year Player Draft; signed by Mariners scout Brian Williams.



# **YOVANI GALLARDO (49)**

**POSITION: Right-handed pitcher** 

AGE: 31 BORN: 2-27-86 in Penjamillo, Michoacan, Mexico BATS: Right THROWS: Right HEIGHT: 6-2 WEIGHT: 205

ML SERVICE: 9 Years, 108 days

**CONTRACT STATUS:** Signed through 2017 with club option for 2018 **ACQUIRED:** In trade from Baltimore along with cash considerations in exchange for Seth Smith (of) on Jan. 6, 2017

PRONUNCIATION: Yovani (yoh-VAH-nee) Gallardo (guy-ARE-doh)

#### 2016:

- Totals Went 6-8 with 5.42 ERA (71 ER, 118.0 IP) with 85 strikeouts in 23 starts with Baltimore.
- Trouble in the First Posted 8.61 ERA (22 ER, 23.0 IP) in first inning of his 23 starts, surrendering 29 hits (including seven home runs) and 18 walks in the first frame.
- Moving Up 105th win on June 29 at San Diego, passing Ismael Valdez for 3rd-most by Mexican-born pitcher in MLB history (enters 2017

GALLARDO'S CAREER HIGHS

MOST STRIKEOUTS:

14 — 7/15/12 vs. PIT w/MIL

LOW-HIT GAME: 2 — 4/5/11 vs. ATL w/MIL LONGEST WINNING STREAK:

8 — 7/31-9/18/12 w/MIL LONGEST LOSING STREAK:

6- 8/22/14-4/6/15 w/MIL & TEX **MOST INNINGS:** 9.0 - 4 times; last 4/5/11 vs. ATL w/MIL

- with 108)...trails Fernando Valenzuela (173) and Esteban Loaiza (126).
- Milestone Start 250th career start on June 24 vs. Tampa Bay, becoming 4th Mexicanborn pitcher to make 250+ career starts (also: F. Valenzuela, 424; E. Loaiza, 333 & I. Valdez, 288)...one of 23 active pitchers to make 250 or more starts.
- DL Stint Placed on the 15-day disabled list with right shoulder bicep tendinitis on April 23, his first DL stint since 2013...activated from the DL on June 18 after rehab assignments with advanced-A Frederick and AAA Norfolk.
- PERSONAL: Yovani Gallardo...resides in Fort Worth, TX with wife Patricia, son, Yovani Jr., daughters, Zayra and Zoey...born in Penjamillo, Michoacan, Mexico and moved to Fort Worth, TX at a young age...committed on baseball scholarship to Texas Christian University, but signed with Milwaukee after being selected in second round of 2004 First-Year Player Draft...signed by Brewers scout Jim Stevenson...his favorite sport other than baseball is soccer...graduated from Trimble Tech HS (TX) in 2004...compiled a 1.12 ERA with 117 strikeouts in 50.0 innings during his senior year at Trimble Tech...struck out 25 in an 11.0-inning outing vs. Northside HS (TX) in March 2004...joined Brewers Community Foundation in 2011 to purchase new scoreboards for Milwaukee's Baran Park...in 2013, provided financial support to Stillwaters Cancer Support Services in Waukesha, Wl... donated a permanent batting cage facility at Fort Worth's Trimble Tech High School.
- CAREER: In parts of 10 Major League seasons with Milwaukee (2007-14), Texas (2015) and Baltimore (2016), has compiled a career record of 108-83 with a 3.79 ERA (670 ERA, 1591.2 IP) with 1432 strikeouts in 270 career games (267 starts)...selected by Milwaukee in 2nd round (46th overall) of 2004 MLB First-Year Player Draft out of Trimble Tech HS (TX); signed by Brewers scout Jim Stevenson...earned win in Major League debut with Milwaukee on June 18, 2007 vs. San Francisco (W, 6.1 IP, 4 H, 3 R, 3 ER, 3 BB, 4 K, HR)... has homered off 3 All-Star pitchers (Randy Johnson, Matt Cain and Edinson Volquez).
- 2004: Began career with AZL Brewers...0-0 with 0.47 ERA (1 ER, 19.1 IP) with 23 strikeouts in 6 starts...transferred to Short-A Beloit, going 0-1 with a 12.27 ERA (10 ER, 7.1 IP).
- 2005: In 26 games (18 starts) with A West Virginia, was 8-3 with 2.74 ERA (37 ER, 121.1 IP) with 110 strikeouts...his ERA ranked 5th in South Atlantic League...earned only professional save on April 14 vs. Hagerstown...first pro win on June 12 vs. Lakewood.
- 2006: Earned Brewers Minor League Pitcher of the year...was 11-5 with 1.86 ERA (32 ER, 155.0 IP) with 188 strikeouts in 26 starts with High-A Brevard County and AA Huntsville... led minors in strikeouts (188)...began season with Brevard County, going 6-3 with 2.09 ERA (18 ER, 77.2 IP) with 103 strikeouts in 13 starts...promoted to Huntsville in late June and went 5-2 with 1.63 ERA (14 ER, 77.1 IP) with 85 strikeouts in 13 starts...selected by Baseball America as a First-Team Minor League All-Star and AA All-Star...Florida State League All-Star...appeared in 2006 All-Star Futures Game (1.0 IP, 1 H, 1 BB).

2007: Opened year at AAA Nashville, where he went 8-3 with 2.90 ERA (25 ER, 77.2 IP) with 110 strikeouts in 13 starts...struck out 10+ in 5 of 13 starts...selected by Milwaukee on June 14...at time of selection, led minors in strikeouts (110) and led Pacific Coast League in wins (8)...made 17 starts in Milwaukee and 20 appearances overall...went 9-5 with 3.67 ERA (45 ER, 110.1 IP) with 101 strikeouts in 20 games with Milwaukee...earned win in Major League debut on June 18 vs. San Francisco (6.1 IP, 4 H, 3 R, 3 BB, 4 K)...became 5th Brewers pitcher in club history to record a hit in first Major League at-bat (RBI double off Noah Lowry)...Brewers pitcher of the month for July (2-1, 2.67 ERA/8 ER, 27.0 IP) and September (3-1, 1.36 ERA/5 ER, 33.0 IP)...had 21.0 consecutive scoreless innings, Sept. 5-17...hit first Major League home run off of Doug Davis on Aug. 20 at Arizona.

2008: Underwent arthroscopic surgery on Feb. 19 to repair torn lateral meniscus in his left knee and opened season on 15-day disabled list...made 3 rehab starts with AAA Nashville, going 0-1 with 5.17 ERA (9 ER, 15.2 IP) with 18 strikeouts...activated from 15-day DL on April 20...in 4 starts with Milwaukee, posted 1.88 ERA (5 ER, 24.0 IP) with 20 strikeouts...in 3rd start after being activated on May 1 at Chicago-NL, sustained torn ACL in right knee on play at 1st base...placed on 15-day disabled list May 2 and underwent surgery on May 13...activated from DL on Sept. 23...no-decision in final regular season start of season, Sept. 25 vs. Pittsburgh (4.0 IP, 3 H, 1 R, 1 ER, 2 BB, 7 K, HR)...postseason debut in the NLDS vs. Philadelphia...appeared in 2 games, going 0-1 with a 0.00 ERA (0 ER, 7.0 IP) with 4 strikeouts...took loss in game 1 at Philadelphia.

2009: First full Major League season, went 13-12 with 3.73 ERA (77 ER, 185.2 IP) with 204 strikeouts in 30 starts...voted Brewers Most Valuable Pitcher of the Year by Milwaukee Chapter of BBWAA...among NL leaders, ranked 3rd in opponents average (.219) and 5th in strikeouts (204)...led club in strikeouts and ERA (3.73), was 2nd in wins (13) and innings (185.2) and T2nd in starts (30)...named Brewers Pitcher of the Month for April (3-1 with 2.86 ERA/11 ER, 34.2 IP in 5 starts)...first pitcher to hit a home run off of Randy Johnson, a three-run home run on April 8 at San Francisco...on April 29 vs. Pittsburgh, became 3rd pitcher in MLB history to hit home run and record 10+ strikeouts while winning 1-0 decision (Red Ruffing and Early Wynn)...shut down as precaution after Sept. 20 start.

2010: National League All-Star but replaced due to injury...was 14-7 with 3.84 ERA (79 ER, 185.0 IP) with 200 strikeouts in 31 starts with Milwaukee...named Brewers Most Valuable Pitcher by Milwaukee Chapter of BBWAA...9th in NL in strikeouts (200)...led club in wins (14) and strikeouts (200), 2nd in innings (185.0) and T2nd in starts (31)...N.L. Silver Slugger Award after leading NL pitchers with 4 home runs and 10 RBI...tossed pair of completegame shutouts (5/28 vs. NYM & 6/24 vs. MIN)...tallied 10+ strikeouts in 7 games, the most

in career...went 8-4 with 2.58 ERA (32 ER, 111.2 IP) in 18 starts before being placed on 15-day disabled list with left oblique strain on July 6...activated from DL on July 21 and went 6-3 with 5.77 ERA (47 ER, 73.1 IP) in final 13 outings of the season.

2011: Finished 7th in National League Cy Young Award voting after going 17-10 with 3.52 ERA (81 ER, 207.1 IP) with 207 strikeouts in 33 starts...among NL leaders, ranked T4th in wins (17) and starts (33) and 5th in strikeouts (207)...career-highs in wins (17), innings (207.1), strikeouts (207)...led club in wins (17), ERA (3.52) and strikeouts (207) while also ranking T1st in starts (33) and 2nd in innings pitched (207.1)...Brewers Pitcher of the Month for May (5-1 with 2.25 ERA/10 ER, 40.0 IP in 6 starts)...tossed 7 no-hit innings on May 7 at St. Louis before Daniel Descalso led off 8th with a single...went 1-1 with 2.84 ERA (6 ER, 19.0 IP) in 3 postseason starts (NLDS Game 1 & Game 5 vs. Arizona; NLCS Game 3 vs. St. Louis).

# **Steady Starter**

Yovani has made 246 starts since the beginning of the 2009 season, T8th-most (also: Zack Greinke) during that time span... since 2009, he also ranks 16th in wins (99) and innings pitched (1457.1).

Game Started

Gan	ie Starteu.	
4.	Felix Hernandez	255
	Justin Verlander	255
6.	Cole Hamels	254
7.	David Price	247
8.	Yovani Gallardo	246
Win	s:	
12.	Johnny Cueto	105
13.	Gio Gonzalez	101
	James Shields	101
15.	Madison Bumgarner	100
16.	Yovani Gallardo	99
Inni	ngs Pitched:	
12.	R.A. Dickey	1505.1
13.	Rick Porcello	1468.1
14.	Johnny Cueto	1466.0
15.	Ervin Santana	1465.1
16.	Yovani Gallardo	1457.1

#### GALLARDO (continued)

2012: Made 33 starts and went 16-9 with a 3.66 ERA (83 ER, 204.0 IP) with 204 strikeouts...3rd career Brewers Most Valuable Pitcher Award from Milwaukee Chapter of BBWAA...his 25 quality starts were T2nd in N.L. (also: Clayton Kershaw-LAD)...among NL leaders, was 4th in walks (81), 6th in strikeouts (204) and T6th in wins (16)...career-best 8-game win steak over 11 starts, July 31-Sept. 18...during streak, went 8-0 with 2.69 ERA (20 ER, 67.0 IP) with 66 strikeouts in 10 starts...career-high 14 strikeouts, July 15 vs. Pittsburgh.

2013: In 31 starts was 12-10 with 4.18 ERA (84 ER, 180.2 IP) with 144 strikeouts...led club in wins (12) and strikeouts (144) while 3rd in starts (31) and innings (180.2)...was 8-9 with 4.91 ERA (70 ER, 128.1 IP) in first 23 starts before being placed on disabled list with strained left hamstring on July 31...activated from 15-day DL on Aug. 16 and went 4-1 with 2.41 ERA (14 ER, 52.1 IP) in his final eight starts...1,000th career strikeout on June 10 at Miami...represented Mexico in WBC; earned win in only start March 8 vs. USA (3.1 IP, 2 H, 1 R, 1 BB, 4 K).

2014: Went 8-11 with 3.51 ERA (75 ER, 192.1 IP) with 146 strikeouts in 32 starts...led Milwaukee in ERA (3.51) while ranking T1st in starts (32), 2nd in strikeouts (146), T3rd in wins (8) and 3rd in innings (192.1) and quality starts (20)...recorded 1,207th career strikeout, passing Ben Sheets for most strikeout, passing Ben Sheets for most strikeouts in club history on Sept. 8 vs. Miami...had 5th-lowest run support average in NL (3.28)...his 2.70 road ERA ranked 5th-best in the NL...first Opening Day victory of career on March 31 vs.

#### **Mexican-Born Leaderboard**

Among Mexican-born pitchers all-time in Major League history, **Yovani** ranks 2nd in ERA (3.79/670 ER, 1591.2 IP) and strikeouts (1432), 3rd in wins (108) and 4th in starts (267) and innings pitched (1591.2)...is one of four Mexican-born pitchers to record at least 1,500 innings pitched.

1,50	00 innings pitched.
ER/	
1.	Fernando Valenzuela3.54
2.	Yovani Gallardo3.79
3.	Ismael Valdez4.09
4.	Esteban Loaiza4.65
Stri	keouts:
1.	Fernando Valenzuela2,074
2.	Yovani Gallardo1,432
3.	Oliver Perez 1,397
4.	Esteban Loaiza1,382
5.	Jorge De La Rosa1,181
Win	s:
1.	Fernando Valenzuela173
2.	Esteban Loaiza126
3.	Yovani Gallardo108
4.	Ismael Valdez104
5.	Jorge De La Rosa101
Sta	
1.	Fernando Valenzuela424
2.	Esteban Loaiza333
3.	Ismael Valdez288
4.	Yovani Gallardo267
5.	Jorge De La Rosa241
Inni	ngs Pitched:
1.	Fernando Valenzuela2930.0
2.	Esteban Loaiza2099.0
3.	Ismael Valdez1827.1
4.	Yovani Gallardo1591.2
5.	Jorge De La Rosa1415.1

Atlanta...went 2-0 with 1.91 ERA (8 ER, 37.2 IP) with 25 strikeouts in 6 starts in March/April...worked at least 6.0 innings in 22 of his 32 starts, his 5th career season of at least 20 such games...was the victim of 6 blown saves, 2nd-most on the club (Kyle Loshe, 7).

2015: Went 13-11 with 3.42 ERA (70 ER, 184.1 IP) while striking out 121 with Texas... acquired by Texas along with cash considerations in exchange for Luis Sardiñas (inf), Corey Knebel (rhp) and Marcos Diplan (rhp) on Jan. 19...7th consecutive season of 30+ starts...recorded double-digit wins for 6th time since 2009...career-best 3.42 ERA (70 ER, 184.1 IP), 11th-best in American League...led Texas in ERA (3.42) while also ranking T1st in starts (33), 2nd in wins (13), innings (184.1) and strikeous (121)...over 8 outings from May 24-July 2, posted 7 quality starts and a record of 4-0 with a 0.88 ERA (5 ER, 51.1 IP) with 38 strikeouts...did not surrender a run over 4 consecutive starts (26.1 IP) from June 15-July 2...worked a season-high 8.1 scoreless innings on June 27 at Toronto...went 3-0 with a 1.03 ERA (4 ER, 35.0 IP) in 6 starts against the AL Central.

**POSTSEASON EXPERIENCE:** Has appeared in 6 postseason games, including 5 starts, in 3 different seasons with the Brewers (2008 & 2011) and Rangers (2015).

WORLD BASEBALL CLASSIC: Played for Mexico in the 2013 World Baseball Classic... made his only start of the WBC on March 8 vs. United States...earned the win, allowing 1 run on 2 hits with 4 strikeouts and 1 walk over 3.1 innings pitched.

AWARDS: NL All-Star: 2010...NL Silver Slugger (Pitchers): 2010...Brewers Most Valuable Pitcher Award by Milwaukee Chapter of BBWAA: 2009, 2010 & 2012...Brewers Minor League Pitcher of the Year: 2006...Florida State League All-Star: 2006.

#### GALLARDO'S PLAYING RECORD

CLUB	W-L	ERA	G	GS	CG	SH0	SV	l IP	Н	R	ER	HR	HB	BB	S0	WP	BK
AZL Brewers	0-0	0.47	6	6	0	0	0	19.1	14	3	1	0	1	4	23	2	0
Beloit	0-1	12.27	2	2	0	0	0	7.1	12	10	10	2	0	4	8	3	0
West Virginia	8-3	2.74	26	18	0	0	1	121.1	100	46	37	5	8	51	110	8	0
Brevard Count	y 6-3	2.09	13	13	0	0	0	77.2	54	24	18	4	4	23	103	4	0
Huntsville	5-2	1.63	13	13	0	0	0	77.1	50	18	14	2	1	28	85	2	0
Nashville	8-3	2.90	13	13	0	0	0	77.2	53	26	25	4	2	28	110	4	0
MILWAUKEE	9-5	3.67	20	17	0	0	0	110.1	103	48	45	8	2	37	101	3	0
Nashville	0-1	5.17	3	3	1	0	0	15.2	20	9	9	2	0	5	18	0	0
MILWAUKEE	0-0	1.88	4	4	0	0	0	24.0	22	5	5	3	0	8	20	0	0
MILWAUKEE	13-12	3.73	30	30	1	0	0	185.2	150	78	77	21	5	94	204	9	0
MILWAUKEE	14-7	3.84	31	31	2	2	0	185.0	178	89	79	12	3	75	200	7	1
MILWAUKEE	17-10	3.52	33	33	1	1	0	207.1	193	92	81	27	1	59	207	12	0
MILWAUKEE	16-9	3.66	33	33	0	0	0	204.0	185	86	83	26	0	81	204	5	0
MILWAUKEE	12-10	4.18	31	31	0	0	0	180.2	180	92	84	18	3	66	144	5	0
MILWAUKEE	8-11	3.51	32	32	0	0	0	192.1	195	86	75	21	4	54	146	8	0
TEXAS	13-11	3.42	33	33	0	0	0	184.1	193	76	70	15	1	68	121	10	0
BALTIMORE	6-8	5.42	23	23	0	0	0	118.0	126	74	71	16	1	61	85	6	0
Frederick #	0-0	9.00	1	1	0	0	0	3.0	7	3	3	0	0	2	4	1	0
Norfolk #	1-0	3.60	2	2	0	0	0	10.0	5	4	4	2	0	4	10	0	0
Lg Totals	28-13	2.66	79	71	1	0	1	409.1	315	143	121	21	16	149	471	24	0
als	19-19	4.20	56	56	0	0	0	302.1	319	150	141	31	2	129	206	16	0
als	89-64	3.69	214	211	4	3	0	1289.1	1206	576	529	136	18	474	1226	49	1
tals	108-83	3.79	270	267	4	3	0	1591.2	1525	726	670	167	20	603	1432	65	1
NG	AVG	AB	R	Н	TB	2B :	3B I	IR RBI	SH	SF HE	BB	S0	SB	CS	SLG	OBP	
	AZL Brewers Beloit West Virginia Brevard Count Huntsville Nashville MILWAUKEE TEXAS BALTIMORE Frederick # Lg Totals als als	AZL Brewers 0-0 Beloit 0-1 West Virginia 8-3 Brevard County 6-3 Huntsville 5-2 Nashville 9-5 Nashville 0-1 MILWAUKEE 13-12 MILWAUKEE 14-7 MILWAUKEE 17-10 MILWAUKEE 17-10 MILWAUKEE 17-10 MILWAUKEE 12-10 MILWAUKEE 13-11 BALTIMORE 6-8 Frederick # 0-0 Norfolk # 1-0 Lg Totals 28-13 als 19-19 als 89-64 tats 10unts 6-3	AZL Brewers 0-0 0.47 Beloit 0-1 12.27 West Virginia 8-3 2.74 Breward County 6-3 2.09 Huntsville 5-2 1.63 Nashville 8-3 2.90 MILWAUKEE 9-5 3.67 MILWAUKEE 0-0 1.88 MILWAUKEE 13-12 3.73 MILWAUKEE 14-7 3.84 MILWAUKEE 14-7 3.84 MILWAUKEE 16-9 3.66 MILWAUKEE 17-10 4.18 MILWAUKEE 17-10 4.18 MILWAUKEE 13-11 3.51 TEXAS 13-11 3.42 BALTIMORE 6-8 5.42 Frederick # 0-0 9.00 Lg Totals 28-13 2.66 als 19-19 4.20 als 89-64 3.69 tats 108-83 3.79	AZL Brewers 0-0 0.47 6 Beloit 0-1 12.27 2 West Virginia 8-3 2.74 26 Brevard County 6-3 2.09 13 Huntsville 5-2 1.63 13 Huntsville 8-3 2.90 13 MILWAUKEE 9-5 3.67 20 MILWAUKEE 0-1 1.88 4 MILWAUKEE 13-12 3.73 30 MILWAUKEE 14-7 3.84 31 MILWAUKEE 14-7 3.84 31 MILWAUKEE 15-10 3.52 33 MILWAUKEE 15-10 3.52 33 MILWAUKEE 15-10 3.52 33 MILWAUKEE 15-10 3.52 33 MILWAUKEE 12-10 4.18 31 MILWAUKEE 15-10 3.51 32 TEXAS 13-11 3.42 33 BALTIMORE 8-11 3.51 32 TEXAS 13-11 3.42 33 BALTIMORE 6-8 5.42 23 Frederick # 0-0 9.00 1 Norfolk # 1-0 3.60 2 2 Lg Totals 28-13 2.66 79 als 19-19 4.20 56 als 89-64 3.69 214 tatis 108-83 3.79 270	AZL Brewers 0-0 0.47 6 6 Beloit 0-1 12.27 2 2 West Virginia 8-3 2.74 26 18 Brevard County 6-3 2.09 13 13 Huntsville 5-2 1.63 13 13 MILWAUKEE 9-5 3.67 20 17 MILWAUKEE 0-1 5.17 3 3 MILWAUKEE 13-12 3.73 30 30 MILWAUKEE 13-12 3.73 30 30 MILWAUKEE 14-7 3.84 4 4 MILWAUKEE 14-7 3.82 33 33 MILWAUKEE 14-7 3.84 31 31 MILWAUKEE 14-1 3.52 33 33 MILWAUKEE 14-1 3.52 33 33 MILWAUKEE 15-10 4.18 31 31 MILWAUKEE 15-10 5.51 32 32 MILWAUKEE 15-10 5.51 5.51 32 32 MILWAUKEE 15-10 5.51 5.51 5.51 MILWAUKEE 15-10 5.51 5.51 MILWAUKEE 15-10 5.51 5.51 5.51 MILWAUKEE 15-10 5.51 5.51 5.51 M	AZL Brewers	AZL Brewers 0-0 0.47 6 6 0 0 0 Beloit 0-1 12.27 2 2 2 0 0 0 West Virginal 8-3 2.74 26 18 0 0 0 Brevard County 6-3 2.09 13 13 0 0 0 Huntsville 5-2 1.63 13 13 0 0 0 MILWAUKEE 9-5 3.67 20 17 0 0 0 MILWAUKEE 13-12 3.73 30 30 1 0 MILWAUKEE 13-12 3.73 30 30 1 0 MILWAUKEE 14-7 3.84 4 4 0 0 0 MILWAUKEE 13-12 3.73 30 30 1 0 0 MILWAUKEE 14-7 3.84 31 31 2 2 MILWAUKEE 14-7 3.84 31 31 2 2 0 0 MILWAUKEE 14-10 3.52 33 33 1 1 MILWAUKEE 14-10 3.52 33 33 1 0 0 MILWAUKEE 14-10 4.18 31 31 0 0 0 MILWAUKEE 15-10 5.56 5.50 0 0 0 0 0 0 0 0 0 0 0 0 0 0 0 0 0	AZL Brewers 0-0 0.47 6 6 0 0 0 0 0 0 0 0 0 0 0 0 0 0 0 0 0	AZL Brewers   0-0   0.47   6   6   0   0   0   19.1     Beloit	AZL Brewers	AZL Brewers	AZL Brewers   O-0   O.47   6   6   0   0   0   19.1   14   3   1	AZL Brewers 0-0 0.47 6 6 0 0 0 19.1 14 3 1 0 Beloit 0-1 12.27 2 2 0 0 0 7.1 12 10 10 2 West Virginia 8-3 2.74 26 18 0 0 1 121.1 100 46 37 5 Brevard County 6-3 2.09 13 13 0 0 0 77.2 54 24 18 4 Huntsville 5-2 1.63 13 13 0 0 0 77.2 54 24 18 4 Huntsville 8-3 2.90 13 13 0 0 0 77.2 54 24 18 4 Huntsville 8-3 2.90 13 13 0 0 0 77.2 53 26 25 4 MILWAUKEE 9-5 3.67 20 17 0 0 0 110.1 103 48 45 8 MILWAUKEE 0-1 5.17 3 3 1 0 0 0 15.2 20 9 9 2 MILWAUKEE 13-12 3.73 30 30 1 0 0 15.2 20 9 9 2 MILWAUKEE 13-12 3.73 30 30 1 0 0 15.2 20 9 9 2 MILWAUKEE 14-7 3.84 31 31 2 2 0 185.0 178 89 79 12 MILWAUKEE 14-7 3.84 31 31 2 2 0 185.0 178 89 79 12 MILWAUKEE 16-9 3.66 33 33 1 1 0 207.1 193 92 81 27 MILWAUKEE 16-10 4.18 31 31 0 0 0 180.2 180 92 84 18 MILWAUKEE 12-10 4.18 31 31 0 0 0 180.2 180 92 84 18 MILWAUKEE 13-11 3.51 32 32 0 0 0 180.2 180 92 84 18 MILWAUKEE 8-11 3.51 32 32 0 0 0 180.2 180 92 84 18 MILWAUKEE 8-11 3.51 32 32 0 0 0 184.1 193 76 70 15 BALTIMORE 6-8 5.42 23 23 0 0 0 184.1 193 76 70 15 BALTIMORE 6-8 5.42 23 23 0 0 0 184.1 193 76 70 15 BALTIMORE 6-8 5.42 23 23 0 0 0 184.1 193 76 70 15 BALTIMORE 6-8 5.42 23 23 0 0 0 184.1 193 76 70 15 BALTIMORE 6-8 5.42 23 23 0 0 0 184.1 193 76 70 15 BALTIMORE 6-8 5.42 23 23 0 0 0 184.1 193 76 70 15 BALTIMORE 6-8 5.42 23 23 0 0 0 184.1 193 76 70 15 BALTIMORE 6-8 5.42 23 23 0 0 0 184.1 193 76 70 15 BALTIMORE 6-8 5.42 23 23 0 0 0 184.1 193 76 70 15 BALTIMORE 6-8 5.42 23 23 0 0 0 184.1 193 76 70 15 BALTIMORE 6-8 5.42 23 23 0 0 0 184.1 193 76 70 15 BALTIMORE 6-8 5.42 23 23 0 0 0 0 184.1 193 76 70 15 BALTIMORE 6-8 5.42 23 23 0 0 0 0 184.1 193 76 70 15 BALTIMORE 6-8 5.42 23 23 0 0 0 0 184.1 193 76 70 15 BALTIMORE 6-8 5.42 23 23 0 0 0 0 184.1 193 76 70 15 BALTIMORE 6-8 5.42 23 23 23 0 0 0 0 184.1 193 76 70 15 BALTIMORE 6-8 5.42 23 23 23 0 0 0 0 184.1 193 76 70 15 BALTIMORE 6-8 5.42 23 23 23 0 0 0 0 184.1 193 76 70 15 BALTIMORE 6-8 5.42 23 23 23 0 0 0 0 184.1 193 76 70 15 BALTIMORE 6-8 5.42 23 23 23 0 0 0 0 184.1 193 76 70 15 BALTIMORE 6-8 5.42 23 23 23 0 0 0 0 5 184.1 193 76 70 15 BALTIMORE 6-8 5.42 25	AZL Brewers 0-0 0.47 6 6 0 0 0 19.1 14 3 1 0 1 Beloit 0-1 12.27 2 2 0 0 0 0 7.1 12 10 10 2 0 West Virginia 8-3 2.74 26 18 0 0 1 121.1 100 46 37 5 8 Brevard County 6-3 2.09 13 13 0 0 0 77.2 54 24 18 4 4 Huntsville 5-2 1.63 13 13 0 0 0 77.2 53 26 25 4 2 MILWAUKEE 8-3 2.90 13 13 0 0 0 77.2 53 26 25 4 2 MILWAUKEE 9-5 3.67 20 17 0 0 0 110.1 103 48 45 8 2 MILWAUKEE 0-0 1.88 4 4 0 0 0 15.2 20 9 9 2 0 MILWAUKEE 13-12 3.73 33 1 0 0 15.2 20 9 9 2 0 MILWAUKEE 13-12 3.73 30 30 1 0 0 15.2 20 9 9 2 0 MILWAUKEE 13-12 3.73 30 30 1 0 0 15.2 20 9 9 2 0 MILWAUKEE 13-12 3.73 33 1 1 0 0 27.0 15.0 78 77 21 5 MILWAUKEE 14-7 3.84 31 31 2 2 0 185.0 178 89 79 12 3 MILWAUKEE 17-10 3.52 33 33 1 1 0 207.1 193 92 81 27 1 MILWAUKEE 16-9 3.66 33 33 0 0 0 204.0 185 86 83 26 0 MILWAUKEE 17-10 4.18 31 31 0 0 0 180.2 180 92 84 18 3 MILWAUKEE 13-11 3.42 33 33 0 0 0 180.1 193 76 70 15 1 EXALT MORE 13-11 3.42 33 33 0 0 0 180.1 193 76 70 15 1 BALTIMORE 6-8 5.42 23 23 0 0 0 184.1 193 76 70 15 1 BALTIMORE 6-8 5.42 23 23 0 0 0 184.1 193 76 70 15 1 BALTIMORE 6-8 5.42 23 23 0 0 0 184.1 193 76 70 15 1 BALTIMORE 6-8 5.42 23 23 0 0 0 180.1 190.0 576 529 136 18 BALS 19-19 420 56 56 50 0 0 0 30.2 1 319 150 141 31 2 BALS 89-64 3.69 214 211 4 3 0 1591.2 1525 726 670 167 20	AZL Brewers   0-0   0.47   6   6   0   0   0   19.1   14   3   1   0   1   4	AZL Brewers   O-0   O.47   6   6   O   O   O   19.1   14   3   1   O   1   4   23	AZL Brewers   O-0   O.47   6   6   0   O   0   19.1   14   3   1   O   1   4   23   2

Last Hit - 6/29/16 at SD w/BAL

.200 424

37 85 142

Last Home Run - 4/29/13 vs. PIT w/MIL

21

#### **DIVISION SERIES**

0 12 42 36

13 149

YEAR	CLUB	W-L	ERA	G	GS	CG	SH0	SV	IP	Н	R	ER	HR	HB	BB	S0	WP	BK
2008	MIL vs. PHI	0-1	0.00	2	1	0	0	0	7.0	4	3	0	0	0	5	4	0	0
2011	MIL vs. ARI	1-0	1.29	2	2	0	0	0	14.0	10	2	2	2	0	3	14	1	0
2015	TEX vs. TOR	1-0	3.60	1	1	0	0	0	5.0	4	2	2	0	0	1	1	0	0
DS To	tals	2-1	1.38	5	4	0	0	0	26.0	18	7	4	2	0	9	19	1	0

#### **LEAGUE CHAMPIONSHIP SERIES**

YEAR	CLUB	W-L	ERA	G	GS	CG	SH0	SV	IP	Н	R	ER	HR	HB	BB	S0	WP	BK
2011	MIL vs. STL	0-1	7.20	1	1	0	0	0	5.0	8	4	4	0	0	5	2	3	0

# WORLD BASEBALL CLASSIC

YEAR	CLUB	W-L	ERA	G	GS	CG	SH0	SV	IP	Н	R	ER	HR	HB	BB	S0	WP	BK
2013	Mexico	1-0	2.70	1	1	0	0	0	3.1	2	1	1	0	0	1	4	0	0

## **GALLARDO'S CAREER TRANSACTIONS**

- Selected by Milwaukee in the 2nd round (46th overall) of the 2004 MLB First-Year Player Draft...signed by Brewers scout Jim Stevenson.
- On 15-day disabled list March 21-April 19, 2008 with a torn lateral meniscus in left knee...
  included rehab assignment with AAA Nashville.
- On 15-day disabled list May 2-Sept. 22, 2008 with a torn ACL in right knee.
- On 15-day disabled list July 6-21, 2010 with a left oblique strain.
- On 15-day disabled list July 31-Aug. 16, 2013 with a strained left hamstring.
- Acquired by Texas from Milwaukee along with cash considerations in exchange for Luis Sardiñas (inf), Corey Knebel (rhp) and Marcos Diplan (rhp), Jan. 19, 2015.
- Signed by Baltimore as a free agent through 2017 with a club option for 2018.
- On 15-day disabled list April 23-June 18, 2016 with right shoulder bicep tendinitis...
   included rehab assignments with High-A Frederick and AAA Norfolk.
- Acquired by Seattle from Baltimore along with cash considerations in exchange for Seth Smith (of) on Jan. 6, 2017.



# **BEN GAMEL (16)**

POSITION: Outfielder
AGE: 24, turns 25 May 17
BATS: Left THROWS: Left

ML SERVICE: 0 years, 42 days

**CONTRACT STATUS:** Signed through 2017.

**ACQUIRED:** Acquired by Seattle from New York (AL) in exchange for Jio Orozco (rhp) and Juan De Paula (rhp) on Aug. 31, 2016

BORN: 5-17-1992, Neptune Beach, FL

**WEIGHT: 187** 

**HEIGHT:** 5'11

GAMEL'S CAREER HIGHS

MOST HITS: 2 - 2 times: last: 10/1/16 vs. OAK

**MOST HOME RUNS:** 1 — 9/12/16 at LAA **MOST RBI:** 2 — 9/12/16 at LAA

**MOST STOLEN BASES: None** 

LONGEST HITTING STREAK:

2 - 10/1 - 2/16

**CAREER GRAND SLAMS: None** 

PRONUNCIATION: Gamel (GAM-uhl)

#### 2016:

- MLB Totals Hit .188 (9x48) with 9 runs, 2 doubles, 1 home run and 5 RBI in 33 games with Seattle (27 G) and New York AL (6 G).
- With Seattle In 27 games with the Mariners, hit .200 (8x40) with 8 runs, 2 doubles, 1 home run and 5 RBI.
- **Welcome** First MLB RBI in Mariners debut, Sept. 2 vs. Los Angeles-AL.
- That's #1 First Major League home run on Sept. 12 at Los Angeles AL in top of 8th inning.
- Score! When reaching base via a hit or a walk (9 hits, 6 walks), scored 9 runs.
- Trade Acquired from New York-AL on Aug. 31 for RHP Jio Orozco, RHP Juan De Paula.
- IL MVP International League MVP after batting .308 (149x483) with 26 doubles, 6 home runs, 51 RBI and 19 stolen bases in 116 games with AAA Scranton/Wilkes-Barre (NYY).
- With Scranton/Wilkes-Barre Hit .308 (149x483) with 80 runs, 26 doubles, 5 triples, 6 home runs, 51 RBI, 19 stolen bases, a .365 on-base mark and a .420 slugging percentage in 116 games with AAA Scranton/Wilkes-Barre (New York AL).
- Yankees Review Made his MLB debut on May 6 vs. Boston with New York...in 6 games with the Yankees, hit .125 (1x8) with 1 run, 1 walk and 1 strikeout.
- **PERSONAL:** Benjamin Joseph Gamel...graduate of Bishop Kenny High School (FL)... drafted by New York-AL in the 10th round of the 2010 MLB First-Year Player Draft...was committed to play at Florida State University, prior to signing with New York-AL.
- CAREER: Made his Major League debut with New York-AL in 2016 after spending his entire minor league career with New York-AL (2010-2016)...has played all three outfield positions during his minor league career, primarily left and center field.
- 2010: Pro debut with GCL Yankees, batting .280 (7x25) with 3 runs and 1 double in 7 games.
  2011: Spent entire season with A Staten Island, hitting .289 (55x190) with 19 doubles and 2 home runs in 55 games...named to New York-Penn League's Mid-Season All-Star team.
- 2012: Spent season with A Charleston, batting .306 (136x444) with 56 runs, 23 doubles, 5 triples, 2 home runs and 61 RBI in 110 games...led club in hits, RBI and total bases (175).
- 2013: Split season between A Tampa and AA Trenton, hitting a combined .261 (115x431) with 55 runs, 32 doubles, 4 triples, 4 home runs and 54 RBI in 112 games...ranked 5th among Yankees minor leaguers in stolen bases (22x27, 81.5%)...began season with A Tampa...led Tampa in triples (40) and stolen bases (21), T1st in doubles (28)...promoted to AA Trenton on Aug. 15...helped Trenton win Eastern League Championship by hitting .533 (8x15) with 3 RBI during the playoffs...hit a walk-off single in the bottom of the 10th inning of Trenton's 6-5 win over Binghamton in G1 of the Eastern League Division Series on Sept. 4...following the season was named by MiLB.com as an Organization All-Star.
- 2014: Spent season with AA Trenton, batting .261 (142x544) with 58 runs, 31 doubles, 3 triples, 2 home runs and 51 RBI in 131 games...led team in hits (142), doubles (31) and total bases (185)...Eastern League Mid-Season All-Star...led IL in at-bats, T3rd in hits.
- 2015: Hit .300 (150x200) and set career highs in runs (77), triples (14), home runs (10) and RBI (64) in 129 games with AAA Scranton/Wilkes-Barre...led International League in triples and outfield assists (13), 2nd in slugging (.472) and total bases (236), T2nd in runs, 3rd in hits (150) and OPS (.830) and T3rd in extra-base hits (52)...named the International League "Rookie of the Year" and an International League Postseason All-Star...played for Leones del Caracas of Venezuelan Winter League, batting .253 (22x87) with 4 doubles, 3 home runs and 15 RBI in 25 games.

**POSTSEASON EXPERIENCE:** None.

# **GAMEL'S PLAYING RECORD**


YEAR	CLUB	AVG	G	AB	R	Н	TB	2B	3B	HR	RBI	SH	SF	HB	BB	S0	SB	CS	SLG	OBP
2010	GCL Yankees	.280	7	25	3	7	8	1	0	0	0	0	0	0	3	8	1	2	.320	.357
2011	Staten Island	.289	55	190	20	55	82	19	1	2	30	0	3	3	24	50	7	2	.432	.373
2012	Charles	.306	110	444	56	136	175	23	5	2	61	0	5	4	23	71	19	10	.394	.342
2013	Tampa	.272	96	364	50	99	144	28	4	3	49	3	7	1	48	77	21	5	.396	.352
	Trenton	.239	16	67	5	16	23	4	0	1	5	1	0	0	4	18	1	0	.343	.282
2014	Trenton	.261	131	544	58	142	185	31	3	2	51	1	3	2	36	88	13	5	.340	.308
2015	Scranton/W-B	.300	129	500	77	150	236	28	14	10	64	1	3	1	46	108	13	5	.472	.358
2016	Scranton/W-B	.308	116	483	80	149	203	26	5	6	51	1	4	2	43	94	19	8	.420	.365
	NEW YORK-AL	.125	6	8	1	1	1	0	0	0	0	1	0	0	1	1	0	0	.125	.222
	SEATTLE	.200	27	40	8	8	13	2	0	1	5	2	0	0	5	15	0	0	.325	.289
Minor	Lg Totals	.288	660	2617	349	754	1056	160	32	26	311	7	25	13	227	514	94	37	.404	.345
ML To	tals	.188	33	48	9	9	14	2	0	1	5	3	0	0	6	16	0	0	.292	.278

# MLB Rehab Assignment

# **GAMEL'S CAREER TRANSACTIONS**

- Selected by New York-AL in the 10th round of the 2010 MLB First-Year Player Draft.
- Acquired by Seattle from New York-AL in exchange for Jio Orozco (rhp) and Juan De Paula (rhp).

		ROWN MARINERS
F	Players born or rais	sed in the state of Washington (36)
PLAYER	YEARS	WASHINGTON STATE TIE
Jamie Allen	1983	Born in Yakima/Davis (Yakima) HS
Larry Andersen	1981-82	Raised in Bellevue/Interlake HS/Bellevue CC
Floyd Bannister	1979-82	Raised in Seattle/Kennedy (Burien) HS
Karl Best	1983-86	Born in Aberdeen/Kent-Meridian HS
Bud Black	1981	Mark Morris (Longview) HS/Lower Columbia JC
Willie Bloomquist	2002-08, 2014-15	Born in Bremerton/South Kitsap HS
Mike Blowers	1992-95, 97, 99	Bethel HS/Tacoma CC/Univ. of Washington
Jeremy Bonderman		Pasco HS
Mike Campbell	1987-89	Born in Seattle/Newport (Bellevue) HS
Dave Edler	1980-83	Eisenhower (Yakima) HS/WSU
Jason Ellison	2007	South Kitsap High School (Port Orchard)
Steve Gajkowski	1998	Newport High School (Bellevue)
Dave Heaverlo	1980	Born in Ellensburg/Moses Lake HS/Central
Tom House	1977-78	Born in Seattle
Brian Hunter	1999 1999-2001	Fort Vancouver HS Blanchet HS/Edmonds CC
Tom Lampkin Tom Niedenfuer	1989-2001	Redmond HS/WSU
Eric O'Flaherty	2006-08	Born in Walla Walla/Walla Walla HS
John Olerud	2000-08	Born in Seattle/Interlake HS/WSU
Tyler Olson	2015	Born in Spoake/University HS/Gonzaga Univ.
Shawn O'Malley	2015-	Born in Richland/Southridge HS
Casev Parsons	1981	Born in Wenatchee/Gonzaga HS/Gonzaga Univ.
Ken Phelps	1983-88	Born in Seattle/Ingraham HS/WSU (1 year)
Erik Plantenberg	1993-94	Born in Renton/Newport (Bellevue) HS
Robert Ramsay	1999-2000	Born in Vancouver/MTN View HS/WSU
Adrian Sampson	2016	Born in Redmond/Skyline HS/Bellevue CC
Aaron Sele	2000-01, 2005	North Kitsap HS/WSU
Richie Sexson	2005-08	Prairie High School (Brush Prairie)
Sean Spencer	1999	Born in Seattle/South Kitsap HS/UW
Russ Swan	1990-93	Kennewick HS/Spokane Falls CC
Rick Sweet	1982-83	Born in Longview/Mark Morris HS/Gonzaga Univ.
Matt Tuiasosopo	2008-10	Born in Bellevue/Woodinville HS
Dave Wainhouse	1993	Mercer Island HS/Washington State
Bob Wells	1994-98	Born in Yakima/Eisenhower HS/Spokane Falls CC
Sean White	2007, 2009-10	Born in Pullman/Mercer Island HS/Univ. of Washington
Ron Wright	2002	Kamiakin, HS



# **TUFFY GOSEWISCH (7)**

**POSITION:** Catcher

AGE: 33, turns 34 on Aug. 17
BATS: Right THROWS: Right HEIGHT: 5-11 WEIGHT: 200

ML SERVICE: 2 years, 154 days

**CONTRACT STATUS:** Signed through 2017

ACQUIRED: Claimed off waivers from Atlanta on Jan. 26, 2017

PRONUNCIATION: Gosewisch (GOHS-uh-wish)

#### 2016:

- Totals Hit .156 (14x90) with 8 runs, 1 double, 1 triple, 3 home runs and 7 RBI in 33 games with Arizona.
- Back in the Bigs Recalled to Arizona on July 1...hit safely in 3 of his first 5 games, going 5-for-16 with 1 run, 1 home run and 3 RBI.
- AAA Reno Began season with AAA Reno, where he hit .342 (68x199) with 33 runs, 13 doubles, 1 triple, 9 home runs and 26 RBI in 58 games.
- Leaderboard At time of recall

## **GOSEWISCH's CAREER HIGHS**

MOST HITS: 3 — 4 times, last 5/7/15 vs. SD w/ARI MOST HOME RUNS:

1 — 5 times, last 8/12/16 at BOS w/ARI MOST RBI: 4 — 5/7/15 vs. SD w/ARI MOST STOLEN BASES: 1 — 2 times, last 5/20/15 at MIA w/ARI LONGEST HITTING STREAK: 6 — 5/16-23/15 w/ARI CAREER GRAND SLAMS: None

- (7/1), in Pacific Coast League, ranked 4th in batting (.342) and 7th in on-base (.399).
- Streaking Recorded an 11-game hitting streak with Reno, May 31-June 14, batting .467 (21x45) with 10 runs, 5 doubles, 1 triple, 1 home run and 7 RBI.
- **Hit Parade** Hit safely in 44 of 59 games with Reno, including five 3-hit games and 15 2-hit games (20 total multi-hit games).
- **PERSONAL:** James Benjamin Gosewisch...resides in Phoenix, AZ, with wife, Kyleyn, and daughter, Everleigh...graduated from Horizon (AZ) HS in 2001...had his number 2 retired by Horizon HS in March 2016...attended Arizona State University from 2002-05... semifinalist for Johnny Bench Award as a junior and senior (2004-05)...brother, Chip, also played at ASU from 1996-99 and spent 2 seasons in the Angels farm system (1999-2000).
- CARÉER: In parts of four Major League seasons with Arizona (2013-16), is a career .199 (78x392) hitter with 24 runs, 17 doubles, 1 triple, 5 home runs and 30 RBI in 126 career games...selected by Philadelphia in the 11th round of the 2005 MLB First-Year Player Draft out of Arizona State University; signed by Phillies scout Therron Brockish...made his Major League debut with Arizona on Aug. 1, 2013 at Texas.
- 2005: Made his professional debut with Short-A Batavia...appeared in only 10 games due to a right elbow contusion...hit .237 (9x38) with 2 runs, 1 double and 5 RBI.
- 2006: In 95 games with High-A Clearwater, batted .252 (77x305) with 32 runs, 14 doubles, 9 home runs and 39 RBI in 95 games.
- 2007: Named to the South Atlantic League midseason All-Star team...spent the entire season with A Lakewood, where he hit .224 (76x339) with 52 runs, 24 doubles, 2 triples, 5 home runs and 45 RBI...played with Peoria in the Arizona Fall League.
- 2008: Played in 102 games with High-A Clearwater...hit .218 (72x330) with 38 runs, 19 doubles, 1 triple, 3 home runs and 34 RBI.
- 2009: Split the season between AA Reading and AAA Lehigh Valley...began the year with AA Reading, where he hit .244 (50x205) with 16 runs, 17 doubles, 1 home run and 20 RBI in 60 games...promoted to Lehigh Valley on Aug. 14...appeared in 16 games with Lehigh Valley, batting .200 (11x55) with 6 runs, 3 doubles and 1 RBI... hit .318 (14x44) in 11 games with Scottsdale in the AFL.
- 2010: Spent the entire season with AA Reading, batting .241 (75x311) with 46 runs, 22 doubles, 1 triple, 9 home runs and 32 RBI in 97 games.
- 2011: Hit .247 (91x369) with 19 doubles, 13 home runs and 66 RBI in 109 games with AA Reading.
  2012: Was a non-roster invitee to Philadelphia's Major League Spring Training camp for the 5th straight season...began the season with AAA Lehigh Valley, batting .192 (41x213) with 22 runs, 13 doubles, 4 home runs and 20 RBI in 65 games...acquired by Toronto from Philadelphia in exchange for cash considerations on July 31...appeared in 24 games with AAA Las Vegas and hit .277 (23x83) with 9 runs, 8 doubles, 1 triple, 1 home run and 8 RBI.

2013: Made his Major League debut with Arizona on Aug. 1 at Texas and recorded his first ML hit (single) in the 8th inning off of Neal Cotts...hit .178 (8x45) with 1 run, 2 doubles and 3 RBI in 14 games over two stints with Arizona...notched his first ML RBI with a sacrifice fly against Roy Halladay on Aug. 25 at Philadelphia...Pacific Coast League midseason All-Star selection...in 72 games with AAA Reno, hit .284 (71x250) with 30 runs, 20 doubles, 1 triple, 7 home runs and 33 RBI...threw out 51.1% (23x45) of would-be basestealers with Reno...played in 16 games with Licey in the Dominican Winter League.

2014: In his first full Major League season, batted .225 (29x129) with 6 runs, 8 doubles, 1 home run and 7 RBI in 41 games with Arizona...hit his first ML home run off of Jason Hammel on April 22 at Chicago-NL...went 3-for-7 with 1 RBI vs. Clayton Kershaw and was 2-for-6 with 1 double against Madison Bumgarner.

2015: Limited to just 38 games due to a season-ending knee injury...sustained a torn right ACL on May 27 at St. Louis...underwent surgery to repair the injury on June 5 in Phoenix (performed by Dr. Gary Waslewski...in 38 games with the Diamondbacks, hit .211 (27x128) with 9 runs, 6 doubles, 1 home run and 13 RBI...threw out 34.5% (10x29) of attempted basestealers...made his first career Opening Day start...recorded a careerhigh 4 RBI on may 7 vs. San Diego; went 3-for-4 with 3 doubles and 4 RBI.

**POSTSEASON EXPERIENCE: None.** 

#### **GOSEWISCH's PLAYING RECORD**

YEAR	CLUB	AVG	G	AB	R	Н	TB	2B	3B	HR	RBI	SH	SF	HB	BB	S0	SB	CS	SLG	OBP
2005	Batavia	.237	10	38	2	9	10	1	0	0	5	0	0	0	0	0	2	6	.263	.275
2006	Clearwater	.252	95	305	32	77	118	14	0	9	39	2	2	1	0	6	24	55	.387	.318
2007	Lakewood	.224	92	339	52	76	119	24	2	5	45	2	4	0	3	7	29	69	.351	.296
2008	Clearwater	.218	102	330	38	72	102	19	1	3	34	4	4	2	1	5	31	44	.309	.292
2009	Reading	.244	60	205	16	50	70	17	0	1	20	3	0	0	1	7	14	34	.341	.314
	Lehigh Valley	.200	16	55	6	11	14	3	0	0	1	0	0	0	0	0	2	13	.255	.228
2010	Reading	.241	97	311	46	75	126	22	1	9	32	5	0	0	0	5	49	67	.405	.353
2011	Reading	.247	109	369	41	91	149	19	0	13	66	3	6	4	6	8	20	61	.404	.295
2012	Lehigh Valley	.192	65	213	22	41	66	13	0	4	20	0	1	0	0	5	9	42	.310	.241
	Las Vegas	.277	24	83	9	23	36	8	1	1	8	1	1	0	1	3	9	17	.434	.365
2013	Reno	.284	72	250	30	71	114	20	1	7	33	0	4	1	1	1	17	40	.456	.327
	ARIZONA	.178	14	45	1	8	10	2	0	0	3	1	1	0	0	0	0	8	.222	.174
2014	ARIZONA	.225	41	129	6	29	40	8	0	1	7	0	0	0	0	0	3	24	.310	.242
2015	ARIZONA	.211	38	128	9	27	36	6	0	1	13	0	1	2	1	1	8	23	.281	.261
2016	Reno	.342	58	199	33	68	110	13	1	9	26	1	0	0	0	4	15	30	.553	.399
	ARIZONA	.156	33	90	8	14	26	1	1	3	7	1	0	0	0	1	7	22	.289	.224
Minor	Lg Totals	.246	800	2697	327	664	1034	173	7	61	329	21	22	8	13	51	221	478	.383	.313
ML To	tals	.199	126	392	24	78	112	17	1	5	30	2	2	2	1	2	18	77	.286	.237

# MLB Rehab Assignment

#### **GOSEWISCH'S CAREER TRANSACTIONS**

- Selected by Philadelphia in the 11th round of the 2005 MLB First-Year Player Draft...
   signed by Phillies scout Therron Brockish.
- Acquired by Toronto from Philadelphia in exchange for cash considerations, July 31, 2012.
- Signed by Arizona as a minor league free agent, Nov. 4, 2012.
- On 60-day disabled list May 28, 2015-end of season with a torn right ACL.
- Claimed off waivers by Atlanta from Arizona, Nov. 18, 2016.
- Claimed off waivers by Seattle from Atlanta, Jan. 26, 2017.

#### **TIES**

In the 38-year history of the franchise, the Mariners have ended two games in a tie: June 2, 1980 at Detroit (3-3 in 12 innings) and April 29, 1981 at Minnesota (7-7 in 8 innings). Both games ended prematurely due to rain.

#### WHAT'S IN A NAME?

**Tuffy Gosewisch** is one of three players to go by the first name "Tuffy" to appear in the Majors...he joins Charles "Tuffy" Stewart, who played in 11 games over two seasons with the Chicago Cubs from 1913-1914 and Karl "Tuffy" Rhodes, who compiled a 6-year MLB career with Houston, Chicago-NL and Boston from 1990-1995 (*Baseball-Reference*).



# **MITCH HANIGER (17)**

**POSITION:** Outfielder

AGE: 26 BORN: 12-23-90 in Mountain View, CA

BATS: Right THROWS: Right HEIGHT: 6-2 WEIGHT: 210

ML SERVICE: 48 days

CONTRACT STATUS: Signed through 2017

**ACQUIRED:** In trade from Arizona along with Jean Segura (inf) and Zac Curtis (lhp) in exchange for Taijuan Walker (rhp) and Ketel Marte

HANIGER's

CAREER HIGHS

**MOST HITS:** 

3 - 2 times, last: 9/18/16 vs. LAD w/ARI

**MOST HOME RUNS:** 

1 — 5 times, last: 10/1/16 vs. SD w/ARI

**MOST RBI:** 

3 - 2 times, last: 9/15/16 vs. LAD w/ARI

**MOST STOLEN BASES: None** 

LONGEST HITTING STREAK:

4 - 2 times, last: 9/12-15/16 w/ARI

**CAREER GRAND SLAMS: None** 

(inf) on Nov. 23, 2016

PRONUNCIATION: Haniger (HAN-ih-ger)

#### 2016:

- Totals Hit .229 (25x109) with 9 runs, 2 doubles, 1 triple, 5 home runs and 17 RBI in 34 games with Arizona.
- Quite the Debut Made his Major League debut with Arizona on Aug. 16 vs. New York-NL...went 2-for-4 with 1 run, 1 double, 1 triple and 3 RBI, the most XBH and RBI by a D-backs player in his ML debut...recorded his first Major League hit with a triple off Noah Syndergaard in the bottom of the 6th inning.
- Year to Remember Named the Diamondbacks Minor League Player of the Year after batting .321 (147x458) with 79 rups 34 doubles 5 triples 25 home rups
  - 79 runs, 34 doubles, 5 triples, 25 home runs, 94 RBI and 12 stolen bases in 129 games with AA Mobile and AAA Reno...named to the Southern League midseason All-Star team.
- Leading the Way At the time of his selection by Arizona (8/16), among Minor League leaders, ranked T5th in extra-base hits (60), 7th in OPS (1.011) and 11th in RBI (86).
- PERSONAL: Mitchell Evan Haniger...graduated from Archbishop Mitty HS (CA)...attended Cal Poly San Luis Obispo for three years...earned Big West Freshman of the Year honors in 2010, batting .326 (58x178) with 15 doubles, 1 triple, 7 home runs and 46 RBI in 46 games...led the team in doubles (14), triples (2) and home runs (6) as a sophomore in 2011...named Big West Conference Player of the Year as a junior in 2012 after batting .346 (73x211) with 18 doubles, 1 triple, 13 home runs and 64 RBI in 56 games...his brother, Jason, was the Pirates' 19th-round pick in 2008 draft out of Georgia Tech... his cousins play professional baseball: Alex Balog is a pitcher in the Rockies' organization and Nik Balog is an infielder in the independent leagues.
- CAREER: Has played parts of 5 minor league seasons with the Brewers (2012-14) and Diamondbacks (2014-16) organizations...selected by New York-NL in the 31st round of the 2009 MLB First-Year Player Draft but did not sign...selected by Milwaukee in the 1st round (38th overall) of the 2012 Draft; signed by Brewers scout Dan Huston...made his Major League debut with Arizona on Aug. 16, 2016 vs. New York-NL.
- 2012: Began his professional career with A Wisconsin, batting .286 (14x49) with 9 runs, 4 doubles, 1 home run and 8 RBI in 14 games...sustained a partial tear to the posterior cruciate ligament (PCL) in his right knee on July 5 and missed the remainder of the season.
- 2013: Entered the season as the 10th-best prospect and best outfield arm in the Brewers organization (Baseball America)...hit .297 (43x145) with 5 home runs and 25 RBI in 41 games with A Wisconsin before being promoted to High-A Brevard County...batted .250 (82x328) with 6 home runs and 43 RBI in 88 games with Brevard County.
- 2014: Tabbed as the No. 3 prospect in Milwaukee organization by Baseball America before the season...started the year with AA Huntsville, where he hit .255 (62x243) with 10 home runs and 34 RBI in 67 games...after being acquired by Arizona from Milwaukee on July 31, appeared in 4 games with the AZL Diamondbacks, batting .200 (3x15) with 1 home run and 4 RBI... in 8 games with AA Mobile, hit .333 (8x24) with 3 doubles and 5 RBI.
- 2015: In 55 games with AA Mobile, hit .281 (43x153) with 10 doubles, 1 triple, 1 home run and 19 RBI...finished the season with advanced-A Visalia, batting .332 (67x202) with 40 runs, 16 doubles, 3 triples, 12 home runs and 36 RBI in 49 games.

**POSTSEASON EXPERIENCE:** None.

AWARDS: Diamondbacks Minor League Player of the Year (2016).

#### HANIGER'S PLAYING RECORD

YEAR	CLUB	AVG	G	AB	R	Н	TB	2B	3B	HR	RBI	SH	SF	HB	BB	S0	SB	CS	SLG	OBP
2012	Wisconsin	.286	14	49	9	14	21	4	0	1	8	0	1	1	7	13	1	0	.429	.379
2013	Wisconsin	.297	41	145	24	43	74	12	2	5	25	0	5	3	25	24	7	0	.510	.399
	Brevard County	.250	88	328	52	82	130	24	3	6	43	0	1	4	32	68	2	2	.396	.323
2014	Huntsville	.255	67	243	41	62	101	7	1	10	34	2	3	4	19	41	4	0	.416	.316
	AZL D-Backs	.200	4	15	4	3	7	1	0	1	4	0	0	0	1	6	0	0	.467	.250
	Mobile	.333	8	24	5	8	11	3	0	0	5	0	1	2	3	4	0	0	.458	.433
2015	Mobile	.281	55	153	23	43	58	10	1	1	19	0	3	2	16	32	4	4	.379	.351
	Visalia	.332	49	202	40	67	125	16	3	12	36	0	5	2	17	39	8	2	.619	.381
2016	Mobile	.294	55	197	21	58	91	14	2	5	30	0	1	8	30	37	4	3	.462	.407
	Reno	.341	74	261	58	89	175	20	3	20	64	1	6	5	39	62	8	1	.670	.428
	ARIZONA	.229	34	109	9	25	44	2	1	5	17	0	1	1	12	27	0	0	.404	.309
Minor	Lg Totals	.290	455	1617	277	469	793	111	15	61	268	3	26	31	189	326	38	12	.490	.370
ML To	tals	.229	34	109	9	25	44	2	- 1	5	17	0	1	1	12	27	0	0	.404	.309

#### HANIGER'S CAREER TRANSACTIONS

- Selected by New York-NL in the 31st round of the 2009 MLB First-Year Player Draft but did not sign.
- Selected by Milwaukee in the 1st round (38th overall) of the 2012 MLB First-Year Player Draft...signed by Brewers scout Dan Huston.
- Acquired by Arizona from Milwaukee along with Anthony Banda (lhp) in exchange for Gerardo Parra (of), July 31, 2014.
- Acquired by Seattle from Arizona along with Jean Segura (inf) and Zac Curtis (lhp) in exchange for Taijuan Walker (rhp) and Ketel Marte (inf), Nov. 23, 2016.


#### MARINERS PITCHERS WHO HAVE BATTED

Joe Saunders flew out to center field to end game in the 11th inning on June 29, 2013 vs. Chicago (NL)...he was the first Mariners pitcher to get an at-bat in a non-NL city game since Mike Schooler batted in the 13th inning at Boston on Aug. 11, 1990:

**OPPOSING** 

DATE	PITCH	ER C	PP.	PITC	HER		INN.	RESULT	OF AB	
4/24/87	Moore	а	t OAK	Rodr	iguez		9	Reached	on FC	
4/20/90	Holmai	n a	t OAK	Otto	Ŭ		9	Reached	on Erro	r
8/11/90	School	er v	s. BOS	Irvine	9		13	Grounde	d Out	
6/29/13	Saunde	ers v	s. CHI	Park	er		11	Flied out	to CF	
	MA	RINERS	PLAYE	RS W	HO H	<b>IAVE</b>	<b>PITC</b>	HED		
Date	Player	Орр.	Score	IP	н	R	ER	HR	BB	so
6/26/83	Castillo	vs. TOR	9-17	2.2	8	7	7	3	3	2
5/28/00	Mabry	at TB	4-14	0.2	3	2	2	0	1	0
7/6/08	Burke (L)	vs. DET	1-2	1.0	1	1	1	0	0	0
6/12/15	Sucre	at HOU	0-10	1.0	1	0	0	0	0	0
8/15/15	Sucre	at BOS	10-22	1.0	5	3	3	1	0	0
7/29/16	Sardinas	at CHC	1-12	1.0	0	0	0	0	0	0
*Does not	include Inter	league play.								

Н	OME RUNS FF	ROM BOTH SIDES	OF PLATE
Player	Date	HR #1	HR #2
Larry Milbourne	7/15/78 vs. CLE	LH vs. Mike Paxton	RH vs. Don Hood
Donnie Scott	4/29/85 vs. MIL	LH vs. Rollie Fingers	RH vs. Ray Searage
David Segui	4/1/98 vs. CLE	LH vs. Jaret Wright	RH vs. Paul Assenmacher
Justin Smoak	9/25/12 at LAA	LH vs. Zack Greinke	RH vs. Scott Downs



# **GUILLERMO HEREDIA (5)**

**POSITION:** Outfielder

AGE: 26 BORN: 1-31-1991 in Matanzas, Cuba

BATS: Right THROWS: Left HEIGHT: 5-10 WEIGHT: 180

ML SERVICE: 0 years, 54 days

**CONTRACT STATUS:** Signed through 2017

ACQUIRED: Signed as a Major League free agent on Mar. 1, 2016 PRONUNCIATION: Guillermo (gee-YAIR-mo) Heredia (her-ED-dee-uh)

#### 2016:

- MLB Totals Hit .250 (23x92) with 12 runs, 3 doubles, 1 home run, 12 RBI, and .349 on-base mark in 45 games.
- MLB Debut Recalled from AAA Tacoma on July 29 and was 0-for-1 in his MLB debut that day at Chicago-NL.
- A First Recorded his first career Major League hit and RBI off of David Price on Aug. 2 vs. Boston...finished the game 1-for-4 with 1 run and 1 RBI.

## HEREDIA'S CAREER HIGHS

MOST HITS: 3 — 8/9/16 vs. DET
MOST HOME RUNS: 1 — 8/6/16 vs. LAA
MOST RBI: 2 — 2 times, last 10/2/16 vs. OAK
MOST STOLEN BASES: 1 — 9/20/16 vs. TOR
LONGEST HITTING STREAK:
2 — 8/31-9/1/16

**CAREER GRAND SLAMS: None** 

- Goodbye Baseball First MLB home run in 3rd inning on Aug. 6 vs. Los Angeles-AL.
- Minors Hit .340 (36x106) with 21 runs, 5 doubles, 1 triple, 2 home runs, 13 RBI, 7 walks, .385 on-base mark in 26 games with AAA Tacoma...in AA Jackson, hit .293 (60x205) with 39 runs, 7 doubles, 2 triples, 2 home runs, 34 RBI and a .405 on-base mark in 58 games.

PERSONAL: Guillermo Molina Heredia...in six seasons with Matanzas in the Serie Nacional Cuban League, hit .285 (336x1177) with 231 runs, 57 doubles, 15 triples, 23 home runs and 121 RBI in 374 games...appeared at all three outfield positions (CF–171; LF–1; RF–1) for Matanzas, compiling a .987 fielding percentage (9 E, 415 TC), while recording 19 assists in his career...appeared in 6 games in the 2013 World Baseball Classic for Cuba.

CAREER: Played six seasons in Cuba before making his U.S. debut in 2016.

2009: Made his debut at the age of 18 with Matanzas in the Serie Nacional Cuban League... appeared in 67 games, batting .290 (42x145) with 11 doubles, 2 home runs and 16 RBI.

**2010:** Hit .235 (54x230) with 7 doubles, 3 triples, 4 home runs and 19 RBI in 81 games.

**2011:** Career year with Matanzas, batting .343 (125x364) with 91 runs, 19 doubles, 9 triples, 10 home runs, 52 RBI, a .439 on-base percentage and a .527 slugging percentage...won Gold Glove award in center field (.977 fielding percentage with 9 assists) in 96 games.

2012: In 68 games, hit .265 (65x245) with 9 doubles, 6 home runs and 24 RBI.

2013: Hit .255 (49x192) with 11 doubles, 1 home run and 9 RBI in 61 games...also appeared in the World Baseball Classic for Cuba, batting .167 (3x18) with 2 runs, 1 RBI and 2 walks.

2014: Recorded just one plate appearance with Matanzas...went 1-for-1 with 1 RBI.

2015: Did not play professional baseball in 2015 after defecting from Cuba in early 2015... After his defection, Heredia trained in Miami.

**POSTSEASON EXPERIENCE: None.** 

# **HEREDIA'S PLAYING RECORD**

YEAR	CLUB	AVG	G	AB	R	Н	TB	2B	3B	HR	RBI	SH	SF	HB	BB	S0	SB	CS	SLG	OBP
2009	Matanzas	.290	67	145	18	42	59	11	0	2	16	2	2	0	10	29	0	3	.407	.331
2010	Matanzas	.235	81	230	40	54	79	7	3	4	19	8	3	0	19	32	3	7	.343	.290
2011	Matanzas	.343	96	364	91	125	192	19	9	10	52	12	3	13	51	38	3	7	.527	.439
2012	Matanzas	.265	68	245	43	65	94	9	1	6	24	4	2	13	34	21	10	5	.384	.381
2013	Matanzas	.255	61	192	39	49	67	11	2	1	9	10	0	10	27	23	4	4	.349	.376
2014	Matanzas	1.000	1	1	0	1	1	0	0	0	1	0	0	0	0	0	0	0	1.000	1.000
2016	Jackson	.293	58	205	39	60	77	7	2	2	34	1	9	9	36	32	2	5	.376	.405
	Tacoma	.312	35	138	27	43	57	6	1	2	13	1	2	4	12	15	3	0	.413	.378
	SEATTLE	.250	45	92	12	23	29	3	0	1	12	1	0	2	12	15	1	1	.315	.349
Minor	Lg Totals	.300	93	343	66	103	134	13	3	4	47	2	11	13	48	47	5	5	.391	.395
Cuban	Lg Totals	.285	374	1177	231	336	492	57	15	23	121	36	10	36	141	143	20	26	.418	.376
ML To	tals	.250	45	92	12	23	29	3	0	1	12	1	0	2	12	15	1_	1	.315	.349

# HEREDIA'S CAREER TRANSACTIONS



# **FELIX HERNANDEZ (34)**

**POSITION: Right-Handed Pitcher** 

AGE: 30, turns 31 April 8 BORN: 4-8-86 in Valencia, Venezuela BATS: Right THROWS: Right HEIGHT: 6-3 WEIGHT: 225

ML SERVICE: 11 years, 60 days

**CONTRACT STATUS:** Signed through 2019

ACQUIRED: Signed as a non-drafted free agent July 4, 2002 by Mariners scouts Bob Engle, Pedro Avila and Emilio Carrasquel

#### 2016:

- The Totals Went 11-8 with a 3.82 ERA (65 ER, 153.1 IP) with 122 strikeouts and 65 walks in 25 starts.
- For Openers Made his 9th career Opening Day start April 4 at Texas...holds the club record for Opening Day starts (9), consecutive starts (8), wins (6) and strikeouts (68).

## **HERNANDEZ'S CAREER HIGHS**

MOST STRIKEOUTS: 15 – 6/8/14 at TB LOW-HIT GAME: 0 - 8/15/12 vs. TB (Perfect Game) LONGEST WINNING STREAK:

> 9 — 2 times; last 6/23-8/27/12 LONGEST LOSING STREAK: 5 — 2 times; last 8/17-9/27/13 MOST INNINGS PITCHED:

9.0 - 23 times: last 5/27/15 vs. TB

- He's Our Leader Became the Mariners all-time leader in strikeouts (4/23 at LAA) and wins (5/9 vs. TB)...joined Colorado's Jorge de la Rosa as the only active pitchers who hold their respective club record for career wins and career strikeouts.
- 10 Recorded his 10th win of the season on Sept. 5 vs. TEX...has recorded at least 10 wins in 10 of his last 11 seasons, including each of his last 8 seasons...the streak of 8 consecutive seasons with at least 10 wins is currently tied for the 3rd-longest active streak in the Majors...trails only John Lackey (13) and Zack Greinke (9), while tied with David Price...it is the longest such streak in club history, ahead of Jamie Moyer (7) and Randy Johnson (6).
- **Pride of Venezuela** Tossed 6.0 innings on Opening Day on April 4 at Texas to give him 2,268.1 IP in his MLB career, the most by a Venezuelan-born pitcher, passing Freddy Garcia (2,264.0)...Felix holds the all-time record for most strikeouts by a Venezuelan (2,264) and his 154 wins rank 2nd (Freddy Garcia, 156).
- April to Remember Went 2-2 with 1.38 ERA (5 ER, 32.2 IP) in 5 starts in the month of April...during the month he limited opponents to a .165 (19x115) average...his 1.38 ERA is the 2nd-lowest in club history in the month of April, trailing only Floyd Bannister's 1.21 ERA in April in 1980...his .165 average was also 2nd-lowest in April in club history, trailing only Hisashi Iwakuma's .160 opponent average set in 2013.
- Dime Struck out season-best 10 batters April 10 vs. Oakland, his 35th career double-digit strikeout game, 2nd-most in club history (R. Johnson, 94).
- Six Up, Six Down Struck out 6 consecutive batters Aug. 15 at Los Angeles-AL...
  six consecutive strikeouts are T2nd-most in club history (also: Taijuan Walker, Charlie
  Furbush & Rafael Soriano), trailing Mark Langston (7)...Felix is the first pitcher in club
  history to accomplish this feat twice.
- DL Stint Placed on the 15-day disabled list on June 1 (retroactive to May 28) with a right calf strain...activated on July 20...marked his first trip to the DL since 2008.
- Ranked At the time of his DL stint (6/1), among American League leaders, ranked 8th in in ERA (2.86) and T8th in opponent's average against (.217).
- Rehab Recap Made his first rehab start with Short-A Everett on July 10 vs. Spokane, allowing 3 runs on 6 hits in 3.2 innings (2 BB, 6 SO)...earned the win on July 15 vs. Colorado Springs with AAA Tacoma, allowing 1 run on 5 hits over 5.2 innings (1 BB, 7 SO).
- After DL After being activated from 15-day DL on July 20, was 7-4 with a 4.48 ERA (45 ER, 90.1 IP) with 69 strikeouts in 15 starts...Seattle went 10-5 in those 15 starts.
- Since '09 Over last 8 seasons is 115-73 with 2.92 ERA and 1,671 strikeouts in 255 starts. PERSONAL: Felix Abraham Hernandez...resides during the off-season in Valencia, VZ and Bellevue, WA with wife Sandra, daughter, Mia, and son, Jeremy...older brother, Moises, is a minor league pitching coach in Mariners organization...graduated from Unidad Educativa Jose Austre in July 2002...named to the provisional roster for Venezuela for the World Baseball Classic in 2006, 2009, 2013 and 2017.

#### **HERNANDEZ** (continued)

CAREER: Is 154-109 with a 3.16 ERA in 359 career starts since making debut on Aug. 4, 2005...ERA is 2nd-lowest among active starters (Kershaw-2.37)...spent entire pro career in Mariners organization...6-time All-Star (2009, 2011-2015)...2-time AL ERA champ (2010 - 2.27, 2014 - 2.14)...since his debut season in 2005, ranks 1st with 2,264 strikeouts... one of 4 active pitchers with 300+ career starts whose starts have all been with one club: Hernandez - SEA (359), Verlander - DET (352), Weaver - LAA (322) and Cain - SF (308)... is 115-73 with a 2.92 ERA and 1,671 strikeouts in 255 starts since 2009, rankings 1st in innings, 2nd in ERA and 4th in strikeouts during that time frame...became the Mariners all-time leader in strikeouts on April 23, 2016 at Los Angeles-AL (previous: Randy Johnson, 2,162)...became the club's all-time winningest pitcher on May 9, 2016 vs. Tampa Bay (previous: Jamie Moyer, 145)...holds club Opening Day records for starts (9), consecutive starts (8), wins (6) and strikeouts (68)...is the only pitcher in MLB history (since 1900) with 9 Opening Day starts before turning 30...there are 2 pitchers with 8 Opening Day starts before turning 29: Bert Blyleven and Dwight Gooden.

2002: Pitched with Aguirre in the Venezuelan Summer League.

2003: Started season with Everett...finished 5th in Northwest League with 73 strikeouts in 55.0 IP...made 2 starts with Wisconsin,

striking out 18 batters in 14 innings to end the season...Northwest League All-Star.

2004: With A Inland Empire and AA San

Antonio finishing a combined 14-4, with 2.95 ERA and 172 strikeouts...named to Cal League All-Star team...promoted to San Antonio June 30...played for World Team in 2004 All-Star Futures Game... Mariners Minor League Pitcher of the Year. 2005: Recorded 10 quality starts in first 12 MLB appearances...did not allow an extrabase hit until his fifth Major League start (Aug. 30, 30.0 innings, 112 batters faced)... became the first pitcher to begin his ML career with such a streak since Kip Gross went 121 batters faced without allowing an extra-base hit from April 21, 1990-July 4, 1991...recalled from AAA Tacoma and made ML debut Aug. 4 at Detroit at age 19.118...debut made him just the third 19-year-old to debut as a starting pitcher since 1984 (also: Dwight Gooden, 4/7/84, and Todd Van Poppel, 9/11/91)... was youngest player to appear in Major League game in 2005...also the youngest player to make his ML debut as a starting pitcher since Britt Burns (CWS) on Aug. 5, 1978...first ML win in second start Aug. 9 vs. MIN, tossing 8.0 shutout innings... struck out 11 Aug. 15 vs. KC becoming first teenager to fan 10 or more in game since Dwight Gooden in 1984...before Gooden, it was Bert Blyleven (1970)...PCL Rookie of the Year and PCL Pitcher of the Year with Tacoma...did not pitch June 14-July 10 due to right shoulder bursitis.

2006: Began season as only teenager on Opening Day roster at 19 years, 360 days... T6th in AL with 176 strikeouts...was 3rd in AL with 8.29 K/9.0 IP...first career shutout Aug. 28 vs. LAA (2-0); at 1 hour, 51 minutes was shortest game in Safeco Field history.

# MARINERS ALL-TIME PITCHING LEADERS

**Felix** became the Mariners all-time leader in strikeouts (2,264) and wins (154) in 2016...also ranks 1st club history in innings (2,415.2), starts (359) and quality starts (240).

(2,4	15.2), starts (359) and quality starts (	240).
Rk.	Mariners Pitcher	K's
1.	Felix Hernandez2.	264
2.	Randy Johnson2.	162
3.	Jamie Moyer1,	
4.	Mark Langston1,	
5.	Mike Moore	
-		
Rk.		ins
1.	Felix Hernandez	
2.	Jamie Moyer	
3.	Randy Johnson	
4.	Freddy Garcia	
5.	Mark Langston	74
Rk.	Mariners Pitcher Innii	nas
1.	Mariners Pitcher Innii Felix Hernandez 241	15.2
2.	Jamie Moyer209	
3.	Randy Johnson183	
4.	Mike Moore145	
5.	Mark Langston119	
Rk.	Marinare Ditcher Sta	arte
1.	Mariners Pitcher Sta Felix Hernandez	350
2.	Jamie Moyer	333
3.	Randy Johnson	266
4.	Mike Moore	
5.	Mark Langston	
J .	Mark Langston	173
Rk.		arts
1.	Felix Hernandez	359
2.	Jamie Moyer	323
3.	Randy Johnson	266
4.	Mike Moore	217
5.	Mark Langston	173
	Additional Mariners Rankings	
Cate	egory Rank # Next Up	
Gan	mes 2nd 359 Jeff Nelson (43)	2)

11

Randy Johnson (19)

Shutouts 2nd

2007: Led team in strikeouts (165), 2nd in wins (14) and 3rd in innings (190.1) despite spending time on 15-day DL with a strained right elbow...recorded 12 strikeouts April 2, Opening Day vs. OAK...was Majors first Opening Day pitcher to strike out at least 12 batters without allowing a run since Bob Gibson (STL) in 1967...4th pitcher since 1900 to start and win an Opening Day game before his 21st birthday...recorded 9th one-hitter in club history April 11 at BOS...left game April 18 vs. MlN with tightness in his right elbow... was 2-1, 1.56 ERA prior to DL stint; was 12-6, 4.09 in 26 starts following return from DL.

2008: Led Mariners in wins (9), starts (31), innings (200.2), strikeouts (175), and ERA (3.45)... among AL pitchers, ranked T8th in ERA (3.45), 9th in strikeouts (175) and 7th in K/9.0 IP (7.8)...had 2nd-lowest run support average (3.86) in the AL...recorded 500th career strikeout June 11 at TOR (R. Barajas)...among pitchers who debuted since 1900, at 22 years, 64 days, he was 6th-youngest to reach 500 career K's and youngest since D. Gooden (20 years, 294 days) in 1985...became first Mariners pitcher to hit home run with grand slam off Johan Santana June 23 at Shea Stadium; first pitcher to hit grand slam off a Cy Young Award winner since Steve Carlton off the Dodgers' Fernando Valenzuela on May 16, 1984...tied club record with 3 straight starts with 0 earned runs (5/31 vs. DET, 6/6 at BOS & 6/11 at TOR).


2009: Finished 2nd in AL Cy Young race (Z. Greinke)...2009 Seattle Sports Pro Star of the Year award...winner of Luis Aparicio Award as best Venezuelan in MLB...led AL with .792 winning %...among AL leaders in wins (T1st), ERA (2nd), starts (T2nd), innings pitched (3rd), strikeouts (4th) and K/9.0 IP (7th)...joined Roy Halladay as only AL pitchers to rank in top 5 in each of three pitching Triple Crown categories (W-ERA-K)...recorded quality starts in 24 of his last 25 starts, going 15-2, 1.98 ERA (40 ER, 182.0 IP) from May 24-end of season...ERA over that stretch was tops in MLB...followed a Mariners loss in 23 of 34 starts, going 15-4, 2.46 ERA (44 ER, 161.0 IP) in those games...set Mariners record for wins by RHP...AL Pitcher of the Month for June (3-0, 0.94) and Sept. (6-0, 1.52)...first pitcher in club history to earn two honors in same season...tied for ML lead and set club record with 1.99 ERA (28 ER, 126.2 IP) in 18 road starts...selected to his first All-Star game...was 23 years, 97 days on All-Star Tuesday, becoming 5th-youngest Mariners All-Star and youngest player in 2009 ASG...tossed 22.0 straight scoreless innings April 17-May 4...went 2-0 with a 0.00 ERA (0 ER, 8.2 IP) in 2 G/1 GS for Venezuela in 2009 WBC.

2010: Won AL Cy Young Award, garnering 21 of 28 first-place votes...joined Randy Johnson (1995) as only Mariners to win the Cy Young...went 13-12 with a 2.27 ERA (63 ER, 249.2 IP), 232 strikeouts and 30 quality starts...named Sporting News AL Pitcher of the Year... set a then-Mariners record for ERA (2.27), bettering the previous mark of 2.28 by Randy Johnson in 1997, and recorded the most strikeouts by a RHP in club history...2nd pitcher in club history to lead A.L. in ERA (Randy Johnson, 1995)...led AL in ERA (2.27), IP (249.2), quality starts (30), opponent batting average (.212), T1st in starts (34), 2nd in strikeouts (232), 3rd in complete games (6), T3rd in shutouts (1), 7th in K/BB ratio (3.31), 7th in K/9.0 IP (8.36) and T4th in opponent GIDP (25)...threw 209 scoreless "frames" (inning in which he appeared and was not charged with any runs); was most in Majors and most since Randy Johnson posted 252 in 1999...allowed 1 or fewer runs in 236 of 256 innings in which he appeared (92.2%)...finished season with single-season club record 25 consecutive starts pitching into at least the 7th inning...had 232 strikeouts, 8th-most in club history...had lowest run support average in A.L. at 3.10...in 12 losses, received 7 total runs of support (runs when he was in game)...Mariners scored 1 or fewer runs in 10 of 34 starts, and 2 or fewer runs 15 times...had 1.53 ERA (19 ER, 112.0 IP) in 15 starts following All-Star break... recorded a quality start in 30 of 34 starts, setting club record...led A.L. with 15 starts in which he allowed 1 or fewer runs in at least 7.0 innings, most by A.L. pitcher since Pedro Martinez (15 in 2000) and Roger Clemens (19 in 1997)...recorded 1,000th career strikeout Aug. 25 at BOS (6th inning, D. Ortiz)...at 24 years, 139 days old, became 4th-youngest pitcher in MLB history to reach 1,000 career K's...threw 2-hit shutout June 30, becoming first pitcher to throw a shutout at new Yankee Stadium...recorded CG 2-hitter in 1-0 loss Sept. 23 at TOR; 4th 2-hit CG loss in club history and 2nd in a 1-0 game (also: G. Abbott, 9/1/81)...threw 9.0 innings in 3 consecutive starts (6/19 vs. CIN, 6/24 vs. CHI, 6/30 at NYY), but only 2 counted as complete games...recorded 4th CG July 10 vs. NYY...was his 3rd consecutive complete game against NYY (9/18/09, 6/30/10, 7/10/10), becoming first pitcher to do this since Jaime Navarro (1990-91 w/MIL)...tallied 4 strikeouts in 8th inning June 3 vs. MIN; became 3rd Mariners pitcher to do so (last: Kaz Sasaki, 4/4/03 at TEX).

2nd in 2009 and 2014, 4th in

2011: Ranked amongst A.L. leaders in complete games (5, T2nd), strikeouts (222, 4th), IP (233.2, 6th), starts (33, T6th), K/9.0 IP (8.55, 7th), quality starts (22, T7th), ERA (3.47, 16th) and wins (14, T13th)...recorded 3rd consecutive 200-strikeout season (222 in '11, 232 in '10, 217 in '09), becoming one of only 2 pitchers over the last 20 seasons with a trio of 200-strikeout seasons at 25 years or younger (Kerry Wood -1998, 2001, 2002)...had string of 30 straight starts of at least 6.0 IP (dating back to 5/13/10) snapped April 16 at KC (5.0 IP)... left final start Sept. 24 at TEX after being hit by a line drive on right forearm (3.1 IP); snapped a streak of 23 straight 6.0+ IP starts, May 17-Sept. 18... recorded three starts with 10+ strikeouts and zero walks (5/22 at SD - 13 K, 7/5 at OAK - 10 K, 8/7 at LAA - 12 K) to tie the single-season club record with Randy Johnson (1995)...CG victory Opening

HERNANDEZ (continued)



Day April 1 at OAK (9.0,5,2,2,0,5,HR)...was first OD CG since Ben Sheets in 2007 and 9.0 IP CG by A.L. pitcher since Bartolo Colon in 2002...first AL OD performance since Rick Rhoden to record a CG win (9.0 IP) with zero walks (4/5/88 NYY vs. MIN)...recorded career W#77 June 2 vs. Tampa Bay, setting franchise record for wins by RHP (passing Freddy Garcia)...recorded 9 strikeouts Aug. 31 vs. LAA to move into 2nd place (1,264) in club record books for strikeouts (passing Jamie Moyer)...since 1900, is one of just 9 pitchers to record at least 172 starts prior to turning 25; joined Bert Blyleven, Christy Mathewson, Walter Johnson, Larry Dierker, Catfish Hunter, Dwight Gooden, Bob Feller and Hal Newhouser on exclusive list.

2012: Led A.L. in shutouts (5), ranked 2nd in innings pitched (232.0) and complete games (5), 3rd in strikeouts (223) and strikeout-to-walk ratio (3.98), 5th in ERA (3.06), T5th in quality starts (21), 9th with 8.65 K/9.0 IP and T13th in wins (13)...threw 23rd perfect game in MLB history Aug. 15 vs. Tampa Bay in a 1-0 victory...7th perfect game in MLB history to be decided in 1-0 game, and first in A.L. since 1984...named Mariners recipient for Roberto Clemente Award and Marvin Miller Man of the Year...one of 10 finalists for Hutch Award...led Majors and set Mariners record with 5 shutouts (6/28 vs. BOS, 7/14 vs. TEX, 8/4 at NYY, 8/15 vs. TB, 8/27 at MIN)...posted 4th consecutive season with 200.0 innings, 200 strikeouts, 30 starts and a sub 3.50 ERA...first pitcher since Roger Clemens (1986-89) to record 4 consecutive 200-strikeout seasons through age 26 season...first pitcher since Dwight Gooden to record at least 230 GS through age 26 season...went 9-0 with a 1.40 ERA (17 ER, 109.0 IP) with 5 shutouts, 100 strikeouts and a .183 opp avg (70x383) over a 14-start stretch June 17-Aug. 27...went 4-0 with a 1.08 ERA (5 ER, 41.2 IP) and 3 shutouts in 5 August starts to be named the A.L. Pitcher of the Month...all three shutouts were by 1-0 score, becoming the third pitcher in MLB history with three 1-0 shutouts in a calendar month: Carl Hubbell (July 1933) and Dick Rudolph (Aug. 1916)...recorded four 1-0 shutouts (of his MLB-leading 5 shutouts); third pitcher during divisional era (since 1969) to have four wins with the score 1-0 in a single season (all CG shutouts), joining Hall of Famers Fergie Jenkins (1974) and Bert Blyleven (1976)...led Majors with 17 starts allowing 1 or fewer runs (Greinke, 16)... pitched at least 7.0 innings in a 22 of his 33 starts, ranking 2nd in the AL (David Price had 23 starts of 7.0+ IP)... allowed 2 or fewer runs in 21 of 33 starts, tied for 2nd-most among AL starters (David Price, 22)...finished with 2ndlowest run support average in A.L. at 3.65...recorded 12 starts allowing 1 or fewer runs in 8.0+ innings (8-0, 0.45 ERA, 4 ND)...retired 32 consecutive batters from Aug. 10-15, one off John Montague's club record...tied for A.L. lead with 11 no-decisions, posting a 2.45 ERA (21 ER, 77.0 IP)...had MLB-leading four no-decisions allowing 1 or fewer runs in 8.0+ IP, tied for most in a single season dating back to 1918...tossed shutout Aug. 4 vs. New York (AL) at Yankee Stadium (9.0,2,0,0,2,6); became 3rd pitcher (joining Jim Palmer & Billy Hoeft) since 1930 with 2 ShO allowing 2 hits or fewer at Yankee Stadium (also: 6/30/10)...recorded first 1-0 shutout by visiting pitcher at Yankee Stadium (new or old) since Greg Swindell Sept. 6, 1988...made 5th career Opening Day start March 28 vs. Oakland in Japan (4th consecutive).

2013: Among A.L. starters, ranked 3rd in strikeout-to-walk ratio (4.70), 5th in strikeouts (216), 5th in K/9.0 IP (9.51), 6th in ERA (3.04), 7th in WHIP (1.131), 7th in opponent OPS (.644) and T9th in quality starts (22)...5th consecutive season with 200+ innings and 200+ strikeouts...tied for 2nd in A.L. with 20 starts allowing 2 or fewer runs...strung together a career-high 24.0 inning scoreless streak July 8-26, tied for 5th-longest in club history... struck out 10 batters in 4.0 innings Sept. 22 at LAA, becoming the first pitcher in more than 100 years to post a double-digit strikeout total in a game in which he recorded no more than 12 outs...last pitcher to do this was Smoky Joe Wood (Boston-AL), 10 strikeouts in 4.0 relief IP at CLE 7/17/1909...did not pitch from Sept. 3-21 with a strained oblique...tied for A.L. lead with 15 Ultra Quality Starts (7.0 IP, 2 or fewer runs allowed)... recorded 100th career victory April 22 at HOU, becoming 6th-youngest pitcher to earn 100 wins among players who began career since divisional play began in 1969...only 5 pitchers reached 100 wins at younger age than Hernandez (27 years, 14 days old): Dwight Gooden (24.215), Bert Blyleven (25.076), Fernando Valenzuela (26.162), Don Gullett (26.199), Vida Blue (26.361)...made sixth career Opening Day start April 1 at Oakland (7.2,3,0,0,1,8)...tied R. Johnson for most career (6) and consecutive (5) OD starts among Mariners pitchers.

2014: 15-6, 2.14 ERA (56 ER, 236.0 IP) with 248 strikeouts in 34 starts (27 quality starts)... claimed his second AL ERA title (Chris Sale, 2.17)...starting pitcher for A.L. in All-Star game in Minneapolis (scoreless inning, 2 K)...second pitcher in club history to be named A.L. starting pitcher, joining Randy Johnson (1995 & 1997)...first Venezuelan pitcher to start an All-Star game...2.14 ERA was lowest by A.L. pitcher since Pedro Martinez recorded a 1.74 mark in 2000...set single-season ERA club record lowering the mark he already held of 2.27 set in 2010...Cy Young Finalist (2nd place)...MLBPA Players Choice Award (AL Most Outstanding Pitcher)...Sporting News American League All-Star (Starting Pitcher of the Year)...Rawlings® Gold Glove Finalist...Roberto Clemente Award (Seattle nominee)...Fred Hutch Award Nominee (community service award)...finished 2nd in Cy Young voting (76% of votes) and 10th in MVP...led A.L. in WHIP at 0.915, the lowest by A.L. pitcher since Pedro Martinez in 2000 (0.737)...set Mariners single-season WHIP record...amongst A.L. leaders in ERA (1st, 2.14), Opponent Batting Average (1st, .200), Innings (2nd, 236.0), Starts (T1st, 34), Strikeouts (4th, 248), Wins (T8th, 15), Strikeoutto-Walk Ratio (4th, 5.39), Strikeouts per 9.0 IP (5th, 9.46)...set MLB record with 16 consecutive starts allowing 2 or fewer runs in 7.0 or more innings May 18-August 11

#### 8-YEAR DOMINATION

Over the last 8 seasons Felix has combined to go 115-73 with a 2.92 ERA and 1,671 strikeouts in 255 starts...has 2nd-lowest ERA by any starter since 2009, and his 184 quality starts are tied with Clayton Kershaw for the most in baseball:

# Innings Pitched since 2009 (MLB): 1. Felix Hernandez, SEA........... 1749.1

2.	James Shields, TB/KC/SD/CWS	1739.2
3.	Justin Verlander, DET	1739.0
4.	Cole Hamels, PHI/TEX	1671.1
5.	David Price, TB/DET/T0R/B0S	1657.2
Lov	vest ERA since 2009 (MLB):	
1.	Clayton Kershaw, LAD	2.24
2.	Felix Hernandez, SEA	2.92
3.	Madison Bumgarner, SF	2.99
4.	Chris Sale, CWS	3.00
5.	Cliff Lee, PHI/SEA/TEX	3.01
Stri	keouts since 2009 (MLB):	

Stri	keouts since 2009 (MLB):
1.	Clayton Kershaw, LAD1,818
2.	Max Scherzer, DET/WAS1,815
3.	Justin Verlander, DET1,720
4	Felix Hernandez SEA 1 671

5.

Cole Hamels, PHI/TEX ......1,604

fewer runs in AL leading 25 starts (Kluber 2nd with 23)...Mariners were 22-12 when Felix started on the mound...posted an 8-4 record and 2.10 ERA in 19 starts following a Mariners team loss...recorded a 1.88 ERA in 13 no-decisions (2.09 run support

(old mark, 13 by Tom Seaver in 1971)...led

Majors with 22 such starts (7.0 or more IP, 2

or fewer runs), next closest AL pitcher was

Corey Kluber (19)...recorded 6th straight

season with 200+ strikeouts and 200.0 IP;

tied for 3rd-longest streak in MLB history

behind Tom Seaver (9, 1968-76), Roger

Clemens (7, 19867-92), Walter Johnson (7,

1910-16)...posted 4th-lowest ERA for A.L.

pitcher in a season of 230.0 or more innings since the advent of Designated Hitter in 1973, behind Yankees Ron Guidry (1.74 in 1978), Toronto's Roger Clemens (2.05 in 1997) and Baltimore's Jim Palmer (2.09 in 1975)...first pitcher with 215 or more strikeouts in at least 6 consecutive seasons since Randy Johnson (1997-2002)...only pitcher in baseball history with 200+ strikeouts with 75 or fewer walks in at least 6 consecutive seasons...AL Pitcher of the Month (June)...allowed 2 or

average in no-decisions)...ranked 6th in A.L. in overall WAR (2nd amongst pitchers) at 6.2...selected to play in his 5th All-Star game, tying Randy Johnson for most All-Star game appearances by Mariners pitcher...struck out career-high 15 batters June 8 at TB...12th time in club history that a pitcher had 15+ strikeouts, first since Randy Johnson had 15 on July 11, 1998 vs. LAA; Johnson (17), Mark Langston (2x) and Mike Moore (1)...made 300th career start (all with the Mariners) Sept. 13 vs. OAK; joined Jamie Moyer (323) as only pitchers in club history with 300+ starts...only active pitcher to make 300+ starts with current team...ejected for first time in his career May 12 vs. TB (Mark Ripperger)...had 1,951 strikeouts, tied for 4th-most by a pitcher before turning 29 (Sam McDowell-2,156, Walter Johnson-2,117, Bert Blyleven-2,082,

#### SINCE HIS DEBUT...

Since his Major League debut Aug. 4, 2005, Felix has been one of the top pitchers in the Majors...the following are rankings by pitchers with at least 100 GS since his debut:

Strike	eouts:	
1.	Felix Hernandez	2,264
2.	Justin Verlander	2,190
3.	Cole Hamels	2,122
4.	CC Sabathia	2,039
5.	James Shields	1,977
Innin	gs Pitched:	
1.	Felix Hernandez	2415.2
2.	Justin Verlander	2327.2
3.	James Shields	2294.1
4.	CC Sabathia	2272.0

Cole Hamels......2214.1

Amos Rusie-1,951)...made 7th career Opening Day start March 31 at LA Angels; 6th time in club history a starter recorded 10+ strikeouts on Opening Day (2nd time by Felix).

5.

2015: Went 18-9 with 3.53 ERA (79 ER, 201.2 IP) with 191 strikeouts and 58 walks in 31 starts...among American League leaders in wins (T3rd), shutouts (2, T1st), quality starts (20, T8th), strikeouts (191, 8th), K/9.0 IP (8.52, 9th), innings (13th), ERA (14th), opponent OPS (.682, 14th), & opponent average (.240, 16th)...won 18 games, becoming the third Mariners pitcher to post multiple 18 win seasons with the club, joining Randy Johnson (3) & Jamie Moyer (2)...tied for MLB lead with 2 shutouts...since debut season in 2005, 11 shutouts are most in A.L. and trail only Roy Halladay (14), Clayton Kershaw (12) and Cliff Lee (12)...won 18 games, his 7th straight season with at least 10 wins and ninth 10+-win season in career...his 7 straight seasons with at least 10 wins is T5th-longest among active pitchers: Mark Buehrle (15, 2001-c), John Lackey (12, 2003-c), James Shields (9, 2007-c), Zack Greinke (8, 2008-c) and David Price (7, 2009-c)...had 201.2 innings, his 8th

straight 200.0 IP season, T1st since 2008 (J. Shields)...eight 200.0 inning seasons are most in club history (J. Moyer, 7 & R. Johnson, 6)...was 4-1 with a 2.74 ERA (13 ER, 42.2 IP) with 40 strikeouts in last 6 starts of season...2-3 with 8.48 ERA (27 ER, 28.2 IP) in his previous 5 starts (July 29-Aug. 21)...had four starts in which he allowed 7+ earned runs (10, Aug. 15 at BOS; 8 June 12 at HOU; 7 July 29 vs. ARI & 7 June 1 vs. NYY)...those four starts accounted for 32 of the 79 earned runs allowed on the season...selected to play in his 6th All-Star game, setting Mariners record for All-Star game appearances by a pitcher (Randy Johnson, 5)...trails only Ken Griffey Jr. (10), Ichiro (10) and Edgar Martinez (7) for most All-Star selections in a Mariners uniform...recorded his 2,000th career strikeout May 10 vs. Oakland, the 4th-youngest to reach milestone...ranks 61st on all-time strikeout list with 2,142, 4th among active players...set Mariners career record for innings pitched April 29 at Texas, passing Jamie Moyer (who finished with 2,093 innings with Seattle)...

#### Venezuelan Pride

Felix is one of two pitchers from Venezuela to win the Cy Young (also: Johan Santana in 2004 & 2006)...among pitchers born in Venezuela, he ranks near the top of several pitching categories:

# Game Started: 1. Felix Hernandez 359 2. Freddy Garcia 357 3. Carlos Zambrano 302 4. Johan Santana 284

# Strikeouts: 1. Felix Hernandez 2,264 2. Johan Santana 1,988 3. Carlos Zambrano 1,637 4. Freddy Garcia 1.621

#### 

1.	Freddy Garcia156
2.	Felix Hernandez154
3.	Johan Santana 139
4.	Carlos Zambrano132
5.	Wilson Alvarez102

Wins:

#### **HERNANDEZ** (continued)

became Venezuelan strikeout king, passed Johan Santana (1,988), May 4 at LAA...tied career high winning 5 consecutive starts April 18-May 10...7-game win streak Sept. 28, 2014-May 10, 2015, T3rd-longest winning streak in career...struck out 8 straight batters faced over two starts April 18 vs. Texas (last 4 batters) & April 24 vs. Minnesota (first 4)... first time by Mariners pitcher since Arthur Rhodes (8, May 4-8, 2002) and by starter since Mark Langston (8, Sept. 22-28, 1986)...was 5-0 with 1.83 ERA (7 ER, 34.1 IP) with 34 strikeouts in 5 starts against Texas...first A.L. pitcher to start 5 or more games against an opponent in one season and win all of them while posting an ERA below 2.00 since 1985, when Bert Blyleven, pitching for both Indians & Twins, went 5-0 with a 1.40 ERA in 5 starts vs. Texas...against the A.L. West, was 11-3 with 2.87 ERA (35 ER, 109.2 IP) in 17 starts...recorded 10 strikeouts in season-opening win over the Angels...3rd career OD start with 10+ strikeouts...joins Hall of Famers Randy Johnson (4), Pedro Martinez (3) and Bob Gibson (3) as only pitchers with 3+ OD starts with 10+ strikeouts...recorded his 131st career win May 10 vs. OAK, moving ahead of J. Moyer for 2nd in Mariners history (currently 2nd with 143 wins trailing R. Johnson - 145)...had 5 starts with 7.0+ scoreless frames; 3rd-most in AL behind Dallas Keuchel (7) & Scott Kazmir (6)...recorded pair of double-digit strikeouts: 4/18 vs. TEX (12) & 4/6 vs. LAA (10)...34 career starts with 10+ strikeouts, 2nd-most in club history trailing Randy Johnson who had 94 doubledigit strikeout games in his Mariners career...made 8th career Opening Day start April 6 vs. LA Angels...earned win allowing 1 run (HR to Mike Trout in 1st inning) on 2 hits in 7.0 innings...struck out 10 batters...is 6-1, 1.49 ERA (11 ER, 66.1 IP) in his 9 career Opening Day starts...has 8 consecutive OD starts (2009-2016), the longest active streak in Majors...holds club records for Opening Day starts (9), consecutive starts (8), wins (6) and strikeouts (68).

#### **POSTSEASON EXPERIENCE:** None.

WORLD BASEBALL CLASSIC: Played with Venezuela in the 2009 World Baseball Classic... went 2-0 with a 0.00 ERA and 11 strikeouts in 2 G/1 GS...did not allow a run in 8.2 IP... struck out 7 in 4.2 IP in start against Puerto Rico...on the Venezuelan provisional roster for the 2013 and 2017 World Baseball Classic.

AWARDS: AL All-Star: 2009, 2011, 2012, 2013, 2014 (starter), 2015...Cy Young: 2010... Sporting News AL Pitcher of the Year: 2010, 2014...AL Pitcher of the Month: June 2009, September 2009, August 2012, June 2014...AL Player of the Week: Aug. 20, 2012, June 2-8, 2014...Mariners MVP Pitcher by the Seattle Chapter of the BBWAA (2008, 2009, 2010, 2011, 2012, 2014, 2015)...PCL Rookie of the Year (2005)...PCL Pitcher of the Year (2005)... Mariners Minor League Pitcher of the Year (2005)...Luis Aparicio Award (2009)...Seattle Pro Sports Star of the Year (2009) and Sports Story of the Year (2010, 2012).

#### MAJOR LEAGUE BASEBALL PERFECT GAMES

**Felix Hernandez** recorded the 23rd perfect game in Major League history Aug. 15, 2012 in a 1-0 victory over the Tampa Bay Rays at Safeco Field...it was the first perfect game in Mariners history, and the 4th no-hitter (3 individual, 1 combined).

AME	RICAN	LEAG	JE I	(14)
-----	-------	------	------	------

Pitcher	Date	Score
Felix Hernandez	08-15-2012	SEA 1, TB 0
Philip Humber	04-21-2012	CWS 4, SEA 0
Dallas Braden	05-09-2010	OAK 4, TB 0
Mark Buehrle	07-23-2009	CWS 5, TB 0
David Cone	07-18-1999	NYY 6, MON 0
David Wells	05-17-1998	NYY 4, MIN 0
Kenny Rogers	07-28-1994	TEX 4, CAL 0
Mike Witt	09-30-1984	CAL 1, TEX 0
Len Barker	05-15-1981	CLE 3, TOR 0
Catfish Hunter	05-08-1968	OAK 4, MIN 0
Don Larsen	10-08-1956	NYY 2, BRK 0*
Charlie Robertson	04-30-1922	CWS 2, DET 0
Addie Joss	10-02-1908	CLE 1, CWS 0
Cy Young	05-05-1904	BOS 3, PHI 0
* Game 5, 1956 World	Series	

#### **NATIONAL LEAGUE (9)**

Pitcher	Date	Score
Matt Cain	06-13-2012	SF 10, HOU 0
Roy Halladay	05-29-2010	PHI 1, FLA 0
Randy Johnson	05-18-2004	ARI 2, ATL 0
Dennis Martinez	07-28-1991	MON 2, LAD 0
Tom Browning	09-16-1988	CIN 1, LAD 0
Sandy Koufax	09-09-1965	LAD 1, CHI 0
Jim Bunning	06-21-1964	PHI 6, NYM 0
Monte Ward	06-17-1880	PRO 5, BUF 0
Lee Richmond	06-12-1880	WOR 1, CLE 0

## HERNANDEZ'S PLAYING RECORD

YEAR	CLUB	W-L	ERA	G	GS	CG	SH0	SV	IP	Н	R	ER	HR	НВ	BB	S0	WP	BK
2003	Everett	7-2	2.29	11	7	0	0	0	55.0	43	17	14	2	8	24	73	7	0
	Wisconsin	0-0	1.93	2	2	0	0	0	14.0	9	4	3	1	0	3	18	0	0
2004	Inland Empire	e 9-3	2.74	16	15	0	0	0	92.0	85	31	28	5	8	26	114	6	0
	San Antonio	5-1	3.30	10	10	1	1	0	57.1	47	23	21	3	4	21	58	2	2
2005	Tacoma	9-4	2.25	19	14	1	0	0	88.0	62	24	22	3	3	48	100	2	2
	SEATTLE	4-4	2.67	12	12	0	0	0	84.1	61	26	25	5	2	23	77	3	0
2006	SEATTLE	12-14	4.52	31	31	2	1	0	191.0	195	105	96	23	6	60	176	11	0
2007	SEATTLE	14-7	3.92	30	30	1	1	0	190.1	209	88	83	20	3	53	165	7	1
2008	SEATTLE	9-11	3.45	31	31	2	0	0	200.2	198	85	77	17	8	80	175	8	1
2009	SEATTLE ★	+19-5	2.49	34	34	2	1	0	238.2	200	81	66	15	8	71	217	*17	1
2010	SEATTLE	13-12	*2.27	34	+34	6	1	0	*249.2	194	80	63	17	8	70	232	14	1
2011	SEATTLE ★	14-14	3.47	33	33	5	0	0	233.2	218	99	90	19	7	67	222	12	1
2012	SEATTLE ★	13-9	3.06	33	33	5	*5	0	232.0	209	84	79	14	12	56	223	13	2
2013	SEATTLE ★	12-10	3.04	31	31	0	0	0	204.1	185	74	69	15	3	46	216	13	0
2014	SEATTLE ★	15-6	*2.14	34	+34	0	0	0	236.0	170	68	56	16	5	46	248	18	0
2015	SEATTLE ★	18-9	3.53	31	31	2	2	0	201.2	180	80	79	23	9	58	191	10	0
2016	SEATTLE	11-8	3.82	25	25	0	0	0	153.1	138	76	65	19	10	65	122	6	0
	Everett #	0-0	7.36	1	1	0	0	0	3.2	6	3	3	0	0	2	6	0	0
	Tacoma #	1-0	1.59	1	1	0	0	0	5.2	5	1	1	1	0	1	7	0	0
Minor	Lg Totals	31-10	2.62	60	50	2	1	0	315.2	257	103	92	15	23	125	376	17	4
ML Totals		154-109	3.16	359	359	25	11	0	2415.2	2157	946	848	203	81	695	2264	132	7

<sup>★</sup> All-Star \* Led League + Tied for League Lead

BATTING	AVG	AB	R	Н	TB	2B	3B	HR	RBI	SH	SF	HB	BB	S0	SB	CS SL	G OBP
Career	.093	43	3	4	8	1	0	1	7	7	0	0	2	20	0	0 .18	6 .133

Last Hit - 6/23/12 at SD

Last Home Run - 6/23/2008 at NYM (Grand Slam off Johan Santana)

## **ALL-STAR GAME**

YEAR	CLUB, SITE	W-L	ERA	G	GS	CG	SH0	SV	IP	Н	R	ER	HR	HB	BB	S0	WP	BK
2009	AL, St. Louis	0-0	0.00	1	0	0	0	0	1.0	0	0	0	0	0	0	0	0	0
2011	AL, Arizona					Di	id Not F	itch										
2012	AL, Kansas City					Di	id Not P	itch										
2013	AL, New York (NL)	0-0	0.00	1	0	0	0	0	1.0	1	0	0	0	0	0	0	0	0
2014	AL, Minnesota	0-0	0.00	1	1	0	0	0	1.0	1	0	0	0	0	0	2	1	0
2015	AL, Cincinnati	0-0	0.00	1	0	0	0	0	1.0	0	0	0	0	0	0	1	0	0
ASG To	otals	0-0	0.00	4	1	0	0	0	4.0	2	0	0	0	0	0	3	1	0

## WORLD BASEBALL CLASSIC

YEAR	CLUB	W-L	ERA	G	GS	CG	SH0	SV	IP	Н	R	ER	HR	HB	BB	S0	WP	BK
2000	Venezuela	2-0	0.00	2	1	Λ	Λ	n	8.2	5	n	n	n	n	6	11	n	0

## HERNANDEZ'S CAREER TRANSACTIONS

- Signed as a non-drafted free agent July 4, 2002 by Mariners scouts Bob Engle, Pedro Avila and Emilio Carrasquel.
- On 15-day disabled list April 23 (retro to April 19)-May 15, 2007 with a strained right elbow.
- On 15-day disabled list July 1 (retro to June 23)-July 11, 2008 with a sprained left ankle.
- Signed 5-year contract extension through 2014, Jan. 22, 2010.
- Signed 7-year contract extension through 2019, Feb. 13, 2013.
- On 15-day disabled list June 1 (retro to May 28)-July 20, 2016 with a right calf strain...
   included rehab assignment to short-A Everett and AAA Tacoma.

## **MOST SEASONS IN A MARINERS UNIFORM**

Edgar Martinez is the Mariners all-time leader in games played, appearing in 2,055 games during his 18-year career in Seattle (1987-2004)...Edgar is one of 11 players in club history to play in at least 10 seasons in Seattle:

Player	Seasons	Years	Player	Seasons	Years
Edgar Martinez	18	1987-2004	Jamie Moyer	11	1996-2006
Jay Buhner	14	1988-2001	Raul Ibañez	11	1996-2000, 2004-08, 2013
Ken Griffey Jr.	13	1989-1999, 2009-10	Randy Johnson	10	1989-1998
Felix Hernandez	12	2005-current	Dave Valle	10	1984-1993
Dan Wilson	12	1994-2005	Harold Reynolds	10	1983-1992
Ichiro	12	2001-12			



# **CHRIS HESTON (32)**

POSITION: Right-handed pitcher

**AGE:** 28, turns 29 on April 10 **BORN:** 4-10-88 in Palm Bay, FL **BATS:** Right **THROWS:** Right **HEIGHT:** 6-3 **WEIGHT:** 195

ML SERVICE: 1 Year, 140 days

**CONTRACT STATUS:** Signed through 2017

ACQUIRED: In trade from San Francisco in exchange for a player to

be named later on Dec. 7, 2016

#### 2016:

- The Totals Went 1-1 with a 10.80 ERA (6 ER, 5.0 IP) with 3 strikeouts in 4 relief outings with the Giants.
- For Openers Named to the Giants Opening Day roster for the first time in his career.
- With the Giants Made 4 relief appearances with San Francisco, allowing 6 earned runs over 5.0 innings, before being optioned to AAA Sacramento on April 19.

# **HESTON'S CAREER HIGHS**

**MOST STRIKEOUTS:** 

11 — 6/9/15 at NYM w/SF

LOW-HIT GAME: 0 — 6/9/15 at NYM w/SF LONGEST WINNING STREAK:

> 5 — 6/19/15-7/27/15 LONGEST LOSING STREAK:

> > 5 — 8/6/15-9/9/15

**MOST INNINGS:** 9.0 - 6/9/15 at NYM w/SF

- Minor Recap Spent most of the year with AAA Sacramento, where he went 2-9 with a 4.54 ERA (41 ER, 81.1 IP) with 53 strikeouts in 15 games, including 14 starts.
- **DL Stint** Placed on the 60-day disabled list with an oblique strain on June 29 and was sent on a minor league rehabilitation assignment on Aug. 13 with the AZL Giants (2 GS), advanced-A San Jose (1 GS) and AAA Fresno (2 GS)...recalled from his rehab assignment on Sept. 6 (not activated) and removed from the 60-day DL on Nov. 6.
- PERSONAL: Christopher Lee Heston...nicknamed "Hesto Presto" by his teammates... graduated from Bayside HS (FL)...attended Seminole State College of Florida and East Carolina University...combined for a record of 8-9 with a 4.76 ERA in 107.2 innings pitched in 2 seasons at Seminole State College...went 7-0 with a 4.15 ERA and 88 strikeouts in 15 starts with East Carolina in 2009...his 88 strikeouts led Conference USA in 2009...named first-team All-Conference USA and Conference USA Newcomer-of-the-Year in 2009.
- CAREER: In parts of 3 Major League seasons with San Francisco (2014-16), has compiled a career record of 13-12 with a 4.16 ERA (87 ER, 188.0 IP) with 148 strikeouts and 73 walks in 38 career games (32 starts)...selected by Minnesota in the 47th round of the 2007 MLB First-Year Player Draft but did not sign...selected by San Francisco in the 12th round of the 2009 MLB First-Year Player Draft...made his Major League debut on Sept. 13, 2014 vs. Los Angeles-NL (1.0 IP, 1 BB, 2 K).
- 2009: Began his professional career with the AZL Giants, posting a record of 1-5 with a 4.11 ERA (16 ER, 35.0 IP) with 34 strikeouts and 10 walks in 11 games (6 starts).
- 2010: Went 5-13 with a 3.75 ERA (62 ER, 148.2 IP) with 124 strikeouts and 33 walks in 26 starts (1 complete game) with A Augusta...allowed 3 or more runs in 15 of his 26 starts.
- 2011: In 24 starts with advanced-A San Jose, went 12-4 with a 3.16 ERA (53 ER, 151.0 IP) with 131 strikeouts and 40 walks...tossed 1 complete game...led San Jose in ERA (3.16) and ranked T2nd in wins (12)...named to the Cal League Mid-Season All-Star Team.
- 2012: Spent the entire campaign with AA Richmond, going 9-8 with a 2.24 ERA (37 ER, 148.2 IP) with 135 strikeouts and 40 walks in 25 starts, including 1 complete game... named the Eastern League Pitcher of the Year...led the Eastern League in ERA (2.24) and WHIP (1.10)...finished 5th among all full-season minor league leaders in ERA (2.24)... marked the second-lowest ERA in Flying Squirrels' franchise history (Eric Surkamp, 2.02 in 2011)...named to the Western Division Eastern League mid-season All-Star team and named as the right-handed starting pitcher on the Eastern League postseason All-Star team...also named Richmond's Pitcher of the Year and was selected to the Topps double-A All-Star team...added to the Giants 40-man roster in November 2012.
- 2013: Made 19 starts, including 1 shutout, with AAA Fresno, posting a record of 7-6 with a 5.80 ERA (70 ER, 108.2 IP) with 97 strikeouts and 46 walks...designated for assignment on July 13 to clear a 40-man roster space for outfielder Jeff Francoeur...released on July 21...cleared waivers and re-signed to a minor league contract with the Giants on July 24.

## **HESTON** (continued)

2014: Went 12-9 with a 3.38 ERA (65 ER, 173.0 IP) in 28 starts with AAA Fresno, leading the team with 17 quality starts...selected from Fresno on Sept. 2...made his Major League debut on Sept. 13 vs. Los Angeles-NL, tossing 1.0 scoreless inning of relief...made his first career ML start on Sept. 28 vs. San Diego, allowing 3 earned runs in 4.0 innings.

2015: Went 12-11 with a 3.95 ERA (78 ER, 177.2 IP) with 141 strikeouts and 64 walks in 31 starts with the Giants...his 12 wins were the most by a Giants rookie pitcher since Matt Cain had 13 in 2006 and his 141 strikeouts were the most since Tim Lincecum recorded 150 in 2007...went 11-5 with a 3.24 ERA (47 ER, 130.2 IP) and 101 strikeouts in his first 21 starts... ranked 2nd among NL pitchers for the most double-plays induced with 26 (John Lackey, 29)...did not make the Opening Day roster, but started the third game of the season in place of Matt Cain...on April 13, became just the second rookie pitcher to start a Giants home opener...finished the month of April with a 2.77 ERA, becoming the fifth rookie in Giants' history to post a sub-3.00 ERA in the opening month of the season (min. 20.0 IP)...threw a two-hitter without issuing a walk and struck out 10 batters May 12 at Houston...according to the Elias Sports Bureau, only two rookie pitchers over the last 25 seasons pitched a game like that (CG, 2 or fewer hits allowed, 0 BB, 10+ SO): Kerry Wood, (5/6/98 vs. HOU) and Shelby Miller (5/10/13 vs. COL)...no other Giants rookie since 1900 had a game like this...tossed the first no-hitter of the 2015 season, the 17th in Giants franchise history and the first by a Giants rookie in 103 years on June 9 at New York-NL in the Giants' 5-0 win...struck out a career-best 11 batters and allowed 3 baserunners, all coming via hit by pitch...is the third Giants rookie to throw a no-hitter, joining Jeff Tesreau (Sept. 6, 1912 at PHI) and Christy Mathewson (July 15, 1901 vs. STL)...according to Elias, Heston became the first pitcher to finish a no-hitter with 3 consecutive strikeouts since Sandy Koufax did so in his perfect game on Sept. 9, 1965 vs. Chicago-NL...became the first rookie pitcher to strike out more than 10 batters without issuing a walk in a no-no...no other pitcher in ML history hit at least 3 opposing batters while completing a no-hitter...NL Co-Player of the Week (also: Giancarlo Stanton-MIA) for the week of June 8-14...posted a 1.57 ERA in July, the third-lowest figure by a Giants rookie in any given month since the team moved to SF in 1958...spent nearly the entire season with the Giants before being optioned to triple-A Sacramento Aug. 21...did not make a start for Sacramento after being optioned; threw 2 bullpen sessions...recalled from AAA on Aug. 28.

**POSTSEASON EXPERIENCE: None.** 

#### **HESTON'S PLAYING RECORD**

				_	_					_		_						
YEAR	CLUB	W-L	ERA	G	GS	CG	SH0	SV	IP	Н	R	ER	HR	HB	BB	S0	WP	BK
2009	AZL Giants	1-5	4.11	11	6	0	0	0	35.0	30	19	16	0	4	10	34	2	2
2010	Augusta	5-13	3.75	26	26	1	0	0	148.2	161	83	62	6	9	33	124	12	1
2011	San Jose	12-4	3.16	24	24	1	0	0	151.0	144	64	53	10	8	40	131	7	0
2012	Richmond	9-8	2.24	25	25	1	0	0	148.2	124	43	37	2	4	40	135	12	0
2013	Fresno	7-6	5.8	19	19	1	1	0	108.2	129	75	70	14	9	46	97	8	1
2014	Fresno	12-9	3.38	28	28	1	1	0	173.0	152	76	65	16	9	51	125	11	0
	SAN FRANCISO	0-0	5.06	3	1	0	0	0	5.1	6	3	3	0	0	3	4	1	0
2015	SAN FRANCISC	012-11	3.95	31	31	2	1	0	177.2	169	82	78	16	13	64	141	5	1
2016	SAN FRANCISO	0 1-1	10.8	4	0	0	0	0	5.0	9	6	6	0	0	6	3	3	0
	Sacramento #	2-9	4.54	15	14	0	0	1	81.1	82	42	41	8	4	32	53	4	0
	AZL Giants #	0-0	0	2	2	0	0	0	6.2	7	0	0	0	0	2	7	0	0
	San Jose #	0-0	6.23	1	1	0	0	0	4.1	5	3	3	0	0	3	1	3	0
Minor	Lg Totals	48-54	3.64	151	145	5	2	1	857.1	834	405	347	56	47	257	707	59	4
ML To	tals	13-12	4.16	38	32	2	1	0	188.0	184	91	87	16	13	73	148	9	1

 BATTING
 AVG
 AB
 R
 H
 TB
 2B
 3B
 HR
 RBI
 SF
 HB
 BB
 SO
 SB
 CS
 SLG
 OBP

 Career
 .192
 52
 1
 10
 12
 2
 0
 0
 3
 7
 0
 0
 0
 19
 0
 0
 .231
 .192

Last Hit - 8/17/15 at STL w/SF

Last Home Run - None

## **HESTON'S CAREER TRANSACTIONS**

- Selected by Minnesota in the 47th round of the 2007 MLB First-Year Player Draft but did not sign.
- Selected by San Francisco in the 12th round of the 2009 MLB First-Year Player Draft...
   signed by Giants scout Pat Portugal.
- Signed by San Francisco as a minor league free agent, July 24, 2013.
- On 60-day disabled list June 29-Sept. 6, 2016 with an oblique strain...included rehab assignments with AZL Giants, advanced-A San Jose and AAA Sacramento.
- Acquired by Seattle from San Francisco in exchange for a player to be named later, Dec. 7, 2016.



# **HISASHI IWAKUMA (18)**

**POSITION: Right-Handed Pitcher** AGE: 35, turns 36 April 12

**THROWS:** Right **BATS:** Right **HEIGHT:** 6-3

ML SERVICE: 5 years, 0 days

**CONTRACT STATUS:** Signed through 2017 with a vesting option for 2018 ACQUIRED: Re-Signed as a free agent on Dec. 17, 2015

IWAKUMA's CAREER HIGHS

MOST STRIKEOUTS: 13 - 7/30/12 vs. TOR

**LOW-HIT GAME:** 0 - 8/12/15 vs. BAL

**LONGEST WINNING STREAK:** 

7 - 8/16/13-5/20/14

LONGEST LOSING STREAK:

4 - 2 times; last 8/18-9/4/16

**MOST INNINGS PITCHED:** 

**STARTER:** 9.0 - 8/12/15 vs. BAL

RELIEVER: 4.0 - 2 times; last 5/16/12 at CLE

BORN: 4-12-81 in Tokyo, Japan

**WEIGHT: 210** 

PRONUNCIATION: Hisashi (he-sash-ee) lwakuma (ee-wah-kuma)

#### 2016:

- The Totals Was 16-12 with a 4.12 ERA (91 ER. 199.0 IP) with 147 strikeouts and 46 walks in 33 starts.
- Team Leader Led the Mariners in wins (16), starts (33), innings (199.0) and strikeouts (147).
- Leaderboard Among American League leaders, ranked T6th in wins (16), T4th in starts (33), 11th in innings (199.0 IP).
- · Just Win Earned a career-
- high 16 wins (previous: 15, 2014)...became the 7th Mariners pitcher to record at least 2 seasons with 15 or more wins, joining Jamie Moyer (4x), Freddy Garcia (3x), Felix Hernandez (3x), Randy Johnson (3x), Marc Langston (3x) and Aaron Sele (2x).
- Eating Innings Tossed 199.0 innings, the 2nd-most in his MLB career (219.2 IP in 2013).
- Honors Named Mariners Pitcher of the Year by the Seattle chapter of BBWAA...the 2nd such honor in his career (also: 2013).
- Quite the Finish Was 15-8 with a 4.03 ERA (67 ER, 149.2 IP) with 109 strikeouts in his final 25 starts of the season.
- Winner His 15 wins from May 20 through the end of the season were T4th-most in MLB, trailing Cleveland's Corey Kluber (16), Boston's Rick Porcello (16) and Washington's Max Scherzer (16) and tied with Toronto's J.A. Happ and Chicago-NL's Jon Lester.
- Japanese Leaderboard Recorded a career-high 16 wins, T2nd-most in a single season by a Japanese-born pitcher, trailing only 18 wins by Daisuke Matsuzaka-BOS in 2008... ioins Yu Darvish-TEX (16 in 2012), Hiroki Kuroda-NYY (16 in 2012) and Hideo Nomo-LAD (16 in 1996, 2002 & 2003) as the only Japanese-born pitchers to record 16 wins in a season.
- Streaker Posted a 5-game winning streak. June 28-July 23...marked the second time in his career that he has won five straight starts (also: Aug. 8-Sept 5, 2014)...won a careerbest 7 straight starts Aug. 16, 2013-May 20, 2014.
- Rotation Rock Was the only member of the Mariners Opening Day rotation to make every scheduled start.
- Eight was Great Won 8 straight home starts, May 25-Aug.8...went 8-0 with 2.62 ERA (16 ER, 55.0 IP) in those 8 starts...only 2 Mariners pitchers (4x) have won more than 8 straight home starts (R. Johnson, 16 & 11; J. Moyer, 10, 2x)...Paul Abbott also won 8 straight.
- Cloud Nine Won 9 games in the first half, a career-high for wins before the All-Star Break (8 in 2013 & 2014).
- He's Got Backup Had a 5.43 run support average, 10th-highest in the American League (120 runs in 199.0 innings).

PERSONAL: Hisashi Iwakuma...he and his wife. Madoka, have the three kids, daughter

Uta, son Towa and daughter Rima...attended Horikoshi High School...played in 2004 Athens Olympics and 2009 World Baseball Classic... originally selected by Osaka Kintetsu in fifth round of the 1999 NPB amateur draft...nicknamed "Kuma," which is Japanese for "Bear."

2001: Made his NPB debut May 29 vs. Nippon Ham...went 4-2 with a 4.53 ERA (22 ER, 43.2 IP) in 9 appearances (8 GS)...threw CG, 2-hit shutout Sept. 18 vs. Seibu.

#### CLIMBING THE RANKS

Hisashi has earned 63 wins in his Major League career. 3rd-most among Japanese-born pitchers:

Pite	cher	Wins
1.	Hideo Nomo	123
2.	Hiroki Kuroda	79
3.	Hisashi Iwakuma	63
4.	Daisuke Matsuzaka	56
5.	Tomo Ohka	51

#### IWAKUMA (continued)

- 2002: Made 23 starts, going 8-7 with 3.69 ERA (58 ER, 141.1 IP) and 131 strikeouts.
- 2003: Led league with 11 complete games...went 15-10, 3.45 with 149 strikeouts in 27 starts...named NPB All-Star.
- 2004: Opened the season going 12-0, setting a club record for consecutive wins to open a season...starting pitcher in the NPB All-Star Game...led the league in both wins and winning percentage (.882)...pitched in Game 5 of the postseason NPB-MLB All-Star Series...earned Best Nine Award...pitched in the 2004 Athens Olympics as a member of the Japanese national team (bronze medal).
- 2005: Went 9-15 with 4.99 ERA (101 ER, 182.1 IP) while making 27 starts.
- 2006: Limited by lingering shoulder soreness, made only 6 starts...made season debut Aug. 29 vs. Nippon Ham...went 1-2 with a 3.73 ERA (16 ER, 38.2 IP).
- **2007:** Named Rakuten's Opening Day starter...sidelined with back soreness and a left oblique strain...returned to full strength following the All-Star break...finished the season 5-5, 3.40 in 16 starts...underwent arthroscopic surgery on his right elbow in October.
- **2008:** Named the Pacific League MVP going 21-4, 1.87 ERA in 28 starts...also named an NPB All-Star, Best Nine Award and the Eiji Sawamura Award winner (Cy Young equivalent)... became the first 20-game winner in the Pacific League since Kazumi Saito in 2003...led the league in ERA and winning percentage...allowed just 3 home runs in 201.2 innings.
- 2009: Named Rakuten's Opening Day starter for third consecutive season...part of gold medal winning Japan squad in the World Baseball Classic...went 1-1 with 1.35 ERA (3 ER, 20.0 IP) in 4 G/3 GS in WBC play.
- **2010:** Posted second season of 200-plus innings of his career...went 10-9, 2.82 with 4 CG and 153 strikeouts in 28 starts...awarded to Oakland via the posting system, but could not reach agreement during 30-day negotiating period.
- 2011: Made 17 starts for Rakuten, going 6-7 with a 2.42 ERA (32 ER, 119.0 IP)...on the disabled list from May 18-July 26 with a sore right shoulder...was 3-2 with a 1.72 ERA at the time of his injury...struck out season-high 13 batters in CG shutout April 26 at Seibu.
- 2012: In 16 starts went 8-4 with a 2.65 ERA (28 ER, 95.0 IP) to rank first in club history in starter ERA by a rookie (2nd, Felix Hernandez, 2.67 in 2005)...in 14 relief appearances posted a 1-1 record with 2 saves and a 4.75 ERA (16 ER, 30.1 IP)...went 4-0 with a 1.23 ERA (4 ER, 29.1 IP) with 22 strikeouts in 5 G/4 GS vs. the Angels (4-0, 1.37 in 4 GS); became the third pitcher in club history to record 4 wins vs. the Angels in a season: Freddy Garcia (5-0, 0.96 in '01) & Jamie Moyer (4-2, 1.67 in '03)...among AL pitchers with at least 100.0 IP, ranked 7th with a 3.16 ERA (44 ER, 125.1 IP)...ranked 3rd among AL starters (min. 15 GS) with a 2.65 ERA (28 ER, 95.0 IP) in 16 starts...posted the 5th-lowest ERA by an AL rookie starting pitcher since 1988 at 2.65 (min. 15 GS)...set Mariners rookie record with 13 strikeouts in first MLB win as a starter July 30 vs. Toronto (8.0,4,1,1,3,13,HR); old record was 12 by Freddy Garcia (1999), Randy Johnson (1989) and Mark Langston (3x, 1984)...made first start July 2 vs. Baltimore (5.0,3,3,3,4,HR)...joined Ichiro (RF) and Munenori Kawasaki (2B) as first Japanese trio in an MLB starting lineup...notched first MLB win with 2.0 shutout innings June 16 vs. San Francisco...earned save in consecutive appearances May 30 at Texas (3.0 IP, 5 H, 3 R) and June 2 at Chicago-AL (1.0 IP, BB, K)...made Mariners debut April 20 vs. Chicago (AL); was the last MLB player on Opening Day roster to appear in a game...signed a contract extension through 2014 with an option for 2015 on Nov. 2.
- 2013: Went 14-6 with a 2.66 ERA (65 ER, 219.2 IP) in 33 starts (23 quality starts)...finished 3rd in A.L. Cy Young voting with 73.0 votes...ranked 3rd in American League with 2.66 ERA... selected to his first All-Star Game, but did not pitch due to starting the final game before All-Star break...named Mariners Pitcher of the Year by the Seattle chapter of the Baseball Writers' Association of America...finalist for Male Athlete of the Year for 2013 in the 79th Seattle Star of the Year...among A.L. leaders ranked 3rd in innings pitched (219.2), 3rd in opponent batting average (.220), T4th in quality starts (23), T4th in games started (33), 5th in opponent OPS (.630) and 12th in strikeouts (185)...led Majors and set Mariners record with 10 starts in which he pitched at least 6.0 innings and did not allow an ER (5-0, 5 nodecisions)...ranked 2nd in A.L. and set Mariners single-season record with a 1.006 WHIP... went 4-0 with a 1.62 ERA (10 ER, 55.2 IP) over final 8 starts of the season (8/16-9/25) to lower ERA from 3.02 to 2.66...career-high 219.2 innings, besting his Japanese career high of 201.2 IP during his Pacific League MVP season in 2008...IP total was T3rd-most by a Japanese-born pitcher trailing only Hideo Nomo (228.1 in 1996, 220.1 in 2002)...ended season with streak of 23.0 consecutive scoreless innings...recorded career-high 23.2 scoreless innings

#### **IWAKUMA** (continued)

streak May 26-June 10 (8th-longest in club history)...did not allow an ER in 31.2 consecutive innings (5/26-6/17), the 2nd-longest streak in club history (34.0 IP, Mark Langston, 1988)... was only MLB pitcher with two scoreless streaks of 20.0+ innings during the season...joins Freddy Garcia (2001) as only pitcher in club history with a pair of scoreless innings streaks of 20.0+ IP in a single season...recorded 25.0 consecutive scoreless innings on the road to end season, tied for longest streak in club history (8/21-9/18)...Brian Holman (6/27-7/19/89) and Randy Johnson (5/25-6/15/94) also had road scoreless streaks of 25.0 innings...recorded 10 starts without walking a batter, T2nd-most in the AL (Colon, OAK - 12, Price, TB - 10) and T2nd-most in club history (Moyer - 11 in 2002)...ranked 3rd in AL with 1.72 BB/9.0 IP and 4th with 4.40 strikeout-to-walk ratio...opened season going 7-1, 1.79 ERA in first 14 starts of the season (ranked 2nd in the AL in ERA following 6/10 start vs. HOU).

- 2014: Went 15-9, 3.52 ERA (70 ER, 179.0 IP) with 154 strikeouts in 28 starts (17 quality starts)...recorded single-season career-high in wins with 15, going 15-9 in 28 starts... ranked 4th in the AL with a 1.050 WHIP, 4th-best in club history (holds 2nd-best mark with 1.006 in 2013)...walked only 21 batters in 28 starts...ranked 2nd in MLB with 1.06 BB/9.0 IP (P. Hughes, MIN - 0.69) and 3rd with 7.33 strikeout-to-walk ratio...recorded 14 starts without issuing a walk, 2nd-best in MLB (Hughes - 19)...career-high 8.2 innings July 12 vs. Oakland...recorded pair of 10+ strikeout games, July 7 vs. Minnesota (10) and Aug. 19 at Philadelphia (11)...allowed 70 runs, all earned, in 28 starts; 2nd-most runs allowed in a season in club history without allowing an UER (Pineiro, 118 in 2005)...recorded seasonhigh 20.0 consecutive scoreless innings July 1-12...three separate scoreless streaks of at least 20.0 innings in his MLB career: July 1-12, 2014 (20.0 IP), Sept. 13, 2013-May 3, 2014 (25.0 IP) and May 26-June 10, 2013 (23.2 IP)...became first pitcher since Joe Nathan in 2004-05 to have three 20.0+ scoreless innings streaks over a two-season span (first in Mariners history), and first starter since Dwight Gooden in 1984-85 (4 steaks of 20.0+ scoreless innings)...became 5th Japanese-born pitcher with 15 wins in a season: Hideo Nomo (3x), Daisuke Matsuzaka (2x), Yu Darvish, Hiroki Kuroda...set club record for consecutive scoreless innings at 27.0, ending after 2.0 innings in his season debut May 3 at Houston; streak dated back to Aug. 21, 2013...previous record was 25.0 innings, shared by Brian Holman (6/27-7/19/84) and Randy Johnson (5/25-6/15/94)...loss Aug. 3 at Baltimore was first road loss since July 4, 2013 at Texas...opened season on disabled list with strained tendon in right middle finger...made one rehab start with AAA Tacoma... passed 2,000 innings for his career (including Japan) in start July 29 at Cleveland... participated in MLB Japan All-Star Series in his native country of Japan, making one start.
- 2015: Posted a record of 9-5 with a 3.54 ERA (51 ER, 129.2 IP) with 111 strikeouts in 20 starts...was 4-2 with a 2.17 ERA (11 ER, 45.2 IP) with 43 strikeouts in last 7 starts of season after going 5-3 with 4.29 ERA (40 ER, 84.0 IP) with 68 strikeouts in his first 13 starts, including 0-1 with 6.61 ERA (12 ER, 16.1 IP) in first 3 starts before going on DL...Seattle won 11 of his final 16 starts after losing first four to start season...threw the 5th no-hitter in Mariners history (4th by a single pitcher) on Aug. 12 vs. Baltimore...was his first MLB complete game...2nd Japanese-born pitcher with an MLB no-hitter (Hideo Nomo, 2x)...4th no-no in MLB in 2015...first no-hitter in the AL since Felix Hernandez (Aug. 15, 2012 vs. TB)...according to ESPN Stats & Info, threw his lowest percentage of pitches in strike zone in his career (41 percent, 11 percentage points below his season average entering the day), still throwing 77 of 116 pitches for strikes...named American League Player of the Week for Aug. 10-16 after tossing no-hitter in his start vs. Baltimore...was his first career Player of the Week honor, and the first by a Mariners pitcher since Felix Hernandez (June 9, 2014)... allowed a solo HR (Dozier) w/1 out in the 9th on Oct. 2 at MIN, the 1st earned run he'd allowed in his career vs. the Twins, snapping a string of 41 2/3 innings...per STATS Inc., the longest streak to begin career vs. any team since 1974 (as far back as their records go); previous record was 40.0 IP, Troy Percival vs. MIN (5/16/95-8/27/04)...allowed two or fewer runs in 11 of 20 starts, three or fewer in 14...was 5-1 with a 2.56 ERA (17 ER, 59.2 IP) with 51 strikeouts in 9 starts on the road...recorded 500th career strikeout by fanning Mitch Moreland in 2nd inning of his win at Texas on Aug. 18...hit milestone while walking 118 batters...according to STATS Inc., T6th-fewest walks before recording 500th strikeout since 1914 (LAD's Kenley Jansen leads with 104 BB/500K)...had 1,175 strikeouts over 11 years in Japan before MLB career...sustained a right lat strain and was placed on the disabled list April 24 (retro to April 21)...on DL April 21-July 6...in 3 rehab starts with Everett & Tacoma was 1-0 with a 1.35 ERA (2 ER, 13.1 IP) with 13 strikeouts.

#### **POSTSEASON EXPERIENCE: None.**

AWARDS: AL All-Star: 2013...Mariners MVP Pitcher by the Seattle Chapter of the BBWAA: 2013 & 2016...AL Player of the Week: Aug. 16, 2015...Pacific League MVP (Japan): 2008.

## **IWAKUMA's PLAYING RECORD**

YEAR	CLUB	W-L	ERA	G	GS	CG	SH0	SV	IP	Н	R	ER	HR	НВ	BB	S0	WP	BK
2001	KINTETSU	4-2	4.53	9	8	1	1	0	43.2	46	28	22	3	3	13	25	1	0
2002	KINTETSU	8-7	3.69	23	23	2	0	0	141.1	132	62	58	10	8	42	131	4	1
2003	KINTETSU	15-10	3.45	27	27	*11	0	0	195.2	201	85	75	19	3	48	149	2	0
2004	KINTETSU	*15-2	3.01	21	21	7	1	0	158.2	149	57	53	13	8	30	123	0	0
2005	RAKUTEN	9-15	4.99	27	27	9	0	0	182.1	218	113	101	19	6	40	124	7	0
2006	RAKUTEN	1-2	3.72	6	6	2	0	0	38.2	43	18	16	4	1	12	16	0	0
2007	RAKUTEN	5-5	3.40	16	16	0	0	0	90.0	95	47	34	6	2	23	84	0	0
2008	RAKUTEN	21-4	1.87	28	28	5	2	0	201.2	161	48	42	3	4	36	159	4	0
2009	RAKUTEN	13-6	3.25	24	24	5	0	0	169.0	179	62	61	15	6	43	121	3	0
2010	RAKUTEN	10-9	2.82	28	28	4	1	0	201.0	184	68	63	11	12	36	153	1	1
2011	RAKUTEN	6-7	2.42	17	17	2	1	0	119.0	106	34	32	6	5	19	90	1	0
2012	SEATTLE	9-5	3.16	30	16	0	0	2	125.1	117	49	44	17	3	43	101	5	0
2013	SEATTLE ★	14-6	2.66	33	33	0	0	0	219.2	179	69	65	25	2	42	185	10	0
2014	Tacoma #	0-0	4.50	1	1	0	0	0	4.0	6	3	2	0	0	0	2	0	0
	SEATTLE	15-9	3.52	28	28	0	0	0	179.0	167	70	70	20	2	21	154	2	0
2015	SEATTLE	9-5	3.54	20	20	1	1	0	129.2	117	53	51	18	1	21	111	1	0
	Everett #	0-0	2.45	1	1	0	0	0	3.2	3	1	1	1	0	0	3	1	0
	Tacoma #	1-0	0.93	2	2	0	0	0	9.2	8	1	1	0	0	2	10	0	0
2016	SEATTLE	16-12	4.12	33	33	0	0	0	199.0	218	95	91	28	5	46	147	4	0
Minor	Lg Totals	1-0	2.08	4	4	0	0	0	17.1	17	5	4	1	0	2	15	1	0
Japan	Totals	107-69	3.25	226	225	48	6	0	1541.0	1514	622	557	109	58	342	1175	23	2
ML Tot	als	63-37	3.39	144	130	1	1	2	852.2	798	336	321	108	13	173	698	22	0

\* All-Star # MLB Rehab Assignment

BATTING	AVG	AB	R	Н	TB	2B	3B	HR	RBI	SH	SF	HB	BB	S0	SB	CS SLG	OBP
Career	.000	11	0	0	0	0	0	0	0	3	0	0	1	8	0	0 .000	.083

Last Hit - None

Last Home Run - None

#### **ALL-STAR GAME**

YEAR	CLUB, SITE	W-L	ERA	G	GS	CG	SH0	SV	IP	Н	R	ER	HR	HB	BB	S0	WP	BK
2013	AL, New York (NL)				D	id Not	Pitch											

## WORLD BASEBALL CLASSIC

YEAR CLUB	W-L	ERA	G	GS	CG	SH0	SV	IP	Н	R	ER	HR	HB	BB	S0	WP	BK
2009 Janan	1-1	1.35	4	3	0	0	0	20.0	12	3	3	1	0	6	15	0	0

# **IWAKUMA'S CAREER TRANSACTIONS**

- Selected by Kintetsu in the 5th round of Japan's 1999 amateur draft.
- Contract purchased by Rakuten Eagles from Orix Buffaloes. December 2004.
- Signed by Seattle as a free agent, Jan. 5, 2012.
- Signed a contract extension through 2014 with an option for 2015, Nov. 2, 2012.
- On 15-day disabled list March 21-May 3, 2014 with a torn tendon in right index finger...
   included rehab assignment with AAA Tacoma.
- On 15-day disabled list April 21-July 6 with right lat strain...included rehabilitation assignment with Everett and Tacoma.
- Re-Signed by Seattle as a free agent through 2016 with vesting options for 2017 and 2018 on Dec. 17, 2015.

#### MARINERS NO-HITTERS

During the 40 years of Mariners baseball, there have been four individual no-hitters (1 perfect game), 1 combined no-hitter (6/8/12 vs. LAD), 12 1-hitters (last: Taijuan Walker, 7/31/15 at MIN) and 34 2-hitters (last: Aaron Harang, 6/11/13 vs. HOU)...listed below is the information on the Mariners four individual no-hitters:

Pitcher	Date	Орр.	Score	IP	н	R	ER	BB	so
Randy Johnson	6/2/90	vs. DET	2-0	9.0	0	0	0	6	8
Chris Bosio	4/22/93	vs. BOS	7-0	9.0	0	0	0	2	4
Felix Hernandez*	8/15/12	vs. TB	1-0	9.0	0	0	0	0	12
Hisashi Iwakuma	8/12/15	vs. BAL	3-0	9.0	0	0	0	3	7
* Perfect Game									



# **LEONYS MARTIN (12)**

**POSITION:** Outfielder AGE: 28, turns 29 March 6

**THROWS:** Right **BATS:** Left

**HEIGHT:** 6-2

WEIGHT: 200

BORN: 3-6-88 in Villa Clara, Cuba

ML SERVICE: 4 years, 78 days

**CONTRACT STATUS:** Signed through 2017

ACQUIRED: From Texas, with Anthony Bass (rhp), in exchange for Tom Wilhelmsen (rhp), James Jones (of) & PTBNL on Nov. 16, 2015 PRONUNCIATION: Leonys (lay-OH-niece) Martin (mar-TEEN)

#### 2016:

- Totals Hit .247 (128x518) with 72 runs, 17 doubles, 3 triples, 15 home runs, 47 RBI and 24 steals in 143 games.
- Career Year Career-highs in runs (72), home runs (15), walks (44), total bases (196) and strikeouts (149).
- Center Cut One of 4 center fielders in the Majors to record at least 15 home runs and 20 stolen bases (also: Ian Desmond-TEX, Odubel Herrera-PHI & Mike Trout-LAA).
- Speed Racer Had 24 stolen bases,

## MARTIN'S CAREER HIGHS

MOST HITS: 4 - 3 times, last: 9/12/16 at LAA **MOST HOME RUNS:** 

- 2 2 times, last: 7/20/16 vs. CWS **MOST RBI:**
- 4 2 times, last 4/18/14 vs. CWS (w/ TEX) **MOST STOLEN BASES:** 
  - 3 2 times, last 8/7/13 at LAA (w/ TEX) LONGEST HITTING STREAK: 15 - 6/15-7/2/13 (w/ TEX) **CAREER GRAND SLAMS: None**
- his 3rd season with 20+ steals in last 4 years (2014 w/TEX: 31 SB & 2013 w/TEX: 36 SB).
- Exist to Assist Ranked 2nd among American League center fielders with 11 outfield assists...trailed only Boston's Jackie Bradley Jr. (13).
- Walk-Offs One of 14 players in club history with multiple walk-off homers in single season; vs. Oakland's Ryan Madson on May 24 and Chicago-AL's Dan Jennings July 20.
- Let There Be Light Ranked 10th in the AL with a .325 (53x163) average during day games.
- On a Roll Season-high 9-game hit streak, May 17-25 (.500/15x30).
- Red Hot Twice equaled a career-high with 4 hits (5/22 at CIN & 9/12 at LAA).
- Double Up Career-best 3 doubles on Sept. 12 at Los Angeles-AL (4x4, 3 R, 3 2B).
- On the DL Placed on 15-day disabled list on May 27 (retroactive to May 26) after leaving the game on May 25 with a strained left hamstring...activated from the DL on June 10.

PERSONAL: Leonys Martin Tapanes...married to the former Yaimira Perez...defected from Cuba in summer of 2010...established residency in Mexico before signing with Texas... resides in Weston, FL....signed by Mike Daly, Chu Halabi, Jose Fernandez & Don Welke.

CUBA: Last played for Cuba's national team during the FISU World University Championships in July and August of 2010 in Taiwan...on base when teammate Alfredo Despaignes hit walk-off 3-run homer to defeat Team USA in Gold Medal game on Aug. 7...career .314 (417x1329) average over five seasons with Villa Clara in Serie Nacional Cuban League... in 2009/10 ranked 2nd in league in stolen bases (30) and T6th in runs (82)...played for Cuba in 2009 World Port Tournament at Rotterdam, The Netherlands, hitting .310 with 7 RBI...was Cuba's 4th outfielder in the 2009 World Baseball Classic, going 2-for-7 with 3 runs while appearing 5 of team's 6 games in Mexico City and San Diego...was All-Star as utility player in 2008-09, T2nd in league in steals (17), 4th in runs (83) and 5th in walks (78) for Villa Clara...in 2007-08, ranked 2nd in league to Yoandry Garlobo with .398 (105x264) average with 4 homers, 34 RBI, and 63 runs and was T2nd in league in triples (9) and 6th in steals (13)...played for Cuba in 2006 World Junior Championship in Sancti Spiritus.

2011: Advanced from Double-A to Majors in first season...signed as free agent on May 4 and made pro debut with AA Frisco May 12 vs. Corpus Christi...hit .348 (39x112) with 24 runs, 9 doubles, 2 triples, 4 home runs and 24 RBI with Frisco...on DL June 9-28 with lower back tightness...four rehab games in AZL...promoted to AAA Round Rock July 9...recalled by Texas Aug. 30 and appeared in 8 games...MLB debut Sept. 2 at Boston after appearing in just 73 minor league games, the fewest pro games by any Texas player prior to big league debut since Pete Incaviglia (directly from college to Majors in 1986)... pinch-hit for Josh Hamilton in 8th and singled on second pitch from Tim Wakefield in first plate appearance...on Sept. 24 vs. Seattle, became first Texas player with 2 runs and 3 total bases in first start since Ruben Mateo on 6/12/99 vs. Colorado...spent portion of postseason traveling with club before assignment to Arizona Fall League with Surprise.

- 2012: In three stints (June 15-July 29, Aug. 17-19, and Sept. 1-end of season) with Texas, started 12 games in center and one in left...had a double and triple in the same game on both June 24 and June 27, becoming 4th player since 1918 to accomplish that twice in first 14 MLB games, joining Babe Ganzel, WAS in 1927; Johnny Blatnik, PHI-NL in 1948; Gary Ward, MIN in 1980...spent most of season with AAA Round Rock and finished 2nd in hitting (.359) and 3rd in on-base percentage (.422) and slugging (.622) among PCL players (min. 225 AB)...on DL with torn ulnar collateral ligament in left thumb, May 2-June 6...named organization's Minor League Player of the Month for August...played 37 games for Licey in Dominican Winter League, batting .253 with 4 home runs and 19 RBI.
- 2013: Led A.L. with 11 bunt hits and ranked in sacrifice bunts (2nd, 12), steals (5th, 36), triples (T6th, 6) and infield hits (8th, 25)...was 2nd on club in steals...hit .292 in 89 games in 9th spot in batting order, 2nd-best in Majors...first MLB homer, April 21 vs. Seattle... career best 15-game hit streak, June 15-July 2...3rd in Majors with 14 outfield assists (6 at home plate), most for Texas since Ruben Sierra (15) in 1991...played for Licey in DWL.
- 2014: Led A.L. with 17 bunt hits, 2nd in Majors (Dee Gordon, 20, LAD) and ranked among leaders in infield hits (2nd, 32), steals (T5th, 31) and triples (T8th, 7)...led Texas in steals and sacrifice hits (7), was 2nd in games (155), multi-hit games (40), and triples (tied), and 3rd in at-bats (533), runs (68), hits (146), and batting average (.274)...hit .331 (53x160) in his final 42 games, T7th best among A.L. qualifiers (137+ PA)...hit .298 (45x151) with a .354 OBP in 40 games/35 starts in the leadoff spot...led MLB outfielders in total chances (434) and putouts (415)...set club record for outfield putouts and tied mark for chances (Juan Beniquez, 1976)...T6th in A.L. in assists (11), 2nd among CF (Jackie Bradley, Jr., 13, BOS)...2nd Rangers centerfielder with 11+ assists in consecutive seasons (Mickey Rivers, 1980-81)...became seventh Texas player with consecutive 30+ steal seasons.
- 2015: Hit .219 (63x288) with 12 doubles, 5 home runs and 25 RBI in 95 games in two stints with Texas...ranked T5th in A.L. with 13 outfield assists despite appearing in 92 MLB games...in first 31 games of season, hit .198 (24x121)...over next 23 games, hit .347 (26x75)...in final 41 games of season, hit .141 (13x92)...optioned to AAA Round Rock on Aug. 3...hit .297 (11x37) with Round Rock...suffered hamate fracture on right hand Aug. 13 vs. Colorado Springs...spent remainder of season on Round Rock's disabled list... underwent surgery on Aug. 26 to remove hamate bone...activated from minor league DL and recalled to Texas on Sept. 20 but made only one appearance.

**POSTSEASON EXPERIENCE:** None.

## **MARTIN'S PLAYING RECORD**

													_		-					
YEAR	CLUB	AVG	G	AB	R	Н	TB	2B	3B	HR	RBI	SH	SF	HB	BB	S0	SB	CS	SLG	OBP
2005	Villa Clara	.247	53	73	25	18	25	2	1	1	9	2	0	2	12	14	3	1	.342	.368
2006	Villa Clara	.255	78	200	35	51	71	4	2	4	22	7	1	9	27	42	4	3	.355	.367
2007	Villa Clara	.398	77	264	63	105	149	14	9	4	34	8	0	12	42	49	13	5	.564	.500
2008	Villa Clara	.311	77	244	83	76	120	11	0	11	43	5	1	9	78	48	17	7	.492	.491
2009	Villa Clara	.326	82	322	82	105	160	23	1	10	48	4	1	13	52	44	30	13	.497	.438
2011	Frisco	.348	29	112	24	39	64	9	2	4	24	4	1	3	15	8	10	8	.571	.435
	AZL Rangers	.267	4	15	2	4	8	0	2	0	1	0	0	0	1	6	0	1	.533	.313
	Round Rock	.263	40	175	27	46	55	7	1	0	17	2	1	3	11	24	9	2	.314	.316
	TEXAS	.375	8	8	2	3	4	1	0	0	0	0	0	0	0	1	0	0	.500	.375
2012	Round Rock	.359	55	231	48	83	141	18	2	12	42	2	1	2	24	39	10	9	.610	.422
	TEXAS	.174	24	46	6	8	17	5	2	0	6	1	1	0	4	12	3	0	.370	.235
2013	TEXAS	.260	147	457	66	119	176	21	6	8	49	12	3	8	28	104	36	9	.385	.313
2014	TEXAS	.274	155	533	68	146	194	13	7	7	40	7	2	2	39	114	31	12	.364	.325
2015	TEXAS	.219	95	288	26	63	90	12	0	5	25	3	1	2	16	69	14	5	.313	.264
	Round Rock	.297	9	37	7	11	20	3	0	2	4	0	1	0	5	4	2	1	.541	.372
2016	SEATTLE	.247	143	518	72	128	196	17	3	15	47	4	7	3	44	149	24	6	.378	.306
Minor	Lg Totals	.321	137	570	108	183	288	37	7	18	88	8	4	8	56	81	31	21	.505	.387
ML To	tals	.252	572	1850	240	467	677	69	18	35	167	27	14	15	131	449	108	32	.366	.305

## MARTIN'S CAREER TRANSACTIONS

- Signed by Texas as a non-drafted free agent on May 4, 2011...Signed by scouts Mike Daly, Chu Halabi, Jose Fernandez and Don Welke.
- Acquired by Seattle from Texas, along with Anthony Bass (rhp), in exchange for Tom Wilhelmsen (rhp), James Jones (of) and a player to be named later on Nov. 16, 2015...
   Patrick Kivlehan (inf) sent to Texas to complete trade on Dec. 2, 2015.
- On 15-day disabled list May 27 (retro to May 26)-June 10 with strained left hamstring.



# **ARIEL MIRANDA (37)**

**POSITION: Left-Handed Pitcher** 

AGE: 28 BORN: 1-10-1989 in Havana, Cuba BATS: Left THROWS: Left HEIGHT: 6-2 WEIGHT: 190

ML SERVICE: 0 years, 61 days

**CONTRACT STATUS:** Signed through 2017.

ACQUIRED: In trade with Baltimore in exchange for Wade Miley (lhp)

on July 31, 2016

#### 2016:

 With Seattle – Was 5-2 with 3.88 ERA (25 ER, 58.0 IP) with 44 strikeouts in 12 games, 10 starts with Seattle.

Four Straight - Won four consecutive starts (Sept. 2 vs. Los Angeles-AL, Sept. 7 vs. Texas, Sept. 12 at Los Angeles-AL & Sept. 18 vs. Houston), going 4-0 with a 2.16 ERA (6 ER, 25.0 IP) with 20 strikeouts...he's 1 of just 3 Mariners rookie pitchers in club history

## MIRANDA'S CAREER HIGHS

MOST STRIKEOUTS: 8 — 9/18/16 vs. HOU LOW-HIT GAME: None

LONGEST WINNING STREAK:

4 — 9/2-18/16

LONGEST LOSING STREAK:

1 — 2 times, last: 9/24/16-current **MOST INNINGS:** 7.0 — 9/18/16 vs. HOU

to win 4 games in September, joining Mark Langston (4-1, 1984) & Gil Meche (4-0, 1999).

- Limiting Damage Allowed 3 earned runs or less in 9 of 10 starts, 2-or-less in 5 of 10 starts.
- Making Them Earn It Allowed a solo home run in top of 3rd inning on Sept. 18 vs. Houton, first earned run he had allowed since 1st inning on Sept. 2 vs. Angels; streak of 19.0 consecutive innings without allowing an earned run is 5th-longest such streak by a Mariners rookie pitcher in club history...the club record for consecutive innings without allowing an earned run as a rookie is held by Matt Young (23.1 IP, 5/3/83-5/24-83).
- First Win First MLB win in Seattle's 6-5 15-inning win vs. Detroit on Aug. 9...pitched in relief in 15th inning, allowing solo-homer to Victor Martinez.
- Mariners Debut First Major League start for Seattle on Aug. 4 vs. Boston...went 6.0 innings allowing 2 runs on 8 hits, while striking out 5.
- Cuban Mariner Became 4th Cuban-born pitcher to pitch with Seattle (3rd to start), joining Roenis Elias (51 games, 49 starts), Diego Segui (40 G, 7 GS) & Tony Fossas (23 G).
- Debut Made MLB debut on July 3, 2016 at Seattle with Baltimore...allowed 3 runs on 4 hits while striking out 4 over 2.0 innings in relief (2.0,4,3,3,0,4).
- Norfolk Finish Over final 7 starts with Norfolk dating back to June 18, Miranda went 3-0 with a 1.93 ERA (9 ER, 42.0 IP), 33 strikeouts and 11 walks... went at least 6.0 innings in 5 of his last 7 starts...held opponents to 2 or fewer earned runs in 5 of his 7 starts and 3 or fewer earned runs in each of his 7 starts...limited opponents to 5 or fewer hits in 5 of the 7 starts.
- AAA Norfolk Went 4-7 with a 3.93 ERA (44 ER, 100.2 IP) with 87 strikeouts and 31 walks in 19 starts with the AAA Norfolk (Baltimore) this season...held opponents to 2 earned runs or fewer in 5 of his last 7 starts, 3 earned runs or fewer in each of his last 7 starts (6/18–7/29)... limited opponents to .249 (95x381) average against.
- PERSONAL: Ariel Gil Miranda...attended Camilo Cienfuegos High School (Cuba)...defected from Cuba in 2014...resides in Miramar, FL with wife Taimi and their twin boys Addriel and Addiel.
- **CAREER:** Played for seven seasons in Cuba before defecting in 2014 and signing with Baltimore (2015-16) before his trade to Seattle (2016).
- CUBA: Played in 7 seasons with La Habana, Mayabeque, Industriales and Isla de la Juventud in the Serie Nacional Cuban League...went a combined 22-25 with a 3.78 ERA (162 ER, 386.0 IP) with 274 strikeouts and 151 walks in 80 career games, including 64 starts...made his debut at the age of 18 with La Habana in 2007.
- 2014: Did not play professional baseball in 2014 after defecting from Cuba that year.
- 2015: Was 6-3 with 3.60 ERA (28 ER, 70.0 IP) with 71 strikeouts and 26 walks in 14 combined starts with the GCL Orioles, A Frederick and AA Bowie...named Carolina League Pitcher of the Week for July 13-19, after going 1-0 with a 0.81 ERA (1 ER, 11.0 IP) in 2 starts for A Frederick...first professional win on July 19 with A Frederick Keys vs. Potomac (WAS)... struck out season high 10 batters over a season-high 7.0 innings with AA Bowie on Aug. 15, at Harrisburg...on Bowie's 7-day disabled list with left shoulder inflammation on Sept. 1.

**POSTSEASON EXPERIENCE: None** 

## MIRANDA'S PLAYING RECORD

YEAR	CLUB	W-L	ERA	G	GS	CG	SH0	SV	IP	Н	R	ER	HR	HB	BB	S0	WP	BK
2007	La Habana	0-0	27.00	1	0	0	0	0	0.1	1	2	1	0	0	2	0	0	0
2008	La Habana	1-0	10.29	9	0	0	0	0	7.0	14	9	8	0	1	4	7	1	0
2009	La Habana	0-1	13.50	2	0	0	0	0	2.0	4	3	3	1	0	2	0	0	0
2010	La Habana	4-3	5.07	15	12	0	0	0	49.2	51	35	28	5	0	26	22	1	0
2011	Mayabeque	4-11	3.40	20	19	2	1	0	121.2	120	56	46	9	1	48	77	12	1
2012	Mayabeque	5-3	3.35	11	11	0	0	0	75.1	68	29	28	7	1	22	39	6	0
	Industriales	3-3	3.44	9	9	0	0	0	52.1	48	21	20	4	0	19	49	2	0
2013	Isla de la Juvei	ntud 0-2	6.75	2	2	0	0	0	9.1	14	8	7	1	0	4	7	1	0
2013	Mayabeque	5-2	2.77	11	11	1	1	0	68.1	53	24	21	6	2	24	73	8	0
2015	GCL Orioles	0-0	0.00	1	1	0	0	0	3.0	1	0	0	0	0	0	6	0	0
	Frederick	1-1	4.09	5	5	0	0	0	22.0	16	10	10	2	1	8	24	0	1
	Bowie	5-2	3.60	8	8	0	0	0	45.0	40	23	18	1	2	18	41	3	0
2016	Norfolk	4-7	3.93	19	19	0	0	0	100.2	95	47	44	11	2	31	87	1	0
	BALTIMORE	0-0	13.50	1	0	0	0	0	2.0	4	3	3	0	0	0	4	0	0
	SEATTLE	5-2	3.54	11	10	0	0	0	56.0	43	25	22	12	0	18	40	2	0
Minor	Lg Totals	10-10	3.80	33	33	0	0	0	170.2	152	80	72	14	5	57	158	4	1
Cuban	Lg Totals	22-25	3.78	80	64	3	2	0	386.0	373	187	162	33	5	151	274	31	1
ML To	tals	5-2	3.88	12	10	0	0	0	58.0	47	28	25	12	0	18	44	2	0

# **MIRANDA'S CAREER TRANSACTIONS**

- Signed by Baltimore as a minor league free agent on May 2, 2015
- Acquired by Seattle in a trade with Baltimore, in exchange for Wade Miley (lhp) on July 31, 2016.

## 

#### **MARINERS CARE**

Mariners Care, the Seattle Mariners non-profit foundation, and its corporate partners, helped provide over \$1 million for a variety of charitable programs throughout the Northwest. Since 2000, Mariners Care has helped raise over \$16 million to benefit primarily youth-oriented community service programs.



# **TAYLOR MOTTER (21)**

**POSITION:** Infielder/Outfielder AGE: 27, turns 28 Sept. 18 BORN: 9-18-89 in Palm Beach Gardens, FL **BATS:** Right **THROWS:** Right HEIGHT: 6-1 **WEIGHT: 195** 

ML SERVICE: 0 years, 49 days

**CONTRACT STATUS:** Signed through 2017

ACQUIRED: In trade along with Richie Shaffer (inf) from Tampa Bay in exchange for Dalton Kelly (inf), Andrew Kittredge (rhp) and Dylan Thompson (rhp) on Nov. 18, 2016

- Totals Hit .188 (15x80) with 11 runs. 3 doubles, 2 home runs and 9 RBI in 33 games during two stints with Tampa Bay (May 15-July 1, Aug 2)... made 21 starts (SS-7, 2B-4, LF-4, 3B-3, RF-2, 1B-1).
- Debut Major League debut with Tampa Bay on May 16 at Toronto and became only player since 1913 to play shortstop and in the outfield in

## **MOTTER'S CAREER HIGHS**

MOST HITS: 3 - 2 times: last: 6/27/16 vs. BOS **MOST HOME RUNS:** 

1 - 2 times: last: 5/23/16 at MIA (w/TB) **MOST RBI:** 2 - 5/23/16 at MIA (w/TB) **MOST STOLEN BASES: None** LONGEST HITTING STREAK: 2 - 2 times; last: 6/3-6/16 **CAREER GRAND SLAMS: None** 

- his Major League debut and the eighth to play the infield and outfield in his debut. • First Hit - Infield single off Toronto's J.A. Happ in the first inning on May 16 at Toronto.
- Pinch Me Pinch-hit homer in 9th inning off Drew Storen on May 17 at Toronto.
- Versatile Played all four spots in the infield and both corner outfield positions.
- Pitching In Sixth position player to pitch in Rays history on July 1 vs. DET (0.1 IP, 1H).
- Minors Hit .229 (80x350) with 17 doubles, 13 home runs, 46 RBI in 88 games for AAA Durham. Good Week - Named the International League Batter of the Week for July 25-31.
- PERSONAL: Taylor Davis Motter...attended Palm Beach Gardens (FL) High School, where he also played basketball...played three seasons at Coastal Carolina University...helped the Chanticleers to three straight Big South Conference titles...named to First Team Big South Conference in 2010 and named a Freshman All-American by Louisville Slugger/ Collegiate Baseball in 2009...Motter estimates he broke more than 15 bones as a kid... he's an avid off-shore fisherman...his father, William, is a retired firefighter and his mother, Laurie, is a retired ultrastenographer (screens for breast cancer).
- CAREER: Has appeared at seven defensive positions in the minors (1B-3 G, 2B-60, 3B-111, SS-89, LF-77, CF-30, RF-165)...enters season with 42 outfield assists in minors.
- 2011: Named to Appalachian League All-Star Team for R-Princeton in pro debut...led league in OBP (.436) and finished 2nd in steals (22)...promoted to Bowling Green in September. 2012: In 2012 finished 5th in the organization with 24 SB while at Class-A Bowling Green.
- 2013: Spent season with A Charlotte...also pitched one scoreless inning for the Stone Crabs on Aug 15...played in 4 games with the GCL Rays over a pair of rehab assignments.
- 2014: With AA Montgomery, had club record 24 outfield assists, most among minor league players and one shy of the Southern League record set in 1967 by Barry Morgan (Montgomery)...had 16 home runs, 4th most among Rays farmhands...named a Southern League midseason and postseason All-Star...went 3-for-3 with a home run to earn All-Star Game MVP honors and led the South Division to a 6-4 victory...played for Bravos de Margarita of the Venezuelan Winter League where he had 6 outfield assists.
- 2015: Spent season with AAA Durham and was named their Most Valuable Player by Rays Baseball Operations department...added to 40-man roster in November...midseason and postseason International League All-Star as utility player...named Triple-A All-Star by Baseball America after season...his 43 doubles led IL and tied for 3rd in the minors...led IL with 58 extra-base hits...ranked among IL leaders with 229 total bases (3rd), .471 SLG (3rd), 142 hits (4th), .366 OBP (4th), 74 runs (4th) and .292 avg. (8th)...hit .370 (50x135) with 19 doubles against left-handers...July Rays Minor League Player of the Month, hitting .351 (27x77)...played for Escogido of Dominican Winter League.

**POSTSEASON EXPERIENCE:** None.

## MOTTER'S PLAYING RECORD

YEAR	CLUB	AVG	G	AB	R	Н	TB	2B	3B	HR	RBI	SH	SF	HB	BB	S0	SB	CS	SLG	OBP
2011	Princeton	.323	46	158	37	51	76	13	0	4	23	0	3	1	33	26	22	2	.481	.436
	Bowling Green	.182	3	11	1	2	5	0	0	1	3	0	0	0	1	4	1	0	.455	.250
2012	Bowling Green	.244	99	303	41	74	110	17	2	5	37	5	0	3	50	60	24	12	.363	.357
2013	Charlotte	.290	67	210	26	61	88	14	2	3	21	5	1	1	22	29	20	8	.419	.359
	GCL Rays	.364	4	11	1	4	6	2	0	0	0	0	0	0	2	1	0	0	.545	.462
2014	Montgomery	.274	119	452	60	124	197	19	3	16	61	6	9	5	34	71	15	7	.436	.326
2015	Durham	.292	127	486	74	142	229	43	1	14	72	1	9	5	57	95	26	8	.471	.366
2016	Durham	.229	88	350	44	80	136	17	0	13	46	0	2	2	33	65	19	4	.389	.297
	TAMPA BAY	.188	33	80	11	15	24	3	0	2	9	0	1	1	11	19	0	1	.300	.290
Minor	Lg Totals	.272	553	1981	284	538	847	125	8	56	263	17	24	17	232	351	127	41	.428	.349
ML To	itals	.188	33	80	11	15	24	3	0	2	9	0	1	1	11	19	0	1	.300	.290

# MLB Rehab Assignment

## **MOTTER's PITCHING RECORD**

YEAR	CLUB	W-L	ERA	G	GS	CG	SH0	SV	IP	Н	R	ER	HR	HB	BB	S0	WP	BK
2016	TAMPA BAY	0-0	0.00	1	0	0	0	0	0.1	1	0	0	0	0	0	0	0	0

## **MOTTER'S CAREER TRANSACTIONS**

- Selected by Tampa Bay in the 17th round of the 2011 MLB First-Year Player Draft; signed by scout Brad Matthews.
- Acquired by Seattle along with Richie Shaffer (inf) from Tampa Bay in exchange for Dalton Kelly (inf), Andrew Kittredge (rhp) and Dylan Thompson (rhp) on Nov. 18, 2016.

MA	RINERS W	/ITH 4 E	XTR	АВ	ASE	НП	S IN	I A G	AME	
Player	Date	Орр.	AB	R	Н	2B	3B	HR	RBI	XBH
Mike Blowers	5/24/1995	BOS	5	2	4	2	1	1	8	4
Ken Griffey Jr.	7/1/1998	COL	5	2	4	3	0	1	2	4
Mike Cameron	5/2/2002	at CWS	5	4	4	0	0	4	4	4
Adrian Beltre	5/28/2007	at LAA	5	3	4	2	0	2	3	4
Raul Ibañez	6/11/2007	at CLE	5	2	4	1	1	2	5	4
Adrian Beltre	7/6/2007	at OAK	5	2	5	2	0	2	3	4
Kyle Seager	6/2/2014	at NYY	5	3	4	1	2	1	3	4

#### **BATTING FIRST AT HOME?**

On Sept. 26, 2007, the Mariners played the Cleveland Indians at Safeco Field and batted *first*...due to a previous snow out in Cleveland, it marked the first time since 1913 a team batted first in its own ballpark, but the game still counted as a Mariners home game...Toronto and Philadelphia played a three-game series under similar circumstances June 25-27, 2010 with the Blue Jays playing as the home team at Citizen Bank Park...until 1950, when it was formally abolished, the home team had the right to choose whether it batted in the top or bottom of the inning...near the turn of the century, when only one ball was used in a game, it was considered advantageous to hit first, before the ball got dirty and soft...the practice had died out by the 19-teens.

## **NL RULES IN AL PARK**

The Mariners and Marlins played a three-game series in Seattle June 24-26, 2011 in Interleague play...due to a schedule conflict in Florida, the series was played at Safeco Field, using National League rules (No DH, FLA will be bat second)...the Mariners took 2 of 3 in the series in what was the first time NL rules were used in an AL ballpark during Interleague play...the Marlins and Expos played a pair of games at Chicago's U.S. Cellular Field Sept. 13-14, 2004 due to a hurricane threat...information courtesy of David Smith/retrosheet.org.



# **SHAWN O'MALLEY (36)**

**POSITION:** Infielder/Outfielder

AGE: 29 BORN: 12-28-87 in Richland, WA

BATS: Switch THROWS: Right HEIGHT: 5-11 WEIGHT: 175

ML SERVICE: 1 years, 32 days

**CONTRACT STATUS:** Signed through 2017

ACQUIRED: Signed as a minor league free agent on Jan. 22, 2015

O'MALLEY'S CAREER HIGHS

MOST HITS: 3 - 3 times, last: 8/4/16 vs. BOS

**MOST HOME RUNS:** 1 - 3 times, last:

8/6/16 vs. LAA

MOST RBI: 3 - 8/6/16 vs. LAA

**MOST STOLEN BASES:** 

LONGEST HITTING STREAK:

4 - 2 times, last: 7/10-17/16

**CAREER GRAND SLAMS: None** 

11 times, last: 9/29/16 vs. TOR

#### 2016:

- MLB Totals Hit .229 (48x210) with 24 runs, 9 doubles, 2 triples, 2 home runs, 17 RBI and 18 walks in 89 games with Seattle.
- For the Win Hit a game-winning 3-run home run in the bottom of the 7th inning on Aug. 6 vs. LAA... marked a career-high with 3 RBI.
- Here to Stay Appeared in a careerhigh 89 games with Seattle after being recalled from AAA Tacoma on May 15.
- Versatile Made appearances defensively at shortstop (36 games, 29
- defensively at shortstop (36 games, 29 starts), right field (19 G, 2 GS), left field (15 G, 9 GS), 2nd base (12 G, 3 GS), 3rd base (7 G, 3 GS) and center field (5 G, 3 GS).

   Rainiers Land Began the season with AAA Tacoma, where he bit 317 (26x82) with 15
- Rainiers Land Began the season with AAA Tacoma, where he hit .317 (26x82) with 15 runs, 5 doubles, 1 triple, 1 home run, 13 RBI, 5 stolen bases, a .412 on-base mark and a .439 slugging percentage in 25 games.
- PERSONAL: Shawn Michael O'Malley...attended Southridge High School in Kennewick, Wash...committed to play college baseball for Washington State before signing with the Rays...as a junior in high school was named the Big Nine Conference Player of the Year, hitting over .500 without committing an error...was also All-State First Team in football as a wide receiver, defensive back and kick returner...named to the Seattle Times 4A All-State football team and was the All-Big Nine League MVP as a wide receiver in 2005... selected as a 2006 USA Today High School Baseball All-America team.
- 2006: Made his pro debut with Rookie-level Princeton at the age of 18...hit .213 (34x160) with 28 runs, 4 doubles, 1 triple, 1 home run, 10 RBI and 10 stolen bases in 50 games.
- 2007: Started season hitting .100 (4x40) over 11 games in June but rebounded to hit .289 (35x121) over last 37 games in July and August...overall, hit .242 (39x161) with 21 runs, 6 doubles, 4 triples, 10 RBI and 12 stolen bases in 48 games with short-A Hudson Valley.
- 2008: In 91 games with A Columbus, batted .237 (79x334) with 48 runs, 14 doubles, 3 triples, 23 RBI and 28 stolen bases...ranked by *Baseball America* as the No. 30 prospect in the Rays organization following the season.
- 2009: Spent the season with advanced-A Charlotte, where he hit .268 (98x366) with 73 runs, 9 doubles, 2 triples, 1 home run, 27 RBI and 40 stolen bases in 103 games...his 40 steals ranked 2nd in the organization and 4th in the Florida State League...named to the Florida State League midseason All-Star Team...hit .313 (20x64) in 20 games with Phoenix in AFL.
- **2010:** Began year with AA Montgomery, batting .181 (26x144) with 18 runs, 1 double, 3 triples, 7 RBI and 9 stolen bases...sidelined after 44 games with Montgomery due to right shoulder injury...had rehab stints with A Charlotte and GCL Rays after All-Star break.
- 2011: In 79 games with AA Montgomery, hit .276 (85x308) with 55 runs, 8 doubles, 5 triples, 1 home run, 23 RBI and 24 steals...his 24 stolen bases ranked 5th in the Southern League.
- 2012: Split the season between AAA Durham and AA Montgomery...opened the season with Durham and matched a club record with 5 SB on May 11 at Scranton/WB.
- 2013: Hit .262 (84x321) with 53 runs, 12 doubles, 6 triples, 3 home runs & 32 RBI in 91 games with Montgomery.
  2014: Hit .188 (3x16) with 3 runs and 1 RBI in 11 games with the Angels...made MLB debut Sept. 7 at Minnesota, singling in his first plate appearance...played at three levels in the system: Salt Lake (89 G), AA Arkansas (11 G) and AZL Angels (3 G), combining to bat .317 (114x360) with 19 doubles, 11 triples, 4 home runs and 46 RBI...Mid-Season PCL All-Star.

#### O'MALLEY (continued)

2015: Hit .262 (11x42) with 10 runs, 1 double, 1 home run, 7 RBI and .418 on-base mark in 24 games with Seattle after selection from AAA Tacoma on Sept. 1...appeared with the Mariners at center field (14 games, 10 starts), left field (4 G, 1 GS), right field (3 G, 1 GS) and 3rd base (3G)...reached base safely in 13 of 24 games including 9 of the first 11 games...in his first 11 games, reached base 19 times via hit (10) or walk (9), batting .417 (10x24) with 8 runs, 1 double, 1 home run and 5 RBI...went 3-for-4 with 2 RBI in his Mariners debut Sept. 2 at Houston...according to Elias Sports Bureau became 4th player with 3+ hits and 2+ RBI in first game with Seattle, joining Henry Cotto (4/6/88 at OAK). Eliezer Alfonzo (5/30/10 at LAA) & Seth Smith (4/6/15 vs. LAA)...in 89 games with AAA Tacoma, hit .297 (92x310) with 50 runs, 11 doubles, 5 triples, 5 home runs, 39 RBI, 19 walks and 20 stolen bases...hit .376 (47x125) in 32-game stretch from May 27-June 30 (before going on DL)...led the PCL in batting during this time frame...placed on the minor league DL with left hand injury on July 1-Aug. 1; included a 3-game rehab assignment with Everett, July 29-31...recorded his first career multi-homer game Aug. 27 vs. Nashville (3x4, 2B, 2 HR, 4 RBI, 10 TB)...signed with the Mariners as a minor league free agent with an invite to Spring Training on Jan. 22.

**POSTSEASON EXPERIENCE: None.** 

## O'MALLEY'S PLAYING RECORD

YEAR	CLUB	AVG	G	AB	R	Н	TB	2B	3B	HR	RBI	SH	SF	НВ	BB	S0	SB	CS	SLG	OBP
2006	Princeton	.213	50	160	28	34	43	4	1	1	10	5	1	7	16	38	10	3	.269	.310
2007	Hudson Valley	.242	48	161	21	39	53	6	4	0	10	7	0	5	20	40	12	3	.329	.344
2008	Columbus	.237	91	334	48	79	99	14	3	0	23	8	2	11	34	77	28	14	.296	.325
2009	Charlotte	.268	103	366	73	98	114	9	2	1	27	6	2	15	58	80	40	14	.311	.388
2010	Montgomery	.181	44	144	18	26	33	1	3	0	7	3	0	6	16	32	9	1	.229	.289
	GCL Rays	.375	2	8	1	3	3	0	0	0	1	0	1	1	0	0	2	0	.375	.400
	Charlotte	.320	8	25	8	8	14	2	2	0	3	2	0	3	4	2	4	0	.560	.469
2011	Montgomery	.276	79	308	55	85	106	8	5	1	23	7	1	4	42	58	24	13	.344	.369
2012	Durham	.245	67	216	32	53	67	4	2	2	18	7	4	3	17	49	11	1	.310	.304
	Montgomery	.231	35	121	22	28	37	3	3	0	5	3	1	2	17	24	7	3	.306	.333
2013	Montgomery	.262	91	321	53	84	117	12	6	3	32	11	3	6	32	60	24	3	.364	.337
2014	Arkansas	.188	11	32	3	6	8	0	1	0	5	1	1	0	6	8	1	0	.250	.308
	Salt Lake	.330	89	318	60	105	151	19	9	3	38	9	3	7	39	44	13	4	.475	.411
	AZL Angels	.300	3	10	3	3	8	0	1	1	4	1	0	0	1	4	1	0	.800	.364
	LOS ANGELES-A	L.188	11	16	3	3	3	0	0	0	1	0	0	0	0	8	2	0	.188	.188
2015	Tacoma	.297	89	310	50	92	128	11	5	5	39	8	2	5	19	47	20	7	.413	.345
	Everett	.182	3	11	1	2	3	1	0	0	2	1	0	0	0	4	0	0	.273	.182
	SEATTLE	.262	24	42	10	11	15	1	0	1	7	2	1	0	12	14	3	0	.357	.418
2016	Tacoma	.317	25	82	15	26	36	5	1	1	13	3	1	1	13	18	5	1	.439	.412
	SEATTLE	.229	89	210	24	48	67	9	2	2	17	1	0	3	18	59	6	2	.319	.299
Minor	Lg Totals	.263	838	2927	491	771	1020	99	48	18	260	82	22	76	334	585	211	67	.348	.352
ML To	tals	.231	124	268	37	62	85	10	2	3	25	3	1	3	30	81	11	2	.317	.315

#### O'MALLEY'S CAREER TRANSACTIONS

- Selected by Tampa Bay in the 5th round of the 2006 June draft...Signed by Rays scout Paul Kirsch.
- Signed by Los Angeles (AL) as a minor league free agent, Dec. 18, 2013.
- Signed by Seattle as a minor league free agent, Jan. 22, 2015.

#### THE MARINER MOOSE

On Opening Night, 1990, the Mariner Moose became the first mascot in team history. The Moose was selected from over 2,500 entries submitted by children 14 and under across the Pacific Northwest. It was the idea of Ammon Spiller, a fifth grader from Central Elementary School in Ferndale, WA. The Mariner Moose is available for some public appearances. Call the Mariners office at (206) 346-4000 for details.



# **DILLON OVERTON (60)**

POSITION: Left-Handed Pitcher

AGE: 25, turns 26 Aug. 17

BATS: Left THROWS: Left HEIGHT: 6-2 WEIGHT: 172

ML SERVICE: 0 years, 33 days

**CONTRACT STATUS:** Signed through 2017

ACQUIRED: In trade with Oakland in exchange for Jason Goldstein

(c) on Jan. 26, 2017

#### 2016:

- MLB Totals Was 1-3 with 11.47 ERA (31 ER, 24.1 IP) with 17 strikeouts in 7 games (5 GS) with Oakland.
- MLB Debut Selected by Oakland June 25 and won his Major League debut at Los Angeles-AL (5.2 IP, 7 H, 3 R, 3 ER, 2 BB, 3 K, 3 HR).
- AAA Was 13-5 with 3.29 ERA (46 ER, 125.2 IP) with 105 strikeouts in 21 games (20 GS) with Nashville.

# **OVERTON'S CAREER HIGHS**

**MOST STRIKEOUTS:** 

6 — 7/19/16 vs. HOU (w/OAK) **LOW-HIT GAME:** None

LONGEST WINNING STREAK: 1 — 6/25/16 LONGEST LOSING STREAK:

3 — 6/30/16-present MOST INNINGS:

6.1 - 7/19/16 vs. HOU (w/OAK)

- Leaderboard Ranked 3rd in wins (13), 5th in ERA (3.29) in Pacific Coast League.
- Streaking Won 9 straight starts with AAA Nashville May 17-July 10, going 9-0 with a 1.71 ERA (11 ER, 58.0 IP) with 47 strikeouts...was 12-1 in final 14 starts of the season.
- Limiting Homers Allowed 0.43 home runs per 9.0 innings with Nashville (6 HR, 125.2 IP).
- None for You Allowed lead-off home run in seventh inning on July 10 vs. New Orleans, snapping a nine-game, 64.0-inning, 264-batter Triple-A homerless streak.

PERSONAL: Dillon Ray Overton...is married, Morgan...graduated from Weatherford (OK) High School...attended University of Oklahoma...All-Big 12 Second Team as junior in 2013 and honorable mention in 2011 and 2012...2011 Collegiate Baseball Freshman All-American...Oakland's 2nd round selection in 2013 MLB First-Year Player Draft.

CAREER: MLB debut with Oakland in 2016...led Oakland farm system in wins (13) in 2016 and ERA (3.43) in 2015...Oakland's 8th-best prospect by *Baseball America* after 2014 & 2015.

2013: Selected by Oakland in 2nd round of 2013 First-Year Player Draft...did not play...on Vermont disabled list July 1 and underwent "Tommy John" surgery on left elbow July 9.

2014: Did not pitch until June 23 as he continued recovery from "Tommy John" surgery... professional debut with AZL Athletics...was combined 0-3 with 1.95 ERA (8 ER, 37.0 IP) in 12 starts with AZL Athletics and A Vermont...had a 13.25 K/BB ratio (53 K/4 BB)... did not allow a home run...promoted to Vermont Aug. 6...rated as Oakland's 8th-best prospect by Baseball America following the season.

2015: Started with A Stockton, going 2-4 with 3.82 ERA in 14 games (12 GS) before promotion to AA Midland July 2...5-2 with 3.06 ERA in 13 starts with Midland...led Oakland farm system in ERA and T3rd in strikeouts (106)...finished season with 20.2-inning scoreless streak dating to fifth inning of Aug. 15 vs. Tulsa...not on postseason roster for Midland... rated as Oakland's 8th-best prospect by Baseball America following the season.

**POSTSEASON EXPERIENCE:** None.

## **OVERTON'S PLAYING RECORD**

YEAR	CLUB	W-L	ERA	G	GS	CG	SH0	SV	IP	Н	R	ER	HR	HB	BB	S0	WP	BK
2014	AZL Athletics	0-2	1.64	7	7	0	0	0	22.0	19	8	4	0	2	3	31	0	0
	Vermont	0-1	2.40	5	5	0	0	0	15.0	11	4	4	0	1	1	22	0	0
2015	Stockton	2-4	3.82	14	12	0	0	0	61.1	62	29	26	7	3	12	59	1	0
	Midland	5-2	3.06	13	13	0	0	0	64.2	65	22	22	4	0	15	47	1	0
2016	Nashville	13-5	3.29	21	20	1	0	0	125.2	132	50	46	6	2	31	105	1	1
	OAKLAND	1-3	11.47	7	5	0	0	0	24.1	48	31	31	12	1	7	17	1	0
Minor	Lg Totals	20-14	3.18	60	57	1	0	0	288.2	289	113	102	17	8	62	264	3	1
ML To	tals	1-3	11.47	7	5	0	0	0	24.1	48	31	31	12	1	7	17	1	0

# MLB Rehab Assignment

# **OVERTON'S CAREER TRANSACTIONS**

- Selected by Oakland in 2nd round of 2013 MLB First-Year Player Draft...signed by scout Yancy Ayres.
- Acquired by Seattle from Oakland in exchange for Jason Goldstein (c) on Jan. 26, 2017.



# **JAMES PAXTON (65)**

**POSITION:** Left-Handed Pitcher

**AGE: 28** BORN: 11-6-88 in Ladner, BC, Canada

**BATS:** Left THROWS: Left **HEIGHT:** 6-4 WEIGHT: 220

ML SERVICE: 2 years, 151 days

**CONTRACT STATUS:** Signed through 2017

ACQUIRED: Mariners 4th round selection in the 2010 June draft;

signed by Mariners scouts Brian Williams and Jesse Kapellusch

**PRONUNCIATION: PAKS-tin** 

#### 2015:

- Totals Went 6-7 with a 3.79 ERA (51 ER, 121.0 IP) with 117 strikeouts and 24 walks in 20 starts with Seattle.
- Strong Finish Was 3-2 with 3.23 ERA (20 ER, 55.2 IP) with 56 strikeouts in final 9 starts (8/1-9/28)... in 11 starts (6/1-7/27), was 3-5 with 4.27 ERA (31 ER, 65.1 IP).
- Strikeout Rates Struck out 8.70 batters per 9.0 innings (117 K, 121.0 IP), highest of career (7.88 in 2013, 7.18 in 2014 & 7.52 in 2015)...his 4.74

## **PAXTON'S CAREER HIGHS**

**MOST STRIKEOUTS:** 

10 - 2 times, last 6/6/16 vs. CLE **LOW-HIT GAME: None LONGEST WINNING STREAK:** 

6 - 9/7/13 - 8/15/14LONGEST LOSING STREAK:

4 - 2 times, last 5/28/15-6/6/16 **MOST INNINGS PITCHED:** 

8.1 - 8/7/16 vs. LAA

K/BB rate (109 K, 23 BB) is also best of career (3.00 in 2013, 2.03 in 2014 & 1.93 in 2015).

- Throwing Strikes Walked 2 or fewer in 19 of 20 starts this season...had 4.88 SO/BB ratio (117 K, 24 BB) and an 8.70 K/9.0 IP ratio (117 K, 121.0 IP).
- Limiting Damage Allowed 3 earned runs or fewer in 15 of his 20 starts this season... left the game with the lead in 7 of his last 14 games (7/2-9/28).
- Four K's Struck out four Rangers batters in the first inning on Sept. 6 vs. Texas, becoming the 4th pitcher in club history to record 4 strikeouts in 1 inning (also: Felix Hernandez - 2010, Kazuhiro Sasaki - 2003 & Matt Young - 1990).
- Injury & Rehab Placed on 15-day disabled list on Aug. 16 (retroactive to Aug. 8) with a left elbow contusion...made 1 rehab start on Aug. 20 with AAA Tacoma vs. Las Vegas (3.0 IP, 2 H, 0 R, 0 ER, 1 BB, 3 K) before being activated on Aug. 25.
- Career Game Earned win in 3-1 win vs. Los Angeles on Aug. 7...career-high 8.1 innings...was lifted in 9th inning with 1 out after being hit by line drive on pitching elbow.
- Distance 8.0+ innings in back-to-back starts Aug. 1 vs. BOS (8.0 IP) & Aug. 7 vs. LAA (8.1 IP).
- Ring 'Em Up Career-high with 10 strikeouts June 6 vs. Cleveland (also: 9/24/13 vs. KC).
- Efficient Got through 8.0 innings on just 78 pitches on July 7 at Kansas City (no-decision).
- AAA Began year with AAA Tacoma, going 4-3 with 3.97 ERA (21 ER, 47.2 IP) in 10 starts.
- PERSONAL: James Alston Paxton...resides in Kirkland, WA with wife Katie...native of Ladner, British Columbia, a suburb of Vancouver 22 miles from border crossing in Blaine, WA...attended Delta Secondary School where he helped win BC's Best Tournament Championship as junior and senior...went 7-1 with 1.70 ERA with 65 strikeouts as a senior...pitched for University of Kentucky from 2007-09...was 11-5 with 4.91 ERA (81 ER, 148.1 IP) and 168 strikeouts in 55 games (24 starts) for Wildcats...finished junior season (2009) ranked 17th in nation and 4th in SEC with 115 strikeouts...3rd in NCAA averaging 13.22 strikeouts per 9.0 innings...three-time member of SEC Academic Honor Roll...selected by Toronto in supplemental 1st round in 2009 June draft, but did not sign.
- CAREER: Has spent 6 years in the Mariners organization, including parts of 4 Major League seasons, after being selected by Seattle in the 4th round of the 2010 MLB First-Year Player Draft...made his MLB debut with the Mariners on Sept. 7, 2013 vs. Tampa Bay.
- 2010: Did not immediately sign after selection in 4th round of 2010 June draft...made 4 starts for Grand Prairie in independent American Association (1-2, 4.08 ERA) before draft.
- 2011: Was 6-3 with 2.37 ERA (25 ER, 95.0 IP) in 17 starts with A Clinton and AA Jackson... had 131 strikeouts, T2nd-most among Mariners farmhands...among MiLB players with 90.0+ IP, was 2nd with 12.41 K/9.0 IP...No. 8 prospect in Midwest League...pitched for World squad in All-Star Futures Game (1.0 ShO IP)...Midwest League All-Star...went 3-3, 2.73 (17 ER, 56.0 IP) in 10 starts with Clinton...season-high 13 strikeouts June 16 vs. Quad Cities...went 3-0, 1.85 (8 ER, 39.0 IP) in 7 starts for Jackson.

2012: With AA Jackson went 9-4 with a 3.05 ERA (36 ER, 106.1 IP) in 21 starts...went 2-0, 0.00 (0 ER, 13.0 IP) in 2 playoff starts...Southern League Pitcher of the Week for April 5-15...on DL May 26-July 2 with right knee soreness...went 6-1, 2.40 ERA in 11 starts in return from DL...played for Peoria in AFL...ranked as Mariners No. 4 prospect by Baseball America following season...No. 5 left-handed pitching prospect by MLB.com.

2013: Major League debut Sept. 7 vs. Tampa Bay (6.0,4,2,1,1,3,HR), recording the win... career-high 10 strikeouts Sept. 24 vs. Kansas City; joined Oakland's Dan Straily as only other AL rookie pitcher with 10+ K's in a start in 2013 without a walk...became first Seattle pitcher to open MLB career with a 3-game win streak (all appearances being starts) since Freddy Garcia in 1999...spent majority of season with AAA Tacoma, going 8-11 with 4.45 ERA (70 ER, 145.2 IP) in 28 games/26 starts...T3rd in PCL in strikeouts and starts.

2014: Opened career 6-0 with 1.88 ERA in first 9 career starts; longest win streak to open a career in Mariners history...faced 144 straight batters without allowing an extra-base hit Aug. 20-Sept. 22...2nd-longest streak in MLB in 2014 (W. Davis, 178 BF) and in club history (J. Beattie, 157 BF, 1982)...in first 15 starts had 2.01 ERA (20 ER, 89.2 IP), 5th-lowest ERA in first 15 to begin career (all starts) dating back to 1914...on DL April 9-Aug. 2 with strain of left latissimus dorsi muscle...transferred to 60-day DL on June 9...made 4 combined rehab stats with AAA Tacoma and Short-A Everett...first pitcher since 1954 to record 7+ shutout innings with 9+ strikeouts in two of first five career games (LHP Karl Spooner, Brooklyn)...first pitcher since 1967 to toss 6.0+ shutout innings in three of first five career games (RHP Cisco Carlos, CWS)...first rookie in club history to start a home opener...began career with 2.66 ERA (29 ER, 98.0 IP) in 17 career MLB starts; 2nd-lowest ERA by a Mariners pitcher in first 17 career starts (Pineda - 2.58 in 2011).

2015: Made 13 starts, going 3-4 with 3.90 ERA (29 ER, 67.0 IP)...went 3-3 with a 2.60 ERA (15 ER, 52.0 IP) in final 10 starts...career-high scoreless streak of 20.0 innings May 5-17; 29th scoreless streak of 20.0+ innings in club history, and longest by lefty starter since Erik Bedard (20.0, May 8-31, 2011)...strained left middle finger and placed on disabled list May 29...made 3 rehab starts in Aug. and Sept. with AAA Tacoma...left last start on Sept. 24 at Kansas City with torn fingernail on left hand...pitched for Peoria in AFL.

**POSTSEASON EXPERIENCE: None.** 

# **PAXTON'S PLAYING RECORD**

YEAR	CLUB	W-L	ERA	G	GS	CG	SH0	SV	IP	Н	R	ER	HR	HB	BB	S0	WP	BK
2010	Grand Prairie	1-2	4.08	4	4	0	0	0	17.2	15	9	8	1	0	7	18	1	0
2011	Clinton	3-3	2.73	10	10	0	0	0	56.0	45	21	17	1	1	30	80	6	0
	Jackson	3-0	1.85	7	7	0	0	0	39.0	28	10	8	2	1	13	51	3	1
2012	Jackson	9-4	3.05	21	21	0	0	0	106.1	96	43	36	5	1	54	110	13	1
2013	Tacoma	8-11	4.45	28	26	2	1	0	145.2	158	84	72	10	3	58	131	14	0
	SEATTLE	3-0	1.50	4	4	0	0	0	24.0	15	5	4	2	0	7	21	0	0
2014	SEATTLE	6-4	3.04	13	13	0	0	0	74.0	60	29	25	3	1	29	59	7	0
	Tacoma #	0-1	4.35	3	3	0	0	0	10.1	13	7	5	2	0	6	14	0	0
	Everett #	0-1	6.75	1	1	0	0	0	2.2	2	2	2	1	0	1	2	1	0
2015	SEATTLE	3-4	3.90	13	13	0	0	0	67.0	67	34	29	8	0	29	56	5	0
	Tacoma #	0-1	8.10	3	3	0	0	0	6.2	12	6	6	0	0	3	4	2	0
2016	Tacoma	4-3	3.73	11	11	0	0	0	50.2	43	24	21	6	0	15	53	4	0
	SEATTLE	6-7	3.79	20	20	0	0	0	121.0	134	62	51	9	1	24	117	5	0
Ind. Lg	Totals	1-2	4.08	4	4	0	0	0	17.2	15	9	8	1	0	7	18	1	0
Minor	Lg Totals	27-24	3.60	84	82	2	1	0	417.1	397	197	167	27	6	180	445	43	2
ML To	tals	18-15	3.43	50	50	0	0	0	286.0	276	130	109	22	2	89	253	17	0

# MLB Rehab Assignment

 BATTING
 AVG
 AB
 R
 H
 TB
 2B
 3B
 HR
 BI
 SF
 HB
 SO
 SB
 CS
 SLG
 OBP

 Career
 .000
 7
 1
 0
 0
 0
 0
 1
 0
 0
 2
 7
 0
 0
 .000
 .222

Last Hit - None

Last Home Run - None

## PAXTON'S CAREER TRANSACTIONS

- Selected by Toronto in the supplemental first round (37th overall) in the 2009 June draft.
- Selected by Seattle in the 4th round of the 2010 June draft...signed by Mariners scouts Brian Williams and Jesse Kapellusch.
- On disabled list April 9-Aug. 2, 2014 with a left lat strain...transferred to 60-day DL June
   9...included rehab assignments with AAA Tacoma and A Everett.
- On disabled list May 29-Sept. 13, 2015 with a strained tendon in left middle finger...
   included rehab assignment with AAA Tacoma.
- On disabled list Aug. 16 (retro to Aug. 8)-Aug. 25 with left elbow contusion...included rehab assignment with AAA Tacoma.

**WEIGHT: 235** 



# **JAMES PAZOS (47)**

**POSITION:** Left-Handed Pitcher AGE: 25, turns 26 May 5 BORN: 5-5-91 in Gilbert, AZ **BATS:** Right **THROWS:** Left **HEIGHT:** 6-2

ML SERVICE: 0 years, 67 days

**CONTRACT STATUS:** Signed through 2017

ACQUIRED: In trade from New York-AL in exchange for Zack Littell

(rhp) on Nov. 18, 2016

PRONUNCIATION: Pazos (PAH-zohse)

#### 2016:

- Totals Went 1-0 with a 13.50 ERA (5 ER, 3.1 IP) in seven relief outings in three stints with New York-AL (5/4-5. 5/17-20 and 9/6-10/2) but did not appear in a game in first two stints.
- Debut Season debut in Sept. 6 win vs. Toronto (1 BF, 1 H).
- First Win Earned first MLB win on Sept. 28 vs. Boston, retiring his only batter faced in the ninth (0.1IP) before Mark Teixeira's walk-off grand slam.

## PAZOS' CAREER HIGHS

**MOST STRIKEOUTS:** 2 - 10/4/15 at BAL (w/NYY)

**LOW-HIT GAME: None** LONGEST WINNING STREAK:

1 - 9/28/16 vs. BOS (w/NYY) **LONGEST LOSING STREAK: None** 

MOST INNINGS: 1.0 - 3 time, last: 9/12/16 vs. LAD (w/ NYY)

- Minor Work In 23 relief outings with AAA Scranton/Wilkes-Barre, going 2-2 with one save and a 2.63 ERA (8 ER, 27.1 IP) and 41 strikeouts
- Injury On minor league D.L. from June 9-Aug. 25 with left elbow inflammation... made two rehab relief outings with Short-A Staten Island (3.2 IP, 3 H, 1 BB, 6 K).
- PERSONAL: James Manuel Pazos...played two seasons at the University of San Diego (2011-12)...named to 2012 Rawlings All-West Coast Conference First Team...had 2.65 ERA (31 ER, 105.1 IP) in 49 career games (five starts) for Toreros...played freshman season (2010) at Chandler-Gilbert Junior College (AZ)...2009 graduate of Highland (AZ) High School, where he earned All-Arizona honors and was named Fiesta Region Pitcher of the Year his senior season...selected by Tampa Bay in 40th round of 2009 MLB First-Year Player Draft but did not sign.
- CAREER: With the exception of one start, has been exclusively a reliever in his minor league career...has spent parts of the last two seasons with New York-AL (2015-16).
- 2012: Made his professional debut with short-season Single-A Staten Island, going 2-2 with three saves and a 1.79 ERA (8 ER, 40.1 IP) in 28 relief appearances...was named to the NYPL All-Star Game...was scoreless in 25-of-28 appearances, including a 13.2-inning scoreless streak over his final 10 games (6H, 4BB, 14K).
- 2013: Combined to go 3-1 with one save and a 3.93 ERA (15 ER. 34.1 IP) over 25 relief appearances with Short-A Staten Island and A Charleston...began the season with Staten Island, throwing 1.0 scoreless inning (1H, 1BB, 1K) in one appearance on 6/17 vs. Brooklyn...was transferred to A Charleston on June 21...went 1-0 with 1.74 ERA (2 ER, 10.1 IP) in 10 relief appearances for Scottsdale Scorpions of the Arizona Fall League.
- 2014: Combined with A Tampa (18G/1GS) and AA Trenton (28G) to go 0-3 with a 2.42 ERA (20 ER, 67.0 IP) in 46 games (one start)...held opponents to a .209 batting average (51x244)...permitted just 9XBH and no (7 doubles, 2 triples)...was 10-for-10 in save opportunities, 4th-most saves among Yankees minor leaguers...had a 3.96 ERA (11 ER, 25.0 IP) at Tampa...promoted to Trenton on June 3, recording a 1.50 ERA (7 ER, 42.0 IP).
- 2015: Made MLB debut with New York-AL (Sept. 1-Oct. 4), throwing 5.0 scoreless innings over 11 appearances...selected to New York-AL roster from AAA Scranton/Wilkes-Barre on Sept. 1...made MLB debut on Sept. 5 vs. Tampa Bay, retiring both batters faced (0.2IP, 1K)...first career strikeout on Sept. 5 vs. Tampa Bay (Daniel Nava)...combined with AA Trenton and AAA Scranton/Wilkes-Barre to go 3-1 with three saves and a 1.27 ERA (6 ER, 42.2 IP) in 27 relief appearances...began season on AA Trenton disabled list, reinstated on May 28 and earned one save with a 1.86 ERA (2 ER, 9.2 IP) in six relief appearances... was promoted to AAA Scranton/WB on June 16 and went 3-1 with two saves and a 1.09 ERA (4 ER, 33.0 IP) with 37 strikeouts in 21 relief appearances...attended spring training as a non-roster invitee, posting a 2.08 ERA (1 ER, 4.1 IP) in five relief appearances.

**POSTSEASON EXPERIENCE:** None.

#### PAZOS' PLAYING RECORD

ULUB	VV-L	ERA	u	นอ	<sub>6</sub>	อทบ	٥٧	IP	п	n	ER	пк	пр	DD	อบ	WP	DI
Staten Island	2-2	1.79	28	0	0	0	3	40.1	29	9	8	0	0	19	39	3	0
Staten Island	0-0	0.00	1	0	0	0	0	1.0	1	0	0	0	0	1	1	0	0
Charleston	3-1	4.05	24	0	0	0	1	33.1	27	15	15	3	3	8	32	2	0
Tampa	0-2	3.96	18	1	0	0	4	25.0	23	13	11	0	2	6	33	1	0
Trenton	0-1	1.50	28	0	0	0	6	42.0	28	7	7	0	1	19	42	4	0
Trenton	0-0	1.86	6	0	0	0	1	9.2	4	2	2	1	0	0	12	1	0
Scranton/Wilkes-Barr	e 3-1	1.09	21	0	0	0	2	33.0	25	6	4	0	2	15	37	2	0
NEW YORK-AL	0-0	0.00	11	0	0	0	0	5.0	3	0	0	0	0	3	3	1	0
Scranton/Wilkes-Barr	e 2-2	2.63	23	0	0	0	1	27.1	19	8	8	1	0	19	41	0	0
Staten Island	0-0	0.00	2	0	0	0	0	3.2	3	0	0	0	0	1	6	0	0
NEW YORK-AL	1-0	13.50	7	0	0	0	0	3.1	7	5	5	2	0	1	3	0	0
Lg Totals	10-9	2.30	151.0	1	0	0	18	215.1	159	60	55	5	8	88	243	13	0
tals	1-0	5.40	18.0	0	0	0	0	8.1	10	5	5	2	0	4	6	1	0
	Staten Island Staten Island Charleston Tampa Trenton Trenton Scranton/Wilkes-Ban NEW YORK-AL Scranton/Wilkes-Ban Staten Island	Staten Island   2-2	Staten Island   2-2   1.79     Staten Island   0-0   0.00     Charleston   3-1   4.05     Tampa   0-2   3.96     Trenton   0-0   1.86     Scaraton/Wilkes-Barre   3-1   1.09     NEW YORK-AL   0-0   0.00     Staten Island   0-0   0.00     NEW YORK-AL   1-0   3.50     NEW YORK-AL   1-0   3.50     Lg Totals   10-9   2.30	Staten Island   2-2   1.79   28   Staten Island   0-0   0.00   1   Charleston   3-1   4.05   24   Tampa   0-2   3.96   18   Trenton   0-0   1.86   6   Scratton/Wilkes-Barre   3-1   1.09   21   NEW YORK-AL   0-0   0.00   11   Scranton/Wilkes-Barre   2-2   2.63   23   Staten Island   0-0   0.00   2   NEW YORK-AL   1-0   3.50   7   Lg Totalis   10-9   2.30   151.0	Staten Island   2-2   1.79   28   0   Staten Island   0-0   0.00   1   0   0   0   1   0   0   0   1   0   0	Staten Island   2-2   1.79   28   0   0   Staten Island   0-0   0.00   1   0   0   Charleston   3-1   4.05   24   0   0   1   1   1   1   1   1   1   1	Staten Island   2-2   1.79   28   0   0   0   Staten Island   0-0   0.00   1   0   0   0   0   Charleston   3-1   4.05   24   0   0   0   0   0   0   0   0   0	Staten Island   2-2   1.79   28   0   0   0   0   3     Staten Island   0-0   0.00   1   0   0   0   0     Charleston   3-1   4.05   24   0   0   0   1     Tampa   0-2   3.96   18   1   0   0   4     Trenton   0-1   1.50   28   0   0   0   6     Trenton   0-1   1.86   6   0   0   0   1     Scranton/Wilkes-Barre   3-1   1.09   21   0   0   0   2     Staten Island   0-0   0.00   1   0   0   0     Staten Island   0-0   0.00   2   0   0   0   0     Staten Island   0-0   0.00   2   0   0   0   0     Lg Totals   10-9   2.30   151.0   1   0   0   18	Staten Island   2-2   1.79   28   0   0   0   0   3   40.1	Staten Island   2-2   1.79   28   0   0   0   3   40.1   29     Staten Island   0-0   0.00   1   0   0   0   0   1.0   1     Charleston   3-1   4.05   24   0   0   0   1   33.1   27     Tampa   0-2   3.96   18   1   0   0   4   25.0   23     Trenton   0-1   1.50   28   0   0   0   6   42.0   28     Trenton   0-0   1.86   6   0   0   0   1   9.2   4     Scranton/Wikes-Barre   3-1   1.09   21   0   0   0   2   33.0   25     NEW YORK-AL   0-0   0.00   11   0   0   0   1   27.1   19     Staten Island   0-0   0.00   2   0   0   0   3.2   3     NEW YORK-AL   1-0   1.350   7   0   0   0   0   3.1   7     Lg Totals   10-9   2.30   151.0   1   0   0   18   215.1   159	Staten Island   2-2   1.79   28   0   0   0   3   40.1   29   9     Staten Island   0-0   0.00   1   0   0   0   0   1.0   1   0     Charleston   3-1   4.05   24   0   0   0   1   33.1   27   15     Tampa   0-2   3.96   18   1   0   0   4   25.0   23   13     Trenton   0-1   1.50   28   0   0   0   6   42.0   28   7     Trenton   0-0   1.86   6   0   0   0   6   42.0   28   7     Scratnon/Wilkes-Barre   3-1   1.09   21   0   0   0   2   33.0   25   6     SCranton/Wilkes-Barre   2-2   2.63   23   0   0   0   1   27.1   19   8     Staten Island   0-0   0.00   2   0   0   0   3.2   3   0     Leg VORK-AL   1-0   13.50   7   0   0   0   0   3.1   7   5     Lg Totals   10-9   2.30   151.0   1   0   0   18   215.1   159   60	Staten Island   2-2   1.79   28   0   0   0   3   40.1   29   9   8     Staten Island   0-0   0.00   1   0   0   0   0   1.0   1   0   0     Charleston   3-1   4.05   24   0   0   0   1.3   3.1   27   15   15     Tampa   0-2   3.96   18   1   0   0   4   25.0   23   13   11     Trenton   0-1   1.50   28   0   0   0   6   42.0   28   7   7     Trenton   0-1   1.66   6   0   0   0   1.9.2   4   2   2     Scranton/Wilkes-Barra   3-1   1.09   21   0   0   0   2   33.0   25   6   4     NEW YORK-AL   0-0   0.00   11   0   0   0   1   27.1   19   8   8     Staten Island   0-0   0.00   2   0   0   0   3.2   3   0   0     NEW YORK-AL   1-0   13.50   7   0   0   0   3.1   7   5   5     Lg Totals   10-9   2.30   151.0   1   0   0   18   215.1   159   60   55	Staten Island   2-2   1.79   28   0   0   0   3   40.1   29   9   8   0   0   0   0   0   0   0   0   0	Staten Island   2-2   1.79   28   0   0   0   3   40.1   29   9   8   0   0   0   0   0   0   0   0   0	Staten Island   2-2   1.79   28   0   0   0   3   40.1   29   9   8   0   0   19	Staten Island   2-2   1.79   28   0   0   0   3   40.1   29   9   8   0   0   0   19   39     Staten Island   0-1   0.00   1   0   0   0   0   1.0   1   0   0   0   0   0   1   1     Charleston   3-1   4.05   24   0   0   0   1   33.1   27   15   15   3   3   8   32     Tampa   0-2   3.96   18   1   0   0   4   25.0   23   13   11   0   2   6   33     Trenton   0-1   1.50   28   0   0   0   6   42.0   28   7   7   0   1   19   42     Trenton   0-0   1.86   6   0   0   0   1   9.2   4   2   2   1   0   0   12     Scranton/Wikes-Barre 3-1   1.09   21   0   0   0   2   33.0   25   6   4   0   2   15   3   3     Scranton/Wikes-Barre 2-2   2.63   23   0   0   0   0   5.0   3   0   0   0   0   3   3     Staten Island   0-0   0.00   2   0   0   0   0   3.2   3   0   0   0   0   1   6     Key YORK-AL   1-0   13.50   7   0   0   0   3.1   7   5   5   2   0   1   3     Lg Totals   10-9   2.30   151.0   1   0   0   18   215.1   159   60   55   5   8   88   243	Staten Island   2-2   1.79   28   0   0   0   3   40.1   29   9   8   0   0   0   19   39   3     Staten Island   0-0   0.00   1   0   0   0   0   1.0   1   0   0   0   0   0   1   1   0     Charleston   3-1   4.05   24   0   0   0   1.33.1   27   15   15   3   3   8   32   2     Tampa   0-2   3.96   18   1   0   0   4   25.0   23   13   11   0   2   6   33   1     Trenton   0-1   1.50   28   0   0   0   6   42.0   28   7   7   0   1   19   42   4     Trenton   0-0   1.86   6   0   0   0   1   9.2   4   2   2   1   0   0   12   1     Scranton/Wikes-Barre   3-1   1.09   21   0   0   0   2   2   33.0   25   6   4   0   2   15   37   2     SCranton/Wikes-Barre   2-2   2.63   23   0   0   0   0   1   27.1   19   8   8   1   0   19   41   0     Staten Island   0-0   0.00   2   0   0   0   3.2   3   0   0   0   0   1   6   0     Lg Totalis   10-9   2.30   151.0   1   0   0   18   215.1   159   60   55   5   8   88   243   13

# MLB Rehab Assignment

## PAZOS' CAREER TRANSACTIONS

- Selected by Tampa Bay in 40th round of the 2009 First-Year Player draft; did not sign.
- Selected by New York-AL in 13th round of the 2012 MLB First-Year Player draft.
- Acquired by Seattle from New York-AL in exchange for Zack Littell (rhp) on Nov. 18, 2016.

## **17 WINS**

Only 10 pitchers in club history have recorded 17-or-more wins in a single season (17 times)...Randy Johnson and Jamie Moyer have each recorded three seasons with at least 17 victories...Moyer (2001, 2003) and Johnson (1997) are the only 20-game winners in club history:

,	•			•	
Wins	Pitcher	Year	Wins	Pitcher	Year
21	Jamie Moyer	2003	17	Paul Abbott	2001
20	Randy Johnson	1997	17	Dave Fleming	1992
20	Jamie Moyer	2001	17	Freddy Garcia	1999
19	Felix Hernandez	2009	17	Mark Langston	1984
19	Randy Johnson	1993	17	Mike Moore	1985
19	Mark Langston	1987	17	Jamie Moyer	1997
18	Felix Hernandez	2015	17	Aaron Sele	2000
18	Freddy Garcia	2001			
18	Erik Hanson	1990			
18	Randy Johnson	1995			

#### **SAVE RULE**

Credit a pitcher with a save when he meets all three of the following conditions:

- (1) He is the finishing pitcher in a game won by his club; and
- (2) He is not the winning pitcher; and
- (3) He qualifies under one of the following conditions:
  - (a) He enters the game with a lead of no more than three runs and pitches for at least one inning; OR
  - (b) He enters the game, regardless of the count, with the potential tying run either on base, or at bat or on deck (that is, the potential tying run is either on base or is one of the first two batsmen he faces); OR
- (c) He pitches effectively for at least three innings.



# D.J. PETERSON (28)

**POSITION:** Infielder

AGE: 25 BORN: 12-31-91 in Chandler, AZ

BATS: Right THROWS: Right HEIGHT: 6-1 WEIGHT: 205

ML SERVICE: None

**CONTRACT STATUS:** Signed through 2017

ACQUIRED: Mariners 1st round selection in 2013 MLB First-Year

Player Draft; signed by Mariners scout Chris Pelekoudas

#### 2016:

- Totals Hit .264 (120x455) with 57 runs, 28 doubles, 1 triple, 19 home runs, 78 RBI in 119 games between AA Jackson and AAA Tacoma.
- Leaderboard Among Southern League leaders ranked T14th with 11 home runs.
- Strong Run Hit safely in a season-high 17 games, May 20-June 6 (.328/22x67, 10 R, 5 2B, 6 HR, 14 RBI, HBP, 6 BB); 17-game hitting streak was the 2nd-longest streak in the Southern League in 2016 and tied for the longest in his career.
- Promotion Promoted to Tacoma from Jackson on June 29.
- Power Up Homered in 3 consecutive games, July 3-5, including hitting his first career AAA home run on July 3 vs. Las Vegas (1x2, 2 R, HR, RBI)
- High Recorded career-high 5 hits on Aug. 3 at El Paso w/Tacoma (5x5, 2 R, 2B, HR, 3 RBI)
- Injury Placed on the 7-day DL (8/23-9/20) with a fractured finger on left hand
- PERSONAL: Douglas Anthony Peterson...graduated from Gilbert (AZ) High School in May, 2010...originally selected by the Mariners in the 33rd round of the 2010 First-Year Player draft, but did not sign...played 3 seasons at the University of New Mexico (2011-13)... named 2012 and 2013 Mountain West Male Athlete of the Year...named Mountain West Co-Player of the Year with teammate Mitch Garver in 2013 (also earned honor in 2012)... won the MW overall triple crown in 2012 and 2013...a semifinalist for the 2013 Golden Spikes and Dick Howser awards...National Collegiate Baseball Writers' Association's (NCBWA) District VIII Player of the Year...named to Baseball America, Louisville Slugger/Collegiate Baseball and American Baseball Coaches Association/Rawlings All-America first teams, and NCBWA second team...selected by Seattle with 12th pick in first round of 2013 MLB Draft, the highest draft choice in Lobo baseball history.
- **CAREER:** Consensus top-100 prospect by *Baseball America*, MLB.com and Baseball Prospectus prior to the 2014 and 2015 seasons...has appeared exclusively at first base and third base during his minor league career.
- 2013: Split first professional season between Everett and Clinton...despite appearing in only 29 games with Everett, finished tied for team lead in home runs and T3rd in RBI... recorded first career multi-home run game on July 6 vs. Salem-Keizer...season was cut short after being hit in the jaw on Aug. 22 in bottom of 3rd inning vs. Wisconsin; diagnosed as an open fracture of the left mandible and underwent surgery on Aug. 23 at the University of Iowa Medical Center in Iowa City, Iowa.
- 2014: Split season between A High Desert and AA Jackson...was 1 of 5 minor league players to record at least 30 home runs, while driving in at least 100 runs...since 1992, is only 3rd Mariners farmhand to accomplish the feat: Alex Liddi (30 HR, 104 RBI) in 2011 with AAA Tacoma and 1B Rich Poythress (31 HR, 130 RBI) in 2010 with High-A High Desert...from May 8-June 23 led all Minor League players in extra-base hits and RBI, while ranking 2nd in home runs and 3rd in doubles (.363/61x168, 36 R, 19 2B, 16 HR, 57 RBI, 17 BB)...at the time of promotion to Jackson on 24, ranked among California League leaders in slugging percentage (1st/.615), total bases (1st/168), RBI (1st/71), extra-base hits (T1st/42), home runs (2nd/18), doubles (3rd/23), hits (T5th/89) and average (6th/.326)...reached base safely via a hit or walk in 52 of 58 games...played for the Surprise Saguaros in Arizona Fall League...played in Arizona Fall League Fall Stars game...named by Baseball America as Seattle's #2 prospect...named the 8th-best prospect in the Southern League and the 10th-best prospect in the California League following the 2014 season.
- 2015: Spent majority of season with AA Jackson, but appeared in 4 games AAA Tacoma... promoted to Tacoma on July 29...placed on disabled list on Aug. 2 for remainder of season with a right achilles tendon strain...played for Peoria Javelinas in Arizona Fall League...named Seattle's #10 prospect by Baseball America heading into 2016 season.

**POSTSEASON EXPERIENCE: None.** 

## PETERSON'S PLAYING RECORD

YEAR	CLUB	AVG	G	AB	R	Н	TB	2B	3B	HR	RBI	SH	SF	HB	BB	S0	SB	CS	SLG	OBP	
2013	Everett	.312	29	109	20	34	58	6	0	6	27	0	1	0	13	18	0	1	.532	.382	
	Clinton	.293	26	99	16	29	57	5	1	7	20	0	0	1	7	24	1	0	.576	.346	
2014	High Desert	.326	65	273	51	89	168	23	1	18	73	0	1	2	23	65	6	0	.615	.381	
	Jackson	.261	58	222	32	58	105	8	0	13	38	0	1	3	22	51	1	1	.473	.335	
2015	Jackson	.223	92	354	39	79	123	19	2	7	44	0	1	3	31	89	4	0	.347	.290	
	Tacoma	.214	4	14	0	3	4	1	0	0	0	0	0	0	0	3	0	1	.286	.214	
2016	Jackson	.271	73	277	31	75	129	21	0	11	43	0	4	4	27	68	1	1	.466	.340	
	Tacoma	.253	46	178	26	45	78	7	1	8	35	0	0	3	11	51	0	1	.438	.307	
Minor	Lg Totals	.270	393	1526	215	412	722	90	5	70	280	0	8	16	134	369	13	5	.473	.334	

## PETERSON'S CAREER TRANSACTIONS

- Selected by Seattle in the 1st round (12th pick) of the 2013 MLB First-Year Player Draft; signed by Mariners scout Chris Pelekoudas.

## **TWO-TIME MARINERS**

In club history, a total of 40 players have spent at least two different stints with the Mariners, Mike Blowers, Raul Ibañez, Norm Charlton & Jeff Nelson are the only players with three separate stints:

Joe Beimel (2014, 2015) Mike Blowers (1992-95, 1997, 1999) Bret Boone (1992-93, 2001-2005) Willie Bloomquist (2002-08, 2014-15) Mark Lowe (2006-10, 2015) Russell Branyan (2009, 2010) Endy Chavez (2009, 2013) Bryan Clark (1981-83, 1990) Darnell Coles (1983-85, 1988-90) Larry Cox (1977, 1979-80) Bob Galasso (1977, 1981) Ken Griffey Jr. (1989-1999, 2009-10) Lee Guetterman (1984-87, 1995-96) Franklin Gutierrez (2009-13, 15-16)

Raul Ibañez (1996-00, 2004-08, 2013) Dennis Powell (1987-90, 1992-93) Mike Jackson (1988-91, 1996) Bill Krueger (1991, 1995) John Mabry (1999-2000, 2003) Norm Charlton (1993, 1995-97, 2001) Larry Milbourne (1977-80, 1984-85) Kendrys Morales (2013, 2014) Michael Morse (2005-08, 2013) John Moses (1982-87, 1992) Jerry Narron (1980-81, 1987) Jeff Nelson (1992-95, 2001-03, 2005) Joe Oliver (1998, 2000) Miguel Olivo (2004-05, 2011-12) Clay Parker (1987, 1992)

Guillermo Quiroz (2006, 2009-10) Arthur Rhodes (2000-03, 2008) George Sherrill (2004-07, 2012) Denny Stark (1999-2001, 2009) Brian Sweeney (2003, 2010) Bill Swift (1985-91, 1998) Lee Tinsley (1993, 1997) Ron Villone (1995, 2004-2005) Chris Widger (1995-96, 2000) Tom Wilhelmsen (2011-15, 2016) Matt Young (1983-86, 1990)

#### MARINERS 100 RBI SEASONS

Kon Griffov Ir 147 (1997)
Ken Griffey Jr
Ken Griffey Jr 146 (1998)
Edgar Martinez 145 (2000)
Bret Boone 141 (2001)
Ken Griffey Jr 140 (1996)
Jay Buhner 138 (1996)
Ken Griffey Jr 134 (1999)
Alex Rodriguez 132 (2000)
Alex Rodriguez 124 (1998)
Raul Ibañez123 (2006)
Alex Rodriguez 123 (1996)
Richie Sexson 121 (2005)
Jay Buhner 121 (1995)
Bret Boone 117 (2003)
Alvin Davis 116 (1984)
Edgar Martinez 116 (2001)
Edgar Martinez 113 (1995)
Alex Rodriguez 111 (1999)
Tino Martinez
Raul Ibañez
110 (2000)

Mike Cameron 110 (2001)	
Jay Buhner 109 (1997)	
Ken Griffey Jr 109 (1993)	
Edgar Martinez 108 (1997)	
Richie Sexson 107 (2006)	
Jim Presley 107 (1986)	
Bret Boone 107 (2002)	
Willie Horton 106 (1979)	
Nelson Cruz105 (2016)	
Raul Ibañez 105 (2007)	
Robinson Canó 103 (2016)	
Ken Griffey Jr 103 (1992)	
Edgar Martinez 103 (1996)	
John Olerud103 (2000)	
Edgar Martinez 102 (1998)	
John Olerud	
Bruce Bochte 100 (1979)	
Alvin Davis	
Ken Griffey Jr	



# **BOOG POWELL (8)**

**POSITION:** Outfielder

**AGE:** 24 **BORN:** 1-14-93 in Irvine, CA

BATS: Left THROWS: Left HEIGHT: 5-10 WEIGHT: 185

ML SERVICE: None

**CONTRACT STATUS:** Signed through 2017

**ACQUIRED:** In trade with Tampa Bay along with Nathan Karns (rhp) and C.J. Riefenhauser (lhp) in exchange for Danny Farquhar (rhp), Brad Miller (inf) and Logan Morrison (inf) on Nov. 5, 2015

#### 2016:

- Totals Hit .270 (67x248) with 39 runs 9 doubles, 2 triples, 3 home runs, 27 RBI, 22 walks and 10 stolen bases in 64 games with AAA Tacoma.
- Hit Parade Hit safely in 44 of 64 games with 19 multi-hit games, including 43-hit games.
- Suspension Suspended for 80 games on June 23 after testing positive for a banned substance in violation of Major League Baseball's Joint Drug Prevention and Treatment Program...will participate in Spring Training, but has 5 games remaining on his suspension.
- PERSONAL: Herschel Mack "Boog" Powell IV...graduated from Mission Viejo HS (CA)... attended Orange Coast College (Costa Mesa, CA)...not related to former MLB first baseman of same name...originally nicknamed "Little Mack," but his parents began calling him "Boog,"...selected by Oakland in 20th round of 2012 MLB First-Year Player Draft; signed by Athletics scout Rick Magnante.
- CAREER: Played 5 minor league seasons with Oakland (2012-14), Tampa Bay (2015) and Seattle (2016)...is .301 (400x1330) career hitter in 358 career minor league games.
- 2012: Made his professional debut for the AZL Athletics, appearing in 35 games.
- **2013:** Spent season with Short-A Vermont...led club in total bases (73), SB (14) and sacrifice hits (6)...named to midseason New York-Penn League All-Star Team.
- 2014: Led Oakland system with a .343 (108x315) batting average and a .451 OBP...named midseason Midwest League All-Star and won Top Star honors, going 1-for-3 with a 2-run double, 3 runs and 2 steals (stole home in the 1st inning)...promoted to advanced-A Stockton from A Beloit on June 23...served 50-game suspension for a violation of the Minor League Drug Prevention and Treatment Program and returned in late August...chosen by Baseball America as having the Best Strike-Zone Discipline in the Midwest League after the season.
- 2015: Combined to hit .295 (131x444) with 66 runs scored, 16 doubles, 9 triples, 3 home runs, 40 RBI, 61 walks, 18 stolen bases and a .385 OBP with AA Montgomery and AAA Durham...began season with Montgomery...named to Southern League All-Star team after hitting .328 (78x238) with 44 runs, 6 doubles, 6 triples, 1 home run, 22 RBI, 29 walks, 11 stolen bases and a .408 OBP in 61 games...in 56 games with AAA Durham, hit .257 (53x206) with 22 run scored, 10 doubles, 3 triples, 2 home runs and 18 RBI.

POSTSEASON EXPERIENCE: None.

## POWELL'S PLAYING RECORD

YEAR	CLUB	AVG	G	AB	R	Н	TB	2B	3B	HR	RBI	SH	SF	НВ	BB	S0	SB	CS	SLG	OBP
2012	AZL Athletics	.306	35	111	20	34	35	1	0	0	13	2	2	0	15	9	5	2	.315	.383
2013	Vermont	.283	59	212	30	60	73	7	3	0	14	6	0	1	26	34	14	6	.344	.364
2014	Beloit	.335	69	254	43	85	109	7	4	3	17	1	1	2	53	49	16	13	.429	.452
	Stockton	.377	14	61	11	23	28	3	1	0	11	0	0	0	8	4	0	2	.459	.449
	Mesa	.300	21	70	8	21	30	3	0	2	10	2	0	0	12	11	3	4	.429	.402
2015	Montgomery	.328	61	238	44	78	99	6	6	1	22	2	1	4	29	38	11	8	.416	.408
	Durham	.257	56	206	22	53	75	10	3	2	18	4	2	2	32	41	7	6	.364	.360
2016	Tacoma	.270	64	248	39	67	89	9	2	3	27	4	3	0	22	42	10	6	.359	.326
Minor	Lg Totals	.301	358	1330	209	400	508	43	19	9	122	19	9	9	185	217	63	43	.382	.387

## **POWELL'S CAREER TRANSACTIONS**

- Selected by Oakland in 20th round of 2012 MLB First-Year Player Draft...Signed by Oakland scout Rick Magnante.
- Acquired by Tampa Bay from Oakland along with John Jaso (c), Daniel Robertson (inf) and cash considerations, in exchange for Ben Zobrist (inf/of) and Yunel Escobar (ss) Jan. 10, 2015.
- Acquired by Seattle from Tampa Bay, along with Nathan Karns (rhp) and C.J. Riefenhauser (lhp), in exchange for Danny Farguhar (rhp), Brad Miller (inf) and Logan Morrison (inf), Nov. 5, 2015.
- On MLB Suspended list June 23, 2016-April 10, 2017 (expected).



# **CARLOS RUIZ (52)**

**POSITION:** Catcher

AGE: 38 BORN: 1-22-79 in David, Chiriqui, Panama

BATS: Right THROWS: Right HEIGHT: 5-10 WEIGHT: 215

ML SERVICE: 9 years, 69 days

**CONTRACT STATUS:** Signed through 2017

ACQUIRED: In trade from Los Angeles-NL in exchange for Vidal

Nuño (lhp) on Nov. 7, 2016

#### 2016:

- The Totals Hit .264 (53x201) with 8 doubles, 3 home runs and 15 RBI in 62 games with Philadelphia and Los Angeles-NL.
- The Trade Acquired by the Dodgers from Philadelphia in exchange for A.J. Ellis (c), Tommy Bergjans (rhp) and Joey Curletta (of) on Aug. 25.
- Dodger Time In 14 games with the Dodgers, hit .278 (10x36) with 2 doubles and 3 RBI.
- With Philly Prior to the trade, hit hit .261 (43x165) with 6 doubles, 3 home runs and 12 RBI in 48 games with the Phillies.

# **RUIZ'S CAREER HIGHS**

**MOST HITS:** 

4 — 10 times; last 4/27/15 at STL (w/ PHI)
 MOST HOME RUNS: 1 — 68 times; last 4/27/16 at WAS (w/ PHI)

 MOST RBI: 7 — 5/2/12 at ATL (w/ PHI)
 MOST STOLEN BASES: 1 — 24 times; last 8/10/16 at LAD (w/ PHI)
 LONGEST HITTING STREAK: 11 — 7/8-25/11 (w/ PHI)

CAREER GRAND SLAMS:

1 - 4/9/11 at ATL (w/ PHI)

- For Starters Made his 8th career Opening Day start for the Phillies (2008-12, 2014-16) on April 4 at Cincinnati.
- Playoffs Made his 6th career postseason appearance, his first with the Dodgers...hit
   .273 (3x11) with 2 runs, 1 double, 1 home run, 4 RBI and 1 walk in 7 games.

PERSONAL: Carlos Joaquin Ruiz...along with wife Haidee, has two sons: Carlos Ricardo and Carlos...signed by Allan Lewis.

CAREER: 2012 National League All-Star...won back-to-back Wilson Defensive Player of the Year awards in 2012 and 2013, given to each team's best defensive player...team record in games started is 506-446 (.532)...since 1974, among catchers to appear in at least 1,000 games, ranks 6th in career on-base percentage with a career mark of .352...since 2007, is one of 2 catchers with 6 seasons with at least 20 doubles and a .340 OBP (also: Buster Posey)...has appeared in 1,039 career games at catcher, 4th-most among active players...is one of 2 catchers in MLB history to catch 4 separate no-hitters (also: Jason Varitek); was behind the plate for two no-hitters by Roy Halladay, one by Cole Hamels and one combined no-no...appeared in 1,029 games as a catcher with the Phillies, 4th-most in franchise history (Mike Lieberthal, 1,139; Red Dooin, 1,124 & Bob Boone, 1095).

1999: Made professional debut with the DSL Phillies...hit .305 (69x226) with 39 runs, 15 doubles, 5 triples, 4 home runs, 35 RBI and 9 walks in 60 games.

**2000:** Hit .277 (36x130) with 11 runs, 7 doubles, 1 triple, 1 home run, 22 RBI and 9 walks in 38 games with the GCL Phillies...participated in the Florida Instructional League.

**2001:** In 73 games A Lakewood, hit .261 (65x249) with 21 runs, 14 doubles, 3 triples, 4 home runs, 32 RBI and 10 walks...was on the DL from June 17-July 19 with right elbow pain... played in the Florida Instructional League for the second year in a row.

2002: Appeared in 92 games with advanced-A Clearwater...hit .213 (73x342) with 35 runs, 18 doubles, 3 triples, 5 home runs, 32 RBI and 18 walks...Florida State League All-Star Team.

**2003:** Split the season between advanced-A Clearwater and AA Reading...in 15 games with Clearwater, hit .315 (17x54) with 5 runs, 2 home runs, 9 RBI and 2 walks...with Reading, hit .266 (45x169) with 22 runs, 6 doubles, 2 home runs, 16 RBI and 12 walks in 52 games...tallied 18 multi-hit games between the two stops.

2004: Hit .284 (99x349) with 45 runs, 15 doubles, 2 triples, 17 home runs, 50 RBI and 22 walks in 101 games with Reading...ranked 2nd among Eastern League catchers in home runs (Eli Whiteside, 18)...threw out 32.9% (25x76) of potential base stealers...belted a season-high 2 home runs, including a walk-off homer, on Aug. 23 vs. New Britain...placed on the DL from May 6-May 13 with a concussion...played in the Arizona Fall League.

2005: Appeared in 100 games with AAA Scranton/Wilkes-Barre, batting .300 (104x347) with 50 runs, 25 doubles, 9 triples, 4 home runs, 40 RBI and 30 walks... hit .219 (16x73) in his first 22 games of the season, but went on to hit .318 (87x274) over the remainder of the season...hit .556 (5x9) with 3 doubles and 3 RBI as a pinchhitter...appeared in 56 games at catcher, 32 at DH and 2 at 1st base...threw out 31% (13x42) of potential base stealers.

2006: Hit .261 (18x69) with 5 runs, 1 double, 1 triple, 3 home runs, 10 RBI and 5 walks in 27 games over three stints with the Phillies...made his Major League debut in a start on May 6 vs. San Francisco... recorded his first Major League hit (a single) on May 9 vs. New York-NL off of Pedro Martinez...recalled for his 2nd stint with the Phillies on July 4 and hit his first Major League home run that day vs. San Diego off of Clay Hensley...recalled for his 3rd and final Major League stint on August 31...began the season with Scranton/Wilkes-Barre, where he hit .307 (113x368) with 56 runs, 25 doubles, 16 home runs,

#### ON BASE MACHINE

Carlos Ruiz has a career on-base percentage of .352...he ranks 6th in OBP among catchers to appear in at least 1,000 games since 1974:

#### 

 3.
 Jason Kendall
 .367

 4.
 Ted Simmons
 .361

 5.
 Darrell Porter
 .353

 6.
 Carlos Ruiz
 .352

#### **HOLD IT RIGHT THERE**

Carlos Ruiz has recorded 161 catcher caught stealings in his career, T4th-most among active catchers:

#### CCS by active catchers:

1.	Russell Martin	261
2.	Yadier Molina	256
3.	Brian McCann	227
4.	Carlos Ruiz	161
	Jonathan Lucroy	161
6.	Miguel Montero	150

69 RBI and 42 walks in 100 games...among International League leaders, ranked 2nd in on-base percentage (.389), 3rd in batting (.307) and 5th in slugging percentage (.505)... threw out 35% (26x74) of attempted base stealers...named to the International League midseason and postseason All-Star Teams...hit safely in 16 of his first 21 games with Scranton/Wilkes-Barre, including 11 multi-hit games...at the time of his first recall (5/5), was leading the IL in batting (.385) and ranked 2nd in home runs (6)...played for Panama in the inaugural World Baseball Classic.

2007: Hit .259 (97x374) with 42 runs, 29 doubles, 2 triples, 6 home runs, 54 RBI and 42 walks in 115 games with the Phillies, his first full season in the Majors...among National League rookies, ranked 3rd in walks (42), 5th in doubles (29), 8th in RBI (54), T8th in multihit games (27) and extra-base hits (37), 9th in total bases (148) and on-base percentage (.340) and 10th in hits (97), home runs (6) and runs (42)...recorded 6 stolen bases, most by a Phillies catcher since Darren Daulton stole 11 bases in 1992...ranked T3rd in the Majors in catcher pickoffs (also: Russell Martin-LAD) with 4, trailing Miguel Olivo-FLA (8) and Jeff Mathis-LAA (7)...did not make an error in his first 76 starts...finished with 2 errors, T2nd-fewest among MLB catchers (min. 100 games)...tallied 27 multi-hit games, including four 3-hit games...threw out 25% (19x76) of would-be base stealers...hit .322 (19x59) with 10 RBI in his first 16 games of the season...hit his first career walk-off home run on May 15 vs. Milwaukee off of Derrick Turnbow...stole home on June 26 vs. Cincinnati, becoming the first Phillie to do so since 1997 (Scott Rolen) and the first Phillies catcher since 1982 (Bo Diaz); went 3-for-4 with 1 run, 2 doubles, 4 RBI and 1 walk that day...following the season, was named to the Topps Rookie All-Star Team.

2008: Batted .219 (70x320) with 47 runs, 14 doubles, 4 home runs, 31 RBI and 44 walks in 117 games with the Phillies...hit .429 (6x14) with 2 doubles and 11 RBI with the bases loaded...posted the 3rd-lowest catcher's ERA (3.83) in the National League...the Phillies went 55-37 (.598) in his 92 starts...caught 17.7% (14x79) of attempted base stealers... recorded a career-high 4 hits for the first time in his career on June 13 at St. Louis; went 4-for-6 with 2 doubles and 4 RBI...played 3rd base for the first time in his professional career on Aug. 26 vs. New York-NL (1.0 inning)...started each of the Phillies 14 postseason games at catcher...hit safely in 8 of 14 postseason games...hit a walk-off single in the bottom of the 9th inning in Game 3 of the World Series on Oct. 25 vs. Tampa Bay.

## RUIZ (continued)

- 2009: In 107 games with Philadelphia, hit .255 (82x322) with 32 runs, 26 doubles, 1 triple, 9 home runs, 43 RBI and 47 walks...was on the 15-day DL, April 11-May 1, with a right oblique strain; appeared in 4 rehab games with AAA Lehigh Valley...missed 7 games, Sept. 23-29, with a left wrist strain...threw out 19.7% (15x76) of potential base stealers... the Phillies compiled a record of 57-43 (.570) in his 100 starts...reached base safely in 9 consecutive plate appearances, May 13-15, with 5 hits and 4 walks...hit .381 (24x63) with 9 doubles, 3 home runs, 13 RBI and a .506 on-base percentage over 21 games, May 13-June 7...in his final 24 games of the regular season, Aug. 28-Oct. 3, hit .355 (22x62) with 9 doubles, 1 home run, 11 RBI and a .446 on-base percentage...led the Phillies in postseason batting average, posting a mark of .341 (15x44)...reached base safely in all 15 postseason games, posting a .491 OBP...belted a 3-run home run against Clayton Kershaw in Game 1 of the NLCS, Oct. 15 at Los Angeles-NL.
- 2010: Hit .302 (112x371) with 43 runs, 28 doubles, 1 triple, 8 home runs, 53 RBI and 55 walks in 121 with Philadelphia...led the Phillies in batting (.302) and on-base percentage (.400)...posted career-highs in OBP and walks...among NL catchers, ranked 1st in OBP, 2nd in batting, T3rd in extra-base hits (37) and 4th in hits (112) and total bases (165)...the Phillies went 70-39 (.642) in his 109 starts...in 58 games vs. the NL East, hit .330 (63x191) with 5 home runs and 27 RBI...caught 26.5% (18x68) of would-be base stealers...began the season 1-for-14 (.071) with runners in scoring position, but went on to hit .324 (33x102) with RISP from April 24 through the end of the season...was on the 15-day disabled list, June 22 (retroactive to June 19)-July 9, with a concussion; appeared in 1 game with A Lakewood and 1 game with AAA Lehigh Valley on a rehab assignment... equaled his career-high in hits with 4 twice, May 10 at Colorado and Aug. 3 at Miami... recorded 2 walk-off hits: a walk-off home run on May 4 vs. St. Louis and a walk-off double on Aug. 12 vs. Los Angeles-NL...threw out 2 base runners in the same inning for the 1st time in his career, Aug. 27 at San Diego.
- 2011: Hit .283 (116x410) with 49 runs, 23 doubles, 6 home runs, 40 RBI and 48 walks in 132 games...led MLB in catcher's ERA with a mark of 3.06...caught 18.9% (18x95) of potential base stealers; ranked T9th in the NL with 18 runners thrown out...the Phillies were 71-43 (.623) in his 114 starts...belted his 1st career pinch-hit home run and his first career grand slam on April 9 at Atlanta off Scott Linebrink; finished 2-for-2, with 2 runs, 1 double, 1 home run and 5 RBI despite not entering the game until the 7th inning...posted a careerbest 11-game hitting streak, July 8-July 25, batting .394 (13x33) with 7 runs, 4 doubles, 1 home run and 5 RBI...was on the 15-day disabled list, May 8 (retroactive to April 28)-May 12, with lower back inflammation...went 2-for-9 with 1 RBI in 2 games in extended spring training and also appeared in 1 game on a rehab assignment at advanced-A Clearwater... equaled his career-high with 4 hits twice, June 21 at St. Louis and Sept. 25 at New York-NL...hit .316 (56x177) with 29 runs, 7 doubles, 4 home runs, 22 RBI and 19 walks in 56 games vs. the NL East...over his final 36 games of the season, Aug. 19-Sept. 28, hit .342 (40x117) with 15 runs, 5 doubles, 2 home runs, 15 RBI and 12 walks.
- 2012: Hit .325 (121x372) with 56 runs, 32 doubles, 16 home runs, 68 RBI and 29 walks in 114 games...recorded career-highs in batting, hits, runs, doubles, home runs, RBI, total bases (201), extra-base hits (48), slugging percentage (.540) and HBP (16)...earned his first selection to the All-Star Game; caught the final 4.0 innings in the National League's 8-0 win at Kansas City...led all players in doubles as a catcher (32) and ranked 5th in extra-base hits as a catcher (47)...ranked 2nd in the NL in HBP (16)...ranked 5th in the Majors in caught stealing percentage with a mark of 34.0% (33x97)...of his 16 home runs, 6 either tied the game or gave the Phillies the lead...went 3-for-5 with 2 runs, 2 doubles, 1 home run and a career-high 7 RBI on May 2 at Atlanta; fell 1 RBI shy of the Phillies club record: became the first Phillies catcher to record 7 RBI in a game...was on the 15-day disabled list, Aug. 4 (retroactive to Aug. 3)-Sept. 6, with plantar fasciitis in his left foot (partial tear)...at the time of his placement on the DL, among National League leaders, ranked 4th in batting (.335), 5th in on-base percentage (.399) and slugging percentage (.559) and T7th in doubles (28)...hit .405 (34x84) with runners in scoring position from April 25 through the end of the season after starting 1-for-11 with RISP...homered in back-to-back games 3 times (5/2 & 5/4, 6/26-27 and 7/3-4).

- 2013: Hit .268 (83x310) with 30 runs, 16 doubles, 5 home runs, 37 RBI and 18 walks in 92 games...began the season on the restricted list (4/1-27) following a 25-game suspension for testing positive for a performing enhancing substance; prior to being reinstated, appeared in 2 games with advanced-A Clearwater and 2 games with AA Reading on a rehab assignment...was on the 15-day DL, May 20-June 17, with a right hamstring strain...appeared in 2 games with AAA Lehigh Valley on a rehab assignment...hit .484 (15x31) with runners in scoring position from Aug. 8 through the end of the season, the best average with RISP in MLB during that stretch...equaled his career-high with 4 hits, Aug. 18 vs. Los Angeles-NL...threw out 16% (12x75) of potential base stealers...over his final 18 games (8/18-9/14), hit .395 (32x81) with 10 doubles, 3 home runs and 20 RBI.
- 2014: In 110 games with Philadelphia, hit .252 (96x381) with 43 runs, 25 doubles, 1 triple, 6 home runs, 32 RBI and 46 walks...named NL Player of the Week, April 21-27, after batting .500 (11x22) with 8 runs, 4 doubles, 1 triple, 1 home run, 7 RBI and 5 walks...ranked T10th in the National League in HBP (12)...was on the 7-day disabled list, June 27-July 22, with a concussion; appeared in 5 games with advanced-A Clearwater on a rehab assignment...tied his career-high with 4 hits, July 28 at New York-NL...caught 22.1% (21x95) of would-be base stealers.
- 2015: Hit .211 (60x284) with 23 runs, 13 doubles, 1 triple, 2 home runs, 22 RBI and 28 walks in 86 games with the Phillies...collected his 800th career hit (a single), April 11 vs Washington...tallied his 200th career double, May 20 at Colorado...caught his 4th no-hitter on July 25 at Chicago-NL; became the first NL catcher to catcher 4 separate no-hitters and the 2nd in Major League history, joining Jason Varitek...appeared in his 1,000th career game on July 30 vs. Atlanta...played his 966th career game at catcher on Aug. 5 vs. Los Angeles-NL to move past Darren Daulton for the 4th place on the Phillies all-time list (at catcher)...hit 2 home runs in a span of 19 plate appearances, June 30-July 10, after not hitting a home run in his previous 244 PA (9/5/14 6/30/15)...hit .327 (18x55) vs. left-handed pitchers, compared to .183 (42x229) vs. right-handed pitchers...equaled his career-high with 4 hits, April 27 at St. Louis.
- POSTSEASON EXPERIENCE: Appeared in the postseason in 6 of 11 seasons in the Majors (12 series), advancing to the playoffs with the Phillies (2007, 2008, 2009, 2010 & 2011) and Dodgers (2016)...in 53 career postseason games, combined to hit .255 (39x153) with 9 doubles, 1 triple, 5 home runs and 19 RBI...has hit safely in 28 of 52 postseason games with an at-bat...hit safely in all three games of the 2007 NLDS vs. Colorado...in 2008, started each of the Phillies 14 postseason games at catcher...hit safely in 8 of 14 postseason games...hit a walk-off single in the bottom of the 9th inning in Game 3 of the World Series on Oct. 25 vs. Tampa Bay...in 2009, led the Phillies in postseason batting average, posting a mark of .341 (15x44)...reached base safely in all 15 postseason games, posting a .491 OBP...belted a 3-run home run against Clayton Kershaw in Game 1 of the 2009 NLCS, Oct. 15 at Los Angeles-NL...overall, hit .341 (15x44) with 8 runs, 3 doubles, 1 triple, 2 home runs, 9 RBI and 12 walks in 15 postseason games in 2009...
- WORLD BASEBALL CLASSIC: Played for Panama in the 2006 and 2009 World Baseball Classic...in 4 career WBC games, combined to hit .182 (2x11) with 1 RBI and a .400 OBP. AWARDS: All-Star (NL): 2012...NL Defensive Player of the Year (Phillies): 2012, 2013...NL Player of the Week: April 21-27, 2014...Topps Rookie All-Star Team: 2007.

#### RUIZ'S CAREER TRANSACTIONS

- Signed by Philadelphia as a non-drafted international free agent, Dec. 4, 1998
- On the 15-day disabled list April 11-May 1, 2009 with a right oblique strain...included rehab assignment at AAA Lehigh Valley.
- On the 15-day disabled list June 19-July 9, 2010 with a concussion...included rehab assignments at AAA Lehigh Valley and A Lakewood.
- On the 15-day disabled list April 28-May 12, 2011 with lower back inflammation... included rehab assignment at advanced-A Clearwater.
- On the 15-day disabled list August 3-September 6, 2012 with plantar fasciitis in his left foot.
- On the 15-day disabled list May 20-June 17, 2013 with a right hamstring strain...included rehab assignment at AAA Lehigh Valley.
- On the 15-day disabled list June 27-July 22, 2014 with a concussion...included rehab assignment at advanced-A Clearwater.
- Acquired by Seattle from Los Angeles-NL in exchange for Vidal Nuno (lhp), Nov. 7, 2016.

# **RUIZ'S PLAYING RECORD**

YEAR	CLUB	AVG	G	AB	R	Н	TB	2B	3B	HR	RBI	SH	SF	НВ	BB	S0	SB	CS	SLG	OBP
1999	DSL Phillies	.305	60	226	39	69	106	15	5	4	35	0	2	8	9	11	3	7	.469	.351
2000	GCL Phillies	.277	38	130	11	36	48	7	1	1	22	0	2	2	9	9	3	0	.369	.329
2001	Lakewood	.261	73	249	21	65	97	14	3	4	32	1	2	1	10	27	5	4	.390	.290
2002	Clearwater	.213	92	342	35	73	112	18	3	5	32	2	1	6	18	30	3	1	.327	.264
2003	Clearwater	.315	15	54	5	17	23	0	0	2	9	0	0	0	2	5	2	2	.426	.339
	Reading	.266	52	169	22	45	57	6	0	2	16	1	3	3	12	15	1	1	.337	.321
2004	Reading	.284	101	349	45	99	169	15	2	17	50	1	3	8	22	37	8	4	.484	.338
2005	Scranton/Wilkes-Barre	.300	100	347	50	104	159	25	9	4	40	1	7	3	30	48	4	5	.458	.354
2006	Scranton/Wilkes-Barre	.307	100	368	56	113	186	25	0	16	69	1	3	9	42	56	4	3	.505	.389
	PHILADELPHIA	.261	27	69	5	18	30	1	1	3	10	2	1	1	5	8	0	0	.435	.316
2007	PHILADELPHIA	.259	115	374	42	97	148	29	2	6	54	5	3	5	42	49	6	1	.396	.340
2008	PHILADELPHIA	.219	117	320	47	70	96	14	0	4	31	4	1	4	44	38	1	2	.300	.320
2009	Lehigh Valley #	.231	4	13	1	3	4	1	0	0	2	0	0	0	3	2	0	0	.308	.375
	PHILADELPHIA	.255	107	322	32	82	137	26	1	9	43	4	2	4	47	39	3	2	.425	.355
2010	Lakewood #	.500	2	8	1	4	6	2	0	0	1	0	0	0	0	2	0	0	.750	.500
	Lehigh Valley #	.000	1	2	0	0	0	0	0	0	0	0	0	0	1	1	0	0	.000	.333
	PHILADELPHIA	.302	121	371	43	112	166	28	1	8	53	0	1	6	55	54	0	1	.447	.400
2011	Clearwater #	.333	1	3	1	1	1	0	0	0	0	0	0	0	0	0	0	0	.333	.333
	PHILADELPHIA	.283	132	410	49	116	157	23	0	6	40	3	1	10	48	48	1	0	.383	.371
2012	PHILADELPHIA ★	.325	114	372	56	121	201	32	0	16	68	0	4	16	29	50	4	0	.540	.394
2013	Clearwater #	.125	2	8	1	1	4	0	0	1	3	0	0	0	2	0	0	0	.500	.300
	Reading #	.167	2	6	0	1	2	1	0	0	0	0	0	0	1	0	0	0	.333	.286
	Lehigh Valley #	.200	2	5	1	1	1	0	0	0	0	0	0	0	0	0	0	0	.200	.200
	PHILADELPHIA	.268	92	310	30	83	114	16	0	5	37	4	2	7	18	39	1	0	.368	.320
2014	Clearwater #	.176	5	17	4	3	4	1	0	0	2	0	0	1	1	3	1	0	.235	.263
	PHILADELPHIA	.252	110	381	43	96	141	25	1	6	31	1	5	12	46	60	4	2	.370	.347
2015	PHILADELPHIA	.211	86	284	23	60	81	13	1	2	22	3	1	4	28	43	1	1	.285	.290
2016	PHILADELPHIA	.261	48	165	18	43	58	6	0	3	12	0	0	4	24	28	3	1	.352	.368
	LOS ANGELES-NL	.278	14	36	3	10	12	2	0	0	3	0	0	1	3	5	0	0	.333	.350
Minor	Lg Totals	.277	650	2296	293	635	979	130	23	56	313	7	23	41	162	246	34	27	.426	.332
ML To	tals	.266	1083	3414	391	908	1341	215	7	68	404	26	21	74	389	461	24	10	.393	.352

<sup>★</sup> All-Star \* Led League # MLB Rehab Assignment

# **DIVISION SERIES**

YEAR	CLUB, OPP	AVG	G	AB	R	Н	TB	2B	3B	HR	RBI	SH	SF	HB	BB	S0	SB	CS	SLG	OBP
2007	PHI vs. COL	.333	3	9	1	3	4	1	0	0	0	0	0	0	1	1	1	0	.444	.400
2008	PHI vs. MIL	.071	4	14	1	1	1	0	0	0	0	0	0	0	1	1	0	0	.071	.133
2009	PHI vs. COL	.308	4	13	0	4	4	0	0	0	3	0	0	0	2	2	0	0	.308	.400
2010	PHI vs. CIN	.250	3	8	1	2	3	1	0	0	1	0	0	1	3	0	0	0	.375	.500
2011	PHI vs. STL	.059	5	17	1	1	1	0	0	0	0	0	0	0	1	3	0	0	.059	.111
2016	LAD vs. WSN	.500	3	4	2	2	5	0	0	1	3	0	0	0	0	1	0	0	1.250	.500
DS Totals		.200	22	65	6	13	18	2	0	1	7	0	0	1	8	8	1	0	.297	.277

# **LEAGUE CHAMPIONSHIP SERIES**

YEAR	CLUB, OPP	AVG	G	AB	R	Н	TB	2B	3B	HR	RBI	SH	SF	HB	BB	S0	SB	CS	SLG	OBP
2008	PHI vs. LAD	.313	5	16	3	5	6	1	0	0	1	0	0	0	1	0	0	0	.375	.353
2009	PHI vs. LAD	.385	5	13	4	5	9	- 1	0	1	4	0	0	1	5	0	1	0	.692	.579
2010	PHI vs. SFG	.167	6	18	2	3	6	0	0	1	1	1	0	3	1	7	0	0	.333	.318
2016	LAD vs. CHC	.143	4	7	0	1	2	1	0	0	1	0	0	0	1	1	0	0	.286	.250
LCS T	otals	.259	20	54	9	14	23	3	0	2	7	1	0	4	8	8	1	0	.426	.394

# **WORLD SERIES**

YEAR CLUB, UPP	AVG	G	AB	K	н	IR	2B	3B	HK	KBI	SH	SF	HR	RR	80	SB	US	SLG	ORL
2008 PHI vs. TB	.375	5	16	2	6	11	2	0	1	3	0	0	0	4	0	1	0	.688	.500
2009 PHI vs. NYY	.333	6	18	4	6	13	2	1	1	2	0	0	0	5	2	0	0	.722	.478
WS Totals	.353	11	34	6	12	24	4	1	2	5	0	0	0	9	2	1	0	.706	.488

#### ALL-STAR GAME

 YEAR CLUB, SITE
 AVG
 G
 AB
 R
 H
 TB
 2B
 3B
 HR
 SF
 HB
 BB
 SO
 SB
 CS
 SLG
 OBP

 2012
 NL, Kansas City
 .000
 1
 1
 0
 0
 0
 0
 0
 0
 0
 0
 0
 0
 0
 0
 0
 0
 0
 0
 0
 0
 0
 0
 0
 0
 0
 0
 0
 0
 0
 0
 0
 0
 0
 0
 0
 0
 0
 0
 0
 0
 0
 0
 0
 0
 0
 0
 0
 0
 0
 0
 0
 0
 0
 0
 0
 0
 0
 0
 0
 0
 0
 0
 0
 0
 0
 0
 0
 0
 0
 0
 0
 0
 0
 0
 0
 0
 0
 0
 0
 0
 0
 0

# **WORLD BASEBALL CLASSIC**

YEAR CLUB	AVG	G	AB	R	Н	TB	2B	3B	HR	RBI	SH	SF	HB	BB	S0	SB	CS	SLG	OBP
2006 Panama	.000	2	6	1	0	0	0	0	0	1	0	0	0	3	0	0	0	.000	.333
2009 Panama	.400	2	5	0	2	2	0	0	0	0	0	0	0	1	0	0	0	.400	.500
WBC Totals	.182	4	11	1	2	2	0	0	0	1	0	0	0	4	0	0	0	.182	.400



## **MARC RZEPCZYNSKI (25)**

**POSITION:** Left-Handed Pitcher **AGE:** 31, turns 32 Aug. 29

BATS: Left THROWS: Left ML SERVICE: 6 years, 132 days

**CONTRACT STATUS:** Signed through 2018

**ACQUIRED:** Signed as a free agent on Dec. 3, 2016 **PRONUNCIATION:** Rzepczynski (zep-CHIN-ski)

#### 2016:

- Totals Combined to go 1-0 with a 2.64 ERA (14 ER, 47.2 IP) with 46 strikeouts and 29 walks in 70 appearances with Oakland and Washington.
- Strong Finish Posted a 2.03 ERA (7 ER, 31.0 IP) with 31 strikeouts in his final 47 appearances...opened the season with a 3.78 ERA (7 ER, 16.2 IP) with 15 strikeouts in his first 23 relief outings.
- Start Began season with Oakland, going 1-0 with 3.00 ERA (12 ER, 36.0 IP) with 37 strikeouts in 56 games.
- Trade Acquired by Washington on Aug. 4 for Max Schrock (inf).
- In The Capitol In 14 outings with Washington, posted a 1.54 ERA (2 ER, 11.2 IP) with 9 strikeouts.

## RZEPCZYNSKI'S CAREER HIGHS

**HEIGHT:** 6-2

BORN: 8-29-85 in Oak Lawn, IL

**WEIGHT: 220** 

**MOST STRIKEOUTS:** 

STARTER: 9 — 2 times, last: 9/27/10 vs. NYY RELIEVER: 4 — 7/28/11 vs. HOU (w/STL)

LOW-HIT GAME: None LONGEST WINNING STREAK:

5 — 9/21/10-4/22/11 LONGEST LOSING STREAK:

9 - 5/26/11-5/30/12 **MOST INNINGS PITCHED:** 

MOST INNINGS PITCHED: STARTER: 7.0 — 2 times, last: 10/3/10 at MIN

RELIEVER:

3.0 - 8/13/11 vs. COL (w/STL)

- Playoffs Made 3 relief appearances with Washington in 2016 National League Division Series vs. the Los Angeles-NL, going 0-1 with a 4.50 ERA (1 ER, 2.0 IP) with 3 strikeouts and 4 walks.
- Home Sweet Home Posted a 0.39 ERA (1 ER, 23.1 IP) with 29 strikeouts in 33 appearances at home...posted 4.81 ERA (13 ER, 24.1 IP) with 17 strikeouts in 37 road games.
- **PERSONAL:** Marc Walter Rzepczynski resides in Aliso Viejo, CA with wife Lindzey... attended Servite High School in Anaheim, CA...played college baseball at the University of California-Riverside.
- **CAREER:** Since 2011, has made 394 relief appearances, 4th-most among left-handed pitchers during the span...has made 70-plus appearances in 5 of last 6 seasons (2011-16), including the last three...he joins Joe Smith and Mark Melancon as the only pitchers to appear in 70 or more games in 5 of the last 6 seasons...in parts of 8 Major League seasons with Toronto (2009-2011), St. Louis (2011-2013), Cleveland (2013-2015), San Diego (2015), Oakland (2016), Washington (2016) and Seattle (2017-current).
- 2007: Made professional with Auburn in New York-Penn League pitching...made three relief appearances before moving to rotation...appeared in 11 games, making seven starts.
- 2008: Spent season with A Lansing of Midwest League...was 7-6 wth a 2.83 ERA in 22 games, all starts...allowed one run or fewer in 14 of his starts.
- 2009: Made MLB debut his third professional season, making 11 starts with Toronto...began season at AA New Hampshire before promotion to AAA Las Vegas June 24...made two starts for the 51s going 2-0 with a 0.79 ERA...made Major League debut July 7 at Tampa Bay (ND, 1 R, 6.0 IP), setting club record with seven strikeouts in MLB debut...picked up first Major League win July 18 vs. Boston 6-2...career high nine strikeouts in final start Sept. 1 at Texas...one of three players from 2007 draft to reach Majors in 2009.
- 2010: Appeared in 14 games with Toronto, making 12 starts...over his last three starts went 3-0 with a 1.96 ERA...first win of season in his third start (5th appearance) at Los Angeles-AL, his first road win of career...made the first two relief appearances of his Major League career July 10 vs. Boston and July 17 at Baltimore...was 5-5 record with AAA Las Vegas over 12 starts with a 6.04 ERA...career-high nine strikeouts Sept. 27 vs. New York-AL... had four games of seven or more strikeouts...season delayed after suffering a broken finger after being struck by batted ball in a spring training start at New York-AL March 30.

#### RZEPCZYNSKI (continued)

- 2011: Joined St. Louis on July 27 in a seven-player trade with Toronto...led Toronto with 10 holds and T2nd with 43 appearances at time of trade...struck out a career-high 61 batters overall...appeared in 71 games, T8th among Major League left-handers...held lefties to .163 batting average...St. Louis debut July 28 against Houston (2.0 IP, 4 K)... first Cardinals reliever since Todd Wellemeyer on May 19, 2007 to fan four batters in St. Louis debut...3.0 scoreless innings of relief Aug. 13 vs. Colorado, his longest career relief appearance...scored upon in only one of his first 13 appearances after being acquired by St. Louis...tied St. Louis club record for most appearances in a postseason with 12 (Jason Motte and Octavio Dotel)...had nine strikeouts in 8.1 innings during postseason and allowed just one run in last 11 games...four scoreless World Series games (2.2 IP, 4 K)...had the only 1-2-3 inning (8th) in World Series Game 6 win...appeared in five of six NLCS games vs. Milwaukee, credited with win in series clinching Game 6 after pitching 2.1 innings...first postseason appearance in Division Series Game 1 vs. Philadelphia.
- 2012: Appeared in 70 games for a second consecutive season...5th among National League relievers with 53 inherited runners and 6th with 1.54 grounded into double plays per nine innings...allowed runs in only three of his 33 appearances after July 1...had 10th lowest ERA (1.83) and opponents batting (.186) in the NL from July 1 to the end of season... pitched in second straight postseason with St. Louis and was lone lefty in St. Louis pen... tossed 0.1 inning in the Wild Card game at Atlanta (1 H)...appeared just once in the five-game Division Series against Washington, appearing in Game 1 for 0.1 IP...pitched in three games during the League Championship Series...induced a crucial fly out in the fifth inning of Game 1 at San Francisco with two on and two outs...pitched in Game 2 (0.2 ShO IP) and allowed a run in 0.1 innings of Game 6.
- 2013: Acquired by Cleveland from St. Louis July 30 in exchange for infielder Juan Herrera... posted scoreless outings in 24 of his 27 appearances with Cleveland and did not allow an earned run in 26 of those 27 outings...his WHIP with Cleveland was 0.836...left-handed hitters hit just .128 off him and batters hit .159 against him overall during his tenure in Cleveland...stranded 17 of 20 inherited runners (85% stranded) with Cleveland...opened season with St. Louis before being optioned to AAA Memphis April 28..
- 2014: In first full season with Cleveland, appeared in a career-high 73 games...T5th among American League relievers in games...allowed just 11-of-57 (19.3%) inherited runners to score...left-handed hitters hit .180 with .441 OPS...did not allow a run in 60 of his 73 appearances...worked 0.1 innings-or-fewer 37 times...after recording a 5.59 ERA in 13 June games, went on to post an ERA of 0.54 in 32 games from July 1 through end of season...ended the season with a 19-game scoreless streak Aug. 13 to Sept. 27 (6.2 IP, 5 H, 10 K)...worked 0.1 innings or less in 14 consecutive appearances from Aug. 17 to Sept. 19 (3.2 IP)...recorded last four outs of a 7-3 win at Minnesota Sept. 20 for his first Major League save...worked on five consecutive days from August 26-30 for the first time in his career, becoming the first Indians reliever since 1948 (Ed Klieman) to do so.
- 2015: Began season with Cleveland and went 2-3 with a 4.43 ERA (10 ER, 20.1 IP) in 45 games before trade to San Diego July 31...with San Diego was 0-1 record and a 7.36 ERA (12 ER, 14.2 IP) in 27 games...combined for a 5.66 ERA (22 ER, 35.0 IP) in 72 games overall...tossed fewer than one inning in 55 of his 72 appearances...only other pitcher in Major League history to appear in 70 or more games and finish with at least twice as many games as innings pitched is Randy Choate, who did it in 2012 and 2015...allowed 17-of-64 (26.6%) inherited runners to score, including 7-of-34 (20.6%) with Cleveland, which was 8th-lowest percentage in the American League...his 64 inherited runners were second most in the Majors (Ramos, LAA 66)...faced just one batter in 28 of his 72 outings.
- POSTSEASON EXPERIENCE: Veteran of 21 postseason games with St. Louis (2011, 2012), Cleveland (2013) and Washington (2016)...earned a World Series ring as a member of 2011 St. Louis Cardinals.

#### RZEPCZYNSKI's PLAYING RECORD

YEAR	CLUB	W-L	ERA	G	GS	CG	SH0	SV	IP	Н	R	ER	HR	HB	BB	S0	WP	BK
2007	Auburn	5-0	2.76	11	7	0	0	0	45.2	33	21	14	2	1	17	49	0	0
2008	Lansing	7-6	2.83	22	22	0	0	0	121.0	100	41	38	2	8	42	124	11	0
2009	New Hampshire	7-5	2.93	14	14	0	0	0	76.2	80	38	25	1	4	36	88	1	0
	Las Vegas	2-0	0.79	2	2	0	0	0	11.1	7	1	1	0	0	4	16	1	0
	TORONTO	2-4	3.67	11	11	0	0	0	61.1	51	27	25	7	1	30	60	4	1
2010	Las Vegas #	5-5	6.04	12	12	0	0	0	67.0	81	49	45	10	4	27	61	3	1
	TORONTO	4-4	4.95	14	12	0	0	0	63.2	72	37	35	8	5	30	57	4	1
2011	TORONTO	2-3	2.97	43	0	0	0	0	39.1	28	16	13	2	3	15	33	5	0
	ST. LOUIS	0-3	3.97	28	0	0	0	0	22.2	22	11	10	1	1	11	28	1	0
2012	ST. LOUIS	1-3	4.24	70	0	0	0	0	46.2	46	22	22	7	0	17	33	3	0
2013	ST. LOUIS	0-0	7.84	11	0	0	0	0	10.1	16	9	9	1	1	4	9	0	0
	Memphis	1-2	3.07	32	0	0	0	0	44.0	44	23	15	1	1	18	31	2	0
	CLEVELAND	0-0	0.89	27	0	0	0	0	20.1	11	4	2	1	3	6	20	0	0
2014	CLEVELAND	0-3	2.74	73	0	0	0	1	46.0	42	19	14	1	3	19	46	2	0
2015	CLEVELAND	2-3	4.43	45	0	0	0	0	20.1	23	15	10	1	1	10	24	1	0
	SAN DIEGO	0-1	7.36	27	0	0	0	0	14.2	17	14	12	2	2	4	17	1	0
2016	OAKLAND	1-0	3.00	56	0	0	0	0	36.0	38	14	12	1	2	24	37	5	0
	WASHINGTON	0-0	1.54	14	0	0	0	0	11.2	8	3	2	0	2	5	9	0	0
Minor	Lg Totals	27-18	3.40	93	57	0	0	0	365.2	345	173	138	16	18	144	369	18	1
AL Tota	als	11-17	3.48	269	23	0	0	1	287.0	265	132	111	21	18	134	277	21	2
NL Tota	als	1-7	4.67	150	0	0	0	0	106.0	109	59	55	11	6	41	96	5	0
ML To	tals	12-24	3.80	419	23	0	0	1	393.0	374	191	166	32	24	175	373	26	2

# MLB Rehab Assignment

#### WILD CARD RECORD

YEAR	CLUB, OPP	W-L	ERA	G	GS	CG	SH0	SV	IP	Н	R	ER	HR	HB	BB	S0	WP	BK
2012	STL vs. ATL	0-0	0.00	1	0	0	0	0	0.1	1	0	0	0	0	0	0	0	0
2013	CLE vs. TB	0-0	0.00	1	0	0	0	0	0.1	0	0	0	0	0	0	1	0	0
WC To	tals	0-0	0.00	2	0	0	0	0	0.2	1	0	0	0	0	0	1	0	0

#### **DIVISION SERIES RECORD**

YEAR	CLUB, OPP	W-L	ERA	G	GS	CG	SH0	SV	IP	Н	R	ER	HR	HB	BB	S0	WP	BK
2011	STL vs. PHI	0-0	27.00	3	0	0	0	0	1.0	4	3	3	0	1	0	1	0	0
2012	STL vs. WAS	0-0	0.00	1	0	0	0	0	0.1	1	0	0	0	0	0	1	0	0
2016	WAS vs. LAD	0-1	4.50	3	0	0	0	0	2.0	0	1	1	0	0	4	3	0	0
DS To	tals	0-1	10.80	7	0	0	0	0	3.1	5	4	4	0	1	4	5	0	0

## LEAGUE CHAMPIONSHIP SERIES RECORD

YEAR CLUB,	OPP W-I	L ER	A G	GS	CG	SH0	SV	IP	Н	R	ER	HR	HB	BB	S0	WP	BK
2011 STL vs	. MIL 1-0	1.9	3 5	0	0	0	0	4.2	1	1	1	0	0	1	4	1	0
2012 STL vs	. SF 0-0	6.7	5 3	0	0	0	0	1.1	1	1	1	0	0	1	2	0	0
LCS Totals	1-0	3.0	0 8	0	0	0	0	6.0	2	2	2	0	0	2	6	1	0

## **WORLD SERIES RECORD**

YEAR	CLUB, OPP	W-L	ERA	G	GS	CG	SH0	SV	IP	Н	R	ER	HR	НВ	BB	S0	WP	BK
2011	STI ve TFY	0-0	0.00	1	Λ	Λ	n	n	22	2	n	Λ	Λ	n	n	1	Λ	Λ

## RZEPCZYNSKI's CAREER TRANSACTIONS

- Selected by Toronto in the 5th round of the 2007 MLB First-Year Player Draft.
- On 15-day disabled list March 31-May 18, 2010 with a broken finger...included rehabilitation assignment with AAA Las Vegas May 18.
- Acquired by St. Louis from Toronto along with Octavio Dotel (rhp), Edwin Jackson (rhp), Corey Patterson (of) and cash in exchange for Trever Miller (lhp), Brian Tallet (lhp), P.J. Walters (rhp) and Colby Rasmus (of) on July 27, 2011.
- Acquired by Cleveland from St. Louis in exchange for Juan Herrera (inf) on July 30, 2013.
- Acquired by San Diego from Cleveland in exchange for Abraham Almonte (of) on July 31, 2015.
- Acquired by Oakland from San Diego along with Yonder Alonso (inf) in exchange for Drew Pomeranz (lhp), Jose Torres (lhp) and a player to be named later (Jabari Blash, of) on Dec. 2, 2015
- Acquired by Washington from Oakland along with cash considerations in exchange for Max Schrock (inf) on Aug. 25, 2016.
- Signed by Seattle as a free agent on Dec. 3, 2016.



## **EVAN SCRIBNER (58)**

POSITION: Right-Handed Pitcher

AGE: 31, turns 32 July 19 BORN: 7-19-85 in New Milford, CT BATS: Right THROWS: Right HEIGHT: 6-3 WEIGHT: 190

ML SERVICE: 3 years, 142 days

**CONTRACT STATUS:** Signed through 2017

ACQUIRED: Acquired by Seattle from Oakland in exchange for Trey

Cochran-Gill (rhp) on Dec. 8, 2015

#### 2016:

- The Totals Was 0-0 with a 0.00 ERA (0 ER, 14.0 IP) with 15 strikeouts in 12 relief appearances with Seattle.
- He's Back 1.0 inning on Sept. 2 vs. Los Angeles-AL in 1st appearance since Aug. 31, 2015 vs. Angels.
- Recall Recall from rehab at Tacoma & activated from 60-day DL Sept. 1.
- Rehab Made 8 rehab appearances (2 starts) with the AZL Mariners, advanced A Bakersfield, AA Jackson and AAA Tacoma...was 0-1 with a 6.48

ERA (6 ER, 8.1 IP) with 14 strikeouts and 3 walks.

## **SCRIBNER's CAREER HIGHS**

MOST STRIKEOUTS:

4 — 5/15/15 vs. CWS (w/ OAK) **LOW-HIT GAME:** None

**LONGEST WINNING STREAK:** 4 — 9/25/12-5/28/15 (w/ OAK)

LONGEST LOSING STREAK: 1 — 2 times, last 7/8/15 (w/ OAK)

**MOST INNINGS:** 3.2 – 4/9/15 vs. TEX (w/ OAK)

- **DL Time** Originally placed on 15-day DL April 3 (retro to 3/25) with strained right latissimus dorsi muscle...transferred to the 60-day disabled list May 29.
- **PERSONAL:** Evan Lee Scribner...graduated from Shepaug Valley High School in Connecticut...attended Central Connecticut State University.
- CAREER: Has spent his career with four organizations; Arizona (2007-08), San Diego (2008-11), Oakland (2012-15) and Seattle (2016-current)...in his Major League career, has a 5.14 strikeout-to-walk ratio...has spent time in the Majors in each of last 6 seasons (2011-c).
- 2007: Split season between Rookie-level Missoula and A South Bend...combined to go 1-1 with two saves and a 2.85 ERA in 23 relief appearances.
- 2008: Split season between Arizona's Single-A affiliates in South Bend and Visalia and A Lake Elsinore in San Diego organization...combined for a 4-5 record, 10 saves and a 2.00 ERA in 48 relief appearances...struck out 12.43 per nine innings...allowed a .174 opponents batting average, 5th-lowest among all Single-A pitchers and 9th in K/9.0 IP... was traded to San Diego for infielder Tony Clark July 17.
- 2009: Spent season with AA San Antonio...was 8-4 with 21 saves and a 3.07 ERA in 58 relief appearances...in Texas League ranked 2nd in games, 3rd in saves and among relievers was 3rd in BB/9.0 IP (2.18) and 4th in opponents batting (.224) and K/9.0 IP (9.85)... named to Texas League All-Star Game...pitched for Peoria in Arizona Fall League, going 0-1 with two saves and 1.59 ERA in 12 games.
- 2010: Spent season with AA San Antonio, making 57 relief appearances...had 16 saves in 17 opportunities while recording a 2.59 ERA...struck out 81 while walking just 15 for a strikeout to walk ratio of 5.40...averaged 11.05 strikeouts per nine innings...led Texas League in games and was 4th in saves...ranked third among TL relievers in strikeouts per nine innings and fewest walks per nine innings (1.91) and was fifth in opponents batting (.213)...appeared in Texas League All-Star game, working 0.2 scoreless innings of relief.
- 2011: Major League debut with San Diego, posting a 7.07 ERA in 10 relief appearances over two stints...made MLB debut April 26 at Atlanta (2.0 ShO IP)...with AAA Tucson was 2-3 with a 4.71 ERA in 28 relief appearances with Tucson...on the disabled list July 28 with a strained right shoulder...was recalled by San Diego Sept. 2 and placed on the 60-day DL.
- 2012: Split season between Oakland and AAA Sacramento...was 2-0 with a save and a 2.55 ERA (10 ER, 35.1 IP) in 30 relief appearances over three stints with Oakland...was 3-0 record, eight saves and a 3.03 ERA (12 ER, 35.2 IP) in 26 games with Sacramento... selected from Sacramento June 6 and made Oakland debut June 10 at Arizona, retiring all four batters that he faced...tossed 3.0 scoreless innings in Oakland's 10-2 win against San Diego June 15 for first Major League save....tossed scoreless ninth inning for first ML win Sept. 25 at Texas...led Sacramento in saves (8).

#### SCRIBNER (continued)

- 2013: Spent most of season with AAA Sacramento but appeared in 18 games in five stints with Oakland...had a 4.39 ERA and .243 opponents batting average...on Oakland Opening Day roster...was 3-1 with a save, a 2.22 ERA in 31 relief appearances with Sacramento, averaging 1.81 walks per nine innings and 11.69 strikeouts...tossed at least one inning in 30 of his 31 outings, including two or more nine times...with Sacramento, did not allow a home run April 27-Aug. 17, a span of 27 games (40.2 IP).
- 2014: Spent most of season with AAA Sacramento where he was 4-1 with 16 saves and a 3.06 ERA in 40 relief appearances...went 1-0 with a 4.63 ERA in 13 games over four stints with Oakland...on Oakland's Opening Day roster...designated for assignment Aug. 1 and optioned to Sacramento Aug. 2...with Sacramento, converted 16-of-20 save opportunities (5th in PCL in saves)...in minors, struck out 13.79 K/9.0 IP...had an 8.00 strikeout-to-walk ratio...had 25-game streak May 19-Aug. 18 with one-plus strikeouts.
- 2015: Spent entire season in Majors for first time in career and was 2-2 with 4.35 ERA (29 ER, 60.0 IP) in a career-high 54 relief appearances...missed September with a torn right lat muscle (placed on 60-day DL Sept. 10)...had 2.01 ERA (7 ER, 31.1 IP) in first 27 games (through June 6)...had a 6.91 ERA (22 ER, 28.2 IP) over his final 27 appearances...walked four batters in 60.0 innings...0.60 BB/9.0 IP ratio was lowest among MLB relievers and 3rd-best in Oakland history by a reliever (Eckersley, 0.47 in 1989, 0.49 in 1990)...had MLB-leading 16.00 K/BB ratio, 3rd-best behind Eckersley (18.33 in 1989, 18.25 in 1990)...his 14 home runs allowed were most among Major League relievers, 2nd-most in Oakland history by a reliever (K. Atherton, 17 in 1985) and 3rd-most in Athletics history.

# POSTSEASON EXPERIENCE: Tossed 2.0 scoreless innings in Game 5 of 2012 Division Series vs. Detroit, striking out three.

#### SCRIBNER'S PLAYING RECORD

YEAR	CLUB	W-L	ERA	G	GS	CG	SH0	SV	IP	Н	R	ER	HR	HB	BB	S0	WP	BK
2007	Missoula	0-1	2.92	18	0	0	0	2	37.0	35	13	12	1	3	9	48	3	0
	South Bend	1-0	2.61	5	0	0	0	0	10.1	7	3	3	1	0	5	13	0	0
2008	South Bend	2-3	1.57	23	0	0	0	8	34.1	23	7	6	0	3	8	52	1	0
	Visalia	0-1	1.86	5	0	0	0	1	9.2	5	2	2	1	0	2	10	1	0
	Lake Elsinore	2-1	2.70	20	0	0	0	1	23.1	14	7	7	3	2	3	31	0	0
2009	San Antonio	8-4	3.07	58	0	0	0	21	70.1	60	27	24	4	0	20	77	2	0
2010	San Antonio	4-5	2.59	57	0	0	0	16	66.0	51	22	19	6	5	15	81	1	0
2011	Tucson	2-3	4.71	28	0	0	0	10	28.2	27	15	15	2	0	12	27	1	0
	SAN DIEGO	0-0	7.07	10	0	0	0	0	14.0	18	11	11	1	0	4	10	0	0
2012	Sacramento	3-0	3.03	26	0	0	0	8	35.2	26	12	12	4	0	10	38	1	0
	OAKLAND	2-0	2.55	30	0	0	0	1	35.1	30	11	10	2	0	12	30	1	0
2013	OAKLAND	0-0	4.39	18	0	0	0	0	26.2	26	13	13	3	0	7	19	2	0
	Sacramento	3-1	2.22	31	0	0	0	1	44.2	32	12	11	2	0	9	58	1	0
2014	OAKLAND	1-0	4.63	13	0	0	0	0	11.2	11	6	6	4	1	0	11	0	0
	Sacramento	4-1	3.06	40	0	0	0	16	47.0	39	16	16	4	1	9	72	0	2
2015	OAKLAND	2-2	4.35	54	0	0	0	0	60.0	58	31	29	14	2	4	64	2	0
2016	Bakersfield #	0-0	0.00	1	1	0	0	0	1.0	1	0	0	0	0	0	2	0	0
	AZL Mariners #	0-1	21.60	2	1	0	0	0	1.2	5	4	4	1	0	0	3	0	0
	Jackson #	0-0	0.00	1	0	0	0	0	1.0	0	0	0	0	0	1	1	0	0
	Tacoma #	0-0	3.86	4	0	0	0	0	4.2	5	2	2	1	0	2	8	3	0
	SEATTLE	0-0	0.00	12	0	0	0	0	14.0	5	0	0	0	1	2	15	0	0
Minor	Lg Totals	29-21	2.88	319	2	0	0	84	415.1	330	142	133	30	14	105	521	14	2
AL Total	als	5-2	3.53	127	0	0	0	1	147.2	130	61	58	23	4	25	139	5	0
NL Tot	als	0-0	7.07	10	0	0	0	0	14.0	18	11	11	1	0	4	10	0	0
ML To	tals	5-2	3.84	137	0	0	0	1	161.2	148	72	69	24	4	29	149	5	0

#### **DIVISION SERIES RECORD**

YEAR CLUB, OPP	W-L	ERA	G	GS	CG	SH0	SV	IP	Н	R	ER	HR	HB	BB	S0	WP	BK
2012 OAK vs. DET	0-0	0.00	1	0	0	0	0	2.0	0	0	0	0	0	0	3	0	0

## SCRIBNER'S CAREER TRANSACTIONS

- Selected by Arizona in the 28th round of the 2007 MLB First-Year Player Draft.
- Acquired by San Diego from Arizona in exchange for Tony Clark (inf) July 17, 2008.
- On 60-day disabled list Sept. 2-Nov. 2, 2011 (strained right shoulder).
- Acquired by Oakland off waivers from San Diego Oct. 25, 2011.
- On 60-day disabled list Sept. 10-Nov. 3, 2015 with torn right lat muscle.
- Acquired by Seattle from Oakland in exchange for Trey Cochran-Gill (rhp) Dec. 8, 2015.
- On 60-day disabled list May 29-Sept. 1, 2016 with strained right latissimus dorsi muscle.



## **KYLE SEAGER (15)**

**POSITION:** Third Baseman **AGE:** 29

BATS: Left THROWS: Right ML SERVICE: 5 years, 85 days

CONTRACT STATUS: Signed thru 2021 with club option for 2022
ACQUIRED: Mariners 3rd round selection in the 2009 June draft;

signed by Mariners scout Rob Mummau **PRONUNCIATION:** Seager (SEE-guhr)

#### 2016:

- The Totals Hit .278 (166x597) with 89 runs, 36 doubles, 3 triples, 30 home runs, 99 RBI, a .359 OBP and a .499 slugging percentage in 158 games.
- Career Year Set career-highs in home runs (30), RBI (99), batting (.278), runs (89), OBP (.359), slugging % (.499), walks (69) and game-winning RBI (11)...finished with 36 doubles, 1 shy of matching his career-best (37, 2015).
- Diamond Power Has hit 126 career home runs, all with the Mariners...one of 4 infielders to hit 125+ homers with Seattle (also: Alex Rodriguez, 189, Alvin Davis, 160 & Bret Boone, 143).

## **SEAGER'S CAREER HIGHS**

**HEIGHT:** 6-0

**MOST HITS:** 

BORN: 11-3-87 in Charlotte, NC

**WEIGHT: 210** 

4 — 7 times; last 6/1/16 at SD MOST HOME RUNS: 2 — 6 times; last 7/17/15 at NYY MOST RBI: 6 — 5/26/15 at TB

MOST STOLEN BASES: 1 — 41 times; last 9/5/16 vs. TEX

> LONGEST HITTING STREAK: 16 — 4/11-27/13 CAREER GRAND SLAMS:

3 - last 6/10/15 at CLE

- Irreplaceable Posted a 6.9 WAR (Baseball Reference), the highest of any Mariners 3rd baseman (previous: Edgar Martinez, 6.5, 1992)...ranks 13th-best in single-season club history among position players...also 7th-highest by a position player in MLB last season.
- Hot Corner Leader Among American League 3rd basemen, ranked T2nd in RBI (99), 3rd in OBP (.359), T3rd in runs (89), 4th in doubles (36), 4th in extra-base hits (69), 4th in OPS (.859), 5th in hits (166), 5th in slugging percentage (.499) and 6th in home runs (30).
- Hawt Corner Became the first 3rd baseman in club history to post at least 35 doubles, 30 home runs and 90 RBI in a season.
- Century Mark Hit his 100th career home run on April 25 vs. Houston, becoming the 12th player to hit 100+ home runs with the Mariners and the 7th player in club history to hit his <u>first</u> 100 career home runs with Seattle.
- **Defense Saves** Ranked T1st among AL 3rd basemen (also: Adrian Beltre-TEX) in "Defensive Runs Saved" with 15, according to *The Fielding Bible...*also led AL 3rd basemen in double plays started (43)...finished 3rd among Junior Circuit 3rd basemen with 41 "Good Fielding Plays" (*Baseball Info Solutions*).
- Like a Fine Wine Has increased his home run total in each of his first 6 seasons in the Majors (2011: 3, 2012: 20, 2013: 22, 2014: 25, 2015: 26 & 2016: 30)...he's the first player in MLB to do so since Matt Kemp (2006-11)...the only other Mariners player to accomplish this feat is Tino Martinez.
- Iron Man Led the AL in starts at 3rd base (156)...led MLB in innings played at 3rd base (1399.2).
- 3 Ball Tied for the ML lead in 3-run home runs with 9 (also: Nolan Arenado-COL & Justin Upton-DET)... nine 3-run homers are T3rd-most in club history (also: Jay Buhner, 3x, last: 2000), trailing Ken Griffey Jr.'s 13 3-run HR in 1996 and Buhner's 11 3-run HR in 1996.
- Climbing the Ladder Ranks in the top-5 in several major offensive categories in club history through a player's age-28 season...his 126 career home runs are 4th-most in club history through his age-28 season, trailing Ken Griffey Jr. (350), Alex Rodriguez (189) and

Alvin Davis (131)...his 408 runs are 4th-most, behind Griffey (940), Rodriguez (627) and Davis (461)...his 180 doubles are 4th-most, trailing Griffey (294), Rodriguez (194) and Jose Lopez (189)...also ranks 4th in RBI at the end of his age-28 campaign with 437, behind Griffey (1018), Rodriguez (595) and Davis (530)...he ranks 5th in hits through age-28, behind Griffey (1569), Rodriguez (966), Davis (921) and Lopez (897).

#### **POWER SOURCE**

**Kyle** is one of 5 players to record 4 seaons since 2012 with at least 30 doubles and 20 home runs...he joins teammate **Robinson Canó**, Josh Donaldson, Paul Goldschmidt and Mike Trout as the only players to accomplish that feat.

#### SEAGER (continued)

- Multi-Hit Leader Recorded his 202nd multi-hit game as a 3rd baseman on July 7 at Kansas City, surpassing Adrian Beltre for most multi-hit games as a Mariners 3rd baseman...has 223 career multi-hit games as a 3rd baseman and 229 overall.
- Solving Lefties Ranked T1st in the Major Leagues among left-handed hitters (also: Robinson Canó) in home runs vs. left-handed pitchers with 11.
- Two Outs, So What Ranked T4th in MLB with 43 two-out RBI (also: Mookie Betts-BOS, Kendrys Morales-KC, Mike Napoli-CLE & Justin Upton-DET)
- PERSONAL: Kyle Duerr Seager...resides in Salisbury, NC with wife Julie, son, Crue and daughter, Remi...has two brothers, Justin and Corey...Justin is a player in the Mariners organization after being selected in the 12th round of the 2013 Draft, and Corey was a first-round pick of the Los Angeles Dodgers in 2012 (18th overall)...father, Jeff, played college baseball at Fairleigh Dickinson...graduated from Northwest Cabarrus (NC) High School in 2006...first-team High School All-American and Impact Baseball co-North Carolina Player of the Year...earned all-state and All-Charlotte Observer honors...played three seasons at the University of North Carolina, 2007-09 playing second and third base...named first-team All-ACC in 2009 and 2nd-team All-America from the NCBWA... won the Walter Rabb Award as the Tar Heels most improved position player during his sophomore season...helped lead UNC to 3 consecutive trips to the College World Series.
- CAREER: Spent entire career in Mariners organization after being selected in the 3rd round of the 2009 June Draft (82nd overall); signed by Mariners scout Rob Mummau...in parts of 6 Major League seasons with the Mariners, is a career .266 (851x3201) hitter with 408 runs, 180 doubles, 10 triples, 126 home runs and 437 RBI in 846 career games...made his Major League debut on July 7, 2011 at Los Angeles-AL...recorded his firs ML hit (a single) off of Dan Haren on July 10, 2011 at the Angels...belted his first Major League home run off of Wade Davis on Aug. 19, 2011 at Tampa Bay.
- **2009:** Appeared in 41 games with Clinton and with AZL Mariners (July 17) and High Desert (Sept. 6-7)...made professional debut July 17 with the AZL Mariners.
- 2010: Appeared in 135 games with High Desert...led all minor leaguers in hits (192) and runs (126)...won California League batting title with a .345 average, and ranked 2nd in on-base percentage (.419) and doubles (40)...most hits in the minors since Joe Thurston recorded 196 in 2002...named to the CL midseason and postseason All-Star teams...recorded 32-game hitting streak, June 19-July 27 (.428/59x138, 37 R, 12 2B, 2 3B, 5 HR, 26 RBI), the 2nd-longest in MiLB...reached base safely in 40 straight games, June 17-Aug. 3.
- 2011: Split season between AA Jackson, AAA Tacoma, and had a pair of stints with Mariners, July 7-21 and Aug. 2-end of season...appeared in 53 games for Seattle at 3 positions: 3B 42 G/38 GS, SS 10 G/8 GS, 2B 3 G/GS...tied Mariners record with 3 doubles Aug. 24 at Cleveland (22nd player, 24th time) while going 4-for-4...only rookie in club history to go 4-for-4 or better with 3+ extra-base hits in a game...went 6-for-9 with 2 doubles, home run and 2 runs in Aug. 23 doubleheader at Cleveland; tied Mariners DH record with 6 hits...tied club record with three consecutive 3-hit games Aug. 23 (G#1&2)-24...selected to Majors July 6 from AAA Tacoma (post-game)...made MLB debut July 7 at LAA (started at 3B)...first hit July 10 at LAA (off D. Haren)...first ML home run Aug. 19 at Tampa Bay (off W. Davis)...opened season with AA Jackson...named a Southern League All-Star.
- 2012: Appeared in 155 games, making 153 starts (3B-137, 2B-14, DH-2)...Mariners nominee for Hank Aaron Award...led team in games (155), hits (154), doubles (35), home runs (20), RBI (86), extra-base hits (56) and multi-hit games (42)...named Mariners MVP by

(20), RBI (8b), extra-base hits (5b) and multi-nit gal Seattle chapter of the BBWAA...12th player in club history (24th time) to record a season with 20+ HR, 35+ 2B and 85+ RBI...led team with 20 home runs and 86 RBI, joining Alvin Davis as only Mariners with a 20 HR-85 RBI season in either of first two MLB seasons...among AL third basemen (while playing 3B) ranked 3rd in RBI (81), hits (139), doubles (30), slugging (.425), 5th in home runs (18)...2nd in A.L. and 5th in Majors in road RBI (60)...86 RBI were the most by A.L. player in his age-25 season or younger in 2012 (ranked 7th in MLB)...ranked 2nd in A.L. with 44 2-out RBI...led AL batting .667 (8x12) with bases loaded.

#### **IRON MAN**

**Kyle** has appeared in 839 of the Mariners last 864 games dating back to Aug. 2, 2011...since 2012, Seager leads all players in starts at 3rd base:

#### Starts at 3rd base since 2012:

1. Kyle Seager	.767
2. Chase Headley	.703
3. Adrian Beltre	.694
4. Josh Donaldson	.656
5. Evan Longoria	.647

2013: Appeared in team-high 160 games, tied for 4th-most in the AL...named the Mariners MVP by the Seattle chapter of the BBWAA for the second consecutive season...hit 22 home runs, his second consecutive season with 20+ homers (20 in '12)...first Mariners player since Raul Ibañez (2005-08) with consecutive 20+ homer seasons...led all Major League third basemen in games played (160), starts (158) and innings played (1425.0)... started 106 consecutive team games May 24-Sept. 19, the longest streak in club history by a Mariners third baseman...7th time in club history a player started at least 100 straight team games in a season at the same position (first since Griffey-CF & Rodriguez-SS in 1998)...hit first career grand slam in the 14th inning June 5 vs. Chicago (AL) to tie the game at 5-5...first game-tying grand slam in extra innings in MLB history...recorded pair of hitting streaks of 15+ games, including career-high 16-game streak April 11-27 (.390/23x59), the longest April hitting streak in club history.

2014: Appeared in 159 games, making 158 starts (3B-157, DH-1), hitting .268 (158x590) with 71 runs, 27 doubles, 4 triples, 25 home runs and 96 RBI...led club in games (159), home runs (25), RBI (96), extra-base hits (56), T1st in slugging (.454), 2nd in at-bats (590), runs (71), hits (158), walks (52), T2nd in doubles (27) and triples (4)...named Rawlings® Gold Glove winner for A.L. at third base; second 3B in club history to win Gold Glove (Adrian Beltre)...selected to A.L. All-Star team (replaced Toronto's Edwin Encarnacion)... two-time A.L. Player of the Week: April 21-27 (.409/9x22, 8 R, 5 HR, 11 RBI) and June 23-29 (.583/14x24, 5 R, 3 2B, 2 HR, 8 RBI)...first Mariners player since Ken Griffey Jr. in 1998 to earn multiple Player of the Week honors in same season...amongst A.L. third basemen, ranked 2nd in games (159), home runs (25), RBI (96), T2nd in hits (158), 3rd

in slugging (.454), 4th in runs (71), 7th in doubles (27)...his 96 RBI were 3rd-most in club history by third baseman: Jim Preslev, 109 in 1986 & Adrian Beltre, 98 in 2007...joined Presley in 1986 as only primary 3B to lead club in RBI...his .788 OPS was 6th-highest among MLB third baseman, 3rd-best in A.L. behind Adrian Beltre and Josh Donaldson...15th Mariners player to record a 25 double, 25 home run, 90 RBI season...played final 126 games of season (since May 11)...led Major League third basemen with .981 fielding percentage, the best single-season fielding percentage by 3B in club history, and 10th-best in A.L. history since 1948...recorded 3rd-highest SABR Defensive Index Rating in A.L. at 17.9...hit 16 homers at Safeco Field, T7th-most in ballpark history and 53 RBI ranked T11th...overall at home hit .300 (83x277) with 34 runs, 12 doubles, 1 triple, 16 home runs, 53 RBI, .370 on-base percentage and a .523 slugging mark...tied club record with 4 extra-base hits and 2 triples June 2 at New York (AL); went 4-for-5 with 3 runs, double, 2 triples, home run and 3 RBI...became the first player to hit 2 triples and at least one homer and one double since Hal Breeden for Montreal in 1973... last A.L. player to do it was Hoot Evers for Detroit in 1950...recorded 5 home runs and 11 RBI over 4-game stretch April 23-27 (.533/8x15); only other Mariners player with as many hits, RBI and home runs over 4-game stretch was Ken Griffev Jr. (May 21-24, 1996: 10x18, 5 HR, 12 RBI)...walk-off 3-run home run April 23 vs. Houston's Josh Fields to give Seattle a 5-3 win...had pair of multi-HR games: April 23 vs. Houston (including walk-off) and April 27 vs. Texas (including go-ahead 3-run HR in 8th)...Mariners nominee for Heart and Hustle Award.

# MARINERS ALL-TIME BATTING LEADERS

Kyle ranks among the top-10 of the Mariners all-time club records for games played, at-bats, home runs, RBI, total bases and extra base hits:

Rk.	Mariners Player	Games
9.	Jose Lopez	873
	Kyle Seager	
	Dave Valle	846
12.	Bret Boone	803
	Mariners Player	
9.	Jose Lopez	3,374
10.	Kyle Seager	3,201
11.	Alex Rodriguez	3,126
	Mariners Player	
7.		
8.	Kyle Seager	
9.	Jim Presley	115
DI.	Mania and Diagram	DDI
	Mariners Player	
9.		
	Kyle Seager	
11.	Jose Lopez	431
Rk	Mariners Player	Total Bases
	Bret Boone	
	Kyle Seager	
	Harold Reynolds	
	a. ola i loyilolao	
Rk.	Mariners Player E	xtra-Base Hits
8.	Bret Boone	326
8.	Bret Boone Kyle Seager	

#### SEAGER (continued)

2015: Hit .266 (166x623) with 85 runs, 37 doubles, 26 home runs and 74 RBI in 161 games... set career-bests in games (161), hits (166) and doubles (37)...appeared in 161 games, 2nd-most in MLB behind Manny Machado-BAL...hit .313 (42x134) with 24 runs, 10 doubles, 8 home runs, 25 RBI, 15 walks, a .392 on-base percentage, .567 slugging & .959 OPS (Aug. 28-end of season)...hit 9 home runs in final 36 games including 5 in 9-game span Aug. 26-Sept. 4...recorded 63 extra-base hits, 2nd on team (Nelson Cruz, 67) and 14th in AL...hit 13 home runs against left-handed pitching, the most by left-handed hitter in Majors (Chris Davis & Mike Moustakas, 10)...Ken Griffey Jr. is only Mariners lefty hitter with more in a season (21 in 1998 & 1996, 16 in 1994, 14 in 1997 & 13 in 1993)...hit a career-best 26 home runs, becoming the first Mariners player with consecutive 25+ home run seasons since Adrian Beltre (2006-08)...his 26 home runs as a third baseman was 3rd in the A.L. behind Josh Donaldson (38) & Manny Machado (34) & T5th in the Maiors... hit .297 (68x229) with 10 doubles, 13 home runs, 35 RBI and an .835 OPS against lefthanded pitching; .249 (98x394) with 27 doubles, 13 home runs, 39 RBI and a .747 OPS against right-handers...increased HR total in each of his 5 MLB seasons from 3 in 2011 (53 G), 20 in 2012 (155 G), 22 in 2013 (160 G), 25 in 2014 (159 G) and 26 in 2015 (159 G)...he is the second Mariners player to increase his home run output in each of his first 5 seasons, joining Tino Martinez (0 in 1990, 4 in 1991, 16 in 1992, 17 in 1993, 20 in 1994, 31 in 1995)...ranked 8th in the ALwith 49 road RBI...Mariners nominee for the Heart and Hustle Award for second straight year, as voted on by Alumni and active MLB players and is presented annually to an active player who demonstrates a passion for the game of baseball and best embodies the values, spirit and traditions of the game...became the 7th player with at least four 20-homer seasons in a Mariners uniform (Griffey Jr. - 9, E. Martinez - 8, Buhner - 8, Ibanez - 5, A. Rodriguez - 5, Boone - 4...became the 7th player with at least 4 consecutive 20-HR seasons, joining Boone - 4, 2001-04, Rodriguez - 5. 1996-2000, Ibanez - 4, 2005-08, Buhner - 7, 1991-97, Martinez - 7, 1995-01, Griffey Jr. - 5, 1990-94 & 4 - 1996-99)...had two season-best 12-game hitting streaks: May 14-26 (.400/18x45, 9 R, 2B, 5 HR, 10 RBI) & Aug. 28-Sept. 9 (.511/24x47, 12 R, 4 2B, 5 HR, 15 RBI)...did not play on June 18, snapping a streak of 192 consecutive games played (191 starts) from May 11, 2014-June 17, 2015...hit two grand slams: May 26 against Tampa Bay's Jake McGee and June 10 against Cleveland's Trevor Bauer, both on the road. **POSTSEASON EXPERIENCE: None.** 

AWARDS: AL All-Star: 2014...AL Gold Glove (3B): 2014...AL Player of the Week: April 21-27, 2014 (co), June 23-29, 2014...Mariners MVP by Seattle Chapter of BBWAA: 2012, 2013...Southern League All-Star: 2011...California League All-Star: 2010.

#### SEAGER'S PLAYING RECORD

YEAR	CLUB	AVG	G	AB	R	Н	TB	2B	3B	HR	RBI	SH	SF	HB	BB	S0	SB	CS	SLG	OBP
2009	AZL Mariners	.000	1	3	0	0	0	0	0	0	0	0	0	0	0	1	0	0	.000	.000
	Clinton	.275	41	153	17	42	53	8	0	1	22	0	3	0	22	20	4	2	.346	.360
	High Desert	.000	2	5	1	0	0	0	0	0	0	0	0	0	0	0	0	0	.000	.000
2010	High Desert	*.345	135	*557	*126	*192	280	40	3	14	74	3	7	5	71	94	13	12	.503	.419
2011	Jackson	.312	66	266	33	83	122	25	1	4	37	0	2	5	26	38	8	5	.459	.381
	Tacoma	.387	24	106	24	41	62	8	2	3	17	0	0	0	11	12	3	1	.585	.444
	SEATTLE	.258	53	182	22	47	69	13	0	3	13	2	2	2	13	36	3	1	.379	.312
2012	SEATTLE	.259	155	594	62	154	251	35	1	20	86	2	4	5	46	110	13	5	.423	.316
2013	SEATTLE	.260	160	615	79	160	262	32	2	22	69	0	5	7	68	122	9	3	.426	.338
2014	SEATTLE ★	.268	159	590	71	158	268	27	4	25	96	1	3	8	52	118	7	5	.454	.334
2015	SEATTLE	.266	161	623	85	166	281	37	0	26	74	0	4	5	54	98	6	6	.451	.328
2016	SEATTLE	.278	158	597	89	166	298	36	3	30	99	0	2	8	69	108	3	1	.499	.359
Minor	Lg Totals	.328	269	1090	201	358	517	81	6	22	150	3	12	10	130	165	28	20	.474	.401
ML To	tals	.266	846	3201	408	851	1429	180	10	126	437	5	20	35	302	592	41	21	.446	.334

<sup>★</sup> All-Star \* Led League

#### **ALL-STAR GAME**

YEAR	CLUB, SITE	AVG	G	AB	К	н	IR	2B	3B	HK	KBI	SH	SF	HR	RR	SU	SB	US	SLG	ORL	
2014	AL, Minnesota	.000	1	2	0	0	0	0	0	0	0	0	0	0	0	0	0	0	.000	.000	

#### SEAGER'S CAREER TRANSACTIONS

- Selected by Seattle in the 3rd round (82nd overall) of the 2009 June draft...signed by Mariners scout Rob Mummau.
- Signed to a 7-year contract through 2021 with a club option for 2022, Dec. 3, 2014.



## **JEAN SEGURA (2)**

**POSITION:** Infielder

AGE: 26, turns 27 March 17 BORN: 3-17-90 in San Juan, DR THROWS: Right HEIGHT: 5-10 **BATS:** Right WEIGHT: 205

ML SERVICE: 4 years, 65 days

**CONTRACT STATUS:** Signed through 2017

**ACQUIRED:** Acquired by Seattle from Arizona along with Mitch Haniger (of) and Zac Curtis (lhp) in exchange for Taijuan Walker (rhp)

and Ketel Marte (inf) on Nov. 23, 2016

PRONUNCIATION: Jean (gene) Segura (seh-GOO-rah)

- The Totals Hit .319 (203x637) with 102 runs, 41 doubles, 7 triples, 20 home runs, 64 RBI and 33 stolen bases in 153 games with Arizona.
- Leading the Way Led the National League in hits (203) and at-bats (637)...also ranked T4th in infield hits (27), 5th in average (.319), T5th in doubles (41) and stolen bases (33), 6th in total bases (318), T7th in runs (102) and T8th in triples (7).
- Things That Come in Three's -

## SEGURA's CAREER HIGHS

**MOST HITS:** 6 - 5/28/13 vs. MIN (w/ MIL) MOST HOME RUNS: 2 - 5 times, last 9/26/16 at WAS (w/ ARI) MOST RBI: 3 - 11 times: last 9/26/16 at WAS (w/ ARI) **MOST STOLEN BASES:** 3-2 times. last 8/19/16 at SD (w/ ARI) LONGEST HITTING STREAK: 12 - 6/16-29/13 (w/ MIL)

**CAREER GRAND SLAMS: None** 

- Tallied 24 games with 3 or more hits, the most in MLB.
- Having a Record Year Became one of 8 players in Major League history to record a season with a .300+ batting average, 100+ runs, 200+ hits, 40+ doubles, 20+ home runs and 30+ stolen bases (also: Jose Altuve-HOU: 2016, Craig Biggio-HOU: 1998, Ellis Burks-COL: 1996, Jacoby Ellsbury-BOS: 2011, Hanley Ramirez-FLA: 2007, Alfonso Soriano-NYY: 2002 and Larry Walker-COL: 1997).
- This is WAR Posted a 7.0 WAR (STATS LLC), 2nd-highest in the National League, trailing only Chicago-NL's Kris Bryant (8.3)...marked the best WAR by a National League 2nd baseman since Philadelphia's Chase Utely in 2009 (7.4).
- Leading Off Batted leadoff in 147 games, most in the National League...among NL leadoff hitters, ranked 1st in hits (198) and times on base (248), T1st in triples (7), 2nd in total bases (310), T2nd in home runs (20), 3rd in RBI (63), 4th in slugging (.499), 5th in average (.319) and 8th in OBP (.368)...also hit 8 leadoff home runs, T2nd-most in MLB (also: Ian Kinsler-DET & George Springer-HOU), trailing Colorado's Charlie Blackmon (10).
- Career Year Set single-season career-highs in games (153), batting (.319), runs (102), hits (203), doubles (41), home runs (20), RBI (64), walks (39), OBP (.368), slugging percentage (.499), OPS (.867), total bases (318), extra-base hits (68) & game-winning RBI (6).
- Infield Pop Recorded 4 multi-home run games, T4th-most by an infielder last season (also: Kris Bryant-CHI, Chris Carter-MIL, Josh Donaldson-TOR, Anthony Rizzo-CHI, Corey Seager-LAD & Trevor Story-COL)...trailed only Detroit's Miguel Cabrera (6), Robinson Cano (5) and Colorado's Nolan Arenado (5)...posted 1 multi-homer game in his previous 4 Major League seasons.
- Getting Defensive Appeared in 142 games (133 starts) at 2nd base and 23 games (17 starts) at shortstop...posted a .985 fielding percentage (679 total chances, 10 errors).
- Exist to Assist Led all National League infielders in assists with 428.
- PERSONAL: Jean Carlos Enrique Segura...married to Kellen...has a son, Juan Diego... started at 2nd base and hit leadoff for the World Team in the 2012 All-Star Futures Game; went 2-for-3 with 1 run.
- CAREER: In parts of 5 Major League seasons with Los Angeles-AL (2012), Milwaukee (2012-15) and Arizona (2016), Segura is a career .280 (685x2449) with 313 runs, 95 doubles, 31 triples, 43 home runs, 208 RBI and 129 stolen bases in 632 career games...signed by Los Angeles - AL as a non-drafted international free agent on Jan. 22, 2007; signed by Angels scout Leo Perez...made his ML debut with the Angels on July 24, 2012 vs. Kansas City.
- 2007: Made his professional debut with the DSL Angels, batting .324 (71x219) with 39 runs, 5 doubles, 2 triples, 2 home runs, 31 RBI and 22 stolen bases in 61 games.
- 2008: In 11 games with the AZL Angels, hit .250 (9x36) with 13 runs and 4 RBI...sustained a fractured left leg on July 5 and missed the remainder of the season.

#### SEGURA (continued)

2009: Split the season with AAA Salt Lake and rookie league Orem...appeared in 7 games with Salt Lake, batting .421 (8x19) with 2 runs, 2 doubles and 2 RBI...transferred to Orem on June 19, where he hit .346 (56x162) with 33 runs, 10 doubles, 4 triples, 3 home runs, 21 RBI and 11 stolen bases in 36 games...recorded a 22-game hitting streak, July 4-29, batting .375 (39x104) with 1 home run and 13 RBI...sustained a broken finger on his right hand on Aug. 5 and missed the remainder of the season.

#### **ALL IN THE INFIELD**

Jean Segura has recorded 133 infield hits since 2013, 2nd-most in the Major Leagues during that span...Segura led the Majors in infield hits in 2013 with 44:

#### Infield Hits since 2013:

1.	Dee Gordon142
2.	Jean Segura 133
3.	Jose Altuve116
4.	Starling Marte115
5.	Norichika Aoki110

- 2010: Named to the Midwest League All-Star Team after batting .313 (161x515) with 89 runs, 24 doubles, 12 triples, 10 home runs, 79 RBI and 50 stolen bases in 130 games with A Cedar Rapids...led the Midwest League in hits (161) while also ranking 2nd in batting (.313), 3rd in stolen bases (50), T4th in runs (89) and triples (12), T7th in RBI (79), T12th in OPS (.829) and 13th in slugging percentage (.464)...tallied 47 multi-hit games...appeared in 1 game in the Dominican Winter League.
- 2011: Entered the season ranked as the No. 3 prospect in the Angels organization (Baseball America)...was a non-roster invitee to the Angels Major League spring training camp... in 44 games with advanced-A Inland Empire, hit .281 (52x185) with 26 runs, 9 doubles, 4 triples, 3 home runs, 21 RBI and 18 stolen bases...sustained a strained left hamstring on May 27 and was sidelined for three months...appeared in 8 games on a rehab assignment with the AZL Angels, where he hit .367 (11x30) with 5 runs, 4 doubles, 1 home run and 5 RBI...combined for 48 starts at shortstop after previously only starting at 2nd base in his minor league career...played in Arizona Fall League and Dominican Winter League.
- 2012: Ranked as the 2nd-best prospect in the Angels system by Baseball America heading into the season...began the season with AA Arkansas, batting .294 (110x374) with 50 runs, 10 doubles, 5 triples, 7 home runs, 40 RBI and 33 stolen bases...named to the Texas League Midseason All-Star team...selected to Team World for the 2012 All-Star Futures Game; started at 2nd base and hit leadoff, going 2-for-3 with 1 run...among Texas League leaders, ranked 4th in stolen bases (33) and 9th in batting (.294)...recalled by the Angels on July 22...made his Major League debut on July 24 vs. Kansas City. starting at shortstop and going 0-for-3 in his only game with the Angels...acquired by Milwaukee from Los Angeles-AL along with RHP Johnny Hellweg and RHP Ariel Pena in exchange for RHP Zack Greinke on July 27...in 8 games with AA Huntsville, hit .433 (13x30) with 7 runs, 3 doubles, 4 RBI and 4 stolen bases...recalled by Milwaukee on Aug. 6 and made his Brewers debut later that day in a start at shortstop vs. Cincinnati...batted .264 (39x148) with 19 runs, 4 doubles, 3 triples, 14 RBI and 7 stolen bases in 44 games with the Brewers...made 43 starts with Milwaukee, all at shortstop...recorded his first Major League hit with an infield single off of Mat Latos on Aug. 8 vs. Cincinnati...over his final 22 games of the season (9/6-10/3), hit .329 (23x70) with 12 runs, 4 doubles, 2 triples, 7 RBI and 4 stolen bases...played in 35 games with Cibao in the Dominican Winter League, where he hit .324 (48x148) to claim the batting title.
- 2013: Selected to his first career All-Star Game as a reserve; went 0-for-1 in 4 innings as a defensive replacement at shortstop...named to the Opening Day roster for the first time in his career...in his first full season in the Major Leagues, hit .294 (173x588) with 74 runs, 20 doubles, 10 triples, 12 home runs, 49 RBI and 44 stolen bases in 146 games with the Brewers...made 143 starts, all at shortstop...led the Majors in infield hits with 44, which also established the Brewers franchise record for infield hits in a single season...among National League leaders, ranked 2nd in stolen bases (44), T2nd in triples (10), 8th in hits (173)...tallied 47 multi-hit games, T15th-most in the NL...led the club in batting (.294), hits (173) and stolen bases (44) while ranking T1st in triples (10)... belted his first Major League home run off Wade Miley in the 4th inning on April 5 vs. Arizona...named National League player of the Week for May 6-12, after batting .500 (10x20) with 5 runs, 2 home runs and 2 RBI in 5 games...equaled the Brewers franchise record with 6 hits on May 28 vs. Minnesota; finished 6-for-7 with 2 runs and 1 RBI, equaling the mark shared by John Briggs (8/4/73 at CLE) and Kevin Reimer (8/24/93 vs. OAK)...missed 10 of the club's final 11 games with a strained right hamstring.

2014: Hit .246 (126x513) with 61 runs, 14 doubles, 6 triples, 5 home runs, 31 RBI and 20 stolen bases in 146 games with Milwaukee...made 139 starts, all at shortstop...led the club in infield hits with 37...ranked T1st for the team lead in triples with 6...became the first shortstop in Brewers club history to post consecutive seasons of at least 20 stolen bases (44 in 2013 and 20 in 2014)...recorded his first career multi-home run game on June 20 at Colorado; finished 3-for-5 with 2 runs, 2

#### TRIPLE THREAT

Since 2013, **Jean Segura** has recorded 28 triples, T4th-most in MLB during that time span.

#### Triples since 2013:

1.	Adam Eaton32
2.	Adeiny Hechavarria30
3.	Mike Trout29
4.	Jean Segura28
	Brandon Crawford28

home runs and 3 RBI...hit .319 (29x91) with 13 runs, 3 doubles, 1 home run, 4 RBI and 4 stolen bases over his last 32 games of the season (8/20-9/28).

2015: Batted .257 (144x560) with 57 runs, 16 doubles, 5 triples, 6 home runs, 50 RBI and 25 stolen bases in 142 games with Milwaukee...ranked 7th in the National League in stolen bases with 25, marking his 3rd consecutive season with at least 20 steals...became the 6th player in Brewers club history to post at least 3 seasons with 20 or more steals, joining Paul Molitor, Ryan Braun, Carlos Gomez, Mike Felder and Tommy Harper...on the 15-day disabled list with a fractured finger on his right hand, May 14-28.

**POSTSEASON EXPERIENCE:** None.

AWARDS: NL All-Star: 2013...NL Player of the Week: May 12, 2013.

## SEGURA'S PLAYING RECORD

2007         DSL Angels         .324           2008         AZL Angels         .250           2009         Orem         .346	11	219 36	39	71	86												SLG	OBP
•		36	40		00	5	2	2	31	7	1	3	22	28	22	6	.393	.392
2009 Orem .346	20		13	9	9	0	0	0	4	0	0	1	6	5	1	0	.250	.372
	36	162	33	56	83	10	4	3	21	1	1	2	11	11	11	3	.512	.392
Salt Lake .421	7	19	2	8	10	2	0	0	2	0	0	0	0	4	0	0	.526	.421
2010 Cedar Rapids .313	130	515	89	161	239	24	12	10	79	11	8	2	45	72	50	10	.464	.365
2011 AZL Angels .367	8	30	5	11	18	4	0	1	5	0	0	0	0	3	0	0	.600	.367
Inland Empire .281	44	185	26	52	78	9	4	3	21	0	1	1	15	26	18	6	.422	.337
2012 Arkansas .294	94	374	50	110	151	10	5	7	40	6	3	8	23	57	33	13	.404	.346
Huntsville .433	8	30	7	13	16	3	0	0	4	1	1	1	4	4	4	0	.533	.500
LOS ANGELES-AL .000	1	3	0	0	0	0	0	0	0	0	0	0	0	2	0	0	.000	.000
MILWAUKEE .264	44	148	19	39	49	4	3	0	14	1	1	0	13	21	7	1	.331	.321
2013 MILWAUKEE ★ .294	146	588	74	173	249	20	10	12	49	2	2	6	25	84	44	13	.423	.329
2014 MILWAUKEE .246	146	513	61	126	167	14	6	5	31	10	2	4	28	70	20	9	.326	.289
2015 MILWAUKEE .257	142	560	57	144	188	16	5	6	50	3	2	6	13	93	25	6	.336	.281
2016 ARIZONA .319	153 *	637	102	* 203	318	41	7	20	64	4	2	12	39	101	33	10	.499	.368
Minor Lg Totals .313	399 1	1570	264	491	690	67	27	26	207	26	15	18	126	210	139	38	.439	.367
ML Totals .280	632 2	2449	313	685	971	95	31	43	208	20	9	28	118	371	129	39	.396	.319

★ All-Star \* Led League # MLB Rehab Assignment

## **ALL-STAR GAME**

YEAR CLUB, SITE	AVG	G	AB	R	Н	TB	2B	3B	HR	RBI	SH	SF	HB	BB	S0	SB	CS	SLG	OBP
2013 NL, New York-NL	.000	1	1	0	0	0	0	0	0	0	0	0	0	0	0	0	0	.000	.000

## **SEGURA'S CAREER TRANSACTIONS**

- Signed by Los Angeles AL as a non-drafted international free agent, Jan. 22, 2007... signed by Angels scout Leo Perez.
- Acquired by Milwaukee from Los Angeles AL along with Johnny Hellweg (rhp) and Ariel Pena (rhp) in exchange for Zack Greinke (rhp), July 27, 2012.
- Placed on the bereavement list, July 12-18, 2014.
- On the 15-day disabled list May 13-29, 2015 with a fractured finger on his right hand.
- Acquired by Arizona from Milwaukee along with Tyler Wagner (rhp) in exchange for Chase Anderson (rhp), Aaron Hill (inf) and Isan Diaz (inf), Jan. 30, 2016.
- Acquired by Seattle from Arizona along with Mitch Haniger (of) and Zac Curtis (lhp) in exchange for Taijuan Walker (rhp) and Ketel Marte (inf), Nov. 23, 2016.



## **SHAE SIMMONS (59)**

POSITION: Right-handed pitcher

AGE: 26, turns 27 on Sept. 3 BORN: 9-3-90 in Cape Girardeau, M0 BATS: Right THROWS: Right HEIGHT: 5-11 WEIGHT: 190

ML SERVICE: 2 Years, 111 days

**CONTRACT STATUS:** Signed through 2017

**ACQUIRED:** Acquired from Atlanta along with Mallex Smith (of) in exchange for Luiz Gohara (lhp) and Thomas Burrows (lhp), Jan. 11, 2017

#### 2016:

- Totals Made 7 relief appearances with Atlanta, posting a 1.35 ERA (1 ER, 6.2 IP) with 3 strikeouts.
- On the Mend Spent the majority of the season returning from "Tommy John" surgery performed on Feb. 12, 2015...began the season the 15-day disabled list...included rehab assignments with AAA Gwinnett, A Rome and GCL Braves.
- Rehab Recap Made 12 appearances (4 starts) with AAA Gwin-

## **SIMMONS' CAREER HIGHS**

MOST STRIKEOUTS: 3 - 7/11/14 at CHC w/ATL

LOW-HIT GAME: None LONGEST WINNING STREAK:

1 — 7/1/14 w/ATL LONGEST LOSING STREAK:

2- 7/19-21/14 w/ATL

MOST INNINGS: 1.2 - 3 times;
last 7/11/14 at CHC w/ATL

- nett, posting 1.50 ERA (2 ER, 12.0 IP) with 14 strikeouts...in 4 outings, including 3 starts) with A Rome, allowed 3 runs (0 earned runs) while striking out 4 and walking 1...started 3 games with GCL Braves, posting a 6.00 ERA (2 ER, 3.0 IP) with 5 strikeouts and 2 walks.
- Back in the Bigs Recalled from AAA Gwinnett on Aug. 30...made his first Major League appearance since July 26, 2014 on Sept. 1 vs. San Diego; worked a scoreless 8th inning.
- No Runs for You Did not allow a run in 6 of his 7 outings with Atlanta (1 ER, 6.2 IP).
- **PERSONAL:** Shae Austin Simmons...resides in Scott City, Mo...attended Southeast Missouri State University...named 2nd-team All-Ohio Valley Conference selection in 2012 posting a record of 7-4 with a 4.50 ERA (41 ER, 82.0 IP) with 89 strikeouts and 52 walks in 15 starts...earned a Bachelor of Science in criminal justice with a minor in criminology from Southeast Missouri State University in the offseason following the 2015 season.
- CAREER: In parts of two Major League seasons with Atlanta (2014 & 2016), is 1-2 with 2.54 ERA (8 ER, 28.1 IP) with 26 strikeouts in 33 career games...selected by Atlanta in 22nd round of the 2012 MLB First-Year Player Draft; signed by Braves scout Terry Tripp...made his ML debut on May 31, 2014 at Miami; struck out the only batter he faced on 3 pitches.
- 2012: Made his professional debut with the GCL Braves, posting a record of 2-0 with 15 strikeouts and 8 walks...did not allow an earned run in 7 games (1 start)...in 9 outings with Danville, went 0-2 with a 3.48 ERA (4 ER, 10.1 IP) with 21 strikeouts and 8 walks.
- 2013: Named by Atlanta as Rome's Pitcher of the Year after going 1-1 with 24 saves and a 1.49 ERA (7 ER, 42.1 IP) with 66 strikeouts in 39 appearances...his 24 saves ranked 2nd in the South Atlantic League...promoted to AA Mississippi on Aug. 6, where he posted 2.45 ERA (3 ER, 11.0 IP) with 16 strikeouts in 11 games...did not allow an earned run in 27 consecutive combined appearances with A Rome and AA Mississippi, May 23-Aug. 11.
- 2014: Began the season with AA Mississippi and posted a 0.78 ERA (2 ER, 23.0 IP) with 14 saves in 20 games...recorded 30 strikeouts and 6 walks...selected by Atlanta on May 31...at the time of his selection (5/31), led the Southern League in saves (14)...made his Major League debut that night (5/31) at Miami; entered the game in the 8th inning with 2 on and 1 out and struck out the only batter he faced on 3 pitches...earned his first career save on June 1 at Miami, allowing 2 hits and 1 walk in a scoreless 9th inning... turned in 7 scoreless appearances to begin his Major League career before allowing 2 runs (1 earned) on June 13 vs. Los Angeles-AL...placed on the 15-day disabled list on July 29 (retroactive to July 27) through the end of the season with a right shoulder strain... appeared in 2 games on a rehab assignment with AAA Gwinnett, posting a record of 0-1 with a 36.00 ERA (4 ER, 1.0 IP) with 1 strikeout and 2 walks.
- **2015:** Spent entire season on 60-day disabled list recovering from "Tommy John" surgery that...Dr. James Andrews performed the procedure on Feb. 12 in Gulf Breeze, FL.

POSTSEASON EXPERIENCE: None.

## **SIMMONS' PLAYING RECORD**

YEAR	CLUB	W-L	ERA	G	GS	CG	SHO	SV	IP	H	R	ER	HR	HB	BB	S0	WP	BK
2012	GCL Braves	2-0	0.00	7	1	0	0	0	14.1	5	1	0	0	0	8	15	2	0
	Danville	0-2	3.48	9	0	0	0	2	10.1	11	7	4	0	0	8	21	3	0
2013	Rome	1-1	1.49	39	0	0	0	24	42.1	26	12	7	0	4	15	66	5	0
	Mississippi	0-0	2.45	11	0	0	0	0	11.0	5	3	3	0	0	7	16	1	0
2014	Mississippi	0-0	0.78	20	0	0	0	14	23.0	15	2	2	0	1	6	30	0	0
	ATLANTA	1-2	2.91	26	0	0	0	1	21.2	15	8	7	1	0	11	23	1	0
	Gwinnett #	0-1	36.00	2	2	0	0	0	1.0	3	4	4	0	0	2	1	0	0
2015							DID	NOT	PLAY - II	NJURY								
2016	Gwinnett #	0-0	1.50	12	4	0	0	1	12.0	7	2	2	0	2	9	14	1	1
	Rome #	0-0	0.00	4	3	0	0	0	3.1	2	3	0	0	1	1	4	1	0
	GCL Braves #	0-0	6.00	3	3	0	0	0	3.0	2	2	2	0	0	2	5	2	0
	ATLANTA	0-0	1.35	7	0	0	0	0	6.2	6	1	1	0	0	0	3	0	0
Minor	Lg Totals	3-4	1.80	107	13	0	0	41	120.1	76	36	24	0	8	58	172	15	1
ML To	tals	1-2	2.54	33	0	0	0	1	28.1	21	9	8	1	0	11	26	1	0

## SIMMONS' CAREER TRANSACTIONS

- Selected by Atlanta in the 22nd round of the 2012 MLB First-Year Player Draft...signed by Braves scout Terry Tripp.
- On 15-day disabled list July 27-Sept. 29, 2014 with a right shoulder strain...included a rehab assignment to AAA Gwinnett.
- On 60-day disabled list Feb. 20-Nov. 4, 2015 recovering from right elbow surgery.
- On 15-day disabled list April 3-Aug. 8, 2016 recovering from right elbow surgery...
   included rehab assingment with AAA Gwinnett, A Rome and GCL Braves.
- Acquired by Seattle from Atlanta along with Mallex Smith (of) in exchange for Luiz Gohara (lhp) and Thomas Burrows (lhp), Jan. 11, 2017.

Mariners L 2-Year	owest ER. Span (Min. 15	
1. J.J. Putz	2006	
2. Arthur Rhode	s 2001	-02 2.03
3. Bill Swift	1990	-91 2.23
4. Shigetoshi Ha	segawa 2002	-03 2.32
5. Felix Hernan	dez 2009	-10 2.38

M	ARINERS CONSECUTIVE	CONVERTED SAVES
Play	ver SV	Dates
1.	J.J. Putz31	9/30/06-7/20/07
2.	Eddie Guardado27	4/13/05-8/9/05
3.	Kazuhiro Sasaki17	8/5/00-4/11/01
	Norm Charlton17	8/29/95-5/12/96
	Bill Swift17	8/25/90-9/3/91
6.	David Aardsma16	8/24/09-4/20/10
7.	Kazuhiro Sasaki15	6/20/00-7/28-00
8.	Brandon League14	5/18/11-7/4/11
	Shigetoshi Hasegawa14	6/21/03-8/31/03
	Mike Timlin14	8/2/98-9/26/98
	Mike Schooler14	4/10/89-6/10-89
12.	J.J. Putz13	5/6/06-7/1/06
	Bobby Ayala13	7/18/94-5/31/95
	Tom Wilhelmsen13	6/30/14-9/18/15
15.	Tom Wilhelmsen12	7/17/12-8/22/12
	Kazuhiro Sasaki12	4/14/01-5/13/01
	Jose Mesa12	4/7/99-6/11/99
	Mike Schooler12	7/17/90-8/15/91



## **DREW SMYLY (33)**

POSITION: Left-Handed Pitcher AGE: 27, turns 28 June 13 BATS: Left THROWS: Left ML SERVICE: 4 years, 154 days

**CONTRACT STATUS:** Signed through 2017

**ACQUIRED:** In trade from Tampa Bay in exchange for Mallex Smith (of), Carlos Vargas (inf) and Ryan Yarbrough (lhp) on Jan. 11, 2017 **PRONUNCIATION:** Smyly (SMY-lee)

#### 2016:

- Totals He was 7-12 with a 4.88 ERA (95 ER, 175.1 IP) with 167 strikeouts in 30 starts with Tampa Bay.
- **Highs** Career highs with 30 starts, 175.1 IP and 167 strikeouts.
- Strong Finish Began season 2-11 with 5.64 ERA (66 ER, 105.1 IP) in his first 18 starts...finished 5-1 with 3.73 ERA (29 ER, 70.0 IP) in final 12 starts.
- Streaking Had a 7-game losing streak (over 10 starts) from May 21– July 18, then won next 5 decisions (over 11 starts) July 23–Sep 20.

## **SMYLY's CAREER HIGHS**

**HEIGHT:** 6-3

BORN: 6-13-89 in Little Rock, AR

**WEIGHT: 190** 

MOST STRIKEOUTS: 12 — 6/15/16 vs. SEA (w/TB) LOW-HIT GAME: 2 — 8/22/15 at TOR (w/TB) LONGEST WINNING STREAK: 9 — 7/1/12-4/4/14

**LONGEST LOSING STREAK:** 7 – 5/21/16-7/18/16

**MOST INNINGS:** 9.0 — 8/22/15 at TOR (w/TB)

- Strikeouts Had four 10+ strikeout games, 4th-most among AL pitchers: Boston's David Price (7), Detroit's Justin Verlander (7) and Tampa Bay's Chris Archer (6).
- Career Best Had 11 strikeouts in back-to-back starts (April 13 vs. Cleveland & April 19 at Boston) and a career-high 12 strikeouts (with 0 walks) on June 15 vs. Seattle.
- Long Ball Gave up 32 home runs, the 6th-most in the Majors.
- Lefty Longball Allowed 7 home runs to left-handed hitters, tied for most in the Majors by a lefty (also: David Price and Hector Santiago)...only 5 home runs to lefties (2013-15).
- Just One He and San Francisco's Madison Bumgarner were only two in Majors with 2 starts of 7.0+ IP and 1 hit-or-fewer... April 19 at BOS (8.0 IP) and Aug 15 vs. SD (7.0 IP).
- Impressive On April 19 became first opposing lefty to register 10+ strikeouts and 1-or-fewer hits at Fenway Park (Elias Sports)...retired last 17 batters but earned no decision (8.0 IP, 1 H, 11 K...first AL pitcher since Baseball Reference data is available (1913) to allow no runs, one hit or fewer and record 11-plus strikeouts and not earn the win.

PERSONAL: Todd Andrew Smyly...attended Little Rock (Ark.) Central High School...earned a scholarship at the University of Arkansas after pitching well at a camp...stress fracture in left elbow worsened freshman in 2008, requiring surgery...as redshirt freshman in 2009 vs. the University of Oklahoma in the regionals, came within two outs of first no-hitter in NCAA Tournament competition in 18 years...as sophomore, went 9-1 with 2.80 ERA (32 ER, 103.0 IP) and 114 strikeouts...Second-Team All-Southeastern Conference selection...his father, Todd, played four years (1978-81) of basketball at Jacksonville (Ala.) State and was team captain his senior year...Todd also coached college basketball for 12 seasons at Truett-McConnell Junior College (Ga.), Berry College (Ga.) and Saint Leo University (Fla.), compiling a record of 211-159 (.570)...Drew and his father own a Beef O'Brady's restaurant in Maumelle, Ark., the eatery they frequented after his youth games...at the University of Arkansas. was roommates with Astros LH Dallas Keuchel.

**CAREER:** Worked almost exclusively as a starter throughout his minor league career and his rookie season with Detroit in 2012 before transitioning to bullpen in 2013, making 63 relief appearances...over the last three seasons (2014-16), has appeared in 70 games, 67 of them as a starter, going 20-24 with a 4.01 ERA (173 ER, 388.0 IP) in the 67 starts.

**2010:** Selected Detroit in second round of 2010 MLB First-Year Player Draft...did not pitch after signing Aug 16...named Detroit's No. 8 prospect after season by *Baseball America*.

2011: Made pro debut and moved from A Lakeland to AA Erie...named Tigers Minor League Pitcher of the Year after going a combined 11-6 with a 2.07 ERA (29 ER, 126.0 IP) with 130 strikeouts...played with Team USA during Pan American Games following the season, going 2-0 (0 ER, 17.0 IP) with 17 strikeouts in 3 starts...Team USA won silver medal.

- 2012: Spent majority of season in Detroit rotation...made 18 starts and 5 relief appearances, posting a 3.99 ERA (49 ER, 99.1 IP) with 94 strikeouts...made only 3 starts after Detroit acquired Anibal Sanchez on July 23...entered spring training as non-roster invite and won fifth starter job...selected to MLB roster after one start with AAA Toledo and made MLB debut on April 12 vs. Tampa Bay, getting a no-decision in 7-2 win (4.0 IP, 1 ER, 4 K)...became first Detroit starting pitcher to allow 1 run or fewer in first 4 starts since at least 1914...posted a 1.59 ERA (6 ER, 34.0 IP) through May 9, his first 6 starts...first MLB win on April 28 at New York-AL (6.0 IP, 1 ER, 7 K), a 7-5 win...made two trips to the DL: June 11-25 with blister on left middle finger, and July 7-29 with right intercostal strain... optioned to Toledo on July 29...recalled on Aug 25 for rest of season, pitching primarily out of bullpen...entered season ranked by Baseball America as Tigers No. 3 prospect.
- 2013: First Opening Day roster and spent entire season in bullpen...was 6-0 and in Detroit history, only two pitchers finished undefeated season with 6+ wins: Doyle Alexander in 1987 (9-0) and Bud Thomas in 1939 (7-0)...among AL lefty relievers, ranked 1st in innings and strikeouts, 2nd in wins and 5th in ERA (2.37)...first career save April 5 vs. New York-AL (4.0 IP, 5 K), first save of 4.0+ IP by Detroit pitcher since Esteban Yan (5/14/04 vs. TEX)...in playoffs made 6 appearances (1 ER, 3.0 IP), including 4 in ALCS vs. BOS.
- 2014: Acquired by Tampa Bay on July 31 in a three-team, five player trade with Seattle and Detroit that sent LH David Price to Detroit...threw 153.0 combined innings with Tampa Bay and Detroit...Tampa Bay shut him down after his start Sep 6 vs. Baltimore...made 7 starts after joining Tampa Bay, Aug 5–Sep 6, and went 3-1 with a 1.70 ERA, during that span led MLB starters with a .155 opp avg., led AL with 6.80 base runners per 9.0 IP and ranked 5th in ERA...allowed 3 runs-or-fewer in all 7 starts, establishing a club record to begin a Rays career...lost Rays debut on Aug 5 at Oakland (5.1 IP, 7 H, 3 ER)...the the season, ranked 3rd among MLB starters with a .171 opp avg. (27x158) vs. left-handed hitters...had 10 total starts in which he allowed 4 hits or fewer, the same number as NL Cy Young Award winner Clayton Kershaw...recorded his first career shutout on Aug 22 at Toronto, facing one batter over the minimum (28) and retired the final 19 batters in order, with no walks and 105 pitches...one of only four AL pitchers to throw a complete game allowing 2 or fewer base runners: Detroit's David Price (Aug 21 at TB), Chicago-AL's Chris Sale (June 1 vs. SD) and Cleveland's Josh Tomlin (June 28 at SEA).
- 2015: Missed 105 games due to a left shoulder injury...began season on DL with left shoulder tendinitis...returned April 24 and made 3 starts before returning to DL with left shoulder soreness on May 9-Aug 16...in 9 starts after his return, led Tampa Bay with a 5-1 record and 3.24 ERA...finished season 5-0 in his last 8 starts (2.54 ERA)...his 2.50 ERA for September was 5th among MLB starters (min. 6 starts)...his 45 strikeouts in September were tied Boston's Rick Porcello for most in AL...had 3 scoreless starts of 6 IP or more in September, tops in the AL...averaged a career-best 10.4 K/9.0 IP...of his 77 strikeouts, 68 were swinging...his loss Aug 16 at Texas snapped a streak of 9 starts of 4 hits or fewer and 2 runs or fewer, which tied for the longest such streak by a Major League starter since data is available (1914), joining Minnesota's Johan Santana in his Cy Young season of 2004 (June 15-July 27)...on Sep 1 vs. Baltimore, tossed 7 shutout innings (10 K), his longest outing of the season...on Sep 13 vs. Boston, he and Rich Hill both recorded at least 10 strikeouts and didn't allow a run; Smyly had 11, tying his career high...according to Baseball Reference, it was only the sixth time since 1914 that both starters had at least 10 strikeouts and no runs, and second time in the AL...despite only 12 starts, his 4 pickoffs tied for 4th most in the AL...made a club-high 7 rehab starts with stops at A Charlotte, AA Montgomery and AAA Durham.
- POSTSEASON EXPERIENCE: Was on the postseason roster in 2012 all the way to the World Series, pitching from the bullpen...earned the win in Game 1 of the ALCS at NYY, tossing 2 scoreless innings of relief...became the third Tigers rookie to win a postseason game, joining Mike Henneman (1987) and Justin Verlander (2006)...overall is 1-0 with a 2.57 ERA (2 ER, 7.0 IP) with 7 strikeouts in 10 relief appearances.

#### SMYLY's PLAYING RECORD

YEAR	CLUB	W-L	ERA	G	GS	CG	SH0	SV	IP	Н	R	ER	HR	HB	BB	S0	WP	BK
2011	Lakeland	7-3	2.58	14	14	0	0	0	80.1	71	32	23	1	3	21	77	5	0
	Erie	4-3	1.18	8	7	0	0	0	45.2	32	10	6	1	1	15	53	2	0
2012	Toledo	0-2	6.11	7	7	0	0	0	17.2	22	13	12	3	1	8	25	2	1
	DETROIT	4-3	3.99	23	18	0	0	0	99.1	93	49	44	12	2	33	94	3	0
2013	DETROIT	6-0	2.37	63	0	0	0	2	76.0	62	20	20	4	1	17	81	5	0
2014	DETROIT	6-9	3.93	21	18	0	0	0	105.1	111	48	46	14	1	31	89	4	0
	TAMPA BAY	3-1	1.70	7	7	1	1	0	47.2	25	9	9	4	0	11	44	4	0
2015	Charlotte #	0-0	5.40	3	3	0	0	0	8.1	10	5	5	1	0	0	9	0	0
	Montgomery #	0-0	0.00	1	1	0	0	0	3.2	1	0	0	0	0	3	4	0	0
	TAMPA BAY	5-2	3.10	12	12	0	0	0	66.2	58	24	23	11	1	20	77	2	0
	Durham #	0-2	8.44	3	3	0	0	0	10.2	13	11	10	2	1	6	13	1	0
2016	Tampa bay	7-12	4.88	30	30	0	0	0	175.1	174	103	95	32	2	49	167	10	0
Minor	Lg Totals	11-10	3.03	36	35	0	0	0	166.1	149	71	56	8	6	53	181	10	1
ML To	tals	31-27	3.74	156	85	1	1	2	570.1	523	253	237	77	7	161	552	28	0

# MLB Rehab Assignment

#### **DIVISION SERIES RECORD**

YEAR	CLUB, OPP	W-L	ERA	G	GS	CG	SH0	SV	IP	Н	R	ER	HR	HB	BB	S0	WP	BK
2013	DET vs. OAK	0-0	0.00	2	0	0	0	0	1.0	1	0	0	0	0	2	2	0	

#### LEAGUE CHAMPIONSHIP SERIES RECORD

YEAR CLUB, OPP	W-L	ERA	G	GS	CG	SH0	SV	IP	Н	R	ER	HR	HB	BB	S0	WP	BK
2012 DET vs. NYY	1-0	0.00	2	0	0	0	0	2.1	1	0	0	0	0	0	2	0	0
2013 DET vs. BOS	0-0	4.50	4	0	0	0	0	2.0	0	2	1	0	0	1	1	0	0
LCS Totals	1-0	2.08	6	0	0	0	0	4.1	1	2	1	0	0	1	3	0	0

#### **WORLD SERIES RECORD**

YEAR CLUB, OPP	W-L	ERA	G	GS	CG	SH0	SV	IP	Н	R	ER	HR	HB	BB	S0	WP	BK
2012 DFT vs SF	0-0	5.40	2	Λ	Ω	Λ	Λ	12	1	1	1	Λ	Λ	3	2	n	0

## **SMYLY's CAREER TRANSACTIONS**

- Selected by Detroit in the 2nd round of 2010 MLB First-Year Player Draft...signed by Detroit scout Chris Wimmer.
- On 15-day disabled list June 14-June 26, 2012 with a severe blister on left middle finger...included rehab assignment with AAA Toledo.
- On 15-day disabled list July 14-29, 2012 with a right intercostal strain.
- Acquired by Tampa Bay along with Willy Adames (inf) from Detroit as part of three trade on July 31, 2014...Seattle sent Nick Franklin (inf) to Tampa Bay, Tampa Bay sent David Price (lhp) to Detroit and Detroit sent Austin Jackson (of) to Seattle.
- On 15-day disabled list April 5-24, 2015 with left shoulder tendinitis...included rehab assignments with A Charlotte and AA Montgomery.
- On disabled list May 9-Aug. 16, 2015 with left shoulder soreness...transferred to 60-day disabled list May 13...included rehab assignment with AAA Durham.
- Acquired by Seattle from Tampa Bay in exchange for Mallex Smith (of), Carlos Vargas (inf) and Ryan Yarbrough (lhp) on Jan. 11, 2017.

#### 4-STRIKEOUT INNING

The Mariners have recorded 4 instances where a pitcher has struck out 4 batters in an inning...**James Paxton** accomplished this last on 9/6/16 vs. Texas:

Pitcher	Date	Opp.	Inning
Matt Young	9/9/90	at BOS	1st
Kazuhiro Sasaki	4/4/03	at TEX	9th
Felix Hernandez	6/3/10	vs. MIN	8th
James Paxton	9/6/16	vs. TEX	1st

#### **QUALITY START**

In baseball statistics, a **Quality Start** is awarded to a starting pitcher who completes at least 6.0 innings and permits no more than three earned runs.



## **DANNY VALENCIA (26)**

POSITION: Infielder/Outfielder

**AGE**: 32, turns 33 Sept. 19 **BORN**: 9-19-84 in Miami, FL **BATS**: Right **THROWS**: Right **HEIGHT**: 6-2 **WEIGHT**: 210

ML SERVICE: 5 years, 118 days

**CONTRACT STATUS:** Signed through 2017

ACQUIRED: In trade from Oakland in exchange for Paul Blackburn

(rhp) on Nov. 12, 2016

#### 2016:

- The Totals Hit .287 (135x471) with 72 runs, 22 doubles, 1 triple, 17 home runs, 51 RBI and 41 walks in 130 games with Oakland.
- Left is Right Hit .318 (41x129) with 7 doubles, 7 home runs, 19 RBI and a .924 OPS against left-handed pitchers...his .924 OPS vs. LHP ranked 14th in the American League.
- Home Away From Home Hit .317 (70x221) with 12 doubles, 1 triple, 13 home runs and 33 RBI in 59 road games...ranked 6th in the AL in road batting average (min. 200 AB).

## VALENCIA'S CAREER HIGHS

**MOST HITS:** 4 - 4 times; last 4/18/15 vs. ATL (w/ TOR)

**MOST HOME RUNS:** 3 — 5/15/16 at TB (w/ OAK)

**MOST RBI:** 5 — 2 times; last 5/15/16 at TB (w/ OAK)

MOST STOLEN BASES: 1 - 8 times;

last 9/26/16 at LAA (w/ OAK)
LONGEST HITTING STREAK:

11 — 7/18-27/11 (w/ MIN) CAREER GRAND SLAMS:

3 — last: 9/4/15 vs. SEA (w/ OAK)

 Power - Hit 3 home runs on May 15 at Tampa Bay, his first career 3-home run game... marked the 15th 3-homer game in Oakland history, 27th in Athletics history and the 2nd by an Athletics 3rd baseman (also: Pinky Higgins, 6/27/35 vs. BOS w/PHA)...also

matched a career-high with 5 RBI (also: 9/25/10 at DET w/MIN).

- Memorable May Hit .359 (28x78) with 18 runs, 2 doubles, 8 home runs, 19 RBI and 4 walks in 21 games in the month of May...among American League leaders in the month of May, ranked T5th in home runs and 7th in batting...his 8 home runs in May are the most of any single month in his career (previous: 5, 2x, last: August 2015 w/OAK...hit 6 home runs with Oakland in September/October 2015).
- Multi-Hit Madness Posted 6 straight multi-hit games, Aug. 14-20, batting .480 (12x25) with 4 runs, 2 doubles, 1 home run and 3 RBI...equaled the longest such streak of the season (also: Xander Bogaerts, Jackie Bradley Jr., J.D. Martinez, Kendrys Morales & Trea Turner)...equaled the longest such streak of his career (also: 6, 8/4-9/1/13 w/BAL).
- Series Stuff Had 5 home runs in 3-game series at Tampa Bay on May 13-15...2nd Oakland player with 5+ in 3-game series (also: Mark McGwire, 3x, last: 6/9-11/95 at BOS).
- DL Time On 15-day disabled list, April 21 May 6 with a strained left hamstring... appeared in 2 games on a rehab assignment with High-A Stockton.
- PERSONAL: Daniel Paul Valencia...at Spanish River High School (Boca Raton, FL), earned three 1st-team All-Palm honors...named team MVP, 1st-team All-County, and 2nd-team All-State as a senior; Offensive Player of the Year, 1st-team All-County, and 2nd-team All-State as a junior; and team MVP and 1st-team All-Palm Beach County honors as a sophomore...Freshman of the Year by Southern Conference Sports Media Association and 2nd-team All-Southern Conference selection while at UNC-Greensboro after hitting .338 with 8 home runs, 36 RBI and 39 runs in 55 games...transferred to the University of Miami...named to the All-Regional team as a sophomore in 2005 after batting .300 with 6 home runs, 15 doubles, 63 RBI and 39 runs scored in 60 games (56 starts at 1st base and 2 starts at 3rd base)...hit .324 with 9 home runs and 61 RBI as a junior.
- CAREER: Career .271 career with 72 home runs and 303 RBI in 656 career games over seven seasons with six teams...has appeared in Majors with Minnesota (2010-12), Boston (2012), Baltimore (2013), Kansas City (2014), Toronto (2014-15) and Oakland (2015-16)... made Major League debut with Minnesota on June 3, 2010 at Seattle...named to Topps Major League Rookie All-Star Team and Baseball America's All-Rookie Team after batting .311 with 7 home runs and 40 RBI in 85 games in 2010...in his career, has posted a .321 average with .873 OPS against left-handed pitchers.

#### VALENCIA (continued)

- 2006: Pro debut with R Elizabethton...ranked 5th in Appalachian League in home runs (8) and 10th in batting (.311)...season-high 13-game hit-streak, Aug. 7-20 (.333/20x60).
- 2007: Split season with Short-A Beloit and High-A Fort Myers...began year with Beloit, hitting .302 (73x242) with 44 runs, 15 doubles, 11 home runs, 35 RBI and 28 walks in 66 games...promoted to Fort Myers on June 22 where he hit .291 (67x230) with 28 runs, 8 doubles, 2 triples, 6 home runs, 31 RBI in 61 games with Fort Myers.
- 2008: Began season with High-A Fort Myers, where he hit .336 (74x220) with 35 runs, 19 doubles, 3 triples, 5 home runs, 44 RBI and 27 walks in 60 games...Florida State League All-Star...promoted to AA New Britain on June 16...played for Phoenix in Arizona Fall League...No. 5 prospect in Twins organization by Baseball America following the season.
- 2009: Batted .284 (62x218) with 44 runs, 14 doubles, 4 triples, 7 home runs and 29 RBI in 57 games with AA New Britain...Eastern League Player of the Week on May 18...promoted to Rochester on June 23...in 71 games with Rochester, hit .286 (77x269) with 35 runs, 24 doubles, 7 home runs and 41 RBI...No. 6 prospect in Twins organization by Baseball America after season...led Twins minor leaguers in doubles (38) and total bases (227).
- 2010: Hit .311 (93x299) with 30 runs, 18 doubles, 1 triple, 7 home runs, 40 RBI and 20 walks in 85 games with Minnesota...Major League debut on June 3 at Seattle; singled off Felix Hernandez in first career plate appearance...first player in Twins history to hit grand slam (off Zack Greinke) for first career home run...collected 14 hits in 19 at-bats with 8 RBI and 6 runscin a four-game stretch, July 24-27...first career walk-off hit (a single) Sept. 1 vs. Detroit...first career two-home run game and drove in a career-high 5 runs including career grand slam Sept. 25 at Detroit...went 2-for-9 (.222) with 2 RBI in 3 ALDS games against New York...finished 3rd in American League Rookie of the Year voting behind Texas' Neftali Feliz and Detroit's Austin Jackson...named to Topps Major League Rookie All-Star Team and Baseball America's All-Rookie Team...recipient of Bill Boni Award for the Twins Most Outstanding Rookie, voted on by the Twin Cities chapter of the BBWAA... began year with 49 games with AAA Rochester.
- 2011: Spent the season with the Twins, his first full season in the Majors...batted .246 (139x564) with 63 runs, 28 doubles, 2 triples, 15 home runs, 72 RBI and 40 walks in 154 games...career-highs in games (154), hits (139), doubles (28), triples (2), RBI (72) and total bases (216)...134 hits as a third baseman, T2nd-most in MLB behind Chicago-NL's Aramis Ramirez (169)...made Opening Day roster for first time in career...posted walk-off singles April 12 vs. Kansas City, May 28 vs. Los Angeles-AL and July 19 vs. Cleveland.
- 2012: Started season with Minnesota before trade to Boston on Aug. 5 in exchange for Jeremia Pineda (of)...in 10 games with the Red Sox, hit .143 (4x28) with 1 run, 1 home run and 4 RBI...also appeared in 69 games with AAA Rochester (Minnesota), batting .250 (67x268) with 30 runs, 17 doubles, 1 triple, 7 home runs and 37 RBI...in 13 games with AAA Pawtucket (Boston), hit .306 (15x49) with 3 runs, 3 doubles, 1 home run and 8 RBI.
- 2013: Hit .304 (49x161) with 20 runs, 14 doubles, 1 triple, 8 home runs, 23 RBI and 8 walks in 52 games over 4 stints with Baltimore...led AL in batting average vs. left-handed pitchers (min. 150 AB), hitting .371 (36x97); ranked 4th in slugging (.639) vs. southpaws...hit .371 with a .639 slugging percentage vs. lefties...led MLB in batting average when leading off an inning (min. 150 AB) with a mark of .472 (17x36)...had 9 multi-hit games in 11-game stretch, Aug. 4-Sept. 11, capped by a matching his career-high with 4 hits on Sept. 11 vs. New York-AL...homered in back-to-back games, May 24-25 at Toronto, one of 5 times in his career to accomplish that feat...also appeared in 65 games with AAA Norfolk, batting .286 (75x262) with 40 runs, 20 doubles, 1 triple, 14 home runs, 51 RBI and 17 walks.
- 2014: Began year with Kansas City...acquired by Toronto in exchange for Liam Hendriks (rhp) and Erik Kratz (c) on July 28...in 36 games with Kansas City, hit .282 (31x110) with 8 runs, 5 doubles, 2 home runs and 11 RBI...after joining the Blue Jays, hit .240 (37x154) with 12 runs, 11 doubles, 1 triple, 2 home runs, 19 RBI and 7 walks in 50 games...vs. left-handed pitchers, hit .321 (36x112) with an .835 OPS...hit .293 (29x99) before the All-Star Break, but .236 (39x165) following the break...in 11 Interleague games, hit .389 (14x36), T4th-best in MLB (min. 30 Interleague at-bats)...hit his first career pinch-hit home run on Aug. 27 vs. Boston...made 57 starts at 3rd base and made his first Major League appearances at 1st base and 2nd base...on the 15-day disabled list, June 1-21, with a sprained left hand...in 3 games on a rehab assignment with AAA Omaha, hit .273 (3x11) with 2 runs, 1 home run, 1 RBI and 3 walks.

#### VALENCIA (continued)

2015: Started season with Toronto...designated for assignment by Toronto on Aug. 1 and claimed off waivers by Oakland on Aug. 3...combined for a career-high 18 home runs... overall, appeared defensively at 3rd base (55 games, 54 starts), left field (32 G, 27 GS), 1st base (5 G, 1 GS), right field (5 G, 1 GS) and 2nd base (3 G)...posted .980 fielding percentage in 55 games at 3rd base, 1st among ML 3rd basemen (min. 50 G)...career-best 13 home runs off right-handed pitchers...hit .328 (20x61) over 23-game stretch from May 15 to June 26...5th career walk-off hit (a single) on Aug. 9 vs. Houston...had two 9-game hitting streaks (8/23-9/4 & 9/17-26)...100th career double in 3rd inning on Aug. 31 vs. Los Angeles-AL...reached base safely in career-high 16 consecutive games from Sept. 11-29, batting .304 (17x56) with a .409 on-base percentage.

POSTSEASON EXPERIENCE: Postseason debut with Minnesota in 2010 American League Division Series vs. New York-AL...hit .222 (2x9) with 1 run and 2 RBI in 3 games...drew a bases-loaded walk in Game 1 vs. CC Sabathia...drove in a run with a sacrifice fly off of Andy Pettitte in Game 2...doubled and scored a run against Kerry Wood in Game 3.

AWARDS: Topps Major League Rookie All-Star Team: 2010...Baseball America's All-Rookie Team: 2010.

#### VALENCIA'S PLAYING RECORD

YEAR	CLUB	AVG	G	AB	R	Н	TB	2B	3B	HR	RBI	SH	SF	HB	BB	S0	SB	CS	SLG	OBP
2006	Elizabethton	.311	48	190	30	59	96	13	0	8	29	0	3	3	15	34	0	2	.505	.365
2007	Beloit	.302	66	242	44	73	121	15	0	11	35	1	0	0	28	54	3	3	.500	.374
	Fort Myers	.291	61	230	28	67	97	8	2	6	31	0	4	0	16	48	1	0	.422	.332
2008	Fort Myers	.336	60	220	35	74	114	19	3	5	44	0	4	0	27	43	2	2	.518	.402
	New Britain	.289	69	266	40	77	129	18	2	10	32	0	2	1	18	70	2	1	.485	.334
2009	New Britain	.284	57	218	44	62	105	14	4	7	29	0	2	1	31	40	0	2	.482	.373
	Rochester	.286	71	269	35	77	122	24	0	7	41	0	4	1	8	37	0	2	.454	.305
2010	Rochester	.292	49	185	22	54	69	15	0	0	24	0	- 1	2	14	34	2	0	.373	.347
	MINNESOTA	.311	85	299	30	93	134	18	1	7	40	0	3	0	20	46	2	0	.448	.351
2011	MINNESOTA	.246	154	564	63	139	216	28	2	15	72	0	4	0	40	102	2	6	.383	.294
2012	MINNESOTA	.198	34	126	13	25	39	6	1	2	17	0	3	0	3	32	0	1	.310	.212
	Rochester	.250	69	268	30	67	107	17	1	7	37	0	1	0	15	40	1	2	.399	.289
	Pawtucket	.306	13	49	3	15	21	3	0	1	8	0	0	1	3	12	0	2	.429	.358
	BOSTON	.143	10	28	1	4	7	0	0	1	4	0	1	0	0	6	0	0	.250	.138
2013	Norfolk	.286	65	262	40	75	139	20	1	14	51	0	3	0	17	48	1	1	.531	.326
	BALTIMORE	.304	52	161	20	49	89	14	1	8	23	0	- 1	0	8	33	0	2	.553	.335
2014	KANSAS CITY	.282	36	110	8	31	42	5	0	2	11	0	1	1	7	27	0	0	.382	.328
	Omaha #	.273	3	11	2	3	6	0	0	1	1	0	0	0	3	1	1	0	.545	.429
	TORONTO	.240	50	154	12	37	56	11	1	2	19	0	3	1	7	35	1	1	.364	.273
2015	TORONTO	.296	58	162	26	48	82	13	0	7	29	1	1	0	9	40	2	1	.506	.331
	OAKLAND	.284	47	183	33	52	97	10	1	11	37	0	- 1	1	20	40	0	1	.530	.356
2016	OAKLAND	.287	130	471	72	135	210	22	1	17	51	0	2	3	41	115	1	1	.446	.346
	Stockton #	.143	2	7	1	1	4	0	0	1	1	0	0	0	0	0	0	0	.571	.143
Minor	Lg Totals	.291	633	2417	354	704	1130	166	13	78	363	1	24	9	195	461	13	17	.468	.343
ML To	tals	.271	656	2258	278	613	972	127	8	72	303	_1_	20	6	155	476	8	13	.430	.317

<sup>★</sup> All-Star \* Led League # MLB Rehab Assignment

## **DIVISION SERIES**

YEAR CLUB, OPP	AVG	G	AB	R	Н	TB	2B	3B	HR	RBI	SH	SF	HB	BB	S0	SB	CS	SLG	OBP
2010 MIN vs. NYY	.222	3	9	1	2	3	1	0	0	2	0	1	0	1	3	0	0	.333	.273

#### **VALENCIA'S CAREER TRANSACTIONS**

- Selected by Minnesota in the 19th round of the 2006 First-Year Player Draft...signed by Twins scout Hector Otero.
- Acquired by Boston from Minnesota in for Jeremias Pineda (of), Aug. 5, 2012.
- Acquired by Baltimore from Boston in exchange for cash considerations, Nov. 28, 2012.
- Acquired by Kansas City from Baltimore in exchange for David Lough (of), Dec. 18, 2013.
- On 15-day disabled list June 1-21, 2014 with a sprained left hand...included rehab assignment with Omaha.
- Acquired by Toronto from Kansas City in exchange for Liam Hendricks (rhp) and Erik Kratz (c), July 28, 2014.
- Claimed off waivers by Oakland from Toronto, Aug. 3, 2015.
- On 15-day disabled list April 21-May 6, 2016 with a strained left hamstring...included rehab assignment with Stockton.
- Acquired by Seattle from Oakland in exchange for Paul Blackburn (rhp), Nov. 12, 2016.



## **THYAGO VIEIRA (40)**

**POSITION: Right-Handed Pitcher** 

AGE: 24 BORN: 1-7-93 in Sao Paulo, Brazil

BATS: Right THROWS: Right HEIGHT: 6-2 WEIGHT: 210

ML SERVICE: None

**CONTRACT STATUS:** Signed through 2017

ACQUIRED: Signed as non-drafted free agent on Sept. 21, 2010; signed by Mariners scouts Emilio Carrasquel and Hide Sueyoshi PRONUNCIATION: Thyago (tea-AH-go) Vieira (vee-AIR-uh)

#### 2016:

- Totals Appeared in 34 games with High-A Bakersfield and went 8-for-8 in save opportunities (0.00 ERA, 5 H, 1 BB, 15 K).
- Leaderboard In California League was T9th in saves (8) and T12th in save chances (8).
- The Recovery After going 0-0 with 11.74 ERA (10 ER, 7.2 IP) over first 6 appearances April 30-May 23, went 1-0 with 8 saves and 0.98 ERA (4 ER, 36.2 IP) over final 28 games.
- Shutdown In final 28 appearances limited opponents to .165 (22x133) average.
- Strikeouts Struck out at least 1 batter in 26 of final 28 appearances, including 15 games with at least 2 strikeouts, averaging 10.76 strikeouts per 9.0 innings
- High Struck out a season-high 4 batters twice: July 29 vs. Lancaster (2.0,0,0,0,1,4) & Aug. 25 vs. San Jose (2.1,1,0,0,0,4).
- Right Might On the season, limited right-handed batters to a .206 (20x97) with 6 doubles, 1 home run, 7 RBI, 11 walks and 31 strikeouts.
- Fall League Played for the Poeria Javelinas in the Arizona Fall League, going 0-1 with a 3.38 ERA (2 ER, 5.1 IP) with 7 strikeouts in 5 appearances.

PERSONAL: Thyago Vieira.

- **CAREER:** When he reaches Majors, he'll be first Brazilian-born player to play for Mariners... entering 2017, there have only been three Brazilian-born players to play in the Majors: Yan Gomes (2012-current), Paulo Orlando (2015-current) & Andre Rienzo (2013-15).
- **2011:** Began pro career with the VSL Mariners, going 2-0 with a 4.00 ERA (8 ER, 18.0 IP) in 12 games including 2 starts.
- 2012: Spent season with the VSL Mariners, going 3-5 with a 6.05 ERA (37 ER, 55.0 IP) in 13 starts...participated in the Mariners Instructional League.
- 2013: Appeared in 2 games with Team Brazil in the World Baseball Classic...spent season with Everett...went 2-0 with a 0.52 ERA (1 ER, 17.1 IP) in 3 starts in June (.113 AVG, 6 H, 8 K)...participated in the Mariners Instructional League.
- **2014:** Limited to only 13 relief appearances with Clinton due to an injury...held opponents scoreless in 9 of 13 games, including a season-high 10.1 scoreless inning streak, May 4-18...on the disabled list June 19-Sept. 17 with a strained right elbow.

**2015:** Made 22 relief appearances with Clinton, posting a 6.97 ERA (24 ER, 31.0 IP). **POSTSEASON EXPERIENCE:** None.

#### **VIEIRA'S PLAYING RECORD**

YEAR	CLUB	W-L	ERA	G	GS	CG	SH0	SV	IP	Н	R	ER	HR	HB	BB	S0	WP	BK
2011	VSL Mariners	2-0	4.00	12	2	0	0	0	18.0	20	11	8	0	1	22	8	8	1
2012	VSL Mariners	3-5	6.05	13	13	0	0	0	55.0	67	40	37	2	12	17	35	12	0
2013	Everett	4-5	3.84	14	13	0	0	0	68.0	60	30	29	2	16	34	51	8	1
2014	Clinton	1-1	5.31	13	0	0	0	1	20.1	16	12	12	1	2	14	23	4	0
2015	Clinton	1-4	6.97	22	0	0	0	0	31.0	35	32	24	2	4	20	22	9	0
2016	Bakersfield	1-0	2.84	34	0	0	0	8	44.1	37	19	14	1	2	18	53	9	0
Minor	Lg Totals	12-15	4.72	108	28	0	0	9	236.2	235	144	124	8	37	125	192	50	2

#### VIEIRA'S CAREER TRANSACTIONS

 Signed by Seattle as non-drafted free agent on Sept. 21, 2010; signed by scouts Emilio Carrasquel and Hide Sueyoshi.



## **NICK VINCENT (50)**

**POSITION:** Right-Handed Pitcher **AGE:** 30, turns 31 July 12

BATS: Right THROWS: Right HEIGHT: 6-0 ML SERVICE: 3 years, 67 days

**CONTRACT STATUS:** Signed through 2017

**ACQUIRED:** In trade from San Diego in exchange for player to be named later or cash on Mar. 30, 2016 (sent cash on July 1, 2016)

#### 2016.

- The Totals Was 4-4 with 3 saves and a 3.73 ERA (25 ER, 60.1 IP) with 65 strikeouts in 60 relief appearances.
- Team Rank Ranked 2nd on the team with 60 relief appearances (Cishek, 62) and 60.1 innings (Cishek, 64.0) and 3rd in strikeouts with 65.
- Up & Down In first 20 outings, was 2-1 with 1 save and 1.40 ERA (3 ER, 19.1 IP) with 24 strikeouts...in next 21 outings (May 24-Aug. 18), posted 6.45 ERA (16 ER, 22.1 IP) with 25

#### **VINCENT'S CAREER HIGHS**

BORN: 7-12-86 in Poway, CA

**WEIGHT: 187** 

**MOST STRIKEOUTS:** 

4 — 6/15/15 vs. OAK

LOW-HIT GAME: None LONGEST WINNING STREAK:

4 - 6/28/12-6/20/13

**LONGEST LOSING STREAK:** 

2 - 5/28-6/26/16 **MOST INNINGS**:

3.0 - 5/31/13 vs. TOR

strikeouts...in final 19 games, he posted a 2.89 ERA (6 ER, 18.2 IP) with 16 strikeouts.

- Big Win Win with shutout 11th & 12th frames on Sept. 21 vs. Toronto in 2-1 walk-off win.
   D.L. & Rehab Placed on 15-day disabled list with a mid-back strain on June 29 (retro-
- active to June 27)...made one rehab appearance with Short-A Everett, striking out three in 1.0 shutout inning on Aug. 5...activated from the disabled list on Aug. 7.
- Tough Finish In final 15 games before D.L. stint, was 0-2 with 5.82 ERA (11 ER, 17.0 IP), including 6.97 ERA (8 ER, 10.1 IP) in final 9 games.
- Winning Debut Credited with win in Mariners debut on April 5 at Texas (1.0 ShO IP, 2 K).
- Trade Acquired from San Diego on March 30 in exchange for player to be named later.

PERSONAL: Nicholas James Vincent...married to Jackie...graduated from Ramona (CA) High school...attended both Palomar Junior College and Long Beach State University.

**CAREER:** Prior to spending the 2016 season with Seattle, the San Diego native had spent his entire professional career with San Diego.

**2008:** Spent majority of season with Short-Season Eugene, going 3-3 with a 5.40 ERA (26 ER, 43.1 IP...made one start for Triple-A Portland, a loss (3 ER, 5.0 IP).

2009: Spent entire season with Single-A Lake Elsinore, making 59 relief appearances, going 4-2 with a 3.08 ERA (22 ER, 64.1 IP)...was first full season as reliever...finished 24 games.
2010: Recorded a career-best 1.87 ERA in 48 games (1 start) for Single-A Lake Elsinore.

2011: Spent entire season with AA San Antonio, recording 66 relief appearances...named to Texas League mid-season All-Star Team...had 89 strikeouts in 79.1 IP...posted a 4.45 strikeout/walk ratio...recorded a sub-1.000 WHIP (0.933) for first time in career.

2012: Began season on DL in the minor leagues...reinstated on May 10 with AAA Tucson... recalled from Tucson for first Major League stint on May 18, optioned back on May 20 without making debut...recalled on June 26 from AA San Antonio...made Major League debut on June 26 at Houston (2.0 ShO IP)...went 1-0 with a 0.42 ERA (1 ER, 21.2 IP), a .171 (13x76) opponents batting average and 23 strikeouts against 5 walks over his final 23 outings...from August 18 through the end of the season, his 0.49 ERA (1 ER, 18.1 IP) was the 5th best ERA among all big league pitchers with a minimum of 15.0 innings over that stretch, 2nd best among NL pitchers...scoreless outings in 23 of 27 appearances overall for San Diego...held big league hitters to a .198 (19x96) average, including a .139 (5x36) average against left-handers.

2013: Started season with AAA Tuscon before being recalled June 11 and spent the rest of the season with San Diego as a late-inning reliver...posted a 2.14 ERA (11 ER, 46.1 IP), 9th in National League amongst relievers...limited opposing hitters to a .202 (33x163) batting average, 15th-best in the National League...limited right-handers to a .122 (11x90) batting average, the 2nd best mark in the Majors behind Craig Kimbrel-ATL (.116).

#### VINCENT (continued)

2014: Set career-highs in games (63), innings (55.0), strikeouts (62) and holds (20)...his 25-straight games without allowing a run was 2nd longest in San Diego team history, behind Cla Meredith's 28 games...pitched in 26 games for San Diego over four stints in Majors... posted career-best 25-game, 23.1-scoreless inning streak from June 23 to September 12...stranded 42 of his 48 inherited runners (85.7%), 5th in the National League and T8th in Major League Baseball...held the opposition scoreless in 51 of his 63 appearances and held his opponent hitless in 34 outings...placed on 15-day disabled list on June 15 with right shoulder fatigue...missed 27 games...made 2 rehab appearances for Single-A Lake Elsinore, pitching 2.0 scoreless innings...activated from DL on July 19...limited right-handed hitters to a .190 batting average (24x126)...posted a 0-2 record with a 5.67 ERA (17 ER, 27.0 IP) in 30 appearances during the 1st half of the season compared to a 1-0 record with 1.61 ERA (5 ER, 28.0 IP) during the 2nd half of the season.

2015: Was 0-1 with a 2.35 ERA (6 ER, 23.0 IP), with 22 strikeouts in 23 relief appearances with San Diego...was 0-1 with a 6.14 ERA (5 ER, 7.1 IP) from April 6 – May 7, allowing 1 run or more in 5 of his first 7 appearances...did not allow a run over 7 straight outings from June 14 – September 4; was 0-0 with a 0.00 ERA (0 ER, 6.2 IP) with 8 strikeouts...over his final 11 appearances (9/7 – 10/4), was 0-0 with a 1.04 ERA (1 ER, 8.2 IP) with 7 strikeouts...with El Paso he went 5-3 with a 3.04 ERA (17 ER, 50.1 IP) with 68 strikeouts...with 12.16 strikeouts per 9.0 IP ratio, the highest of any Triple-A pitcher in 2015.

**POSTSEASON EXPERIENCE: None.** 

## **VINCENT'S PLAYING RECORD**

YEAR	CLUB	W-L	ERA	G	GS	CG	SH0	SV	IP	Н	R	ER	HR	HB	BB	S0	WP	BK
2008	Eugene	3-3	5.40	16	8	0	0	2	43.1	42	32	26	6	2	20	38	3	0
	Portland	0-1	5.40	1	1	0	0	0	5.0	2	4	3	1	1	1	4	0	0
2009	Lake Elsinore	4-2	3.08	59	0	0	0	2	64.1	66	27	22	3	1	18	74	0	0
2010	Lake Elsinore	4-0	1.87	48	1	0	0	0	81.2	60	24	17	7	5	23	76	1	1
2011	San Antonio	8-2	2.27	66	0	0	0	3	79.1	54	20	20	6	3	20	89	1	0
2012	Tucson	1-1	5.82	23	0	0	0	2	21.2	27	14	14	2	2	11	19	1	0
	San Antonio	1-0	1.86	9	0	0	0	0	9.2	4	2	2	0	1	0	15	0	0
	SAN DIEGO	2-0	1.71	27	0	0	0	0	26.1	19	5	5	2	1	7	28	1	0
2013	Tucson	4-3	3.55	24	0	0	0	0	25.1	26	11	10	4	1	12	24	1	0
	SAN DIEGO	6-3	2.14	45	0	0	0	1	46.1	33	11	11	1	2	11	49	0	0
2014	SAN DIEGO	1-2	3.60	63	0	0	0	0	55.0	44	22	22	5	2	11	62	1	0
	Lake Elsinore	0-0	0.00	2	0	0	0	0	2.0	2	0	0	0	0	0	1	0	0
2015	SAN DIEGO	0-1	2.35	26	0	0	0	0	23.0	25	8	6	0	0	10	22	0	0
	El Paso	5-3	3.04	40	0	0	0	1	50.1	48	21	17	5	0	15	68	0	0
2016	SEATTLE	4-4	3.73	60	0	0	0	3	60.1	53	26	25	11	1	15	65	0	0
	Everett #	0-0	0.00	1	1	0	0	0	1.0	1	0	0	0	0	0	3	0	0
Minor	Lg Totals	30-15	3.07	289	11	0	0	10	383.2	332	155	131	34	16	120	411	7	1
AL Tota	als	4-4	3.73	60	0	0	0	3	60.1	53	26	25	11	1	15	65	0	0
NL Tot	als	9-6	2.63	161	0	0	0	1	150.2	121	46	44	8	5	39	161	2	0
ML To	tals	13-10	2.94	221	0	0	0	4	211.0	174	72	69	19	6	54	226	2	0

## **VINCENT'S CAREER TRANSACTIONS**

- Selected by San Diego in the 18th round of the 2008 MLB First-Year Player draft.
- Aquired by Seattle in exchange for a player to be named later or cash considerations, on Mar. 30, 2016 (sent cash on July 1, 2016).
- —On 15-day disabled list June 29 (retro to June 27)-Aug. 7 with a mid-back strain.

Str	Consecutive Games with rikeout by Mariners Relievers	ı	Scoreless Streaks Mariners Relief Pitc	
G	Pitcher Dates	IP	Pitcher	Year
22	Joel Pineiro 8/28/00-8/30/06	28.2	Shigetoshi Hasegawa	2003
21	Carter Capps 9/27/12-5/20/13	24.0	Tom Wilhelmsen	2012
21	Rafael Soriano 7/20-9/12/03	24.0	Edwin Nunez	1985
19	Charlie Furbush 5/13-7/3/12	22.2	Charlie Furbush	2012
19	Karl Best 9/15/84-4/23/86	22.0	J.J. Putz	2007



## **DANIEL VOGELBACH (20)**

**POSITION:** Infielder

AGE: 24 BORN: 12-17-1992 in Orlando, FL

BATS: Left THROWS: Right HEIGHT: 6-0 WEIGHT: 250

ML SERVICE: 0 years, 21 days

**CONTRACT STATUS:** Signed through 2017.

ACQUIRED: In trade with Chicago-NL with Paul Blackburn (rhp) in exchange for Mike Montgomery (lhp), Jordan Pries (rhp), on July 20, 2016

PRONUNCIATION: Vogelbach (VOE-gull-back)

#### 2016:

- MLB Totals Went 1-for-12 (.083) in 8 games with Seattle.
- The Show MLB debut on Sept. 12 at Los Angeles - AL as pinch hitter... grounded into a fielder's choice.
- His First First MLB hit (a single) on Sept. 13 at Los Angeles-AL.
- For Starters Made 3 starts at 1st base with the Mariners (9/13 at LAA, 9/14 at LAA & 9/16 vs. HOU).

## **VOGELBACH'S CAREER HIGHS**

MOST HITS: 1 — 9/13/16 at LAA MOST HOME RUNS: None MOST RBI: None MOST STOLEN BASES: None LONGEST HITTING STREAK: 1 — 9/13/16 CAREER GRAND SLAMS: None

- Trade Acquired from Chicago NL (along with RHP Paul Blackburn) in exchange for LHP Mike Montgomery and RHP Jordan Pries on July 20.
- AAA Recap In 89 games with AAA lowa (Chicago-NL), hit .318 (97x305) with 53 runs, 18 doubles, 2 triples, 16 home runs, 64 RBI, a .425 OBP and a .548 slugging percentage...hit .240 (37x154) with 26 runs, 7 doubles, 7 home runs, 32 RBI, a .404 OBP and a .422 slugging percentage in 44 games with AAA Tacoma.
- Leader Among PCL leaders, was 1st in walks (97), 2nd in on-base percentage (.417), 3rd in RBI (96), 4th in OPS (.923), 5th in total bases (232), T6th in home runs (23) & 8th in runs (79).
- Banner Year Recorded his 4th minor league season with 15+ home runs, while setting career-highs in runs, home runs, RBI, walks and on-base percentage.
- PERSONAL: Daniel Vogelbach...graduated from Bishop Verot High School in Fort Myers, FL...led Bishop Verot High School to the Florida 3-A Baseball State Championship in 2011...selected by the Cubs in the 2nd round of the 2011 MLB First-Year Player Draft; signed by Cubs scout Lukas McKnight...represented the United States in the Pan American Games in Ajax, Ontario, July 10-19, 2015.
- **CAREER:** Spent most of his minor league career in the Chicago-NL organization (2011-16) before making his MLB debut with Seattle in 2016...appeared exclusively at first base when playing field...entered 2016 with career .391 minor league on-base percentage.
- 2011: Batted .292 (7x24) with 3 doubles, 1 home run and 6 RBI in 6 games with the AZL Cubs...first-career home run on Aug. 25 vs. AZL Giants (3x5 with 1 home run and 3 RBI).
- 2012: Split season with AZL Cubs and A Boise, hitting a combined .322 (79x245) with 39 runs, 21 doubles, 3 triples, 17 home runs and 62 RBI in 61 games...selected to 2012 Topps/Minor League Baseball short-season All-Star Team...began season with AZL Cubs and hit .324 (33x102) with 7 home runs and 31 RBI in 24 games...promoted to A Boise on July 24 and hit .322 (46x143) with 10 home runs and 31 RBI...homered in 5 straight games, Aug. 5-10, going 8x21 with 7 home runs and 11 RBI during the stretch.
- 2013: Split season between A Kane County and A Daytona hitting a combined .284 (137x483) with 23 doubles, 19 home runs and 76 RBI...hit .284 (123x433) with 55 runs, 21 doubles, 17 home runs and 71 RBI in 114 games with A Kane County...Midwest league West Division All-Star...named Cubs Minor League Player of the Month for July after hitting .330 (31x94) with 4 doubles, 4 home runs, 19 RBI, a .417 on-base percentage and a .500 slugging mark for the month...promoted to A Daytona in August, where he appeared in 17 games, hitting .280 (14x50) with 2 doubles, 2 home runs and 5 RBI...named 7th best Cubs prospect heading into the season by Baseball America.
- 2014: Spent most of season with A Dayton, hitting .268 (129x482) with 71 runs, 28 doubles, 16 home runs and 76 RBI in 132 games...was organization's 9th best prospect by Baseball America entering...posted .297 average (70x236) with 15 doubles, 4 home runs and 67 RBI with runners on base...played 17 games with the Mesa Solar Sox in the Arizona Fall League, hitting .250 (14x56) with 3 doubles, 7 RBi and 11 walks.

#### VOGELBACH (continued)

2015: Hit .272 (69x254) with 41 runs, 16 doubles, 7 home runs and 39 RBI in 76 games with AA Tennessee...named to the Southern League Mid-Season All-Star Team and belted a 3-run home run in the All-Star Game...represented the United States in the Pan American games in Ajax, Ontario, July 10-19...named the Cubs Minor League Player of the Month for April after batting .362 (25x69) with 7 doubles and 3 home runs in 19 games...earned consecutive Southern League Player of the Week Honors, April 9-19 and April 20-26... had 2 stints on the disabled list, May 26-June 9 with a right hamstring strain and July 4-August 20 with a right oblique strain.

**POSTSEASON EXPERIENCE: None.** 

#### **VOGELBACH's PLAYING RECORD**

YEAR	CLUB	AVG	G	AB	R	Н	TB	2B	3B	HR	RBI	SH	SF	HB	BB	S0	SB	CS	SLG	OBP
2011	AZL Cubs	.292	6	24	4	7	13	3	0	1	6	0	0	1	2	2	1	0	.542	.370
2012	AZL Cubs	.324	24	102	16	33	70	12	2	7	31	0	1	0	12	14	1	0	.686	.391
	Boise	.322	37	143	23	46	87	9	1	10	31	0	0	2	23	34	0	1	.608	.423
2013	Kane County	.284	114	433	55	123	195	21	0	17	71	0	8	2	57	76	4	4	.450	.364
	Daytona	.280	17	50	13	14	22	2	0	2	5	0	0	0	16	13	1	0	.440	.455
2014	Daytona	.268	132	482	71	129	207	28	1	16	76	0	7	5	66	91	4	4	.429	.357
2015	Tennessee	.272	76	254	41	69	108	16	1	7	39	0	2	0	57	61	1	1	.425	.403
	AZL Cubs	.455	5	11	4	5	7	2	0	0	0	0	0	0	6	1	0	0	.636	.647
2016	lowa	.318	89	305	53	97	167	18	2	16	64	0	2	3	55	67	0	0	.548	.425
	Tacoma	.240	44	154	26	37	65	7	0	7	32	0	1	1	42	34	0	0	.422	.404
	SEATTLE	.083	8	12	0	1	1	0	0	0	0	0	0	0	1	6	0	0	.083	.154
Minor	Lg Totals	.286	544	1958	306	560	941	118	7	83	355	0	21	14	336	393	12	10	.481	.391
ML To	tals	.083	8	12	0	1	1	0	0	0	0	0	0	0	1	6	0	0	.083	.154

# Rehab Assignment

#### **VOGELBACH'S CAREER TRANSACTIONS**

- Selected by Chicago-NL in the 2nd round of the 2011 MLB First-Year Player Draft.
- Acquired by Seattle in a trade with Chicago-NL with Paul Blackburn (rhp), in exchange for Mike Montgomery (lhp) and Jordan Pries (rhp) on July 20, 2016.

1.0	NGEST	MADINE	RS HITTING STE	DEVKS	
LC		MANINE	no milinio o i r		
Player	# of Games	Year	Dlaver	# of Games	Year
Ichiro Suzuki	27	2009	Player	16	2015
Ichiro Suzuki	25	2009	Logan Morrison	16	2013 <b>2013</b>
			Kyle Seager Ichiro Suzuki	16	2008
Joey Cora	24	1997	Adrian Beltre	16	2006
Ichiro Suzuki	23	2001	Bret Boone	16	2004
Nelson Cruz Ichiro Suzuki	<b>21</b> 21	<b>2015</b> 2004	Ichiro Suzuki	16	2004
Ichiro Suzuki	21	2004	John Olerud	16	2004
Richie Zisk	21	1982	Ichiro Suzuki	16	2001
Dan Meyer	21	1902	Ken Griffey Jr.	16	1999
Yuniesky Betancou		2007	Joey Cora	16	1998
Ichiro Suzuki	20	2006	Joey Cora	16	1998
Ichiro Suzuki	20	2004	Alex Rodriguez	16	1997
Mike Carp	20	2011	Harold Reynolds	16	1989
Alex Rodriguez	20	1996	Craig Reynolds	16	1978
Jose Lopez	19	2008	Kyle Seager	15	2013
Ichiro Suzuki	19	2007	Adrian Beltre	15	2006
Ichiro Suzuki	19	2003	Bret Boone	15	2003
Phil Bradley	19	1986	Ichiro Suzuki	15	2002
Ichiro Suzuki	18	2006	Ichiro Suzuki	15	2001
Joey Cora	18	1996	Ichiro Suzuki	15	2008
Alex Rodriguez	17	2000	David Segui	15	1999
Edgar Martinez	17	1997	Edgar Martinez	15	1991
Edgar Martinez	17	1992	Jack Perconte	15	1985
Ichiro Suzuki	17	2008	Richie Zisk	15	1981
Robinson Canó	16	2015	Willie Horton	15	1979



## **ROB WHALEN (63)**

**POSITION: Right-Handed Pitcher** 

AGE: 23 BORN: 1-31-94 in Stroudsburg, PA

BATS: Right THROWS: Right ML SERVICE: None

**CONTRACT STATUS: Signed through 2017** 

**ACQUIRED:** In trade with Max Povse (rhp) from Atlanta in exchange for Alex Jackson (of) and PTBNL (Tyler Pike, lhp) on Nov. 28, 2016

PRONUNCIATION: Whalen (WAY-len)

#### 2016:

 Totals – Went 1-2 with a 6.57 ERA (18 ER, 24.2 IP) with 25 strikeouts in 5 starts with Atlanta.

- First Win Earned win in MLB debut, Aug. 3 vs. Pittsburgh (5.0 IP, 4 R, 5 K).
- Injury Placed on 15-day disabled list Aug. 25 with right shoulder fatigue and transferred to 60-day DL on Sept. 17.
- Starters Began year with AA Mississippi, going 7-5 with 2.49 ERA (28 ER, 101.1 IP) with 94 strikeouts in 18 starts.

• Strong Finish - Over his final 10 starts

#### WHALEN'S CAREER HIGHS

**HEIGHT:** 6-2

WEIGHT: 225

#### **MOST STRIKEOUTS:**

7 — 8/8/16 at MIL (w/ATL) LOW-HIT GAME: None LONGEST WINNING STREAK:

1 — 8/3/16 vs. PIT (w/ATL) LONGEST LOSING STREAK:

2 — 8/13-current

**MOST INNINGS:** 6.0 – 2 times, last: 8/18/16 vs. WAS

- with Mississippi (5/22-7/11), went 5-1 with a 1.62 ERA (11 ER, 61.0 IP) with 58 strikeouts.
- Leaderboard Among Southern League leaders, he ranked 15th in strikeouts (94).
- Promoted After promotion to AAA Gwinnett on July 14, went 0-1 with a 1.93 ERA (4 ER, 18.2 IP) with 18 strikeouts and 7 walks in 3 starts.
- Award Worthy Named Mississippi Braves Pitcher of the Year.

**PERSONAL:** Robert Whalen...resides in Kissimmee, FL...attended Haines City (FL) High School...selected in the 12th round of the 2012 MLB First-Year Player Draft...had committed to play baseball at Florida Atlantic University.

CAREER: In parts of 5 minor league seasons with the Mets (2012-15) and Braves (2015-16), Whalen is 24-17 with a 2.45 ERA (98 ER, 359.2 IP) with 320 strikeouts and 120 walks in 66 career games (62 starts).

2012: Made just one appearance in his professional debut with A Kingsport (1 ShO IP).

2013: Named by Mets as Sterling Award winner for Rookie Kingsport after going 3-2 with a 1.87 ERA (15 ER, 72.1 IP) in 12 starts...led Appalachian League in innings and opponents batting average (.187, 50x268), was second in strikeouts (76) and WHIP (.926).

2014: Made 11 appearances including 10 starts with A Savannah, going 9-1 with a 2.01 ERA (14 ER, 62.2 IP) and striking out 53...on the disabled list on May 3-July 21 and had a three-game rehabilitation stint with GCL Mets...despite pitching in just 14 games, his nine wins were T10th-most among all Mets farmhands, while his 0.990 WHIP was 4th-best in the system (min. 50 IP)...allowed two or fewer earned runs in 12 of his 14 outings on the season...played in Arizona Fall League.

2015: Split season between New York-NL & Atlanta organizations, combining to go 5-7 with a 3.35 ERA (36 ER, 96.2 IP) in 18 games including 17 starts between High-A St. Lucie (NYM) and High-A Carolina (ATL)...acquired by Atlanta in a trade with New York-NL on July 24 and made three starts with the Mudcats, going 1-2 record and a 3.29 ERA (5 ER, 13.2 IP)...earned first win as Atlanta minor leaguer on July 31 at Wilmington (7.0 IP, 3 H1 R, 1 BB, 6 K)...placed on the disabled list on Aug. 11 and missed the remainder of the season following bilateral patella tendon repair surgery, performed by Dr. Marvin Royster on 8/17 in Atlanta. GA.

**POSTSEASON EXPERIENCE: None.** 

## WHALEN'S PLAYING RECORD

YEAR	CLUB	W-L	ERA	G	GS	CG	SH0	SV	IP	Н	R	ER	HR	HB	BB	S0	WP	BK
2012	Kingsport	0-0	0.00	1	0	0	0	0	1.0	1	1	0	0	0	0	1	0	0
2013	Kingsport	3-2	1.87	12	12	0	0	0	72.1	50	26	15	1	7	17	76	4	0
2014	Savannah	9-1	2.01	11	10	0	0	0	62.2	44	18	14	2	5	19	53	7	0
	GCL Mets	0-1	1.29	3	2	0	0	0	7.0	4	1	1	0	0	2	10	1	0
2015	St. Lucie	4-5	3.36	15	14	0	0	0	83.0	72	39	31	4	8	34	61	11	0
	Carolina	1-2	3.29	3	3	0	0	0	13.2	11	6	5	2	0	4	7	0	0
2016	Mississippi	7-5	2.49	18	18	0	0	0	101.1	87	35	28	4	4	37	94	2	0
	Gwinnett	0-1	1.93	3	3	0	0	0	18.2	12	4	4	0	1	7	18	1	0
	atlanta	1-2	6.57	5	5	0	0	0	24.2	20	20	18	4	3	12	25	1	0
Minor	Lg Totals	18-13	3.59	55	54	0	0	0	283.1	266	131	113	12	16	63	236	14	7
ML To	tals	1-2	6.57	5	5	0	0	0	24.2	20	20	18	4	3	12	25	1	0

# MLB Rehab Assignment

#### WHALEN'S CAREER TRANSACTIONS

- Selected by New York-NL in the 12th round of the 2012 MLB First-Year Player Draft; signed by scout Mike Silvestri.
- Acquired by Atlanta from New York-NL along with John Gant (rhp) in exchange for Kelly Johnson (inf/of), Juan Uribe (inf) and cash considerations on July 24, 2015.
- Acquired by Seattle from Atlanta along with Max Povse (rhp) in exchange for Alex Jackson (of) and a player to be named later (Tyler Pike, lhp) on Nov. 28, 2016.

#### **UNITED NATIONS**

In 40 seasons of Seattle Mariners Baseball, players from <u>18</u> different countries have stepped on the diamond. In order to make this list a player must have been born in the identified country and appeared in at least one Major League game:

Country	Plavers	Notable Players
Australia	2	Ryan Rowland-Smith, Travis Blackley
Belgium	1	Brian Lesher
Canada	12	James Paxton, Michael Saunders, Jason Bay, Ryan Radmanovich
Colombia	2	Jolbert Cabrera, Emiliano Fruto
Cuba	8	Roenis Elias, Guillermo Heredia, Leonys Martin,
		Ariel Miranda, Kendrys Morales, Diego Segui, Tony Fossas
Dominican Republic	45	Robinson Canó, Nelson Cruz, Adrian Beltre, Stan Javier
Germany	1	Mike Blowers
Italy	1	Alex Liddi
Japan	9	Norichika Aoki, <b>Hisashi Iwakuma</b> , Ichiro,
		Munenori Kawasaki, Kenji Johjima,
		Kazuhiro Sasaki, Shigetoshi Hasegawa, Mac Suzuki
Mexico	8	Oliver Perez, Mario Mendoza, Enrique Romo, Jorge Campillo
Netherlands	1	Greg Halman
Netherlands Antilles	2	Wladimir Balentien, Gene Kingsale
Nicaragua	3	Erasmo Ramirez, Dennis Martinez, JC Ramirez
Panama	1	Roberto Kelly
Puerto Rico	25	Joey Cora, Edwin Diaz, Rey Quinones,
		Danny Tartabull, Ivan Calderon
South Korea	3	Cha Seung Baek, Shin-Soo Choo, Dae-Ho Lee
United States	596	Edgar Martinez, Ken Griffey Jr., Jay Buhner, John Olerud
Venezuela	39	Felix Hernandez, Franklin Gutierrez, Omar Vizquel, Freddy Garcia



## **MIKE ZUNINO (3)**

**POSITION:** Catcher

AGE: 25, turns 26 March 25 BORN: 3-25-91 in Cape Coral, FL BATS: Right THROWS: Right HEIGHT: 6-2 WEIGHT: 220

ML SERVICE: 2 years, 165 days

**CONTRACT STATUS:** Signed through 2017

ACQUIRED: Mariners first round selection (3rd overall) in the 2012

June draft; signed by Mariners scout Rob Mummau

PRONUNCIATION: Zunino (zoo-NEE-no)

#### 2016:

• The Totals - Hit .207 (34x164) with 16 runs, 7 doubles, 12 home runs and 31 RBI in 55 games.

- On Base with Power Posted a career-best .318 OBP (previous: .290, 2013), while also posting a career-high .470 slugging percentage (previous: .404, 2014).
- Walk This Way Equaled his careerhigh in walks with 21 (also: 2015) despite appearing in 55 games.
- Slugger Among AL catchers, ranked 4th in OPS (min. 190 PA) with a mark of .787.

#### **ZUNINO's CAREER HIGHS**

**MOST HITS:** 

4 - 4/29/14 at NYY **MOST HOME RUNS**:

2 — 3 times, last 7/2/16 vs. BAL

MOST RBI: 3 - 11 times, last 8/22/16 vs. NYY

MOST STOLEN BASES:

1 — 9/24/13 vs. KC LONGEST HITTING STREAK:

10 — 7/20-31/15

**CAREER GRAND SLAMS: None** 

- Extra, Extra! 19 of his 34 hits went for extra-bases (7 doubles, 12 home runs).
- Safeco Slugger Hit his first 6 home runs of the season at Safeco Field in his first 7 home games of the year, July 2 August 5...equaled the club record for home runs in a sevengame span at home and became just the 3rd Mariners player to do so at Safeco Field (also: Edgar Martinez, May 7-May 21, 2000 & Kyle Seager: April 23-May 11, 2014)...also joined Ken Griffey Jr. as the only Mariners in club history to hit 6 home runs in his first 7 home games of a season (Griffey accomplished this feat in 1997).
- Z Power Reached base safely via a hit, walk or hit by pitch in 19 consecutive games (with an at-bat), July 30 - August 23...marked the longest such streak of his career.
- Backstop Pop Posted his 3rd season with 10+ home runs (2016: 12, 2015: 11 & 2014: 22)...joining Dan Wilson (1996: 18, 1997: 15 & 2001: 10) and Dave Valle (1987: 12, 1988: 10 & 1993: 13) as the only catchers to hit double-digit home runs in 3 seasons with Seattle.
- Welcome Back Recalled from AAA Tacoma on June 30 for his first of 2 stints with Seattle.
- With Tacoma Began the year with AAA Tacoma...hit .286 (80x280) with 47 runs, 15 doubles, 17 home runs, 57 RBI, a .376 OBP and a .521 slugging percentage in 79 games.
- PCL Honors Named Pacific Coast League Player of the Week, April 4/7-17...hit .441 (15x34) with 9 runs, 3 doubles, 4 home runs, 11 RBI & 1 walk in 8 games.
- Five in a Row Homered in 5 straight games with the Rainiers, April 13-18, batting .500 with 8 runs, 3 doubles, 6 home runs and 12 RBI.

PERSONAL: Michael Accorsi Zunino...resides in Gainesville, FL with wife Alyssa...played college baseball at the University of Florida...led UF to three consecutive College World Series...Golden Spikes Award, Johnny Bench Award, Dick Howser Trophy winner in 2012...father, Greg, is a scout with the Cincinnati Reds...mother, Paola, was a catcher on the Italian national softball team... 2009 graduate of Mariner High School (Cape Coral, FL)...selected All-State in Class 5A his senior year after batting .464 with 12 home runs.

2012: Combined to bat .360 (58x161) with 35 runs scored, 14 doubles, 13 home runs, 43 RBI and a 1.137 OPS in 44 games with Everett and Jackson...recorded a double in his first pro plate appearance July 14 vs. Tri City...three-time Northwest League Player of the Week (July 16-22, July 23-29, Aug. 6-12)...promoted to Jackson on Aug. 12...hit .333 (17x51) with 4 doubles and 3 home runs in 15 games with Jackson...appeared in all 8 playoff games batting .379 (11x29) with 3 home runs and 8 RBI...hit .288 (23x80) with 2 home runs and 15 RBI in 19 games with Peoria in the Arizona Fall League...played in the AFL Rising Stars Game...selected to the MLB.com AFL Top Prospect Team and named by Baseball America as the No. 7 prospect in the league.

#### ZUNINO (continued)

- 2013: Appeared in 52 games, making 48 starts at catcher...Mariners were 25-23 in his starts...hit .214 (37x173) with 5 home runs and 14 RBI in 52 games...hit 2 home runs Sept. 25 vs. Kansas City...on DL with fractured hamate bone in left hand July 26-Sept. 1...walk-off single in 10th inning June 28 vs. Chicago (NL)...at 22 years and 95 days old, became 3rd-youngest Mariner with game-ending RBI, behind Alex Rodriguez (20.248, 3/31/96) and Danny Tartabull (21.317, 9/11/84)...first career home run June 14 at Oakland...made MLB debut June 12 vs. Houston...went 1-for-4 with a single off Jordan Lyles...one of 6 players, and only position player, to reach Majors from 2012 draft class.
- 2014: Appeared in 131 games, making 126 starts (C-125, DH-1), hitting .199 (87x438) with 51 runs, 20 doubles, 2 triples, 22 home runs and 60 RBI...set a club record for home runs by a catcher with 22 (previous: Miguel Olivo, 19, 2011)...22 home runs were 2nd among AL catchers (McCann, NYY, 23) and tied for 3rd-most in MLB...recorded more extra-base hits (44) than singles (43)...with his 20th home run of season at 23 years and 186 days, became 5th-youngest catcher to put up a 20-double, 20-home run season behind Johnny Bench (21.299 in 1969), Brian McCann (22.223 in 2006), Johnny Bench (22.298 in 1970) & Gary Carter (23.177 in 1977)...led A.L. with 17 hit by pitches, the 2ndmost in Mariners history (Jose Guillen, 19, 2007)...hit .252 (33x131) with 8 doubles and 5 home runs vs. LHP...ranked 2nd in AL and 4th in Majors with a 3.18 catchers ERA and his 1121.0 innings caught ranked 2nd in the AL...caught in 130 games (125 starts), just the 7th season by a Mariners catcher with 130+ games caught and 125+ starts at catcher...1,121.0 innings caught ranked 5th in single-season club history...hit 15 of 22 home runs in his final 73 games (June 20-end of season)...led team and ranked 6th in A.L. with 158 strikeouts...went 4-for-5 on April 29 in his Yankee Stadium debut setting a careerhigh in hits and becoming the 15th player to get 4+ hits in his 1st game at Yankee Stadium (new or old)...made 1st Opening Day roster...was youngest player on Seattle's OD roster.
- 2015: Hit .174 (61x350) with 28 runs, 11 doubles, 11 home runs and 28 RBI in 112 games... belted 11 home runs following Mariners catcher record 22 HR in 2014...5th catcher in Mariners history to post multiple double-digit home runs seasons...joins Dan Wilson (3 seasons: 1996: 18, 1997: 15, 2001: 10), Dave Valle (3 seasons: 1987: 12, 1988: 10, 1993: 13), Miguel Olivo (2 seasons: 2011: 19, 2012: 12) and Kenji Johjima (2 seasons: 2006: 18, 2007: 14)...batted .361 (13x36) with 5 doubles, 1 home run, 6 RBI during career-high 10-game hitting streak July 20-31...appeared in 112 games at catcher, making 101 starts... at time of option to minors (8/28) ranked 3rd in Majors in innings caught (919.2) trailing only Yadier Molina (1009.2) and Salvador Perez (947.1)...threw out 12 of 54 attempted base stealers (22.2%)...was a part of a triple play July 26 vs. Toronto in the 4th inning (3-6-2-2), the team's 11th triple play turned in franchise history and first since Aug. 9, 2010 vs. Oakland...tied for 5th in the AL with 8 sacrifice hits...recorded his 2nd career multihome run game May 12 vs. SD (3x4, 2 HR, 3 RBI)...optioned to AAA Tacoma Aug. 28... appeared in 10 games with the Rainiers, hitting .317 (13x41) with 2 doubles, 3 home runs and 8 RBI...ended the season participating in Mariners instructional camp in Peoria, AZ.

#### **ZUNINO'S PLAYING RECORD**

YEAR	CLUB	AVG	G	AB	R	Н	TB	2B	3B	HR	RBI	SH	SF	HB	BB	S0	SB	CS	SLG	OBP
2012	Everett	.373	29	110	29	41	81	10	0	10	35	0	1	4	18	26	1	0	.736	.474
	Jackson	.333	15	51	6	17	30	4	0	3	8	0	1	0	5	7	0	0	.588	.386
2013	Tacoma #	.227	52	203	38	46	97	12	3	11	43	0	4	5	17	66	0	0	.478	.297
	SEATTLE	.214	52	173	22	37	57	5	0	5	14	0	1	3	16	49	1	0	.329	.290
2014	SEATTLE	.199	131	438	51	87	177	20	2	22	60	0	4	17	17	158	0	3	.404	.254
2015	SEATTLE	.174	112	350	28	61	105	11	0	11	28	8	2	5	21	132	0	1	.300	.230
	Tacoma	.317	10	41	7	13	24	2	0	3	8	0	0	2	0	8	0	0	.585	.349
2016	Tacoma	.286	79	280	47	80	146	15	0	17	57	0	4	8	35	69	0	1	.521	.376
	SEATTLE	.207	55	164	16	34	77	7	0	12	31	0	1	6	21	65	0	0	.470	.318
Minor	Lg Totals	.288	185	685	127	197	378	43	3	44	151	0	10	19	75	176	1	1	.552	.369
ML To	tals	.195	350	1125	117	219	416	43	2	50	133	8	8	31	75	404	1	4	.370	.262

# MLB Rehab Assignment

#### **ZUNINO'S CAREER TRANSACTIONS**

- Selected by Oakland in the 29th round of the 2009 June draft but did not sign.
- Selected by Seattle in the first round (3rd overall) in the 2012 June draft...signed by Mariners scout Garrett Ball.
- On 15-day disabled list July 26-Sept. 2, 2013 with a fractured left hamate bone...included rehab assignment with AAA Tacoma.



## **TONY ZYCH (55)**

**POSITION: Right-handed pitcher** 

AGE: 26, turns 27 Aug. 7 BORN: 8-7-90 in Hazel Crest, IL BATS: Right THROWS: Right HEIGHT: 6-3 WEIGHT: 190

ML SERVICE: 1 year, 6 days

**CONTRACT STATUS:** Signed through 2017

ACQUIRED: In minor league trade with Chicago-NL for cash

ZYCH's CAREER HIGHS

**MOST STRIKEOUTS:** 

**LOW-HIT GAME: None** 

**LONGEST WINNING STREAK: None** 

**LONGEST LOSING STREAK: None** 

MOST INNINGS PITCHED:

**STARTER:** 2.2 - 9/30/15 vs. HOU

**RELIEVER:** 3.0 — 10/3/15 vs. OAK

2 times, last 10/3/15 vs. OAK

considerations on April 2, 2015 **PRONUNCIATION:** Zych (ZICK)

#### 2016:

 The Totals – Was 1-0 with a 3.29 ERA (5 ER, 13.2 IP) with 21 strikeouts in 12 relief appearances.

- Option Optioned to AAA Tacoma on Aug. 24 (post-game)...made one appearance (Aug. 28) before going on 7-day DL (right shoulder strain).
- Return After activation from DL, made two appearances with Seattle.
- Rehab Sent on rehab assignment on Aug. 12 and made appearances with AZL Mariners, AA Jackson & AAA Tacoma before being activated from the DL on Aug. 23, making 4 rehab games, including 2 starts.
- D.L. Transferred to 60-day disabled list on June 24 after originally being placed on the 15-day D.L. with rotator cuff tendinitis in right shoulder on May 3 (retroactive to May 2).
- The First First MLB win on April 21 at Cleveland with shutout 9th of 10-7, 10-inning win.
- Opener Made his first Opening Day roster.

PERSONAL: Anthony Aaron Zych...resides in Monee, IL...attended St. Rita of Cascia High School in Chicago...hit .426 with 8 home runs, 33 runs scored and 30 RBI as a senior second baseman and was 7-2 with a 2.63 ERA and 56 strikeouts on the mound...earned the American Baseball Coaches Association Rawlings High School Gold Glove at second base...also earned one letter in football as a defensive back and two letters in golf... played college baseball at the University of Louisville...was a 2009 Collegiate Baseball Freshman All-American after going 6-2, 2 SV, 3.25 ERA in 21 appearances...played for the 2009 USA Baseball Collegiate National Team...Cape Cod League All-Star in 2010 with the Bourne Braves...presented the Russ Ford Award as the Cape Cod League's Outstanding Relief Pitcher and Robert A. McNeece Award as the Outstanding Pro Prospect.

CAREER: Selected twice in June amateur draft by hometown Cubs, in 46th round in 2008 (attended Louisville) and 4th round in 2011...signed by Cubs scout Tim Adkins.

2011: Made pro debut with the AZL Cubs and Boise Hawks, appearing in 4 games.

2012: Made 47 appearances with A Daytona and AA Tennessee in his first full professional season...combined to go 5-4, 3.67 ERA (25 ER, 61.1 IP) while recording 6 saves... averaged 9.4 K/9.0 IP...pitched for Mesa Solar Sox in the Arizona Fall League following the season, going 1-0 with 1 save and a 3.86 ERA in 13 appearances.

2013: Spent season with AA Tennessee...went 5-5 with a 3.05 ERA (19 ER, 56.0 IP).

2014: Appeared in 45 games for AA Tennessee in the Southern League...went 4-5, 5.09 ERA (33 ER, 58.1 IP)...went 4-1 with 1 save and 3.77 ERA (13 ER, 31.0 IP) in 23 appearances on the road...in 22 games at home went 0-4 with 1 save and a 6.59 ERA (20 ER, 27.1 IP)... went 2-for-2 with 2 RBI in only 2 plate appearances.

2015: Was 0-0 with a 2.45 ERA (5 ER, 18.1 IP) with 24 strikeouts in 13 relief appearances with Seattle...selected from AAA Tacoma on Sept. 1 when Major League rosters expanded... tossed 2.0+ innings in 5 of 13 relief outings including career-high 3.0 innings Oct. 3 vs. Oakland...made MLB debut becoming last player who has played Major League baseball listed in the baseball encyclopedia, supplanting Edward (Dutch) Zwilling (CWS, 1910)... began season with AA Jackson, going 0-0 with 5 saves and a 2.16 ERA (4 ER, 16.2 IP) in 15 relief appearances...promoted to AAA Tacoma on May 16...was 1-2 with 4 saves, 3.41 ERA (12 ER, 31.2 IP) in 25 games with Tacoma...struck out at least 1 batter in 23 of 25 appearances, including a season-high 4 batters on Aug. 5 vs. Reno...averaged 10.52 SO/9.0 IP...acquired from the Cubs on April 2 in exchange for cash considerations after spending his first four minor league seasons in the Cubs organization.

## **ZYCH's PLAYING RECORD**

YEAR	CLUB	W-L	ERA	G	GS	CG	SH0	SV	IP	Н	R	ER	HR	HB	BB	S0	WP	BK
2011	AZL Cubs	0-0	4.50	2	0	0	0	0	2.0	2	2	1	0	1	1	3	0	0
	Boise	0-0	0.00	2	0	0	0	0	2.0	0	0	0	0	0	1	2	0	0
2012	Daytona	3-3	3.19	27	0	0	0	6	36.2	32	16	13	0	2	7	36	2	0
	Tennessee	2-1	4.38	20	0	0	0	0	24.2	26	12	12	1	3	12	28	1	0
2013	Tennessee	5-5	3.05	47	0	0	0	3	56.0	51	30	19	2	1	21	40	2	0
2014	Tennessee	4-5	5.09	45	0	0	0	2	58.1	75	36	33	3	3	18	35	3	0
2015	Jackson	0-0	2.16	15	0	0	0	5	16.2	11	4	4	0	3	0	18	0	- 1
	Tacoma	1-2	3.41	25	0	0	0	4	31.2	34	12	12	2	2	2	37	4	0
	SEATTLE	0-0	2.45	13	1	0	0	0	18.1	17	6	5	1	2	3	24	1	0
2016	SEATTLE	1-0	3.29	12	0	0	0	0	13.2	10	6	5	0	1	10	21	0	0
	AZL Mariners #	0-0	0.00	1	1	0	0	0	1.0	0	1	0	0	0	1	0	0	0
	Jackson #	0-0	0.00	1	1	0	0	0	1.0	0	0	0	0	0	1	2	0	0
	Tacoma #	0-0	0.00	3	0	0	0	0	3.0	0	0	0	0	0	0	6	0	0
Minor	Lg Totals	15-16	3.63	188	2	0	0	20	233.0	231	113	94	8	15	71	207	12	1
ML To	tals	1-0	2.81	25	1	0	0	0	32.0	27	12	10	1	3	13	45	1	0

#### **ZYCH's CAREER TRANSACTIONS**

- Selected by Chicago-NL in the 46th round of the 2008 June Draft...did not sign to attend Univ. of Louisville.
- Selected by Chicago-NL in the 4th round of the 2011 June Draft.
- Acquired by Seattle in minor league trade for cash considerations, April 2, 2015.
- On disabled list May 3 (retro to May 2)-Aug. 23, 2016 with rotator cuff tendinitis... transferred to 60-day DL June 24...included rehab assignments with AZL Mariners, AA Jackson and AAA Tacoma.

SING	LE GAM	E STRIKEOUT	LEADERS
PLAYER	so	# OF TIMES	LAST DONE
Randy Johnson	19	2	8/8/97 vs. CWS
Randy Johnson	18	1	9/27/92 at TEX
Randy Johnson	16	2	7/18/97 vs. KC
Mark Langston	16	1	5/10/88 at TOR
Mike Moore	16	1	8/19/88 at NYY (G#1)
Felix Hernandez	15	1	6/8/14 at TB
Randy Johnson	15	12	7/11/98 vs. ANA
Mark Langston	15	1	6/25/86 vs. CLE
Randy Johnson	14	5	7/13/97 vs. TEX
Mark Langston	14	4	5/24/87 vs. TOR
Felix Hernandez	13	3	6/28/12 vs. BOS
Hisashi Iwakuma	13	1	7/30/12 vs. TOR
Randy Johnson	13	9	8/15/97 at BAL (G#1)
Erik Hanson	13	1	5/19/93 at TEX
Mike Moore	13	1	8/24/88 at BAL (G#2)
Gaylord Perry	13	1	4/20/82 vs. CAL

	SINGLE-SEASON SAVES
1.	Fernando Rodney, 201448
2.	Kazuhiro Sasaki, 200145
3.	J.J. Putz, 200740
4.	David Aardsma, 200938
5.	Brandon League, 201137
	Kazuhiro Sasaki, 2000 & 200237

# Most Wins in First Season with Mariners Freddy Garcia, 1999 17 Mark Langston, 1984 17 Aaron Sele, 2000 17 Jeff Fassero, 1997 16 Miguel Batista, 2007 16

## THE INVITED PLAYERS

## **JONATHAN ARO (48)**

**POSITION: Right-Handed Pitcher** 

AGE: 26 BORN: 10-10-90 in La Vega, Dominican Republic

BATS: Right THROWS: Right HEIGHT: 6-0 WEIGHT: 235

ML SERVICE: 0 years, 45 days

ACQUIRED: In trade with Wade Miley (Ihp) from Boston in exchange for Carson Smith (rhp)

and Roenis Elias (lhp) on Dec. 7, 2015

2016: Appeared in one game, June 20 at Detroit (1 H, 1 BB in 0.2 IP)...recalled from AAA Tacoma June 17-21 (post-game)...was 3-2 with 1 save and 2.48 ERA (10 ER, 36.1 IP) with 25 strikeouts in 24 games (1 GS) with AAA Tacoma...on minor league, 7-day DL with right elbow forearm strain July 1-end of year...in first 17 games with Tacoma (thru May), had 1.26 ERA (4 ER, 28.2 IP) with 19 strikeouts...in final 7 games, had 7.04 ERA (6 ER, 7.2 IP).

PERSONAL: Jonathan Arturo Aro...originally signed as non-drafted free agent June 6, 2011. 2011: Made pro debut in DSL...posted a 1.82 ERA (6 ER, 29.2 IP) in his last 5 starts...had a 0.96 WHIP. 2nd among DSL Sox qualifiers and had a 9.5 K/BB ratio...2012: Spent season with GCL Red Sox...posted 2.42 ERA (6 ER, 22.1) in his final 6 appearances after posting 7.71 ERA (14 ER, 16.1 IP) in his first 5 outings...2013: Posted 2nd-lowest ERA on Short-A Lowell with 2.14 mark (min. 50 IP)...limited opponents to 2 earned runs or fewer in all 15 appearances...2014: Spent majority of season with A Greenville, making 25 relief outings...named South Atlantic League mid-season All-Star and Red Sox Minor League Relief Pitcher of the Month for April...pitched in 7 games (1 GS) for High-A Salem... combined to go 3-3 with 8 saves, a 2.16 ERA (21 ER, 87.1 IP) with 98 strikeouts...led Greenville in ERA (2.27), WHIP (1.10), opponent AVG (.211) and saves (7), min. 55.0 IP... promoted to Salem July 29...2015: Was 0-1 with 6.97 ERA (8 ER, 10.1 IP) in 6 relief outings with Boston in 4 stints (June 25-July 2, July 30-31, Aug. 23-25 & Sept. 8-end) despite no prior experience above Single-A...2015 Lou Gorman Award for overcoming adversity to reach Majors...selected to Majors June 25 and made debut that night vs. Baltimore (1.1 IP, 2 K)...was 3-3 with 2 saves and a 3.04 ERA (25 ER, 74.0 IP) in 34 relief games between AAA Pawtucket and AA Portland...began season with Portland, promoted to Pawtucket May 14.

#### ARO's PLAYING RECORD

YEAR	CLUB	W-L	ERA	G	GS	CG	SH0	SV	IP	Н	R	ER	HR	HB	BB	S0	WP	BK
2011	DSL Red Sox	2-2	3.06	9	6	0	0	0	47	41	22	16	1	6	4	38	2	0
2012	GCL Red Sox	3-4	4.66	11	4	0	0	0	38.2	45	21	20	4	0	9	34	5	0
2013	Lowell	5-3	2.14	15	1	0	0	3	54.2	44	17	13	2	2	12	49	1	0
2014	Greenville	1-3	2.28	25	0	0	0	7	67	52	27	17	3	2	22	74	2	0
	Salem	2-0	1.8	7	1	0	0	1	20	12	6	4	1	1	7	24	1	0
2015	Portland	3-2	2.82	8	0	0	0	0	22.1	15	12	7	0	1	8	19	0	0
	Pawtucket	0-1	3.14	26	0	0	0	2	51.2	43	18	18	2	4	10	53	0	0
	BOSTON	0-1	6.97	6	0	0	0	0	10.1	15	8	8	2	0	4	8	0	0
2016	Tacoma	3-2	2.48	24	1	0	0	1	36.1	29	13	10	2	0	10	25	1	0
	SEATTLE	0-0	0.00	1	0	0	0	0	0.2	1	0	0	0	0	1	0	0	0
Minor	Lg Totals	19-17	2.80	125	13	0	0	14	337.2	281	136	105	15	16	82	316	12	0
ML To	tals	0-1	6.55	7	0	0	0	0	11.0	16	8	8	2	0	5	8	0	0

## **NEVIN ASHLEY (10)**

**POSITION:** Catcher

AGE: 32, turns 33 Aug. 14

BORN: 8-14-84 in Vincennes, IN

HEIGHT: 6-1

WEIGHT: 215

ML SERVICE: 0 years, 27 days

ACQUIRED: Signed as a minor league free agent on Jan. 28, 2017

2016: Began season with AAA Las Vegas in New York-NL organization, hitting .240 (40x167) with 26 runs, 10 doubles, 5 home runs and 28 RBI in 64 games...on 7-day disabled list April 7-16 with a great toe bruise...traded to Texas in minor league trade on Aug. 31.

PERSONAL: Nevin Robert Ashley...resides in Evansville, IN...graduated from North Knox High School in Bicknell, IN where he played baseball and football...honor student and a three-time class president...played baseball at Indiana State University from 2004-2006... was first-team All-Missouri Valley Conference selection in 2006...wife's name is Ashley and goes by Ashley Ashley...she owns her own photography studio, A2 Photography... originally selected by Tampa Bay in 6th round of 2006 MLB First-Year Player Draft.

#### ASHLEY (continued)

2006: Named Appalachian League All-Star, a Topps Rookie All-Star and Baseball America Rookie All-Star with R-Princeton...led Appalachian League in on-base percentage (.440)...2007: Led South Atlantic League catchers in fielding percentage (.992) and minor league catchers with 20 stolen bases...established career-highs in home runs, RBI and stolen bases...named to South Atlantic League midseason All-Star team...2008: Appeared in 102 games with A Vero Beach hitting .235 (77x327) with 37 runs, 12 doubles, 1 triple, 4 home runs and 26 RBI...2009: Threw out career-high 48 percent (48-of-101) of basestealers between A Charlotte and AA Montgomery...named to Florida State League mid-season All-Star team...2010: Led Southern League catchers in fielding percentage (.992) and threw out 41% (34-of-83) attempted base stealers...not on Tampa Bay's ALDS roster but did travel with club as reserve catcher...voted best defensive catcher in Tampa Bay organization...2011: In 112 apps at AA Montgomery and AAA Durham combined to hit .263 with a career-high 16 doubles...promoted to Durham on July 18...following the season played in Dominican Winter League...2012: Appeared in 50 games with GCL Rays and AAA Durham...re-signed as minor league free agent on Nov. 19...2013: Non-roster invitee to Spring Training with Cincinnati...spent entire season with AAA Louisville...2014: Signed with Pittsburgh on Nov. 29, 2013 with an invite to Major League camp...spent entire season with AAA Indianapolis...2015: Had contract was selected by Milwaukee from AAA Colorado Springs on Sept. 8...picked up first Major League hit at Miami on Sept. 9 off Tom Koehler...saw action in 12 games (five starts)...hit over .300 in four months while at Triple-A...hit .325 in April, .333 in May, .349 in July and .328 in August.

## **ASHLEY'S PLAYING RECORD**

YEAR	CLUB	AVG	G	AB	R	Н	TB	2B	3B	HR	RBI	SH	SF	HB	BB	S0	SB	CS	SLG	OBP
2006	Princeton	.333	47	153	25	51	73	8	1	4	28	1	1	9	21	40	7	3	.477	.440
2007	Columbus	.280	119	429	76	120	185	13	8	12	60	- 1	7	4	49	92	20	8	.431	.354
2008	Vero Beach	.235	102	327	37	77	103	12	1	4	26	1	1	8	49	79	5	6	.315	.348
2009	Charlotte	.240	62	200	22	48	67	7	3	2	21	0	3	11	22	47	7	4	.335	.343
	Montgomery	.212	35	118	10	25	37	7	1	1	15	0	0	3	18	31	0	0	.314	.331
2010	Montgomery	.255	92	341	49	87	128	14	3	7	45	1	6	9	34	76	4	2	.375	.333
	Durham	.167	7	24	2	4	7	0	0	1	2	1	0	0	1	7	1	0	.292	.200
2011	Montgomery	.280	80	279	35	78	115	15	2	6	33	1	2	14	36	66	2	3	.412	.387
	Durham	.218	32	101	9	22	31	1	1	2	15	2	1	3	5	29	0	1	.307	.273
2012	Durham	.245	35	110	18	27	50	6	1	5	13	- 1	0	4	15	25	1	1	.455	.357
	GCL Rays	.333	15	45	6	15	21	3	0	1	5	0	0	1	7	6	2	0	.467	.434
2013	Louisville	.235	80	238	28	56	89	13	1	6	28	4	2	3	31	59	4	1	.374	.328
2014	Indianapolis	.246	70	203	21	50	70	12	1	2	24	2	2	5	22	41	0	0	.345	.332
2015	Colorado Spring	s .306	94	337	52	103	149	14	4	8	61	1	4	7	32	72	0	2	.442	.374
	MILWAUKEE	.100	12	20	2	2	3	1	0	0	1	0	0	1	0	8	0	0	.150	.143
2016	Las Vegas	.240	64	167	26	40	65	10	0	5	28	0	3	3	27	45	1	1	.389	.350
	Round Rock	.100	3	10	2	1	1	0	0	0	1	0	0	2	0	3	0	0	.100	.250
Minor	Lg Totals	.261	936	3082	418	804	1191	135	27	66	405	16	32	86	369	718	54	32	.386	.353
ML To	ML Totals		12	20	2	2	3	1	0	0	1	0	0	1	0	8	0	0	.150	.143

## **STEVEN BARON (71)**

**POSITION:** Catcher

AGE: 26 BORN: 12-7-90 in Miami, FL BATS: Right THROWS: Right HEIGHT: 6-0 WEIGHT: 205

ML SERVICE: 0 years, 27 days

ACQUIRED: Mariners supplemental first round selection (33rd overall) in the 2009 MLB

First-Year Player Draft

2016: Hit .280 (65x232) with 35 runs, 7 doubles, 1 triple, 3 home runs, 22 RBI, 2 HBP, 34 walks in 67 games with AA Jackson...appeared in 1 game with AAA Tacoma...recorded 17 multi-hit contests, including 2 3-hit games: June 9 vs. Pensacola and June 11 at Mississippi...hit safely in season-high 8 games, July 12-23 (.393/11x28, 7 R, 2 2B, 2 BB)...on 7-day disabled list with right shoulder rotator cuff strain, Aug. 16-Sept. 20.

PERSONAL: Steven Phillip Baron...resides in Miami and Seattle during the offseason...2009 graduate of John A. Ferguson (FL) High School.

2009: Professional debut with Pulaski in Appalachian League...played in 30 games (25 starts) at catcher...2010: Split season between Clinton and Everett...Northwest League All-Star...threw out 63 of 138 attempted base stealers (45.6%)...led minors in catcher caught stealing...2011: Split season with Clinton and High Desert...three stints on DL, June 15-24 (right hand contusion), July 2-Aug. 21 (left wrist sprain) & Aug. 27-end of

#### BARON (continued)

season (right shin infection)...2012: Appeared in 64 games with Clinton...on disabled list on July 6 for remainder of season with right elbow sprain...participated in Mariners Instructional League...2013: In High Desert appeared in career-high 86 games...took part in Instructional League...2014: Split season between High Desert (4/4-7/7) and Jackson (7/8-8/17)...combined to throw out 45.5% of basestealers (6 CS/6 SB w/Jackson & 30 CS/36 SB w/High Desert)...on DL on Aug. 18 for remainder of season with strained right hamstring...2015: Appeared in four MLB games...MLB debut Sept. 9, catching all 9.0 innings of one-hit shutout...first Mariners catcher to catch a shutout in his MLB debut... just third catcher since 1914 to catch a 9.0-inning one-hitter in MLB debut; joins Boston's Russ Gibson (April 14, 1967 at Yankees) & Pittsburgh's Walter Schmidt (April 13, 1916 at Cardinals)...promoted to AAA Tacoma on June 4...hit .277 (51x184) with 27 runs, 12 doubles, 3 home runs, 20 RBI, 10 walks in 53 games with AAA Tacoma...began season with AA Jackson, batting .243 (26x107) with 17 runs, 5 doubles, 1 triple, 13 RBI, 20 walks in 35 games...first AAA home run and drove in career-high tying 4 RBI July 3 vs. Las Vegas...combined to throw out 27.8% (20 CS, 52 SB)...on DL Aug. 18-end of minor league season with strained right hamstring.

#### BARON'S PLAYING RECORD

YEAR	CLUB	AVG	G	AB	R	Н	TB	2B	3B	HR	RBI	SH	SF	HB	BB	S0	SB	CS	SLG	OBP
2009	Pulaski	.179	30	106	12	19	31	6	0	2	13	0	1	2	7	38	0	0	.292	.241
2010	Clinton	.182	45	154	10	28	34	3	0	1	14	- 1	2	0	10	47	1	1	.221	.229
	Everett	.253	53	198	18	50	75	12	2	3	22	3	0	2	6	60	1	0	.379	.282
2011	Clinton	.197	57	198	17	39	64	13	0	4	20	1	1	2	17	49	6	3	.323	.266
	High Desert	.188	5	16	3	3	4	- 1	0	0	1	- 1	1	0	1	6	0	0	.250	.222
2012	Clinton	.241	64	249	29	60	94	18	2	4	30	3	4	2	13	49	10	1	.378	.280
2013	High Desert	.208	86	331	31	69	112	18	5	5	47	1	3	0	18	93	7	0	.338	.247
2014	High Desert	.254	39	142	18	36	51	10	1	1	23	0	4	3	10	27	3	1	.359	.308
	Jackson	.275	21	69	5	19	25	4	1	0	6	0	0	0	7	12	1	1	.362	.342
2015	Jackson	.243	35	107	17	26	33	5	1	0	13	1	0	0	20	27	3	0	.308	.362
	Tacoma	.277	53	184	27	51	72	12	0	3	20	- 1	1	1	10	38	4	1	.391	.316
	SEATTLE	.000	4	11	0	0	0	0	0	0	0	0	0	0	0	2	0	0	.000	.000
2016	Jackson	.280	66	232	35	65	83	7	1	3	22	1	0	2	34	54	3	1	.358	.377
	Tacoma	.000	1	0	0	0	0	0	0	0	0	0	0	0	0	0	0	0	.000	.000
Minor	Minor Lg Totals		554	1982	222	464	676	108	13	26	228	13	17	14	153	499	39	9	.341	.291
ML To	ML Totals		4	11	0	0	0	0	0	0	0	0	0	0	0	2	0	0	.000	.000

## **CHRISTIAN BERGMAN (56)**

**POSITION: Right-Handed Pitcher** 

AGE: 28 (turns 29 on May 4)
BORN: 5-4-88 in Glendale, CA
BATS: Right
THROWS: Right
HEIGHT: 6-1
WEIGHT: 195

ML SERVICE: 2 years, 75 days

ACQUIRED: Signed as a free agent on Dec. 1, 2016

2016: Named to Colorado Opening Day roster...in 15 appearances (1 start) Colorado, went 1-3 with a 8.39 ERA (23 ER, 24.2 IP) with 22 strikeouts...made his lone start, a loss, on April 16 at Chicago-NL, equaling a career-high with 7 strikeouts (5.0 IP, 4 H, 2 R, BB)... first win on May 5 at San Francisco (2.2 IP, H, 2 K) as reliever...on disabled list with a strained left oblique May 20-July 9...optioned to AAA Albuquerque on July 9...recalled on Aug. 16...made 10 starts with Albuquerque, going 3-3 with a 3.66 ERA (21 ER, 51.2 IP) with 33 strikeouts...recalled for his 4th stint with Colorado on Sept. 2.

PERSONAL: Christian Stanford Bergman...resides in The Woodlands, Texas...attended St. Francis (CA) HS where he pitched, played shortstop and third base...as a senior, went 10-2 with a 1.54 ERA and hit .343...2006 Mission League Most Valuable Player and All-California Interscholastic Federation first-team member...attended the University of California, Irvine...earned All-Big West first-team honors his sophomore year after going 5-2 with a 1.94 ERA, including a 0.64 ERA in league action...All- Big West second-team honors his junior year after going 9-3 with a 3.50 ERA with 66 strikeouts...selected by Colorado in 24th round of 2010 MLB First-Year Player Draft; signed by scout Jon Lukens.

2010: Pro debut at R Casper...went 1-3 with a 5.91 ERA (21.1 IP, 14 ER) in five starts and 0-1 with a 6.00 ERA (18 ER, 27.0 IP) in nine relief appearances...2011: Spent season with Short-A Tri-City...Northwest League Post-Season All-Star...led Northwest league in innings (97.1), shutouts (two), complete games (2) and WHIP (0.97) and T1st in wins (7)... carried no-hitter into 6th inning in Game 1 of NWL Semifinal series vs. Boise...in Game

#### BERGMAN (continued)

2 of Northwest League Finals, held Vancouver to two runs over 6.0 innings on road in elimination game...13.0 innings and 12 strikeout led NWL in postseason...2012: MiLB. com Organization All-Star, California League Post-Season All-Star and CAL Pitcher of the Year after going 16-5 with a 3.68 ERA (66 ER, 162.2 IP) over 27 starts with High-A Modesto...his 16 wins were T1st in Minors (T.J. McFarland, AAA Columbus)...3rd in California League in ERA and 5th among Rockies full-season pitchers...ranked 28th-best Rockies prospect by Baseball America...2013: Texas League Midseason and Postseason All-Star after going 8-7 with a 3.37 ERA (64 ER, 171.0 IP) in 27 starts with AA Tulsa...Texas League Pitcher of the Week for week ending Aug. 4... Baseball America labeled him as having "Best Control" in Colorado system following the season...2014: MLB debut June 9 vs. Atlanta en route to making 10 starts...took loss in MLB debut vs. Atlanta (6.0 IP, 2 R, 2 BB, 4 K)...did not issue a walk in six of 10 starts; first Colorado starter to have 5+ games of zero over their first 10 career starts...10 walks in first 10 starts are fewest by Colorado starter in first 10 starts...missed 51 games with a fractured left thumb June 25-Aug. 24... at AAA Colorado Springs, went 4-4 with a 3.84 ERA (32 ER, 75.0 IP) in 12 starts...with Colorado Springs, had a 26.2 home scoreless innings streak May 3-June 3, the longest in 27-year history of Sky Sox...named to Arizona Fall League Rising Stars team after going 2-0 with a 4.34 ERA (9 ER, 18.2 IP) with 17 strikeouts for Salt River...2015: Made first Opening Day roster...optioned to AAA Albuquerque June 10...recalled June 18... on 15-day disabled list with right shoulder fatigue June 30-Aug. 1...went 3-0 with a 4.10 ERA (24 ER, 52.2 IP) in 26 relief appearances, 0-1 with a 6.89 ERA (12 ER, 15.2 IP) in four starts...2.0+ innings in 18 of 24 relief appearances, T2nd-most in Majors.

#### BERGMAN'S PLAYING RECORD

YEAR	CLUB	W-L	ERA	G	GS	CG	SH0	SV	IP	Н	R	ER	HR	HB	BB	S0	WP	BK
2010	Casper	1-4	5.96	14	5	0	0	0	48.1	62	39	32	5	1	11	37	4	0
2011	Tri-City	7-5	2.59	15	15	2	2	0	97.1	83	31	28	4	4	11	68	2	0
2012	Modesto	16-5	3.65	27	27	0	0	0	162.2	161	73	66	16	3	37	121	4	0
2013	Tulsa	8-7	3.37	27	27	1	1	0	171.0	162	76	64	25	5	23	111	0	0
2014	Colorado Sprin	igs 5-5	4.21	15	15	0	0	0	92.0	96	48	43	11	2	18	60	1	0
	COLORADO	3-5	5.93	10	10	0	0	0	54.2	75	37	36	9	1	10	31	0	0
	Tulsa	0-1	3.00	2	2	0	0	0	9.0	8	3	3	1	0	5	5	2	0
2015	COLORADO	3-1	4.74	30	4	0	0	0	68.1	82	36	36	8	0	15	37	4	0
	Albuquerque	0-0	0.00	2	2	0	0	0	5.0	2	0	0	0	0	2	6	0	0
2016	COLORADO	1-3	8.39	15	1	0	0	0	24.2	39	24	23	7	0	6	22	0	0
	Albuquerque	3-3	3.66	10	10	0	0	0	51.2	52	24	21	8	2	12	33	1	0
Minor	Lg Totals	40-30	3.63	112	103	3	3	0	637.0	626	294	257	70	17	119	441	14	0
ML To	ML Totals		5.79	55	15	0	0	0	147.2	196	97	95	24	1	31	90	4	0

## **NICK HAGADONE (41)**

**POSITION:** Left-Handed Pitcher

AGE: 31
BATS: Left
THROWS: Left
BORN: 1-1-86 in Sandpoint, ID
HEIGHT: 6-5
WEIGHT: 230

ML SERVICE: 3 years, 56 days

ACQUIRED: Signed as a minor league free agent on Jan. 31, 2017

2016: Did not play, recovering from surgery in Feb. 2016 to repair fractured left elbow.

PERSONAL: Nicholas Michael Hagadone (pronounced HAG-ah-donn)...he and his wife Pesarakphorn have a daughter, Haylee, and a son, Oliver...drafted by Seattle in 36th round of 2004 MLB First-Year Player Draft, did not sign...graduated from Sumner (WA) High School where he played baseball and football...played three years at University of Washington... First-Team All-Pac-10 his junior year (2007) after going 6-1 with 11 saves and 2.77 ERA (21 ER, 68.1IP) in 25 games (2 starts)...as sophomore in 2006, combined with Tim Lincecum on no-hitter vs. Santa Clara (final 3.0 innings)...selected by Boston in 1st round of 2007 MLB First-Year Player Draft...as 55th overall pick, was fourth-highest selection out of UW...father played football at Idaho and mother was a volleyball player at Montana State.

2007: With A Lowell set club record with 23.0 consecutive scoreless innings to finish season...2008: Made three starts at A Greenville before being placed on DL on April 19-end of season with left elbow soreness after reconstructive surgery...after season, ranked by Baseball America as Boston's No. 3 prospect, the No. 2 pitcher, and as having the Best Slider in system...2009: Split season with A Greenville, A Lake County and High-A Kinston...assigned to A Lake County after being acquired by Cleveland...2010:

#### HAGADONE (continued)

With A Kinston and AA Akron in first full season removed from reconstructive elbow surgery...entered season as 3rd best prospect in Cleveland system according to Baseball America...added to 40-man roster on Nov. 19...2011: Spent season as reliever with AA Akron and AAA Columbus...3rd best prospect in Cleveland organization entering season according to Baseball America...6-4 with 2.79 ERA (22 ER, 71.0 IP) in 46 relief outings at AA & AAA...recalled Aug. 26-28 but did not appear...recalled on Sept. 1...MLB debut on Sept. 1 vs. Oakland (1.2 IP, 2H, 3R, 1 ER)...first MLB win on Sept. 24 vs. Minnesota (1.0 ShO IP)...2012: In two stints with Cleveland was 1-0 with 6.39 ERA (18 ER, 25.1 IP) in 27 relief games (April 17-23, April 27-July 7)...in first 17 games had 2.04 ERA (4 ER, 17.2 IP)...after his July 6 vs. Tampa Bay outing, suffered self-inflicted injury to left forearm (broken left radius) that ended season...had surgery to repair radius on July 10 (Dr. Thomas Graham)...pitched winter ball...2013: Split season between Cleveland and AAA Columbus...in 5 stints with Cleveland, posted 5.46 ERA (19 ER, 31.1 IP) in 36 relief outings...with AAA Columbus fanned 12.8 batters per 9.0IP...5th among AL relievers in inherited runners scoring pct (17.6%, 6 of 34)...2014: Split season between Cleveland and AAA Columbus...in four stints with Cleveland (5/3, 6/2-12, 6/25-28, 7/8-end)...June 25-end of season, posted 2.14 ERA (5 ER, 21.0 IP)...posted 3.77 ERA (12 ER, 28.2 IP)in 23 relief games at AAA Columbus...2015: With Cleveland before going on 15-day disabled list on July 8 (retro. 7/7)-end of season with lower back and elbow soreness...while on rehab with Mahoning Valley, suffered broken bone in left elbow (medial epicondyle)... surgery on July 23 in Pensacola, FL (Dr. James Andrews) to fixate and stabilize bone.

## **HAGADONE'S PLAYING RECORD**

YEAR	CLUB	W-L	ERA	G	GS	CG	SH0	SV	IP	Н	R	ER	HR	HB	BB	S0	WP	BK
2007	Lowell	0-1	1.85	10	10	0	0	0	24.1	14	5	5	1	0	8	33	1	0
2008	Greenville	1-1	0.00	3	3	0	0	0	10.0	5	3	0	0	0	6	12	2	0
2009	Greenville	0-2	2.52	10	10	0	0	0	25.0	13	8	7	0	4	14	32	1	0
	Lake County	0-1	2.45	5	5	0	0	0	14.2	8	4	4	0	1	5	21	3	0
	Kinston	0-0	5.06	2	2	0	0	0	5.1	5	3	3	0	0	5	6	1	0
2010	Kinston	1-3	2.39	10	10	0	0	0	37.2	28	11	10	2	0	29	45	2	0
	Akron	2-2	4.50	19	7	0	0	1	48.0	44	27	24	5	1	34	44	7	0
2011	Akron	2-1	1.59	12	0	0	0	0	22.2	14	4	4	0	0	7	24	1	0
	Columbus	4-3	3.35	34	0	0	0	4	48.1	42	27	18	5	0	15	53	1	2
	CLEVELAND	1-0	4.09	9	0	0	0	0	11.0	4	6	5	0	1	6	11	2	0
2012	Columbus	0-0	0.00	5	0	0	0	0	7.1	4	0	0	0	0	1	7	0	0
	CLEVELAND	1-0	6.39	27	0	0	0	1	25.1	26	18	18	4	0	15	26	2	0
2013	Columbus	2-3	2.51	27	0	0	0	7	32.1	24	9	9	1	0	17	46	0	0
	CLEVELAND	0-1	5.46	36	0	0	0	0	31.1	24	21	19	4	0	21	30	3	0
2014	Columbus	3-4	3.77	23	0	0	0	1	28.2	26	16	12	5	1	12	41	1	0
	CLEVELAND	1-0	2.70	35	0	0	0	0	23.1	18	7	7	3	0	6	27	0	0
2015	CLEVELAND	0-1	4.28	36	0	0	0	0	27.1	30	16	13	3	0	12	28	2	0
	Mahoning Valle	y # 0-0	0.00	1	0	0	0	0	0.1	0	0	0	0	0	0	0	0	0
Minor	Lg Totals	15-21	2.84	161	47	0	0	13	304.2	227	117	96	19	7	153	364	20	2
ML To	tals	3-2	4.72	143	0	0	0	1	118.1	102	68	62	14	1	60	122	9	0

## **DEAN KIEKHEFER (45)**

**POSITION:** Left-Handed Pitcher

AGE: 27, turns 28 June 7

BORN: 6-7-89 in Louisville, KY
BATS: Left

THROWS: Left

HEIGHT: 6-0

WEIGHT: 175

ML SERVICE: 0 years, 84 days

ACQUIRED: Claimed off waivers from St. Louis on Nov. 4, 2016

2016: Split season between AAA Memphis and St. Louis, joining Major League club for five stints...made Major League debut on May 14 at Los Angeles-NL (1.2 IP, 4 K, HR)... career high 2.0 IP May 24 vs. Chicago-NL...did not surrender a home run in last 18 MLB appearances (13.0 IP)...20 of his 26 outings were scoreless...had 12.1 scoreless innings to start season (4/8-5/6)...his 6 wins at Memphis were T2nd among PCL relievers.

PERSONAL: Dean Allen Kiekhefer (pronounced KEE-keff-ur)...resides in LaGrange, KY... attended Oldham County (KY) High School...was drafted in 37th round of 2007 MLB First-Year Player Draft by Cleveland, but did not sign...played college baseball at the University of Louisville...started opening game of the 2009 Fullerton NCAA Super Regional against #3 Cal State-Fullerton in 2009, but took the loss...pitched for Wareham Gateman in Cape Cod League and earned Francis Tripp Award in 2009 for positive impact to the organization on and off the field...selected by St. Louis in 36th round of 2010 MLB First-Year Player Draft.

#### KIEKHEFER (continued)

2010: Made 15 appearances and his first pro season at R Johnson City and A Quad Cities...made one start on Aug. 10 at Peoria (1.0 IP)...struck out season-high five at Bowling Green (7/21) in 2.0 innings...held left-handed batters to a .148 (8x54) batting average...2011: Appeared in 34 games at A Peoria...held left-handed hitters to a .141 (9x64) batting average with no extra base hits...stranded 19-of-20 inherited runners... was 8-for-8 in save opportunities...ranked T6th among Cardinals minor leaguers in saves (8)...topped Midwest League postseason leaders with four saves and five appearances... had 2nd-best batting average allowed among MWL relievers (.179) and 2nd-lowest baserunners/9 IP (8.05)...2012: Spent season at A Palm Beach, making team-high 46 relief appearances, T5th in Florida State League...led team with 14 saves, T7th in FSL and T4th among Cardinals minor league pitchers...led FSL relievers with an 0.45 walks/9 IP ratio and T4th with 35 games finished...2013: Began season in AA Springfield, but spent time with A Palm Beach (25 G) before returning to Springfield...combined to go 4-5 with 3.43 ERA (23 ER, 60.1 IP) in 36 appearances...9th among Cardinals minor league relievers with seven saves...held left-handed batters at Springfield to a .136 BA (3x22) with no extra base hits...played for Salt River in Arizona Fall League and made nine relief appearances...2014: Began season at AA Springfield before May 15 promotion to AAA Memphis...combined to go 2-5 with a 2.90 ERA in 55 appearances...led St. Louis minor leaguers with 55 appearances (T17th in minors) and a 10.33 strikeout to walk ratio...7th among St. Louis minor leaguers with a 1.01 walks+hits/9 IP (WHIP)...led Memphis with 10 holds...was 7-for-8 in save opportunities for Springfield...had 12 consecutive scoreless appearances 5/22-6/18 for Memphis covering 19.2 IP...2015: Spent season with AAA Memphis, making 49 relief appearances and one start...led Memphis and ranked T10th in PCL with 50 appearances...named to PCL Mid-Season All-Star team...led Memphis relievers in innings...made nine relief appearances for Surprise in AFL, going 1-1 with 2.93 ERA in 15.1 innings with 14 strikeouts...led AFL in WHIP (0.78) and T7th in saves.

#### **KIEKHEFER's PLAYING RECORD**

YEAR	CLUB	W-L	ERA	G	GS	CG	SHO	SV	IP	Н	R	ER	HR	HB	BB	S0	WP	BK
2010	Johnson City	0-1	6.75	1	0	0	0	0	2.2	2	2	2	0	0	0	2	1	0
	Quad Cities	0-0	5.14	14	1	0	0	1	28.0	30	17	16	3	2	9	29	2	0
2011	Quad Cities	4-1	1.26	34	0	0	0	8	57.0	35	8	8	1	4	12	46	0	0
2012	Palm Beach	2-2	2.24	46	0	0	0	14	60.1	61	23	15	3	1	4	41	1	0
2013	Palm Beach	4-3	3.27	25	0	0	0	7	44.0	48	18	16	1	1	8	28	0	0
	Springfield	0-2	3.86	11	0	0	0	0	16.1	20	9	7	1	0	1	10	0	0
2014	Springfield	0-2	4.40	15	0	0	0	7	14.1	18	10	7	2	0	1	10	0	1
	Memphis	2-3	2.54	40	0	0	0	1	56.2	48	17	16	7	3	5	52	5	0
2015	Memphis	2-1	2.41	50	1	0	0	2	59.2	68	21	16	5	0	7	37	0	0
2016	Memphis	6-1	2.08	29	0	0	0	2	34.2	32	8	8	2	0	8	20	0	0
	ST. LOUIS	0-0	5.32	26	0	0	0	0	22.0	24	13	13	2	2	7	14	0	0
Minor	Lg Totals	20-16	2.67	265	2	0	0	42	373.2	362	133	111	25	11	55	275	9	1
ML To	tals	0-0	5.32	26	0	0	0	0	22.0	24	13	13	2	2	7	14	0	0

#### **MARCUS LITTLEWOOD (72)**

**POSITION:** Catcher

AGE: 24, turns 25 March 18
BORN: 3-18-92 in Salt Lake City, UT
BATS: Switch
THROWS: Right
HEIGHT: 6-3
WEIGHT: 194

ML SERVICE: None

**ACQUIRED:** Mariners 2nd round selection in 2010 MLB First-Year Player Draft; signed by Mariners scout Chris Pelekoudas

2016: Spent majority of season with AA Jackson, but appeared in 8 games with AAA Tacoma after promotion on Aug. 16...overall hit .280 (60x214) with 29 runs, 21 doubles and 24 RBI in 64 games between Jackson and Tacoma...promoted to Tacoma on Aug. 16...hit .307 (59x192) with 28 runs, 21 doubles and 23 RBI in 56 games, April 9-Aug. 15...reached base safely in 17 consecutive games, July 22-Aug. 15 (.362/21x58, 13 BB)...reached base safely in 24 of 26 games at home, including final 22 games, May 5-Aug. 15...his 22 consecutive on base streak at home was T4th-longest in Southern League and longest by Jackson player...hit .326 (28x86) with 13 runs, 10 doubles and 7 RBI in 26 home games.

**PERSONAL:** Marcus Chase Littlewood...graduated from Pine View (UT) High School in June, 2010...the earliest position player taken in MLB draft history from the state of Utah...named Utah's high school player of the year in 2010 (.538. 10 2B, 8 HR, 27 RBI).

#### LITTLEWOOD (continued)

2010: Participated in Mariners Instructional League...2011: Began season with A Clinton, before transfer to Short-A Everett on May 9...participated in Mariners Instructional League converting from shortstop to catcher...2012: Spent season with Everett...season-high 9-game hit streak, Aug. 19-29 (.387/12x31, 6 R, 3 2B, HR, 9 RBI)...participated in Mariners Instructional League...2013: Appeared in 60 games with Clinton...threw out 42.6 percent of attempted basestealers (23 CS/54 ATT)...on disabled list April 4-15 with sprained left foot and May 9-17 with a back strain...participated in Mariners Instructional League...2014: Began season with Clinton...hit 3rd career grand slam to tie game 17-17 with 1 out in bottom of 9th inning as Clinton erased 16-run deficit to defeat Burlington 20-17 on May 7...season-high 14-game hit streak, July 17-Aug. 7 (.377/20x53)...promoted to High Desert on Aug. 18...2015: Spent season with A Bakersfield and AA Jackson... combined to hit .217 (54x249) with 27 runs, 12 doubles, 9 home runs and 29 RBI in 74 runs...began season with Bakersfield before transfer to Jackson on May 11.

#### LITTLEWOOD'S PLAYING RECORD

YEAR	CLUB	AVG	G	AB	R	Н	TB	2B	3B	HR	RBI	SH	SF	HB	BB	S0	SB	CS	SLG	OBP
2011	Clinton	.158	27	95	7	15	20	0	1	1	6	0	1	0	10	23	0	1	.211	.236
	Everett	.206	62	233	45	48	87	13	1	8	30	0	0	1	45	81	3	3	.373	.337
2012	Everett	.262	62	214	36	56	93	10	0	9	37	0	0	1	44	72	2	2	.435	.390
2013	Clinton	.230	60	213	32	49	78	18	1	3	18	2	1	0	40	58	1	0	.366	.350
2014	Clinton	.250	77	292	42	73	115	14	2	8	43	0	3	2	40	58	4	1	.394	.341
	High Desert	.212	9	33	4	7	13	3	0	1	5	0	0	0	3	8	1	0	.394	.278
2015	Bakersfield	.167	16	54	6	9	17	2	0	2	4	0	1	0	12	18	2	0	.315	.313
	Jackson	.231	58	195	21	45	76	10	0	7	25	- 1	3	0	22	41	1	2	.390	.305
2016	Jackson	.307	56	192	28	59	80	21	0	0	23	0	1	0	32	41	2	0	.417	.404
	Tacoma	.045	8	22	1	1	1	0	0	0	1	1	0	0	3	7	0	0	.045	.160
Minor	Lg Totals	.235	435	1543	222	362	580	91	5	39	192	4	10	4	251	407	16	9	.376	.341

#### **JEAN MACHI (64)**

**POSITION: Right-Handed Pitcher** 

AGE: 35 BORN: 2-1-82 in El Tigre, Venezuela

BATS: Right THROWS: Right HEIGHT: 6-0 WEIGHT: 235

ML SERVICE: 2 years, 154 days

**CONTRACT STATUS:** Signed through 2017

ACQUIRED: Signed as a free agent on Jan. 22, 2017

2016: Began season with AAA lowa in Chicago-NL organization, going 2-1 with 1 save and a 3.68 ERA (12 ER, 29.1 IP) with 26 strikeouts in 20 games...did not issue more than 1 walk in each of his 20 outings, including 11 appearances with 0 free passes...released by Chicago-NL on June 9...signed by San Francisco on June 17...in 28 appearances with AAA Sacramento, was 2-2 with 12 saves and 3.62 ERA (13 ER, 32.1 IP) with 27 strikeouts.

PERSONAL: Jean Manuel Machi (pronounced ma-CHEE)...resides in Carabobo, Venezuela with wife, Yaniret, and children, Jean Mary and Jean Marcos...originally signed by Philadelphia as a non-drafted free agent in February 2000...signed by Phillies scout Jesus Mendez.

2000: Was 2-2 with 4.13 ERA (11 ER, 24.0 IP) in 11 games with VSL Phillies...2001: Went 8-3 with 2.86 ERA (18 ER, 56.2 IP) in 14 games with VSL Phillies...2002: Combined 4-0 with 0.70 ERA (3 ER, 38.2 IP) between VSL Phillies and GCL Phillies...2003: With A Batavia was 2-4 with 4.78 ERA (17 ER, 32.0 IP) in 8 starts...2004: With VSL Phillies was 2-2 with 2.18 ERA (10 ER, 41.1 IP) in nine games...2005: Selected by Tampa Bay in Rule 5 Draft... with A Visalia, went 3-11 with 6.03 ERA (65 ER, 97.0 IP), three saves and 106 strikeouts in 31 games (14 starts)...2006: Was 6-1 with 2.64 ERA (21 ER, 71.2 IP) in 49 relief outlings with AA Montgomery...played for Magallanes in Venezuelan Winter League...2007: Went 2-4 with 3.53 ERA (32 ER, 81.2 IP) in 48 games with AA New Hampshire...appeared in 15 games for Magallanes in VWL...2008: With AA New Hampshire, was 2-6 with 4.65 ERA (36 ER, 69.2 IP) in 21 games (nine starts)...on 7-day disabled list April 25-June 20 with a right elbow strain...played for Magallanes in VWL...2009: Split season between AA Altoona and AAA Indianapolis, going 3-4 with 12 saves and a 2.79 ERA (12 ER, 51.2 IP) in 41 games...on Altoona's 7-day disabled list May 28-June 28 with right shoulder tendinitis... played for Magallanes in VWL...signed with Pittsburgh as a free agent on February 13...2010: Spent season with AAA Indianapolis, going 5-5 with a 3.92 ERA (26 ER, 59.2 IP) with 58 strikeouts...played for Magallanes in VWL...2011: Spent majority of season

#### MACHI (continued)

with Diablos Rojos del Mexico of Mexican League on loan from San Francisco...went 3-1 with a 2.30 ERA (14 ER, 54.2 IP) in 48 relief appearances...played for Magallanes in VWL, going 4-2 with a 1.47 ERA (5 ER, 30.2 IP) in 28 games...signed as minor league free agent with San Francisco on Feb. 9...2012: Selected to Majors by San Francisco Sept. 1 from AAA Fresno...MLB debut on Sept. 3...had 6.75 ERA (5 ER, 6.2 IP) in 8 games with San Francisco...with AAA Fresno, was 2-1 with 3.97 ERA (25 ER, 56.2 IP) and 15 saves in 53 games...appeared in 16 games for Magallanes in VWL...2013: Went 3-1 with a 2.38 ERA (14 ER, 53.0 IP) with 51 strikeouts in 51 relief appearances with San Francisco...had 5 stints in the Majors...went 3-1 with a 0.98 ERA (2 ER, 18.1 IP) with Fresno...first MLB win on April 29 at Arizona...had a 1.07 ERA (3 ER, 25.1 IP) after All-Star break...appeared in 17 games for Magallanes in VWL...2014: Went 7-1 with a 2.58 ERA (19 ER, 66.1 IP) in a team-high 71 relief appearances...his 7 relief wins ranked 5th among NL relievers and 11th with 0.95 WHIP...made seven postseason appearances...2015: Began season with San Francisco, appearing in 33 games...designated for assignment, July 20...claimed off waivers by Boston, and appeared in 26 games...was 2-0 with 4 saves and 5.12 ERA (33 ER, 58.0 IP) in 59 total games...on 15-day disabled list, June 2-23, with a strained left groin...played for Magallanes in VWL...outrighted to minors and declared a free agent, Nov. 6...signed a minor league contract with Chicago-NL on Dec. 29.

#### MACHI'S PLAYING RECORD

YEAR	CLUB	W-L	ERA	G	GS	CG	SHO	SV	IP	Н	R	ER	HR	HB	BB	S0	WP	BK
2002	GCL Phillies	2-0	1.00	10	2	0	0	1	27.0	11	4	3	0	1	16	22	2	0
2003	Batavia	2-4	4.78	8	8	0	0	0	32.0	30	21	17	1	7	13	19	2	0
2004							D	ID NO	T PLAY									
2005	Visalia	3-11	6.03	31	14	0	0	3	97.0	113	76	65	8	10	58	106	16	1
	Montgomery	0-0	54.00	1	0	0	0	0	0.2	4	4	4	1	0	1	0	0	0
2006	Montgomery	6-1	2.64	49	0	0	0	16	71.2	68	25	21	2	4	37	68	6	0
2007	New Hampshire	2-4	3.53	48	0	0	0	2	81.2	68	35	32	8	3	24	56	5	2
2008	New Hampshire	2-6	4.65	21	9	0	0	1	69.2	74	37	36	3	3	40	51	1	0
2009	Altoona	2-3	2.08	28	0	0	0	6	34.2	28	12	8	2	0	13	25	5	0
	Indianapolis	1-1	2.12	13	0	0	0	6	17.0	8	4	4	1	0	6	12	0	0
2010	Indianapolis	5-5	3.92	58	0	0	0	23	59.2	51	29	26	6	2	32	58	5	0
2011	Fresno	1-1	9.00	3	0	0	0	0	4.0	5	4	4	0	0	0	6	0	0
2012	Fresno	2-1	3.97	53	0	0	0	15	56.2	67	29	25	7	3	17	44	0	0
2012	SAN FRANCISCO	0-0	6.75	8	0	0	0	0	6.2	7	5	5	2	0	1	4	0	0
2013	Fresno	3-1	0.98	16	0	0	0	2	18.1	13	4	2	0	1	3	19	2	0
2013	SAN FRANCISCO	3-1	2.38	51	0	0	0	0	53.0	46	15	14	2	0	12	51	2	0
2014	SAN FRANCISCO	7-1	2.58	71	0	0	0	2	66.1	45	19	19	5	1	18	51	5	1
2015	SAN FRANCISCO	1-0	5.14	33	0	0	0	0	35.0	38	21	20	3	1	14	22	1	0
	Sacramento	1-0	0.00	4	0	0	0	0	5.0	3	0	0	0	0	1	6	0	0
	BOSTON	1-0	5.09	26	0	0	0	4	23.0	21	14	13	5	0	8	20	2	0
2016	lowa	2-1	3.68	20	0	0	0	1	29.1	29	13	12	5	1	9	26	1	0
	Sacramento	2-2	3.62	28	0	0	0	12	32.1	30	17	13	4	3	8	27	0	1
Minor	Lg Totals 3	36-41	3.85	391	33	0	0	88	636.2	602	314	272	48	38	278	545	45	4
AL Tota	als	1-0	5.09	26	0	0	0	4	23.0	21	14	13	5	0	8	20	2	0
NL Tota	als	11-2	3.24	163	0	0	0	2	161.0	136	60	58	12	2	45	128	8	1
ML To	tals	12-2	3.47	189	0	0	0	6	184.0	157	74	71	17	2	53	148	10	1

#### **TYLER MARLETTE (73)**

**POSITION:** Catcher

AGE: 24 BORN: 1-23-93 in Oviedo, FL BATS: Right THROWS: Right HEIGHT: 5-11 WEIGHT: 195

ML SERVICE: None

ACQUIRED: Mariners 5th round selection in the 2011 MLB First-Year Player draft; signed by Mariners scout Rob Mummau

2016: Hit .277 (104x376) with 46 runs, 23 doubles, 1 triple, 15 home runs, 59 RBI, 33 walks and 6 stolen bases in 98 games between High-A Bakersfield (April 7-Aug. 15) and AA Jackson (Aug. 16-end of season) recorded 4 multi-home run games: May 18 at High Desert, May 23 at Lake Elsinore, June 3 at Stockton and July 15 vs. Modesto...had one prior career multi-HR game on April 12 vs. Rancho Cucamonga...career-high 6 RBI on May 18 at High Desert (2x5, 2 R, 2 HR, 6 RBI)...California League Player of the Week, July 4-10 (.607/17x28, 8 R, 6 2B, HR, 8 RBI, 2 BB, SB)...first career AA home run in final game of season on Sept. 4 vs. Chattanooga...on Peoria Javelinas Arizona Fall League Roster.

**PERSONAL:** Tyler Christian Marlette...graduated from Hagerty High School (FL)...named to All-Central Florida first team in 2011...Most Valuable Player in 2010 Aflac All-American game...rated by *Baseball America* as 72nd-best prospect heading into 2011 draft.

2011: Began pro career, appearing in 12 games with Pulaski...participated in Mariners Instructional League...2012: Spent majority of season with Pulaski...appeared in 2 games with Everett (Aug. 29-Sept. 1)...participated in Mariners Instructional League...2013: With A Clinton threw out 37.8% of attempted base stealers (28 CS, 74 ATT), 3rd among catchers in Midwest League...season-high 15-game hit streak July 20-Aug. 16 (.390/23x59, 10 R, 5 2B, 3B, 4 RBl)...participated in Mariners Instructional League...2014: Spent majority of season with High Desert...also appeared in 9 games with Jackson (8/18-31)...recorded hit in 59 of 81 games...season-high 4 hits on June 14 vs. Lake Elsinore...season-high 4 RBI on Aug. 13 at Lancaster...2015: Split season between High-A Bakersfield and AA Jackson, hitting .239 (78x326) with 32 runs, 18 doubles, 2 triples, 8 home runs and 32 RBI...began season with Bakersfield, April 9-June 3.

#### MARLETTE'S PLAYING RECORD

YEAR	CLUB	AVG	G	AB	R	Н	TB	2B	3B	HR	RBI	SH	SF	HB	BB	S0	SB	CS	SLG	OBP
2011	Pulaski	.156	12	45	4	7	9	2	0	0	2	0	0	0	0	13	0	0	.200	.156
2012	Pulaski	.284	56	208	23	59	88	14	0	5	23	0	0	0	6	46	3	1	.423	.304
	Everett	.400	2	5	0	2	3	- 1	0	0	0	0	0	0	0	1	0	1	.600	.400
2013	Clinton	.304	75	270	36	82	121	17	2	6	37	0	0	3	24	53	10	4	.448	.367
2014	High Desert	.301	81	312	51	94	162	23	0	15	49	0	2	1	24	61	9	2	.519	.351
	Jackson	.250	9	32	3	8	16	2	0	2	2	0	0	0	4	10	0	1	.500	.333
2015	Bakersfield	.216	39	148	17	32	54	5	1	5	20	0	0	2	12	35	2	1	.365	.284
	Jackson	.258	50	178	15	46	70	13	1	3	12	0	0	0	10	31	0	0	.393	.298
2016	Bakersfield	.273	83	326	42	89	154	21	1	14	53	0	1	1	30	82	5	3	.472	.335
	Jackson	.300	15	50	4	15	20	2	0	1	6	0	1	0	3	11	1	0	.400	.333
Minor	Lg Totals	.276	422	1574	195	434	697	100	5	51	204	0	4	7	113	343	30	13	.443	.326

#### **CODY MARTIN (57)**

**POSITION: Right-Handed Pitcher** 

AGE: 27, turns 28 September 4 BORN: 9-4-89 in Dos Palos, CA

BATS: Right

ML SERVICE: 0 years, 115 days

**CONTRACT STATUS: Signed through 2017** 

ACQUIRED: Claimed off waivers from Oakland on Oct. 19, 2015

2016: Was 1-2 with 3.86 ERA (11 ER, 25.2 IP) with 15 strikeouts in 9 appearances, with 2 starts for Seattle...win #1 in Mariners debut, June 2 at SD (1.0 IP, 1 H)...had four stints with Seattle: June 2-4, July 30-Aug. 7, Aug. 16-22 & Sept. 12-end of season)...was 10-7 with 3.62 ERA (46 ER, 114.1 IP) in 25 games including 20 starts for AAA Tacoma...was 2-3 with a 2.42 ERA (6 ER, 22.1 IP) with 17 strikeouts in 11 relief appearances...as a

**THROWS:** Right

**HEIGHT:** 6-3

**WEIGHT: 230** 

PERSONAL: Cody Matthew Martin...resides in Dos Palos, Calif...graduated from Dos Palos High School...attended Gonzaga University (Wash.) from 2008-11...first team All-WCC and Baseball America First Team All-America at Gonzaga while going 2-1 with 12 saves and a 0.86 ERA during 2011 season, best ERA in nation...signed by scout Brett Evert.

starter, was 9-6 with a 3.97 ERA (51 ER, 115.2 IP) with 111 strikeouts in 22 starts.

2011: Named Atlanta's 19th-best prospect entering season by Baseball America, and top slider among Braves farmhands...began career at R-Danville before move to A Rome July 14...combined to go 1-0 with 1.08 ERA and nine saves in 22 games with Danville and Rome...first pro win on Aug. 18 at Asheville...2012: Ranked by Baseball America as Braves 13th-best prospect entering season...had 12 wins, T2nd-most in Atlanta system...2013: Entered season as 11th-best prospect in Atlanta organization, according to Baseball America, which listed his slider as best in Atlanta farm system...was 6-7 with 3.16 ERA (48 ER, 136.2 IP) in 29 games between Mississippi and Gwinnett...led Atlanta farmhands and set career high with 137 strikeouts...Gwinnett's Pitcher of the Month in June after going 3-0 with 1.69 ERA (7 ER, 37.1 IP) in six starts...had 2.95 ERA (40 ER, 122.0 IP) in 22 starts and a 4.41 ERA (8 ER, 16.1 IP) in seven relief games...2014: With AAA Gwinnett, was 7-8 with 3.52 ERA (61 ER, 156.0 IP) in 27 games (26 starts)...ranked among IL leaders in strikeouts (3rd, 142), K/9.0 IP ratio for starters (5th, 8.12 SO/9.0 IP), starts (T5th, 26), innings (6th, 156.0) and ERA (6th, 3.52)...led Gwinnett in wins (T1st), ERA, starts, quality starts, complete games (1), innings and strikeouts...Gwinnett Braves

#### MARTIN (continued)

Most Outstanding Pitcher...entered season as Atlanta's 29th-best prospect as rated by *Baseball America*, which also rated his slider as best in system...**2015**: Was 2-5 with 7.92 ERA in 25 games, including two starts, with Atlanta and Oakland...MLB debut with Atlanta April 7 at Miami (2.0 ShO IP, 4 K)...on Braves Opening Day roster...went 2-3 with 5.40 ERA in 21 games over two stints with Atlanta...traded to Oakland July 2 for international bonus slot 53 and went 0-2 with a 14.00 ERA in four games, including two starts, in two stints in September...went 1-3 with 2.10 ERA in seven games (6 GS), with AAA Gwinnett and 4-4 with 5.10 ERA in 11 starts with AAA Nashville.

#### MARTIN'S PLAYING RECORD

YEAR	CLUB	W-L	ERA	G	GS	CG	SHO	SV	IP	Н	R	ER	HR	HB	BB	S0	WP	BK
2011	Danville	0-0	0.00	8	0	0	0	3	9.0	2	0	0	0	0	1	14	0	0
	Rome	1-0	1.48	14	0	0	0	6	24.1	18	7	4	2	1	4	35	1	0
2012	Lynchburg	12-7	2.93	22	19	1	1	0	107.1	93	49	35	7	7	34	123	1	0
2013	Mississippi	3-3	2.82	16	11	0	0	0	67.0	63	23	21	3	0	27	71	2	1
	Gwinnett	3-4	3.49	13	11	1	0	1	69.2	59	30	27	6	2	31	66	2	0
2014	Gwinnett	7-8	3.52	27	26	1	0	1	156.0	151	66	61	17	7	56	142	0	0
2015	ATLANTA	2-3	5.40	21	0	0	0	0	21.2	24	13	13	4	1	7	24	1	0
	Gwinnett	1-3	2.10	7	6	0	0	1	34.1	24	11	8	2	1	9	33	1	0
	Nashville	4-4	5.10	11	11	0	0	0	60.0	59	36	34	6	3	31	58	5	0
	OAKLAND	0-2	14.00	4	2	0	0	0	9.0	16	14	14	4	1	5	3	1	0
2016	Tacoma	10-7	3.62	25	20	0	0	0	114.1	106	48	46	6	5	33	114	4	0
	SEATTLE	1-2	3.86	9	2	0	0	0	25.2	28	11	11	5	1	9	15	0	0
Minor	Lg Totals	41-36	3.31	143	104	3	1	12	642.0	575	270	236	49	26	226	656	16	1
AL Tota	als	1-4	6.49	13	4	0	0	0	34.2	44	25	25	9	2	14	18	1	0
NL Tota	als	2-3	5.40	21	0	0	0	0	21.2	24	13	13	4	1	7	24	1	0
ML To	tals	3-7	6.07	34	4	0	0	0	56.1	68	38	38	13	3	21	42	2	0

#### **ANDREW MOORE (74)**

**POSITION: Right-Handed Pitcher** 

AGE: 22, turns 23 on June 2

BORN: 6-2-94 in Springfield, OR
HEIGHT: 6-0

WEIGHT: 195

ML SERVICE: None

ACQUIRED: Mariners 2nd round (compensation) selection in 2015 MLB First-Year Player Draft; signed by Mariners scout Jeff Sakamoto

2016: Went 12-4 with 2.65 ERA (48 ER, 163.0 IP) in 29 starts between High-A Bakersfield (4/2-5/23) and AA Jackson (5/24-end)...limited opponents to .247 (148x600) average... received Jamie Moyer Minor League Pitcher of the Year Award by the Seattle Mariners... led Mariners farmhands in ERA (2.65), 3rd in innings (163.0 IP), T3rd in wins (12) and 5th in strikeouts (133)...allowed 3 runs or less in 25 of his 28 starts...struck out season-high 9 on May 3 at Rancho Cucamonga...California League Pitcher of the Week, April 18-24 (7.0,0,0,1,3)...promoted to Jackson on May 24...among Southern League leaders, ranked T8th in wins (9) and T18th in innings (108.1)...AA debut on May 25 at Montgomery (ND-3.0 IP, 3 ER)...first career shutout Aug. 2 at Montgomery...led Jackson to Southern League Championship, going 0-0 with 1.20 ERA (2 ER, 15.0 IP) in 2 starts during playoffs...no decision in 3-0 10.0-inning win in game 1 of North Division finals (9.0 IP, 8 K).

PERSONAL: Andrew George Moore...graduated from North Eugene (OR) High School in 2012...named the Oregon High School Pitcher of the Year as a sophomore and Junior, and the 5A State Player of the Year as a senior...played 3 seasons at Oregon State University, 2013-15...named a first-team All-Pac-12 selection as a junior in 2015.

2015: Began pro career with Short-A Everett...went 0-1 with a 2.05 ERA (5 ER, 22.0 IP) in 8 starts, compared to 1-0 with 2.12 ERA (4 ER, 17.0 IP) in 6 relief games...struck out 5 over 3.0 hitless innings in pro debut on June 22 vs. Eugene...first career win on July 23 vs. Spokane in relief (3.0,2,1,0,0,2)...issued only 2 walks in 39.0 innings...went 1-0 with 1.88 ERA (5 ER, 24.0 IP) in final 8 games, 4 starts of the season, July 23-Sept. 1, including not allowing a run over a season-high 12.0 scoreless innings over final 3 games, 2 starts, Aug. 21-Sept. 1...named Mariners #8 prospect by Baseball America entering 2016 season.

#### MOORE'S PLAYING RECORD

YEAR	CLUB	W-L	ERA	G	GS	CG	SH0	SV	IP	Н	R	ER	HR	HB	BB	S0	WP	BK
2015	Everett	1-1	2.08	14	8	0	0	0	39.0	37	12	9	2	1	2	43	1	0
2016	Bakersfield	3-1	1.65	9	9	0	0	0	54.2	36	14	10	2	0	13	47	1	1
	Jackson	9-3	3.16	19	19	1	1	0	108.1	112	41	38	9	1	18	86	0	0
Minor	Lg Totals	13-5	2.54	42	36	1	1	0	202.0	185	67	57	13	2	33	176	2	1

#### **TYLER O'NEILL (70)**

**POSITION:** Outfielder

AGE: 21, turns 22 June 22

BATS: Right

THROWS: Right

BORN: 6-22-95 in Burnaby, BC, Canada

HEIGHT: 5-11

WEIGHT: 205

ML SERVICE: None

ACQUIRED: Mariners 3rd round selection in 2013 MLB First-Year Player Draft; signed by

Mariners scout Wayne Norton.

2016: Hit .293 (144x492) with 68 runs, 26 doubles, 4 triples, 24 home runs and 102 RBI in 130 games with AA Jackson...career-high with 102 RBI, leading Mariners farmhands... among Southern League leaders he led in RBI (102), slugging (.508), OPS (.882), extrabase hits (54), total bases (256) and intentional walks (4)...ranked 2nd in home runs (24), AB/HR (20.50) and on-base percentage (.374), 4th in average (.293), 5th in hits (144), walks (62), 6th in at-bats (492), T6th in doubles (26) and 8th in runs (68) and games (130)... Southern League Player of the Year by Baseball America and named to Baseball America Minor League All-Star Team...1 of 4 finalists for USA Today's Minor Player of the Year and 1 of 10 players nominated by MiLB for Offensive Player of the Year...Southern League Postseason All-Star Team and Southern League Most Valuable Player...Southern League Player of the Month for May (.349/38x109, 17 R, 13 2B, 3B, 4 HR, 25 RBI)...Southern League Player of the Week, May 23-29...Southern League All-Star...represented Team World (Canada) in Future's Game...drove in all 8 runs, including 2-out walk-off slam in 8-4 win over Pensacola on June 8...1 of 6 minor leaguers in 2016 to drive in 8+ runs in game...reached base in first 28 games of season, 4th-longest on-base streak in Southern League that season, April 7-May 10 (.336/37x110)...had hitting streaks of: 10 G (July 22-Aug. 2, June 13-24, April 7-18), 14 G - April 23-May 10...14-game hit streak, April 23-May 10: T6th-longest in Southern League...hit .306 (114x372) with 20 doubles, 3 triples, 20 home runs, 88 RBI and 40 walks vs. right-handers...hit .323 (80x248) with runners on base...hit .448 (13x29) with 7 runs, 2 doubles, 3 home runs, 9 RBI in 7 postseason games to lead Jackson to Southern League Championship...named Championship Series MVP (.429/6x14, 3 R, 2 2B, 3 RBI in 3 G)...on Peoria Javelinas Arizona Fall League Roster.

PERSONAL: Tyler Alan O'Neill...graduated from Garibaldi Secondary School in June, 2013... named 2013 Rawlings 3rd Team All-America and First Team All-Region (Canada/ Puerto Rico Region)...played for Langley Blaze in 2012 and 2013...played for Canadian Junior National Team in 2012...member of Team British Columbia that played in 2012 Canada Cup Tournament in London, Ontario, Canada where he was MVP in the Gold Medal game...his father, Terry, is a former Mr. Canada.

2013: Began pro career in Arizona League...first career home run on July 10 vs. AZL Brewers...participated in Mariners Instructional League...2014: Limited to 57 games with Clinton...on disabled list from May 12-July 31 after fracturing 5th metacarpal on right hand...rehab stints with AZL Mariners (1 G) and Everett (3 G) from July 31-Aug. 3...2015: Appeared in 106 games with A Bakersfield...member of Team Canada who won gold medal in Pan Am Games...was 1 of 7 players to hit 30+ home runs in minors, finishing T2nd with 32...3rd with 12.72 at-bats per home run...California League Post-Season All-Star Team...named by Baseball America as #19 prospect in Cal League following season...led California League in home runs (32), HR/AB (1/12.72) and T1st in intentional walks (3), 6th in RBI (87), 8th in OPS (.874), T8th in extra-base hits (55), 11th in total bases (227)...led Mariners minor leaguers with 87 RBI...played for Peoria in Arizona Fall League...named Mariners #4 prospect by Baseball America heading into 2016 season.

#### O'NEILL'S PLAYING RECORD

YEAR	CLUB	AVG	G	AB	R	Н	TB	2B	3B	HR	RBI	SH	SF	HB	BB	S0	SB	CS	SLG	0BP
2013	AZL Mariners	.310	28	100	12	31	45	5	3	1	15	0	0	4	12	27	2	4	.450	.405
2014	Clinton	.247	57	219	31	54	102	9	0	13	38	0	1	5	20	79	5	0	.466	.322
	AZL Mariners	.000	1	2	0	0	0	0	0	0	0	0	0	0	0	1	0	0	.000	.000
	Everett	.400	3	10	2	4	6	2	0	0	2	0	0	0	1	5	0	0	.600	.455
2015	Bakersfield	.260	106	407	68	106	227	21	2	32	87	0	6	7	29	137	16	5	.558	.316
2016	Jackson	.293	130	492	68	144	250	26	4	24	102	0	12	9	62	150	12	2	.508	.374
Minor	La Totals	.276	325	1230	181	339	630	63	9	70	244	0	19	25	124	399	35	11	.512	.349

#### **MICAH OWINGS (35)**

**POSITION:** Right-Handed Pitcher

AGE: 34, turns 35 Sept. 28
BORN: 9/28/82 in Gainesville, GA
BATS: Right THROWS: Right HEIGHT: 6-5 WEIGHT: 220

ML SERVICE: 5 years, 35 days

ACQUIRED: Signed as a minor league free agent on Oct. 24, 2016

**2016:** Appeared in 23 games, including 19 starts for the York Revolution in the Independent Atlantic League...he was 7-6 with a 4.30 ERA (51 ER, 106.2 IP) with 81 strikeouts.

PERSONAL: Micah Burton Owings...graduated from Gainesville (GA) High School in 2002... also attended Forsyth Central High School, transferring after sophomore year...played at Georgia Tech University and then Tulane, transferring for his junior season...named ACC Rookie of the Year in 2003 and Conference USA Player of the Year in 2005...pitched and played first base for the Team USA club that won silver medal in 2003 Pan Am Games.... originally selected by Arizona in 3rd round of 2005 MLB First-Year Player Draft.

2005: Pro debut with High-A Lancaster and went 1-1 with 2.45 ERA in 16 relief games...2006: Arizona Minor League Pitcher of Year after going 16-2 with 3.33 ERA (60 ER, 162.0 IP) in 27 starts between AA Tennessee and AAA Tucson...led organization in wins, T1st with 130 strikeouts, 8th in ERA...2007: Was 8-8 with 4.30 ERA in 29 games (27 starts) during rookie season...won National League Silver Slugger Award...led NL pitchers with four home runs and 15 RBI...among rookie pitchers was 5th in quality starts (14) and 5th in strikeouts (106) and innings (152.2)...won MLB debut on April 6 at Washington (5.0 ShO IP, 6 K)...on disabled list April 20-May 3 with right hamstring strain...first career complete game May 24 vs. Astros...first MLB home run off Byung-Hyun Kim, July 26 vs. Florida... Arizona single-game records for pitchers with four hits, two home runs, six RBI and four runs on Aug. 18 at Atlanta; first pitcher in 50 seasons to collect 11 total bases...2008: Split season between Arizona and Cincinnati organizations...sent to Cincinnati as PTBNL on Sept. 12 (Adam Dunn trade)...drove in 3 runs, including two game-winning hits in four pinch-hit appearances...2009: Made 26 appearances (19 starts) for Cincinnati...careerhigh 5.2 innings of relief in 16.0-inning, 6-5 loss at San Diego on May 16...on DL July 27-Aug. 19 with right shoulder injury...2010: Split season between Cincinnati and AAA Louisville...opened season with Cincinnati before being optioned on July 21...DFA'd on Aug. 16...accepted outright to Louisville...2011: Made 33 appearances (four starts) with Arizona...career-high eight-game win streak by winning all eight decisions...went 3-0 as starter and 5-0 out of bullpen...win in Game 4 of NLDS vs. Milwaukee (2.0 ShO IP)...2012: Appeared in 6 games before being placed on 15-day DL with strained right forearm, before being transferred to 60-day DL May 8-end of season...2013: Made 8 appearances with AZL Brewers and AA Huntsville...began season in Washington organization before release on June 30...spent time on minor league DL with both organizations...2014: Made two appearances with Jacksonville in Miami organization before being placed on minor league disabled list June 10-end of season...2015: Did not play organized baseball.

#### OWINGS' PITCHING RECORD

YEAR	CLUB	W-L	ERA	G	GS	CG	SH0	SV	IP	Н	R	ER	HR	HB	BB	S0	WP	BK
2005	Lancaster	1-1	2.45	16	0	0	0	0	22.0	17	6	6	0	0	4	30	0	0
2006	Tennessee	6-2	2.91	12	12	0	0	0	74.1	66	24	24	4	6	17	69	2	0
	Tucson	10-0	3.70	15	15	1	0	0	87.2	96	40	36	4	5	34	61	5	0
2007	ARIZONA	8-8	4.30	29	27	2	1	0	152.2	146	81	73	20	14	50	106	5	0
	Tucson	0-0	0.00	1	1	0	0	0	5.0	4	0	0	0	0	1	7	0	0
2008	ARIZONA	6-9	5.93	22	18	0	0	0	104.2	104	73	69	14	12	41	87	4	0
	Tucson	0-0	4.09	2	2	0	0	0	11.0	8	5	5	3	4	6	9	1	0
2009	CINCINNATI	7-12	5.34	26	19	0	0	1	119.2	126	75	71	18	6	64	68	1	0
	Louisville	1-0	0.87	2	2	0	0	0	10.1	8	1	1	1	1	7	5	0	0
2010	CINCINNATI	3-2	5.40	22	0	0	0	0	33.1	28	20	20	3	3	25	35	1	1
	Louisville	0-0	2.21	8	5	0	0	0	20.1	20	5	5	1	6	10	13	0	0
2011	Reno	3-1	4.85	7	7	0	0	0	39.0	41	23	21	5	2	9	27	0	0
	ARIZONA	8-0	3.57	33	4	0	0	0	63.0	56	27	25	8	2	23	44	3	0
2012	SAN DIEGO	0-2	2.79	6	0	0	0	0	9.2	8	4	3	1	1	5	7	0	0
2013	AZL Brewers	1-0	0.00	2	0	0	0	0	3.0	1	0	0	0	0	1	4	0	0
	Huntsville	0-0	0.00	6	0	0	0	0	6.0	3	0	0	0	0	1	11	0	0
2014	Jacksonville	1-1	5.40	2	2	0	0	0	8.1	12	5	5	2	1	3	10	0	0
2015							D	ID NO	T PLAY									
2016	York	7-6	4.30	23	19	0	0	0	106.2	108	57	51	10	7	38	81	6	2
Minor	Lg Totals	23-5	3.23	73	46	1	0	0	287.0	276	109	103	20	25	93	246	8	0
ML To	tals	32-33	4.86	138	68	2	1	1	483.0	468	280	261	64	38	208	347	14	1

#### **OWINGS' HITTING RECORD**

YEAR CLUB	AVG	G	AB	R	Н	TB	2B	3B	HR	RBI	SH	SF	НВ	BB	S0	SB	CS	SLG	OBP
Minors Lg Totals	.274	165	340	44	93	154	23	4	10	50	4	2	4	16	119	2	0	.453	.312
ML Totals	.283	183	205	27	58	103	14	2	9	35	3	2	1	8	72	0	0	.502	.310

#### **MAX POVSE (76)**

**POSITION: Right-Handed Pitcher** 

**AGE**: 23, turns 24 Aug. 23 **BORN**: 8-23-93 in Raleigh, NC **BATS**: Right **THROWS**: Right **HEIGHT**: 6-8 **WEIGHT**: 220

ML SERVICE: None

ACQUIRED: In four-player trade with Atlanta along with Rob Whalen (rhp) in exchange for Alex Jackson (of) and a player to be named later (Tyler Pike, lhp) on Nov. 28, 2016

2016: Went 9-6 with 3.36 ERA (59 ER, 158.0 IP) in 26 starts between High-A Carolina and AA Mississippi...combined to limit opponents to .250 (150x599) average, while striking out a career-high 139...began season with Carolina (4/9-7/8) and was named to Carolina League All-Star team, going 5-5 with a 3.71 ERA (36 ER, 87.1 IP) in 15 starts...after promotion to Mississippi on July 9, ranked 2nd in Southern League in innings (70.2) and 8th in WHIP (1.03)...was 4-1 with 2.93 ERA (23 ER, 70.2 IP) in 11 starts with Mississippi.

**PERSONAL:** Max Povse (pronounced POVE-see)...resides in Cary, NC...played baseball at the University of North Carolina - Greensboro...selected by Atlanta in 3rd round of 2014 MLB First-Year Player Draft; signed by Atlanta scout Billy Best.

2014: With R-Danville had a 3.42 ERA (18 ER, 47.1 IP)...in Top-10 among Atlanta starting farmhands in average against (3rd, .235), WHIP (3rd, 1.12) and ERA (6th, 3.42)...was 4-0 with a 2.33 ERA (7 ER, 27.0 IP) over final five starts...2015: Split season between A Rome and High-A Carolina, combining to go 5-5 with a 4.15 ERA (36 ER, 78.0 IP) over 17 starts...went 4-2 with a 2.56 ERA (17 ER, 59.2 IP) in 12 starts with Rome, before promotion to Carolina on June 25...ended year in Top-10 among Atlanta starting farmhands in opponents average (T5th) and WHIP (8th, 1.24)...made five starts with Carolina before being placed on disabled list on July 21-end of season with a right shoulder strain...also on disabled list with Rome from April 23-May 8 with right shoulder tendinitis.

#### **POVSE's PLAYING RECORD**

YEAR	CLUB	W-L	ERA	G	GS	CG	SH0	SV	IP	Н	R	ER	HR	HB	BB	S0	WP	BK
2014	Danville	4-2	3.42	12	11	0	0	0	47.1	42	19	18	1	2	11	37	2	0
2015	Rome	4-2	2.56	12	12	0	0	0	59.2	50	23	17	2	3	16	50	0	3
	Carolina	1-3	9.33	5	5	0	0	0	18.1	24	20	19	0	3	7	10	3	0
2016	Carolina	5-5	3.71	15	15	0	0	0	87.1	89	44	36	5	2	17	91	3	4
	Mississippi	4-1	2.93	11	11	0	0	0	70.2	61	25	23	4	6	12	48	6	0
Minor	I o Totals	18-13	3 59	55	54	0	0	Ω	283 1	266	131	113	12	16	63	236	14	7

#### TYLER SMITH (13)

**POSITION:** Infielder

AGE: 25, turns 26 July 1

BORN: 7-1-91 in Long Beach, CA

BATS: Right

THROWS: Right

HEIGHT: 6-0

WEIGHT: 195

ML SERVICE: None

**ACQUIRED:** Mariners 8th round selection in 2013 MLB First-Year Player Draft; signed by Mariners scout Joe Ross

2016: Hit .268 (105x392) with 42 runs, 20 doubles, 5 home runs, 37 RBI in 114 games with AAA Tacoma...hit .309 (38x123) with 9 doubles, 2 home runs, 10 RBI and 6 walks vs. left-handed pitchers, compared to .249 (67x267) vs. righties...recorded 22 multi-hit contests, including two season-high 4-hit games: July 31 vs. Albuquerque and Aug. 4 at El Paso... first career AAA home run on May 3 vs. Salt Lake...in 61 road games, hit .308 (69x224) with 24 runs, 15 doubles, 1 home run and 17 RBI...in 53 home games, hit .214 (36x168)... from July 31-Aug. 27, hit safely in 18 of 25 games with 10 multi-hit games, batting .347 (34x98) with 10 runs, 6 doubles, 1 home run, 15 RBI, 1 walks and 2 stolen bases.

**PERSONAL:** Tyler Douglas Smith...graduated from Thousand Oaks (CA) High School in June, 2009...graduated from Oregon State University in 2013.

#### SMITH (continued)

2013: Began pro career with Pulaski...Appalachian League Player of the Year...led Mariners farmhands with .320 average, 3rd in Appy League in average and 5th in on-base percentage (.394)...recorded hit in 40 of 52 games, including reaching base safely in 46... recorded 18 multi-hit games, including a season-high 5 hits on July 12 at Johnson City... season-high 9-game hit streak with 6 multi-hit games from July 29-August 4 (.457/16x35, 7 R, 7 2B, 3B, 8 RBI)...participated in Mariners Instructional League...2014: Began season with High Desert...season-high 12-game hit streak May 19-31 (.434/23x53, 11 R, 4 2B, HR, 4 RBI, 7 BB, 3 SB)...recorded 39 multi-hit games, including a season-high 4 hits on June 12 vs. Lake Elsinore...promoted to Jackson on Aug. 11...reached base safely via a hit or walk in 18 of 20 games...2015: With AA Jackson hit .271 (120x443) with 40 runs, 24 doubles, 2 triples, 3 home runs, 32 RBI, 3 HBP, 61 walks and 10 stolen bases...among Southern League leaders in sacrifice hits (T1st, 11), hits (T12th, 120), TPA (13th, 520), on-base (14th, .361), doubles, (T14th, 24), walks (15th, 61) and at-bats (T15th, 443)...Southern League Player of the Week, May 4-10, hitting .455 (10x22)...reached base safely in 27 straight games, Aug. 4-Sept. 3; longest on base streak on team and 5th-longest in Southern League...on 7-day DL with left oblique strain, April 22-May 4.

#### SMITH'S PLAYING RECORD

YEAR	CLUB	AVG	G	AB	R	Н	TB	2B	3B	HR	RBI	SH	SF	HB	BB	S0	SB	CS	SLG	OBP
2013	Pulaski	.320	52	200	33	64	92	16	3	2	34	2	4	9	18	32	12	5	.460	.394
2014	High Desert	.286	108	423	81	121	181	19	7	9	44	3	2	7	57	81	11	7	.428	.378
	Jackson	.271	20	70	12	19	27	3	1	1	4	0	0	1	16	13	1	1	.386	.414
2015	Jackson	.270	120	441	39	119	156	24	2	3	31	11	1	3	60	85	10	4	.354	.360
2016	Tacoma	.268	114	392	42	105	140	20	0	5	37	2	2	4	20	68	6	2	.357	.309
Minor	Lg Totals	.280	414	1526	207	428	596	82	13	20	150	18	9	24	171	279	40	19	.391	.360

#### PETER TAGO (75)

**POSITION: Right-Handed Pitcher** 

AGE: 24, turns 25 July 5

BORN: 7-5-92 in Harbor City, CA **BATS:** Right **THROWS:** Right **HEIGHT:** 6-3 **WEIGHT: 215** 

ML SERVICE: None

ACQUIRED: Signed as a minor league free agent on Nov. 16, 2016

2016: Spent season with Birmingham, going 6-4 with 7 saves and a 4.37 ERA (29 ER, 59.2 IP) with 78 strikeouts...led the club in relief appearances (38) and saves (7)...set careerbests in wins, strikeouts and strikeouts per 9.0 innings (11.77)...his 11.77 strikeouts per 9.0 innings were 2nd-best in the Southern League behind Jackson's Ryne Harper (12.57)...on 7-day disabled list Aug. 15-Sept. 6 with right elbow biceps strain.

PERSONAL: Peter Clem Tago and his wife Lindsey have a son, Kingston and they reside in Phoenix, AZ...2010 graduate of Dana Hills (CA) High School...California Powerade Player of the Year and High School All-American after his senior season...owns and operates Optimum Peak Performance, a sports training facility in San Juan Capistrano, Calif... selected by Colorado in 1st round of 2010 First-Year Player Draft...signed by Jon Lukens.

2010: Did not play after being selected in MLB First-Year Player Draft...2011: Debut with A Asheville...T2nd on Asheville with 19 starts and 3rd with 90.1 IP...entered season rated by Baseball America as No. 5 Prospect in Colorado organization...2012: Spent entire season with Tri-City, making 14 starts...rated by Baseball America as 29th-best prospect in Colorado system...2013: Combined to go 3-7 with 7.39 ERA (55 ER, 67.0 IP) and 44 strikeouts over 18 games (12 GS) between Short-A Tri-City and Rookie Grand Junction... started season with Tri-City and made two starts before transfer to Grand Junction (16 appearances/10 starts)...2014: Made 43 relief appearances with A Modesto...finished 14 games and struck out 48...2015: With Chicago-AL organization, was 3-1 with 15 saves and 2.71 ERA (20 ER, 66.1 IP) and 73 strikeouts over 42 relief appearances between A Kannapolis, A Winston-Salem and AA Birmingham...averaged 9.9 K/9.0 IP...opened season with Kannapolis before promotion to Winston-Salem on May 4...struck out 11.97 batters per 9.0 IP (47 K, 35.1 IP) with Winston-Salem...transferred to Birmingham on July 25...converted all six of his save chances with Birmingham...10 games with Glendale in Arizona Fall League, going 0-0 with a save and 2.79 ERA (3 ER, 9.2 IP) with six strikeouts... pitched for Lara in Venezuelan Winter League, striking out 15 in 10 appearances.

#### TAGO's PLAYING RECORD

YEAR	CLUB	W-L	ERA	G	GS	CG	SH0	SV	IP	Н	R	ER	HR	HB	BB	S0	WP	BK
2011	Asheville	3-5	7.07	19	19	0	0	0	90.1	88	74	71	10	11	72	58	16	1
2012	Tri-City	2-7	5.47	14	14	0	0	0	72.1	68	48	44	4	10	39	37	11	0
2013	Tri-City	0-2	9.00	2	2	0	0	0	9.0	5	11	9	0	2	10	6	6	0
	Grand Junction	3-5	7.14	16	10	0	0	0	58.0	77	58	46	4	10	37	38	16	1
2014	Modesto	0-6	6.00	43	0	0	0	0	60.0	64	51	40	4	7	47	48	16	1
2015	Kannapolis	0-1	3.75	7	0	0	0	1	12.0	10	5	5	1	2	2	10	1	0
	Winston-Salem	2-0	2.80	23	0	0	0	8	35.1	33	11	11	1	2	18	47	6	0
	Birmingham	1-0	1.89	12	0	0	0	6	19.0	6	5	4	0	2	9	16	2	0
2016	Birmingham	6-4	4.37	38	0	0	0	7	59.2	47	32	29	3	7	33	78	9	1
Minor	I a Totals	17-30	5 61	174	45	0	0	22	415.2	398	295	259	27	53	267	338	83	

#### **DYLAN UNSWORTH (69)**

**POSITION: Right-Handed Pitcher** 

AGE: 24, turns 25 Sept. 23

BORN: 9-23-92 in Durban, South Africa
BATS: Right

THROWS: Right

HEIGHT: 6-1

WEIGHT: 190

ML SERVICE: None

ACQUIRED: Signed as a non-drafted free agent September 15, 2009; signed by Mariners

scouts Wayne Norton and Phillip Biersteker

2016: Went 3-1 with 1.16 ERA (6 ER, 46.2 IP) with 35 strikeouts in 9 starts with AA Jackson... named Southern League Pitcher of the Week, May 2-8, after going 2-0 with 0.93 ERA (2 ER, 19.1 IP) with 15 strikeouts...named to Southern League All-Star team (DNP-injured)... selected to World Team (South Africa) for 2016 MLB All-Star Future's Game (DNP-injury)... on disabled list May 21-June 4 and June 8-end of season with left hamstring strain.

PERSONAL: Dylan Chowles Unsworth...attended Milnerton High School, South Africa. 2010: AZL Mariners Pitcher of the Year...9th among all Mariners farmhands with 3.93 ERA...2011: Made 12 starts for Pulaski, leading team with 6 wins...2012: With Everett led Northwest League in innings, T3rd in wins and 4th in strikeouts...had 8 guality starts... struck out a season-high 9 batters on July 14 vs. Tri-City...played for South Africa in World Baseball Classic qualifier...2013: Limited to 11 starts with Clinton due to injury... did not allow a walk over 62.0 innings, April 8-Aug. 29...among all minor league pitchers (min. 50.0 IP), finished 2nd allowing only 2 walks...first career 7.0-inning complete game on April 14 vs. Cedar Rapids (7.0,8,2,2,1,2)...season-high 9.0-inning no decision on April 28 at Fort Wayne...on disabled list with right elbow strain, June 8-Aug. 29...appeared in 3 rehab games with AZL Mariners, Aug. 9-23...participated in Mariners Instructional League...2014: Made 26 starts with High Desert...on disabled list with a right forearm contusion April 23-30 and a right shoulder strain from Aug. 12-24...among starters in California League, ranked 1st in fewest walks per 9.0 innings (1.43) and 4th in strikeouts per 9.0 innings (8.97)...went 1-1 with a 3.34 ERA (13 ER, 35.0 IP) over final 9 starts (7/11-9/1)...struck out a career-high 12 batters in win on June 20 at Modesto...3rd among Mariners farmhands with 119 strikeouts...2015: Split season between AA Jackson (4/9-7/8) and High-A Bakersfield (7/9-end of season)...on the 7-day disabled list with a right elbow strain, Aug. 4-13.

#### UNSWORTH'S PLAYING RECORD

YEAR	CLUB	W-L	ERA	G	GS	CG	SHO	SV	IP	Н	R	ER	HR	HB	BB	S0	WP	BK
2010	AZL Mariners	2-5	3.93	11	10	0	0	0	50.1	71	27	22	1	1	1	44	2	0
2011	Pulaski	6-5	5.16	12	12	0	0	0	61.0	73	37	35	7	1	10	46	0	1
2012	Everett	7-2	3.90	14	14	0	0	0	85.1	76	40	37	9	5	19	67	0	3
2013	Clinton	4-1	2.32	11	11	1	0	0	66.0	58	18	17	2	0	2	46	1	0
	AZL Mariners	0-0	4.50	3	3	0	0	0	6.0	4	3	3	1	1	0	10	0	0
2014	High Desert	6-9	5.90	26	26	0	0	0	119.0	153	87	78	17	6	19	119	3	1
2015	Jackson	4-7	4.34	13	13	0	0	0	66.1	78	39	32	6	2	13	51	2	1
	Bakersfield	1-3	3.32	11	5	0	0	0	40.2	40	19	15	4	1	4	44	1	0
2016	Jackson	3-1	1.16	9	9	1	1	0	46.2	42	9	6	2	2	7	35	0	0
Minor	Lg Totals	33-33	4.07	110	103	2	1	0	541.1	595	279	245	49	19	75	462	9	6

#### **SEBASTIAN VALLE (54)**

**POSITION:** Catcher

AGE: 26, turns 27 July 24
BATS: Right THROWS: Right BORN: 7-24-90 in Los Mochis, Mexico
HEIGHT: 6-1 WEIGHT: 205

ML SERVICE: None

ACQUIRED: Signed as a minor league free agent on Dec. 1, 2016

2016: With AA Trenton hit .202 (46x228) with 25 runs, 11 doubles, 4 home runs and 18 RBI in 68 games...made 56 starts at catcher and 6 starts at first base...on 7-day disabled list April 7-22 with a right oblique strain.

**PERSONAL:** Sebastian Valle...pronounced VAH-yeh...has one daughter, Ivanna...originally signed by Philadelphia as a non-drafted free agent on Oct. 10, 2006...played for Mexico in 2013 World Baseball Classic (1x3, R)...appeared in the 2011 All-Star Futures Game.

2007: Made professional debut with DSL Phillies, hitting .284 (50x176) with 29 runs, 13 doubles, 2 home runs and 25 RBI with a .398 on-base mark in 54 games...2008: Hit .281 (47x167) with 27 runs, 15 doubles, 2 home runs and 18 RBI in 48 games with GCL Phillies...played for Los Mochis of Mexican Winter League...2009: Split season between Lakewood and Short-A Williamsport, combining to hit .269 (94x349) with 41 runs, 27 doubles, 6 triples, 7 home runs and 55 RBI in 95 games...hit .307 (59x192) with 25 runs, 15 doubles, 5 triples, 6 home runs and 40 RBI for Crosscutters earning a spot on New York-Penn League Mid-Season All-Star team...finished 3rd in NYPL in slugging (.531) and 5th in batting...transferred to Lakewood on Sept. 3...hit .238 (5x21) with 1 home run and 5 RBI in six SAL playoff games...following the season, appeared in 52 games for Los Mochis of the MWL...2010: Spent season with A Lakewood, hitting .255 (114x447) with 51 runs, 28 doubles, 16 home runs and 74 RBI in 117 games to earn South Atlantic League Post-Season All-Star honors...hit 3 home runs in seven postseason games to lead Lakewood to SAL Championship...ranked by Baseball America as Philadelphia's No. 6 prospect following the season...after season, played in 53 games for Los Mochis of the MWL...2011: In 91 games at A Clearwater, hit .284 (99x348) with 34 runs, 19 doubles, 5 home runs and 40 RBI...Florida State League Mid-Season and Postseason All-Star teams...played for World Team in 2011 All-Star Futures Game in Phoenix (1x2, R, 2B, RBI)...caught all 23 innings Clearwater's 2-1 loss on May 23 at Jupiter...following the season, ranked by Baseball America as Philadelphia's No. 3 prospect and "Best Defensive Catcher", as well as the FSL's No. 12 prospect...played in 32 games for Los Mochis of MWL...added to Philadelphia's 40-man roster Nov. 18...2012: Split season with Reading and Lehigh Valley, hitting .253 (98x388) with 38 runs, 15 doubles, 17 home runs and 58 RBI in 105 games...Eastern League Mid-Season All-Star...promoted to Lehigh Valley on Aug. 1...labeled by Baseball America as "Best Defensive Catcher" in Philadelphia organization...played for Los Mochis of MWL...2013: With Reading, hit .203 (72x354) with 38 runs, 15 doubles, 12 home runs and 41 RBI in 98 games...hit .304 (42x138) in 46 games for Los Mochis of MWL...DFA'd by Philadelphia on Dec. 18...2014: Split season between AA Reading and AAA Lehigh Valley and hit .238 (57x240) with 21 runs, 11 doubles, 5 home runs and 32 RBI in 75 games...began season with Reading and hit .257 (29x113) over three stints...combined to throw out 24-of-50 (48.0%) attempted base stealers...played for Los Mochis of MWL...signed by Pittsburgh as minor league free agent Nov. 18...2015: With AA Altoona, hitting .279 (69x247) with 27 runs, 21 doubles, 4 home runs and 26 RBI in 70 games...played in 37 games for Los Mochis of MWL.

#### VALLE'S PLAYING RECORD

YEAR	CLUB	AVG	G	AB	R	Н	TB	2B	3B	HR	RBI	SH	SF	HB	BB	S0	SB	CS	SLG	OBP
2007	DSL Phillies	.284	54	176	29	50	71	13	1	2	25	3	1	5	29	26	4	4	.403	.398
2008	GCL Phillies	.281	48	167	27	47	68	15	0	2	18	0	2	4	12	31	0	0	.407	.341
2009	Lakewood	.223	45	157	16	35	52	12	1	1	15	0	1	5	16	37	1	2	.331	.313
	Williamsport	.307	50	192	25	59	102	15	5	6	40	0	4	0	10	41	0	0	.531	.335
2010	Lakewood	.255	117	447	51	114	192	28	1	16	74	2	6	3	27	101	3	2	.430	.298
2011	Clearwater	.284	91	348	34	99	137	19	2	5	40	0	2	2	13	84	0	0	.394	.312
2012	Reading	.261	83	310	31	81	135	13	1	13	45	1	7	0	11	83	0	2	.435	.280
	Lehigh Valley	.218	22	78	7	17	31	2	0	4	13	0	2	0	2	31	0	1	.397	.232
2013	Reading	.203	98	354	38	72	127	15	2	12	41	3	2	1	19	88	1	1	.359	.245
2014	Reading	.257	37	113	4	29	36	4	0	1	10	1	1	0	5	19	0	0	.319	.286
	Lehigh Valley	.220	38	127	17	28	47	7	0	4	22	2	2	0	4	33	0	0	.370	.241
2015	Altoona	.279	70	247	27	69	102	21	0	4	26	3	0	1	22	56	1	2	.413	.341
2016	Trenton	.202	68	228	25	46	69	11	0	4	18	- 1	2	0	13	72	0	0	.303	.243
Minor	Lg Totals	.253	821	2944	331	746	1169	175	13	74	387	16	32	21	183	702	10	14	.397	.299

#### **PAT VENDITTE (61)**

**POSITION:** Switch-Handed Pitcher

AGE: 31, turns 32 June 30 BORN: 6-30-85 in Omaha, NE BATS: Right THROWS: Switch HEIGHT: 6-1 WEIGHT: 185

ML SERVICE: 1 year, 17 days

ACQUIRED: In trade from Toronto in exchange for a player to be named later, Aug. 6, 2016. 2016: Went 0-0 with a 5.73 ERA (14 ER, 22.0 IP) with 19 strikeouts in 15 combined relief appearances with Toronto and Seattle...went 0-0 with a 6.08 ERA (9 ER, 13.1 IP) with 12 strikeouts in 7 relief appearances with Seattle...made 5 relief appearances with AAA Tacoma, going 1-0 with a 1.08 ERA (1 ER, 8.1 IP) with 11 strikeouts...acquired from Toronto in exchange for a player to be named on Aug. 6...posted 5.19 ERA (5 ER, 8.2 IP) with 7 strikeouts and 4 walks in 8 relief appearances with Toronto...in 25 games, including 2 starts, with AAA Buffalo, was 2-1 with 4.37 ERA (17 ER, 35.0 IP) with 52 strikeouts.

PERSONAL: Patrick Michael Venditte...resides in Omaha, NE...attended Central High School (NE) and was named second team All-Nebraska, team MVP and a Lincoln Journal Star Academic All-Star in 2004...ambidextrous pitcher uses a six-finger glove with two thumb holes...is a natural right-hander, but has thrown with both arms since age 3... caused Professional Baseball Umpire Corporation (PBUC) to create new rule regarding ambidextrous pitchers on July 2, 2008, that states "a pitcher must visually indicate to the umpire, batter and runner(s) which way he will begin pitching to the batter"...graduated from Creighton University in 2008 (majored in Marketing)...All American honors from Baseball America and Collegiate Baseball in 2007...Missouri Valley Conference Tournament "Most Outstanding Player" and Collegiate Baseball's national "Player of the Week" after leading Creighton to its first-ever Tournament title in 2007...selected by New York-AL in 45th round of 2007 MLB First Year Players Draft but did not sign.

2008: Went 1-0 with 0.83 ERA (3 ER, 32.2 IP) in 30 relief games with A Staten Island, converting all 23 save opps...led league in saves and was 2nd in games...named to New York-Penn League Midseason All-Star team...MiLB's "Best Short-Season Reliever of the Year" at close of season...2009: Combined to go 4-2 with 22 saves and a 1.87 ERA (14 ER, 67.1 IP) with 87 strikeouts in 49 relief appearances with A Charleston and A Tampa...named to South Atlantic League's Midseason All-Star team...promoted to Tampa on June 27...went 2-0 with 2 saves and a 2.21 ERA (9 ER, 36.2 IP) in 21 outings... made 5 postseason relief appearances for Florida State League champions...appeared in 7 games for Zulia of Venezuelan Winter League...2010: Was 5-2 with 6 saves and 1.93 ERA (16 ER, 74.2 IP) in 49 relief appearances with A Tampa and AA Trenton...struck out a career-high 89 batters (10.73 K/9.0)...with A Tampa, went 4-1 with a 1.73 ERA (14 ER, 72.2 IP) in 41 games...ranked 2nd in opponents average (.187) and 4th in K/9.0 (10.53)...promoted to AA Trenton on Sept. 1...2011: Spent entire season with AA Trenton and went 3-7 with 3.40 ERA (34 ER, 90.0 IP) in 51 relief appearances...career highs in strikeouts (88) and innings (90.0)...had 10 game, 21.0 scoreless innings streak from May 5 to June 3...after season, made 32 relief appearances for Mexicali of the Mexican Pacific Winter League and went 3-1 with a 2.34 ERA (11 ER, 42.1 IP)...2012: Missed most of season after going on disabled list April 30 with a right shoulder strain...made 7 relief appearances with AAA Scranton/Wilkes-Barre and was 1-1 with 2.77 ERA (4 ER, 13.0 IP)...2013: Began season on disabled list after having surgery to repair right labrum...9game rehab assignment with the Yankees 2 affiliates in Gulf Coast League and was 0-1 with 3.65 ERA (5 ER, 12.1 IP)...reinstated from DL on Aug. 3 and assigned to A Tampa... promoted to AA Trenton on Aug. 13 and went 1-2 with 3.97 ERA (5 ER, 11.1 IP) in 8 relief outings...made 3 playoff appearances for Trenton, including 1.2 perfect innings on Sept. 12 at Harrisburg in clinching game...pitched for Mochis of the MPWL...prior to season, made 4 scoreless relief appearances for Italy in World Baseball Classic...2014: Began season with AA Trenton and went 0-1 with 1 save and 0.82 ERA (2 ER, 22.0 IP) in 15 relief appearances...was promoted to AAA Scranton/Wilkes-Barre on May 17 and went 2-5 with a 3.36 ERA in 26 games, including 2 starts...2015: Combined 2-2 with 2.83 ERA (23 ER, 73.1 IP) in 52 appearances/1 GS with Oakland, AAA Nashville and A Stockton... MLB debut with Oakland on June 5, 2015 at Boston (2.0,1,0,0,0,1)...went 2-2 with a 4.40 ERA (14 ER, 28.2 IP) in 26 relief appearances in two stints with Oakland...first switchpitcher to appear in MLB game since Greg Harris (Sept. 28, 1995)...first full-time switchpitcher in modern era (since 1900)...on 15-day disabled list on June 11 with strained right shoulder...went 1-0 with 1.55 ERA (7 ER, 40.2 IP) in 23 games with AAA Nashville.

#### VENDITTE's PLAYING RECORD

YEAR	CLUB	W-L	ERA	G	GS	CG	SH0	SV	IP	Н	R	ER	HR	HB	BB	S0	WP	BK
2008	Staten Island	1-0	0.83	30	0	0	0	23	32.2	13	5	3	2	0	10	42	1	0
2009	Charleston	2-2	1.47	28	0	0	0	20	30.2	24	8	5	1	0	2	40	0	0
	Tampa	2-0	2.21	21	0	0	0	2	36.2	37	11	9	1	0	9	47	0	0
2010	Tampa	4-1	1.73	41	0	0	0	6	72.2	49	17	14	2	2	14	85	0	0
	Trenton	1-1	9.00	2	0	0	0	0	2.0	4	2	2	0	0	1	4	0	0
2011	Trenton	3-7	3.40	51	0	0	0	0	90.0	80	37	34	7	3	31	88	5	1
2012	Scranton/Wilkes-Bar	re 1-1	2.77	7	0	0	0	0	13.0	11	4	4	1	1	6	12	0	0
2013	GCL Yankees 2	0-0	2.84	4	2	0	0	0	6.1	3	2	2	0	0	0	8	0	0
	GCL Yankees 1	0-1	4.50	5	4	0	0	0	6.0	9	5	3	0	0	1	5	1	0
	Tampa	0-1	1.80	4	0	0	0	0	5.0	2	1	1	0	1	4	4	1	0
	Trenton	1-2	3.97	8	0	0	0	0	11.1	13	5	5	1	0	3	13	1	1
2014	Trenton	0-1	0.82	15	0	0	0	1	22.0	11	3	2	2	0	5	30	0	0
	Scranton/Wilkes-Bar	re 2-5	3.36	26	2	0	0	0	56.1	54	21	21	4	1	17	53	3	2
2015	Nashville	1-0	1.55	23	1	0	0	0	40.2	27	8	7	2	2	15	40	1	2
	OAKLAND	2-2	4.40	26	0	0	0	0	28.2	22	14	14	3	0	12	23	0	0
	Stockton	0-0	4.50	3	0	0	0	0	4.0	3	2	2	2	0	0	5	0	0
2016	Buffalo	2-1	4.37	25	2	0	0	0	35.0	39	17	17	3	3	13	52	0	0
	TORONTO	0-0	5.19	8	0	0	0	0	8.2	11	8	5	1	1	4	7	0	0
	Tacoma	1-0	1.08	5	0	0	0	0	8.1	7	1	1	0	0	3	11	0	0
	SEATTLE	0-0	6.08	7	0	0	0	0	13.1	13	10	9	4	1	7	12	0	0
Minor	Lg Totals	21-23	2.51	298	11	0	0	52	472.2	386	149	132	28	13	134	539	13	6
ML To	tals	2-2	4.97	41	0	0	0	0	50.2	46	32	28	8	2	23	42	0	0

#### **KYLE WALDROP (44)**

**POSITION:** Outfielder

AGE: 25 BORN: 11-26-91 in Fort Myers, FL

BATS: Left THROWS: Left HEIGHT: 6-2 WEIGHT: 216

ML SERVICE: 44 days

ACQUIRED: Signed as a minor league free agent on Dec. 20, 2016

2016: Hit .227 (5x22) with 1 run, 1 double and 1 RBI in 15 games with the Reds...pinch hit and singled off Blake Treinen for his first Major League hit on June 4 vs. Washington... made his first career ML start (left field) on June 14 at Atlanta...designated for assignment Sept. 2...cleared waivers and outrighted to Louisville on Sept. 4...in 96 games with Louisville, hit .252 (82x325) with 37 runs, 21 doubles, 5 home runs and 27 RBI.

**PERSONAL:** Graduated from Riverdale (FL) HS in 2010...selected by Cincinnati in the 12th round of the 2010 MLB First-Year Player Draft...signed by Reds scout Greg Zunino.

2010: Made his pro debut with AZL Reds, batting .214 (6x28) with 1 run, 1 double and 1 RBI in 7 games...2011: Appeared in 68 games with rookie-level Billings, where he hit .273 (76x278) with 38 runs, 22 doubles, 9 triples, 5 home runs and 29 RBI...2012; Spent the season with A Dayton...hit .284 (118x416) with 59 runs, 21 doubles, 6 triples, 8 home runs and 50 RBI in 117 games...Midwest League Player of the Week (5/23-5/29)...2013: Batted .258 (130x504) with 66 runs, 32 doubles, 4 triples, 21 home runs, 54 RBI and 20 steals in 129 games with advanced-A Bakersfield...his 21 home runs ranked 2nd among all Reds minor leaguers...hit safely in 14 consecutive games, July 26-Aug. 10, batting .370 (20x54) with 11 runs, 4 doubles, 6 home runs and 14 RBI...2014: Named Cincinnati's Minor League Hitter of the Year...MVP for the Cal League All-Star Game... Southern League Player of the Week (8/18-24)...began the season at advanced-A Bakersfield, where he hit .359 (92x256) with 54 runs, 20 doubles, 1 triple, 6 home runs, 32 RBI and 11 steals in 65 games...promoted to AA Pensacola on June 18...in 66 games with Pensacola, hit .315 (73x232) with 27 runs, 17 doubles, 3 triples, 8 home runs and 35 RBI... hit .300 (24x80) in 19 games in the Arizona Fall League...named to the AFL Rising Stars Team...added to the Reds 40-man roster on Nov. 20....2015: Attended his first ML spring training camp...began the season with AA Pensacola, where he hit .277 (67x242) with 21 runs, 13 doubles, 3 triples, 6 home runs and 31 RBI in 67 games...Southern League All-Star and Home Run Derby participant...promoted to AAA Louisville on June 24...started in right field for Team USA in the Futures Game, going 1-for-4 with 1 run... recalled by Cincinnati on July 31...made his ML debut as a pinch hitter on Aug. 2 vs. Pittsburgh...optioned to Louisville on Aug. 4, where he finished the season, batting .185 (38x205) with 8 runs. 6 doubles, 1 home run and 13 RBI in 55 games.

#### WALDROP'S PLAYING RECORD

YEAR	CLUB	AVG	G	AB	R	Н	TB	2B	3B	HR	RBI	SH	SF	HB	BB	S0	SB	CS	SLG	OBP
2010	AZL Reds	.214	7	28	1	6	7	1	0	0	1	0	0	0	1	9	0	0	.241	.250
2011	Billings	.273	68	278	38	76	131	22	9	5	29	1	1	3	10	65	4	4	.305	.471
2012	Dayton	.284	117	416	59	118	175	21	6	8	50	7	4	4	38	77	10	6	.346	.421
2013	Bakersfield	.258	129	504	66	130	233	32	4	21	54	0	2	2	32	121	20	8	.304	.462
2014	Bakersfield	.359	65	256	54	92	132	20	1	6	32	2	5	3	22	56	11	2	.409	.516
	Pensacola	.315	66	232	27	73	120	17	3	8	35	1	2	0	17	44	3	4	.359	.517
2015	Pensacola	.277	67	242	21	67	104	13	3	6	31	0	3	2	12	61	2	2	.313	.430
	Louisville	.185	55	205	8	38	47	6	0	1	13	0	1	0	7	54	0	1	.211	.229
	CINCINNATI	.000	1	1	0	0	0	0	0	0	0	0	0	0	0	1	0	0	.000	.000
2016	Louisville	.252	96	325	37	82	118	21	0	5	27	0	4	4	20	58	4	2	.300	.363
	CINCINNATI	.227	15	22	1	5	6	1	0	0	1	0	0	0	1	5	0	1	.261	.273
Minor	Lg Totals	.274	670	2486	311	682	1067	153	26	60	272	11	22	18	159	545	54	29	.320	.429
ML To	tals	.217	16	23	1	5	6	- 1	0	0	1	0	0	0	1	6	0	1	.250	.261

#### **RYAN WEBER (59)**

**POSITION: Right-Handed Pitcher** 

**AGE:** 26, turns 27 Aug. 12 **BORN:** 8-12-90 in St. Petersburg, FL **BATS:** Right **THROWS:** Right **HEIGHT:** 6-1 **WEIGHT:** 180

ML SERVICE: 0 years, 97 days

ACQUIRED: Claimed off waivers from Atlanta on Nov. 2, 2016

2016: Was 1-1 with a 5.45 ERA (22 ER, 36.1 IP) in 16 games (2 starts) with Atlanta, striking out 23...in 26 games, including 5 starts, with AAA Gwinnett last season, Weber was 2-3 with a 2.76 ERA (19 ER, 62.0 IP) with 41 strikeouts and 14 walks.

**PERSONAL:** James Ryan Weber...resides in St. Petersburg, FL...attended St. Petersburg College (FL) for one year...starred at Clearwater Central Catholic (FL) HS...selected by Atlanta in 22nd round of 2009 MLB First-Year Player Draft; signed by Buddy Hernandez.

2009: Pro debut with GCL Braves, posting 1.74 ERA (2 ER, 10.1 IP) in 7 games...2010: Promoted to Rome after going 3-2 with a 2.81 ERA at R Danville...first professional win on June 23 at Princeton...2011: Began season in Rome and moved to Lynchburg on April 21...had two stints on DL (6/6-7/8; 7/23-end)...2012: Had 4.91 ERA in 35 games (16 starts) between A Rome and High-A Lynchburg...Rome Braves Pitcher of the Month for June (3-2, 3.41 ERA, 29.0 IP, 23 K)...2013: Began with High-A Lynchburg...team-leading 5.40 K/BB (81 K/15 BB)...2014: Appeared in 32 games with AA Mississippi...in 19 relief games, posted 2-0 record and 2.11 ERA in 42.2 innings...as starter was 3-6 with 6.25 ERA in 13 starts...on DL. Aug. 18-end of season with right elbow strain...2015; Selected to Majors Sept. 8 after splitting season with AA Mississippi and AAA Gwinnett...made five starts for Atlanta, going 0-3 with 4.76 ERA (15 ER, 28.1 IP)...MLB debut in start on Sept. 8 at Philadelphia, taking loss (6.0 IP, 4 H, 2 R, 1 ER, BB, 2 K)...struck out career-best 10 on Oct. 1 vs. Washington...began year with AA Mississippi before move to AAA Gwinnett for one start on May 17, then returned to AAA for good on May 27...was a combined 6-5 with a 2.35 ERA in 38 games, nine starts...began year in bullpen for Mississippi before making three starts...made six starts at Gwinnett, going 3-2 with a 3.03 ERA (10 ER, 29.2 IP).

#### WEBER'S PLAYING RECORD

YEAR	CLUB	W-L	ERA	G	GS	CG	SH0	SV	IP	Н	R	ER	HR	HB	BB	S0	WP	BK
2009	GCL Braves	0-0	1.74	7	0	0	0	2	10.1	8	2	2	0	0	0	13	0	0
2010	Rome	2-5	5.13	18	6	0	0	0	59.2	74	45	34	5	2	14	39	2	0
	Danville	3-2	2.81	8	6	0	0	0	41.2	32	14	13	4	3	3	36	1	0
2011	Rome	2-0	2.68	13	6	0	0	2	43.2	36	15	13	2	4	8	32	1	2
	Lynchburg	0-0	3.00	2	0	0	0	0	6.0	6	2	2	0	0	3	3	0	0
2012	Rome	5-5	5.88	16	11	0	0	0	72.0	86	52	47	4	4	16	54	0	0
	Lynchburg	2-4	3.38	19	5	0	0	2	45.1	50	20	17	1	3	7	40	1	0
2013	Lynchburg	6-5	3.84	22	15	1	0	0	93.2	90	50	40	6	11	15	81	0	0
	GCL Braves	0-1	12.00	2	1	0	0	0	3.0	5	4	4	1	0	0	2	1	0
2014	Mississippi	5-6	4.54	32	13	0	0	0	101.0	129	59	51	7	1	16	62	1	2
2015	Mississippi	0-2	2.73	11	3	0	0	1	26.1	23	8	8	1	0	1	24	0	0
	Gwinnett	6-3	2.21	27	6	0	0	3	73.1	60	18	18	7	3	9	35	2	0
	ATLANTA	0-3	4.76	5	5	0	0	0	28.1	25	15	15	3	2	6	19	0	0
2016	Gwinnett	2-3	2.76	26	5	0	0	1	62.0	65	21	19	1	4	14	41	4	0
	atlanta	1-1	5.45	16	2	0	0	0	36.1	46	22	22	7	2	5	23	1	0
Minor	Lg Totals	33-36	3.78	203	77	1	0	11	638.0	664	310	268	39	35	106	462	13	4
ML To	tals	1-4	5.15	21	7	0	0	0	64.2	71	37	37	10	4	11	42	1	0

# 2017 SEATTLE MARINERS NON-ROSTER INVITEES (21)

			1	נ נ	)							1	)	1								
9	PITCHERS (13)	B-T	보	W	DOB	BIRTHPLACE	RESIDENCE	2016 CLUB	CLASS	M-L	ERA	9	GS C	CG SV	_	Ы	H	EB	BB	SO	MLS	
48	ARO, Jonathan	R-R	0-9	235	10/10/1990	La Vega, DR	La Vega, DR	Tacoma	AAA B	3-2	2.48	24		-00	36.	1.0		000	10	25	0.045	
26	BERGMAN, Christian	R-R	1-9	195	05/04/1988	Glendale, CA	The Woodlands, TX	COLORADO	MLB		8.39	- 12	- 5		24.2	121	24.	23.5	- 9 5	329	2.075	
41	HAGADONE, NICK	크	9-2	230	01/01/1986	Sandpoint, ID	Auburn, WA	NONE	£ ;	3 1	3 :	2	2	• ! • !	5			- 1	4 :	3 1		
42	KIEKHEFER, Dean	궄	0-9	175	06/07/1989	Louisville, KY	LaGrange, KY	Memphis	AAA	6-1	2.08	58	0 0	0 0	34.		00 5	ω 5	w r	7	0.084	
94	MACHI, Jean	R-R	0-9	235	02/01/1982	El Tigre, VZ	Carabobo, VZ	lowa	A S	2-1	3.68	202	00	0 - 1	23 2			123	6	56	2.154	
22	MARTIN, Cody	R-R	6-3	230	09/04/1989	Dos Palos, CA	Dos Palos, CA	Sacramento Tacoma	& &	2-2 10-7	3.62	22 58	200	0 0 0	32. 114.		9 48	46 13	33 00	27 114	0.115	
74	M00RE, Andrew	R-R	0-9	195	06/02/1994	Springfield, 0R	Eugene, OR	SEATTLE Bakersfield	MLB High-A	3-1	3.86	66	2 6	00	5. 5.				9 2	15	0.000	_
35	OWINGS, Micah POVSE, Max	R-R R-R	6-5	220	09/28/1982 08/23/1993	Gainesville, GA Raleigh, NC	Dahlonega, GA Cary, NC	Jackson York Carolina	AA IND High-A	9-3 7-6 5-5	3.16 4.30 3.71	19 12 15	0 0 1 1	- 0 0	108.1 106.2 87.1	112 12 108 1 89		38 36 36	18 17	8 5 6	5.035	
75	TAGO, Peter	8-8 0	6-3	215	07/05/1992	Harbor City, CA	Phoenix, AZ	Mississippi Birmingham	AA A	6-4	4.37	38	=00	0 0 0	70.		32 22	23	33	78 48	0.000	
61	VENDITTE, Pat	R-S	6-1	185		Omaha, NE	Omaha, NE	Buffalo	<b>*</b>	c	4.37	52	n < <	- 0 0	5 K, o					25 2	1.017	
								Tacoma	AAA MID	2 2 3	1.08	0 20 1	000		o co c					- = 5		
29	WEBER, Ryan	R-R	6-1	180	08/12/1990	St. Petersburg, FL	St. Petersburg, FL	Gwinnnett ATLANTA	MLB AAA	2-3	2.76	26 16	2 22	000	36.5	.0	222	19 22	14	23 41	0.097	
2	CATCHERS (5)	B-T	보	W	D0B	BIRTHPLACE	RESIDENCE	2016 CLUB	CLASS	AVG	5	AB	~	Ŧ	2B	3B	£	18 18	BB SO	O SB	MLS	
10	ASHLEY, Nevin	R-R	1-9	215	08/14/1984	Vincennes, IN	Evansville, IN	Las Vegas Round Book	AAA	100	94	167	26	40	010	0 0		78		25	0.027	
71	BARON, Steven	R-R	0-9	205	12/07/1990	Miami, FL	Miami, FL	Jackson	{ { {	780	99	232	32 0	- 65	0 / 0	o c					0.027	
72	LITTLEW00D, Marcus	S-R	6-3	194	03/18/1992	Salt Lake City, UT	American Fork, UT	Jackson	{ { {	307	- 29	192	78 -	29 -	22.0	000	000	- 23 -		0 - 0	0.000	_
73	MARLETTE, Tyler	R-R	5-11	195	01/23/1993	Oviedo, FL	Oviedo, FL	Bakersfield	High-A	273	83 5	326	- 45	- 89	21.0	o – c			30,7	82 5	0.000	_
54	VALLE, Sebastian	R-R	6-1	205	07/24/1990	Los Mochis, Mexico	Los Mochis, Mexico	Trenton	{≱	202	2 89	228	22	46	7 =	0	- 4	. 8		. 5	0.000	_
NO.	INFIELDERS (1)	B-T	보	W	D0B	BIRTHPLACE	RESIDENCE	2016 CLUB	CLASS	AVG	9	AB	8	Ξ	28	3B	H H	RBI	BB S	SO SB	MLS	
13	SMITH, Tyler	R-R	0-9	195	07/01/1991	Long Beach, CA	Thousand Oaks, CA	Tacoma	AAA	.268	114	392	42	105	20	0	co	37	20 6	9 89	0.000	_
9	OUTFIELDERS (2)	B-T	보	M	D0B	BIRTHPLACE	RESIDENCE	2016 CLUB	CLASS	AVG	5	AB	æ	Ξ	2B (	38	۳ ۳	RBI	BB S	SO SB	MLS	
6 4	O'NEILL, Tyler WALDROP, Kyle	R-R L-L	5-11 6-3	190	06/22/1995 11/26/1991	Burnaby, BC, Canada Ft Myers, FL	Maple Ridge, BC, Canada Ft. Myers, FL	Jackson Louisville CINCINNATI	AA AAA MLB	.293 .252 .227	130 96 15	492 325 22	37	144 82 5	26 1	4 0 0	24 5 0	27 1	62 15 20 5 1	150 12 58 4 5 0	0.000	

## 2017 SEATTLE MARINERS 40-MAN ROSTER

MLS	0.037	5.143	0.071	0.121	4.118	0.000 9.108	11.060	1.140	5.000	0.033	2.151	0.067	6.132	3.142	2.111	4.154 0.000 3.067	0.061	1.006
SO	92	76	153	2430	8228	4 e e e e e e e e e e e e e e e e e e e	122	~ eg-	147 87 4	965	132	- 4 9	373	n 07 60	-8544	.53 .53 .65	943	522 0 0 0 0 0
88	22	-50	3.5.5	9 ∕ ī	<u>0</u> 602/0	0550	14582	-9252	3463	338	15	19	- <del>2</del> 4	000	-886-	20682	37	-102-
æ	12	-20-	99	702	55050	0-77.	92.4	-940		385	222	- - -	220	104	00000	22 14 22	084	8 2 0 0 0
~	15	-5°	°~2	725	5525	248	344	-940	952	282	243	0 8 8	240	04	00000	103 103 26 26 26	084	00 - 00
Ξ	45	-4°	325	324	75 1 2 3	- 48 - 7 - 7	138	7892	218 95 4	323	445	<u> </u>	387	o-c	0/220	2 174 37 53	12	185000
₽	56.2	64.0	13.1	19.2 40.2 2.2 2.2	25.2 25.2 25.2	125.0	153.1 3.2	81.1 6.2 6.2	199.0 100.2 2.0	125.2	50.2	27.1 3.2	36.0	192	0.14.2 12.0 12.0 12.0	3.0 6.2 44.1 60.1	101.1	13.2 1.0 3.0 3.0 3.0
SV	90	വുട	000	4-0	0-0	0000	000	00-00	0000	000	000	0-0	000		000-0	000000	000	.00000
99	00	000	000	000	0000	0000	000	00000	0000	0-0	000	000	000	000	00000	00000	000	00000
es	00	000	400	000	0000	70-81	125	-042	-860	284	. <del>.</del> .	200	000		0004%	mogoo	- <u>∞</u> «	00
5	43	282	21.85	500	25.84	72482-	252	-452	- 65-	121	-=8	232	56	2-2	-4554	.er_848	- 20 %	325
ERA	1.91	2.81	5.23	3.20	4.35	25.28	3.60	0.00	4.12 3.93 13.50	3.29	3.73	2.63	3.00	21.60	030000	6.00 1.35 2.84 3.73	0.00 2.49	93.29 0.00 0.00
M-L	7-3	940	5-0	-6-6	100-0	20-80	0 4 0	000-1-0	0-0 16-12 0-0	13-5-2	- <del>4</del> 0	0-0-2-4	999	39-	2222	2-1-2-0-0-1	0-2-0-0-1	00000
CLASS		MLB Short-A	<u> </u>		00-0	P Kle	A P	AAA MLB AAA Rookie	-	200	0-0	4 4 14 14 14 16	MEB WEB	ž Š	AA AAA MLB AAA		Short-A AA AAA	- Kie
딩	₹	₹₹	ĕ₽₩	<b>\$</b> \$\$	WLB MLB MLB		S.M.A.	\$\$\$\$.	MLB MLB	<b>X</b>	₹	irre AA/	<u> </u>	B <sub>O</sub>	₹₹₽₹₄	W W W B B B B B B B B B B B B B B B B B	¥88	MLB MLB AA AA AA
2016 CLUB	Jackson	SEATTLE Fvere##	Visalia ARIZONA	Mobile Jackson SEATTIE	MINNNESOTA Oklahoma City LOS ANGELES-NL	AZL Dodgers Rancho Cucamonga Tacoma BALTIMORE Frederick #	Norfolk # SEATTLE Everett	lacoma SAN FRANCISCO Sacramento AZL Giants	SEATTLE Norfolk BALTIMORE	SEALILE Nashville	Tacoma	Scranton/Wilkes-B Staten Island	NEW YORK-AL OAKLAND	Bakersfield # AZL Mariners #	Jackson # Tacoma # SEATTLE Gwinnett Rome	GCL Braves ATLANTA TAMPA BAY Bakersfield SEATTLE	Everett # Mississippi Gwinnett	ATLANTA SEATTLE AZL Mariners # Jackson # Tacoma #
RESIDENCE	McKeesport, PA	Jupiter, FL	Rogersville, AL	Naguabo, PR	Temecula, CA	Waterford, MI Fort Worth, TX	Bellevue, WA	Scottsdale, AZ	Sendai City, Japan Miramar, FL	Weatherford, OK	Kirkland, WA	Gilbert, AZ	Phoenix, AZ	Scottsdale, AZ	Jackson, MO	Dallas, TX Tatui, Sao Paulo, Brazil San Diego, CA	Kissimmee, FL	Monee, IL
BIRTHPLACE	McKeesport, PA	Falmouth, MA	Panama City Beach, FL	Humacao, PR	Santa Rosa, CA	Pontiac, MI Penjamillo, Mexico	Valencia, VZ	Palm Bay, FL	Tokyo, Japan Havana, Cuba	Clinton, OK	Ladner, BC, Canada	Gilbert, AZ	Oak Lawn, IL	New Milford, CT	Cape Girardeau, MO	Little Rock, AR Sao Paulo, Brazil Porway, CA	Stroudburgs, PA	Hazel Crest, IL
	1992	1986	1992	1994	1983	07s/26/1992 02/27/1986	1986	1988	1981	1991	1988	1991	1985	1985	1990	1989 1993 1986	1994	1990
DOB	09/08/1992	06/18/1986	07/04/1992	03/22/1994	10/21/1983	07s/26 02/27/	04/08/1986	04/10/1988	04/12/1981 01/10/1989	08/17/1991	11/06/1988	05/05/1991	08/29/1985	07/19/1985	09/03/1990	06/13/1989 01/07/1993 07/12/1986	01/31/1994	08/07/1990
M	200	217	192	165	212	190 205	225	195	210	172	220	235	220	190	190	190 210 185	225	190
토	5-11	9-9	6-9	6-3	6-2	6-0	6-3	6-3	6-3	6-2	6-4	6-2	6-2	6-3	5-11	6-3 6-0	6-2	6-3
B-T	R-R	R-R	굴	R-R	R-R	P-L R-R	R-R	R-R	R-R 1-1	크	굴	R-L	Ξ	R-R	R-R		R-R	R-R
NO. PITCHERS (22)	53 ALTAVILLA, Dan	31 CISHEK, Steve	62 CURTIS, Zac	39 DIAZ, Edwin	38 FIEN, Casey	68 FRY, Paul 49 GALLARDO, Yovani	34 HERNANDEZ, Følix	32 HESTON, Chris	18 IWAKUMA, Hisashi 37 MIRANDA, Ariel	60 OVERTON, Dillon	65 PAXTON, James	47 PAZOS, James	25 RZEPCZYNSKI, Marc	58 SCRIBNER, Evan	59 SIMMONS, Shae	33 SMYLY, Drew 40 VIERA, Thyago 50 VINCENT, Nick	63 WHALEN, Rob	55 ZYCH, Tony
		3	9	3	က	94	ŝ	က	$-\infty$		ťΟ	57	N)	2	Ω.	ω4₫	Ó	2

2	OATOHEDS (2)	F	E.	100	900	a digital a of	preintinor	ONE OF ID	000	9770	٠	9					2		8	8	9
5	CALUMENS (3)	D-0	Ē	Ä	- 1	DINITIFICACE	RESIDENCE	2010 CLUB	CLASS	AVG	5	AD	_	_	2D 3D	E C		8	8	8	MES
7	GOSEWISCH, Tuffy	R-R	5-11	200	08/17/1983	Freeport, IL	Phoenix, AZ	Reno	AA	.342	28	199	33	89	13	1 0			33	0 0	2.154
52	RUIZ, Carlos	R-R	5-10	215	01/22/1979	David, Chiriqui, Panama	David, Chiriqui, Panama	PHILADELPHIA	W W	.261	8 8 5	165	° 29°°	4 43 4	- 9 -				78 2	o m c	10.069
က	ZUNINO, Mike	R-R	6-2	220	03/25/1991	Cape Coral, FL	Gainesville, FL	LOS ANGELES-INL Tacoma SEATTLE	MLB MLB	.286 .207	79 55	280 164	47 16	34 80	7 (	0 17	31	35	69	000	2.165
8	INFIELDERS (9)	B-T	토	W	D0B	BIRTHPLACE	RESIDENCE	2016 CLUB	CLASS	AVG	5	AB	œ	Н 2	2B 3B	E E	RBI	88	S	SB	MLS
22	CANÓ, Robinson	Ľ.	0-9	212	10/22/1982	San Pedro de Macoris, DR	San Pedro de Macoris, DR	SEATTLE		.298	161	655 1	107	195	33	2 39	103	47	100	0 ;	11.153
٥	rheelway, Mike	5	0-0	66		Oriando, FL	Clianeston, SC	ARIZONA Tacoma	MLB	.000	9 8 %	9 105	805	- - - - - - - - - - - - - - - - - - -	_09	-0 %	- 0 2	8 6 5	0 c 5	-0-	0.030
21	MOTTER. Taylor	8-8	6-1	195	09/18/1989	West Palm Beach, Fl.	Palm Beach Gardens, FL	SEATTLE		385	8 2	13			1-1	0 0 0	46		92 2	0 6	0.049
i	O'MAILEY Shows	: 0		176		Dioblond MA	Sy And Dankon	TAMPA BAY		.188	33	888		12	. 60	1 5	0.00		19	0 4	1 000
S	U IWALLET, SITAWII	r-0	-6	6/1		ricilianu, wa	Overlailu Park, No	SEATTLE		.229	88	210		9 8	0 0	2 - 2	17		29 -	ი	1.032
28	PETERSON, D.J.	R-R	9-1	202	12/31/1991	Chandler, AZ	Mesa, AZ	Jackson Tacoma		.271	73	277	31	45	21 (	0 1 8	35		51	- 0	0.000
15	SEAGER, Kyle	۲. ۲.	0-9	210		Charlotte, NC	Salisbury, NC	SEATTLE		0.278	158	597			36	3 30			108	m 8	5.085
5 5 7	SEGURA, Jean VALENCIA, Danny	¥ &	5-10 6-2	207	03/1//1990	San Juan, DR Miami, FL	San Juan, DR Delray Beach, FL	AHIZUNA OAKLAND		.287	130	471			7 7 7 7 7	1 20			115	£ –	5.118
		:	1					Stockton #		.143	5	7			0	0			0	0	
8	V0GELBACH, Daniel	L-R	0-9	250	12/17/1992	Orlando, FL	Fort Myers, FL	lowa Tacoma		.318	88	305 154	29 29		18 7	2 16 0 7	32 84	55 42	34	00	0.021
								SEATTLE SFATTLE		.083	8	21.9		62 -	0 4	0 0 0	100		6	0 &	
	- 1				- 1						;			,		<u> </u>			:		
8	OUTFIELDERS (7)	B-T	토	M	D0B	BIRTHPLACE	RESIDENCE	2016 CLUB	CLASS	AVG	5	AB	æ	Ξ.	2B 3B	垩	EB	88	SO	SS	MLS
23	CRUZ, Nelson	8-8-	6-2	230	07/01/1980	Las Matas de Santa Cruz, DR	Las Matas de Santa Cruz, DR	SEATTLE	MLB	.287	155	589	96 1		. 22	1 43	3 105	62	159	2 4	9.082
-	Diodis, Salida		5	3			Hattacabulg, Mo	KANSAS CITY	MLB	.278	107	299			4		- 22	26	33	30	5.088
16	GAMEL, Ben	Ⅎ	2-11	187	05/17/1992	Neptune Beach, FL	Neptune Beach, FL	Scranton/Wilkes-Bar NEW YORK-AL	re AAA MLB	.308	116	483 8		149	36 0	900	51		94	0 0	0.042
17	HANIGEB Mitch	a-a	6.3	207	19/93/1000	Mountain View CA	Conto Clore CA	SEATTLE	MLB	200	27	197			2 2	0			15	0 <	0 048
2	, 1		9	504		Modification, CA	כמונמ כומומ, כס	Reno	₩¥	341	24.5	261			20.5	3 20.			62	+ co c	5
2	HEREDIA, Guillermo	R-L	5-10	180	01/31/1991	Matanzas, Cuba	North Lauderdale, FL	Jackson	AA A	293	3 22 4	202 138	39 27	60 63	7 2 9	- 2 -	2 3 3	38 2	32	0 64 65	0.054
,								SEATTLE	MLB	.250	42	92		23	د د د	. 0			5 5	- 5	į
8	MARTIN, Leonys POWELL, Boog	# J	6-2 5-10	200 185	03/06/1988	Villa Clara, Cuba Irvine, CA	Weston, FL Irvine, CA	SEATTLE Tacoma	MLB	.247	143	518 248		128 67	17	3 15			149 42	10	4.078
		MANAGED: Co	Coott Car	0/ oie/c	COACHES	is (0) COACHES: Banch: Tim Bogar (27) Hit	ting: Edgar Martinez (11)	Ditching: Mal Stottlar	mire (30) 3	Cooch.	Manny	Acts (1	1 1B C	. doch.	2) 1000	alachuc	(13)				

MANAGER: Soott Servais (9), COACHES: Bench: Tim Bogar (27), Hitting: Edgar Martinez (11), Pitching: Mel Stottlemyre (30), 38 Coach: Manny Acta (14), 18 Coach: Casey Candaele (43),
Bullpen Coach: Mike Hampton (46), Assistant Coach: Soott Brosius, Special Projects Coach: Chris Prieto (88), Bullpen Catcher: Fleming Baez (66)
HOME CLUBHOUSE MANAGER: Ryan Stiles ATHLETIC TRAINER: Rick Griffin ASSISTANT ATHLETIC TRAINERS: Rob Nodine, Matt Toth, Yoshihiro Nakazawa MEDICAL DIRECTOR: Dr. Edward Khaifayan TEAM PHYSICIAN: Dr. Mitchel Storey



## The #1 App for Live Mariners Baseball









## 2017 SEATTLE MARINERS 2016 IN REVIEW



Edwin Diaz was promoted to the Majors from Double-A Jackson and became a formidable presence in the Mariners bullpen.



#### **2016 MAJOR LEAGUE STANDINGS**

#### AMERICAN LEAGUE

#### **NATIONAL LEAGUE**

EAST	WON	LOST	PCT.	GB
BOSTON	93	69	.574	-
BALTIMORE*	89	73	.549	4
TORONTO*	89	73	.549	4
NEW YORK	84	78	.519	9
Tampa bay	68	94	.420	25
CENTRAL	WON	LOST	PCT.	GB
CLEVELAND	94	67	.584	
DETROIT	86	75	.534	8
KANSAS CITY	81	81	.500	13.5
CHICAGO	78	84	.481	16.5
MINNESOTA	59	103	.364	35.5
WEST	WON	LOST	PCT.	GB
TEXAS	95	67	.586	-
SEATTLE	86	76	.531	9
HOUSTON	84	78	.519	11
LOS ANGELES	74	88	.457	21
OAKLAND	69	93	.426	26
*Wild Card Team				

EAST	WON	LOST	PCT.	GB
WASHINGTON	95	67	.586	_
NEW YORK*	87	75	.537	8
MIAMI	79	82	.491	15.5
PHILADELPHIA	71	91	.438	24
ATLANTA	68	93	.422	26.5
CENTRAL	WON	LOST	PCT.	GB
CHICAGO	103	58	.640	-
ST. LOUIS	86	76	.531	17.5
PITTSBURGH	78	83	.484	25
MILWAUKEE	73	89	.451	30.5
CINCINNATI	68	94	.420	35.5
WEST	WON	LOST	PCT.	GB
LOS ANGELES	91	71	.562	-
SAN FRANCISCO*	87	75	.537	4
COLORADO	75	87	.463	1
ARIZONA	69	93	.426	22
SAN DIEGO	68	94	.420	23

#### 2016 DEPARTMENTAL LEADERS

#### **BATTING**

AMERICAN LEAGUE			NATIONAL	LEAGUE
J. Altuve, HOU	.338	Batting Average	DJ LeMahieu, COL	.348
M. Trout, LAA	123	Runs	K. Bryant, CHC	121
J. Altuve, HOU	216	Hits	J. Segura, ARI	203
M. Betts, BOS	359	Total Bases	N. Arenado, COL	352
D. Ortiz, BOS	48	Doubles	D. Murphy, WAS	47
A. Eaton, CWS	9	Triples	B. Crawford, SF	11
			C. Hernandez, PHI	11
			C. Owings, ARI	11
M. Trumbo, BAL	47	Home Runs	N. Arenado, COL	41
			C. Carter, MIL	41
D. Ortiz, BOS	127	RBI	N. Arenado, COL	133
E. Encarnacion, TOR	127			
R. Davis, CLE	43	Stolen Bases	J. Villar, MIL	62
D. Ortiz, BOS	.620	Slugging Pct.	D. Murphy, WAS	.595
M. Trout, LAA	.441	On Base Pct.	J. Votto, CIN	.434
D. Ortiz, BOS	1.021	OPS	D. Murphy, WAS	.985
J. Bradley Jr., BOS	29	Longest Batting Streak	F. Freeman, ATL	30

#### **PITCHING**

AMERICAN LEAGUE			NATIONAL	LEAGUE
R. Porcello, BOS	22	Wins	M. Scherzer, WAS	20
A. Sanchez, TOR	3.00	ERA	K. Hendricks, CHC	2.13
C. Sale, CWS	6	Complete Games	J. Cueto, SF	5
C. Kluber, CLE	2	Shutouts	C. Kershaw, LAD	3
Z. Britton, BAL	47	Saves	J. Familia, NYM	51
D. Price, BOS	230.0	Innings Pitched	M. Scherzer, WAS	228.1
J. Verlander, DET	254	Strikeouts	M. Scherzer, WAS	284
A. Sanchez, TOR	.882	Winning Percentage	J. Lester, CHC	.792

#### **AWARD WINNERS**

AMERICAN LEAGUE		NATIONAL LEAGUE
T. Francona, CLE	Manager	D. Roberts, LAD
M. Trout, LAA	MVP	K. Bryant, CHC
R. Porcello, BOS	Cy Young	M. Scherzer, WAS
M. Fulmer, DET	Rookie of the Year	C. Seager, LAD

#### **AMERICAN LEAGUE STATISTICS**

#### **2016 CLUB BATTING**

CLUB	AVG	G	AB	R	Н	TB	2B	3B	HR	RBI	BB	S0	SB	CS
BOSTON	.282	162	5670	878	1598	2615	343	25	208	836	558	1160	83	24
DETROIT	.267	161	5526	750	1476	2421	252	30	211	719	493	1303	58	29
TEXAS	.262	162	5525	765	1446	2394	257	23	215	746	436	1220	99	36
CLEVELAND	.262	161	5484	777	1435	2356	308	29	185	733	531	1246	134	31
KANSAS CITY	.261	162	5552	675	1450	2221	264	33	147	640	382	1224	121	35
LOS ANGELES	.260	162	5431	717	1410	2197	279	20	156	686	471	991	73	34
SEATTLE	.259	162	5583	768	1446	2400	251	17	223	735	506	1288	56	28
CHICAGO	.257	162	5550	686	1428	2275	277	33	168	656	455	1285	77	36
BALTIMORE	.256	162	5524	744	1413	2449	265	6	253	710	468	1324	19	13
NEW YORK	.252	162	5458	680	1378	2212	245	20	183	647	475	1188	72	22
MINNESOTA	.251	162	5618	722	1409	2367	288	35	200	690	513	1426	91	32
TORONTO	.248	162	5479	759	1358	2333	276	18	221	728	632	1362	54	24
HOUSTON	.247	162	5545	724	1367	2310	291	29	198	689	554	1452	102	44
OAKLAND	.246	162	5500	653	1352	2171	270	21	169	634	442	1145	50	23
Tampa bay	.243	162	5481	672	1333	2333	288	32	216	647	449	1482	60	37
TOTALS	.257	1214	82926	10970	21299	35054	4154	371	2953	10496	7365	19096	1149	448

#### **2016 CLUB PITCHING**

CLUB	W	L	ERA	G	CG	SH0	REL	SV	IP	Н	R	ER	HR	BB	S0
TORONTO	89	73	3.78	162	0	10	487	43	1459.1	1340	666	613	183	461	1314
CLEVELAND	94	67	3.84	161	5	11	504	37	1445.0	1330	676	617	186	461	1398
SEATTLE	86	76	4.00	162	2	8	477	49	1457.0	1410	707	647	213	460	1318
BOSTON	93	69	4.00	162	9	5	463	43	1439.2	1342	694	640	176	490	1362
HOUSTON	84	78	4.06	162	2	8	500	44	1468.0	1441	701	663	181	453	1396
CHICAGO	78	84	4.10	162	7	10	481	43	1446.2	1422	715	659	185	521	1270
NEW YORK	84	78	4.16	162	0	10	483	48	1428.1	1358	702	660	214	444	1393
TAMPA BAY	68	94	4.20	162	1	8	485	42	1426.1	1395	713	665	210	491	1357
KANSAS CITY	81	81	4.21	162	3	7	472	41	1440.0	1433	712	674	206	517	1287
BALTIMORE	89	73	4.22	162	1	9	444	54	1432.0	1408	715	671	183	545	1248
DETROIT	86	75	4.24	161	3	8	476	47	1428.0	1417	721	672	182	462	1232
LOS ANGELES	74	88	4.28	162	4	12	527	29	1421.1	1480	727	676	208	498	1136
TEXAS	95	67	4.37	162	1	6	479	56	1443.0	1441	757	700	201	534	1154
OAKLAND	69	93	4.51	162	2	7	492	42	1433.1	1459	761	718	185	464	1188
MINNESOTA	59	103	5.08	162	4	3	533	26	1443.0	1617	889	814	221	479	1191
TOTALS	1229	1199	4.20	2428	44	122	7303	644	21611.0	21293	10856	10089	2934	7280	19244

#### **2016 CLUB FIELDING**

CLUB	PCT	G	P0	Α	E	TC	DP	TP	PB
HOUSTON	.987	162	4404	1599	77	6080	135	0	18
DETROIT	.987	161	4284	1537	75	5896	148	0	5
BOSTON	.987	162	4319	1427	75	5821	139	0	37
BALTIMORE	.987	162	4296	1579	80	5955	165	0	4
TORONTO	.986	162	4378	1622	88	6088	144	0	29
NEW YORK	.985	162	4285	1536	86	5907	116	0	14
SEATTLE	.985	162	4371	1575	89	6035	158	0	11
CLEVELAND	.985	161	4335	1608	89	6032	126	0	12
KANSAS CITY	.984	162	4320	1526	94	5940	134	0	7
CHICAGO	.984	162	4340	1536	95	5971	148	3	8
TEXAS	.984	162	4329	1655	97	6081	190	0	11
OAKLAND	.984	162	4300	1630	97	6027	152	0	11
TAMPA BAY	.984	162	4279	1410	94	5783	129	0	13
LOS ANGELES	.983	162	4264	1483	97	5844	148	0	7
MINNESOTA	.979	162	4329	1610	126	6065	172	0	9
TOTALS	.985	1214	64833	23333	1359	89525	2204	3	196

#### **2016 TEAM BREAKDOWN**

							_				
CLUB	VS LHS	VS RHS	GRASS	ARTIF	DAY	NIGHT	1-RUN	X-INN	vs.N.L.	HOME	ROAD
BALTIMORE	23-23	66-50	80- 63	9-10	27-18	62-55	21-16	6- 2	14- 6	2,172,344	2,575,551
BOSTON	20-17	73-52	82-61	11-8	27-23	66-46	20-24	7- 4	14-6	2,955,434	2,615,524
CHICAGO	20-18	58-66	74-82	4- 2	25-30	53-54	23-29	8- 7	9-11	1,746,293	2,283,300
CLEVELAND	31-20	63-47	90- 64	4-3	27-27	67-40	28-21	6-6	13-7	1,591,667	2,128,323
DETROIT	25-22	61-53	81-72	5-3	33-27	53-48	26-17	5- 4	13-7	2,493,859	2,271,826
HOUSTON	27-26	57-52	82-74	2- 4	29-25	55-53	28-25	10-8	11-9	2,306,623	2,271,334
KANSAS CITY	21-22	60-59	79- 76	2- 5	23-19	58-62	23-25	7- 3	10-10	2,557,712	2,266,362
LOS ANGELES	21-22	53-66	69-86	5- 2	21-23	53-65	17-20	0- 4	9-11	3,016,142	2,322,769
MINNESOTA	21-25	38-78	57- 99	2- 4	20-38	39-65	15-29	6-10	8-12	1,942,313	2,215,948
NEW YORK	25-26	59-52	78- 65	6-13	26-27	58-51	24-12	4-3	8-12	3,063,405	2,506,196
OAKLAND	16-26	53-67	66- 90	3-3	24-35	45-58	25-28	6- 5	7-13	1,521,506	2,390,449
SEATTLE	24-34	62-42	83-73	3-3	28-24	58-52	30-30	9-8	13- 7	2,267,928	2,293,037
TAMPA BAY	18-26	50-68	26- 46	42-48	27-31	41-63	13-27	4-3	10-10	1,286,163	2,437,344
TEXAS	22-19	73-48	93-62	2- 5	24-23	71-44	36-11	6-6	13-7	2,710,402	2,232,432
TORONTO	24-20	65-53	38- 33	51-40	35-26	54-47	21-25	4- 9	13-7	3,392,099	2,435,293

#### **2016 MARINERS BATTING**

PLAYER	AVG	G	AB	R	Н	TB	2B	3B	HR	RBI	SH	SF	HP	BB	IBB	S0	SB	CS	GIDP	Е	SLG	OBP
Aoki,N	.283	118	417	63	118	162	24	4	4	28	5	1	9	34	0	45	7	9	9	1	.388	.349
Cano,R	.298	161	655	107	195	349	33	2	39	103	0	5	8	47	8	100	0	1	18	3	.533	.350
Clevenger,S	.221	22	68	7	15	21	3	0	1	7	0	0	0	8	0	14	0	0	3	2	.309	.303
Cruz,N	.287	155	589	96	169	327	27	- 1	43	105	0	7	9	62	5	159	2	0	15	1	.555	.360
Diaz,E	.000	49	1	0	0	0	0	0	0	0	0	0	0	0	0	0	0	0	0	0	.000	.000
Freeman,M	.385	13	13	- 1	5	6	1	0	0	1	0	0	0	0	0	2	0	0	1	0	.462	.385
Gamel,B	.200	27	40	8	8	13	2	0	1	5	2	0	0	5	0	15	0	0	0	0	.325	.289
Gutierrez,F	.246	98	248	33	61	112	9	0	14	39	0	3	3	29	0	85	1	0	6	0	.452	.329
Heredia,G	.250	45	92	12	23	29	3	0	1	12	1	0	2	12	0	15	1	1	1	1	.315	.349
Hernandez,F	.000	25	6	0	0	0	0	0	0	0	2	0	0	0	0	3	0	0	0	2	.000	.000
lannetta,C	.210	94	295	23	62	97	14	0	7	24	1	2	2	38	0	83	0	0	4	5	.329	.303
lwakuma,H	.000	33	2	0	0	0	0	0	0	0	1	0	0	0	0	1	0	0	0	0	.000	.000
Karns,N	.000	22	1	0	0	0	0	0	0	0	0	0	0	0	0	0	0	0	0	2	.000	.000
Lee,D	.253	104	292	33	74	125	9	0	14	49	0	0	5	20	2	74	0	0	8	2	.428	.312
Lind,A	.239	126	401	48	96	173	17	0	20	58	0	2	1	26	3	89	0	1	14	5	.431	.286
Marte,K	.259	119	437	55	113	141	21	2	1	33	3	6	2	18	0	84	11	5	10	21	.323	.287
Right	.279		294		82	41	13	- 1	1	21	3	3	1	14	0	50			5	0	.340	.311
Left	.217		143		31	100	8	1	0	12	0	3	1	4	0	34			5	0	.287	.238
Martin,L	.247	143	518	72	128	196	17	3	15	47	4	7	3	44	0	149	24	6	10	3	.378	.306
Miley,W	.143	19	7	1	1	1	0	0	0	0	0	0	0	0	0	1	0	0	0	0	.143	.143
O'Malley,S	.229	89	210	24	48	67	9	2	2	17	1	0	3	18	0	59	6	2	4	3	.319	.299
Right	.214		112		24	34	4	- 1	1	10	0	0	1	14	0	36			2	0	.295	.307
Left	.245		98		24	33	5	- 1	1	7	1	0	2	4	0	23			2	0	.347	.288
Paxton,J	.000	20	3	0	0	0	0	0	0	0	0	0	0	1	0	3	0	0	0	3	.000	.250
Peralta,J	.000	26	1	0	0	0	0	0	0	0	0	0	0	0	0	0	0	0	0	0	.000	.000
Robertson,D	.263	9	19	1	5	6	1	0	0	1	1	0	0	1	0	3	0	1	2	1	.316	.300
Romero,S	.235	9	17	1	4	5	1	0	0	3	0	1	0	1	0	4	0	0	0	1	.294	.263
Sardinas,L	.181	32	72	12	13	19	0	0	2	5	3	0	1	1	0	25	1	1	3	2	.264	.203
Right	.122		41		5	5	0	0	0	2	2	0	1	0	0	15			2	0	.122	.143
Left	.258		31		8	14	0	0	2	3	1	0	0	1	0	10			1	0	.452	.281
Seager,K	.278	158	597	89	166	298	36	3	30	99	0	2	8	69	10	108	3	1	18	22	.499	.359
Smith,S	.249	137	378	62	94	157	15	0	16	63	0	4	8	48	1	89	0	0	11	1	.415	.342
Sucre,J	.480	9	25	4	12	17	2	0	1	5	0	0	2	2	0	5	0	0	1	0	.680	.552
Taylor,C	.333	2	3	0	1	1	0	0	0	0	0	0	0	0	0	2	0	0	0	2	.333	.333
Vogelbach,D	.083	8	12	0	1	1	0	0	0	0	0	0	0	1	0	6	0	0	0	0	.083	.154
Zunino,M	.207	55	164	16	34	77	7	0	12	31	0	1	6	21	0	65	0	0	0	0	.470	.318
SEATTLE	.259	_	5583		_		251	17	223	735	24	41	72	506		1288	56	28	138	89	.430	.326
OPPONENTS			5573				273	23	213	679	23	36	55	460	30	1318	81	32	135	85	.425	.314
DH	.273	152	579	88	158	293	22	1_	37	105	0	9	9	60	4	156	2	0	10	0	.506	.346
PITCHERS	.045	11	22	1	1	1	0	0	0	0	1_	0	0	1	0	9	0	0	0	13	.045	.087

#### 2016 MARINERS PITCHING

PITCHEK	W-L	EKA	G	GS	UG	GF	SHU	SV	IP	н	K	EK	HK	HR	RR	IRR	SU	WP	RK	BAR
Altavilla,D	0-0	0.73	15	0	0	7	0	0	12.1	11	1	1	0	1	1	0	10	1	0	.244
Aro,J	0-0	0.00	1	0	0	0	0	0	0.2	1	0	0	0	0	1	0	0	0	0	.333
Benoit,J	1-1	5.18	26	0	0	2	0	0	24.1	20	16	14	4	1	15	1	28	1	0	.215
Caminero,A	1-1	3.66	18	0	0	2	0	0	19.2	21	14	8	3	1	11	1	18	1	0	.263
Cishek,S	4-6	2.81	62	0	0	40	0	25	64.0	44	21	20	8	4	21	2	76	4	0	.190
Diaz,E	0-4	2.79	49	0	0	23	0	18	51.2	45	16	16	5	3	15	2	88	6	1	.226
Guaipe,M	0-0	4.91	5	0	0	0	0	0	7.1	8	6	4	0	0	4	0	5	0	0	.276
Hernandez,F	11-8	3.82	25	25	0	0	0	0	153.1	138	76	65	19	10	65	0	122	6	0	.239
lwakuma,H	16-12	4.12	33	33	0	0	0	0	199.0	218	95	91	28	5	46	3	147	4	0	.282
Johnson,S	1-0	4.32	16	0	0	12	0	0	16.2	13	8	8	3	0	11	0	17	1	0	.206
Karns,N	6-2	5.15	22	15	0	2	0	1	94.1	95	55	54	11	3	45	1	101	5	1	.259
LeBlanc,W	3-0	4.50	11	8	0	3	0	1	50.0	52	27	25	14	0	9	0	41	0	0	.261
Martin,C	1-2	3.86	9	2	0	3	0	0	25.2	28	11	11	5	1	9	0	15	0	0	.298
Miley,W	7-8	4.98	19	19	1	0	1	0	112.0	117	62	62	18	3	34	1	82	5	2	.274
Miranda,A	5-2	3.54	11	10	0	_ 1	0	0	56.0	43	25	22	12	0	18	0	40	2	0	.214
Montgomery,M	3-4	2.34	32	2	0	13	0	0	61.2	49	18	16	3	6	18	2	54	5	0	.220
Nuno,V	1-1	3.53	55	1	0	14	0	0	58.2	67	23	23	11	2	11	2	51	0	2	.289
Parker,B	0-0	0.00	1	0	0	0	0	0	1.0	1	0	_0	0	0	1	0	0	0	0	.250
Paxton,J	6-7	3.79	20	20	0	0	0	0	121.0	134	62	51	9	1	24	3	117	5	0	.279
Peralta,J	1-0	5.40	26	0	0	5	0	0	23.1	24	14	14	7	0	7	0	28	0	0	.261
Roach,D	2-0	8.44	4	0	0	1	0	0	5.1	7	5	5	1	1	2	0	2	1	0	.292
Rollins,D	1-0	7.71	- 11	0	0	6	0	0	9.1	12	8	8	2	0	7	1	6	1	0	.300
Sampson,A	0-1	7.71	1	1	0	0	0	0	4.2	8	4	4	2	0	1	0	2	0	0	.400
Sardinas,L	0-0	0.00	1	0	0	1	0	0	1.0	0	0	0	0	0	0	0	0	0	0	.000
Scribner,E	0-0	0.00	12	0	0	0	0	0	14.0	5	0	0	0	1	2	1	15	0	0	.111
Storen,D	3-0	3.44	19	0	0	1	0	0	18.1	13	1	/	1	1	3	0	16	0	0	.191
Venditte,P	0-0	6.08	7	0	0	4	0	0	13.1	13	10	9	4	1	7	1	12	0	0	.265
Vincent,N	4-4	3.73	60	0	0	15	0	3	60.1	53	26	25	11	ı	15	5	65	0	U	.231
Walker,T	8-11	4.22	25	25	1	0	1	0	134.1	129	75	63	27	8	37	2	119	4	1	.247
Wieland,J	0-1	10.80	1	ı	0	0	0	0	5.0	9	6	6	1	0	0	0	3	0	0	.391
Wilhelmsen,T	0-1	3.60	29	0	0	2	0	1	25.0	22	10	10	4	0	10	0	17	0	0	.244
Zych,T	1-0	3.29	12	100	0	3	0	0	13.2	10	6	5	0	1	10	2	21	0	0	.208
SEATTLE OPPONENTS	86-76 76-86	4.00	162 162	162 162	3	160 159	6	49	1457.0 1453.1	1410	707 768	647 730	213	55 72	460 506		1318 1288	52 62	- /	.253 0.259
UFFUNENTS	10-00	4.32	102	102	3	109	ט	40	1400.1	1440	100	130	223	12	บบบ	29	1200	02	3	0.239

Stats are only for games played with Seattle

#### 2016 MARINERS FIELDING

#### PITCHER (32)

					''-	_,			
PLAYER	PCT	G	GS	P0	Α	Е	TC	DP	TP
Altavilla	1.000	15	0	0	1	0	1	0	0
Aro	-	1	0	0	0	0	0	0	0
Benoit	.750	26	0	1	2	1	4	0	0
Caminero	1.000	18	0	0	1	0	1	0	0
Cishek	.889	62	0	0	8	1	9	0	0
Diaz	1.000	49	0	2	1	0	3	0	0
Guaipe	-	5	0	0	0	0	0	0	0
Hernandez	.929	25	25	6	20	2	28	1	0
lwakuma	1.000	33	33	11	19	0	30	1	0
Johnson	1.000	16	0	1	1	0	2	0	0
Karns	.867	22	15	8	5	2	15	0	0
LeBlanc	1.000	11	8	2	2	0	4	0	0
Martin	1.000	9	2	0	2	0	2	0	0
Miley	1.000	19	19	2	13	0	15	0	0
Miranda	1.000	11	10	3	1	0	4	0	0
Montgomery	.750	32	2	3	3	2	8	0	0
Nuno	1.000	55	1	2	4	0	6	0	0
Parker	1.000	1	0	1	0	0	1	0	0
Paxton	.800	20	20	0	12	3	15	1	0
Peralta	1.000	26	0	1	2	0	3	0	0
Roach	-	4	0	0	0	0	0	0	0
Rollins	1.000	11	0	2	0	0	2	0	0
Sampson	1.000	1	1	1	1	0	2	0	0
Sardinas	1.000	1	0	0	1	0	1	0	0
Scribner	-	12	0	0	0	0	0	0	0
Storen	1.000	19	0	0	1	0	1	0	0
Venditte	1.000	7	0	0	3	0	3	1	0
Vincent	1.000	60	0	3	3	0	6	1	0
Walker	.952	25	25	6	14	1	21	0	0
Wieland	-	1	1	0	0	0	0	0	0
Wilhelmsen	1.000	29	0	0	1	0	1	0	0
Zych	.000	12	0	0	0	1	1	0	0

#### CATCHER (4)

PLATER	rui	u	นอ	ru	А		10	υr	ГD
Clevenger	.988	20	20	152	11	2	165	0	1
lannetta	.993	93	86	722	42	5	769	2	6
Sucre	1.000	9	8	59	2	0	61	0	1
Zunino	1.000	52	48	400	15	0	415	0	3

#### FIRST BASE (5)

PLAYER	PCT	G	GS	P0	Α	Е	TC	DP	TP
Lee	.997	84	70	554	28	2	584	68	0
Lind	.994	101	88	731	50	5	786	75	0
Romero	1.000	1	1	3	0	0	3	0	0
Sardinas	1.000	3	0	5	1	0	6	2	0
Vogelbach	1.000	4	3	20	1	0	21	3	0

#### **SECOND BASE (4)**

PLAYER	PCT	G	GS	P0	Α	Е	TC	DP	TP
Cano	.996	157	156	311	429	3	743	123	0
Freeman	1.000	5	2	8	7	0	15	3	0
O'Malley	.955	12	3	8	13	1	22	2	0
Sardinas	1.000	3	1	2	3	0	5	0	0

#### THIRD BASE (3)

PLATER	PUI	և	นอ	PU	A		16	יוע	<u>IP</u>	
O'Malley	1.000	7	3	5	6	0	11	0	0	
Sardinas	1.000	3	3	0	7	0	7	0	0	
Seager	.956	156	156	110	373	22	505	46	0	

#### **SHORTSTOP (5)**

PLAYER	PCT	G	GS	P0	Α	Е	TC	DP	TP
Freeman	1.000	2	1	2	2	0	4	0	0
Marte	.956	119	116	140	315	21	476	69	0
O'Malley	.985	36	29	45	85	2	132	19	0
Sardinas	.961	18	15	17	32	2	51	7	0
Taylor	.500	1	1	1	1	2	4	0	0

#### **OUTFIELD (11)**

PLAYER	PCT	G	GS	P0	Α	Ε	TC	DP	TP
Aoki	.995	113	102	188	5	1	194	2	0
Cruz	.987	48	48	76	2	1	79	- 1	0
Gamel	1.000	26	6	26	0	0	26	0	0
Gutierrez	1.000	70	55	105	1	0	106	0	0
Heredia	.986	43	18	66	3	1	70	- 1	0
Martin	.992	143	142	353	11	3	367	3	0
O'Malley	1.000	34	14	33	1	0	34	0	0
Robertson	.917	8	6	11	0	1	12	0	0
Romero	.900	8	3	8	1	1	10	0	0
Sardinas	-	1	- 1	0	0	0	0	0	0
Smith	.994	109	91	155	7	1	163	- 1	0

### 2016 LONGEST HITTING STREAKS Player GM Dates Stats K. Seager 14 6/28-7/15 .453/24x53, 10 R, 9 2B, 3 HR, 12 RBI, 5 BB R. Canó 13 5/1-14 .407/24x59, 11 R, 5 2B, 4 HR, 10 RBI

					20	16 P	inch	Hit	ters						
BATTER	В	AVG	PA	AB	R	Н	TB	2B	3B	HR	RBI	BB	S0	SLG	OBP
Aoki	L	.455	11	11	2	5	5	0	0	0	0	0	1	.455	.455
Clevenger	L	.000	2	2	0	0	0	0	0	0	0	0	0	.000	.000
Freeman	L	.333	3	3	1	1	2	1	0	0	0	0	0	.667	.333
Gamel	L	.000	3	2	0	0	0	0	0	0	0	1	- 1	.000	.333
Gutierrez	R	.200	35	30	2	6	8	2	0	0	4	4	12	.267	.286
Heredia	R	.250	5	4	1	1	1	0	0	0	0	1	0	.250	.400
Lee	R	.304	25	23	2	7	13	0	0	2	7	2	9	.565	.360
Lind	L	.143	23	21	2	3	7	1	0	1	3	2	12	.333	.217
Marte	S	.000	1	1	0	0	0	0	0	0	0	0	0	.000	.000
O'Malley	S	.222	9	9	0	2	2	0	0	0	2	0	2	.222	.222
Robertson	R	1.000	1	1	0	1	1	0	0	0	0	0	0	1.000	1.000
Romero	R	.500	4	4	1	2	3	1	0	0	1	0	- 1	.750	.500
Sardinas	S	.000	4	3	0	0	0	0	0	0	0	0	2	.000	.000
Smith	L	.214	33	28	6	6	10	1	0	1	2	5	- 11	.357	.333
Vogelbach	L	.000	4	3	0	0	0	0	0	0	0	1	- 1	.000	.250
Zunino	R	.000	3	2	0	0	0	0	0	0	0	1	2	.000	.333
TOTALS		.231	166	147	17	34	52	6	0	4	19	17	54	.354	.309

#### **SEATTLE MARINERS 2016 TEAM HIGHLIGHTS**

THE RECORD...completed 2016 season 86-76 (.531), finishing 2nd in American League West (9.0 games behind division winner Texas)...finished 3.0 games back of the American League Wild Card...registered 10 more wins than the 76-86 campaign in 2015...compiled a winning record in 2 of last 3 seasons...went 44-37 (.543) at home and 42-39 (.519) on the road...were 45-44 prior to the All-Star break and 41-32 following the break...posted a 25-18-9 record in series, including 9 sweeps...went 9-6 in rubber games to decide the outcome of a 3-game series...were 58-52 in night games and 28-24 during the day...when scoring first went 57-29 (.663)...were 75-8 (.904) when leading after 7 innings and 75-7 (.915) when leading after 8 innings...recorded 36 come-from-behind wins and suffered a loss in 35 games after holding a lead...season high winning streak was 8 games, Sept. 7-14...had a season-high 7-game losing streak May 30-June 5.

**AWARD SEASON...** the following Mariners earned awards during the 2016 season (postseason awards will be announced in the coming months):

- Seattle BBWAA Pitcher of the Year Felix Hernandez
- Seattle BBWAA Player of the Year Nelson Cruz
- Seattle BBWAA Pitcher of the Year Hisashi lwakuma
- Seattle BBWAA Player of the Year Robinson Canó
- Seattle BBWAA Unsung Hero Nelson Cruz
- American League All-Star Robinson Canó
- AL Player of the Week Robinson Canó (May 2-8)
- Heart and Hustle Award (nominee) Nelson Cruz
- Hank Aaron Award (nominee) Nelson Cruz
- Roberto Clemente Award (nominee) Robinson Canó
  - Marvin Miller Man of the Year (finalist) Nelson Cruz

**ROLLERCOASTER SEASON...**Seattle began the season 2-6 in the first 8 games of the season, including losing 5 straight at home...Seattle was 26-12 (.684) from April 13-May 25...were 8-19 (.296) from May 27-June 23...rebounded to go 30-19 (.612) from June 24-Aug. 20...were 4-12 (.250) from Aug. 21-Sept. 6... finished the season 16-8 (.667) in the final 24 games.

**MAKING THEM COUNT...**from the Dominican Summer League through the Majors Leagues, the Mariners and their affiliates played 928 games, including the minor league postseason, this season...of those 928 games, 927 had postseason implications or were postseason games.

SEPTEMBER SURGE...Seattle was 18-11 (.621) in September/October, tied for the 3rd-best winning percentage in MLB (also: Chicago-NL, Cleveland & New York-NL)...Seattle was 16-8 (.667) in final 24 games of season (since Sept. 7)...Seattle was 34-24 (.586) in its final 58 games of the season (since Aug. 2)...Seattle was 41-32 (.562) since the All-Star Break, the 4th-best winning percentage in AL and 7th-best in Majors.

RUNS, RUNS & MORE RUNS...the Mariners scored 4.74 runs per game, 3rd-best in the American League and 6th-best in the Majors...this was the highest-scoring season by a Mariners club since the 2007 club scored 4.90 runs per game...the 4.74 runs per game is the 12th-best in club history...Seattle scored 4.35 runs per game in April, 5.57 in May, 4.46 in June, 4.38 in July, 4.17 in August and 5.44 in September.

**THE HURLERS...** Seattle's pitching staff posted a 4.00 ERA (647 ER, 1457.0 IP) with 1,318 strikeouts during the 162-game season... the starters were 62-53 with a 4.25 ERA (441 ER, 934.2 IP) with 768 strikeouts, while the relievers were 24-23 with a 3.55 ERA (206 ER, 522.1 IP) with 550 strikeouts.

**BULLPEN BULLIES...** the Mariners bullpen struck out a club record 550 batters, passing the 2013 club which struck out 535... the 550 strikeouts rank 3rd among American League bullpens behind Houston (617) and New York-AL (578) and 6th in the Majors... **Edwin Diaz** led Mariners relievers with 88 strikeouts and **Steve Cishek** was second with 76...it is the 6th time in club history that the bullpen has features two relievers with 75+ strikeouts (also: 2014, 2013, 2001, 2000, 1995), last by Danny Farquhar (82) & Fernando Rodney (76) in 2014.

**THE FIELDING...** Seattle was T6th in the American League in fielding percentage (.985), making 89 errors in 6,035 total chances...the .985 fielding mark is T7th-best in club history...**Robinson Canó** led the club with a .996 (3 E, 743 TC) and was followed by **Norichika Aoki** (.995, 1 E, 194 TC) and **Seth Smith** (.994, 1 E, 163

TC)...Kyle Seager made a team-high 22 errors, but was tied for the American League lead among third basemen with 15 defensive runs saved (according to Fangraphs), along with Texas' Adrian Beltre.

SO CLOSE...the Mariners were 55-50 in 105 games decided by three runs or fewer this season, ranking T7th-most in the Majors and 3rd-most in the American League...Seattle had 37.0% of their games (60 of 162) decided by one run (30-30 overall) and 82 of 162 games (50.6%) decided by 1 or 2 runs (42-40 overall)...the 82 games decided by 2 runs or less was 7th in the Majors.

#### 2016 Opening Day Roster:

Pitchers (12): RH Joaquin Benoit, RH Steve Cishek, RH Felix Hernandez, RH Hisashi Iwakuma, RH Nathan Karns, LH Mike Montgomery, LH Vidal Nuno, LH Wade Miley, RH Joel Peralta, RH Nick Vincent, RH Taijuan Walker, RH Tony Zych

Catchers (2): Steve Clevenger, Chris lannetta

Infielders (6): Robinson Canó, Dae-Ho Lee, Adam Lind, Ketel Marte, Luis Sardinas, Kyle Seager

Outfielders (5): Norichika Aoki, Nelson Cruz, Franklin Gutierrez, Leonys Martin, Seth Smith

Disabled List (4): RH Ryan Cook (60), LH Charlie Furbush, RH Evan Scribner, C Jesus Sucre (60)

#### 2016 TEAM HIGHLIGHTS (Continued)

**JUST ONE...** the Mariners led the Majors in one-run games, going 30-30 in 60 one-run games... the 60 one-run games are a club record, passing the 2015 total of 57 and the 1993 total of 56... the 30 one-run victories were 2nd in the Majors behind Texas (36).

HOMER HAPPY...Seattle ranked 2nd in the American League and 3rd in the Majors with 223 home runs... the home run total is the 5th-most in club history behind the clubs from 1997 (264), 1996 (245), 1999 (244) and 1998 (234) and the most in the Safeco Field era...18 different Mariners hit a home run this season, including Nelson Cruz, Robinson Canó, Kyle Seager and Adam Lind who all hit 20+.

**HOME SWEET HOMER...** the Mariners set a club record with 116 home runs at Safeco Field this season, eclipsing the 2000 club that had 92... the 116 home runs at home are the 5th-most in club history behind the clubs from 1997 (131), 1999 (122), 1996 (121) and 1998 (117)... the 116 homers at home were T2nd-most in the Majors this season behind Baltimore (131) and tied with Colorado... Nelson Cruz and Robinson Canó led the club with 17 home runs at Safeco Field this season, following by Adam Lind (15).

CALLING FOR REINFORCEMENTS...from the start of the season through the end of May, the Mariners used only 5 starters (Hisashi Iwakuma, Felix Hernandez, Nathan Karns, Wade Miley and Taijuan Walker)...Seattle was the last American League team to use a 6th starter...from June through the end of the season, Seattle used 13 different starters (including the original 5 in the rotation).

LOTS OF PLAYERS...the Mariners have used 54 different players this season, the most in club history (previous: 51, 2015 & 1999), including a club record 32 different pitchers (previous 28: 2015 and 1999)... the 54 players used this season ranks ahead of 51 players used in 2015 and 1999, 49 players used in 2006 and 1996 and 48 players used in 2005, 2004, 1993 and 1992... of those 32 pitchers, 13 have made at least one start, the most since the 1999 club used 13 starters... 15 different rookies saw action and 6 players made their Major League debut with the Mariners (Dae-Ho Lee, Edwin Diaz, Adrian Sampson, Guillermo Heredia, Dan Altavilla, Daniel Vogelbach).

FOR STARTERS...Seattle used 13 different starters in 2016 (Felix Hernandez, Hisashi Iwakuma, Wade Miley, Taijuan Walker, Nathan Karns, James Paxton, Wade LeBlanc, Adrian Sampson, Vidal Nuño, Mike Montgomery, Ariel Miranda, Cody Martin & Joe Wieland)...marks the 8th season in club history to have 13 or more pitchers make a start (last: 1999, 13)...Seattle was one of 9 teams to use 13+ starters this season (also: Atlanta – 16, Los Angeles – AL – 15, Cincinnati – 15, Los Angeles – NL – 15, Oakland – 14, Pittsburgh – 14, San Diego – 14 & Miami – 13).

THAT STINGS...the Mariners placed 19 different players on the disabled list this season (20 different DL stints)... 19 different players on the DL is the most in single-season club history (previous: 16 – 2009, 2005 & 2000)...this included four members of the Opening Day starting rotation (Felix Hernandez, Wade Miley, Taijuan Walker and Nathan Karns)...two players spent the entire season on the 60-day disabled list (LHP Charlie Furbush and RHP Ryan Cook)...Seattle also lost centerfielder Leonys Martin for 14 games and shortstop Ketel Marte for 30 games.

HEART OF THE LINEUP...Robinson Canó, Kyle Seager and Nelson Cruz ranked among the American League leaders in various categories...in batting average, Canó ranked 13th (.298)...in home runs, Cruz was 2nd (43), Canó was 7th (39) and Seager is T22nd (18)...in RBI, Cruz (105) ranked 8th, Canó (103) was 11th & Seager was T16th (99)...all three had a slugging mark above .499, which ranks Cruz (.555), Canó (.533) and Seager (.499) at 3rd, 10th and 20th respectively.

**KEEP FIGHTING...**Seattle recorded its 8th walk-off win of the season on Sept. 21 vs. Toronto, their most walk-off wins in a single season since recording a club-record 13 walk-off victories in 2009...other seasons in club history with 8 walk-off wins: 1995, 1996, 2002, 2006 and 2007.

30-30-30...Nelson Cruz (43), Robinson Canó (39) & Kyle Seager (30) all hit 30 homers in 2016...the third time in club history that Seattle's had three, 30-home run guys...Nelson, Robinson & Kyle join Ken Griffey Jr.-56, Jay Buhner-40, Paul Sorrento-31 in 1997 & Griffey Jr.-49, Buhner-44, & Alex Rodriguez-36 in 1996.

**15x6...**the Mariners had 6 players record 15 or more home runs this season (**Nelson Cruz** - 43 HR, **Robinson Canó** - 39 HR, **Kyle Seager** - 30 HR, **Adam Lind** - 20 HR, **Seth Smith** - 16 HR & Leonys Martin - 15 HR)...marks the 5th single-season in club history that Seattle has had 6 or more players hit 15 home runs (also: 1997 - 7 players with 15+ home runs, 1999 - 6 players, 1998 - 6 players & 1996 - 6 players)... Dae-Ho Lee and Franklin Gutterrez each finished with 14 home runs this season.

HEY NOW YOU'RE AN ALL STAR...second baseman Robinson Canó was named to his 7th career All-Star Game (BB in only PA)...the 7 career All-Star Games are T5th-most among active players...it's his 6th Midsummer Classic appearance in last seven years...was also selected to the All-Star Game in 2006 and 2010-2014...participated in Home Run Derby, losing in first round to eventual winner Giancarlo Stanton.

STRIKEOUT KING...Felix Hernandez struck out the Angels' Rafael Ortega in the first inning on April 23 at Los Angeles for his 2,163rd career strikeout, passing Randy Johnson for the most strikeouts in club history.

**HE'S OUR LEADER...** on May 9 vs. Tampa Bay, **Felix Hernandez** earned his 146th career win, passing Jamie Moyer for the most wins in franchise history...Felix joined Colorado's Jorge De La Rosa as the only active pitchers that hold their respective club records for all-time wins and all-time strikeouts.

#### 2016 TEAM HIGHLIGHTS (Continued)

SC		DV	ININI	INI	00
30	חע	DI	HININ	и	us

	1	2	3	4	5	6	7	8	9	Х	Total
Mariners	97	84	72	106	85	89	98	81	41	15	768
Opponent	91	64	73	79	98	90	82	74	47	9	707

#### **HOME RUN BREAKDOWN**

RECORD BY HOME RUN	0	1	1	2		3	4	5		6	7	8
	13-	30	22-30	29-1	1 1	6-3	4-2	2-	0	0-0	0-0	0-0
HOME RUNS BY POSITION	Total	С	1B	2B	3B	SS	LF	CF	RF	DH	PH	Р
	223	21	30	38	30	4	15	16	28	37	4	0

Grand Slams (5): R. Canó, April 26 vs. HOU; S. Smith, July 4 vs. BAL & Sept. 13 at LAA; N. Cruz, July 23 at TOR; A. Lind, Sept. 7 vs. TEX Back-to-Back (6): Lee & Seager, 4th inn., June 10 vs. TEX; lannetta & Martin, 5th inn, June 23 at DET; Lind & Zunino, 6th inn, July 2 vs. BAL; Seager & Lee, 4th inn, July 6 at HOU; Zunino & Martin, 7th inn., Aug. 20 vs. MIL; Canó & Cruz, 3rd inn, Sept. 30 vs. OAK. Inside-the-Park (0): None

Pinch-Hit (4): Dae-Ho Lee, 2, April 13 vs. TEX & June 2 at SD; Adam Lind, July 18 vs. CWS; Seth Smith, Sept. 6 vs. TEX Leadoff (1): Norichika Aoki, May 28 vs. MIN

Game-Ending (6): Martin, May 25 vs. OAK; lannetta, May 11 vs. TB; Lee, April 13 vs. TEX; Lind, June 24 vs. STL & July 18 vs. CWS; Martin, July 21 vs. CWS

Game-Winning Last AB on Road (4): Cruz, April 22 at LAA & July 23 at TOR; Canó, April 21 at CLE, Canó, May 7 at HOU Multi (17): Canó, 5x: 2, April 6 at TEX, May 7 at HOU, June 9 vs. CLE, Sept. 26 at HOU & Sept. 30 vs. OAK; Cruz, 4x: 2, June 7 vs. CLE, June 23 at DET, July 23 at TOR & Sept. 25 at MIN; Lee, 2x: 2, May 4 at OAK & June 10 vs. TEX; Lind, 2x: 2, May 25 vs. OAK & Sept. 9 vs. TEX; Lannetta, 2, June 8 vs. CLE; Gutierrez, 2, June 17 at BOS; Zunino, 2, July 2 vs. BAL; Martin, 2, July 21 vs. CWS; Smith, 2, Sept. 18 vs. HOU.

MULTI-HIT (	AMES:					MULTI-RBI	GAMES:				
Player	2	3	4	5	Total	Player	2	3	4	5+	Total
Aoki	25	7			32	Aoki	6				6
Canó	43	14	2		59	Canó	15	7	2	2	26
Clevenger	3				3	Clevenger	2				2
Cruz	42	10	0		52	Cruz	16	5	1	2	24
Freeman	2				2	Freeman					0
Gamel	2				2	Gamel	1				1
Gutierrez	10	3			13	Gutierrez	8	2	1	1	12
Heredia	5	1			6	Heredia	2				2
lannetta	10	4			14	lannetta	1	1	1		3
Lee	16	4			20	Lee	6	6	2		14
Lind	15	4	2		21	Lind	2	5	1	2	10
Marte	21	7	2		30	Marte	1	4			5
Martin	26	4	2		32	Martin	9	1			10
O'Malley	8	2			10	O'Malley	3	1			4
Robertson	2				2	Robertson					0
Romero					0	Romero					0
Sardiñas	2				2	Sardiñas	1				1
Seager	33	11	1		45	Seager	16	7	3	1	27
Smith	19	5			24	Smith	9	1	5		15
Sucre	2	2			4	Sucre	2				2
Taylor					0	Taylor					0
Volgelbach					0	Vogelbach					0
Zunino	8				88	Zunino	4	4	0		88
Team	294	78	9	0	381	Team	105	44	16	8	172

		DISABLED LIS	ST	
Name	TYPE	DL Dates	Injury I	Missed (Record)
Nathan Karns-rhp	60-day	July 30-End of Season	Low back strain	61 (35-26)
Adrian Sampson-rhp	60-day	June 24-End of Season	Right flexor bundle strain	89 (50-39)
Charlie Furbush-lhp	60-day	April 3 (retro to 3/25)-End	Left shoulder biceps tendinitis	162 (86-76)
Ryan Cook-rhp	60-day	April 3-End of Season	Strained right lat	162 (86-76)
Steve Clevenger-c	60-day	June 30-End of Season	Fractured 3rd metacarpal, right I	nand 84 (47-37)
Joaquin Benoit-rhp	15-day	April 25 (retro to 4/22)-May 17	Right shoulder inflammation	23 (15-8)
Ketel Marte-inf	15-day	May 22-June 5	Sprained left thumb	14 (6-8)
Leonys Martin-of	15-day	May 27 (retro 5/26)-June 9	Strained left hamstring	14 (5-9)
Wade Miley-Ihp	15-day	June 17 (retro to 6/13)-June 28	Left shoulder impingement	14 (5-9)
Jesus Sucre-c	60-day	April 3-July 5	Fractured right fibula	84 (43-41)
Felix Hernandez-rhp	15-day	June 1 (retro to 5/28)-July 19	Right calf strain	47 (19-28)
Taijuan Walker-rhp	15-day	July 6-Aug. 5	Right foot tendinitis	24 (12-12)
Nick Vincent-rhp	15-day	June 29 (retro to 6/27)-Aug. 7	Mid-back strain	34 (19-15)
Ketel Marte-inf	15-day	July 23 (retro to 7/20)-Aug. 8	Mononucleosis	17 (11-6)
Steve Cishek-rhp	15-day	August 4 (retro 8/2)-Aug. 19	Left hip labrum tear	17 (13-4)
Tony Zych-rhp	60-day	May 3 (retro to 5/2)-Aug. 23	Right rotator cuff tendinitis	101 (54-47)
James Paxton-Ihp	15-day	August 16 (retro 8/8)-Aug. 25	Left elbow contusion	17 (10-7)
Evan Scribner-rhp	60-day	April 3-Aug. 31	Strained right lat	133 (68-65)
Drew Storen-rhp	15-day	August 22 (retro to 8/20)-Sept. 4	Right shoulder inflammation	15 (4-11)
Tom Wilhelmsen	15-day	August 27-Sept. 9	Low back spasms	13 (5-8)

#### 2016 TEAM HIGHLIGHTS (Continued)

	1	2	3	4	5	6	7	8	9
Aoki	53-37	1-0						1-4	3-3
Canó			85-76						
Clevenger							3-3	6-8	
Cruz				85-70					
reeman								1-0	1-1
Gamel	1-2						0-1	1-0	1-0
Gutierrez		15-20		0-3	5-1	2-4	5-6	0-1	
Heredia	6-6	2-2							0-2
annetta		0-1			1-1	2-3	29-24	10-15	1-0
_ee				0-1	11-16	13-15	3-6	5-5	
_ind					9-7	43-26	8-9		
Marte	8-9	8-9					2-3	7-6	35-29
Martin	12-14	2-3				1-2	25-14	24-17	14-14
D'Malley	3-7	0-1					0-1	4-3	18-12
Robertson	3-7 2-0	U- I					U- I	4-3 0-2	1-1
Romero	2-0					1-0		0-2	1-1
Romero Sardiñas		0-1				1-0	1-0	0-3 3-1	5-9
Seager		3-2	1-0	1-2	59-50	20-20			
Smith	1-1	55-37			0-1	2-3		1-0	1-0
Sucre							1-0	5-2	
Taylor									0-1
						1-0		1-1	
					1-0	1-3	9-9	17-8	
Zunino		 N (Team Re			1-0	1-3	9-9	17-8	
Zunino STARTS BY		N (Team Re 2B		3B	LF	CF	RF	С	DH
Zunino STARTS BY	 POSITIOI	N (Team Re	ecord):						
Vogelbach Zunino STARTS BY Aoki Canó	 POSITIOI 1B	N (Team Re 2B	ecord): SS	3B	LF	CF	RF	C	DH
Zunino STARTS BY Aoki	POSITION 1B	N (Team Re 2B	ecord): SS	3B 	<b>LF</b> 52-36	<b>CF</b> 6-8	RF 	C	DH  1-4 
Zunino STARTS BY Aoki Canó Clevenger Cruz	 ' POSITIOI 1B 	N (Team Re 2B  84-72	ecord): SS 	3B  	<b>LF</b> 52-36	<b>CF</b> 6-8	RF  	C	<b>DH</b>  1-4
Zunino STARTS BY Aoki Canó Clevenger Cruz	 7 POSITIOI 1B  	N (Team Re 2B  84-72 	ecord): SS  	3B   	<b>LF</b> 52-36 	<b>CF</b> 6-8 	RF  	  9-11	DH  1-4 
Zunino STARTS BY Aoki Canó Clevenger Cruz Freeman	 7 POSITIOI 1B  	N (Team Re 2B  84-72 	ecord): SS   	3B   	<b>LF</b> 52-36	CF 6-8  	RF    22-26	C   9-11	DH  1-4  63-44
Zunino STARTS BY Aoki Canó Clevenger Cruz Freeman Gamel	 ' POSITIOI 1B    	N (Team Re 2B  84-72   1-1	ecord): SS     1-0	3B    	LF 52-36   	CF 6-8   	RF 22-26	C  9-11	DH  1-4  63-44
Zunino STARTS BY Aoki Canó Clevenger Cruz Freeman Gamel Gutierrez	' POSITIOI 1B	N (Team Re 2B  84-72   1-1	ecord): SS     1-0	3B     	LF 52-36     0-2	CF 6-8    1-0	RF 22-26 2-1	C  9-11 	DH  1-4  63-44 
Zunino STARTS BY Aoki Canó Clevenger Cruz Freeman Gamel Gutierrez Heredia	/ POSITION 1B	N (Team Re 2B  84-72   1-1 	ecord): SS 1-0	3B     	52-36     0-2 4-4	CF 6-8    1-0	RF   22-26  2-1 23-24	9-11    	DH  1-4  63-44   0-7
Zunino STARTS BY Aoki Canó Clevenger Cruz Gramel Gamel Gutierrez Heredia annetta	/ POSITION 1B	N (Team Re 2B  84-72   1-1  	ecord): SS 1-0	3B	LF 52-36    0-2 4-4 8-9	CF 6-8   1-0  0-1	RF 22-26 2-1 23-24	9-11    	DH  1-4  63-44   0-7
Zunino STARTS BY Aoki Canó Clevenger Cruz Freeman Gamel Gutierrez Heredia annetta Lee	/ POSITIOI 1B	N (Team Re 2B  84-72   1-1   	ecord): SS 1-0	3B     	52-36    0-2 4-4 8-9	CF 6-8   1-0  0-1	RF 22-26 2-1 23-24	9-11       43-43	DH 1-4 63-44 0-7 0-1
Zunino STARTS BY Aoki Canó Clevenger	"POSITIOI 1B"	N (Team Re 2B  84-72   1-1   	scord): SS 1-0	3B	LF 52-36    0-2 4-4 8-9 	CF 6-8    1-0  0-1	RF 22-26 2-1 23-24	9-11       43-43	DH 1-4 63-44 0-7 0-1 2-3
Zunino STARTS BY Aoki Canó Clevenger Cruz Freeman Gamel Gutierrez Heredia annetta Lee Lind Marte	POSITION 1B	N (Team Re 2B  84-72  1-1    	ecord): SS 1-0	3B	52-36    0-2 4-4 8-9 	CF 6-8    1-0  0-1  	RF 22-26 2-1 23-24	9-11      43-43	0-1 2-3 7-7 7-7
Zunino STARTS BY Aoki Canó Clevenger Cruz Freeman Gamel Gutierrez Heredia annetta Lee Lind Warte Martin	(**POSITION 1B**)	N (Team Re 2B  84-72   1-1     	scord): SS 1-0 60-56	3B	LF 52-36 0-2 4-4 8-9	CF 6-8 1-0 0-1 78-64	22-26 	C	DH 1-4 63-44 0-7 0-1 2-3 7-7
Zunino  STARTS BY  Aoki  Zanó  Clevenger  Zruz  Freeman  Gamel  Gutierrez  Heredia  Jennetta  Lee  Lind  Marte  Martin  D'Malley	7 POSITION 1B 30-40 53-35	N (Team Re 2B	SS	3B	LF 52-36   0-2 4-4 8-9    3-6	CF 6-8   1-0  0-1    78-64 1-2	RF 22-26 2-1 23-24 0-2	C	DH 1-4 63-44 0-7 0-1 2-3 7-7
Zunino STARTS BY Aoki Canó Clevenger Cruz Freeman Gamel Gutierrez Jeredia annetta Lee Lind Warte Wartin VirMalley Robertson	7 POSITION 1B	N (Team Re 2B 84-72		3B	LF 52-36 0-2 4-4 8-9 3-6 2-2	CF 6-8   1-0  0-1  78-64 1-2 0-1	RF	C 9-11 43-43	DH 1-4 63-44 0-7 0-1 2-3 7-7
Zunino  STARTS BY  Aoki Canó Clevenger Crue Crue Gamel Gutierrez Heredia Annetta Lee Lind Marte Martin D'Malley Robertson Romero		N (Team Re 2B		3B	52-36 0-2 4-4 8-9 3-6 2-2 0-3	CF 6-8   1-0  0-1   78-64 1-2	RF	C	DH 1-4 63-44 0-7 0-1 2-3 7-7
Zunino  ETARTS BY  Aoki Canó Clevenger Cruz Freeman Gamel Gutierrez Heredia annetta Lee Lind Warte Wartin D'Malley Robertson Romero Sardiñas	7 POSITION 1B	N (Team Re 2B		3B	LF 52-36   0-2 4-4 8-9    3-6 2-2 0-3 1-0	CF 6-8 1-0 1-0 78-64 1-2 0-1	RF	9-11       43-43    	DH 1-4 63-44 0-7 0-1 2-3 7-7
Zunino  CARTS BY  Aoki Canó Clevenger Cruz Freeman Gamel Gutterrez Heredia annetta Lee Lind Marte Martin D'Malley Robertson Romero Sardiñas Seager		N (Team Re 2B	ss	3B	LF 52-36 0-2 4-4 8-9 3-6 2-2 0-3 1-0	CF 6-8 1-0 0-1 78-64 1-2 0-1	RF	C 9-11 43-43	DH 1-4 63-44 0-7 0-1 2-3 7-7 1-1
Zunino  CARTS BY  Aoki Canó Clevenger Cruz Freeman Gamel Jutierrez Feredia Annetta Lee Lind Marte Martin D'Malley Robertson Comero Sardiñas Seager Smith		N (Team Re 2B		3B	52-36 0-2 4-4 8-9 3-6 2-2 0-3 1-0 16-14	CF 6-8 1-0 0-1 78-64 1-2 0-1	RF	9-11       43-43     	DH 1-4 63-44 0-7 0-1 2-3 7-7 1-1 6-5
Zunino  ETARTS BY  Aoki Canó Clevenger Cruz Freeman Samel Sutierrez Heredia Annetta Lee Lind Marte Martin D'Malley Robertson Romero Sardiñas Seager Smith Sucre	7 POSITION 1B 30-40 53-35 1-0	N (Team Re 2B		3B	LF 52-36 0-2 4-4 8-9 3-6 2-2 0-3 1-0 16-14	CF 6-8 1-0 0-1 78-64 1-2 0-1	RF	9-11	DH 1-4 63-44 0-7 0-1 2-3 7-7 1-1 6-5
Zunino  Cancio  Cancio  Cancio  Clevenger  Cruz  Freeman  Samel  Sautierrez  Heredia  Annetta  Lee  Lind  Marte  Marte  Marte  Marte  Marte  Marte  Marte  Sobertson  Romero  Sardiñas  Seager  Smith  Sucre  Sucre  Saylor	7 POSITION 1B	N (Team Re 2B	60-56 	3B	52-36 0-2 4-4 8-9 3-6 2-2 0-3 1-0 16-14	CF 6-8 1-0 0-1 78-64 1-2 0-1	RF	C	DH 1-4 63-44 0-7 0-1 2-3 7-7 1-1 6-5
Cunino  Canó Clevenger Cruz Creeman Camel Cutterez Ceredia Cannetta Cee Cind Cartín Ca	7 POSITION 1B 30-40 53-35 1-0	N (Team Re 2B		3B	LF 52-36 0-2 4-4 8-9 3-6 2-2 0-3 1-0 16-14	CF 6-8 1-0 0-1 78-64 1-2 0-1	RF	9-11	DH 1-4 63-44 0-7 0-1 2-3 7-7 1-1 6-5

MARII	NERS 2016 RECORD BREAK	DOWN
Overall Record	Scoring in 1st inning	Monday         .11-9           Tuesday         .13-12           Wednesday         .15-10           Thursday         .8-6           Friday         .17-9           Saturday         .13-13           Sunday         .9-17           1-Run Games         .30-30
Fourth Game of Series 4-7 Rubber Games 9-6 Leading After 6 6-7-12 Trailing After 6 11-53 Tied After 6 8-11 Leading After 7 75-8 Trailing After 7 7-58 Trailing After 7 4-10 Leading After 8 75-7 Trailing After 8 4-60 Tied After 8 7-9 Score First 57-29	Out-hit opponent.     64-14       Out-hit by opponent     17-54       Hits even     5-8       Safeco Field Roof Open.     40-23       Safeco Field Roof Elosd.     3-9       Safeco Field Roof Moved.     2-4       April     13-10       May     17-11       June     10-18       July     12-12       August     16-14       September/October.     18-11	2-Run Games     12-10       3-Run Games     23-13       Extra Innings     9-8       Sunday Cream Jersey     3-8       Northwest Green Jersey     6-4       Astro Navy Jersey     24-18       Lineups (Batting/Defense)     114 / 90       Safeco Field Sellouts     2 (1-1)       Avg Time of Game (9-inn.)     3:02       Players Used (Pitchers)     54 (32)

#### 2016 Mariners Highs & Lows

#### **CLUB**

LONGEST LOSING STREAK       MOST RUNS, GAME:         Mariners       16, 2x, last: June 2 at SD (als Opponent         MOST RUNS, INNING:       14, 2x, MOST RUNS, INNING:         Mariners       9, 2x, last: S	o: ^*May 31 vs. SD)
Mariners	o: ^*May 31 vs. SD)
Opponent	I I A OJ ITEV
MOST RUNS, INNING:	last: Aug. 31 at TEX
Marinare 0 2v lact: 0	
Opponent	ept. 20 vs. TOR (4th)
MOST HITS, 9-INNING GAME:	
Mariners	
Opponent	20, June 2 at SD
FEWEST HITS, 9-INNING GAME:	
Mariners	
Opponent	1, April 4 at 1EX
MOST HITS, INNING: Mariners	lung 2 of CD (7th)
Opponent	ont 20 vo TOP (4th)
MOST DOUBLES, GAME:	ept. 20 vs. 10h (4til)
Mariners	S August 20 vs MII
Opponent	7 Sent 5 ve TEX
MOST TRIPLES, GAME:	7,00pt. 5 vs. 1LX
Mariners	2 May 13 ve ΙΔΔ
Opponent	ast: Aug. 27 at CWS
MOST HOME RUNS, GAME	Ü
Mariners	last: July 2 vs. BAI
Opponent	
MOST STOLEN BASES, GAME	•
Mariners	3, June 8 vs. CLE
Opponent	
MOST ERRORS, GAME:	
Mariners3, 4x,	last: Aug. 30 at TEX
Opponent	ast: Sept. 25 at MIN
MOST DOUBLE PLAYS TURNED, GAME:	
Mariners	4, July 7 at KC
Opponent	5, July 17 vs. HOU
MOST STRIKEOUTS, 9-INNING GAME:	
Mariners hitters	last: Sept. 5 vs. TEX
Opponent hitters	last: July 30 at CHC
MOST WALKS, 9-INNING GAME:	
Mariners hitters	
Opponent hitters	8, June 9 at CLE
MOST LEFT ON BASE, 9-INNING GAME: Mariners12, 2x,	lank Aug 10 un MII
Opponent	15 Copt 6 vo TEV
LARGEST DEFICIT OVERCOME IN WIN	13, 36pt. 0 vs. 1EA
LARGEST LEAD GIVEN UP IN LOSS	
LARGEST WINNING MARGIN	
LARGEST LOSING MARGIN	
LONGEST GAME, INNINGS, HOME	
LONGEST GAME, INNINGS, ROAD	
SHORTEST GAME, 9-INNINGS, HOME	
SHORTEST GAME, 9-INNINGS, ROAD	
LONGEST GAME, 9-INNINGS, HOME	
LONGEST GAME, 9-INNINGS, ROAD	
LONGEST GAME, EXTRA-INNINGS, HOME	vs. DET (15 innings)
LONGEST GAME, EXTRA-INNINGS, ROAD	5 at TB (13 innings)
LARGEST CROWD, HOME	065, April 8 vs. OAK*
SMALLEST CROWD, HOME	376, April 12 vs. TEX
LARGEST CROWD, ROAD49	
SMALLEST CROWD, ROAD9,	393, April 17 at CLE

#### **INDIVIDUAL BATTING**

LONGEST HITTING STREAK	14, Kyle Seager, June 28-July 15
MOST HITS, GAME	4, 9x, last: Robinson Canó, Sept. 23 at MIN
MOST RUNS, GAME	
MOST DOUBLES, GAME	3, Leonys Martin, Sept. 12 at LAA
MOST TRIPLES, GAME	
MOST HOME RUNS, GAME	
MOST EXTRA-BASE HITS, GAME	3, 9x, last: Robinson Canó, Sept. 26 at HOU
MOST RBI, 9-INNING GAME	7, Nelson Cruz, July 23 at TOR
MOST RBI, EXTRA-INNING GAME	4, 2x, Kyle Seager, Aug. 9 vs. DET & Robinson Canó, April 21 at CLE
MOST STOLEN BASES, GAME	2, 6x, last: Leonys Martin, Sept. 28 at HOU
GRAND SLAMS (5) Robinson	n Canó, April 26 vs. HOU; Seth Smith, July 3 vs. BAL & Sept. 13 at LAA
	Nelson Cruz, July 23 at TOR; Adam Lind, Sept. 7 vs. TEX

#### **INDIVIDUAL PITCHING**

FEWEST HITS ALLOWED (CG):	
Mariners	3, Taijuan Walker, Sept. 13 at LAA
Opponents	3, Gerrit Cole, July 27 at PIT
MOST STRIKEOUTS, GAME (Starter):	
Mariners	11, 3x, last: Taijuan Walker, Sept. 13 at LAA
Opponents	
MOST STRIKEOUTS, GAME (Reliever):	
	6, Nathan Karns, June 29 vs. PIT
MOST WALKS, GAME:	
	6, Felix Hernandez, April 16 at NYY
MOST INNINGS, GAME, STARTER:	
	9.0, 2x, Taijuan Walker, Sept. 13 at LAA & Wade Miley, April 30 vs. KC
MOST INNINGS, GAME, RELIEVER	
	4.1, Pat Venditte, Sept. 3 vs. LAA
	6, 2x: Wade Miley, June 12-July 24, Taijuan Walker, May 1-June 3
MOST CONSECUTIVE SCORELESS INN	
	16.2, Mike Montgomery, June 22-July 10
Kellever	
# Club Record ^Ties Club Record	*Safeco Field Record

				20	016	Des	igna	ted	Hitte	ers					
BATTER	В	AVG	G	AB	R	Н	TB	2B	3B	HR	RBI	BB	S0	SLG	OBP
Cano	L	.238	5	21	2	5	9	1	0	1	2	0	6	.429	.238
Clevenger	L	.000	1	1	0	0	0	0	0	0	0	0	0	.000	.000
Cruz	R	.304	107	411	72	125	244	18	1	33	85	39	111	.594	.367
Freeman	L	.000	2	1	0	0	0	0	0	0	0	0	0	.000	.000
Gutierrez	R	.172	15	29	3	5	9	1	0	1	4	6	7	.310	.342
lannetta	R	.000	1	2	0	0	0	0	0	0	0	1	1	.000	.333
Lee	R	.118	7	17	1	2	2	0	0	0	1	2	4	.118	.250
Lind	L	.192	16	52	5	10	16	0	0	2	7	2	15	.308	.222
Seager	L	.429	2	7	1	3	4	1	0	0	1	0	0	.571	.375
Smith	L	.229	14	35	4	8	9	1	0	0	5	10	10	.257	.400
Taylor	R	-	1	0	0	0	0	0	0	0	0	0	0	-	-
Vogelbach	L	.000	1	1	0	0	0	0	0	0	0	0	0	.000	.000
Zunino	R	.000	2	2	0	0	0	0	0	0	0	0	2	.000	.000
TOTALS		.273	174	579	88	158	293	22	1	37	105	60	156	.506	.346

#### 2016 WON-LOST BREAKDOWN

	HOME W-L	ROAD W-L	TOTAL W-L		HOME W-L	ROAD W-L	TOTAL W-L
SEASON	44-37	42-39	86-76	VS. AL WEST	17-21	21-17	38-38
SHUTOUTS	5-5	3-1	8-6	VS. HOUSTON	4-5	4-6	8-11
SHO - INDIVIDUAL	1-0	1-0	2-0	VS. LOS ANGELES	4-5	7-3	11-8
EXTRA INNINGS	5-4	4-4	9-8	VS. OAKLAND	4-6	8-1	12-7
ONE-RUN DECISIONS	14-13	16-17	30-30	VS. TEXAS	5-5	2-7	7-12
TWO-RUN DECISIONS	10-5	2-5	12-10	VS. AL CENTRAL	9-7	7-11	16-18
VS. LH STARTERS	13-16	11-18	24-34	VS. CLEVELAND	2-2	2-1	4-3
VS. RH STARTERS	31-21	31-21	62-42	VS. CLEVELAND VS. CHICAGO	2-2 2-1	1-3	4-3 3-4
GRASS FIELDS	44-37	39-36	83-73	VS. DETROIT		0-4	
ARTIFICIAL FIELDS	0-0	3-3	3-3		3-0		3-4
DAY GAMES	11-11	17-13	28-24	VS. KANSAS CITY	2-1	2-2	4-3
NIGHT GAMES	33-26	25-26	58-52	VS. MINNESOTA	0-3	2-1	2-4
APRIL	5-6	8-4	13-10	VS. AL EAST	11-6	8-7	19-13
MAY	7-8	10-3	17-11	VS. BALTIMORE	4-0	2-1	6-1
JUNE	7-6	3-12	10-18	VS. BOSTON	2-2	1-2	3-4
JULY	6-3	6-9	12-12	VS. NEW YORK	1-2	2-1	3-3
AUGUST	11-5	5-9	16-14	VS. TAMPA BAY	3-0	1-2	4-2
SEPTEMBER	8-7	10-2	18-9	VS. TORONTO	1-2	2-1	3-3
OCTOBER	0-2	0-0	0-2	VC NATIONAL LEACH	E 7.0		40.7
PRE ALL-STAR GAME	22-20	23-24	45-44	VS. NATIONAL LEAGU		6-4	13-7
POST ALL-STAR GAME	22-17	19-15	41-32	VS. CHICAGO	0-0	1-2	1-2
				VS. CINCINNATI	0-0	3-0	3-0
				VS. MILWAUKEE	2-1	0-0	2-1
				VS. PITTSBURGH	1-1	1-1	2-2

#### OWNERSHIP AND MANAGEMENT

VS. SAN DIEGO

VS. ST. LOUIS

2-0

2-1

3-1

2-1

1-1

0-0

Feb. 6, 1976 — Partners Stanley Golub, Danny Kaye, Walter Schoenfeld, Lester Smith, James Stillwell Jr. and James A. Walsh enter into a formal agreement with the AL Dick Vertlieb is later named the club's first Executive Director and Lou Gorman is named Director of Baseball Operations.

May 18, 1978 — Lou Gorman is promoted to General Manager.

Jan. 17, 1979 — Daniel F. O'Brien is named President and Chief Executive Officer.

Nov. 6, 1980 — Lou Gorman resigns to accept a position with the New York Mets. President Dan O'Brien assumes responsibility for baseball operations.

Jan. 14, 1981 — George Argyros becomes principal owner of the Mariners, purchasing majority interest in the club. The sale became official by the League on January 29.

Oct. 7, 1983 — Hal Keller is promoted from Director of Player Development to Vice President, Baseball Operations and General Manager.

Oct. 19, 1983 — Chuck Armstrong is named President.

Oct. 8, 1985 — Dick Balderson is named Vice President, Baseball Operations.

July 27, 1988 — Woody Woodward is named Vice President, Baseball Operations.

Oct. 5, 1989 — The Mariners are purchased by a partnership of Jeff Smulyan, Emmis Broadcasting, Michael Browning and the Morgan Stanley Group, Inc. Smulyan assumes the role of Chairman.

Oct. 24, 1989 — Gary Kaseff is named President.

July 1, 1992 — The Baseball Club of Seattle, L.P., assumes control of the Mariners. The Board of Directors includes John Ellis (Chairman), Minoru Arakawa, Chris Larson, Howard Lincoln, John McCaw. Frank

Shrontz and Craig Watjen. Chuck Armstrong is named President. Sept. 27, 1999 — Howard Lincoln selected Chairman and CEO. John Ellis appointed chairman emeritus.

Oct. 25, 1999 — Pat Gillick named Executive Vice President and General Manager of Baseball Operations. Nov. 7, 2003 — Bill Bavasi named Executive Vice President and General Manager of Baseball Operations.

June 16, 2008 — Bill Bayasi relieved of GM duties...Lee Pelekoudas named interim General Manager.

Oct. 22, 2008 — Jack Zduriencik named Executive VP and General Manager of Baseball Operations.

Feb. 1, 2014 — Kevin Mather named President & Chief Operating Officer.

Sept. 28, 2015 — Jerry Dipoto named Executive VP and General Manager of Baseball Operations.

Aug. 19, 2016 — Nintendo of America sold of a majority of its interest in the Seattle Mariners to the other members of the ownership group. John Stanton succeeded Howard Lincoln as Chairman and CEO.

#### **2016 MARINERS DAY-BY-DAY**

									•			
G	DT	D/N	OPP	W/L	SCORE	WINNER/LOSER/SAVE	REC.		GA/GB	CLUBS	TIME	ATT
1	4/4	D	@TEX	L	2-3	Hamels/Hernandez (0-1)/Tolleson	0-1	T3	-1.0	TEX	2:38	49,289
2	4/5	N	@TEX	W	10-2	Vincent (1-0)/Barnette	1-1	T2	-0.5	HOU	3:30	28,386
3	4/6	D	@TEX	W	9-5	Benoit (1-0)/Tolleson	2-1	1	+0.5	HOU	2:56	26,945
	4/7		OFF DAY				2-1	1	+1.0	LAA/HOU		
4	4/8	N	OAK	L	2-3	Doolittle/Cishek (0-1)/Madson	2-2	1	+0.5	OAK/TEX	2:55	47,065
5	4/9	N	OAK	L	1-6	Hill/Karns (0-1)	2-3	T3	-0.5	TEX/OAK	2:54	36,536
6	4/10	D	OAK	L	1-2 (10)	Axford/Vincent (1-1)/Doolittle	2-4	T3	-1.5	OAK	3:03	30,852
7	4/11	N	TEX	L	3-7	Lewis/lwakuma (0-1)	2-5	5 5	-1.5	OAK	3:00	13,468
8	4/12 4/13	N D	TEX TEX	L W	0-8	Holland/Miley (0-1)	2-6 3-6	T4	-2.5 -2.0	TEX Laa	2:35 3:20	13,376
9	4/14	D	OFF DAY	vv	4-2 (10)	Cishek (1-1)/Diekman		4	-2.0		3.20	15,092
10	4/14	N	@NYY	W	7-1	Vorno (1 1)/Coverino	3-6 4-6	3	-1.0	Laa/tex Laa/tex	2.10	35,531
	4/16	D	@NYY	W	3-2	Karns (1-1)/Severino Hernandez (1-1)/Sabathia/Cishek (1)	5-6	T2	-1.0	TEX	3:18 3:21	38,574
	4/17	D	@NYY	L VV	3-4	Tanaka/lwakuma (0-2)/Miller	5-0 5-7	T3	-1.5	TEX/OAK	2:34	43,856
12	4/18	D	OFF DAY		3-4	Idilaka/Iwakuilla (0-2)/Ivillei	5-7	4	-1.5	TEX	2.34	43,030
13	4/19	N	@CLE	L	2-3	Carrasco/Miley (0-2)/Allen	5-8	4	-2.5	TEX	2:56	9,393
	4/20	N	@CLE	W	2-1	Walker (1-0)/Salazar/Cishek (2)	6-8	3	-2.5	TEX	2:48	9,890
	4/21	D	@CLE	W	10-7 (10)	Zych (1-0)/Allen/Cishek (3)	7-8	3	-2.5	TEX	3:56	11,525
16	4/22	N	@LAA	W	5-2 (10)	Peralta (1-0)/Alvarez/Cishek (4)	8-8	3	-1.5	OAK/TEX	3:23	40,755
17	4/23	N	@LAA	Ľ	2-4	Santiago/Hernandez (1-2)/Street	8-9	3	-1.5	OAK/TEX	2:46	41,058
18	4/24	D	@LAA	W	9-4	Miley (1-2)/Shoemaker/Vincent (1)	9-9	3	-0.5	OAK/TEX	2:43	37,754
19	4/25	N	HOU	W	3-2	Walker (2-0)/Fister/Cishek (5)	10-9	1	+0.5	OAK/TEX	2:44	14,833
20	4/26	N	HOU	W	11-1	Karns (2-1)/Keuchel	11-9	i	+0.5	OAK/TEX	3:02	13,837
21	4/27	N	HOU	Ë	4-7	McHugh/lwakuma (0-3)	11-10	2	-0.5	TEX	3:23	14,174
	4/28		OFF DAY	_		mortagis manama (o o)	11-10	2	-0.5	TEX	0.20	,
22	4/29	N	KC	W	1-0	Hernandez (2-2)/Medlen/Cishek (6)	12-10	2	-0.5	TEX	2:45	38,685
23	4/30	N	KC	W	6-0	Miley (2-2)/Ventura	13-10	2	-0.5	TEX	2:28	43,447
24	5/1	D	KC	Ľ	1-4	Kennedy/Walker (2-1)/Davis	13-11	2	-0.5	TEX	3:14	37,086
25	5/2	N	@0AK	w	4-3	Karns (3-1)/Graveman/Cishek (7)	14-11	2	-0.5	TEX	2:45	10,535
26	5/3	N	@0AK	W	8-2	lwakuma (1-3)/Gray	15-11	1	+0.5	TEX	2:38	12,584
27	5/4	D	@0AK	W	9-8	Montgomery (1-0)/Axford/Cishek (8)	16-11	1	+1.5	TEX	3:10	16,238
28	5/5	N	@H0U	W	6-3	Vincent (2-1)/Gregerson/Cishek (9)	17-11	1	+2.5	TEX	3:13	
29	5/6	N	@H0U	L	3-6	Fister/Walker (2-2)/Gregerson	17-12	1	+1.5	TEX	2:46	25,413
30	5/7	N	@H0U	W	3-2	Cishek (2-1)/Sipp	18-12	1	+1.5	TEX	3:27	31,559
31	5/8	D	@H0U	L	1-5	McHugh/lwakuma (1-4)	18-13	1	+0.5	TEX	2:57	28,148
32	5/9	N	TB	W	5-2	Hernandez (3-2)/Eveland/Cishek (10)	19-13	1	+1.5	TEX	3:05	15,230
33	5/10	N	TB	W	6-4	Miley (3-2)/Smyly/Cishek (11)	20-13	1	+1.5	TEX	2:46	16,013
34	5/11	D	TB	W	6-5 (11)	Johnson (1-0)/Geltz	21-13	1	+1.5	TEX	4:01	23,001
	5/12		OFF DAY		. ,	, ,	21-13	1	+1.5	TEX		
35	5/13	N	LAA	L	6-7	Smith/Cishek (2-2)/Salas	21-14	1	+1.5	TEX	3:41	34,670
36	5/14	N	LAA	L	7-9	Bedrosian/Cishek (2-3)/Smith	21-15	1	+0.5	TEX	3:29	42,038
37	5/15	D	LAA	L	0-3	Santiago/Hernandez (3-3)/Smith	21-16	2	-0.5	TEX	2:55	40,854
	5/16		OFF DAY			, ,	21-16	T1		TEX		
38	5/17	N	@BAL	W	10-0	Miley (4-2)/Jimenez	22-16	1	+1.0	TEX	2:41	14,477
39	5/18	N	@BAL	L	2-5	Tillman/Walker (2-3)/Britton	22-17	1	+1.0	TEX	2:59	21,167
40	5/19	D	@BAL	W	7-2	Karns (4-1)/Wilson	23-17	1	+1.5	TEX	3:01	35,012
41	5/20	N	@CIN	W	8-3	lwakuma (2-4)/Wood	24-17	1	+1.5	TEX	3:10	20,435
42	5/21	D	@CIN	W	4-0	Hernandez (4-3)/Lamb	25-17	1	+1.5	TEX	2:52	38,200
43	5/22	D	@CIN	W	5-4	Miley (5-2)/Simon/ Cishek (12)	26-17	1	+1.5	TEX	2:59	24,123
44	5/23	N	OAK	L	0-5	Walker (2-4)/Hill	26-18	1	+1.5	TEX	2:40	16,370
45	5/24	N	OAK	W	6-5	Montgomery (2-0)/Madson	27-18	1	+1.5	TEX	3:12	17,477
46	5/25	N	OAK	W	13-3	lwakuma (3-4)/Neal	28-18	1	+1.5	TEX	2:47	19,226
	5/26		OFF DAY				28-18	1	+1.5	TEX		
47	5/27	N	MIN	L	2-7	Dean/Hernandez (4-4)	28-19	1	+1.5	TEX	2:36	40,920
	5/28	N	MIN	L	5-6	Pressly/Vincent (2-2)/Jepsen	28-20	1	+0.5	TEX	3:30	28,314
49	5/29	D	MIN	L	4-5	Nolasco/Walker (2-4)/Jepsen	28-21	2	-0.5	TEX	2:51	33,752
50		D	SD	W	9-3	Karns (5-1)/Cashner	29-21	1		TEX	2:56	29,776
51	5/31	D	SD	W	16-4	lwakuma (4-4)/Shields	30-21	2	-0.5	TEX	3:09	16,841
52	6/1	N	@SD	L	6-14	Friedrich/Paxton (0-1)	30-22	2	-0.5	TEX	3:20	20,557
53	6/2	N	@SD	W	16-13	Martin (1-0)/Maurer/Cishek (13)	31-22	T1		TEX	3:50	22,588
54	6/3	N	@TEX	L	3-7	Darvish/Walker (2-6)	31-23	2	-1.0	TEX	2:52	32,395
55	6/4	N	@TEX	L	4-10	Perez/Karns (5-2)	31-24	2	-2.0	TEX	3:09	34,317
56	6/5	D	@TEX	L	2-3	Holland/Iwakuma (4-5)/Dyson	31-25	2	-3.0	TEX	2:30	37,616
57	6/6	N	CLE	L	1-3	Bauer/Paxton (0-2)/Allen	31-26	2	-4.0	TEX		15,831
58	6/7	N	CLE	W	7-1	Miley (6-2)/Anderson	32-26	2	-4.0	TEX	2:38	16,951
59	6/8	N	CLE	W	5-0	Walker(3-6)/Carrasco	33-26	2	-3.0	TEX	2:41	15,345
60	6/9	N	CLE	L	3-5	Benoit (1-1)/Otero/Allen	33-27	2	-4.0	TEX	3:39	19,910
61		N	TEX	W	7-5	lwakuma (5-5)/Holland/Cishek (14)	34-27	2	-3.0	TEX	2:54	37,057
	6/11	N	TEX	L	1-2	Bush/Montgomery (2-1)/Dyson	34-28	2	-4.0	TEX	3:13	36,071
63	6/12	D	TEX	L	4-6	Hamels/Miley (6-3)/Dyson	34-29	2	-5.0	TEX	3:05	39,267
٠.	6/13		OFF DAY			0-4/044	34-29	2	-4.5	TEX	0.40	44.455
	6/14	N	@TB	L	7-8	Garton/Montgomery(2-2)/Colome	34-30	2	-5.5	TEX		11,455
	6/15	N	@TB	L	2-3 (13)	Andriese/Montgomery (2-3)	34-31	2	-6.5	TEX	4:38	12,239
	6/16	D	@TB	W	6-4	Paxton (1-2)/Snell/Cishek (15) lwakuma (6-5)/Elias/Cishek (16)	35-31	2	-6.5	TEX	3:30	11,331
67		N	@BOS	W	8-4		36-31	2	-6.5	TEX	2:49	35,896
	6/18	D	@BOS	L	2-6	Porcello/Sampson (0-1)	36-32	2	-7.5 -8.5	TEX	2:53	37,195 37,211
09	6/19	D	@B0S	L	1-2	Price/Diaz (0-1)/Kimbrel	36-33	2	-8.5	TEX	3.00	31,211

#### 2016 MARINERS DAY BY DAY (Continued)

G DT	D/N	OPP	W/L	SCORE	WINNER/LOSER/SAVE	REC.	POS	GA/GB	CLUBS	TIME	ATT
70 6/20	N	@DET	L	7-8 (12)	Nuno (0-1)/Sanchez	36-34	2	-9.5	TEX	4:29	27,670
71 6/21	N	@DET	L	2-4	Paxton (1-3)/Rondon/Rodriguez	36-35	2	-9.5	TEX	2:47	30,150
72 6/22	N	@DET	L	1-5	Ryan/Iwakuma (6-6)	36-36	3	-10.5	TEX		31,497
73 6/23	D	@DET	L	4-5 (10)	Ryan/Cishek (2-4)	36-37	3	-11.0	TEX		35,767
74 6/24	N	STL STL	W	4-3	Roach (1-0)/Rosenthal	37-37	3	-10.0	TEX TEX		35,752
75 6/25 76 6/26	N D	STL	W L	5-4 6-11	Karns (6-2)/Leake/Cishek (17) Siegrist/Vincent (2-3)	38-37 38-38	3	-10.0 -11.0	TEX		40,434 35,973
6/27	D	OFF DAY	_	0-11	ologitati vilicotti (2-3)	38-38	3	-11.5	TEX	0.20	55,575
77 6/28	N	PIT	W	5-2	lwakuma (7-6)/Niese/Cishek (18)	39-38	3	-11.5	TEX	2:53	24,842
78 6/29	N	PIT	L	1-8	Taillon/Miley (6-4)	39-39	3	-11.5	TEX		25,418
79 6/30	N	BAL	W	5-3	Walker (4-6)/Tillman/Cishek (19)	40-39	3	-10.5	TEX	3:06 2	23,721
80 7/1	N	BAL	W	5-2	LeBlanc (1-0)/Gausman/Cishek (20)	41-39	3	-10.5	TEX		33,020
81 7/2	N	BAL	W	12-6	Paxton (2-3)/Wilson/Karns (1)	42-39	3	-9.5	TEX		29,387
82 7/3 83 7/4	D D	BAL @HOU	W L	9-4 1-2	lwakuma (8-6)/Jimenez McCullers/Miley (6-5)/Harris	43-39 43-40	T2 3	-8.5 -8.5	TEX TEX		31,432 29.844
84 7/5	N	@HOU	Ĺ	2-5	Keuchel/Walker (4-7)/Harris	43-41	3	-9.5	TEX		21,553
85 7/6	N	@HOU	Ĺ	8-9	Giles/Diaz (0-2)/Gregorson	43-42	3	-9.5	TEX		25,709
86 7/7	N	@KC	L	3-4	Pounders/Cishek (2-5)	43-43	3	-9.5	TEX		31,425
87 7/8	N	@KC	W	3-2	lwakuma (9-6)/Ventura/Cishek (21)	44-43	3	-9.5	TEX	2:41	33,391
88 7/9	D	@KC	L	3-5	Volquez/Miley (6-6)/Herrera	44-44	3	-9.5	TEX		30,659
89 7/10	D	@KC	W	8-5	Montgomery (3-3)/Gee	45-44	3	-8.5	TEX	3:03 2	27,544
7/11 7/12	ΔΙΙ	-Star Game	(San Γ	(anai)							
7/13	7 111	otal dame	(Our L	Jiogo,							
7/14											
90 7/15	N	HOU	L	3-7	Fister/Paxton (2-4)	45-45	3	-8.5	TEX	2:54	29,217
91 7/16	D	HOU	W	1-0	lwakuma (10-6)/McCullers/Cishek (22)	46-45	3	-7.5	TEX		41,391
92 7/17	D	HOU	L	1-8	McHugh/Montgomery (3-4)	46-46	3	-8.5	TEX		27,322
93 7/18 94 7/19	N N	CWS	W L	4-3 1-6	Rollins (1-0)/Robertson Quintana/Miley (6-7)	47-46 47-47	3	-7.5 -7.5	TEX TEX		20,601
95 7/20	D	CWS	W	6-5	Nuno (1-1)/Jennings	48-47	3	-6.5	TEX		24,855 40,026
7/21	D	OFF DAY	**	0.0	Nullo (1-1)/ochlings	40 47	J	-0.5	ILX	5.12	40,020
96 7/22	N	@T0R	W	2-1	Paxton (3-4)/Estrada/Cishek (23)	49-47	3	-5.5	TEX	2:41	46,737
97 7/23	D	@T0R	W	14-5	lwakuma (11-6)/Dickey/LeBlanc (1)	50-47	3	-5.5	TEX		47,517
98 7/24	D	@TOR	L	0-2	Happ/Miley (6-8)/Osuna	50-48	3	-6.5	TEX	2:21	47,488
7/25		OFF DAY	14/	7.4	H	F4 40	3	-7.0	TEX	0.00	00.000
99 7/26 100 7/27	N N	@PIT @PIT	W L	7-4 1-10	Hernandez (5-4)/Liriano/Cishek (24) COLE/Paxton (3-5)	51-48 51-49	3	-6.0 -6.0	TEX TEX		30,969 35,483
7/28	IV	OFF DAY		1-10	COLL/Faxion (S-3)	31-43	51-49	3	-6.5	TEX	33,403
101 7/29	D	@CHC	L	1-12	Lester/Iwakuma (11-7)	51-50	3	-7.5	TEX		40,951
102 7/30	D	@CHC	W	4-1	Miley (7-8)/Arrieta/Cishek (25)	52-50	3	-7.5	TEX		41,401
103 7/31	N	@CHC	L	6-7 (12)	Rondon/Martin (1-1)	52-51	3	-8.5	TEX		40,952
104 8/1	N	BOS	L	1-2	Tazawa/Cishek (2-6)/Kimbrel	52-52	3	-9.0	TEX		29,498
105 8/2	N	BOS	W	5-4	Roach (2-0)/Abad/Diaz (1)	53-52	3	-8.0	TEX		25,322
106 8/3 107 8/4	N N	BOS BOS	W	3-1 2-3	lwakuma (12-7)/Porcello/Diaz (2) Kimbrel/Martin (1-2)/Ziegler	54-52 54-53	3	-7.0 -8.0	TEX TEX		24,509 33,375
107 8/4	N	LAA	W	6-4	Hernandez (6-4)/Lincecum/Diaz (3)	55-53	3	-0.0 -7.0	TEX		40,354
109 8/6	N	LAA	W	8-6	Storen (2-3)/Valdez/Diaz (4)	56-53	3	-7.0	TEX		45,618
110 8/7	D	LAA	W	7-5	Paxton (4-5)/Shoemaker/Wilhelmsen (1)	57-53	2	-7.0	TEX		44,812
111 8/8	N	DET	W	3-0	lwakuma (13-7)/Fulmer/Diaz (5)	58-53	2	-7.0	TEX		20,002
112 8/9	N	DET	W	6-5 (15)	Miranda (1-0)/Rodriguez	59-53	2	-7.0	TEX		19,744
113 8/10	N	DET	W	3-1	Caminero (1-0)/Wilson/Vincent (2)	60-53	2	-7.0	TEX	3:06 2	28,742
8/11 114 8/12	N	OFF DAY @OAK	L	3-6	Manaea/Wieland (0-1)/Madson	60-54	2 T2	-6.5 -7.5	TEX TEX	2:19	14,073
115 8/13	N	@OAK	w	4-3	lwakuma (14-7)/Graveman/Diaz (6)	61-54	2	-6.5	TEX		35,067
116 8/14	D	@0AK	W	8-4	LeBlanc (2-0)/Neal	62-54	2	-5.5	TEX		21,203
117 8/15	N	@LAA	W	3-2	Hernandez (7-4)/Nolasco/Diaz (7)	63-54	2	-5.5	TEX		35,840
118 8/16	N	@LAA	L	6-7	Oberholtzer/Caminero (2-3)/Salas	63-55	2	-6.5	TEX		37,546
119 8/17	N	@LAA	W	4-3	Storen (3-3)/Skaggs/ Diaz (8)	64-55	2	-6.5	TEX		36,950
120 8/18	N	@LAA	L	4-6	Shoemaker/lwakuma (14-8)	64-56	2	-7.0	TEX		37,721
121 8/19 122 8/20	N N	MIL MIL	W	7-6 8-2	LeBlanc (3-0)/Suter/Diaz (9) Hernandez (8-4)/Peralta	65-56 66-56	2	-7.0 -6.0	TEX TEX		37,783 29,040
123 8/21	D	MIL	L	6-7	Thornburg/Wilhelmsen (2-4)	66-57	2	-6.0	TEX		35.834
124 8/22	N	NYY	w	7-5	Vincent (3-3)/Swarzak/Diaz (10)	67-57	2	-5.5	TEX		24,388
125 8/23	N	NYY	L	1-5	Sabathia/Walker (4-8)	67-58	2	-5.5	TEX	2:45	
126 8/24	D	NYY	L	0-5	Tanaka/Iwakuma (14-9)/Betances	67-59	2	-6.5	TEX	3:18	41,558
127 8/25	N	@CWS	L	6-7	Robertson/Vincent (3-4)	67-60	2	-7.5	TEX		19,072
128 8/26	N	@CWS	W	3-1	Hernandez (9-4)/SALE/Diaz (11) Quintana/Miranda (1-1)	68-60 68-61	2 T2	-6.5 -7.5	TEX		25,651 27,318
129 8/27 130 8/28	N D	@CWS @CWS	L	3-9 1-4	Rodon/Walker (4-9)/Robertson	68-61 68-62	T2 T2	-7.5 -8.5	TEX TEX		27,318 25,538
131 8/29	N	@TEX	Ĺ	3-6	lwakuma (14-10)/Darvish/Dyson	68-63	3	-0.5 -9.5	TEX		22,972
132 8/30	N	@TEX	Ĺ	7-8	Bush/Diaz (0-3)	68-64	3	-10.5	TEX		26,950
133 8/31	D	@TEX	Ĺ	1-14	Hernandez (9-5)/Perez (9-10)	68-65	3	-11.5	TEX		21,309
9/1		OFF DAY		44.6	M. 1 (0 4)(0) 1 II (B) (17)	00.0-	_	44.5	TE\(	0.05	
134 9/2	N	LAA	W	11-8	Miranda (2-1)/Oberholtzer/Diaz (12) Skaggs/Walker (4-10)	69-65 69-66	3	-11.5	TEX		16,775
135 9/3 136 9/4	N D	LAA LAA	L	3-10 2-4	Guerra/Iwakuma (14-11)/Bailey	69-67	3	-12.5 -12.5	TEX TEX		20,397 24,048
.00 0/4	-	201	_	2 -		55 01	3	. 2.0		0.00 /	_ 1,0 10

#### 2016 MARINERS DAY BY DAY (Continued)

G	DT	D/N	OPP	W/L	SCORE	WINNER/LOSER/SAVE	REC.	POS	GA/GB	CLUBS	TIME	ATT
137	9/5	D	TEX	W	14-6	Hernandez (10-5)/Hamels	70-67	3	-11.5	TEX	3:32	23,591
138	9/6	N	TEX	L	7-10	Perez/Paxton (4-6)/Dyson	70-68	3	-12.5	TEX	3:44	14,615
139	9/7	N	TEX	W	8-3	Miranda (3-1)/Griffin	71-68	3	-11.5	TEX	2:30	15,440
140	9/8	N	TEX	W	6-3	Walker (5-10)/Holland/Diaz (13)	72-68	3	-10.5	TEX	3:22	17,499
141	9/9	N	@0AK	W	3-2	lwakuma (15-11)/Mengden/Diaz (14)	73-68	3	-10.5	TEX	2:59	19,385
142	9/10	D	@0AK	W	14-3	Hernandez (10-5)/Graveman	74-68	3	-10.5	TEX	3:03	18,438
143	9/11	D	@0AK	W	3-2	Cishek (3-6)/Madson/Diaz (15)	75-68	T2	-9.5	TEX	2:52	13,610
144	9/12	N	@LAA	W	8-1	Miranda (4-1)/Nolasco	76-68	2	-9.5	TEX	3:08	29,932
145	9/13	N	@LAA	W	8-0	Walker (6-10)/Meyer	77-68	2	-9.5	TEX	2:37	32,139
146	9/14	N	@LAA	W	2-1	lwakuma (16-11)/Valdez/Diaz (16)	78-68	2	-8.5	TEX	3:01	33,501
	9/15		OFF DAY					2	-8.5	TEX		
147	9/16	N	HOU	L	0-6	McHugh/Hernandez (11-6)	78-69	2	-9.5	TEX	2:58	30,192
148	9/17	N	HOU	L	1-2	Fiers/Paxton (4-7)/Giles	78-70	T2	-9.5	TEX	2:33	32,318
149	9/18	D	HOU	W	7-3	Miranda (5-1)/Fister	79-70	2	-8.5	TEX	2:33	25,404
150	9/19	N	TOR	L	2-3	Estrada/Walker (6-11)/Osuna	79-71	T2	-9.5	TEX	3:03	34,807
151	9/20	N	TOR	L	2-10	Happ/lwakuma (16-12)	79-72	3	-10.5	TEX	3:33	33,598
152	9/21	D	TOR	W	2-1 (12)	Vincent (4-4)/Dickey	80-72	3	-10.0	TEX	4:23	39,614
	9/22		OFF DAY					3	-9.5	TEX		
	9/23	N	@MIN	W	10-1	Paxton (5-7)/Gibson	81-72	2	-9.5	TEX	3:04	22,683
154	9/24	N	@MIN	L	2-3	Duffey/Miranda (5-2)/Kintzler	81-73	2	-10.5	TEX	2:06	24,479
155	9/25	D	@MIN	W	4-3	Walker (7-11)/Santiago/Diaz (17)	82-73	2	-9.5	TEX	3:03	22,092
	9/26	N	@H0U	W	4-3 (11)	Storen (4-3)/Gregerson/Vincent (3)	83-73	2	-8.5	TEX	3:52	24,107
157	9/27	N	@H0U	L	4-8	Gustave/Hernandez (11-7)	83-74	2	-9.5	TEX	2:55	23,499
158	9/28	D	@H0U	W	12-4	Paxton (6-7)/Fister	84-74	2	-9.5	TEX	3:12	21,187
159	9/29	N	OAK	W	3-2	Cishek (4-6)/Hendriks/Diaz (18)	85-74	2	-9.0	TEX	2:54	19,803
160	9/30	N	OAK	W	5-1	Walker (8-11)/Alcantara	86-74	2	-9.0	TEX	2:35	24,116
161	10/1	N	OAK	L	8-9 (10)	Madson/Diaz (0-4)	86-75	2	-9.0	TEX	4:01	29,540
162	10/2	D	OAK	L	2-3	Manaea/Hernandez (11-8)/Axford	86-76	2	-9.0	TEX	2:34	24,876

FINAL RECORD: 86-76 PRE ASG: 45-44 POST ASG: 41-32

#### Mariners 2016 Transactions

	Mariners 2016	i Ira	nsactions
Jan. 7	Ryan Cook, RHP, signed as a free agent (one year contract).		Canó, Dae-Ho Lee, Adam Lind, Ketel Marte, Luis Sardinas,
	Anthony Bass, RHP, released (player wished to play in Japan).		Kyle SeagerOUTFIELDERS (5) - Norichika Aoki, Nelson
Jan. 12	Joe Wieland, RHP, acquired from Los Angeles (NL) in ex-		Cruz, Franklin Gutierrez, Leonys Martin, Seth SmithDL (4)
	change for Erick Mejia, minor league INF.		- RH Ryan Cook (60), LH Charlie Furbush, RH Evan Scribner, C
	A.J. Schugel, RHP, designated for assignment.		Jesus Sucre (60).
Jan. 14	Leonys Martin, OF, signed to 2016 contract (avoids arbitration).	April 6	Rob Brantly, C, outrighted to AAA Tacoma.
Jan. 15	Charlie Furbush, LHP, signed to 2016 contract (avoids arbitration).	April 25	Mayckol Guaipe, RHP, recalled from AAA Tacoma.  Joaquin Benoit, RHP, placed on 15-day DL (retro to 3/22)
Jan. 19	Evan Scribner, RHP, signed to 2016 contract (avoids arbitration).  A.J. Schugel, RHP, claimed off waivers by Pittsburgh.		with right shoulder inflammation.
Feb. 3	Steve Lerud, C, signed to minor league contract with ML ST invite.	May 2	Joe Wieland, RHP, outrighted to AAA Tacoma.
100.0	Dae-Ho Lee, IB, signed to minor league contract with ML ST invite.	May 3	Tony Zych, RHP, placed on 15-day disabled list (retro to May
Feb. 9	Joel Peralta, RHP, signed to minor league contract with ML ST invite.	.,	with right shoulder rotator cuff tendinitis.
March 1	Guillermo Heredia, OF, signed as a free agent.		Steve Johnson, RHP, selected from AAA Tacoma.
	Jesus Sucre, C, placed on 60-day disabled list.	May 14	Luis Sardinas, INF, optioned to AAA Tacoma (postgame).
March 2	Efren Navarro, INF, signed to minor league contract with ML ST invite.	May 15	Shawn O'Malley, INF, recalled from AAA Tacoma.
March 12	Ryan Cook, RHP, placed on 60-day DL with right lat strain.	May 17	Joaquin Benoit, RHP, activated from 15-day DL
March 13	Rob Brantly, C, claimed off waivers from Chicago-AL.	May 18	Mayckol Guaipe, RHP, optioned to AAA Tacoma.
IVIdI CIT 13	Gaby Sanchez, INF, release. Guillermo Heredia, OF, optioned to AA West Tenn.	IVIAY 10	Mariners acquire PTBNL, or cash considerations, from San Diego in exchange for declining return of Rule 5 pick Jabari Blash (of).
March 16	Justin De Fratus, RHP, released.	May 22	<b>Ketel Marte</b> , INF, placed on 15-day DL with sprained left thumb.
March 18	Justin De Fratus, RHP, signed to minor league contract with ML ST invite.	may LL	Chris Taylor, INF, recalled from AAA Tacoma.
maron 10	Mike Zunino, C, optioned to AAA Tacoma.	May 24	Chris Taylor, INF, optioned to AAA Tacoma (postgame).
	Cody Martin, RHP, optioned to AAA Tacoma.	May 25	Luis Sardinas, INF, recalled from AAA Tacoma.
	Boog Powell, OF, optioned to AAA Tacoma.	May 27	Leonys Martin, OF, placed on 15-day DL (retroactive to May
March 19	David Rollins, LHP, optioned to AAA Tacoma.		26) with right rotator cuff tendinitis.
March 20	Jonathan Aro, RHP, optioned to AAA Tacoma.		Stefen Romero, INF/OF, recalled from AAA Tacoma.
	Steven Baron, C, optioned to AAA Tacoma.  Ed Lucas, INF, re-assigned to minor league camp.	May 29	Patrick Kivlehan, INF, acquired from Texas in exchange for a PTBNL or cash considerations and optioned to AAA Tacoma.
	Adrian Sampson, RHP, re-assigned to minor league camp.		<b>Evan Scribner</b> , RHP, transferred from 15-day to 60-day DL
March 27	Shawn O'Malley, INF, optioned to AAA Tacoma.		(strained right lat).
	Joe Wieland, RHP, optioned to AAA Tacoma.	May 31	Ketel Marte, INF, sent on rehab assignment to AAA Tacoma.
	Casey Coleman, RHP, re-assigned to minor league camp.	June 1	Felix Hernandez, RHP, placed on 15-day DL (retroactive to
	Justin De Fratus, RHP, re-assigned to minor league camp.		May 28) with a strained right calf.
	Dae-Ho Lee, INF, selected from AAA Tacoma.		James Paxton, LHP, recalled from AAA Tacoma.
March 28	James Paxton, LHP, optioned to AAA Tacoma.	June 2	Cody Martin, RHP, recalled from AAA Tacoma.
	Stefen Romero, OF, optioned to AAA Tacoma.	June 4	Joel Peralta, RHP, designated for assignment.
	Chris Taylor, INF, optioned to AAA Tacoma.  Jesus Montero, C, claimed of waivers by Toronto.	Julie 4	Edwin Diaz, RHP, selected from AA Jackson. Cody Martin, RHP, optioned to AAA Tacoma.
March 30	Nick Vincent, RHP, acquired from San Diego in exchange for PTBNL.		Joel Peralta, RHP, placed on unconditional release waivers.
maron co	Mayckol Guaipe, RHP, optioned to AAA Tacoma.	June 5	<b>Stefen Romero</b> , OF, optioned to AAA Tacoma (postgame).
April 2	Charlie Furbush, LHP, placed on 15-day DL (retro to 3/25)	June 6	Ketel Marte, INF, recalled from rehab assignment at AAA Ta-
	with left shoulder biceps tendinitis.		coma and activated from 15-day disabled list.
	Evan Scribner, RHP, placed on 15-day DL (retro to 3/25) with		Joel Peralta, RHP, released.
4	a strained latissimus dorsi, right shoulder.	June 10	Leonys Martin, OF, activated from 15-day disabled list.
April 3	Joel Peralta, RHP, selected from AAA Tacoma.	luno 11	Luis Šardiñas, INF, optioned to AAA Tacoma.
	Rob Brantly, C, designated for assignment.  Efren Navarro, INF, re-assigned to minor league camp.	June 11 June 17	Justin DeFratus, RHP, sent to Texas as PTBNL in May 29 trade.  Jonathan Aro, RHP, recalled from AAA Tacoma.
	Blake Parker, RHP, re-assigned to minor league camp.	Julie 17	David Rollins, LHP, recalled from AAA Tacoma.
	<b>Donn Roach</b> , RHP, re-assigned to minor league camp.		Wade Miley, LHP, placed on 15-day disabled list, retroactive
	Daniel Robertson, OF, re-assigned to minor league camp.		to June 13, with left shoulder impingement.
April 6	Opening Day Roster (25 players + 4 DL) PITCHERS (12)		Steve Johnson, RHP, designated for assignment.
	- RH Joaquin Benoit, RH Steve Cishek, RH Felix Hernandez,		David Rollins, LHP, optioned to AAA Tacoma (post game).
	RH Hisashi Iwakuma, RH Nathan Karns, LH Mike Montgom-	June 18	Adrian Sampson, RHP, selected from AAA Tacoma.
	ery, LH Vidal Nuno, LH Wade Miley, RH Joel Peralta, RH Nick Vincent, RH Taijuan Walker, RH Tony Zych <b>CATCHERS (2)</b> -	June 19	Zach Lee, RHP, acquired from Los Angeles-NL (Albuquerque) in exchange for Chris Taylor, INF. Lee optioned to Tacoma.
	Steve Clevenger, Chris lannettaINFIELDERS (6) - Robinson		Steve Johnson, RHP, clears waivers and is outrighted to Tacoma.
	otovo olovoligos, olino lainiottaini iEEDEllo (b) - Hobiliooli		otovo comicon, mm, cicaro warvers and is outrigited to racoma.

#### MARINERS 2016 TRANSACTIONS (Continued)

June 21	Jonathan Aro, RHP, optioned to AAA Tacoma.	Aug. 20	Joe Wieland, RHP, outrighted to AAA Tacoma. Drew Storen, RHP, placed on 15-day DL (retro to Aug. 20)
	Wade LeBlanc, LHP, acquired from Toronto for a PTBNL or	Aug. 22	Drew Storen, RHP, placed on 15-day DL (retro to Aug. 20)
	cash considerations (minor league trade).	•	with right shoulder inflammation.
June 22	Tom Wilhelmsen, RHP, signed as Major League free agent.		Guillermo Heredia, OF, recalled from AAA Tacoma.
ouno 22	Charlie Furbush, LHP, transferred to 60-day disabled list.		Cody Martin, RHP, optioned to AAA Tacoma (post game).
June 23	Boog Powell, MiLB OF, placed on suspended list (80 games).	Aug. 23	Taijuan Walker, recalled from AAA Tacoma.
June 24	Wade LeBlanc, LHP, selected from AAA Tacoma.	Aug. 20	Stefen Romero, INF/OF, optioned to AAA Tacoma.
Julio 24	Donn Roach, RHP, selected from AAA Tacoma.		Tony 7uch DUD return from rebab at AAA Tacoma & rein
			Tony Zych, RHP, return from rehab at AAA Tacoma & rein-
	David Rollins, LHP, recalled from AAA Tacoma.	A 0.4	stated from 15-day disabled list.
	Tom Wilhelmsen, RHP, optioned to AAA Tacoma.	Aug. 24	Tony Zych, RHP, optioned to AAA Tacoma (post game). James Paxton, LHP, return from rehab at AAA Tacoma & re-
	Norichika Aoki, OF, optioned to AAA Tacoma.	Aug. 25	James Paxton, LHP, return from renab at AAA Tacoma & re-
	Adrian Sampson, RHP, placed on 15-day DL (right flexor bundle strain).		instated from 15-day disabled list.
	Tony Zych, RHP, transferred to 60-day DL (right shoulder rotator cuff tendinitis).		Mike Freeman, INF, recalled from AAA Tacoma.
	Wade Miley, LHP, rehabilitation assignment to short-A Everett.		Wade LeBlanc, LHP, designated for assignment.
June 29	Wade Miley, LHP, activated from 15-day disabled list.	Aug. 26	Mike Freeman, INF, optioned to AAA Tacoma (post game).
	Nick Vincent, RHP, placed on 15-day disabled list (mid-back strain). Tom Wilhelmsen, RHP, recalled from AAA Tacoma.	-	Norichika Aoki, OF, optioned to AAA Tacoma (post game). Tom Wilhelmsen, RHP, placed on 15-day DL (retro to Aug.
June 30	Tom Wilhelmsen, RHP, recalled from AAA Tacoma.	Aug. 27	Tom Wilhelmsen, RHP, placed on 15-day DL (retro to Aug.
	Mike Zunino, C, recalled from AAA Tacoma.		26) with lower back spasms.
	Steve Clevenger, C, placed on 15-day disabled list (fractured		Pat Venditte, SHP, recalled from AAA Tacoma.
	third metacarpal on right hand).		Dae-Ho Lee, INF, recalled from AAA Tacoma.
	Donn Roach RHP ontinned to AAA Tacoma		Dan Altavilla RHP recalled from AAA Tacoma
July 4	Donn Roach, RHP, optioned to AAA Tacoma. David Rollins, LHP, optioned to AAA Tacoma.	Aug. 30	Dan Altavilla, RHP, recalled from AAA Tacoma.  Jarrett Grube, RHP, outrighted to AAA Tacoma.
	Daniel Robertson, OF, selected from AAA Tacoma.	Aug. 31	Pan Camal OF acquired from New York Al. in evolungs for
July 5	Adrian Compour DUD transferred from 15 day to 60 day	Aug. 51	Ben Gamel, OF, acquired from New York-AL, in exchange for Jio Orozco, RHP, and Juan De Paula, RHP.
	Adrian Sampson, RHP, transferred from 15-day to 60-day	0	JIO OFOZCO, KMP, AND JUAN DE PAUIA, KMP.
	disabled list (right flexor bundle strain)	Sept. 1	Evan Scribner, RHP, return from rehab assignment & rein-
	Ryan Strausborger, OF, acquired from Texas in exchange for		stated from 60-day disabled list.
	cash _		stated from 60-day disabled list.  Nathan Karns, RHP, transferred to 60-day disabled list.  Minor leaguers Jake Brentz (lhp) & Pedro Vasquez (rhp) sent to
July 6	Mike Zunino, C, optioned to AAA Tacoma.		Minor leaguers Jake Brentz (Inp) & Pedro Vasquez (rnp) sent to
	<b>Jesus Sucre</b> , C, recalled from rehabilitation assignment at		Pittsburgh as PTBNL in Arquimedes Caminero trade of Aug. 6.
	AAA Tacoma and activated from 60-day disabled list.	Sept. 2	Ben Gamel, OF, reported.
	David Rollins, LHP, recalled from AAA Tacoma.		Jesus Sucre, C, recalled from AAA Tacoma.
	Taijuan Walker, RHP, placed on 15-day disabled list (right foot tendinitis).	Sept. 4	Drew Storen, RHP, recalled from rehab at AAA Tacoma &
	Steve Clevenger, C, transferred from 15-day to 60-day disabled list.	-	activated from 15-day DL.
July 19	<b>Daniel Robertson</b> , OF, optioned to AAA Tacoma (post game).		David Rollins, LHP, recalled from AAA Tacoma.
,	David Rollins, LHP, optioned to AAA Tacoma (post game).		Wade LeBlanc, LHP, outrighted to AAA Tacoma.
July 20	Felix Hernandez, RHP, recalled from rehabilitation assign-	Sept. 6	Norichika Aoki, OF, recalled from AAA Tacoma.
July 20	ment at AAA Tacoma and activated from 15-day disabled list.	Sept. 10	Tom Wilhelmsen, RHP, activated from 15-day disabled list.
	Norichika Anki OE recalled from AAA Tacoma	Sept. 12	Mike Froman INE recalled from AAA Tacoma
	Mike Zunine C recalled from AAA Tacoma	36pt. 12	Mike Freeman, INF, recalled from AAA Tacoma. Cody Martin, RHP, recalled from AAA Tacoma.
	Norichika Aoki, OF, recalled from AAA Tacoma.  Mike Zunino, C, recalled from AAA Tacoma.  Dan Vogelbach, 1B, and Paul Blackburn, RHP, acquired from		Daniel Vegelbach INE receiled from AAA Tacome
	Chicago NI, for Mike Montgomery LUD and Jorden Price DUD	Cont 12	Daniel Vogelbach, INF, recalled from AAA Tacoma.
	Chicago-NL for Mike Montgomery, LHP and Jordan Pries, RHP.	Sept. 13	Wade LeBlanc, LHP, traded to Pittsburgh for a PTBNL or cash considerations.
	Dan Vogelbach, 1B, optioned to AAA Tacoma.	Sept. 14	Joe Wieland, RHP, traded to ATL in exchange for a PTBNL or cash.
	Jesus Sucre, C, optioned to AAA Tacoma.	Sept. 23	Steve Clevenger, C, suspended without pay for remainder of season.
July 22	Luis Sardinas, INF, recalled from AAA Tacoma.	Sept. 30	Tim Lopes, INF, sent to Toronto to complete trade for LHP Pat Venditte.
Julý 23	Ketel Marte, SS, placed on 15-day DL, retro to July 18 (mononucleosis).	Oct. 15	Steve Johnson, RHP, elects free agency.
	David Rollins, LHP, recalled from AAA Tacoma.	Oct. 31	Steve Clevenger, C, reinstated from suspended list.
July 26	<b>Drew Storen</b> , RHP, acquired from Toronto for <b>Joaquin Benoit</b> , RHP.	Nov. 1	Norichika Aoki, OF, released.
July 29	Guillermo Heredia, OF, recalled from AAA Tacoma.	Nov. 2	Steven Baron, C, designated for assignment.
	David Rollins, LHP, optioned to AAA Tacoma. Nathan Karns, RHP, placed on 15-day DL (lower back strain);		Ryan Cook, RHP, outrighted to AAA Tacoma.  Charlie Furbush, LHP, reinstated from 60-day DL & outrighted to AAA Tacoma; Furbush elects free agency.
July 30	Nathan Karns, RHP, placed on 15-day DL (lower back strain);		Charlie Furbush, LHP, reinstated from 60-day DL & out-
-	transferred 60-day DL Sept. 1.		righted to AAA Tacoma; Furbush elects free agency.
	Cody Martin, RHP, recalled from AAA Tacoma.		Adrian Sampson, RHP, claimed off waivers by Texas.
July 31	Ariel Miranda, LHP, acquired from BAL in exchange for Wade Miley, LHP.		Ryan Weber, RHP, claimed off waivers from Atlanta.
,	Ariel Miranda, LHP, optioned to AAA Tacoma.	Nov. 3	Norichika Aoki, OF, claimed off waivers by Houston.
Aug. 1	Donn Roach, RHP recalled from AAA Tacoma		Steve Clevenger, C, outrighted to AAA Tacoma; elects free agency.
rug. i	Donn Roach, RHP, recalled from AAA Tacoma. Patrick Kivlehan, INF, designated for assignment.		Franklin Gutierrez, OF, elects free agency.
	Mike Freeman, OF, claimed off waivers from Arizona & optioned to AAA.		Chris lannetta C electe free agency
Aug. 3	Donn Roach, RHP, optioned to AAA Tacoma (postgame).		Chris lannetta, C, elects free agency. Nathan Karns, RHP, reinstated from 60-day DL.
Aug. 4	Stove Cichek DUD placed on 15 day DL retre to Aug 2 (left his labrum toor)		Dae-He Lee 1D electe free agency
Aug. +	Steve Cishek, RHP, placed on 15-day DL, retro to Aug. 2 (left hip labrum tear).		Dae-Ho Lee, 1B, elects free agency. Adam Lind, 1B, elects free agency.
	Blake Parker, RHP, selected from AAA Tacoma. Ariel Miranda, LHP, recalled from AAA Tacoma.		Draw Ctoron DUD closts from agency
	Mayokal Cusina DUD released	Nov. 4	Drew Storen, RHP, elects free agency.
	Mayckol Guaipe, RHP, released.	Nov. 4	Dean Kiekhefer, LHP, cliamed off waivers from St. Louis.
	Patrick Kivlehan, INF, claimed off waivers by San Diego.	Nov. 7	Ryan Cook, RHP, elects free agency.
Aug. 6	Taijuan Walker, RHP, return from rehab assignment at AAA		Carlos Ruiz, C, acquired from Los Angeles (NL) in exchange
	Tacoma and activated from 15-day disabled list.		for Vidal Nuno, LHP.
	Luis Sardinas, INF, optioned to AAA Tacoma.  Pat Vindette, SHP, acquired from Toronto in exchange for a	Nov. 9	Steven Baron, C, released.  Danny Valencia, INF, acquired from Oakland in exchange for
	rat vindette, SHP, acquired from Toronto in exchange for a	Nov. 12	Daniny Valencia, INF, acquired from Dakland in exchange for
	PTBNL, optioned to AAA Tacoma.		Milb RHP Paul Blackburn.
	<b>Arquimedes Caminero</b> , RHP, acquired from Pittsburgh for a	Nov. 18	David Rollins, LHP, claimed off waivers by Chicago-NL.
	PTBNL (Jake Brentz (Ihp) & Pedro Vasquez (rhp), Sept. 1).		Stefen Romero, OF, released (player wishes to play in Japan). Taylor Motter, INF, and Richie Shaffer, INF, acquired from
	Donn Roach, RHP, designated for assignment.  Blake Parker, RHP, designated for assignment.		laylor Motter, INF, and Richie Shaffer, INF, acquired from
	Blake Parker, RHP, designated for assignment.		Tampa Bay in exchange for MiLB RHPs Dylan Thompson, An-
Aug. 7	NICK VINCENT, KHP, return from renab assignment at AAA		drew Kittredge & MiLB INF Dalton Kelly.
	Tacoma and activated from 15-day disabled list.  Cody Martin, RHP, optioned to AAA Tacoma.		James Pazos, LHP, acquired from New York-AL in exchange
	Cody Martin, RHP, optioned to AAA Tacoma.		for MiLB RHP Zack Littell.
	Mike Freeman, INF, recalled from AAA Tacoma.		Paul Fry, LHP; D.J. Peterson, INF; and Thyago Vieira, RHP;
Aug. 8	Arquimedes Caminero, KHP, reports.		Paul Fry, LHP; D.J. Peterson, INF; and Thyago Vieira, RHP; selected from AAA Tacoma.
-	Taijuan Walker, RHP, optioned to AAA Tacoma.		Tom Wilhelmsen, RHP, designated for assignment.
Aug. 9	Mike Freeman, INF, optioned to AAA Tacoma.	Nov. 22	Tom Wilhelmsen, RHP, released.
	Ketel Marte, INF, return from rehab assignment at AAA Ta-	Nov. 23	Acquired Jean Segura, INF: Mitch Haniger, OF: and Zac Curtis
	coma and activated from 15-day disabled list.		LHP, from Arizona for Taijuan Walker, RHP and Ketel Marte, INF.  Pat Venditte, SHP, designated for assignment.  Acquired Rob Whalen, RHP and Max Povse, RHP from At-
	Guillermo Heredia, OF, optioned to AAA Tacoma (post game).		Pat Venditte, SHP, designated for assignment.
	Donn Roach, RHP, claimed off waivers by Detroit.	Nov. 28	Acquired Rob Whalen, RHP and Max Povse, RHP from At-
	Blake Parker, RHP, claimed off waivers by New York-AL.		lanta in exchange for Alex Jackson, mild up, and a Pibnl
Aug. 10	Luis Sardinas, INF, designated for assignment.		(Tyler Pike, milb LHP, on Dec. 9).
	Jarrett Grube, RHP, selected from AAA Tacoma.		Rvan Weber, RHP, designated for assignment.
	Jarrett Grube, RHP, optioned to AAA Tacoma (nost name)	Dec. 1	Pat Venditte, SHP, outrighted to AAA Tacoma.
Aug. 12	Jarrett Grube, RHP, optioned to AAA Tacoma (post game). Joe Wieland, RHP, selected from AAA Tacoma.	Dec. 2	Pát Venditte, SHP, outrighted to AAA Tácoma. Ryan Weber, RHP, outrighted to AAA Tacoma.
/10g. 12	Daniel Robertson, OF, designated for assignment.	Dec. 5	Casey Fien, RHP, signed as Major League free agent.
Aug. 14	Luis Sardinas, INF, traded to SD for PTBNL or cash considerations.	D00. J	Jesus Sucre, C, signs 2017 contract.
Aug. 14	Daniel Robertson OF outrighted to AAA Tacoma		Marc Rzepczynski, LHP, signed as Major League free agent.
Aug 16	Daniel Robertson, OF, outrighted to AAA Tacoma.  James Paxton, LHP, placed on 15-day DL (retro to Aug. 8)		Dean Kiekhefer, LHP, and Zach Lee, RHP, designated for assignment.
Aug. 16		Doc 7	
	with left elbow contusion.	Dec. 7	Chris Heston, RHP, acquired from San Francisco in exchange for PTBNL.
Aug 10	Cody Martin, RHP, recalled from AAA Tacoma.	Dog O	Richie Shaffer, INF, designated for release.  Dean Kiekhefer, LHP, outrighted to AAA Tacoma.
Aug. 19	Steve Cishek, RHP, recalled from rehabilitation assignment	Dec. 9	Dean Niekneter, LHP, outrignted to AAA Tacoma.
	at short-A Everett and activated from 15-day disabled list.	Dec. 12 Dec. 13	Zach Lee, RHP, claimed off waivers by San Diego.
	Joe Wieland, RHP, optioned to AAA Tacoma.	Dec. 13	Richie Shaffer, INF, claimed off waivers by Philadelphia.
	Stefen Romero, INF/OF, recalled from AAA Tacoma.	Dec. 16	Arquimedes Caminero, RHP, released (player wishes to sign in Japan).
	Dae-Ho Lee, INF, optioned to AAA Tacoma.	76	

#### **2016 MARINERS HOME ATTENDANCE**

GAME					GAME	SERIES	SEASON
NO	DATE	DAY	D/N	OPPONENT	ATTENDANCE	TOTAL	TOTAL
1	4/8	Fri	N	Oakland	47,065		47,065
2	4/9	Sat	N	Oakland	36,536		83,601
3	4/10	Sun	D	Oakland	30,852	114,453	114,453
4 5	4/11 4/12	Mon Tue	N N	Texas Texas	13,468 13,376		127,921
6	4/12	Wed	D	Texas	15,092	41,936	141,297 156,389
7	4/25	Mon	N	Houston	14,833	41,550	171,222
8	4/26	Tue	N	Houston	13,837		185,059
9	4/27	Wed	N	Houston	14,174	42,844	199,233
10	4/29	Fri	N	Kansas City	38,685		237,918
11	4/30	Sat	N	Kansas City	43,447		281,365
12	5/1	Sun	D	Kansas City	37,086	119,218	318,451
13	5/9	Mon	N	Tampa Bay	15,230		333,681
14 15	5/10 5/11	Tue Wed	N D	Tampa Bay	16,013	54.244	349,694
16	5/13	Fri	N	Tampa Bay LA Angels	23,001 34,670	54,244	372,695 407,365
17	5/14	Sat	N	LA Angels	42,038		449,403
18	5/15	Sun	D	LA Angels	40,854	117,562	490,257
19	5/23	Mon	N	Oakland	16,370	,	506,627
20	5/24	Tue	N	Oakland	17,477		524,104
21	5/25	Wed	N	Oakland	19,226	53,073	543,330
22	5/27	Fri	N	Minnesota	40,920		584,250
23	5/28	Sat	N	Minnesota	28,314	100.000	612,564
24	5/29	Sun	D	Minnesota	33,752	102,986	646,316
25 26	5/30 5/31	Mon Tue	D D	San Diego San Diego	29,776 16,841	46,617	676,092 692,933
27	6/6	Mon	N	Cleveland	15,831	40,017	708,764
28	6/7	Tue	N	Cleveland	16,951		725,715
29	6/8	Wed	N	Cleveland	15,345		741,060
30	6/9	Thu	N	Cleveland	19,910	68,037	760,970
31	6/10	Fri	N	Texas	37,057		798,027
32	6/11	Sat	N	Texas	36,071		834,098
33	6/12	Sun	D	Texas	39,267	112,395	873,365
34	6/24	Fri	N	St. Louis	35,752		909,117
35 36	6/25 6/26	Sat Sun	N D	St. Louis St. Louis	40,434 35,973	112,159	949,551 985,524
37	6/28	Tue	N	Pittsburgh	24,842	112,139	1,010,366
38	6/29	Wed	N	Pittsburgh	25,418	50,260	1,035,784
39	6/30	Thu	N	Baltimore	23,721	,	1,059,505
40	7/1	Fri	N	Baltimore	33,020		1,092,525
41	7/2	Sat	N	Baltimore	29,387		1,121,912
42	7/3	Sun	D	Baltimore	31,432	117,560	1,153,344
43	7/15	Fri	N	Houston	29,217		1,182,561
44	7/16	Sat	D	Houston	41,391	07.040	1,223,952
45 46	7/17 7/18	Sun Mon	D N	Houston Chicago WS	27,332 20,601	97,940	1,251,284 1,271,885
47	7/10	Tue	N	Chicago WS	24,855		1,271,003
48	7/20	Wed	D	Chicago WS	40,026	85,482	1,336,766
49	8/1	Mon	N	Boston	29,498	00,.02	1,366,264
50	8/2	Tue	N	Boston	25,322		1,391,586
51	8/3	Wed	N	Boston	24,509		1,416,095
52	8/4	Thu	N	Boston	33,375	112,704	1,449,470
53	8/5	Fri	N	LA Angels	40,354		1,489,824
54	8/6	Sat	N	LA Angels	45,618	100 704	1,535,442
55 56	8/7	Sun	D	LA Angels	44,812	130,784	1,580,254
56 57	8/8 8/9	Mon Tue	N N	Detroit Detroit	20,002 19,744		1,600,256 1,620,000
58	8/10	Wed	N	Detroit	28,742	68,488	1,648,742
59	8/19	Fri	N	Milwaukee	37,783	55,400	1,686,525
60	8/20	Sat	N	Milwaukee	29,040		1,715,565
					•		

#### 2016 MARINERS HOME ATTENDANCE (Continued)

GAME NO	DATE	DAY	D/N	OPPONENT	GAME Attendance	SERIES TOTAL	SEASON TOTAL
61	8/21	Sun	D	Milwaukee	35,834	102,657	1,751,399
62	8/22	Mon	N	NY Yankees	24,388	,	1,775,787
63	8/23	Tue	N	NY Yankees	24,637		1,800,424
64	8/24	Wed	D	NY Yankees	41,558	90,583	1,841,982
65	9/2	Fri	N	LA Angels	16,775		1,858,757
66	9/3	Sat	N	LA Angels	20,397		1,879,154
67	9/4	Sun	D	LA Angels	24,048	61,220	1,903,202
68	9/5	Mon	D	Texas	23,591		1,926,793
69	9/6	Tue	N	Texas	14,615		1,941,408
70	9/7	Wed	N	Texas	15,440		1,956,848
71	9/8	Thu	N	Texas	17,499	71,145	1,974,347
72	9/16	Fri	N	Houston	30,192		2,004,539
73	9/17	Sat	N	Houston	32,318		2,036,857
74	9/18	Sun	D	Houston	25,404	87,914	2,062,261
75	9/19	Mon	N	Toronto	34,807		2,097,068
76	9/20	Tue	N	Toronto	33,598		2,130,666
77	9/21	Wed	D	Toronto	39,614	108,019	2,170,280
78	9/29	Thu	N	Oakland	19,803		2,190,083
79	9/30	Fri	N	Oakland	24,116		2,214,199
80	10/1	Sat	N	Oakland	29,540		2,243,739
81	10/2	Sun	D	Oakland	24,876	98,335	2,268,615

<sup>\*</sup> Sellouts (2) - 4/8 vs. Oakland (Home Opener), 8/6 vs. LAA (Ken Griffey Jr. Number Retirement)

#### 2016 Attendance Breakdown at Safeco Field:

Day Game High - 44,812, Aug. 7 vs. LA Angels; Day Game Low - 15,092, April 13 vs. Texas; Night Game High - 47,065, April 8 vs. Oakland; Night Game Low - 13,376, April 12 vs. Texas

#### 2016 Monthly Attendance Breakdown at Safeco Field:

**April** - 281,365 (25,579 avg); **May** - 411,568 (27,438 avg); **June** - 366,572 (28,198 avg); **July** - 277,261 (30,807 avg); **August** - 505,216 (31,576 avg); **September** - 426,633 (25,096 avg)

2017	Seattle Mariners Birth	days
January (10)	May (2)	September (5)
Nick Hagadone 1/1/86	James Pazos 5/5/91	Shae Simmons 9/3/90
Edgar Martinez 1/2/63	Ben Gamel 5/17/92	Dan Altavilla 9/8/92
Thyago Vieira 1/7/93		Mike Hampton 9/9/72
Ariel Miranda 1/10/89	June (4)	Taylor Motter 9/18/89
Manny Acta 1/11/69	Scott Servais 6/4/67	Danny Valencia 9/19/84
Casey Candaele 1/12/61	Fleming Baez 6/10/81	
Boog Powell 1/14/93	Drew Smyly 6/13/89	October (4)
Carlos Ruiz 1/22/79	Steve Cishek 6/18/86	Jonathan Aro 10/10/90
Guillermo Heredia 1/31/91	lub. (E)	Casey Fien 10/21/83
Rob Whalen 1/31/94	<b>July (5)</b> Nelson Cruz	Robinson Canó 10/22/82
February (2)	Zac Curtis	Tim Bogar 10/28/66
Jean Machi2/1/82	Nick Vincent	November (2)
Yoyani Gallardo2/1/86	Evan Scribner 7/19/85	Kyle Seager 11/3/87
Tovarii Gailardo	Paul Fry 7/26/92	James Paxton 11/6/88
March (4)	1 ddi 11y 1720/02	December (6)
Leonys Martin 3/6/88	August (9)	Steven Baron 12/7/90
Jean Segura 3/17/90	Mike Freeman 8/4/87	Daniel Vogelbach 12/17/92
Edwin Diaz 3/22/94	Tony Zych 8/7/90	Mitch Haniger 12/17/92
Mike Zunino 3/25/91	Nevin Ashley 8/14/84	Shawn O'Malley 12/28/87
April (4)	Jarrod Dyson 8/15/84	Mel Stottlemyre 10/28/63
Felix Hernandez 4/8/86	Scott Brosius 8/15/66	D.J. Peterson 12/31/91
Chris Heston 4/10/88	Tuffy Gosewisch 8/17/83	2.0.1 0.0.0011
Hisashi lwakuma 4/12/81	Dillon Overton 8/17/91	
111343111 Wakuiiia 4/12/01	Chris Prieto	
	Marc Rzepczynski 8/29/85	

# 2017 SEATTLE MARINERS OPPONENTS



Marlins outfielder Ichiro Suzuki returns to Safeco Field in April.

# BALTIMORE ORIOLES



Oriole Park at Camden Yards 333 W. Camden Street Baltimore, MD 21201 (410) 547-6150

Oriole Park Capacity	45,971
Field Dimensions (L-R)	
Chairman of the Board, Cl	EO Peter Angelos
Executive VP, Baseball Op	erationsDan Duquette
Field Manager	Buck Showalter
Trainers	Richie Bancells, Brian Ebel
	Kristen Hudak
	Jim Misudek
Director, Team Travel	Kevin Buck

### Seattle vs. Baltimore All-Time

Year	Home	Road	Totals
1977-79	5-11	1-15	6-26
1980-89	24-33	27-30	51-63
1990-99	33-24	24-34	57-58
2000-09	31-20	18-25	49-45
2010	3-0	3-3	6-3
2011	2-1	0-3	2-4
2012	1-5	0-3	1-8
2013	2-1	2-1	4-2
2014	1-3	1-2	2-5
2015	2-1	1-2	3-3
2016	4-0	2-1	6-1
Total:	108-99	79-119	187-218

### **Last Seattle Sweep**

	at SEA	at BAL
3-Game:	4/19-21/10	9/7-9/07
1-Game	6/30-7/3/16	nover

### **Last Baltimore Sweep**

	at SEA	at BAL
3-Game:	9/17-19/12	8/6-8/12
4-Game:	never	4/4-7/08

### 2016 Series Scores Seattle won series, 6-1

Date	Site	W-L	Scr.	Date	Site	W-L	Scr.
5/17	BAL	W	10-0	6/30	SEA	W	5-3
5/18	BAL	L	2-5	7/1	SEA	W	5-2
5/19	BAL	W	7-2	7/2	SEA	W	12-6
				7/3	SEA	W	9-4

### vs. Baltimore

At Kingdome – 59-68 At Safeco – 49-31 At Memorial Stadium (thru 1991) – 37-48 At Oriole Park at Camden Yards – 42-71 Total – 187-218

# Long Streaks vs. Baltimore

HOME WINNING: 15, 6/2/99-5/24/02 HOME LOSING: 8, 5/1/83-8/31/8/10 ROAD WINNING: 5, 9/3/90-4/30/91 ROAD LOSING: 14, 5/6/77-7/24/79 OVERALL WINNING: 10, 6/22/00-5/31/01 OVERALL LOSING: 8, 4x, last: 7/3/12-9/19/12

NOTE: Seattle is 11-20 over the last 9 seasons at Oriole Park.

# BOSTON RED SOX



Fenway Park Four Yawkey Way Boston, MA 02215 (617) 226-6000

Fenway Park Capacity37,497 Field Dimensions (L-R)	
Principal Owner	
President	Sam Kennedy
President, Baseball Operations Da	avid Dombrowski
Field Manager	John Farrell
Trainers Brad Pearsor	, Masai Takahashi
Paul Buc	hheit, Jon Jochim
Senior Director, Media Relations	Kevin Gregg
Senior Manager, Media Relations	
Senior Director, Team Travel	Jack McCormick

### Seattle vs. Boston All-Time

Year	Home	Road	Totals
1977-79	3-13	5-12	8-25
1980-89	28-32	26-34	54-66
1990-99	23-31	23-40	46-71
2000-09	29-19	14-22	43-41
2010	2-5	1-2	3-7
2011	2-1	2-4	4-5
2012	4-3	0-2	4-5
2013	1-3	0-3	1-6
2014	2-1	3-0	5-1
2015	2-2	1-2	3-4
2016	2-2	1-2	3-4
Total:	98-112	76-123	174-235

### **Last Seattle Sweep**

	at SEA	at BOS
-Game:	6/25-27/07	8/22-24/14
-Game:	never	never

### **Last Boston Sweep**

	at SEA	at BOS
3-Game:	9/13-15/10	7/30-8/1/13
4-Game:	never	8/22-25/03

### 2016 Series Scores Seattle lost series, 3-4

Date	Site	W-L	Scr.	Date	Site	W-L	Scr.
6/17	BOS	W	8-4	8/1	SEA	W	2-1
6/18	BOS	L	2-6	8/2	SEA	L	4-5
6/19	BOS	L	1-2	8/3	SEA	L	1-3
				8/4	SFA	W	3-2

### vs. Boston

At Kingdome – 53-73 At Safeco – 45-39 At Fenway Park – 76-123 Total – 174-235

# Long Streaks vs. Boston

HOME WINNING: 9, 7/22/06-8/3/07 HOME LOSING: 8, 5/13/77-6/11/78 ROAD WINNING: 5, 6/29/84-5/15/85 ROAD LOSING: 9, 5/1/11-8/1/13 OVERALL WINNING: 5, 7/22/06-8/27/06 OVERALL LOSING: 15, 5/4/77-6/17/78

**NOTE:** The home team is 25-7-3 over the last 35 home series...Seattle is 10-5-3 while Boston is 15-2.

# **CHICAGO** WHITE SOX

U.S. Cellular Field 333 West 35th St. Chicago, IL 60616 (312) 674-1000

U.S. Cellular Field Capacity
Chairman
Field ManagerRobin Ventura
Trainers Herm Schneider, Brian Ball
Sr. Vice President, Communi cationsScott Reifert
Senior Director, Media RelationsBob Beghtol
Assistant Director, Media Relations Ray Garcia
Director of Team Travel Ed Cassin

### Seattle vs. Chicago All-Time

		•	
Year	Home	Road	Totals
1977-79	9-12	12-10	21-22
1980-89	30-32	22-39	52-71
1990-99	35-25	27-34	62-59
2000-09	28-16	17-28	45-44
2010	1-2	0-7	1-9
2011	1-5	1-2	2-7
2012	0-3	1-5	1-8
2013	2-1	1-2	3-3
2014	3-1	1-2	4-3
2015	1-2	2-2	3-4
2016	2-1	1-3	3-4
Total:	112-100	85-134	197-234

### Last Seattle Sween

	or oourno c	31100p
	at SEA	at CWS
3-Game:	8/17-19/07	5/2-4/03
4-Game:	8/21-24/98	8/30-9/1/99

### Last Chicago Sweep

	at SEA	at CWS
3-Game:	4/20-22/12	8/24-26/12
4-Game:	6/23-26/94	7/26-29/10

### 2016 Series Scores Seattle lost series, 3-4

Date	Site	W-L	Scr.	Date	Site	W-L	Scr.
7/18	SEA	W	4-3	8/25	CWS	L	6-7
7/19	SEA	L	1-6	8/26	CWS	W	3-1
7/20	SEA	W	6-5	8/27	CWS	L	3-9
				8/28	CWS	- 1	1-4

### vs. Chicago

At Kinadome - 71-69 At Safeco - 40-31 At Comiskey (thru 1990) - 37-52 At U.S. Cellular Field - 49-82 Total - 197-234

# Long Streaks vs. Chicago

HOME WINNING: 7, 6/15/92-10/4/92 HOME LOSING: 8, 2x, last: 5/7/11-4/22/12 ROAD WINNING: 5, 10/2/77-9/7/78 ROAD LOSING: 10, 2x, last: 4/29/09-6/7/11 OVERALL WINNING: 7, 8/9/99-9/1/99 OVERALL LOSING: 9, 2x, last: 5/10/94-7/31/94

NOTE: Seattle has lost 9 of the last 13 (4-8-1) season series.

# CLEVELAND **INDIANS**



Progressive Field 2401 Ontario Street Cleveland, OH 44115 (216) 420-4200

Progressive Field Capacity Field Dimensions (L-R)	
` '	
Owner & Chief Executive Officer. President of Baseball Operations	
General Manager	
Field Manager	
TrainersJames Quinlan, Jeff Desj	
Director, Baseball Information	Bart Swain
Asst. Director, Baseball Info	Court Berry-Tripp
Director of Team Travel	Mike Seghi

### Seattle vs. Cleveland All-Time

Year	Home	Road	Totals
1977-79	6-10	3-12	9-22
1980-89	27-33	21-39	48-72
1990-99	27-26	25-28	52-54
2000-09	18-24	23-21	41-45
2010	2-2	2-1	4-3
2011	0-3	4-2	4-5
2012	4-2	0-2	4-4
2013	2-1	0-4	2-5
2014	2-1	2-1	4-2
2015	1-3	2-1	3-4
2016	2-2	2-1	4-3
Total:	91-107	84-112	175-219

### **Last Seattle Sweep**

	at SEA	at CLE
3-Game:	8/20-22/12	8/29-31/08
4-Game:	never	never

# **Last Cleveland Sweep**

	at SEA	at CLE
3-Game:	4/8-10/11	8/18-20/00
4-Game:	never	5/17-20/13

# 2016 Series Scores Seattle lost series, 3-4

Date	Site	W-L	Scr.	Date	Site	W-L	Scr.
4/19	CLE	L	2-3	6/6	SEA	L	1-3
4/20	CLE	W	2-1	6/7	SEA	W	7-1
4/21	CLE	W	10-7	6/8	SEA	W	7-3
				6/9	SEA	L	3-5

### vs. Cleveland

At Kingdome - 59-66 At Safeco - 32-41

At Cleveland Stadium (thru 1993) - 36-63

At Progressive Field - 48-49 Total - 175-219

### Long Streaks vs. Cleveland

HOME WINNING: 9, 8/27/92-6/7/94 HOME LOSING: 8, 3/31/98-8/22/99 ROAD WINNING: 6, 7/4/90-7/26/91 ROAD LOSING: 8, 8/27/77-6/16/79 OVERALL WINNING: 8, 7/15/90-7/12/91 OVERALL LOSING: 8, 9/26/86-6/13/87

NOTE: The visiting team is 14-7-3 in series over the last 11 seasons since 2005...Cleveland is 6-3-3, Seattle is 8-4.

# DETROIT TIGERS

到

Comerica Park 2100 Woodward Ave. Detroit, MI 48201 (313) 471-2000

Comerica Park Capacity Field Dimensions (L-R)	
Owner/Director	& GM Al Avila Brad Ausmus nkin, Doug Teter Ron Colangelo Chad Crunk
Traveling Secretary	Brian Britten

### Seattle vs. Detroit All-Time

Year	Home	Road	Totals
1977-79	7-10	6-10	13-20
1980-89	31-27	17-39-1	48-66-1
1990-99	30-25	23-33	53-58
2000-09	21-21	21-25	42-46
2010	4-1	1-2	5-3
2011	1-2	5-2	6-4
2012	2-1	3-0	5-1
2013	1-2	1-3	2-5
2014	2-1	2-1	4-2
2015	1-2	2-2	3-4
2016	3-0	0-4	3-4
Total:	103-92	81-121-1	184-213

### **Last Seattle Sweep**

	at SEA	at DEI
3-Game:	8/8-10/16	4/24-26/12
4-Game:	never	8/7-9/98

# Last Detroit Sweep

	at SEA	at DET
3-Game:	4/21-23/06	5/20-22/08
4-Game:	never	6/20-23/16

# 2016 Series Scores Seattle lost series, 3-4

Date	Site	W-L	Scr.	Date	Site	W-L	Scr.
6/20	DET	L	7-8	8/8	SEA	W	3-0
6/21	DET	L	2-4	8/9	SEA	W	6-5
6/22	DET	L	1-5	8/10	SEA	W	3-1
6/23	DET	L	4-5				

### vs. Detroit

At Kingdome – 66-62 At Safeco – 37-30 At Tiger Stadium (thru 1999) – 46-82-1 At Comerica Park – 35-39 Total – 184-213

# Long Streaks vs. Detroit HOME WINNING: 7, 8/21/01-4/25/03

HOME WINNING: 7, 8/21/01-4/25/03 HOME LOSING: 5, 3x, last: 4/21/06-7/8/06 ROAD WINNING: 6, 8/21/02-4/30/04 ROAD LOSING: 9, 7/26/94-4/10/96 OVERALL WINNING: 8, 4/27/03-4/30/04 OVERALL LOSING: 11, 6/3/80-5/1/81

**NOTE:** Seattle has won 4 of the last 7 season series after losing 6 consecutive season series (2004-2009).

# HOUSTON ASTROS



Minute Maid Park 501 Crawford St. Houston, TX 77002 (713) 259-8000

Minute Maid Park Capacity Field Dimensions (L-R)	
Owner & Chairman	
President, Business Operations	
General Manager	Jeff Luhnow
Field Manager	A.J. Hinch
Trainers Jeremiah Randall, Daniel Roberts	, Scott Barringer
Senior VP, Marketing & Comm	Anita Sehgal
Vice President, Communications	Gene Dias
Senior Manager, Communications	.Steve Grande
Senior Manager, Communications	Dena Propis
Manager, Team Operations	Derek Vigoa

### Seattle vs. Houston All-Time

Year	Home	Road	Totals
2002		2-1	2-1
2004	1-2		1-2
2007		0-3	0-3
2013	3-6	7-3	10-9
2014	4-6	6-3	10-9
2015	4-5	3-7	7-12
2016	4-5	4-6	8-11
Total:	16-24	22-23	38-47

### Last Seattle Sweep

	at SEA	at HOU
3-Game:	never	6/30-7/2/14
4-Game:	never	never

### **Last Houston Sweep**

	at SEA	at HOU
3-Game:	9/9-11/13	7/4-7/6/16
4-Game:	never	4/30-5/3/15

### 2016 Series Scores Seattle lost series, 8-11

					-, -		
Date	Site	W-L	Scr.	Date	Site	W-L	Scr.
4/25	SEA	W	3-2	7/15	SEA	L	3-7
4/26	SEA	W	11-1	7/16	SEA	W	1-0
4/27	SEA	L	4-7	7/17	SEA	L	1-2
5/5	HOU	W	6-3	9/16	SEA	L	0-6
5/6	HOU	L	3-6	9/17	SEA	L	1-2
5/7	HOU	W	3-2	9/18	SEA	W	7-3
5/8	HOU	L	1-5	9/26	HOU	W	4-3
7/4	HOU	L	1-2	9/27	HOU	L	4-8
7/5	HOU	L	2-5	9/28	HOU	W	12-4
7/6	HOU	L	8-9				

#### vs. Houston

At Safeco – 16-24 At Minute Maid Park – 22-23 Total – 38-47

### Long Streaks vs. Houston

HOME WINNING: 3, 2x, last: 4/22-6/20/15 HOME LOSING: 6, 6/12/13-4/22/14 ROAD WINNING: 6, 2x, last: 5/3-9/19/14 ROAD LOSING: 7, 9/20/14-6/12/15 OVERALL WINNING: 6, 7/19-8/31/13 OVERALL SISING: 6, 9/10-34/22/14

# KANSAS CITY ROYALS



Kauffman Stadium One Royal Way Kansas City, MO 64129 (816) 921-8000

Kauffman Stadium Capacity
Owner/Chief Executive OfficerDavid Glass PresidentDan Glass
Senior VP/Baseball Operations/GM Dayton Moore
Field ManagerNed Yost
TrainersNick Kenney, Kyle Turner
VP, Communications & Broadcasting Mike Swanson
Assistant Director, CommunicationsMike Cummings
Sr. Director, Team TravelJeff Davenport

# Seattle vs. Kansas City All-Time

Year	Home	Road	Totals
1977-79	5-17	8-13	13-30
1980-89	33-32	26-38	59-70
1990-99	32-27	23-37	55-64
2000-09	26-13	28-23	54-36
2010	2-4	2-1	4-5
2011	2-2	1-3	3-5
2012	4-0	3-1	7-1
2013	2-1	1-3	3-4
2014	2-2	3-0	5-2
2015	1-2	1-2	2-4
2016	2-1	2-2	4-3
Total:	111-101	98-123	209-224

### Last Seattle Sweep

	at SEA	at KC
3-Game:	8/15-17/05	6/20-22/14
4-Game:	7/26-29/12	5/25-28/01

# **Last Kansas City Sweep**

	at SEA	at KC
3-Game:	7/5-7/10	6/5-7/92
4-Game:	8/17-20/89	9/15-18/08

# 2016 Series Scores Seattle lost series, 2-4

Date	Site	W-L	Scr.	Date	Site	W-L	Scr.
4/29	SEA	W	1-0	7/7	KC	L	3-4
4/30	SEA	W	6-0	7/8	KC	W	3-2
5/1	SEA	L	4-1	7/9	KC	L	3-5
				7/10	KC	W	8-5

### vs. Kansas City

At Kingdome – 69-74 At Safeco – 42-27 At Kauffman – 98-123 Total – 209-224

# Long Streaks vs. Kansas City

HOME WINNING: 9, 8/27/04-6/3/06 HOME LOSING: 7, 5/23/78-5/15/79 ROAD WINNING: 7, 6/22/85-6/9/86 ROAD LOSING: 9, 9/17/77-9/26/78 OVERALL WINNING: 10, 6/14/85-9/24/85 OVERALL LOSING: 12, 5/23/78-9/26/78

NOTE: Seattle is 32-19 at Safeco Field over the last 14 seasons vs. Kansas City (2003-2016).

# LOS ANGELES ANGELS



Angel Stadium of Anaheim 2000 Gene Autry Way Anaheim, CA 92806 (714) 940-2000

Field Dimensions (L-R):	
Owner	Arturo "Arte" Moreno
Chairman	Dennis Kuhl
President	John Carpino
General Manager	Billy Eppler
Field Manager	Mike Scioscia
Trainers Adam Nevala, I	Rick Smith, Eric Munson
VP, Communications	Tim Mead
Director, Communications	Eric Kay
Traveling Secretary	Tom Taylor

# Seattle vs. Angels All-Time

Year	Home	Road	Totals	
1977-79	8-14	10-11	18-25	
1980-89	29-38	19-41	48-79	
1990-99	33-27	31-32	64-59	
2000-09	43-49	46-46	89-95	
2010	2-7	2-8	4-15	
2011	5-4	2-8	7-12	
2012	3-7	5-4	8-11	
2013	6-4	2-7	8-11	
2014	6-3	6-4	12-7	
2015	5-5	2-7	7-12	
2016	4-5	7-3	11-8	
Total:	144-163	132-171	276-334	

### **Last Seattle Sweep**

	at SEA	at LAA
3-Game:	8/5-7/16	9/12-14/16
4-Game:	4/19-22/01	7/7-10/05

### **Last Angels Sweep**

	at SEA	at LAA
3-Game:	5/13-15/16	9/25-27/15
4-Game:	5/24-27/12	7/7-10/11

# 2016 Series Scores Seattle won series, 11-8

Date	Site	W-L	Scr.	Date	Site	W-L	Scr.
4/22	LAA	W	5-2	8/15	LAA	W	3-2
4/23	LAA	L	2-4	8/16	LAA	L	6-7
4/24	LAA	W	9-4	8/17	LAA	W	4-3
5/13	SEA	L	6-7	8/18	LAA	L	4-6
5/14	SEA	L	7-9	9/2	SEA	W	11-8
5/15	SEA	L	0-3	9/3	SEA	L	3-10
8/5	SEA	W	6-4	9/4	SEA	L	2-4
8/6	SEA	W	8-6	9/12	LAA	W	8-1
8/7	SEA	W	3-1	9/13	LAA	W	8-0
				9/14	LAA	W	2-0

### vs. Angels

At Kingdome – 68-78 At Safeco – 76-85 At Angel Stadium – 132-171 Total – 276-334

# Long Streaks vs. Angels

HOME WINNING: 5, 5x, last: 4/27-7/14/13 HOME LOSING: 7, 2x, last: 9/1/11-9/1/12 ROAD WINNING: 12, 4/14/01-4/11/02 ROAD LOSING: 8, 9/10/10-8/5/11 OVERALL WINNING: 8, 10/2/01-4/23/02 OVERALL LOSING: 8, 2x, last: 5/29-7/17/10

**NOTE:** Seattle has lost 11 of the last 13 season series since 2004; won season series in 2014 (12-7) and 2016 (11-8).

# MINNESOTA TWINS

THESON TO THE STATE OF THE STAT

Target Field 1 Twins Way Minneapolis, MN 55403 (612) 659-3400

Target Field Capacity	
Chief Executive OfficerJim Pol PresidentDave St. P Executive VP, Chief Baseball OfficerDerek Fa	eter
Senior VP, General ManagerThad Le	vine
Field ManagerPaul Mo TrainersDave Pruemer, Tony Leo, Lanning Tud	
Sr. Director, Communications Dustin Mo	orse
Sr. Manager, Communications Mitch Hes	stad
Director, Team Travel Mike Herr	nan

### Seattle vs. Minnesota All-Time

Year	Home	Road	Totals
1977-79	10-11	10-12	20-23
1980-89	34-27	25-40-1	59-67-1
1990-99	33-24	32-27	65-51
2000-09	28-20	22-24	50-44
2010	4-3	0-3	4-6
2011	1-1	4-2	5-3
2012	5-1	3-1	8-2
2013	2-2	1-2	3-4
2014	1-3	1-2	2-5
2015	1-2	2-2	3-4
2016	0-3	2-1	2-4
Total:	119-97	102-116-1	221-213-1

### Last Seattle Sweep

	at SEA	at MIN
3-Game:	8/17-19/12	9/4-6/97
4-Game:	never	5/29-6/1/03

### Last Minnesota Sweep

	at SEA	at MIN
3-Game:	5/27-29/16	7/30-8/1/10
4-Game:	never	4/25-28/91

# 2016 Series Scores Seattle lost series, 2-4

Date	Site	W-L	Scr.	Date	Site	W-L	Scr.
5/27	SEA	L	2-7	9/23	MIN	W	10-1
5/28	SEA	L	5-6	9/24	MIN	L	2-3
5/29	SEA	L	4-5	9/25	MIN	W	4-3

### vs. Minnesota

At Kingdome – 75-61 At Safeco – 44-36 At Metropolitan Stadium (thru 1980) – 18-17-1 At Metrodome (thru 2009) – 71-86 At Target Field – 13-13 Total – 221-213-1

# Long Streaks vs. Minnesota

HOME WINNING: 7, 7/15/98-9/18/99 HOME LOSING: 7, 5/7/96-4/19/97 ROAD WINNING: 6, 2x, last: 4/16/98-9/15/98 ROAD LOSING: 8, 2x, last: 10/3/90-8/22/91 OVERALL WINNING: 9, 5/23/01-7/4/02 OVERALL LOSING: 7, 4/13/79-7/3/79

**NOTE:** Seattle has lost the last four season series (2013-16) after winning two straight (2011-12). Minnesota has won 11 of the last 13 season series since 2004.

# NEW YORK YANKEES



Yankee Stadium One East 161st Street Bronx, NY 10451 (718) 293-4300

Yankee Stadium Capacity Field Dimensions (L-R)	
Managing Gen. Partner/Co-ChairHe PresidentHe President ManagerField Manager Field Manager Trainers Steve Donohue, Mike s Exec. Director, Comm. & Media Rei	Harold Z. Steinbrenner nry G. Steinbrenner Randy Levine, Esq. Brian Cashman Joe Girardi Schuk, Tim Lentych
Asst. Dir., Baseball Info & Public Comn	
Director Team Travel & Player Servi	ices Ren Tuliehitz

### Seattle vs. New York All-Time

out.	O 101 111	3 TT 1 OI IV 1	
Year	Home	Road	Totals
1977-79	13-4	2-14	15-18
1980-89	20-38	25-30	45-68
1990-99	29-29	27-32	56-61
2000-09	21-26	20-24	41-50
2010	1-3	3-3	4-6
2011	3-3	1-2	4-5
2012	1-2	2-4	3-6
2013	1-3	2-1	3-4
2014	0-3	3-0	3-3
2015	0-3	1-2	1-5
2016	1-2	2-1	3-3
Total:	90-116	88-113	178-229

# **Last Seattle Sweep**

	at SEA	at NY
3-Game:	8/26-28/96	5/3-5/02
4-Game:	never	never

\*went 3-0 at NYY in '14 (2-game sweep, 1-game sweep due to rainout)

# Last New York Sweep at SEA at NY

	ut ora	ac ivi
3-Game:	6/1-3/15	5/23-25/08
4-Game:	8/5-8/99	never

### 2016 Series Scores Seattle tied series, 3-3

Date	Site	W-L	Scr.	Date	Site	W-L	Scr.
4/15	NYY	W	7-1	8/22	SEA	W	7-5
4/16	NYY	W	3-2	8/23	SEA	L	1-5
4/17	NYY	L	3-4	8/24	SEA	L	0-5

#### vs. New York

At Kingdome – 62-67 At Safeco – 28-49 At Old Yankee Stadium (thru 2008) – 73-98 At Yankee Stadium – 15-15 Total – 178-229

# Long Streaks vs. New York

HOME WINNING: 7, 8/19/78-7/11/79 HOME LOSING: 8, 6/8/13-6/3/15 ROAD WINNING: 6, 2x, last: 8/18/01-4/29/03 ROAD LOSING: 10, 2x, last: 9/4/07-7/1/09 OVERALL WINNING: 5, 3x, last: 5/29/95-6/10/95 OVERALL LOSING: 8, 2x, last: 9/4/07-5/25/08

**NOTE:** Seattle has not won a season series since 2002 (0-10-4 since 2003)...went 3-0 at NYY in 2014.

# OAKLAND ATHLETICS



Oakland Coliseum 7000 Coliseum Way Oakland, CA 94621 (510) 638-4900

Oakland Coliseum Capacity
Managing Partner/Board Member John Fisher President David Kaval
Executive VP of Baseball Operations Billy Beane
General Manager
Field ManagerBob Melvin
Trainers Nick Paparesta, Jeff Collins, Brian Schulman
Manager, Baseball Information Mike Selleck
Manager, Player & Media Relations Adam Loberstein
Manager, Media RelationsZak Basch
Traveling SecretaryMickey Morabito

### Seattle vs. Oakland All-Time

Year	Home	Road	Totals
1977-79	9-13	6-15	15-28
1980-89	27-34	19-44	46-78
1990-99	29-30	21-41	50-71
2000-09	50-42	40-51	90-93
2010	4-6	2-7	6-13
2011	6-4	4-5	10-9
2012	3-6	4-6	7-12
2013	5-4	6-4	11-8
2014	4-5	6-4	10-9
2015	6-3	7-3	13-6
2016	4-6	8-1	12-7
Total:	147-153	123-181	270-334

### **Last Seattle Sweep**

	at SEA	at OAK
3-Game:	5/8-10/15	9/9-11/16
4-Game:	8/12-15/91	never

### **Last Oakland Sweep**

at SEA at ÖAK 3-Game: 4/8-10/16 9/28-30/12 4-Game: 9/30-10/3/10 9/10-13/92

# 2016 Series Scores Seattle won series, 12-7

Date	Site	W-L	Scr.	Date	Site	W-L	Scr.
4/8	SEA	L	2-3	8/12	OAK	L	3-6
4/9	SEA	L	1-6	8/13	OAK	W	4-3
4/10	SEA	L	1-2	8/14	OAK	W	8-4
5/2	OAK	W	4-3	9/9	OAK	W	3-2
5/3	OAK	W	8-2	9/10	OAK	W	14-3
5/4	OAK	W	9-8	9/11	OAK	W	3-2
5/23	SEA	L	0-5	9/29	SEA	W	3-2
5/24	SEA	W	6-5	9/30	SEA	W	5-1
5/25	SEA	W	13-3	10/1	SEA	L	8-9
				10/2	SEA	L	2-3

### vs. Oakland

At Kingdome – 64-76 At Safeco – 83-77 At Oakland Coliseum – 123-181 Total – 270-334

### Long Streaks vs. Oakland

HOME WINNING: 7, 3x, last: 5/3/09-10/1/09 HOME LOSING: 6, 2x, last: 4/7/06-8/6/06 ROAD WINNING: 8, 7/6/07-4/17/08 ROAD LOSING: 16, 8/1/90-5/15/93 OVERALL WINNING: 7, 2x, last 8/13/16-9/30/16 OVERALL LOSING: 15, 4/7/06-8/16/06

# TAMPA BAY RAYS



Tropicana Field One Tropicana Drive St. Petersburg, FL 33705 (727) 825-3242

Iropicana Field Capacity	31,042
Field Dimensions (L-R)	315-404-322
Principal Owner	Stuart Sternherg
President. Baseball Operations	
VP, Baseball Operations/GM	
VP, Baseball Operations	
Field Manager	Kevin Cash
TrainersRon Porterfield, Paul Ha	arker, Mark Vinson
Senior Director, Communications	Dave Haller
Director, Team Travel Ch	nris Westmoreland

# Seattle vs. Tampa Bay All-Time

Year	Home	Road	Totals
1998-99	6-5	8-4	14-9
2000-09	27-20	22-14	49-34
2010	0-3	2-4	2-7
2011	4-3	0-3	4-6
2012	2-1	2-5	4-6
2013	2-1	1-2	3-3
2014	1-2	3-1	4-3
2015	1-3	3-0	4-3
2016	3-0	1-2	4-2
Total:	46-38	42-35	88-73

### **Last Seattle Sweep**

	at SEA	at TB	
3-Game:	5/9-11/16	5/25-27/15	
1-Game	never	never	

### Last Tampa Bay Sweep

	at SEA	at TB
3-Game:	5/4-6/10	8/19-21/11
4-Game:	never	4/30-5/3/12

# 2016 Series Scores Seattle won series, 4-2

Date	Site	W-L	Scr.	Date	Site	W-L	Scr.
5/9	SEA	W	5-2	6/14	TB	L	7-8
5/10	SEA	W	6-4	6/15	TB	L	2-3
5/11	SEA	W	6-5	6/16	TB	W	5-2

### vs. Tampa Bay

At Kingdome – 4-4 At Safeco – 42-34 At Tropicana Field – 42-35 Total – 88-73

# Long Streaks vs. Tampa Bay

HOME WINNING: 6, 6/20/00-9/3/01 HOME LOSING: 6, 8/27/03-6/3/05 ROAD WINNING: 6, 6/7/14-5/27/15 ROAD LOSING: 8, 8/19/11-7/20/12 OVERALL WINNING: 8, 6/20/00-6/3/01 OVERALL LOSING: 9, 7/31/11-7/20/12

NOTE: Seattle is 4-4-1 over the last 9 season series since 2008.

# **TEXAS RANGERS**



Globe Life Park in Arlington 1000 Ballpark Way Arlington, TX 76011 (817) 273-5222

Rangers Ballpark in Arlington Capacity48,114 Field Dimensions (L-R)332-400-325
President, Baseball Operations/GMJon Daniels Assistant General ManagersJosh Boyd, Mike Daly and Jayce Tingler
Field ManagerJeff Banister
Trainers Jamie Reed, Kevin Harmon, Matt Lucero
Executive VP, CommunicationsJohn Blake
Sr. Director, Media Relations Rich Rice
Director of TravelJosh Shelton

### Seattle vs. Texas All-Time

Year	Home	Road	Totals
1977-79	8-13	10-12	18-25
1980-89	32-33	33-32	65-65
1990-99	34-27	37-27	71-54
2000-09	55-37	38-56	93-93
2010	3-6	4-6	7-12
2011	3-7	1-8	4-15
2012	5-4	4-6	9-10
2013	3-7	4-5	7-12
2014	4-5	5-5	9-10
2015	6-4	6-3	12-7
2016	5-5	2-7	7-12
Total:	158-148	144-167	302-315

### **Last Seattle Sweep**

	at SEA	at TEX
3-Game:	9/28-30/07	4/27-29/15
4-Game	9/16-19/96	4/12-15/02

### **Last Texas Sweep**

	at SEA	at TEX
3-Game:	8/26-28/13	8/29-31/16
4-Game:	7/14-17/11	7/23-25/07

# 2016 Series Scores Seattle lost series, 7-12

Date	Site	W-L	Scr.	Date	Site	W-L	Scr.
4/4	TEX	L	2-3	6/10	SEA	W	7-5
4/5	TEX	W	10-2	6/11	SEA	L	1-2
4/6	TEX	W	9-5	6/12	SEA	L	4-6
4/11	SEA	L	3-7	8/29	TEX	L	3-6
4/12	SEA	L	0-8	8/30	TEX	L	7-8
4/13	SEA	W	4-2	8/31	TEX	L	1-14
6/3	TEX	L	3-7	9/5	SEA	W	14-6
6/4	TEX	L	4-10	9/6	SEA	L	7-10
6/5	TEX	L	2-3	9/7	SEA	W	8-3
				9/8	SEA	W	6-3

### vs. Texas

At Kingdome - 74-73 At Safeco - 84-75 At Arlington Stadium (thru 1993) - 57- 56 Rangers Ballpark in Arlington - 87-111 Total - 302-315

### Long Streaks vs. Texas

HOME WINNING: 6, 5x, last: 6/2/07-3/31/08 HOME LOSING: 13, 9/19/90-8/8/92 ROAD WINNING: 10, 6/14/94-9/29/95 ROAD LOSING: 8, 9/20/85-6/8/86 OVERALL WINNING: 8, 6/14/94-5/3/95 OVERALL LOSING: 10, 5/27/78-10/1/78

NOTE: Seattle has lost 11 of the last 14 season series since 2003

(1-11-1).

# **TORONTO BLUE JAYS**



Rogers Centre 1 Blue Jays Way, Suite 3200 Toronto, Ontario M5V 1J1 (416) 341-1000

Field Dimensions (L-R)
Vice Chairman, Rogers CommunicationsPhil Lind President & CEO, Toronto Blue Jays Mark Shapiro Exec. VP, Baseball Operations & GMRoss Atkins
Field ManagerJohn Gibbons
TrainersGeorge Poulis, Mike Frostad
VP, Communications Jay Stenhouse
Manager, Baseball InformationMal Romanin
Director, Team TravelMike Shaw

### Seattle vs. Toronto All-Time

Year	Home	Road	Totals
1977-79	10-6	10-6	20-12
1980-89	25-32	20-37	45-69
1990-99	23-32	27-22	50-54
2000-09	23-15	22-28	45-43
2010	1-1	1-2	2-3
2011	3-3	0-3	3-6
2012	3-0	3-3	6-3
2013	1-2	2-1	3-3
2014	3-0	1-3	4-3
2015	2-1	2-1	4-2
2016	1-2	2-1	3-3
Total:	95-94	90-107	185-201

### Last Seattle Sweep

	at SEA	at TOR
3-Game:	8/11-13/14	5/11-13/01
4-Game:	never	never

# Last Toronto Sweep

	at SEA	at TOR
3-Game:	7/5-7/91	7/19-21/11
4-Game:	never	never

### 2016 Series Scores Seattle tied series, 3-3

Date	Site	W-L	Scr.	Date	Site	W-L	Scr.
7/22	TOR	W	2-1	9/19	SEA	L	2-3
7/23	TOR	W	14-5	9/20	SEA	L	2-10
7/24	TOR	L	0-2	9/21	SEA	W	2-1

### vs. Toronto

At Kingdome - 56-70 At Safeco - 39-24

At Exhibition Stadium (thru 6/4/89)- 29-41

At Rogers Centre - 61-66 Total - 185-201

Long Streaks vs. Toronto

HOME WINNING: 5, 2x, last: 8/7/13-7/24/15 HOME LOSING: 4, 2x, last: 9/18/91-7/16/92 ROAD WINNING: 7, 8/16/99-9/5/00 ROAD LOSING: 6, 5/10/85-7/24/85 OVERALL WINNING: 8, 8/16/99-4/16/00 OVERALL LOSING: 9, 5/10/85-7/24/85

# **ATLANTA**



NATIONAL LEAGUE

**BRAVES** SunTrust Park

755 Battery Avenue SE Atlanta, GA 30339	
SunTrust Park Capacity41,149	9
Field Dimensions (L-R):	5
Chairman & C.E.OTerence F. McGuirk	
Chairman EmeritusWilliam C. Bartholomay	
Vice ChairmanJohn Schuerholz	
Senior Vice PresidentHenry L. Aaror	ì
President, Baseball OperationsJohn Hart	t
General ManagerJohn Coppolella	a
Field ManagerBrian Snitker	r
Sr. Director, Media RelationsBrad Hainje	9
Sr. Manager, Media RelationsAdriene Midgley	/
Sr. Coordinator, Media Relations Jonathan Kerbei	r
Coordinator, Media RelationsJared Burleyson	ì
Manager, Team TravelJosh Hal	I

### Seattle vs. Atlanta All-Time

Year	Home	Road	Totals
2003	2-1		2-1
2008		1-2	1-2
2011	0-3		0-3
2014	2-0	2-0	4-0
Total:	4-4	3-2	7-6

### **Last Seattle Sweep**

	at SEA	at ATL
2-Game:	8/5-6/14	6/3-4/14
3-Game:	never	never
4-Game	never	never

### Last Atlanta Sweep

	at SEA	at ATL
2-Game:	never	never
3-Game:	6/27-29/11	never
4-Game:	never	never

### vs. Atlanta

At Safeco - 4-4 At Turner Park - 3-2 Total - 7-6

# **COLORADO** ROCKIES

Coors Field 2001 Blake Street Denver, CO 80205 (303) 292-0200



Coors Field Capacity50,480 Field Dimensions (L-R):347-415-350
Owner/Chairman & C.E.O
Assistant, Communications/Translator Abby Thayer Traveling SecretaryPaul Egins

### Seattle vs. Colorado All-Time

Year	Home	Road	Totals
1997-99	4-1	2-3	6-4
2000-02	4-2	2-1	6-3
2006	1-2		1-2
2009		0-3	0-3
2012		3-0	3-0
2015	1-2	2-1	3-3
Total:	10-7	9-8	19-15

### **Last Seattle Sweep**

	at SEA	at COL
2-Game:	never	never
3-Game:	never	5/18-20/12
4-Camo	novor	novor

### Last Colorado Sweep

	at SEA	at COL
2-Game:	never	never
3-Game:	never	6/12-14/09
4-Game	never	never

### vs. Colorado

At Kingdome - 4-1 At Safeco - 6-6 At Coors Field - 9-8 Total - 19-15

### INTERLEAGUE RECORD

The Mariners recorded 12 consecutive seasons posting at least a .500 record in Interleague play (between 2000-2011), going 124-92 (.574) during that stretch...Seattle is 191-173 alltime in Interleague play, the 9th-best winning percentage in Interleague Play (.525)...here is the Mariners year-by-year Interleague record:

Year	W-L	Pct	Year	W-L	Pct
1997	7-9	.438	2007	9-9	.500
1998	7-9	.438	2008	9-9	.500
1999	7-11	.389	2009	11-7	.611
2000	11-7	.611	2010	9-9	.500
2001	12-6	.667	2011	9-9	.500
2002	11-7	.611	2012	8-10	.444
2003	10-8	.556	2013	8-12	.400
2004	9-9	.500	2014	9-11	.450
2005	10-8	.556	2015	8-12	.400
2006	14-4	.778	2016	13-7	.650

# **NATIONAL LEAGUE**

# MIAMI MARLINS

Marlins Park 501 Marlins Way Miami, FL 33125 (305) 480-1300

Marlins Park Capacity	
Owner/C.E.O.	Jeffrey H. Loria
President	David P. Samson
Vice Chairman	Joel A. Mael
President, Baseball Operations	Michael Hill
Field Manager	Don Mattingly
Sr. VP Communications & Broadcast	P.J. Loyello
Sr. Director, Communications	Matt Roebuck
Director, Publications & Baseball Information	n Marty Sewell
Manager, Baseball Information	Joe Vieira
Director Team Travel	Manny Colon

### Seattle vs. Miami All-Time

Year	Home	Road	Totals
2005		2-1	2-1
2014		0-3	0-3
Total:		2-4	2-4

### **Last Seattle Sweep**

	at SEA	at MIA
2-Game:	never	never
3-Game:	never	never

# **Last Miami Sweep**

	at SEA	at MIA
2-Game:	never	never
3-Game:	never	4/18-20/16

### vs. Miami

At Sun Life Stadium (through 2011) – 2-1 At Marlins Park – 0-3 Total – 2-4

# NEW YORK METS



Citi Field 120-01 Roosevelt Avenue Flushing, NY 11368 (718) 507 6387

Citi Field Capacity	41,922
Field Dimensions (L-R):	335-408-330
,	
Chairman & CEO	Fred Wilpon
President	Saul B. Katz
General Manager	Sandy Alderson
Field Manager	Terry Collins
Vice President, Media Relations	Jay Horwitz
Executive Director, Communications	Harold Kaufman
Director, Media Relations	Ethan Wilson
Coordinator, Media Relations	Mike Passanisi
Coordinator, Media Relations	/lelissa Rodriguez
Director, Team Travel	Brian Small

### Seattle vs. New York All-Time

Year	Home	Road	Totals
2003		2-1	2-1
2005	3-0		3-0
2008		2-1	2-1
2014	1-2		1-2
Total:	4-2	4-2	8-4

### **Last Seattle Sweep**

	at SEA	at NYN
2-Game:	never	never
3-Game:	6/17-19/05	never
4-Game:	never	never

### **Last New York Sweep**

	at SEA	at NYM
2-Game:	never	never
3-Game:	never	never
4-Game:	never	never

### vs. New York

At Safeco – 4-2 At Shea Stadium – 4-2 Total – 8-4

### **MARINERS VIRTUAL PRESS BOX**

Media are encouraged to visit www.MarinersMedia.com to gain access to daily game notes, statistics, news clippings, minor league reports and various multimedia files. For username and password access to the site, please contact a member of the Mariners Public Relations staff.



### GAME DAY INFO

Game Notes - Mariners
Game Notes - Opponents
Lineups
Major League Stat Pack
Minor League Report
News Clips
Post-Game Notes & Box Scores

### MEDIA INFO

2011 Commercials
Audio-Video Clips
Headshots
Logos
News Releases
Roster
Schedule

### PUBLICATIONS

History
Media Guides
Media Info Directory
Mid-Season Report
MLB Publications
Season Reviews

# NATIONAL LEAGUE

# PHILADELPHIA PHILLIES

Citizens Bank Park One Citizens Bank Way Philadelphia, PA 19148 (215) 463-6000



Citizens Bank Park Capacity	43,651
Field Dimensions (L-R):	329-401-330
,	
President	Andy MacPhail
ChairmanD	avid Montgomery
VP & General Manager	Matt Klentak
Field Manager	Pete Mackanin
Vice President, Communications	Bonnie Clark
Director, Baseball Communications	Greg Casterioto
Coordinator, Baseball Communications.	Craig Hughner
Coordinator, Baseball Communications.	Chris Ware
Director, Team Travel Fr	rank Coppenbarger

### Seattle vs. Milwaukee All-Time

Year	Home	Road	Totals
2003		3-0	3-0
2005	2-1		2-1
2011	2-1		2-1
2014		1-2	1-2
Total:	4-2	4-2	8-4

# **Last Seattle Sweep**

	at SEA	at PHI
2-Game:	never	never
3-Game:	never	6/3-5/03
4-Game:	never	never

### Last Philadelphia Sweep

	at SEA	at PHI
2-Game:	never	never
3-Game:	never	never
4-Game:	never	never

### vs. Philadelphia

At Safeco – 4-2 At Veterans Stadium – 3-0 At Citizens Bank Park – 1-2 Total – 8-4

# WASHINGTON NATIONALS



Nationals Park 1500 South Capitol St. SE Washington, DC 20003 (202) 640-7000

Field Dimensions (L-R):	336-402-335
Managing Principal Owner Th	eodore N. Lerner
COO, Lerner Sports	Alan Gottlieb
President & GM	Mike Rizzo
VP, Communications	Jennifer Giglio
Field Manager	Dusty Baker
Sr. Director, Baseball Communications	.Amanda Comak
Sr. Manager, Baseball Communications	Kyle Brostowitz
VP, Clubhouse Operations & Team Trave	Rob McDonald

Nationals Park at North Shore Capacity.......41,313

### Seattle vs. Washington All-Time

Year	Home	Road	Totals
2003	1-2		1-2
2004	3-0		3-0
2005		0-3	0-3
2008	0-3		0-3
2011		0-3	0-3
2014	1-2		1-2
Total:	5-7	0-6	5-13

### **Last Seattle Sweep**

	at SEA	at WAS	
2-Game:	never	never	
3-Game:	6/11-13/04	never	
4-Game:	never	never	

### **Last Washington Sweep**

	at SEA	at WAS
2-Game:	never	never
3-Game:	6/13-15/08	6/21-23/11
4-Game:	never	never

### vs. Washington

At Safeco – 5-7 At RFK Stadium – 0-3 At Nationals Park – 0-3 Total – 5-13

# MOST CAREER HOME RUNS BY OPPOSING PLAYERS AT SAFECO FIELD

Mark Teixeira	19
Rafael Palmeiro	17
David Ortiz	16
Eric Chavez	15
Garret Anderson	14
Manny Ramirez	14
Alex Rodriguez	14
Vladimir Guerrero	13
Mike Trout	13
Chris Carter	12
Albert Pujols	12
Nick Swisher	12



### NATIONAL BASEBALL HALL OF FAME AND MUSEUM

25 Main Street, Cooperstown, New York 13326 **Phone:** (607) 547-7200 **Fax:** (607) 547-2044

Public Relations: (607) 547-0215 E-mail address: info@baseballhall.org Website: baseballhall.org

Summer Hours: Memorial Day Weekend - Labor Day Weekend: 9 a.m. to 9 p.m.

Regular Hours: 9 a.m. to 5 p.m.

Holiday Closings: Thanksgiving Day, Christmas Day, and New Year's Day.

**DIRECTORY:** Jane Forbes Clark (Chairman), Joe Morgan (Vice Chairman), Jeff Idelson (President), Jeff Jones (Senior Vice President of Finance and Administration), Sean Gahagan (Vice President, Retail Merchandising & Licensing), Erik Strohl (Vice President, Exhibitions and Collections), Ken Meifert (Vice President, Sponsorship & Development)

RESEARCH AND LIBRARY CONTACTS: Jim Gates (Librarian)

PR CONTACTS: Jon Shestakofsky (Vice President, Communications & Education) and Craig Muder (Comm. Director)

#### HALL OF FAME WEEKEND 2017: July 28-31

Class of 2017: Jeff Bagwell, Tim Raines, Ivan Rodriguez, John Schuerholz, Bud Selig

Awards: Sat. July 29, 4:30 p.m. ET, Doubleday Field Induction: Sun. July 30, 1:30 p.m. ET, Clark Sports Center

### HALL OF FAME CLASSIC 2017: May 26-28

Legends Game and Special Events

Game: Sat. May 27, Doubleday Field


For more information, visit baseballhall.org

#### MARINERS IN THE HALL OF FAME

Ken Griffey Jr. is the first player to represent the Seattle Mariners on his Hall of Fame plaque. Five other players, one manager and one former executive who have been in the Mariners organization have earned enshrinement into the National Baseball Hall of Fame, including 2015 electee Randy Johnson, who won 130 games with the Mariners from 1989-98. He joins Goose Gossage, Rickey Henderson, Bill Mazeroski, Gaylord Perry, manager Dick Williams and general manager Pat Gillick. For more information on Seattle Mariners in the Hall of Fame, visit the "Hall of Famers" team pages at <a href="https://www.baseballhall.org">www.baseballhall.org</a>.

#### NOTABLE MARINERS ARTIFACTS IN COOPERSTOWN

- Batting helmet worn by Robinson Cano for his 30<sup>th</sup> double of the season on Aug. 25, 2015 and his 2,000<sup>th</sup> career hit on Sept. 23, 2015.
- Cap worn by Hisashi Iwakuma during his no-hitter on Aug. 12, 2015.
- Jersey worn by Felix Hernandez and a game ball from Hernandez's Aug. 15, 2012 perfect game against the Rays.
- Jersey worn by Ichiro Suzuki to collect his 200<sup>th</sup> hit of season on Sept. 13, 2009, giving him nine straight 200-hit seasons, breaking Hall of Famer Willie Keeler's consecutive 200-hit seasons record.
- Spikes worn by Ichiro Suzuki on July 29,2008 to record the 3,000<sup>th</sup> hit of his combined Japanese and Major League careers.
- Bat, batting gloves, spikes, wrist bands, elbow guard & sunglasses from Ichiro Suzuki's 262nd and final hit of the 2004 season; his total surpassed Hall of Famer George Sister's 1920 mark of 257 hits.
- Bat used by Ichiro Suzuki in 2001, when he won the ROY and MVP Awards.
- Bat used by Ken Griffey Jr. to hit his 53<sup>rd</sup> home run of the 1997 season, the year in which he won the AL MVP Award.
- Ball from Randy Johnson's 19-strikeout game, June 24, 1997, setting an A.L. lefty record.
- Bat used by Ken Griffey Jr. during his record-tying streak of eight home runs in eight games from July 20-28, 1993.
- Ball signed by Ken Griffey Sr. and Ken Griffey Jr. on Aug. 31, 1990, when they became the first father-son duo to play as teammates in a major league game.



### A LOOK AHEAD TO 2018

Ballots for the 2018 Hall of Fame/BBWAA election will be distributed following the 2017 season with results from the voting scheduled to be announced in January 2018. A partial list of first-year candidates for election includes: Andruw Jones, Chipper Jones, Jim Thome and Omar Vizquel. Historical information on past BBWAA elections and the election process can be accessed at www.baseballhall.org.

### **CONNECT TO COOPERSTOWN**

- For up-to-the-minute news from Cooperstown, visit at <u>www.baseballhall.org</u>. Stay up-to-date on all the activity at the Hall of Fame's official site and through social networking on Facebook, Instagram, Twitter and YouTube.
- If you would like to receive interesting stories and timely news items direct from the Hall of Fame and get the inside track on
  the latest happenings in Cooperstown, sign up for *Inside Pitch*. There's no cost to receive our weekly electronic newsletter in
  your e-mail box at home or work and it's easy to enroll: Just log on to <a href="https://www.baseballhall.org/support">www.baseballhall.org/support</a>.
- If you have an interest in receiving Around The Horn, the Hall's monthly media newsletter, please send an e-mail to Info@baseballhall.org. Be sure to include your name, name of organization and e-mail address. Or visit www.baseballhall.org/media-info.

#### RESEARCH ASSISTANCE

The Hall of Fame is pleased to provide assistance in baseball research and members of the media are encouraged to utilize this valuable baseball resource whenever necessary by calling the Public Relations department at (607) 547-0215, or the Library Reference desk at (607) 547-0330.

# 2017 SEATTLE MARINERS HISTORY



ANNIVERSARY

2016 National Baseball Hall of Fame Inductee Ken Griffey Jr.

# **MARINERS YEAR-BY-YEAR**

1977-2016

YEAR	PLACE	w	L	PCT	GB	CLUB	MANAGER
1977	6th	64	98	.395	38	KC	Darrell Johnson
1978	7th	56	104	.350	35	KC	Darrell Johnson
1979	6th	67	95	.414	21	CAL	Darrell Johnson
1980	7th	59	103	.364	38	KC	Darrell Johnson (39-65)
1300	7 (1)	55	100	.504	30	NO	Maury Wills (Aug. 4, 20-38)
1981-1st	6th	21	36	.368	14.5	OAK	Maury Wills (6-18)
1301-130	our	21	30	.000	14.0	UAIN	Rene Lachemann (May 6, 15-18)
-2nd	5th	23	29	.442	6.5	KC	Rene Lachemann
-211u 1982	4th	76	86	.442	17	CAL	Rene Lachemann
1983	7th	60	102	.370	39	CHI	
1903	7 111	00	102	.370	39	ОПІ	Rene Lachemann (26-47)
1004	T.I.	74	00	457	10	1/0	Del Crandall (June 25, 34-55)
1984	5th	74	88	.457	10	KC	Del Crandall (59-76)
4005	OH	7.4	00	457	47	1/0	Chuck Cottier (Sept. 1, 15-12)
1985	6th	74	88	.457	17	KC	Chuck Cottier
1986	7th	67	95	.414	25	CAL	Chuck Cottier (9-19)
							Marty Martinez (May 8, 0-1)
							Dick Williams (May 9, 58-75)
1987	4th	78	84	.481	7	MIN	Dick Williams
1988	7th	68	93	.422	35.5	OAK	Dick Williams (23-33)
							Jim Snyder (June 6, 45-60)
1989	6th	73	89	.451	26	OAK	Jim Lefebvre
1990	5th	77	85	.475	26	OAK	Jim Lefebvre
1991	5th	83	79	.512	12	MIN	Jim Lefebvre
1992	7th	64	98	.395	32	OAK	Bill Plummer
1993	4th	82	80	.506	12	CHI	Lou Piniella
1994	3rd	49	63	.438	2	TEX	Lou Piniella
1995	1st	79	66	.545	+1	CAL	Lou Piniella
1996	2nd	85	76	.528	4.5	TEX	Lou Piniella
1997	1st	90	72	.556	+6	ANA	Lou Piniella
1998	3rd	76	85	.472	11.5	TEX	Lou Piniella
1999	3rd	79	83	.488	16	TEX	Lou Piniella
2000	2nd#	91	71	.562	.5	OAK	Lou Piniella
2001	1st	116	46	.716	+14	OAK	Lou Piniella
2002	3rd	93	69	.574	10	OAK	Lou Piniella
2003	3rd	93	69	.574	3	OAK	Bob Melvin
2004	4th	63	99	.389	29	ANA	Bob Melvin
2005	4th	69	93	.426	26	LAA	Mike Hargrove
2006	4th	78	84	.481	15	OAK	Mike Hargrove
2007	2nd	88	74	.543	6	LAA	Mike Hargrove (45-33)
2007	Liid	00		.010	O	D 0 1	John McLaren (July 2, 43-41)
2008	4th	61	101	.377	39	LAA	John McLaren (25-47)
2000	701	01	101	.011	00	LW	Jim Riggleman (June 19, 36-54)
2009	3rd	85	77	.525	12	LAA	Don Wakamatsu
2010	4th	61	101	.377	29	TEX	Don Wakamatsu (42-70)
2010	401	01	101	.311	23	ILA	` ,
2011	4th	67	95	.414	29	TEX	Daren Brown (Aug. 9, 19-31)
2011	4th	67 75					Eric Wedge
2012	4th	75 71	87	.463	19	OAK OAK	Eric Wedge
2013	4th	71	91	.438	25	OAK	Eric Wedge
2014	3rd	87	75	.537	11	LAA	Lloyd McClendon
2015	4th	76	86	.469	12	TEX	Lloyd McClendon
2016	2nd	86	76	.531	9	TEX	Scott Servais
# AL Wild Card							

MAF	RINERS RE	CORD B	Y DECAD	E
	W	L	Т	Pct
1970s:	187	297	0	.386
1980s:	673	893	2	.430
1990s:	764	787	0	.493
2000s:	837	783	0	.517
2010s	523	611	0	.461

### **MARINERS 40 SEASON BATTING TOTALS**

					•			•							
YEAR	AVG	G	AB	R	н	2B	3B	HR	RBI	BB	S0	SB-CS	GIDP	LOB	SH0
1977	.256	162	5460	624	1398	218	33	133	589	426	769	110-67	114	1081	9
1978	.248	160	5358	614	1327	229	37	97	571	522	702	123-47	112	1097	15
1979	.269	162	5544	711	1490	250	52	132	676	515	725	126-52	*158	1145	7
1980	.248	*163	5489	610	1359	211	35	104	564	483	727	116-62	136	1095	*14
1981	.251	110	3780	426	950	148	13	89	406	329	553	100-50	70	759	9
1982	.254	162	5626	651	1431	259	33	130	614	456	806	131- <b>82</b>	113	1079	6
1983	.240	162	5336	558	1280	247	31	111	536	460	840	144-80	113	1034	*15
1984	.258	162	5546	682	1429	244	34	129	635	519	871	116-62	100	1184	9
1985	.261	162	5521	719	1410	277	38	171	686	564	*942	94-34	147	1143	8
1986	.253	162	5498	718	1392	243	41	158	681	572	*1148	93-76	125	1104	13
1987	.272	162	5508	760	1499	282	*48	161	717	500	863	<b>174</b> -73	132	1081	9
1988	.257	161	5436	664	1397	271	27	148	617	461	787	95-61	135	1044	14
1989	.257	162	5512	694	1417	237	29	134	653	489	838	81-55	109	1113	9
1990	.259	162	5474	640	1419	251	26	107	610	596	749	105-51	140	1227	15
1991	.255	162	5494	702	1400	268	29	126	665	588	811	97-44	139	1150	10
1992	.263	162	5564	679	1466	278	24	149	638	474	841	100-55	148	1120	14
1993	.260	162	5494	734	1429	272	24	161	681	624	901	91-68	132	1200	9
1994	.269	112	3883	569	1045	211	18	153	549	372	652	48-21	87	784	3
1995	.276	*145	4996	796	1377	276	20	182	767	549	871	110-41	109	1033	2
1996	.287	161	5668	*993	1625	*343	19	245	*954	670	1052	90-39	121	1238	3
1997	.280	162	5614	*925	1574	312	21	*264	*890	626	1110	89-40	126	1148	4
1998	.276	161	5628	859	1553	321	28	*234	822	558	1081	115-39	107	1189	6
1999	.269	162	5572	859	1499	263	21	*244	825	610	1095	130-45	114	1147	9
2000 2001	.269 * <b>.288</b>	162 162	5497 5680	907	1481	300	26 38	198 169	869 *881	* <b>775</b> 614	1073 989	122-56	129	1247 * <b>1257</b>	5
2001	.275	162	5569	*927 814	* <b>1637</b> 1531	310 285	36 31	152	771	629	1003	* <b>174</b> -42 137-58	112 123	1237	4 7
2002	.273	162	5561	795	1509	290	33	139	759	586	989	108-37	130	1202	10
2003	.271	162	5722	698	1544	276	20	136	658	492	1058	110-37	131	1202	12
2005	.256	162	5507	699	1408	289	34	130	657	466	986	102-47	115	1076	5
2006	.272	162	5670	756	1540	266	42	172	703	404	974	106-37	117	1110	15
2007	.287	162	5684	794	1629	284	22	153	754	389	861	81-30	*154	1128	7
2008	.265	162	5643	671	1498	285	20	124	631	417	890	90-32	137	1151	12
2009	.258	162	5543	640	1430	280	19	160	613	421	1093	89-33	124	1109	10
2010	.236	162	5409	513	1274	227	16	101	485	459	1184	142-39	110	1116	15
2011	.233	162	5421	556	1263	253	22	109	534	435	1280	125-40	82	1083	16
2012	.234	162	5494	619	1285	241	27	149	584	466	1259	104-35	72	1052	12
2013	.237	162	5558	624	1318	249	17	188	597	529	1353	49-23	122	1131	11
2014	.244	162	5450	634	1328	247	32	136	600	396	1232	96-42	112	1008	19
2015	.249	162	5544	656	1379	262	22	198	624	478	1336	69-45	123	1080	10
2016	.259	162	5583	768	1446	251	17	223	735	506	1288	56-28	138	1099	6
Totals	.260		217536				1119		26801	20425	38582	4238-1911		44533	388
iotais	.200	0001	217330	20230	30000	10000	1119	0100	20001	20423	30302	7200-1311	7002	77000	300

Bold = Club Record \* League Leader

# SEATTLE MARINERS LOGOS AND COLORS THROUGH THE YEARS



1977-1980 Mariner blue trident forming a capital "M"



1981-1986 Stylized Mariner blue trident, "M" shape bordered in gold on a star background bordered in blue



1987-1992 "M's" bordered in gold on a baseball background



"Nautical
Compass Rose"
in metallic silver
& Northwest
green with
baseball middle,
surrounded by
reversed type
"Seattle Mariners"

### **OFFICIAL TEAM COLORS**

1977-1992: Mariner Blue, Gold & White

1993-2014: Navy Blue, Metallic Silver & Northwest Green

2015-current: Navy Blue, Metallic Silver, NW Green, Mariners Yellow, Cream

### **MARINERS 40 SEASON PITCHING TOTALS**

YEAR	W-L	ERA	G	CG	SHO	SV	IP	Н	AB	AVG	R	ER	HR	НВ	ВВ	S0	WP
1977	64-98	4.83	162	18	1	31	1433.0	1508	5551	.272	*855	*769	*194	*61	578	785	51
1978	56-* <b>104</b>	4.69	160	28	4	20	1419.0	*1540	5498	.280	*834	*739	*155	*41	567	630	31
1979	67-95	4.58	162	37	7	26	1438.0	1567	5575	.281	820	731	165	33	571	736	43
1980	59-*103-1	4.38	*163	31	7	26	1457.0	*1565	5639	.278	793	709	*159	27	540	703	31
1981	44-65-1	4.23	110	10	5	23	*997.0	*1039	3830	.264	*521	*469	76	16	360	478	40
1982	76-86	3.88	162	23	11	39	*1476.1	1431	5584	.256	712	636	173	25	547	1002	57
1983	60-*102	4.12	162	25	9	39	1418.1	1455	5425	.268	740	649	145	40	544	910	49
1984	74-88	4.31	162	26	4	35	1442.0	1497	5542	.270	774	690	138	40	*619	972	47
1985	74-88	4.68	162	23	6	30	1432.0	1456	5496	.265	818	744	154	41	*637	868	61
1986	67-*95	4.65	162	33	5	27	1439.2	*1590	5626	.283	835	744	171	49	585	944	46
1987	78-84	4.49	162	39	10	33	1430.2	1503	5533	.272	801	713	199	28	497	919	47
1988	68-93	4.15	161	28	11	28	1428.0	1385	5408	.256	744	659	144	36	558	981	50
1989	73-89	4.00	162	15	10	44	1438.0	1422	5480	.259	728	639	114	42	560	897	47
1990	77-85	3.69	162	21	7	41	1443.1	1319	5420	.243	680	592	120	41	606	1064	69
1991	83-79	3.79	162	10	13	48	1464.1	1387	5486	.253	674	616	136	47	628	1003	*82
1992	64-*98	4.55	162	21	9	30	1445.0	1467	5519	.266	*799	730	129	60	*661	894	61
1993	82-80	4.20	162	22	10	41	1453.2	1421	5483	.259	731	678	135	66	605	1083	57
1994	49-63	4.99	112	13	7	21	984.0	1051	3836	.274	616	546	109	28	486	763	41
1995	79-66	4.50	*145	9	8	39	1289.1	1343	5013	.268	708	644	149	47	591	1068	50
1996	85-76	5.21	161	4	4	34	1431.2	1562	5596	.279	895	829	216	60	605	1000	37
1997	90-72	4.78	162	9	8	38	1447.2	1500	5595	.267	833	769	192	66	598	1207	57
1998	76-85	4.93	161	17	7	31	1424.1	1530	5596	.273	855	781	196	60	528	1156	61
1999	79-83	5.24	162	7	6	40	1433.2	1613	5627	.287	905	834	191	71	684	980	63
2000	91-71	4.49	162	4	10	44	1441.2	1442	5503	.262	780	720	167	38	634	998	43
2001	* <b>116</b> -46	3.54	162	8	*14	56	*1465.0	1293	5490	.236	627	576	160	64	465	1051	40
2002	93-69	4.07	162	8	12	43	1445.1	1422	5540	.257	699	654	178	49	441	1063	42
2003 2004	93-69 63-99	3.76	162	8	15	38	1441.0	1340 1498	5427	.247	637 823	602	173 212	54	466	1001 1036	35
2004		4.76	162	7	7	28	1459.1 1427.7	1483	5650 5529	.265		772 712	179	72	575 496	892	45 36
	69-93	4.49	162	6	7	39					751			57			
2006	78-84	4.60	162	6	6	47	1446.2	1500	5611	.267	792	739	183	53	560	1067	47
2007	88-74	4.73	162	6	12	43	1434.1	1578	5606	.281	813	754	147	62	546	1020	59
2008	61-101	4.73	162	4	4	36	1435.1	1544	5587	.276	811	754	161	53	626	1016	60
2009	85-77	*3.87	162	4	10	49	1452.2	1359	5496	.247	692	625	172	43	534	1043	61
2010	61-101	3.93	162	11	10	38	1438.0	1402	5506	.255	698	628	157	40	452	973	73
2011	67-95	3.90	162	12	10	39	1433.0	1369	5455	.251	675	621	145	51	436	1088	68
2012	75-87	3.76	162	8	11	43	1456.2	1359	5484	.248	651	608	166	49	449	1166	61
2013	71-91	4.31	162	4	14	43	1465.0	1467	5658	.259	754	702	174	42	478	1297	74
2014	87-75	*3.17	162	2	9	51	1452.0	1240	5389	*.230	554	512	137	52	463	1317	80
2015	76-86	4.16	162	6	12	45	1463.0	1430	5590	.256	726	677	181	70	491	1283	72
2016	86-76	4.00	162	2	8	49	1457.0	1410	5573	.253	707	647	213	55	460	1318	52
2	2984-3371-2	4.32	6357	575	342	1495	56680.2	57287	217476	.263	29861	27212	6465	1929	21727	39672	2115

Bold = Club Record \* League Leader

#### MARINERS LONGEST WINNING & LOSING STREAKS Winning Streaks: Losing Streaks: 15 ......May 23-June 8, 2001 17 .......July 6-26, 2011 14 ...... Sept. 2-18, 1992 10 ...... April 8-17, 2002 10 ...... Sept. 12-21, 1996 12 ...... Sept. 11-22, 2008 9 ...... May 27-June 5, 2003 12 ...... Aug. 16-28, 1989 9 ...... April 19-28, 2001 12 ......July 26-Aug. 6, 1980 8 ...... Sept. 7-14, 2016 11 ...... Aug. 10-20, 2006 11 ...... April 13-26, 1979 8 ...... July 12-23, 2013 8 ...... Aug. 14-22, 2012 10 ......June 7-17, 1978 8 ...... June 23-July 1, 2007 10 ...... Aug. 20-30, 1981 8 ......May 9-17, 2001 9 ...... 6 times; last Aug. 8-25, 2007 8 ...... Sept. 12-20, 2000 8 ...... April 11-18, 1996 8 ...... April 15-23, 1991 8 .....June 20-29, 1985

# **MARINERS 40 SEASON FIELDING TOTALS**

1976   976   162   4299   1807   147   6253   162   1 13   1998   979   161   4273   1571   125   5969   139   0   11     1978   978   160   4258   1882   141   6281   174   0   6   1999   981   162   4301   1689   13   6103   182   0   8     1979   978   162   4314   1879   140   6333   170   0   7   2000   984   162   4325   1629   99   6053   176   0   8     1980   977   163   4372   1929   149   6450   189   1   13   2001   *.986   162   *4395   1534   *83   6012   137   0   6     1981   979   110   *2992   1285   91   4368   122   1   9   2002   .985   162   4336   1515   88   5939   134   0   7     1982   978   162   42429   1773   139   6341   158   0   10   2003   *.989   162   4336   1515   88   5939   134   0   7     1983   978   162   4255   1588   136   6249   159   0   16   2004   983   162   4378   1473   103   5954   140   0   11     1984   979   162   4326   1700   128   6154   141   0   17   2005   *.986   162   4378   1473   103   5954   140   0   14     1985   980   162   4292   1756   122   6170   150   0   *4     1986   975   162   4314   1777   143   6234   168   0   10   2009   .982   162   4303   1556   0   6049   167   0   8     1987   979   162   4333   1783   110   6286   187   2   24     1991   983   162   4339   1783   110   6286   187   2   24     1992   982   162   4333   1783   110   6286   187   2   24     1993   998   162   4338   1783   110   6286   187   2   24     1994   977   112   2952   1167   95   4214   102   0   8     1994   977   12   2952   1167   95   4214   102   0   8     1995   981   161   4235   540   110   5945   550   8     1996   981   161   4235   540   110   5945   550   8     1996   981   161   4235   540   110   5945   550   8     1996   981   161   4235   540   110   5945   550   8     1996   981   161   4235   540   110   5945   550   8     1996   981   161   4235   540   110   5945   550   8     1996   981   161   4235   540   110   5945   550   8     1996   981   161   4235   540   110   5945   550   8     1996   981   161   4235   540   110   5945	YEAR	PCT	G	P0	Α	E	TC	DP	TP	PB	YEAR	PCT	G	P0	Α	E	TC	DP	TP	PB
1980   977   *163   4372   1929   149   6450   189   1   13   2001   *986   162   *4345   1629   99   6053   176   0   8   1980   977   *163   4372   1929   149   6450   189   1   13   2001   *986   162   *4345   1534   *83   6012   137   0   6   6   1981   979   110   *2992   1285   91   4388   122   1   9   2002   985   162   4336   1515   88   5939   134   0   7   7   7   7   7   7   7   7   7						147			1	13							5969	139	0	11
1981   979   110   2992   1285   91   49   6450   189   1   13   2001   2985   162   4336   1534   83   6012   137   0   6     1981   979   110   2992   1285   91   4688   122   1   9   2002   985   162   4336   1515   88   5939   134   0   7     1982   978   162   43429   1773   139   6341   158   0   10   2003   3989   162   4323   1450   655   5838   159   0   12     1983   978   162   4325   1858   136   6249   159   0   16   2004   983   162   4378   1473   103   5954   140   0   11     1984   979   162   4326   1700   128   6154   141   0   17   2005   986   162   4283   1575   86   5944   144   0   11     1985   980   162   4296   1836   122   6254   154   0   22   2006   985   162   4340   1630   88   6058   150   0   16     1986   975   162   4319   1837   156   6312   191   2   17   2007   985   162   4330   1656   90   6049   167   0   8     1987   980   162   4292   1756   122   6170   150   0   *4   2008   984   162   4306   1654   99   6059   160   0   14     1988   987   162   4314   1777   143   6234   168   0   16   2010   981   162   4314   1657   110   6081   145   16     1991   983   162   4335   1763   132   6110   5086   *187   *2   24   2011   982   162   4370   1570   72   6012   155   0   20     1993   985   162   4335   1763   112   6210   170   1   9   2012   988   162   4370   1570   72   6012   155   0   20     1993   985   162   4336   1357   104   5329   108   13   2013   986   162   4395   1645   88   6128   449   0   11     1994   977   112   2952   1167   95   6177   173   0   13   2013   985   162   4389   1685   94   6168   155   0   10     1995   980   161   4295   1540   5045   155   0   8   2016   981   161   4295   6046   139   0   11     1996   981   161   4295   1560   6041   143   0   *3   2016   985   162   4371   1575   89   6035   158   0   11						141			0	6									0	8
1981         9.79         110         *2992         1285         91         4368         122         1         9         2002         985         162         4323         1515         88         5939         134         0         7           1982         .978         162         *4429         1773         139         6341         158         0         10         2003         *989         162         4323         1450         *65         5838         159         0         12           1984         .979         162         4325         1858         136         6249         159         0         16         2004         .983         162         4378         1473         103         5954         140         0         11           1985         .980         162         4296         1836         152         6254         154         0         22         2006         .985         162         4301         1630         48         162         4340         1630         8         658         150         0         16         188         198         162         4331         1656         90         6049         167         0         8<		.978				140		170	0	7									0	8
1982         .978         162         *4429         1773         139         6341         158         0         10         2003         *.989         162         4323         1450         *65         5838         159         0         12           1983         .978         162         4255         1858         136         6249         159         0         16         2004         .983         162         4378         1473         103         5954         140         0         11           1985         .980         162         4236         1700         128         6154         141         0         17         2005         *986         162         4283         1575         *86         5944         144         0         14         1985         .980         162         4283         1575         *86         6958         150         0         16         1988         .980         162         4292         1756         6122         6170         150         0         *4         2006         .985         162         430         1656         90         6049         167         0         14         1988         .987         162         4314									1	13						*83			0	6
1983         .978         162         4255         1858         136         6249         159         0         16         2004         .983         162         4378         1473         103         5954         140         0         11           1984         .979         162         4326         1700         128         6154         141         0         17         2005         *986         162         4283         1575         *86         5944         144         0         14         0         12         2006         .985         162         4283         1575         *86         5944         144         0         14         0         17         2007         .985         162         4303         1656         90         6049         167         0         8         1986         980         161         4284         1612         122         6170         150         0         *4         2008         .984         162         4303         1656         90         6049         167         0         8           1989         .977         162         4314         1777         143         6234         168         0         16         2009									1										0	7
1984         .979         162         4326         1700         128         6154         141         0         17         2005         *986         162         4283         1575         *86         5944         144         0         14           1985         .980         162         4296         1836         122         6254         154         0         22         2006         .985         162         430         1630         88         6058         150         0         16         188         980         162         4292         1756         122         6170         150         0         *4         2008         .985         162         4303         1656         90         6049         167         0         8         188         980         162         4292         1756         122         6170         150         0         *4         2008         .984         162         4303         1656         90         6059         160         0         14           1988         .977         162         4331         1737         143         6234         168         0         10         2009         .982         162         4336 <td< td=""><td></td><td></td><td></td><td>*4429</td><td></td><td></td><td></td><td>158</td><td>0</td><td></td><td></td><td></td><td></td><td></td><td></td><td>*65</td><td></td><td>159</td><td>0</td><td>12</td></td<>				*4429				158	0							*65		159	0	12
1985         .980         162         4296         1836         122         6254         154         0         22         2006         .985         162         4340         1630         88         6058         150         0         16           1986         .975         162         4319         1837         156         *612         *191         *2         177         2007         .985         162         4303         1656         90         6049         167         0         8           1987         .980         162         4292         1756         122         6170         150         0         *4         2008         .984         162         4306         1654         99         6059         160         0         14           1988         .987         162         4314         1777         413         6234         168         0         16         2009         .982         162         4358         1525         105         5988         150         0         16           1990         .979         162         4330         1730         130         6190         152         0         18         2011         .982									0											
1986         .975         162         4319         1837         156         *6312         *191         *2         17         2007         .985         162         4303         1656         90         6049         167         0         8           1987         .980         161         4224         1612         213         6109         168         0         16         2008         .984         162         4303         1656         99         6049         167         0         8           1988         .980         161         4224         1612         123         6019         168         0         16         2009         .982         162         4358         1525         105         5988         150         0         16           1990         .977         162         4333         1733         130         6190         152         0         18         2010         .981         162         4314         1657         110         6081         145         1         16           1991         .983         162         4335         1763         112         6210         170         1         2011         .982         162									0											
1987         .980         162         4292         .1756         122         6170         .150         0         *4         2008         .984         162         4306         1654         .99         .6059         .160         0         14           1988         .980         161         4284         1612         123         6019         168         0         16         2009         .982         162         4358         1525         105         5988         150         0         16           1990         .977         162         4314         1777         413         623         168         0         10         2009         .982         162         4358         1525         105         5988         150         0         16           1990         .979         162         4330         1730         130         6190         152         0         18         2010         .981         162         4318         1657         110         6080         182         2011         .982         162         4335         1783         110         6286         *187         *2         2011         .988         162         4370         1570         72<											2006	.985	162	4340	1630	88	6058	150	0	16
1988         980         161         4284         1612         123         6019         168         0         16         2009         .982         162         4358         1525         105         5988         150         0         16           1989         .977         162         4330         1730         130         6190         152         0         18         2010         .981         162         4341         1657         110         6081         145         1         16           1991         .983         162         4330         1783         110         6286         *187         *2         24         2011         .982         162         4299         1623         108         6030         152         0         11           1992         .982         162         4331         1763         112         6210         170         1         9         2012         .988         162         4370         1570         72         6012         155         0         20           1993         *985         162         4361         1726         *90         6177         173         0         13         2013         .986									-		2007	.985	162	4303	1656	90	6049	167	0	8
1989         .977         162         4314         .1777         143         6234         168         0         10         .2009         .982         162         4398         1525         105         .988         150         0         1         .990         .982         162         4393         1783         110         6286         .872         24         2011         .981         162         4299         1623         108         6030         152         0         11           1992         .982         162         4393         1783         112         6210         170         1         9         2012         .988         162         4299         1623         108         6030         152         0         11           1992         .982         162         4335         1763         112         6210         170         1         9         2012         .988         162         4370         1570         72         6012         155         0         20           1994         .977         112         2952         1167         95         4214         102         0         8         2014         .986         162         4356									-		2008	.984	162	4306	1654	99	6059	160	0	14
1999   977   162   4330   1730   130   6190   152   0   18   2010   981   162   4314   1657   110   6081   145   1   16     1991   983   162   4393   1783   110   6286   *187   *2   24   2011   982   162   4299   1623   108   6030   152   0   11     1992   982   162   4335   1763   112   6210   170   1   9   2012   988   162   4370   1570   72   6012   155   0   20     1993   *.985   162   4361   1726   *90   6177   173   0   13   2013   986   162   4395   1645   88   6128   149   0   11     1994   977   172   978   167   978   414   102   0   8   2014   *.986   162   4396   1608   82   6046   139   0   11     1995   980   145   3868   1357   104   5329   108   1   13   2015   985   162   4389   1685   94   6188   155   0   10     1996   981   161   4295   1540   110   5945   155   0   8   8   8   162   4371   1575   89   6035   158   0   11     1997   979   162   4343   1572   26   6041   143   0   *3   2016   985   162   4371   1575   89   6035   158   0   11     1997   979   162   4343   1572   126   6041   143   0   *3   2016   985   162   4371   1575   89   6035   158   0   11     1998   1980   162   4343   1572   126   6041   143   0   *3   2016   985   162   4371   1575   89   6035   158   0   11     1998   1980   1880									-		2009	982	162	4358	1525	105	5988	150	Ω	16
983 162 4393 1783 110 6286 *187 *2 24 2011 .982 162 4299 1623 108 6030 152 0 11 1992 .982 162 4393 1783 110 6286 *187 *2 24 2011 .982 162 4390 1631 108 6030 152 0 11 1992 .982 .982 162 4361 1726 *90 6177 173 0 13 2013 .986 162 4370 1570 72 6012 155 0 20 1993 *.985 162 4361 1726 *90 6177 173 0 13 2013 .986 162 4355 1645 88 6128 149 0 11 1994 .977 112 2952 1167 .95 4214 102 0 8 2014 *.986 162 4356 1608 82 6046 139 0 11 1995 .980 145 3868 1357 104 5329 108 1 13 2015 .985 162 4389 1685 94 6168 155 0 10 1996 .981 161 4295 1540 110 5945 155 0 8 2016 .985 162 4371 1575 89 6035 158 0 11																			1	
1992 982 162 4335 1763 112 6210 170 1 9 2012 988 162 4370 1570 72 6012 155 0 20 1993 985 162 4361 1726 90 6177 173 0 13 2013 986 162 4395 1645 88 6128 149 0 11 1994 977 112 2952 1167 95 4214 102 0 8 2014 986 162 4395 1645 88 6128 149 0 11 1995 980 145 3868 1357 104 5329 108 1 13 2015 985 162 4389 1685 94 6168 155 0 10 1996 981 161 4295 1540 110 5945 155 0 8 2016 985 162 4371 1575 89 6035 158 0 11 1997 979 162 4343 1572 126 6041 143 0 *3																			'n	
1993 *995 *162 *4361 *1726 *90 *6177 *173 *0 *13 *2013 *986 *162 *4395 *1645 *88 *6128 *149 *0 *11 *1994 *977 *112 *2952 *1167 *95 *4214 *102 *0 *8 *2014 *986 *162 *4356 *1608 *82 *6046 *139 *0 *11 *1995 *980 *145 *3868 *1357 *104 *5329 *108 *1 *1 *3 *2015 *985 *162 *4389 *1685 *94 *6168 *155 *0 *10 *1996 *981 *161 *4295 *1640 *139 *1610 *1640 *1									^2										-	
1994     .977     112     2952     1167     95     4214     102     0     8     2014     *.986     162     4356     1608     82     6046     139     0     11       1995     .980     145     3868     1357     104     5329     108     1     13     2015     .985     162     4389     1685     94     6168     155     0     10       1996     .981     161     4295     1540     110     5945     155     0     8     2016     .985     162     4371     1575     89     6035     158     0     11       1997     .979     162     4343     1572     126     6041     143     0     *3     2016     .985     162     4371     1575     89     6035     158     0     11									1										•	
1995 .980 145 3868 1357 104 5329 108 1 13 2015 .985 162 4389 1685 94 6168 155 0 10 1996 .981 161 4295 1540 110 5945 155 0 8 2016 .985 162 4371 1575 89 6035 158 0 11 1997 979 162 4343 1572 126 6041 143 0 *3									-										•	
1996 981 161 4295 1540 110 5945 155 0 8 2013 393 102 4393 1003 94 0100 133 0 10 1997 979 162 4343 1572 126 6041 143 0 *3 2016 985 162 4371 1575 89 6035 158 0 11									Ų							82			0	11
1997 979 162 4343 1572 126 6041 143 0 *3 <u>2016 985 162 4371 1575 89 6035 158 0 11</u>									1		2015	.985	162	4389	1685	94	6168	155	0	10
1997 .979 162 4343 1372 126 6041 143 0 3 Totals .982 6357 170042 65842 4402 240286 6175 10 477											2016	.985	162	4371	1575	89	6035	158	0	11
	1997	.979	102	4343	10/2	120	0041	143	U	3	Totals	.982	6357	170042	65842	4402	240286	6175	10	477

MAI	RIN	ER	S H	OME	RU	JNS	BY	AN			LEA	GUE	В	ALLI	PAR	
Player	BAL	BOS	cws	CLE	DET	HOU	KC	LAA	MIN/ TF	NY/ NYS	OAK	SEA	TB	TEX	TOR	ML TOTAL
Baron	0	0	0	0	0	0	0	0	0/0	0/0	0	0	0	0	0	0
Canó	15	14	6	6	3	8	7	8	5/3	112/31	7	41	17	10	6	278
Cruz	19	8	2	6	9	11	7	17	12/10	7/7	11	43	5	97	11	284
Dyson	0	0	0	0	0	0	7	0	0/0	0/0	0	0	0	0	0	7
Freeman	0	0	0	0	0	0	0	0	0/0	0/0	0	0	0	0	0	0
Gamel	0	0	0	0	0	0	0	1	0/0	0/0	0	0	0	0	0	1
Haniger	0	0	0	0	0	0	0	0	0/0	0/0	0	0	0	0	0	5
Heredia	0	0	0	0	0	0	0	0	0/0	0/0	0	1	0	0	0	1
Littlewood	0	0	0	0	0	0	0	0	0/0	0/0	0	0	0	0	0	0
Marlette	0	0	0	0	0	0	0	0	0/0	0/0	0	0	0	0	0	0
Martin	2	1	1	1	1	1	0	2	0/0	3/3	1	9	1	9	0	35
Motter	0	0	0	0	0	0	0	0	0/0	0/0	0	0	0	0	1	2
	0				0		•				1			•	0	3
	0				•									0	0	0
	0		•								•			0	•	U
	0					Ü										
	U			-		 	_	0			U		U	•		
	3		ь	4	3	/	4	/			/		/			
	0		0	0	0	0	0	•			•	0		•	_	
	0											1				
	0		1	1	0						•	1	•			
			0	n	0											
		•	•			•	•	•			0	•	•	•	•	0
																0
		1	0		0	4					4		1		1	
O'Malley O'Neill Peterson Powell Ruiz Seager Segura Smith Sucre Valencia Valle Vogelbach Waldrop Zunino	0 0 0 0 0 3 0 0 0 5 0	0 0 0 0 0 0 2 0 0 0 3 0 0	0 0 0 0 0 0 0 0 0 0 0 0 0 0 0 0 0 0 0 0	0 0 0 0 4 0 0 0 1 0 0	0 0 0 0 0 0 3 0 0 2 0 0	0 0 0 0 1 7 0 0 0 5 0	0 0 0 0 0 0 4 0 0 0 2 0 0	0 0 0 0 0 7 0 0 0 3 0 0	0/0 0/0 0/0 0/0 0/0 0/0 1/1 1/1 0/0 1/1 16/16 0/0 0/0 0/0	0/0 0/0 0/0 0/0 0/0 1/1 4/4 0/0 0/0 0/0 1/1 0/0 0/0 0/0	0 0 0 0 7 0 0 0 0 8 0 0	2 0 0 0 0 47 0 0 1 1 3 0 0	0 0 0 0 0 7 0 0 0 6 0	0 0 0 0 0 0 0 0 0 0 0 0 0 0 0 0 0 0 0	0 0 0 0 0 0 6 0 0 0 0 0 0	3 0 0 0 68 126 43 0 2 72 0 0 0

# MARINERS HOME RUNS BY NATIONAL LEAGUE BALLPARK ATL/ FLA/ NY/ WAS/

Player	ARI	STP	CHI	CIN	COL	MP	LAD	MIL	CITI	PIT	PHI	STL	SD	SF	NP
Baron	0	0/0	0	0	0	0/0	0	0	0/0	0	0	0	0	0	0/0
Canó	0	0/0	1	0	1	0/0	2	1	4/2	1	0	0	2	0	1/1
Cruz	0	0/0	3	1	2	0/0	4	3	0/0	2	0	1	2	0	1/1
Dyson	0	0/0	0	0	0	0/0	0	0	0/0	0	0	0	0	0	0/0
Freeman	0	0/0	0	0	0	0/0	0	0	0/0	0	0	0	0	0	0/0
Gamel	0	0/0	0	0	0	0/0	0	0	0/0	0	0	0	0	0	0/0
Haniger	4	0/0	0	0	0	0/0	0	0	0/0	0	0	0	0	0	1/1
Heredia	0	0/0	0	0	0	0/0	0	0	0/0	0	0	0	0	0	0/0
Littlewood	0	0/0	0	0	0	0/0	0	0	0/0	0	0	0	0	0	0/0
Marlette	0	0/0	0	0	0	0/0	0	0	0/0	0	0	0	0	0	0/0
Martin	0	0/0	0	1	0	0/0	0	0	1/1	0	0	0	0	0	1/1
Motter	0	0/0	0	0	0	1/1	0	0	0/0	0	0	0	0	0	0/0
O'Malley	0	0/0	0	0	0	0/0	0	0	0/0	0	0	0	0	0	0/0
O'Neill	0	0/0	0	0	0	0/0	0	0	0/0	0	0	0	0	0	0/0
Peterson	0	0/0	0	0	0	0/0	0	0	0/0	0	0	0	0	0	0/0
Powell	0	0/0	0	0	0	0/0	0	0	0/0	0	0	0	0	0	0/0
Ruiz	1	7/0	1	2	2	3/0	2	0	5/5	0	33	1	0	1	8/7
Seager	2	0/0	0	1	2	0/0	1	0	0/0	1	1	0	0	1	0/0
Segura	12	0/0	1	3	3	1/1	1	14	0/0	1	0	0	2	1	3/3
Smith	0	0/0	0	0	0	0/0	0	0	0/0	0	0	0	0	0	0/0
Sucre	0	0/0	0	0	0	0/0	0	0	0/0	0	0	0	0	0	0/0
Valencia	2	0/0	0	1	0	0/0	0	1	0/0	0	0	0	0	0	0/0
Valle	0	0/0	0	0	0	0/0	0	0	0/0	0	0	0	0	0	0/0
Vogelbach	0	0/0	0	0	0	0/0	0	0	0/0	0	0	0	0	0	0/0
Waldrop	0	0/0	0	0	0	0/0	0	0	0/0	0	0	0	0	0	0/0
Zunino	0	0/0	0	0	0	0/0	0	0	0/0	0	0	1	1	0	0/0

# YEAR-BY-YEAR PITCHING LEADERS

		LAN-DI-I	LANFII		ADLING	
YEAR	WINS	ERA (162 IP)	INNINGS	GAMES	STRIKEOUTS	SAVES
1977	Abbott, 12-13	Montague, 4.29	Abbott, 204	Romo, 58	Romo, 105	Romo, 16
1978	Romo, 11-7	Mitchell, 4.23	Mitchell, 168	Romo, 56	McLaughlin, 87	Romo, 10
1979	Parrott, 14-12	Parrott, 3.77	Parrott, 229	Rawley, 48	Parrott, 127	McLaughlin, 14
1980	Abbott, 12-12	Bannister, 3.47	Bannister, 218	Heaverlo, 60	Bannister, 155	Rawley, 13
1981	Bannister, 9-9	Abbott, 3.95	Abbott, 130	Rawley, 48	Bannister, 85	Rawley, 8
1982	Bannister, 12-13 Caudill, 12-9	Beattie, 3.34	Bannister, 247.0	Vande Berg, 78*	Bannister, 209*	Caudill, 26
1983	Young, 11-15	Young, 3.27	Young, 203.2	Vande Berg, 68	Beattie, 132	Caudill, 26
1984	Langston, 17-10	Langston, 3.40	Langston, 225.0	Stanton, 54	Langston, 204*	Stanton, 8
1985	Moore, 17-10	Moore, 3.46	Moore, 247.0	Vande Berg, 76	Moore, 155	Nunez, 16
1986	Langston, 12-14	Moore, 4.30	Moore, 266.0	Young, 65	Langston, 245*	Young, 13
1987	Langston, 19-13	Langston, 3.84	Langston, 272.0	Wilkinson, 56	Langston, 262*	Nunez, 12
1988	Langston, 15-11	Langston, 3.34	Langston, 261.1	Jackson, 62	Langston, 235	Schooler, 15
1989	Bankhead, 14-6	Bankhead, 3.34	Bankhead, 210.1	Schooler, 67	Bankhead,140	Schooler, 33
1990	Hanson, 18-9	Hanson, 3.24	Hanson, 236.0	Jackson, 63	Hanson, 211	Schooler, 30
1991	Holman, 13-14 Johnson, 13-10	Krueger, 3.60	Johnson, 201.1	Jackson, 72	Johnson, 228	Swift, 17
1992	Fleming, 17-10	Fleming, 3.39	Fleming, 228.1	Nelson, 66	Johnson, 241*	Schooler, 13
1993	Johnson, 19-8	Johnson, 3.24	Johnson, 255.1	Nelson, 71	Johnson, 308*	Charlton, 18
1994	Johnson, 13-6	Johnson, 3.19	Johnson, 172.0	Ayala, 46	Johnson, 204*	Ayala, 18
1995	Johnson, 18-2	Johnson, 2.48*	Johnson, 214.1	Ayala, 63	Johnson, 294*	Ayala, 19
1996	Hitchcock, 13-9	Hitchcock, 5.35	Hitchcock, 196.2	Jackson, 73	Hitchcock, 132	Charlton, 20
1997	Johnson, 20-4	Johnson, 2.28	Fassero, 234.1	Ayala, Charlton, 71	Johnson, 291	Charlton, 14
1998	Moyer, 15-9	Moyer, 3.53	Moyer, 234.1	Timlin, 70	Johnson, 213	Timlin, 19
1999	Garcia, 17-8	Moyer, 3.87	Moyer 228.0	Mesa, 68	Garcia, 170	Mesa, 33
2000	Sele, 17-10	Abbott, 4.22	Sele, 211.2	Rhodes, 72	Sele, 137	Sasaki, 37
2001	Moyer, 20-6	Garcia, 3.05*	Garcia, 238.2*	Rhodes, 71	Garcia, 163	Sasaki, 45
2002	Garcia, 16-10	Pineiro, 3.24	Moyer, 230.2	Rhodes, 66	Garcia, 181	Sasaki, 37
2003	Moyer, 21-7	Moyer, 3.27	Moyer, 215.0	Rhodes, 67	Pineiro, 151	Hasegawa, 16
2004	Villone, 8-6	Franklin, 4.90	Moyer, 202.0	Hasegawa, 68	Moyer, 125	Guardado, 18
2005	Moyer, 13-7	Moyer, 4.28	Moyer, 200.0	Putz, 64	Pineiro, 107	Guardado, 36
2006	Hernandez, 12-14	Meche, 4.48	Hernandez, 191.0	Putz, Sherrill, 72	Hernandez, 176	Putz, 36
2007	Batista, 16-11	Hernandez, 3.92	Washburn, 193.2	Sherrill, 73	Hernandez, 165	Putz, 40
2008	Hernandez, 9-11	Hernandez, 3.45	Hernandez, 200.2	Green, 72	Hernandez, 175	Putz, 15
2009	Hernandez, 19-5*	Hernandez, 2.49	Hernandez, 238.2	Lowe, 75	Hernandez, 217	Aardsma, 38
2010	Hernandez, 13-12	Hernandez, 2.27*	Hernandez, 249.2*	League, 70	Hernandez, 232	Aardsma, 31
2011	Hernandez, 14-14	Hernandez, 3.47	Hernandez, 233.2	League, 65	Hernandez, 222	League, 37
2012	Vargas, 14-11	Hernandez, 3.06	Hernandez, 232.0	Wilhelmsen, 73	Hernandez, 223	Wilhelmsen, 29
2013	lwakuma, 14-6	lwakuma, 2.66	lwakuma, 219.2	Furbush, 71	Hernandez, 216	Wilhelmsen, 24
2014	Hernandez, 15-6 lwakuma, 15-9	Hernandez, 2.14	Hernandez, 236.0	Rodney, 69	Hernandez, 248	Rodney, 48
2015	Hernandez, 18-9	Hernandez, 3.53	Hernandez, 201.2	Smith, 70	Hernandez, 191	Rodney, 16
2016	lwakuma, 16-12	lwakuma, 4.12	lwakuma, 199.0	Cishek, 62	lwakuma, 147	Cishek, 25
* Leag	ue Leader	•	•	•	,	•

Innings	Pitcher	Dates
34.0	Mark Langston	Sept. 14-29, 1988
31.0	Randy Johnson	May 23-June 13, 1997
29.0	Randy Johnson	May 20-June 10, 1994
28.2	Shigetoshi Hasegawa	June 1-Aug. 22, 2003 (relief)
25.0	Hisashi Iwakuma	Sept. 13, 2013-May 3, 2014
24.0	Felix Hernandez	July 8-26, 2013
24.0	Tom Wilhelmsen	May 25-July 20, 2012 (relief)
24.0	Edwin Nunez	June 8-July 12, 1988 (relief)
24.0	Jamie Moyer	June 16-July 6, 2002
23.2	Hisashi Iwakuma	May 26-June 10, 2013
23.0	FreddyGarcia	Sept. 4-18, 2001
23.0	Mike Moore	June 24-July 4, 1988
22.2	Charlie Furbush	May 15-June 30, 2012 (relief)
22.1	Erik Hanson	April 24-May 3, 1993
22.0	Felix Hernandez	April 17-May 4, 2009
22.0	Bill Swift	July 26-Aug. 11, 1990
22.0	J.J. Putz	June 4-July 20, 2007
21.0	Chris Bosio	April 18-June 1, 1993
21.0	Mark Langston	June 23-July 6, 1984

# YEAR-BY-YEAR BATTING LEADERS

				i LEADERS	
YEAR	BATTING AVG (502 PA)	HOME RUNS	RBI	HITS	DOUBLES
1977	Stanton, .275	Stanton, 27	Meyer, Stanton, 90	Meyer, 159	R. Jones, Stein, 26
1978 1979	Roberts, .301 Bochte, .316	Roberts, 22 Horton, 29	Roberts, 92 Horton, 106	Reynolds, 160 Horton, 180	Bochte, 25 Bochte, 38
1980	Bochte, .300	Paciorek, 15	Bochte, 78	Bochte, 156	Bochte, 34
1981	Paciorek, .326	Zisk, 16	Paciorek, 66	Paciorek, 132	Paciorek, 28
1982	Bochte, .297	Zisk, 21	Cowens, 78	Bochte, Cowens, 151	Cowens, 39
1983	D. Henderson, Putnam, .269	Putnam, 19	Putnam, 67	D. Henderson, 136	S. Henderson, 32
1984	Perconte, .294	Davis, 27	Davis, 116	Perconte, 180	Cowens, Davis, 34
1985	P. Bradley, .300	G. Thomas, 32	P. Bradley, 88	P. Bradley, 192	P. Bradley, Davis,
1986	P. Bradley, .310	Presley, 27	Presley, 107	P. Bradley, Presley, 163	Presley, 33 Presley, 33
1987	P. Bradley, .297	Davis, 29	Davis, 100	P. Bradley, 179	P. Bradley, 38
1988	Davis, .295	Balboni, 21	Davis, 69	Reynolds, 169	Quinones, 30
1989	Davis, .305	Leonard, 24	Davis, 95	Reynolds, 184	Davis, 30
1990	E. Martinez, .302	Griffey Jr., 22	Griffey Jr., 80	Griffey Jr., 179	Reynolds, 36
1991 1992	Griffey Jr., .327 E. Martinez, .343*	Buhner, 27	Griffey Jr., 100 Griffey Jr., 103	Griffey Jr., 179 E. Martinez. 181	Griffey Jr., 42
1992	Griffey Jr., .309	Griffey Jr., 27 Griffey Jr., 45	Griffey Jr., 109	Griffey Jr., 180	E. Martinez, 46 Griffey Jr., 38
1994	Griffey Jr., .323	Griffey Jr., 40*	Griffey Jr., 90	Griffey Jr., 140	Griffey Jr., 24
1995	E. Martinez, .356*	Buhner, 40	Buhner, 121	E. Martinez, 182	E. Martinez, 52*
1996	Rodriguez, .358*	Griffey Jr., 49	Griffey Jr., 140	Rodriguez, 215	Rodriguez, 54*
1997	E. Martinez, .330	Griffey Jr., 56*	Griffey Jr., 147*	Griffey Jr., 185	Cora, Rodriguez, 40
1998 1999	E. Martinez, .322	Griffey Jr., 56*	Griffey Jr., 146	Rodriguez, 213*	E. Martinez, 46
2000	E. Martinez, .337 E. Martinez, .324	Griffey Jr., 48* Rodriguez, 41	Griffey Jr., 134 E. Martinez, 145*	Griffey Jr., 173 E. Martinez, 180	E. Martinez, 35 Olerud, 45
2001	Ichiro, .350*	Boone, 37	Boone, 141*	Ichiro, 242*	E. Martinez, 40
2002	Ichiro, .321	Cameron, 25	Boone, 107	Ichiro, 208	Olerud, 39
2003	Ichiro, .312	Boone, 35	Boone, 117	Ichiro, 212	Winn, 37
2004	Ichiro, .372*	Boone, 24	Boone, 83	Ichiro, 262*	Winn, 34
2005 2006	Ichiro, .303 Ichiro, .322	Sexson, 39 Sexson, 34	Sexson, 121 Ibañez, 123	Ichiro, 206 Ichiro, 222*	Beltre, Sexson, 36 Sexson, 40
2007	Ichiro, .351	Beltre, 26	lbañez, 105	Ichiro, 238*	Beltre, 41
2008	Ichiro, .310	Beltre, 25	Ibañez, 110	Ichiro, 213*	lbañez, 43
2009	Ichiro, .352	Branyan, 31	Lopez, 96	Ichiro, 225*	Lopez, 42
2010	Ichiro, .315	Branyan, 15	Gutierrez, 64	Ichiro, 214*	Ichiro, 30
2011	Ichiro, .272	Olivo, 19	Olivo, 62	Ichiro, 184	Smoak, 24
2012 2013	Montero, .260 Morales, .277	Seager, 20 Ibañez, 29	Seager, 86 Morales, 80	Seager, 154 Morales, 167	Seager, 35 Morales, 34
2014	Canó, .314	Seager, 25	Seager, 96	Canó, 187	Canó, 37
2015	Cruz, .302	Cruz, 44	Cruz, 93	Canó, 179	Seager, 37
2016	Canó, .298	Cruz, 43	Cruz, 105	Canó, 195	Seager, 36
VEAD	TDIDI EC	DIINC	MVIKC	CTOLEN BACEC	
YEAR 1977	TRIPLES  B. Jones, 8	RUNS R. Jones, 85	WALKS Braun, 80	STOLEN BASES Collins, 25	
<b>YEAR</b> 1977 1978	TRIPLES R. Jones, 8 Reynolds, Roberts, 7	RUNS R. Jones, 85 Roberts, 78	WALKS Braun, 80 J. Cruz, 69	Collins, 25 J. Cruz, 59	
1977 1978 1979	R. Jones, 8 Reynolds, Roberts, 7 R. Jones, 9	R. Jones, 85 Roberts, 78 R. Jones,109	Braun, 80 J. Cruz, 69 R. Jones, 85	Collins, 25 J. Cruz, 59 J. Cruz, 49	
1977 1978 1979 1980	R. Jones, 8 Reynolds, Roberts, 7 R. Jones, 9 Meyer, Milbourne, 6	R. Jones, 85 Roberts, 78 R. Jones,109 J. Cruz, 66	Braun, 80 J. Cruz, 69 R. Jones, 85 Bochte, 72	Collins, 25 J. Cruz, 59 J. Cruz, 49 J. Cruz, 45	
1977 1978 1979 1980 1981	R. Jones, 8 Reynolds, Roberts, 7 R. Jones, 9 Meyer, Milbourne, 6 J. Cruz, Simpson, 3	R. Jones, 85 Roberts, 78 R. Jones,109 J. Cruz, 66 J. Cruz, 57	Braun, 80 J. Cruz, 69 R. Jones, 85 Bochte, 72 Bochte, 47	Collins, 25 J. Cruz, 59 J. Cruz, 49 J. Cruz, 45 J. Cruz, 43	
1977 1978 1979 1980 1981 1982	R. Jones, 8 Reynolds, Roberts, 7 R. Jones, 9 Meyer, Milbourne, 6 J. Cruz, Simpson, 3 Cowens, 8	R. Jones, 85 Roberts, 78 R. Jones, 109 J. Cruz, 66 J. Cruz, 57 J. Cruz, 83	Braun, 80 J. Cruz, 69 R. Jones, 85 Bochte, 72 Bochte, 47 Bochte, 67	Collins, 25 J. Cruz, 59 J. Cruz, 49 J. Cruz, 45 J. Cruz, 43 J. Cruz, 46	
1977 1978 1979 1980 1981	R. Jones, 8 Reynolds, Roberts, 7 R. Jones, 9 Meyer, Milbourne, 6 J. Cruz, Simpson, 3	R. Jones, 85 Roberts, 78 R. Jones,109 J. Cruz, 66 J. Cruz, 57	Braun, 80 J. Cruz, 69 R. Jones, 85 Bochte, 72 Bochte, 47	Collins, 25 J. Cruz, 59 J. Cruz, 49 J. Cruz, 45 J. Cruz, 43	
1977 1978 1979 1980 1981 1982 1983 1984 1985	R. Jones, 8 Reynolds, Roberts, 7 R. Jones, 9 Meyer, Milbourne, 6 J. Cruz, Simpson, 3 Cowens, 8 D. Henderson, 5 Owen, 8 P. Bradley, 8	R. Jones, 85 Roberts, 78 R. Jones, 109 J. Cruz, 66 J. Cruz, 57 J. Cruz, 83 Putnam, 58 Perconte, 93 P. Bradley, 100	Braun, 80 J. Cruz, 69 R. Jones, 85 Bochte, 72 Bochte, 47 Bochte, 67 S. Henderson, 44 Davis, 97 Davis, 90	Collins, 25 J. Cruz, 59 J. Cruz, 49 J. Cruz, 43 J. Cruz, 43 J. Cruz, 43 J. Cruz, 33 Perconte, 29 Perconte, 31	
1977 1978 1979 1980 1981 1982 1983 1984 1985 1986	R. Jones, 8 Reynolds, Roberts, 7 R. Jones, 9 Meyer, Milbourne, 6 J. Cruz, Simpson, 3 Cowens, 8 D. Henderson, 5 Owen, 8 P. Bradley, 8 Owen, Tartabull, 6	R. Jones, 85 Roberts, 78 R. Jones, 109 J. Cruz, 66 J. Cruz, 57 J. Cruz, 83 Putnam, 58 Perconte, 93 P. Bradley, 100 P. Bradley, 88	Braun, 80 J. Cruz, 69 R. Jones, 85 Bochte, 72 Bochte, 47 Bochte, 67 S. Henderson, 44 Davis, 97 Davis, 90 Phelps, 88	Collins, 25 J. Cruz, 59 J. Cruz, 49 J. Cruz, 45 J. Cruz, 45 J. Cruz, 43 J. Cruz, 33 Perconte, 29 Perconte, 21 Reynolds, 30	
1977 1978 1979 1980 1981 1982 1983 1984 1985 1986 1987	R. Jones, 8 Reynolds, Roberts, 7 R. Jones, 9 Meyer, Milbourne, 6 J. Cruz, Simpson, 3 Cowens, 8 D. Henderson, 5 Owen, 8 P. Bradley, 8 Owen, Tartabull, 6 P. Bradley, 10	R. Jones, 85 Roberts, 78 R. Jones, 109 J. Cruz, 66 J. Cruz, 57 J. Cruz, 83 Putnam, 58 Perconte, 93 P. Bradley, 100 P. Bradley, 101	Braun, 80 J. Cruz, 69 R. Jones, 85 Bochte, 72 Bochte, 47 Bochte, 67 S. Henderson, 44 Davis, 97 Davis, 90 Phelps, 88 P. Bradley, 88	Collins, 25 J. Cruz, 59 J. Cruz, 49 J. Cruz, 45 J. Cruz, 43 J. Cruz, 43 J. Cruz, 33 Perconte, 29 Perconte, 21 Reynolds, 30 Reynolds, 60*	
1977 1978 1979 1980 1981 1982 1983 1984 1985 1986 1987 1988	R. Jones, 8 Reynolds, Roberts, 7 R. Jones, 9 Meyer, Milbourne, 6 J. Cruz, Simpson, 3 Cowens, 8 D. Henderson, 5 Owen, 8 P. Bradley, 8 Owen, Tartabull, 6 P. Bradley, 10 Reynolds, 11	R. Jones, 85 Roberts, 78 R. Jones, 109 J. Cruz, 66 J. Cruz, 57 J. Cruz, 83 Putnam, 58 Perconte, 93 P. Bradley, 100 P. Bradley, 100 P. Bradley, 101 Brantley, 76	Braun, 80 J. Cruz, 69 R. Jones, 85 Bochte, 72 Bochte, 47 Bochte, 67 S. Henderson, 44 Davis, 97 Davis, 90 Phelps, 88 P. Bradley, 88 Davis, 95	Collins, 25 J. Cruz, 59 J. Cruz, 49 J. Cruz, 43 J. Cruz, 43 J. Cruz, 43 J. Cruz, 33 Perconte, 29 Perconte, 31 Reynolds, 30 Reynolds, 60* Reynolds, 35	
1977 1978 1979 1980 1981 1982 1983 1984 1985 1986 1987	R. Jones, 8 Reynolds, Roberts, 7 R. Jones, 9 Meyer, Milbourne, 6 J. Cruz, Simpson, 3 Cowens, 8 D. Henderson, 5 Owen, 8 P. Bradley, 8 Owen, Tartabull, 6 P. Bradley, 10 Reynolds, 11 Reynolds, 9	R. Jones, 85 Roberts, 78 R. Jones, 109 J. Cruz, 66 J. Cruz, 67 J. Cruz, 83 Putnam, 58 Perconte, 93 P. Bradley, 100 P. Bradley, 101 Brantley, 76 Reynolds, 87	Braun, 80 J. Cruz, 69 R. Jones, 85 Bochte, 72 Bochte, 47 Bochte, 67 S. Henderson, 44 Davis, 97 Davis, 90 Phelps, 88 P. Bradley, 88 Davis, 95 Davis, 101	Collins, 25 J. Cruz, 59 J. Cruz, 49 J. Cruz, 45 J. Cruz, 43 J. Cruz, 43 J. Cruz, 43 J. Cruz, 33 Perconte, 29 Perconte, 31 Reynolds, 30 Reynolds, 60* Reynolds, 55 Reynolds, 25	
1977 1978 1979 1980 1981 1982 1983 1984 1985 1986 1987 1988 1989 1990	R. Jones, 8 Reynolds, Roberts, 7 R. Jones, 9 Meyer, Milbourne, 6 J. Cruz, Simpson, 3 Cowens, 8 D. Henderson, 5 Owen, 8 P. Bradley, 8 Owen, Tartabull, 6 P. Bradley, 10 Reynolds, 11	R. Jones, 85 Roberts, 78 R. Jones, 109 J. Cruz, 66 J. Cruz, 57 J. Cruz, 83 Putnam, 58 Perconte, 93 P. Bradley, 100 P. Bradley, 100 P. Bradley, 101 Brantley, 76	Braun, 80 J. Cruz, 69 R. Jones, 85 Bochte, 72 Bochte, 47 Bochte, 67 S. Henderson, 44 Davis, 97 Davis, 90 Phelps, 88 P. Bradley, 88 Davis, 95	Collins, 25 J. Cruz, 59 J. Cruz, 49 J. Cruz, 43 J. Cruz, 43 J. Cruz, 43 J. Cruz, 33 Perconte, 29 Perconte, 31 Reynolds, 30 Reynolds, 60* Reynolds, 35	
1977 1978 1979 1980 1981 1982 1983 1984 1985 1986 1987 1988 1989 1990 1991	R. Jones, 8 Reynolds, Roberts, 7 R. Jones, 9 Meyer, Milbourne, 6 J. Cruz, Simpson, 3 Cowens, 8 D. Henderson, 5 Owen, 8 P. Bradley, 8 Owen, Tartabull, 6 P. Bradley, 10 Reynolds, 11 Reynolds, 9 Griffey Jr., 7 Reynolds, 6 Griffey Jr., Vizquel, 4	R. Jones, 85 Roberts, 78 R. Jones, 109 J. Cruz, 66 J. Cruz, 67 J. Cruz, 83 Putnam, 58 Perconte, 93 P. Bradley, 100 P. Bradley, 101 Brantley, 76 Reynolds, 100 E. Martinez, 98 E. Martinez, 100 E. Martinez, 100	Braun, 80 J. Cruz, 69 R. Jones, 85 Bochte, 72 Bochte, 47 Bochte, 67 S. Henderson, 44 Davis, 97 Davis, 90 Phelps, 88 P. Bradley, 88 Davis, 95 Davis, 101 Davis, 85 E. Martinez, 84 Buhner, 71	Collins, 25 J. Cruz, 59 J. Cruz, 49 J. Cruz, 45 J. Cruz, 43 J. Cruz, 43 J. Cruz, 33 Perconte, 29 Perconte, 29 Perconte, 31 Reynolds, 30 Reynolds, 30 Reynolds, 35 Reynolds, 31 Reynolds, 25 Reynolds, 21 Reynolds, 22 Cotto, 23	
1977 1978 1979 1980 1981 1982 1983 1984 1985 1986 1987 1988 1989 1990 1991 1992	R. Jones, 8 Reynolds, Roberts, 7 R. Jones, 9 Meyer, Milbourne, 6 J. Cruz, Simpson, 3 Cowens, 8 D. Henderson, 5 Owen, 8 P. Bradley, 8 Owen, Tartabull, 6 P. Bradley, 10 Reynolds, 1 Reynolds, 9 Griffey Jr., 7 Reynolds, 6 Griffey Jr., Vizquel, 4 Felder, 5	R. Jones, 85 Roberts, 78 R. Jones, 109 J. Cruz, 66 J. Cruz, 67 J. Cruz, 83 Putnam, 58 Perconte, 93 P. Bradley, 100 P. Bradley, 101 Brantley, 76 Reynolds, 87 Reynolds, 100 E. Martinez, 98 E. Martinez, 98 E. Martinez, 98 E. Martinez, 100 Griffey Jr., 113	Braun, 80 J. Cruz, 69 R. Jones, 85 Bochte, 72 Bochte, 47 Bochte, 67 S. Henderson, 44 Davis, 97 Davis, 90 Phelps, 88 P. Bradley, 88 Davis, 95 Davis, 101 Davis, 85 E. Martinez, 84 Buhner, 71 Buhner, 100	Collins, 25 J. Cruz, 59 J. Cruz, 49 J. Cruz, 43 J. Cruz, 43 J. Cruz, 43 J. Cruz, 33 Perconte, 29 Perconte, 29 Perconte, 31 Reynolds, 30 Reynolds, 60* Reynolds, 35 Reynolds, 25 Reynolds, 25 Reynolds, 21 Reynolds, 28 Cotto, 23 Amaral, 19	
1977 1978 1979 1980 1981 1982 1983 1984 1985 1986 1987 1988 1989 1990 1991 1992 1993 1994	R. Jones, 8 Reynolds, Roberts, 7 R. Jones, 9 Meyer, Milbourne, 6 J. Cruz, Simpson, 3 Cowens, 8 D. Henderson, 5 Owen, 8 P. Bradley, 8 Owen, Tartabull, 6 P. Bradley, 10 Reynolds, 11 Reynolds, 9 Griffey Jr., 7 Reynolds, 6 Griffey Jr., Vizquel, 4 Felder, 5 Buhner, Griffey Jr., 4	R. Jones, 85 Roberts, 78 R. Jones, 109 J. Cruz, 66 J. Cruz, 66 J. Cruz, 67 J. Cruz, 83 Putnam, 58 Perconte, 93 P. Bradley, 100 P. Bradley, 101 Brantley, 76 Reynolds, 100 E. Martinez, 98 E. Martinez, 100 Griffey Jr., 113 Griffey Jr., 143	Braun, 80 J. Cruz, 69 R. Jones, 85 Bochte, 72 Bochte, 47 Bochte, 67 S. Henderson, 44 Davis, 97 Davis, 90 Phelps, 88 P. Bradley, 88 Davis, 95 Davis, 101 Davis, 85 E. Martinez, 84 Buhner, 71 Buhner, 100 Buhner, 66	Collins, 25 J. Cruz, 59 J. Cruz, 49 J. Cruz, 49 J. Cruz, 43 J. Cruz, 43 J. Cruz, 43 J. Cruz, 33 Perconte, 29 Perconte, 31 Reynolds, 30 Reynolds, 60* Reynolds, 55 Reynolds, 25 Reynolds, 25 Reynolds, 25 Reynolds, 28 Cotto, 23 Amaral, 19 Griffey Jr., 11	
1977 1978 1979 1980 1981 1982 1983 1984 1985 1986 1987 1988 1989 1990 1991 1992 1993 1994 1995	R. Jones, 8 Reynolds, Roberts, 7 R. Jones, 9 Meyer, Milbourne, 6 J. Cruz, Simpson, 3 Cowens, 8 D. Henderson, 5 Owen, 8 P. Bradley, 8 Owen, Tartabull, 6 P. Bradley, 10 Reynolds, 11 Reynolds, 9 Griffey Jr., 7 Reynolds, 6 Griffey Jr., Vizquel, 4 Felder, 5 Buhner, Griffey Jr., 4 T. Martinez, Wilson, 3	R. Jones, 85 Roberts, 78 R. Jones, 109 J. Cruz, 66 J. Cruz, 67 J. Cruz, 83 Putnam, 58 Perconte, 93 P. Bradley, 100 P. Bradley, 101 Brantley, 76 Reynolds, 100 E. Martinez, 98 E. Martinez, 108 Griffey Jr., 113 Griffey Jr., 113 Griffey Jr., 94 E. Martinez, 121*	Braun, 80 J. Cruz, 69 R. Jones, 85 Bochte, 72 Bochte, 47 Bochte, 67 S. Henderson, 44 Davis, 97 Davis, 90 Phelps, 88 P. Bradley, 88 Davis, 95 Davis, 101 Davis, 85 E. Martinez, 84 Buhner, 71 Buhner, 100 Buhner, 66 E. Martinez, 116	Collins, 25 J. Cruz, 59 J. Cruz, 49 J. Cruz, 45 J. Cruz, 43 J. Cruz, 43 J. Cruz, 33 Perconte, 29 Perconte, 29 Perconte, 31 Reynolds, 30 Reynolds, 60* Reynolds, 55 Reynolds, 25 Reynolds, 25 Reynolds, 28 Cotto, 23 Amaral, 19 Cotto, 23 Amaral, 19 Amaral, 19 Amaral, 21	
1977 1978 1979 1980 1981 1982 1983 1984 1985 1986 1987 1988 1989 1990 1991 1992 1993 1994	R. Jones, 8 Reynolds, Roberts, 7 R. Jones, 9 Meyer, Milbourne, 6 J. Cruz, Simpson, 3 Cowens, 8 D. Henderson, 5 Owen, 8 P. Bradley, 8 Owen, Tartabull, 6 P. Bradley, 10 Reynolds, 11 Reynolds, 9 Griffey Jr., 7 Reynolds, 6 Griffey Jr., Vizquel, 4 Felder, 5 Buhner, Griffey Jr., 4	R. Jones, 85 Roberts, 78 R. Jones, 109 J. Cruz, 66 J. Cruz, 66 J. Cruz, 67 J. Cruz, 83 Putnam, 58 Perconte, 93 P. Bradley, 100 P. Bradley, 101 Brantley, 76 Reynolds, 100 E. Martinez, 98 E. Martinez, 100 Griffey Jr., 113 Griffey Jr., 143	Braun, 80 J. Cruz, 69 R. Jones, 85 Bochte, 72 Bochte, 47 Bochte, 67 S. Henderson, 44 Davis, 97 Davis, 90 Phelps, 88 P. Bradley, 88 Davis, 95 Davis, 101 Davis, 85 E. Martinez, 84 Buhner, 71 Buhner, 100 Buhner, 66	Collins, 25 J. Cruz, 59 J. Cruz, 49 J. Cruz, 49 J. Cruz, 43 J. Cruz, 43 J. Cruz, 43 J. Cruz, 33 Perconte, 29 Perconte, 31 Reynolds, 30 Reynolds, 60* Reynolds, 55 Reynolds, 25 Reynolds, 25 Reynolds, 25 Reynolds, 28 Cotto, 23 Amaral, 19 Griffey Jr., 11	
1977 1978 1979 1980 1981 1982 1983 1984 1985 1986 1987 1998 1990 1991 1992 1993 1994 1995 1996 1997 1998	R. Jones, 8 Reynolds, Roberts, 7 R. Jones, 9 Meyer, Milbourne, 6 J. Cruz, Simpson, 3 Cowens, 8 D. Henderson, 5 Owen, 8 P. Bradley, 8 Owen, Tartabull, 6 P. Bradley, 10 Reynolds, 11 Reynolds, 9 Griffey Jr., 7 Reynolds, 9 Griffey Jr., Vizquel, 4 Felder, 5 Buhner, Griffey Jr., 4 T. Martinez, Wilson, 3 Cora, 6 Cora, 4 Cora, 4	R. Jones, 85 Roberts, 78 R. Jones, 109 J. Cruz, 66 J. Cruz, 67 J. Cruz, 83 Putnam, 58 Perconte, 93 P. Bradley, 100 P. Bradley, 101 Brantley, 76 Reynolds, 87 Reynolds, 100 E. Martinez, 98 E. Martinez, 100 Griffey Jr., 113 Griffey Jr., 114 Fodriguez, 141* Griffey Jr., 145 Rodriguez, 141* Fodriguez, 141* Fodriguez, 125* Rodriguez, 123	Braun, 80 J. Cruz, 69 R. Jones, 85 Bochte, 72 Bochte, 47 Bochte, 67 S. Henderson, 44 Davis, 97 Davis, 90 Phelps, 88 P. Bradley, 88 Davis, 95 Davis, 101 Davis, 85 E. Martinez, 84 Buhner, 71 Buhner, 100 Buhner, 66 E. Martinez, 123 Buhner, E. Martinez, 119 E. Martinez, 119 E. Martinez, 119 E. Martinez, 119	Collins, 25 J. Cruz, 59 J. Cruz, 49 J. Cruz, 49 J. Cruz, 43 J. Cruz, 43 J. Cruz, 43 J. Cruz, 33 Perconte, 29 Perconte, 31 Reynolds, 30 Reynolds, 60* Reynolds, 55 Reynolds, 25 Reynolds, 25 Reynolds, 28 Cotto, 23 Amaral, 19 Griffey Jr., 11 Amaral, 25 Rodriguez, 29 Rodriguez, 46	
1977 1978 1979 1980 1981 1982 1983 1984 1985 1986 1987 1998 1990 1991 1992 1993 1994 1995 1996 1997	R. Jones, 8 Reynolds, Roberts, 7 R. Jones, 9 Meyer, Milbourne, 6 J. Cruz, Simpson, 3 Cowens, 8 D. Henderson, 5 Owen, 8 P. Bradley, 8 Owen, Tartabull, 6 P. Bradley, 10 Reynolds, 11 Reynolds, 11 Reynolds, 9 Griffey Jr., 7 Reynolds, 6 Griffey Jr., Vizquel, 4 Felder, 5 Buhner, Griffey Jr., 4 T. Martinez, Wilson, 3 Cora, 6 Cora, 4 Cora, 6 Hunter, 6	R. Jones, 85 Roberts, 78 R. Jones, 109 J. Cruz, 66 J. Cruz, 66 J. Cruz, 67 J. Cruz, 83 Putnam, 58 Perconte, 93 P. Bradley, 100 P. Bradley, 88 P. Bradley, 101 Brantley, 76 Reynolds, 100 E. Martinez, 100 Griffey Jr., 113 Griffey Jr., 113 Griffey Jr., 121* Rodriguez, 121* Rodriguez, 121* Rodriguez, 123 Griffey Jr., 125* Rodriguez, 123 Griffey Jr., 125 Griffey Jr., 123	Braun, 80 J. Cruz, 69 R. Jones, 85 Bochte, 72 Bochte, 47 Bochte, 67 S. Henderson, 44 Davis, 97 Davis, 90 Phelps, 88 P. Bradley, 88 Davis, 95 Davis, 101 Davis, 85 E. Martinez, 84 Buhner, 71 Buhner, 100 Buhner, 66 E. Martinez, 116 E. Martinez, 119 E. Martinez, 106	Collins, 25 J. Cruz, 59 J. Cruz, 49 J. Cruz, 49 J. Cruz, 43 J. Cruz, 43 J. Cruz, 43 J. Cruz, 33 Perconte, 29 Perconte, 31 Reynolds, 30 Reynolds, 60* Reynolds, 35 Reynolds, 25 Reynolds, 25 Reynolds, 28 Cotto, 23 Amaral, 19 Griffey Jr., 11 Amaral, 21 Amaral, 25 Rodriguez, 46 Hunter, 44*	
1977 1978 1980 1981 1982 1983 1984 1986 1987 1988 1990 1991 1992 1993 1994 1995 1996 1997 1998 1999 1999 1999	R. Jones, 8 Reynolds, Roberts, 7 R. Jones, 9 Meyer, Milbourne, 6 J. Cruz, Simpson, 3 Cowens, 8 D. Henderson, 5 Owen, 8 P. Bradley, 8 Owen, Tartabull, 6 P. Bradley, 10 Reynolds, 1 Reynolds, 9 Griffey Jr., 7 Reynolds, 6 Griffey Jr., Vizquel, 4 Felder, 5 Buhner, Griffey Jr., 4 T. Martinez, Wilson, 3 Cora, 6 Cora, 4 Cora, 6 Hunter, 6 Jawier, 5	R. Jones, 85 Roberts, 78 R. Jones, 109 J. Cruz, 66 J. Cruz, 67 J. Cruz, 83 Putnam, 58 Perconte, 93 P. Bradley, 100 P. Bradley, 101 Brantley, 76 Reynolds, 100 E. Martinez, 100 Griffey Jr., 113 Griffey Jr., 113 Griffey Jr., 113 Rodriguez, 141* Rodriguez, 141* Rodriguez, 123 Rodriguez, 123 Rodriguez, 123 Rodriguez, 123 Rodriguez, 134	Braun, 80 J. Cruz, 69 R. Jones, 85 Bochte, 72 Bochte, 47 Bochte, 67 S. Henderson, 44 Davis, 97 Davis, 90 Phelps, 88 P. Bradley, 88 Davis, 95 Davis, 101 Davis, 85 E. Martinez, 84 Buhner, 71 Buhner, 100 Buhner, 66 E. Martinez, 116 E. Martinez, 119 E. Martinez, 106 E. Martinez, 106 E. Martinez, 170 Olerud, 102	Collins, 25 J. Cruz, 59 J. Cruz, 49 J. Cruz, 49 J. Cruz, 43 J. Cruz, 43 J. Cruz, 43 J. Cruz, 33 Perconte, 29 Perconte, 29 Perconte, 31 Reynolds, 30 Reynolds, 60* Reynolds, 35 Reynolds, 25 Reynolds, 25 Reynolds, 23 Amaral, 19 Grid, 23 Amaral, 19 Amaral, 21 Amaral, 21 Amaral, 25 Rodriguez, 29 Rodriguez, 46 Hunter, 44* Henderson, 31	
1977 1978 1979 1980 1981 1982 1983 1984 1985 1986 1987 1990 1991 1992 1993 1994 1995 1996 1997 1998 1999 2000 2001	R. Jones, 8 Reynolds, Roberts, 7 R. Jones, 9 Meyer, Milbourne, 6 J. Cruz, Simpson, 3 Cowens, 8 D. Henderson, 5 Owen, 8 P. Bradley, 8 Owen, Tartabull, 6 P. Bradley, 10 Reynolds, 11 Reynolds, 9 Griffey Jr., 7 Reynolds, 9 Griffey Jr., Vizquel, 4 Felder, 5 Buhner, Griffey Jr., 4 T. Martinez, Wilson, 3 Cora, 6 Cora, 4 Cora, 4 Cora, 6 Hunter, 6 Javier, 5 McLemore, 9	R. Jones, 85 Roberts, 78 R. Jones, 109 J. Cruz, 66 J. Cruz, 67 J. Cruz, 83 Putnam, 58 Perconte, 93 P. Bradley, 100 P. Bradley, 101 Brantley, 76 Reynolds, 87 Reynolds, 100 E. Martinez, 98 E. Martinez, 100 Griffey Jr., 113 Griffey Jr., 144 E. Martinez, 112* Rodriguez, 141* Griffey Jr., 125* Rodriguez, 123 Griffey Jr., 123 Rodriguez, 123 Griffey Jr., 123 Rodriguez, 124 Lohiro, 127	Braun, 80 J. Cruz, 69 R. Jones, 85 Bochte, 72 Bochte, 47 Bochte, 67 S. Henderson, 44 Davis, 97 Davis, 90 Phelps, 88 P. Bradley, 88 Davis, 101 Davis, 85 E. Martinez, 84 Buhner, 71 Buhner, 66 E. Martinez, 116 E. Martinez, 116 E. Martinez, 119 E. Martinez, 119 C. Martinez, 119 C. Martinez, 197 Olerud, 102 Olerud, 102	Collins, 25 J. Cruz, 59 J. Cruz, 49 J. Cruz, 49 J. Cruz, 43 J. Cruz, 43 J. Cruz, 43 J. Cruz, 33 Perconte, 29 Perconte, 21 Reynolds, 30 Reynolds, 30 Reynolds, 35 Reynolds, 35 Reynolds, 25 Reynolds, 25 Reynolds, 27 Reynolds, 28 Cotto, 23 Amaral, 19 Griffey Jr., 11 Amaral, 25 Rodriguez, 29 Rodriguez, 29 Rodriguez, 46 Hunter, 44* R. Henderson, 31 Ichiro, 56*	
1977 1978 1980 1981 1982 1983 1984 1985 1986 1987 1990 1991 1992 1993 1994 1995 1996 1997 1998 1999 2000 2001 2002	R. Jones, 8 Reynolds, Roberts, 7 R. Jones, 9 Meyer, Milbourne, 6 J. Cruz, Simpson, 3 Cowens, 8 D. Henderson, 5 Owen, 8 P. Bradley, 8 Owen, Tartabull, 6 P. Bradley, 10 Reynolds, 11 Reynolds, 9 Griffey Jr., 7 Reynolds, 6 Griffey Jr., Vizquel, 4 Felder, 5 Buhner, Griffey Jr., 4 T. Martinez, Wilson, 3 Cora, 6 Cora, 4 Cora, 6 Hunter, 6 Javier, 5 McLemore, 9 Ichiro, 8	R. Jones, 85 Roberts, 78 R. Jones, 109 J. Cruz, 66 J. Cruz, 67 J. Cruz, 83 Putnam, 58 Perconte, 93 P. Bradley, 100 P. Bradley, 101 Brantley, 76 Reynolds, 100 E. Martinez, 98 E. Martinez, 100 Griffey Jr., 113 Griffey Jr., 113 Griffey Jr., 141* Griffey Jr., 125* Rodriguez, 124 Rodriguez, 123 Griffey Jr., 125 Rodriguez, 134 Ichiro, 127 Ichiro, 127 Ichiro, 111	Braun, 80 J. Cruz, 69 R. Jones, 85 Bochte, 72 Bochte, 47 Bochte, 67 S. Henderson, 44 Davis, 97 Davis, 90 Phelps, 88 P. Bradley, 88 Davis, 95 Davis, 101 Davis, 85 E. Martinez, 84 Buhner, 71 Buhner, 100 Buhner, 66 E. Martinez, 116 E. Martinez, 119 E. Martinez, 119 E. Martinez, 106 E. Martinez, 107 E. Martinez, 107 E. Martinez, 109 E. Martinez, 109 E. Martinez, 109 E. Martinez, 101 E. Martinez, 101 E. Martinez, 97 Olerud, 102 Olerud, 94 Olerud, 98	Collins, 25 J. Cruz, 59 J. Cruz, 49 J. Cruz, 49 J. Cruz, 43 J. Cruz, 43 J. Cruz, 43 J. Cruz, 33 Perconte, 29 Perconte, 31 Reynolds, 30 Reynolds, 30 Reynolds, 60* Reynolds, 25 Reynolds, 25 Reynolds, 28 Cotto, 23 Amaral, 19 Griffey Jr., 11 Amaral, 21 Amaral, 25 Rodriguez, 46 Hunter, 44* R. Henderson, 31 Ichin, 56* Cameron, Ichiro, 31	
1977 1978 1980 1981 1982 1983 1984 1985 1986 1997 1990 1991 1992 1993 1994 1995 1996 1997 1999 2000 2001 2002 2003 2004	R. Jones, 8 Reynolds, Roberts, 7 R. Jones, 9 Meyer, Milbourne, 6 J. Cruz, Simpson, 3 Cowens, 8 D. Henderson, 5 Owen, 8 P. Bradley, 8 Owen, Tartabull, 6 P. Bradley, 10 Reynolds, 11 Reynolds, 9 Griffey Jr., 7 Reynolds, 6 Griffey Jr., Vizquel, 4 Felder, 5 Buhner, Griffey Jr., 4 T. Martinez, Wilson, 3 Cora, 6 Cora, 4 Cora, 6 Cora, 4 Cora, 6 Javier, 5 McLemore, 9 Ichiro, 8 Ichiro, 8 Ichiro, 8 Winn, 6	R. Jones, 85 Roberts, 78 R. Jones, 109 J. Cruz, 66 J. Cruz, 66 J. Cruz, 67 J. Cruz, 83 Putnam, 58 Perconte, 93 P. Bradley, 100 P. Bradley, 101 Brantley, 76 Reynolds, 100 E. Martinez, 100 Griffey Jr., 113 Griffey Jr., 113 Griffey Jr., 141 Griffey Jr., 125 Rodriguez, 121 Rodriguez, 123 Rodriguez, 124 Rodriguez, 124 Rodriguez, 124 Rodriguez, 134 Rodriguez, 111 Rodne, Ichiro, 111 Rodne, Ichiro, 111 Rodne, Ichiro, 111 Rodne, Ichiro, 111 Rodine, 101	Braun, 80 J. Cruz, 69 R. Jones, 85 Bochte, 72 Bochte, 47 Bochte, 67 S. Henderson, 44 Davis, 97 Davis, 90 Phelps, 88 P. Bradley, 88 Davis, 95 Davis, 101 Davis, 85 E. Martinez, 84 Buhner, 71 Buhner, 100 Buhner, 66 E. Martinez, 116 E. Martinez, 119 E. Martinez, 106 E. Martinez, 107 E. Martinez, 107 E. Martinez, 108 E. Martinez, 109 E. Martinez, 109 E. Martinez, 109 E. Martinez, 109 Ulerud, 102 Ulerud, 102 Ulerud, 94 Ulerud, 94 Ulerud, 84 E. Martinez, 58	Collins, 25 J. Cruz, 59 J. Cruz, 59 J. Cruz, 49 J. Cruz, 49 J. Cruz, 43 J. Cruz, 43 J. Cruz, 33 Perconte, 29 Perconte, 31 Reynolds, 30 Reynolds, 30 Reynolds, 55 Reynolds, 25 Reynolds, 25 Reynolds, 28 Cotto, 23 Amaral, 19 Griffey Jr., 11 Amaral, 21 Amaral, 25 Rodriguez, 49 Rodriguez, 46 Hunter, 44* R. Henderson, 31 Ichiro, 56* Cameron, Ichiro, 31 Ichiro, 34 Ichiro, 34	
1977 1978 1980 1981 1982 1983 1984 1985 1986 1987 1998 1991 1992 1993 1994 1995 1996 1997 1998 2000 2002 2003 2004 2005	R. Jones, 8 Reynolds, Roberts, 7 R. Jones, 9 Meyer, Milbourne, 6 J. Cruz, Simpson, 3 Cowens, 8 D. Henderson, 5 Owen, 8 P. Bradley, 8 Owen, Tartabull, 6 P. Bradley, 10 Reynolds, 11 Reynolds, 9 Griffey Jr., 7 Reynolds, 6 Griffey Jr., Vizquel, 4 Felder, 5 Buhner, Griffey Jr., 4 T. Martinez, Wilson, 3 Cora, 6 Cora, 4 Cora, 6 Lora, 7 Lora, 8 Lor	R. Jones, 85 Roberts, 78 R. Jones, 109 J. Cruz, 66 J. Cruz, 67 J. Cruz, 83 Putnam, 58 Perconte, 93 P. Bradley, 100 P. Bradley, 101 Brantley, 76 Reynolds, 100 E. Martinez, 100 Griffey Jr., 113 Griffey Jr., 113 Griffey Jr., 113 Griffey Jr., 125 Rodriguez, 124 Rodriguez, 123 Rodriguez, 123 Rodriguez, 123 Rodriguez, 124 Rodriguez, 125 Rodriguez, 124 Rodriguez, 125 Rodriguez, 124 Rodriguez, 125 Rodriguez, 124 Rodriguez, 125 Rodriguez, 125 Rodriguez, 126 Rodriguez, 127 Rodriguez, 121 Rodriguez, 121 Rodriguez, 134 Rodriguez, 134 Rodriguez, 131 Rodriguez, 132 Rodriguez, 133 Rodriguez, 134 Rod	Braun, 80 J. Cruz, 69 R. Jones, 85 Bochte, 72 Bochte, 47 Bochte, 67 S. Henderson, 44 Davis, 97 Davis, 90 Phelps, 88 P. Bradley, 88 Davis, 95 Davis, 101 Davis, 85 E. Martinez, 84 Buhner, 71 Buhner, 100 Buhner, 66 E. Martinez, 116 E. Martinez, 116 E. Martinez, 119 E. Martinez, 197 Olerud, 94 Olerud, 94 Olerud, 94 Olerud, 94 Olerud, 98 Olerud, 84 E. Martinez, 58 Sexson, 89	Collins, 25 J. Cruz, 59 J. Cruz, 49 J. Cruz, 49 J. Cruz, 43 J. Cruz, 43 J. Cruz, 43 J. Cruz, 33 Perconte, 29 Perconte, 29 Perconte, 31 Reynolds, 30 Reynolds, 30 Reynolds, 35 Reynolds, 25 Reynolds, 25 Reynolds, 28 Cotto, 23 Amaral, 19 Griffey Jr., 11 Amaral, 25 Rodriguez, 29 Rodriguez, 46 Hunter, 44* Hunter, 44* Hunter, 44* Henderson, 31 Ichiro, 56* Cameron, Ichiro, 31 Ichiro, 34 Ichiro, 36 Ichiro, 36 Ichiro, 36	
1977 1978 1980 1981 1982 1983 1984 1985 1986 1987 1990 1991 1992 1993 1994 1995 1996 2000 2001 2002 2004 2004 2005	R. Jones, 8 Reynolds, Roberts, 7 R. Jones, 9 Meyer, Milbourne, 6 J. Cruz, Simpson, 3 Cowens, 8 D. Henderson, 5 Owen, 8 P. Bradley, 8 Owen, Tartabull, 6 P. Bradley, 10 Reynolds, 11 Reynolds, 9 Griffey Jr., 7 Reynolds, 9 Griffey Jr., 7 Reynolds, 6 Griffey Jr., Vizquel, 4 Felder, 5 Buhner, Griffey Jr., 4 T. Martinez, Wilson, 3 Cora, 6 Cora, 4 Cora, 4 Cora, 4 Cora, 4 Cora, 6 Lunter, 6 Javier, 5 McLemore, 9 Ichiro, 8 Ichiro, 8 Ichiro, 12 Ichiro, 19	R. Jones, 85 Roberts, 78 R. Jones, 109 J. Cruz, 66 J. Cruz, 67 J. Cruz, 83 Putnam, 58 Perconte, 93 P. Bradley, 100 P. Bradley, 101 Brantley, 76 Reynolds, 87 Reynolds, 100 E. Martinez, 98 E. Martinez, 100 Griffey Jr., 113 Griffey Jr., 141 Rodriguez, 121* Rodriguez, 121* Rodriguez, 121* Rodriguez, 121* Rodriguez, 123 Griffey Jr., 123 Rodriguez, 123 Ichiro, 111 Robone, Ichiro, 111 Ichiro, 101 Ichiro, 101 Ichiro, 111 Ichiro, 1	Braun, 80 J. Cruz, 69 R. Jones, 85 Bochte, 72 Bochte, 47 Bochte, 67 S. Henderson, 44 Davis, 97 Davis, 90 Phelps, 88 P. Bradley, 88 Davis, 95 Davis, 101 Davis, 85 E. Martinez, 84 Buhner, 71 Buhner, 100 Buhner, 66 E. Martinez, 116 E. Martinez, 116 E. Martinez, 119 E. Martinez, 119 E. Martinez, 106 United 102 United 102 United 102 United 102 United 103 United 104 United 105	Collins, 25 J. Cruz, 59 J. Cruz, 49 J. Cruz, 49 J. Cruz, 43 J. Cruz, 43 J. Cruz, 43 J. Cruz, 33 Perconte, 29 Perconte, 21 Reynolds, 30 Reynolds, 35 Reynolds, 25 Reynolds, 25 Reynolds, 25 Reynolds, 27 Reynolds, 28 Cotto, 23 Amaral, 19 Griffey Jr., 11 Amaral, 25 Rodriguez, 29 Rodriguez, 29 Rodriguez, 46 Hunter, 44* R. Henderson, 31 Ichiro, 56* Cameron, Ichiro, 31 Ichiro, 36 Ichiro, 36 Ichiro, 38	
1977 1978 1980 1981 1982 1983 1984 1985 1986 1987 1998 1990 1991 1992 1993 1990 2000 2002 2003 2004 2005 2006	R. Jones, 8 Reynolds, Roberts, 7 R. Jones, 9 Meyer, Milbourne, 6 J. Cruz, Simpson, 3 Cowens, 8 D. Henderson, 5 Owen, 8 P. Bradley, 8 Owen, Tartabull, 6 P. Bradley, 10 Reynolds, 11 Reynolds, 9 Griffey Jr., 7 Reynolds, 6 Griffey Jr., Vizquel, 4 Felder, 5 Buhner, Griffey Jr., 4 T. Martinez, Wilson, 3 Cora, 6 Cora, 4 Cora, 6 Hunter, 6 Javier, 5 McLemore, 9 Ichiro, 8 Ichiro, 8 Ichiro, 8 Ichiro, 9 Ichiro, 9 Ichiro, 7	R. Jones, 85 Roberts, 78 R. Jones, 109 J. Cruz, 66 J. Cruz, 66 J. Cruz, 67 J. Cruz, 83 Putnam, 58 Perconte, 93 P. Bradley, 100 P. Bradley, 101 Brantley, 76 Reynolds, 100 E. Martinez, 100 Griffey Jr., 113 Griffey Jr., 113 Griffey Jr., 113 Griffey Jr., 125 Rodriguez, 121 Rodriguez, 122 Griffey Jr., 123 Rodriguez, 134 Ichiro, 127 Ichiro, 111 Ichiro, 101 Ichiro, 110 Ichiro, 111	Braun, 80 J. Cruz, 69 R. Jones, 85 Bochte, 72 Bochte, 47 Bochte, 67 S. Henderson, 44 Davis, 97 Davis, 90 Phelps, 88 P. Bradley, 88 Davis, 95 Davis, 101 Davis, 85 E. Martinez, 84 Buhner, 71 Buhner, 100 Buhner, 66 E. Martinez, 116 E. Martinez, 119 E. Martinez, 119 E. Martinez, 106 E. Martinez, 107 Unerud, 102 Ulerud, 94 Ulerud, 94 Ulerud, 98	Collins, 25 J. Cruz, 59 J. Cruz, 49 J. Cruz, 49 J. Cruz, 43 J. Cruz, 43 J. Cruz, 43 J. Cruz, 33 Perconte, 29 Perconte, 31 Reynolds, 30 Reynolds, 30 Reynolds, 60* Reynolds, 25 Reynolds, 25 Reynolds, 25 Reynolds, 28 Cotto, 23 Amaral, 19 Griffey Jr., 11 Amaral, 21 Amaral, 25 Rodriguez, 49 Rodriguez, 49 Rodriguez, 49 Rodriguez, 49 Rodriguez, 46 Hunter, 44* R. Henderson, 31 Ichiro, 34 Ichiro, 36 Ichiro, 34 Ichiro, 36 Ichiro, 33 Ichiro, 45 Ichiro, 45 Ichiro, 45 Ichiro, 45 Ichiro, 37	
1977 1978 1980 1981 1982 1983 1984 1985 1986 1987 1999 1990 1991 1992 1993 1990 2001 2002 2002 2003 2004 2005 2006 2007 2006 2007 2006 2007 2006 2007 2006 2007 2006 2007 2006 2007 2007	R. Jones, 8 Reynolds, Roberts, 7 R. Jones, 9 Meyer, Milbourne, 6 J. Cruz, Simpson, 3 Cowens, 8 D. Henderson, 5 Owen, 8 P. Bradley, 8 Owen, Tartabull, 6 P. Bradley, 10 Reynolds, 11 Reynolds, 9 Griffey Jr., 7 Reynolds, 9 Griffey Jr., 7 Reynolds, 6 Griffey Jr., Vizquel, 4 Felder, 5 Buhner, Griffey Jr., 4 T. Martinez, Wilson, 3 Cora, 6 Cora, 4 Cora, 4 Cora, 4 Cora, 4 Cora, 6 Lunter, 6 Javier, 5 McLemore, 9 Ichiro, 8 Ichiro, 8 Ichiro, 12 Ichiro, 19	R. Jones, 85 Roberts, 78 R. Jones, 109 J. Cruz, 66 J. Cruz, 67 J. Cruz, 83 Putnam, 58 Perconte, 93 P. Bradley, 100 P. Bradley, 101 Brantley, 76 Reynolds, 100 E. Martinez, 98 E. Martinez, 100 Griffey Jr., 113 Griffey Jr., 113 Griffey Jr., 123 Rodriguez, 141* Griffey Jr., 123 Rodriguez, 121* Rodriguez, 111 Lohiro, 127 Ichiro, 127 Ichiro, 111 Ichiro, 101 Ichiro, 101 Ichiro, 111 Ichiro, 103	Braun, 80 J. Cruz, 69 R. Jones, 85 Bochte, 72 Bochte, 72 Bochte, 47 Bochte, 67 S. Henderson, 44 Davis, 97 Davis, 90 Phelps, 88 P. Bradley, 88 Davis, 95 Davis, 101 Davis, 85 E. Martinez, 84 Buhner, 71 Buhner, 100 Buhner, 66 E. Martinez, 116 E. Martinez, 119 E. Martinez, 110 E. Martinez, 106 E. Martinez, 97 Olerud, 94 Olerud, 94 Olerud, 94 Olerud, 94 Olerud, 98 Olerud, 98 Dierud, 98 Sexson, 89 Ibañez, 65 Vidro, 63 Ibañez, 65	Collins, 25 J. Cruz, 59 J. Cruz, 49 J. Cruz, 49 J. Cruz, 43 J. Cruz, 43 J. Cruz, 43 J. Cruz, 33 Perconte, 29 Perconte, 29 Perconte, 31 Reynolds, 30 Reynolds, 30 Reynolds, 35 Reynolds, 25 Reynolds, 25 Reynolds, 27 Reynolds, 28 Cotto, 23 Amaral, 19 Griffey Jr., 11 Amaral, 27 Amaral, 28 Reynolds, 28 Reynolds, 31 Reynolds, 32 Reyno	
1977 1978 1980 1981 1982 1983 1984 1985 1986 1987 1989 1990 2001 2002 2003 2006 2007 2008 2009	R. Jones, 8 Reynolds, Roberts, 7 R. Jones, 9 Meyer, Milbourne, 6 J. Cruz, Simpson, 3 Cowens, 8 D. Henderson, 5 Owen, 8 P. Bradley, 8 Owen, Tartabull, 6 P. Bradley, 10 Reynolds, 11 Reynolds, 9 Griffey Jr., 7 Reynolds, 6 Griffey Jr., 7 Reynolds, 6 Griffey Jr., 4 T. Martinez, Wilson, 3 Cora, 6 Cora, 4 Cora, 6 Cora, 6 Lotino, 8 Winn, 6 Ichiro, 8 Ichiro, 8 Ichiro, 9 Ichiro, 9 Ichiro, 7 Ichiro, 7 Ichiro, 7 Ichiro, 7 Ichiro, Gutierrez, 3	R. Jones, 85 Roberts, 78 R. Jones, 109 J. Cruz, 66 J. Cruz, 66 J. Cruz, 67 J. Cruz, 83 Putnam, 58 Perconte, 93 P. Bradley, 100 P. Bradley, 101 Brantley, 76 Reynolds, 100 E. Martinez, 98 E. Martinez, 100 Griffey Jr., 113 Griffey Jr., 113 Griffey Jr., 113 Griffey Jr., 125 Rodriguez, 124 Rodriguez, 124 Rodriguez, 123 Rodriguez, 123 Rodriguez, 134 Ichiro, 127 Ichiro, 111 Ichiro, 101 Ichiro, 101 Ichiro, 110 Ichiro, 111 Ichiro, 110 Ichiro, 110 Ichiro, 111 Ichiro, 110 Ichiro, 113 Ichiro, 183 Ichiro, 88 Ichiro, 74	Braun, 80 J. Cruz, 69 R. Jones, 85 Bochte, 72 Bochte, 72 Bochte, 47 Bochte, 47 Bochte, 67 S. Henderson, 44 Davis, 97 Davis, 90 Phelps, 88 P. Bradley, 88 Davis, 95 Davis, 101 Davis, 85 E. Martinez, 84 Buhner, 71 Buhner, 100 Buhner, 66 E. Martinez, 116 E. Martinez, 116 E. Martinez, 119 E. Martinez, 119 E. Martinez, 19 C. Martinez, 19 C. Martinez, 19 C. Martinez, 97 Olerud, 94 Olerud, 94 Olerud, 94 Olerud, 98 Olerud, 84 E. Martinez, 58 Sexson, 89 Ibañez, 65 Vidro, 63 Ibañez, 64 Griffey Jr., 63 Figgins, 74	Collins, 25 J. Cruz, 59 J. Cruz, 49 J. Cruz, 49 J. Cruz, 43 J. Cruz, 43 J. Cruz, 43 J. Cruz, 33 Perconte, 29 Perconte, 29 Perconte, 31 Reynolds, 30 Reynolds, 30 Reynolds, 55 Reynolds, 25 Reynolds, 25 Reynolds, 28 Cotto, 23 Amaral, 19 Griffey Jr., 11 Amaral, 21 Amaral, 25 Rodríguez, 48 Hunter, 44* R. Henderson, 31 Ichiro, 56* Cameron, Ichiro, 31 Ichiro, 34 Ichiro, 36 Ichiro, 45 Ichiro, 45 Ichiro, 45 Ichiro, 45 Ichiro, 45 Ichiro, 26 Ichiro, 27 Ichiro, 26 Ichiro, 27 Ichiro, 26 Ichiro, 27 Ichiro, 26 Ichiro, 19 Ichiro, 19 Ichiro, 26 Ichiro, 19 Ichiro, 19 Ichiro, 26 Ichiro, 19 Ichiro, 26 Ichiro, 19 Ichiro, 26 Ichiro, 19 Ichir	
1977 1978 1980 1981 1982 1983 1984 1985 1986 1987 1989 1990 1991 1992 1993 1990 2001 2002 2003 2004 2005 2006 2007 2008 2009 2010 2011	R. Jones, 8 Reynolds, Roberts, 7 R. Jones, 9 Meyer, Milbourne, 6 J. Cruz, Simpson, 3 Cowens, 8 D. Henderson, 5 Owen, 8 P. Bradley, 8 Owen, Tartabull, 6 P. Bradley, 10 Reynolds, 1 Reynolds, 9 Griffey Jr., 7 Reynolds, 9 Griffey Jr., Vizquel, 4 Felder, 5 Buhner, Griffey Jr., 4 T. Martinez, Wilson, 3 Cora, 6 Hunter, 6 Javier, 5 McLemore, 9 Ichiro, 8 Ichiro, 8 Ichiro, 12 Ichiro, 7 Ichiro, 7 Ichiro, 4 Ichiro, Cutterrez, 3 Ackley, 7	R. Jones, 85 Roberts, 78 R. Jones, 109 J. Cruz, 66 J. Cruz, 67 J. Cruz, 83 Putnam, 58 Perconte, 93 P. Bradley, 100 P. Bradley, 101 Brantley, 76 Reynolds, 100 E. Martinez, 98 E. Martinez, 108 E. Martinez, 102 Griffey Jr., 113 Griffey Jr., 113 Griffey Jr., 123 Rodriguez, 121* Rodriguez, 121 Ichiro, 111 Ichiro, 111 Ichiro, 101 Ichiro, 111 Ichiro, 101 Ichiro, 111 Ichiro, 103 Ichiro, 88 Ichiro, 74 Ichiro, 88	Braun, 80 J. Cruz, 69 R. Jones, 85 Bochte, 72 Bochte, 47 Bochte, 67 S. Henderson, 44 Davis, 97 Davis, 90 Phelps, 88 P. Bradley, 88 Davis, 95 Davis, 101 Davis, 85 E. Martinez, 84 Buhner, 71 Buhner, 100 Buhner, 66 E. Martinez, 116 E. Martinez, 116 E. Martinez, 119 E. Martinez, 106 E. Martinez, 107 Ulerud, 102 Ulerud, 102 Ulerud, 94 Ulerud, 94 Ulerud, 94 Ulerud, 84 E. Martinez, 58 Sexson, 89 Ulañez, 65 Vidro, 63 Ulañez, 65 Vidro, 63 Ulañez, 65 Vidro, 63 Ulañez, 64 Griffey Jr., 63 Figgins, 74 Smoak, 55	Collins, 25 J. Cruz, 59 J. Cruz, 49 J. Cruz, 49 J. Cruz, 43 J. Cruz, 43 J. Cruz, 43 J. Cruz, 33 Perconte, 29 Perconte, 29 Perconte, 31 Reynolds, 30 Reynolds, 35 Reynolds, 25 Reynolds, 25 Reynolds, 25 Reynolds, 27 Reynolds, 28 Cotto, 23 Amaral, 19 Griffey Jr., 11 Amaral, 21 Amaral, 21 Amaral, 25 Rodriguez, 29 Rodriguez, 29 Rodriguez, 46 Hunter, 44* R. Henderson, 31 Ichiro, 56* Cameron, Ichiro, 31 Ichiro, 36 Ichiro, 33 Ichiro, 35 Ichiro, 37 Ichiro, 37 Ichiro, 38 Ichiro, 26 Ichiro, 40	
1977 1978 1980 1981 1982 1983 1984 1985 1986 1987 1998 1999 1999 1999 2000 2001 2002 2003 2005 2006 2007 2007 2008 2009 2010 2011 2012	R. Jones, 8 Reynolds, Roberts, 7 R. Jones, 9 Meyer, Milbourne, 6 J. Cruz, Simpson, 3 Cowens, 8 D. Henderson, 5 Owen, 8 P. Bradley, 8 Owen, Tartabull, 6 P. Bradley, 10 Reynolds, 11 Reynolds, 9 Griffey Jr., 7 Reynolds, 6 Griffey Jr., Vizquel, 4 Felder, 5 Buhner, Griffey Jr., 4 T. Martinez, Wilson, 3 Cora, 6 Cora, 6 Cora, 6 Lotino, 8 Ichiro, 8 Ichiro, 8 Ichiro, 8 Ichiro, 7 Ichiro, 5 Ichiro, 5 Ichiro, Gutierrez, 3 Ackley, 7 Ichiro, 5	R. Jones, 85 Roberts, 78 R. Jones, 109 J. Cruz, 66 J. Cruz, 66 J. Cruz, 67 J. Cruz, 57 J. Cruz, 57 J. Cruz, 83 Putnam, 58 Perconte, 93 P. Bradley, 100 P. Bradley, 101 Brantley, 76 Reynolds, 100 E. Martinez, 100 E. Martinez, 100 Griffey Jr., 113 Griffey Jr., 113 Griffey Jr., 113 Griffey Jr., 123 Rodriguez, 124 Fodriguez, 124 Rodriguez, 123 Griffey Jr., 125 Rodriguez, 124 Ichiro, 127 Ichiro, 111 Ichiro, 107 Ichiro, 111 Ichiro, 111 Ichiro, 110 Ichiro, 111 Ichiro, 103 Ichiro, 188 Ichiro, 74 Ichiro, 80 Ackley, 84	Braun, 80 J. Cruz, 69 R. Jones, 85 Bochte, 72 Bochte, 47 Bochte, 67 S. Henderson, 44 Davis, 97 Davis, 90 Phelps, 88 P. Bradley, 88 Davis, 95 Davis, 101 Davis, 85 E. Martinez, 84 Buhner, 71 Buhner, 100 Buhner, 66 E. Martinez, 116 E. Martinez, 123 Buhner, E. Martinez, 119 E. Martinez, 106 E. Martinez, 107 C. Martinez, 108 E. Martinez, 109 C. Martinez, 109 C. Martinez, 109 C. Martinez, 97 Olerud, 94 Olerud, 94 Olerud, 94 Olerud, 98 Olerud, 84 E. Martinez, 58 Sexson, 89 Ibañez, 65 Vidro, 63 Ibañez, 64 Griffey Jr., 63 Figgins, 74 Smoak, 55 Ackley, 59	Collins, 25 J. Cruz, 59 J. Cruz, 49 J. Cruz, 49 J. Cruz, 43 J. Cruz, 43 J. Cruz, 33 Perconte, 29 Perconte, 31 Reynolds, 30 Reynolds, 35 Reynolds, 25 Reynolds, 25 Reynolds, 28 Cotto, 23 Amaral, 19 Griffey Jr., 11 Amaral, 21 Amaral, 25 Rodriguez, 29 Rodriguez, 49 Runter, 44* R. Henderson, 31 Ichiro, 34 Ichiro, 36 Ichiro, 33 Ichiro, 43 Ichiro, 45 Ichiro, 47 Ichiro, 48 Ichiro, 48 Ichiro, 49 Ichiro, 49 Ichiro, 40 Ichiro, 41 Ichiro, 40 Ichiro, 41 Ichiro, 40 Ichiro, 41 Ichiro, 40 Ichiro, 41 Ichiro, 41 Ichiro, 41 Ichiro, 42 Ichiro, 42 Ichiro, 43 Ichiro, 44 Ichiro, 45 Ichiro, 45 Ichiro, 47 Ichiro, 48 Ichiro, 48 Ichiro, 49 Ichiro, 40 Ichiro, 41 Ichiro, 41 Ichiro, 42 Ichiro, 41 Ichiro, 42 Ichiro, 42 Ichiro, 43 Ichiro, 44 Ichiro, 45 Ichiro, 45 Ichiro, 45 Ichiro, 47 Ichiro, 48 Ichiro	
1977 1978 1980 1981 1982 1983 1984 1985 1986 1987 1988 1990 1991 1992 1993 1990 2001 2002 2003 2004 2005 2006 2007 2006 2007 2008 2009 2010 2011 2011 2012	R. Jones, 8 Reynolds, Roberts, 7 R. Jones, 9 Meyer, Milbourne, 6 J. Cruz, Simpson, 3 Cowens, 8 D. Henderson, 5 Owen, 8 P. Bradley, 8 Owen, Tartabull, 6 P. Bradley, 10 Reynolds, 11 Reynolds, 9 Griffey Jr., 7 Reynolds, 6 Griffey Jr., Vizquel, 4 Felder, 5 Buhner, Griffey Jr., 4 T. Martinez, Wilson, 3 Cora, 6 Cora, 4 Cora, 6 Cora, 4 Cora, 6 Hunter, 6 Javier, 5 McLemore, 9 Ichiro, 8 Ichiro, 8 Ichiro, 9 Ichiro, 7 Ichiro, 7 Ichiro, 7 Ichiro, 5 Ichiro, 5 Ichilier, 6 Identifer, 6 Identiferez, 3 Ackley, 7 Ichiro, 5 Ichilier, 6 Identiferez, 15 Ichiro, 5 Ichilier, 6 Identiferez, 15 Ichiro, 5 Ichilier, 6 Identiferez, 15 Ichiro, 5 Identiferez, 15 Ichiro, 5 Identiferez, 15 Ichiro, 5 Identiferez, 16 Identiferez, 16 Identiferez, 16 Identiferez, 16 Identiferez, 16 Identiferez, 17 Ichiro, 5 Identiferez, 17 Ichiro, 5 Identiferez, 17 Identiferez, 18 Identiferez, 19 Ident	R. Jones, 85 Roberts, 78 R. Jones, 109 J. Cruz, 66 J. Cruz, 67 J. Cruz, 83 Putnam, 58 Perconte, 93 P. Bradley, 100 P. Bradley, 101 Brantley, 76 Reynolds, 100 E. Martinez, 100 Griffey Jr., 113 Griffey Jr., 113 Griffey Jr., 113 Griffey Jr., 125 Rodriguez, 124 Rodriguez, 124 Rodriguez, 123 Griffey Jr., 125 Rodriguez, 123 Rodriguez, 124 Ichiro, 127 Ichiro, 111 Ichiro, 101 Ichiro, 101 Ichiro, 101 Ichiro, 111 Ichiro, 110 Ichiro, 111 Ichiro, 110 Ichiro, 111 Ichiro, 110 Ichiro, 110 Ichiro, 188 Ichiro, 74 Ichiro, 80 Ackley, 84 Seager, 79	Braun, 80 J. Cruz, 69 R. Jones, 85 Bochte, 72 Bochte, 72 Bochte, 77 Bochte, 67 S. Henderson, 44 Davis, 97 Davis, 90 Phelps, 88 P. Bradley, 88 Davis, 95 Davis, 101 Davis, 85 E. Martinez, 84 Buhner, 71 Buhner, 100 Buhner, 66 E. Martinez, 116 E. Martinez, 119 E. Martinez, 119 E. Martinez, 19 E. Martinez, 58 E. Martinez, 19 E. Martinez, 58 Expson, 89 Ibañez, 65 Vidro, 63 Ibañez, 64 Griffey Jr., 63 Figgins, 74 Smoak, 55 Ackley, 59 Seager, 68	Collins, 25 J. Cruz, 59 J. Cruz, 49 J. Cruz, 49 J. Cruz, 43 J. Cruz, 43 J. Cruz, 43 J. Cruz, 33 Perconte, 29 Perconte, 29 Perconte, 31 Reynolds, 30 Reynolds, 30 Reynolds, 35 Reynolds, 25 Reynolds, 25 Reynolds, 25 Reynolds, 27 Reynolds, 28 Cotto, 23 Amaral, 19 Griffey Jr., 11 Amaral, 25 Rodriguez, 29 Rodriguez, 46 Hunter, 44* R. Henderson, 31 Ichiro, 56* Cameron, Ichiro, 31 Ichiro, 34 Ichiro, 36 Ichiro, 45 Ichiro, 68 Ichiro, 16 Ichiro, 16 Ichiro, 17 Ichiro, 45 Ichiro, 47 Ichiro, 48 Ichiro, 49 Ichiro, 40 Ichiro, 40 Ichiro, 40 Ichiro, 40 Ichiro, 41 Ichiro, 41 Ichiro, 42 Ichiro, 40 Ichiro, 41 Ichiro, 41 Ichiro, 41 Ichiro, 42 Ichiro, 40 Ichiro, 41 Ichiro, 41 Ichiro, 41 Ichiro, 41 Ichiro, 42 Ichiro, 41 Ichiro, 41 Ichiro, 42 Ichiro, 41 Ichiro, 41 Ichiro, 41 Ichiro, 42 Ichiro, 41 Ichiro, 41 Ichiro, 41 Ichiro, 42 Ichiro, 4	
1977 1978 1980 1981 1982 1983 1984 1985 1986 1987 1998 1999 1999 2000 2001 2002 2003 2004 2005 2006 2007 2008 2009 2010 2011 2012 2012 2012 2012 2012	R. Jones, 8 Reynolds, Roberts, 7 R. Jones, 9 Meyer, Milbourne, 6 J. Cruz, Simpson, 3 Cowens, 8 D. Henderson, 5 Owen, 8 P. Bradley, 8 Owen, Tartabull, 6 P. Bradley, 10 Reynolds, 11 Reynolds, 11 Reynolds, 9 Griffey Jr., 7 Reynolds, 6 Griffey Jr., Vizquel, 4 Felder, 5 Buhner, Griffey Jr., 4 T. Martinez, Wilson, 3 Cora, 6 Cora, 4 Cora, 6 Cora, 4 Cora, 6 Cora, 4 Cora, 6 Cora, 4 Cora, 6 Cora, 9 Lohiro, 8 Ichiro, 8 Ichiro, 8 Ichiro, 9 Ichiro, 12 Ichiro, 7 Ichiro, 5 Miller, 6 Jones, 5	R. Jones, 85 Roberts, 78 R. Jones, 109 J. Cruz, 66 J. Cruz, 66 J. Cruz, 67 J. Cruz, 83 Putnam, 58 Perconte, 93 P. Bradley, 100 P. Bradley, 88 P. Bradley, 101 Brantley, 76 Reynolds, 100 E. Martinez, 100 Griffey Jr., 113 Griffey Jr., 113 Griffey Jr., 125* Rodriguez, 121* Rodriguez, 121* Rodriguez, 123 Rodriguez, 123 Rodriguez, 134 Ichiro, 127 Ichiro, 111 Ichiro, 101 Ichiro, 111 Ichiro, 111 Ichiro, 103 Ichiro, 188 Ichiro, 74 Ichiro, 74 Ichiro, 74 Ichiro, 74 Ichiro, 80 Ackley, 84 Seager, 79 Cano, 77	Braun, 80 J. Cruz, 69 R. Jones, 85 Bochte, 72 Bochte, 47 Bochte, 67 S. Henderson, 44 Davis, 97 Davis, 90 Phelps, 88 P. Bradley, 88 Davis, 95 Davis, 101 Davis, 85 E. Martinez, 84 Buhner, 71 Buhner, 100 Buhner, 66 E. Martinez, 116 E. Martinez, 119 E. Martinez, 119 E. Martinez, 119 E. Martinez, 106 E. Martinez, 19 E. Martinez, 19 E. Martinez, 19 E. Martinez, 19 E. Martinez, 58 Sexson, 89 Ibañez, 64 Griffey Jr., 63 Figgins, 74 Smoak, 55 Ackley, 59 Seager, 68 Cand, 61	Collins, 25 J. Cruz, 59 J. Cruz, 49 J. Cruz, 49 J. Cruz, 43 J. Cruz, 33 Perconte, 29 Perconte, 31 Reynolds, 30 Reynolds, 35 Reynolds, 25 Reynolds, 25 Reynolds, 28 Cotto, 23 Amaral, 19 Griffey Jr., 11 Amaral, 21 Amaral, 25 Rodriguez, 29 Rodriguez, 46 Hunter, 44* R. Henderson, 31 Ichiro, 34 Ichiro, 34 Ichiro, 34 Ichiro, 33 Ichiro, 33 Ichiro, 33 Ichiro, 43 Ichiro, 40 Saunders, 13 Jones, 27	
1977 1978 1980 1981 1982 1983 1984 1985 1986 1987 1988 1990 1991 1992 2002 2003 2004 2005 2006 2007 2008 2007 2008 2010 2011 2011 2011 2012 2013	R. Jones, 8 Reynolds, Roberts, 7 R. Jones, 9 Meyer, Milbourne, 6 J. Cruz, Simpson, 3 Cowens, 8 D. Henderson, 5 Owen, 8 P. Bradley, 8 Owen, Tartabull, 6 P. Bradley, 10 Reynolds, 11 Reynolds, 9 Griffey Jr., 7 Reynolds, 6 Griffey Jr., 7 Reynolds, 6 Griffey Jr., 7 Tora, 6 Cora, 4 Cora, 6 Lothiro, 8 Ichiro, 8 Ichiro, 8 Ichiro, 9 Ichiro, 7 Ichiro, 7 Ichiro, 7 Ichiro, 7 Ichiro, 7 Ichiro, 7 Ichiro, 5 Miller, 6 Jones, Aller, 4 Miller, 6 Jones, 5 Miller, 6 Jones, Aller, 4 Miller, 6 Jones, 5 Miller, 6 Miller,	R. Jones, 85 Roberts, 78 R. Jones, 109 J. Cruz, 66 J. Cruz, 66 J. Cruz, 67 J. Cruz, 83 Putnam, 58 Perconte, 93 P. Bradley, 100 P. Bradley, 101 Brantley, 76 Reynolds, 100 E. Martinez, 100 E. Martinez, 100 E. Martinez, 113 Griffey Jr., 113 Griffey Jr., 113 Griffey Jr., 123 Rodriguez, 141* Griffey Jr., 125* Rodriguez, 123 Griffey Jr., 123 Rodriguez, 134 Ichiro, 127 Ichiro, 111 Ichiro, 127 Ichiro, 111 Ichiro, 110 Ichiro, 110 Ichiro, 110 Ichiro, 111 Ichiro, 103 Ichiro, 80 Ackley, 84 Seager, 79 Cand, 77 Cruz, 90	Braun, 80 J. Cruz, 69 R. Jones, 85 Bochte, 72 Bochte, 47 Bochte, 47 Bochte, 67 S. Henderson, 44 Davis, 97 Davis, 90 Phelps, 88 P. Bradley, 88 Davis, 95 Davis, 101 Davis, 85 E. Martinez, 84 Buhner, 71 Buhner, 100 Buhner, 66 E. Martinez, 116 E. Martinez, 119 E. Martinez, 119 E. Martinez, 106 E. Martinez, 109 Unerud, 94 Olerud, 94 Olerud, 94 Olerud, 94 Olerud, 98 Olerud, 84 E. Martinez, 97 Olerud, 98 Olerud, 98 Olerud, 98 Olerud, 63 Ibañez, 65 Vidro, 63 Ibañez, 65 Vidro, 63 Ibañez, 64 Griffey Jr., 63 Figgins, 74 Smoak, 55 Ackley, 59 Seager, 68 Cano, 61 Cruz, 59	Collins, 25 J. Cruz, 59 J. Cruz, 49 J. Cruz, 49 J. Cruz, 43 J. Cruz, 43 J. Cruz, 43 J. Cruz, 33 Perconte, 29 Perconte, 31 Reynolds, 30 Reynolds, 30 Reynolds, 35 Reynolds, 25 Reynolds, 25 Reynolds, 28 Cotto, 23 Amaral, 19 Griffey Jr., 11 Amaral, 21 Amaral, 25 Rodriguez, 29 Rodriguez, 48 Hunter, 44* R. Henderson, 31 Ichiro, 34 Ichiro, 36 Ichiro, 33 Ichiro, 43 Ichiro, 45 Ichiro, 43 Ichiro, 45 Ichiro, 43 Ichiro, 45 Ichiro, 47 Ichiro, 48 Ichiro, 48 Ichiro, 49 Ichiro, 49 Ichiro, 40 Ichiro, 41 Ichiro, 43 Ichiro, 40 Ichiro, 41 Ichiro, 42 Ichiro, 41 Ichiro, 41 Ichiro, 41 Ichiro, 41 Ichiro, 42 Ichiro, 41 Ichiro, 41 Ichiro, 42 Ichiro, 41 Ichiro, 41 Ichiro, 41 Ichiro, 42 Ichiro, 42 Ichiro, 41 Ichiro, 42 Ichiro, 43 Ichiro, 43 Ichiro, 44 Ichiro, 44 Ichiro, 45 Ichiro, 45 Ichiro, 45 Ichiro, 45 Ichiro, 45 Ichiro, 47 Ichiro, 48 Ich	
1977 1978 1980 1981 1982 1983 1984 1985 1986 1987 1989 1990 1991 1992 1993 1990 2001 2002 2003 2004 2005 2006 2007 2006 2011 2011 2012 2013 2014 2015	R. Jones, 8 Reynolds, Roberts, 7 R. Jones, 9 Meyer, Milbourne, 6 J. Cruz, Simpson, 3 Cowens, 8 D. Henderson, 5 Owen, 8 P. Bradley, 8 Owen, Tartabull, 6 P. Bradley, 10 Reynolds, 11 Reynolds, 11 Reynolds, 9 Griffey Jr., 7 Reynolds, 6 Griffey Jr., Vizquel, 4 Felder, 5 Buhner, Griffey Jr., 4 T. Martinez, Wilson, 3 Cora, 6 Cora, 4 Cora, 6 Cora, 4 Cora, 6 Cora, 4 Cora, 6 Cora, 4 Cora, 6 Cora, 9 Lohiro, 8 Ichiro, 8 Ichiro, 8 Ichiro, 9 Ichiro, 12 Ichiro, 7 Ichiro, 5 Miller, 6 Jones, 5	R. Jones, 85 Roberts, 78 R. Jones, 109 J. Cruz, 66 J. Cruz, 66 J. Cruz, 67 J. Cruz, 83 Putnam, 58 Perconte, 93 P. Bradley, 100 P. Bradley, 101 Brantley, 76 Reynolds, 100 E. Martinez, 100 Griffey Jr., 113 Griffey Jr., 113 Griffey Jr., 125* Rodriguez, 121 Rodriguez, 121 Rodriguez, 123 Rodriguez, 123 Rodriguez, 134 Ichiro, 127 Ichiro, 111 Ichiro, 111 Ichiro, 111 Ichiro, 111 Ichiro, 111 Ichiro, 113 Ichiro, 113 Ichiro, 188 Ichiro, 74 Ichiro, 74 Ichiro, 74 Ichiro, 74 Ichiro, 80 Ackley, 84 Seager, 79 Cano, 77	Braun, 80 J. Cruz, 69 R. Jones, 85 Bochte, 72 Bochte, 47 Bochte, 67 S. Henderson, 44 Davis, 97 Davis, 90 Phelps, 88 P. Bradley, 88 Davis, 95 Davis, 101 Davis, 85 E. Martinez, 84 Buhner, 71 Buhner, 100 Buhner, 66 E. Martinez, 116 E. Martinez, 119 E. Martinez, 119 E. Martinez, 119 E. Martinez, 106 E. Martinez, 19 E. Martinez, 19 E. Martinez, 19 E. Martinez, 19 E. Martinez, 58 Sexson, 89 Ibañez, 64 Griffey Jr., 63 Figgins, 74 Smoak, 55 Ackley, 59 Seager, 68 Cand, 61	Collins, 25 J. Cruz, 59 J. Cruz, 49 J. Cruz, 49 J. Cruz, 43 J. Cruz, 33 Perconte, 29 Perconte, 31 Reynolds, 30 Reynolds, 35 Reynolds, 25 Reynolds, 25 Reynolds, 28 Cotto, 23 Amaral, 19 Griffey Jr., 11 Amaral, 21 Amaral, 25 Rodriguez, 29 Rodriguez, 46 Hunter, 44* R. Henderson, 31 Ichiro, 34 Ichiro, 34 Ichiro, 34 Ichiro, 33 Ichiro, 33 Ichiro, 33 Ichiro, 43 Ichiro, 40 Saunders, 13 Jones, 27	

### MARINERS RECORD MONTH-BY-MONTH (1977-2016)

Year	March/April	May	June	July	Aug.	Sept.	Oct.	Total
1977	8-16	13-14	13-15	12-16	6-22	10-14	2-1	64-98
1978	8-18	9-15	10-18	9-18	13-13	7-21	0-1	56-104
1979	8-15	10-18	16-12	11-18	12-16	10-16	_	67-95
1980	11-10	12-14	9-18	7-19	8-21	12-16	0-5	59-103
1981	5-14	12-16	4-6	_	8-13	13-15	2-1	44-65
1982	11-12	14-14	15-10	12-14	10-19	14-14	0-3	76-86
1983	8-16	12-14	8-20	12-14	11-18	9-18	0-2	60-102
1984	12-11	11-16	14-15	12-16	10-18	15-12	_	74-88
1985	9-12	11-14	16-11	12-16	11-17	14-13	1-5	74-88
1986	7-14	11-17	14-15	13-12	13-16	9-17	0-4	67-95
1987	12-11	14-12	13-14	10-16	12-17	13-14	4-0	78-84
1988	10-14	12-15	8-19	10-16	14-16	13-12	1-1	68-93
1989	11-15	14-13	12-14	13-12	9-20	13-15	1-0	73-89
1990	8-12	15-14	16-12	15-12	10-18	12-15	1-2	77-85
1991	10-11	15-12	14-13	15-12	13-15	12-15	4-1	83-79
1992	10-11	11-17	10-18	11-17	13-14	6-20	3-1	64-98
1993	11-11	14-15	13-14	13-13	14-13	15-13	2-1	82-80
1994	10-13	11-16	12-15	7-18	9-1	_	_	49-63
1995	3-1	16-12	11-17	13-14	16-13	19-8	1-1	79-66
1996	16-10	12-14	14-12	16-12	12-17	15-11	_	85-76
1997	16-11	11-16	20-7	13-13	15-15	15-10	_	90-72
1998	12-15	14-14	8-20	14-11	14-14	14-11	_	76-85
1999	11-12	15-12	13-14	11-15	16-13	12-15	1-2	79-83
2000	13-10	13-14	19-8	16-12	11-17	18-10	1-0	91-71
2001	20-5	20-7	18-9	18-9	20-9	15-6	5-1	116-46
2002	18-8	16-11	17-11	15-12	13-15	14-12	_	93-69
2003	17-10	19-8	17-10	13-14	14-15	13-12	_	93-69
2004	8-15	11-16	12-14	8-19	12-16	11-17	1-2	63-99
2005	12-12	9-18	12-14	12-15	11-17	13-15	0-2	69-93
2006	11-15	12-17	18-8	11-13	11-17	14-14	1-0	78-84
2007	10-10	16-14	18-9	14-14	15-13	15-14	_	88-74
2008	13-15	8-20	10-16	10-16	12-16	8-18	_	61-101
2009	13-9	11-18	15-10	14-13	15-14	14-12	3-1	85-77
2010	11-12	8-19	14-13	6-22	13-14	9-18	0-3	61-101
2011	13-15	15-11	11-16	6-20	13-15	9-18	_	67-95
2012	11-13	12-17	11-16	15-11	15-12	9-17	2-1	75-87
2013	12-17	12-14	11-16	15-10	12-16	9-18	_	71-91
2014	11-14	16-14	18-10	11-14	17-10	14-13	_	87-75
2015	10-12	14-14	11-16	12-15	14-14	14-13	1-2	76-86
2016	13-10	17-11	10-18	12-12	16-14	18-9	0-2	86-76
Totals	443-487	518-577	525-543	469-565	503-603	489-551	37-45	2984-3371

# THE LAST TIME IT HAPPENED MARINERS

NO-HITTER (Individual): Hisashi Iwakuma, Aug. 12, 2015 vs. BAL (3-0)

NO-HITTER (Team): K. Millwood (6.0), C. Furbush (0.2), S. Pryor (0.1), L. Luetge (0.1), B. League (0.2), T. Wilhelmsen (1.0), June 8, 2012 vs. LAD ONE-HITTER (Individual): Taijuan Walker, July 31, 2015 at MIN (6-1)

ONE-HITTER (Team): Felix Hernandez (6.0 IP, 1 H) & Mike Montgomery (2.0 IP), April 4, 2016 at TEX (2-3 loss)

TWO-HITTER (Individual): Aaron Harang, June 11, 2013 vs. HOU (4-0)

TWO-HITTER (Team): T. Walker (6.0 IP, 2 H), E. Scribner (1.0 IP), N. Vincent (1.0 IP) & S. Cishek (1.0 IP), Sept. 30, 2016 vs. OAK (5-1 win) THREE CONSECUTIVE SHUTOUTS (Individual): Randy Johnson, 1994, May 25 at OAK (1-0), May 30 at Min. (12-0) & June 4 vs. Tor. (2-0) CONSECUTIVE SHUTOUTS (Team): April 29-30, 2016 vs. KC (1-0 & 6-0)

BACK-TO-BACK HOME RUNS: Robinson Canó & Nelson Cruz, Sept. 30, 2016 vs. OAK (3rd inning off Raul Alcantara)

BACK-TO-BACK HOME RUNS: Miguel Olivo, Jose Lopez & Hiram Bocachica, Aug. 27, 2004 vs. KC (5th inning off Zach Greinke)

GRAND SLAM HOME RUN: Seth Smith, Sept. 13, 2016 at LAA (6th inning off Mike Morin)

INSIDE-THE-PARK HOME RUN (Home): Adrian Beltre, July 23, 2006 vs. BOS (8th inning off Mike Timlin) INSIDE-THE-PARK HOME RUN (Road): Willie Bloomquist, June 15, 2007 at HOU (6th inning off Rodriguez)

LEAD-OFF HOME RUN (Home): Norichika Aoki, May 28, 2016 vs. MIN (off Phil Hughes)

LEAD-OFF HOME RUN (Road): Seth Smith, May 19, 2015 at BAL (off Miguel Gonzalez)

PINCH-HIT HOME RUN: Seth Smith, Sept. 6, 2016 vs. TEX (8th inning off Matt Bush)

THREE HOME RUNS (Game): Jose Lopez, Sept. 22, 2010 at TOR (1 off K. Drabek, 1 off B. Tallet, 1 off S. Camp)

FOUR HOME RUNS (Game): Mike Cameron, May 2, 2002 at CWS (1 off Rauch, 3 off Parque)

PINCH-HIT GRAND SLAM: Franklin Gutierrez, July 21, 2015 at DET (8th inning off N. Feliz)

FIVE HITS (Game): Robinson Cano, Aug. 16, 2015 at BOS

SIX HITS (Game): Raul Ibañez, September 22, 2004 at ANA

BASES LOADED TRIPLE: Ketel Marte, May 13, 2016 vs. LAA (6th inning off Jose Alvarez)

STEAL OF HOME: Dustin Ackley, May 20, 2012 at COL (1st inning) HITTING FOR THE CYCLE: Adrian Beltre, Sept. 1, 2008 at TEX

TWO HITS, SAME INNING: Dae-Ho Lee and Ketel Marte, Sept. 2, 2016 vs. LAA (2nd inning)

### **MARINERS WON-LOST BREAKDOWN (1977-2016)**

	at	on	vs.	vs.	vs.	vs.	before	after	
Year	Home	Road	AL East	AL Cent.	AL West	NL	ASB	ASB	Total
1977	29-52	35-46	24-48	_	40-50	_	41-54	23-44	64-98
1978	32-49	24-55	25-45	_	31-59	_	30-58	26-46	56-104
1979	36-45	31-50	33-51	_	34-44	_	40-54	27-41	67-95
1980	36-45	23-58	29-55	_	30-48	_	35-45	24-58	59-103
1981	20-37	24-28	18-33	_	26-32	_	21-36	23-29	44-65
1982	42-39	34-47	36-48	_	40-38	_	45-41	31-45	76-86
1983	30-51	30-51	33-51	_	27-51	_	30-51	30-51	60-102
1984	42-39	32-49	37-47	_	37-41	_	40-48	34-40	74-88
1985	42-41	32-47	38-46	_	36-42	_	42-45	32-43	74-88
1986	41-41	26-54	35-49	_	32-46	_	39-51	28-44	67-95
1987	40-41	38-43	40-44		38-40		45-43	33-41	78-84
1988	37-44	31-49	37-47	_	31-46	_	34-53	34-40	68-93
1989	40-41	33-48	41-43	_	32-46	_	42-44	31-45	73-89
1990	38-43	39-42	40-44	_	37-41	_	43-41	34-44	77-85
1991	45-36	38-43	48-36	_	35-43	_	40-42	43-37	83-79
1992	38-43	26-55	33-51	_	31-47	_	36-53	28-45	64-98
1993	46-35	36-45	44-40	_	38-40	_	44-44	38-36	82-80
1994	22-22	27-41	18-31	12-25	19-7	_	37-50	12-13	49-63
1995	46-27	33-39	29-26	28-23	22-17	_	34-35	45-31	79-66
1996	43-38	42-38	31-30	31-30	23-16	_	46-39	39-37	85-76
1997	45-36	45-36	30-25	32-23	21-15	7-9	49-38	41-34	90-72
1998	42-39	34-46	22-33	32-22	15-21	7-9	37-51	39-34	76-85
1999	43-38^	36-45	24-27	31-25	17-20	7-11	42-45	37-38	79-83
2000	47-34	44-37	35-17	26-28	19-19	11-7	51-35	40-36	91-71
2001	57-24	59-22	33-12	31-10	40-18	12-6	63-24	53-22	116-46
2002	48-33	45-36	25-20	23-18	34-24	11-7	55-33	38-36	93-69
2003	50-31	43-38	18-23	32-13	33-25	10-8	58-35	35-34	93-69
2004	38-44	25-55	13-30	19-24	22-36	9-9	32-54	31-45	63-99
2005	39-42	30-51	17-25	21-26	21-34	10-8	39-48	30-45	69-93
2006	44-37	34-47	25-19	20-23	19-38	14-4	43-46	35-38	78-84
2007	49-33	39-41	25-19	23-20	31-26	9-9	49-36	39-38	88-74
2008	35-46	26-55	15-29	15-28	22-35	9-9	37-58	24-43	61-101
2009	48-33	37-44	21-19	22-25	31-26	11-7	46-42	39-35	85-77
2010	35-46	26-55	17-26	18-26	17-40	9-9	35-53	26-48	61-101
2011	39-45	28-50	17-26	20-24	21-36	9-9	43-48	24-47	67-95
2012	40-41	35-46	18-28	25-16	24-33	8-10	36-51	39-36	75-87
2013	36-45	35-46	14-18	13-21	36-40	8-12	43-52	28-39	71-91
2014	41-40	46-35	18-15	19-14	41-35	9-11	51-44	36-31	87-75
2015	36-45	40-41	15-17	14-20	39-37	8-12	41-48	35-38	76-86
2016	44-37	42-39	19-13	16-18	38-38	13-7	45-44	41-32	86-76
Totals	1601-1578	1383-1793	1090-1306	523-502	1180-1390	191-173	1659-1812	1325-1559	2984-3371
	F00 b H	00 4	0:01						

**Bold** = .500 or better record ^ 23-19 in Safeco

# THE LAST TIME IT HAPPENED OPPONENTS

NO-HITTER: Philip Humber, May 21, 2012 vs. CWS (4-0 win) -- Perfect Game

NO-HITTER (Team): M. Langston (7.0), M. Witt (2.0), April 11, 1990 at CAL (0-1 loss)

ONE-HITTER (Individual): Josh Tomlin, June 28, 2014 vs. CLE (0-5 loss)

ONE-HITTER (Team): Happ (6.0 IP, 1 H), Cecil (1.0 IP), Grilli (1.0 IP) & Osuna (1.0 IP), July 24, 2016 at TOR (0-2 loss)

TWO-HITTER (Individual): Henderson Alvarez (9.0 IP), April 19, 2014 at MIA (0-7 loss)

TWO-HITTER (Team): Hector Santiago (8.0 IP, 2 H) & Joe Smith (1.0 IP), May 15, 2016 vs. LAA (0-3 loss)

CONSECUTIVE SHUTOUTS (Team): April 19-20, 2013 at TEX (7-0 & 5-0)

BACK-TO-BACK HR: Kole Calhoun, Mike Trout & Albert Pujols, Sept. 3, 2016 vs. LAA (1st inning off Taijuan Walker)

BACK-TO-BACK-TO BACK HR: Albert Pujols & C.J. Cron, Sept. 4, 2016 vs. LAA (1st inning off Hisashi Iwakuma)

GRAND SLAM HOME RUN: Carlos Gomez, Aug. 31, 2016 at TEX (4th inning off Felix Hernandez)

INSIDE-THE-PARK HOME RUN (Home): Tom Goodwin, July 19, 1997 vs. KC (8th inning off Wolcott)

INSIDE-THE-PARK HOME RUN (Road): Ryan Roberts, June 20, 2012 at ARI (6th inning off Hisashi Iwakuma)

PINCH-HIT HOME RUN: Mike Napoli, April 21, 2016 at CLE (off Joaquin Benoit)

PINCH-HIT GRAND SLAM HOME RUN: Alberto Callaspo, May 26, 2012 vs. LAA (6th inning off Felix Hernandez)

THREE HOME RUNS (Game): Andre Ethier, June 26, 2009 at LAD (J. Vargas, R. Corcoran, M. Batista)

FIVE HITS (9-inning Game): Yunel Escobar, Aug. 17, 2016 at LAA

FIVE HITS (X-inning Game): Billy Butler, Sept. 5, 2013 at KC (13 innings)

STEAL OF HOME: Collin Cowgill, Sept. 21, 2013 at LAA (7th inning)

HITTING FOR THE CYCLE: Brandon Barnes, July 19, 2013 at HOU (5x5, 3 R, 2 RBI)

# MARINERS BATTING ALL-TIME TOP 10 (1977-2016)

GAMES E. Martinez Ichiro Griffey Jr. Buhner Wilson A. Davis Reynolds Ibañez Lopez SEAGER Valle	846
HITS Ichiro	1,071 1,063 966
HOME RUNS Griffey Jr. E. Martinez Buhner Rodriguez A. Davis Ibañez Boone SEAGER Presley Phelps Sexson	309 307 189 160 156 143 <b>126</b> 115
EXTRA-BASE HITS E. Martinez Griffey Jr. Buhner Ichiro A. Rodriguez Ibañez A. Davis Boone SEAGER Wilson	788 . 557 473 396 392 382 326 316
BATTING AVERAGE (min. 2,000 plate appeara Ichiro	322 312 309 301 <b>299</b> 293 292 290 285

E. Martinez	,858 ,213 ,317 ,922 ,136 ,090 ,085 ,861 ,374
	,201
DOUBLES E. Martinez	514 341 295 231 216 212 207 200 194 189
RBI	
E. Martinez	,261 ,216 951 667 633 612 595 535 <b>437</b>
WALKS           E. Martinez         1           Griffey Jr.         Buhner           A. Davis         Ichiro           Ichiro         Olerud           Reynolds         Ibañez           J. Cruz         Phelps	819 788 672 513 418 391 367 330 317
Griffey Jr E. Martinez	es) .561 .553 .515
CANÓ	.479 .478 .474 .466 .466

RUNS	
	.219
E. IVIAI UI 162 1	, -
	,176
Griffey Jr 1	,113
Buhner	790
A. Rodriguez	627
A. Davis	563
Reynolds	543
lbañez	540
Boone	467
Wilson	433
TRIPLES	
lchiro	
Reynolds	48
Griffey Jr	30
P. Bradley	. 26
r. Diauley	20
Owen	
Rup. Jones	20
lbañez	20
Cameron	
Meyer	19
Buhner	19
TOTAL BASES	
E. Martinez 3	,718
	.495
Ichiro3	,283
D., h. a	445
	,445
A. Davis 1	,875
lbañez 1	,801
A. Rodriguez 1	,753
	,568
WII50II I	
Boone 1	,491
SEAGER1	,429
CTDIVEOUTC	
STRIKEOUTS	
Buhner 1	,375
E. Martinez 1	,202
	.081
Ichiro	792
	739
Wilson	7.59
Presley	713
Presleylbañez	
lbañez	713 707
lbañez A. Rodriguez	713 707 616
lbañez A. Rodriguez Boone	713 707 616 610
lbañez A. Rodriguez	713 707 616
lbañez A. Rodriguez Boone Cameron	713 707 616 610
lbañez	713 707 616 610 601
lbañez	713 707 616 610 601 438
lbañez	713 707 616 610 601 438 290
lbañez	713 707 616 610 601 438
lbañez A. Rodriguez Boone Cameron STOLEN BASES Ichiro J. Cruz Reynolds	713 707 616 610 601 438 290 228
lbañez. A. Rodriguez Boone	713 707 616 610 601 438 290 228 167
lbañez. A. Rodriguez Boone Cameron STOLEN BASES Chiro J. Cruz Reynolds	713 707 616 610 601 438 290 228 167 133
lbañez A. Rodriguez Boone Cameron STOLEN BASES Cchiro J. Cruz Reynolds Griffey Jr A. Rodriguez P. Bradley	713 707 616 610 601 438 290 228 167 133 107
lbañez A. Rodriguez Boone Cameron  STOLEN BASES Chiro J. Cruz Reynolds Griffey Jr. A. Rodriguez. P. Bradley Cameron	713 707 616 610 601 438 290 228 167 133 107 106
lbañez A. Rodriguez Boone Cameron STOLEN BASES Ichiro J. Cruz Reynolds Griffey Jr. A. Rodriguez P. Bradley Cameron Cotto	713 707 616 610 601 438 290 228 167 133 107 106 102
lbañez A. Rodriguez Boone Cameron STOLEN BASES Ichiro J. Cruz Reynolds Griffey Jr. A. Rodriguez P. Bradley Cameron Cotto	713 707 616 610 601 438 290 228 167 133 107 106 102
lbañez A. Rodriguez Boone Cameron  STOLEN BASES Chiro J. Cruz Reynolds Griffey Jr. A. Rodriguez. P. Bradley Cameron	713 707 616 610 601 438 290 228 167 133 107 106 102 97

# MARINERS PITCHING ALL-TIME TOP 10 (1977-2016)

WINS		LOSSES		ERA (min. 500 IP)	
HERNANDEZ	154	HERNANDEZ	109	HERNANDEZ 3.16	ì
Moyer	145	Moore	96	IWAKUMA 3.39	j
Johnson		Moyer		Johnson 3.42	)
Garcia	76	Johnson	74	Hanson3.69	)
Langston	74	Beattie	72	Holman3.73	3
Moore	66	Langston	67	Bannister	j
IWAKUMA	63	Young	66	Garcia3.89	)
Pineiro	58	G. Abbott		Moyer3.97	1
Hanson	56	Pineiro	55	Langston 4.01	ĺ
Meche	55	Hanson	54	Vargas 4.09	)
		STARTS		COMPLETE GAMES	
GAMES		HERNANDEZ	250	Moore	3
Nelson	122			Johnson 5	
HERNANDEZ		Moyer		Langston 4	
		Johnson		Beattie	
Jackson		Moore		G. Abbott	
Moyer		Langston		HERNANDEZ25	
Rhodes		Garcia		Bannister 24	-
Putz		Pineiro		Hanson2	
Wilhelmsen		Beattie		Honeycutt 21	
Ayala		Abbott		Moyer 20	
SwiftJohnson		Hanson		WOYEI 20	,
J01111S011	2/4	Meche	143	INNINGS	
		SAVES		HERNANDEZ 2,415.2	
SHUTOUTS		Sasaki		Moyer 2,093.0	
Johnson	19	Putz	101	Johnson 1,838.1	ĺ
HERNANDEZ	44				
HEHMANDEZ	II	Schooler	98	Moore	
Langston		Schooler Aardsma		Langston 1,197.2	2
	9		69	Langston	2
Langston	9 9	Aardsma	69 68	Langston	2   
Langston Moore Bannister Beattie	9 9 7 6	AardsmaWilhelmsen	69 68 67	Langston       1,197.2         Garcia       1,096.         Pineiro       996.0         Hanson       967.	2       
Langston	9 9 7 6 6	Aardsma Wilhelmsen Charlton Rodney Guardado	69 68 67 64 59	Langston       1,197.2         Garcia       1,096.         Pineiro       996.         Hanson       967.         Beattie       944.2	2
Langston Moore Bannister Beattie	9 9 7 6 6	Aardsma Wilhelmsen Charlton Rodney	69 68 67 64 59	Langston       1,197.2         Garcia       1,096.         Pineiro       996.0         Hanson       967.	2
Langston	9 9 7 6 5 5	Aardsma Wilhelmsen Charlton Rodney Guardado	69 68 67 64 59	Langston       1,197.2         Garcia       1,096.         Pineiro       996.0         Hanson       967.7         Beattie       944.2         G. Abbott       904.0	2
Langston	9 9 7 6 5 5 5	Aardsma	69 68 67 64 59 56 52	Langston       1,197.2         Garcia       1,096.         Pineiro       996.0         Hanson       967.7         Beattie       944.2         G. Abbott       904.0         WINNING PERCENTAGE	2
Langston	9 9 7 6 5 5 5	Aardsma	69 68 67 64 59 56 52	Langston 1,197.2 Garcia 1,096. Pineiro 996.0 Hanson 967.7 Beattie 944.2 G. Abbott 904.0 WINNING PERCENTAGE (min. 50 decisions)	2   1   1   2   1   2   1   1   2   1   1
Langston	9 9 7 6 5 5 5	Aardsma		Langston 1,197.2 Garcia 1,096. Pineiro 996. Hanson 967. Beattie 944. G. Abbott 904.0 WINNING PERCENTAGE (min. 50 decisions) P. Abbott 679 (36-17	2 1 7) 1 2 2 7)
Langston	9 9 7 6 5 5 5 4	Aardsma		Langston 1,197.2 Garcia 1,096. Pineiro 996. Hanson 967. Beattie 944.2 G. Abbott 904.0 WINNING PERCENTAGE (min. 50 decisions) P. Abbott 679 (36-17 Johnson 637 (130-74	2 1 0 1 2 0 7)
Langston Moore Bannister Beattie Moyer Fleming Bn. Holman Young Garcia / Sele WALKS Johnson	9 9 9 7 6 6 6 5 5 5 5 5 4 4 884	Aardsma		Langston 1,197.2 Garcia 1,096. Pineiro 996. Hanson 967. Beattie 944.2 G. Abbott 904.0 WINNING PERCENTAGE (min. 50 decisions) P. Abbott 679 (36-17 Johnson 637 (130-74 IWAKUMA 630 (63-37	2 1 0 1 2 0 7)
Langston Moore Bannister Beattie Moyer Fleming Bn. Holman Young Garcia / Sele WALKS Johnson HERNANDEZ	9 9 9 7 6 6 5 5 5 5 5 6 4 4 8 8 4 6 9 5	Aardsma		Langston 1,197.2 Garcia 1,096. Pineiro 996. Hanson 967. Beattie 944.2 G. Abbott 904.0 WINNING PERCENTAGE (min. 50 decisions) P. Abbott 679 (36-17 Johnson 637 (130-74 IWAKUMA 630 (63-37 Moyer 625 (145-87	2 1 1 2 1 2 7)
Langston Moore Bannister Beattie Moyer Fleming Bn. Holman Young Garcia / Sele WALKS Johnson HERNANDEZ Langston	9 9 9 7 6 6 5 5 5 5 6 4 4 8 8 4 6 9 5 6 5 7 5 5 7 5 7 5	Aardsma		Langston 1,197./ Garcia 1,096. Pineiro 996. Hanson 967. Beattie 944./ G. Abbott 904. WINNING PERCENTAGE (min. 50 decisions) P. Abbott 679 (36-17 Johnson 637 (130-74 IWAKUMA 630 (63-37 Moyer 625 (145-87 Garcia 603 (76-50	2 1 0 1 2 0 7) 1) 7)
Langston Moore Bannister Beattie Moyer Fleming Bn. Holman Young Garcia / Sele  WALKS Johnson HERNANDEZ Langston Moore	9 9 9 9 9 9 9 9 9 9 9 9 9 9 9 9 9 9 9	Aardsma		Langston 1,197.2 Garcia 1,096. Pineiro 996.1 Hanson 967. Beattie 944. G. Abbott 904. WINNING PERCENTAGE (min. 50 decisions) P. Abbott 679 (36-17 Johnson 637 (130-74 IWAKUMA 630 63-37 Moyer 625 (145-87 Garcia 603 (76-56 HERNANDEZ 586 (154-109	2 1 1 2 1 2 1 2 1 3 1 3 1 1 1 1 1 1 1 1
Langston	9 9 9 7 7 6 6 6 5 5 5 5 6 6 6 7 5 5 6 7 5 5 6 7 5 7 5	Aardsma		Langston 1,197.2 Garcia 1,096. Pineiro 996. Hanson 967. Beattie 944. G. Abbott 904.0 WINNING PERCENTAGE (min. 50 decisions) P. Abbott 679 (36-17 Johnson 637 (130-74 IWAKUMA 630 (63-37 Moyer 625 (145-87 Garcia 603 (76-55 HERNANDEZ 586 (154-109 Sele 585 (38-27	2 1 1 2 1 2 1 2 1 2 1 1 1 1 1 1 1 1 1 1
Langston	9 9 9 7 6 5 5 4 884 695 575 535 524 389	Aardsma		Langston 1,197.2 Garcia 1,096. Pineiro 996. Hanson 967. Beattie 944.2 G. Abbott 904.0  WINNING PERCENTAGE (min. 50 decisions) P. Abbott 679 (36-17 Johnson 637 (130-74 IWAKUMA 630 (63-37 Moyer 625 (145-87 Garcia 603 (76-50 HERNANDEZ 586 (154-108 Sele 585 (38-27 Halama 569 (41-31	2 1 1 2 1 2 1 2 1 2 1 1 1 1 1 1 1 1 1 1
Langston	9 9 9 9 9 9 9 9 9 9 9 9 9 9 9 9 9 9 9	Aardsma		Langston 1,197.2 Garcia 1,096. Pineiro 996. Hanson 967. Beattie 944.2 G. Abbott 904.0 WINNING PERCENTAGE (min. 50 decisions) P. Abbott 679 (36-17 Johnson 637 (130-74 IWAKUMA 630 (63-37 Moyer 625 (145-87 Garcia 603 (76-50 HERNANDEZ 586 (154-109 Sele 585 (38-27 Halama 569 (41-31 Meche 556 (55-44	210120 ())))))))))))))))))))))))))))))))))))
Langston Moore Bannister Beattie Moyer Fleming Bn. Holman Young Garcia / Sele  WALKS Johnson HERNANDEZ Langston Moore Moyer Garcia Beattie Young	9 9 9 9 9 9 9 9 9 9 9 9 9 9 9 9 9 9 9	Aardsma		Langston 1,197.2 Garcia 1,096. Pineiro 996. Hanson 967. Beattie 944.2 G. Abbott 904.0  WINNING PERCENTAGE (min. 50 decisions) P. Abbott 679 (36-17 Johnson 637 (130-74 IWAKUMA 630 (63-37 Moyer 625 (145-87 Garcia 603 (76-50 HERNANDEZ 586 (154-108 Sele 585 (38-27 Halama 569 (41-31	210120 ())))))))))))))))))))))))))))))))))))
Langston	9 9 9 9 7 6 5 5 5 4 884 695 575 535 524 389 369 365 363	Aardsma		Langston 1,197.2 Garcia 1,096. Pineiro 996. Hanson 967. Beattie 944.2 G. Abbott 904.0 WINNING PERCENTAGE (min. 50 decisions) P. Abbott 679 (36-17 Johnson 637 (130-74 IWAKUMA 630 (63-37 Moyer 625 (145-87 Garcia 603 (76-50 HERNANDEZ 586 (154-109 Sele 585 (38-27 Halama 569 (41-31 Meche 556 (55-44	210120 ())))))))))))))))))))))))))))))))))))

In consultation with the Elias Sports Bureau, the official statistician of Major League Baseball, the Mariners have adjusted the minimum qualifications for batting average, slugging percentage and ERA to better reflect the history of the club.

MARINERS BEST	RECORD IN
April	20-5, .800 (2001)
May	
June	
July	18-9, .667 (2001)
August 9-1,	.900 (1994); 20-9, .690 (2001)
September/October	

# MADINEDS AWADD WINNEDS

MARIN	<b>ERS</b>	<b>AWARD WI</b>	NNE	RS
MVP Award (BBWAA):	1991 —	Ken Griffey Jr., OF	2005 —	Ichiro Suzuki, OF
1997 — Kèn Griffey Jr.	1992 —	Ken Griffey Jr., OF (MVP)	2006 —	Jose Lopez, 2B
2001 — Ichiro Suzuki	4000	Edgar Martinez, 3B	0007	Ichiro Suzuki, OF
Cy Young Award (BBWAA):	1993 —	Ken Griffey Jr., OF Randy Johnson, LHP	2007 —	J.J. Putz, RHP Ichiro Suzuki, OF
1995 — Randy Johnson	1994 —	Ken Griffey Jr., OF	2008 —	Ichiro Suzuki, OF
2010 — Felix Hernandez		Randy Johnson, LHP	2009 —	Ichiro Suzuki, OF
AL Manager of the Year (BBWAA): 1995 — Lou Piniella	1995 —	Ken Griffey Jr., OF		Felix Hernandez, RHP
2001 — Lou Piniella		Randy Johnson, LHP Edgar Martinez, DH	2010 —	Don Wakamatsu, coach Ichiro Suzuki, OF
Rookie of the Year (BBWAA):		Tino Martinez, 1B	2011 —	Felix Hernandez, RHP
1984 — Alvin Davis	1996 —	Jay Buhner, OF		Michael Pineda, RHP
2000 — Kazuhiro Sasaki		Ken Griffey Jr., OF	0011	Brandon League, RHP
2001 — Ichiro Suzuki		Edgar Martinez, DH Alex Rodriguez, SS	2011 — 2012 —	Felix Hernandez, RHP Felix Hernandez, RHP
ML Player of the Year (AP): 1996 — Alex Rodriguez		Dan Wilson, C	2013 —	Felix Hernandez, RHP
ML Manager of the Year (AP):	1997 —	Joey Cora, 2B		Hisashi Iwakuma, RHP
1995 — Lou Piniella		Ken Griffey Jr., OF	2014 —	Felix Hernandez, RHP
Edgar Martinez Award		Randy Johnson, LHP Edgar Martinez, DH		Fernando Rodney, RHP Robinson Canó, 2B
DH of the Year (AL):		Alex Rodriguez, SS		Kyle Seager, 3B
1979 — Willie Horton	1998 —	Ken Griffey Jr., OF	2015 —	Felix Hernandez, RHP
1995 — Edgar Martinez	4000	Alex Rodriguez, SS		Nelson Cruz, DH
1997 — Edgar Martinez 1998 — Edgar Martinez	1999 — 2000 —	Ken Griffey Jr., OF Edgar Martinez, DH	2016 —	Lloyd McClendon, coach Robinson Canó, 2B
2000 — Edgar Martinez	2000 —	Alex Rodriguez, SS		IVP - Seattle Chapter BBWAA:
2001 — Edgar Martinez		Aaron Sele, RHP	1977 —	Lee Stanton
All-Star Game Selections:	0001	Lou Piniella, coach	1978 —	Leon Roberts
1977 — Ruppert Jones, OF	2001 —	Bret Boone, 2B Mike Cameron, OF	1979 —	Willie Horton
1978 — Craig Reynolds, SS 1979 — Bruce Bochte, 1B		John Olerud, 1B	1980 — 1981 —	Bruce Bochte Tom Paciorek
Darrell Johnson, coach		Edgar Martinez, DH	1982 —	Bill Caudill
1980 — Rick Honeycutt, LHP		Ichiro Suzuki, OF	1983 —	Pat Putnam
1981 — Tom Paciorek, OF		Freddy Garcia, RHP Jeff Nelson, RHP	1984 —	Alvin Davis
1982 — Floyd Bannister, LHP 1983 — Matt Young, LHP		Kazuhiro Sasaki, RHP	1985 —	Mark Langston Phil Bradley
1984 — Alvin Davis, 1B		Lou Piniella, coach	1303 —	Mike Moore
1985 — Phil Bradley, OF	2002 —	Ichiro Suzuki, OF	1986 —	Jim Presley
1986 — Jim Presley, 3B 1987 — Mark Langston, LHP		Freddy Garcia, RHP Kazuhiro Sasaki, RHP	1007	Mark Langston
1987 — Mark Langston, LHP Harold Reynolds, 2B	2003 —	Ichiro Suzuki, OF	1987 —	Harold Reynolds Mark Langston
1988 — Harold Reynolds, 2B		Edgar Martinez, DH	1988 —	Alvin Davis
1989 — Jeffrey Leonard, OF		Jamie Moyer, LHP Shigetoshi Hasegawa,RHP		Mark Langston
1990 — Ken Griffey Jr., OF		Bret Boone, 2B	1989 —	Alvin Davis
Randy Johnson, LHP Jim Lefebvre, coach	2004 —	Ichiro Suzuki, OF	1990 —	Scott Bankhead Ken Griffey Jr.
5 25152715, 554511			.000	Erik Hanson
			1991 —	Ken Griffey Jr.
		Q302 15	1992 —	Bill Swift Edgar Martinez
76 8 KM		19.	1002	Dave Fleming
		TISTER S	1993 —	Ken Griffey Jr.
		TISSA A	1004	Randy Johnson
			1994 — 1995 —	No awards presented Edgar Martinez
				Randy Johnson
	Y		1996 —	Alex Rodriguez
The state of the s			1997 —	Bob Wells Ken Griffey Jr.
	DIS:		1001	Randy Johnson
AMERICAN LEAGUE	\\\\\\\\\\\\\\\\\\\\\\\\\\\\\\\\\\\\\\		1998 —	Ken Griffey Jr.
				Alex Rodriguez
BASED	30	A Section 1	1999 —	Jamie Moyer Ken Griffey Jr.
			.000	Jamie Moyer
		Sh A A	2000 —	Alex Rodriguez
			2001 —	Kazuhiro Sasaki Bret Boone
			2001 —	Ichiro Suzuki
Kon Criffoy Ir was soles	tad as the	1007 AL MVP		Freddy Garcia



Ken Griffey Jr. was selected as the 1997 AL MVP.

Freddy Garcia Jamie Moyer

# MADINEDS AWADD WINNEDS (continued)

MARINERS AWARD WINNERS (continued)							
2002 —	John Olerud	1998 —	Ken Griffey Jr., OF (AP)	2002 — Bret Boone, 2B			
	Joel Pineiro		Alex Rodriguez, SS (AP)	John Olerud, 1B			
2003 —	Bret Boone		Edgar Martinez, DH (AP)	Ichiro Suzuki, OF			
	Jamie Moyer	1999 —		2003 — Bret Boone, 2B			
2004 —	Ichiro Suzuki	2000 —		Mike Cameron, OF			
	Ron Villone		gger Award:	John Olerud, 1B			
2005 —	Richie Sexson	1991 —		Ichiro Suzuki, 0F			
	Eddie Guardado	1992 —		2004 — Bret Boone, 2B			
2006 —		1993 —		Ichiro Suzuki, OF			
	J.J. Putz	1994 —		2005 — Ichiro Suzuki, OF			
2007 —	Ichiro Suzuki	1000	Edgar Martinez	2006 — Ichiro Suzuki, OF 2007 — Ichiro Suzuki, OF			
	J.J. Putz	1996 —	Ken Griffey Jr. Alex Rodriguez	2007 — Ichiro Suzuki, OF Adrian Beltre, 3B			
2008 —	Raul Ibañez	1997 —		2008 — Ichiro Suzuki, OF			
	Felix Hernandez	1991 —	Edgar Martinez	Adrian Beltre, 3B			
2009 —	Ichiro Suzuki	1998 —		2009 — Ichiro Suzuki, OF			
	Felix Hernandez	1330 —	Alex Rodriguez	2010 — Ichiro Suzuki, OF			
2010 —	Ichiro Suzuki	1999 —		Franklin Gutierrez, OF			
	Felix Hernandez	1000	Alex Rodriguez	2014 — Kyle Seager, 3B			
2011 —		2000 —		,			
	Felix Hernandez	2001 —		THE SPORTING NEWS AWARDS			
2012 —			Edgar Martinez	ML Player of the Year:			
	Felix Hernandez		Ichiro Suzuki	1996 — Alex Rodriguez			
2013 —		2003 —	Bret Boone	1997 — Ken Griffey Jr.			
0011	Hisashi lwakuma		Edgar Martinez	AL Comeback Player of the Year	:		
2014 —	Robinson Canó	2007 —		1979 — Willie Horton			
0015	Felix Hernandez	2009 —	Ichiro Suzuki	1981 — Richie Zisk			
2015 —		2015 —		1985 — Gorman Thomas			
0040	Felix Hernandez	Rawlings	Gold Glove Award:	2003 — Gil Meche			
2016 —	Robinson Canó	1987 —		2014 — Chris Young			
	Hisashi lwakuma	1988 —		AL Pitcher of the Year:			
Unsung H	lero - Seattle Chapter BBWAA:		Harold Reynolds, 2B	1995 — Randy Johnson			
1993 —	Mike Blowers	1989 —		•			
1994 —		1990 —		AL Rookie of the Year:			
1995 —	Dan Wilson	1001	Harold Reynolds, 2B	1984 — Alvin Davis 2001 — Ichiro Suzuki			
1996 —	Rich Amaral	1991 —	Ken Griffey Jr., OF	2001 — Ichiro Suzuki			
	Tiloti / iiilaiai	1000					
1997 —	Rob Ducey	1992 —	Ken Griffey Jr., OF	AL Rookie Pitcher of the Year:			
1998 —	Rob Ducey Bill Swift	1992 — 1993 —	Ken Griffey Jr., OF Ken Griffey Jr., OF	AL Rookie Pitcher of the Year: 1982 — Ed Vande Berg			
	Rob Ducey	1993 —	Ken Griffey Jr., OF Ken Griffey Jr., OF Omar Vizquel, SS	AL Rookie Pitcher of the Year: 1982 — Ed Vande Berg 1984 — Mark Langston			
1998 —	Rob Ducey Bill Swift David Bell Joe Oliver	1993 — 1994 —	Ken Griffey Jr., OF Ken Griffey Jr., OF Omar Vizquel, SS Ken Griffey Jr., OF	AL Rookie Pitcher of the Year: 1982 — Ed Vande Berg 1984 — Mark Langston 2000 — Kazuhiro Sasaki			
1998 — 1999 — 2000 —	Rob Ducey Bill Swift David Bell Joe Oliver Jose Paniagua	1993 — 1994 — 1995 —	Ken Griffey Jr., OF Ken Griffey Jr., OF Omar Vizquel, SS Ken Griffey Jr., OF Ken Griffey Jr., OF	AL Rookie Pitcher of the Year: 1982 — Ed Vande Berg 1984 — Mark Langston			
1998 — 1999 — 2000 —	Rob Ducey Bill Swift David Bell Joe Oliver Jose Paniagua Mark McLemore	1993 — 1994 —	Ken Griffey Jr., OF Ken Griffey Jr., OF Omar Vizquel, SS Ken Griffey Jr., OF Ken Griffey Jr., OF Jay Buhner, OF	AL Rookie Pitcher of the Year:  1982 — Ed Vande Berg  1984 — Mark Langston  2000 — Kazuhiro Sasaki  2003 — Rafael Soriano			
1998 — 1999 — 2000 — 2001 — 2002 —	Rob Ducey Bill Swift David Bell Joe Oliver Jose Paniagua Mark McLemore Desi Relaford	1993 — 1994 — 1995 — 1996 —	Ken Griffey Jr., OF Ken Griffey Jr., OF Omar Vizquel, SS Ken Griffey Jr., OF Ken Griffey Jr., OF Jay Buhner, OF Ken Griffey Jr., OF	AL Rookie Pitcher of the Year:  1982 — Ed Vande Berg  1984 — Mark Langston  2003 — Kazuhiro Sasaki  2003 — Rafael Soriano  AL All-Star Team:			
1998 — 1999 — 2000 — 2001 — 2002 — 2003 —	Rob Ducey Bill Swift David Bell Joe Oliver Jose Paniagua Mark McLemore Desi Relaford Julio Mateo	1993 — 1994 — 1995 —	Ken Griffey Jr., OF Ken Griffey Jr., OF Omar Vizquel, SS Ken Griffey Jr., OF Ken Griffey Jr., OF Jay Buhner, OF Ken Griffey Jr., OF Ken Griffey Jr., OF	AL Rookie Pitcher of the Year:  1982 — Ed Vande Berg  1984 — Mark Langston  2000 — Kazuhiro Sasaki  2003 — Rafael Soriano			
1998 — 1999 — 2000 — 2001 — 2002 — 2003 — 2004 —	Rob Ducey Bill Swift David Bell Joe Oliver Jose Paniagua Mark McLemore Desi Relaford Julio Mateo Jolbert Cabrera	1993 — 1994 — 1995 — 1996 —	Ken Griffey Jr., OF Ken Griffey Jr., OF Omar Vizquel, SS Ken Griffey Jr., OF Ken Griffey Jr., OF Jay Buhner, OF Ken Griffey Jr., OF Ken Griffey Jr., OF	AL Rookie Pitcher of the Year:  1982 — Ed Vande Berg  1984 — Mark Langston  2000 — Kazuhiro Sasaki  2003 — Rafael Soriano  AL All-Star Team:  1985 — Phil Bradley			
1998 — 1999 — 2000 — 2001 — 2002 — 2003 —	Rob Ducey Bill Swift David Bell Joe Oliver Jose Paniagua Mark McLemore Desi Relaford Julio Mateo	1993 — 1994 — 1995 — 1996 — 1997 — 1998 —	Ken Griffey Jr., OF Ken Griffey Jr., OF Omar Vizquel, SS Ken Griffey Jr., OF Ken Griffey Jr., OF Jay Buhner, OF Ken Griffey Jr., OF Ken Griffey Jr., OF Ken Griffey Jr., OF	AL Rookie Pitcher of the Year:  1982 — Ed Vande Berg 1984 — Mark Langston 2000 — Kazuhiro Sasaki 2003 — Rafael Soriano  AL All-Star Team: 1985 — Phil Bradley 1992 — Dave Fleming			

Ken Griffey Jr. 1994 -Ken Griffey Jr.



Felix Hernandez won the 2010 AL Cy Young Award.

### ML All-Star Team: 1991 — Ken Griffey Jr., OF (AP) Ken Griffey Jr., OF (AP)

1994 — 1995 — Randy Johnson, LHP (AP) Edgar Martinez, DH (AP)

Sean Green

Sean White

John Jaso Raul Ibañez

Chris Young

Brad Miller

Nelson Cruz

Bruce Bochte, 1B (UPI) Richie Zisk, DH (UPI)

Ken Griffey Jr., OF (UPI) Ken Griffey Jr., OF (UPI)

Randy Johnson, LHP (UPI)

Roy Corcoran

Jason Vargas

Brendan Ryan

2007 —

2008 —

2009 —

2010 —

2011 —

2012 —

2013 — 2014 —

2015 —

2016 —

1981 —

1991 — 1993 —

AL All-Star Team: 1979 —

Ken Griffey Jr., OF (AP) 1996 ---Alex Rodriguez, SS (AP) 1997 — Ken Griffey Jr., OF (AP)

Ichiro Suzuki, ÓF

# MARINERS AWARD WINNERS (continued)

MARINI	ERS AV	/ard winner
1995 —	Randy J	ohnson
1996 —	Edgar M Ken Grift	fey Jr.
1997 —	Alex Roo Ken Griff Randy Jo	fey Jr. ohnson
1998 —	Edgar M Ken Grift	fey Jr.
1999 —	Alex Roc Ken Griff	fey Jr.
2000 — 2001 —	Jamie M Alex Roo Bret Boo Edgar M Ichiro Su	Iriguez ne artinez
2003 — 2004 — 2007 — 2009 — 2010 — 2014 — 2015 —	Bret Boo Ichiro Su Ichiro Su Ichiro Su Felix Her Felix Her Nelson O	ne Izuki Izuki Izuki Tnandez Tnandez
Manager	of the Yea	ar:
1995 — 2001 —	Lou Pinio	
AMERICAI	N LEAGUE	AWARDS
Player of Aug. 7, 19 April 16, 1 April 20, 1 Aug. 16, 1	77 — 978 —	Dan Meyer Bob Stinson
April 20, 1	980 —	Bruce Bochte
Aug. 16, 1	981 —	Tom Paciorek Shane Rawley
Sept. 27, 1 April 25, 1	982 —	Todd Cruz
May 9, 19	82 —	Gaylord Perry
May 9, 198 June 13, 1 Sept. 26, 1	982 —	Gene Nelson
July 1, 198	B4 —	Bruce Bochte (2) Mark Langston
April 15. 1	985 —	Phil Bradley
Indv 1 109	R5	Spike Owen
May 2, 198 Aug. 1, 19	58 — 88 —	Alvin Davis Harold Reynolds
Sept. 12, 1	1988 —	Mike Moore
Aug. 1, 19 Sept. 12, 1 Sept. 19, 1 April 24, 1 April 16, 1	988 —	Mark Langston (2)
April 24, 1	989 — aan —	Ken Griffey Jr. Ken Griffey Jr.
		Brian Holman
May 28, 19 Sept. 3, 19 May 6, 199 July 8, 199	990 —	Randy Johnson
Sept. 3, 19	190 — 91 —	Ken Griffey Sr. Harold Reynolds
July 8, 199	91 —	Edgar Martinez
Aug. 12, 1	991 —	Ken Griffey Jr.
Aug. 17, 11 April 25, 1	992 — 993 —	Edgar Martinez Chris Bosio
July 25, 19	993 —	Ken Griffey Jr.
Aug. 12, 14 Aug. 17, 14 April 25, 1 July 25, 19 May 30, 19	994 —	Randy Johnson Edgar Martinez
June 25, 1 July 9, 199		Tino Martinez
July 30, 19	995 —	Mike Blowers
Sept. 17, 1	995 —	Jay Buhner
Sept. 24, 1	1995 — 1996 —	Randy Johnson Ken Griffey Jr.
June 16, 1	996 —	Edgar Martinez
Aug. 25, 1	996 —	Alex Rodriguez
July 30, 19 Sept. 17, 1 Sept. 24, 1 May 26, 11 June 16, 1 Aug. 25, 1 Sept. 3, 19 April 8, 19 May 27, 19 June 9, 19 Sept. 5, 19 April 5, 19 May 10, 19	97 —	Alex Rodriguez Ken Griffey Jr.
May 27, 19	997 —	Joey Cora
June 9, 19	197 —	Randy Johnson (3)
April 5 19	98 —	Ken Griffey Jr. David Segui
May 10, 19	998 —	Ken Griffey Jr.

June 28, 1998 — Alex Rodriguez

July 5, 1998 —

Sept. 5, 1999 —

Ken Griffey Jr. (9)

Edgar Martinez

April 17, 2000 — May 22, 2000 — April 30, 2001 — Aug. 20, 2001 — May 6, 2002 — Aug. 5, 2002 — Aug. 8, 2004 — May 7, 2006 — Sept. 24, 2006 — Sept. 24, 2006 — Aug. 12, 2007 — April 13, 2008 — Sept. 26, 2010 — June 3, 2012 — Aug. 20, 2012 — July 21, 2013 — April 27, 2014 — June 8, 2014 — June 8, 2014 —	Alex Rodriguez (4) Edgar Martinez Kazuhiro Sasaki Mike Cameron (2) Edgar Martinez (7) Ichiro Suzuki Joel Pineiro Ichiro Suzuki Raul Ibañez Raul Ibañez Raul Ibañez Raul Ibañez (3) Ichiro Suzuki (3) Justin Smoak Felix Hernandez Erad Miller Kyle Seager Felix Hernandez (2) Kyle Seager (2)
	Kyle Seager
June 8, 2014 —	
June 29, 2014 —	Kyle Seager (2)
April 20, 2015 —	Nelson Cruz
May 18, 2015 —	Brad Miller (2)
Aug. 17, 2015 —	Hisashi lwakuma
May 9, 2016 —	Robinson Canó
Player of the Mont	
luna 1070	Dan Moyor

Player of the Monti	n:
June 1979 —	Dan Meyer
April 1990 —	Ken Griffey Jr.
July 1992 —	Edgar Martinez
August 1992 —	Edgar Martinez
June 1995 —	Edgar Martinez
August 1996 —	Alex Rodriguez
April 1997 —	Ken Griffey Jr. (2)
May 2000 —	Edgar Martinez
May 2003 —	Edgar Martinez (5
August 2004 —	Ichiro Suzuki
April 2015 —	Nelson Cruz

Pitcher of the Mor	ıth:
June 1982 —	Jim Beattie
August 1987 —	Mark Langston
September 1988 -	
June 1990 —	Randy Johnson
July 1991 —	Bill Krueger
September 1995 —	
June 1997 —	Randy Johnson (2
September 1997 —	- Jeff Fassero
June 2003 —	Freddy Garcia
June 2007 —	J.J. Putz

```
June 2009 —
                 Felix Hernandez
July 2009 —
                 Jarrod Washburn
September 2009 — Felix Hernandez
June 2010 —
                 Cliff Lee
July 2012 —
                 Jason Vargas
August 2012 —
                 Felix Hernandez
June 2014 —
                 Felix Hernandez (4)
```

Rookie of the Month:				
April 2001 —	Ichiro Suzuki			
May 2001 —	Ichiro Suzuki			
August 2001 —	Ichiro Suzuki			
September 2001 —	· Ichiro Suzuki (4)			
August 2003 —	Rafael Soriano			
April 2011 —	Michael Pineda			
August 2011 —	Mike Carp			

#### **NEGRO LEAGUE BASEBALL MUSEUM** AWARDS

Andrew "Rube" Foster Award (Executive of the Year): 2001 — Pat Gillick 2009 — Jack Zduriencik

C.I. Taylor Legacy Award (Manager of the Year): 2001 — Lou Piniella

**Buck Leonard Legacy Award** 

(AL Batting Title): 2001 — Tchiro Suzuki 2004 — Ichiro Suzuki

James "Cool Papa" Bell Award (AL Stolen Base Title): 2001 — Ichiro Suzuki

**Larry Doby Legend Award** (AL Rookie of the Year): 2001 — Ichiro Suzuki

#### **COMMUNITY SERVICE AWARDS Hutch Award:**

2003 — Jamie Moyer 2014 — Raul Ibañez

**Roberto Clemente Award:** 1991 — Harold Reynolds

2003 — Jamie Moyer 2004 — Edgar Martinez



Lou Piniella was the 1995 & 2001 AL Manager of the Year.

# **MARINERS RECORDS (1977-2016) BATTING RECORDS**

### CLUB — SEASON HIGHEST BATTING AVERAGE - .288 in 2001 (162 games)

```
LOWEST BATTING AVERAGE — .233 in 2011 (162 games)
MOST PLAYERS BATTING .300 OR OVER, 50 OR MORE
   GAMES — 4 in 1997, 2001
HIGHEST SLUGGING PCT — .485 in 1997 (162 games) LOWEST SLUGGING PCT — .339 in 2010 (162 games)
MOST AT-BATS — 5,722 in 2004 (162 games)
FEWEST AT-BATS — 5,336 in 1983 (162 games)
MOST RUNS — 993 in 1996 (161 games)
MOST RUNS, AT HOME — 473 in 1996 (81 games)
MOST RUNS, ON ROAD — 520 in 1996 (80 games)
MOST RUNS, AGAINST ONE CLUB — 140 vs. TEX. 20
   games, 2001 (70 at home, 70 at TEX)
MOST RUNS, ONE MONTH — 191 in May 1999 (27 games)
FEWEST RUNS — 513 in 2010 (162 games)
MOST HITS — 1,637 in 2001 (162 games)
FEWEST HITS — 1,263 in 2011 (162 games)
MOST PLAYERS, 100 OR MORE HITS — 9 in 2001
FEWEST PLAYERS, 100 OR MORE HITS — 3 in 1980, 1983
   & 2014)
MOST PLAYERS, 200 OR MORE HITS - 2 in 2001
MOST SINGLES — 1,170 in 2007 (162 games)
FEWEST SINGLES - 864 in 2013 (162 games)
MOST DOUBLES - 343 in 1996 (161 games)
FEWEST DOUBLES — 211 in 1980 (163 games)
MOST TRIPLES — 52 in 1979 (162 games)
FEWEST TRIPLES - 16 in 2010 (162 games)
MOST HOME RUNS — 264 in 1997 (162 games)
MOST HOME RUNS, AT HOME BY MARINERS — 131 in
   1997 (81 games)
MOST HOME RUNS, AT HOME BY OPPONENTS — 118 in
   2016 (81 games)
MOST HOME RUNS, AT KINGDOME — 237 in 1996 (81 G)
MOST HOME RUNS, AT SAFECO — 234 in 2016 (81 games)
MOST HOME RUNS, ON ROAD — 133 in 1997 (81 games)
MOST HOME RUNS, MONTH — 58 in May 1999 (27 games)
MOST CONSECUTIVE GAMES, ONE OR MORE HOME RUNS
     23, 6/20-7/19/13 (41 home runs)
MOST TIMES. TWO OR MORE HOME RUNS BY ONE PLAYER.
   GAME - 23 in 1996 (161 games)
MOST TIMES, THREE OR MORE HOME RUNS BY ONE
   PLAYER, GAME — 3 in 1996 (161 games)
MOST TIMES. FIVE OR MORE HOME RUNS. GAME — 5 in
   1999 (162 games)
MOST GRAND SLAMS — 11 in 1996 & 2000
MOST HOME RUNS, PH - 5 in 1994, 1996 & 2015
MOST PLAYERS, 10 OR MORE HOME RUNS - 9 in 1988
   (161 games), 1997 (162 games), 2013 (162), 2015 (162
   games), 2016 (162 games)
MOST PLAYERS, 20 OR MORE HOME RUNS — 6 in 1997
   (162 games)
MOST PLAYERS, 30 OR MORE HOME RUNS — 3 in 1996
   (161 games), 1997 (162 games), 2016 (162 games)
MOST PLAYERS, 40 OR MORE HOME RUNS — 2 in 1996
   (161 games), 1997 (162 games), 1998 (161 games),
   1999 (162 games)
```

MOST HOME RUNS BY TWO PLAYERS — 98 in 1998 (Ken

MOST HOME RUNS BY THREE PLAYERS — 129 in 1996

MOST HOME RUNS VS. ONE CLUB — 32, vs. TEX in 2001

Griffey Jr. 56. Alex Rodriguez 42) (161 games)

(Ken Griffey Jr. - 49, Jay Buhner - 44,

FEWEST HOME RUNS - 97 in 1978 (160 games)

MOST TOTAL BASES - 2,741 in 1996 (161 games)

FEWEST TOTAL BASES — 1,836 in 2010 (162 games)

MOST EXTRA-BASE HITS — 607 in 1996 (161 games); 343

Alex Rodriguez - 36) (161 games)

doubles, 19 triples, 245 home runs

FEWEST EXTRA-BASE HITS — 344 in 2010 (162 games); 227 doubles, 16 triples, 101 home runs MOST RBI — 954 in 1996 (161 games) FEWEST RBI — 485 in 2010 (162 games) MOST PLAYERS, 100 OR MORE RBI — 4 in 1996 (161 G) MOST WALKS - 775 in 2000 (162 games) MOST INTENTIONAL WALKS — 73 in 1993 (162 games) FEWEST WALKS — 389 in 2007 (162 games) FEWEST INTENTIONAL WALKS — 19 in 1987 (162 games) MOST STRIKEOUTS — 1,353 in 2013 (162 games) FEWEST STRIKEOUTS — 702 in 1978 (160 games) MOST SACRIFICE HITS — 106 in 1980 (163 games) FEWEST SACRIFICE HITS — 24 in 2016 (162 games) MOST SACRIFICE FLIES — 72 in 2002 (162 games) FEWEST SACRIFICE FLIES — 28 in 2013 (162 games) MOST HIT BY PITCH — 75 in 1996 (161 games) FEWEST HIT BY PITCH — 19 in 1980 (163 games) MOST GIDP — 158 in 1979 (162 games) FEWEST GIDP — 82 in 2011 (162 games) MOST STOLEN BASES — 174 in 1987, 2001 (162 games) FEWEST STOLEN BASES — 49 in 2013 (162 games) MOST RUNNERS LEFT ON BASE — 1,257 in 2001 (162 G) FEWEST RUNNERS LEFT ON BASE - 1,008 in 2014 (162 G)

### CLUB — GAME

MOST AT-BATS (9 inn.) - 50, at MIN (6/11/96) MOST RUNS — 22, vs. DET (4/29/99) MOST RUNS, OPPONENT — 22, at BOS (8/15/15) MOST RUNS, SHUTOUT — 14, vs. CAL (8/7/87); vs. MIN (5/15/00): at BAL (9/16/00) MOST RUNS, SHUTOUT, OPP. — 15, at MIN (7/10/77) MOST RUNS, INNING — 11, vs. DET, 5th inn. (4/29/99) MOST RUNS, INNING, OPPONENT — 11, at CWS, 6th inn. (9/15/83); vs. TOR, 9th inn. (7/20/84); vs. TB, 8th inn. (5/28/00); vs. CWS, 4th inn. (4/18/00) MOST RUNS, BOTH CLUBS — 32, at BOS (22), SEA (10) on 8/15/15 MOST HITS — 24, at MIN (6/11/96); at ANA (9/22/04)

MOST HITS, OPPONENT — 26, at BOS (8/15/15) MOST HITS, INNING — 9, vs. NYY 2nd inn. (8/29/86); at MIL, 8th inn. (7/18/91); vs. TEX, 5th inn. (6/28/96) MOST HITS, BOTH CLUBS - 42, SEA (21) at BAL (21) (5/17/96)

FEWEST HITS - 0, at CAL, Langston-Witt (4/11/90); at NYY, Gooden (5/14/96); vs. CWS, Humber (4/21/12) MOST DOUBLES — 8, 6x, last: at ATL (6/20/08) MOST TRIPLES — 3, at TOR (8/30/79); vs. DET (5/31/86); vs. CWS (6/13/86); at BOS (5/13/87); at SD (6/24/05) MOST HOME RUNS - 7, vs. OAK (4/11/85); at MIL (7/31/96); at ANA (7/5/99); at CWS (5/2/02)

MOST HOMÉ RUNS, OPPONENTS — 8, vs. CLÉ (7/16/04) MOST HOME RUNS, BOTH CLUBS — 10, SEA (4) at COL (6) (6/9/99)

MOST HOME RUNS, INNING — 4, vs. OAK, 3rd inn. (9/21/96): at CWS, 1st inn, (5/2/02) MOST RUNS BATTED IN — 22, vs. DET (4/29/99) MOST TOTAL BASES — 44, at TOR (4/16/00) MOST STOLEN BASES — 6 vs. BOS (7/20/04) MOST STOLEN BASES, OPPONENT — 8, at OAK (7/29/89) MOST BASES ON BALLS - 14, vs. DET (6/15/91) MOST STRIKEOUTS — 20. at BOS (4/29/86); at LAA (9/25/12) MOST SACRIFICE HITS - 5, at MIN (8/1/78) MOST SACRIFICE FLIES — 5, 2x, last: vs. KC (4/15/08) MOST PINCH-HIT HOME RUNS — 2. vs. NYY (4/27/79) MOST PINCH-HIT HOME RUNS, INNING — 2, vs. NYY, 8th inn. (4/27/79) MOST LEFT ON BASE — 18, at SD (6/27/08)

FEWEST LEFT ON BASE - 0, 10x; last vs. CWS (4/21/12)

### **CLUB - EXTRA INNINGS**

MOST AT-BATS — 80, at BOS, 20 inn. (9/3/81) MOST RUNS — 16, at KC, 11 inn. (9/8/02) MOST RUNS, OPP — 15, at CLE, 11 inn. (8/5/01) MOST RUNS IN EXTRA INNING — 8, at KC, 11th (9/8/02) MOST RUNS IN AN EXTRA INNING, OPP. — 8, vs. TEX, 11th inning (8/8/15), vs. TEX, 11th inning (9/23/91) MOST HITS — 24, at BOS, 20 inn. (9/3/81) MOST HITS, OPPONENT — 24, vs. MIN, 11 inn. (9/29/89) MOST HITS, BOTH CLUBS — 47, at BOS (9/3/81) MOST BASES ON BALLS — 16, vs. TOR, 11 inn. (5/9/02) MOST STRIKEOUTS — 19, vs. CWS, 11 inn. (8/30/15), vs. CWS, 16 inn. (6/5/13) & vs. DET, 14 inn. (4/17/13) MOST SACRIFICE HITS — 5, at MIN, 13 inn. (7/13/80) MOST LEFT ON BASE — 22, at BOS, 20 inn. (9/3/81) MOST INN., TWO CONSECUTIVE EX-INNINGS GAMES -31, 11 inn. at BAL (9/2/81); 20 inn. at BOS (9/3/81) MOST CONSECUTIVE EXTRA-INNING — 4 (9/16-19/02) INDIVIDUAL — SEASON HIGHEST BATTING AVG - .372, Ichiro Suzuki (2004) MOST GAMES — 162, Ruppert Jones & Willie Horton (1979); Raul Ibañez (2005, '08), Ichiro (2005, '08, '10) MOST AT-BATS - 704, Ichiro Suzuki (2004) MOST PLATE APPEARANCES — 762, Ichiro Suzuki (2004) MOST RUNS — 141, Alex Rodriguez (1996) MOST HITS - 262, Ichiro Suzuki (2004) MOST MULTI-HIT GAMES — 80, Ichiro Suzuki (2004) MOST TOTAL BASES — 393, Ken Griffey Jr. (1997) MOST DOUBLES — 54, Alex Rodriguez (1996) MOST TRIPLES — 12, Ichiro Suzuki (2005) MOST HOME RUNS — 56, Ken Griffey Jr. (1997 & 1998) MOST RBI — 147, Ken Griffey Jr. (1997) LONGEST HITTING STREAK — 27, Ichiro Suzuki (2009) LONGEST HIT STREAK, START OF SEASON — 16, J. Cora (1998) MOST SACRIFICE HITS — 17, Chone Figgins (2010) MOST SACRIFICE FLIES - 13, Bret Boone (2001); Mike Cameron (2001)

MOST WALKS — 123, Edgar Martinez (1996) MOST INTENTIONAL WALKS — 27, Ichiro Suzuki (2002) MOST STRIKEOUTS - 176, Mike Cameron, (2002) FEWEST STRIKEOUTS (502 PA) - 32, Joey Cora (1996) MOST STOLEN BASES — 60, Harold Reynolds (1987) HIGHEST STOLEN BASE PCT (min. 20 SB) - 96.4 (27-for-28), James Jones (2014) MOST CONSECUTIVE STOLEN BASES — 39, Ichiro Suzuki (2006) (extended to AL record 45 in 2007) MOST HIT BY PITCH — 19, Jose Guillen (2007) HIGHEST PINCH-HIT AVERAGE (min. 15 AB) - .667 (10x15), Henry Cotto (1991) MOST PINCH HITS — 12, Larry Milbourne (1979) MOST GROUNDED INTO DP - 29, Jim Presley (1985) FEWEST GROUNDED INTO DOUBLE PLAYS (100 GAME MIN.) — 1, J. Simpson in 105 games (1982); K. Phelps in 101 games (1984); Ichiro in 146 games (2009); M.

Saunders in 100 games (2010)
MOST EXTRA-BASE HITS — 93, Ken Griffey Jr. (1997)
HIGHEST SLUGGING PCT — .674, Ken Griffey Jr. (111 G in 1994); .646 Griffey Jr. (157 G in 1997)

HIGHEST ON-BASE PCT — .479, Edgar Martinez (1995) MOST REACHED BASE ON CATCHER'S INTERFERENCE — 6, Bob Stinson (1978) MOST HR, KINGDOME — 30, Ken Griffey Jr. (1998)

MOST HOME RUNS, SAFECO — 21, Richie Sexson (2005) MOST HOME RUNS, ROAD — 29, Ken Griffey Jr. (1997) MOST GRAND SLAMS — 5, Richie Sexson (2006) MOST CONSECUTIVE GAMES HITTING HOME RUN — 8,

Ken Griffey Jr. (7/20-28/93) MOST CONSECUTIVE HITS — 9, Raul Ibañez (9/22-23/04) MOST CONSECUTIVE TIMES REACHING BASE SAFELY — 11, Ken Griffey Jr. (4/23-27/89); Raul Ibañez (9/22-23/04)

MOST CONSECUTIVE GAMES PLAYED — 396, Ichiro Suzuki (7/11/04-9/25/06)

### INDIVIDUAL — GAME

MOST HITS — 6, Raul Ibañez at ANA (9/22/04)
MOST HITS, EXTRA INNINGS — 5, J. Simpson at
CLE, (8/27/79); D. Meyer at DET (6/2/80); J.
Essian at OAK, (4/11/82, G#1); T. Martinez vs. OAK
(6/29/92); Ichiro at ANA (7/29/04); R. Winn at DET
(8/21/04); W. Bloomquist vs. TEX (9/19/06); Ichiro
vs. OAK (9/25/06); R. Canó at BOS (8/16/15)

MOST AT-BATS — 7, Joey Cora at MIN (6/11/96) MOST AT-BATS, EXTRA INNINGS — 10, Joe Simpson & Bruce Bochte, at BOS (9/3/81)

MOST RUNS — 5, Ken Griffey Jr. vs. NYY (5/24/96); Edgar Martinez vs. MIN (5/17/99); Alex Rodriguez at TOR (4/16/00); Adrian Beltre vs. TEX (9/1/08)

MOST DOUBLES — 3, 25 times; last done by Leonys Martin at LAA (9/12/16)

MOST TRIPLES — 2, 14x; last K. Seager at NYY (6/2/14) MOST HOME RUNS — 4, Mike Cameron at CWS (5/2/02); 3 HR, 11x; last by Jose Lopez at TOR (9/22/10)

MOST CONSECUTIVE HOME RUNS — 4, Mike Cameron at CWS (5/2/02); 3 HR, Gorman Thomas vs. OAK (4/11/85); Ken Griffey Jr. vs. NYY (5/24/96)

MOST HOME RUNS, OPP — 3, Doug DeCinces (CAL at SEA, 9/8/82); Dan Ford (BAL at SEA, 7/20/83); Dave Kingman (OAK at SEA, 4/16/84); Albert Belle (SEA at CLE, 12 inn., 9/6/92) Jose Canseco (SEA at TEX, 6/13/94); John Valentin (SEA at BOS, 10 inn., 6/2/95); Cal Ripken (SEA vs. BAL, 5/28/96); Tino Martinez (NYY at SEA, 4/2/97); N. Garciaparra (SEA at BOS, 5/10/99); Chris Woodward (SEA at TOR, 10 inn., 8/7/02); Victor Martinez (CLE at SEA, 7/16/04); Mark Teixeira (SEA at ATL, 6/22/08); Andre Ethier (SEA at LAD, 6/26/09)

MOST RBI — 8, A. Davis vs. TOR (5/9/86); M. Blowers vs. BOS (5/24/95); M. Cameron at NYY (8/19/01)

MOST STOLEN BASES — 4, Julio Cruz vs. CLE (5/24/83); Harold Reynolds vs. MIN (6/10/88); Henry Cotto at TEX in 10 inn., (6/23/90); Mark McLemore vs. BAL (5/30/01); Ichiro Suzuki vs. BOS (7/20/04) & vs. TEX (8/4/10)

MOST WALKS — 5, T. Martinez at TOR (4/14/93, 10 innings); A. Rodriguez vs. KC (4/23/00); R. Henderson vs. TOR (7/30/00); E. Martinez at TEX (6/24/04) (18 inn.) MOST INTENTIONAL WALKS — 3, Ichiro Suzuki vs.

TEX (9/27/05); Edgar Martinez at NYY (5/15/04)
MOST STRIKEOUTS — 5, L. Martin vs. DET (8/9/16);
K. Shoppach vs. CWS (6/5/13); B. Hall at OAK
(9/5/09); M. Olivo at ANA (7/29/04)

### **MARINERS 1-HITTERS**

Jim Beattie, 9/27/83, vs. KC
Mike Trujillo, 9/20/86, vs. KC
Mark Langston, 9/24/88, vs. TEX
Brian Holman, 4/20/90, vs. OAK
Randy Johnson, 8/14/91, vs. OAK
Randy Johnson, 5/16/93, vs. OAK
Randy Johnson, 7/16/98, vs. MIN
Gil Meche, 6/13/00, vs. KC (5.0 inn.)
Felix Hernandez, 4/11/07, at BOS
Jarrod Washburn, 7/6/09, vs. BAL
Mike Montgomery, 6/30/15 at SD
Taijuan Walker, 7/31/15 at MIN

# PITCHING RECORDS

### CLUB - SEASON

LOWEST ERA — 3.17 in 2014 (162 games) HIGHEST ERA — 5.24 in 1999 (162 games) MOST COMPLETE GAMES — 39 in 1987 (162 games) FEWEST COMPLETE GAMES — 2 in 2014 (162 G); 2016 (162 G)

MOST SHUTOUTS - 15 in 2003 (162 games) FEWEST SHUTOUTS — 1 in 1977 (162 games) CONSECUTIVE SCORELESS INN — 31.0, July 7-13, 1991 MOST SAVES — 56 in 2001 (162 games) FEWEST SAVES — 20 in 1978 (160 games) MOST HITS ALLOWED — 1,613 in 1999 (162 games) FEWEST HITS ALLOWED — 1,240 in 2014 (162 games) MOST RUNS — 905 in 1999 (162 games) FEWEST RUNS — 554 in 2014 (162 games) MOST EARNED RUNS — 834 in 1999 (162 games) FEWEST EARNED RUNS — 512 in 2014 (162 games) MOST HOME RUNS — 216 in 1996 (161 games) FEWEST HOME RUNS — 114 in 1989 (162 games) MOST HIT BATTERS - 72 in 2004 (162 games) MOST BASES ON BALLS — 684 in 1999 (162 games) FEWEST BASES ON BALLS — 436 in 2011 (162 G) MOST STRIKEOUTS — 1,318 in 2016 (162 games) FEWEST STRIKEOUTS — 630 in 1978 (160 games) MOST WILD PITCHES — 82 in 1991 (162 games) FEWEST WILD PITCHES - 31 in 1978 (160 games) and 1980 (163 games)

MOST BALKS — 55 in 1988 (161 games)

### CLUB — GAME

MOST WALKS — 15, at MIL (7/17/91)
MOST STRIKEOUTS — 21, vs. CLE, 12 inn. (9/28/86), vs. CWS, 12 inn. (3/31/96), vs. DET, 14 inn (4/17/13)
MOST WILD PITCHES — 4, vs. CWS (9/29/84), vs. BAL (4/9/93), vs. MIN (8/17/08), vs. TB (4/22/09), at MIN (9/21/11)

MOST BALKS — 4, vs. DET (7/18/88)

### INDIVIDUAL - SEASON

MOST WINS — 21, Jamie Moyer (2003)
MOST LOSSES — 19, Matt Young (1985); Mike Moore (1987)
HIGHEST WINNING % — .900, Randy Johnson (1995)
MOST CONSECUTIVE WINS — 16, Randy Johnson
(8/11/95-5/2/97)

MOST CONSECUTIVÉ WINS, ONE SEASON — 10, Paul Abbott (5/28-8/6/01); Jamie Moyer (7/23-9/24/01) MOST CONSECUTIVE WINS, START OF SEASON, STARTER

— 8, Aaron Sele (2001)

MOST CONSECUTIVE WINS, START OF SESAON,
RELIEVER — 8, Arthur Rhodes (2001)

MOST CONSECUTIVE WINS, RELIEVER — 10, Arthur Rhodes (10/1/00-4/9/02)

MOST CONSECUTIVE LOSSES — 16, Mike Parrott (1980)
MOST GAMES — 78, Ed Vande Berg (1982)

MOST GAMES STARTED — 37, Mike Moore (1986) MOST RELIEF APPEARANCES — 78, Ed Vande Berg (1982)

MOST COMPLETE GAMES — 14, Mike Moore (1985); Mark Langston (1987)

MOST SHUTOUTS WON — 5, Felix Hernandez (2012) MOST SHUTOUTS LOST — 6, Jamie Moyer (2006)

MOST 1-0 SHUTOUTS WON — 4, Felix Hernandez (2012) MOST GAMES FINISHED — 65, J.J. Putz (2007)

MOST SAVES — 48, Fernando Rodney (2014)

MOST CONSECUTIVE SAVES — 31, J.J. Putz (9/30-06-7/20/07)

MOST INNINGS — 272.0, Mark Langston (1987) MOST BATTERS FACING PITCHER — 1,152, Mark Langston (1987) MOST RUNS - 145, Mike Moore (1987) MOST EARNED RUNS — 129. Mark Langston (1986) MOST HITS - 279. Mike Moore (1986) MOST BASES ON BALLS - 152, R. Johnson (1991) MOST INTENTIONAL BASES ON BALLS - 16, Mike Parrott (1979), Shane Rawley (1980) MOST STRIKEOUTS — 308, Randy Johnson (1993) MOST STRIKEOUTS, RELIEVER — 111, Bill Caudill (1982) MOST HIT BATTERS — 18. Randy Johnson (1992) MOST WILD PITCHES - 18, Felix Hernandez (2014) MOST BALKS - 11, Rod Scurry (1988) MOST HOME RUNS ALLOWED — 44, Jamie Moyer (2004) LOWEST ERA (STARTER) - 2.14, Felix Hernandez (2014)LOWEST ERA (RELIEVER) — 1.38, J.J. Putz (2007) MOST CONSECUTIVE HITLESS INNINGS — 13.1. John Montague (7/22-30/77) MOST CONSECUTIVE BATTERS RETIRED — 33. John Montague (7/22-30/77) MOST CONSECUTIVE SHUTOUT INNINGS (STARTER) — 34.1, Mark Langston (9/14-29/88) MOST CONSECUTIVE SHUTOUT INNINGS (RELIEVER) — 28.2, Shigetoshi Hasegawa (6/1-8/22/03) MOST CONSECUTIVE SHUTOUT INNINGS (START OF CAREER) — 19.1. Carson Smith (9/1/14-5/3/15) MOST CONSECUTIVE SHUTOUT APPEARANCES (START OF CAREER) — 20, Carson Smith (9/1/14-4/30/15) MOST CONSECUTIVE INNINGS. ALLOWING NO HOME RUNS - 86, Shane Rawley (1978-79) MOST CONSECUTIVE GAME APPEARANCES - 7, Ed

# INDIVIDUAL - GAME

Vande Berg (4/5-4/13/84)

MOST INNINGS — 11, Mike Moore, vs. CAL (8/14/85, G#1)
FEWEST HITS — 0, Randy Johnson vs. DET (6/2/90);
Chris Bosio vs. BOS (4/22/93); Felix Hernandez vs.
TB (8/15/12); Hisashi Iwakuma vs. BAL (8/12/15)
MOST HITS — 15, Greg Hibbard at OAK (5/24/94)
MOST EARNED RUNS — 11, Jamie Moyer at CWS (8/9/00); Ryan Rowland-Smith at CWS (7/27/10)
MOST HOME RUNS — 5, CWS vs. Mark Langston

(4/19/88): BOS vs. Jamie Mover (7/21/06): ARI vs.

Jason Vargas (6/20/12)
MOST WALKS — 11, Rick Jones at TEX (6/18/77)
MOST STRIKEOUTS — 19, Randy Johnson vs. OAK

(6/24/97) & vs. CWS (8/8/97) MOST CONSECUTIVE STRIKEOUTS — 7, Mark Langston vs. TEX (6/15/84)

MOST WILD PITCHES — 4, R.A. Dickey vs. MIN (8/17/08) MOST BALKS — 4, Gene Walter vs. DET (7/18/88)

# ALL-TIME SAFECO FIELD HOME RUN LEADERS

Raul Ibañez 83 Bret Boone 62 Adrian Beltre 55 Richie Sexson 55 **Edgar Martinez** 54 Ichiro Suzuki 53 **Kyle Seager** 47 **Nelson Cruz** 43 John Olerud 42 Robinson Canó 41 Alex Rodriguez 40 Jose Lopez 38 Mike Cameron 30

# **GENERAL RECORDS**

### CLUB - SEASON

MOST WINS, SEASON - 116, 2001 (MLB Record)

MOST WINS, HOME - 57, 2001 MOST WINS, ROAD - 59, 2001

MOST LOSSES, SEASON — 104, 1978  $\begin{array}{l} {\rm MOST\ LOSSES,\ HOME --52,\ 1977} \\ {\rm MOST\ LOSSES,\ ROAD --58,\ 1980} \end{array}$ 

MOST CONSECUTIVE WINS - 15, (5/23-6/8/01) MOST CONSECUTIVE LOSSES — 17, (7/6-26/11)

MOST CONSECUTIVE WINS, HOME — 11, (5/20-6/8/01) MOST CONSECUTIVE LOSSES, HOME — 11, (8/16-9/10/89)

MOST CONSECUTIVE WINS, ROAD - 13, (5/15-6/5/05) MOST CONSECUTIVE LOSSES, ROAD — 15, (6/22-7/28/04)

MOST CONSECUTIVE SERIES WON — 29, (8/00-9/23/01)

MOST SHUTOUTS WON — 15 in 2003

MOST 1-0 GAMES - Overall: 9 in 2012 (6-3); Won: 6 in 2012; Lost: 5 in 2014

MOST SERIES SWEPT - 16, 2001

BEST HOMESTANDS — 6-0 (4/9-14/85); 6-0 (4/15-21/91); 11-1 (5/29-6/10/01); 8-1 (8/13-22/12); 8-1 (8/6-14/14); 7-1 (9/18-27/95)

MOST WINS, HOMESTAND — 11 (5/29-6/10/01) BEST TRIPS — 10-0 (4/8-17/02); 6-0 (9/15-20/00); 6-0 (9/9-9/14/16); 11-1 (5/27-6/8/03); 6-2 (6/4-13/82); 6-2 (5/5-13/87); 4-1 (6/29-7/4/82); 7-2 (4/6-4/15/01); 5-1 (4/24-4/29/01); 5-1 (5/8-5/13/01); 5-1 (5/22-

5/28/01); 5-1 (7/18-7/23/01); 5-1 (5/17-5/22/16) WORST TRIP — 0-11 (8/10-20/06); 0-11 (9/11-21/08) LONGEST TRIP — 20 games (7/21-8/11/94)

MOST ONE-RUN GAMES — 60 in 2016 (30-30)

MOST ONE-RUN WINS - 35 in 2009 MOST ONE-RUN LOSSES - 31 in 1978

BEST RECORD IN ONE-RUN GAMES - 26-12 in 2001 MOST WINS VS. ONE CLUB - 15, vs. ANA (2001); vs. TEX (2001) MOST CONSECUTIVE WINS VS. ONE CLUB — 10, vs. KC

(6/14-9/24/85); vs. BAL (6/22/00-5/31/01) MOST LOSSES VS. ONE CLUB — 17, vs. OAK (2006) MOST CONSECUTIVE LOSSES VS. ONE CLUB - 15, vs.

BOS (1978); vs. OAK (2006) MOST PLAYERS USED, SEASON — 54 in 2016 FEWEST PLAYERS USED, SEASON — 34 in 1978 MOST PITCHERS USED, SEASON - 32 in 2016

MOST ROOKIES USED, SEASON - 19 in 2006

CLUB — GAME

LARGEST WINNING MARGIN - 17, SEA (19) vs. TEX (2) (5/20/94)

LARGEST LOSING MARGIN — 17, SEA (3) at DET (20) (4/17/93)

LARGEST MARGIN OF COMEBACK-10 runs, 6/2/16 at SD (12-2 deficit, won 16-13)

OLDEST MARINERS PLAYER — Gaylord Perry, 44 years, 9 months & 7 days on 6/22/83

YOUNGEST MARINERS PLAYER — Edwin Nunez. 18 years. 10 months & 11 days on 4/7/82

YOUNGEST MARINERS BATTERY — Pitcher Edwin Nunez (19 yrs.) & catcher Orlando Mercado (20 yrs.) on 9/19/82

OLDEST MARINERS BATTERY — Pitcher Jamie Moyer (42 yrs.) and catcher Pat Borders (42 yrs.) on 7/27/05

#### 9-INNING GAME

MOST POSITION PLAYERS USED — 19, vs. CWS (9/18/80) MOST PITCHERS USED — 9, at TOR (9/25/14) EXTRA-INNING GAME

MOST PITCHERS USED — 11. at TEX (9/25/92)

# CLUB — LENGTH OF **GAME**

LONGEST GAME, INNINGS -Home, 19, vs. BOS (8/1/00);

Road, 20, at BOS (8/3-4/81); at CAL (4/13-14/82)

LONGEST GAME, TIME, 9-INNINGS -Home, 4:26 vs. KC (4/15/08) Road, 4:20 at Bal. (5/17/96)

LONGEST GAME, TIME, EXTRA-INNINGS -Home, 5:34 vs. BOS, 19 inn. (8/1/00) Road, 6:06 at CAL, 20 inn. (4/13-14/82)

SHORTEST GAME, TIME -

Home, 1:40 vs. TOR (7/16/80) Road, 1:39 at CWS (4/16/05)

MOST CONSECUTIVE EXTRA INNING GAMES — 4. (9/16-19/02)

111001 1100	THEO OOLD,	0010011	10 111 2				
				HOME	RUN	NO	ΓES
IN THE KII YEAR	NGDOME SEA	OPP	TOTAL	M's SEASON TOTAL		IN SAFI YEAR	ECO FIEI
1977	75	103	178	133	_	1999‡‡	
1978	58	93	151	97		2000	
1979	88	94	*182	132		2001	
1980	74	99	*173	104		2002	
1981#	52	53	*105	89		2003	
1982	78	104	182	130		2004%	
1983	64	80	144	111		2005	
1984	68	82	150	129		2006	
1985	92	74	166	171		2007	
1986	97	99	196	158		2008	
1987	103	115	218	161		2009	
1988	97	82	*179	148		2010	
1989	68	67	135	134		2011\$	
1990	49	60	109	107		2012	
1991	69	69	138	126		2013	
1992	78	63	141	149		2014	
1993	74	66	140	161		2015	
1994+	63	44	107	153		2016	
1995^	101	73	174	182		Total	1
1996	121	116	237	245			
1997	142	102	244	*264		* Most	in Major
1998	117	101	218	234		games	‡‡39 g
1999‡	75	59	134	*244		3	3
Total	1892	1901	3793	3468			

IN SAFECO	FIELD			M's SEASON
YEAR	SEA	OPP	TOTAL	TOTAL
1999‡‡	47	46	93	244*
2000	92	72	164	198
2001	79	68	147	169
2002	64	82	146	152
2003	69	89	158	139
2004%	71	108	179	136
2005	63	78	141	130
2006	81	86	167	172
2007	77	75	152	153
2008	59	76	135	124
2009	76	80	156	160
2010	35	69	104	101
2011\$	57	77	134	109
2012	56	60	116	149
2013	88	82	170	188
2014	73	67	140	136
2015	90	90	180	198
2016	116	118	234	223
Total	1,293	1,423	2,716	2,881

\* Most in Major Leagues #110 games #42 games +112 games ##39 games ^145 games %82 games \$84 games

# FIELDING RECORDS

### CLUB — SEASON

HIGHEST FIELDING PERCENTAGE - .989 in 2003 LOWEST FIELDING PERCENTAGE - .975 in 1986 MOST CONSECUTIVE ERRORLESS GAMES -

12 (7/4-20/12) MOST ERRORS — 156 in 1986 FEWEST ERRORS - 65 in 2003 MOST DOUBLE PLAYS -192 in 1986 FEWEST DOUBLE PLAYS — 134 in 2002 MOST TRIPLE PLAYS - 2 in 1991 MOST PASSED BALLS - 24 in 1991 FEWEST PASSED BALLS — 3 in 1997 MOST PUTOUTS — 4,429 in 1982 FEWEST PUTOUTS - 4.255 in 1983 MOST ASSISTS - 1,930 in 1980 FEWEST ASSISTS - 1,451 in 2003 MOST CHANCES ACCEPTED - 6,451 in 1980

FEWEST CHANCES ACCEPTED — 5.839 in 2003

### CLUB — GAME

MOST DOUBLE PLAYS - 5, at CAL (5/1/80); at BOS, X-inn,

MOST DOUBLE PLAYS, OPP. — 5, vs. MIN (4/13/79); at NYY (8/20/88); vs. OAK (4/21/04); vs. HOU (7/17/16) MOST TRIPLE PLAYS — 1. vs. KC (4/22/77): at CLE (5/31/80); vs. TEX (5/22/81); vs. MIL (5/13/86); at OAK

(8/12/86); at TEX (6/1/91); at TOR (9/10/91); vs. BAL (8/30/92): vs. TOR (7/13/95): vs. OAK (8/9/10)

MOST TRIPLE PLAYS, OPP. — 1, at CAL (7/14/77); vs. CWS (6/15/86); at DET (7/3/92, game 2); at BOS (7/8/94, unassisted); at DET (8/1/01); at TEX (4/14/02)

MOST ERRORS — 7, at MIL (6/25/78)

MOST ERRORS, OPP. — 5, 11x, last: at OAK (4/1/11); X-inn - 6, vs. MIN (9/29/89 in 11 inn.)

MOST PASSED BALLS — 3, 2x - at TEX (10/4/80, J. Narron); vs. TB (8/10/08, J. Clement)

# INDIVIDUAL — SEASON

First baseman	.999	David Segui (1998)
		Casey Kotchman (2010)
Second baseman	.996	Robinson Canó (2016)
Third baseman	.981	Kyle Seager (2014)
Shortstop	.989	Omar Vizquel (1992)
Outfielder	1.000	Franklin Gutierrez (2010)
Catcher	.999	Dan Wilson (2001)
Pitcher	1.000	25 times; last:
		Hisashi lwakuma (2016)

MOST OUTFIELD ASSISTS — 17, Dave Henderson (1983)

# INDIVIDUAL — GAME

#### **PITCHERS**

Putouts - 5, 2x, last by Felix Hernandez (6/18/11) Assists — 7, Mike Parrott (4/9/80) Errors — 2, 21x, last by James Paxton (8/30/16) Double Plays — 3. Tim Belcher (9/1/95)

#### CATCHERS

Putouts — 20. Dan Wilson (8/8/97): X-inn — 21. Dan Wilson (3/31/96)

Assists — 4, 11x, last by Miguel Olivo (9/21/11); X-inn — 4. 2x. last by Miguel Olivo (7/5/11) Errors - 2, 13x, last by Miguel Olivo (4/29/12)

Double Plays — 2, 12x, last by Mike Zunino (6/22/15); X-Inn — 2. 3x. last by Humberto Quintero (7/31/13)

#### FIRST BASE

Putouts - 21, Alvin Davis (5/28/88); X-inn — 22, Alvin Davis (9/9/85)

Assists - 5, 5x, last by Justin Smoak (6/18/11);

X-inn— 6, David Segui (7/30/98)

Errors — 2, 15x, last by Logan Morrison (8/30/15) Double Plays — 5. Bruce Bochte (5/1/80): X-inn — 5, Bruce Bochte (9/3/81)

### SECOND BASE

Putouts — 8, 6x, last by Joey Cora (7/23/95); X-inn — 11, Julio Cruz (9/3/81) Assists — 12, Harold Reynolds (8/27/86) Errors — 3, Joey Cora (6/6/98) Double Plays — 4, 20x, last by Robinson Canó (4/14/14); X-inn — 5. Julio Cruz (9/3/81)

#### THIRD BASE

Putouts - 6, 3x, last by Adrian Beltre (4/12/06) Assists — 9, 2x, last by Kyle Seager (8/31/15) Errors — 4, Edgar Martinez (5/6/90) Double Plays — 3, 4x, last by Kyle Seager (5/3/13) X-inn — 3, Willie Bloomquist (4/11/04)

#### SHORTSTOP

Putouts — 8, Carlos Guillen (4/18/03); X-inn — 9, Mike Morse (6/16/05) Assists — 11, Yuniesky Betancourt (5/28/07); X-inn — 11, Spike Owen (5/11/84) Errors — 3, 5x, last by Jack Wilson (5/4/10) Double Plays — 4, 13x, last: Brad Miller (7/2/13)

### LEFT FIELD

Putouts — 10, Trayvon Robinson (8/20/12) X-inn — 8, Randy Winn (4/17/03) Assists — 3, Ron Roenicke (8/13/83) Errors — 2, Mackey Sasser (6/13/93) Double Plays - 1, 69x, last by Norichika Aoki (9/18/16) X-inn — 1, 6x, last by Michael Saunders (5/18/10)

#### **CENTER FIELD**

Putouts - 11, Ken Griffey Jr. (6/12/96) X-inn — 12, Ruppert Jones (5/16/78) Assists — 2, 16x, last by Leonys Martin (8/17/16); X-inn — 2, 2x, last by Ken Griffey Jr. (6/14/94) Errors — 2, 5x, last by Abraham Almonte (5/2/14) Dbl. Plays — 1, 95x, last by Leonys Martin (8/17/16); X-inn — 1, 12x, last by Michael Saunders (6/5/13)

### RIGHT FIELD

Putouts — 10, Ichiro Suzuki (5/2/12); X-inn — 9, 2x, last by Ichiro Suzuki (7/15/06) Assists - 2, 20x, last by Mike Morse (4/5/08); X-inn — 2, 3x, last by Ichiro Suzuki (5/4/04) Errors — 3, Dave Cochrane (6/22/92) Double Plays — 1, 95x, last by Seth Smith (9/30/16); X-inn — 2, Jay Buhner (7/6/92)

### **MARINER ROOKIES WITH 10** WINS IN A SEASON

WII TO III I	A OLAO	<b>714</b>
PLAYER	YEAR	RECORD
Mark Langston	1984	17-10
Dave Fleming	1992	17-10
Freddy Garcia	1999	17-8
Rich DeLucia	1991	12-13
Matt Young	1983	11-15
John Halama	1999	11-10
Roenis Elias	2014	10-12

# **ROOKIE RECORDS**

### INDIVIDUAL - SEASON

# BATTING (Min. 100 games)

HIGHEST AVERAGE — .350, Ichiro Suzuki (2001)
MOST GAMES — 160, Ruppert Jones (1977)
MOST AT-BATS — 692, Ichiro Suzuki (2001)
MOST BUNS — 127, Ichiro Suzuki (2001)
MOST HITS — 242, Ichiro Suzuki (2001)
MOST TOTAL BASES — 316, Ichiro Suzuki (2001)
MOST TOTAL BASES — 34, Alvin Davis (1984); Ichiro (2001)
MOST TRIPLES — 8, Ruppert Jones (1977); Ichiro (2001)
MOST TRIPLES — 8, Ruppert Jones (1977); Ichiro (2001)
MOST RUNS BATTED IN — 116, Alvin Davis (1984)
MOST STOLEN BASES — 56, Ichiro Suzuki (2001)
MOST BASES ON BALLS — 97, Alvin Davis (1984)
MOST STRIKEOUTS — 157, Danny Tartabull (1986)
HIGHEST SLUGGING PCT — .497, Alvin Davis (1984)
HIGHEST ON-BASE PCT — .391, Alvin Davis (1984)
LONGEST HITTING STREAK — 23, Ichiro Suzuki (2001)

# PITCHING — STARTERS (Min. 200.0 IP)

LOWEST ERA — 3.27, Matt Young (1983) MOST GAMES WON — 17, Mark Langston (1984); Dave Fleming (1992); Freddy Garcia (1999) MOST GAMES LOST — 15, Matt Young (1983) MOST GAMES STARTED — 33, Mark Langston (1984); Dave Fleming (1992); Freddy Garcia (1999)
MOST COMPLETE GAMES — 7, Dave Fleming (1992)
MOST SHUTOUTS — 4, Dave Fleming (1992)
MOST INNINGS PITCHED — 228.1, Dave Fleming (1992)
MOST HITS ALLOWED — 225, Dave Fleming (1992)
FEWEST HITS ALLOWED — 178, Matt Young (1983)
MOST EARNED RUNS — 103, Rich DeLucia (1991)
FEWEST EARNED RUNS — 74, Matt Young (1983)
MOST BASES ON BALLS — 118, Mark Langston (1984)
FEWEST BASES ON BALLS — 60, Dave Fleming (1992)
MOST STRIKEOUTS — 204, Mark Langston (1984)

# PITCHING — RELIEVERS (Min. 40 Apps.)

LOWEST ERA — 1.53, Rafael Soriano (2003)
MOST GAMES WON — 9, Ed Vande Berg (1982); Bill Risley (1994 in 37 apps.)
MOST GAMES — 78, Ed Vande Berg (1982)
MOST SAVES — 37, Kazuhiro Sasaki (2000)
MOST INNINGS PITCHED — 98.2 (114.1 overall), Enrique

MOST HITS ALLÓWED — 104, Shane Rawley (1978)
FEWEST HITS ALLOWED — 30, Rafael Soriano (2003)
MOST EARNED RUNS — 43, Shane Rawley (1978)
FEWEST EARNED RUNS — 9, Rafael Soriano (2003)
MOST BASES ON BALLS — 50, Brandon Morrow (2007)
FEWEST BASES ON BALLS — 9, Shawn Kelley (2009)
MOST STRIKEOUTS — 92, Enrique Romo (1977) & Carson
Smith (2015)

### MARINERS INSIDE-THE-PARK HOME RUNS

Romo (1977)

Player	Location	Date
Ruppert Jones	vs. New York	August 6, 1977 off Sparky Lyle
Julio Cruz	vs. Chicago	June 26, 1978 off Ron Schueler
Ruppert Jones	vs. Kansas City	May 16, 1979 off Steve Busby
Ruppert Jones	vs. Texas	May 19, 1979 off Ferguson Jenkins
Mario Mendoza	vs. Milwaukee	June 22, 1979 off Jim Slaton
Dan Meyer	vs. Baltimore	August 25, 1980 off Dave Ford
Julio Cruz	vs. California	August 8, 1982 off Steve Renko
Dave Henderson	vs. Oakland	August 2, 1983 off Bill Krueger
Dave Henderson	at Kansas City	Sept. 5, 1983 off Keith Creel
Steve Henderson	at Kansas City	June 6, 1984 off Charlie Liebrandt
Domingo Ramos	vs. Chicago	June 15, 1987 off Jim Winn
Mickey Brantley	vs. Oakland	August 12, 1987 off Gene Nelson
Ken Griffey Jr.	vs. New York	May 21, 1989 off Clay Parker
Mike Kingery	vs. Oakland	August 4, 1989 off Dave Stewart
Ken Griffey Jr.	at Kansas City	June 20, 1990 off Kevin Appier
Henry Cotto	vs. Baltimore	May 11, 1991 off Jose Mesa
Marc Newfield	at Chicago	June 21, 1995 off Brian Keyser
Dan Wilson	vs. Detroit	Sept. 10, 1997 off Justin Thompson
Dan Wilson	vs. Detroit	May 3, 1998 off Frank Castillo (GSHR)
Randy Winn	at Anaheim	Sept. 22, 2003 off Gary Glover
Adrian Beltre	vs. Boston	July 23, 2006 off Mike Timlin
Willie Bloomquist	at Houston	June 25, 2007 off Wandy Rodriguez
22 total: 1 in Safeco	Field, 15 in the King	dome, 6 on the road

\*Al Cowens had an apparent inside-the-park homer on June 17, 1983 at Kansas City, but was called out for missing second base.

# **OPENING GAME LINEUPS**

April 6,	197	7		April 9,	19	81		April 9,	198	35		April 3,	198	9	
California Mariners WP-Tanana LP-Segui Att57,762 Dave Collins Jose Baez Steve Braun Lee Stanton Bill Stein Dan Meyer Ruppert Jones Bob Stinson Craig Reynolds Diego Segui	R 7 0	H 9 9	DH 2B LF RF 3B 1B CF C SS RHP	California Mariners WP-Zahn LP-Abbott Att33,317 Julio Cruz Dave Henderson Bruce Bochte Richie Zisk Jeff Burroughs Tom Paciorek Dave Edler Jim Anderson Terry Bulling Glenn Abbott	R 6 2	H 7 6	E 0 1 2B CF 1B DH RF LF 3B SS C	Oakland Mariners WP-Moore LP-Codiroli Att37,161 Jack Perconte Phil Bradley Alvin Davis Gorman Thomas Dave Henderson Al Cowens Jim Presley Bob Kearney Spike Owen Mike Moore	R 3 6	H 8 13	E 1 0 2B LF 1B DH CF RF 3B C SS RHP	Mariners Oakland WP-Stewart LP-Langston Att46,163 Harold Reynolds Ken Griffey Jr. Alvin Davis Darnell Coles Jeffrey Leonard Greg Briley David Valle Edgar Martinez Omar Vizquel Mark Langston	R 2 3	H 5 6	2B CF 1B RF DH LF C 3B SS LHP
April 5,			_	April 6,			_	April 8,			_	April 9,			_
Minnesota Mariners WP-Abbott LP-Goltz Att45,235 Jose Baez Bruce Bochte Dan Meyer Lee Stanton Ruppert Jones Bill Stein John Hale Bob Stinson Craig Reynolds Glenn Abbott	R 2 3	H 7 9	2B LF 1B DH CF 3B RF C SS RHP	Mariners Minnesota WP-Bannister LP-Redfern Att52,279 Julio Cruz Manny Castillo Bruce Bochte Richie Zisk Al Cowens Joe Simpson Jim Maler Jim Essian Todd Cruz Floyd Bannister	R 11 7	H 14 11	E 0 2 2B 3B LF DH RF CF 1B C SS LHP	California Mariners WP-Ladd LP-K. Forsch Att42,112 Danny Tartabull Phil Bradley Ivan Calderon Gorman Thomas Alvin Davis Jim Presley David Henderson Steve Yeager Spike Owen Mike Moore	R 4 8	H 8 10	E 1 1 2B LF RF DH 1B 3B CF C SS RHP	Mariners California WP-Holman LP-Blyleven Att38,406 Harold Reynolds Ken Griffey Jr. Alvin Davis Jeffrey Leonard Pete O'Brien Greg Briley Edgar Martinez David Valle Brian Giles Brian Holman	R 7 4	H 15 5	2B CF DH RF 1B LF 3B C SS RHP
April 4,			_	April 5,			_	April 7,			_	April 9,			_
California Mariners WP-Montague LP-Tanana Att37,748 Julio Cruz Bill Stein Dan Meyer Leon Roberts Willie Horton Ruppert Jones Tom Paciorek Larry Cox Mario Mendoza Glenn Abbott	R 4 5	H 6 10	E 1 0 2B 3B 1B RF DH CF LF C SS RHP	New York Mariners WP-Clark LP-Guidry Att37,015 Steve Henderson Manny Castillo Al Cowens Richie Zisk Dave Henderson Pat Putnam Todd Cruz Bud Bulling Julio Cruz Gaylord Perry	R 4 5	H 10 9	E 1 1 LF 3B RF DH CF 1B SS C 2B RHP	Mariners California WP-Witt LP-Langston Att37,097 Donell Nixon Mike Kingery Phil Bradley Ken Phelps Alvin Davis Jim Presley David Valle Rey Quinones Harold Reynolds Mark Langston	R 1 7	H 5 8	E 3 0 CF RF LF DH 1B 3B C SS 2B LHP	California Mariners WP-Finley LP-Hanson Att53,671 Harold Reynolds Edgar Martinez Ken Griffey Jr. Alvin Davis Jay Buhner Pete O'Brien Tracy Jones David Valle Omar Vizquel Erik Hanson	R 3 2	H 8 6	E 0 1 2B 3B CF DH RF 1B LF C SS RHP
California Mariners WP-Montague LP-Tanana Att37,748 Julio Cruz Bill Stein Dan Meyer Leon Roberts Willie Horton Ruppert Jones Tom Paciorek Larry Cox Mario Mendoza	R 4 5	H 6 10	1 0 2B 3B 1B RF DH CF LF C SS	New York Mariners WP-Clark LP-Guidry Att37,015 Steve Henderson Manny Castillo AI Cowens Richie Zisk Dave Henderson Pat Putnam Todd Cruz Bud Bulling Julio Cruz	R 4 5	H 10 9	LF 3B RF DH CF 1B SS C	Mariners California WP-Witt LP-Langston Att37,097 Donell Nixon Mike Kingery Phil Bradley Ken Phelps Alvin Davis Jim Presley David Valle Rey Quinones Harold Reynolds	R 1 7	H 5 8	3 0 CF RF LF DH 1B 3B C SS 2B	California Mariners WP-Finley LP-Hanson Att53,671 Harold Reynolds Edgar Martinez Ken Griffey Jr. Alvin Davis Jay Buhner Pete O'Brien Tracy Jones David Valle Omar Vizquel	R 3 2	H 8 6	0 1 2B 3B CF DH RF 1B LF C SS

# OPENING GAME LINEUPS (continued)

1993	April 1, 1997	April 2, 2001	April 4, 2005
R H E 1 7 (0 8 11 (0 11 11 11 11 11 11 11 11 11 11 11 11 11	R H E New York	April 2, 2001  R H E  Athletics 4 8 2  Mariners 5 7 0  WP-Rhodes LP-Mecir  Att45,911 Ichiro Suzuki RF Mike Cameron CF Edgar Martinez DH John Olerud 1B Bret Boone 2B Al Martin LF David Bell 3B Dan Wilson C Carlos Guillen SS	R
			Jamie Moyer LHP  April 3, 2006
		· · ·	R H E
4 7 1 2E 3E CF RF LF 1 C SS	Cleveland	White Sox         6         11         0           Mariners         5         8         0           WP-Buehrle         LP-Garcia         4           Att46,036         Ichiro Suzuki         RF           Jeff Cirillo         3B         Bret Boone         2B           Edgar Martinez         DH         Mike Cameron         CF           John Olerud         1B         Carlos Guillen         SS           Dan Wilson         C         C         Mark McLemore         LF           Freddy Garcia         RHP	Angels         5         11         1           Mariners         4         9         0           WP-Shields         LP-Sherrill         V           Att-45,515         Ichiro Suzuki         RF           Jose Lopez         2B         Raul Ibanez           Raul Ibanez         LF         Richie Sexson           Adrian Beltre         3B         Carl Everett           Kenji Johjima         C         C           Jeremy Reed         CF         Yuniesky Betancourt         SS           Jamie Moyer         LHP
,1995	April 5, 1999	April 1, 2003	April 2, 2007
0 3 1 3 7 0 LF 2E CF RF DF 1E 3E CF	Chicago 8 12 0 Mariners 2 8 0 WP-Baldwin LP-Fassero Att51,619 Carlos Guillen 2B Alex Rodriguez Sc Ken Griffey Jr. CF Edgar Martinez DH David Segui 1B Jay Buhner RF John Mabry LF Russ Davis 3B	Mariners         0         5         0           Athletics         5         8         0           WP-Hudson         LP-Garcia         4           Att41,723         Ichiro Suzuki         RF           Randy Winn         LF         Edgar Martinez           John Olerud         1B         Bret Boone         2B           Mike Cameron         CF         Jeff Cirillo         3B           Ben Davis         C         C	R
	Dan Wilson C Jeff Fassero LHP	Mark McLemore SS Freddy Garcia RHP	Jose Lopez 2B Felix Hernandez RHP
		April 6, 2004	March 31, 2008
R H E 2 5 1	R H E Boston 2 7 0 Mariners 0 2 0 WP-Martinez	R H E Angels 10 12 1 Mariners 5 7 1	R H E Rangers 2 7 1 Mariners 5 6 1 WP-Green
	1 7 0 8 11 0 0 SS LIF CFF 1BB C CF RFF 1B DH C C SS LHP CFR RF 1B DH C C SS LHP CFR RF R	R H E 1 7 0 New York 2 8 0 0 8 11 0 Mariners 4 7 0 0 WP-Fassero LP-Cone Att57,574 SS Joey Cora 2B LF Alex Rodriguez SS CF Ken Griffey Jr. CF 1B Edgar Martinez DH DH Jay Buhner RF Paul Sorrento 1B 3B Dan Wilson C C Russ Davis 3B 2B Lee Tinsley LF LHP Jeff Fassero LHP 1994 March 31, 1998 R H E 3 7 1 Cleveland 10 14 0 14 0 4 7 1 Mariners 9 12 2 WP-Mesa LP-Fossas Att57,816 2B Joey Cora 2B 3B Alex Rodriguez SS CF Ken Griffey Jr. CF RF Edgar Martinez DH LF David Segui 1B Jay Buhner RF DH Glenallen Hill LF C Dan Wilson C SS Russ Davis 3B LHP Randy Johnson LHP 1,1995 April 5, 1999 R H E 0 3 1 Chicago 8 12 0 WP-Baldwin LP-Fassero Att51,619 LF Carlos Guillen 2B Alex Rodriguez SS CF Ken Griffey Jr. CF RF Edgar Martinez DH Glenallen Hill LF C Dan Wilson C SS Russ Davis 3B LHP Randy Johnson LHP LF Carlos Guillen 2B Alex Rodriguez SS CF Ken Griffey Jr. CF RF Edgar Martinez DH DH David Segui 1B Jay Buhner RF Baldwin LP-Fassero Att51,619 LF Carlos Guillen 2B Alex Rodriguez SS CF Ken Griffey Jr. CF RF Edgar Martinez DH DH David Segui 1B Jay Buhner RF Edgar Martinez DH DH David Segui 1B Ja	R

# OPENING GAME LINEUPS (continued)

April 6	200	09		April 1,	<b>20</b> 1	11		April 1, 2	201	3		April 6,	20	15	
	R	Н	Е		R	Н	Ε	F	R	Н	Ε		R	Н	Е
Mariners	6	6	0		6	8	0		2	5	0	Los Angeles (AL)		4	0
Twins	1	6	0	Athletics	2	5	5	Athletics (	0	3	1	Mariners	4	10	0
WP-Hernandez				WP-League				WP-Hernandez				WP-Hernandez			
LP-Liriano				LP-Ziegler				LP-Anderson				LP-Weaver			
Att48.514				Att30.686				Att36.067				Att45.909			
Endy Chavez			LF	Ichiro Suzuki			RF	Franklin Gutierrez			CF	Austin Jackson			CF
Franklin Gutierre	z		CF	Chone Figgins			3B	Michael Saunders			RF	Seth Smith			RF
Mike Sweeney			DH	Milton Bradley			ĹF	Kendrys Morales			DH	Robinson Canó			2B
Adrian Beltre			3B	Jack Cust			DH	Michael Morse			LF	Nelson Cruz			DH
Ken Griffey Jr.			RF	Justin Smoak			1B	Justin Smoak			1B	Kyle Seager			3B
Jose Lopez			2B	Miguel Olivo			C	Kyle Seager			3B	Logan Morrison			1B
Russell Branvan			1B	Ryan Langerhans			CF	Jesus Montero			С	Mike Zunino			С
Kenji Johjima			С	Brendan Ryan			SS	Dustin Ackley			2B	Dustin Ackley			LF
Yuniesky Betanc	ourt		SS	Jack Wilson			2B	Brendan Rvan			SS	Brad Miller			SS
Felix Hernandez			RHP	Felix Hernandez			RHP	Felix Hernandez			RHP	Felix Hernandez			RHP
April 5,	20	10		March 28			2	March 31,	20	014		April 4,	20	16	
April 5,	<b>20</b> °	10 H	Е	March 28 Tokyo, J				March 31,		)14 H	E	April 4,	<b>20</b> °	16 H	Е
April 5,			E 1	Tokyo, J	<b>áp</b> a R	an H	Е		R			April 4, Mariners			E 2
•	R	Н	_	Tokyo, J Mariners	apa R 3	an H 9	E 1	F	R O	Н	Ε	• ,	R	Н	
Mariners	R 5	H 6	1	Tokyo, J Mariners Athletics	<b>áp</b> a R	an H	Е	F Mariners 10	R O	H 11	E 1	Mariners	R 2	H 4	2
Mariners Athletics	R 5	H 6	1	Tokyo, J  Mariners Athletics WP-Wilhelmsen	apa R 3	an H 9	E 1	F Mariners 10 Los Angeles (AL) 3	R O	H 11	E 1	Mariners Texas	R 2	H 4	2
Mariners Athletics WP-League	R 5	H 6	1	Tokyo, J  Mariners Athletics WP-Wilhelmsen LP-Carignan	apa R 3	an H 9	E 1	Mariners 10 Los Angeles (AL) 3 WP-Hernandez	R O	H 11	E 1	Mariners Texas WP-Hamels	R 2	H 4	2
Mariners Athletics WP-League LP-Ziegler	R 5	H 6	1	Tokyo, J Mariners Athletics WP-Wilhelmsen LP-Carignan Att44,227	apa R 3	an H 9	E 1 1	Mariners 10 Los Angeles (AL) 3 WP-Hernandez LP-Weaver	R O	H 11	E 1	Mariners Texas WP-Hamels LP-Hernandez	R 2	H 4	2 1 LF
Mariners Athletics WP-League LP-Ziegler Att30,686	R 5	H 6	1 4	Tokyo, J Mariners Athletics WP-Wilhelmsen LP-Carignan Att44,227 Chone Figgins	apa R 3	an H 9	E 1 1	Mariners 10 Los Angeles (AL) 3 WP-Hernandez LP-Weaver Att44,152	R O	H 11	E 1 1	Mariners Texas WP-Hamels LP-Hernandez Att49,289	R 2	H 4	1
Mariners Athletics WP-League LP-Ziegler Att30,686 Ichiro Suzuki	R 5 3	H 6	1 4 RF 2B 1B	Tokyo, J Mariners Athletics WP-Wilhelmsen LP-Carignan Att44,227 Chone Figgins Dustin Ackley	apa R 3	an H 9	E 1 1 3B 2B	Mariners 10 Los Angeles (AL) 3 WP-Hernandez LP-Weaver Att44,152 Abraham Almonte Brad Miller Robinson Canó	R O	H 11	E 1 1 CF SS 2B	Mariners Texas WP-Hamels LP-Hernandez Att49,289 Norichika Aoki Ketel Marte Robinson Canó	R 2	H 4	2 1 LF SS 2B
Mariners Athletics WP-League LP-Ziegler Att30,686 Ichiro Suzuki Chone Figgins	R 5 3	H 6	1 4 RF 2B 1B LF	Tokyo, J Mariners Athletics WP-Wilhelmsen LP-Carignan Att44,227 Chone Figgins Dustin Ackley Ichiro Suzuki	apa R 3	an H 9	E 1 1 3B 2B RF	Mariners 10 Los Angeles (AL) 3 WP-Hernandez LP-Weaver Att44,152 Abraham Almonte Brad Miller	R O	H 11	E 1 1 CF SS 2B 1B	Mariners Texas WP-Hamels LP-Hernandez Att49,289 Norichika Aoki Ketel Marte	R 2	H 4	2 1 LF SS 2B RF
Mariners Athletics WP-League LP-Ziegler Att30,686 Ichiro Suzuki Chone Figgins Casey Kotchmar	R 5 3	H 6	1 4 RF 2B 1B	Tokyo, J Mariners Athletics WP-Wilhelmsen LP-Carignan Att44,227 Chone Figgins Dustin Ackley Ichiro Suzuki Justin Smoak	apa R 3	an H 9	E 1 1 3B 2B RF 1B	Mariners 10 Los Angeles (AL) 3 WP-Hernandez LP-Weaver Att44,152 Abraham Almonte Brad Miller Robinson Canó	R O	H 11	E 1 1 CF SS 2B	Mariners Texas WP-Hamels LP-Hernandez Att49,289 Norichika Aoki Ketel Marte Robinson Canó	R 2	H 4	2 1 LF SS 2B
Mariners Athletics WP-League LP-Ziegler Att30,686 Ichiro Suzuki Chone Figgins Casey Kotchmar Milton Bradley Ken Griffey Jr. Jose Lopez	R 5 3	H 6	1 4 RF 2B 1B LF DH 3B	Tokyo, J Mariners Athletics WP-Wilhelmsen LP-Carignan Att44,227 Chone Figgins Dustin Ackley Ichiro Suzuki Justin Smoak Jesus Montero	apa R 3	an H 9	E 1 1 3B 2B RF 1B DH	Mariners 10 Los Angeles (AL) 2 WP-Hernandez LP-Weaver Att44,152 Abraham Almonte Brad Miller Robinson Canó Justin Smoak Logan Morrison Kyle Seager	R 00 33	H 11	E 1 1 CF SS 2B 1B DH 3B	Mariners Texas WP-Hamels LP-Hernandez Att49,289 Norichika Aoki Ketel Marte Robinson Canó Nelson Cruz	R 2 3	H 4	2 1 LF SS 2B RF 3B DH
Mariners Athletics WP-League LP-Ziegler Att30,686 Ichiro Suzuki Chone Figgins Casey Kotchmar Milton Bradley Ken Griffey Jr.	R 5 3	H 6	RF 2B 1B LF DH 3B CF	Tokyo, J  Mariners Athletics WP-Wilhelmsen LP-Carignan Att44,227 Chone Figgins Dustin Ackley Ichiro Suzuki Justin Smoak Jesus Montero Mike Carp	apa R 3	an H 9	E 1 1 3B 2B RF 1B DH LF	Mariners 1 Ti Los Angeles (AL) 3 WP-Hernandez LP-Weaver Att44,152 Abraham Almonte Brad Miller Robinson Canó Justin Smoak Logan Morrison	R 00 33	H 11	E 1 1 CF SS 2B 1B DH 3B RF	Mariners Texas WP-Hamels LP-Hernandez Att49,289 Norichika Aoki Ketel Marte Robinson Canó Nelson Cruz Kyle Seager	R 2 3	H 4	2 1 LF SS 2B RF 3B DH 1B
Mariners Athletics WP-League LP-Ziegler Att30,686 Ichiro Suzuki Chone Figgins Casey Kotchmar Milton Bradley Ken Griffey Jr. Jose Lopez Franklin Gutierre Rob Johnson	R 5 3	H 6	RF 2B 1B LF DH 3B CF C	Tokyo, J  Mariners Athletics WP-Wilhelmsen LP-Carignan Att44,227 Chone Figgins Dustin Ackley Ichiro Suzuki Justin Smoak Jesus Montero Mike Carp Miguel Olivo	Ápa R 3 1	an H 9	E 1 1 3B 2B RF 1B DH LF C	Mariners 1 T. Los Angeles (AL) 3 WP-Hernandez LP-Weaver Att44,152 Abraham Almonte Brad Miller Robinson Canó Justin Smoak Logan Morrison Kyle Seager Michael Saunders Dustin Ackley	R 00 33	H 11	E 1 1 CF SS 2B 1B DH 3B RF LF	Mariners Texas WP-Hamels LP-Hernandez Att49,289 Norichika Aoki Ketel Marte Robinson Canó Nelson Cruz Kyle Seager Franklin Gutierre: Adam Lind Chris lannetta	R 2 3	H 4	LF SS 2B RF 3B DH 1B C
Mariners Athletics WP-League LP-Ziegler Att30,686 Ichro Suzuki Chone Figgins Casey Kotchmar Milton Bradley Ken Griffey Jr. Jose Lopez Franklin Gutierre Rob Johnson Jack Wilson	R 5 3	H 6	RF 2B 1B LF DH 3B CF C SS	Tokyo, J  Mariners Athletics WP-Wilhelmsen LP-Carignan Att44,227 Chone Figgins Dustin Ackley Ichiro Suzuki Justin Smoak Jesus Montero Mike Carp Miguel Olivo Michael Saunders	Ápa R 3 1	an H 9	E 1 1 3B 2B RF 1B DH LF C CF	Mariners 10 Los Angeles (AL) WP-Hernandez LP-Weaver Att44,152 Abraham Almonte Brad Miller Robinson Canó Justin Smoak Logan Morrison Kyle Seager Michael Saunders Dustin Ackley Mike Zunino	R 00 33	H 11 6	E 1 1 CF SS 2B 1B DH 3B RF LF C	Mariners Texas WP-Hamels LP-Hernandez Att49,289 Norichika Aoki Ketel Marte Robinson Canó Nelson Cruz Kyle Seager Franklin Gutierre: Adam Lind Chris lannetta Leonys Martin	R 2 3	H 4 1	LF SS 2B RF 3B DH 1B C CF
Mariners Athletics WP-League LP-Ziegler Att30,686 Ichiro Suzuki Chone Figgins Casey Kotchmar Milton Bradley Ken Griffey Jr. Jose Lopez Franklin Gutierre Rob Johnson	R 5 3	H 6	RF 2B 1B LF DH 3B CF C	Tokyo, J  Mariners Athletics WP-Wilhelmsen LP-Carignan Att44,227 Chone Figgins Dustin Ackley Ichiro Suzuki Justin Smoak Jesus Montero Mike Carp Miguel Olivo	Ápa R 3 1	9 6	E 1 1 3B 2B RF 1B DH LF C	Mariners 1 T. Los Angeles (AL) 3 WP-Hernandez LP-Weaver Att44,152 Abraham Almonte Brad Miller Robinson Canó Justin Smoak Logan Morrison Kyle Seager Michael Saunders Dustin Ackley	R 00 33	H 11 6	E 1 1 CF SS 2B 1B DH 3B RF LF	Mariners Texas WP-Hamels LP-Hernandez Att49,289 Norichika Aoki Ketel Marte Robinson Canó Nelson Cruz Kyle Seager Franklin Gutierre: Adam Lind Chris lannetta	R 2 3	H 4 1	LF SS 2B RF 3B DH 1B C

MARINERS OPENING DAY RECORD BOOK	
Overall	
Home / Road	
Safeco Field	
Kingdome	
Day / Night	
By Opponent: 2B Harold Reynolds - 6	
Boston	
Cleveland	
Chicago (AL)	
Detroit1-0 SS Alex Rodriquez - 5	
Los Angeles Angels5-6 Omar Vizquel - 4	
Minneste 4 0	
New York (AL)	
Oakland 7 2 LF haui ibaliez - 4	
Teyas 1-2 OF Kell Gilley Jl 11	
Toronto	
Ichiro Suzuki - 9  By Day:  DH Edgar Martinez - 10	
By Day: DH Edgar Martinez - 10 Sunday1-0	
Monday	
Tuesday	
Wednesday	
Thursday	
Friday	
Extra Innings4-1	
Shortest Game 2:08 (2007) Consecutive Opening Day Starts (Pitcher):	
Longest Game (9 inn.)	
Longest Game (Ex. inn)	
2019001 04110 (2711111)	
Consecutive Wins	
Consecutive Losses	
Consecutive Openers at Home	
Consecutive Openers on Road6 (2009-2014)	

# ALL-TIME ROSTER

Includes all players who have played in at least one game for the Mariners during franchise history (1977-2016)...a total of 749 through the 2016 season.

#### \* Product of Mariners farm system

- Ā AARDSMA, David, rhp (2009-10) ABBOTT, Glenn, rhp (1977-81, 83) ABBOTT, Paul, rhp (1998-02)
  - ACKER, Jim, rhp (1992) ACKLEY, Dustin, inf/of (2011-15) AGOSTO, Juan, Ihp (1992) ALFONZO, Eliezer, c (2010) ALLARD, Brian, rhp (1981)
  - ALLEN, Jamie, inf (1983) ALLEN, Kim, of (1980-81) ALLEN, Rod, of (1983)
  - ALMONTE, Abraham, of (2013-14) ALTAVILLA, Dan, rhp (2016-) AMARAL, Rich, inf (1991-98) ANDERSEN, Larry, rhp (1981-82) ANDERSON, Jim, inf (1980-81) ANDERSON, Rick, rhp (1980) ANDINO, Robert, inf (2013) ANTHONY, Eric, of (1994) AOKI, Norichika, of (2016)
  - ARO, Jonathan, rhp (2016-) ATCHISON, Scott, rhp (2004-05) AUERBACH, Rick, inf (1981) AURILIA, Rich, inf (2004) AYALA, Bobby, rhp (1994-98) AYRAULT, Bob, rhp (1993)
- BACKMAN, Wally, inf (1993) BAEK, Cha Seung, rhp (2004, 2006-08) BAEZ, Jose, inf (1977-78) BALBONI, Steve, inf (1988) BALDWIN, James, rhp (2002) BALENTIEN, Wladimir, of (2007-09) BANKHEAD, Scott, rhp (1987-91)
  - BANNISTER, Floyd, Ihp (1979-82) BANTZ, Brandon, c (2013) BARD, Josh, c (2010-11) BAROJAS, Salome, rhp (1984-85)
  - BARON, Steven, (2015-) BARTON, Shawn, lhp (1992) BATISTA, Miguel, rhp (2007-09) BAY, Jason, of (2013) BEAMON, Charlie, inf (1978-79) BEARD, Dave, rhp (1984) BEATTIE, Jim, rhp (1980-86) BEAVAN, Blake, rhp (2011-14) BEDARD, Erik, Ihp (2007-11) BEIMEL, Joe, Ihp (2014-15) BELCHER, Tim, rhp (1995) BELTRE, Adrian, inf (2005-09) BELL, David, inf (1998-2001) BENES, Andy, rhp (1995) BENIQUEZ, Juan, of (1980) BENITEZ, Armando, rhp (2003) BENOIT, Joaquin, rhp (2016) BERNAZARD, Tony, inf (1983) BERNHARDT, Juan, int (1977-79) BEST, Karl, rhp (1983-86)
  - BETANCOURT, Yuniesky, inf (2005-09)
  - BLACK, Bud, Ihp (1981)
  - BLACKLEY, Travis, Ihp (2004)
  - BLANCO, Henry, c (2013) BLOOMQUIST, Willie, inf (02-08, 14-15) BLOWERS, Mike, inf (1992-95, 97, 99) BOCHTE, Bruce, inf (1978-82) BOCACHICA, Hiram, of (2004)
  - \* BOHN, T.J., of (2006) BONDERMAN, Jeremy, rhp (2013) BONNELL, Barry, of (1984-86) BOONE, Bret, inf (1992-93, 2001-05)
  - BORCHARD, Joe, of (2006) BORDI, Rich, rhp (1982) BORDERS, Pat, c (2001-2005) BOSIO, Chris, rhp (1993-96) BOSKIE, Shawn, rhp (1994) BOSLEY, Thad, of (1982) BOURNIGAL, Rafael, inf (1999)

- BRADLEY, Milton, of (2010-11) \* BRADLEY, Phil, of (1983-87)
- BRADLEY, Scott, c (1986-1992) BRAGG, Darren, of (1994-96)
- BRANCH, Roy, rhp (1979) \* BRANTLEY, Mickey, of (1986-89) BRANYAN, Russell, info (2009-10) BRAUN, Steve, of (1977-78)
- BRILEY, Greg, of (1988-92) BROUSSARD, Ben, inf/of (2006-07) BROWN, Bobby, of (1982) BROWN, Kevin, Ihp (1992) BROWN, Mike, rhp (1986-87) BROWN, Tom, rhp (1978) BRUMLEY, Mike, inf (1990)
- \* BUBELA, Jaime, of (2005) BUCK, John, c (2014) BUHNER, Jay, of (1988-2001) BULLING, Terry, c (1981-83) BULLINGER, Jim, rhp (1998) BUNCH, Mel, rhp (1999)
- BURBA, Dave, rhp (1990-91) BURKE, Jamie, c (2007-09) BURKE, Steve, rhp (1977-78) BURROUGHS, Jeff, of (1981) BYRNES, Eric, of (2010)
- CABRERA, Jolbert, inf/of (2004) CAIRO, Miguel, inf (2008)
  - CALDERON, Ivan, of (1984-86) CAMERON, Mike, of (2000-2003) CAMINERO, Arquimedes, rhp (2016)
  - CAMPBELL, Mike, rhp (1987-89) CAMPILLO, Jorge, rhp (2005-07)
  - CANÓ, Robinson, inf (2014-) CAPPS, Carter, rhp (2012-13) CARMONA, Rafael, rhp (1995-99) CARP, Mike, inf (2009-12) CARRARA, Giovanni, rhp (2003) CASTILLO, Manny, inf (1982-83) CASTILLO, Welington, c (2015) CAUDILL, Bill, rhp (1982-83) CEDENO, Domingo, inf (1999)
  - CEDENO, Ronny, inf (2009) CHAMBERS, Al. of (1983-85) CHARLTON, Norm, lhp (93,95-97,2001) CHAVEZ, Endy, of (2009, 2013-14) CHAVEZ, Raul, c (1998) CHICK, Travis, rhp (2006)
  - CH00, Shin-Soo, of (2005-2006) CHRISTENSEN, John, of (1987) CIRILLO, Jeff, inf (2002-03) CISHEK, Steve, rhp (2016-) CLARK, Bryan, Ihp (1981-83, 1990) CLARKE, Stan, Ihp (1987)
  - CLAY, Ken, rhp (1981) CLEMENT, Jeff, c (2007-08)
  - CLEVENGER, Steve, c (2016) CLOUDE, Ken, rhp (1997-99) COCHRANE, Dave, inf/c (1989-92) COLBORN, Jim, rhp (1978) COLBRUNN, Greg, inf (2003) COLEMAN, Vince, of (1995)
- COLES, Darnell, inf (1983-85,1988-90) COLLINS, Dave, of (1977) COLOME, Jesus, rhp (2010)
  - COMSTOCK, Keith, lhp (1989-91) CONVERSE, Jim, rhp (1993-94) CORA, Joey, inf (1995-98) CORCORAN, Roy, rhp (2008-09) CORDERO, Chad, rhp (2010) CORTES, Dan, rhp (2010-11) COTTO, Henry, of (1988-93) COWENS, AI, of (1982-86) COX, Larry, c (1977, 1979-80) COX, Ted, inf (1980) CRADLE, Rickey, of (1998)

- \* CRAIG, Rodney, inf (1979-80) CREEK, Doug, Ihp (2002)
- CRUCETA, Francisco, rhp (2006) CRUZ Jr., Jose, of (1997) CRUZ, Julio, inf (1977-83) CRUZ, Nelson, of (2015-)
- CRUZ, Todd, inf (1982-83)

  \* CUMMINGS, John, Ihp (1993-95)

  CUST, Jack, dh (2011)
- D\* DARWIN, Jeff, rhp (1994) DAVEY, Tom, rhp (1999)
  - DAVIS, Alvin, inf (1984-91) DAVIS, Ben, c, (2002-2004) DAVIS, Jason, rhp (2007) DAVIS, Russ, inf (1996-99)
  - \* DAVIS, Tim, Ihp (1994-97) DAVISON, Scott, rhp (1995-96) DECKER, Joe, rhp (1979) DELABAR, Steve, rhp (2011-12) DeLEON, Luis, rhp (1989) DELGADO, Luis, of (1977)
  - DeLUCIA, Rich, rhp (1990-93) DENORFIA, Chris, of (2014) DIAZ, Alex, of (1995-96)
  - \* DIAZ, Edwin, rhp (2016-) \* DIAZ, Mario, inf (1987-89) DICKEY, R.A., rhp (2008)
- DOBBS, Greg, inf (2004-06) DRAGO, Dick, rhp (1981) DRESSLER, Rob, rhp (1979-80) DUCEY, Rob, of (1997-98) DUNNE, Mike, rhp (1989)
- E EAVE, Gary, rhp (1990)

  \* EDLER, Dave, inf (1980-83)
  - ELIAS, Roenis, Ihp (2014-15) ELLISON, Jason, of (2007) ERARDI, Greg, rhp (1977) ESPINOZA, Alvaro, inf (1997) ESSIAN, Jim, c (1982) EVERETT, Carl, of (2006)
- FARQUHAR, Danny, rhp (2013-15) FASSERO, Jeff, Ihp (1997-99)
  - FEIERABEND, Ryan, lhp (2006-08) FELDER, Mike, of (1993) FERMIN, Felix, inf (1994-95) FIELDS, Bruce, of (1988-89) FIGGINS, Chone, inf (2010-12)
  - FIREOVID, Steve, rhp (1986) \* FIROVA, Dan, c (1981-82)
  - FISHER, Brian, rhp (1992)
  - \* FISTER, Doug, rhp (2009-11) FITZGERALD, Brian, lhp (2002) FLEMING, Dave, Ihp (1991-95) FOSSAS, Tony, Ihp (1998)
  - FOSSE, Ray, c (1977) \* FRANKLIN, Nick, inf (2013-14)
  - FRANKLIN, Ryan, r hp (1999, 2001-05) FREEMAN, Mike, inf (2016-) FRENCH, Luke, Ihp (2009-10) FREY, Steve, Ihp (1995)
  - \* FRUTO, Emiliano, rhp (2006)
  - FUENTES, Brian, Ihp (2001) FURBUSH, Charlie, Ihp (2011-16)
- GAJKOWSKI, Steve, rhp (1998) GALASSO, Bob, rhp (1977,1981) GAMEL, Ben, of (2016-) GARCIA, Freddy, rhp (1999-2004)
  - GARDINER, Mike, rhp (1990) GATES, Brent, inf (1997) GEISEL, Dave, Ihp (1984-85) GILES, Brian, inf (1990) GILLESPIE, Cole, of (2014) GIMENEZ, Chris, c/of (2011)
- GIPSON, Charles, of (1998-02) GLEATON, Jerry Don, Ihp (1981-82)

## ALL-TIME ROSTER (continued)

- GLINATSIS, George, rhp (1994) GONZALEZ, Wiki, c (2005) GOSSAGE, Rich, rhp (1994) GRANT, Mark, rhp (1992) GRAY, Gary, inf (1981-82) GRAY, Jeff, rhp (2011) GREEN, Nick, inf (2007) GREEN, Sean, rhp (2006-08) GRIFFEY, Ken, of (1990-91)
- GRIFFEY Jr., Ken, of (1989-99, 09-10) GUAIPE, Mayckol, rhp (2015-16)
- GUARDADO, Eddie, Ihp (2004-06) GUETTERMAN, Lee, lhp (1984-87, 95-96) GUEVARA, Giomar, inf (1997-99)
- GUILLEN, Carlos, inf (1998-2003) GUILLEN, Jose, of (2007) GULDEN, Brad, c (1981) GUNDERSON, Eric, Ihp (1992) GUTIERREZ, Franklin, of (2009-13, 15-16)
- HALAMA, John, Ihp (1999-02) HALE, John, of (1978-79) HALL, Bill, inf/of (2009)
  - HALMAN, Greg, of (2010-11) HAMPTON, Mike, Ihp (1993) HANNAHAN, Jack, inf (2009)
  - HANSEN, Dave, inf (2004-05) HANSON, Erik, rhp (1988-93)
  - HAPP, J.A., Ihp (2015) HARANG, Aaron, rhp (2013)
  - HARIKKALA, Tim, rhp (1995-96) HARRIS, Gene, rhp (1989-92) HARRIS, Jeff, rhp (2005-06) HART, Corey, of (2014) HASEGAWA, Shigetoshi, rhp (2002-05) HASELMAN, Bill, c (1992-94) HEAVERLO, Dave, rhp (1980) HEFFERNAN, Bert, c (1992)
  - HENDERSON, Dave, of (1981-86) HENDERSON, Rickey, of (2000) HENDERSON, Steve, of (1983-84)
  - HENGEL, Dave, of (1986-88) HENRY, Butch, Ihp (1999) HENRY, Dwayne, rhp (1993)
  - HEREDIA, Guillermo, of (2016-) HERNANDEZ, Carlos, inf (2000)
  - HERNANDEZ, Felix, rhp (2005-) HIBBARD, Greg, lhp (1994-96) HICKS, John, c (2015) HILL, Glenallen, of (1998) HILL, Marc, c (1980) HILL, Milt, rhp (1994) HINCHLIFFE, Brett, rhp (1999) HINTON, Rich, Ihp (1979) HITCHCOCK, Sterling, Ihp (1996) HODGES, Kevin, rhp (2000) HOLDRIDGE, David, rhp (1998) HOLLINS, Dave, inf (1996) HOLMAN, Brad, rhp (1993) HOLMAN, Brian, rhp (1989-91) HOLZEMER, Mark, (1997) HONEYCUTT, Rick, lhp (1977-80) HORTON, Willie, dh (1979-80) HOUSE, Tom, Ihp (1977-78)
  - HOWARD, Chris, c (1991, 93-94) HOWITT, Dann, of (1992-93) HUBER, Jon, rhp (2006-07) HUISMANN, Mark, rhp (1986-87) HULETT, Tug, inf (2008) HUNTER, Brian L, of (1999) HUNTER, Brian R, inf/of (1996) HURTADO, Edwin, rhp (1996-97) HUSKEY, Butch, of (1999) HUSON, Jeff, inf (1998)
- IBAÑEZ, Raul, of (1996-2000; 2004-08, 2013) IANNETTA, Chris, c (2016) IWAKUMA, Hisashi, rhp (2012-)
- JACKSON, Austin, of (2014-15) JACKSON, Mike, rhp (1988-91, 1996) JACKSON, Rvan, inf (1999) JACOBSEN, Bucky, inf (2004)

- JAKUBAUSKAS, Chris, rhp (2009) JARVIS, Kevin (2004) JASO, John, c (2012) JAVIER, Stan. of (2000-01)
- JEFFERSON, Reggie, inf (1994) JIMENEZ, Cesar, Ihp (2006, '08, '11) JIMENEZ, Luis, inf (2012) JIMERSON, Charlton, of (2007-08) JOHJIMA, Kenji, c (2006-09)
- JOHNSON, Randy, lhp (1989-98) JOHNSON, Rob, c (2007-10) JOHNSON, Steve, rhp (2016)
- JONES, Adam, of (2006-07)
- JONES, Calvin, rhp (1991-92) JONES, James, of (2014-15) JONES, Odell, rhp (1979) JONES, Rick, Ihp (1977-78) JONES, Ross, inf (1986) JONES, Ruppert, of (1977-79) JONES, Tracy, of (1990-91) JORDAN, Ricky, inf (1996)
- JUTZE, Skip, c (1977) KARNS, Nathan, rhp (2016)
  - KAWASAKI, Munenori, inf (2012) KAYE, Justin, rhp (2002) KEARNEY, Bob, c (1984-87) KEKICH, Mike, Ihp (1977)
  - KELLEY, Shawn, rhp (2009-12) KELLY, Roberto, of (1997) KENNEDY, Adam, inf (2011) KENSING, Logan, rhp (2015) KIDA, Masao, rhp (2004-05)
  - KING, Kevin, rhp (1993-94) KINGERY, Mike, of (1987-89) KINGSALE, Eugene, of (2001-02) KINNEY, Josh, rhp (2012) KLINK, Joe, lhp (1996) KNACKERT, Brent, rhp (1990) KOTCHMAN, Casey, inf (2010) KRAMER, Randy, rhp (1992) KREUTER, Chad, c (1995) KRUEGER, Bill, lhp (1991, 1995)
- LADD, Pete, rhp (1986) LAFFEY, Aaron, Ihp (2011)
  - LaFROMBOISE, Bobby (2013)
  - LaHAIR, Bryan, inf (2008) LAMPKIN, Tom. c (1999-2001) LANGERHANS, Ryan, of (2009-11) LANGSTON, Mark, lhp (1984-89)
  - LAWTON, Matt, of (2006) LAXTON, Bill, Ihp (1977) LAZORKO, Jack, rhp (1985) LEAGUE, Brandon, rhp (2010-12) LEARY, Tim, rhp (1992-93) LeBLANC, Wade, lhp (2016) LEE, Cliff, lhp (2010) LEE, Dae-Ho, inf (2016) LEITER, Mark, rhp (1999)
  - LENNON, Patrick, of (1991-92)
  - LEONARD, Jeffrey, of (1989-90)
  - \* LEONE, Dominic, rhp (2014-15) \* LEONE, Justin, inf (2004)
- LESHER, Brian, of (2000) LEWIS, Jim, rhp (1979,1985)
- \* LIDDI, Alex, inf (2011-13) LIND, Adam, inf (2016) LIRA, Felipe, rhp (1997-98) LIS. Joe. inf (1977)
- LITTON, Greg, inf (1993) LIVINGSTON, Bobby, Ihp (2006) LOE, Kameron, rhp (2013) LONG, Robert, rhp (1985)
- LOOPER, Aaron, rhp (2003) LOPEZ, Carlos, of (1977)
- LOPEZ, Jose, inf (2004-10) LOPEZ, Mickey, inf (2004) LORRAINE, Andrew, lhp (1998) LOVELACE, Vance, Ihp (1990) LOVULLO, Torey, inf (1994)
- \* LOWE, Derek, rhp (1997)

- \* LOWE, Mark, rhp (2006-10, 2015) LUEKE, Josh, rhp (2011) LUETGE, Lucas, Ihp (2012-15)
- MABRY, John, of/inf (1999-2000, 2003) MACHADO, Robert, c (2000) MACK, Quinn, inf (1994) MADDUX, Mike, rhp (1997) MADRITSCH, Bobby, lhp (2004-05) MAGADAN, Dave, inf (1993)
  - MALER, Jim, inf (1981-83) MANGINI, Matt, inf (2010) MANTO, Jeff, inf (1996) MANZANILLO, Josias, rhp (1997)
  - MARTE, Damaso, Ihp (1999) MARTE, Ketel, inf (2015-16) MARTIN, AI, of (2000-01) MARTIN, Cody, rhp (2016-) MARTIN, Leonys, of (2016-)
  - MARTINEZ, Dennis, rhp (1997) MARTINEZ, Edgar, dh/3b (1987-2004)
  - MARTINEZ, Eugal, uli/30 (1967) MARTINEZ, Manny, of (1996) MARTINEZ, Tino, inf (1990-95) MARZANO, John, c (1996-98)
  - MATEO, Julio, rhp (2002-07) MATTHEWS, Gary, dh (1987)
  - MAURER, Brandon, rhp (2013-14) MacCORMACK, Frank, rhp (1977) McCARTHY, Greg, Ihp (1996-98) McCARTY, David, inf (1998) McCRACKEN, Quinton, of (2004)

  - McGUIRE, Bill, c (1988-89) McHENRY, Vance, inf (1981-82) McLAUGHLIN, Byron, rhp (1977-80) McLEMORE, Mark, inf/of (2000-03) McMILLAN, Tom. inf (1977) MEACHAM, Rusty, rhp (1996) MECHE, Gil, rhp (1999-2000, 2003-06)

  - MECIR, Jim, rhp (1995) MEDICH, Doc, rhp (1977)
  - MEDINA, Yoervis, rhp (2013-15) MEDVIN, Scott, rhp (1990) MELENDEZ, Jose, rhp (1990) MENDOZA, Mario, inf (1979-80) MENHART, Paul, rhp (1996)
  - MERCADO, Orlando, c (1982-84) MESA, Jose, rhp (1999-2000) MESSENGER, Randy, rhp (2008-09) MEYER, Dan, inf (1977-81) MEYERS, Chad, of (2003) MIESKE, Matt, of (1999) MILACKI, Bob, rhp (1996) MILBOURNE, Larry, inf (1977-80, 1984-85) MILEY, Wade, Ihp (2016)
  - MILLER, Brad, inf (2013-15) MILLWOOD, Kevin, rhp (2012) MINOR, Blas, rhp (1996) MIRABELLA, Paul, Ihp (1984-86) MIRANDA, Ariel, Ihp (2016-) MITCHELL, Keith, of (1994) MITCHELL, Kevin, of (1992)
  - MITCHELL, Paul, rhp (1977-79) MONAHAN, Shane, of (1998-99) MONTAGUE, John, rhp (1977-79) MONTELEONE, Rich, rhp (1987) MONTERO, Jesus, c/dh (2012-16) MONTGOMERY, Mike, Ihp (2015-16)
  - MOORE, Adam, c (2009-11) MOORE, Mike, rhp (1982-88) MOORE, Tommy, rhp (1977) MORALES, Kendrys, dh (2013-14) MORGAN, Mike, rhp (1985-87)
  - MORRISON, Logan, inf (2014-15) MORROW, Brandon, rhp (2007-09) MORSE, Michael, of (2005-08, 2013)
  - MOSES, John, of (1982-87, 92) MOYER, Jamie, Ihp (1996-2006) MULHOLLAND, Terry, Ihp (1996) MURPHY, Rob, Ihp (1991)
  - MUSSELMAN, Ron, rhp (1982) MYERS, Mike, Ihp (2004)

## ALL-TIME ROSTER (continued)

- N\* NAGEOTTE, Clint, rhp (2004-06) NAHORODNY, Bill, c (1984)
  - NARRON, Jerry, c (1980-81, 1987) NAVARRO, Oswaldo, inf (2006) NELSON, Gene, rhp (1982-83)
    - NELSON, Jamie, c (1983) NELSON, Jeff, rhp (1992-95, 2001-03, 05)
  - NELSON, Ricky, of (1983-86) NEWFIELD, Marc, of (1993-95) NEWSON, Warren, of (1995)
  - NIEDENFUER, Tom, rhp (1989) NIXON, Donell, of (1987) NOESI, Hector, rhp (2012-14) NORTON, Greg, inf (2008)
  - NUNEZ, Edwin, rhp (1982-88) NUÑO, Vidal (2015-16)
- O'BRIEN, Pete, inf (1990-93) O'FLAHERTY, Eric, lhp (2006-08) O'MALLEY, Shawn, inf/of (2015-) OFFERMAN, Jose, of (2002) OJEDA, Miguel, c (2005) OLERUD, John, inf (2000-04) OLIVARES, Omar, rhp (1997) OLIVER, Joe, c (1998, 2000) OLIVO, Miguel, c (2004-05, 2011-12) OLMOS, Edgar, lhp (2015) OLSON, Garrett, Ihp (2009-10)
  - OLSON, Tyler, Ihp (2015) ONTIVEROS, Steve, rhp (1993)
  - OWEN, Spike, inf (1983-86)
- PACIOREK, Tom, of (1978-81) PAGAN, Dave, rhp (1977) PANIAGUA, Jose, rhp (1998-2001)
  - PARKER, Blake, rhp (1990-2) PARKER, Clay, rhp (1987, 92) PARRISH, John, Ihp (2007) PARRISH, Lance, c (1992) PARROTT, Mike, rhp (1978-81) PARSONS, Casey, of (1981) PASLEY, Kevin, c (1977-78) PAULEY, David, rhp (2010-11) PAXTON, James, lhp (2013-)

  - PEGUERO, Carlos, of (2011-13) PENA, Wily Mo, of/dh (2011) PERALTA, Joel, rhp (2016) PERCONTE, Jack, inf (1984-85) PEREZ, Eduardo, inf (2006) PEREZ, Oliver, Ihp (2012-13) PEREZ, Robert, of (1998) PERRY, Gaylord, rhp (1982-83) PETAGINE, Roberto, inf (2006) PHELPS, Ken, inf (1983-88)
  - PINEDA, Michael, rhp (2011)
- PIÑEIRO, Joel, rhp (2000-06) PIRKL, Greg, inf (1993-96) PLANTENBERG, Erik, Ihp (1993-94) PLUMMER, Bill, c (1978) POLE, Dick, rhp (1977-78) PODSEDNIK, Scott, of (2001-02) POWELL, Alonzo, of (1991) POWELL, Dennis, lhp (1987-90, 92-93) POWER, Ted, rhp (1993)
- POZO, Arquimedez, inf (1995)
- PRESLEY, Jim, inf (1984-89) PRYOR, Stephen, rhp (2012-13) PUTNAM, Pat, inf (1983-84)
- PUTZ, JJ, rhp (2003-08)
- QUINONES, Rey, inf (1986-89) QUINTERO, Humberto, c (2013-14) QUIROZ, Guillermo, c (2006, 09-10)
- RAABE, Brian, inf (1997) RABB, John, of (1988) RADMANOVICH, Ryan, of (1998)
  - RAMIREZ, Erasmo, rhp (2012-14) RAMIREZ, Horacio, lhp (2007) RAMIREZ, Jose, rhp (2015) RAMIREZ, J.C., rhp (2015) RAMOS, Domingo, inf (1982-87) RAMSAY, Rob, Ihp (1999-2000)

- RANDLE, Lenny, inf (1981-82) RASMUSSEN, Rob, Ihp (2015) RAWLEY, Shane, Ihp (1978-81) RAY, Chris, rhp (2011) REED, Jerry, rhp (1986-90) REITSMA, Chris, rhp (2007) RELAFORD, Desi, inf (2002) RENTERIA, Rich, inf (1987-88) REVERING, Dave, inf (1982) REYNOLDS, Craig, inf (1977-78) REYNOLDS, Harold, inf (1983-92)
- RHODES, Arthur, Ihp (2000-03, 2008) RICE, Pat, rhp (1991)
- RICE, Fat, IIIp (1991) RISLEY, Bill, rhp (1994-95) RIVERA, Rene, c (2004-06) ROACH, Donn, rhp (2016) ROBERTS, Dave, lhp (1980) ROBERTS, Leon, of (1978-80) ROBERTSON, Bob, inf (1978) ROBERTSON, Daniel, of (2016-) ROBINSON, Trayvon, of (2011-12) RODNEY, Fernando, rhp (2014-15)
- RODRIGUEZ, Alex, inf (1994-2000) RODRIGUEZ, Frankie, rhp (1999-2000) RODRIGUEZ, Luis, inf (2011) ROENICKE, Ron, of (1983) ROHRMEIER, Dan, inf (1997) ROLLINS, David, Ihp (2015-16)
- ROMERO, Stefen, of (2014-16) ROMO, Enrique, rhp (1977-78)
- ROWLAND-SMITH, Ryan, lhp (07-10) RUFFIN, Chance, rhp (2011, 2013) RUGGIANO, Justin, of (2015) RYAN, Brendan, inf (2011-13)
- SALKELD, Roger, rhp (1993-94) SAMPSON, Adrian, rhp (2016) SANCHEZ, Rey (2003) SANDERS, Anthony, of (2000-01) SANDERS, Scott, Ihp (1997) SANTIAGO, Ramon, inf (2004-05) SARDIÑAS, Luis, inf (2016) SARMIENTO, Manny, rhp (1980) SASAKI, Kazuhiro, rhp (2000-03) SASSER, Mackey, of/c (1993-94)
  - SAUNDERS, Joe, Ihp (2013) SAUNDERS, Michael, of (2009-14) SCHAEFER, Jeff, inf (1990-92)
  - SCHEFFER, Aaron, rhp (1999) SCHMIDT, Dave, rhp (1992)
- SCH00LER, Mike, rhp (1988-92) SCOTT, Donnie, c (1985) SCRIBNER, Evan, rhp (2016-) SCURRY, Rod, Ihp (1988)
- SEAGER, Kyle, inf (2011-) SEDDON, Chris, Ihp (2010) SEGUI, David, inf (1998-99) SEGUI, Diego, rhp (1977)
- SELE, Aaron, rhp (2000-01, 2005) SERNA, Paul, inf (1981-82) SEXSON, Richie, inf (2005-08)
- SEXTON, Jimmy, inf (1977) SHEETS, Andy, inf (1996-97) SHEETS, Larry, of (1993) SHELTON, Chris, inf (2009) SHERRILL, George, Ihp (2004-07, 2012) SHIELDS, Steve, rhp (1987) SHINALL, Zak, rhp (1993) SHINALL, Zak, Tilp (1993) SHOPPACH, Kelly, c (2013) SIERRA, Ruben, of (2002) SILVA, Carlos, rhp (2008-09) SIMPSON, Joe, of (1979-82) SINATRO, Matt, c (1990-92) SINCLAIR. Steve. lhp (1999) SLOCUMB, Heathcliff, rhp (1997-98)
- SMITH, Brick, inf (1987-88)
- SMITH, Carson, rhp (2014-15) SMITH, Seth, of (2015-16) SMITH, Tommy, of (1977) SMOAK, Justin, 1b (2010-14)

- SNELL, lan, rhp (2009-10) SNELLING, Chris, of (2002-06) SNYDER, Brian, lhp (1985) SOJO, Luis, inf (1994-96)
- SOLANO, Julio, rhp (1988-89) SORIANO, Rafael, rhp (2002-06) SORRENTO, Paul, inf (1996-97)
- SPRAGUE, Ed, inf, (2001) SPENCER, Sean, Ihp (1999) SPIEZIO, Scott, inf (2004-05) SPOLJARIC, Paul, rhp (1997-98) STANTON, Lee, of (1977-78) STANTON, Mike, rhp (1982-85)
- STARK, Denny, rhp (1999, 2001, 09) STEIN, Bill, inf (1977-80) STEIN, Randy, rhp (1979,1981) STINSON, Bob, c (1977-80)
- STODDARD, Bob, rhp (1981-84) STOREN, Drew, rhp (2016) STRANGE, Doug, inf (1995-96) STROUGHTER, Steve, of (1982) STRONG, Jamal, of (2003-05) SUCRE, Jesus, c (2013-16) SUZUKI, Ichiro, of (2001-12)
- SUZUKI, Makoto, rhp (1996-99) SVEUM, Dale, inf (1994) SWAN, Russ, lhp (1990-93) SWEENEY, Brian, rhp (2003, 2010) SWEENEY, Mike, inf (2009-10) SWEET, Rick, c (1982-83)
- SWIFT, Bill, rhp (1985-86, 88-91, 1998)
- TARTABULL, Danny, of (1984-86) TAYLOR, Aaron, rhp (2004)
- TAYLOR, Chris, inf (2014-16) TAYLOR, Terry, rhp (1988) TEXEIRA, Kanekoa, rhp (2010) THAMES, Eric, of (2012) THIGPEN, Bobby, rhp (1994) THOMAS, Gorman, of (1984-86)
  - THOMAS, Justin, lhp (2008) THOMAS, Roy, rhp (1983-85,1987) THOMAS, Stan, rhp (1977)
- THORNTON, Matt, Ihp (2004-05) THURMAN, Gary, of (1995) TIMLIN, Mike, rhp (1997-98) TIMMONS, Ozzie, of (1999) TINSLEY, Lee, of (1993, 97) TOBIK, Dave, rhp (1985) TODD, Jim, rhp (1978) TOMKO, Brett, rhp (2000-01) TORREALBA, Yorvit, c (2005)
- TORRES, Salomon, rhp (1995-96) TRIUNFEL, Carlos, inf (2012-13) TROUT, Steve, Ihp (1988-89) TRUJILLO, Mike, rhp (1986-87) TRUMBO, Mark, inf/of (2015)
- TUIASOSOPO, Matt, inf (2008-10) TURANG, Brian, of (1993-94) TURNER, Shane, inf (1992)
- TWITCHELL, Wayne, rhp (1979)
- UGUETO, Luis, inf (2002-2003) VALBUENA, Luis, inf (2008) VALDES, Ismael, rhp (2002) VALDEZ, Wilson, inf (2005)
  - VALENTINE, Bob, inf/of (1979) VALLE, David, c (1984-93) VANDE BERG, Ed, Ihp (1982-85)
  - VARGAS, Jason, Ihp (2009-12)
  - VARVARO, Anthony, rhp (2010) VASQUEZ, Anthony, lhp (2011)
  - VASQUEZ, Rafael, rhp (1979) VAZQUEZ, Ramon, inf (2001) VENDITTE, Pat, shp (2016-) VIDRO, Jose, dh/inf (2007-08)
  - VILLONE, Ron, lhp (1995; 2004-05) VINA, Fernando, inf (1993)
    - VINCENT, Nick, rhp (2016-) VIZQUEL, Omar, inf (1989-93) VOGELBACH, Daniel, inf (2016-)

# ALL-TIME ROSTER (continued)

- W \* WAGNER, Matt, rhp (1996) WAINHOUSE, Dave, rhp (1993) WALKER, Mike, rhp (1992)
  - WALKER, Taijuan, rhp (2013-16) WALTER, Gene, Ihp (1988) WALTON, Reggie, of (1980-81) WASHBURN, Jarrod, lhp (2006-09) WATSON, Allen, Ihp (1999) WATSON, Mark, Ihp (2002) WEAVER, Eric, rhp (1999) WEAVER, Jeff, rhp (2007) WEAVER, Jim, of (1987) WEEKS, Rickie, of (2015) WELLS, Bob, rhp (1994-98) WELLS, Casper, of (2011-12) WELLS, Jared, rhp (2008) WHEELOCK, Gary, rhp (1977-78, 80) WHITE, Matt, Ihp (2003) WHITE, Rick, rhp (2007) WHITE, Sean, rhp (2007, 2009-10)
  - WHITEN, Mark, of (1996) WIDGER, Chris, c (1995-96, 2000) WIELAND, Joe, rhp (2016) WILCOX, Milt. rhp (1986) WILHELMSEN, Tom, rhp (2011-16) WILKERSON, Brad, of (2008) WILKINS, Rick, c (1997-98)
  - WILKINSON, Bill, lhp (1985, 1987-88) WILLIARD, Jerry, c (1994) WILLIAMS, Randy, Ihp (2004) WILLIAMS, Todd, rhp (1999) WILLS, Frank, rhp (1985) WILSON, Dan, c (1994-2005) WILSON, Glenn, of (1988) WILSON, Jack, inf (2009-11) WILSON, Josh, inf (2009-10) WILSON, Jim, inf (1989)
  - WILSON, Mike, of (2011) WINN, Randy, of (2003-05) WOLCOTT, Bob, rhp (1995-97)
  - WOODS, Jake, lhp (2006-08) WOODSON, Kerry, rhp (1992) WOODWARD, Chris, inf (2009-10) WRIGHT, Jamey, rhp (2010-11) WRIGHT, Ron, inf (2002)
- YEAGER, Steve, c (1986) YOUNG, Chris, rhp (2014) \* YOUNG, Matt, Ihp (1983-86, 90)
- Z \* ZAVARAS, Clint, rhp (1989) ZIMMERMAN, Jordan, Ihp (1999) ZISK, Richie, dh (1981-84)
  - ZUNINO, Mike, c (2013-) ZYCH, Tony, rhp (2015-)

## **MANAGERS**

COTTIER, Chuck (1984-86) CRANDALL, Del (1983-84) HARGROVE, Mike (2005-07) JOHNSON, Darrell (1977-80) LACHEMANN, Rene (1981-83) LEFEBVRE, Jim (1989-91) MARTINEZ, Marty (1986) McCLENDON, Lloyd (2014-15) McLAREN, John (2007-08) MELVIN, Bob (2003-2004) PINIELLA, Lou (1993-2002) PLUMMER, Bill (1992) RIGGLEMAN, Jim (2008) SERVAIS, Scott (2016-) SNYDER, Jim (1988) WAKAMATSU, Don (2009-10) WEDGE, Eric (2011-13) WILLIAMS, Dick (1986-88) WILLS, Maury (1980-81)

## COACHES

ACTA, Manny (2016-) ADAIR, Rick, (2009-10) ALDRETTI, Mike (2004) BARFIELD, Jesse (1998-99) BAYLOR, Don (2005) BEDELL, Howie (1988) BOGAR, Tim (2016-) BOWA, Larry (2000) BRUMLEY, Mike (2010-13) BRYANT, Don (1977-80) BUSBY, Jim (1977-78) CANDAELE, Casey (2016-) CHAMBLISS, Chris (2011-12) CHARLTON, Norm (2008) CHAVES, Rafael (2006-07) CLARK, Ron (1991) CLINES, Gene (1989-92) COCKRELL, Alan (2009-10) CONNORS, Billy (1987-88) CONTRERAS, Nardi (1997-98) COTTIER, Chuck (1982-84) CUELLAR, Bobby (1995-96) DATZ, Jeff (2011-13) DAVIS, Tommy (1981) DIDIER, Bob (1989-90) DONNELLY, Rich (2014-15) DUNCAN, Dave (1982) ELIA, Lee (1993-97, 2001-02, 2008) ELLIS, Sammy (1993-94) FUNK, Frank (1980-81, 1983-84) GARCIA, Carlos (2005-07) GOFF, Mike (2005-07) GOMEZ, Orlando (2003-04) GRIFFEY, Ken (1993) GRIFOL, Pedro (2010) HAMPTON, Mike (2016-) HANSEN, Dave (2013)

HANSEN, Roger (1992, 2010) HASSEY, Ron (2005-2006) HECHT, Steve (2009-10) HINES, Ben (1984) HINES, Bruce (2009) HOWARD, Frank (1987-88) JEWETT, Trent (2014-15) JOHNSON, Deron (1985-86) JOHNSON, Howard (2014-15) JOHNSON, Lamar (2003) KUNTZ, Rusty (1989-92) LACHEMANN, Rene (2003-04) MAHONEY, Jim (1985-86) MARTINEZ, Edgar (2015-) MARTINEZ, Marty (1984-86, 92) MAZEROSKI, Bill (1979-80) McLAREN, John (1993-02, 2007) MEJIAS, Sammy (1993-99) MOLITOR, Paul (2004) MOSES, John (2000-03) MYERS, Dave (2001-2004) NAVARRO, Jaime (2011-13) NEWMAN, Jeff (2005) NIXON, Russ (1992) PAUL, Mike (1989-91) PENTLAND, Jeff (2006-08) PERLOZZO, Sammy (1993-95, 2008) PERRY, Gerald (2000-02) PINSON, Vada (1977-80,1982-83) PLUMMER, Bill (1982-83, 1988-91) POWELL, Alonzo (2010) PRICE, Bryan (2000-05) REGAN, Phil (1984-86) REYES, Cananea (1981) RIGGLÉMAN, Jim (2008) RODRIGUEZ, Eddie (2008) ROHN, Dan (2006) ROJAS, Mike (2014-15) ROOF, Phil (1983-88) SINATRO, Matt (1995-2002) SLATON, Jim (2005-07) SMITH, Steve (1996-99) SNYDER, Jim (1988) STOCK, Wes (1977-81) STOTTLEMYRE, Mel (2008) STOTTLEMYRE JR., Mel (2016-) SWEET, Rick (1984) THOMPSON, Robby (2011-13) THURMAN, Gary (2007)

TINSLEY, Lee (2009-10) TOLAN, Bobby (1987) VAN BURKLEO, Ty (2009-10) VAN SLYKE, Andy (2014-15) VIRGIL, Ozzie (1986-88) WAITS, Rick, (2014-15) WARTHEN, Dan (1991-92) WETTELAND, John (2009-10) WILLIAMS, Stan (1998-99) WILLIS, Carl (2010-13) W00DWARD, Chris (2014-15)

#### MARINERS FIRSTS . . .

GAME: 4/6/77 vs. California. 7-0 loss BATTER: Dave Collins, 4/6/77 HIT: Jose Baez, 4/6/77 RUN: Dave Collins, 4/8/77

WIN: 7-6 vs. California, 4/8/77, Kingdome WINNING PITCHER: Bill Laxton, 4/8/77

SAVE: John Montague, 4/8/77

**RBI:** Dan Mever. 4/8/77 **GAME-WINNING HIT:** Larry Milbourne, 4/8/77

HOME RUN: Juan Bernhardt, 4/10/77, off Frank Tanana (Cal.), Kingdome .500 MONTH: August, 1978, 13-13 WINNING SEASON: 1991, 83-79 **DIVISION CHAMPIONSHIP: 1995, 79-66** 

# ATTENDANCE INFORMATION YEAR-BY-YEAR

YEAR	HOME	DATES	AVG.	ROAD	DATES	AVG.	TOTAL
1977	1,338,511	76	17,612	1,109,194	78	14,220	2,447,705
1978	877,440	78	11,249	1,122,624	72	15,592	2,000,064
1979	844,455	80	10,556	1,381,572	76	18,179	2,226,027
1980	836,204	80	10,453	1,396,912	79	17,682	2,233,116
1981	636,276	56	11,362	804,473	51	15,774	1,440,749
1982	1,070,404	81	13,215	1,354,339	77	17,589	2,424,743
1983	813,537	81	10,044	1,492,526	81	18,426	2,306,063
1984	870,372	81	10,745	1,491,641	81	19,124	2,362,013
1985	1,128,696	81	13,935	1,470,790	81	18,158	2,599,486
1986	1,029,045	81	12,704	1,558,546	78	19,482	2,587,591
1987	1,134,255	81	14,003	1,795,683	80	22,446	2,929,938
1988	1,022,398	81	12,622	1,845,049	78	23,654	2,867,447
1989	1,298,443	81	16,030	1,943,845	79	24,606	3,242,288
1990	1,509,727	81	18,639	2,193,421	80	27,418	3,703,148
1991	2,147,905	81	26,517	2,205,667	80	27,571	4,353,572
1992	1,651,398	81	20,388	2,160,309	80	27,004	3,811,707
1993	2,051,853	81	25,332	2,307,636	81	28,489	4,359,489
1994	1,104,206	44	25,096	1,971,240	67	29,421	3,075,446
1995	1,643,107	73	22,508	1,777,159	72	24,683	3,420,266
1996	2,723,850	81	33,628	2,221,343	79	28,118	4,945,193
1997	3,192,237	81	39,410	2,409,664	80	30,121	5,601,901
1998	2,644,305	81	32,646	2,410,478	78	30,904	5,054,783
1999	2,916,346	81	36,004	2,446,783	80	30,585	5,363,129
2000	3,150,034	81	38,889	2,208,974	80	27,612	5,359,008
2001	3,507,975	81	43,308	2,572,884	81	31,764	6,080,859
2002	3,540,482	81	43,710	2,233,133	81	27,570	5,773,615
2003	3,269,268	81	40,361	2,197,822	80	27,473	5,467,090
2004	2,942,054	81	36,322	2,260,923	80	28,262	5,202,977
2005	2,725,549	81	33,649	2,235,852	81	27,603	4,961,401
2006	2,481,375	81	30,633	2,320,358	81	28,648	4,801,639
2007	2,672,485	81	32,994	2,602,141	79	32,938	5,274,626
2008	2,332,530	81	28,797	2,415,640	81	29,823	4,748,170
2009	2,196,461	81	27,117	2,209,927	79	27,974	4,406,388
2010	2,085,630	81	25,752	2,252,588	81	27,810	4,338,218
2011	1,896,936	81	23,419	2,257,736	81	27,873	4,154,672
2012	1,723,301	81	21,275	2,289,275	81	28,263	4,012,576
2013	1,761,661	81	21,749	2,304,056	81	28,445	4,065,717
2014	2,063,624	81	25,477	2,252,704	81	28,159	4,316,328
2015	2,193,041	81	27,075	2,353,217	81	29,052	4,546,258
2016	2,268,615	81	28,008	2,293,061	81	28,309	4,561,676
TOTAL	77,295,991	3,160	24,460	80,131,185	3,138	25,535	157,427,082

#### 2016 HOME CROWDS Safeco Smallest: Safeco Largest:

47,065 vs. OAK (4/8/16) 13,376 vs. TEX (4/12/16) 45,618 vs. LAA (8/6/16) 44,812 vs. LAA (8/7/16) 13,468 vs. TEX (4/11/16) 13,837 vs. HOU (4/26/16)

# **Top 10 Crowds**

# **Highest - Safeco**

47,065 vs. OAK (4/8/16) 46,596 vs. NYY (5/9/04) 46,532 vs. NYY (8/14/04) 46,491 vs. NYY (5/7/04) 46,454 vs. NYY (5/8/04) 46,376 vs. BOS (8/5/07) 46,359 vs. NYY (8/13/04) 46,340 vs. CIN (6/22/07) 8 ---9 ---46,337 vs. TEX (3/31/08) 10 — 46,335 vs. NYY (8/15/04)

#### Lowest - Safeco

9,808 vs. HOU (9/9/13) 9,818 vs. BAL (4/29/13) 2 10,241 vs. HOU (9/10/13) 3 10,267 vs. HOU (6/11/13) 10,467 vs. HOU (4/22/14) 10,496 vs. HOU (4/10/13) 10,347 vs. HOU (9/9/14) 10,765 vs. HOU (4/9/13) 8 \_\_\_ 9 — 11,352 vs. CLE (4/18/12) 10 — 11,659 vs. LAA (5/29/14)

# Highest -**Kingdome**

57,816 vs. CLE (3/31/98) 57,806 vs. MIN (4/11/94) 57,762 vs. CAL (4/6/77) 57,574 vs. NYY (4/1/97) 3 ---5 57,502 vs. CWS (3/31/96) 57,408 vs. BAL (5/18/97) 57,362 vs. NYY (8/22/97) 8 – 57,356 vs. NYY (6/14/97) 57,300 vs. BAL (5/17/97) 9\_ 57,285 vs. NYY (8/23/97) 10 ---

# **MARINERS HOME** ATTENDANCE RECORDS

Season	3,540,482 in 2002
Single Game (night)	57,806 vs. MIN, April 11, 1994
Single Game (day)	57,816 vs. CLE, March 31, 1998
Single Game (playoff)	59,579 vs. BAL, Oct. 1, 1997
Doubleheader	41,365 vs. KC, Aug. 28, 2004
Opening Game	57,816 vs. CLE, March 31, 1998
Largest Walk-up	23,625 vs. NYY, May 9, 1981
Largest Day of Game Sale	
Home vs. One Club, Season	442,176 vs. TEX in 2001 (10 dates)
2-Date Series	114,443 vs. LAD, June 14-15, 1997
3-Date Series	169,086 vs. NYY, Aug. 22-24, 1997
4-Date Series	183,950 vs. CLE, Aug. 1-4, 2002
5-Date Series	117,824 vs. CAL, April 6-10, 1977
Smallest Crowd	3,630 vs. KC, Sept. 28, 1983
Largest Seattle Baseball Crowd	59.579, 1997 ALDS Game 1, Oct. 1, 1997

# MARINERS ROAD ATTENDANCE RECORDS

Season	2,602,141 in 2007
	61,065 at SD, June 16, 2001
Smallest Crowd	

# **CROWDS BY OPPONENT**

	HOME	ROAD
Baltimore	57,408 (5/18/97)	48,199 (7/26/98)
Boston	57,110 (4/5/97)	38,115 (7/23/11)
Chicago (AL)	57,502 (3/31/96)	45,646 (9/17/83)
Cleveland	57,816 (3/31/98)	59,671 (6/9/89)
Detroit	57,103 (5/31/97)	44,207 (5/27/77)
Houston	41,391 (7/16/16)	42,019 (6/17/07)
Kansas City	49,802 (7/19/97)	39,447 (6/27/87)
Los Angeles (AL)	57,762 (4/6/77)	59,860 (4/21/85)
Minnesota	57,806 (4/11/94)	52,279 (4/6/82)
New York (AL)	57,574 (4/1/97)	55,593 (6/15/83)
Oakland	56,533 (9/20/96)	46,786 (4/17/81)
Tampa Bay	46,867 (5/24/98)	40,212 (5/30/98)
Texas	56,044 (4/6/92)	49,289 (4/4/16)
Toronto	56,074 (8/28/93)	50,527 (8/20/93)
Arizona	45,888 (7/17/01)	48,488 (6/27/98)
Atlanta	45,971 (6/14/03)	47,158 (6/21/08)
Chicago (NL)	46,083 (6/7/02)	41,401 (7/30/16)
Cincinnati	46,340 (6/22/07)	38,200 (5/21/16)
Colorado	55,980 (6/13/97)	48,422 (8/28/97)
Los Angeles (NL)	57,345 (6/14/97)	54,213 (8/31/97)
Miami	24,159 (6/18/08)	20,519 (6/7/05)
Milwaukee	56,882 (4/6/96)	47,119 (5/29/94)
New York (NL)	45,841 (6/19/05)	52,154 (6/25/08)
Philadelphia	27,162 (6/16/05)	21,145 (6/15/03)
Pittsburgh	25,418 (6/29/16)	35,483 (7/27/16)
St. Louis	45,849 (6/12/02)	40,269 (6/15/10)
San Diego	45,641 (6/29/03)	61,065 (6/16/01)
San Francisco	48,313 (7/1/97)	42,099 (6/15/15)
Washington	43,346 (6/13/04)	39,108 (6/11/05)

# 2017 SEATTLE MARINERS POSTSEASON



Edgar Martinez drove in the winning run in Game 5 of 1995 A.L. Division Series.

# **2001 AL DIVISION SERIES**

## Mariners defeat Indians, 3-2

The Mariners reached the playoffs for the fourth time in seven years after winning an American League record 116 games during the regular season. Seattle defeated the Indians 3-2 in the Division Series to advance to its second ALCS in club history. **Edgar Martinez** led the way during the Division series, batting .313 (5x16) with 2 home runs and 5 RBI. LHP **Jamie Moyer** won Games #285 to go 2-0. 1.50 during the 5-game series.

Game #1: October 9, 2001 at Safeco Field

Cleveland 000 301 010 — 5 11 1 SP/WP - Colon Seattle 000 000 000 — 0 6 1 SP/LP - Garcia

HR - Burks Att: 48,003

Game #2: October 11, 2001 at Safeco Field

Cleveland 000 000 100 — 1 6 0 SP/LP - Finley
Seattle 400 010 00X — 5 6 0 SP/WP - Moyer

HR - Cameron, Martinez, Bell Att: 48,052

Game #3: October 13, 2001 at Jacobs Field

Seattle 100 000 100 — 2 7 3 SP/LP - Sele Cleveland 224 013 05X — 17 19 0 SP/WP - Sabathia

HR - Gonzalez, Lofton, Thome Att: 45,069

Game #4: October 14, 2001 at Jacobs Field

Seattle 000 000 312 — 6 11 0 SP/WP - Garcia Cleveland 010 000 100 — 2 5 2 SP/LP - Colon

HR - Gonzalez, Martinez Att: 45,025

Game #5, October 15, 2001 at Safeco Field

Cleveland 001 000 000 — 1 4 0 SP/LP - Finley

Seattle 020 000 10X — 3 9 1 SP/WP - Moyer; S - Sasaki

Att: 47,867

## **CLUB BATTING**

PLAYER	AVG	ե	AB	K	н	IR	ZB	3B	HK	KBI	BB	50	28	US.
Bell,D	.313	5	16	2	5	9	1	0	1	2	1	6	0	0
Boone,B	.095	5	21	1	2	2	0	0	0	0	1	11	1	0
Buhner, J	.000	2	3	0	0	0	0	0	0	0	2	1	0	0
Cameron,M	.222	5	18	2	4	10	3	0	1	3	2	7	0	1
Gipson Jr,C	.000	1	1	0	0	0	0	0	0	0	0	0	0	0
Javier,S	.250	4	8	2	2	3	1	0	0	0	2	1	0	0
Lampkin,T	.000	2	2	0	0	0	0	0	0	0	0	2	0	0
Martin,A	.000	3	2	1	0	0	0	0	0	0	0	0	0	0
Martinez,E	.313	5	16	3	5	12	1	0	2	5	5	2	1	0
McLemore,M	.167	5	18	0	3	3	0	0	0	3	1	8	0	0
Olerud,J	.176	5	17	1	3	3	0	0	0	1	3	5	0	0
Sprague,E	.000	1	1	0	0	0	0	0	0	0	0	0	0	0
Suzuki,I	.600	5	20	4	12	13	1	0	0	2	1	0	1	2
Vazquez,R	.000	1	0	0	0	0	0	0	0	0	0	0	0	0
Wilson,D	.200	5	15	0	3	4	1	0	0	0	0	5	0	0
SEATTLE	.247	5	158	16	39	59	8	0	4	16	18	48	3	3
CLEVELAND	.260	5	173	26	45	71	9	1	5	25	13	43	1	0

PITCHER	W	L	ERA	G	GS	CG	SH0	SV	IP	Н	R	ER	HR	BB	S0
Abbott,P	0	0	24.00	1	0	0	0	0	3.0	9	8	8	3	5	3
Charlton,N	0	0	0.00	1	0	0	0	0	1.2	0	0	0	0	0	2
Garcia,F	1	1	3.86	2	2	0	0	0	11.2	13	6	5	1	3	13
Halama,J	0	0	0.00	2	0	0	0	0	3.0	3	0	0	0	0	3
Moyer,J	2	0	1.50	2	2	0	0	0	12.0	8	2	2	0	2	10
Nelson,J	0	0	0.00	3	0	0	0	0	3.0	1	0	0	0	1	5
Paniagua,J	0	0	27.00	2	0	0	0	0	2.0	4	6	6	1	2	1
Rhodes, A	0	0	0.00	3	0	0	0	0	2.2	1	0	0	0	0	1
Sasaki,K	0	0	0.00	3	0	0	0	1	3.0	1	0	0	0	0	5
Sele,A	0	1	9.00	1	1	0	0	0	2.0	5	4	2	0	0	0
SEATTLE	3	2	4.70	5	5	0	0	1	44.0	45	26	23	5	13	43
CLEVELAND	2	3	3.35	5	5	0	1	0	43.0	39	16	16	4	18	48

# 2001 AL CHAMPIONSHIP SERIES

## Yankees defeat Mariners, 4-1

The Mariners fell short of reaching the first World Series in club history, dropping the ALCS to the Yankees for the second consecutive season. **Bret Boone** led the Mariners on offense batting .316 (6x19) with 2 home runs. **Jamie Moyer** capped his excellent postseason earning the win in Game #3 allowing 4 hits and 2 runs in 7.0 innings.

#### Game #1: October 17, 2001 at Safeco Field

New York 010 200 001 — 4 9 0 SP/WP - Pettitte; S - Rivera

Seattle 000 010 001 — 2 4 0 SP/LP - Sele

HR - O'Neill Att: 47,644

Game #2: October 18, 2001 at Safeco Field

New York 030 000 000 — 3 9 1 SP/WP - Mussina; S - Rivera

Seattle 000 200 000 — 2 6 0 SP/LP - Garcia

HR - Javier Att: 47,791

Game #3: October 20, 2001 at Yankee Stadium

Seattle 000 027 212 — 14 15 0 SP/WP - Moyer New York 200 000 010 — 3 7 2 SP/LP - Hernandez

HR - Williams, Olerud, Boone, Buhner Att: 56,517

Game #4: October 21, 2001 at Yankee Stadium

Seattle 000 000 010 — 1 2 0 SP - Abbott; LP - Sasaki New York 000 000 012 — 3 4 0 SP - Clemens; WP - Rivera

HR - Boone, Williams, Soriano Att: 56,375

Game #5: October 22, 2001 at Yankee Stadium

Seattle 000 000 300 — 3 9 1 SP/LP - Sele New York 004 104 03X — 12 13 1 SP/WP - Pettitte

HR - Williams, O'Neill, T. Martinez Att: 56,370

## CLUB BATTING

PLAYER	AVG	G	AB	R	Н	TB	2B	3B	HR	RBI	BB	S0	SB	CS
Bell,D	.188	5	16	1	3	3	0	0	0	4	0	3	0	0
Boone,B	.316	5	19	2	6	12	0	0	2	6	2	2	0	0
Buhner, J	.333	3	6	2	2	5	0	0	1	1	1	3	0	0
Cameron,M	.176	5	17	3	3	5	2	0	0	0	4	4	0	0
Gipson Jr,C	.000	2	1	1	0	0	0	0	0	0	0	0	0	0
Guillen,C	.250	3	8	1	2	2	0	0	0	0	0	1	0	0
Javier,Ś	.214	5	14	2	3	6	0	0	1	2	1	3	1	0
Lampkin,T	.250	2	4	0	1	1	0	0	0	0	1	2	0	0
Martin,A	.500	2	2	1	1	3	0	1	0	0	0	0	0	0
Martinez,E	.150	5	20	1	3	4	1	0	0	0	1	6	0	0
McLemore,M	.143	5	14	1	2	4	0	1	0	3	2	2	0	0
Olerud,J	.211	5	19	2	4	7	0	0	1	3	2	4	0	0
Suzuki,I	.222	5	18	3	4	5	1	0	0	1	4	4	2	0
Wilson,D	.154	4	13	2	2	2	0	0	0	0	0	1	0	0
SEATTLE	.211	5	171	22	36	59	4	2	5	20	18	35	3	0
NEW YORK	.264	5	159	25	42	70	7	0	7	24	23	31	3	3

PITCHER	W	L	ERA	G	GS	CG	SH0	SV	IP	Н	R	ER	HR	BB	S0
Abbott,P	0	0	0.00	1	1	0	0	0	5.0	0	0	0	0	8	2
Charlton,N	0	0	0.00	2	0	0	0	0	1.2	1	0	0	0	2	2
Garcia,F	0	1	3.68	1	1	0	0	0	7.1	7	3	3	0	4	6
Halama,J	0	0	13.50	2	0	0	0	0	2.0	3	3	3	0	0	0
Moyer, J	1	0	2.57	1	1	0	0	0	7.0	4	2	2	1	1	5
Nelson,J	0	0	0.00	2	0	0	0	0	2.1	1	0	0	0	1	3
Paniagua,J	0	0	12.27	3	0	0	0	0	3.2	7	5	5	1	1	1
Pineiro, J	0	0	4.50	1	0	0	0	0	2.0	4	1	1	0	2	5
Rhodes,A	0	0	4.50	2	0	0	0	0	2.0	2	1	1	1	0	2
Sasaki,K	0	1	54.00	1	0	0	0	0	0.1	2	2	2	1	0	0
Sele,A	0	2	3.60	2	2	0	0	0	10.0	11	8	4	3	4	5
SEATTLE	1	4	4.36	5	5	0	0	0	43.1	42	25	21	7	23	31
NEW YORK	4	- 1	3.80	5	5	0	0	2	45.0	36	22	19	5	18	35

# 2000 AL DIVISION SERIES

## Mariners defeat White Sox, 3-0

Behind what was then a club-record 91 victories, the Mariners clinched the American League Wild Card berth on the final day of the regular season. The Mariners swept the AL Central champion Chicago White Sox in the Division Series. The Mariners clinched the series sweep on a suicide squeeze bunt by **Carlos Guillen** in the bottom of the 9th inning to give the Mariners a 2-1 win in the first postseason game at Safeco Field.

Game #1: October 3, 2000 at Comiskey Park

Seattle 210 000 100 3 — 7 13 0 SP - Garcia; WP - Mesa; S - Sasaki

Chicago 022 000 000 0 — 4 9 0 SP - Parque; LP - Foulke

HR - Oliver, Durham, Martinez, Olerud Att: 45,290

Game #2: October 4, 2000 at Comiskey Park

Seattle 020 110 001 — 5 9 1 SP/WP - Abbott; S - Sasaki

Chicago 101 000 000 — 2 5 1 SP/LP - Sirotka

HR - Buhner Att: 45,383

Game #3: October 6, 2000 at Safeco Field

Att: 48,010

## **CLUB BATTING**

PLAYER	AVG	G	AB	R	Н	TB	2B	3B	HR	RBI	BB	S0	SB	CS
Bell,D	.364	3	11	0	4	5	1	0	0	1	2	2	0	0
Buhner, J	.200	2	5	1	1	4	0	0	1	1	2	0	0	0
Cameron,M	.250	3	12	2	3	3	0	0	0	2	0	0	1	0
Guillen,C	1.000	1	1	0	1	1	0	0	0	1	0	0	0	0
Henderson,R	.400	3	5	3	2	2	0	0	0	0	1	0	1	0
lbañez,R	.375	3	8	2	3	3	0	0	0	0	0	0	0	0
Javier,S	.167	3	6	0	1	1	0	0	0	1	0	3	0	0
Martin,A	.000	1	1	0	0	0	0	0	0	0	0	0	0	0
Martinez,E	.364	3	11	2	4	8	1	0	1	2	2	1	0	0
McLemore,M	.111	3	9	1	1	1	0	0	0	0	2	1	0	0
Olerud,J	.300	3	10	2	3	6	0	0	1	2	2	1	0	0
Oliver,J	.250	3	4	1	1	4	0	0	1	1	0	1	0	0
Rodriguez,A	.308	3	13	0	4	4	0	0	0	2	0	2	0	1
Wilson,D	.000	2	3	0	0	0	0	0	0	1	1	2	0	0
SEATTLE	.283	3	99	14	28	42	2	0	4	14	12	13	2	1
CHICAGO	.185	3	92	7	17	30	6	2	1	6	15	16	4	0

PITCHER	W	L	ERA	G	GS	CG	SH0	SV	IP	Н	R	ER	HR	BB	S0
Abbott,P	1	0	1.59	1	1	0	0	0	5.2	5	2	1	0	3	1
Garcia,F	0	0	10.80	1	1	0	0	0	3.1	6	4	4	1	3	2
Mesa,J	1	0	0.00	2	0	0	0	0	2.0	0	0	0	0	1	2
Paniagua,J	1	0	0.00	2	0	0	0	0	2.1	1	0	0	0	2	3
Rhodes,A	0	0	0.00	3	0	0	0	0	2.2	0	0	0	0	2	2
Sasaki,K	0	0	0.00	2	0	0	0	2	2.0	1	0	0	0	0	5
Sele,A	0	0	1.23	1	1	0	0	0	7.1	3	1	1	0	3	1
Tomko,B	0	0	0.00	1	0	0	0	0	2.2	1	0	0	0	1	0
SEATTLE	3	0	1.93	3	3	0	0	2	28.0	17	7	6	1	15	16
CHICAGO	0	3	3.95	3	3	0	0	0	27.1	28	14	12	4	12	13

# 2000 AL CHAMPIONSHIP SERIES

## Yankees defeat Mariners, 4-2

The Mariners dropped the AL Championship Series to the eventual World Series champion New York Yankees in six games. Seattle jumped ahead quickly in the series with a 2-0 win in Game #1, but the Yankees won the next three games to take a 3-1 lead. Seattle held a 4-3 lead after 6 innings in Game #6, before the Yankees clinched the series behind a 6-run 7th inning. Alex Rodriguez hit .409 (9x22) in the series with 2 home runs and 5 RBI and Freddy Garcia recorded both wins going 2-0 with a 1.54 ERA (2 ER, 11.2 IP).

Game #1: October 10, 2000 at Yankee Stadium

Seattle SP/WP - Garcia; S - Sasaki

New York SP/LP - Neagle

HR - Rodriguez Att: 54,481

Game #2: October 11, 2000 at Yankee Stadium

Seattle 001 000 000 - 1 7 2 SP - Halama; LP - Rhodes 000 000 07x — 7 14 0 New York SP/WP - Hernandez

HR - Jeter Att: 55,317

Game #3: October 13, 2000 at Safeco Field

New York 021 001 004 - 8 13 0 SP/WP - Pettitte; S - Rivera

Seattle 100 010 000 — 2 10 1 SP/LP - Sele

HR - Williams, T. Martinez Att: 47,827

Game #4: October 14, 2000 at Safeco Field

New York 000 030 020 - 5 5 0 SP/WP - CLEMENS Seattle 000 000 000 - 0 1 0 SP/LP - Abbott

HR - Jeter, Justice Att: 47,803

Game #5: October 15, 2000 at Safeco Field

New York 000 200 000 - 2 8 0 SP/LP - Neagle

100 050 00x — 6 8 0 SP/WP - Garcia Seattle

HR - E. Martinez, Olerud Att: 47.802

Game #6: October 17, 2000 at Yankee Stadium

SP - Halama; LP - Paniagua Seattle 

New York SP/WP - Hernandez

HR - Guillen, Justice, Rodriguez Att: 56,598

## **CLUB BATTING**

PLAYER	AVG	G	AB	R	Н	TB	2B	3B	HR	RBI	BB	S0	SB	CS
Bell,D	.222	5	18	0	4	4	0	0	0	0	0	0	0	0
Buhner, J	.182	4	11	0	2	2	0	0	0	0	1	6	0	0
Cameron,M	.111	6	18	3	2	2	0	0	0	1	2	7	1	0
Gipson Jr,C	.000	2	0	0	0	0	0	0	0	0	0	0	0	0
Guillen,C	.200	2	5	1	1	4	0	0	1	2	2	2	0	1
Henderson,R	.222	3	9	2	2	3	1	0	0	1	2	2	0	1
lbañez,R	.000	6	9	0	0	0	0	0	0	0	0	2	0	0
Javier,S	.071	4	14	0	1	1	0	0	0	1	0	4	0	0
Martin,A	.182	4	11	1	2	4	2	0	0	0	2	3	0	0
Martinez,E	.238	6	21	2	5	9	1	0	1	4	3	5	0	0
McLemore,M	.250	5	16	2	4	7	3	0	0	2	2	1	0	0
Olerud,J	.350	6	20	3	7	13	3	0	1	2	2	2	1	0
Oliver,J	.167	4	6	0	1	1	0	0	0	0	1	1	0	0
Rodriguez,A	.409	6	22	4	9	17	2	0	2	5	3	8	1	0
Wilson,D	.091	4	11	0	1	1	0	0	0	0	1	5	0	0
SEATTLE	.215	6	191	18	41	68	12	0	5	18	21	48	3	2
NEW YORK	.279	6	204	31	57	85	10	0	6	31	25	41	4	2

PITCHER	W	L	ERA	G	GS	CG	SH0	sv	IP	Н	R	ER	HR	ВВ	S0
Abbott,P	0	1	5.40	1	1	0	0	0	5.0	3	3	3	1	3	3
Garcia,F	2	0	1.54	2	2	0	0	0	11.2	10	2	2	0	4	11
Halama,J	0	0	2.89	2	2	0	0	0	9.1	10	3	3	0	5	3
Mesa,J	0	0	12.46	3	0	0	0	0	4.1	5	6	6	2	3	3
Paniagua,J	0	1	4.15	5	0	0	0	0	4.1	4	2	2	0	1	4
Ramsay,R	0	0	0.00	2	0	0	0	0	1.2	2	0	0	0	0	1
Rhodes,A	0	1	31.50	4	0	0	0	0	2.0	8	7	7	1	4	5
Sasaki,K	0	0	0.00	2	0	0	0	1	2.2	3	0	0	0	1	3
Sele,A	0	1	6.00	1	1	0	0	0	6.0	9	4	4	2	0	4
Tomko,B	0	0	7.20	2	0	0	0	0	5.0	3	4	4	0	4	4
SEATTLE	2	4	5.37	6	6	0	1	1	52.0	57	31	31	6	25	41
NEW YORK	4	2	3.06	6	6	1	1	1	53.0	41	18	18	5	21	48

# 1997 AL DIVISION SERIES

# Orioles defeat Mariners, 3-1

The Mariners captured their second AL West title in three years, reaching the 90-win plateau for the first time in club history. Seattle lost the first two games of the AL Division Series against the Orioles by identical 9-3 scores at the Kingdome. The Mariners bounced back with a 4-2 win in Game #3 at Camden Yards, but dropped the series with a 3-1 loss in Game #4. Center fielder Ken Griffey Jr. was named the AL MVP, but hit .133 (2x15) in the playoff series.

Game #1: October 1, 1997 at the Kingdome

Baltimore 001 044 000 — 9 13 0 SP/WP - Mussina Seattle 000 100 101 — 3 7 1 SP/LP - Johnson

HR—Berroa, Hoiles, Martinez, Buhner, Rodriguez Att: 59,579

Game #2: October 2, 1997 at the Kingdome

Baltimore 010 020 240 — 9 14 0 SP/WP - Erickson Seattle 200 000 100 — 3 9 0 SP/LP - Moyer

HR—Baines, Anderson Att: 59,309

Game #3: October 4, 1997 at Camden Yards

Seattle 001 010 002 — 4 11 0 SP/WP - Fassero Baltimore 000 000 002 — 2 5 0 SP/LP - Key

HR—Buhner, Sorrento Att: 49,137

Game #4: October 5, 1997 at Camden Yards

Seattle 010 000 000 — 1 2 0 SP/LP - Johnson

Baltimore 200 010 00x — 3 7 0 SP/WP - Mussina; S - Myers

Att: 48,766

## **CLUB BATTING**

CLUB	AVG	G	AB	R	Н	TB	2B	3B	HR	RBI	BB	S0	SB	CS
Amaral,R	.500	2	4	2	0	0	0	0	0	0	0	1	0	0
Blowers,M	.200	3	5	0	1	1	0	0	0	0	0	3	0	0
Buhner, J	.231	4	13	2	3	9	0	0	2	2	3	6	0	0
Cora,J	.176	4	17	1	3	3	0	0	0	0	0	4	0	0
Ducey,R	.500	2	4	0	2	2	0	0	0	1	0	0	0	0
Gates,B	.000	2	4	0	0	0	0	0	0	0	0	0	0	0
Griffey Jr.,K	.133	4	15	0	2	2	0	0	0	2	1	3	2	0
Kelly,R	.308	4	13	1	4	7	3	0	0	1	0	3	0	0
Martinez,E	.188	4	16	2	3	9	0	0	2	3	0	3	0	0
Rodriguez,A	.313	4	16	1	5	9	1	0	1	1	0	5	0	0
Sheets,A	.333	2	3	0	1	1	0	0	0	0	0	2	0	0
Sorrento,P	.300	4	10	2	3	7	1	0	1	1	2	3	0	0
Wilson,D	.000	4	13	0	0	0	0	0	0	0	0	9	0	0
SEATTLE	.218	4	133	11	29	48	5	0	6	11	7	42	2	0
RAITIMORE	.289	4	135	23	39	68	11	0	6	23	16	27	2	2

CLUB	W	L	ERA	G	GS	SH0	SV	IP	Н	R	ER	HR	BB	S0
Ayala,B	0	0	40.50	1	0	0	0	1.1	4	6	6	1	3	2
Charlton,N	0	0	0.00	2	0	0	0	2.1	2	0	0	0	0	1
Fassero, J	1	0	1.13	1	1	0	0	8.0	3	1	1	0	4	3
Johnson,R	0	2	5.54	2	2	0	0	13.0	14	8	8	3	6	16
Moyer,J	0	1	5.79	1	1	0	0	4.2	5	3	3	1	1	2
Slocumb,H	0	0	4.50	2	0	0	0	2.0	3	1	1	0	1	0
Spoljaric,P	0	0	0.00	2	0	0	0	1.2	4	0	0	0	0	1
Timlin,M	0	0	54.00	1	0	0	0	0.2	3	4	4	1	1	1
Wells,B	0	0	0.00	1	0	0	0	1.1	1	0	0	0	0	1
SEATTLE	1	3	5.91	4	4	0	0	35.0	39	23	23	6	16	27
BALTIMORE	3	1	2.75	4	4	0	1	36.0	29	11	11	6	7	42

Att: 57.944

# 1995 AL DIVISION SERIES

## Mariners defeat Yankees, 3-2

One of the greatest comebacks in MLB history sent the Mariners to the playoffs for the first time in club history. Seattle was 13 games behind the Angels on Aug. 13, and 7.5 back at the beginning of September, and prevailed in a one-game playoff to earn a trip to the ALDS. After losing the first two games of the ALDS vs. the Yankees, the Mariners "Refused to Lose," winning the final three games to advance to the ALCS. **Edgar Martinez** hit .571 (12x21) with 2 homers and 10 RBI in the 5-game series, including the game-winning double in the bottom of the 9th inning to score **Ken Griffey Jr.** in Game #5.

Game #1: October 3, 1995 at Yankee Stadium

Seattle 000-101-202 — 6 9 0 SP - Bosio; LP - Nelson

New York 002-002-41x — 9 13 0 SP/WP - Cone

HR - Boggs, Griffey 2, Sierra Att: 57,178

Game #2: October 4, 1995 at Yankee Stadium

Seattle 001-001-200-001-000 — 5 16 2 SP - Benes; LP - Belcher New York 000-012-100-001-002 — 7 11 0 SP - Pettitte; WP - Rivera

HR - Coleman, Sierra, Mattingly, O'Neill, Griffey, Leyritz Att: 57,126

Game #3: October 6, 1995 at the Kingdome

New York 000-100-120 — 4 6 2 SP/LP - McDowell

Seattle 000-024-10x — 7 7 0 SP/WP - Johnson; S - Charlton

HR - B. Williams 2. T. Martinez. Stanley

Game #4: October 7, 1995 at the Kingdome

 New York
 302-000-012 — 8 14 1
 SP - Kamieniecki; LP - Wetteland

 Seattle
 004-011-05x — 11 16 0
 SP - Bosio; WP - Charlton; S - Risley

HR - O'Neill, E. Martinez 2, Griffey, Buhner Att: 57,180

Game #5: October 8, 1995 at the Kingdome

 New York
 000-202-000-01 — 5
 6
 0
 SP - Cone; LP - McDowell

 Seattle
 001-100-020-02 — 6
 15
 0
 SP - Benes; WP - Johnson

HR - Cora, O'Neill, Griffey

Att: 57,411

**CLUB BATTING** 

CLUB	AVG	G	AB	R	Н	TB	2B	3B	HR	RBI	ВВ	S0	SB	CS
Amaral,R	.000	0	0	0	0	0	0	0	0	0	0	0	0	0
Blowers,M	.167	5	18	0	3	3	0	0	0	1	3	7	0	0
Buhner, J	.458	5	24	2	11	15	1	0	1	3	2	4	0	1
Coleman,V	.217	5	23	6	5	10	0	1	1	1	2	4	1	0
Cora,J	.316	5	19	7	6	10	1	0	1	1	3	0	1	0
Diaz.A	.333	2	3	0	1	1	0	0	0	0	1	1	0	0
Fermin,F	.000	3	1	0	0	0	0	0	0	0	0	1	0	0
Griffey Jr.,K	.391	5	23	9	9	24	0	0	5	7	2	4	1	0
Martinez, E	.571	5	21	6	12	21	3	0	2	10	6	2	0	0
Martinez, T	.409	5	22	4	9	13	1	0	1	5	3	4	0	1
Newson,W	.000	1	1	0	0	0	0	0	0	0	0	1	0	0
Pirkl,G	.000	0	0	0	0	0	0	0	0	0	0	0	0	0
Rodriguez,A	.000	1	1	1	0	0	0	0	0	0	0	0	0	0
Sojo,L	.250	5	20	0	5	5	0	0	0	3	0	3	0	0
Strange,D	.000	2	4	0	0	0	0	0	0	1	1	1	0	0
Widger, C	.000	2	3	0	0	0	0	0	0	0	0	3	0	0
Wilson,D	.118	5	17	0	2	2	0	0	0	1	2	6	0	0
SEATTLE NEW YORK	.315 .259	5 5	200 193	35 33	63 50	104 95	6 12	1 0	11 11	33 32	25 32	41 43	3 1	2 1

CLUB	W	L	ERA	G	GS	SH0	SV	IP	Н	R	ER	HR	BB	S0
Ayala,B	0	0	54.00	2	0	0	0	0.2	6	4	4	1	1	
Belcher,T	0	1	6.23	2	0	0	0	4.1	4	3	3	1	5	0
Benes,A	0	0	5.40	2	2	0	0	11.2	10	7	7	3	9	8
Bosio,C	0	0	10.57	2	2	0	0	7.2	10	9	9	2	4	2
Charlton,N	1	0	2.45	4	0	0	1	7.1	4	2	2	1	3	9
Hibbard,G	0	0	_	0	0	0	0	0.0	0	0	0	0	0	0
Johnson,R	2	0	2.70	2	1	0	0	10.0	5	3	3	1	6	16
Nelson, J	0	1	3.18	3	0	0	0	5.2	7	2	2	0	3	7
Risley,B	0	0	6.00	4	0	0	1	3.0	2	2	2	2	0	1
Wells,B	0	0	9.00	1	0	0	0	1.0	2	1	1	0	1	0
SEATTLE	3	2	5.79	5	5	0	2	51.1	50	33	33	11	32	43
NEW YORK	2	3	5.94	5	5	0	0	50.0	63	35	33	11	25	41

OI LID

# 1995 AL CHAMPIONSHIP SERIES

## Indians defeat Mariners, 4-2

Following a dramatic 3-2 win over the Yankees in the ALDS, the Mariners took on the Indians in their first trip to the American League Championship Series. Seattle dropped the best-of-7 series 4-2 to the Indians. **Jay Buhner** hit .304 (7x23) with 3 home runs and 5 RBI in the series, including a game-winning 3-run home run in the top of the 11th inning in Game #3.

Game #1: October 10, 1995 at the Kingdome

Cleveland 001-000-100 — 2 10 1 SP/LP - D. Martinez

Seattle 020-000-10x — 3 7 0 SP/WP - Wolcott; S - Charlton

HR - Blowers, Belle

Game #2: October 11, 1995 at the Kingdome

Cleveland 000-022-010 — 5 12 0 SP/WP - Hershiser Seattle 000-001-001 — 2 6 1 SP/LP - Belcher

HR - Ramirez 2, Griffey, Buhner Att: 58,144

Att: 57.065

Game #3: October 13, 1995 at Jacobs Field

Seattle 011-000-000-03 — 5 9 1 SP - Johnson; WP - Charlton Cleveland 000-100-010-00 — 2 4 2 SP - Nagy; LP - Tavarez

HR - Buhner 2 Att: 43,643

Game #4: October 14, 1994 at Jacobs Field

Seattle 000-000-000 — 0 6 1 SP/LP - Benes Cleveland 312-001-00x — 7 9 0 SP/WP - Hill

HR - Murray, Thome Att: 43,686

Game #5: October 15, 1995 at Jacobs Field

Seattle 001-010-000 — 2 5 2 SP/LP - Bosio

Cleveland 100-002-00x — 3 10 4 SP/WP - Hershiser; S - Mesa

HR - Thome Att: 43,607

Game #6: October 17, 1995 at the Kingdome

Cleveland 000-010-030 — 4 8 0 SP/WP - D. Martinez Seattle 000-000-000 — 0 4 1 SP/LP - Johnson

HR - Baerga Att: 58,489

## **CLUB BATTING**

CLUB	AVG	u	AB	K	н	IR	ZB	3B	HK	KBI	BB	50	28	US.
Amaral,R	.000	2	2	0	0	0	0	0	0	0	0	1	0	0
Blowers,M	.222	6	18	1	4	7	0	0	1	2	0	4	0	0
Buhner, J	.304	6	23	5	7	18	2	0	3	5	2	8	0	0
Coleman,V	.100	6	20	0	2	2	0	0	0	0	2	6	4	0
Cora,J	.174	6	23	3	4	5	1	0	0	0	1	0	2	0
Diaz,A	.429	4	7	0	3	4	1	0	0	0	1	1	0	0
Fermin,F	.000	2	0	0	0	0	0	0	0	0	0	0	0	0
Griffey Jr.,K	.333	6	21	2	7	12	2	0	1	2	4	4	2	1
Martinez, E	.087	6	23	0	2	2	0	0	0	0	2	5	1	1
Martinez, T	.136	6	22	1	3	3	0	0	0	0	3	7	0	0
Rodriguez,A	.000	1	1	0	0	0	0	0	0	0	0	1	0	0
Sojo,L	.250	6	20	0	5	7	2	0	0	1	0	2	0	0
Strange,D	.000	4	4	0	0	0	0	0	0	0	0	2	0	0
Widger,C	.000	3	1	0	0	0	0	0	0	0	0	1	0	0
Wilson,D	.000	6	16	0	0	0	0	0	0	0	0	4	0	0
SEATTLE	.184	6	201	12	37	60	8	0	5	10	15	46	9	2
CI EVELAND	.257	6	206	23	53	86	6	3	7	21	25	37	9	- 1

CLUB	W	L	ERA	G	GS	SH0	SV	IP	Н	R	ER	HR	BB	S0
Ayala,B	0	0	2.45	2	0	0	0	3.2	3	1	1	1	3	3
Belcher,T	0	1	6.35	1	1	0	0	5.2	9	4	4	1	2	1
Benes,A	0	1	23.14	1	1	0	0	2.1	6	6	6	2	2	3
Bosio,C	0	1	3.38	1	1	0	0	5.1	7	3	2	1	2	3
Charlton,N	1	0	0.00	3	0	0	1	6.0	1	0	0	0	1	5
Johnson,R	0	1	2.35	2	2	0	0	15.1	12	6	4	1	2	13
Nelson,J	0	0	0.00	3	0	0	0	3.0	3	0	0	0	5	3
Risley,B	0	0	0.00	3	0	0	0	2.2	2	0	0	0	1	2
Wells,B	0	0	3.00	1	0	0	0	3.0	2	1	1	0	2	2
Wolcott,B	1	0	2.57	1	1	0	0	7.0	8	2	2	1	5	2
SEATTLE	2	4	3.33	6	6	0	1	54.0	53	23	20	7	25	37
CLEVELAND	4	2	1.64	6	6	2	1	55.0	37	12	10	5	15	46

# 2017 SEATTLE MARINERS - MINOR LEAGUES



# MINOR LEAGUE SYSTEM

Director, Player Development	Andy McKay
Coordinator, Player Development	James Roche
Administrator, Player Development	
Field Coordinator	Mike Micucci
Special Assistant Coordinator	Alvin Davis
Defensive Coordinator	Dan Wilson
Offensive Coordinator	Brant Brown
Pitching Coordinator	Oscar Marin
Catching Coordinator	Tony Arnerich
Coordinator, Player & Staff Systems	David Macias
Special Assistant, Player Development	Pete Harnisch
Athletic Trainer Coordinator	
Assistant Athletic Trainer Coordinator	Ben Fraser
Latin America Athletic Trainer Coordinator	Javier Alvidrez
Performance Specialist Coordinator	Rob Fumagalli
Coordinator, Organizational Learning	Alon Leichman
Coordinator, Communications	Leslie Manning
Peak Performance Coach	David Franco
Peak Performance Coach	James VanOstrand

## MINOR LEAGUE AFFILIATES

#### AAA Tacoma Rainiers (23rd yr.)

Pacific Coast League Cheney Stadium 2502 South Tyler Tacoma, WA 98405 253-752-7707 Ashley Schutt, Director of Operations Pat Listach, Manager Lance Painter, Pitching Coach Dave Berg, Hitting Coach Brian Huter, Coach Tom Newberg, Athletic Trainer Ben Clawson, Athletic Trainer Berek Mendoza, Performance Coach

#### AA Arkansas Travlers (1st yr.)

Texas League
Dickey-Stephens Park
400 West Broadway
No. Little Rock, AR 72114
501-664-1555
Paul Allen, General Manager
Daren Brown, Manager
Ethan Katz, Pitching Coach
Roy Howell, Hitting Coach
Eddie Menchaca, Coach
BJ Downie, Athletic Trainer
Aaron Reis, Performance Coach

#### A Modesto Nuts (1st yr.)

California League
John Thurman Field
601 Necce Drive
Modesto, CA 95351
209-572-4487
Mike Gorrasi, General Manager
Mitch Canham, Manager
Pete Woodworth, Pitching Coach
Joe Thurston, Hitting Coach
Jim Pankovits, Coach
Josh DiLoreto, Athletic Trainer
Andy Lyon, Performance Coach

#### A Clinton LumberKings (9th yr.)

Midwest League
Ashford University Field
537 Ballpark Drive
Clinton, IA 52732
563-242-0727
Ted Tornow, General Manager
Pat Shine, Manager
Doug Mathis, Pitching Coach
David Flores, Hitting Coach
James Lofton, Coach
Lyle Danley, Athletic Trainer
Paul Howey, Performance Coach

## A Everett AquaSox (23rd yr.)

Northwest League Memorial Stadium 3802 Broadway Eversett, WA 98201 425-258-3673 Danny Tetzlaff General Manager Jose Moreno, Manager Jose Moreno, Manager Danielin Acevedo, Pitching Coach Austin Knight, Hitting Coach Andy Bottin, Coach Taylor Bennett, Athletic Trainer Michael Apodaca, Performance Coach

#### R Peoria Mariners (24th yr.)

Arizona League
Peoria Sports Complex
15707 North 83rd Avenue
Peoria, AZ 85382
623-776-4818 - Training Room
623-776-4819 - Clubhouse
Zac Livingston, Manager
Yeol Monzon, Pitching Coach
Moises Hernandez, Pitching Coach
Denny Hocking, Hitting Coach
Jose Umbria, Coach
Randy Roetter, Athletic Trainer
Kevin Childs, Performance Coach
Isaac Ruiz, Clubhouse Manager
Tony Gutierrez, Clubhouse Assistant

#### R Dominican Republic Mariners

Dominican Summer League
Boca Chica, Dominican Republic
Martin Valerio, Director of DR Administration
Emilio Carrasquel, Venezuela Coordinator
Cesar Nicolas, Manager
Jose Veloz, Pitching Coach
Selwyn Langaigne, Hitting Coach
Richard Paz, Infield Coach
Luis Caballero, Coach
Renny Osuna, Coach
Leonardo Santiago, Athletic Trainer
Bladimir Friars, Athletic Trainer
Alexander Pons, Performance Specialist
Geroge Drullard, Performance Coach
Jose Rosa, Performance Coach

# **TACOMA RAINIERS**

BATTERS	AVG		AB	R	Н	2B	RD: 81- 3B	HR	RBI	BB	S0	SB	CS	OBP	SLG	E
* AOKI, NORICHIKA	.323	24	96	17	31	5	0	1	7	8	13	4	0	.374	.406	(
BARON, STEVE BAXTER, MIKE	.241	1 69 2	0 232	0 36	0 56	0 13	0 2	0 7	0 36	0 30	0 51	0 8	0	.341	.405	(
BRANTLY, ROB	.244		303	34	74	13	1	14	43	8	53	0	1	.268	.432	(
FILIA. ERIC	.000	1	1	1	0	0	ò	0	0	1	0	Ö	ò	.500	.000	ì
FREEMAN, MIKE	.305	26 1	105	15	32	6	0	3	15	13	19	1	0	.378	.448	
FREEMAN, MIKE	.314		146		140	23	6	4	39	51	94	12	1	.385	.419	
HEREDIA, GUILLERMO	.312		138	27	43	6	1	2	13	12	15	3	0	.378	.413	
JONES, P.J.	.000	1	1	0	0	0	0	0	0	0	0	0	0	.000	.000	
KIVLEHAN, PATRICK	.293		157	21	46	8	2	8	25	8	49	2	2	.327	.522	
LEE, DAE-HO	.519 045	7 8	27	3	14 1	4 0	0	2	6	2	2	0	0	.552 160	.889	
LITTLEWOOD, MARCUS LUCAS, ED	.232		22 138	21	32	12	1	0	1 22	3 6	7 25	0	0	.160	.045	
MARTE, KETEL	.214	7	28	5	6	2	Ó	0	2	2	1	2	0	.258	.286	
NAVARRO, EFREN	.243		268	40	65	11	3	5	31	28	63	0	0	.316	.362	
O'MALLEY, SHAWN	.317	25	82	15	26	5	1	Ĩ	13	13	18	5	1	.412	.439	
PETERSON, D.J.	.253		178	26	45	7	1	8	35	11	51	0	1	.307	.438	
PIZZANO, DARIO	.259		247	23	64	12	4	2	29	16	42	0	0	.302	.364	
POWELL, BOOG	.270		248	39	67	9	2	3	27	22	42	10	6	.326	.359	
RAMSEY, JAMES	.268	27	97	12	26	5	1	1	6	12	33	0	1	.349	.371	
RAMSEY, JAMES	.265		351	45	93	18	4	9	44	36	113	5	5	.342	.416	
ROBERTSON, DANIEL	.287		108 118		117	19	7	6	46	42	41	13	2	.357	.412	
ROMERO, STEFEN	.304		163	70 17	127 41	24 4	6 0	21 0	85 17	36 9	67 20	1 7	1 4	.361 .295	.541 .276	
SARDINAS, LUIS SHANK, ZACH	.292		281	41	82	16	2	3	22	23	55	1	5	.350	.395	
SMITH, TYLER	.268		392		105	20	0	5	37	20	68	6	2	.309	.357	
STRAUSBORGER, RYAN	.153		111	12	17	2	0	2	11	12	41	6	1	244	.225	
STRAUSBORGER, RYAN	.234	85 2	274	37	64	10	Õ	6	27	22	74	15	4	.299	.336	
SUCRE, JESUS	.273	29	99	7	27	4	1	0	11	3	15	0	1	.301	.333	
TAYLOR, CHRIS	.312	63 2	247	41	77	19	4	3	29	29	49	12	5	.387	.457	
VOGELBACH, DAN	.240		154	26	37	7	0	7	32	42	34	0	0	.404	.422	
VOGELBACH, DAN	.292		159		134	25	2	23	96	97	101	0	0	.417	.505	
ZUNINO, MIKE	.286		280	47 <b>689 1</b> 3	80 338	15	0 <b>39</b>	17 <b>124</b>	57	35 <b>446</b>	69 <b>943</b>	0	1	.376 .336	.521	- 8
			921	009 1	330	248	งฮ	124	658	440	943	81	34	.330	.414	-
TEAM TOTAL	.272	144 43														
TITCHERS	W-L	ERA	G	GS	CG	SHO	SV	IP	Н	R	ER	HR	HB	BB S		W
ITCHERS ALBURQUERQUE, AL	<b>W-L</b> 0-1	<b>ERA</b> 6.00	6	0	0	0	0	6.0	9	4	4	1	0	4	6 0	W
ALBURQUERQUE, AL ALBURQUERQUE, AL	<b>W-L</b> 0-1 1-1	ERA 6.00 4.25	6 30	0 0	0	0 0	0 8	6.0 29.2	9 33	4 16	4 14	1	0	4 17 3	6 0 2 0	W
ITCHERS  ALBURQUERQUE, AL ALBURQUERQUE, AL ARO, JONATHAN	W-L 0-1 1-1 3-2	ERA 6.00 4.25 2.48	6 30 24	0 0 1	0 0 0	0 0 0	0 8 1	6.0 29.2 36.1	9 33 29	4 16 13	4 14 10	1 1 2	0 0 0	4 17 3 10 2	3 0 2 0 5 0	V
ITCHERS  ALBURQUERQUE, AL ALBURQUERQUE, AL ARO, JONATHAN BRENTZ, JAKE	W-L 0-1 1-1 3-2 0-0	6.00 4.25 2.48 16.20	6 30 24 2	0 0 1 0	0 0 0 0	0 0 0 0	0 8 1 0	6.0 29.2 36.1 1.2	9 33 29 2	4 16 13 4	4 14 10 3	1 1 2 0	0 0 0 1	4 17 33 10 29	6 0 2 0 5 0 1 0	V
ALBURQUERQUE, AL ALBURQUERQUE, AL ALBURQUERQUE, AL ARO, JONATHAN BRENTZ, JAKE COLEMAN, CASEY	W-L 0-1 1-1 3-2 0-0 2-0	ERA 6.00 4.25 2.48 16.20 2.08	6 30 24 2 27	0 0 1 0 0	0 0 0 0	0 0 0 0	0 8 1 0 4	6.0 29.2 36.1 1.2 39.0	9 33 29 2 2	4 16 13 4 12	4 14 10 3 9	1 1 2 0 2	0 0 0 1	4 ( 17 3) 10 2) 2 12 3)	6 0 2 0 5 0 1 0 3 0	V
ITCHERS  ALBURQUERQUE, AL ALBURQUERQUE, AL ARO, JONATHAN BRENTZ, JAKE	W-L 0-1 1-1 3-2 0-0	6.00 4.25 2.48 16.20	6 30 24 2	0 0 1 0	0 0 0 0	0 0 0 0	0 8 1 0	6.0 29.2 36.1 1.2	9 33 29 2	4 16 13 4	4 14 10 3	1 1 2 0	0 0 0 1	4 (17 3) 10 2) 2 12 3) 7 1)	6 0 2 0 5 0 1 0 3 0	V
ITCHERS  ALBURQUERQUE, AL ALBURQUERQUE, AL ARO, JONATHAN BRENTZ, JAKE COLEMAN, CASEY DEFRATUS, JUSTIN	W-L 0-1 1-1 3-2 0-0 2-0 2-2	ERA 6.00 4.25 2.48 16.20 2.08 3.21	6 30 24 2 27 19	0 0 1 0 0	0 0 0 0 0	0 0 0 0 0	0 8 1 0 4	6.0 29.2 36.1 1.2 39.0 28.0	9 33 29 2 27 23	4 16 13 4 12 10	4 14 10 3 9	1 1 2 0 2 2	0 0 0 1 0 2	4 17 33 10 29 12 31 7 18	6 0 2 0 5 0 1 0 8 0 8 0	V
ITCHERS  ALBURQUERQUE, AL ALBURQUERQUE, AL ARO, JONATHAN BRENTZ, JAKE COLEMAN, CASEY DEFRATUS, JUSTIN DUGGER, ROBERT	W-L 0-1 1-1 3-2 0-0 2-0 2-2 0-0	ERA 6.00 4.25 2.48 16.20 2.08 3.21 6.75	6 30 24 2 27 19 2	0 0 1 0 0 0	0 0 0 0 0	0 0 0 0 0	0 8 1 0 4 0	6.0 29.2 36.1 1.2 39.0 28.0 4.0 55.0 5.0	9 33 29 2 27 23 5	4 16 13 4 12 10 3	4 14 10 3 9 10 3 17	1 1 2 0 2 2 2	0 0 0 1 0 2	4 17 33 10 25 12 33 7 15 0 4 31 6 2 4 6	6 0 2 0 5 0 1 0 8 0 8 0	V
ITCHERS  ALBURQUERQUE, AL  ALBURQUERQUE, AL  ARO, JONATHAN  BRENTZ, JAKE  COLEMAN, CASEY  DEFRATUS, JUSTIN  DUGGER, ROBERT  FRY, PAUL  FURBUSH, CHARLIE  GAVIGLIO, SAM	W-L 0-1 1-1 3-2 0-0 2-0 2-2 0-0 3-1 1-0 3-2	ERA 6.00 4.25 2.48 16.20 2.08 3.21 6.75 2.78 1.80 3.71	6 30 24 2 27 19 2 48 6	0 0 1 0 0 0 0 1 0 9	0 0 0 0 0 0 0 0	0 0 0 0 0 0 0 0	0 8 1 0 4 0 0 0 0	6.0 29.2 36.1 1.2 39.0 28.0 4.0 55.0 5.0 63.0	9 33 29 2 27 23 5 48 5 59	4 16 13 4 12 10 3 23 1 29	4 14 10 3 9 10 3 17 1 26	1 1 2 0 2 2 2 0 1 0 7	0 0 0 1 0 2 0 4 1 1	4 17 33 10 25 12 36 7 16 6 2 6 14 56	6 0 2 0 5 0 1 0 8 0 8 0 4 0 5 0 4 0	V
ITCHERS  ALBURQUERQUE, AL ALBURQUERQUE, AL ARO, JONATHAN BRENTZ, JAKE COLEMAN, CASEY DEFRATUS, JUSTIN DUGGER, ROBERT FRY, PAUL FURBUSH, CHARLIE GAVIGLIO, SAM GORGAS, MARVIN	W-L 0-1 1-1 3-2 0-0 2-0 2-2 0-0 3-1 1-0 3-2 0-0	6.00 4.25 2.48 16.20 2.08 3.21 6.75 2.78 1.80 3.71 0.00	6 30 24 2 27 19 2 48 6 10	0 0 1 0 0 0 0 1 0 9	0 0 0 0 0 0 0 0	0 0 0 0 0 0 0 0 0	0 8 1 0 4 0 0 0 0	6.0 29.2 36.1 1.2 39.0 28.0 4.0 55.0 63.0 1.2	9 33 29 2 27 23 5 48 5 59 2	4 16 13 4 12 10 3 23 1 29 0	4 14 10 3 9 10 3 17 1 26 0	1 1 2 0 2 2 2 0 1 0 7	0 0 0 1 0 2 0 4 1 1	4 17 33 10 25 12 36 7 16 0 6 31 6 2 6 14 5 1	6 0 2 0 5 0 1 0 3 0 3 0 4 0 5 0 4 0 0 0	V
ITCHERS  ALBURQUERQUE, AL ALBURQUERQUE, AL ARO, JONATHAN BRENTZ, JAKE COLEMAN, CASEY DEFRATUS, JUSTIN DUGGER, ROBERT FRY, PAUL FURBUSH, CHARLIE GAVIGLIO, SAM GORGAS, MARVIN GRUBE, JARRETT	W-L 0-1 1-1 3-2 0-0 2-0 2-0 3-1 1-0 3-2 0-0 1-4	6.00 4.25 2.48 16.20 2.08 3.21 6.75 2.78 1.80 3.71 0.00 3.62	6 30 24 2 27 19 2 48 6 10 1	0 0 1 0 0 0 0 1 0 9 0	0 0 0 0 0 0 0 0 0	0 0 0 0 0 0 0 0 0	0 8 1 0 4 0 0 0 0 0	6.0 29.2 36.1 1.2 39.0 28.0 4.0 55.0 63.0 1.2 74.2	9 33 29 2 27 23 5 48 5 59 2	4 16 13 4 12 10 3 23 1 29 0 34	4 14 10 3 9 10 3 17 1 26 0 30	1 1 2 0 2 2 2 0 1 0 7 0	0 0 0 1 0 2 0 4 1 1 0 2	4 17 33 10 25 12 36 7 16 31 65 2 4 65 1 4 56 1 4 65 1 4 65 1 4 65 1 4 65 1 1 1 1 1 1 1 1 1 1 1 1 1 1 1 1 1 1	6 0 2 0 5 0 1 0 8 0 8 0 4 0 5 0 4 0 0 0 0 0	V
ITCHERS  ALBURQUERQUE, AL ALBURQUERQUE, AL ARO, JONATHAN BRENTZ, JAKE COLEMAN, CASEY DEFRATUS, JUSTIN DUGGER, ROBERT FRY, PAUL FURBUSH, CHARLIE GAVIGLIO, SAM GORGAS, MARVIN GRUBE, JARRETT GUAIPE, MAYCKOL	W-L 0-1 1-1 3-2 0-0 2-0 2-2 0-0 3-1 1-0 3-2 0-0 1-4 0-1	6.00 4.25 2.48 16.20 2.08 3.21 6.75 2.78 1.80 3.71 0.00 3.62 3.14	6 30 24 2 27 19 2 48 6 10 1 15	0 0 1 0 0 0 0 1 0 9 0	0 0 0 0 0 0 0 0 0	0 0 0 0 0 0 0 0 0 0	0 8 1 0 4 0 0 0 0 0 0 0	6.0 29.2 36.1 1.2 39.0 28.0 4.0 55.0 63.0 1.2 74.2 14.1	9 33 29 2 27 23 5 48 5 59 2 63 10	4 16 13 4 12 10 3 23 1 29 0 34 5	4 14 10 3 9 10 3 17 1 26 0 30 5	1 1 2 0 2 2 2 0 1 0 7 0 10 10	0 0 0 1 0 2 0 4 1 1 0 2	4 1 17 3 10 2 2 12 3 7 1 0 4 31 6 2 4 14 5 1 1 1 24 6 4 1	6 0 2 0 5 0 1 0 3 0 3 0 4 0 5 0 4 0 0 0 0 0 0 0	V
ITCHERS  ALBURQUERQUE, AL ALBURQUERQUE, AL ARO, JONATHAN BRENTZ, JAKE COLEMAN, CASEY DEFRATUS, JUSTIN DUGGER, ROBERT FRY, PAUL FURBUSH, CHARLIE GAVIGLIO, SAM GORGAS, MARVIN GRUBE, JARRETT GUAIPE, MAYCKOL HERNANDEZ, FELIX	W-L 0-1 1-1 3-2 0-0 2-0 2-2 0-0 3-1 1-0 3-2 0-0 1-4 0-1 1-0	6.00 4.25 2.48 16.20 2.08 3.21 6.75 2.78 1.80 3.71 0.00 3.62 3.14 1.59	6 30 24 2 27 19 2 48 6 10 1 15 12	0 0 1 0 0 0 0 1 0 9 0 13 0	0 0 0 0 0 0 0 0 0 0	0 0 0 0 0 0 0 0 0 0 0	0 8 1 0 4 0 0 0 0 0 0 0	6.0 29.2 36.1 1.2 39.0 28.0 4.0 55.0 63.0 1.2 74.2 14.1 5.2	9 33 29 2 27 23 5 48 5 59 2 63 10	4 16 13 4 12 10 3 23 1 29 0 34 5	4 14 10 3 9 10 3 17 1 26 0 30 5	1 1 2 0 2 2 2 0 1 0 7 0 10 10	0 0 0 1 0 2 0 4 1 1 0 2 1	4 17 33 10 25 2 12 33 7 15 0 6 2 14 5 1 1 1 1 1 1 1 1 1 1 1 1 1 1 1 1 1	6 0 2 0 5 0 1 0 3 0 3 0 4 0 5 0 4 0 0 0 0 0 0 0 0 0	V
ITCHERS  ALBURQUERQUE, AL ALBURQUERQUE, AL ARO, JONATHAN BRENTZ, JAKE COLEMAN, CASEY DEFRATUS, JUSTIN DUGGER, ROBERT FRY, PAUL FURBUSH, CHARLIE GAVIGLIO, SAM GORGAS, MARVIN GRUBE, JARRETT GUAPPE, MAYCKOL HERNANDEZ, FELIX HUNTER, KYLE	W-L 0-1 1-1 3-2 0-0 2-0 2-2 0-0 3-1 1-0 3-2 0-0 1-4 0-1 1-0 0-0	6.00 4.25 2.48 16.20 2.08 3.21 6.75 2.78 1.80 3.71 0.00 3.62 3.14 1.59 8.31	6 30 24 2 27 19 2 48 6 10 1 15 12 1	0 0 1 0 0 0 0 1 0 9 0 13 0	0 0 0 0 0 0 0 0 0 0 0	0 0 0 0 0 0 0 0 0 0 0 0 0	0 8 1 0 4 0 0 0 0 0 0 0 4 0 0	6.0 29.2 36.1 1.2 39.0 28.0 4.0 55.0 63.0 1.2 74.2 14.1 5.2 4.1	9 33 29 2 27 23 5 48 5 59 2 63 10 5	4 16 13 4 12 10 3 23 1 29 0 34 5 1	4 14 10 3 9 10 3 17 1 26 0 30 5 1 4	1 1 2 0 2 2 0 1 0 7 0 10 10 1	0 0 0 1 0 2 0 4 1 1 0 2 1 0	4 17 33 10 22 12 33 16 2 14 55 1 1 1 1 1 1 1 1 1 1 1 1 1 1 1 1 1	6 0 2 0 5 0 1 0 3 0 3 0 4 0 5 0 4 0 0 0 0 0 0 0 0 0 0 0 0 0 0 0 0 0 0	V
ITCHERS  ALBURQUERQUE, AL ALBURQUERQUE, AL ARO, JONATHAN BRENTZ, JAKE COLEMAN, CASEY DEFRATUS, JUSTIN DUGGER, ROBERT FRY, PAUL FURBUSH, CHARLIE GAVIGLIO, SAM GORGAS, MARVIN GRUBE, JARRETT GUAIPE, MAYCKOL HERNANDEZ, FELIX HUNTER, KYLE JOHNSON, STEVE	W-L 0-1 1-1 3-2 0-0 2-0 2-2 0-0 3-1 1-0 3-2 0-0 1-4 0-1 1-0 0-0 3-0	6.00 4.25 2.48 16.20 2.08 3.21 6.75 2.78 1.80 3.71 0.00 3.62 3.14 1.59 8.31 2.05	6 30 24 2 27 19 2 48 6 10 1 15 12 1	0 0 1 0 0 0 0 1 0 9 0 13 0 1 0	0 0 0 0 0 0 0 0 0 0 0 0 0 0 0 0 0 0 0	0 0 0 0 0 0 0 0 0 0 0 0 0 0 0 0 0 0 0	0 8 1 0 4 0 0 0 0 0 0 0 0 0 0	6.0 29.2 36.1 1.2 39.0 28.0 4.0 55.0 63.0 74.2 74.2 14.1 5.2 4.1 22.0	9 33 29 2 27 23 5 48 5 59 2 63 10 5 6	4 16 13 4 12 10 3 23 1 29 0 34 5 1 4 5	4 14 10 3 9 10 3 17 1 26 0 30 5 1 4 5	1 1 2 0 2 2 0 1 0 7 0 10 1 1 1	0 0 0 1 0 2 0 4 1 1 0 2 1 0 2 1	4 17 33 11 10 22 12 31 62 14 51 1 1 1 1 1 1 1 1 1 1 1 1 1 1 1 1 1	6 0 2 0 5 0 1 0 3 0 3 0 4 0 5 0 4 0 0 0 0 0 0 0 0 0 0 0 0 0 0 0 0 0 0	•
ITCHERS  ALBURQUERQUE, AL ALBURQUERQUE, AL ARO, JONATHAN BRENTZ, JAKE COLEMAN, CASEY DEFRATUS, JUSTIN DUGGER, ROBERT FRY, PAUL FURBUSH, CHARLIE GAVIGLIO, SAM GORGAS, MARVIN GRUBE, JARRETT GUAIPE, MAYCKOL HERNANDEZ, FELIX HUNTER, KYLE JOHNSON, STEVE KITTREDGE, ANDREW	W-L 0-1 1-1 3-2 0-0 2-0 2-0 3-1 1-0 3-2 0-0 1-4 0-1 1-0 0-0 3-0 2-2	6.00 4.25 2.48 16.20 2.08 3.21 6.75 2.78 1.80 3.71 0.00 3.62 3.14 1.59 8.31 2.05 3.55	6 30 24 2 27 19 2 48 6 10 1 15 12 1 2 11 23	0 0 1 0 0 0 0 1 0 9 0 13 0 1 0	0 0 0 0 0 0 0 0 0 0 0 0 0 0	0 0 0 0 0 0 0 0 0 0 0 0 0 0 0 0 0 0 0	0 8 1 0 4 0 0 0 0 0 0 0 0 0 0 0 0 7	6.0 29.2 36.1 1.2 39.0 28.0 4.0 55.0 63.0 1.2 74.2 14.1 5.2 4.1 22.0 38.0	9 33 29 2 27 23 5 48 5 59 2 63 10 5 6 14	4 16 13 4 12 10 3 23 1 29 0 34 5 1 4 5	4 14 10 3 9 10 3 17 1 26 0 30 5 1 4 5	1 1 2 0 2 2 0 1 0 7 0 10 1 1 1 1	0 0 0 1 0 2 0 4 1 1 0 2 1 0 0 2 0	4 17 33 10 22 2 12 33 1 66 2 4 11 1 3 24 66 4 11 3 6 2 9 4 4 19 9 4	6 0 2 0 5 0 1 0 3 0 3 0 4 0 5 0 0 0 0 0 0 0 0 0 0 0 0 0 0 0 0 0 0	V
TCHERS  ALBURQUERQUE, AL ALBURQUERQUE, AL ARO, JONATHAN BRENTZ, JAKE COLEMAN, CASEY DEFRATUS, JUSTIN DUGGER, ROBERT FRY, PAUL FURBUSH, CHARLIE GAVIGLIO, SAM GORGAS, MARVIN GRUBE, JARRETT GUAPE, MYCKOL HERNANDEZ, FELIX HUNTER, KYLE JOHNSON, STEVE KITTREDGE, ANDREW KNUDSON, GUIDO	W-L 0-1 1-1 3-2 0-0 2-0 2-2 0-0 3-1 1-0 3-2 0-0 1-4 0-1 1-0 0-0 3-0	6.00 4.25 2.48 16.20 2.08 3.21 6.75 2.78 1.80 3.71 0.00 3.62 3.14 1.59 8.31 2.05 3.55 3.72	6 30 24 2 27 19 2 48 6 10 1 15 12 1 2 11 23 6	0 0 1 0 0 0 0 1 0 9 0 13 0 1 0	0 0 0 0 0 0 0 0 0 0 0 0 0 0 0 0 0 0 0	0 0 0 0 0 0 0 0 0 0 0 0 0 0 0 0 0 0 0	0 8 1 0 4 0 0 0 0 0 0 0 0 0 0	6.0 29.2 36.1 1.2 39.0 28.0 4.0 55.0 63.0 1.2 74.2 14.1 5.2 4.1 22.0 38.0 9.2	9 33 29 2 27 23 5 48 5 59 2 63 10 5 6	4 16 13 4 12 10 3 23 1 29 0 34 5 1 4 5 18 4	4 14 10 3 9 10 3 17 1 26 0 30 5 1 4 5	1 1 2 0 2 2 0 1 0 7 0 10 11 1 1 1 5 0	0 0 0 1 0 2 0 4 1 1 0 2 1 0 2 0 2	4 11 3 3 1 6 6 2 1 4 1 1 3 6 2 4 6 6 1 1 1 1 1 1 1 1 1 1 1 1 1 1 1 1 1	6 0 2 0 5 0 1 0 8 0 8 0 4 0 0 0 0 0 0 0 0 0 0 0 0 0 0 0 0 0 0	V
ITCHERS  ALBURQUERQUE, AL ALBURQUERQUE, AL ARO, JONATHAN BRENTZ, JAKE COLEMAN, CASEY DEFRATUS, JUSTIN DUGGER, ROBERT FRY, PAUL FURBUSH, CHARLIE GAVIGLIO, SAM GORGAS, MARVIN GRUBE, JARRETT GUAIPE, MAYCKOL HERNANDEZ, FELIX HUNTER, KYLE JOHNSON, STEVE KITTREDGE, ANDREW KNUDSON, GUIDO LEE, ZACH	W-L 0-1 1-1 3-2 0-0 2-0 2-2 0-0 3-1 1-0 3-2 0-0 1-4 0-1 1-0 0-0 3-0 2-2 1-0 0-9	ERA 6.00 4.25 2.48 16.20 2.08 3.21 6.75 2.78 1.80 3.71 0.00 3.62 3.14 1.59 8.31 2.05 3.72 7.39	6 30 24 2 27 19 2 48 6 10 1 15 12 1 2 11 23 6 14	0 0 1 0 0 0 0 1 0 9 0 13 0 1 0 0 1 0 0 1 0 0 1 0 0 1 0 0 1 0 1	0 0 0 0 0 0 0 0 1 0 0 0 0 0 0	0 0 0 0 0 0 0 0 0 0 0 0 0 0 0 0 0 0 0	0 8 1 0 4 0 0 0 0 0 0 0 0 4 0 0 0 0 0 0 0 0	6.0 29.2 36.1 1.2 39.0 28.0 4.0 55.0 63.0 1.2 74.2 14.1 5.2 4.1 22.0 38.0 9.2 74.1	9 33 29 2 27 23 5 48 5 5 9 2 63 10 5 6 14 39 8	4 16 13 4 12 10 3 23 1 29 0 34 5 1 4 5 18 4 64	4 14 10 3 9 10 3 17 1 26 0 30 5 1 4 5 15 4 61	1 1 2 0 2 2 0 1 0 7 0 10 1 1 1 1 5 0	0 0 0 1 0 2 0 4 1 1 0 2 1 0 0 2 0	4 11 17 33 12 22 12 33 1 66 22 4 66 21 13 3 16 24 56 22 4 5 5	6 0 2 0 5 0 1 0 3 0 3 0 4 0 0 0 0 0 0 0 0 0 0 0 0 0 0 0 0 0 0	V
ITCHERS  ALBUROUERQUE, AL ALBUROUERQUE, AL ARO, JONATHAN BRENTZ, JAKE COLEMAN, CASEY DEFRATUS, JUSTIN DUGGER, ROBERT FRY, PAUL FURBUSH, CHARLIE GAVIGLIO, SAM GORGAS, MARVIN GRUBE, JARRETT GUAIPE, MAYCKOL HERNANDEZ, FELIX HUNTER, KYLE JOHNSON, STEVE KITTREDGE, ANDREW KNUDSON, GUIDO LEE, ZACH LEE, ZACH	W-L 0-1 1-1 3-2 0-0 2-0 2-0 2-2 0-0 3-1 1-0 3-2 0-0 1-4 0-1 1-0 0-0 3-0 2-2 1-0	6.00 4.25 2.48 16.20 2.08 3.21 6.75 2.78 1.80 3.71 0.00 3.62 3.14 1.59 8.31 2.05 3.55 3.72	6 30 24 2 27 19 2 48 6 10 1 15 12 1 2 11 23 6	0 0 1 0 0 0 0 1 0 9 0 13 0 1 0 0	0 0 0 0 0 0 0 0 0 0 0 0 0	0 0 0 0 0 0 0 0 0 0 0 0 0 0 0 0 0 0 0	0 8 1 0 4 0 0 0 0 0 0 0 0 0 0 0 0 0 0 0 0 0	6.0 29.2 36.1 1.2 39.0 28.0 4.0 55.0 63.0 1.2 74.2 14.1 5.2 4.1 22.0 38.0 9.2	9 33 29 2 27 23 5 48 5 59 2 63 10 5 6 14 39 8	4 16 13 4 12 10 3 23 1 29 0 34 5 1 4 5 18 4	4 14 10 3 9 10 3 17 1 26 0 30 5 1 4 5	1 1 2 0 2 2 0 1 0 7 0 10 11 1 1 1 5 0	0 0 0 1 0 2 0 4 1 1 0 2 2 1 0 0 2 2 0 0 2 1 0 0 2 2 1 0 0 2 2 1 0 0 2 2 1 0 0 2 2 1 0 0 2 2 2 4 4 4 4 4 4 4 4 4 4 4 4 4 4 4	4 1 17 3: 10 2: 2 12 3: 7 1: 0 31 6: 2 14 5: 1 1 24 6: 4 1: 3 6 2: 9 4: 1 1 2 2 3 1 3 1 3 2 4 1 5 2 2 2 2 2 2 2 3 3 3 6 4 1 5 2 6 2 9 4 9 4 9 4 9 5 9 5 9 6 9 6 9 7 9 7	6 0 2 0 5 0 13 0 13 0 13 0 14 0 15 0 14 0 15 0 16 0 17 0 17 0 17 0 17 0 17 0 17 0 17 0 17	V
ITCHERS  ALBURQUERQUE, AL ALBURQUERQUE, AL ARO, JONATHAN BRENTZ, JAKE COLEMAN, CASEY DEFRATUS, JUSTIN DUGGER, ROBERT FRY, PAUL FURBUSH, CHARLIE GAVIGLIO, SAM GORGAS, MARVIN GRUBE, JARRETT GUAIPE, MAYCKOL HERNANDEZ, FELIX HUNTER, KYLE JOHNSON, STEVE KITTREDGE, ANDREW KNUDSON, GUIDO LEE, ZACH	W-L 0-1 1-1 3-2 0-0 2-0 2-2 0-0 3-1 1-0 3-2 0-0 1-4 0-1 1-0 0-0 3-0 2-2 1-0 0-9 7-14	ERA 6.00 4.25 2.48 16.20 2.08 3.21 6.75 2.78 1.80 3.71 0.00 3.62 3.14 1.59 8.31 2.05 3.55 3.75 2.739 6.14	6 30 24 2 27 19 2 48 6 10 1 15 12 1 2 2 11 23 6 14 27	0 0 1 0 0 0 0 1 0 9 0 13 0 0 1 0 0 1 0 0 1 0 0 1 0 0 1 0 0 1 0 0 1 0 1 0 0 1 1 0 0 0 1 0 1 0 1 0 1 0 1 1 0 1 1 0 1 1 0 1 0 1 0 1 0 1 0 1 0 1 1 0 1 0 1 1 0 1 0 1 0 1 0 1 1 0 1 0 1 0 1 1 0 1 0 1 1 0 1	0 0 0 0 0 0 0 0 0 0 0 0 0 0 0 0 0 0 0	0 0 0 0 0 0 0 0 0 0 0 0 0 0 0 0 0 0 0	0 8 1 0 4 0 0 0 0 0 0 0 0 4 0 0 0 0 0 0 0 0	6.0 29.2 36.1 1.2 39.0 28.0 4.0 55.0 63.0 1.2 74.2 14.1 5.2 4.1 22.0 38.0 9.2 74.1 148.0	9 33 29 2 27 23 5 48 5 5 9 2 63 10 5 6 14 39 8 8 98	4 16 13 4 12 10 3 23 1 29 0 34 5 1 4 5 18 4 64 111	4 14 10 3 9 10 3 17 1 26 0 30 5 1 4 5 15 4 61 101	1 1 2 0 2 2 0 1 0 7 0 10 1 1 1 1 5 0 1 1 2	0 0 0 1 0 2 0 4 1 1 0 2 1 0 0 2 1 0 0 2 1	4 1 17 3: 10 2: 2 12 3: 7 1: 0 31 6: 2 14 5: 1 1 24 6: 4 1: 1 3 6 2: 9 4: 1 24 5: 3 39 10	6 0 2 0 5 0 1	V
ITCHERS  ALBURQUERQUE, AL ALBURQUERQUE, AL ARO, JONATHAN BRENTZ, JAKE COLEMAN, CASEY DEFRATUS, JUSTIN DUGGER, ROBERT FRY, PAUL FURBUSH, CHARLIE GAVIGLIO, SAM GORGAS, MARVIN GRUBE, JARRETT GUAIPE, MAYCKOL HERNANDEZ, FELIX HUNTER, KYLE JOHNSON, STEVE KITTREDGE, ANDREW KNUDSON, GUIDO LEE, ZACH LEE, ZACH LEE, ZACH MARTIN, CODY	W-L 0-1 1-1 3-2 0-0 2-0 2-2 0-0 3-1 1-0 3-2 0-0 1-4 0-1 1-0 0-0 3-0 2-2 1-0 0-9 7-14	ERA 6.00 4.25 2.48 16.20 2.08 3.21 6.75 2.78 1.80 3.71 0.00 3.62 3.14 1.59 8.31 2.05 3.55 3.72 7.39 6.14 3.62	6 30 24 2 27 19 2 48 6 10 1 15 12 1 2 11 23 6 14 27 25	0 0 1 0 0 0 0 1 0 9 0 13 0 0 1 0 0 0 1 0 0 0 0 1 0 0 0 0 0	0 0 0 0 0 0 0 0 0 0 0 0 0 0 0 0 0 0 0	0 0 0 0 0 0 0 0 0 0 0 0 0 0 0 0 0 0 0	0 8 1 0 4 4 0 0 0 0 0 0 0 0 0 0 0 0 0 0 0 0	6.0 29.2 36.1 1.2 39.0 28.0 4.0 55.0 63.0 1.2 74.2 14.1 52.0 38.0 9.2 74.1 148.0	9 33 29 27 23 5 48 5 9 63 10 5 6 14 39 8 98 193 106	4 16 13 4 12 10 3 23 1 29 0 34 5 1 4 5 18 4 4 111 48	4 14 10 3 9 10 3 17 1 26 0 30 5 1 4 5 15 4 61 101 46	1 1 2 0 2 2 0 1 0 7 0 10 1 1 1 1 5 0 11 2 2 6	0 0 0 1 0 2 0 4 1 1 0 2 1 0 0 2 1 0 0 2 1 0 0 2 0 2 0 2	4 1 1 1 2 2 2 3 3 7 1 1 2 4 6 2 4 6 6 4 1 1 1 2 2 4 5 3 9 10 3 3 11 1 3 3 1 1 1 1 1 1 1 1 1 1 1 1	6 0 22 0 5 0 1 0 3 0 3 0 4 0 5 0 4 0 0 0 0 0 0 0 0 0 0 0 0 0 0 0 0 0 0	V
ITCHERS  ALBURQUERQUE, AL ALBURQUERQUE, AL ARO, JONATHAN BRENTZ, JAKE COLEMAN, CASEY DEFRATUS, JUSTIN DUGGER, ROBERT FRY, PAUL FURBUSH, CHARLIE GAVIGLIO, SAM GORGAS, MARVIN GRUBE, JARRETT GUAIPE, MAYCKOL HERNANDEZ, FELIX HUNTER, KYLE JOHNSON, STEVE KITTREDGE, ANDREW KNUDSON, GUIDO LEE, ZACH MARTIN, CODY MILLS, BRAD	W-L 0-1 1-1 3-2 0-0 2-0 2-2 0-0 3-1 1-0 3-2 0-0 1-4 0-1 1-0 0-0 3-0 2-2 1-0 0-9 7-14 10-7 3-3	ERA 6.00 4.25 2.48 16.20 2.08 3.21 6.75 2.78 1.80 3.71 0.00 3.62 3.14 1.59 8.31 2.05 3.72 7.39 6.14 3.62 5.28	6 30 24 2 27 19 2 48 6 10 1 15 12 1 2 11 23 6 14 27 27 9 9	0 0 1 0 0 0 0 1 0 9 0 13 0 1 0 0 1 0 0 1 1 0 0 0 1 0 0 0 1 0 0 1 0 0 1 0 0 1 0 0 0 0 1 0	0 0 0 0 0 0 0 0 0 0 0 0 0 0 0 0 0 0 0	0 0 0 0 0 0 0 0 0 0 0 0 0 0 0 0 0 0 0	0 8 1 0 4 4 0 0 0 0 0 0 0 0 0 0 0 0 0 0 0 0	6.0 29.2 36.1 1.2 39.0 28.0 4.0 55.0 63.0 1.2 74.2 14.1 22.0 38.0 9.2 74.1 148.0 114.1 44.1 24.1 34.1	9 33 29 2 27 23 5 48 5 5 99 2 63 10 5 6 14 39 8 98 193 106 48	4 16 13 4 12 10 3 23 1 29 0 34 5 1 4 5 18 4 64 11 48 26	4 14 10 3 9 10 3 17 1 26 0 30 5 1 5 1 4 4 5 1 101 46 26 13 14 101 101 101 101 101 101 101 101 101	1 1 2 0 2 2 2 0 1 0 7 0 0 1 1 1 1 1 1 5 0 0 1 1 1 1 1 1 1 1 1	0 0 0 1 0 2 0 4 1 1 0 2 0 2 0 2 0 2 0 2 0 2 0 2 0 2 0 2	4 11 31 10 22 2 12 33 7 11 0 2 2 31 60 2 4 60 4 11 1 1 1 1 1 1 1 1 1 1 1 1 1 1 1 1 1	6 0 2 0 0 1 1 0 1 1 0 1 1 0 1 0 1 0 1	V
ITCHERS  ALBURQUERQUE, AL ALBURQUERQUE, AL ARO, JONATHAN BRENTZ, JAKE COLEMAN, CASEY DEFRATUS, JUSTIN DUGGER, ROBERT FRY, PAUL FURBUSH, CHARLIE GAVIGLIO, SAM GORGAS, MARVIN GRUBE, JARRETT GUAIPE, MAYCKOL HERNANDEZ, FELIX HUNTER, KYLE JOHNSON, STEVE KITTREDGE, ANDREW KNUDSON, GUIDO LEE, ZACH MARTIN, CODY MILLS, BRAD MUNSON, KEVIN PAGAN, EMILIO PARKER, BLAKE	W-L 0-1 1-1 3-2 0-0 2-0 2-0 3-1 1-0 3-2 0-0 1-4 1-0 0-0 3-0 2-2 1-0 9 7-14 10-7 3-3 2-1 1-2	ERA 6.00 4.25 2.48 3.21 6.75 1.80 3.71 1.80 3.62 3.14 1.59 3.55 3.55 3.55 3.55 3.55 3.55 3.55 3	6 30 24 2 27 19 2 48 6 10 1 15 12 1 2 2 11 23 6 14 27 25 9 19 23 38	0 0 0 0 1 1 0 0 0 0 1 1 0 0 0 1 1 0 0 0 1 1 1 0 0 0 1 1 1 0 0 0 1 1 1 0 0 0 1 1 1 0	0 0 0 0 0 0 0 0 0 0 0 0 0 0 0 0 0 0 0	0 0 0 0 0 0 0 0 0 0 0 0 0 0 0 0 0 0 0	0 8 1 0 4 0 0 0 0 0 0 0 0 0 0 0 0 0 0 0 0 0	6.0 29.2 36.1 1.2 39.0 28.0 4.0 55.0 63.0 1.2 4.1 5.2 4.1 5.2 4.1 4.1 4.1 4.1 4.1 4.1 4.1 4.1 4.1 4.1	9 33 29 2 27 23 5 5 48 5 5 5 9 2 6 3 10 5 6 6 14 39 8 98 8 98 106 106 106 106 106 106 106 106 106 106	4 16 13 4 12 10 3 3 23 1 29 0 3 4 5 1 4 5 1 1 4 4 5 1 1 8 4 4 1 1 1 1 1 1 1 1 1 1 1 1 1 1 1	4 14 10 3 9 10 3 17 1 26 0 30 5 15 4 4 5 10 4 6 11 10 11 4 6 11 11 11 11 11 11 11 11 11 11 11 11 1	1 1 2 0 2 2 2 0 1 0 7 0 10 1 1 1 1 5 0 0 1 1 1 1 2 2 6 6 8 8 1 1 1 1 1 1 2 6 6 8 8 1 1 1 1 1 2 6 6 8 8 1 1 1 1 1 1 2 6 6 8 8 1 1 1 1 1 2 1 6 1 1 1 1 1 2 1 6 1 1 1 1	0 0 0 1 0 2 0 4 1 1 0 0 2 1 0 2 0 2 0 2 0 1 0 0 1 0 0 1 0 0 1 0 1	4 11 3 10 2 2 12 33 7 11 15 14 50 14 50 14 50 33 11 12 24 50 33 11 12 22 33 17 22 18 33 11 15 11 51 11	66 0 0 0 0 0 0 0 0 0 0 0 0 0 0 0 0 0 0	V
ITCHERS  ALBURQUERQUE, AL ALBURQUERQUE, AL ARO, JONATHAN BRENTZ, JAKE COLEMAN, CASEY DEFRATUS, JUSTIN DUGGER, ROBERT FRY, PAUL FURBUSH, CHARLIE GAVIGLIO, SAM GORGAS, MARVIN GRUBE, JARRETT GUAIPE, MAYCKOL HERNANDEZ, FELIX HUNTER, KYLE JOHNSON, STEVE KITTREDGE, ANDREW KNUDSON, GUIDO LEE, ZACH LEE, ZACH LEE, ZACH MARTIN, CODY MILLS, BRAD MUNSON, KEVIN PAGAN, EMILIO PARKER, BLAKE PAXTON, JAMES	W-L 0-1 1-1 3-2 0-0 2-0 0-0 3-1 1-4 0-1 1-0 0-0 3-0 2-2 1-0 0-9 7-14 10-7 3-3 2-1 1-2 1-2 1-2 1-2 1-2	ERA 6.00 4.25 2.48 8.321 1.80 3.67 2.78 1.80 3.67 2.78 3.71 2.05 3.72 7.39 8.31 4.59 8.31 4.59 8.31 4.367 2.72 3.73 3.73	6 30 24 2 2 27 19 2 48 6 10 1 15 12 11 23 6 14 27 25 9 19 23 38 11	0 0 0 0 1 1 0 0 0 0 1 1 1 0 0 0 0 1 1 1 1 0 0 0 0 1 1 1 1 0 0 0 1 1 1 1 0 0 0 0 1 1 1 1 0 0 0 0 0 0 1 1 1 1 0 0 0 0 0 0 0 0 0 1 1 1 1 1 0 0 0 0 0 0 0 0 0 1 1 1 1 1 0 0 0 0 0 0 0 0 0 0 1 1 1 1 1 0	0 0 0 0 0 0 0 0 0 0 0 0 0 0 0 0 0 0 0	0 0 0 0 0 0 0 0 0 0 0 0 0 0 0 0 0 0 0	0 8 8 1 0 0 0 0 0 0 0 0 0 0 0 0 0 0 0 0	6.0 29.2 36.1 1.2 39.0 28.0 55.0 5.0 63.0 14.1 5.2 74.2 14.1 22.0 38.0 9.7 4.1 148.0 34.1 44.1 26.1 34.1 34.1 34.1 25.1 36.1 36.1 36.1 36.1 36.1 36.1 36.1 36	9 333 29 2 27 23 5 48 5 5 9 2 63 10 5 6 6 14 39 8 8 98 193 106 2 4 8 4 8 4 8 4 8 8 9 8 8 8 8 8 8 8 8 8 8	4 16 13 4 12 10 3 23 1 29 0 34 5 1 1 4 5 1 1 4 4 5 1 1 1 1 1 1 1 1 1	4 14 10 3 9 10 3 17 1 26 0 30 5 15 4 61 101 146 26 13 14 12 26 13 14 14 15 16 16 16 16 17 17 18 18 18 18 18 18 18 18 18 18 18 18 18	1 1 2 0 2 2 2 0 1 0 7 0 10 1 1 1 1 1 5 0 0 1 1 1 1 1 2 6 8 8 1 1 1 1 1 1 1 1 1 1 1 1 1 1 1 1 1	0 0 0 1 0 2 0 4 1 1 0 0 2 0 2 0 2 0 2 0 1 0 0 1 0 0 1 0 0 1 0 1	4 11 33 11 15 15 15 15 15 15 15 15 15 15 15 15	55 0 0 0 0 0 0 0 0 0 0 0 0 0 0 0 0 0 0	<u>V</u>
ITCHERS  ALBURQUERQUE, AL ALBURQUERQUE, AL ARO, JONATHAN BRENTZ, JAKE COLEMAN, CASEY DEFRATUS, JUSTIN DUGGER, ROBERT FRY, PAUL FURBUSH, CHARLIE GAVIGLIO, SAM GORGAS, MARVIN GRUBE, JARREIT GUAIPE, MAYCKOL HERNANDEZ, FELIX HUNTER, KYLE JOHNSON, STEVE KITTREDGE, ANDREW KNUDSON, GUIDO LEE, ZACH LEE, ZACH MARTIN, CODY MILLS, BRAD MUNSON, KEVIN PAGAN, EMILIO PARKER, BLAKE PAXTON, JAMES PRIES, JORDAN	W-L 0-1 1-1 3-2 0-0 2-0 0-0 3-1 1-0 3-2 0-0 1-4 0-1 1-0 3-0 3-0 3-0 1-4 10-7 3-3 2-1 1-0 10-7 3-3 2-1 1-2 4-3 4-3	ERA 6.00 4.25 2.48 3.21 1.80 3.21 1.80 3.71 1.80 3.72 7.39 8.31 2.05 5.28 4.44 3.62 5.28 4.44 3.67 2.72 3.73 3.63 3.65	6 30 24 27 19 2 48 6 10 1 15 12 11 23 6 14 27 9 19 23 38 11 7	0 0 0 0 1 1 0 0 0 0 1 1 1 0 0 0 0 1 1 1 0 0 0 0 1 1 1 0 0 0 1 1 1 0 0 0 0 1	0 0 0 0 0 0 0 0 0 0 0 0 0 0 0 0 0 0 0	0 0 0 0 0 0 0 0 0 0 0 0 0 0 0 0 0 0 0	0 8 8 1 1 0 4 4 0 0 0 0 0 0 0 0 0 0 0 0 0 0 0	6.0 29.2 36.1 1.2 39.0 28.0 55.0 63.0 14.1 5.2 74.2 14.1 22.0 38.0 9.2 74.2 11.1 44.1 44.1 39.2 24.2	9 33 39 2 27 23 5 48 5 5 9 2 63 10 6 14 8 8 9 9 9 10 6 4 8 8 10 6 6 6 6 6 6 7 6 7 8 8 8 9 8 9 8 9 8 9 8 9 8 9 8 9 8 9 8	4 16 13 4 12 10 3 23 1 29 0 34 5 1 1 4 5 1 1 4 4 5 1 1 1 1 1 1 1 1 1	4 14 10 3 9 10 3 17 1 26 0 30 5 15 14 4 5 101 46 26 21 3 14 12 101 101 101 101 101 101 101 101 101	1 1 2 0 2 2 2 0 7 0 0 1 1 1 1 1 5 0 0 1 1 1 2 6 8 1 1 1 6 8 1 1 1 6 8 1 1 6 8 1 1 6 8 1 1 6 8 1 1 6 8 1 1 6 8 1 1 6 1 6	0 0 0 1 0 2 0 4 1 1 0 0 2 0 2 0 2 0 2 0 1 0 0 1 0 0 1 0 0 1 0 1	4 1 17 3: 10 2: 2 12 3: 7 1: 0 6 2: 14 5: 14 5: 24 6: 24 6: 24 5: 39 10: 24 5: 39 10: 22 3: 17 2: 18 3: 11 5: 15 5:	66 0 0 0 0 0 0 0 0 0 0 0 0 0 0 0 0 0 0	<u>v</u>
ITCHERS  ALBURQUERQUE, AL ALBURQUERQUE, AL ARO, JONATHAN BRENTZ, JAKE COLEMAN, CASEY DEFRATUS, JUSTIN DUGGER, ROBERT FRY, PAUL FURBUSH, CHARLIE GAVIGLIO, SAM GORGAS, MARVIN GRUBE, JARRETT GUAIPE, MAYCKOL HERMANDEZ, FELIX HUNTER, KYLE JOHNSON, STEVE KITTREDGE, ANDREW KNUDSON, GUIDO LEE, ZACH LEE, ZACH LEE, ZACH MARTIN, CODY MILLS, BRAD MUNSON, KEVIN PAGAN, EMILIO PARKER, BLAKE PAXTON, JAMES PRIES, JORDAN ROOACH, DONN	W-L 0-1 1-1 3-2 0-0 2-0 0-0 3-1 1-0 3-2 0-0 3-1 1-0 3-2 0-0 3-1 1-1 1-2 1-3 2-1 1-2 4-3 2-1 6-6	ERA 6.00 4.25 2.48 16.75 2.28 3.21 1.80 3.62 2.78 8.31 1.59 8.31 4.59 3.55 3.72 4.44 3.67 2.72 3.73 3.65 4.40 4.08	6 30 24 2 27 19 2 48 6 10 1 1 5 12 1 2 2 11 2 2 5 9 19 23 38 8 11 7 22 12 2 1 7 22 1 1 7 22 1 1 7 22 1 1 1 7 22 1 1 1 7 22 1 1 1 1	0 0 0 0 1 1 0 0 0 0 1 1 0 0 0 1 1 1 0 0 0 1	0 0 0 0 0 0 0 0 0 0 0 0 0 0 0 0 0 0 0	0 0 0 0 0 0 0 0 0 0 0 0 0 0 0 0 0 0 0	0 8 8 1 1 0 4 4 0 0 0 0 0 0 0 0 0 0 0 0 0 0 0	6.0 29.2 39.0 28.0 4.1 55.0 5.0 1.2 74.2 4.1 22.0 38.0 9.2 74.1 144.1 44.1 26.1 39.2 50.2 24.2 20.0	9 33 29 2 27 23 5 48 5 5 9 2 63 10 0 5 6 6 14 4 39 98 8 193 106 48 26 48 26 48 48 26 48 48 48 48 48 48 48 48 48 48 48 48 48	4 16 13 4 12 10 3 23 1 29 0 34 5 1 1 4 5 1 18 4 4 64 111 4 8 26 15 15 16 16 17 18 18 18 18 18 18 18 18 18 18 18 18 18	4 14 10 3 9 10 3 3 17 1 26 0 30 5 1 5 1 5 1 4 6 1 1 1 1 1 1 1 1 1 1 1 1 1 1 1 1 1	1 1 2 0 2 2 2 0 0 7 7 0 0 1 0 1 1 1 1 1 1 1 5 6 6 8 1 1 1 1 1 1 1 1 1 1 1 6 6 8 1 1 1 1	0 0 0 1 0 2 0 4 1 1 0 0 2 1 0 0 2 0 2 0 1 0 0 1 0 0 1 0 0 1 0 0 1 0 1	4 11 17 33 10 22 2 12 13 13 16 16 12 14 15 11 15 15 15 15 15 15 15 15 15 15 15	66 0 0 0 0 0 0 0 0 0 0 0 0 0 0 0 0 0 0	<u>V</u>
ITCHERS  ALBURQUERQUE, AL ALBURQUERQUE, AL ARO, JONATHAN BRENTZ, JAKE COLEMAN, CASEY DEFRATUS, JUSTIN DUGGER, ROBERT FRY, PAUL FUBBUSH, CHARLIE GAVIGLIO, SAM GORGAS, MARVIN GRUBE, JARRETT GUAPE, MYCKOL HERNANDEZ, FELIX HUNTER, KYLE JOHNSON, STEVE KITTREDGE, ANDREW KNUDSON, GUIDO LEE, ZACH LEE, ZACH MARTIN, CODY MILLS, BRAD MUNSON, KEVIN PAGAN, EMILIO PARKER, BLAKE PAXTON, JAMES PRIES, JORDAN ROACH, DONN ROLLINS, DAVID	W-L 0-1 1-1 3-2 0-0 2-0 0-0 3-1 1-0 3-2 0-0 3-1 1-0 3-0 1-4 0-1 1-0 0-0 3-0 3-1 1-0 1-0 1-4 10-7 3-3 2-1 1-2 1-2 1-2 1-2 1-5 6-6 5-0	ERA 6.00 4.25 2.48 16.20 2.08 3.21 6.75 2.78 3.71 0.00 3.71 1.50 3.55 3.55 3.55 2.8 4.08 3.67 2.72 3.365 4.08 3.77	6 300 24 48 6 100 1 15 12 11 23 6 6 14 14 27 25 9 19 23 33 8 11 7 22 37	0 0 0 0 1 1 0 0 0 0 1 1 0 0 0 0 1 1 1 0 0 0 0 0 1 1 1 0 0 0 0 0 1 1 1 3 3 1 7 7 0 0 0 0 0 0 0 0 0 0 0 0 0 0 0 0 0	0 0 0 0 0 0 0 0 0 0 0 0 0 0 0 0 0 0 0	0 0 0 0 0 0 0 0 0 0 0 0 0 0 0 0 0 0 0	0 8 8 1 1 0 4 4 0 0 0 0 0 0 0 0 0 0 0 0 0 0 0	6.0 29.2 39.0 28.0 4.0 55.0 5.0 63.0 1.2 74.2 4.1 5.2 4.1 148.0 114.1 44.1 26.1 34.1 34.1 34.1 34.1 34.1 34.1 34.1 34	9 33 29 2 27 7 23 5 48 5 59 2 63 10 5 6 6 14 39 8 8 193 106 2 8 48 2 48 2 44 43 24 43 24 43 24 43 24 43 24 43 44 43 44 44 44 44 44 44 44 44 44 44	4 16 13 4 12 10 3 23 1 29 0 34 5 1 4 5 18 4 4 5 11 4 5 11 11 4 4 12 10 10 10 10 10 10 10 10 10 10 10 10 10	4 14 10 3 9 10 3 17 1 26 0 0 5 1 1 4 4 5 1 5 1 5 1 5 1 6 1 1 1 1 1 1 1 1 1 1 1	1 1 2 0 2 2 2 0 0 7 0 0 1 0 1 1 1 1 1 5 0 0 1 1 6 0 0 1 6 0 0 0 1 0 0 0 0 0 0 0	0 0 0 1 0 2 0 4 1 1 0 0 2 1 0 0 2 0 2 0 1 0 1 0 1 0 1 0	4 17 33 10 22 33 11 55 7 2 2 19 66 33	66 0 0 0 0 0 0 0 0 0 0 0 0 0 0 0 0 0 0	<u>v</u>
ITCHERS  ALBURQUERQUE, AL ALBURQUERQUE, AL ARO, JONATHAN BRENTZ, JAKE COLEMAN, CASEY DEFRATUS, JUSTIN DUGGER, ROBERT FRY, PAUL FURBUSH, CHARLIE GAVIGLIO, SAM GORGAS, MARVIN GRUBE, JARRETT GUAIPE, MAYCKOL HERNANDEZ, FELIX HUNTER, KYLE JOHNSON, STEVE KITTREDGE, ANDREW KNUDSON, GUIDO LEE, ZACH MARTIN, CODY MILLS, BRAD MUNSON, KEVIN PAGAN, EMILIO PARKER, BLAKE PAYTON, JAMES PRIES, JORDAN ROACH, DONN ROLLINS, DAVID SAMPSON, ADRIAN	W-L 0-1 1-1 3-2 0-0 2-0 0-0 3-1 1-0 3-2 0-0 3-1 1-0 3-0 0-0 1-4 0-1 1-0 0-0 0-9 7-14 10-7 3-3 3-1 1-1 1-2 4-3 2-1 6-6 5-0 7-4	ERA 6.00 4.25 2.48 1.620 2.08 3.21 1.80 3.71 0.00 3.14 1.59 6.14 3.55 5.28 4.44 4.47 2.72 3.73 3.73 3.65 4.08 3.77	6 30 24 2 27 19 2 48 6 10 1 15 12 1 1 23 6 14 27 9 19 23 38 11 7 22 37 13	0 0 0 0 1 1 0 0 0 0 1 1 1 0 0 0 1 1 1 0 0 0 0 0 1 1 1 1 0 0 1 1 1 1 0 0 0 0 0 0 1	0 0 0 0 0 0 0 0 0 0 0 0 0 0 0 0 0 0 0	0 0 0 0 0 0 0 0 0 0 0 0 0 0 0 0 0 0 0	0 8 8 1 1 0 4 4 0 0 0 0 0 0 0 0 0 0 0 0 0 0 0	6.0 29.2 39.0 28.0 4.0 55.0 5.0 63.0 63.0 63.0 1.2 74.2 4.1 144.1 38.0 9.2 24.2 108.0 24.2 108.0 45.1 80.1	9 33 29 2 27 7 35 5 5 5 5 5 6 6 14 39 8 8 98 8 193 106 48 24 43 24 116 39 81	4 16 13 4 12 10 3 23 1 29 0 34 5 5 1 1 4 5 1 1 4 5 1 1 1 4 1 1 1 1 1	4 14 10 3 9 10 3 17 12 26 0 30 5 5 15 4 61 10 11 46 26 26 21 11 46 21 11 10 46 46 46 46 46 46 46 46 46 46 46 46 46	1 1 2 0 2 2 2 0 1 0 7 7 0 10 1 1 1 1 1 2 6 6 8 8 8 1 1 6 6 8 8 8 8 8 8 8 8 8 8 8	0 0 0 1 0 2 0 4 1 1 0 0 2 2 4 4 4 5 0 1 0 1 0 1 0 1 0 1 0 1 0 1 0 1 0 1 0	4 11 17 33 11 10 22 12 31 11 15 11 11 11 11 11 11 11 11 11 11 11	6 0 0 0 0 0 0 0 0 0 0 0 0 0 0 0 0 0 0 0	V
ITCHERS  ALBURQUERQUE, AL ALBURQUERQUE, AL ARO, JONATHAN BRENTZ, JAKE COLEMAN, CASEY DEFRATUS, JUSTIN DUGGER, ROBERT FRY, PAUL FURBUSH, CHARLIE GAVIGLIO, SAM GORGAS, MARVIN GRUBE, JARRETT GUAIPE, MAYCKOL HERNANDEZ, FELIX HUNTER, KYLE JOHNSON, STEVE KITTREDGE, ANDREW KNUDSON, GUIDO LEE, ZACH LEE, ZACH MARTIN, CODY MILLS, BRAD MUNSON, KEVIN PAGAN, EMILIO PARKER, BLAKE PAXTON, JAMES PRIES, JORDAN ROACH, DONN ROLLINS, DAVID SAMPSON, ADRIAN SCRIBNER, EVAN	W-L 0-1 1-1 3-2 0-0 2-0 0-0 3-1 1-0 3-2 0-0 3-1 1-0 3-0 0-0 3-1 1-0 1-4 0-1 1-0 1-7 1-2 1-2 1-2 1-2 1-2 1-2 1-2 1-2 1-2 1-2	ERA 6.00 4.25 2.48 16.20 2.08 3.21 6.75 2.78 8.31 2.05 3.74 3.62 5.73 3.62 5.73 3.62 5.73 3.63 4.44 3.67 2.72 3.73 3.65 4.08 3.77 3.25 3.86 3.86	6 300 24 4 2 2 27 19 2 48 6 6 10 1 15 12 2 11 23 6 6 14 27 25 5 9 19 23 38 8 11 7 7 22 37 37 13 4	0 0 0 0 1 1 0 0 0 0 1 1 1 0 0 0 0 0 1 1 1 1 0 0 0 0 1	0 0 0 0 0 0 0 0 0 0 0 0 0 0 0 0 0 0 0	0 0 0 0 0 0 0 0 0 0 0 0 0 0 0 0 0 0 0	0 8 8 1 1 0 4 4 0 0 0 0 0 0 0 0 0 0 0 0 0 0 0	6.0 29.2 39.0 4.0 4.0 63.0 1.2 74.1 148.1 148.1 144.1 26.1 38.0 9.2 74.1 148.1 149.1 26.1 34.1 26.1 34.1 26.1 34.1 44.1 44.1 44.1 46.1 46.1 46.1 46.1 4	9 33 29 2 27 7 23 5 5 48 8 5 5 5 9 2 2 63 3 10 5 6 14 39 8 8 193 10 6 4 8 4 8 2 6 4 4 4 4 3 1 8 4 4 4 4 4 4 4 4 4 4 4 4 4 4 4 4 4 4	4 16 13 4 12 10 3 23 1 29 0 34 5 5 1 14 4 5 5 14 11 14 4 12 10 10 10 10 10 10 10 10 10 10 10 10 10	4 14 10 3 9 10 3 17 1 26 0 30 5 1 1 4 5 5 4 61 101 46 26 13 14 12 21 10 10 10 10 10 10 10 10 10 10 10 10 10	1 1 1 2 0 2 2 2 0 1 0 7 0 0 10 1 1 1 1 1 5 0 0 0 1 1 0 0 0 0 0	0 0 0 1 0 2 0 4 1 1 0 0 2 2 0 2 4 4 4 5 0 1 0 1 0 1 0 1 0 1 0 1 0 1 0 1 0 1 0	4 17 33 10 22 12 33 16 6 21 24 66 4 11 22 33 11 22 33 11 22 33 11 5 5 5 7 2 2 19 6 6 3 3 12 6 6 2 2	55 0 0 0 0 0 0 0 0 0 0 0 0 0 0 0 0 0 0	<u>v</u>
ITCHERS  ALBURQUERQUE, AL ALBURQUERQUE, AL ARO, JONATHAN BRENTZ, JAKE COLEMAN, CASEY DEFRATUS, JUSTIN DUGGER, ROBERT FRY, PAUL FURBUSH, CHARLIE GAVIGLIO, SAM GORGAS, MARVIN GRUBE, JARRETT GUAIPE, MAYCKOL HERNANDEZ, FELIX HUNTER, KYLE JOHNSON, STEVE KITTREDGE, ANDREW KNUDSON, GUIDO LEE, ZACH LEE, ZACH MARTIN, CODY MILLS, BRAD MUNSON, KEVIN PAGAN, EMILIO PARKER, BLAKE PAXTON, JAMES PRIES, JORDAN ROACH, DONN ROACH, DONN ROLLINS, DAVID SAMPSON, ADRIAN SCRIBNER, EVAN SITTON, KRAIG	W-L 0-1 1-1 3-2 0-0 2-0 0-0 3-1 1-0 1-0 1-0 1-0 1-0 0-0 3-0 1-1 1-0 0-0 3-0 1-1 1-0 0-0 3-0 1-1 1-0 0-0 1-2 1-2 1-2 1-2 1-2 1-2 1-2 1-2 1-2 1-2	ERA 6.00 4.25 2.48 16.20 2.08 3.21 6.75 2.78 3.14 1.59 3.55 3.55 5.372 7.39 6.14 4.08 3.67 2.72 3.65 4.08 3.65 4.08 3.65 2.72 3.86 5.28 4.08 3.86 5.28 2.93	6 300 24 2 27 19 2 48 6 10 1 15 12 2 11 23 6 14 27 25 9 19 23 38 11 7 22 37 13 4 35	0 0 0 0 1 1 0 0 0 0 1 1 3 0 0 1 1 3 3 1 7 7 0 0 1 1 3 3 0 0 1 1 1 1 0 0 0 1 1 1 1 3 1 0 0 1 1 1 1	0 0 0 0 0 0 0 0 0 0 0 0 0 0 0 0 0 0 0	0 0 0 0 0 0 0 0 0 0 0 0 0 0 0 0 0 0 0	0 8 8 1 1 0 4 4 0 0 0 0 0 0 0 0 0 0 0 0 0 0 0	6.0 29.2 36.1 1.2 39.0 4.0 55.0 63.0 11.2 14.1 5.2 4.1 22.0 8.2 74.1 114.1 34.1 39.2 24.2 108.0 45.1 80.1 42.4 45.1 80.1 44.0 45.0 46.0 46.0 46.0 46.0 46.0 46.0 46.0 46	9 33 29 2 27 23 5 5 5 59 63 10 5 6 63 11 4 39 8 8 98 8 8 98 48 24 43 24 11 6 5 6 2 8 11 11 11 11 11 11 11 11 11 11 11 11 1	4 16 13 4 12 10 3 23 1 29 0 34 5 1 4 4 5 1 11 11 14 14 12 15 15 16 17 17 18 18 18 18 18 18 18 18 18 18 18 18 18	4 14 10 3 9 10 3 3 17 1 26 0 3 0 5 1 1 4 5 1 5 1 1 0 1 0 1 0 1 0 1 0 1 0 1 0 1 0	1 1 2 0 2 2 2 0 1 0 7 7 0 10 11 1 5 0 0 11 6 6 6 6 7 7 4 4 6 6 7 7 7 4 4 6 7 7 7 7	0 0 0 1 0 2 0 4 1 1 1 0 0 2 0 2 4 4 5 0 1 0 1 0 1 0 1 0 1 0 1 0 1 0 1 0 1 0	4 1 1 1 2 2 2 1 2 3 1 6 6 2 1 1 5 5 5 5 5 5 1 2 6 6 3 1 2 6 6 2 2 3 1 2 6 6 3 3 1 2 6 6 3 1 2 6 6 3 7 3 1 2 6 6 3 7 3 1 1 2 6 6 3 3 1 2 6 6 3 7 3 1 1 2 6 6 7 3 7 2 1 9 6 6 6 3 7 3 1 1 2 6 6 7 3 7 2 1 9 6 6 7 3 1 1 2 1 2 1 2 1 3 1 1 1 1 1 1 1 1 1 1	55 0 0 0 0 0 0 0 0 0 0 0 0 0 0 0 0 0 0	<u>v</u>
ITCHERS  ALBURQUERQUE, AL ALBURQUERQUE, AL ARO, JONATHAN BRENTZ, JAKE COLEMAN, CASEY DEFRATUS, JUSTIN DUGGER, ROBERT FRY, PAUL FURBUSH, CHARLIE GAVIGLIO, SAM GORGAS, MARVIN GRUBE, JARRETT GUAIPE, MAYCKOL HERNANDEZ, FELIX HUNTER, KYLE JOHNSON, STEVE KITTREDGE, ANDREW KNUDSON, GUIDO LEE, ZACH MARTIN, CODY MILLS, BRAD MUNSON, KEVIN PAGAN, EMILIO PARKER, BLAKE PAYTON, JAMES PRIES, JORDAN ROACH, DONN ROLLINS, DAVID SAMPSON, ADRIAN SCRIBNER, EVAN SITTON, KRAIG SITON, KRAIG	W-L 0-1 1-1 3-2 0-0 2-0 0-0 3-1 1-0 3-2 0-0 3-1 1-0 3-0 0-0 1-4 0-1 1-0 0-0 3-0 2-2 1-0 0-9 7-14 10-7 3-3 2-1 1-2 4-3 2-1 1-2 4-3 2-1 1-2 1-2 1-3 1-2 1-2 1-3 1-2 1-1 1-1 1-1 1-1 1-1 1-1 1-1 1-1 1-1	ERA 6.00 4.25 6.00 4.25 6.00 4.25 6.00 6.00 6.00 6.00 6.00 6.00 6.00 6.0	6 300 24 2 27 19 2 48 6 10 1 15 12 1 1 23 6 6 14 27 25 5 9 19 23 38 11 7 7 22 2 31 3 4 35 5 4	0 0 0 0 1 1 0 0 0 0 0 0 1 1 1 3 0 0 1 3 3 0 0 1 1 1 3 3 0 0 1 1 1 3 3 0 0 1 1 1 3 3 0 0 1 1 1 3 3 0 0 1 1 1 3 3 0 0 1 1 1 3 3 0 0 1 1 1 3 3 0 0 1 1 1 3 3 0 0 1 1 1 3 3 0 0 0 0	0 0 0 0 0 0 0 0 0 0 0 0 0 0 0 0 0 0 0	0 0 0 0 0 0 0 0 0 0 0 0 0 0 0 0 0 0 0	0 8 8 1 0 0 4 4 0 0 0 0 0 0 0 0 0 0 0 0 0 0 0	6.0 29.2 39.0 4.0 55.0 63.0 1.2 74.1 14.1 22.0 38.0 9.2 74.1 114.1 39.2 74.1 144.1 39.2 108.0 45.1 80.1 42.1 80.1 43.0 43.0 43.0 44.0 45.0 80.0 80.0 80.0 80.0 80.0 80.0 80.0 8	9 33 29 2 27 27 3 5 48 5 5 5 99 8 193 106 2 2 63 31 106 2 2 48 48 48 48 42 44 43 42 41 41 41 41 41 41 41 41 41 41 41 41 41	4 16 13 4 12 10 3 23 1 29 0 4 5 1 1 4 4 5 1 1 4 4 6 4 11 13 4 4 12 10 10 10 10 10 10 10 10 10 10 10 10 10	4 14 10 3 9 9 10 3 17 1 26 0 0 3 5 1 1 4 4 6 1 1 1 1 1 1 1 1 1 1 1 1 1 1 1	1 1 1 2 2 2 0 1 0 7 0 1 0 1 1 1 1 1 1 2 2 6 8 8 1 6 6 4 6 6 6 7 4 6 6 7 4 6 6 7 4 6 7 4 6 7 4 6 7 4 6 7 4 6 7 4 7 4	0 0 0 1 0 2 0 4 1 1 0 0 2 0 0 2 0 0 1 0 0 1 0 0 1 0 1 0	4 1 17 3: 10 2: 2 3: 7 1: 0 6: 24 6: 4 1: 1 4: 24 5: 39 10: 33 11: 22 3: 39 10: 33 11: 5 5: 17 2: 18 3: 17 2: 18 3: 17 2: 18 3: 17 2: 18 3: 17 2: 18 3: 18 5: 18 5	55 0 0 55 0 0 55 0 0 55 0 0 0 55 0	•
ITCHERS  ALBURQUERQUE, AL ALBURQUERQUE, AL ARO, JONATHAN BRENTZ, JAKE COLEMAN, CASEY DEFRATUS, JUSTIN DUGGER, ROBERT FRY, PAUL FURBUSH, CHARLIE GAVIGLIO, SAM GORGAS, MARVIN GRIUBE, JARRETT GUAIPE, MAYCKOL HERMANDEZ, FELIX HUNTER, KYLE JOHNSON, STEVE KITTREDGE, ANDREW KNUDSON, GUIDO LEE, ZACH LEE, ZACH MARTIN, CODY MILLS, BRAD MUNSON, KEVIN PAGAN, EMILIO PARKER, BLAKE PAXTON, JAMES PRIES, JORDAN ROACH, DONN ROLLINS, DAVID SCHIBNEN, EVAN SITTON, KRAIG SNOW, FORREST STOREN, DREW	W-L 0-1 1-1 3-2 0-0 2-0 0-0 3-1 1-0 3-2 0-0 3-1 1-0 3-0 3-1 1-0 1-4 0-1 1-0-7 3-3 3-1 1-2 1-2 1-2 1-2 1-2 1-2 1-1 0-0 1-2 1-1 1-0 1-0 1-0 1-0 1-0 1-0 1-0 1-0 1-0	ERA 6.00 4.25 6.00 4.25 6.248 16.20 2.08 8.321 6.75 2.78 8.31 2.05 3.44 3.62 2.78 3.55 5.28 4.44 3.67 2.72 2.72 3.25 6.29 3.394 4.08 3.77 3.25 6.29 3.394 6.00 0.00	6 300 24 2 27 19 2 48 6 10 1 15 12 2 11 1 23 36 6 14 7 22 33 38 11 7 7 22 37 13 4 35 5 4 1	0 0 0 0 1 1 0 0 0 0 1 1 1 3 3 17 7 0 0 1 1 3 3 0 0 1 1 3 3 0 0 1 1 1 3 3 0 0 1 1 1 3 3 0 0 0 1 1 1 3 3 0 0 1 1 1 3 3 0 0 0 1 1 1 3 3 0 0 0 1 1 1 3 3 0 0 0 1 1 1 3 3 0 0 0 1 1 1 3 3 0 0 0 1 1 1 3 3 0 0 0 1 1 1 3 3 0 0 0 1 1 1 3 3 0 0 0 1 1 1 3 3 0 0 0 1 1 1 3 3 0 0 0 1 1 1 3 3 0 0 0 1 1 1 1	0 0 0 0 0 0 0 0 0 0 0 0 0 0 0 0 0 0 0	0 0 0 0 0 0 0 0 0 0 0 0 0 0 0 0 0 0 0	0 8 8 1 1 0 4 4 0 0 0 0 0 0 0 0 0 0 0 0 0 0 0	6.0 29.2 36.1 1.2 39.0 4.0 55.0 63.0 1.2 74.2 14.1 122.0 39.2 41.1 148.0 114.1 34.1 34.1 35.2 24.2 43.0 45.1 80.1 45.1 80.1 40.0 40.0 40.0 40.0 40.0 40.0 40.0 4	9 33 29 2 27 23 5 5 5 5 5 9 9 8 8 8 9 9 106 48 43 24 43 24 43 24 43 24 43 24 41 16 42 42 43 44 43 44 44 44 44 45 46 46 46 46 46 46 46 46 46 46 46 46 46	4 16 13 4 12 10 3 23 1 29 0 34 5 1 4 5 18 4 4 5 11 14 8 26 15 17 20 30 30 30 30 30 30 30 30 30 30 30 30 30	4 14 10 3 9 10 3 3 17 1 26 0 0 30 5 5 1 4 4 5 5 1 5 4 6 1 1 1 1 1 1 1 1 1 1 1 1 1 1 1 1 1 1	1 1 1 2 0 2 2 2 0 1 0 7 0 10 1 1 1 1 1 5 0 0 1 1 1 1 2 2 6 6 0 0 7 4 4 5 1 1 1 1 2 1 2 1 2 1 1 2 1 2 1 2 1 2 1	0 0 0 1 0 2 0 4 1 1 0 0 2 0 2 0 2 4 4 5 0 1 0 1 0 1 0 1 0 1 0 1 0 1 0 1 0 1 0	4 17 33 10 2 2 33 11 5 5 7 2 2 19 6 6 33 12 6 6 2 19 6 6 3 6 11 0 0 0 0 0 0 0 0 0 0 0 0 0 0 0 0 0	55 0 0 55 0 0 1 1 0 0 0 1 1 1 0 0 1 1 1 0 0 1 1 1 0 0 1 1 1 0 1 1 1 1 0 1 1 1 1 0 1 1 1 1 0 1	<u>v</u>
ITCHERS  ALBURQUERQUE, AL ALBURQUERQUE, AL ARO, JONATHAN BRENTZ, JAKE COLEMAN, CASEY DEFRATUS, JUSTIN DUGGER, ROBERT FRY, PAUL FURBUSH, CHARLIE GAVIGLIO, SAM GORGAS, MARVIN GRUBE, JARRETT GUAIPE, MAYCKOL HERNANDEZ, FELIX HUNTER, KYLE JOHNSON, STEVE KITTREDGE, ANDREW KNUDSON, GUIDO LEE, ZACH LEE, ZACH MARTIN, CODY MILLS, BRAD MUNSON, KEVIN PAGAN, EMILIO PARKER, BLAKE PAXTON, JAMES PRIES, JORDAN ROACH, DONN ROLLINS, DAVID SAMPSON, ADRIAN SCRIBNER, EVAN SITTON, KRAIG SNOW, FORREST STOREN, DREW VENDITTE, PAT	W-L 0-1 1-1 3-2 0-0 2-0 0-0 3-1 1-0 3-2 0-0 3-1 1-0 3-2 1-0 0-0 3-1 1-1 1-0 0-0 3-0 3-1 1-1 1-1 1-1 1-1 1-1 1-1 1-1 1-1 1-1	ERA 6.00 4.25 6.00 4.25 6.00 4.25 6.00 4.25 6.00 6.00 6.00 6.00 6.00 6.00 6.00 6.0	6 300 24 2 27 19 2 48 6 10 1 15 12 2 11 23 6 14 27 7 25 23 33 8 11 7 7 22 37 13 4 35 4 1 5	0 0 0 0 0 1 1 0 0 0 0 1 1 1 0 0 0 0 1 1 1 1 0 0 1	0 0 0 0 0 0 0 0 0 0 0 0 0 0 0 0 0 0 0	0 0 0 0 0 0 0 0 0 0 0 0 0 0 0 0 0 0 0	0 8 8 1 0 0 4 4 0 0 0 0 0 0 0 0 0 0 0 0 0 0 0	6.0 29.2 36.1 1.2 28.0 4.0 55.0 55.0 63.0 1.2 74.2 4.1 148.0 9.2 74.1 148.0 38.0 9.2 74.1 144.1 39.2 50.2 4.1 144.1 39.2 4.1 144.1 39.2 4.1 145.1 146.	9 33 29 2 2 2 3 5 5 5 9 8 10 6 14 39 8 8 19 3 10 6 4 8 2 2 4 4 3 1 1 1 1 1 1 1 1 1 1 1 1 1 1 1 1 1	4 16 13 4 12 10 3 23 1 1 29 0 34 5 1 1 4 5 1 1 4 4 5 1 1 1 3 2 3 1 1 2 1 1 1 1 1 1 1 1 1 1 1	4 14 10 3 9 9 10 3 17 1 26 0 0 30 5 1 4 4 61 10 14 46 26 26 13 14 12 11 10 49 10 49 10 49 10 40 40 40 40 40 40 40 40 40 40 40 40 40	1 1 1 2 0 2 2 2 0 1 0 7 0 0 1 0 1 1 1 1 1 5 0 0 1 1 1 1 1 2 2 6 6 0 0 7 7 4 4 5 1 1 1 1 1 1 2 1 1 1 1 1 1 1 1 1 1 1 1	0 0 0 1 0 2 0 4 1 1 0 0 2 2 0 2 4 4 4 5 0 1 0 1 0 1 0 1 0 1 0 1 0 1 0 1 0 1 0	4 11 17 33 11 12 12 13 11 15 15 15 15 12 12 13 11 15 15 12 12 15 16 16 17 17 18 18 11 15 15 15 15 15 15 15 15 15 15 15 15	55 0 0 55 0 0 55 0 0 55 0 0 0 55 0	<u> </u>
ITCHERS  ALBURQUERQUE, AL ALBURQUERQUE, AL ARO, JONATHAN BRENTZ, JAKE COLEMAN, CASEY DEFRATUS, JUSTIN DUGGER, ROBERT FRY, PAUL FURBUSH, CHARLIE GAVIGLIO, SAM GORGAS, MARVIN GRUBE, JARRETT GUAIPE, MAYCKOL HERNANDEZ, FELIX HUNTER, KYLE JOHNSON, STEVE KITTREDEE, ANDREW KNUDSON, GUIDO LEE, ZACH LEE, ZACH MARTIN, CODY MILLS, BRAD MUNSON, KEVIN PAGAN, EMILIO PARKER, BLAKE PAXTON, JAMES PRIES, JORDAN ROLLINS, DAVID SAMPSON, ADRIAN SCRIBNER, EVAN SITTON, KRAIG SNOW, FORREST STOREN, DREW VENDITTE, PAT WALKER, TAJJUAN	W-L 0-1 1-1 3-2 0-0 2-0 0-0 3-1 1-0 3-2 0-0 3-1 1-0 3-0 0-0 3-1 1-0 1-4 0-1 1-1 1-0 0-0 3-0 3-0 1-2 1-0 1-0 1-0 1-0 1-0 1-0 1-0 1-0 1-0	ERA 6.00 4.25 6.00 4.25 6.00 4.25 6.00 6.20 8.31 6.75 6.14 6.75 8.31 6.00 8.	6 300 24 2 27 19 2 48 6 10 1 1 5 1 2 23 6 14 27 25 9 9 23 38 8 11 7 7 22 37 37 4 4 35 5 3	0 0 0 0 0 1 1 0 0 0 0 1 1 3 3 1 7 0 0 1 1 3 3 0 0 0 0 0 1 3 3 3 0 0 0 0 1 1 3 3 0 0 0 0	0 0 0 0 0 0 0 0 0 0 0 0 0 0 0 0 0 0 0	0 0 0 0 0 0 0 0 0 0 0 0 0 0 0 0 0 0 0	0 8 8 1 0 0 0 0 0 0 0 0 0 0 0 0 0 0 0 0	6.0 29.2 36.1 1.2 28.0 28.0 55.0 63.0 11.4 14.1 22.0 38.0 9.2 41.1 148.0 114.1 26.1 34.1 34.1 34.1 34.1 34.1 34.1 34.1 34	9 33 29 2 2 27 3 5 48 5 5 99 8 193 1006 28 42 4 43 2 24 4116 39 81 1 7 7 12	4 16 13 4 12 10 3 23 1 29 0 34 5 1 4 5 1 1 4 5 1 1 1 1 1 1 1 1 1 1 1	4 14 10 3 9 10 3 17 17 12 6 0 0 5 1 1 4 5 15 4 6 11 10 11 10 10 10 10 10 10 10 10 10 10	1 1 2 0 0 2 2 0 0 1 0 7 0 0 1 0 1 1 1 1 1 2 6 8 8 1 6 6 0 0 0 0 0 0 0 0 0 0 0 0 0 0 0 0 0	0 0 0 1 0 2 0 4 1 1 0 0 2 0 0 2 0 1 0 0 1 0 1 0 0 1 0 0 1 0 0 1 0	4 11 17 33 11 15 15 15 15 15 15 15 15 12 16 11 11 11 11 11 11 11 11 11 11 11 11	55 0 0 0 0 0 0 0 0 0 0 0 0 0 0 0 0 0 0	
ITCHERS  ALBURQUERQUE, AL ALBURQUERQUE, AL ALBURQUERQUE, AL ARO, JONATHAN BRENTZ, JAKE COLEMAN, CASEY DEFRATUS, JUSTIN DUGGER, ROBERT FRY, PAUL FURBUSH, CHARLIE GAVIGLIO, SAM GORGAS, MARVIN GRUBE, JARRETT GUAIPE, MAYCKOL HERNANDEZ, FELIX HUNTER, KYLE JOHNSON, STEVE KITTREDGE, ANDREW KNUDSON, GUIDO LEE, ZACH LEE, ZACH LEE, ZACH MARTIN, CODY MILLIS, BRAD MUNSON, KEVIN PAGAN, EMILIO PARKER, BLAKE PAXTON, JAMES PRIES, JORDAN ROACH, DONN ROLLINS, DAVID SAMPSON, ADRIAN SCRIBNER, EVAN SITTON, KRAIG SNOW, FORREST STOREN, DREW VENDITTE, PAT WALKER, TAJJUAN WIELAND, JOE	W-L 0-1 1-1 3-2 0-0 2-0 0-0 3-1 1-0 3-2 0-0 3-1 1-0 3-0 1-4 0-1 1-0-7 3-3 3-2 1-2 1-2 1-2 1-2 1-2 1-1 1-0 1-0 1-4 10-7 1-4 10-7 1-4 10-7 10-7 10-7 10-7 10-7 10-7 10-7 10-7	ERA 6.00 4.25 6.00 4.25 6.248 16.20 2.08 8.321 6.75 2.78 8.31 2.05 3.44 3.67 2.72 3.73 3.65 5.28 4.04 3.67 2.72 2.72 3.73 3.65 6.293 3.94 4.08 3.60 2.93 3.94 4.08 3.60 6.293 3.94 4.08 3.60 6.293 3.94 4.08 3.60 6.293 3.94 4.08 3.60 6.293 3.94 4.08 3.60 6.293 3.94 4.08 3.60 6.293 3.94 4.08 3.60 6.293 3.94 4.08 3.60 6.293 3.94 4.08 3.60 6.293 3.94 4.08 3.60 6.293 3.94 4.08 3.60 6.293 3.94 4.08 3.60 6.293 3.94 4.08 3.60 6.293 3.94 4.08 3.60 6.293 3.94 4.08 3.60 6.293 3.94 4.08 3.60 6.293 3.94 6.293 3.95 6.203 3.95 6.203 3.95 6.203 5.203 5.203 5.203 5.203 5.203 5.203 5.2	6 30 24 2 27 19 2 48 6 6 10 1 15 12 1 1 23 6 6 14 27 25 37 13 3 8 11 5 3 3 6 4 1 5 3 3 26	0 0 0 0 0 1 1 0 0 0 0 1 1 1 0 0 0 0 1 1 1 1 0 0 1	0 0 0 0 0 0 0 0 0 0 0 0 0 0 0 0 0 0 0	0 0 0 0 0 0 0 0 0 0 0 0 0 0 0 0 0 0 0	0 8 8 1 0 0 4 4 0 0 0 0 0 0 0 0 0 0 0 0 0 0 0	6.0 29.2 36.1 1.2 39.0 4.0 55.0 63.0 1.2 74.2 14.1 22.0 34.1 14.1 25.1 34.1 34.1 34.1 34.1 34.1 34.1 34.1 34	9 33 29 2 2 277 23 5 5 48 8 5 5 99 3 8 110 6 48 8 193 106 42 43 24 43 24 41 16 7 7 1 154 154	4 16 13 4 12 10 3 23 1 1 29 0 34 5 1 1 4 5 1 1 4 4 5 1 1 1 3 2 3 1 1 2 1 1 1 1 1 1 1 1 1 1 1	4 14 10 3 9 9 10 3 17 1 26 0 0 30 5 1 4 4 61 10 14 46 26 26 13 14 12 11 10 49 10 49 10 49 10 40 40 40 40 40 40 40 40 40 40 40 40 40	1 1 1 2 0 0 2 2 2 0 0 7 0 10 11 1 1 5 0 0 1 1 1 1 1 2 2 6 6 4 6 6 7 7 7 8 1 1 1 1 1 1 1 1 1 1 1 1 1 1 1 1	0 0 0 1 0 2 0 4 1 1 0 0 2 0 2 0 1 0 0 1 0 1 0 1 0 1 0 1	4 1 1 1 2 2 3 1 1 2 4 6 6 4 1 1 2 2 3 3 1 1 5 5 5 2 1 2 6 6 1 1 2 6 6 1 1 2 6 6 1 1 2 6 6 1 1 2 6 6 1 1 2 6 6 1 1 2 6 6 1 1 2 6 6 1 1 2 6 6 1 1 3 1 1 5 5 5 5 5 6 1 1 1 5 5 5 5 6 1 1 1 5 5 5 5	55 0 0 0 55 0 0 1 1 0 0 0 0 0 0 0 0 0 0	<u>v</u>
ITCHERS  ALBURQUERQUE, AL ALBURQUERQUE, AL ARO, JONATHAN BRENTZ, JAKE COLEMAN, CASEY DEFRATUS, JUSTIN DUGGER, ROBERT FRY, PAUL FURBUSH, CHARLIE GAVIGLIO, SAM GORGAS, MARVIN GRUBE, JARRETT GUAIPE, MAYCKOL HERNANDEZ, FELIX HUNTER, KYLE JOHNSON, STEVE KITTREDGE, ANDREW KNUDSON, GUIDO LEE, ZACH MARTIN, CODY MILLS, BRAD MUNSON, KEVIN PAGAN, EMILIO PARKER, BLAKE PAYTON, JAMES PRIES, JORDAN ROACH, DONN ROLLINS, DAVID SAMPSON, ADRIAN SCRIBNER, EVAN SITTON, KRAIG SNOW, FORREST STOREN, DREW VENDITTE, PAT WALKER, TAJJUAN WIELAND, JOE WILHELMSEN, TOM	W-L 0-1 1-1 3-2 0-0 2-0 0-0 3-1 1-0 3-2 0-0 3-1 1-0 3-0 0-0 3-1 1-0 1-4 0-1 1-1 1-0 0-0 3-0 3-0 1-2 1-0 1-0 1-0 1-0 1-0 1-0 1-0 1-0 1-0	ERA 6.00 4.25 6.00 4.25 6.00 4.25 6.00 6.00 6.00 6.00 6.00 6.00 6.00 6.0	6 30 24 2 27 19 2 48 6 10 1 1 5 12 11 23 6 14 27 25 3 3 3 11 7 7 13 3 5 4 4 1 1 5 5 3 2 26 2	0 0 0 0 0 1 1 0 0 0 0 1 1 1 0 0 0 1 1 1 1 0 0 1 1 1 1 1 1 7 7 0 1 1 1 1	0 0 0 0 0 0 0 0 0 0 0 0 0 0 0 0 0 0 0	0 0 0 0 0 0 0 0 0 0 0 0 0 0 0 0 0 0 0	0 8 8 1 0 0 0 0 0 0 0 0 0 0 0 0 0 0 0 0	6.0 29.2 36.1 1.2 28.0 55.0 55.0 63.0 1.2 14.1 15.2 4.1 148.0 11.4 14.1 39.2 50.2 24.1 148.1 15.0 16.0 16.0 16.0 16.0 16.0 16.0 16.0 16	9 33 29 2 2 27 3 5 48 5 5 59 9 8 8 193 106 48 24 43 24 4116 39 81 1 5 5 42 2 14 1 1 7 7 12 154 2	4 16 13 4 12 10 3 3 23 1 29 0 34 5 1 1 4 5 1 1 4 5 1 1 1 1 1 1 1 1 1 1	4 14 10 3 9 10 3 17 1 126 0 0 5 1 1 4 5 1 5 1 5 1 5 1 1 6 1 1 1 1 1 1 1 1 1 1	1 1 2 0 0 2 2 0 0 1 0 7 0 0 1 0 1 1 1 1 1 2 6 8 8 1 6 6 0 0 0 0 0 0 0 0 0 0 0 0 0 0 0 0 0	0 0 0 1 0 2 0 4 1 1 0 0 2 0 0 2 0 1 0 0 1 0 1 0 0 1 0 0 1 0 0 1 0	4 17 33 10 22 21 22 31 31 66 12 66 33 11 8 39 11 8 8 1 13 9 11 1 8 11 1 8 11 1 8 11 1 8 11 1 8 11 1 8 11 1 8 11 1 8 11 1 8 11 1 8 11 1 8 11 1 8 11 1 8 11 1 8 11 1 8 11 1 8 11 1 8 11 1 8 1	5 0 0 0 0 0 0 0 0 0 0 0 0 0 0 0 0 0 0 0	
ITCHERS  ALBURQUERQUE, AL ALBURQUERQUE, AL ALBURQUERQUE, AL ARO, JONATHAN BRENTZ, JAKE COLEMAN, CASEY DEFRATUS, JUSTIN DUGGER, ROBERT FRY, PAUL FURBUSH, CHARLIE GAVIGLIO, SAM GORGAS, MARVIN GRUBE, JARRETT GUAIPE, MAYCKOL HERNANDEZ, FELIX HUNTER, KYLE JOHNSON, STEVE KITTREDGE, ANDREW KNUDSON, GUIDO LEE, ZACH LEE, ZACH LEE, ZACH MARTIN, CODY MILLIS, BRAD MUNSON, KEVIN PAGAN, EMILIO PARKER, BLAKE PAXTON, JAMES PRIES, JORDAN ROACH, DONN ROLLINS, DAVID SAMPSON, ADRIAN SCRIBNER, EVAN SITTON, KRAIG SNOW, FORREST STOREN, DREW VENDITTE, PAT WALKER, TAJJUAN WIELAND, JOE	W-L 0-1 1-1 3-2 0-0 2-0 0-0 3-1 1-0 3-2 0-0 3-1 1-0 3-0 0-0 1-4 0-1 1-0 0-0 3-0 3-1 1-0 1-0 1-0 1-0 1-0 1-0 1-0 1-0 1-0 1	ERA 6.00 4.25 6.00 4.25 6.248 16.20 2.08 8.321 6.75 2.78 8.31 2.05 3.44 3.67 2.72 3.73 3.65 5.28 4.04 3.67 2.72 2.72 3.73 3.65 6.293 3.94 4.08 3.60 2.93 3.94 4.08 3.60 6.293 3.94 4.08 3.60 6.293 3.94 4.08 3.60 6.293 3.94 4.08 3.60 6.293 3.94 4.08 3.60 6.293 3.94 4.08 3.60 6.293 3.94 4.08 3.60 6.293 3.94 4.08 3.60 6.293 3.94 4.08 3.60 6.293 3.94 4.08 3.60 6.293 3.94 4.08 3.60 6.293 3.94 4.08 3.60 6.293 3.94 4.08 3.60 6.293 3.94 4.08 3.60 6.293 3.94 4.08 3.60 6.293 3.94 4.08 3.60 6.293 3.94 6.293 3.95 6.203 3.95 6.203 3.95 6.203 5.203 5.203 5.203 5.203 5.203 5.203 5.2	6 30 24 2 27 19 2 48 6 6 10 1 15 12 1 1 23 6 6 14 27 25 37 13 3 8 11 5 3 3 6 4 1 5 3 3 26	0 0 0 0 1 1 0 0 0 0 1 1 1 1 0 0 0 0 1 1 1 1 0 0 0 0 1 1 1 1 1 0 0 0 0 1	0 0 0 0 0 0 0 0 0 0 0 0 0 0 0 0 0 0 0	0 0 0 0 0 0 0 0 0 0 0 0 0 0 0 0 0 0 0	0 8 8 1 0 0 4 4 0 0 0 0 0 0 0 0 0 0 0 0 0 0 0	6.0 29.2 36.1 1.2 39.0 4.0 55.0 63.0 1.2 74.2 14.1 22.0 34.1 14.1 25.1 34.1 34.1 34.1 34.1 34.1 34.1 34.1 34	9 33 29 2 2 277 23 5 5 48 8 5 5 99 3 8 110 6 48 8 193 106 42 43 24 43 24 41 16 17 7 1 154 154	4 16 13 4 12 10 3 23 1 29 0 34 5 1 4 5 1 1 1 4 6 4 11 11 14 8 26 15 17 17 17 18 18 18 18 18 18 18 18 18 18 18 18 18	4 14 10 3 3 9 10 3 17 1 26 0 0 30 5 1 4 6 1 1 1 1 1 1 1 1 1 1 1 1 1 1 1 1 1	1 1 1 2 0 0 2 2 0 0 1 0 7 0 0 1 0 1 1 1 1 1 5 0 0 0 0 1 0 0 0 0 0	0 0 1 0 2 0 4 1 1 0 0 2 0 2 0 2 4 4 5 0 1 0 0 1 0 0 1 0 0 1 0 0 0 1 0 0 0 1 0 0 0 0 0 0 1 0	4 17 33 10 2 2 12 31 31 6 12 14 5 1 1 1 2 2 3 31 1 1 2 3 3 11 1 2 2 3 3 11 1 2 2 3 3 11 1 5 5 5 7 2 2 1 1 1 5 5 5 7 2 2 1 1 1 5 6 6 6 3 3 1 2 6 6 6 3 3 1 2 6 6 6 3 3 1 2 6 6 6 3 3 1 2 6 6 6 3 3 1 2 6 6 6 3 3 1 2 6 6 6 3 3 1 2 6 6 6 3 3 1 2 6 6 6 3 3 1 2 6 6 7 3 3 1 6 0 1 1 2 6 6 7 3 3 1 6 0 1 1 2 6 6 7 3 3 1 6 0 1 1 2 6 7 3 3 1 1 2 6 7 3 3 1 1 2 6 7 3 3 1 1 2 6 7 3 3 1 1 2 6 7 3 3 1 1 2 6 7 3 3 1 1 2 6 7 3 3 1 1 2 6 7 3 3 1 1 2 6 7 3 3 1 1 2 6 7 3 3 1 1 2 6 7 3 3 1 1 2 6 7 3 3 1 1 2 6 7 3 3 1 1 2 6 7 3 3 3 1 1 2 6 7 3 3 1 2 6 7 3 3 1 2 6 7 3 3 3 1 2 6 7 3 3 3 3 1 1 2 6 7 3 3 3 3 3 1 1 2 6 7 3 3 3 3 3	55 0 0 0 0 0 0 0 0 0 0 0 0 0 0 0 0 0 0	

KEY: \* - LEFTHANDED HITTER/PITCHER, # - SWITCH HITTER

# **TACOMA RAINIERS**

						W	-L RECO	)RD: 1-	-3									
В	ATTERS	AVG	G	AB	R	Н	2B	3B	HR	RBI	BB	S0	SB	CS	OE		SLG	E
*	BAXTER, MIKE	.000	2	8	1	0	0	0	0	0	0	1	0	0	.00	00	.000	0
*	BRANTLY, ROB	.412	4	17	2	7	1	0	0	2	1	1	0	0	.44	14	.471	1
*	FREEMAN, MIKE	.158	4	19	1	3	0	0	0	0	0	4	0	0	.15	58	.158	0
#	LITTLEWOOD, MARCUS	.125	2	8	0	1	0	0	0	0	1	2	0	0	.22	22	.125	0
*	RAMSEY, JAMES	.250	4	16	0	4	1	0	0	2	2	9	0	0	.33	33	.313	0
	ROBERTSON, DANIEL	.176	4	17	2	3	1	0	0	2	2	2	0	0	.30	00	.235	0
	ROMERO, STEFEN	.278	4	18	1	5	1	0	1	1	0	5	0	0	.27		.500	0
	SHANK, ZACH	.333	4	15	1	5	0	0	0	2	1	5	0	0	.41	12	.333	1
	SMITH, TYLER	.333	4	18	2	6	2	0	0	0	0	6	0	0	.33		.444	3
*	VOGELBACH, DAN	.167	4	18	1	3	1	0	0	2	0	3	0	0	.16	37	.222	0
Ξ	TEAM TOTAL	.240	4	154	11	37	7	0	1	11	7	38	0	0	.28	32	.305	5
P	ITCHERS	W-L	ERA	G	GS	CG	SH0	SV	IP	H	R	ER	HR	HB	BB	S0	BK	WP
	ALBURQUERQUE, AL	1-1	6.00	2	0	0	0	0	3.0	2	2	2	1	0	1	3	0	0
*	FRY, PAUL	0-0	0.00	1	0	0	0	0	0.1	1	0	0	0	0	1	0	0	0
	GRUBE, JARRETT	0-0	3.38	1	1	0	0	0	5.1	4	3	2	1	0	3	7	0	0
	GUAIPE, MAYCKOL	0-0	0.00	1	0	0	0	0	1.0	0	0	0	0	0	0	1	0	0
	KITTREDGE, ANDREW	0-0	3.00	2	0	0	0	0	3.0	2	2	1	0	0	3	1	0	0
*	LEBLANC, WADE	0-1	5.40	1	1	0	0	0	5.0	6	4	3	1	0	1	6	0	0
	LEE, ZACH	0-0	9.00	1	0	0	0	0	3.0	4	3	3	0	0	1	2	0	1
	MARTIN, CODY	0-1	5.40	1	1	0	0	0	5.0	6	4	3	0	0	2	8	0	0
	MUNSON, KEVIN	0-0	0.00	1	0	0	0	0	0.2	0	0	0	0	0	1	2	0	0
	PAGAN, EMILIO	0-0	0.00	1	0	0	0	0	2.0	2	0	0	0	0	0	1	0	0
*	SITTON, KRAIG	0-0	9.00	1	0	0	0	0	1.0	3	1	1	0	0	0	1	0	0
	SNOW, FORREST	0-0	9.00	1	0	0	0	0	2.0	4	2	2	1	0	0	2	0	1
_	WIELAND, JOE	0-0	2.70	1	1	0	0	0	6.2	9	3	2	0	0	0	5	0	0
	TEAM TOTAL	1-3	4.50	4	4	0	0	0	38.0	43	24	19	4	0	13	39	0	2

KEY: \* - LEFTHANDED HITTER/PITCHER, # - SWITCH HITTER

2016	<b>MARINERS</b>	<b>ORG</b>	ANIZATIONAL	<b>STANDIN</b>	IGS
Team	League	Level	Won-Lost	Standings	GB
Tacoma	Pacific Coast	AAA	81-62-1	1st	+5.5*
Jackson	Southern	AA	46-24, 1st Half 38-31, 2nd Half	1st 3rd	+10.0* -3.5
Bakersfield	California	Α	37-33, 1st Half 39-31, 2nd Half	3rd 1st	-9.0 +5.0*
Clinton	Midwest	Α	39-31, 1st Half 47-23, 2nd Half	2nd 1st	-1.0 +5.0
Everett	Northwest	Short-A	18-20, 1st Half 27-11, 2nd Half	3rd 1st	-1.0 +12.0
AZL Mariners	Arizona	Rookie	16-12, 1st Half 15-13, 2nd Half	1st 2nd	+1.0* -2.5
DSL Mariners	Dominican	Rookie	48-23	1st	+5.0
*Division Winner					

# **JACKSON GENERALS**

						W-	L RECOI	RD: 84	-55									
B	ATTERS	AVG	G	AB	R	Н	2B	3B	HR	RBI	BB	S0	SB	CS	OE	3P	SLG	Е
	BARON, STEVE	.280	66	232	35	65	7	1	3	22	34	54	3	1	.37	77	.358	4
	BRADY, PATRICK	.227	80	251	28	57	12	5	2	33	36	74	6	1	.32	23	.339	8
	CAPRIATA, ALEXANDER	.111	6	18	2	2	0	0	0	0	1	4	0	0	.20	00	.111	1
	CASTEEL, RYAN	.243	50	185	21	45	9	1	3	28	19	51	3	1	.30	06	.351	1
*	CLEVENGER, STEVE	.750	1	4	0	3	0	0	0	0	0	0	0	0	.75	50	.750	
#	GONZALEZ, BENJI	.271	129	502	78	136	33	5	5	59	57	83	19	8	.34		.386	16
	HEBERT, BROCK	.218	56	170	29	37	8	4	Ĭ.	22	43	59	3	1	.38		.329	5
	HEREDIA, GUILLERMO	.293	58	205	39	60	7	2	2	34	36	32	2	5	.40		.376	1
*	LANDRY, LEON	.230	120	465	52	107	14	9	6	56	37	75	4	5	.28		.338	ò
	LAW, ADAM	.321	47	162	20	52	9	1	3	19	20	31	10	3			.444	3
#	LITTLEWOOD, MARCUS	.307	56	192	28	59	21	Ó	0	23	32	41	2	0	.40		.417	2
#	LOPES, TIM	.284	131	510	74	145	23	5	1	49	54	88	26	6	.35		.355	9
*	MACK, CHANTZ	.250	5	20	4	5	0	1	Ó	0	3	2	0	0	.34		.350	0
					4				1									
*	MARLETTE, TYLER	.300	15	50		15	2	0		6	3	11	1	0	.33		.400	1
	MILLER, IAN	.253	114	430	64	109	8	7	0	28	45	54	49	3	.33		.305	3
	O'NEILL, TYLER	.293	130	492	68	144	26	4	24	102	62	150	12	2	.37		.508	4
	PAOLINI, DANIEL	.202	28	99	10	20	2	0	0	7	11	26	0	0	.28		.222	6
	PETERSON, D.J.	.271	73	277	31	75	21	0	11	43	27	68	1	1	.34		.466	8
	PETTY, KYLE	.194	37	129	12	25	8	1	0	16	12	35	0	0	.27		.271	0
*	PIZZANO, DARIO	.164	22	73	6	12	2	2	0	8	11	9	0	0	.27		.247	0
	SEAGER, JUSTIN	.000	2	6	0	0	0	0	0	0	0	3	0	0	.00		.000	1
_	SHANK, ZACH	.286	39	133	20	38	3	2	0	17	12	35	0	1	.36		.338	5
_	TEAM TOTAL	.263	139	4605	625	1211	215	50	62	572	555	985	141	38	.34	45	.372	88
DI	TCHERS	W-L	ERA	G	GS	CG	SHO	SV	IP	Н	R	ER	HR	НВ	ВВ	SO	ВК	WP
	ALTAVILLA, DAN	7-3	1.91		0		0	16	56.2	40	15	12	3	3	22	65	0	2
					- (1		Λ	- 1	61 2	63		25		2	16	56	Λ	1
	ANDERSON, MATT	3-1 12-8	3.65		2/		0	4	61.2	63 177	26 78	25 67	2	2	16 31	56 50	0	4 12
	ASH, BRETT	12-8	4.46	25	24	- 1	0	0	135.1	177	78	67	9	6	31	59	0	12
т	ASH, BRETT BLACKBURN, PAUL	12-8 3-1	4.46 3.54	25 8	24	1 0	0	0	135.1 40.2	177 42	78 16	67 16	9	6 0	31 9	59 27	0	12 1
Т	ASH, BRETT BLACKBURN, PAUL BLACKBURN, PAUL	12-8 3-1 9-5	4.46 3.54 3.27	25 8 26	24 7 25	1 0 0	0 0	0 0	135.1 40.2 143.0	177 42 138	78 16 63	67 16 52	9 2 8	6 0 1	31 9 35	59 27 99	0 0	12 1 5
T	ASH, BRETT BLACKBURN, PAUL BLACKBURN, PAUL BROOKS, AARON	12-8 3-1 9-5 1-0	4.46 3.54 3.27 5.01	25 8 26 16	24 7 25 0	1 0 0 0	0 0 0 0	0 0 0 0	135.1 40.2 143.0 23.1	177 42 138 32	78 16 63 16	67 16 52 13	9 2 8 0	6 0 1 0	31 9 35 8	59 27 99 24	0 0 0 0	12 1 5 0
T	ASH, BRETT BLACKBURN, PAUL BLACKBURN, PAUL BROOKS, AARON DIAZ, EDWIN	12-8 3-1 9-5 1-0 3-3	4.46 3.54 3.27 5.01 2.21	25 8 26 16 16	24 7 25 0 6	1 0 0 0 0	0 0 0 0	0 0 0 0 1	135.1 40.2 143.0 23.1 40.2	177 42 138 32 32	78 16 63 16 13	67 16 52 13 10	9 2 8 0 3	6 0 1 0 2	31 9 35 8 7	59 27 99 24 54	0 0 0 0	12 1 5 0 2
T	ASH, BRETT BLACKBURN, PAUL BLACKBURN, PAUL BROOKS, AARON DIAZ, EDWIN EVANS, BRYAN	12-8 3-1 9-5 1-0 3-3 0-1	4.46 3.54 3.27 5.01 2.21 3.44	25 8 26 16 16 3	24 7 25 0 6	1 0 0 0 0 0 0	0 0 0 0 0	0 0 0 0 1	135.1 40.2 143.0 23.1 40.2 18.1	177 42 138 32 32 17	78 16 63 16 13 7	67 16 52 13 10 7	9 2 8 0 3 3	6 0 1 0 2 1	31 9 35 8 7 4	59 27 99 24 54 20	0 0 0 0 1	12 1 5 0 2 3
Т	ASH, BRETT BLACKBURN, PAUL BLACKBURN, PAUL BROOKS, AARON DIAZ, EDWIN EVANS, BRYAN GAVIGLIO, SAM	12-8 3-1 9-5 1-0 3-3 0-1 5-5	4.46 3.54 3.27 5.01 2.21 3.44 4.15	25 8 26 16 16 3	24 7 25 0 6 3	1 0 0 0 0 0 0 0 0 0 0 0 0 0 0 0 0 0 0 0	0 0 0 0 0	0 0 0 0 1 0	135.1 40.2 143.0 23.1 40.2 18.1 102.0	177 42 138 32 32 17 104	78 16 63 16 13 7 51	67 16 52 13 10 7 47	9 2 8 0 3 3 7	6 0 1 0 2 1 1	31 9 35 8 7 4 22	59 27 99 24 54 20 73	0 0 0 0 1 0	12 1 5 0 2 3
T	ASH, BRETT BLACKBURN, PAUL BLACKBURN, PAUL BROOKS, AARON DIAZ, EDWIN EVANS, BRYAN GAVIGLIO, SAM HARPER, RYNE	12-8 3-1 9-5 1-0 3-3 0-1 5-5 4-5	4.46 3.54 3.27 5.01 2.21 3.44 4.15 2.51	25 8 26 16 16 3 18 42	24 7 25 0 6 3 17	1 0 0 0 0 0 0 0 0 0 0 0 0 0 0 0 0 0 0 0	0 0 0 0 0 0	0 0 0 0 1 0 0 6	135.1 40.2 143.0 23.1 40.2 18.1 102.0 68.0	177 42 138 32 32 17 104 52	78 16 63 16 13 7 51 23	67 16 52 13 10 7 47	9 2 8 0 3 3 7 2	6 0 1 0 2 1 1 2	31 9 35 8 7 4 22 25	59 27 99 24 54 20 73 95	0 0 0 0 1 0 0	12 1 5 0 2 3 3
T	ASH, BRETT BLACKBURN, PAUL BROOKS, AARON DIAZ, EDWIN EVANS, BRYAN GAVIGLIO, SAM HARPER, RYNE HERB, TYLER	12-8 3-1 9-5 1-0 3-3 0-1 5-5 4-5 2-3	4.46 3.54 3.27 5.01 2.21 3.44 4.15 2.51 5.04	25 8 26 16 16 3 18 42 11	24 7 25 0 6 3 17 0	1 0 0 0 0 0 0 0 0 0 0 0 0 0 0 0 0 0 0 0	0 0 0 0 0 0 0	0 0 0 0 1 0 0 6	135.1 40.2 143.0 23.1 40.2 18.1 102.0 68.0 55.1	177 42 138 32 32 17 104 52 57	78 16 63 16 13 7 51 23 35	67 16 52 13 10 7 47 19 31	9 2 8 0 3 7 2 4	6 0 1 0 2 1 1 2 4	31 9 35 8 7 4 22 25 27	59 27 99 24 54 20 73 95 41	0 0 0 0 1 0 0	12 1 5 0 2 3 3 2 5
T *	ASH, BRETT BLACKBURN, PAUL BLACKBURN, PAUL BROOKS, AARON DIAZ, EDWIN EVANS, BRYAN GAVIGLIO, SAM HARPER, RYNE HERB, TYLER HORSTMAN, RYAN	12-8 3-1 9-5 1-0 3-3 0-1 5-5 4-5 2-3 1-3	4.46 3.54 3.27 5.01 2.21 3.44 4.15 2.51 5.04 5.70	25 8 26 16 16 3 18 42 11 23	24 7 25 0 6 3 17 0		0 0 0 0 0 0 0	0 0 0 0 1 0 0 6 0	135.1 40.2 143.0 23.1 40.2 18.1 102.0 68.0 55.1 23.2	177 42 138 32 32 17 104 52 57 26	78 16 63 16 13 7 51 23 35 20	67 16 52 13 10 7 47 19 31	9 2 8 0 3 7 2 4 1	6 0 1 0 2 1 1 2 4 1	31 9 35 8 7 4 22 25 27 27	59 27 99 24 54 20 73 95 41 26	0 0 0 0 1 0 0 1 0	12 1 5 0 2 3 3 2 5 3
T * *	ASH, BRETT BLACKBURN, PAUL BLACKBURN, PAUL BROOKS, AARON DIAZ, EDWIN EVANS, BRYAN GAVIGLIO, SAM HARPER, RYNE HERB, TYLER HORSTMAN, RYAN HUNTER, KYLE	12-8 3-1 9-5 1-0 3-3 0-1 5-5 4-5 2-3 1-3 3-4	4.46 3.54 3.27 5.01 2.21 3.44 4.15 2.51 5.04 5.70 4.25	25 8 26 16 16 3 18 42 11 23 27	24 7 25 0 6 3 17 0 11		0 0 0 0 0 0 0 0	0 0 0 0 1 0 0 6 0	135.1 40.2 143.0 23.1 40.2 18.1 102.0 68.0 55.1 23.2 72.0	177 42 138 32 32 17 104 52 57 26 74	78 16 63 16 13 7 51 23 35 20 39	67 16 52 13 10 7 47 19 31 15 34	9 2 8 0 3 7 2 4 1 5	6 0 1 0 2 1 1 2 4 1	31 9 35 8 7 4 22 25 27 27 29	59 27 99 24 54 20 73 95 41 26 43	0 0 0 0 1 0 0 1 0 0	12 1 5 0 2 3 3 2 5 3 3
T *	ASH, BRETT BLACKBURN, PAUL BROOKS, AARON DIAZ, EDWIN EVANS, BRYAN GAVIGLIO, SAM HARPER, RYNE HERB, TYLER HORSTMAN, RYAN HUNTER, KYLE KITTREDGE, ANDREW	12-8 3-1 9-5 1-0 3-3 0-1 5-5 4-5 2-3 1-3 3-4 1-1	4.46 3.54 3.27 5.01 2.21 3.44 4.15 2.51 5.04 5.70 4.25 3.44	25 8 26 16 16 3 18 42 11 23 27	24 7 25 0 6 3 17 0 11 0 4		0 0 0 0 0 0 0 0 0 0	0 0 0 0 1 0 0 6 0 0	135.1 40.2 143.0 23.1 40.2 18.1 102.0 68.0 55.1 23.2 72.0 34.0	177 42 138 32 32 17 104 52 57 26 74	78 16 63 16 13 7 51 23 35 20 39 17	67 16 52 13 10 7 47 19 31 15 34	9 2 8 0 3 7 2 4 1 5 0	6 0 1 0 2 1 1 2 4 1 1	31 9 35 8 7 4 22 25 27 27 29 10	59 27 99 24 54 20 73 95 41 26 43 37	0 0 0 0 1 0 0 1 0 0 0 3	12 1 5 0 2 3 3 2 5 3 3 2
T * *	ASH, BRETT BLACKBURN, PAUL BLACKBURN, PAUL BROOKS, AARON DIAZ, EDWIN EVANS, BRYAN GAVIGLIO, SAM HARPER, RYNE HERB, TYLER HORSTMAN, RYAN HUNTER, KYLE KITTREDGE, ANDREW KNUDSON, GUIDO	12-8 3-1 9-5 1-0 3-3 0-1 5-5 4-5 2-3 1-3 3-4 1-1	4.46 3.54 3.27 5.01 2.21 3.44 4.15 2.51 5.04 5.70 4.25 3.44 5.91	25 8 26 16 16 3 18 42 11 23 27 14	24 7 25 0 6 3 17 0 11 0 4 4		0 0 0 0 0 0 0 0 0 0	0 0 0 0 1 0 0 6 0 0	135.1 40.2 143.0 23.1 40.2 18.1 102.0 68.0 55.1 23.2 72.0 34.0 10.2	177 42 138 32 32 17 104 52 57 26 74 37 12	78 16 63 16 13 7 51 23 35 20 39 17 7	67 16 52 13 10 7 47 19 31 15 34 13 7	9 2 8 0 3 7 2 4 1 5 0 2	6 0 1 0 2 1 1 2 4 1 1 1 2	31 9 35 8 7 4 22 25 27 27 29 10 6	59 27 99 24 54 20 73 95 41 26 43 37	0 0 0 0 1 0 0 1 0 0 0 3	12 1 5 0 2 3 3 2 5 3 2 2 2 2 2 2
T * *	ASH, BRETT BLACKBURN, PAUL BLACKBURN, PAUL BROOKS, AARON DIAZ, EDWIN EVANS, BRYAN GAVIGLIO, SAM HARPER, RYNE HERB, TYLER HORSTMAN, RYAN HUNTER, KYLE KITTREDGE, ANDREW KNUDSON, GUIDO LANDAZURI, STEPHEN	12-8 3-1 9-5 1-0 3-3 0-1 5-5 4-5 2-3 1-3 3-4 1-1 1-0 0-0	4.46 3.54 3.27 5.01 2.21 3.44 4.15 2.51 5.04 5.70 4.25 3.44 5.91 27.00	25 8 26 16 16 18 42 11 23 27 14 6	24 77 25 0 6 3 177 0 111 0 4 4		0 0 0 0 0 0 0 0 0 0 0 0 0 0 0 0 0 0 0	0 0 0 0 1 0 0 6 0 0 0	135.1 40.2 143.0 23.1 40.2 18.1 102.0 68.0 55.1 23.2 72.0 34.0 10.2 2.2	177 42 138 32 37 104 52 57 26 74 37 12 3	78 16 63 16 13 7 51 23 35 20 39 17 7 8	67 16 52 13 10 7 47 19 31 15 34 13 7	9 2 8 0 3 7 2 4 1 5 0 2 0	6 0 1 0 2 1 1 2 4 1 1 1 2 3	31 9 35 8 7 4 22 25 27 27 29 10 6 7	59 27 99 24 54 20 73 95 41 26 43 37 11 5	0 0 0 0 1 0 0 1 0 0 0 3 0	12 1 5 0 2 3 3 2 5 3 2 2 1
T * *	ASH, BRETT BLACKBURN, PAUL BLACKBURN, PAUL BROOKS, AARON DIAZ, EDWIN EVANS, BRYAN GAVIGLIO, SAM HARPER, RYNE HERB, TYLER HORSTMAN, RYAN HUNTER, KYLE KITTREDGE, ANDREW KNUDSON, GUIDO	12-8 3-1 9-5 1-0 3-3 0-1 5-5 4-5 2-3 1-3 3-4 1-1	4.46 3.54 3.27 5.01 2.21 3.44 4.15 2.51 5.04 5.70 4.25 3.44 5.91	25 8 26 16 16 18 42 11 23 27 14 6	24 7 25 0 6 3 17 0 11 0 4 4		0 0 0 0 0 0 0 0 0 0	0 0 0 0 1 0 0 6 0 0	135.1 40.2 143.0 23.1 40.2 18.1 102.0 68.0 55.1 23.2 72.0 34.0 10.2	177 42 138 32 32 17 104 52 57 26 74 37 12	78 16 63 16 13 7 51 23 35 20 39 17 7	67 16 52 13 10 7 47 19 31 15 34 13 7	9 2 8 0 3 7 2 4 1 5 0 2	6 0 1 0 2 1 1 2 4 1 1 1 2	31 9 35 8 7 4 22 25 27 27 29 10 6	59 27 99 24 54 20 73 95 41 26 43 37	0 0 0 0 1 0 0 1 0 0 0 3	12 1 5 0 2 3 3 2 5 3 2 2 2 2 2 2
T * *	ASH, BRETT BLACKBURN, PAUL BLACKBURN, PAUL BROOKS, AARON DIAZ, EDWIN EVANS, BRYAN GAVIGLIO, SAM HARPER, RYNE HERB, TYLER HORSTMAN, RYAN HUNTER, KYLE KITTREDGE, ANDREW KNUDSON, GUIDO LANDAZURI, STEPHEN	12-8 3-1 9-5 1-0 3-3 0-1 5-5 4-5 2-3 1-3 3-4 1-1 1-0 0-0	4.46 3.54 3.27 5.01 2.21 3.44 4.15 2.51 5.04 5.70 4.25 3.44 5.91 27.00	25 8 26 16 16 16 3 18 42 11 23 27 14 6 4	24 77 25 0 6 3 177 0 111 0 4 4		0 0 0 0 0 0 0 0 0 0 0 0 0 0 0 0 0 0 0	0 0 0 0 1 0 0 6 0 0 0	135.1 40.2 143.0 23.1 40.2 18.1 102.0 68.0 55.1 23.2 72.0 34.0 10.2 2.2	177 42 138 32 37 104 52 57 26 74 37 12 3	78 16 63 16 13 7 51 23 35 20 39 17 7 8	67 16 52 13 10 7 47 19 31 15 34 13 7	9 2 8 0 3 7 2 4 1 5 0 2 0	6 0 1 0 2 1 1 2 4 1 1 1 2 3	31 9 35 8 7 4 22 25 27 27 29 10 6 7	59 27 99 24 54 20 73 95 41 26 43 37 11 5	0 0 0 0 1 0 0 1 0 0 0 3 0	12 1 5 0 2 3 3 2 5 3 2 2 1
T * *	ASH, BRETT BLACKBURN, PAUL BLACKBURN, PAUL BROOKS, AARON DIAZ, EDWIN EVANS, BRYAN GAVIGLIO, SAM HARPER, RYNE HERB, TYLER HORSTMAN, RYAN HUNTER, KYLE KITTREDGE, ANDREW KNUDSON, GUIDO LANDAZURI, STEPHEN MOORE, ANDREW	12-8 3-1 9-5 1-0 3-3 0-1 5-5 4-5 2-3 1-3 3-4 1-1 1-0 0-0 9-3	4.46 3.54 3.27 5.01 2.21 3.44 4.15 2.51 5.70 4.25 3.44 5.91 27.00 3.16	25 8 26 16 16 16 3 18 42 11 23 27 14 6 4 19	24 77 25 0 6 3 177 0 111 0 4 4 4 0 0		0 0 0 0 0 0 0 0 0 0 0 0 0 0 0 0 0 0 0	0 0 0 0 1 0 0 6 0 0 0	135.1 40.2 143.0 23.1 40.2 18.1 102.0 68.0 55.1 23.2 72.0 34.0 10.2 2.2	177 42 138 32 32 17 104 52 57 26 74 37 12 3 112	78 16 63 16 13 7 51 23 35 20 39 17 7 8	67 16 52 13 10 7 47 19 31 15 34 13 7 8 38	9 2 8 0 3 3 7 2 4 1 5 0 2 0 9	6 0 1 0 2 1 1 2 4 1 1 2 3 1	31 9 35 8 7 4 22 25 27 27 29 10 6 7	59 27 99 24 54 20 73 95 41 26 43 37 11 5 86	0 0 0 1 0 0 1 0 0 0 3 0	12 1 5 0 2 3 3 2 5 3 2 2 1 0
T * *	ASH, BRETT BLACKBURN, PAUL BLACKBURN, PAUL BROOKS, AARON DIAZ, EDWIN EVANS, BRYAN GAVIGLIO, SAM HARPER, RYNE HEBB, TYLER HORSTMAN, RYAN HUNTER, KYLE KITTREDGE, ANDREW KNUDSON, GUIDO LANDAZURI, STEPHEN MOORE, ANDREW PAGAN, EMILIO	12-8 3-1 9-5 1-0 3-3 0-1 5-5 4-5 2-3 1-3 3-4 1-1 1-0 0-0 9-3 4-1	4.46 3.54 3.27 5.01 2.21 3.44 4.15 2.51 5.04 5.70 4.25 3.44 5.91 27.00 3.16	25 8 26 16 16 3 18 42 11 23 27 14 6 4 19	24 77 25 0 6 3 17 0 11 0 4 4 4 0 0		0 0 0 0 0 0 0 0 0 0 0 0 0 0 0 0 0 0 0	0 0 0 0 1 0 0 6 0 0 0 0 0	135.1 40.2 143.0 23.1 40.2 18.1 102.0 68.0 55.1 23.2 72.0 34.0 10.2 2.2 108.1 30.2	177 42 138 32 32 17 104 52 57 26 74 37 12 3 112	78 16 63 16 13 7 51 23 35 20 39 17 7 8 41 4	67 16 52 13 10 7 47 19 31 15 34 13 7 8 38 4	9 2 8 0 3 3 7 2 4 1 5 0 2 0 9	6 0 1 0 2 1 1 2 4 1 1 1 2 3 1 1	31 9 35 8 7 4 22 25 27 27 29 10 6 7 18	59 27 99 24 54 20 73 95 41 26 43 37 11 5 86 45	0 0 0 1 0 0 1 0 0 0 3 0 0	12 1 5 0 2 3 3 2 5 3 3 2 2 1 0 3
* *	ASH, BRETT BLACKBURN, PAUL BROOKS, AARON DIAZ, EDWIN EVANS, BRYAN GAVIGLIO, SAM HARPER, RYNE HERB, TYLER HORSTMAN, RYAN HUNTER, KYLE KITTREDGE, ANDREW KNUDSON, GUIDO LANDAZURI, STEPHEN MOORE, ANDREW PAGAN, EMILIO PRIES, JORDAN	12-8 3-1 9-5 1-0 3-3 0-1 5-5 4-5 2-3 3-4 1-1 1-0 0-0 9-3 4-1 5-2	4.46 3.54 3.27 5.01 2.21 3.44 4.15 2.51 5.04 5.70 4.25 3.44 5.91 27.00 3.16 1.17 5.46	25 8 26 16 16 3 18 42 11 23 27 14 6 4 19 18	24 77 25 0 6 3 177 0 111 0 4 4 4 0 0 0 9		0 0 0 0 0 0 0 0 0 0 0 0 0 0 0 0 0 0 0	000000000000000000000000000000000000000	135.1 40.2 143.0 23.1 40.2 18.1 102.0 68.0 55.1 23.2 72.0 34.0 10.2 2.2 108.1 30.2 59.1	177 42 138 32 32 17 104 52 57 26 74 37 12 3 112 19 75	78 16 63 16 13 7 51 23 35 20 39 17 7 8 41 4	67 16 52 13 10 7 47 19 31 15 34 13 7 8 38 4 36	9 2 8 0 3 3 7 2 4 1 5 0 2 0 9 1 8	6 0 1 0 2 1 1 2 4 1 1 2 3 1 1 1	31 9 35 8 7 4 22 25 27 27 29 10 6 7 18 11	59 27 99 24 54 20 73 95 41 26 43 37 11 5 86 45 62	0 0 0 1 0 0 1 0 0 0 3 0 0 0	12 1 5 0 2 3 3 2 5 3 2 2 1 0 3 6
T * *	ASH, BRETT BLACKBURN, PAUL BLACKBURN, PAUL BROOKS, AARON DIAZ, EDWIN EVANS, BRYAN GAVIGLIO, SAM HARPER, RYNE HERB, TYLER HORSTMAN, RYAN HUNTER, KYLE KITTREDGE, ANDREW KNUDSON, GUIDO LANDAZURI, STEPHEN MOORE, ANDREW PAGAN, EMILIO PRIES, JORDAN SANCHEZ, ISAAC	12-8 3-1 9-5 1-0 3-3 0-1 5-5 4-5 2-3 1-3 1-1 1-0 0-0 9-3 4-1 5-2 0-1	4.46 3.54 3.27 5.01 2.21 3.44 4.15 2.51 5.70 4.25 3.44 5.91 27.00 3.16 1.17 5.46 4.82	25 8 26 16 16 3 18 42 11 23 27 14 6 4 19 19 13 5 23	24 77 25 0 6 3 17 0 11 0 4 4 4 0 0 0 9		0 0 0 0 0 0 0 0 0 0 0 0 0 0 0 0 0 0 0	000000000000000000000000000000000000000	135.1 40.2 143.0 23.1 40.2 18.1 102.0 68.0 55.1 23.2 72.0 34.0 10.2 2.2 108.1 30.2 59.1 9.1	177 42 138 32 32 17 104 52 57 26 74 37 12 3 112 19 75 10	78 16 63 16 13 7 51 23 35 20 39 17 7 8 41 4 38 5	67 16 52 13 10 7 47 19 31 15 34 13 7 8 8 38 4 36 5	9 2 8 0 3 3 7 2 4 1 5 0 2 0 9 1 8 1	6 0 1 0 2 1 1 1 2 4 1 1 1 2 3 1 1 1 0	31 9 35 8 7 4 22 25 27 27 29 10 6 7 18 11 14 2	59 27 99 24 54 20 73 95 41 26 43 37 11 5 86 45 62 8	0 0 0 0 1 0 0 1 0 0 0 3 0 0 0 0 0 0 0 0	12 1 5 0 2 3 3 2 5 3 3 2 2 1 0 3 6 2
T * *	ASH, BRETT BLACKBURN, PAUL BROOKS, AARON DIAZ, EDWIN EVANS, BRYAN GAVIGLIO, SAM HARPER, RYNE HERB, TYLER HORSTMAN, RYAN HUNTER, KYLE KITTREDGE, ANDREW KNUDSON, GUIDO LANDAZURI, STEPHEN MOORE, ANDREW PAGAN, EMILIO PRIES, JORDAN SANCHEZ, ISAAC SCHEPEL, KYLE SCRIBNER, EVAN	12-8 3-1 9-5 1-0 3-3 0-1 5-5 4-5 2-3 1-3 3-4 1-1 0-0 9-3 4-1 5-2 0-1	4.46 3.54 3.27 5.01 2.21 3.44 4.15 2.51 5.70 4.25 3.44 5.91 27.00 3.16 4.82 2.13	25 8 26 16 16 3 18 42 11 23 27 14 4 4 19 18 18 18 18 27 11 23 27 14 15 16 16 16 16 16 16 16 16 16 16 16 16 16	24 77 25 0 6 3 17 0 11 0 4 4 4 0 0 0 9 0 0		0 0 0 0 0 0 0 0 0 0 0 0 0 0 0 0 0 0 0	0 0 0 0 0 1 0 0 0 0 0 0 0 0 0 0 0 0 0 0	135.1 40.2 143.0 23.1 40.2 18.1 102.0 68.0 55.1 23.2 72.0 34.0 10.2 2.2 108.1 30.2 59.1 9.1 38.0	177 42 138 32 17 104 52 57 26 74 37 12 3 112 19 75 10 24	78 16 63 16 13 7 51 23 35 20 39 17 7 8 41 4 38 5 9	67 16 52 13 10 7 47 19 31 15 34 13 7 8 38 4 36 5 9	9 2 8 0 3 3 7 2 4 1 5 0 2 0 9 1 8 1 3	6 0 1 0 2 1 1 1 2 4 1 1 1 2 3 1 1 1 0 4	31 9 35 8 7 4 22 25 27 27 29 10 6 7 18 11 14 2	59 27 99 24 54 20 73 95 41 26 43 37 11 5 86 45 62 8	0 0 0 0 1 0 0 0 1 0 0 0 0 0 0 0 0 0 0 0	12 1 5 0 2 3 3 2 5 3 3 2 2 1 0 3 6 2 1
* *	ASH, BRETT BLACKBURN, PAUL BLACKBURN, PAUL BROOKS, AARON DIAZ, EDWIN EVANS, BRYAN GAVIGLIO, SAM HARPER, RYNE HERB, TYLER HORSTMAN, RYAN HUNTER, KYLE KITTREDGE, ANDREW KNUDSON, GUIDO LANDAZURI, STEPHEN MOORE, ANDREW PAGAN, EMILIO PRIES, JORDAN SANCHEZ, ISAAC SCHEPEL, KYLE SCRIBNER, EVAN SISK, BRANDON	12-8 3-1 9-5 1-0 3-3 0-1 5-5 4-5 2-3 1-3 3-4 1-1 1-0 0-0 9-3 4-1 5-2 0-1	4.46 3.54 3.27 5.01 2.21 3.44 4.15 2.51 5.04 5.70 4.25 3.44 5.91 27.00 3.16 1.17 5.46 4.82 2.13 0.00	25 8 26 16 16 3 18 42 111 23 27 14 6 4 19 18 13 5 5 3 1 4	24 77 25 0 6 3 177 0 11 0 4 4 4 0 0 0 0 0 0 0 0 0 0 0 0 0		0 0 0 0 0 0 0 0 0 0 0 0 0 0 0 0 0 0 0	0 0 0 0 0 1 1 0 0 0 0 0 0 0 0 0 0 0 0 0	135.1 40.2 143.0 23.1 40.2 18.1 102.0 68.0 55.1 23.2 72.0 34.0 10.2 2.2 108.1 30.2 59.1 9.1 38.0 1.0	177 42 138 32 17 104 52 57 26 74 37 112 19 75 10 24 0	78 16 63 16 13 7 51 23 35 20 39 17 7 8 41 4 38 5 9	67 16 52 13 10 7 47 19 31 15 34 13 7 8 38 4 36 5 9	9 2 8 0 3 3 7 2 4 1 5 0 2 0 9 1 8 1 3 0 0	6 0 1 0 2 1 1 1 2 4 1 1 1 2 3 1 1 0 4 0 4 0 0 4 0 0 4 0 0 4 0 0 0 0 0	31 9 35 8 7 4 22 25 27 29 10 6 7 18 11 14 2	59 27 99 24 54 20 73 95 41 26 43 37 11 5 86 45 62 8 40 1	0 0 0 0 1 0 0 0 0 0 0 0 0 0 0 0 0 0 0 0	12 1 5 0 2 3 3 2 5 3 3 2 2 1 0 3 6 2 1 0
* *	ASH, BRETT BLACKBURN, PAUL BLACKBURN, PAUL BROOKS, AARON DIAZ, EDWIN EVANS, BRYAN GAVIGLIO, SAM HARPER, RYNE HERB, TYLER HORSTMAN, RYAN HUNTER, KYLE KITTREDGE, ANDREW KNUDSON, GUIDO LANDAZURI, STEPHEN MOORE, ANDREW PAGAN, EMILIO PRIES, JORDAN SANCHEZ, ISAAC SCHEPEL, KYLE SCRIBNER, EVAN SISK, BRANDON SITTON, KRAIG	12-8 3-1 9-5 1-0 3-3 0-1 5-5 4-5 2-3 1-3 3-4 1-1 1-0 9-3 4-1 5-2 0-1 1-2 0-0 1-0	4.466 3.544 3.27 5.011 2.211 3.444 5.70 4.25 3.445 5.70 4.25 3.16 1.17 5.46 4.82 2.13 0.00 0.00 0.00	25 8 26 16 16 3 18 42 11 27 14 6 4 4 19 18 18 18 18 27 14 18 18 18 18 18 19 19 19 19 19 19 19 19 19 19 19 19 19	244 77 255 0 0 6 6 6 6 7 7 1 7 0 0 1 1 1 1 0 0 0 1 1 1 1 1 1 1		0 0 0 0 0 0 0 0 0 0 0 0 0 0 0 0 0 0 0	0 0 0 0 1 1 0 0 0 0 0 0 0 0 0 0 0 0 0 0	135.1 40.2 143.0 23.1 40.2 18.1 102.0 68.0 55.1 23.2 72.0 34.0 10.2 2.2 108.1 30.2 59.1 9.1 38.0 1.0 9.1 9.1 9.1	177 42 138 32 17 104 52 57 26 74 37 112 19 75 10 24 0 3 4	78 16 63 16 13 7 51 23 35 20 39 17 7 8 41 4 38 5 9 0 0	67 16 52 13 10 7 47 19 31 15 34 13 7 8 8 38 4 36 5 9 0 0	9 2 8 0 3 3 7 2 4 1 5 0 2 0 9 1 8 1 3 0 0 0 0 0 0 0 0 0 0 0 0 0 0 0 0 0 0	6 0 1 0 2 1 1 1 2 4 4 1 1 1 2 3 1 1 1 0 0 0 0 0 0 0 0 0 0 0 0 0 0 0 0	31 9 35 8 7 4 4 22 25 27 27 29 10 6 7 18 11 14 2 19 1 19 1 19 1 19 1 19 1 19 1 1	59 27 99 24 54 20 73 95 41 26 43 37 11 5 86 45 62 8 40 1 7	0 0 0 0 1 0 0 0 0 0 0 0 0 0 0 0 0 0 0 0	12 1 5 0 2 3 3 2 2 5 3 3 2 2 2 1 0 0 3 6 2 1 0 0 0
T * *	ASH, BRETT BLACKBURN, PAUL BROOKS, AARON DIAZ, EDWIN EVANS, BRYAN GAVIGLIO, SAM HARPER, RYNE HERB, TYLER HORSTMAN, RYAN HUNTER, KYLE KITTREDGE, ANDREW KNUDSON, GUIDO LANDAZURI, STEPHEN MOORE, ANDREW PAGAN, EMILIO PRIES, JORDAN SANCHEZ, ISAAC SCHEPEL, KYLE SCRIBNER, EVAN SISK, BRANDON SITTON, KRAIG SNOW, FORREST	12-8 3-1 9-5 1-0 3-3 0-1 5-5 2-3 1-3 4-1 1-0 0-0 9-3 4-1 5-2 0-1 1-2 0-0 1-0 2-3	4.46 3.54 3.27 5.01 2.21 4.15 5.70 4.25 3.44 4.5 91 27.00 3.16 4.82 2.13 0.00 0.00 0.00 2.37	25 8 8 26 16 16 16 16 3 3 18 42 2 11 1 23 3 18 18 13 15 5 23 3 1 1 4 7 7 7 24	244 77 255 0 0 6 6 6 6 7 7 7 7 7 7 7 7 7 7 7 7 7 7		0 0 0 0 0 0 0 0 0 0 0 0 0 0 0 0 0 0 0	0 0 0 0 1 1 0 0 0 0 0 0 0 0 0 0 0 0 0 0	135.1 40.2 143.0 23.1 102.0 68.0 55.1 23.2 72.0 34.0 10.2 2.2 108.1 30.2 59.1 38.0 1.0 7.2 9.1 38.0	177 42 138 32 17 104 52 57 26 74 37 12 19 75 10 24 0 3 4 29	78 16 63 16 13 7 51 23 35 20 39 17 7 8 41 4 38 5 9 0 0	67 16 52 13 10 7 47 19 31 15 34 13 7 8 38 4 36 5 9 0 0	9 2 8 0 3 3 7 2 4 4 1 5 0 2 0 9 1 8 1 8 0 0 0 0 0 0 0 0 0 0 0 0 0 0 0 0	6 0 1 0 2 1 1 1 2 4 1 1 1 2 3 1 1 0 4 0 0 0 0 0 0 0 0 0 0 0 0 0 0 0 0	31 9 35 8 7 4 22 25 27 27 29 10 6 7 18 11 14 2 19 1 3 1 9	59 27 99 24 54 20 73 95 41 26 43 37 11 5 86 45 62 8 40 1 7 7	0 0 0 0 1 0 0 0 0 0 0 0 0 0 0 0 0 0 0 0	12 1 5 0 2 3 3 2 2 5 3 3 2 2 2 1 0 0 3 6 2 1 0 0 0 3
T * * *	ASH, BRETT BLACKBURN, PAUL BLACKBURN, PAUL BROOKS, AARON DIAZ, EDWIN EVANS, BRYAN GAVIGLIO, SAM HARPER, RYNE HERB, TYLER HORSTMAN, RYAN HUNTER, KYLE KITTREDGE, ANDREW KNUDSON, GUIDO LANDAZURI, STEPHEN MOORE, ANDREW PAGAN, EMILIO PRIES, JORDAN SANCHEZ, ISAAC SCHEPEL, KYLE SCRIBNER, EVAN SISK, BRANDON SITTON, KRAIG SNOW, FORREST UNSWORTH, DYLAN	12-8 3-1 9-5 1-0 3-3 0-1 5-5 4-5 2-3 1-3 3-4 1-1 1-0 0-0 9-3 4-1 1-2 0-1 1-2 0-1 1-0 2-3 3-1	4.46 3.54 3.27 5.01 2.21 5.04 4.15 5.70 4.25 3.44 5.91 27.00 3.16 1.17 5.46 4.82 2.13 0.00 0.00 0.00	25 8 8 266 166 166 3 3 18 8 42 27 14 4 4 19 19 18 18 13 5 12 23 11 4 4 4 7 7 24 9 9	244 77 255 0 0 0 0 0 0 0 0 0 0 0 0 0 0 0 0 0 0		0 0 0 0 0 0 0 0 0 0 0 0 0 0 0 0 0 0 0	0 0 0 0 0 1 1 0 0 0 0 0 0 0 0 0 0 0 0 0	135.1 40.2 143.0 23.1 102.0 68.0 68.0 10.2 23.2 108.1 30.2 108.1 30.2 109.1 9.1 9.1 9.1 9.1 9.1 9.1 9.1 9.1 9.1	177 42 138 32 17 104 52 57 26 74 37 12 3 112 19 75 10 24 0 3 4 29 42	78 16 63 16 13 7 51 23 35 20 39 17 7 7 8 8 41 4 38 5 9 0 0 0 0 0 0 0 0 0 0 0 0 0 0 0 0 0 0	67 16 52 13 10 7 47 19 31 15 34 13 7 8 8 38 4 36 5 5 9 0 0 0 0 0 0 0 0 0 0 0 0 0 0 0 0 0	9 2 8 0 3 3 7 2 4 1 1 5 0 2 0 9 1 8 1 8 1 0 0 0 0 0 0 0 0 0 0 0 0 0 0 0	6 0 1 0 2 1 1 1 2 4 4 1 1 1 2 3 1 1 1 0 0 0 0 0 0 0 0 0 0 0 0 0 0 0 0	31 9 35 8 7 4 22 25 27 29 10 6 7 18 11 14 2 19 1 1 9 7	59 27 99 24 54 20 73 95 41 26 43 37 11 5 86 45 62 8 40 1 7 7 48 35	0 0 0 0 1 0 0 0 0 0 0 0 0 0 0 0 0 0 0 0	12 1 5 0 2 2 3 3 2 2 5 3 3 3 2 2 2 1 0 0 0 0 0 3 0
* * *	ASH, BRETT BLACKBURN, PAUL BROOKS, AARON DIAZ, EDWIN EVANS, BRYAN GAVIGLIO, SAM HARPER, RYNE HERB, TYLER HORSTMAN, RYAN HUNTER, KYLE KITTREDGE, ANDREW KNUDSON, GUIDO LANDAZURI, STEPHEN MOORE, ANDREW PAGAN, EMILIO PRIES, JORDAN SANCHEZ, ISAAC SCHEPEL, KYLE SCRIBNER, EVAN SISK, BRANDON SITTON, KRAIG SNOW, FORREST	12-8 3-1 9-5 1-0 3-3 0-1 5-5 2-3 1-3 4-1 1-0 0-0 9-3 4-1 5-2 0-1 1-2 0-0 1-0 2-3	4.46 3.54 3.27 5.01 2.21 4.15 5.70 4.25 3.44 4.5 91 27.00 3.16 4.82 2.13 0.00 0.00 0.00 2.37	25 8 8 266 166 166 166 166 166 166 166 167 167 1	244 77 255 0 0 6 6 6 6 7 7 7 7 7 7 7 7 7 7 7 7 7 7		0 0 0 0 0 0 0 0 0 0 0 0 0 0 0 0 0 0 0	0 0 0 0 0 1 1 0 0 0 0 0 0 0 0 0 0 0 0 0	135.1 40.2 143.0 23.1 102.0 68.0 55.1 23.2 72.0 34.0 10.2 2.2 108.1 30.2 59.1 38.0 1.0 7.2 9.1 38.0	177 42 138 32 17 104 52 57 26 74 37 12 19 75 10 24 0 3 4 29	78 16 63 16 13 7 51 23 35 20 39 17 7 8 41 4 38 5 9 0 0	67 16 52 13 10 7 47 19 31 15 34 13 7 8 38 4 36 5 9 0 0	9 2 8 0 3 3 7 2 4 4 1 5 0 2 0 9 1 8 1 8 0 0 0 0 0 0 0 0 0 0 0 0 0 0 0 0	6 0 1 0 2 1 1 1 2 4 1 1 1 2 3 1 1 0 4 0 0 0 0 0 0 0 0 0 0 0 0 0 0 0 0	31 9 35 8 7 4 22 25 27 27 29 10 6 7 18 11 14 2 19 1 3 1 9	59 27 99 24 54 20 73 95 41 26 43 37 11 5 86 45 62 8 40 1 7 7	0 0 0 0 1 0 0 0 0 0 0 0 0 0 0 0 0 0 0 0	12 1 5 0 2 3 3 2 2 5 3 3 2 2 2 1 0 0 3 6 2 1 0 0 0 3

KEY: \* - LEFTHANDED HITTER/PITCHER, # - SWITCH HITTER

#### 

# JACKSON PLAYOFF STATISTICS

					VV.	-L ドビしし	-ט .עחי	1									
BATTERS	AVG	G	AB	R	Н	2B	3B	HR	RBI	BB	S0	SB	CS	OE	BP .	SLG	Ε
CASTEEL, RYAN	.217	7	23	5	5	1	0	2	5	7	9	0	0	.38		.522	0
# GONZALEZ, BENJI	.241	7	29	5	7	0	1	0	2	4	3	0	0	.33		.310	0
* LANDRY, LEON	.130	7	23	2	3	0	1	0	2	6	2	0	0	.31		.217	1
LAW, ADAM	.182	7	22	3	4	0	0	1	4	4	6	2	0	.29		.318	0
LOPES, TIM	.276	7	29	6	8	2	0	0	0	4	8	0	0	.36		.345	0
MARLETTE, TYLER	.385	7	26	2	10	3	0	1	8	2	10	0	0	.42		.615	1
* MILLER, IAN	.217	7	23	2	5	1	0	0	1	2	4	1	0	.28		.261	0
O'NEILL, TYLER	.448	7	29	7	13	2	0	3	9	4	6	1	0	.51		.828	0
* PIZZANO, DARIO	.172	7	29	3	5	3	0	0	4	2	4	0	0	.21		.276	0
TEAM TOTAL	.258	7	233	35	60	12	2	7	35	35	52	4	0	.35	51	.416	2
PITCHERS	W-L	ERA		GS	CG	SHO	sv	IP	Н	R	ER	HR	НВ	ВВ	S0		WP
ANDERSON, MATT	0-0	3.00	3	0	<b>CG</b>	<b>SHO</b>	2	3.0	5	<b>R</b>	ER 1	0	0	0	<b>SO</b>	<b>BK</b>	<b>WP</b> 0
ANDERSON, MATT ASH, BRETT	0-0 2-0	3.00 0.69	3 2	0 2				3.0 13.0	5 11	<b>R</b> 1 1	<b>ER</b> 1 1	0		0			
ANDERSON, MATT ASH, BRETT BLACKBURN, PAUL	0-0 2-0 1-0	3.00 0.69 4.50	3 2 2	0 2 2		0 0 0	2 0 0	3.0 13.0 12.0	5 11 17	1 1 6	<b>ER</b> 1 1 6	0 0 2	0 0 0	0	6		
ANDERSON, MATT ASH, BRETT BLACKBURN, PAUL BROOKS, AARON	0-0 2-0 1-0 0-1	3.00 0.69 4.50 9.00	3 2 2 2	0 2		0 0 0 0	2 0 0 0	3.0 13.0 12.0 2.0	5 11 17 4	1 1	1	0	0 0 0	0	6 4 6 1		
ANDERSON, MATT ASH, BRETT BLACKBURN, PAUL BROOKS, AARON EVANS, BRYAN	0-0 2-0 1-0 0-1 1-0	3.00 0.69 4.50 9.00 1.50	3 2 2 2 1	0 2 2		0 0 0	2 0 0	3.0 13.0 12.0 2.0 6.0	5 11 17	1 1 6	1	0 0 2	0 0 0	0	6 4	0	0 1 1
ANDERSON, MATT ASH, BRETT BLACKBURN, PAUL BROOKS, AARON EVANS, BRYAN HARPER, RYNE	0-0 2-0 1-0 0-1	3.00 0.69 4.50 9.00 1.50 0.00	3 2 2 2 1 3	0 2 2 0 1		0 0 0 0	2 0 0 0	3.0 13.0 12.0 2.0 6.0 6.0	5 11 17 4	1 1 6	1	0 0 2	0 0 0	0	6 4 6 1 8 9	0	0 1 1
ANDERSON, MATT ASH, BRETT BLACKBURN, PAUL BROOKS, AARON EVANS, BRYAN HARPER, RYNE MOORE, ANDREW	0-0 2-0 1-0 0-1 1-0 0-0 0-0	3.00 0.69 4.50 9.00 1.50 0.00 1.20	3 2 2 2 2 1 3 2	0 2 2 0 1 0 2		0 0 0 0 0 0	2 0 0 0 0 1	3.0 13.0 12.0 2.0 6.0 6.0 15.0	5 11 17 4 4 1 7	1 1 6	1	0 0 2 0 0 0	0 0 0 0 0 0	0 2 2 1 1 1 0	6 4 6 1 8 9 10	0	0 1 1
Anderson, Matt Ash, Brett Blackburn, Paul Brooks, Aaron Evans, Bryan Happer, Ryne Moore, Andrew Schepel, Kyle	0-0 2-0 1-0 0-1 1-0 0-0 0-0 0-0	3.00 0.69 4.50 9.00 1.50 0.00 1.20 0.00	3 2 2 2 1 3 2	0 2 2 0 1		0 0 0 0 0	2 0 0 0 0	3.0 13.0 12.0 2.0 6.0 6.0 15.0 1.0	5 11 17 4	1 1 6	1	0 0 2 0 0	0 0 0	0 2 2 1 1	6 4 6 1 8 9 10 0	0	0 1 1
ANDERSON, MATT ASH, BRETT BLACKBURN, PAUL BROOKS, AARON EVANS, BRYAN HARPER, RYNE MOORE, ANDREW	0-0 2-0 1-0 0-1 1-0 0-0 0-0	3.00 0.69 4.50 9.00 1.50 0.00 1.20	3 2 2 2 1 3 2 1 4	0 2 2 0 1 0 2		0 0 0 0 0 0	2 0 0 0 0 1	3.0 13.0 12.0 2.0 6.0 6.0 15.0	5 11 17 4 4 1 7	1 1 6	1	0 0 2 0 0 0	0 0 0 0 0 0	0 2 2 1 1 1 0	6 4 6 1 8 9 10	0	0 1 1

## 2016 MARINERS MINOR LEAGUE ALL-STARS

#### **ALL-STAR FUTURES GAME:**

Tyler O'Neill, OF World Team Dylan Unsworth, RHP (DNP) World Team

#### MIDSEASON ALL-STAR SELECTIONS:

Tacoma - PCL: Blake Parker, RHP: Stefen Romero, OF.

Jackson - Southern League (North): Dan Altavilla, RHP; Brett Ash, RHP; Edwin Diaz, RHP (DNP); Guillermo Heredia, OF; Emilio Pagan, RHP (DNP); Tyler O'Neill, OF; Dylan Unsworth, RHP (DNP); Ryan Yarbrough, LHP.

**High Desert - California League:** Tyler Herb, RHP; Kyle Petty, INF; Kyle Schepel, RHP (DNP).

**Clinton - Midwest League - East:** Darin Gillies, RHP; Dalton Kelly, INF; Logan Taylor, INF; Art Warren, RHP.

**Everett - NWST League (North):** OF Eric Filia, OF; Kyle Lewis, OF (DNP); Brandon Miller, RHP; Ljay Newsom, RHP; Donnie Walton, INF.

**DSL Mariners - Dominican Summer League:** Anjul Hernandez, RHP; Brayan Hernandez, OF (DNP); Carlos Vargas, INF.

#### **POSTSEASON ALL-STAR SELECTIONS:**

Tacoma - PCL: Stefen Romero, OF; Dan Vogelback, DH.

**Jackson - Southern League:** Tim Lopes, INF; Tyler O'Neill, OF (MVP); Ryan Yarbrough, LHP (MVP), Daren Brown, MGR (Manager of the Year).

High Desert - California League: Kyle Petty, INF (1B), Ethan Katz, Coach.

Clinton - Midwest League: Spencer Herrmann, LHP (LH reliever).

**Everett - Northwest League:** Kristian Brito, INF (1B); INF Nick Zammarelli (3B); Eric Filia, OF (MVP).

# **BAKERSFIELD BLAZE**

						W-	-L RECOR	KD: 76	-64									
	BATTERS	AVG	G	AB	R	Н	2B	3B	HR	RBI	BB	S0	SB	CS	01	BP	SLG	Ε
*	BARBOSA, AARON	.247	70	255	34	63	3	2	0	21	25	50	14	4	.3	18	.275	1
	BAUM, JAY	.252	131	524	71	132	28	3	9	78	55	109	14	10	.3	28	.368	14
	BISHOP, BRADEN	.247	41	166	19	41	6	0	2	22	11	39	2	0	.3	00	.319	0
*	COUSINO, AUSTIN	.167	20	84	9	14	3	0	2	11	6	27	0	1	.2	20	.274	0
*	COWAN, JORDAN	.306	43	170	25	52	6	1	3	21	14	32	3	3	.3	57	.406	5
*	CRAIG, GUS	.348	6	23	4	8	4	0	0	7	0	7	1	0	.3	75	.522	0
	DECARLO, JOE	.265	105	377	58	100	21	4	14	54	59	110	1	0	.3	79	.454	11
#	FIELDS, ARBY	.227	57	181	29	41	5	2	1	17	38	62	5	5	.3	75	.293	2
	GUERRINI, RAY	.308	5	13	6	4	1	0	0	0	7	5	2	1	.5	71	.385	0
	HEBERT, BROCK	.299	23	87	17	26	7	1	1	7	17	25	3	1	.4	25	.437	6
	JACKSON, DREW	.258	124	524	87	135	24	2	6	47	50	105	16	8	.3	32	.345	30
*	MACK, CHANTZ	.286	124	476	71	136	18	5	14	89	80	123	5	3	.3	89	.433	2
	MARLETTE, TYLER	.273	83	326	42	89	21	1	14	53	30	82	5	3	.3	35	.472	7
	MORALES, JOHMBEYKER	.077	5	13	0	1	0	0	0	1	1	4	0	0	.14	43	.077	0
	MORGAN, GARETH	.385	3	13	3	5	3	0	0	4	0	7	0	0	.4	29	.615	0
	PETTY, KYLE	.329	86	353	65	116	24	1	14	62	42	91	12	6	.4	09	.521	8
#	ROSA, JOSEPH	.308	4	13	2	4	0	0	0	1	0	5	0	1	.3	57	.308	0
	SEAGER, JUSTIN	.222	80	275	56	61	8	1	13	49	38	77	0	0	.3	31	.400	8
	TORRES, DANIEL	.228	74	259	29	59	10	0	2	32	30	61	0	1	.3	10	.290	9
	WAWOE, GIANFRANCO	.288	102	396	72	114	17	0	8	55	32	61	12	5	.3	43	.391	20
	WILSON, AUSTIN	.226	104	368	56	83	14	1	13	49	48	157	7	3	.3	38	.375	3
	TEAM TOTAL	.262	140 4	1896	755	1284	223	24	116	680	583	1239	102	55	.3	49	.389	152
<u>P</u>	TCHERS	W-L	ERA	G	GS			SV	IP	<u>H</u>	R	ER	HR	HB	BB	S0	BK	WP
	BROOKS, AARON	3-1	4.22	28	(	0 (	0	3	53.1	57	26	25	3	4	15	35	0	2
*	CAMPBELL, EDDIE	11-9	5.74	28	2		0	0	139.2	152	103	89	20	6	100	117	1	18
*	DOMINGUEZ, RONALD	0-2	3.38	12	(	0	0	0	139.2 16.0	152 22	103 14	6	1	1	100	117 12	1	18 0
*	DOMINGUEZ, RONALD GILLIES, DARIN	0-2 2-1	3.38 2.48	12 18	(	0 0	0 0 0	0 0 1	139.2 16.0 29.0	152 22 23	103 14 8	6 8	1	1	100 8 9	117 12 36	1 1 0	18 0 0
*	DOMINGUEZ, RONALD GILLIES, DARIN HERB, TYLER	0-2 2-1 7-3	3.38 2.48 3.28	12 18 15	( ( 1	0 0 0 0 0 0 0	0 0 0 0	0 0 1 0	139.2 16.0 29.0 85.0	152 22 23 77	103 14 8 45	6 8 31	1 4 8	1 0 7	100 8 9 28	117 12 36 93	1 1 0 0	18 0 0 6
*	DOMINGUEZ, RONALD GILLIES, DARIN HERB, TYLER HERRMANN, SPENCER	0-2 2-1 7-3 0-0	3.38 2.48 3.28 4.50	12 18 15 9	( 1 (	0 0 0 0 0 0 0 0 0 0	0 0 0 0	0 0 1 0	139.2 16.0 29.0 85.0 14.0	152 22 23 77 18	103 14 8 45 7	6 8 31 7	1 4 8 1	1 0 7 1	100 8 9 28 8	117 12 36 93 13	1 1 0 0 0	18 0 0 6 0
*	DOMINGUEZ, RONALD GILLIES, DARIN HERB, TYLER HERRMANN, SPENCER HORSTMAN, RYAN	0-2 2-1 7-3 0-0 0-1	3.38 2.48 3.28 4.50 2.63	12 18 15 9	( 1; (	0 0 0 0 0 0 0 0 0 0 0 0 0	0 0 0 0 0	0 0 1 0 0 2	139.2 16.0 29.0 85.0 14.0 13.2	152 22 23 77 18 8	103 14 8 45 7 4	6 8 31 7 4	1 4 8 1	1 0 7 1 0	100 8 9 28 8 3	117 12 36 93 13 23	1 1 0 0 0	18 0 0 6 0 2
* * *	DOMINGUEZ, RONALD GILLIES, DARIN HERB, TYLER HERRMANN, SPENCER HORSTMAN, RYAN HUNTER, KYLE	0-2 2-1 7-3 0-0 0-1 0-0	3.38 2.48 3.28 4.50 2.63 1.04	12 18 15 9 9	( 1 ( (	0 0 0 0 5 0 0 0 0 0	0 0 0 0 0	0 0 1 0 0 2	139.2 16.0 29.0 85.0 14.0 13.2 8.2	152 22 23 77 18 8 4	103 14 8 45 7 4	6 8 31 7 4 1	1 4 8 1 1 0	1 0 7 1 0 0	100 8 9 28 8 3 0	117 12 36 93 13 23 7	1 1 0 0 0 0	18 0 0 6 0 2
* * *	DOMINGUEZ, RONALD GILLIES, DARIN HERB, TYLER HERRMANN, SPENCER HORSTMAN, RYAN HUNTER, KYLE KERSKI, KODY	0-2 2-1 7-3 0-0 0-1 0-0 3-2	3.38 2.48 3.28 4.50 2.63 1.04 3.75	12 18 15 9 9 5	( 1 ( ( (	0 0 0 0 5 0 0 0 0 0	0 0 0 0 0 0	0 0 1 0 0 2 0 2	139.2 16.0 29.0 85.0 14.0 13.2 8.2 69.2	152 22 23 77 18 8 4 76	103 14 8 45 7 4 1 32	6 8 31 7 4 1 29	1 4 8 1 1 0 3	1 0 7 1 0 0 5	100 8 9 28 8 3 0 20	117 12 36 93 13 23 7 62	1 1 0 0 0 0 0	18 0 0 6 0 2 0 3
* * *	DOMINGUEZ, RONALD GILLIES, DARIN HERB, TYLER HERRMANN, SPENCER HORSTMAN, RYAN HUNTER, KYLE KERSKI, KODY LITTELL, ZACK	0-2 2-1 7-3 0-0 0-1 0-0 3-2 8-1	3.38 2.48 3.28 4.50 2.63 1.04 3.75 2.51	12 18 15 9 9 5 41	( 15 ( ( ( ( 1	0 0 0 0 5 0 0 0 0 0 0 0	0 0 0 0 0 0 0	0 0 1 0 0 2 0 2	139.2 16.0 29.0 85.0 14.0 13.2 8.2 69.2 68.0	152 22 23 77 18 8 4 76 64	103 14 8 45 7 4 1 32 21	6 8 31 7 4 1 29 19	1 4 8 1 1 0 3 3	1 0 7 1 0 0 5 3	100 8 9 28 8 3 0 20 13	117 12 36 93 13 23 7 62 61	1 1 0 0 0 0 0 0 1	18 0 0 6 0 2 0 3 4
* * *	DOMINGUEZ, RONALD GILLIES, DARIN HERB, TYLER HERRMANN, SPENCER HORSTMAN, RYAN HUNTER, KYLE KERSKI, KODY LITTELL, ZACK MISIEWICZ, ANTHONY	0-2 2-1 7-3 0-0 0-1 0-0 3-2 8-1 7-10	3.38 2.48 3.28 4.50 2.63 1.04 3.75 2.51 4.79	12 18 15 9 9 5 41 12 29	( 1! ( ( ( 1.7	0 0 0 0 5 0 0 0 0 0 0 0 0 0	0 0 0 0 0 0 0	0 0 1 0 0 2 0 2 0	139.2 16.0 29.0 85.0 14.0 13.2 8.2 69.2 68.0 157.2	152 22 23 77 18 8 4 76 64 166	103 14 8 45 7 4 1 32 21 91	6 8 31 7 4 1 29 19 84	1 4 8 1 1 0 3 3 21	1 0 7 1 0 0 5 3	100 8 9 28 8 3 0 20 13 47	117 12 36 93 13 23 7 62 61 115	1 1 0 0 0 0 0 0 1 0	18 0 0 6 0 2 0 3 4 10
* * *	DOMINGUEZ, RONALD GILLIES, DARIN HERB, TYLER HERRMANN, SPENCER HORSTMAN, RYAN HUNTER, KYLE KERSKI, KODY LITTELL, ZACK MISIEWICZ, ANTHONY MOORE, ANDREW	0-2 2-1 7-3 0-0 0-1 0-0 3-2 8-1 7-10 3-1	3.38 2.48 3.28 4.50 2.63 1.04 3.75 2.51 4.79 1.65	12 18 15 9 5 41 12 29 9	1: 1: ( ( ( 1: 2: (	0 0 0 0 5 0 0 0 0 0 0 0 0 0 0 0 0 0 0 0	0 0 0 0 0 0 0 0	0 0 1 0 0 2 0 2 0 0	139.2 16.0 29.0 85.0 14.0 13.2 8.2 69.2 68.0 157.2 54.2	152 22 23 77 18 8 4 76 64 166 36	103 14 8 45 7 4 1 32 21 91	6 8 31 7 4 1 29 19 84 10	1 4 8 1 1 0 3 3 21 2	1 0 7 1 0 0 5 3 1	100 8 9 28 8 3 0 20 13 47 13	117 12 36 93 13 23 7 62 61 115 47	1 1 0 0 0 0 0 0 1 0 0	18 0 0 6 0 2 0 3 4 10 1
* * * *	DOMINGUEZ, RONALD GILLIES, DARIN HERB, TYLER HERRMANN, SPENCER HORSTMAN, RYAN HUNTER, KYLE KERSKI, KODY LITTELL, ZACK MISIEWICZ, ANTHONY MOORE, ANDREW MORALES, OSMER	0-2 2-1 7-3 0-0 0-1 0-0 3-2 8-1 7-10 3-1 5-6	3.38 2.48 3.28 4.50 2.63 1.04 3.75 2.51 4.79 1.65 3.69	12 18 15 9 5 41 12 29 9 25	1! () () () () () () () () ()	0 0 0 0 0 0 0 0 0 0 0 0 0 0 0 0 0 0 0 0	0 0 0 0 0 0 0 0 0	0 0 1 0 0 2 0 2 0 0 0	139.2 16.0 29.0 85.0 14.0 13.2 69.2 68.0 157.2 54.2 102.1	152 22 23 77 18 8 4 76 64 166 36	103 14 8 45 7 4 1 32 21 91 14	6 8 31 7 4 1 29 19 84 10 42	1 4 8 1 1 0 3 3 3 21 2 7	1 0 7 1 0 0 5 3 1 0 4	100 8 9 28 8 3 0 20 13 47 13 25	117 12 36 93 13 23 7 62 61 115 47 118	1 1 0 0 0 0 0 1 0 0	18 0 0 6 0 2 0 3 4 10 1 5
* * * *	DOMINGUEZ, RONALD GILLIES, DARIN HERB, TYLER HERRMANN, SPENCER HORSTMAN, RYAN HUNTER, KYLE KERSKI, KODY LITTELL, ZACK MISIEWICZ, ANTHONY MOGRE, ANDREW MORALES, OSMER MORLA, RAMON	0-2 2-1 7-3 0-0 0-1 0-0 3-2 8-1 7-10 3-1 5-6 2-3	3.38 2.48 3.28 4.50 2.63 1.04 3.75 2.51 4.79 1.65 3.69 6.10	12 18 15 9 5 41 12 29 9 25 22	() () () () () () () () () ()	0 0 0 0 0 0 0 0 0 0 0 0 0 0 0 0 0 0 0 0	0 0 0 0 0 0 0 0 0 0 0	0 0 1 0 0 2 0 2 0 0 0 1 0	139.2 16.0 29.0 85.0 14.0 13.2 69.2 68.0 157.2 54.2 102.1 31.0	152 22 23 77 18 8 4 76 64 166 36 101 30	103 14 8 45 7 4 1 32 21 91 14 44 22	6 8 31 7 4 1 29 19 84 10 42 21	1 4 8 1 1 0 3 3 3 21 2 7 4	1 0 7 1 0 0 5 3 1 0 4 6	100 8 9 28 8 3 0 20 13 47 13 25 13	117 12 36 93 13 23 7 62 61 115 47 118 32	1 1 0 0 0 0 0 0 1 0 0 1 1 1	18 0 0 6 0 2 0 3 4 10 1 5 9
* * * *	DOMINGUEZ, RONALD GILLIES, DARIN HERB, TYLER HERRMANN, SPENCER HORSTMAN, RYAN HUNTER, KYLE KERSKI, KODY LITTELL, ZACK MISIEWICZ, ANTHONY MOORE, ANDREW MORALES, OSMER MORLA, RAMON NITTOLI, VINNY	0-2 2-1 7-3 0-0 0-1 0-0 3-2 8-1 7-10 3-1 5-6 2-3 4-5	3.38 2.48 3.28 4.50 2.63 1.04 3.75 2.51 4.79 1.65 3.69 6.10 4.30	12 18 15 9 5 41 12 29 9 25 22 31	() () () () () () () () ()	0 0 0 0 0 0 0 0 0 0 0 0 0 0 0 0 0 0 0	0 0 0 0 0 0 0 0 0 0 0 0 0	0 0 1 0 0 2 0 2 0 0 0 1 0 0 3	139.2 16.0 29.0 85.0 14.0 13.2 8.2 69.2 68.0 157.2 54.2 102.1 31.0 52.1	152 22 23 77 18 8 4 76 64 166 36 101 30 46	103 14 8 45 7 4 1 32 21 91 14 44 22 31	6 8 31 7 4 1 29 19 84 10 42 21 25	1 4 8 1 1 0 3 3 21 2 7 4 7	1 0 7 1 0 0 5 3 1 0 4 6 3	100 8 9 28 8 3 0 20 13 47 13 25 13 19	117 12 36 93 13 23 7 62 61 115 47 118 32 63	1 1 0 0 0 0 0 1 0 0 1 1 1 1	18 0 0 6 0 2 0 3 4 10 1 5 9 5
* * * *	DOMINGUEZ, RONALD GILLIES, DARIN HERB, TYLER HERRMANN, SPENCER HORSTMAN, RYAN HUNTER, KYLE KERSKI, KODY LITTELL, ZACK MISIEWICZ, ANTHONY MOORE, ANDREW MORALES, OSMER MORALA, RAMON NITTOLI, VINNY PIKE, TYLER	0-2 2-1 7-3 0-0 0-1 0-0 3-2 8-1 7-10 3-1 5-6 2-3 4-5 6-5	3.38 2.48 3.28 4.50 2.63 1.04 3.75 2.51 4.79 1.65 3.69 6.10 4.30 4.01	12 18 15 9 5 41 12 29 9 25 22 31 25	() () () () () () () () () () () ()	0 0 0 0 0 0 0 0 0 0 0 0 0 0 0 0 0 0 0	0 0 0 0 0 0 0 0 0 0 0 0	0 0 1 0 0 2 0 2 0 0 0 1 0 0 3 0 0 0 0 0 0 0 0 0 0 0 0 0	139.2 16.0 29.0 85.0 14.0 13.2 8.2 69.2 68.0 157.2 54.2 102.1 31.0 52.1 125.2	152 22 23 77 18 8 4 76 64 101 30 46 99	103 14 8 45 7 4 1 32 21 91 14 44 22 31 59	6 8 31 7 4 1 29 19 84 10 42 21 25 56	1 4 8 1 1 0 3 3 21 2 7 4 7	1 0 7 1 0 0 5 3 1 0 4 6 3 6	100 8 9 28 8 3 0 20 13 47 13 25 13 19 68	117 12 36 93 13 23 7 62 61 115 47 118 32 63 134	1 1 0 0 0 0 0 1 0 0 1 1 1 0 0	18 0 0 6 0 2 0 3 4 10 1 5 9 5 12
* * * *	DOMINGUEZ, RONALD GILLIES, DARIN HERB, TYLER HERRMANN, SPENCER HORSTMAN, RYAN HUNTER, KYLE KERSKI, KODY LITTELL, ZACK MISIEWICZ, ANTHONY MORALES, OSMER MORALES, OSMER MORIA, RAMON NITTOLI, VINNY PIKE, TYLER PINEDA, RAFAEL	0-2 2-1 7-3 0-0 0-1 0-0 3-2 8-1 7-10 3-1 5-6 2-3 4-5 6-5 1-0	3.38 2.48 3.28 4.50 2.63 1.04 3.75 2.51 4.79 1.65 3.69 6.10 4.30 4.01 8.44	12 18 15 9 5 41 12 29 9 25 22 31 25 3	() () () () () () () () () () ()	0 0 0 0 0 0 0 0 0 0 0 0 0 0 0 0 0 0 0	0 0 0 0 0 0 0 0 0 0 0 0 0 0 0 0 0 0 0	0 0 1 0 0 2 0 0 0 0 1 0 0 0 0 0 0 0 0 0	139.2 16.0 29.0 85.0 14.0 13.2 8.2 69.2 68.0 157.2 54.2 102.1 31.0 52.1 125.2 5.1	152 22 23 77 18 8 4 76 64 166 36 101 30 46 99 7	103 14 8 45 7 4 1 32 21 91 14 44 22 31 59 6	6 8 31 7 4 1 29 19 84 10 42 21 25 56 5	1 4 8 1 1 0 3 3 21 2 7 4 7 11 1	1 0 7 1 0 0 5 3 1 0 4 6 3 6	100 8 9 28 8 3 0 20 13 47 13 25 13 19 68 2	117 12 36 93 13 23 7 62 61 115 47 118 32 63 134 8	1 1 0 0 0 0 0 1 0 0 1 1 1 0 0 0	18 0 0 6 0 2 0 3 4 10 1 5 9 5 12 1
* * * * *	DOMINGUEZ, RONALD GILLIES, DARIN HERB, TYLER HERRMANN, SPENCER HORSTMAN, RYAN HUNTER, KYLE KERSKI, KODY LITTELL, ZACK MISIEWICZ, ANTHONY MOORE, ANDREW MORALES, OSMER MORLA, RAMON NITTOLI, VINNY PIKE, TYLER PINEDA, RAFAEL PISTORESE, JOE	0-2 2-1 7-3 0-0 0-1 0-0 3-2 8-1 7-10 3-1 5-6 2-3 4-5 6-5 1-0 2-2	3.38 2.48 3.28 4.50 2.63 1.04 3.75 2.51 4.79 1.65 3.69 6.10 4.30 4.01 8.44 6.43	12 18 15 9 9 5 41 12 29 9 25 22 31 25 3	() () () () () () () () () () () ()	0 00 00 00 00 00 00 00 00 00 00 00 00 0	0 0 0 0 0 0 0 0 0 0 0 0 0 0 0 0 0 0 0	0 0 1 0 0 2 0 0 0 0 1 0 0 3 0 0 0 0 0	139.2 16.0 29.0 85.0 14.0 13.2 8.2 69.2 68.0 157.2 54.2 102.1 31.0 52.1 125.2 5.1 14.0	152 22 23 77 18 8 4 76 64 166 36 101 30 46 99 7	103 14 8 45 7 4 1 32 21 91 14 44 22 31 59 6 10	6 8 31 7 4 1 29 19 84 10 42 21 25 56 5	1 4 8 1 1 0 3 3 21 2 7 4 7 11 1	1 0 7 1 0 0 5 3 1 0 4 6 3 6 1 0	100 8 9 28 8 3 0 20 13 47 13 25 13 19 68 2	117 12 36 93 13 23 7 62 61 115 47 118 32 63 134 8 20	1 1 0 0 0 0 0 1 0 0 1 1 1 0 0 0 0 0 0	18 0 0 6 0 2 0 3 4 10 1 5 9 5 12 1 2
* * * * *	DOMINGUEZ, RONALD GILLIES, DARIN HERB, TYLER HERRMANN, SPENCER HORSTMAN, RYAN HUNTER, KYLE KERSKI, KODY LITTELL, ZACK MISIEWICZ, ANTHONY MOORE, ANDREW MORALES, OSMER MORLA, RAMON NITTOLI, VINNY PIKE, TYLER PINEDA, RAFAEL PISTORESE, JOE SANCHEZ, ISAAC	0-2 2-1 7-3 0-0 0-1 0-0 3-2 8-1 7-10 3-1 5-6 2-3 4-5 1-0 2-2 3-5	3.38 2.48 3.28 4.50 2.63 1.04 3.75 2.51 4.79 1.65 3.69 6.10 4.30 4.01 8.44 6.43 2.97	12 18 15 9 5 41 12 29 9 25 22 31 25 3 10	() () () () () () () () () () () ()	0 00 00 00 00 00 00 00 00 00 00 00 00 0	0 0 0 0 0 0 0 0 0 0 0 0 0 0 0 0 0 0 0	0 0 1 0 0 2 0 0 0 0 1 0 0 3 0 0 0 0 0 0 0 0 0 0 0 0	139.2 16.0 29.0 85.0 14.0 13.2 8.2 69.2 68.0 157.2 54.2 102.1 31.0 52.1 125.2 5.1 14.0 63.2	152 22 23 77 18 8 4 76 64 166 36 101 30 46 99 7	103 14 8 45 7 4 1 32 21 91 14 44 22 31 59 6 10 31	6 8 31 7 4 1 29 19 84 10 42 21 25 56 5 10 21	1 4 8 1 1 0 3 3 21 2 7 4 7 11 1 4 4	1 0 7 1 0 0 5 3 1 0 4 6 3 6 1 0 3	100 8 9 28 8 3 0 20 13 47 13 25 13 19 68 2 2 2	117 12 36 93 13 23 7 62 61 115 47 118 32 63 134 8 20 73	1 1 0 0 0 0 0 1 0 0 1 1 1 1 0 0 0 0 0 0	18 0 0 6 0 2 0 3 4 10 1 5 9 5 12 1 2 12
* * * * *	DOMINGUEZ, RONALD GILLIES, DARIN HERB, TYLER HERRMANN, SPENCER HORSTMAN, RYAN HUNTER, KYLE KERSKI, KODY LITTELL, ZACK MISIEWICZ, ANTHONY MOORE, ANDREW MORALES, OSMER MORIA, RAMON NITTOLI, VINNY PIKE, TYLER PINEDA, RAFAEL PISTORESE, JOE SANCHEZ, ISAAC SCHEPEL, KYLE	0-2 2-1 7-3 0-0 0-1 0-0 3-2 8-1 7-10 3-1 5-6 2-3 4-5 6-5 1-0 2-2 3-5 3-1	3.38 2.48 3.28 4.50 2.63 1.04 3.75 2.51 4.79 1.65 3.69 6.10 4.30 4.01 8.44 6.43 2.97 2.03	12 18 15 9 5 41 12 29 9 25 22 31 25 3 10 34 20	11: 11: 11: 11: 11: 12: 14: 14: 14: 14: 16: 16: 16: 16: 16: 16: 16: 16: 16: 16	00 00 00 00 00 00 00 00 00 00 00 00 00	0 0 0 0 0 0 0 0 0 0 0 0 0 0 0 0 0 0 0	0 0 1 0 0 2 0 0 0 0 0 1 0 0 0 0 0 0 0 0	139.2 16.0 29.0 85.0 14.0 13.2 69.2 68.0 157.2 54.2 102.1 31.0 52.1 125.2 5.1 14.0 63.2 26.2	152 22 23 77 18 8 4 76 64 166 36 101 30 46 99 7 19 63 13	103 14 8 45 7 4 1 32 21 91 14 44 22 31 59 6 10 31 8	6 8 31 7 4 1 29 19 84 10 42 21 25 56 5 10 21 6	1 4 8 1 1 0 3 3 21 2 7 4 7 11 1 4 4 1	1 0 7 7 1 0 0 0 5 3 1 0 4 6 3 6 1 0 3 1	100 8 9 28 8 3 0 20 13 47 13 25 13 19 68 2 2 2 4 10	117 12 36 93 13 23 7 62 61 115 47 118 32 63 134 8 20 73 35	1 1 0 0 0 0 0 0 1 0 0 0 0 0 0 0 0 0 0 0	18 0 0 6 0 2 0 3 4 10 1 5 9 5 12 1 2 2 2 2
* * * * *	DOMINGUEZ, RONALD GILLIES, DARIN HERB, TYLER HERRMANN, SPENCER HORSTMAN, RYAN HUNTER, KYLE KERSKI, KODY LITTELL, ZACK MISIEWICZ, ANTHONY MOORE, ANDREW MORALES, OSMER MORALES, OSMER MORALE, OSMER MORALES, OSMER SCHEPEL, KYLE SCHIRALDI, LUKAS	0-2 2-1 7-3 0-0 0-1 0-0 3-2 8-1 7-10 3-1 5-6 2-3 4-5 6-5 1-0 2-2 3-5 1-0	3.38 2.48 3.28 4.50 2.63 1.04 3.75 2.51 4.79 1.65 3.69 6.10 4.30 4.01 8.44 6.43 2.97 2.03 7.77	12 18 15 9 9 5 41 12 29 9 25 22 31 25 3 10 34 20 7	( ( ( ( ( ( ( ( ( ( ( ( ( ( ( ( ( ( (	00 00 00 00 00 00 00 00 00 00 00 00 00	0 0 0 0 0 0 0 0 0 0 0 0 0 0 0 0 0 0 0	0 0 1 0 0 2 0 0 0 0 1 0 0 0 0 0 0 0 0 0	139.2 16.0 29.0 85.0 14.0 13.2 69.2 68.0 157.2 54.2 102.1 125.2 5.1 14.0 63.2 26.2 22.0	152 22 23 77 18 8 4 76 64 166 36 101 30 46 99 7 19 63 13	103 14 8 45 7 4 1 32 21 91 14 44 22 31 59 6 10 31 8	6 8 31 7 4 1 29 19 84 10 42 21 25 56 5 10 21 6 19	1 4 8 1 1 0 3 3 21 2 7 4 7 11 1 4 4 4 1	1 0 7 1 0 0 5 3 1 0 4 6 3 6 1 0 3 1 3 1 3 3 1 3 3 3 3 3 3 3 3 3 3 3	100 8 9 28 8 3 0 20 13 47 13 25 13 19 68 2 2 2 2 4 10 24	117 12 36 93 13 23 7 62 61 115 47 118 32 63 134 8 20 73 35 27	1 1 0 0 0 0 0 0 1 1 0 0 0 0 0 0 0 0 0 0	18 0 0 6 0 2 0 3 4 10 1 5 9 5 12 1 2 2 9
* * * * *	DOMINGUEZ, RONALD GILLIES, DARIN HERB, TYLER HERRMANN, SPENCER HORSTMAN, RYAN HUNTER, KYLE KERSKI, KODY LITTELL, ZACK MISIEWICZ, ANTHONY MOORE, ANDREW MORALES, OSMER MORLA, RAMON NITTOLI, VINNY PIKE, TYLER PINEDA, RAFAEL PISTORESE, JOE SANCHEZ, ISAAC SCHIEPEL, KYLE SCHIBNER, EVAN	0-2 2-1 7-3 0-0 0-1 0-0 3-2 8-1 7-10 3-1 5-6 2-3 4-5 6-5 1-0 2-2 3-5 3-1 0-3 0-0	3.38 2.48 3.28 4.50 2.63 1.04 3.75 2.51 4.79 1.65 3.69 6.10 4.30 4.01 8.44 6.43 2.97 7.77 0.00	12 18 15 9 9 5 41 122 9 25 22 31 25 3 10 34 20 7	( ( ( ( ( ( ( ( ( ( ( ( ( ( ( ( ( ( (	00 00 00 00 00 00 00 00 00 00 00 00 00	0 0 0 0 0 0 0 0 0 0 0 0 0 0 0 0 0 0 0	0 0 1 0 0 2 0 0 0 0 1 0 0 0 0 0 0 0 0 0	139.2 16.0 29.0 85.0 14.0 13.2 8.2 69.2 68.0 157.2 54.2 102.1 31.0 52.1 125.2 5.1 14.0 63.2 26.2 22.0 1.0	152 22 23 77 18 8 4 76 64 166 36 101 30 46 99 7 19 63 13 29	103 14 8 45 7 4 1 32 21 91 14 44 22 31 59 6 10 31 8	6 8 31 7 4 1 29 19 84 10 42 21 25 56 5 10 21 6 19	1 4 8 1 1 0 3 3 2 1 2 7 4 7 1 1 1 1 4 4 1 0 0 0	1 0 7 1 0 0 5 3 1 0 4 6 3 6 1 0 3 1 3 0 0 3 0 0 0 0 0 0 0 0 0 0 0 0	100 8 9 28 8 3 0 20 13 47 13 25 13 19 68 2 2 2 2 4 10 24 0	117 12 36 93 13 23 7 62 61 115 47 118 32 63 134 8 20 73 35 27 2	1 1 0 0 0 0 0 0 1 1 1 1 0 0 0 0 0 0 0 0	18 0 0 6 0 2 0 3 4 10 1 5 9 5 12 1 2 2 9 0
* * * * *	DOMINGUEZ, RONALD GILLIES, DARIN HERB, TYLER HERRMANN, SPENCER HORSTMAN, RYAN HUNTER, KYLE KERSKI, KODY LITTELL, ZACK MISIEWICZ, ANTHONY MOORE, ANDREW MORALES, OSMER MORIA, RAMON NITTOLI, VINNY PIKE, TYLER PINEDA, RAFAEL PISTORESE, JOE SANCHEZ, ISAAC SCHEPEL, KYLE SCHIRALDI, LUKAS SCRIBNER, EVAN SEAGER, JUSTIN	0-2 2-1 7-3 0-0 0-1 0-0 3-2 8-1 7-10 3-1 5-6 2-3 4-5 6-5 1-0 2-2 3-5 3-1 0-3 0-0 0-1	3.38 2.48 3.28 4.50 2.63 1.04 3.75 2.51 4.79 1.65 3.69 6.10 4.30 4.01 8.44 6.43 2.97 2.03 7.77 0.00	12 18 15 9 9 5 41 12 29 9 25 22 31 25 3 10 34 20 7	119 (119 (119 (119 (119 (119 (119 (119	00 00 00 00 00 00 00 00 00 00 00 00 00	0 0 0 0 0 0 0 0 0 0 0 0 0 0 0 0 0 0 0	0 0 1 0 0 2 0 0 0 0 0 1 0 0 0 0 0 0 0 0	139.2 16.0 29.0 85.0 14.0 13.2 8.2 69.2 68.0 157.2 102.1 31.0 52.1 125.2 5.1 14.0 63.2 26.2 22.0 1.0 0.2	152 22 23 77 18 8 4 76 64 166 36 101 30 46 99 7 19 63 13 29 1	103 14 8 45 7 4 1 32 21 91 14 44 22 31 59 6 10 31 8 19 0	6 8 31 7 4 1 29 19 84 10 42 21 25 56 5 10 21 6 19	1 4 8 1 1 0 3 3 21 2 7 4 7 11 1 4 4 1 0 0 0 0 0 0 0 0 0 0	1 0 7 1 0 0 5 3 1 0 4 6 3 6 1 0 0 3 1 0 0 0 0	100 8 9 28 8 3 0 20 13 47 13 25 13 19 68 2 2 2 4 10 10 10 10 10 10 10 10 10 10	117 12 36 93 13 23 7 62 61 115 47 118 32 63 134 8 20 73 35 27 2	1 1 0 0 0 0 0 0 1 1 1 1 0 0 0 0 0 0 0 0	18 0 0 6 0 2 0 3 4 10 1 5 9 5 12 1 2 2 9 0 0 0 0
* * * * * *	DOMINGUEZ, RONALD GILLIES, DARIN HERB, TYLER HERRMANN, SPENCER HORSTMAN, RYAN HUNTER, KYLE KERSKI, KODY LITTELL, ZACK MISIEWICZ, ANTHONY MOORE, ANDREW MORALES, OSMER MORLA, RAMON NITTOLI, VINNY PIKE, TYLER PINEDA, RAFAEL PISTORESE, JOE SANCHEZ, ISAAC SCHIEPEL, KYLE SCHIBRALDI, LIJKAS SCRIBNER, EVAN SCEAGER, JUSTIN VIEIRA, THYAGO	0-2 2-1 7-3 0-0 0-1 0-0 3-2 8-1 7-10 3-1 5-6 2-3 4-5 6-5 1-0 2-2 3-5 3-1 0-3 0-1 1-0	3.38 2.48 3.28 4.50 2.63 1.04 3.75 2.51 4.79 1.65 3.69 6.10 4.30 4.01 8.44 6.43 2.97 2.03 7.77 0.35 0.35 0.35 0.35 0.35 0.35 0.35 0.35	12 18 15 9 5 41 12 29 9 25 22 31 25 3 10 34 20 7	( ( ( ( ( ( ( ( ( ( ( ( ( ( ( ( ( ( (	0 0 0 0 0 0 0 0 0 0 0 0 0 0 0 0 0 0 0	0 0 0 0 0 0 0 0 0 0 0 0 0 0 0 0 0 0 0	0 0 1 1 0 0 2 2 0 0 0 0 1 0 0 0 0 0 0 0	139.2 16.0 29.0 85.0 14.0 13.2 69.2 68.0 157.2 54.2 102.1 31.0 63.2 26.2 22.0 1.0 0.2 44.1	152 22 23 77 18 8 4 76 64 166 36 101 30 46 99 7 19 63 13 29 1 2	103 14 8 45 7 4 1 32 21 91 14 44 22 31 59 6 6 10 31 8 19 0 11 19	6 8 31 7 4 1 29 19 84 10 42 21 25 56 5 10 21 6 19	1 4 8 1 1 0 3 3 21 2 7 4 7 11 1 4 4 1 0 0 0 0 0 1 1 1 1 1 1 1 1 1	1 0 7 1 0 0 5 3 1 0 4 6 3 6 1 0 0 0 2 2 0 0 0 0 0 0 0 0 0 0 0 0 0 0	100 8 9 28 8 3 0 20 13 47 13 25 13 19 68 2 2 2 4 10 10 10 10 10 10 10 10 10 10	117 12 36 93 13 23 7 62 61 115 47 118 32 63 134 8 20 73 35 27 2 0 53	1 1 0 0 0 0 0 0 1 1 1 0 0 0 0 0 0 0 0 0	18 0 0 6 0 2 0 3 4 10 1 5 9 5 12 1 2 2 9 0 0 9 0 9 0 9 0 9 0 9 0 9 0 9 0 9
* * * * *	DOMINGUEZ, RONALD GILLIES, DARIN HERB, TYLER HERRMANN, SPENCER HORSTMAN, RYAN HUNTER, KYLE KERSKI, KODY LITTELL, ZACK MISIEWICZ, ANTHONY MOORE, ANDREW MORALES, OSMER MORIA, RAMON NITTOLI, VINNY PIKE, TYLER PINEDA, RAFAEL PISTORESE, JOE SANCHEZ, ISAAC SCHEPEL, KYLE SCHIRALDI, LUKAS SCRIBNER, EVAN SEAGER, JUSTIN VIEIRA, THYAGO WARREN, ART	0-2 2-1 7-3 0-0 0-1 0-0 3-2 8-1 7-10 3-1 5-6 2-3 4-5 6-5 1-0 2-2 3-5 3-1 0-3 0-0 0-1 1-0	3.38 2.48 3.28 4.50 2.63 3.75 2.51 4.79 1.65 3.69 4.01 8.44 6.43 2.97 2.03 7.77 0.00 13.50 4.51 2.84 5.15	12 18 15 9 9 9 5 5 41 12 29 9 25 22 31 25 3 3 40 7 7 1 1 1 34 13	( ( ( ( ( ( ( ( ( ( ( ( ( ( ( ( ( ( (	0 0 0 0 0 0 0 0 0 0 0 0 0 0 0 0 0 0 0	0 0 0 0 0 0 0 0 0 0 0 0 0 0 0 0 0 0 0	0 0 1 0 0 2 2 0 0 0 1 1 0 0 2 2 0 0 0 0	139.2 16.0 29.0 85.0 14.0 13.2 69.2 68.0 157.2 54.2 102.1 125.2 51.1 14.0 63.2 26.2 22.0 1.0 0.2 44.1 36.2	152 22 23 77 18 8 4 76 64 166 30 46 99 7 19 63 13 29 1 2 37 42	103 14 8 45 7 4 1 1 32 2 21 191 14 44 42 22 31 59 6 10 31 8 8 19 0 0 1 19 19 19 19 19 19 19 19 19 19 19 19 1	6 8 31 7 4 1 29 19 84 10 42 21 25 56 5 10 21 6 19 0 14 21	1 4 8 8 1 1 0 0 3 3 3 2 1 2 2 7 7 4 4 7 7 1 1 1 1 4 4 4 1 1 0 0 0 0 1 1 1 1	1 0 7 1 0 0 0 5 3 1 0 4 6 3 6 1 0 3 1 3 0 0 0 2 4	100 8 9 28 8 3 0 20 13 47 13 25 13 19 68 2 2 24 10 24 0 1 18 18 18 18 18 18 18 18 18	117 12 36 93 13 23 7 62 61 115 47 118 32 63 134 8 20 73 35 27 2 0 53 38	1 1 0 0 0 0 0 1 1 0 0 0 0 0 0 0 0 0 0 0	18 0 0 6 0 2 0 3 4 10 1 5 9 5 12 1 2 2 9 0 0 9 0 9 0 9 0 9 0 0 9 0 0 9 0 0 9 0 0 9 0 0 9 0 0 9 0 0 9 0
* * * * * * *	DOMINGUEZ, RONALD GILLIES, DARIN HERB, TYLER HERRMANN, SPENCER HORSTMAN, RYAN HUNTER, KYLE KERSKI, KODY LITTELL, ZACK MISIEWICZ, ANTHONY MOORE, ANDREW MORALES, OSMER MORLA, RAMON NITTOLI, VINNY PIKE, TYLER PINEDA, RAFAEL PISTORESE, JOE SANCHEZ, ISAAC SCHIEPEL, KYLE SCHIBRALDI, LIJKAS SCRIBNER, EVAN SCEAGER, JUSTIN VIEIRA, THYAGO	0-2 2-1 7-3 0-0 0-1 0-0 3-2 8-1 7-10 3-1 5-6 2-3 4-5 6-5 1-0 2-2 3-5 3-1 0-3 0-1 1-0	3.38 2.48 3.28 4.50 2.63 1.04 3.75 2.51 4.79 1.65 3.69 6.10 4.30 4.01 8.44 6.43 2.97 2.03 7.77 0.35 0.35 0.35 0.35 0.35 0.35 0.35 0.35	12 18 15 9 9 5 41 12 29 9 25 22 31 10 34 20 7 7 1 1 1 3 4 3 4 3 4 2 3 7 7 7 7 7 7 7 7 7 7 7 7 7 7 7 7 7 7	( ( ( ( ( ( ( ( ( ( ( ( ( ( ( ( ( ( (	0 0 0 0 0 0 0 0 0 0 0 0 0 0 0 0 0 0 0	0 0 0 0 0 0 0 0 0 0 0 0 0 0 0 0 0 0 0	0 0 1 0 0 2 2 0 0 0 0 1 1 0 0 0 0 0 0 0	139.2 16.0 29.0 85.0 14.0 13.2 69.2 68.0 157.2 54.2 102.1 31.0 63.2 26.2 22.0 1.0 0.2 44.1	152 22 23 77 18 8 4 76 64 166 36 101 30 46 99 7 19 63 13 29 1 2	103 14 8 45 7 4 1 32 21 91 14 44 22 31 59 6 6 10 31 8 19 0 11 19	6 8 31 7 4 1 29 19 84 10 42 21 25 56 5 10 21 6 19	1 4 8 1 1 0 3 3 21 2 7 4 7 11 1 4 4 1 0 0 0 0 0 1 1 1 1 1 1 1 1 1	1 0 7 1 0 0 5 3 1 0 4 6 3 6 1 0 0 0 2 2 0 0 0 0 0 0 0 0 0 0 0 0 0 0	100 8 9 28 8 3 0 20 13 47 13 25 13 19 68 2 2 2 4 10 10 10 10 10 10 10 10 10 10	117 12 36 93 13 23 7 62 61 115 47 118 32 63 31 34 8 20 73 35 27 2 0 5 3 3 4 3 3 5 4 7 3 5 6 7 3 5 7 3 5 7 3 5 7 3 5 7 3 5 7 3 5 7 3 5 7 3 5 7 3 5 7 3 8 3 5 7 3 5 3 8 3 8 3 8 3 8 3 8 3 8 3 8 3 8 3 8	1 1 0 0 0 0 0 0 1 1 0 0 0 0 0 0 0 0 0 0	18 0 0 6 0 2 0 3 4 10 1 5 9 5 12 1 2 2 9 0 0 0 9 0 0 9 0 0 9 0 0 0 0 9 0

KEY: \* - LEFTHANDED HITTER/PITCHER, # - SWITCH HITTER

## **QUALIFYING NUMBERS**

To qualify for the **batting**, **slugging** or **on-base percentage** championship, a player must have a minimum of 502 plate appearances or 3.1 plate appearances per number of his team's games.

To qualify for the **ERA** title, a pitcher must have at least 162.0 innings pitched.

To qualify for the **Fielding** championship:

- a catcher must have played in at least 81 games.
- an infielder or outfielder must have played in at least 108 games.
- a pitcher must have at least 162.0 innings pitched.

# **BAKERSFIELD PLAYOFF STATISTICS**

						W	-L RECO	)RD: 2-	4									
	BATTERS	AVG	G	AB	R	Н	2B	3B	HR	RBI	BB	S0	SB	CS	OBF	SL	.G	Ε
	BAUM, JAY	.240	6	25	4	6	1	0	1	3	3	7	0	1	.32			1
	BISHOP, BRADEN	.455	6	22	3	10	1	0	0	2	2	3	1	0	.500			0
*	COWAN, JORDAN	.000	2	7	0	0	0	0	0	0	2	1	0	0	.222		00	0
	DECARLO, JOE	.167	6	24	5	4	1	0	2	4	2	6	0	0	.231			1
	GUERRINI, RAY	1.000	1	1	1	1	0	0	1	3	0	0	0	0	1.000			0
	JACKSON, DREW	.481	6	27	4	13	3	1	1	3	2	7	1	0	.517			0
*	MACK, CHANTZ	.296	6	27	3	8	2	0	1	1	1	8	0	0	.321			0
	PETTY, KYLE	.346	6	26	5	9	0	0	2	5	1	9	3	0	.370		-	0
	SEAGER, JUSTIN	1.000	1	3	1	3	0	0	0	2	2	0	0	0	1.000			0
	TORRES, DANIEL	.316	6	19	1	6	2	0	0	0	2	6	0	0	.435			0
	WAWOE, GIANFRANCO	.235	4	17	1	4	3	0	0	3	1	4	0	0	.316			1
_	WILSON, AUSTIN	.167	5	18	1	3	0	0	0	2	0	5	0	0	.250			0
_	TEAM TOTAL	.310	6	216	29	67	13	1	8	28	18	56	5	1	.377	.49	)1	3
P	TCHERS	W-L	ERA	G	GS	CG	SH0	sv	IP	н	R	ER	HR	НВ	ВВ	SO B	ĸι	WP
*	CAMPBELL, EDDIE	0-1	3.86	1	1	0	0	0	4.2	3	3	2	1	1	5	6	0	1
	GILLIES, DARIN	0-0	0.00	i	'n	ñ	0	0	1.0	0	0	ñ	ò	'n	0	1	n	'n
*	HERRMANN, SPENCER	0-0	9.00	2	0	n	0	0	3.0	3	3	3	0	0	2	4	0	0
	KERSKI, KODY	1-0	3.86	3	0	Ő	0	0	4.2	7	2	2	0	0	0	3	0	0
	LITTELL. ZACK	1-0	1.23	Ĭ.	Ĭ.	Ō	Ō	Ō	7.1	4	1	1	1	Ĭ.	Ĭ.	11	Ō	Ō
*	MISIEWICZ, ANTHONY	0-1	27.00	1	1	0	0	0	2.0	10	6	6	2	0	1	3	0	0
	MORALES, OSMER	0-2	9.58	2	2	0	0	0	10.1	9	11	11	4	1	3	18	1	0
	MORLA, RAMON	0-0	4.50	2	0	0	0	0	2.0	3	1	1	0	0	2	2	0	2
	NITTOLI, VINNY	0-0	0.00	2	0	0	0	0	3.2	2	0	0	0	0	0	4	0	0
*	PIKE, TYLER	0-0	1.80	1	1	0	0	0	5.0	5	1	1	1	2	1	5	0	0
	PINEDA, RAFAEL	0-0	0.00	1	0	0	0	0	1.0	0	0	0	0	0	0	2	0	0
*	PISTORESE, JOE	0-0	3.86	2	0	0	0	0	2.1	3	1	1	0	0	2	2	0	0
	VIEIRA, THYAGO	0-0	0.00	2	0	0	0	- 1	2.1	0	0	0	0	0	1	3	0	0
_	WARREN, ART	0-0	0.00	1	0	0	0	0	1.2	1	0	0	0	0	0	1	0	0
_	TEAM TOTAL	2-4	4.94	6	6	0	0	1	51.0	50	29	28	9	5	18	65	1	3

## **ALL-STAR FUTURES GAME**

Since 1999, Major League Baseball has held the Futures Game as part of the All-Star Game festivities. The event showcases the top minor league players in the game in a format that pits the top prospects from the United States against a team of counterparts hailing from outside the U.S.

The Mariners organization has had 37 selections to the Futures game. Below is a list of all Mariners to play in the annual event:

#### 1999:

Chris Mears, RHP (World) Ryan Anderson, LHP (USA)

#### 2000:

Craig Anderson, LHP (World) Ryan Anderson, LHP (USA)

#### 2001:

Joel Pineiro, RHP (World) Jamal Strong, OF (USA)

#### 2002:

Jose Lopez, INF (World) Shin-Soo Choo, OF (World)

## 2003:

Clint Nageotte, RHP (USA) Travis Blackley, LHP (World)

## 2004:

Jeremy Reed, OF (USA) Shin-Soo Choo, OF (World) **Felix Hernandez, RHP (World)** 

#### 2005

Y. Betancourt, INF (World) Shin-Soo Choo, OF (World)

#### 2006:

Wladimir Balentien, OF (World) Yung Chi Chen, INF (World)

#### 2007:

Wladimir Balentien, OF (World) Michael Saunders, OF (World)

#### 2008:

Phillippe Aumont, RHP (World)

#### 2009:

Tyson Gillies, OF (World) Alex Liddi, 3B (World)

#### 2010:

Carlos Peguero, OF (World) Alex Liddi, 3B (World)

### 2011:

Alex Liddi, 3B (World)

James Paxton, LHP (World)

#### 2012

Taijuan Walker, RHP (USA) Danny Hultzen, LHP (USA)

#### 2012.

Taijuan Walker, RHP (USA) Ji-Man Choi, 1B (World) Brad Miller, INF (USA)

#### 2014:

D.J. Peterson, INF (USA)
Gabby Guerrero, OF (World)

#### 2015:

Ketel Marte, INF (USA) Edwin Diaz, RHP (World)

#### 2016-

Tyler O'Neill, OF (World)

Dylan Unsworth, RHP (World)

# **CLINTON LUMBERKINGS**

						W-	L RECOR	RD: 86	-54									
	BATTERS	AVG	G	AB	R	Н	2B	3B	HR	RBI	BB	S0	SB	CS	01	BP	SLG	Е
	ALFONSO, JAMES	.214	80	276	20	59	20	0	3	28	25	72	0	3	.2	99	.319	6
#	ASCANIO, RAYDER	.257	125	456	61	117	15	3	2	49	54	101	10	14	.3	34	.316	23
*	BARBOSA, AARON	.216	12	37	9	8	0	0	0	2	8	4	4	0	.3	48	.216	0
	BISHOP, BRADEN	.290	63	248	38	72	5	1	1	21	25	48	6	1	.3	63	.331	3
*	COUSINO, AUSTIN	.156	9	32	4	5	2	0	0	3	3	11	1	0	.2	29	.219	1
*	CRAIG, GUS	.225	74	258	26	58	8	2	6	20	17	74	7	6	2	75	.341	4
	EUSEBIO, RICKY	.232	111	383	47	89	15	2	6	39	37	87	6	7		13	.329	3
#	FERNANDEZ, RAFAEL	.218	85	285	24	62	6	ō	1	30	35	36	2	4		06	.249	8
"	GONZALEZ, IVAN	.000	4	14	0	0	0	0	Ö	1	0	4	0	1		00	.000	0
	HALE, CONNER	.261	109	402	51	105	13	1	7	43	22	95	3	2		97	.351	6
	JACKSON, ALEX	.243	92	333	43	81	20	i	11	55	34	103	2	1		32	.408	2
*	KELLY, DALTON	.293	130	481	70	141	30	4	7	58	63	114	21	10		84	.416	7
*	LIBERATO, LUIS	.258	100	372	65	96	19	8	2	29	47	100	4	2		40	.368	2
	MARISCAL, CHRIS	.301	97	336	42	101	23	2	3	41	35	100	9	0		72	.408	8
		.077	5	13	1	101	1	0	0	0	1	3	0	0		12 43	.154	1
	MORALES, JOHMBEYKER	.228	80	272	24	62	10	0	2	18	15	78	0	1		43 76	.154	4
	NIETO, ARTURO	.268	118	406	59	109	23	2	10	75	60	118	5	8		76 67	.409	17
_	TAYLOR, LOGAN TEAM TOTAL	.253	140		<b>584</b>		210	26	61	512	481	1148	80	60		30		115
_	TEAW TUTAL	.203	140	4004	304	1100	210	20	01	312	401	1140	00	00	.3	30	.300	110
DI	TCHERS	W-L	ERA	G	GS	G CG	SHO	SV	IP	Н	R	ER	HR	НВ	ВВ	S0	ВК	WP
*	BRENTZ. JAKE	3-1	4.35		(		0	0	10.1	7	5	5	0	1	6	14	0	3
	DOMINGUEZ, RONALD	3-4	2.69		10		0	3	80.1	73	27	24	5	i	11	91	0	6
	GADEA, KEVIN	3-0	2.15		6		0	1	50.1	41	15	12	4	4	11	72	1	5
	GILLIES, DARIN	5-2	1.19		(		0	7	37.2	21	6	5	3	2	9	39	0	1
*	GOHARA, LUIZ	5-2	1.82		10		0	0	54.1	44	12	11	1	0	20	60	0	4
	GORGAS, MARVIN	1-0	6.23		(		0	0	4.1	4	3	3	i	0	20	5	0	0
	HERNANDEZ, CARLOS	0-0	0.00	-	(		0	0	1.0	0	0	0	0	1	0	1	0	0
*	HERRMANN, SPENCER	0-0	1.73		(		0	3	41.2	28	10	8	1	4	23	45	1	1
*	KIEL, NICK	1-1	3.86		(		0	1	23.1	27	11	10	i	0	4	20	0	Ó
	LITTELL. ZACK	5-5	2.76		16		0	0	97.2	94	35	30	5	4	21	95	1	2
	LOPEZ, PABLO	7-1	2.13		13		0	0	84.1	68	22	20	4	3	9	56	i	3
		0-0	9.00		(		0	0	1.0	1	1	1	1	0	0	0	0	0
	MARISCAL, CHRIS MEDINA. JEFFESON	0-0	6.75		7		0	1	45.1	77	41	34	3	4	18	29	0	4
		0-0	0.63		(		0	3	14.1	10	1	34 1	0	1	2	16	0	0
	MORALES, OSMER	7-3	2.57		19		0	0	91.0	75	26	26	7	6	13	69	0	4
	NEIDERT, NICK							3										
	NITTOLI, VINNY	1-0 0-0	2.13	9	(		0		12.2	10	6 2	3 2	1	0	4	11 3	1	7
	PETERSON, PAT		4.91		(		0	0	3.2	5		7	0	0	1		0	1
	PIERCE, ROHN	6-0	1.99		(		0		31.2	19	12		0		11	24	1	3
-	PISTORESE, JOE	1-0	0.49		(		0	1	18.1	10	1	1	0	0	2	23	0	1
*	SCHIRALDI, LUKAS	6-4	2.68		(		0	2	74.0	52	27	22	1	5	49	98	1	22
^	SILVA, DYLAN	4-2	3.91		(		0	3	50.2	43	26	22	7	3	28	42	0	5
	STRAIN, JOEY	7-3	2.56		1		0	9	70.1	68	23	20	1	0	6	54	1	3
	VASQUEZ, PEDRO	3-2	2.28		8		0	0	43.1	35	13	11	3	0	4	30	0	1
	WALKER, MATT	4-3	3.12				0	13	57.2	52	21	20	0	3	17	65	0	15
_	WARREN, ART	9-1	2.19		14		0	0	74.0	71	23	18	1	5	18	55	0	9
*	WELLS, NICK	1-9	5.55		18		0	0	84.1	95	61	52	9	2	38	60	1	3
_	WILCOX, KYLE	4-5	7.11	36			0	0	76.0	73	64	60	2	4	68	80	2	17
_	TEAM TOTAL	86-54	3.12	140	140	) 4	19	50	1233.2	1103	494	428	61	56	395	1157	11	120

KEY: \* - LEFTHANDED HITTER/PITCHER, # - SWITCH HITTER

YOUNGES	T MARINERS DEBU	Т												
MINI-MARINERS AGE DEBUT														
Edwin Nunez, rhp	18 years, 315 days	April 7, 1982												
Alex Rodriguez, if	18 years, 346 days	July 8, 1994												
Felix Hernandez, rhp	19 years, 118 days	Aug. 4, 2005												
Ken Griffey, Jr., of	19 years, 133 days	April 3, 1989												
Chris Snelling, of	20 years, 173 days	May 5, 2002												
Mike Hampton, Ihp	20 years, 220 days	April 17, 1993												

# **CLINTON PLAYOFF STATISTICS**

						W	-L RECO	IKD: 5-	4									
	BATTERS	AVG	G	AB	R	Н	2B	3B	HR	RBI	BB	S0	SB	CS	OE	3P	SLG	Ε
	ALFONSO, JAMES	.056	6	18	1	1	0	0	0	2	4	6	0	0	.2		.056	1
#	ASCANIO, RAYDER	.290	9	31	6	9	2	1	0	6	2	5	1	1	.33	33	.419	2
*	CRAIG, GUS	.000	3	6	0	0	0	0	0	0	0	3	0	0	.00	00	.000	0
	EUSEBIO, RICKY	.333	9	30	6	10	2	0	0	1	4	8	0	0	.44	14	.400	0
#	FERNANDEZ, RAFAEL	1.000	1	1	0	1	0	0	0	0	0	0	0	0	1.00		1.000	
	HALE, CONNER	.276	8	29	3	8	1	0	0	3	2	9	1	0	.32		.310	0
	JACKSON, ALEX	.242	9	33	5	8	3	0	1	3	6	8	0	0	.37	75	.424	0
*	KELLY, DALTON	.167	9	36	4	6	0	0	1	3	5	11	2	0	.26		.250	0
*	LIBERATO, LUIS	.300	9	40	5	12	3	0	0	3	2	11	1	1	.32	26	.375	0
	MARISCAL, CHRIS	.342	9	38	5	13	4	1	2	11	5	10	0	0	.40		.658	0
	NIETO, ARTURO	.300	4	10	2	3	1	0	0	4	3	1	0	0	.46		.400	0
	TAYLOR, LOGAN	.200	9	40	5	8	2	0	0	0	1	15	0	0	.22		.250	_1
	TEAM TOTAL	.253	9	312	42	79	18	2	4	36	34	87	5	2	.32	29	.362	5
_	ITOUEDO		ED A	•		-00	0110	ov	ID.				un	un			DI/	wn
P	ITCHERS	W-L	ERA	G	GS	CG	SHO	SV	IP 7.1	Н	R	ER	HR	НВ	ВВ	S0		WP
P	DOMINGUEZ, RONALD	1-0	0.00	5	0	0	0	0	7.1	5	0	0	0	2	0	11	0	<u>WP</u>
<u>P</u>	DOMINGUEZ, RONALD GADEA, KEVIN	1-0 1-1	0.00 1.59	5 2	0 2	0	0	0	7.1 11.1	5 6	0		0		0	11 19	0	<b>WP</b> 0 1
<u>P</u>	DOMINGUEZ, RONALD GADEA, KEVIN GOHARA, LUIZ	1-0 1-1 1-0	0.00 1.59 7.45	5 2 2	0 2 2	0 0 0	0 0 0	0 0 0	7.1 11.1 9.2	5 6 11	0 3 8	0	0 0 3	2 2 1	0	11 19 13	0 0 0	<b>WP</b> 0 1
<u>P</u>	Dominguez, Ronald Gadea, Kevin Gohara, Luiz Gorgas, Marvin	1-0 1-1 1-0 0-0	0.00 1.59 7.45 8.10	5 2 2 2	0 2 2 0	0 0 0 0	0 0 0 0	0 0 0 0	7.1 11.1 9.2 3.1	5 6 11 4	0	0 2 8 3	0 0 3 0	2	0 3 4 1	11 19 13 6	0	WP 0 1 1 0
<u>P</u>	Dominguez, Ronald Gadea, Kevin Gohara, Luiz Gorgas, Marvin Lopez, Pablo	1-0 1-1 1-0 0-0 0-2	0.00 1.59 7.45 8.10 5.40	5 2 2 2 2	0 2 2 0 2	0 0 0 0	0 0 0 0	0 0 0 0	7.1 11.1 9.2 3.1 8.1	5 6 11 4 15	0 3 8	0	0 0 3 0	2 2 1 0	0 3 4 1 3	11 19 13 6 7	0 0 0	WP 0 1 1 0
<u>P</u>	DOMINGUEZ, RONALD GADEA, KEVIN GOHARA, LUIZ GORGAS, MARVIN LOPEZ, PABLO NEIDERT, NICK	1-0 1-1 1-0 0-0 0-2 1-0	0.00 1.59 7.45 8.10 5.40 2.04	5 2 2 2 2 2 3	0 2 2 0 2 3	0 0 0 0 0	0 0 0 0 0	0 0 0 0 0	7.1 11.1 9.2 3.1 8.1 17.2	5 6 11 4 15 11	0 3 8	0 2 8 3	0 0 3 0 0	2 2 1	0 3 4 1 3 3	11 19 13 6 7 21	0 0 0 0 0	WP 0 1 1 0 1
<u>P</u>	DOMINGUEZ, RONALD GADEA, KEVIN GOHARA, LUIZ GORGAS, MARVIN LOPEZ, PABLO NEIDERT, NICK PIERCE, ROHN	1-0 1-1 1-0 0-0 0-2 1-0 1-0	0.00 1.59 7.45 8.10 5.40 2.04 8.31	5 2 2 2 2 2 3 3	0 2 2 0 2 3	0 0 0 0 0 0	0 0 0 0 0 0	0 0 0 0 0 0	7.1 11.1 9.2 3.1 8.1 17.2 4.1	5 6 11 4 15 11 5	0 3 8 3 7 4 4	0 2 8 3	0 0 3 0 0 0	2 2 1 0 1 2	0 3 4 1 3 3	11 19 13 6 7 21 3	0 0 0 0 0 1	WP 0 1 1 0 1 1
<u>P</u>	Dominguez, Ronald Gadea, Kevin Gohara, Luiz Gorgas, Marvin Lopez, Pablo Neidert, Nick Pierce, Rohn Schiraldi, Lukas	1-0 1-1 1-0 0-0 0-2 1-0 1-0	0.00 1.59 7.45 8.10 5.40 2.04 8.31 0.00	5 2 2 2 2 2 3	0 2 2 0 2 3 0	0 0 0 0 0 0	0 0 0 0 0 0	0 0 0 0 0 0	7.1 11.1 9.2 3.1 8.1 17.2 4.1 4.2	5 6 11 4 15 11	0 3 8 3 7 4 4 0	0 2 8 3	0 0 3 0 0 0 2	2 2 1 0 1 2 1 0	0 3 4 1 3 3 2 2	11 19 13 6 7 21 3 9	0 0 0 0 0 1 0	0 1 1 0 1 1 0 1
<u>P</u>	Dominguez, Ronald Gadea, Kevin Gohara, Luiz Gorgas, Marvin Lopez, Pablo Neidert, Nick Pierce, Rohn Schiraldi, Lukas Silva, Dylan	1-0 1-1 1-0 0-0 0-2 1-0 1-0 0-0	0.00 1.59 7.45 8.10 5.40 2.04 8.31 0.00 0.00	5 2 2 2 2 2 3 3 4	0 2 2 0 2 3 0 0 0	0 0 0 0 0 0	0 0 0 0 0 0 0	0 0 0 0 0 0 0	7.1 11.1 9.2 3.1 8.1 17.2 4.1 4.2 2.0	5 6 11 4 15 11 5 3	0 3 8 3 7 4 4 0 0	0 2 8 3	0 0 3 0 0 0 2 0	2 2 1 0 1 2 1 0	0 3 4 1 3 3 2 2	11 19 13 6 7 21 3 9	0 0 0 0 0 1 0 0	0 1 1 0 1 1 0 1 0
<u>P</u>	DOMINGUEZ, RONALD GADEA, KEVIN GOHARA, LUIZ GORGAS, MARVIN LOPEZ, PABLO NEIDERT, NICK PIERCE, ROHN SCHIRALDI, LUKAS SILVA, DYLAN STRAIN, JOEY	1-0 1-1 1-0 0-0 0-2 1-0 1-0 0-0 0-0	0.00 1.59 7.45 8.10 5.40 2.04 8.31 0.00 0.00 5.79	5 2 2 2 2 3 3 4 1 5	0 2 2 0 2 3 0 0 0	0 0 0 0 0 0 0	0 0 0 0 0 0 0	0 0 0 0 0 0 0	7.1 11.1 9.2 3.1 8.1 17.2 4.1 4.2 2.0 4.2	5 6 11 4 15 11 5 3 1	0 3 8 3 7 4 4 0	0 2 8 3	0 0 3 0 0 0 2 0 0	2 2 1 0 1 2 1 0 0	0 3 4 1 3 3 2 2	11 19 13 6 7 21 3 9 2	0 0 0 0 0 1 0 0	0 1 1 0 1 1 0 1 0 1
<u>P</u>	DOMINGUEZ, RONALD GADEA, KEVIM GOHARA, LUIZ GORGAS, MARVIN LOPEZ, PABLO NEIDERT, NICK PIERCE, ROHN SCHIRALDI, LUKAS SILVA, DYLAN STRAIN, JOEY WALKER, MATT	1-0 1-1 1-0 0-0 0-2 1-0 1-0 0-0 0-0 0-0	0.00 1.59 7.45 8.10 5.40 2.04 8.31 0.00 0.00 5.79 7.71	5 2 2 2 2 2 3 3 4	0 2 2 0 2 3 0 0 0 0	0 0 0 0 0 0 0 0	0 0 0 0 0 0 0 0	0 0 0 0 0 0 0 0 0	7.1 11.1 9.2 3.1 8.1 17.2 4.1 4.2 2.0 4.2 4.2	5 6 11 4 15 11 5 3 1 5	0 3 8 3 7 4 4 0 0 0 3 4	0 2 8 3	0 0 3 0 0 0 2 0 0	2 2 1 0 1 2 1 0 0 0	0 3 4 1 3 3 2 2 0 3 8	11 19 13 6 7 21 3 9 2 4	0 0 0 0 0 1 0 0 0	0 1 1 0 1 1 0 1 0 0 2
<u>P</u>	DOMINGUEZ, RONALD GADEA, KEVIN GOHARA, LUIZ GORGAS, MARVIN LOPEZ, PABLO NEIDERT, NICK PIERCE, ROHN SCHIRALDI, LUKAS SILVA, DYLAN STRAIN, JOEY	1-0 1-1 1-0 0-0 0-2 1-0 1-0 0-0 0-0	0.00 1.59 7.45 8.10 5.40 2.04 8.31 0.00 0.00 5.79	5 2 2 2 2 3 3 4 1 5	0 2 2 0 2 3 0 0 0	0 0 0 0 0 0 0	0 0 0 0 0 0 0	0 0 0 0 0 0 0	7.1 11.1 9.2 3.1 8.1 17.2 4.1 4.2 2.0 4.2	5 6 11 4 15 11 5 3 1	0 3 8 3 7 4 4 0 0	0 2 8 3	0 0 3 0 0 0 2 0 0	2 2 1 0 1 2 1 0 0	0 3 4 1 3 3 2 2	11 19 13 6 7 21 3 9 2	0 0 0 0 0 1 0 0	0 1 1 0 1 1 0 1 0 1

KEY: \* - LEFTHANDED HITTER/PITCHER, # - SWITCH HITTER

	SEASON	LEADERS BY POSITION	ON
POS.	BATTING AVERAGE	HOME RUNS	RBI
С	Wilson, .295, 2002	Zunino, 22, 2014	Wilson, 83, 1996
1B	Bochte, .316, 1979	Sexson, 39, 2005	Sexson, 121, 2005
2B	Boone, .331, 2001	Boone, 37, 2001	Boone, 141, 2001
3B	E. Martinez, .343, 1992	Presley, 28, 1985	Presley, 107, 1986
SS	Rodriguez, .358, 1996	Rodriguez, 42, 1998 & 99	Rodriguez, 124, 1998
LF	Paciorek, .326, 1981	Ibañez, 33, 2006	Ibañez, 123, 2006
CF	Ichiro, .351, 2007	Griffey Jr., 56, 1997 & 98	Griffey Jr., 147, 1997
RF	Ichiro, .372, 2004	Buhner, 44, 1996	Buhner, 138, 1996
DH	E. Martinez, .356, 1995	E. Martinez, 37, 2000	E. Martinez, 143, 2000

# **EVERETT AQUASOX**

						۱۸/	L RECOF	D- 4E	21									
	BATTERS	AVG	G	AB	R	H VV-	2B	าบ: 45 3B	-ئا HR	RBI	ВВ	SO	SB	CS	OF	вР	SLG	Е
-	ANDRADE, GREIFER	.000	4	6	1	0	0	0	0	0	0	3	1	0		50	.000	<u>-</u>
*	BAXTER, MIKE	.364	3	11	3	4	2	Ō	Ö	2	2	Ĭ.	0	0		00	.545	Ō
	BRIGMAN, BRYSON	.260	68	265	51	69	6	1	0	19	41	43	17	12	.30		.291	14
	BRITO, KRISTIAN	.298	46	178	19	53	12	Ö	7	46	18	53		2		60	.483	6
	CAMACHO, JUAN	.000	1	1	0	0	0	0	0	0	0	1	Õ	0	.0		.000	Õ
*	COWAN, JORDAN	.370	12	46	10	17	4	0	1	6	8	6	3	0	.4		.522	3
*	CRAIG, GUS	.286	6	21	6	6	ī	1	i	8	3	5	1	0	.3		.571	1
*	FILIA, ERIC	.362	68	246	43	89	19	i	4	46	39	19	10	5	.4		.496	0
		.255	14	51	5	13	2	0		5	5	7	1	0			.294	0
	GOLDSTEIN, JASON		2						0			5				16		
	GONZALEZ, IVAN	.000		6	0	0	0	0	0	0	0		0	0		00	.000	1
	GREBECK, AUSTIN	.241	65	220	43	53	12	1	2	25	33	54	11	6	.34		.332	1
	GREER, DAVID	.274	25	95	17	26	9	0	2	14	13	32	3	0	.30		.432	0
	GUERRINI, RAY	.222	14	36	3	8	1	0	0	3	.4	13	0	0		49	.250	1
	LEAL, JOSE	.253	51	170	18	43	7	1	3	24	14	62	4	2		10	.359	3
	LEWIS, KYLE	.299	30	117	26	35	8	5	3	26	16	22	3	0	.3		.530	1
#	MARTE, KETEL	.333	2	6	1	2	1	0	1	1	1	0	0	0			.000	0
	MORALES, JOHMBEYKER	.269	59	197	29	53	9	2	1	28	15	40	10	3	.3	26	.350	11
*	OJEDA, DIMAS	.266	34	128	22	34	8	0	5	22	15	29	0	0	.34	47	.445	1
	QUEVEDO, JOHAN	.225	45	151	18	34	6	1	0	13	6	23	0	0	.2		.278	10
*	THURMAN, NICK	.267	44	146	21	39	9	1	2	18	18	40	3	0	.3	55	.384	0
	VENTURINO, JOE	.298	32	94	14	28	5	0	0	10	11	19	1	0	.3	83	.351	3
#	WALTON, DONNIE	.281	43	178	43	50	8	1	5	23	22	24	6	0	.30	61	.421	9
*	ZAMMARELLI, NICK	.329	65	255	44	84	18	1	5	43	25	67	3	2	.39	91	.467	8
-	TEAM TOTAL	.282		2624		740	147	16	42	382	309	568	77	32		63	.398	84
-																	.000	
-	TOUEDO	147 1	FDA				0110	01/	ID.	- 11	D	FD	LID	LID	DD.	00	DI/	WD
P	TCHERS	W-L	ERA		GS	CG	SH0	SV	IP	Н	R	ER	HR	HB	BB	S0	BK	WP
<u>P</u>	ANDERSON, JACK	0-0	0.00	2	0	0	0	0	2.0	2	0	0	0	0	1	0	0	0
*	ANDERSON, JACK BRENTZ, JAKE	0-0 1-1	0.00 5.08	2 10	0 7	0	0	0	2.0 33.2	2 34	0 22	0 19	0	0 5	1 28	0 35	0	0
*	ANDERSON, JACK BRENTZ, JAKE BURROWS, THOMAS	0-0 1-1 0-1	0.00 5.08 2.55	2 10 20	0	0 0 0	0 0 0	0 0 6	2.0 33.2 24.2	2 34 23	0 22 8	0 19 7	0 3 1	0 5 2	1 28 11	0 35 37	0 0 0	0 3 2
* *	ANDERSON, JACK BRENTZ, JAKE	0-0 1-1	0.00 5.08	2 10 20	0 7	0	0	0	2.0 33.2	2 34	0 22	0 19	0	0 5 2 7	1 28	0 35	0	0
<u>+</u> *	ANDERSON, JACK BRENTZ, JAKE BURROWS, THOMAS	0-0 1-1 0-1	0.00 5.08 2.55	2 10 20 21	0 7 0	0 0 0	0 0 0	0 0 6	2.0 33.2 24.2	2 34 23	0 22 8	0 19 7	0 3 1	0 5 2 7 0	1 28 11	0 35 37	0 0 0	0 3 2
* * *	ANDERSON, JACK BRENTZ, JAKE BURROWS, THOMAS CANO, JOSELITO	0-0 1-1 0-1 3-2	0.00 5.08 2.55 4.64	2 10 20 21 2	0 7 0 0	0 0 0	0 0 0 0	0 0 6 0	2.0 33.2 24.2 33.0	2 34 23 25	0 22 8 20	0 19 7 17	0 3 1 3	0 5 2 7	1 28 11 24	0 35 37 37	0 0 0 2	0 3 2 3 0 4
* *	ANDERSON, JACK BRENTZ, JAKE BURROWS, THOMAS CANO, JOSELITO CISHEK, STEVE	0-0 1-1 0-1 3-2 0-1	0.00 5.08 2.55 4.64 13.50	2 10 20 21 2	0 7 0 0 2	0 0 0 0	0 0 0 0	0 0 6 0	2.0 33.2 24.2 33.0 2.0	2 34 23 25 5	0 22 8 20 3	0 19 7 17 3	0 3 1 3 0	0 5 2 7 0	1 28 11 24 0	0 35 37 37 5	0 0 0 2 0	0 3 2 3 0
* *	ANDERSON, JACK BRENTZ, JAKE BURROWS, THOMAS CANO, JOSELITO CISHEK, STEVE COVELLE, PAUL	0-0 1-1 0-1 3-2 0-1 4-3	0.00 5.08 2.55 4.64 13.50 4.65	2 10 20 21 2 19 6	0 7 0 0 2 0	0 0 0 0 0	0 0 0 0 0	0 0 6 0 0	2.0 33.2 24.2 33.0 2.0 31.0	2 34 23 25 5 29	0 22 8 20 3 17	0 19 7 17 3 16	0 3 1 3 0	0 5 2 7 0 3	1 28 11 24 0 13	0 35 37 37 5 20	0 0 0 2 0 0	0 3 2 3 0 4
* *	ANDERSON, JACK BRENTZ, JAKE BURROWS, THOMAS CANO, JOSELITO CISHEK, STEVE COVELLE, PAUL DUGGER, ROBERT FESTA, MATTHEW	0-0 1-1 0-1 3-2 0-1 4-3 2-1	0.00 5.08 2.55 4.64 13.50 4.65 5.47	2 10 20 21 2 19 6 14	0 7 0 0 2 0 6	0 0 0 0 0	0 0 0 0 0 0	0 0 6 0 0	2.0 33.2 24.2 33.0 2.0 31.0 26.1	2 34 23 25 5 29 25	0 22 8 20 3 17 18	0 19 7 17 3 16	0 3 1 3 0 1 5	0 5 2 7 0 3 2	1 28 11 24 0 13 10	0 35 37 37 5 20 25	0 0 0 2 0 0	0 3 2 3 0 4 2
* * *	ANDERSON, JACK BRENTZ, JAKE BURROWS, THOMAS CANO, JOSELITO CISHEK, STEVE COVELLE, PAUL DUGGER, ROBERT FESTA, MATTHEW FURBUSH, CHARLIE	0-0 1-1 0-1 3-2 0-1 4-3 2-1 6-2	0.00 5.08 2.55 4.64 13.50 4.65 5.47 3.73	2 10 20 21 2 19 6 14 2	0 7 0 0 2 0 6 8	0 0 0 0 0 0	0 0 0 0 0 0	0 0 6 0 0 0	2.0 33.2 24.2 33.0 2.0 31.0 26.1 60.1	2 34 23 25 5 29 25 60	0 22 8 20 3 17 18 29	0 19 7 17 3 16 16 25	0 3 1 3 0 1 5	0 5 2 7 0 3 2 2	1 28 11 24 0 13 10	0 35 37 37 5 20 25 58	0 0 0 2 0 0 0 2	0 3 2 3 0 4 2 2
* * *	ANDERSON, JACK BRENTZ, JAKE BURROWS, THOMAS CANO, JOSELITO CISHEK, STEVE COVELLE, PAUL DUGGER, ROBERT FESTA, MATTHEW FURBUSH, CHARLIE GARCIA, DANNY	0-0 1-1 0-1 3-2 0-1 4-3 2-1 6-2 0-1	0.00 5.08 2.55 4.64 13.50 4.65 5.47 3.73 20.25 3.59	2 10 20 21 2 19 6 14 2	0 7 0 0 2 0 6 8 2 6	0 0 0 0 0 0 0	0 0 0 0 0 0 0	0 0 6 0 0 0 0	2.0 33.2 24.2 33.0 2.0 31.0 26.1 60.1 1.1 42.2	2 34 23 25 5 29 25 60 2	0 22 8 20 3 17 18 29 4	0 19 7 17 3 16 16 25 3	0 3 1 3 0 1 5 3 2	0 5 2 7 0 3 2 2	1 28 11 24 0 13 10 14 2	0 35 37 37 5 20 25 58 1	0 0 0 2 0 0 0 2 0 2	0 3 2 3 0 4 2 2 0
* * * *	Anderson, Jack Brentz, Jake Burrows, Thomas Cand, Joselito Cishek, Steve Covelle, Paul Dugger, Robert Festa, Matthew Furbush, Charlie Garcia, Danny Gohara, Luiz	0-0 1-1 0-1 3-2 0-1 4-3 2-1 6-2 0-1 6-2	0.00 5.08 2.55 4.64 13.50 4.65 5.47 3.73 20.25 3.59 1.76	2 10 20 21 2 19 6 14 2 12 3	0 7 0 0 2 0 6 8 2	0 0 0 0 0 0 0	0 0 0 0 0 0 0	0 0 6 0 0 0 0	2.0 33.2 24.2 33.0 2.0 31.0 26.1 60.1 1.1 42.2 15.1	2 34 23 25 5 29 25 60 2 40	0 22 8 20 3 17 18 29 4 18 5	0 19 7 17 3 16 16 25 3 17	0 3 1 3 0 1 5 3 2 4 1	0 5 2 7 0 3 2 2 1 1	1 28 11 24 0 13 10 14 2	0 35 37 37 5 20 25 58 1 23 21	0 0 0 2 0 0 0 2 0 2 0	0 3 2 3 0 4 2 2
* * * *	Anderson, Jack Brentz, Jake Burrows, Thomas Cano, Joselito Cishek, Steve Covelle, Paul Dugger, Robert Festa, Matthew Furbush, Charlie Garcia, Danny Goria, Danny Gorgas, Marvin	0-0 1-1 0-1 3-2 0-1 4-3 2-1 6-2 0-1 6-2 2-0 1-1	0.00 5.08 2.55 4.64 13.50 4.65 5.47 3.73 20.25 3.59 1.76 2.33	2 10 20 21 2 19 6 14 2 12 3	0 7 0 0 2 0 6 8 2 6 3 0	0 0 0 0 0 0 0 0	0 0 0 0 0 0 0 0 0	0 6 0 0 0 0 0 0 0 0 5	2.0 33.2 24.2 33.0 2.0 31.0 26.1 60.1 1.1 42.2 15.1 27.0	2 34 23 25 5 29 25 60 2 40 13	0 22 8 20 3 17 18 29 4 18 5 7	0 19 7 17 3 16 16 25 3 17 3 7	0 3 1 3 0 1 5 3 2 4 1 2	0 5 2 7 0 3 2 2 1 1 0 0	1 28 11 24 0 13 10 14 2 9 3 10	0 35 37 37 5 20 25 58 1 23 21 29	0 0 0 2 0 0 0 2 0 2 0 0	0 3 2 3 0 4 2 2 0 0 1
* * *	ANDERSON, JACK BRENTZ, JAKE BURROWS, THOMAS CANO, JOSELITO CISHEK, STEVE COVELLE, PAUL DUGGER, ROBERT FESTA, MATTHEW FURBUSH, CHARLIE GARCIA, DANNY GOHARA, LUIZ GORGAS, MARVIN HERNANDEZ, FELIX	0-0 1-1 0-1 3-2 0-1 4-3 2-1 6-2 0-1 6-2 2-0 1-1 0-0	0.00 5.08 2.55 4.64 13.50 4.65 5.47 3.73 20.25 3.59 1.76 2.33 7.36	2 10 20 21 2 19 6 14 2 12 3 19	0 7 0 0 2 0 6 8 2 6 3 0	0 0 0 0 0 0 0 0 0	0 0 0 0 0 0 0 0 0	0 0 6 0 0 0 0 0 0 0 0	2.0 33.2 24.2 33.0 2.0 31.0 26.1 60.1 1.1 42.2 15.1 27.0 3.2	2 34 23 25 5 29 25 60 2 40 13 13	0 22 8 20 3 17 18 29 4 18 5 7	0 19 7 17 3 16 16 25 3 17 3 7	0 3 1 3 0 1 5 3 2 4 1 2 0	0 5 2 7 0 3 2 2 1 1 0 0	1 28 11 24 0 13 10 14 2 9 3 10 2	0 35 37 37 5 20 25 58 1 23 21 29 6	0 0 0 2 0 0 0 2 0 2 0 0	0 3 2 3 0 4 2 2 0 0 1 0
* * *	Anderson, Jack Brentz, Jake Burrows, Thomas Cand, Joselto Cishek, Steve Covelle, Paul Dugger, Robert Festa, Matthew Furbush, Charlie Garcia, Danny Gohara, Luiz Gorgas, Marvin Hernandez, Felix Koval, Michael	0-0 1-1 0-1 3-2 0-1 4-3 2-1 6-2 0-1 6-2 2-0 1-1 0-0 3-2	0.00 5.08 2.55 4.64 13.50 4.65 5.47 3.73 20.25 3.59 1.76 2.33 7.36 2.29	2 10 20 21 2 19 6 14 2 12 3 19 1	0 7 0 0 2 0 6 8 2 6 3 0	0 0 0 0 0 0 0 0 0	0 0 0 0 0 0 0 0 0 0	0 0 6 0 0 0 0 0 0 0 0 5 0	2.0 33.2 24.2 33.0 2.0 31.0 26.1 60.1 1.1 42.2 15.1 27.0 3.2 35.1	2 34 23 25 5 29 25 60 2 40 13 13 6 37	0 22 8 20 3 17 18 29 4 18 5 7 3 13	0 19 7 17 3 16 16 25 3 17 3 7	0 3 1 3 0 1 5 3 2 4 1 2 0 0	0 5 2 7 0 3 2 2 1 1 0 0 0	1 28 11 24 0 13 10 14 2 9 3 10 2	0 35 37 37 5 20 25 58 1 23 21 29 6 25	0 0 0 2 0 0 0 2 0 2 0 0	0 3 2 3 0 4 2 2 0 0 1 0 4
* * *	Anderson, Jack Brentz, Jake Burrows, Thomas Cano, Joselito Cishek, Steve Covelle, Paul Dugger, Robert Festa, Matthew Furbush, Charlie Garcia, Danny Gohara, Luiz Gorgas, Marvin Hernandez, Felix Koyal, Michael McClain, Reggie	0-0 1-1 0-1 3-2 0-1 4-3 2-1 6-2 0-1 6-2 2-0 1-1 0-0 3-2 3-3	0.00 5.08 2.55 4.64 13.50 4.65 5.47 3.73 20.25 3.59 1.76 2.33 7.36 2.29 4.47	2 10 20 21 2 19 6 14 2 12 3 19 1 24	0 7 0 0 2 0 6 8 2 6 3 0 1	0 0 0 0 0 0 0 0 0 0	0 0 0 0 0 0 0 0 0 0	0 0 6 0 0 0 0 0 0 0 5 0	2.0 33.2 24.2 33.0 2.0 31.0 26.1 60.1 1.1 42.2 15.1 27.0 3.2 35.1 48.1	2 34 23 25 5 29 25 60 2 40 13 13 6 37	0 22 8 20 3 17 18 29 4 18 5 7 3 13	0 19 7 17 3 16 16 25 3 17 3 7	0 3 1 3 0 1 5 3 2 4 1 2 0 0 5	0 5 2 7 0 3 2 2 1 1 0 0 0 2 2	1 28 11 24 0 13 10 14 2 9 3 10 2 10 5	0 35 37 37 5 20 25 58 1 23 21 29 6 25 55	0 0 0 2 0 0 0 2 0 2 0 0 0	0 3 2 3 0 4 2 2 0 0 1 0 4 3
<u>P</u> * * * * * * * *	ANDERSON, JACK BRENTZ, JAKE BURROWS, THOMAS CANO, JOSELITO CISHEK, STEVE COVELLE, PAUL DUGGER, ROBERT FESTA, MATTHEW FURBUSH, CHARLIE GARCIA, DANNY GOHARA, LUIZ GORGAS, MARVIN HERNANDEZ, FELIX KOVAL, MICHAEL MCCLAIN, REGGIE MEDINA, JEFFESON	0-0 1-1 0-1 3-2 0-1 4-3 2-1 6-2 0-1 6-2 2-0 1-1 0-0 3-2 3-3 1-0	0.00 5.08 2.55 4.64 13.50 4.65 5.47 3.73 20.25 3.59 1.76 2.33 7.36 2.29 4.47 4.17	2 10 20 21 2 19 6 14 2 12 3 19 1 24 13	0 7 0 0 2 0 6 8 2 6 3 0 1 0 7	0 0 0 0 0 0 0 0 0 0	0 0 0 0 0 0 0 0 0 0 0	0 0 6 0 0 0 0 0 0 0 5 0 2	2.0 33.2 24.2 33.0 2.0 31.0 26.1 60.1 1.1 42.2 15.1 27.0 3.2 35.1 48.1 36.2	2 34 23 25 5 29 25 60 2 40 13 13 6 37 45 38	0 22 8 20 3 17 18 29 4 18 5 7 3 13 24	0 19 7 17 3 16 16 25 3 17 3 7 3 9 24	0 3 1 3 0 1 5 3 2 4 1 2 0 0 5 3	0 5 2 7 0 3 2 2 1 1 0 0 0 2 2 3	1 28 11 24 0 13 10 14 2 9 3 10 2 10 5	0 35 37 5 20 25 58 1 23 21 29 6 25 55 27	0 0 0 2 0 0 0 2 0 0 0 2 0 0 0	0 3 2 3 0 4 2 2 0 0 1 0 4 3 6
* * * *	Anderson, Jack Brentz, Jake Burrows, Thomas Cano, Joselito Cishek, Steve Covelle, Paul Dugger, Robert Festa, Matthew Furbush, Charlie Garcia, Danny Gohara, Luiz Gorgas, Marvin Hernandez, Felix Koval, Michael McClain, Jeffeson Miley, Wade	0-0 1-1 0-1 3-2 0-1 4-3 2-1 6-2 0-1 6-2 2-0 1-1 0-0 3-2 3-3 1-0 0-0	0.00 5.08 2.55 4.64 13.50 4.65 5.47 3.73 20.25 3.59 1.76 2.33 7.36 2.29 4.47 4.17 0.00	2 10 20 21 2 19 6 14 2 12 3 19 1 24 13 13	0 7 0 0 2 0 6 8 2 6 3 0 1 0 7 2	0 0 0 0 0 0 0 0 0 0	0 0 0 0 0 0 0 0 0 0 0 0	0 0 6 0 0 0 0 0 0 5 0 2	2.0 33.2 24.2 33.0 2.0 31.0 26.1 60.1 1.1 42.2 15.1 27.0 3.2 35.1 48.1 36.2 4.0	2 34 23 25 5 29 25 60 2 40 13 13 6 37 45 38	0 22 8 20 3 17 18 29 4 18 5 7 3 13 24 19 0	0 19 7 17 3 16 16 25 3 17 3 7 3 9 24 17 0	0 3 1 3 0 1 5 3 2 4 1 2 0 0 5 3	0 5 2 7 0 3 2 2 1 1 0 0 0 2 2 3	1 28 11 24 0 13 10 14 2 9 3 10 2 10 5	0 35 37 5 20 25 58 1 23 21 29 6 25 55 27	0 0 0 2 0 0 0 2 0 0 0 0 0 0 0 0 0 0 0	0 3 2 3 0 4 2 2 0 0 1 0 4 3 6 0
* * * * *	Anderson, Jack Brentz, Jake Burrows, Thomas Cano, Joselito Cishek, Steve Covelle, Paul Dugger, Robert Festa, Matthew Furbush, Charlie Garcia, Danny Gohara, Luiz Gorgas, Marvin Hernandez, Felix Koval, Michael McClain, Reggie Medina, Jeffeson Miley, Wade Milley, Wade Miller, Brandon	0-0 1-1 0-1 3-2 0-1 4-3 2-1 6-2 0-1 6-2 2-0 1-1 0-0 3-2 3-3 1-0 0-0 4-2	0.00 5.08 2.55 4.64 13.50 4.65 5.47 3.73 20.25 3.59 1.76 2.33 7.36 2.29 4.47 4.17 0.00 2.72	2 10 20 21 2 19 6 14 2 12 3 19 1 24 13 13 14	0 7 0 2 0 6 8 2 6 3 0 1 0 7 2 1 1 1 1 1 1	0 0 0 0 0 0 0 0 0 0	0 0 0 0 0 0 0 0 0 0 0 0	0 0 6 0 0 0 0 0 0 0 0 5 0 0 0 0 0 0 0 0	2.0 33.2 24.2 33.0 2.0 31.0 26.1 60.1 1.1 42.2 15.1 27.0 3.2 35.1 48.1 36.2 4.0 56.1	2 34 23 25 5 29 25 60 2 40 13 13 6 37 45 38 0 47	0 22 8 20 3 17 18 29 4 18 5 7 3 13 24 19 0 18	0 19 7 17 3 16 16 25 3 17 3 7 3 9 24 17 0 17	0 3 1 3 0 1 5 3 2 4 1 2 0 0 5 3 0 3 0 3 0 0 3 0 0 0 0 0 0 0 0 0	0 5 2 7 0 3 2 2 1 1 0 0 0 2 2 2 3 3 0 4 4 4 4 4 4 4 4 4 4 4 4 4 4 4 4 4	1 28 11 24 0 13 10 14 2 9 3 10 2 10 5 10 7	0 35 37 37 5 20 25 58 1 23 21 29 6 25 55 27 7 51	0 0 0 2 0 0 0 2 0 0 0 0 0 0 0 0 0 0	0 3 2 3 0 4 2 2 0 0 1 0 4 3 6 0 3
<u>P</u> * * * * * * * * * * * * * * * * * * *	ANDERSON, JACK BRENTZ, JAKE BURROWS, THOMAS CANO, JOSELITO CISHEK, STEVE COVELLE, PAUL DUGGER, ROBERT FESTA, MATTHEW FURBUSH, CHARLIE GARCIA, DANNY GOHARA, LUIZ GORGAS, MARVIN HERNANDEZ, FELIX KOVAL, MICHAEL MCCLAIN, REGGIE MEDINA, JEFFESON MILLEY, WADE MILLEY, WADE MILLER, BRANDON MOYER, DILLON	0-0 1-1 0-1 3-2 0-1 4-3 2-1 6-2 0-1 6-2 2-0 1-1 0-0 3-2 3-3 1-0 0-0 4-2 0-1	0.00 5.08 2.55 4.64 13.50 4.65 5.47 3.73 20.25 3.59 1.76 2.33 7.36 2.29 4.47 4.17 0.00 2.72 4.63	2 10 20 21 2 19 6 14 2 12 3 19 1 24 13 13 14 8	0 7 0 0 2 0 6 8 2 6 3 0 1 0 7 2 1 1 3	0 0 0 0 0 0 0 0 0 0	0 0 0 0 0 0 0 0 0 0 0 0 0 0 0 0 0 0 0	0 0 6 0 0 0 0 0 0 0 0 0 0 0 0 0 0 0 0 0	2.0 33.2 24.2 33.0 2.0 31.0 26.1 60.1 1.1 42.2 15.1 27.0 3.2 35.1 48.1 36.2 4.0 56.1 11.2	2 34 23 25 5 29 25 60 2 40 13 13 6 37 45 38 0 47	0 22 8 20 3 17 18 29 4 18 5 7 3 13 24 19 0 18	0 19 7 17 3 16 16 25 3 17 3 7 3 9 24 17 0 17 6	0 3 1 3 0 1 5 3 2 4 1 2 0 0 5 3 0 1 5 3 0 0 1 1 0 0 0 0 0 0 0 0 0 0 0 0 0 0 0	0 5 2 7 0 3 2 2 1 1 0 0 0 2 2 2 3 0 4 4 4 4 2 4 4 4 4 4 4 4 4 4 4 4 4 4 4	1 28 11 24 0 13 10 14 2 9 3 10 2 10 5 10 7 6	0 35 37 37 5 20 25 58 1 23 21 29 6 25 55 27 7 51 14	0 0 0 2 0 0 0 0 2 0 0 0 0 0 0 0 0 0 0 0	0 3 2 3 0 4 2 2 0 0 0 1 0 0 4 3 6 0 0 0 0 0 0 0 0 0 0 0 0 0 0 0 0 0 0
<u>P</u> * * * * * * * * * * * * * * * * * * *	ANDERSON, JACK BRENTZ, JAKE BURROWS, THOMAS CANO, JOSELITO CISHEK, STEVE COVELLE, PAUL DUGGER, ROBERT FESTA, MATTHEW FURBUSH, CHARLIE GARCIA, DANNY GOHARA, LIJIZ GORGAS, MARVIN HERNANDEZ, FELIX KOVAL, MICHAEL MCCLAIN, REGGIE MEDINA, JEFFESON MILEY, WADE MILLER, BRANDON MOYER, DILLON MOYER, DILLON MOYERS, STEVEN	0-0 1-1 0-1 3-2 0-1 4-3 2-1 6-2 0-1 6-2 2-0 1-1 0-0 3-2 3-3 1-0 0-0 4-2 0-1 0-0	0.00 5.08 2.55 4.64 13.50 4.65 5.47 3.73 20.25 3.59 1.76 2.33 7.36 2.29 4.47 4.17 0.00 2.72 4.63 0.00	2 10 20 21 21 19 6 14 2 12 3 19 1 24 13 13 14 24 18 18 18 18 18 18 18 18 18 18 18 18 18	0 7 0 2 0 6 8 2 6 3 0 1 0 7 2 1 1 3 0 0 0 0 0 0 0 0 0 0 0 0 0 0 0 0 0	0 0 0 0 0 0 0 0 0 0 0	0 0 0 0 0 0 0 0 0 0 0 0 0 0 0 0 0 0 0	0 0 6 0 0 0 0 0 0 0 0 0 0 0 0 0 0 0 0 0	2.0 33.2 24.2 33.0 2.0 31.0 26.1 60.1 1.1 42.2 15.1 27.0 3.2 35.1 48.1 36.2 4.0 56.1 11.2	2 34 23 25 5 29 25 60 2 40 13 13 6 37 45 38 0 47 16	0 22 8 20 3 17 18 29 4 18 5 7 3 13 24 19 0 18	0 19 7 17 3 16 16 25 3 17 3 9 24 17 0 17 6	0 3 1 3 0 1 5 3 2 4 1 2 0 0 5 3 0 3 0 0 0 0 0 0 0 0 0 0 0 0 0 0	0 5 2 7 0 3 2 2 1 1 0 0 0 0 2 2 2 3 3 0 4 4 2 0 0 4 2 0 0 0 0 0 0 0 0 0 0 0 0	1 28 11 24 0 13 10 14 2 9 3 10 2 10 5 10 0 7 6 0	0 35 37 37 5 20 25 58 1 23 21 29 6 25 55 27 7 51 14	0 0 0 2 0 0 0 0 2 0 0 0 0 0 0 0 0 0 0 0	0 3 2 3 0 4 2 2 0 0 0 1 0 4 3 6 6 0 0 0 0 0 0 0 0 0 0 0
<u>P</u> * * * * * * * * * * * * * * * * * * *	ANDERSON, JACK BRENTZ, JAKE BURROWS, THOMAS CANO, JOSELITO CISHEK, STEVE COVELLE, PAUL DUGGER, ROBERT FESTA, MATTHEW FURBUSH, CHARLIE GARCIA, DANNY GOHARA, LUIZ GORGAS, MARVIN HERNANDEZ, FELIX KOVAL, MICHAEL MCCLAIN, REGGIE MEDINA, JEFFESON MILEY, WADE MILEY, WADE MOYERS, STEVEN NEWSOME, LJAY	0-0 1-1 0-1 3-2 0-1 4-3 2-1 6-2 0-1 6-2 2-0 1-1 0-0 3-2 3-3 1-0 0-0 4-2 0-1 6-3	0.00 5.08 2.55 4.64 13.50 4.65 5.47 3.73 20.25 3.59 1.76 2.33 2.29 4.47 4.17 0.00 2.72 4.63 0.00 4.30	2 10 20 21 2 19 6 14 2 12 3 19 1 24 13 13 14 4 8 1	0 7 0 0 2 0 6 8 2 6 3 0 1 0 7 2 1 1 3 0 0 1 1 1 0 0 1 1 1 1 0 0 1 1 1 1	0 0 0 0 0 0 0 0 0 0 0 0 0 0 0 0 0 0 0	0 0 0 0 0 0 0 0 0 0 0 0 0 0 0 0 0 0 0	0 0 6 0 0 0 0 0 0 0 0 0 0 0 0 0 0 0 0 0	2.0 33.2 24.2 33.0 2.0 31.0 26.1 60.1 1.1 27.0 3.2 35.1 27.0 3.2 4.0 56.1 11.2 2.0 60.2	2 34 23 25 5 29 25 60 2 40 13 13 6 37 45 38 0 47 16 1	0 22 8 20 3 17 18 29 4 18 5 7 3 13 24 19 0 18 11 0 33	0 19 7 17 3 16 16 25 3 17 3 7 3 9 24 17 0 17 6 0 29	0 3 1 3 0 1 5 3 2 4 4 1 2 0 0 5 3 3 0 1 1 1 1 1 1 1 1 1 1 1 1 1 1 1 1 1	0 5 2 7 0 3 2 2 2 1 1 0 0 0 0 2 2 2 3 0 4 4 2 0 6 6 6 6 6 6 6 6 6 6 6 6 6 6 6 6 6 6	1 28 11 24 0 13 10 14 2 9 3 10 2 10 5 10 0 7 6 0 15	0 35 37 37 5 20 25 58 1 23 21 29 6 25 55 57 7 7 51 14 1 58	0 0 0 2 0 0 0 0 2 0 0 0 0 0 0 0 0 0 0 0	3 2 3 0 4 2 2 0 0 0 1 0 4 3 6 0 0 0 0
<u>P</u> * * * * * * * * * * * * * * * * * * *	Anderson, Jack Brentz, Jake Burrows, Thomas Cand, Joselto Cishek, Steve Covelle, Paul Dugger, Robert Festa, Matheu Festa, Danny Gohara, Luiz Gorgas, Marvin Hernandez, Felix Koval, Michael McClain, Reggie McLein, Brandon Milley, Wade Miller, Brandon Moyer, Dillon Moyers, Steven Newsome, Ljay Ratilef, Lane	0-0 1-1 0-1 3-2 0-1 4-3 2-1 6-2 0-1 6-2 2-0 1-1 0-0 3-2 3-3 1-0 0-0 4-2 0-1 0-0 6-3 2-1	0.00 5.08 2.55 4.64 13.50 4.65 5.47 3.73 20.25 3.59 1.76 2.33 7.36 2.29 4.47 0.00 2.72 4.63 0.00 4.30 6.23	2 10 20 21 2 19 6 14 2 12 3 19 1 24 13 13 14 8 14 2	0 77 0 0 2 0 6 8 2 6 3 0 1 1 0 7 2 1 1 3 0 0 1 1 1 0 0 1 1 1 0 0 1 1 1 1 0 0 1 1 1 1 0 0 0 1 1 1 0 0 0 1 1 0 0 0 1 1 0 0 0 1 1 0 0 0 1 1 0 0 0 0 1 1 0 0 0 0 1 0 0 1 0 0 0 0 0 1 0	0 0 0 0 0 0 0 0 0 0 0 0 0 0 0 0 0 0 0	0 0 0 0 0 0 0 0 0 0 0 0 0 0 0 0 0 0 0	0 0 6 0 0 0 0 0 0 0 0 0 0 0 0 0 0 0 0 0	2.0 33.2 24.2 33.0 2.0 31.0 26.1 60.1 1.1 27.0 3.2 35.1 48.1 36.2 4.0 56.1 11.2 2.0 30.1	2 34 23 25 5 29 25 60 2 40 13 13 6 37 45 38 0 47 16 1 5 36	0 22 8 20 3 17 18 29 4 18 5 7 3 13 24 19 0 18 11 0 33 25	0 19 7 17 3 16 16 25 3 17 3 7 3 9 24 17 0 17 6 0 29 21	0 3 1 3 0 1 5 3 2 4 4 1 2 0 0 5 3 0 1 1 1 1 1 1 1 1 1 1 1 1 1 1 1 1 1 1	0 5 2 7 0 3 2 2 1 1 0 0 0 2 2 3 0 4 4 2 0 6 6 4 6 6 6 6 6 6 6 6 6 6 6 6 6 6 6 6	1 28 11 24 0 13 10 14 2 9 3 10 5 10 0 7 6 0 15 15 10 10 10 10 10 10 10 10 10 10 10 10 10	0 35 37 37 5 20 25 58 1 23 21 29 6 25 55 27 7 51 14 1 58 46	0 0 0 2 0 0 0 0 2 0 0 0 0 0 0 0 0 0 0 0	0 3 2 3 0 4 2 2 0 0 0 1 0 4 3 6 0 0 0 0 0 0 0 0 0 0 0 0 0 0 0 0 0 0
<u>P</u> * * * * * * * * * * * * * * * * * * *	ANDERSON, JACK BRENTZ, JAKE BURROWS, THOMAS CANO, JOSELITO CISHEK, STEVE COVELLE, PAUL DUGGER, ROBERT FESTA, MATTHEW FURBUSH, CHARLIE GARCIA, DANNY GOHARA, LIJIZ GORGAS, MARVIN HERNANDEZ, FELIX KOVAL, MICHAEL MCCLAIN, REGGIE MEDINA, JEFFESON MILEY, WADE MILLER, BRANDON MOYER, DILLON MOYERS, STEVEN NEWSOME, LJAY RATLIFF, LANE RIVERA, MICHAEL	0-0 1-1 0-1 3-2 0-1 4-3 2-1 6-2 2-0 1-1 0-0 3-2 3-3 1-0 0-1 0-1 0-0 6-2 2-1 0-1	0.00 5.08 2.55 4.64 4.65 5.47 3.73 20.25 3.59 4.67 2.33 7.36 2.29 4.47 4.17 0.00 2.72 4.63 0.00 4.30 4.50 4.50 4.50 6.23 1.50 4.50 6.23 1.50 6.23 1.50 6.23 1.50 6.23 1.50 6.23 1.50 6.23 1.50 6.23 1.50 6.23 1.50 6.23 1.50 6.23 1.50 6.23 1.50 6.23 1.50 6.23 6.23 6.23 6.23 6.23 6.23 6.23 6.23	2 10 20 20 21 19 6 6 144 2 2 122 3 3 19 1 144 8 8 1 1 144 2 21 2 2 1 2 2 1 2 2 1 2 2 1 2 2 1 2 2 1 2 2 1 2 2 1 2 2 1 2 2 1 2 1 2 2 1 2 2 1 2 1 2 1 2 2 1 2 2 1 2 1 2 2 1 2 2 1 2 1 2 2 1 2 2 1 2 1 2 2 2 1 2 2 2 1 2	0 7 7 0 0 0 0 2 2 0 0 0 6 6 8 8 2 2 6 6 3 3 0 0 7 7 7 2 1 1 1 3 3 0 0 0 1 1 1 1 0 0 0 0 0 0 0 0	0 0 0 0 0 0 0 0 0 0 0 0 0 0 0 0 0 0 0	0 0 0 0 0 0 0 0 0 0 0 0 0 0 0 0 0 0 0	0 0 6 0 0 0 0 0 0 0 0 0 0 0 0 0 0 0 0 0	2.0 33.2 24.2 33.0 2.0 31.0 26.1 60.1 1.1 42.2 15.1 27.0 3.2 35.1 48.1 36.2 4.0 60.2 30.1 60.2	2 34 23 25 5 29 25 60 2 40 13 13 13 37 45 38 0 47 16 1 59 40 47	0 22 8 20 3 17 18 29 4 18 5 7 3 13 24 19 0 18 11 0 33 25 1	0 19 7 17 3 16 16 25 3 17 3 7 3 9 24 17 0 17 6 0 29 21 1	0 3 1 3 0 1 5 3 2 4 4 1 2 0 0 5 3 3 0 1 1 1 0 1 1 0 1 1 0 1 1 1 0 1 1 1 1	0 5 2 7 0 3 2 2 1 1 1 0 0 0 2 2 3 3 0 4 4 2 0 6 4 4 2 0 6 4 4 2 0 6 6 4 4 4 2 0 6 6 4 4 4 4 2 0 6 6 6 6 4 4 4 4 4 4 4 6 6 6 6 6 6 4 4 4 4 4 4 4 4 4 6 6 6 6 6 6 6 4 4 4 4 4 6 6 6 6 6 6 6 6 6 6 6 6 6 7 6 7	1 28 11 24 0 13 10 14 2 9 3 10 2 10 5 10 0 7 6 0 0 15 15 10 10 10 10 10 10 10 10 10 10 10 10 10	0 35 37 37 5 20 25 58 1 23 21 29 6 25 55 27 7 5 51 41 1 1 5 8 8 8 8 8 8 8 8 8 8 8 8 8 8 8 8	0 0 0 2 0 0 0 0 2 0 0 0 0 0 0 0 0 0 0 0	3 2 3 0 4 2 2 0 0 1 1 0 0 4 4 3 6 0 0 3 0 0 0 2 0
* * * * * *	ANDERSON, JACK BRENTZ, JAKE BURROWS, THOMAS CANO, JOSELITO CISHEK, STEVE COVELLE, PAUL DUGGER, ROBERT FESTA, MATTHEW FURBUSH, CHARLIE GARCIA, DANNY GOHARA, LUIZ GORGAS, MARVIN HERNANDEZ, FELIX KOVAL, MICHAEL MCCLAIN, REGGIE MEDINA, JEFFESON MILEY, WADE MILLER, BRANDON MOYER, DILLON MOYERS, STEVEN NEWSOME, LJAY RATLIFF, LANE RIVERA, MICHAEL STEPHENS, BRANDON	0-0 1-1 0-1 3-2 0-1 4-3 2-1 6-2 2-0 1-1 0-0 3-2 3-3 1-0 0-0 6-3 2-1 0-0 0-0	0.00 5.08 2.55 4.64 13.50 4.65 5.47 3.73 7.36 20.25 2.29 4.47 4.17 0.00 2.72 2.29 4.43 4.63 0.00 4.63 0.00 6.23 5.40 5.40 6.23 6.23 6.24 6.24 6.24 6.24 6.24 6.24 6.24 6.24	2 10 200 21 2 19 6 6 14 4 2 12 3 3 13 13 14 4 8 8 1 1 14 4 21 2 2 2	0 7 7 0 0 0 0 0 0 0 0 0 0 0 0 0 0 0 0 0	0 0 0 0 0 0 0 0 0 0 0 0 0 0 0 0 0 0 0	0 0 0 0 0 0 0 0 0 0 0 0 0 0 0 0 0 0 0	0 0 6 0 0 0 0 0 0 0 0 0 0 0 0 0 0 0 0 0	2.0 33.2 24.2 33.0 2.0 31.0 26.1 1.1 42.2 15.1 3.2 35.1 48.1 36.2 4.0 56.1 11.2 2.0 60.2 30.1 60.2	2 34 23 25 5 29 25 60 2 40 13 13 6 37 45 38 0 47 16 15 59 36 40 59 40 47 45 45 45 45 45 45 46 46 47 47 47 47 47 47 47 47 47 47 47 47 47	0 22 8 20 3 17 18 29 4 4 18 5 7 3 3 3 24 19 0 3 3 13 22 15 15 15 16 16 17 18 18 18 18 18 18 18 18 18 18 18 18 18	0 19 7 17 3 16 25 3 17 3 7 3 9 24 17 0 17 6 0 29 21 1	0 3 1 3 0 1 5 3 2 4 4 1 2 0 0 5 3 0 1 1 1 1 1 1 0 0 1 1 1 0 0 0 1 1 1 0	0 5 2 7 0 3 2 2 1 1 0 0 0 0 2 2 2 3 0 6 4 4 1 1 1 1 1 1 1 1 1 1 1 1 1 1 1 1 1	1 28 11 24 0 0 13 10 14 2 9 3 3 10 2 10 5 10 0 7 6 0 0 15 15 15 15 15 15 15 15 15 15 15 15 15	0 35 37 37 5 20 25 58 1 23 21 29 6 25 55 27 7 5 51 4 1 1 1 5 8 8 8 8 8 8 8 8 8 8 8 8 8 8 8 8	0 0 0 2 0 0 0 0 2 0 0 0 0 0 0 0 0 0 0 0	0 3 2 3 0 4 2 2 0 0 0 1 0 0 4 3 6 0 0 0 0 0 0 0 0 0 0 0 0 0 0 0 0 0 0
* * * * * * * * * * * * * * * * * * * *	Anderson, Jack Brentz, Jake Burrows, Thomas Cano, Joselito Cishek, Steve Covelle, Paul Dugger, Robert Festa, Matthew Furbush, Charlie Garcia, Danny Gohara, Liuiz Gorgas, Marvin Hernandez, Felix Koval, Michael McClain, Reggie Miller, Brandon Moyer, Dillon Moyers, Steven Newsome, Ljay Ratijer, Lane Rivera, Michael Stephens, Brandon Surrey, Eliot Stephens, Brandon Surrey, Elliot	0-0 1-1 0-1 3-2 0-1 4-3 2-1 6-2 2-0 0-1 1-1 0-0 4-2 0-1 0-0 6-3 2-1 0-0 0-0 1-2	0.00 5.08 2.55 4.64 4.64 13.50 4.65 5.47 3.73 20.25 2.29 1.76 2.33 7.36 2.29 4.47 4.17 0.00 2.72 4.63 6.23 1.50 1.50 1.50 1.50 1.50 1.50 1.50 1.50	2 10 200 21 2 19 6 14 2 2 12 24 13 3 13 1 1 14 8 8 1 1 14 21 2 2 22 22 22 22 22 22 22 22 22 22 22	0 7 7 7 0 0 0 0 0 0 0 0 0 0 0 0 0 0 0 0	0 0 0 0 0 0 0 0 0 0 0 0 0 0 0 0 0 0 0	0 0 0 0 0 0 0 0 0 0 0 0 0 0 0 0 0 0 0	0 0 6 0 0 0 0 0 0 0 0 0 0 0 0 0 0 0 0 0	2.0 33.2 24.2 20 31.0 26.1 1.1 42.2 15.1 23.5 48.1 35.1 48.1 11.2 20 60.2 30.1 6.0 60.2 30.1 60.3 31.0 60.1 60.1 60.1 60.1 60.1 60.1 60.1 6	2 34 23 4 25 5 5 29 25 60 2 40 47 45 38 30 47 16 1 59 36 4 4 5 31	0 22 8 20 3 17 18 29 4 18 5 7 7 3 13 24 19 0 0 18 11 0 0 3 3 13 2 19 19 19 19 19 19 19 19 19 19 19 19 19	0 19 7 7 17 3 16 16 25 3 3 7 3 7 3 9 24 17 0 0 17 6 0 29 21 1 2 2 2 3	0 3 1 3 0 1 5 3 2 4 1 2 0 0 0 5 3 1 1 0 0 1 1 1 0 0 1 1 0 0 0 1 0 0 0 0	0 5 2 7 0 3 2 2 1 1 0 0 0 0 2 2 2 3 0 6 4 4 1 1 1 1 1 3 0 6 4 4 1 1 1 1 1 1 3 1 3 1 3 1 1 1 1 3 1 3	1 28 11 24 0 13 10 14 2 9 3 3 10 2 10 5 10 0 7 6 0 0 15 13 3 13 10 10 10 10 10 10 10 10 10 10 10 10 10	0 35 37 37 5 20 25 58 1 23 21 29 6 25 55 57 7 51 14 1 58 46 2 2 2 3	0 0 0 2 0 0 0 0 2 0 0 0 0 0 0 0 0 0 0 0	0 3 2 3 0 4 4 2 2 0 0 0 1 0 4 3 6 0 0 0 0 0 0 0 0 0 0 0 0 0 0 0 0 0 0
* * * * * * * * * * * * * * * * * * * *	ANDERSON, JACK BRENTZ, JAKE BURROWS, THOMAS CANO, JOSELITO CISHEK, STEVE COVELLE, PAUL DUGGER, ROBERT FESTA, MATTHEW FURBUSH, CHARLIE GARCIA, DANNY GOHARA, LUIZ GORGAS, MARVIN HERNANDEZ, FELIX KOVAL, MICHAEL MCCLAIN, REGGIE MEDINA, JEFFESON MILEY, WADE MILLER, BRANDON MOYER, DILLON MOYERS, STEVEN NEWSOME, LJAY RATLIFF, LANE RIVERA, MICHAEL STEPHENS, BRANDON	0-0 1-1 0-1 3-2 0-1 4-3 2-1 6-2 0-1 6-2 2-0 1-1 0-0 0-3 3-2 3-3 1-0 0-0 6-3 2-1 0-0 0-1 0-1 0-1	0.00 5.08 2.55 4.64 13.50 4.65 5.47 3.73 7.36 20.25 2.29 4.47 4.17 0.00 2.72 2.29 4.43 4.63 0.00 4.63 0.00 6.23 5.40 5.40 6.23 6.23 6.24 6.24 6.24 6.24 6.24 6.24 6.24 6.24	2 10 200 21 2 19 6 14 2 2 12 24 13 3 13 1 1 14 8 8 1 1 14 21 2 2 22 22 22 22 22 22 22 22 22 22 22	0 7 7 0 0 0 0 0 0 0 0 0 0 0 0 0 0 0 0 0	0 0 0 0 0 0 0 0 0 0 0 0 0 0 0 0 0 0 0	0 0 0 0 0 0 0 0 0 0 0 0 0 0 0 0 0 0 0	0 0 0 0 0 0 0 0 0 0 0 0 0 0 0 0 0 0 0	2.0 33.2 24.2 33.0 2.0 31.0 26.1 1.1 42.2 15.1 3.2 35.1 48.1 36.2 4.0 56.1 11.2 2.0 60.2 30.1 60.2	2 34 23 25 5 29 25 60 2 40 13 13 6 37 45 38 0 47 16 15 59 36 40 59 40 47 45 45 45 45 45 45 46 46 47 47 47 47 47 47 47 47 47 47 47 47 47	0 22 8 20 3 17 18 29 4 4 18 5 7 3 3 3 24 19 0 3 3 13 22 15 15 15 16 16 17 18 18 18 18 18 18 18 18 18 18 18 18 18	0 19 7 17 3 16 25 3 17 3 7 3 9 24 17 0 17 6 0 29 21 1	0 3 1 3 0 1 5 3 2 4 4 1 2 0 0 0 5 3 3 1 1 1 1 0 0 1 1 1 0 0 0 1 1 1 0 0 0 0	0 5 2 7 0 3 2 2 1 1 0 0 0 0 2 2 3 0 4 4 1 1 1 1 3 1 3 1 1 1 1 1 1 1 1 1 1 1	1 28 11 24 0 0 13 10 14 2 9 3 3 10 2 10 5 10 0 7 6 0 0 15 15 15 15 15 15 15 15 15 15 15 15 15	0 35 37 37 5 20 25 58 1 23 21 29 6 25 55 57 7 51 14 1 58 46 2 2 2 3 6 2 5 5 5 5 5 5 5 5 5 5 5 5 5 5 5 5 5 5	0 0 0 2 0 0 0 0 2 0 0 0 0 0 0 0 0 0 0 0	0 3 2 3 0 4 2 2 0 0 0 1 0 4 3 6 0 0 0 0 0 0 0 0 0 0 0 0 0 0 0 0 0 0
* * * * * * * * * * * * * * * * * * * *	ANDERSON, JACK BRENTZ, JAKE BURROWS, THOMAS CANO, JOSELITO CISHEK, STEVE COVELLE, PAUL DUGGER, ROBERT FESTA, MATTHEW FURBUSH, CHARLIE GARCIA, DANNY GOHARA, LUIZ GORGAS, MARVIN HERNANDEZ, FELIX KOVAL, MICHAEL MCCLAIN, REGGIE MCLAIN, REGGIE MILLEY, WADE MILLEY, WADE MILLEY, WADE MILLEY, BRANDON MOYER, DILLON MOYERS, STEVEN NEWSOME, LJAY RATLIFF, LANE RIVERA, MICHAEL STEPHENS, BRANDON SURREY, ELLIOT VIEHOFF, TIM VINCENT, NICK	0-0 1-1 0-1 3-2 0-1 4-3 2-1 6-2 2-0 0-1 1-1 0-0 4-2 0-1 0-0 6-3 2-1 0-0 0-0 1-2	0.00 5.08 2.55 4.64 4.64 13.50 4.65 5.47 3.73 20.25 2.29 1.76 2.33 7.36 2.29 4.47 4.17 0.00 2.72 4.63 6.23 1.50 1.50 1.50 1.50 1.50 1.50 1.50 1.50	2 10 200 21 21 2 19 6 6 14 2 2 12 2 3 19 1 1 1 14 4 8 1 1 1 14 4 21 2 2 22 22 1 1	0 7 7 7 0 0 0 0 0 0 0 0 0 0 0 0 0 0 0 0	0 0 0 0 0 0 0 0 0 0 0 0 0 0 0 0 0 0 0	0 0 0 0 0 0 0 0 0 0 0 0 0 0 0 0 0 0 0	0 0 6 0 0 0 0 0 0 0 0 0 0 0 0 0 0 0 0 0	2.0 33.2 24.2 20 31.0 26.1 1.1 42.2 15.1 23.5 48.1 35.1 48.1 11.2 20 60.2 30.1 6.0 60.2 30.1 60.3 31.0 60.1 60.1 60.1 60.1 60.1 60.1 60.1 6	2 34 23 4 25 5 5 29 25 60 2 40 47 45 38 30 47 16 1 59 36 4 4 5 31	0 22 8 20 3 17 18 29 4 18 5 7 7 3 13 24 19 0 0 18 11 0 0 3 3 13 2 19 19 19 19 19 19 19 19 19 19 19 19 19	0 19 7 7 17 3 16 16 25 3 3 7 3 7 3 9 24 17 0 0 17 6 0 29 21 1 2 2 2 3	0 3 1 3 0 1 5 3 2 4 1 2 0 0 0 5 3 1 1 0 0 1 1 1 0 0 1 1 0 0 0 1 0 0 0 0	0 5 2 7 0 3 2 2 1 1 0 0 0 0 2 2 2 3 0 6 4 4 1 1 1 1 1 3 0 6 4 4 1 1 1 1 1 1 3 1 3 1 3 1 1 1 1 3 1 3	1 28 11 24 0 13 10 14 2 9 3 3 10 2 10 5 10 0 7 6 0 0 15 13 3 13 10 10 10 10 10 10 10 10 10 10 10 10 10	0 35 37 37 5 20 25 58 1 23 21 29 6 25 55 57 7 51 14 1 58 46 2 2 2 3	0 0 0 2 0 0 0 0 2 0 0 0 0 0 0 0 0 0 0 0	0 3 2 3 0 4 4 2 2 0 0 0 1 0 4 3 6 0 0 0 0 0 0 0 0 0 0 0 0 0 0 0 0 0 0

KEY: \* - LEFTHANDED HITTER/PITCHER, # - SWITCH HITTER

## **GOLD GLOVE LEGACY**

**Kyle Seager** won the American League Gold Glove at 3B in 2014, the Mariners first Gold Glove since Franklin Gutierrez and Ichiro in 2010. The two outfield awards in 2010 marked the 11th time in club history the Mariners had multiple Gold Glove winners, and the fourth time to win two of the three OF awards, joining Jay Buhner and Ken Griffey Jr. in 1996 and Ichiro and Mike Cameron in 2001 and 2003.

The Mariners had at least one player win a Gold Glove winner in 24 consecutive seasons from 1987-2010. The streak started in 1987 when pitcher Mark Langston became the first Mariner ever to win a Gold Glove. Since 1998, the Mariners have captured 24 Gold Gloves (Ichiro - 10, Boone - 3, Olerud - 3, Griffey Jr. - 2, Cameron - 2, Beltre - 2, Gutierrez - 1, Seager - 1).

# **EVERETT PLAYOFF STATISTICS**

						VV-	-L KEUU	JKD: 3-	-2									
	BATTERS	AVG	G	AB	R	Н	2B	3B	HR	RBI	BB	S0	SB	CS	OE	BP .	SLG	Ε
	BRIGMAN, BRYSON	.400	5	20	4	8	1	0	0	4	2	4	1	1	.47	78	.450	0
	BRITO, KRISTIAN	.300	5	20	0	6	2	0	0	6	1	4	0	0	.33	33	.400	0
*	FILIA, ERIC	.438	5	16	1	7	2	0	0	4	4	1	2	0	.54	15	.563	0
	GREBECK, AUSTIN	.100	5	20	2	2	0	0	0	1	0	4	0	0	.10	00	.100	0
	GREER, DAVID	.000	3	9	1	0	0	0	0	0	1	6	0	0	.10	00	.000	0
	MORALES, JOHMBEYKER	.083	4	12	3	1	0	0	0	0	1	2	1	0	.15		.083	0
*	OJEDA, DIMAS	.273	3	11	2	3	0	0	0	0	0	2	0	0	.27	73	.273	0
	QUEVEDO, JOHAN	.316	5	19	3	6	1	0	0	0	0	2	0	1	.35	50	.368	0
*	THURMAN, NICK	.167	2	6	1	1	0	0	0	0	1	1	0	0	.37	75	.167	0
#	WALTON, DONNIE	.263	5	19	6	5	1	0	0	2	5	3	0	0	.41		.316	0
*	ZAMMARELLI, NICK	.118	5	17	2	2	1	0	0	5	3	5	0	0	.22		.176	1
_	TEAM TOTAL	.243	5	169	25	41	8	0	0	22	18	34	4	2	.32	25	.290	1
				_							_							
_	PITCHERS	W-L	ERA	G	GS	CG	SH0	SV	IP	Н	R	ER	HR	HB	BB	S0	BK	WP
	ANDERSON, JACK	0-0	0.00	1	0	0	0	0	0.2	0	0	0	0	0	0	0	0	0
*	BURROWS, THOMAS	0-0	6.75	1	0	0	0	0	1.1	2	1	1	0	0	0	0	0	1
*	CANO, JOSELITO	0-0	0.00	1	0	0	0	0	1.0	0	0	0	0	0	0	1	0	0
	COVELLE, PAUL	0-0	0.00	2	0	0	0	0	1.2	1	0	0	0	0	2	2	0	0
	DUGGER, ROBERT	0-0	0.00	1	0	0	0	0	3.0	1	0	0	0	0	- 1	3	0	0
	FESTA, MATTHEW	1-0	0.00	1	1	0	0	0	7.0	6	0	0	0	0	1	4	0	0
*	GARCIA, DANNY	0-1	4.50	1	1	0	0	0	6.0	4	3	3	3	0	2	7	0	0
	KOVAL, MICHAEL	0-0	0.00	1	0	0	0	0	1.0	0	0	0	0	0	0	0	0	0
	MCCLAIN, REGGIE	0-1	3.86	1	1	0	0	0	4.2	5	2	2	0	0	2	6	0	0
	MEDINA, JEFFESON	0-0	13.50	1	0	0	0	0	0.2	2	1	1	1	0	0	0	0	0
	MILLER, BRANDON	0-0	4.26	2	1	0	0	0	6.1	7	3	3	0	0	4	9	0	2
*	MOYERS, STEVEN	0-0	0.00	1	0	0	0	0	2.0	0	0	0	0	0	0	1	0	0
	NEWSOME, LJAY	1-0	1.50	1	1	0	0	0	6.0	5	1	1	0	0	0	6	0	0
*	RATLIFF, LANE	1-0	0.00	2	0	0	0	0	2.2	1	0	0	0	0	3	3	0	0
	TEAM TOTAL	3-2	2.25	5	5	0		0	44.0	34	11	11	4	0	15	42	0	3

KEY: \* - LEFTHANDED HITTER/PITCHER, # - SWITCH HITTER

GRAND SLAMS	AS A MARINER
Career Grand Slams	Single-Season Slams
12 Ken Griffey Jr.	5 Richie Sexson, 2006
9Jay Buhner	4 Edgar Martinez, 2000
Alvin Davis	3 Mike Blowers, 1993
Edgar Martinez	Mike Blowers, 1995
8 Richie Sexson	Alvin Davis, 1990
7Raul Ibañez	Ken Griffey Jr., 1991
Alex Rodriguez	Paul Sorrento, 1996
6 Mike Blowers	Alex Rodriguez, 1996
	Alex Rodriguez, 1999
	Richie Sexson, 2005

# **PEORIA MARINERS**

						W	-L RECO	)RD: 31·	-25								
	BATTERS	AVG	G	AB	R	Н	2B	3B	HR	RBI	BB	S0	SB	CS	OBP	SLG	Ε
*	ANDRADE, GREIFER	.341	26	82	17	28	2	3	3	16	5	17	2	2	.396	.549	7
*	BLANCO, DOMINIC	.286	5	7	0	2	1	0	0	0	1	1	0	0	.375	.429	0
	CAMACHO, JUAN	.338	39	133	19	45	8	0	2	12	5	14	1	2	.362	.444	8
	CAPRIATA, ALEXANDER	.281	18	57	9	16	3	0	0	1	2	6	6	1	.305	.333	2
*	CLEVENGER, STEVE	.250	2	4	0	1	1	0	0	0	1	0	0	0	.400	.500	
	GOLDSTEIN, JASON	.400	5	10	2	4	0	0	0	1	0	2	0	0	.400	.400	0
	GONZALEZ, IVAN	.194	29	67	11	13	2	2	0	6	9	25	3	3	.299	.284	8
	GUERRINI, RAY	.267	8	15	2	4	0	1	0	2	1	6	0	0	.389	.400	1
*	HALAMANDARIS, NICK	.105	13	38	2	4	0	0	0	2	3	9	0	0	.209	.105	0
#	HERNANDEZ, BRAYAN	.285	33	130	13	37	8	2	1	19	7	36	9	3	.324	.400	2
	JIMENEZ, ANTHONY	.312	53	186	30	58	11	5	1	22	12	43	14	6	.358	.441	4
	MORGAN, GARETH	.216	35	125	17	27	5	4	1	11	8	58	5	1	.261	.344	4
*	MOSES, DEAIRES	.300	22	50	11	15	2	0	0	1	8	20	8	2	.397	.340	4
	MOTA, ISMERLING	.150	22	60	4	9	3	0	0	2	2	13	0	0	.177	.200	2
*	OJEDA, DIMAS	.260	17	50	9	13	6	1	1	6	4	15	1	0	.333	.480	4
*	PENA, ISMAEL	.287	42	143	11	41	8	1	1	19	10	21	3	3	.329	.378	4
	PENA, ONIL	.209	35	110	15	23	4	2	2	13	12	39	1	2	.294	.336	7
	PEREZ, TAYLOR	.333	2	3	1	1	0	0	0	0	0	0	0	0	.333	.333	0
#		.239	34	109	16	26	7	2	1	9	13	31	22	3	.325	.367	9
*	RIVERA, JANSIEL	.244	14	45	8	11	2	1	0	3	9	17	2	1	.370	.333	3
*	RIZZO, JOE	.291	39	148	21	43	7	1	2	21	17	36	2	1	.355	.392	7
#	ROSA, JOSEPH	.305	43	154	17	47	7	5	2	23	9	26	12	7	.345	.455	11
	SUCRE, JESUS	.400	4	10	1	4	0	0	0	3	0	1	0	0	.400	.400	0
#	TORRES, CHRIS	.257	44	167	31	43	9	4	0	17	19	44	12	4	.337	.359	14
	UHL, RYAN	.136	10	22	4	3	1	0	1	4	4	7	1	0	.269	.318	0
_	VENTURINO, JOE	.167	7	12	3	2	0	0	0	1	1	2	0	0	.286	.167	1
	TEAM TOTAL	.268	56	1937	274	520	97	34	18	214	162	489	104	41	.329	.382	113

	PITCHERS	W-L	ERA	G	GS	CG	SHO	sv	IP	н	R	ER	HR	НВ	ВВ	SO	вк	WP
-	ANDERSON, JACK	3-1	1.89	16	0	0	0	6	19.0	19	10	4	0	2	6	18	0	3
	ANDRADE, GREIFER	1-0	0.00	1	0	0	0	0	1.0	1	0	0	0	0	0	0	0	0
*	CLANCY, MATT	0-0	0.00	1	1	0	0	0	1.0	0	0	0	0	0	0	1	0	0
	CLETO, RAMIRE	0-0	15.88	5	0	0	0	0	5.2	7	12	10	0	2	10	6	0	7
	COOK, RYAN	0-0	0.00	1	1	0	0	0	1.0	0	0	0	0	0	0	0	0	0
	DE PAULA, JUAN	1-2	3.07	11	7	0	0	0	41.0	41	18	14	2	0	11	53	0	7
	DUGGER, ROBERT	0-0	1.04	4	0	0	0	2	8.2	6	1	1	0	1	1	9	0	0
	ELLINGSON, DAVID	1-0	0.00	12	0	0	0	3	10.1	12	6	0	0	3	2	8	0	0
	gadea, kevin	1-1	2.95	5	2	0	0	1	18.1	15	7	6	1	0	3	23	0	1
	GUAIPE, MAYCKOL	0-0	4.50	3	3	0	0	0	4.0	6	2	2	0	0	- 1	4	0	0
	HAMMOND, TED	3-1	1.93	11	0	0	0	1	18.2	17	6	4	0	0	6	24	0	2
	HERNANDEZ, CARLOS	1-2	4.50	16	1	0	0	2	38.0	42	24	19	3	2	10	32	1	6
*	HORSTMAN, RYAN	0-0	27.00	1	0	0	0	0	0.1	1	1	1	0	0	3	0	0	0
*	HULTZEN, DANNY	0-0	4.50	2	2	0	0	0	2.0	3	. 1	. 1	0	0	_ 1	0	0	0
	INMAN, RYNE	2-3	3.47	13	12	0	0	1	62.1	73	39	24	5	2	20	52	0	6
	MOBLEY, CODY	0-0	13.50	1	1	0	0	0	1.1	4	2	2	0	1	1	0	0	0
_	MORLA, RAMON	0-0	0.00	3	0	0	0	0	4.0	1	0	0	0	0	0	8	0	0
^	MOYERS, STEVEN	2-2	4.57	14	4	0	0	1	41.1	46	26	21	2	2	12	29	0	3
	OROZCO, JIO	2-2	4.07	12	5 0	0	0	0	48.2	46 16	28	22 18	3	3	16 25	63 10	2	8 18
	PEELER, JOE	1-0	10.80	15	0	0	0		15.0		23	18	0	2			0	18
	PIERCE, ROHN PINEDA. RAFAEL	0-0 2-0	0.00	1	1	0	0	0	1.0 4.1	0	0	0	0	0	0	1 5	0	0
*	PISTORESE, JOE	0-0	0.00	ა 1	0	0	0	0	2.0	0	0	0	0	0	0	5 4	0	0
	RIDINGS, STEVEN	1-0	0.00	1	0	0	0	0	1.0	0	0	0	0	0	0	2	0	0
	RIVERA, MICHAEL	3-2	4.10	16	0	0	0	0	37.1	34	19	17	1	7	16	36	0	9
	SCRIBNER, EVAN	0-1	21.60	2	1	0	0	0	1.2	5	4	4	1	ó	0	3	0	0
	STEPHENS, BRANDON	0-0	0.00	1	0	0	0	0	1.0	1	0	0	0	0	0	2	0	0
*	SUAREZ, MICHAEL	4-0	3.22	7	5	0	0	1	36.1	42	17	13	2	0	9	35	0	1
	THOMPSON, DYLAN	0-1	5.79	3	1	0	0	Ó	4.2	6	3	3	ñ	0	4	6	0	ò
	VASQUEZ, PEDRO	2-2	2.22	5	4	0	0	0	28.1	24	7	7	1	0	5	22	0	4
*	WELLS, NICK	0-0	0.00	4	4	0	0	0	10.0	6	ó	ó	Ö	0	2	6	0	Ö
	ZABALA, ANEURYS	1-5	2.88	16	0	0	0	1	25.0	15	15	8	1	3	15	28	0	6
	ZYCH, TONY	0-0	0.00	1	1	0	0	0	1.0	0	1	Ö	0	0	1	0	0	0
	TEAM TOTAL	31-25	3.62	56	56	0	2	19	495.1	492	272	199	22	30	180	490	3	81

KEY: \* - LEFTHANDED HITTER/PITCHER, # - SWITCH HITTER

## NATIONAL BASEBALL HALL OF FAME

Research Assistance — The Hall of Fame Library & Archive houses in excess of 2.5 million print, photo and multimedia documents. The Hall of Fame is pleased to provide assistance in baseball research and members of the media are encouraged to utilize this valuable baseball resource when ever necessary, by calling the Public Relations department at (607) 547-0215, or the Library Reference desk at (607) 547-0330.

# PEORIA PLAYOFF STATISTICS

						W	-L RECC	IRD: 4-	-0									
	BATTERS	AVG	G	AB	R	Н	2B	3B	HR	RBI	BB	S0	SB	CS	OE	3P	SLG	<u>E</u>
	CAMACHO, JUAN	.167	3	12	0	2	1	0	0	1	0	0	0	0	.16	37	.250	0
	ANDRADE, GREIFER	.000	2	1	0	0	0	0	0	0	0	0	0	0	.00	)0	.000	0
	CAMACHO, JUAN	.200	4	15	2	3	0	0	0	1	1	2	0	0	.25	50	.200	1
*	CLEVENGER, STEVE	.417	4	12	1	5	1	0	0	2	1	0	0	0	.42	29	.500	0
*	HALAMANDARIS, NICK		1	0	0	0	0	0	0	0	0	0	0	0	1.00	)0		0
#	HERNANDEZ, BRAYAN	.143	4	14	1	2	0	1	0	2	0	5	0	0	.14	13	.286	0
	JIMENEZ, ANTHONY	.231	4	13	3	3	0	0	0	1	2	5	- 1	0	.3		.231	0
	MORGAN, GARETH	.231	4	13	2	3	1	0	0	6	2	7	- 1	1	.33	33	.308	0
*	MOSES, DEAIRES		1	0	0	0	0	0	0	0	0	0	0	0				0
*	PENA, ISMAEL	.222	3	9	2	2	1	0	0	0	1	1	0	1	.30	)0	.333	0
#	RENGIFO, LUIS	.200	2	5	0	1	1	0	0	2	0	2	0	1	.20	)0	.400	0
*	RIZZO, JOE	.154	4	13	3	2	0	0	0	1	4	2	0	0	.35	53	.154	0
#	ROSA, JOSEPH	.273	3	11	1	3	1	0	0	1	0	3	- 1	0	.27	73	.364	2
#	TORRES, CHRIS	.200	4	15	3	3	1	0	0	1	3	4	1	0	.33	33	.267	0
	UHL, RYAN	.200	3	5	1	1	0	0	1	2	1	3	0	0	.33		.800	0
	TEAM TOTAL	.222	4	126	19	28	6	1	1	19	15	34	4	3	.30	)6	.310	3
_	PITCHERS	W-L	ERA	G	GS	CG	SHO	SV	IP	Н	R	ER	HR	HB	BB	S0		WP
	ANDERSON, JACK	0-0	0.00	1	0	0	0	- 1	2.0	1	0	0	0	1	0	1	0	0
	ELLINGSON, DAVID	0-0	0.00	1	0	0	0	1	1.0	0	0	0	0	0	0	2	0	0
	GUAIPE, MAYCKOL	1-0	0.00	1	0	0	0	0	1.0	0	0	0	0	0	0	3	0	0
	HAMMOND, TED	0-0	0.00	1	1	0	0	0	4.0	1	0	0	0	0	1	5	0	0
	HERNANDEZ, CARLOS	1-0	0.00	2	0	0	0	0	6.0	4	0	0	0	0	1	4	0	0
	INMAN, RYNE	1-0	1.29	1	1	0	0	0	7.0	7	2	1	0	0	2	3	0	1
	RIVERA, MICHAEL	0-0	3.00	1	0	0	0	0	3.0	5	1	1	0	0	1	3	0	1
*	SUAREZ, MICHAEL	1-0	0.00	1	1	0	0	0	7.0	3	0	0	0	0	2	6	0	0
	THOMPSON, DYLAN	0-0	2.25	1	1	0	0	0	4.0	1	1	1	0	0	1	2	0	1
	ZABALA, ANEURYS	0-0	0.00	1	0	0	0	0	1.0	0	0	0	0	0	1	2	0	1
	TEAM TOTAL	4-0	0.75	4	4	0	1	2	36.0	22	4	3	0	1	9	31	0	4

## **ALL-TIME MINOR LEAGUE AFFILIATES**

**AAA:** Tacoma (1995-c), Calgary (1985-94), Salt Lake (1982-84),

Spokane (1979-81), San Jose (1978)

AA: Arkansas (2017-c), Jackson/West Tenn (2007-2016), San Antonio (2001-

06), New Haven (1999-2000), Orlando (1998), Memphis (1997), Port City (1995-96), Jacksonville (1991-94), Williamsport (1989-90), Burlington

(1988), Chattanooga (1983-87), Lynn (1980-82)

**A (advanced):** Modesto (2017-c), Bakersfield (2015-16), High Desert (2007-2014),

Inland Empire (2003-06), San Bernardino (1988-92, 2000-02), Lancaster (1996-2000), Riverside (1993-96), Salinas (1984-87), Bakersfield (1982),

San Jose (1979-80), Stockton (1978)

A: Clinton (2009-c), Wisconsin/Appleton (1993-2008), Peninsula (1990-92),

Wausau (1980-89), Alexandria (1979)

A (short season): Everett (1995-c), Bellingham (1977-94)

Rookie: Pulaski (2008-2014), Butte (1984)

Arizona League: Peoria (1993-c), Tempe\* (1988-92)

Academies: Dominican (1989-c), Venezuelan (2002-2015)

\* shared 1988 Arizona League team with Boston

1977 - Had working agreement with San Jose (Oakland A's affiliate)

## MINOR LEAGUE AFFILIATE LOGOS













# **DSL MARINERS**

	W-L RECORD: 48-23																	
	BATTERS	AVG	G	AB	R	Н	2B	3B	HR	RBI	BB	S0	SB	CS	01	3P	SLG	Е
	ALMONTE, ADALFI	.222	36	72	14	16	3	0	1	5	20	27	9	2	.4:	34	.306	1
*	BENOIT, LUIS	.136	18	44	10	6	1	0	0	6	12	10	5	0	.3	50	.159	1
	BRANCHE, STEVE	.137	24	51	3	7	1	0	0	2	2	24	1	1	.2:	28	.157	5
	CANO, JOSE	.167	25	54	6	9	2	0	0	3	9	20	0	0	.3	24	.204	2
*	CONTRERAS, DANNY	.240	65	217	40	52	14	2	0	29	40	54	11	3	.3	59	.323	8
	DOMINGUEZ, ANTHONY	.211	31	76	5	16	5	1	0	10	8	9	0	1	.29	99	.303	4
#	GAMBOA, MIGUEL	.261	40	111	21	29	3	3	1	18	23	27	3	1	.3	87	.369	8
	GREGORIO, OSMY	.227	46	172	26	39	5	3	1	10	24	30	6	7	.3	38	.308	11
	HELDER, EUGENE	.277	59	202	33	56	3	2	1	29	17	16	19	5	.34	49	.327	3
#	HERNANDEZ, BRAYAN	.278	31	133	30	37	6	2	5	15	10	23	12	2	.3	31	.466	0
#	JOSEPH, LUIS	.229	27	70	14	16	0	1	0	6	8	13	4	1	.30	04	.257	1
	MONTILLA, GEOANDRY	.297	55	175	37	52	11	2	4	19	30	36	8	7	.4	10	.451	3
	OCHOA, SEBASTIAN	.271	37	118	8	32	6	0	1	12	12	18	4	3	.3	51	.347	3
#	PEREZ, NOLAN	.197	36	117	17	23	4	1	2	14	12	32	4	3	.30	07	.299	7
*	RIVERA, JANSIEL	.198	32	96	12	19	1	3	1	12	20	27	4	4	.34	47	.302	1
*	ROSARIO, RONALD	.292	52	171	29	50	13	4	1	31	13	33	6	4	.3	35	.433	0
	SANDOVÁL, JOSE	.264	43	125	23	33	3	2	2	17	5	35	8	1	.3	16	.368	1
	SANTOS, DANIEL	.167	27	78	9	13	1	0	0	7	12	20	3	0	.2	86	.179	4
	VARGAS, CARLOS	.242	62	215	41	52	11	0	7	35	32	35	2	0	.34	44	.391	16
	TEAM TOTAL	.242	71 2	2297	378	557	93	26	27	280	309	489	109	45	.3	45	.341	97
	PITCHERS	W-L	ERA		GS	CG	SH0	SV	IP	Н	R	ER	HR	НВ	ВВ	S0	BK	WP
_	ACOSTA, GEOVANNY	0-0	1.86	7	0	0	0	2	9.2	7	4	2	0	1	5	5	0	3
_	ACOSTA, GEOVANNY BONILLA, FELIBERTO	0-0 5-1	1.86	7	0 14	0	0	2	9.2 54.1	7 49	4 29	2 23	0	1	5 35	5 26	0	3 17
_	ACOSTA, GEOVANNY BONILLA, FELIBERTO CANELA, JOSE	0-0 5-1 0-1	1.86 3.81 6.35	7 14 14	0 14 0	0 0 0	0 0 0	2 0 0	9.2 54.1 22.2	7 49 25	4 29 17	2 23 16	0 1 2	1 3 2	5 35 17	5 26 10	0 0 0	3 17 8
*	ACOSTA, GEOVANNY BONILLA, FELIBERTO CANELA, JOSE CRUZ, ARONNY	0-0 5-1 0-1 3-1	1.86 3.81 6.35 2.75	7 14 14 10	0 14 0 0	0 0 0 0	0 0 0 0	2 0 0 1	9.2 54.1 22.2 19.2	7 49 25 12	4 29 17 6	2 23 16 6	0 1 2 0	1 3 2 2	5 35 17 8	5 26 10 17	0 0 0 0	3 17 8 1
*	ACOSTA, GEOVANNY BONILLA, FELIBERTO CANELA, JOSE CRUZ, ARONNY CUENCA, SAUL	0-0 5-1 0-1 3-1 0-1	1.86 3.81 6.35 2.75 8.41	7 14 14 10 14	0 14 0 0	0 0 0 0	0 0 0 0	2 0 0 1	9.2 54.1 22.2 19.2 20.1	7 49 25 12 15	4 29 17 6 19	2 23 16 6 19	0 1 2 0 3	1 3 2 2 3	5 35 17 8 20	5 26 10 17 23	0 0 0 0	3 17 8 1 7
*	ACOSTA, GEOVANNY BONILLA, FELIBERTO CANELA, JOSE CRUZ, ARONNY CUENCA, SAUL DE LA CRUZ, ADONIS	0-0 5-1 0-1 3-1 0-1 5-0	1.86 3.81 6.35 2.75 8.41 1.39	7 14 14 10 14 18	0 14 0 0 0	0 0 0 0 0	0 0 0 0 0	2 0 0 1 0 7	9.2 54.1 22.2 19.2 20.1 45.1	7 49 25 12 15 33	4 29 17 6 19	2 23 16 6 19 7	0 1 2 0 3 0	1 3 2 2 3 2	5 35 17 8 20 13	5 26 10 17 23 38	0 0 0 0 0	3 17 8 1 7 3
*	ACOSTA, GEOVANNY BONILLA, FELIBERTO CANELA, JOSE CRUZ, ARONNY CUENCA, SAUL DE LA CRUZ, ADONIS DOMINGUEZ, ANTHONY	0-0 5-1 0-1 3-1 0-1 5-0 0-0	1.86 3.81 6.35 2.75 8.41 1.39 0.00	7 14 14 10 14 18 1	0 14 0 0 0 0	0 0 0 0 0	0 0 0 0 0	2 0 0 1 0 7 0	9.2 54.1 22.2 19.2 20.1 45.1 0.1	7 49 25 12 15 33 0	4 29 17 6 19 9	2 23 16 6 19 7 0	0 1 2 0 3 0	1 3 2 2 3 2 0	5 35 17 8 20 13 2	5 26 10 17 23 38 1	0 0 0 0 0	3 17 8 1 7 3 0
*	ACOSTA, GEOVANNY BONILLA, FELIBERTO CANELA, JOSE CRUZ, ARONNY CUENCA, SAUL DE LA CRUZ, ADONIS DOMINGUEZ, ANTHONY ENCARNACION, FRANK	0-0 5-1 0-1 3-1 0-1 5-0 0-0 4-3	1.86 3.81 6.35 2.75 8.41 1.39 0.00 2.37	7 14 14 10 14 18 1	0 14 0 0 0 0 0	0 0 0 0 0 0	0 0 0 0 0 0	2 0 0 1 0 7 0 4	9.2 54.1 22.2 19.2 20.1 45.1 0.1 57.0	7 49 25 12 15 33 0 34	4 29 17 6 19 9 0	2 23 16 6 19 7 0	0 1 2 0 3 0 0 2	1 3 2 2 3 2 0 1	5 35 17 8 20 13 2	5 26 10 17 23 38 1 51	0 0 0 0 0 0	3 17 8 1 7 3 0 2
*	ACOSTA, GEOVANNY BONILLA, FELIBERTO CANELA, JOSE CRUZ, ARONNY CUENCA, SAUL DE LA CRUZ, ADONIS DOMINGUEZ, ANTHONY ENCARNACION, FRANK ESPINAL, ERIK	0-0 5-1 0-1 3-1 0-1 5-0 0-0 4-3 2-1	1.86 3.81 6.35 2.75 8.41 1.39 0.00 2.37 2.22	7 14 14 10 14 18 1 17 16	0 14 0 0 0 0 0 0	0 0 0 0 0 0	0 0 0 0 0 0 0	2 0 0 1 0 7 0 4 1	9.2 54.1 22.2 19.2 20.1 45.1 0.1 57.0 24.1	7 49 25 12 15 33 0 34 20	4 29 17 6 19 9 0 17	2 23 16 6 19 7 0 15 6	0 1 2 0 3 0 0 2	1 3 2 2 3 2 0 1 2	5 35 17 8 20 13 2 27 10	5 26 10 17 23 38 1 51 22	0 0 0 0 0 0 0	3 17 8 1 7 3 0 2 7
*	ACOSTA, GEOVANNY BONILLA, FELIBERTO CANELA, JOSE CRUZ, ARONNY CUENCA, SAUL DE LA CRUZ, ADONIS DOMINGUEZ, ANTHONY ENCARNACION, FRANK ESPINAL, ERIK FORTUNATO, IVAN	0-0 5-1 0-1 3-1 0-1 5-0 0-0 4-3 2-1 0-0	1.86 3.81 6.35 2.75 8.41 1.39 0.00 2.37 2.22 11.37	7 14 14 10 14 18 1 17 16 3	0 14 0 0 0 0 0 0 0 0	0 0 0 0 0 0 0	0 0 0 0 0 0 0	2 0 0 1 0 7 0 4 1 0	9.2 54.1 22.2 19.2 20.1 45.1 0.1 57.0 24.1 6.1	7 49 25 12 15 33 0 34 20	4 29 17 6 19 9 0 17 7	2 23 16 6 19 7 0 15 6	0 1 2 0 3 0 0 2 1 1	1 3 2 2 3 2 0 1 2	5 35 17 8 20 13 2 27 10 6	5 26 10 17 23 38 1 51 22 7	0 0 0 0 0 0 0 0	3 17 8 1 7 3 0 2 7 0
*	ACOSTA, GEOVANNY BONILLA, FELIBERTO CANELA, JOSE CRUZ, ARONNY CUENCA, SAUL DE LA CRUZ, ADONIS DOMINGUEZ, ANTHONY ENCARNACION, FRANK ESPINAL, ERIK FORTUNATO, IVAN GUZMAN, CARLOS	0-0 5-1 0-1 3-1 0-1 5-0 0-0 4-3 2-1 0-0 3-0	1.86 3.81 6.35 2.75 8.41 1.39 0.00 2.37 2.22 11.37 4.42	7 14 14 10 14 18 1 17 16 3 16	0 14 0 0 0 0 0 0 3 0 0	0 0 0 0 0 0 0	0 0 0 0 0 0 0 0	2 0 0 1 0 7 0 4 1 0 0	9.2 54.1 22.2 19.2 20.1 45.1 0.1 57.0 24.1 6.1 18.1	7 49 25 12 15 33 0 34 20 10	4 29 17 6 19 9 0 17 7 11	2 23 16 6 19 7 0 15 6 8	0 1 2 0 3 0 0 2 1 1	1 3 2 2 3 2 0 1 2 0	5 35 17 8 20 13 2 27 10 6 21	5 26 10 17 23 38 1 51 22 7 22	0 0 0 0 0 0 0 0	3 17 8 1 7 3 0 2 7 0 7
*	ACOSTA, GEOVANNY BONILLA, FELIBERTO CANELA, JOSE CRUZ, ARONNY CUENCA, SAUL DE LA CRUZ, ADONIS DOMINGUEZ, ANTHONY ENCARNACION, FRANK ESPINAL, ERIK FORTUNATO, IVAN GUZMAN, CARLOS HERNANDEZ, ANJUL	0-0 5-1 0-1 3-1 0-1 5-0 0-0 4-3 2-1 0-0 3-0 4-1	1.86 3.81 6.35 2.75 8.41 1.39 0.00 2.37 2.22 11.37 4.42 1.37	7 14 14 10 14 18 1 17 16 3 16	0 14 0 0 0 0 0 0 0 3 0 0	0 0 0 0 0 0 0 0	0 0 0 0 0 0 0 0	2 0 0 1 0 7 0 4 1 0 0 4 1	9.2 54.1 22.2 19.2 20.1 45.1 0.1 57.0 24.1 6.1 18.1 59.0	7 49 25 12 15 33 0 34 20 10 14 38	4 29 17 6 19 9 0 17 7 11 10	2 23 16 6 19 7 0 15 6 8 9	0 1 2 0 3 0 0 2 1 1 0	1 3 2 2 3 2 0 1 2 0 1 5	5 35 17 8 20 13 2 27 10 6 21	5 26 10 17 23 38 1 51 22 7 22 49	0 0 0 0 0 0 0 0	3 17 8 1 7 3 0 2 7 0 7
*	ACOSTA, GEOVANNY BONILLA, FELIBERTO CANELA, JOSE CRUZ, ARONNY CUENCA, SAUL DE LA CRUZ, ADONIS DOMINGUEZ, ANTHONY ENCARNACION, FRANK ESPINAL, ERIK FORTUNATO, IVAN GUZMAN, CARLOS HERNANDEZ, ANJUL MARTINEZ, EDWIN	0-0 5-1 0-1 3-1 0-1 5-0 0-0 4-3 2-1 0-0 3-0 4-1 1-1	1.86 3.81 6.35 2.75 8.41 1.39 0.00 2.37 2.22 11.37 4.42 1.37 2.84	14 14 10 14 18 1 17 16 3 16 14	0 14 0 0 0 0 0 0 0 3 0 0 1 5 0	0 0 0 0 0 0 0 0	0 0 0 0 0 0 0 0 0	2 0 0 1 0 7 0 4 1 0 0 4 1	9.2 54.1 22.2 19.2 20.1 45.1 0.1 57.0 24.1 6.1 18.1 59.0 19.0	7 49 25 12 15 33 0 34 20 10 14 38 16	4 29 17 6 19 9 0 17 7 11 10 11	2 23 16 6 19 7 0 15 6 8 9	0 1 2 0 3 0 0 2 1 1 0 0	1 3 2 2 3 2 0 1 2 0 1 5 3	5 35 17 8 20 13 2 27 10 6 21 14	5 26 10 17 23 38 1 51 22 7 22 49 9	0 0 0 0 0 0 0 0 0	3 17 8 1 7 3 0 2 7 0 7 2 5
*	ACOSTA, GEOVANNY BONILLA, FELIBERTO CANELA, JOSE CRUZ, ARONNY CUENCA, SAUL DE LA CRUZ, ADONIS DOMINGUEZ, ANTHONY ENCARNACION, FRANK ESPINAL, ERIK FORTUNATO, IVAN GUZMAN, CARLOS HERNANDEZ, ANJUL MARTINEZ, EDWIN MUNOZ, LUIS	0-0 5-1 0-1 3-1 0-1 5-0 0-0 4-3 2-1 0-0 3-0 4-1 1-1 3-2	1.86 3.81 6.35 2.75 8.41 1.39 0.00 2.37 2.22 11.37 4.42 1.37 2.84 2.61	7 14 14 10 14 18 1 17 16 3 16 14 12	0 14 0 0 0 0 0 0 3 0 0 1 5 0	0 0 0 0 0 0 0 0 0	0 0 0 0 0 0 0 0 0 0	2 0 0 1 0 7 0 4 1 0 0 4 1	9.2 54.1 22.2 19.2 20.1 45.1 0.1 57.0 24.1 6.1 18.1 59.0 19.0 51.2	7 49 25 12 15 33 0 34 20 10 14 38 16 40	4 29 17 6 19 9 0 17 7 11 10 11 11	2 23 16 6 19 7 0 15 6 8 9 9	0 1 2 0 3 0 0 2 1 1 0 0 0 2 2	1 3 2 2 3 2 0 1 2 0 1 5 3 7	5 35 17 8 20 13 2 27 10 6 21 14 17	5 26 10 17 23 38 1 51 22 7 22 49 9	0 0 0 0 0 0 0 0 0 0 0	3 17 8 1 7 3 0 2 7 0 7 2 5 9
*	ACOSTA, GEOVANNY BONILLA, FELIBERTO CANELA, JOSE CRUZ, ARONNY CUENCA, SAUL DE LA CRUZ, ADONIS DOMINGUEZ, ANTHONY ENCARNACION, FRANK ESPINAL, ERIK FORTUNATO, IVAN GUZMAN, CARLOS HERNANDEZ, ANJUL MARTINEZ, EDWIN MUNOZ, LUIS PEREZ, ULISES	0-0 5-1 0-1 3-1 0-1 5-0 0-0 4-3 2-1 0-0 3-0 4-1 1-1 3-2 3-1	1.86 3.81 6.35 2.75 8.41 1.39 0.00 2.37 2.22 11.37 4.42 1.37 2.84 2.61 3.49	7 14 14 10 14 18 1 17 16 3 16 14 12 13	0 14 0 0 0 0 0 0 3 0 0 1 5 0	0 0 0 0 0 0 0 0 0	0 0 0 0 0 0 0 0 0 0	2 0 0 1 0 7 0 4 1 0 0 4 1	9.2 54.1 22.2 19.2 20.1 45.1 0.1 57.0 24.1 6.1 18.1 59.0 19.0 51.2 59.1	7 49 25 12 15 33 0 34 20 10 14 38 16 40 49	4 29 17 6 19 9 0 17 7 11 10 11 11 19 39	2 23 16 6 19 7 0 15 6 8 9 9 6 15 23	0 1 2 0 3 0 0 2 1 1 0 0 0 2 0	1 3 2 2 3 2 0 1 2 0 1 5 3 7 5	5 35 17 8 20 13 2 27 10 6 21 14 17 19 34	5 26 10 17 23 38 1 51 22 7 22 49 9 35 43	0 0 0 0 0 0 0 0 0 0 0	3 17 8 1 7 3 0 2 7 0 7 2 5 9
*	ACOSTA, GEOVANNY BONILLA, FELIBERTO CANELA, JOSE CRUZ, ARONNY CUENCA, SAUL DE LA CRUZ, ADONIS DOMINGUEZ, ANTHONY ENCARNACION, FRANK ESPINAL, ERIK FORTUNATO, IVAN GUZMAN, CARLOS HERNANDEZ, ANJUL MARTINEZ, EDWIN MUNOZ, LUIS PEREZ, ULISES SALINAS, EOWARD	0-0 5-1 0-1 3-1 0-1 5-0 0-0 4-3 2-1 0-0 3-0 4-1 1-1 3-2 3-1 0-1	1.86 3.81 6.35 2.75 8.41 1.39 0.00 2.37 2.22 11.37 4.42 1.37 2.84 2.61 3.49 5.40	7 14 14 10 14 18 1 17 16 3 16 14 12 13 14 3	0 14 0 0 0 0 0 0 3 0 0 1 5 0 12 14	0 0 0 0 0 0 0 0 0 0	0 0 0 0 0 0 0 0 0 0	2 0 0 1 0 7 0 4 1 0 0 4 1 0 2	9.2 54.1 22.2 19.2 20.1 45.1 0.1 57.0 24.1 6.1 189.0 19.0 51.2 59.1 1.2	7 49 25 12 15 33 0 34 20 10 14 38 16 40 49 3	4 29 17 6 19 9 0 17 7 11 10 11 11 19 39 2	2 23 16 6 19 7 0 15 6 8 9 9 6 15 23	0 1 2 0 3 0 0 2 1 1 0 0 0 2 0 0	1 3 2 2 3 2 0 1 2 0 1 5 3 7 5	5 35 17 8 20 13 2 27 10 6 21 14 17 19 34 0	5 26 10 17 23 38 1 51 22 7 22 49 9 35 43 0	0 0 0 0 0 0 0 0 0 0 0 0	3 17 8 1 7 3 0 2 7 0 7 2 5 9 17 0
*	ACOSTA, GEOVANNY BONILLA, FELIBERTO CANELA, JOSE CRUZ, ARONNY CUENCA, SAUL DE LA CRUZ, ADONIS DOMINGUEZ, ANTHONY ENCARNACION, FRANK ESPINAL, ERIK FORTUNATO, IVAN GUZMAN, CARLOS HERNANDEZ, ANJUL MARTINEZ, EDWIN MUNOZ, LUIS PEREZ, ULISES SALINAS, EDWARD SUAREZ, MICHAEL	0-0 5-1 0-1 3-1 0-1 5-0 0-0 4-3 2-1 0-0 3-0 4-1 1-1 3-2 3-1 1-2	1.86 3.81 6.35 2.75 8.41 1.39 0.00 2.37 2.22 11.37 4.42 1.37 2.84 2.61 3.49 5.40 2.15	7 14 14 10 14 18 1 17 16 3 16 14 12 13 14 3 8	0 14 0 0 0 0 0 3 0 0 1 5 0 12 14 0	0 0 0 0 0 0 0 0 0 0	0 0 0 0 0 0 0 0 0 0 0	2 0 0 1 0 7 0 4 1 0 4 1 0 2 0 2	9.2 54.1 22.2 19.2 20.1 45.1 0.1 57.0 24.1 6.1 189.0 19.0 51.2 59.1 1.2	7 49 25 12 15 33 0 34 20 10 14 38 16 40 49 3 36	4 29 17 6 19 9 0 17 7 11 10 11 11 19 39 2	2 23 16 6 19 7 0 15 6 8 9 9 6 15 23 1	0 1 2 0 3 0 0 2 1 1 0 0 0 2 0 0	1 3 2 2 3 2 0 1 2 0 1 5 3 7 5	5 35 17 8 20 13 2 27 10 6 21 14 17 19 34 0 7	5 26 10 17 23 38 1 51 22 7 22 49 9 35 43 0 50	0 0 0 0 0 0 0 0 0 0 0 0	3 17 8 1 7 3 0 2 7 0 7 2 5 9 17 0 5
*	ACOSTA, GEOVANNY BONILLA, FELIBERTO CANELA, JOSE CRUZ, ARONNY CUENCA, SAUL DE LA CRUZ, ADONIS DOMINGUEZ, ANTHONY ENCARNACION, FRANK ESPINAL, ERIK FORTUNATO, IVAN GUZMAN, CARLOS HERNANDEZ, ANJUL MARTINEZ, EDWIN MUNOZ, LUIS SALINAS, EDWARD SUAREZ, MICHAEL TAVERAS, ANDY	0-0 5-1 0-1 3-1 0-1 5-0 0-0 4-3 2-1 0-0 3-0 4-1 1-1 3-2 3-1 0-1 1-2 1-3	1.86 3.81 6.35 2.75 8.41 1.39 0.00 2.37 2.22 11.37 4.42 1.37 2.84 2.61 3.49 5.40 2.15 6.98	7 14 14 10 14 18 1 17 16 3 16 14 12 13 14 3 8	0 14 0 0 0 0 0 0 3 0 0 1 5 0 12 14 0 0 0 0 0 0 0 0 0 0 0 0 0 0 0 0 0 0	0 0 0 0 0 0 0 0 0 0	0 0 0 0 0 0 0 0 0 0 0 0	2 0 0 0 1 1 0 0 4 1 1 0 0 0 2 0 0 0 0 0	9.2 54.1 22.2 19.2 20.1 45.1 57.0 24.1 6.1 18.1 59.0 19.0 51.2 59.1 1.2 46.0 19.1	7 49 25 12 15 33 0 34 20 10 14 38 16 40 49 3 36 18	4 29 17 6 19 9 0 17 7 11 10 11 11 19 39 2 11	2 23 16 6 19 7 0 15 6 8 9 9 6 15 23 1 11	0 1 2 0 3 0 0 2 1 1 0 0 0 2 0 0	1 3 2 2 3 2 0 1 2 0 1 5 3 7 5 1 3 4	5 35 17 8 20 13 2 27 10 6 21 14 17 19 34 0 7	5 26 10 17 23 38 1 51 22 7 22 49 9 35 43 0 50 12	0 0 0 0 0 0 0 0 0 0 0 0 0 0	3 17 8 1 7 3 0 2 7 0 7 2 5 9 17 0 5 5
*	ACOSTA, GEOVANNY BONILLA, FELIBERTO CANELA, JOSE CRUZ, ARONNY CUENCA, SAUL DE LA CRUZ, ADONIS DOMINGUEZ, ANTHONY ENCARNACION, FRANK ESPINAL, ERIK FORTUNATO, IVAN GUZMAN, CARLOS HERNANDEZ, ANJUL MARTINEZ, EDWIN MUNOZ, LUIS PEREZ, ULISES SALINAS, EDWARD SUAREZ, MICHAEL TAVERAS, ANDY TORRES, ANDRES	0-0 5-1 0-1 3-1 0-1 5-0 0-0 4-3 2-1 0-0 3-0 4-1 1-1 3-2 3-1 0-1 1-2 10-3	1.86 3.81 6.35 2.75 8.41 1.39 0.00 2.37 2.22 11.37 4.42 1.37 2.84 2.61 3.49 5.40 2.15 6.98 1.26	7 14 14 10 14 18 1 17 16 3 16 14 12 13 14 3 8 15	0 14 0 0 0 0 0 3 0 0 1 5 0 12 14 0 8 0	0 0 0 0 0 0 0 0 0 0 0	000000000000000000000000000000000000000	2 0 0 1 0 7 0 4 4 1 0 0 4 4 1 0 0 0 0 0 0 0 0 0 0 0	9.2 54.1 22.2 19.2 20.1 45.1 57.0 24.1 6.1 18.1 59.0 19.0 51.2 59.1 46.0 19.1 78.1	7 49 25 12 15 33 0 34 20 10 14 38 16 40 49 3 36 18 53	4 29 17 6 19 9 0 17 7 11 10 11 11 19 39 2 11 19	2 23 16 6 19 7 0 15 6 8 9 9 6 15 23 1 11 15 11	0 1 2 0 3 0 0 2 1 1 0 0 0 2 0 0 1 2 0 0	1 3 2 2 3 2 0 1 2 0 1 5 3 7 5 1 1 3 4 8 8	5 35 17 8 20 13 2 27 10 6 21 14 17 19 34 0 7	5 26 10 17 23 38 1 51 22 7 22 49 9 35 43 0 50 12 55	0 0 0 0 0 0 0 0 0 0 0 0 0 0 0 0 0 0 0	3 17 8 1 7 3 0 2 7 0 7 2 5 9 17 0 5
*	ACOSTA, GEOVANNY BONILLA, FELIBERTO CANELA, JOSE CRUZ, ARONNY CUENCA, SAUL DE LA CRUZ, ADONIS DOMINGUEZ, ANTHONY ENCARNACION, FRANK ESPINAL, ERIK FORTUNATO, IVAN GUZMAN, CARLOS HERNANDEZ, ANJUL MARTINEZ, EDWIN MUNOZ, LUIS SALINAS, EDWARD SUAREZ, MICHAEL TAVERAS, ANDY	0-0 5-1 0-1 3-1 0-1 5-0 0-0 4-3 2-1 0-0 3-0 4-1 1-1 3-2 3-1 0-1 1-2 1-3	1.86 3.81 6.35 2.75 8.41 1.39 0.00 2.37 2.22 11.37 4.42 1.37 2.84 2.61 3.49 5.40 2.15 6.98	7 14 14 10 14 18 1 17 16 3 16 14 12 13 14 3 8 15 14	0 14 0 0 0 0 0 0 3 0 0 1 5 0 12 14 0 0 0 0 0 0 0 0 0 0 0 0 0 0 0 0 0 0	0 0 0 0 0 0 0 0 0 0	0 0 0 0 0 0 0 0 0 0 0 0	2 0 0 0 1 1 0 0 4 1 1 0 0 0 2 0 0 0 0 0	9.2 54.1 22.2 19.2 20.1 45.1 57.0 24.1 6.1 18.1 59.0 19.0 51.2 59.1 1.2 46.0 19.1	7 49 25 12 15 33 0 34 20 10 14 38 16 40 49 3 36 18	4 29 17 6 19 9 0 17 7 11 10 11 11 19 39 2 11	2 23 16 6 19 7 0 15 6 8 9 9 6 15 23 1 11	0 1 2 0 3 0 0 2 1 1 0 0 0 2 0 0	1 3 2 2 3 2 0 1 2 0 1 5 3 7 5 1 3 4	5 35 17 8 20 13 2 27 10 6 21 14 17 19 34 0 7	5 26 10 17 23 38 1 51 22 7 22 49 9 35 43 0 50 12	0 0 0 0 0 0 0 0 0 0 0 0 0 0 0 0 0 0 0	3 17 8 1 7 3 0 2 7 0 7 2 5 9 17 0 5 5

KEY: \* - LEFTHANDED HITTER/PITCHER, # - SWITCH HITTER

lonth	Year	Player	Month	Year	Player
an.	1977	Paul Givens, lhp	June	1993	* Alex Rodriguez, ss
June	1977	Dave Henderson, of	June	1994	Jason Varitek, c
lan.	1978	Jim Maler, 1b	June	1995	Jose Cruz Jr., of
June	1978	Tito Nanni, of	June	1996	Gil Meche, rhp
lan.	1979	Mike Hood, c	June	1997	Ryan Anderson, Ihp
June	1979	* Al Chambers, of	June	1998	Matt Thornton, Ihp
Jan.	1980	Don Freeman, ss	June	1999	Ryan Christianson, c
June	1980	Darnell Coles, ss	June	2000	Sam Hays, lhp (rd. 4)
Jan.	1981	Bret McAfee, ss	June	2001	Michael Garciaparra, ss
June	1981	* Mike Moore, rhp	June	2002	John Mayberry, 1b
Jan.	1982	Wray Bergendahl, rhp	June	2003	Adam Jones, ss
June	1982	Spike Owen, ss	June	2004	Matt Tuiasosopo, ss (rd.3)
Jan.	1983	Keith Komeiji, c	June	2005	Jeff Clement, c
June	1983	Darrel Akerfelds, rhp	June	2006	Brandon Morrow, rhp
Jan.	1984	* Calvin Jones, rhp	June	2007	Phillippe Aumonte, rhp
June	1984	Bill Swift, rhp	June	2008	Josh Fields, rhp
Jan.	1985	Dan Larson, rhp	June	2009	Dustin Ackley, inf
June	1985	Mike Campbell, rhp	June	2010	Taijuan Walker, rhp
Jan.	1986	James Pritikin, of	June	2011	Danny Hultzen, Ihp
June	1986	Patrick Lennon, ss	June	2012	Mike Zunino, c
June	1987	* Ken Griffey Jr., of	June	2013	D.J. Peterson, inf
June	1988	Tino Martinez, 1b	June	2014	Alex Jackson, of
June	1989	Roger Salkeld, rhp	June	2015	Nick Neidert, rhp
June	1990	Marc Newfield, 1b	June	2016	Kyle Lewis, of
June	1991	Shawn Estes, lhp	* First pla	ayer selec	ted in entire draft
June	1992	Ron Villone, lhp			

# **DSL MARINERS PLAYOFF STATISTICS**

						W-	L RECC	)RD: 3-	-2									
	BATTERS	AVG	G	AB	R	Н	2B	3B	HR	RBI	BB	S0	SB	CS	OE	BP.	SLG	Е
_	ALMONTE, ADALFI	.250	4	8	1	2	0	0	0	1	1	2	0	1	.33	33	.250	0
*	BENOIT, LUIS		3	0	2	0	0	0	0	0	1	0	0	0	1.00			0
	BRANCHE, STEVE	1.000	1	1	0	1	0	0	0	2	0	0	0	0	1.00	00 1	.000	0
	CANO, JOSE	.500	1	2	0	1	0	0	0	0	0	1	0	0	.50	00	.500	0
*	CONTRERAS, DANNY	.188	4	16	2	3	1	1	0	1	0	5	0	0	.18	38	.375	2
*	CRUZ, ARONNY	.000	1	1	0	0	0	0	0	0	0	1	0	0	.00		.000	0
	DOMINGUEZ, ANTHONY	.143	4	14	0	2	0	0	0	2	2	3	0	0	.25	50	.143	0
	ENCARNACION, FRANK		1	0	0	0	0	0	0	0	0	0	0	0				0
#	GAMBOA, MIGUEL	.200	3	5	0	1	0	0	0	0	0	1	0	0	.20	00	.200	0
	GREGORIO, OSMY	.111	5	18	1	2	0	0	0	0	1	7	0	0	.15		.111	2
	HELDER, EUGENE	.313	5	16	1	5	0	0	0	0	4	3	0	1	.45		.313	2
#	JOSEPH, LUIS	.000	2	1	1	0	0	0	0	0	0	1	1	0	.50		.000	0
	MONTILLA, GEOANDRY	.294	5	17	2	5	0	0	2	2	1	5	1	3	.36		.647	0
	OCHOA, SEBASTIAN	.150	5	20	0	3	1	1	0	1	1	4	0	0	.19		.300	0
#		.000	1	2	0	0	0	0	0	0	0	2	0	0	.00		.000	0
*	RIVERA, JANSIEL	.182	5	11	0	2	0	0	0	0	1	3	1	1	.25		.182	0
*	ROSARIO, RONALD	.077	4	13	0	1	0	0	0	0	2	4	0	0	.20		.077	0
	SANDOVAL, JOSE	.333	2	3	0	1	0	0	0	0	0	1	0	0	.33		.333	1
	SANTOS, DANIEL	.000	1	2	0	0	0	0	0	0	0	2	0	0	.00		.000	0
_	VARGAS, CARLOS	.167	5	18	0	3	0	0	0	1	2	2	0	0	.25		.167	1
_	TEAM TOTAL	.190	5	168	10	32	2	2	2	10	16	47	3	6	.26	69	.262	8
	PITCHERS	W-L	ERA	G	GS	CG	SHO	sv	IP	н	R	ER	HR	НВ	ВВ	SO	вк	WP
-	ACOSTA, GEOVANNY	0-0	5.40	1	0	0	00	0	1.2	3	1	1	0	0	1	1	0	0
	BONILLA, FELIBERTO	0-0	1.80	i	1	0	0	0	5.0	2	i	1	Ö	2	3	2	0	2
*	CRUZ. ARONNY	1-1	0.00	2	'n	Õ	0	0	5.0	2	i	Ö	0	ō	2	5	0	ī
	CUENCA, SAUL	0-0	0.00	1	0	0	0	0	1.0	0	0	Ō	0	Ō	0	2	0	0
	DE LA CRUZ, ADONIS	0-0	0.00	2	0	0	Ō	2	4.1	1	Ō	Ō	Ō	Ō	Ō	7	Ō	Ō
	ENCARNACION, FRANK	0-0	0.00	2	Ō	Ō	Ō	0	5.0	2	Ō	ō	Ō	Ö	3	7	Ō	Ō
	ESPINAL, ERIK	0-0	0.00	1	0	0	0	0	1.0	0	3	0	0	2	3	2	0	1
*	GUZMAN, CARLOS	0-0	5.40	1	0	0	0	Ō	1.2	3	5	1	Ō	0	1	1	Ō	0
	HERNANDEZ. ANJUL	0-0	0.00	1	1	0	0	Ō	7.2	2	Ō	Ô	Ō	i	0	6	Ō	Ō
	MARTINEZ, EDWIN	1-0	0.00	1	0	0	0	0	0.2	0	0	Ō	0	n	1	0	0	Ō
	MUNOZ, LUIS	0-1	9.00	i	1	0	0	0	3.0	5	3	3	0	1	i	1	0	3
	PEREZ, ULISES	0-0	3.18	i	i	ő	Ő	Õ	5.2	5	2	2	Ö	i	i	3	Õ	ĭ
	TAVERAS, ANDY	0-0	0.00	1	0	Ō	0	0	1.1	1	0	0	Ō	1	0	2	Ō	2
	TORRES, ANDRES	1-0	1.59	1	1	Ō	Ō	Ō	5.2	4	ĩ	1	Ō	0	3	8	1	0
_	TEAM TOTAL	3-2	1.66	5	5	0	1	2	48.2	30	17	9	0	8	19	47	1	10

 ${\sf KEY: *-LEFTHANDED\; HITTER/PITCHER, \#-SWITCH\; HITTER}$ 

CONSECUTIVE RECORDS									
Mariners record for consecutive games with a									
Stat Games Player Dates									
Hit	27	Ichiro	May 6-June 3, 2009						
Double	7	Jim Presley	May 8-14, 1986						
Triple	3	Ichiro	Sept. 25-29, 2006						
	3	Dan Meyer	July 7-10, 1979						
Home Run	8	Ken Griffey Jr.	July 20-28, 1993						
RBI	9 Edgar Martinez Aug. 12-20, 1995								
Extra-Base Hit	10	Ken Griffey Jr.	July 19-29, 1993						
Multi-Hit	8	Desi Relaford	Aug. 31-Sept. 9, 2002						

# MINOR LEAGUE STAFF

# **ALVIDREZ**, Javier

#### **Latin America Athletic Trainer Coordinator**

Javier Alvidrez enters his fifth season as the Mariners Latin America Athletic Trainer Coordinator. Prior to joining the Seattle organization in 2013, he spent five seasons in the New York Yankees player development department as the Minor League Assistant Strength and Conditioning Coordinator (2008-12). He served for eight seasons as an athletic trainer in the Oakland A's organization (2000-07), including serving as the athletic trainer for Double-A Midland (2005-07), Single-A Modesto (2004) and AZL Athletics (2000-03). He was also head athletic trainer in the Dominican Winter League with the Leones del Escogido (2005). Alvidrez graduated with a Bachelor's of Science degree in Athletic Training Education from New Mexico State University in Las Cruces, NM.

# **ARNERICH, Tony**

## **Catching Coordinator**

Tony Arnerich begins his first season in the Mariners organization as Catching Coordinator, Prior to joining the Mariners organization he worked for The Catching Academy. Arnerich launched his coaching career after retiring as a player after the 2005 season. He spent seven years (2007-14) as an assistant coach at UC Berkeley and helped lead the Golden Bears to the 2011 College World Series. He was the head coach of the St. Cloud River Bats of the Northwoods League from 2005-08, leading his team to the first half title and the league championship in the summer of 2007. Arnerich also served as a part-time assistant coach in 2007 at Sonoma State, where he earned a degree in sociology in June of 2008. As a player, Arnerich attended Santa Rosa Junior College where he was a two-time, first-team all-league selection and a 2000 first-team Junior College All-American, helping guide his team to the 1999 California Junior College World Series. He then earned a scholarship to Texas Tech, where he was second-team All-Big 12 in 2001, leading the Red Raiders to an NCAA Regional berth while pacing the team with 24 doubles. During the summers, Arnerich was a three-time Northwoods League All-Star and was named the league's MVP in 2001. His number was retired following his 2001 season, and he is now a member of the Northwoods League All-Decade Team. Arnerich signed with the Kansas City Royals after his 2001 summer season, advanced to the Double A level with the Wichita Wranglers during the 2003 and 2004 seasons, and was twice invited to the Royals' Big League Camp. He then played in the Florida Marlins' organization from May 2004 through June 2005, advancing to the Double A level with the Carolina Mudcats.

# **BROWN, Brant**

#### Offensive Coordinator

Brant Brown begins his fifth season in the Mariners organization, his first as Offensive Coordinator. Brown spent the previous four season as the Mariners Minor League Outfield Coordinator (2013-16). Prior to joining the Mariners organization, spent six seasons as a hitting coach in the Texas Rangers organization (2007-12), including spending the 2012 season with Triple-A Round Rock in the Pacific Coast League. He also spent three seasons serving in the same capacity with Double-A Frisco and another two seasons as hitting coach for Single-A Bakersfield after making his professional coaching debut in 2007. Brown has been an instructor for many Bakersfield area high schools and several California colleges, including LMU, Cal Poly and Fresno State, From 2003-2006, operated Bakersfield Swing, a baseball and softball instructional center. The former big league outfielder was originally selected by the Chicago Cubs in the third round of the 1992 June draft. Brown compiled a career .247 (261x1056) average with 45 home runs in 424 Major League games with the Cubs (1996-98, 2000), Pittsburgh Pirates (1999) and Florida Marlins (2000). Brown graduated from Monache (CA) High School in 1989, where he played baseball and basketball. He was a three-year starter at Fresno State University, where he helped lead the Bulldogs to a fifth-place finish in the 1991 College World Series. In 1992, he was first-team All-Big West and second-team All-American selection after winning the conference Triple Crown, Brown resides in Monrovia, CA, He has one daughter named Hanna (10/29/03).

# **DAVIS, Alvin**

## **Special Assistant Coordinator**

Alvin Davis joined the Mariners Player Development Department as a part-time roving minor league instructor in 2012 and was added to the staff full-time in the same capacity prior to the 2013 season. Davis played for the Mariners from 1984-91, earning the nickname "Mr. Mariner". He was Seattle's first inductee into the Mariners Hall of Fame in 1997. Davis named American League Rookie of the Year in 1984 by the Baseball Writers' Association of America. During a 9-year baseball career, he batted .280 (1189x4240) with 568 runs scored, 220 doubles, 10 triples, 160 home runs and 683 RBI in 1206 games. Davis finished his career in the top-10 in nearly every Mariners offensive category. He was originally selected by the Seattle Mariners in the 6th round of the 1982 amateur draft out of Arizona State University. Davis resides in Riverside, CA with his wife Kim and three children.

# FRANCO, David

#### **Peak Performance Coach**

David Franco enters his first season in the Mariners organization as Peak Performance Coach. He founded the company Next Level Ballplayer in 2010 where he has worked with numerous players and coaches throughout professional and college baseball. The Powell, OH, native, attended Miami University. He played baseball for four seasons (2002-05) and earned his MBA. He studied Spanish in Costa Rica Language Academy and then proceeded to live in the Dominican Republic for a year of working with ballplayers at all levels. Franco and his wife, Whitney have two daughers, Rosalie and Ella.

# FRASER, Ben

### **Assistant Athletic Trainer Coordinator**

Ben Fraser is in his fifth season with the Mariners as Assistant Athletic Trainer Coordinator. Prior to joining the Seattle organization, he spent four seasons as an athletic trainer in the Arizona organization, with experience at each level short-season to double-A (2009-12). He was also a clinical instructor for the University of Wisconsin-Milwaukee in 2008-09. Fraser graduated from Concordia University of Wisconsin in 2007 and received a Master's degree from Indiana State in 2008. He holds certifications as well as advanced training manual therapy techniques such as Strain-Counterstrain for the Spine, Graston Technique, Kinesis Myofascial Integration (KMI), as well as advanced training from both Prague School of Rehabilitation in Dynamic Neuromuscular Stabilization and the Postural Restoration Institute. He resides in Glendale, Arizona.

# **FUMAGALLI**, Rob

# **Performance Specialist Coordinator**

Rob Fumagalli begins his eighth season in the Mariners organization, his fourth as Performance Specialist Coordinator. Rob spent the previous four seasons working with various teams in the Mariners organization as a performance coach, 2009-12. He worked in the Venezuela Winter League with the Cardenales de Lara (2011-2012) and also helped set up the MLB strength and conditioning programs in Europe (2013). Rob attended Elgin Community College in Illinois, where he helped pitch the Spartans to Junior College World Series appearances in 2005 and 2006. He earned a bachelor's degree in Kinesiology from Northern Illinois University, while staying involved with baseball as pitching coach for Elgin Community College. He completed an internship with Northern Illinois strength staff and trained multiple athletic teams including baseball and football.

MINOR LEAGUE STAFF (continued)

# **HARNISCH**, Pete

## Special Assistant, Player Development

Pete Harnisch begins his second season in the Mariners organization as Special Assistant of Player Development. Prior to joining the Mariners organization, spent three seasons in the Angels organization as Special Assignment Pitching Instructor after being named to the position in June 2012. Harnisch played 18 seasons of professional baseball, including 14 at the Major League level with Baltimore (1988-90), Houston (1991-94), New York Mets (1995-97), Milwaukee (1997) and Cincinnati (1998-2001). He was originally drafted by the Baltimore Orioles in the first round (27th pick) of the 1987 draft. The New Jersey native enjoyed his best season in 1993 where he went 16-9 with a 2.98 ERA (72 ER, 217.2 IP) with a league-leading four shutouts for the Astros. The 1991 All-Star pitched to a career 111-103 record with a 3.89 ERA (846 ER, 1959.0 IP) and 1,368 strikeouts. Pete attended North High School in Commack, NY before playing collegiate ball at Fordham University. He and his wife Donna have two sons Jack and Nick.

# **LEICHMAN, Alon**

## Coordinator, Organizational Learning

Alon Leichman begins his first season in the Mariners organization as Coordinator of Organizational Learning. In 2016 served as a Pitching coach for the Yarmouth-Dennis Red Sox of the Cape Cod Baseball League, helping lead the team to a 2016 Championship. Competed for the Israeli national baseball team in International Tournaments. He represented the Israeli national baseball team during 2013 World Baseball Classic and was also the bullpen coach for Israel at the 2017 World Baseball Classic qualifier. Became the First Israeli to represent Israel in the MLB Eurpoean Academy which included coaches from MLB such as Barry Larkin, Rod Carew Lee Smith and Bruce Hurst. Leichman came to the United States after spending three years in the Israeli Army. Attended Cypress College for three years from 2011-13 and was a member of the baseball team for three seasons, redshirting in 2011 due to injury. Aided Chargers to the 2013 CCCAA state title. Also spent three seasons at UC San Diego (2014-16), including a medical redshirt in 2014.

# MACIAS, David

# Coordinator, Player & Staff Systems

David Macias begins his second season in the Mariners organization, his first as Coordinator of Player & Staff Systems. In 2016 was the Mariners Coordinator of International Player Programs. Prior to joining the Mariners, David spent the 2014 and 2015 seasons as a volunteer coach with Vanderbilt University. He spent the 2012 and 2013 as the Chicago Cubs Player Development/International Scouting Assistant. Macias played four seasons in the Chicago Cubs organization (2008-2011), reaching as high as AAA. He played collegiately at Vanderbilt University from 2005-08, including helping lead the Commodores to a 2007 SEC Championship. He was the recipient of the team's prestigious Jeff Peeples Most Valuable Player Award following the 2008 season. Macias graduated from The Woodlands (TX) High School in 2004. Resides in Nashville, TN with wife Pamela.

# **MANNING**, Leslie

## **Coordinator, Communications**

Leslie Manning enters her first season in the Mariners organization as Coordinator of Communications. She also currently runs NextStep Baseball and since 2016 is the Director of Baseball Operations at Santa Clara University. Prior to joining the Seattle organization, Manning has worked nine years in baseball at the NCAA DI, Minor, and Major League levels. She is the founder of NextStep Baseball, a consulting firm designed to empower athletes to make choices that strengthen their lives. She has worked at the MLB Office of the Commissioner in New York, in Baseball Operations for the Arizona Diamondbacks, and also for Short-Season and High-A Minor League affiliates of the Colorado Rockies and the Boston Red Sox. During her tenure with the Lowell Spinners, Boston Red Sox Affiliate, she was awarded as the 2011 Minor League Baseball NYPL Executive of the Year. In 2014, she began authoring her 60-page curriculum and interactive workbooks to help

## MINOR LEAGUE STAFF (continued)

athletes discover their purpose, build relationships, and achieve their goals on and off the field. In 2015, she self-published her first book, The Dugout Gentleman, a humorous and handy how-to guide containing life-skills tips for the modern-day ballplayer. She believes in bringing a better thinking man to the ballpark to get a better player on the field. Manning is a graduate of College of the Holy Cross in Worcester, MA. She is also fluent in Spanish. Manning resides in Santa Clara, CA with her husband Brett.

# MARIN, Oscar

## **Pitching Coordinator**

Oscar Marin enters his first season with the Mariners as Pitching Coordinator. Prior to joining the Seattle organization, spent six season in the Texas farm system, including the 2016 season as pitching coach for the Rangers High-A affiliate High Desert. He spent the 2014-15 seasons with Hickory and captured South Atlantic League Coach of the Year honors in 2015 when he led a talented Crawdads pitching staff to the 2nd-lowest ERA (3.19) in the SAL. Prior to Hickory, Marin mentored the hurlers at short season Spokane in 2013. He originally joined the organization midway through the 2010 campaign and spent the following two seasons as a pitching coach with the AZL Rangers. Marin also spent the 2012 offseason as a pitching coach for Ponce in the Puerto Rican Winter League. Before coming to Texas, he served as pitching coach and pitching coordinator for Harvard-Westlake prepatory school in North Hollywood, CA from 2008-09. Marin's coaching career began at Los Angeles Valley College, overseeing the Monarchs pitching staff from 2006-07. After graduating from Chatsworth (CA) High School, he pitched for at LAVC from 2001-02 and was named to the Western State Conference All-Star team in his second season. Marin then went on to pitch for two seasons at the University of Arkansas-Little Rock from 2003-04 and then served as a 5th-year assistant with the baseball program in 2005.

## MICUCCI, Mike

## **Field Coordinator**

Mike Micucci begins his second season in the Mariners organization. Prior to joining the Mariners, he spent four seasons in Angels organization, including three seasons as Minor League Field Coordinator. In 2012, he joined the Angels organization and was named manager of the club's Double-A squad. He led the Travelers to a 62-78 record, finishing third in the Texas League's North Division. Prior to joining the Angels in 2012, spent six seasons in the Texas Rangers organization. He spent 2010 and 2011 as Minor League Fielding Coordinator for the Rangers after spending each of the previous four as a manager in the Texas organization. Micucci spent the 2009 campaign at the helm of the Double-A Frisco RoughRiders following three seasons as a Single-A manager for Clinton (2007-08) and Spokane (2006). He also served as manager for the South Division squad in 2009, as Frisco played host to the Texas League All-Star Game at Dr. Pepper Ballpark. The New Jersey native guided Clinton to playoff berths in both 2007 and 2008, leading the LumberKings to one of the most successful seasons in franchise history in '08 when the club captured its first West Division first-half championship since 1999. He managed the West Division squad in the 2008 Midwest League All-Star Game and was named the "Best Managerial Prospect" in the league by Baseball America following that season. Before joining the Rangers farm system, he spent five seasons as a coach in the Chicago Cubs organization, most recently as the hitting coach for the Daytona Cubs in the Florida State League in 2005...prior to his stint in Daytona, he was the Lansing Lugnuts hitting coach from 2001-04 in the Midwest League. In 2000, Micucci had his first stint as a coach for Daytona. Micucci was selected in the 51st round of the 1994 June free agent draft out of Montclair (NJ) State University. He played in the Cubs minor league system from 1994-99, advancing as high as Double-A West Tennessee in 1998 and 1999. He resides in Frisco, TX with wife Stephanie and children Isabella and Andrew.

# **SOUTHARD, James**

#### **Athletic Trainer Coordinator**

Jimmy Southard enters his sixth season with the Mariners organization as Athletic Trainer Coordinator. Prior to joining the Seattle organziation, spent three seasons with the Diamondbacks organization (2009-11). Prior to 2009 spent six years as a trainer in the Tampa Bay Rays organization. He was the trainer for Triple-A Durham in 2008, Double-A Montgomery in 2007, High-A Visalia from 2004-06, Rookie-level Princeton in 2003 and Single-A Charleston in 2002. Southard was named the Minor League Athletic Trainer of the Year as well as the California League Athletic Trainer of the Year by the Professional Baseball Athletic Trainers Society in 2006. He previously worked as a trainer with New Mexico State University's baseball and football programs in 2001-02 as well as serving as the head athletic trainer, teaching athletic training, at Nogales (Ariz.) High School in the fall of 2003. Southard holds a bachelor's of science degree in physical education from Northern Arizona University in Flagstaff, Ariz. Southard resides in Glendale, Arizona.

## WILSON, Dan

## **Defensive Coordinator**

Dan Wilson begins his fourth season as in the Mariners organization, his second a Defensive Coordinator. He spent the 2014-15 seasons as the Mariners Minor League Catching Coordinator. Wilson was the Campaign Chair with his wife Annie for the United Way of King County's 2012-13 Annual Campaign, including raising \$1.2 million during the 2013 All-Star Classic softball game at Safeco Field. He also works closely with Seattle's First Place School as well as the adoption agency All God's Children International and Seattle Children's Hospital. Wilson played in 14 Major League seasons for the Mariners (1994-2005) and Reds (1992-93). Since retiring, he has been part of the Mariners organization both on and off the field in a variety of roles. In 2012 was inducted into the Mariners Hall of Fame. Wilson played more games as a catcher than any other player in Mariners history (1,281) and also ranks amongst the Top 10 in a bevy of Mariners offensive categories including, games played (1,251), hits (1,071), extra-base hits (308), total bases (1,568), doubles (207), RBI (508), at-bats (4,085) and runs scored (433). Wilson was selected in the first round, seventh overall, by the Cincinnati Reds in 1990 out of the University of Minnesota. He was also a member of the Barrington (IL) Little League team that finished 3rd in the Little League World Series in Williamsport, Penn. Wilson resides in Seattle with his wife, Annie, and their four children: daughters Sofia and Josephine and sons Elijah and Abraham.

# **VAN OSTRAND, Jimmy**

#### **Peak Performance Coach**

Jimmy Van Ostrand begins his first season in the Mariners organization as Peak Performance Coach. Van Ostrand was the Director of Player Development at the University of Arizona in 2016. Prior to joining the University of Arizona, he served as a volunteer coach for Boston College for two seasons (2014, 2015). He also helped coach outfielder Chris Shaw, who was drafted as the 31st overall pick by the San Francisco Giants in the 2015 MLB Draft. Van Ostrand also brings eight years of international and minor league playing experience. The Vancouver, B.C., native had been a member of the Canadian National Baseball Team since 2007. He played in the 2013 World Baseball Classic, three Baseball World Cups, the 2008 Summer Olympics and the 2011 Pan American Games. He drove in the only two runs for his team in the Pan Am Championship game to lead Canada to a 2-1 victory and the gold medal over the United States. In the Olympics, he was 4-for-14 with two RBI and helped the Canadians bring home bronze medals in both the 2009 and 2011 World Cups. Van Ostrand played for California Polytechnic State University (San Luis Obispo) in 2005 and 2006. He earned NCAA West Region Scholar-Athlete and first-team all-conference honors. He was drafted in the eighth round by the Houston Astros in the 2006 MLB First-Year Players Draft and spent eight seasons playing in the minor leagues, reaching the Triple-A level. In 2011, he earned Houston Astros MiLB Organizational All-Star honors, playing for the Corpus Christi Hooks. VanOstrand retired from baseball following the 2013 season, finishing his career with the Triple-A Syracuse Chiefs in the International league. Van Ostrand earned his Bachelor's degree in kinesiology from Cal Poly in 2008.

# **AAA TACOMA RAINIERS**

# LISTACH, Pat MANAGER

Pat Listach begins third season in the Mariners organization as manager of Tacoma. He led the Rainiers to 81-62-1 record in 2016, winning the PCL North Division. Prior to joining the Mariners coached third base for the Houston Astros in 2014, his only season with Houston. He has over 20 years of experience in professional baseball as a player, Major League and minor league coach, and minor league manager and coordinator. In the Major Leagues, he spent two seasons on the Chicago Cubs coaching staff as bench coach (2011) and third base coach (2012). Prior to that, he was the Washington Nationals third base coach for two seasons (2009-10). He spent the 2013 season as the Los Angeles Dodgers minor league infield coordinator. Listach began his coaching career as a hitting coach in the Cubs system, starting at Class A Lansing in 2000 before a five-year stint at Triple A lowa (2001-05). He also has four seasons of experience as a minor league manager at Iowa (2002 & 2008) and at Double A West Tenn (2006) and Double A Tennessee (2007). He was named Pacific Coast League Manager of the Year in 2008. Listach, a switch-hitter, played six seasons in the Major Leagues (1992-97), primarily as a shortstop after being selected by Milwaukee in the fifth round of the 1988 June draft. In 1992, he was named the AL Rookie of the Year after hitting .290 in 149 games as the Brewers starting shortstop with 54 stolen bases (2nd in the AL). He collected his first ML hit in his first start on April 12, 1992 (single) off LHP Mark Langston. Pat resides in Spring, TX, with wife Carolyn...Pat and Carolyn have six children.

## MANAGERIAL RECORD

YEAR	CLUB	LEAGUE	W	L	PCT	FINISH	
2002	lowa	PCL	27	28	.491		
2006	West Tenn	Southern	75	65	.536	2nd in division	
2007	Tennessee	Southern	73	65	.529	2nd in division	
2008	lowa	PCL	83	59	.585	1st in division	
2015	Tacoma	PCL	68	76	.472	4th in division	
2016	Tacoma	PCL	81	62	.566	1st in division	
Career	Mil R Totals		405	355	533		

<sup>\*</sup> Took over lowa mid-season in 2002\*

# **PAINTER, Lance**

## PITCHING COACH

Lance Painter begins his 12th season in the Mariners organization, his second as pitching coach with AAA Tacoma. Painter spent three seasons pitching coach with Jackson (2015 & 2010-12) and served as pitching coach with High Desert (2008, 2013), Clinton (2009), and Wisconsin (2006-07). Painter pitched professionally from 1990-2003, spending time in the San Diego, Colorado, St. Louis, Toronto and Milwaukee organizations, including 10 seasons in the Major Leagues. He attended the University of Wisconsin. Painter was born in England and became naturalized U.S. citizen in 1994. He resides in Gilbert, Ariz., with wife Kelly, daughters Jordan and Madison, and son Jake.

# **BERG, Dave**

# HITTING COACH

Dave Berg enters his first season with the Mariners organization, as hitting coach for AAA Tacoma. Prior to joining the Seattle organization, he spent seven years as part of the Miami Marlins Player Development Department. Berg managed AA Jacksonville in 2015 and 2016. He spent 2014 as Greensboro's manager following a one-year stint as infield coordinator for the Marlins' Minor League system. He also spent the 2012 season as manager of Greensboro, leading them to the South Atlantic League Championship Series. He also managed the Jamestown Jammers for two years prior to 2012. Berg returned to the Marlins' organization in 2010, following a seven-year Major League career, Berg was selected by the Marlins out of the University of Miami in the 38th round of the 1993 First-Year Player Draft. When he made his Major League debut for the Marlins on April 2, 1998, he became the lowest-ever draft pick by the Marlins to reach the Major Leagues. He hit a career best for the Marlins in 1998 with a .313 average. Following the 2001 season, Berg signed with Toronto where he played for three seasons. He retired following the 2006 season. Berg hit .269 in 582 Major League contests and .288 in 665 Minor League games, while playing primarily in the infield. The Roseville, Calif., native currently makes his home in Roanoke, Texas.

# **HUNTER, BRIAN**

COACH

Brian Hunter begins his third season in the Mariners organization, his first as a coach for AAA Tacoma. He spent the 2015-6 season as a hitting coach for Short-A Everett. He was originally selected by the Houston Astros in the 2nd round (35th overall) in the 1989 Amateur Draft. He appeared in parts of 10 seasons with Houston (1994-1996 & 2002-03), Detroit (1997-99), Seattle (1999), Colorado (2000), Cincinnati (2000) and Philadelphia (2001). Hunter led the American League with 74 stolen bases with the Tigers in 1997 and 44 steals in 1999. Hunter is President of the Designated Hitters Foundation established to raise and donate funds to local and national charitable orginazations to assist programs that provide leadership and growth opportunities for youth and families while promoting the rich history of Baseball. Hunter resides in Vancouver, WA.

## **NEWBERG, Tom**

## ATHLETIC TRAINER

Tom Newberg enters his 31st year as trainer in the Mariners organization. 11th with Tacoma. He was selected as the athletic trainer for the 2009 AAA All-Star Game in Portland. He spent 17 seasons (1990-2006) as an assistant trainer at the Major League level...joined the Mariners organization in 1987 as trainer of the Salinas Spurs and advanced to AA Vermont in 1988. in 1989, Newberg served as the trainer for Calgary in the PCL. He received his undergraduate degree from the University of Oregon in 1984. He worked with Fleming II Sports Physical Therapy Clinic in Santa Cruz, CA. Newberg returned to Eugene and received his master's degree in health education while serving as a graduate assistant trainer with Oregon's Department of Intercollegiate Athletics. He has been involved with research studies at the Donald B. Slocum Sports Medicine Laboratory in Eugene, OR. During the 1997 offseason, he traveled to Tokyo as a Professional Baseball Athletic Trainers Society representative to lecture on athletic health care for the Japanese Baseball Athletic Training Society. Following the 1999 season, Tom and Rick Griffin were named the MLB Athletic Training Staff of the Year by the PBATS. He also honored to served as the AL certified athletics trainer for the 2001 All-Star Game in Seattle, Newberg is a member of the Northwest and National Athletic Trainers' Associations. He resides in Seattle with his wife, Colleen. He has three children: daughter Jessa and sons Tucker & Alexander.

# CLAWSON, Ben

# **ATHLETIC TRAINER**

Ben Clawson enters his first season with the Mariners organizations as Athletic Trainer for AAA Tacoma. Prior to joining the Seattle organization, Clawson was a trainer at Millikin University. He also interned in the Philadelphia Phillies minor league system. Clawson graduated from Northern Illinois University in 2014 with a BS in Athletic Training. He became a certified Athletic Trainer that same year, and also a Certified Strength and Conditioning Specialist.

# **MENDOZA**, Derek

# **PERFORMANCE COACH**

Derek Mendoza begins his fourth season as performance coach in the Mariners organization, second with Tacoma. He served as the performance coach with AA Jackson in 2015 and the Dominican Summer League Mariners in 2014. Prior to joining the Mariners was a Supervisor Sports Performance for Texas Health Resources (2012-13) and Director of Strength Program at Performance Course (2007-12). He obtained a Bachelors (2007) and Masters Degree (2009) in Kinesiology from the University of North Texas. He is RSCC (Registered Strength and Conditioning Specialist) through the National Strength and Conditioning Association, USAW-1 USA Weightlifting Performance Coach and PN-1 Precision Nutrition Certified Sports and Exercise Nutrition. He resides in Dallas, TX with girlfriend Angela Palacios and children Meghan and Braedyn.

# **AA ARKANSAS TRAVELERS**

# **BROWN**, Daren

## **MANAGER**

Daren Brown begins his 17th season in the Mariners organization. He will manage the Mariners AA affiliate for the second season after spending the previous two seasons as the Mariners Minor League Bunting and Baserunning Coordinator (2014-15). Brown led AA Jackson to an 84-55 record, en route to a 2016 Southern League Championship and named Southern League Manager of the Year in 2016. Brown spent seven seasons as manager of Tacoma (2007-13); ranks as the winningest manager in Tacoma franchise history (433 wins). He was added to the Mariners coaching staff as the third base coach on May 2, 2013 for the remainder of the season. Opened the 2010 season as manager of Tacoma before being named the Mariners interim manager on Aug. 9; went 19-31 (.380) at the helm of the Mariners. Managed the Rainiers to the top of the PCL standings (61-54) prior to being promoted to Seattle. He was selected as the manager of 2010 PCL AAA All-Star Game, Led the Rainiers to a PCL North Division championship in 2009 (74-70). He managed AA San Antonio in 2006, High-A Inland Empire from 2004-05, A Wisconsin in 2003 and High-A San Bernardino in 2001 and 2002. Brown spent 1994-2000 with the independent league Amarillo (TX) Dillas. He was the club's manager from 1998-2000, compiling a 203-77 (.725) record which included winning the Texas-Louisiana League Championship in 1999. He was named Panhandle Sports Hall of Fame Baseball Man of the Year in 1999. Along with his coaching duties with Amarillo, compiled a 60-24 record as a starting pitcher from 1994-99. He was named to the league All-Star team from 1995-98 and was named the league's Most Valuable Pitcher in 1995, 1997 and 1998. Brown spent 1989-93 pitching in the Toronto Blue Jays organization. He finished his pro career with a 90-49 overall record. He was originally selected by Toronto in the 29th round of the 1989 June draft. He resides in Amarillo, Texas, with wife, Cindy, and daughter Chloe Lynn.

## MANAGERIAL RECORD

YEAR	CLUB	LEAGUE	W	L	PCT.	FINISH
1998	Amarillo	Tex-LA (ind.)	64	20	.762	1st in division
1999	Amarillo	Tex-LA (ind.)	63	21	.750	1st in division/won championship
2000	Amarillo	Tex-LA (ind.)	76	36	.679	1st in division
2001	San Bernardino	California	76	64	.543	4th/1st in division
2002	San Bernardino	California	77	63	.550	1st/T2nd in division
2003	Wisconsin	Midwest	69	66	.511	2nd/7th in division
2004	Inland Empire	California	77	63	.550	2nd/2nd in division
2005	Inland Empire	California	58	82	.414	5th/5th in division
2006	San Antonio	Texas	60	78	.435	4th/4th in division
2007	Tacoma	PCL	68	76	.472	3rd in division
2008	Tacoma	PCL	80	64	.556	2nd in division
2009	Tacoma	PCL	74	70	.514	1st in division
2010	Tacoma	PCL	61	54	.530	1st in division/won championship*
	SEATTLE	AL	19	31	.380	
2011	Tacoma	PCL	70	74	.486	2nd in division
2012	Tacoma	PCL	63	81	.438	4th in division
2013	Tacoma	PCL	76	68	.527	2nd in division
2016	Jackson	SOU	84	55	.604	1st in division/won championship
Career I	MiLB Totals		1,091	969	.530	
Career	MLB Totals		19	31	.380	

<sup>\*</sup>named Mariners interim manager on Aug. 9, 2010.

# KATZ, Ethan

## PITCHING COACH

Ethan Katz begins his second season in the Mariners organization, his first as pitching coach with AA Arkansas. Spent the 2016 season as pitching coach for High-A Bakersfield. Prior to joining the Mariners spent two season in the Angels organization as pitching coach with A Burlington in the Midwest League (2013-14). While serving as the pitching coach for Harvard-Westlake (CA) High School, prior to his tenure with the Angels, he helped instruct 2012 first-round picks Lucas Giolito and Max Fried and guided Jack Flaherty and Conor Cuse in 2013 when the Wolverines won the Division 1 championship. He was a pitching coach during the 2012 summer in the Northwoods League. Katz was originally selected by the Seattle Mariners in the 47th round of the 2001 MLB June Draft from University HS (Los Angeles, CA), but did not sign. He was drafted by Colorado Rockies in the 26th round of the 2005 MLB June Draft from California State University Sacramento. He spent four seasons pitching in the minor leagues with the Rockies (2005-08).

# **HOWELL**, Roy

## **HITTING COACH**

Roy Howell begins his sixth season in the Mariners organization, including the last three seasons as the Mariners Double-A affliate's hitting coach. He managed the Tacoma Rainiers in 2014, replacing Rich Donnelly, who was originally tabbed as the team's skipper before being named the Mariners Major League third base coach in Spring Training. He served as coach for the High Desert Mavericks in 2012 and 2013. Prior to his tenure with Seattle, he spent the 2011 season as the manager for the Road Warriors travel team in the Atlantic League. He was also manager of the San Luis Rattlers in the California Collegiate League (2007-2010). He spent six seasons with the San Diego Padres minor league department (2000-05), including three seasons as manager at Short-A Eugene (2003-05) and three seasons as manager at Triple-A Portland (2000-02). Howell was selected by Texas in the first round of the 1972 draft out of Lompoc (CA) High School. He played in parts of 11 seasons in the Majors with Texas (1974-77), Toronto (1977-80) and Milwaukee (1981-84), batting .261 with 80 homers and 454 RBI in 1,112 games. He was an AL All-Star with Toronto in 1978 and played for Milwaukee in the 1982 World Series. He resides in Shell Beach, CA with his wife Carla and sons Troy and Daniel.

# MENCHACA, Eddie

# COACH

Eddie Menchaca begins his ninth season in the Mariners organization, his first as coach for AA Arkansas. Prior to 2017, he was of manager the Mariners California League affiliate (2014 with High Desert & 2015-16 with Bakersfield). He also spent three years managing A Clinton (2011-13), leading the Lumberkings to three consecutive postseason appearances. He managed Pulaski to a 37-28 record in 2010, winning the Appalachian League East. He was also a coach for Everett in 2009 and spent the 2008 season as coach for the Rookie Arizona League Mariners. Menchaca played shortstop for seven seasons in the Mariners Minor League system (2001-07), after being signed as a non-drafted free agent on June 24, 2001. He attended South Mountain Community College in Phoenix, Ariz. He resides in Phoenix, Ariz., with wife Lacey and two boys, Jonathan and Anthony.

# DOWNIE, B.J.

# ATHLETIC TRAINER

B.J. Downie enters his 10th year in the Mariners organization, his first as Athletic Trainer for AA Arkansas. He also spent the 2013, 2014 and 2016 season with Tacoma. Served in the same capacity with AA Jackson in 2015, High-A High Desert in 2012, Rookie Pulaski in 2011 and A Clinton in 2009 and 2010...also worked as the AZL Mariners trainer in 2001. For six years (2003-08) Downie worked for Foothills Sports Medicine in Ahwatukee, Ariz., and Peoria, Arizona. Prior to that was a trainer in San Francisco organization with the AZL Giants (2002) and A San Jose (2003). Downathletic trainer at Trover Sports Medicine (1997-99) and Advanced Fitness in Seattle (1999-2001). Downie graduated from Western Oregon University in 1995 with a BS in physical education and graduated from the University of Oregon in 1997 with an MS in exercise science. He resides in Nehalem, OR with wife Nayi. Downie has one son, Joseph.

# REIS, Aaron

# **PERFORMANCE COACH**

Aaron Reis begins his third season as a performance specialist in the Mariners player development department, his second with the Mariners AA affiliate (2016 with AA Jackson). He also spent the 2015 season with High-A High Desert in the California League. Prior to joining the Mariners organization spent two seasons with the Kansas City Royals as a minor league strength and conditioning coach, including the 2013 season with the AZL Royals and the 2014 season with Lexington in the South Atlantic League. He was awarded the PBSCCS Arizona League Strength and Conditioning Coach of the Year following the 2013 season. Also in 2013 he interned at EXOS (formerly Athletes' Performance) where he trained a variety of professional athletes from the Olympics and MLB along with the corporate and college prep population. In 2012 he was also a Sports Performance Intern at Stanford University. He earned his Master's of Science in Exercise Physiology from Southern Illinios University Edwardsville (2013) and Bachelor's of Science in Exercise and Sports Science with a Minor in Sports Psychology from University of Evansville (2010).

# **HIGH-A MODESTO NUTS**

# **CANHAM, Mitch**

### **MANAGER**

Mitch Canham begins his second season in the Mariners organization, his first as manager for Modesto. After wrapping up his professional career in 2014, began his managerial debut with the Clinton LumberKings. He led the LumberKings to an 86-56 recorded in 2016, the best overall record in the Midwest League. He received the Dave Henderson Minor League Staff Member of the Year by the Seattle Mariners following the 2016 season. Canham was drafted by the St. Louis Cardinals in the 41st round of the 2006 MLB June Draft from Oregon State University, but did not sign. He was selected by the San Diego Padres in the 1st round (57th overall) of the 2007 MLB June Draft from OSU. He played in eight minor league seasons with San Diego (2007-10), Oakland (2011), St. Louis (2012), Kansas City (2013) and Washington (2014), appearing in a combined 542 games. He graduated from Lake Stevens (WA) High School in 2002 and Oregon State University with a Bachelor of Arts in Business with an emphasis in business management. While at Oregon State, he was a leader of the Student Athletic Advisory Committee, an Academic All-American, a national representative for the PAC-10 and a two time National Champion. Canham is the founder and CEO of BASE By Pros LLC, an organization that provides personalized baseball instruction and mentorship to kids across the country. He resides in Marysville, WA with his wife Marlis and two children.

# **MANAGERIAL RECORD**

YEAR	CLUB	LEAGUE	W	L	PCT.	FINISH
2016	Clinton	MID	86	56	.606	1st in division/lost in championship
Career	MiLB Totals		86	56	.606	

# **WOODWORTH, Pete**

### PITCHING COACH

Pete Woodworth enters his second season with the Mariners organziation, his first as pitching coach for Modesto. He was named the pitching coach for the Clinton LumberKings on June 22, 2016. Woodworth comes to the Mariners organization from his alma mater Florida Gulf Coast University, where he served as the team's pitching coach for the past two seasons. He played for the Eagles from 2007-10, where he compiled a 25-9 career record, making him the school's all-time wins leader. In his senior season, he went 9-2 as part of a pitching staff that included 2010 first round pick and four-time MLB All-Star for the Chicago White Sox, Chris Sale. After the 2010 season, Woodworth signed as a free agent with the Tampa Bay Rays, and pitched for the GCL Rays in 2010 before returning to Florida Gulf Coast as a volunteer assistant coach from August 2011 until February 2012. With the GCL Rays, he posted a 2.42 ERA in 26 innings pitched over 17 appearances. From there he served as an area scout for the Rays before joining the coaching staff at Nova Southeastern University.

# **THURSTON, Joe**

# **HITTING COACH**

Joe Thurston begins his first season in the Mariners organization as hitting coach for Modesto. Prior to joining the Seattle organization, Thurston began his career as a professional coach with Rookie Bilings in the Cincinnati Reds organization. His 16-year (1999-2015) playing career spanned parts of 7 seasons in the big leagues with the Dodgers, Phillies, Red Sox, Cardinals and Marlins. Thurston's only Major League home run came on May 1, 2009 at Washington, when he connected off the Nationals' Logan Kensing. Thurston graduated from Vallejo high school in Vallejo, California. He was originally selected in 1997 by the Boston Red Sox in the 45th round (1,332nd overall) of the Major League Baseball draft, but did not sign with them and instead went to Sacramento City College, for which he delivered the game-winning hit to lead the Panthers to the 1999 state championship. He was drafted again in 1999, this time by the Los Angeles Dodgers in the 4th round (134th) of the 1999 Major League Baseball draft. Thurston grew up in and still resides in Fairfield, CA.

# **PANKOVITS, Jim**

COACH

Jim Pankovits begins his seventh season in the Mariners organization, his first a coach for High-A Modesto. He spent the last three seasons as the Mariners Minor League Infield Coordinator (2014-16). Pankovits managed the Peoria Javelinas in the Arizona Fall League in 2013. He also managed AA Jackson for three seasons (2011-13) and in 2012 led the Generals to a Southern League-best 79-61 record; at the time the 3rd-most wins in franchise history. Pankovits was a coach for team USA in the 2012 All-Star Futures game. Prior to joining the Mariners organization spent 16 years working in the Houston Astros Player Development Department, including two seasons as the manager of the Tri-City ValleyCats (2009-10). In 2010 led the ValleyCats to the New York-Penn League Championship. In addition to his managerial duties, he also served as the Astros Minor League Infield Coordinator. Pankovits managed at various levels in the Astros minor league system from 1995-1999 and 2006-08. In 2006 led Salem to its first Carolina League playoff berth since 1988, and was named the league's Manager of the Year. Prior to 2006, served six seasons as Houston's Minor League Defense Coordinator and as the Minor League Infield Coordinator in 2000. He began managerial career with Boston's AA club in New Britain (1992-94). Pankovits was originally selected by the Astros in the 4th round of the 1976 June Draft. He spent parts of five seasons with the Astros, compiling a .250 average in 318 games. He also played with San Diego, Pittsburgh, Los Angeles (NL) and Boston organizations. He resides in North Myrtle Beach, SC.

# **DILORETO, Josh**

### ATHLETIC TRAINER

Josh DiLoreto enters first season with the Mariners organization as Athletic Trainer for High-A Modesto. Prior to joining the Seattle organization was a trainer for Baptist Health Sports Medicine in Louisville, Kentucky. DiLoreto also worked as a minor league trainer with the Yankees (2015-16), Reds (2014) and Rays (2011). He was a graduate assistant trainer with the Mississippi State University baseball team in 2009-10 while he earned his Master's degree in Exercise Science He graduated from Eastern Kentucky University (B.S. Athletic Training) and Mississippi State University (M.S. Exercise Science). DiLoreto is a nationally certified athletic trainer through the BOC (Board of Certification).

# LYON, Andy

# PERFORMANCE COACH

Andy Lyon begins second season in the Mariners organization as Performance Coach for the Mariners High-A affiliate. Prior to joining the Mariners organization was a Sports performance internship at Arizona State University a Strength and Conditioning (2014), University of Washington (2013) and New Mexico State University (2012). He graduated with a Bachelor's Degree from New Mexico State University and a Master's Degree from Arizona State University in Exercise Science and Health Promotion. He was certified Strength & Conditioning Specialist (CSCS) through the National Strength & Conditioning Association (NSCA), Functional Movement Screening Level 1 (FMS level 1), and Precision Nutrition Level 1 (PN level 1). He resides in Phoenix, AZ.

#### THE CYCLE

Adrian Beltre became the fourth player in club history to hit for the cycle Sept. 1, 2008 at Texas...Beltre went 5-for-6 with 5 runs scored...he completed the cycle by hitting a home run in the second inning, single in the fourth and sixth innings, double in the seventh inning and triple in the 8th inning...Beltre also tied a club record with 5 runs scored and became the first player in club history to score 5 runs and record 5 hits in the same game...here is a list of the four Mariners who have hit for the cycle:

**Jay Buhner:** June 23, 1993 vs. Oakland (4x7, 2 R, 4 RBI) **Alex Rodriguez:** June 5, 1997 at Detroit (4x6, 3 R, 2 RBI) **John Olerud:** June 16, 2001 at San Diego (4x5, 3 R, 2 RBI) **Adrian Beltre:** Sept. 1, 2008 at Texas (5x6, 5 R, 3 RBI)

# A CLINTON LUMBERKINGS

SHINE, Pat MANAGER

Pat Shine begins his first season in the Mariners organization as Manager of Single-A Clinton. Prior to joining season spent three season as the Miami Marlins' administrative coach and video replay coordinator. From 2008-13 he spent six seasons in second stint as associate head coach at University of California-Irvine. He acted as hitting coach and third-base coach, as well as having responsibility of being the recruiting coordinator. In his six seasons with Anteaters, enjoyed four regional appearances and two super regional appearances. In 2007, was head coach at Cal State-Los Angeles, going 45-17-1 to earn trip to NCAA Division II College World Series and American Baseball Coaches Association West Region Coach of the Year honors. From 2005-06, was head assistant coach at UCLA, as well as hitting coach, third-base coach and recruiting coordinator. In each of his three seasons, Bruins had top-10 recruiting classes. Also helped Bruins to NCAA regional berth in 2006. In first stint with Anteaters (2002-04), was assistant head coach under John Savage In 2000, served as assistant coach at New Mexico, where Lobos claimed Mountain West Conference title. Was volunteer coach at UC-Berkeley from 1998-99, working with Bears' outfielders and serving as hitting/baserunning coach. Has also spent time coaching in various summer collegiate leagues. In 2000, was interim manager/pitching coach of Brewster Whitecaps, leading club to Cape Cod League title. In 1998-99, was manager and pitching coach with St. Cloud Riverbats in Northwoods League. Captured 1998 league title and '99 Manager of the Year honors. Shine played baseball collegiately at Whitworth College in Spokane, Wash., before transferring to Gonzaga, where he was named a team captain and led the Bulldogs to a third-place conference finish in 1995. He graduated from Gonzaga Prep High School in 1990 and was two-sport athlete (football and baseball). He was starting quarterback in senior season, leading Bulldogs to a No. 9 national ranking by USA Today.

# **MATHIS, Doug**

# PITCHING COACH

Doug Mathis is in his first season as a professional coach following a 12-year playing career that included three seasons in the in Major Leagues and stints in the KBO League, and Nippon Professional Baseball (NPB). He made his Major League debut with the Texas Rangers in 2008 and over parts of threes seasons went 3-3-1 with a 4.84 ERA in 45 games, 6 starts. Mathis attended Show Low High School in Show Low, Arizona. He was drafted by the Los Angeles Dodgers after his senior year. He did not sign with the Dodgers, but instead attended Central Arizona College in Coolidge, AZ. After his first year at Central Arizona, Mathis was drafted in the 31st round by the Seattle Mariners. He declined once again and decided to attend the University of Missouri. After one year, he was drafted by the Rangers in 2005 and signed a minor league contract.

# FLORES, David

# **HITTING COACH**

David Flores is in his first season with the Mariners organization as hitting coach with the Clinton LumberKings. Prior to joining the Seattle organization he was a volunteer coach for two seasons with Sacramento State University (2015-16). Flores played at Sacramento State from 2005-08 and still ranks highly in program history in a number of career records. He is the all-time program leader with 57 career doubles and is tied for second in program history with 128 career runs scored, third with 226 career hits, and eighth in career RBIs. He was a 2007 first team All-WAC selection and was second team All-WAC in 2006 and 2008. Flores was drafted by the Houston Astros in the 18th round of the 2008 MLB First-Year Player Draft. He played four seasons of professional baseball and reached the AA level in 2011. He totaled a .258 batting average with 47 home runs and 192 RBI teams before retiring in 2011.

### **ROOKIE QUALIFICATIONS**

A player shall be considered a rookie unless, during a previous season or seasons, he has (a) exceeded 130 at bats or 50 innings pitched in the Major Leagues; or (b) accumulated more than 45 days on the active roster of a Major League club or clubs during the period of 25-player limit (excluding time in military service and time on the disabled list).

# LOFTON, James

COACH

James Lofton begins his fourth season in the Mariners organization, his first as a coach with A Clinton. He spent the previous two season as a coach with the Arizona League Mariners. Lofton was selected by the Cincinnati Reds in the 13th round of the 1993 June Draft out of the University of Nebraska. He played in the Cincinnati, Boston and Baltimore organizations (1993–2007), also played in Mexico and Taiwan as well as in several independent leagues. He made his Major League debut in 2001 with Boston, appearing in 8 games. Lofton was named 7 All-Star teams including the Pioneer (1994) and Western League (98, 99, 00) and was also part of 6 championship teams in 16 minor league seasons.

# **DANLEY, Lyle**

# ATHLETIC TRAINER

Lyle Danley begins second season in the Mariners organization as Athletic Trainer, his first with A Clinton. Spent the 2016 season as trainer for Short-A Everett in the Northwest League. Prior to joining the Mariners organization was a Graduate Student Athletic Trainer at Texas A&M Athletics in College Station, TX (2014-16), contract Athletic Trainer at The Physicians Centre Hospital in Bryan, TX (2014-16), Athletic Training Intern at Lubbock Sports Rehab in Lubbock, TX (2012-14) and Athletic Training Intern at Texas Tech Athletics in Lubbock, TX (2010-14). He was also an Athletic Trainer intern during the pre-season with the Baltimore Ravens in 2012. Danley graduated with a MS in Athletic Training at Texas A&M University in 2016 and BS in University Studies at Texas Tech University in 2014. He resides in Tularosa, NM.

# **HOWEY, Paul**

# PERFORMANCE COACH

Paul Howey begins his third season in the Mariners organization as a Performance Coach with the Clinton LumberKings. His coaching background includes coaching baseball at both Abilene Christian University and McMurry University. He is a Certified Strength and Conditioning Specialist, through the National Strength and Conditioning Association. Howey graduated from Abilene Christian University, were he played baseball and earned a degree in Exercise Science. resides in Seacy, AR with wife Liz.

# **CONSECUTIVE MULTI-HIT GAMES**

1.	Desi Relaford	8 (8/31-9/9, 2002)
2.	Ichiro Suzuki	, ,
	Ichiro Suzuki	7 (6/20-27, 2009)
	Ichiro Suzuki	7 (5/13-20, 2007)
	Ichiro Suzuki	
	Ichiro Suzuki	7 (5/11-18, 2001)
	Joey Cora	7 (5/18-25, 1997)
	Ken Griffey Jr.	7 (8/13-19, 1991)

# SHORT-A EVERETT AQUASOX

# MORENO, Jose

### **MANAGER**

Jose Moreno begins his 17th season in the Mariners organization, his first as Manager of Short-A Everett. Prior to 2017, spent the last four seasons as Latin American Field Coordinator. He managed Pulaski in 2009 and 2012, Everett in 2008, 2009 and 2010 and High Desert in 2011. In 2010 he led Everett to the Northwest League Championship, the franchise's first title since 1985. He finished with 49 wins, most by an Everett club (previous was 44 in 2002), and tied a franchise record equaled by the 1987 Everett Giants. He led the Peoria Mariners to an Arizona League Championship with a 37-19 record in 2007. He was manager for the Mariners Venezuelan Summer League team from 2001-2006. Moreno also spent five seasons the third base coach with Cardenales de Lara in the Venezuelan Winter League (2005-09). He resides in Peoria, Ariz., with wife, Milexa Elena, and daughters, Arantxa Andreina and Albani Andreina, and son Andy Jose.

# **MANAGERIAL RECORD**

Career	Totals		234	245	.489	
2012	Pulaski	Appalachian	29	38	.433	5th in division
2011	High Desert	California	59	81	.421	4th in division
2010	Everett	Northwest	49	27	.645	1st in division/NWST LG. Championship
2009	Pulaski	Appalachian	28	36	.438	4th in division
2008	Everett	Northwest	32	44	.421	4th in division
2007	Peoria	Arizona	37	19	.661	1st/2nd in division
YEAR	CLUB	LEAGUE	W	L	PCT.	FINISH

# **ACEVEDO**, Danielin

# PITCHING COACH

Danielin Acevedo begins his 10th season in the Mariners organization, his first as pitching coach for Short-A Everett. He spent nine seasons as a pitching coach in the Dominican Summer League. He was originally signed as a non-drafted free agent by the Philadelphia Phillies in 1999 and continued to play until 2006. In 2004 he was named the Most Valuable Pitcher for the Arizona League Athletics.

# **KNIGHT, Austin**

# HITTING COACH

Austin Knight begins his first season in the Mariners organization as hitting coach for Short-A Everett. Prior to joining the Seattle organization, Knight spent one season as Head Coach of Northeast Texas Baseball. Knight was promoted in January of 2016 after serving one year as Recruiting Coordinator. Knight spent the previous two years as Volunteer Assistant at Texas A&M, and two years as a Volunteer Assistant at Dallas Baptist University. In 2015, the Eagles finished with a record of 30-21 and making it to the Semi-Finals of the Regional Tournament. In Knight's two years at Texas A&M, the Aggies competed in the SEC at a high level, making their 7th and 8th consecutive trips to the NCAA Regional Tournament. Knight was the infield coach for both seasons, as well as the first base coach in 2014. In his first two coaching years at Dallas Baptist, the Patriots made their first ever run to the NCAA Super Regional in 2011 and a NCAA Regional Championship game in 2012. Knight spent a summer coaching in the Texas Collegiate League for the Coppell Copperheads as well as the Northwoods League for the Lacrosse Loggers. As a player, Knight was a fouryear starter at Dallas Baptist. He earned Freshman All-American honors his rookie season in 2007 after hitting .338 with 12 doubles and 43 RBI. He started every game at shortstop for the Patriots' 2008 squad that advanced to the College Station regional. Knight earned his Bachelor of Arts in Biblical Studies from Dallas Baptist in May 2010. He was awarded a Master of Education in Kinesiology from DBU in May 2012. His younger brother, Nash also played baseball at Dallas Baptist and currently plays in the Toronto Blue Jays organization.

#### **CAREER HR LEADERS BY POSITION**

P - Felix Hernandez, 1 C - Dan Wilson, 86 1B - Alvin Davis, 130 2B - Bret Boone, 142 3B - Kyle Seager, 122 SS - Alex Rodriguez, 189 LF - Raul Ibañez, 119 CF - Ken Griffey Jr., 380 RF - Jay Buhner, 293 DH - Edgar Martinez, 243 BOTTIN, Andy COACH

Andy Bottin begins his 23rd year as a coach in the Mariners system, his first season with Short-A Everett since 2001. He spent the last seven seasons as coach for the AZL Mariners (2010-2016). He managed the AZL Mariners to a 2009 Arizona League Championship and named 2009 Arizona League Manager of the Year. He spent the 2008 season as manager of the Arizona League Mariners and named 2008 Mariners Player Development Staff Member of the Year. He was a coach for the AZL Marineres from 2002-2007 and was a coach for Short-A Everett from 1995-2001. Bottin spent 20 years as a policeman in Seattle, retiring from the force January 15, 1995. He played in the New York Yankees system 1967-72 and reached the triple-A level, but his career was cut short by military service in Vietnam. He is a member of both the ASA and USSSA softball Halls of Fame. He resides on Camano Island, WA with wife Jeni. He has two children, daughter Danielle and son Andy, and five grandchildren.

# **BENNETT**, Taylor

# ATHLETIC TRAINER

Taylor Bennett enters his first season with the Mariners organization as Athletic Trainer for the Short-A Everett. A native of Page, Arizona, Bennett most recently served as an assistant athletic trainer for the University of the Incarnate Word where he worked with the football and fencing teams. Before working at UIW, he spent two years as a graduate assistant at New Mexico State University where he earned his master's degree in education while serving as the athletic trainer for the NMSU baseball and cheer teams. In 2016 Taylor earned the annual Aggie Athletic Trainer of the Year award. Prior to his time in New Mexico, Taylor earned his bachelor's degree in athletic training from Northern Arizona University. As a student at NAU he completed internships with Arizona State University, the Arizona Diamondbacks, and USA Volleyball. He has also published a case study that analyzed risk factors related to UCL injury in collegiate baseball pitchers. He is nationally certified by the NATA Board of Certification.

# **APODACA**, Michael

# PERFORMANCE COACH

Michael Apoddaca begins second season in the Mariners organization as Performance for Short-A Everett. Prior to joining the Mariners spent two seasons working in the Detroit Tigers organization as a Strength and Conditioning coach with Single-A Connecticut in 2014 and Single-A West Michigan in 2015. He was Strength and Conditioning intern at New Mexico State University in 2013. Apodaca graduated from New Mexico State University with a B.S. in Kinesiology with a minor in Exercise Science. He is certified through the NSCA as a certified strength and conditioning specialist (CSCS). He resides in Rio Rancho, NM.

M	ARINERS	WHO HAVE H	IIT 25+ H	OME RUNS	
Ken Griffey Jr.	56 (1998)	Alex Rodriguez	36 (1996)	Jay Buhner	27 (1991)
Ken Griffey Jr.	56 (1997)	Bret Boone	35 (2003)	Ken Phelps	27 (1987)
Ken Griffey Jr.	49 (1996)	Richie Sexson	34 (2006)	Jim Presley	27 (1986)
Ken Griffey Jr.	48 (1999)	Raul Ibañez	33 (2006)	Alvin Davis	27 (1984)
Ken Griffey Jr.	45 (1993)	Gorman Thomas	32 (1985)	Lee Stanton	27 (1977)
Nelson Cruz	44 (2015)	Russell Branyan	31 (2009)	Kyle Seager	26 (2015)
Jay Buhner	44 (1996)	Paul Sorrento	31 (1997)	Adrian Beltre	26 (2007)
Nelson Cruz	43 (2016)	Tino Martinez	31 (1995)	Jay Buhner	26 (2000)
Alex Rodriguez	42 (1999)	Kyle Seager	30 (2016)	Edgar Martinez	26 (1996)
Alex Rodriguez	42 (1998)	Raul Ibañez	29 (2013)	Phil Bradley	26 (1985)
Alex Rodriguez	41 (2000)	Edgar Martinez	29 (1998)	Kyle Seager	25 (2014)
Jay Buhner	40 (1997)	Edgar Martinez	29 (1995)	Jose Lopez	25 (2009)
Jay Buhner	40 (1995)	Alvin Davis	29 (1987)	Adrian Beltre	25 (2008)
Ken Griffey Jr.	40 (1994)	Willie Horton	29 (1979)	Adrian Beltre	25 (2006)
Robinson Canó	39 (2016)	Edgar Martinez	28 (1997)	Mike Cameron	25 (2002)
Richie Sexson	39 (2005)	Jim Presley	28 (1985)	Mike Cameron	25 (2001)
Bret Boone	37 (2001)	Jay Buhner	27 (1993)	Jay Buhner	25 (1992)
Edgar Martinez	37 (2000)	Ken Griffey Jr.	27 (1992)	Danny Tartabull	25 (1986)

# **ROOKIE PEORIA MARINERS**

# LIVINGSTON, Zac

### **MANAGER**

Zac Livingston begins second season in the Mariners organization as Manager for the Arizona League Mariners. In 2016, he led the Mariners to an Arizona League Championship; the Mariners went 31-24 Arizona League West, which was the 2nd-best record in the Arizona League West Division and T4th-best record in the league. Livingston was slected by the Los Angeles Angels in the 34th round of the 2012 MLB First-Year Player Draft from Arizona Christian University (Phoenix, AZ). Livingston spent parts of four seasons in the Angels farmsystem, appearing in 54 career games. He graduated from Millenium High School in Goodyear, Arizona.

### MANAGERIAL RECORD

YEAR	CLUB	LEAGUE	W	L	PCT.	FINISH
2016	Peoria	Arizona	31	24	.564	1st in division/Arizona Lg. Championship
Career	MiLB Totals		31	24	.564	

# MONZON, YOEL

### PITCHING COACH

Yoel Monzon begins second season in the Mariners organization as Pitching Coach for the Arizona League Mariners. He originally signed as a non-drafted free agent by the Colorado Rockies on May 21, 1999. He spent four seasons in the minor leagues (1999-2002) and one season in the Cleveland organization (2003). He resides in Miami, FL.

# **HERNANDEZ.** Moises

### PITCHING COACH

Moises Hernandez begins second season in the Mariners organization, his first as Pitching Coach for the Arizona League Mariners. Made his coaching debut in 2016 as a pitching coach for Short-A Everett. He is the older brother of Mariners pitcher Felix Hernandez. Moises spent 12 seasons pitching in the minor leagues for Baltimore (2003-05), Atlanta (2006-09) and Seattle (2010-14).

# **HOCKING**, Denny

# HITTING COACH

Denny Hocking begins his first season in the Mariners organization as Hitting Coach for the Rookie Arizona League Mariners. Prior to joining the Mariners organization spent four seasons in the Angels organization, including the 2016 season as Infield Coordinator. He spent the 2014 and 2015 seasons as manager of Adv.-A Inland Empire after a year with Arizona League Angels in 2013. He was named Angels' Preston Gomez Manager of the Year in 2013. Hocking spent the previous two seasons as Baltimore's field coach for their Double-A affiliate in Bowie. After a 16-year playing career, the Southern California native retired following the 2005 season before reentering the game as a coach in 2010. His initial coaching job came as Single-A Frederick Keys (Baltimore) hitting coach in 2010. He was named fielding coach for the Bowie Baysox the following season. The 13-year Major League veteran compiled a .251 (591/2358) career average with 25 home runs and 226 RBI in 954 games with Minnesota (1993-2003), Colorado (2004) and Kansas City (2005). He played for 2002 Twins team that squared off against the Angels in the American League Championship Series. He set an American League record for errorless starts at second base with 113 from Sept. 16, 1993-Sept. 13, 1999. Hocking Made his Major League debut Sept. 10, 1993 at Texas as a pinch-runner in the first game of a doubleheader and recorded his first hit in game two off Charlie Liebrandt. When he reached the Major Leagues, he became the lowest-drafted player in Twins history to reach the big leagues. He was originally drafted by the Twins in the 52nd round of the 1989 draft. 1988 graduate of West Torrance (CA) HS, where he played baseball and basketball. He attended El Camino CC, where he majored in journalism. His Grandfather Frank Hocking played football at Penn State and his aunt, Pamela Arndt, was an alternate on the USA Track and Field team for the 1964 Pan-American game. In between his playing and coaching days, hosted a national baseball show for FOX Sports Radio.

UMBRIA, Jose COACH

Jose Umbria begins his seventh season in the Mariners organization, his first as coach for the AZL Mariners. He spent the previous two seasons as manager of the Dominican Summer League Mariners. Spent the 2014 as coach fo the AZL Mariners and the 2010-2013 seasons as a coach for the Venezuelan Summer League team. Prior to joining the Mariners, coached in the Paralela League with Lara in 2008. Umbria originally signed by the Toronto Blue Jays as a non-drafted free agent in 1995 and played in the minor leagues until 2005. He won the 2004 Eastern League Championship while playing for the New Hampshire Fisher Cats. He played with Alexandria in the Independent League for two seasons (2007-08). He resides in Barquesimeto with wife Yelitza and daughter Marian Alicia.

# **ROETTER, Randy**

# ATHLETIC TRAINER

Randy Roetter begins his 30th season with the Mariners organization, his 16th with the AZL Mariners. He was named the 2011 Mariners Player Development Staff Member of the Year. Roetter spent 1990-2001 as the trainer with the Tacoma Rainiers. He was named 1995 Minor League Athletic Trainer of the Year by the PBATS and named PCL Trainer of the Year in 1993. He was trainer for Williamsport of the Eastern League in 1989. Roetter started career in Mariners organization with Wausau in 1988. Prior to joining the Mariners organization was head athletic trainer and director of intramurals at Thiel College (1986-88). He spent 1986 as the assistant athletic trainer at Youngstown State. He worked as a trainer in the Chicago Cubs system, 1982-85. Roetter received B.A. in education from Youngstown State in 1981 and master's degree in physical education from Kent State in 1982. He is member of the National Athletic Trainers' Association and the National Strength and Conditioning Association and a licensed massage therapist and a medical massage practitioner. He is member of NASM-PES and NSCA-CPT. He resides in Phoenix, AZ with his wife Venessa and son Randy.

### CHILDS. Kevin

### PERFORMANCE COACH

Kevin Childs begins his second season in the Mariners organization as Performance Coach for the Arizona League Mariners. Prior to joining the Mariners organization, spent two years as an Olympic Sports Strength and Conditioning volunteer and Appalachian State University (2014-15). In 2014 was Strength and Conditioning intern at Clemson University and spent 2012-2013 as a volunteer Strength Coach for Lander University. Childs graduated from Appalachian State University with a M.S. in Exercise Science with concentration in Strength and Conditioning. He also graduated from Lander University with a B.S. in Exercise Science. He also played three season of baseball for Bearcats after transferring from Wingate College in 2010. He is certified through the NSCA as a certified strength and conditioning specialist (CSCS). He resides in Anderson, SC.

# RUIZ, Isaac

# **CLUBHOUSE MANAGER**

Isaac Ruiz begins his 11th season in the Mariners organization, his fifth since being promoted to Minor League Clubhouse Manager. He spent six season with the Mariners as assistant minor league clubouse manager after joining the Mariners organization during Instructional League in 2006. Ruiz worked with the Milwaukee Brewers during Spring Training in 2005 and 2006 and the 2005 and 2006 seasons with Short-A Eugene Emeralds in the San Diego Padres organization. He attended Glendale Community College and resides in Glendale, AZ.

#### QUALIFYING NUMBERS

To qualify for the **batting**, **slugging** or **on-base percentage** championship, a player must have a minimum of 502 plate appearances or 3.1 plate appearances per number of his team's games.

To qualify for the **ERA** title, a pitcher must have at least 162.0 innings pitched.

To qualify for the **Fielding** championship:

- a catcher must have played in at least 81 games.
- an infielder or outfielder must have played in at least 108 games.
- a pitcher must have at least 162.0 innings pitched.

# **ROOKIE DSL MARINERS**

# **VALERIO**, Martin

### **Administrative Director of Dominican Republic Operations**

Martin Valerio begins his seventh season in the Seattle Mariners organization. He started his career in MLB as an assistant in Baseball Operations in 2005. From 2006-07 was a baseball operations coordinator for Latin America. Valerio was the academy director for the New York Yankees in the Dominican Republic after joining the official bank for MLB to lead all their baseball business and financial education program for the players in MLB academies in the Dominican Republic. He graduated as a lawyer from PUCMM and also has a master's degree in corporate law. He resides in Santo Domingo, DR with wife Dorys and twin daughters Alma and Paz.

# NICOLAS, Cesar

MANAGER

Cesar Nicolas begins second season in the Mariners organization, his first as Manager of the Dominican Summer League Mariners. He spent the 2016 season as hitting coach for Single-A Clinton. Prior to joining the Mariners organization spent three years in Business Development with USA Distributors, Inc. He was drafted by the Arizona Diamondbacks in the 5th round of the 2004 MLB June Draft out of Vanderbilt (TN) University. He appeared 7 seasons in the minor leagues with Arizona (2005-2009) and Detroit (2010-11) and also played in two seasons in the Independent Leagues (2012-13). He resides in Miami, FL.

# **VELOZ**, Jose

### PITCHING COACH

Jose Veloz begins his first season with the Mariners organization as Pitching Coach for the Dominican Summer League Mariners. Prior to joining the Mariners he spent three years with the MLB development program as a pitching coach for international talent development in the Dominic Republic 2013-2016. After ending his playing career, he spent five years as a pitching coach in the San Diego Padres organization and was also pitching coach for the Oakland A's Dominican summer League affiliate 2006 and 2007. Veloz signed as a non-drafted free agent player with Oakland A's on August 27, 1998, playing three seasons in the minor leagues.

# LANGAIGNE, Selwyn

# **HITTING COACH**

Selwyn Langaigne begins his third season in the Mariners organization as a coach with the Dominican Summer League Mariners. Prior to joining the Mariners spent four seasons coaching in Venezuela. He spent seven seasons playing in the Toronto minor league system, reaching as high as AAA (1996-2002). He also spent one season in the Minnesota Twins minor league organization (2005) and seven seasons in the independent leagues (2003-04, 2006-2010). He resides in Barquisimeto, Lara, Venezuela with wife Fanny Alvarado and 3 sons.

# PAZ, Richard

# **INFIELD COACH**

Richard Paz begins his fifth season in the Mariners organization, his third with the Mariners in the Domincan Summber League. He was a coach for the Mariners Venezuelan Summer League team in 2013 and 2014. Prior to joining the Mariners spent the 2012 season as a coach for the Grand Prairie AirHogs in the Independent League. He was also a coach for the VZL Reds in 2010 and managed the club in 2011. Paz reached as high as Triple-A during 15 seasons in the minor leagues (Brewers, White Sox and Astros) and one in Italy. He resides in Miranda, Venezuela.

# **CABALLERO**, Luis

### COACH

Luis Caballero begins his second season in the Mariners organization, his first as a coach with the Dominican Summer League Mariners. After wrapping up his playing career began his coaching career in 2016 with the A Clinton LumberKings. Signed out of Panama on January 10, 2010 by the Atlanta Braves, Caballero was acquired by the Mariners as the player to be named later in the trade that sent Jack Wilson to the Braves. Caballero played six total seasons in the minor leagues, four of them being with the Mariners.

# **OSUNA**, Renny

COACH

Renny Osuna enters his first season in the Mariners organization as a coach for the Dominican Summer League Mariners. He begins his coaching career after finishing his playing career following the 2016 season. Osuna was originally selected by the Texas Rangers in the 32nd round of the 2005 MLB First-Year Player Draft out of New Mexico Junior College. He played 11 minor league seasons, including six seasons with the Rangers (2006-2011), one season with the Angels (2012) and one with the Mariners (2016). Also played three seasons in the independent leagues (2013-15).

### PONS. Alexander

### PERFORMANCE SPECIALIST

Alexander Pons begins his third year as a Sport Performance Specialist with the Dominican Summer League Mariners. Pons has previous experience as a Director and Coach of Performance Zone training in Sarasota Florida, where he ran multiple NFL combined camps as well as prepared professional athletes from baseball, tennis and many other sports 2009-2014. In addition he was also the Florida Golf Cost Team Olympic Weight Lifting Coach. Prior to that, Pons was a Strength and Conditioning Coach and a Head Assistant Wrestling Coach from 1998-2008 at Elmhurst College in Illinois as well as coaching the Illinois Junior National Wrestling team from 2005 to 2013 where he coached multiple NCAA All Americans including National Champions, one world champ, one Olympian and world medalist. Pons obtained a Bachelors in Exercise Physiology and Physical Education in (2005) from Elmhurst College, and Master in Physical Culture and Sports (1997) from the University of Science in Physical Culture and Sports in Cuba. Before moving to the United States at the age of 26, he spent his time in his native country Cuba training as a young athlete at the National Academy of Sports performance in Camaguey, Cuba as well as at the Junior National Teams of Sports Performance Center Guiraldo Cordova Cardin in Habana. He resides in Florida with his wife and two kids.

# SANTIAGO, Leonardo

### ATHLETIC TRAINER

Leonardo Santiago begins his ninth season in the Mariners organization as a trainer for the DSL Mariners in the Dominican Summer League. Prior to joining the Mariners organization, he worked as an athletic trainer with the Minnesota Twins in the DSL (2008). Santiago graduated as a certified physical therapy technician from the Juan Pablo Duarte Olympic Center, Santo Domingo, Dominican Republic. He is currently advancing his studies at the Universidad Catolica Santo Domingo to graduate as a licensed Physical Therapist.

# FRIARS, Bladimir

# **ATHLETIC TRAINER**

Bladimir Friars begins his first season in the Mariners organization as a trainer for the DSL Mariners in the Dominican Summer League. Prior to joining the Mariners organization, he worked as an athletic therapist at Diamond Gym in Santo Domingo and also as a personal trainer for various major league/minor league players (2015). He served as a trainer with the DSL Tampa Bay Rays and Mata de Palma Baseball Club (2014). Friars graduated with a diploma in Rehabilitation Studies from the Universidad Nacional Evangelica, Santo Domingo, Dominican Republic. He resides in Santo Domingo, Dominican Republic.

# **DRULLARD**, George

# PERFORMANCE COACH

George Drullard begins his first season with the Mariners organization as a performance coach for the Dominican Summer League Mariners. Drullard was originally signed by the Mariners as a non-drafted free agent on January 1, 2009 and played four seasons in the minor leagues with the Mariners. After ending his playing career in 2012, Drullard came back to the Dominican Republic and resumed his study at college of Physiotherapy and to develop and improve his English education. Also he started to work for the MLB development program.

# ROSA, Jose

# PERFORMANCE COACH

Jose Rosa begins his first season with the Mariners organization as a performance coach for the Dominican Summer League Mariners. He was originally signed by the Mariners as a non-drafted free agent on May 30, 2012 and spent four seasons in the minor leaguess, all with the DSL Mariners.

# MINOR LEAGUE PLAYERS

ALCANTARA, Luis RHP

**AGE:** 17, turns 18 on Sept. 30 **BORN:** 9-30-99

BATS: Right THROWS: Right HEIGHT: 6-0 WEIGHT: 180

RESIDENCE: La Victoria, Santo Domingo, DR

ACQUIRED: Signed as a non-drafted minor league free agent on Aug. 31, 2016; signed

by Mariners scout Nilson Antigua.

Luis Miguel Alcantara...is under contract for the 2017 season.

**ALFONSO. James** 

AGE: 25, turns 26 on Sept. 3 BORN: 9-3-1991 in Weymouth, MA

BATS: Right THROWS: Right HEIGHT: 5-10 WEIGHT: 195

RESIDENCE: Raynham, MA

**ACQUIRED:** Mariners 30th round selection in the 2014 MLB First-Year Player Draft; signed by Mariners scout Brian Nichols.

James Oliver Alfonso...Played two years of baseball at Coyle and Cassidy (MA) High School before transferring to Bridgewater-Raynham (MA) Regional for his final two seasons and graduated in 2010...graduated from University of Hartford (CT) in May, 2014...2014 America East Second Team All-Conference, 2013 and 2014 America East All-Academic Team and 2014 New England Intercollegiate Baseball Association (NEIBA) All-Star...2014: Began his professional career with the AZL Mariners appearing in 12 games before being promoted to Everett on July 17...recorded a season-high 4 hits on Aug. 13 at Vancouver (4x7, RBI)...2015: Reached base safely in 24 of 25, including 18 games with hits with Clinton...season on a 7-game hitting streak, July 30-Aug. 14, (.556/15x27, 2 R, 2 2B, 3 RBI, 2 BB)...recorded a season-high 4 hits on Aug. 5 at West Michigan (4x4, R)...placed on the 7-day Disabled list on Aug. 15 for the remainder of the season with a posterior cruciate ligament injury to right knee...2016: Appeared in 80 games with A Clinton...opened the season with a season-high 10-game hitting streak, April 9-26 (.326/14x43, 4 R, 3 2B, HR, 8 RBI, 3 HBP).

#### PLAYING RECORD

YEAR	CLUB	LG	AVG.	G	AB	R	Н	TB	2B	3B	HR	RBI	SH	SF	HB	BB	S0	SB-CS	SLG	OBP	E
2014	Peoria	AZL	.216	12	37	4	8	15	4	0	1	5	0	0	0	2	9	0-0	.405	.256	0
	Everett	NWST	.254	19	59	6	15	23	2	0	2	6	0	0	1	7	15	0-0	.390	.343	0
2015	Clinton	MID	.393	25	89	9	35	39	4	0	0	11	0	1	5	4	13	0-0	.438	.444	1
2016	Clinton	MID	.214	80	276	20	59	88	20	0	3	28	6	1	11	25	72	0-3	.319	.299	6

ANDERSON, Jack

RHP

C

AGE: 23 BORN: 1-10-94 in Chicago, IL

BATS: Right THROWS: Right HEIGHT: 6-3 WEIGHT: 210

**RESIDENCE:** Evanston, IL

**ACQUIRED:** Mariners 23rd round selection in the 2016 MLB First-Year Player draft; signed by Mariners scout Ross Vecchio.

Jack Donald Anderson...graduated Evanston Township (IL) High School in 2012... graduated Penn State University in 2016 with a major in supply chain and information systems...Academic All-Big Ten in 2014 and 2015...2016: Spent most of the season with the Rookie AZL Mariners, but made season debut and final appearance of the season with Short-A Everett (6/25 and 9/44)...did not allow an earned run in 11.1 innings over 10 games combined between Everett and AZL Mariners, June 25-July 30 (6 H, 2 R/0ER, 3 BB, 9 K)... among Arizona League pitchers ranked T2nd in saves (6) and T18th in wins (3)...earned first professional win on July 4 at AZL Royals (2.0,1,2,0,2,2)...made 2 appearances with Everett, his first and last of the season: June 25 vs. Boise (1.0,1,0,0,1,0) and Sept. 4 vs. Spokane (1.0,1,0,0,0,0).

YEAR	CLUB	LG	W-L	ERA	G	GS	CG	SH0	SV	IP	Н	R	ER	HR	HB	BB	S0	WP	BK
2016	Peoria	AZL	3-1	1.89	16	0	0	0	6	19.0	19	10	4	0	2	6	18	3	0
	Everett	NWST	0-0	0.00	2	0	0	0	0	2.0	2	0	0	0	0	1	0	0	0

ANDERSON. Matt

AGE: 25, turns 26 on Nov. 18 BORN: 11-18-91 in Colorado Springs, CO

**BATS:** Right THROWS: Right **HEIGHT:** 6-1 WEIGHT: 210

**RESIDENCE:** Claremont. CA

ACQUIRED: Signed as a non-drafted free agent on August 3, 2012; signed by Mariners scout John Ramev.

Matthew Mark Anderson...graduated from Claremont (CA) High School in June, 2008... graduated from Chaffev (CA) College in 2011...selected by the Florida Marlins in the 41st round of the 2011 June Draft, but did not sign...played 2012 season at California State Long Beach...2012: Began pro career with the AZL Mariners, appearing in 6 games in relief...2013: Began season with Clinton...tossed at least 6.0 innings in 9 of 16 starts. including 8 quality starts...went 2-1 with a 1.86 ERA (6 ER, 29.0 IP) in 5 starts in June... promoted to High Desert on July 11...2014: Split season between High-A High Desert (4/3-5/6 & 8/8-9/1) and AA Jackson (5/10-7/31)...went 2-0 with a season-high 16.0 scoreless over 3 starts, April 25-May 6 with High Desert...set season-highs in innings pitched and strikeouts with Jackson on July 3 vs. Mobile (8.0,8,3,3,1,9,HR)...on DL with a back muscle strain on the right side...played for Surprise in the AFL (9 G, 0-1, 10.80 ERA, 16 ER, 13.1 IP)...2015: Spent majority of season with AA Jackson, but made final 3 appearances with AAA Tacoma (9/1-end of season)...led all Mariners farmhands with 10 saves...among Southern League relievers, finished 3rd in average (.239) and baserunners per 9.0 innings (11.97) and 5th in strikeouts per 9.0 innings (8.49)...also ranked T7th in the league with 44 appearances and T9th with 10 saves...2016: Made 41 relief appearances with AA Jackson...among Southern League relievers, ranked 3rd in fewest walks per 9.0 innings (2.34) & T14th in games (41)...after allowing 9 runs over his first 7 games to open the season, April 7-May 4 (9.35 ERA/9 ER, 8.2 IP), went 3-1 with 3 saves and a 2.72 ERA (16 ER, 53.0 IP) over final 34 games of the season, May 5-Sept. 3.

#### **PLAYING RECORD**

YEAR	CLUB	LG	W-L	ERA	G	GS	CG	SHO	SV	IP	Н	R	ER	HR	HB	BB	S0	WP	BK
2012	Peoria	AZL	2-0	0.00	6	0	0	0	0	8.2	2	0	0	0	0	2	12	1	0
2013	Clinton	MID	4-6	3.86	16	16	0	0	0	86.1	79	41	37	8	2	26	54	5	0
	High Desert	CAL	2-4	5.90	10	10	0	0	0	50.1	47	38	33	8	6	28	43	3	0
2014	High Desert	CAL	3-3	4.59	14	7	0	0	1	51.0	47	26	26	4	1	19	46	1	0
	Jackson	SOU	3-5	5.16	13	13	0	0	0	66.1	80	44	38	5	2	14	45	5	0
2015	Jackson	SOU	3-5	3.90	44	1	0	0	10	67.0	64	35	29	5	4	23	63	9	0
	Tacoma	PCL	0-0	11.25	3	0	0	0	0	4.0	4	5	5	1	0	2	4	0	0
2016	Jackson	SOU	3-1	3.65	41	0	0	0	4	61.2	63	26	25	2	2	16	56	4	0

### ANDRADE, Greifer

2016 Mariners

INF

**AGE**: 20 BORN: 1-27-97 in Paramo Tucani, VZ

**BATS:** Right **THROWS:** Right **HEIGHT:** 6-0 **WEIGHT: 170** 

**RESIDENCE:** Santa Maria, VZ

ACQUIRED: Signed as a non-drafted free agent on July 3, 2013; signed by Mariners scouts Tim Kissner, Emilio Carrasquel, Fernando Soto and Luis Feunmayor.

Greifer Chourio Andrade...2014: Began professional career with the VSL Mariners... hit safely in 18 of 19 games, May 16-June 12 (.365/27x74, 16 R, 8 2B, 13 RBI, 7 SB)... also appeared in 5 games with the DSL Mariners, Aug. 16-21...2015: Spent with the DSL Mariners-1...reached base safely in 47 of 57 games, including 42 games with at least 1 hit...recorded a season-high 4 hits on July 27 vs. DSL Rockies (4x5, 3 R, 3 RBI)...recorded 5 consecutive multi-hit games, Aug. 18-22 (.440/11x25, 6 R, 3 2B, HR, 3 RBI, SB)...hit .354 (17x48) in 11 games in Aug. (11 R, 5 2B, HR, 5 RBI, 2 BB, 2 SB)...2016: Spent majority of the season with Rookie AZL Mariners, but also appeared in 4 games with Everett (6/16-22 & 7/2/6)...hit safely in 14 of 18 games with 9 multi-hit contests, July 26-Aug. 27 (.391/25x64, 15 R, 2 2B, 2 3B, 13 RBI, HBP, 5 BB, 2 SB)...recorded first career multi-home run game on Aug. 22 vs. AZL White Sox (2x3, 2 R, 2 HR, 3 RBI, HBP).

#### **PLAYING RECORD**

YEAR	CLUB	LG	AVG.	G	AB	R	Н	TB	2B	3B	HR	RBI	SH	SF	НВ	ВВ	S0	SB-CS	SLG	0BP	E
2014	Mariners	VSL	.308	26	91	17	28	36	8	0	0	13	2	1	3	5	14	8-1	.396	.360	14
	Mariners	DSL	.125	5	16	2	2	4	2	0	0	0	1	0	0	0	4	0-0	.250	.125	2
2015	Mariners-1	DSL	.307	57	225	41	69	92	14	0	3	27	6	3	8	16	39	6-1	.409	.369	21
2016	Peoria	AZL	.341	26	82	17	28	45	2	3	3	16	1	0	3	5	17	2-2	.549	.396	7
	Everett	NWST	.000	4	6	1	0	0	0	0	0	0	0	0	2	0	3	1-0	.000	.250	0
YEAR	CLUB	LG		W-	L E	RA	G	GS	CG	SH0	S۱	ı	IP	Н	R	ER	HR	HB BB	S0	WP	BK

9.2

1.86

**ARGO**, Willie

AGE: 27, turns 28 on Oct. 15 **BORN:** 10-15-1989 in Edina. MN

**BATS:** Right

THROWS: Right **HEIGHT:** 6-1

**RESIDENCE:** Davenport. IA

ACQUIRED: Signed as a minor league free agent on January 11, 2017.

William Thomas Argo...drafted out of the University of Illinois, where he holds the school record for career stolen bases (98)...named First Team All-Big Ten and Academic All-Big Ten as a senior...his 41 SB in 2010 ranked 5th in the nation and set a school record... previously drafted by Pittsburgh in 2011 and by Arizona in 2008...2012: Ranked among Appalachian League leaders in stolen bases (17, 4th), avg. (.301, 7th), OBP (.404, 4th) and games played (64, 1st)...2013: Named the Stone Crabs team MVP...his 37 SB also ranked 3rd in the FSL...had a 29-game on-base streak from June 18-July 21...missed the first 28 games of the season with a right hip flexor strain...2014: Appeared in 120 games AA Montgomery...released by Tampa Bay from minor league player contract on Oct. 21...2015: Spent season with St. Paul in the Independent League...2016: Spent second season with St. Paul in the Independent League.

### **PLAYING RECORD**

YEAR	CLUB	LG	AVG.	G	AB	R	Н	TB	2B	3B	HR	RBI	SH	SF	HB	BB	S0	SB-CS	SLG	OBP	Е
2012	Princeton	APPY	.301	64	209	41	63	86	15	1	2	24	2	3	7	31	49	17-6	.411	.404	3
	Bowling Gr	rn MID	.125	5	16	1	2	3	1	0	0	0	0	0	0	1	3	0-0	.188	.176	0
2013	Charlotte	FSL	.308	95	305	58	94	128	18	2	4	30	3	1	7	43	76	37-5	.420	.404	2
2014	Montgome	ry SOU	.203	120	384	48	78	105	11	2	4	42	3	5	10	62	109	24-7	.273	.325	4
2015	St. Paul	IND	.287	87	341	78	98	156	16	3	12	49	2	3	4	52	94	28-2	.287	.385	2
2016	St. Paul	IND	.294	68	228	54	67	117	16	5	8	41	2	3	3	43	55	14-2	.294	.408	0

#### ASCANIO. Ravder

INF

**WEIGHT: 220** 

BORN: 3-17-96 in Mariara, Carabobo, VZ AGE: 20, turns 21 on March 17

**BATS:** Both

THROWS: Right **HEIGHT:** 5-11 **WEIGHT: 155** 

**RESIDENCE:** Mariara, Carabobo, VZ

ACQUIRED: Signed as a non-drafted free agent on December 6, 2012; signed by Mariners scouts Tim Kissner, Illich Salazar and Emilio Carrasquel.

Rayder Alejandro Ascanio...2013: Began pro career with the Mariners in the Venezuelan Summer League...2014: Appeared in 5 games with the VSL Mariners before being promoted to the AZL Mariners on May 21...ranked T2nd Arizona League in games played (51)... appeared in 4 games with the Tigres de Aragua in the Venezuelan Winter League...2015: Spent majority of season with Bakersfield, but also appeared in 6 games with Clinton (May 21-June 1)...played with Tigres de Aragua in the Venezuelan Winter League...2016: Spent season with A Clinton...recorded 32 multi-hit games, including 9 season-high 3-hit games.

#### PLAYING RECORD

YEAR	CLUB	LG	AVG.	G	AB	R	Н	TB	2B	3B	HR	RBI	SH	SF	HB	BB	S0	SB-CS	SLG	OBP	E
2013	Mariners	VSL	.266	50	143	28	38	62	9	3	3	18	1	1	3	23	33	3-3	.434	.376	12
2014	Mariners	VSL	.133	5	15	- 1	2	2	0	0	0	0	0	0	0	- 1	3	0-0	.133	.188	0
	Peoria	AZL	.248	51	145	28	36	45	9	0	0	15	1	3	2	25	46	5-3	.310	.360	13
2015	Clinton	MID	.292	6	24	6	7	8	1	0	0	2	1	0	0	6	3	0-1	.333	.433	2
	Bakersfield	CAL	.229	77	297	28	68	85	12	1	1	30	1	4	1	19	70	6-2	.286	.274	17
2016	Clinton	MID	.257	125	456	61	117	144	15	3	2	49	6	12	2	54	101	10-14	.316	.334	23

#### ARO. Jonathan RHP

Bio can be found in the invited players section of the media guide.

ASH. Brett RHP

**AGE:** 26, turns 27 on May 27 BORN: 5-27-91 in Topeka, KS

**BATS:** Right **THROWS:** Right **HEIGHT:** 6-2

**WEIGHT:** 195

**RESIDENCE:** Topeka, KS

**ACQUIRED:** Signed as a non-drafted free-agent on July 1, 2014.

Brett Michael Ash...graduated from Washburn Rural (KS) High School in 2009... graduated from Washburn (KS) University in June, 2013...2014: Began professional career with the AZL Mariners...recorded first career win in debut on July 8 at AZL Angels (2.0,1,0,0,1,3)...promoted to Everett on July 24...struck out season-high 7 batters on Aug. 26 at Boise (4.0,2,0,0,1,7,2WP)...limited opponents to a .227 (22x97) average, including a .156 (10x64) clip vs. right-handed batters...2015: Spent season with Bakersfield...finished T5th in the California League in wins (9), 7th in innings pitched (136.1), 9th in ERA (4.36) and T11th in WHIP (1.43)...went 7-6 with a 4.86 ERA (56 ER, 103.2 IP) in 19 starts after

### ASH (continued)

moving into the rotation on June 1...went 2-2 with a 2.76 ERA (10 ER, 32.2 IP) in 14 relief appearances...2016: Appeared in 25 games, 24 starts with AA Jackson...ranked among the Southern League leaders in hits allowed (1st/177), wins (T1st/12), complete games (T1st/1), runs allowed (2nd/78), earned runs (3rd/67), fewest walks per 9.0 innings as a starter (3rd/2.00) and innings pitched (11th/135.1)...named to the Southern League All-Star team... tossed at least 6.0 innings in 14 of 24 starts, including recording 11 quality starts...tossed 5.0-inning complete game in Generals 4-3 win at Tennessee June 1 (W-5.0,9,3,3,0,0,HR).

### **PLAYING RECORD**

YEAR	CLUB	LG	W-L	ERA	G	GS	CG	SH0	SV	IP	Н	R	ER	HR	HB	BB	S0	WP	BK	
2014	Peoria	AZL	1-0	0.00	4	0	0	0	2	6.0	4	2	0	0	0	2	8	0	0	
	Everett	NWST	2-1	3.58	8	0	0	0	0	27.2	22	11	11	0	3	12	23	3	0	
2015	Bakersfield	CAL	9-8	4.36	33	19	0	0	0	136.1	161	74	66	10	3	34	79	16	0	
2016	Jackson	SOU	12-8	4.46	25	24	1	0	0	135.1	177	78	67	9	6	31	59	12	0	

### **ASHLEY, Nevin**

\_\_\_\_

Bio can be found in the invited players section of the media guide.

**BANNISTER**, Nathan

RHP

C

AGE: 23, turns 24 Dec. 17
BATS: Right
BORN: 12-17-93 in Phoenix, AZ
THROWS: Right
HEIGHT: 6-3

WEIGHT: 224

RESIDENCE: Peoria. AZ

**ACQUIRED:** Mariners 28th round selection in the 2016 MLB First-Year Player draft; signed by Mariner scout Amanda Hopkins.

Nathan Bannister...graduated Liberty (AZ) High School in 2012...graduate of the University of Arizona in 2016...**2016**: Spent the season on the minor league 60-day disabled list with a ulnar collateral ligament sprain in his right elbow.

#### PLAYING RECORD

<u>YEAR CLUB LG W-L ERA G GS CG SHO SV IP H R ER HB BB SO WP BK</u> 2016

#### **BARON. Steven**

C

Bio can be found in the invited players section of the media guide.

**BAUM. Jav** 

INF

AGE: 24, turns 25 on Oct. 25 BORN: 10-25-92 in Atlanta, GA

BATS: Right

THROWS: Right HEIGHT: 6-0 WEIGHT: 190

**RESIDENCE:** Alpharetta, GA

**ACQUIRED:** Mariners 21st round selection in the 2014 MLB First-Year Player Draft; signed by Mariners scout Devitt Moore.

Jay Paul Baum...graduated from Centennial (GA) High School in 2011...attended Clemson University (SC) from 2011-2014...2014: Began professional career with Pulaski... finished T2nd on the team with 34 RBI, including driving in 15 runs over an 11 game stretch, July 3-16 (had 18 RBI in 24 games in July)...reached base safely in 25 of 26 games, July 9-Aug. 11 (.289/28x97, 13 R, 5 2B, 3B, 11 RBI, 12 BB, 6 SB)...hit .394 (28x71) with 2 doubles and 31 RBI with RISP...2015: Spent season with Bakersfield, appearing in 103 games...recorded 3 season-high 4-hit games: June 14 vs. Modesto (4x5, 2 R, 2 RBI), July 12 at Visalia (4x5, R, 2B, 2 RBI), and Aug. 29 at High Desert (4x6, R, 2B, 3 RBI)...2016: Appeared in 131 games with High-A Bakersfield...ranked among the California League leaders in multiple offensive categories, including total plate appearances (3rd/595), at-bats (T3rd/524), games (4th/131), RBI (T7th/78) and walks (T10th/55)...appeared in games at first base, second base, third base, shortstop, left field right field and designated hitter... reached base safely in 28 consecutive games, May 3-June 1 (.274/31x113, 16 R, 5 2B, 3B, 21 RBI, 2 HBP, 14 BB, 5 SB); 28-game on base streak was T3rd-longest in the California League in 2016...hit .310 (35x113) with 9 doubles, 2 triples, 3 home runs, 21 RBI and 12 walks vs. left-handed pitchers, compared to .236 (97x411) vs. righties.

YEAR	CLUB	LG	AVG.	G	AB	R	Н	TB	2B	3B	HR	RBI	SH	SF	HB	BB	S0	SB-CS	SLG	OBP	E
2014	Pulaski	APPY	.273	57	205	24	56	65	7	1	0	33	2	3	1	21	28	12-7	.317	.339	10
2015	Bakersfield	I CAL	.213	103	366	38	78	106	18	2	2	28	2	2	1	35	99	14-7	.290	.282	22
2016	Bakersfield	CAL	.252	131	524	71	132	193	28	3	9	78	6	3	7	55	109	14-10	.368	.328	14

RHP

Bio can be found in the invited players section of the media guide.

BISHOP, Braden OF

**AGE:** 23, turns 24 on Aug. 15 **BORN:** 8-22-93 in Woodland, CA

BATS: Right THROWS: Right HEIGHT: 6-1 WEIGHT: 190

RESIDENCE: San Carlos, CA

**ACQUIRED:** Mariners 3rd round selection in the 2015 MLB First-Year Player draft; signed by Mariners scout Jeff Sakamoto.

Braden Adam Bishop...graduated from St. Francis (CA) High School in 2012...named the West Catholic Athletic League MVP as a senior, also earned first-team All-WCAL, firstteam All-CIF Central Coast Section, second-team all-state and second-team Perfect Game All-America...originally selected by the Atlanta Braves in the 36th round of the 2012 MLB Draft, but did not sign...played 3 seasons for the University of Washington, 20013-15... 2015 All-Pac-12 and member of the All-Pac-12 Defensive Team, honorable mention All-Academic...established @4MOM ALZ to help raise awareness for early onset Alzheimer's Disease after his mom was diagnosed with the disease in the fall of 2014...2015: Began his professional career with Short-A Everett...named to the Northwest League Post-Season All-Star Team (outfielder)...tied for the Northwest League lead in HBP (12), while also ranking 2nd in average (.320), T8th in hits (70), 9th in on base percentage (.367) and 12th in OPS (.760)...named Northwest League Player of the Week, Aug. 17-23 (.385/10x26, 4 R, 2 2B, 2 HR, 9 RBI, BB, 3 SB)...reached base safely in 47 of 54 games with an at-bat, including 41 games with a hit...reached base safely in a season-high 16 consecutive games, July 8-26 (.294/20x68, 15 R, 2 2B, 3B, 5 RBI, 3 HBP, BB, 3 SB)...recorded 21 multi-hit games, including 2 season-high 4-hit games: Aug. 9 at Vancouver (4x5, R) and Aug. 25 vs. Salem-Keizer (4x5, 2 RBI)...hit safely in a season-high 10 games, July 11-23 (.295/13x44, 12 R, 3B, 3 RBI, 2 HBP, 2 SB)...after batting .111 (3x27) over first 8 games (June 18-26), hit .349 (67x192) with 30 runs scored, 8 doubles, 1 triple, 2 home runs, 20 RBI and 12 stolen bases...hit .408 (29x71) with 7 runs scored, 4 doubles, 2 home runs, 13 RBI, 1 walk and 7 stolen bases in 18 games in August; his .408 average was the 2nd-highest in the Northwest League...also ranked in the league during the month in on base percentage (2nd, .447), OPS (2nd, .997), slugging percentage (3rd, .549), hits (T4th, 29)...named the Mariners #7 prospect by Baseball America heading into the 2016 season...2016: Hit .273 (113x414) with 57 runs,11 doubles, 1 triple, 3 home runs, 43 RBI, 36 walks and 8 stolen bases in 104 games combined between A Clinton (4/7-6/28) and High-A Bakersfield (6/29-end of season)...recorded 31 multi-hit games combined between Clinton (21) and Bakersfield (10), including 2 season-high 4 hits: April 15 at Cedar Rapids w/Clinton (4x6, R, 2B) and Aug. 24 vs. San Jose w/Bakersfield (4x6, R, 2B, 2 RBI)...recorded a season-high 9-game hitting streak with Bakersfield, June 30-July 8 (.302/13x43, 5 R, 3 2B, 10 RBI, 1 HBP, 4 BB).

#### PLAYING RECORD

YEAR	CLUB	LG	AVG.	G	AB	R	Н	TB	2B	3B	HR	RBI	SH	SF	HB	BB	S0	SB-CS	SLG	0BP	Е
2015	Everett	NWST	.320	56	219	34	70	86	8	1	2	22	11	1	12	5	33	13-3	.393	.367	1
2016	Clinton	MID	.290	63	248	38	72	82	5	1	- 1	21	1	6	4	25	48	6-1	.331	.363	3
	Bakersfield	CAL	.247	41	166	19	41	53	6	0	2	22	1	4	2	11	39	2-0	.319	.300	0

#### **BONILLA**, Feliberto

**AGE:** 18, turns 19 on April 21 **BORN:** 4-21-98 in Nagua, DR

BATS: Right THROWS: Right HEIGHT: 6-2 WEIGHT: 175

**RESIDENCE:** Nagua, DR

ACQUIRED: Signed as a non-drafted free agent on November 11, 2015; signed by

Mariners scouts Eddy Toledo and Tim Kissner.

Feliberto Bonilla...**2016:** Went 5-1 with a 3.81 ERA (23 ER, 54.1 IP) in 14 starts in first professional season with the Rookie DSL Mariners...ranked T4th with 14 starts among all DSL starters...earned his first career win on June 27 at DSL Twins (5.0,4,1,0,2,1)...tossed at least 5.0 innings in 5 of his 14 starts, including a season-high 7.0 innings on July 14 vs. DSL D'Backs2 (7.0,4,0,0,1,3)...struck out a season-high 6 batters in 6.0 innings on July 27 vs. DSL Rojos (6.0,2,1,1,0,6).

YEAR	CLUB	LG	W-L	ERA	G	GS	CG	SHO	SV	IP	Н	R	ER	HR	HB	BB	S0	WP	BK
2016	Mariners	DSL	5-1	3.81	14	14	0	0	0	54.1	49	29	23	1	3	35	26	17	0

BRANCHE, Steve INF

AGE: 19, turns 20 on Sept. 1

BORN: 9-1-97 in San Pedro De Macoris, DR
THROWS: Right HEIGHT: 6-1 WEIGHT: 165

RESIDENCE: Cambita San Cristobal, Dominican Republic

**ACQUIRED:** Signed as a non-drafted free-agent on July 2, 2014; signed by Mariners

scouts Eddy Toledo, Domingo Toribio and Scott Hunter.

Steve Alexander Branche...2015: Began professional career with the DSL Mariners-2, appearing in 40 games...hit first career home run on June 19 vs. DSL Mets (1x3, 2 R, HR, 3 RBI, BB)...season-high 3 hits on July 13 at DSL Red Sox (3x4, R)...2016: Appeared in 24 games with the DSL Mariners.

#### **PLAYING RECORD**

YEAR	CLUB	LG	AVG.	G	AB	R	Н	TB	2B	3B	HR	RBI	SH	SF	HB	BB	S0	SB-CS	SLG	0BP	E
2015	Mariners-1	DSL	.129	40	93	16	12	15	0	0	1	3	0	0	1	6	37	1-1	.161	.190	9
2016	Mariners	DSL	.137	24	51	3	7	8	1	0	0	2	0	0	4	2	24	1-1	.157	.228	5

### **BRIGMAN**, Bryson

INF

**AGE:** 21, turns 22 on June 19 **BORN:** 6-19-95 in San Jose, CA

BATS: Right THROWS: Right HEIGHT: 5-11 WEIGHT: 170

RESIDENCE: San Jose, CA

**ACQUIRED:** Mariners 3rd round draft pick in the MLB First-Year Player draft; signed by Mariners scout Gary Patchett.

Bryson Michael Brigman...graduated from Valley Christian (CA) School in 2013...won three World Championships while playing for the USA National teams, as a member of the 2011 USA 16U championship team, and back-to-back 18U championship teams in 2012 and 2013...was drafted in the 40th round of the 2014 MLB draft by the Oakland Athletics...attended University of San Diego, 2014-2016 a two-time All-WCC first team selection...2016: Began first professional season with Short-A Everett, appearing in 69 games...led the Northwest League in runs scored (51) and total plate appearances (318), while also ranking T1st in games (58), 2nd in at-bats (265), 3rd in walks (41), T5th in extrabase hits (24), T6th in hits (69), T7th in stolen bases (17) and HBP (6) and 13th in on-base percentage (.369)...recorded 18 multi-hit games, including 3 3-hit games and a season-high 4 hits on July 27 vs. Vancouver (4x5, 2 R, BB, 2 SB)...reached base safely in 18 consecutive games, including 15 games with at least 1 hit, June 22-July 11 (.333/23x69, 19 R, 3 2B, 4 RBI, 3 HBP, 13 BB, 7 SB)...hit safely in a season-high 8 straight games, June 29-July 6 (.294/10x34, 7 R, 2B, 2 RBI, HBP, 5 BB, 3 SB).

#### **PLAYING RECORD**

TB 2B 3B HR RBI SH YEAR CLUB LG AVG. G AB R н SF HB BB S0 SB-CS SLG **OBP** 2016 Everett 77 6 0 19 41 17-12 NWST .260 69

BRITO, Kristian INF

**AGE:** 22, turns 23 on Dec. 20 **BORN:** 12-20-94 in Caguas, PR

BATS: Right THROWS: Right HEIGHT: 6-5 WEIGHT: 240

**RESIDENCE:** Yabucoa. PR

**ACQUIRED:** Mariners 11th round selection in the 2012 MLB First-Year Player Draft; signed by Mariners scout Noel Sevilla.

Kristian Samuel Brito...graduated from Ramon Quinones Medina High School in 2012...2012: Began pro career with the AZL Mariners...hit first career home run and drove in a season-high 3 RBI on Aug. 19 at AZL Rangers (1x5, R, HR, 3 RBI)...2013: Appeared in 56 games with Pulaski, finishing 3rd on the team with 38 RBI...drove in a season-high 6 runs on July 9 at Princeton (3x6, R, 2B, HR, 6 RBI)...participated in the Mariners Instructional League...2014: Spent season with Everett, appearing in 40 games...2015: Appeared in 116 games with Clinton...finished 2nd on the team in RBI (53) and doubles (21)...recorded 19 multi-hit games, including a season-high 4 hits on July 21 at Peoria (4x5, 2 R, RBI)... hit safely in a season-high 8 games, July 29-Aug. 11 (.357/10x28, 2 R, 2 2B, 2 RBI, 3 BB, SB)...2016: Appeared in 46 games with Short-A Everett...named to the Northwest League Postseason All-Star team as 1B...among Northwest League leaders finished T1st in RBI (46), 6th in home runs (7), 18th in total bases (86), and T18th in extra-base hits (19) and doubles (12)...recorded 18 multi-hit games, including 1 3-hit game and a season-high 4 hits on June 23 vs. Boise (4x5, R, HR, 3 RBI)...recorded 2 season-high 6-game hitting streaks: June 17-23 (.480/12x25, 4 R, 2 2B, HR, 7 RBI), 2 BB) and Aug. 18-26 (.478/11x23, 5 R, 3 2B,

### BRITO (continued)

3 HR, 12 RBI, 3 BB)...drove in a season-high 4 run with a grand slam home run with 2 outs in the 1st inning on Aug. 19 vs. Tri-City (2x4, R, HR, 4 RBI)...hit 1st career multi-home run game on Aug. 21 at Eugene (2x4, 2 R, 2 HR, 3 RBI)...hit safely in 9 of last 10 games with 7 multi-hit contests, Aug. 18-Sept. 5 (.405/17x42, 7 R, 3 2B, 4 HR, 15 RBI, 3 BB).

### PLAYING RECORD

YEAR	CLUB	LG	AVG	G	AB	R	Н	TB	2B	3B	HR	RBI	SH	SF	HB	BB	S0	SB-CS	SLG	OBP	E
2012	Peoria	AZL	.193	29	109	13	21	29	1	2	1	12	0	1	1	4	37	2-1	.266	.226	6
2013	Pulaski	APPY	.249	56	209	27	52	96	14	0	10	38	0	2	1	13	71	3-2	.459	.293	2
2014	Everett	NWST	.213	40	141	15	30	57	9	0	6	21	0	1	0	12	57	0-0	.404	.273	6
2015	Clinton	MID	.219	105	384	28	84	124	17	1	7	51	1	9	0	27	130	2-1	.323	.264	9
2016	Everett	NWST	.298	46	178	19	53	86	12	0	7	46	3	1	1	18	53	0-2	.483	.360	6

**BROOKS.** Aaron

**RHP** 

AGE: 24, turns 25 on May 15 BORN: 5-15-92 in Seattle. WA

**BATS:** Right THROWS: Right **WEIGHT: 210 HEIGHT:** 6-6

**RESIDENCE:** Mountlake Terrace, WA

ACQUIRED: Mariners 26th round selection in the 2012 MLB First-Year Player Draft;

signed by Mariners scout Joe Ross.

Aaron J. Brooks...graduated from Mountlake Terrace (WA) High School in June, 2010... as a senior, selected first team All-Wesco and All-State...played the 2011 season at Gonzaga University and the 2012 season at Edmonds Community College...2012: Began pro career with AZL Mariners...tossed season-high 13.2 consecutive scoreless innings, July 5-Aug. 16...2013: Spent season with Everett...named to the Northwest Lg. All-Star team... limited opponents to a .222 (24x108) average...2014: Made 40 relief appearances with Clinton, leading teal relievers with 5 wins...2015: Appeared in 20 games with Bakersfield... began season on the 7-day disabled list with a right shoulder strain (4/9-6/19)...2016: Went 4-1 with 3 saves and a 4.46 ERA (38 ER, 76.2 IP) in 44 games combined between High-A Bakersfield (April 7-July 12) and AA Jackson (July 13-end of season)...tossed 11.2 scoreless innings with Bakersfield, May 27-June 11...recorded first career AA win on Aug. 19 at Birmingham (3.0,1,0,0,3,3).

#### **PLAYING RECORD**

YEAR	CLUB	LG	W-L	ERA	G	GS	CG	SHO	SV	IP	Н	R	ER	HR	HB	BB	S0	WP	BK
2012	Peoria	AZL	0-1	4.00	17	0	0	0	10	18.0	19	10	8	0	1	3	21	2	0
2013	Everett	NWST	1-2	4.50	21	0	0	0	3	28.0	24	17	14	2	3	13	31	2	0
2014	Clinton	MID	5-4	3.22	40	0	0	0	4	72.2	81	32	26	5	3	13	51	4	0
2015	Bakersfield	CAL	1-2	3.90	20	0	0	0	2	32.1	35	15	14	3	1	10	28	4	0
2016	Bakersfield	CAL	3-1	4.22	28	0	0	0	3	53.1	57	26	25	3	4	15	35	2	0
	Jackson	SOU	1-0	5.01	16	0	0	0	0	23.1	32	16	13	0	0	8	24	0	0

### CAMACHO, Juan

C

AGE: 20, turns 21 on April 19 BORN: 4-19-96 in Los Mochis, Sinaloa, Mexico **BATS:** Right THROWS: Right

**HEIGHT:** 6-3 **WEIGHT: 215** 

**RESIDENCE:** Los Mochis, Sinaloa, Mexico

ACQUIRED: Signed as a non-drafted free-agent on August 8, 2014; signed by Mariners scouts Ted Heid and Tim Kissner.

Juan Carlos Camacho...2015: Began pro career with the AZL Mariners...set seasonhighs in hits and RBI on Aug. 23 vs. AZL Rangers (3x5, 3B, 3 RBI)...among qualifying catchers, led AZL League with a 38.1% caught stealing percentage (16 CS, 26 SB)...2016; Spent majority of the season with the Rookie AZL Mariners, but also appeared in 1 game with Short-A Everett on Sept. 5...among qualifying catchers in the Arizona League, finished 2nd league in caught stealing percentage (8 CS, 21 SB, 27.6%)...recorded 13 multi-hit games, including 2 season-high 4-hit games: June 20 at AZL Padres (4x5, 2 R, RBI) and Aug. 8 at AZL Rangers (3x5. RBI)...hit safely in a season-high 9 consecutive games. Aug. 8-29 (.359/14x39, 9 R, 4 2B, HR, 3 RBI).

YEAR	CLUB	LG	AVG.	G	AB	R	Н	TB	2B	3B	HR	RBI	SH	SF	HB	BB	S0	SB-CS	SLG	OBP	Е
2015	Peoria	AZL	.250	33	88	7	22	27	3	1	0	7	0	0	3	3	11	3-0	.307	.298	4
2016	Peoria	AZL	.338	39	133	19	45	59	8	0	2	12	0	0	0	5	14	1-2	.444	.362	8
	Everett	NWST	.000	1	1	0	0	0	0	0	0	0	0	0	0	0	1	0-0	.000	.000	0

CAMPBELL, Eddie LHP

AGE: 25 BORN: 1-17-92 in Newton, MA
BATS: Left THROWS: Left HEIGHT: 6-0 WEIGHT: 195

**RESIDENCE:** Bridgewater, MA

**ACQUIRED:** Mariners 15th round selection in the 2013 MLB First-Year Player Draft; signed by Mariners scout Devitt Moore.

Edward Adam Campbell Jr....graduated from Bridgewater-Raynham Regional (MA) High School in June. 2010...originally selected by Cincinnati in the 44th round of the 2010 First Year Player Draft, but did not sign...attended Virginia Tech University, 2010-2013...2013: Began pro career with Pulaski...limited opponents to a .212 (36x170) average, while averaging 12.29 SO/9.0 innings (66 SO/48.1 IP)...recorded first career win on July 9 (5.0,1,0,0,0,10)...struck out season-high 12 batters on Aug. 26 vs. Kingsport (6.0.1.0.0.1.12.HB)...participated in the Mariners Instructional League...2014: Made 27 starts with Clinton, leading the team in wins...did not allow a run in 14.1 innings over first 3 starts to begin the season, April 5-16...went 4-1 with a 1.32 ERA (4 ER, 27.1 IP) over 5 starts (7/23-8/14), including winning 3 consecutive starts Aug. 2-14 (3-0, 0.47/1 ER. 19.1 IP)...2015: Split season between Clinton (5/11-12 & 7/30-end of season) and Bakersfield (5/13-7/29), combining on 22 starts...on the disabled list to start the season with a right pelvis injury, April 9-May 11...tossed season-high 8.0 innings with Clinton on Aug. 25 at Quad Cities (W-8.0,3,0,0,2,3)...2016: Spent season with High-A Bakersfield...among California League pitchers finished T1st in wins (11), T5th in starts (25), 7th in innings pitched (139.2) and 8th in strikeouts (117)...tossed at least 6.0 innings in 11 starts, including a season-high 8.0 innings on June 9 vs. Stockton (8.0,2,0,0,4,8)...overall recorded 9 quality starts...went 6-1 with a 3.77 ERA (18 ER, 43.0 IP) in 7 games/6 starts, June 3-July 7 (.214/33x154, 26 BB, 37 K).

### **PLAYING RECORD**

YEAR	CLUB	LG	W-L	ERA	G	GS	CG	SHO	SV	IP	Н	R	ER	HR	HB	BB	S0	WP	BK
2013	Pulaski	APPY	3-3	3.72	11	9	0	0	0	48.1	36	22	20	2	2	22	66	6	1
2014	Clinton	MID	9-9	5.15	27	27	0	0	0	134.2	142	84	77	9	4	74	105	10	0
2015	Clinton	MID	3-2	2.75	8	8	0	0	0	52.1	45	17	16	3	2	14	32	3	0
	Bakersfield	CAL	4-5	6.52	14	14	0	0	0	58.0	73	45	42	9	1	30	53	6	1
2016	Bakersfield	CAL	11-9	5.74	28	25	0	0	0	139.2	152	103	89	20	6	100	117	18	1

CAMPOS, Alexander INF

AGE: 17 BORN: 2-20-00, in Cumana, Sucre, VZ

BATS: Right THROWS: Right HEIGHT: 6-0 WEIGHT: 178

RESIDENCE: Sucre, Cumana, VZ

ACQUIRED: Signed as a non-drafted free agent on July 4, 2016; signed by Mariners

scouts Emilio Carrasquel and Scott Hunter.

Alexander Jose Campos...under contract for the 2017 season.

CANELA, Jose

RHP

AGE: 21, turns 22 on Dec. 10.

BORN: 12-10-95 in Fantino, Sanchez Ramirez, DR
THROWS: Right HEIGHT: 6-0 WEIGHT: 167

RESIDENCE: Caballero, Cotui, DR

**ACQUIRED:** Signed as a non-drafted minor league free agent on February 5, 2016; signed by Mariners scout Kelvin Dominguez.

Jose Andreiby Canela...2016: Began first pro season with the DSL Mariners.

# PLAYING RECORD

YEAR CLU	JB LG	W-L	ERA	G	GS	CG	SH0	SV	IP	Н	R	ER	HR	HB	BB	S0	WP	BK
2016 Ma	riners DSL	. 0-1	6.35	14	0	0	0	0	22.2	25	17	16	2	2	17	10	8	0

CANO, Jose INF

AGE: 20, turns 21 on Dec. 8

BORN: 12-8-96 in San Pedro De Macoris, DR
THROWS: Right HEIGHT: 5-11 WEIGHT: 190

**RESIDENCE:** San Pedro de Macoris, Dominican Republic

**ACQUIRED:** Signed as a non-drafted free-agent on May 2, 2014; signed by Mariners scout Eddy Toledo.

Jose Angel Cano...2014: Began professional career with the DSL Mariners...2015: Appeared in 18 games with the DSL Mariners-1...2016: Spent 3rd season with the DSL Mariners, appearing in 25 games.

#### PLAYING RECORD

YEAR	CLUB	LG	AVG.	G	AB	R	Н	TB	2B	3B	HR	RBI	SH	SF	HB	BB	S0	SB-CS	SLG	OBP	E
2014	Mariners	DSL	.125	14	40	2	5	7	2	0	0	2	1	0	1	2	24	0-0	.175	.186	1
2015	Mariners-1	DSL	.104	18	48	3	5	6	1	0	0	1	1	0	1	4	26	0-0	.125	.189	1
2016	Mariners	DSL	.167	25	54	6	9	11	2	0	0	3	1	0	4	9	20	0-0	.204	.324	2
VEAD	CLUD	- 14	•	14/			•	CC	00	CHO	CI		ID.		D	FD	LID	UD DD	CO	WD 1	DV

YEAR	CLUB	LG	W-L	ERA	G	GS	CG	SH0	SV	IP	Н	R	ER	HR	HB	BB	S0	WP	BK
2015	Mariners-1	DSL	0-0	0.00	1	0	0	0	0	1.0	0	0	0	0	0	1	1	0	0

### **CAPRIATA**, Alexander

C

AGE: 24, turns 25 on Aug. 3 BORN: 8-3-92 in Barrancas del Orinoco, VZ **BATS:** Right **THROWS:** Right **HEIGHT:** 5-11 **WEIGHT: 187** 

RESIDENCE: Barrancas del Orinoco, VZ

ACQUIRED: Signed as a non-drafted free agent on July 27, 2010; signed by Mariners scout Emilio Carrasquel.

Alexander Manuel Capriata...2011: Began pro career in the Dominican Summer League...2012: Appeared in 46 games with the Mariners in the DSL...2013: Spent season with the Mariners in the Venezuelan Summer League...hit grand slam home run on May 21 at VSL Phillies (2x4, R, HR, 4 RBI)...2014: Appeared in 18 games with the AZL Mariners...2015: Spent season with AZL Mariners in the Arizona League...recorded a season-high 4 hits on Aug. 27 at AZL Brewers (4x5, 2 R)...2016: Spent majority of the season with AZL Mariners, but also appeared in 6 games with AA Jackson (8/17-end of season)...with AZL Mariners threw out 52.4% of attempted basestealers (11 CS, 10 SB)... hit safely in season-high 11 straight games, June 22-July 18 (.324/11x34, 5 R, 2 2B, 3 RBI).

#### **PLAYING RECORD**

CLUB	LG	AVG.	_		_																
		Avu.	G	AB	R	Н	TB	2B	3B	HR	RBI	SH	SF	HB	BB	S0	SB-	CS	SLG	OBP	Е
Mariners	DSL	.253	41	99	13	25	35	7	0	1	15	3	2	5	9	10	3-	3	.354	.339	9
Mariners	DSL	.200	46	120	11	24	29	5	0	0	9	1	2	8	10	9	3-	3	.242	.300	4
Mariners	VSL	.288	26	73	12	21	33	4	1	2	16	1	0	2	10	4	4-	2	.452	.388	1
Peoria	AZL	.268	18	41	2	11	12	1	0	0	2	1	0	0	3	4	2-	0	.293	.318	3
Peoria	AZL	.340	23	47	6	16	16	0	0	0	4	0	0	0	3	4			.340	.380	1
Peoria		.281	18	57	9	16	19	3	0	0	1	0	1	0	2	6			.333	.305	2
Jackson	SOU	.111	6	18	2	2	2	0	0	0	0	0	1	1	1	4	0-	0	.111	.200	1
						_								_							
CLUB	LG		W-	L EI	RA	G	GS	CG	SHO	S١	<u> </u>	IP	Н	R	ER	HR	НВ	BB	S0	WP	BK
Peoria	AZ	L	0-	0 3.	38	2	0	0	0	(	) 2	2.2	1	1	1	0	0	3	1	0	0
Peoria	AZ	L	0-	0 9.	00	1	0	0	0	(	) 1	.0	2	1	1	0	1	0	0	0	0
F	Mariners Peoria Peoria Peoria Jackson CLUB Peoria	Mariners         DSL           Mariners         VSL           Peoria         AZL           Peoria         AZL           Peoria         AZL           Jackson         SOU           CLUB         LG           Peoria         AZ	Mariners         DSL         .200           Mariners         VSL         .288           Peoria         AZL         .268           Peoria         AZL         .340           Peoria         AZL         .281           Jackson         SOU         .111           CLUB         LG           Peoria         AZL	Mariners         DSL         .200         46           Mariners         VSL         .288         26           Peoria         AZL         .268         18           Peoria         AZL         .340         23           Peoria         AZL         .281         18           Jackson         SOU         .111         6           SLUB         LG         W-           Peoria         AZL         .0	Mariners         DSL         .200         46         120           Mariners         VSL         .288         26         73           Peoria         AZL         .268         18         41           Peoria         AZL         .340         23         47           Peoria         AZL         .281         18         57           Jackson         SOU         .111         6         18           SLUB         LG         W-L         El           Peoria         AZL         0-0         3.	Mariners         DSL         .200         46         120         11           Mariners         VSL         .288         26         73         12           Peoria         AZL         .268         18         41         2           Peoria         AZL         .340         23         47         6           Peoria         AZL         .281         18         57         9           Jackson         SOU         .111         6         18         2           SLUB         LG         W-L         ERA           Peoria         AZL         .0-0         3.38	Mariners         DSL         .200         46         120         11         24           Mariners         VSL         .288         26         73         12         21           Peoria         AZL         .288         18         41         2         11           Peoria         AZL         .340         23         47         6         16           Peoria         AZL         .281         18         57         9         16           Jackson         SOU         .111         6         18         2         2           SLUB         LG         W-L         ERA         G           Peoria         AZL         0-0         3.38         2	Mariners         DSL         .200         46         120         11         .24         .29           Mariners         VSL         .288         26         73         12         21         33           Peoria         AZL         .268         18         41         2         11         12           Peoria         AZL         .340         23         47         6         16         16           Peoria         AZL         .281         18         57         9         16         19           Jackson         SOU         .111         6         18         2         2         2         2           SLUB         LG         W-L         ERA         G         GS           Peoria         AZL         0-0         3.38         2         0	Mariners         DSL         200         46         120         11         24         29         5           Mariners         VSL         228         26         73         12         21         33         4           Peoria         AZL         268         18         41         2         11         12         1           Peoria         AZL         340         23         47         6         16         16         0           Peoria         AZL         281         18         57         9         16         19         3           Jackson         SOU         111         6         18         2         2         2         2         0           SLUB         LG         W-L         ERA         G         GS         CG           Peoria         AZL         0-0         3.38         2         0         0	Mariners         DSL         .200         46         120         11         24         29         5         0           Mariners         VSL         .288         26         73         12         21         33         4         1           Peoria         AZL         .288         18         41         2         11         12         1         0         0           Peoria         AZL         .340         23         47         6         16         16         0         0           Peoria         AZL         .281         18         57         9         16         19         3         0           Jackson         SOU         .111         6         18         2         2         2         0         0           SLUB         LG         W-L         ERA         G         GS         CG         SHO           Peoria         AZL         0-0         3.38         2         0         0         0	Mariners         DSL         .200         46         120         11         24         29         5         0         0           Mariners         VSL         .288         26         73         12         21         33         4         1         2           Peoria         AZL         .288         18         41         2         11         12         1         0         0           Peoria         AZL         .340         23         47         6         16         16         0         0         0           Peoria         AZL         .281         18         57         9         16         19         3         0         0           Jackson         SOU         .111         6         18         2         2         2         0         0         0           SLUB         LG         W-L         ERA         G         GS         CG         SHO         SN           Peoria         AZL         0-0         3.38         2         0         0         0         0	Mariners         DSL         .200         46         120         11         24         29         5         0         0         9           Mariners         VSL         .288         26         73         12         21         33         4         1         2         16           Peoria         AZL         .288         18         41         2         11         12         1         0         0         2           Peoria         AZL         .340         23         47         6         16         16         0         0         0         4           Peoria         AZL         .281         18         57         9         16         19         3         0         0         0           Jackson         SOU         .111         6         18         2         2         2         0         0         0         0           SLUB         LG         W-L         ERA         G         GS         CG         SHO         SV           Peoria         AZL         .0         3.38         2         0         0         0         0	Mariners         DSL         200         46         120         11         24         29         5         0         0         9         1           Mariners         VSL         2288         26         73         12         21         33         4         1         2         16         1           Peoria         AZL         268         18         41         2         11         12         1         0         0         2         1           Peoria         AZL         340         23         47         6         16         16         0         0         0         4         0           Peoria         AZL         281         18         57         9         16         19         3         0         0         1         0           Jackson         SOU         111         6         18         2         2         2         0         0         0         0         0         0         1         0           SULB         LG         W-L         ERA         G         GS         CG         SHO         SV         IP           Peoria         AZL         0 <t< td=""><td>Mariners         DSL         200         46         120         11         24         29         5         0         0         9         1         2           Mariners         VSL         2288         26         73         12         21         33         4         1         2         16         1         0           Peoria         AZL         .268         18         41         2         11         12         1         0         0         2         1         0           Peoria         AZL         .340         23         47         6         16         16         0         0         0         4         0         0         0         Peoria         0         0         1         0         <t< td=""><td>Mariners         DSL         .200         46         120         11         24         29         5         0         0         9         1         2         8           Mariners         VSL         .288         26         73         12         21         33         4         1         2         16         1         0         2           Peoria         AZL         .288         18         41         2         11         12         1         0         0         2         1         0         0           Peoria         AZL         .340         23         47         6         16         16         0         0         0         4         0         0         0           Peoria         AZL         .281         18         57         9         16         19         3         0         0         1         0         1         0           Jackson         SOU         .111         6         18         2         2         2         0         0         0         0         1         1         1           LIUB         LG         W-L         ERA         G         GS<td>Mariners         DSL         .200         46         120         11         24         29         5         0         0         9         1         2         8         10           Mariners         VSL         .288         26         73         12         21         33         4         1         2         16         1         0         2         10           Peoria         AZL         .268         18         41         2         11         12         1         0         0         2         1         0         0         2         1         0         0         2         1         0         0         2         1         0         0         2         1         0         0         3         2         9         0         0         0         0         0         0         0         3         3         9         1         0         0         3         3         0         0         1         1         0         0         0         0         0         1         1         1         0         0         0         0         0         1         1         1         0</td><td>Mariners         DSL         200         46         120         11         24         29         5         0         0         9         1         2         8         10         9           Mariners         VSL         2288         26         73         12         21         33         4         1         2         16         1         0         2         10         4           Peoria         AZL         .288         18         41         2         11         12         0         0         2         1         0         0         2         1         0         0         2         1         0         0         2         1         0         0         3         4           Peoria         AZL         .340         23         47         6         16         16         0         1         1         1         4</td><td>Mariners         DSL         .200         46         120         11         24         29         5         0         0         9         1         2         8         10         9         3-Audininers           Walariners         VSL         .288         26         73         12         21         33         4         1         2         16         1         0         2         10         4         4-Peoria           AZL         .288         18         41         2         11         12         1         0         0         2         1         0         0         3         4         2         2         2         2         1         0         0         3         4         2         2         2         2         2         0         0         0         4         0         0         0         3         4         3         9         9         1         2         2         2         0         0         0         0         0         0         3         4         2         4         3         9         1         1         0         0         3         4         2         <td< td=""><td>Mariners         DSL         .200         46         120         11         24         29         5         0         0         9         1         2         8         10         9         3-3           Mariners         VSL         .288         26         73         12         21         33         4         1         2         16         1         0         2         10         4         4-2           Peoria         AZL         .288         18         41         2         11         12         1         0         0         2         1         0         3         4         2-0           Peoria         AZL         .340         23         47         6         16         16         0         0         0         4         0         0         3         4         3-1           Peoria         AZL         .281         18         57         9         16         19         3         0         0         1         0         0         3         4         3-1           Peoria         AZL         .281         8         57         9         16         19         3         0</td><td>Mariners         DSL         200         46         120         11         24         29         5         0         0         9         1         2         8         10         9         3-3         2.42           Mariners         VSL         2288         26         73         12         21         33         4         1         2         16         1         0         2         10         4         4-2         .452           Peoria         AZL         .268         18         41         2         11         12         1         0         0         2         10         0         3         4         2-0         .293           Peoria         AZL         .340         23         47         6         16         16         0         0         0         4         0         0         3         4         3-1         .340           Peoria         AZL         .281         18         57         9         16         19         3         0         0         1         0         0         6         6-1         .333           Jackson         SOU         .111         6         18</td><td>Mariners         DSL         .200         46         120         11         24         29         5         0         0         9         1         2         8         10         9         3-3         .242         .300           Mariners         VSL         .288         26         73         12         21         33         4         1         2         16         1         0         2         10         4         4-2         .452         .388           Peoria         AZL         .288         18         41         2         11         12         1         0         0         2         1         0         3         4         2-2         .293         .318           Peoria         AZL         .340         23         47         6         16         16         0         0         0         4         0         0         3         4         3-1         .340         .380           Peoria         AZL         .281         18         57         9         16         19         3         0         0         1         1         0         0         .111         .20           SILUB&lt;</td></td<></td></td></t<></td></t<>	Mariners         DSL         200         46         120         11         24         29         5         0         0         9         1         2           Mariners         VSL         2288         26         73         12         21         33         4         1         2         16         1         0           Peoria         AZL         .268         18         41         2         11         12         1         0         0         2         1         0           Peoria         AZL         .340         23         47         6         16         16         0         0         0         4         0         0         0         Peoria         0         0         1         0 <t< td=""><td>Mariners         DSL         .200         46         120         11         24         29         5         0         0         9         1         2         8           Mariners         VSL         .288         26         73         12         21         33         4         1         2         16         1         0         2           Peoria         AZL         .288         18         41         2         11         12         1         0         0         2         1         0         0           Peoria         AZL         .340         23         47         6         16         16         0         0         0         4         0         0         0           Peoria         AZL         .281         18         57         9         16         19         3         0         0         1         0         1         0           Jackson         SOU         .111         6         18         2         2         2         0         0         0         0         1         1         1           LIUB         LG         W-L         ERA         G         GS<td>Mariners         DSL         .200         46         120         11         24         29         5         0         0         9         1         2         8         10           Mariners         VSL         .288         26         73         12         21         33         4         1         2         16         1         0         2         10           Peoria         AZL         .268         18         41         2         11         12         1         0         0         2         1         0         0         2         1         0         0         2         1         0         0         2         1         0         0         2         1         0         0         3         2         9         0         0         0         0         0         0         0         3         3         9         1         0         0         3         3         0         0         1         1         0         0         0         0         0         1         1         1         0         0         0         0         0         1         1         1         0</td><td>Mariners         DSL         200         46         120         11         24         29         5         0         0         9         1         2         8         10         9           Mariners         VSL         2288         26         73         12         21         33         4         1         2         16         1         0         2         10         4           Peoria         AZL         .288         18         41         2         11         12         0         0         2         1         0         0         2         1         0         0         2         1         0         0         2         1         0         0         3         4           Peoria         AZL         .340         23         47         6         16         16         0         1         1         1         4</td><td>Mariners         DSL         .200         46         120         11         24         29         5         0         0         9         1         2         8         10         9         3-Audininers           Walariners         VSL         .288         26         73         12         21         33         4         1         2         16         1         0         2         10         4         4-Peoria           AZL         .288         18         41         2         11         12         1         0         0         2         1         0         0         3         4         2         2         2         2         1         0         0         3         4         2         2         2         2         2         0         0         0         4         0         0         0         3         4         3         9         9         1         2         2         2         0         0         0         0         0         0         3         4         2         4         3         9         1         1         0         0         3         4         2         <td< td=""><td>Mariners         DSL         .200         46         120         11         24         29         5         0         0         9         1         2         8         10         9         3-3           Mariners         VSL         .288         26         73         12         21         33         4         1         2         16         1         0         2         10         4         4-2           Peoria         AZL         .288         18         41         2         11         12         1         0         0         2         1         0         3         4         2-0           Peoria         AZL         .340         23         47         6         16         16         0         0         0         4         0         0         3         4         3-1           Peoria         AZL         .281         18         57         9         16         19         3         0         0         1         0         0         3         4         3-1           Peoria         AZL         .281         8         57         9         16         19         3         0</td><td>Mariners         DSL         200         46         120         11         24         29         5         0         0         9         1         2         8         10         9         3-3         2.42           Mariners         VSL         2288         26         73         12         21         33         4         1         2         16         1         0         2         10         4         4-2         .452           Peoria         AZL         .268         18         41         2         11         12         1         0         0         2         10         0         3         4         2-0         .293           Peoria         AZL         .340         23         47         6         16         16         0         0         0         4         0         0         3         4         3-1         .340           Peoria         AZL         .281         18         57         9         16         19         3         0         0         1         0         0         6         6-1         .333           Jackson         SOU         .111         6         18</td><td>Mariners         DSL         .200         46         120         11         24         29         5         0         0         9         1         2         8         10         9         3-3         .242         .300           Mariners         VSL         .288         26         73         12         21         33         4         1         2         16         1         0         2         10         4         4-2         .452         .388           Peoria         AZL         .288         18         41         2         11         12         1         0         0         2         1         0         3         4         2-2         .293         .318           Peoria         AZL         .340         23         47         6         16         16         0         0         0         4         0         0         3         4         3-1         .340         .380           Peoria         AZL         .281         18         57         9         16         19         3         0         0         1         1         0         0         .111         .20           SILUB&lt;</td></td<></td></td></t<>	Mariners         DSL         .200         46         120         11         24         29         5         0         0         9         1         2         8           Mariners         VSL         .288         26         73         12         21         33         4         1         2         16         1         0         2           Peoria         AZL         .288         18         41         2         11         12         1         0         0         2         1         0         0           Peoria         AZL         .340         23         47         6         16         16         0         0         0         4         0         0         0           Peoria         AZL         .281         18         57         9         16         19         3         0         0         1         0         1         0           Jackson         SOU         .111         6         18         2         2         2         0         0         0         0         1         1         1           LIUB         LG         W-L         ERA         G         GS <td>Mariners         DSL         .200         46         120         11         24         29         5         0         0         9         1         2         8         10           Mariners         VSL         .288         26         73         12         21         33         4         1         2         16         1         0         2         10           Peoria         AZL         .268         18         41         2         11         12         1         0         0         2         1         0         0         2         1         0         0         2         1         0         0         2         1         0         0         2         1         0         0         3         2         9         0         0         0         0         0         0         0         3         3         9         1         0         0         3         3         0         0         1         1         0         0         0         0         0         1         1         1         0         0         0         0         0         1         1         1         0</td> <td>Mariners         DSL         200         46         120         11         24         29         5         0         0         9         1         2         8         10         9           Mariners         VSL         2288         26         73         12         21         33         4         1         2         16         1         0         2         10         4           Peoria         AZL         .288         18         41         2         11         12         0         0         2         1         0         0         2         1         0         0         2         1         0         0         2         1         0         0         3         4           Peoria         AZL         .340         23         47         6         16         16         0         1         1         1         4</td> <td>Mariners         DSL         .200         46         120         11         24         29         5         0         0         9         1         2         8         10         9         3-Audininers           Walariners         VSL         .288         26         73         12         21         33         4         1         2         16         1         0         2         10         4         4-Peoria           AZL         .288         18         41         2         11         12         1         0         0         2         1         0         0         3         4         2         2         2         2         1         0         0         3         4         2         2         2         2         2         0         0         0         4         0         0         0         3         4         3         9         9         1         2         2         2         0         0         0         0         0         0         3         4         2         4         3         9         1         1         0         0         3         4         2         <td< td=""><td>Mariners         DSL         .200         46         120         11         24         29         5         0         0         9         1         2         8         10         9         3-3           Mariners         VSL         .288         26         73         12         21         33         4         1         2         16         1         0         2         10         4         4-2           Peoria         AZL         .288         18         41         2         11         12         1         0         0         2         1         0         3         4         2-0           Peoria         AZL         .340         23         47         6         16         16         0         0         0         4         0         0         3         4         3-1           Peoria         AZL         .281         18         57         9         16         19         3         0         0         1         0         0         3         4         3-1           Peoria         AZL         .281         8         57         9         16         19         3         0</td><td>Mariners         DSL         200         46         120         11         24         29         5         0         0         9         1         2         8         10         9         3-3         2.42           Mariners         VSL         2288         26         73         12         21         33         4         1         2         16         1         0         2         10         4         4-2         .452           Peoria         AZL         .268         18         41         2         11         12         1         0         0         2         10         0         3         4         2-0         .293           Peoria         AZL         .340         23         47         6         16         16         0         0         0         4         0         0         3         4         3-1         .340           Peoria         AZL         .281         18         57         9         16         19         3         0         0         1         0         0         6         6-1         .333           Jackson         SOU         .111         6         18</td><td>Mariners         DSL         .200         46         120         11         24         29         5         0         0         9         1         2         8         10         9         3-3         .242         .300           Mariners         VSL         .288         26         73         12         21         33         4         1         2         16         1         0         2         10         4         4-2         .452         .388           Peoria         AZL         .288         18         41         2         11         12         1         0         0         2         1         0         3         4         2-2         .293         .318           Peoria         AZL         .340         23         47         6         16         16         0         0         0         4         0         0         3         4         3-1         .340         .380           Peoria         AZL         .281         18         57         9         16         19         3         0         0         1         1         0         0         .111         .20           SILUB&lt;</td></td<></td>	Mariners         DSL         .200         46         120         11         24         29         5         0         0         9         1         2         8         10           Mariners         VSL         .288         26         73         12         21         33         4         1         2         16         1         0         2         10           Peoria         AZL         .268         18         41         2         11         12         1         0         0         2         1         0         0         2         1         0         0         2         1         0         0         2         1         0         0         2         1         0         0         3         2         9         0         0         0         0         0         0         0         3         3         9         1         0         0         3         3         0         0         1         1         0         0         0         0         0         1         1         1         0         0         0         0         0         1         1         1         0	Mariners         DSL         200         46         120         11         24         29         5         0         0         9         1         2         8         10         9           Mariners         VSL         2288         26         73         12         21         33         4         1         2         16         1         0         2         10         4           Peoria         AZL         .288         18         41         2         11         12         0         0         2         1         0         0         2         1         0         0         2         1         0         0         2         1         0         0         3         4           Peoria         AZL         .340         23         47         6         16         16         0         1         1         1         4	Mariners         DSL         .200         46         120         11         24         29         5         0         0         9         1         2         8         10         9         3-Audininers           Walariners         VSL         .288         26         73         12         21         33         4         1         2         16         1         0         2         10         4         4-Peoria           AZL         .288         18         41         2         11         12         1         0         0         2         1         0         0         3         4         2         2         2         2         1         0         0         3         4         2         2         2         2         2         0         0         0         4         0         0         0         3         4         3         9         9         1         2         2         2         0         0         0         0         0         0         3         4         2         4         3         9         1         1         0         0         3         4         2 <td< td=""><td>Mariners         DSL         .200         46         120         11         24         29         5         0         0         9         1         2         8         10         9         3-3           Mariners         VSL         .288         26         73         12         21         33         4         1         2         16         1         0         2         10         4         4-2           Peoria         AZL         .288         18         41         2         11         12         1         0         0         2         1         0         3         4         2-0           Peoria         AZL         .340         23         47         6         16         16         0         0         0         4         0         0         3         4         3-1           Peoria         AZL         .281         18         57         9         16         19         3         0         0         1         0         0         3         4         3-1           Peoria         AZL         .281         8         57         9         16         19         3         0</td><td>Mariners         DSL         200         46         120         11         24         29         5         0         0         9         1         2         8         10         9         3-3         2.42           Mariners         VSL         2288         26         73         12         21         33         4         1         2         16         1         0         2         10         4         4-2         .452           Peoria         AZL         .268         18         41         2         11         12         1         0         0         2         10         0         3         4         2-0         .293           Peoria         AZL         .340         23         47         6         16         16         0         0         0         4         0         0         3         4         3-1         .340           Peoria         AZL         .281         18         57         9         16         19         3         0         0         1         0         0         6         6-1         .333           Jackson         SOU         .111         6         18</td><td>Mariners         DSL         .200         46         120         11         24         29         5         0         0         9         1         2         8         10         9         3-3         .242         .300           Mariners         VSL         .288         26         73         12         21         33         4         1         2         16         1         0         2         10         4         4-2         .452         .388           Peoria         AZL         .288         18         41         2         11         12         1         0         0         2         1         0         3         4         2-2         .293         .318           Peoria         AZL         .340         23         47         6         16         16         0         0         0         4         0         0         3         4         3-1         .340         .380           Peoria         AZL         .281         18         57         9         16         19         3         0         0         1         1         0         0         .111         .20           SILUB&lt;</td></td<>	Mariners         DSL         .200         46         120         11         24         29         5         0         0         9         1         2         8         10         9         3-3           Mariners         VSL         .288         26         73         12         21         33         4         1         2         16         1         0         2         10         4         4-2           Peoria         AZL         .288         18         41         2         11         12         1         0         0         2         1         0         3         4         2-0           Peoria         AZL         .340         23         47         6         16         16         0         0         0         4         0         0         3         4         3-1           Peoria         AZL         .281         18         57         9         16         19         3         0         0         1         0         0         3         4         3-1           Peoria         AZL         .281         8         57         9         16         19         3         0	Mariners         DSL         200         46         120         11         24         29         5         0         0         9         1         2         8         10         9         3-3         2.42           Mariners         VSL         2288         26         73         12         21         33         4         1         2         16         1         0         2         10         4         4-2         .452           Peoria         AZL         .268         18         41         2         11         12         1         0         0         2         10         0         3         4         2-0         .293           Peoria         AZL         .340         23         47         6         16         16         0         0         0         4         0         0         3         4         3-1         .340           Peoria         AZL         .281         18         57         9         16         19         3         0         0         1         0         0         6         6-1         .333           Jackson         SOU         .111         6         18	Mariners         DSL         .200         46         120         11         24         29         5         0         0         9         1         2         8         10         9         3-3         .242         .300           Mariners         VSL         .288         26         73         12         21         33         4         1         2         16         1         0         2         10         4         4-2         .452         .388           Peoria         AZL         .288         18         41         2         11         12         1         0         0         2         1         0         3         4         2-2         .293         .318           Peoria         AZL         .340         23         47         6         16         16         0         0         0         4         0         0         3         4         3-1         .340         .380           Peoria         AZL         .281         18         57         9         16         19         3         0         0         1         1         0         0         .111         .20           SILUB<

### **CASTEEL, Ryan**

INF

AGE: 25, turns 26 on June 6 BORN: 6-6-91 in Chattanooga, TN

**BATS:** Right **THROWS:** Right **HEIGHT:** 6-1 **WEIGHT: 205** 

**RESIDENCE:** Cleveland, TN

ACQUIRED: Signed as minor league free agent on July 7, 2016.

Ryan Alexander Casteel...played collegiately at Cleveland State Community College in Cleveland, Tenn., where he was a second-team All-Conference pick in 2010...originally accepted a scholarship to play at the University of Tennessee but rejected the scholarship to enroll at Cleveland State in order to be eligible for the MLB draft sooner...2010: Spent his first professional season with Rookie-Level Casper as the club's primary catcher... was named the Pioneer League Player of the Week Aug. 30...2011: Started 53 games at catcher for Short-Season Tri-City...finished with the 3rd-highest batting average (.273) among Tri-City regulars, the 2nd-highest on-base percentage (.354) and had the 2nd-most doubles (17)...2012: Played in 71 games for Low-A Asheville and hit .279 (70-for-251) with 24 doubles, two triples, two home runs and 28 RBI...was behind the plate in 66 of those games, with one at first base and four as DH...caught 22-of-72 attempted base stealers (30.6-percent)...2013: Set career-highs in runs (67), doubles (30), triples (4), home runs (22), RBI (76), walks (50) and slugging percentage (.523) in 108 games with High-A Modesto...was named a California League Post-Season All-Star, his first career selection to a league All-Star team...was named the Helms Award winner (Most Valuable Player) of the Australian Baseball League in the offseason after hitting a league-best .343 (57-for-166) with 10 doubles, 11 home runs and 36 RBI for the Melbourne Aces...2014: Played the entire season at Double-A Tulsa where he set career-highs in games played (133) and hits (122)... was named to the Texas League Mid-Season All-Star team in 2014, his first career midseason honor...split his time between catcher (39 games), first base (59) and designated

### CASTEEL (continued)

hitter (18)...had played just one game at first base prior to 2014....2015: Spent a majority of his season with Triple-A Albuquerque with the exception of four rehabilitation games with Short-Season Boise and Double-A New Britain...played in the fewest games of his career after landing on the disabled list for the first time in his career with a strained right quad... started 31 games at catcher for Albuquerque and no games at first base one season after splitting time between the two positions...hit .292 (38-for-130) at Albuquerque, his highest batting average since his first professional season in 2010.e...2016: Appeared in 50 games with AA Jackson after signing a minor league contract with the Seattle organization on July 7...began season appearing 43 games with AAA Albuquerque (COL)...released from minor league player contract on July 4...made Jackson debut on July 7...hit safely in a season-high 9 straight games, July 12-21 (.394/13x33, R, 3B, 4 RBI, 3 BB)...hit 2 of his 3 home runs with Jackson in back-to-back games, in doubleheader on Aug. 23 vs. Tennessee (3x4, 3 R, 2 HR, 4 RBI, BB).

#### **PLAYING RECORD**

YEAR	CLUB	LG	AVG.	G	AB	R	Н	TB	2B	3B	HR	RBI	SH	SF	HB	BB	S0	SB-CS	SLG	OBP	Е
2010	Casper	PI0	.311	43	177	21	55	74	8	1	3	22	0	0	0	10	35	2-0	.348	.418	4
2011	Tri-City	NWST	.273	56	198	31	54	78	17	2	1	30	0	2	2	24	40	8-5	.354	.394	3
2012	Asheville	SAL	.279	71	251	28	70	104	24	2	2	28	0	0	1	19	44	6-2	.332	.414	4
2013	Modesto	CAL	.270	108	411	67	111	215	30	4	22	76	0	4	4	50	118	1-0	.352	.523	11
2014	Tulsa	TEX	.280	113	436	63	122	194	22	1	16	56	0	3	3	39	94	3-3	.341	.445	39
2015	Albuquerqu	ie PCL	.292	34	130	12	38	54	8	1	2	20	1	1	0	2	33	2-1	.301	.415	1
	Boise	NWST	.267	4	15	2	4	5	1	0	0	0	0	0	0	0	6	0-0	.267	.333	0
	New Britair	1 EAST	.467	4	15	2	7	9	2	0	0	2	0	0	0	0	4	0-0	.467	.600	0
2016	Albuquerqu	ie PCL	.230	43	152	19	35	56	8	2	3	20	0	0	1	8	47	0-1	.273	.368	14
	Jackson	SOU	.243	50	185	21	45	65	9	1	3	28	0	5	0	19	51	3-1	.306	.351	23

**CAUGHEL**, Lindsey

RHP

AGE: 26, turns 27 on Aug. 13

BORN: 8-13-90 in Ocoee, FL THROWS: Right HEIGHT: 6

**BATS:** Right

t **HEIGHT:** 6-3 **WEIGHT:** 200

RESIDENCE: Orlando, FL

ACQUIRED: Signed as a minor league free agent on November 30, 2016.

Lindsey Robert Caughel...graduated from Lake Highland Prep (FL) High School in 2011...earned All-State honors as a senior at Lake Highland Prep High School, finishing with a 8-1 record with a 0.82 ERA...attended Stetson University, 2009-2012...in 2009 voted to the Atlantic Sun Conference All-Freshman Team...as a sophomore in 2010 led the Hatters and ranked among the best in the Atlantic Sun Conference in innings pitched (86.0, 8th), strikeouts (73, 9th) and walks allowed (8, 1st)...also led the Hatters as a sophomore in games started with 14 and wins with 5... selected to second team All-Atlantic Sun Conference in his junior year at Stetson University in 2011...originally selected by the Orioles in the 35th round of the 2011 First-Year Player Draft, but did not sign...selected in the 23rd round of 2012 First-Year Player Draft...2012: Split first professional season between AZL Dodgers (6/22-7/21) and Short-A Ogden (7/22-end of season)...tossed 7.0-inning complete game shutout on Sept. 2 vs. Orem (7.0,4,0,0,1,4)...named Pioneer League Pitcher of the Week (Aug. 27-Sept. 3)...2013: Led the HIgh-A Rancho Cucamonga Quakes with both 116.2 innings pitched and 112 strikeouts, while ranking seventh among California League qualifiers with a 4.01 ERA...on the 7-day Disabled List, June 23-30... 2014: Appeared 15 games, 12 starts with High-A Rancho Cucamonga...made 3 DL stints: May 7-June 22, July 23-30 and Aug. 5-Sept. 17...went 4-0 with a 0.35 ERA (1 ER, 26.0 IP) over 4 games, 2 starts, June 22-July 9...earned California League Pitcher of the Week honors twice (June 23-30, July 7-13)...2015: Appeared in only one game with Great Lakes on June 7 due to right shoulder surgery...on the 7-day Disabled List April 9-June 6 and June 8-Oct. 7 ...2016: Did not pitch during the season due to injury...pitched for Tigres de Aragua in the Venezuelan Winter League.

YEAR	CLUB	LG	W-L	ERA	G	GS	CG	SHO	SV	IP	Н	R	ER	HR	HB	BB	S0	WP	BK
2012	AZL Dodgers	AZL	2-2	3.18	7	0	0	0	0	17.0	18	10	6	2	0	3	14	1	0
	Ogden	PI0	3-2	3.38	8	7	- 1	1	0	42.2	33	19	16	2	3	8	29	2	0
2013	Great Lakes	MID	0-3	2.00	5	5	0	0	0	27.0	22	12	6	2	0	2	26	0	0
	Rancho Cuca	CAL	4-7	4.01	20	19	0	0	0	116.2	131	63	52	12	4	21	112	4	0
2014	Rancho Cuca	CAL	8-5	3.53	15	12	0	0	0	86.2	94	39	34	7	4	20	81	2	- 1
2015	Great Lakes	MID	0-0	21.00	1	1	0	0	0	3.0	7	7	7	4	0	0	2	0	0
2016						lr	ijured	- Did 1	Not Pi	tch									

CLANCY, Matt LHF

AGE: 22, turns 23 on April 1 BORN: 4-1-94 in Westwood, NJ

BATS: Left THROWS: Switch HEIGHT: 5-11 WEIGHT: 190

**RESIDENCE:** Norwood, NJ

**ACQUIRED:** Mariners 13th round selection in the 2015 MLB First-Year Player draft; signed by Mariners scout Brian Nichols.

Matthew James Clancy...graduated from Northern Valley Old Tappan (NJ) High School in 2012...attended St. John's University from 2013-15...**2015:** Began his professional career with Short-A Everett...among the Northwest League pitching leaders ranked 3rd in games finished (19), T7th in saves (5) and T14th in appearances (22)...went 4-for-5 in save opportunities, including earning first career save on July 11 at Boise (2.1,1,0,0,2,2)... recorded first career win on July 6 vs. Hillsboro (1.1,2,0,0,2,2)...struck out a season-high 5 batters in a season-high 3.0 innings on Aug. 6 vs. Tri-City (3.0,0,0,0,0,5)...**2016:** Spent

### **PLAYING RECORD**

YEAR	CLUB	LG	W-L	ERA	G	GS	CG	SH0	SV	IP	Н	R	ER	HR	HB	BB	S0	WP	BK
2015	Everett	NWST	1-4	1.19	22	0	0	0	5	30.1	21	5	4	1	1	10	35	2	1
2016	Peoria	AZL	0-0	0.00	1	1	0	0	0	1.0	0	0	0	0	0	0	1	0	0

### **CONTRERAS, Danny**

OF

AGE: 18, turns 19 on May 21

BORN: 5-21-98 in La Vega, Dominican Republic

THROWS: Left

HEIGHT: 6-3

WEIGHT: 195

**RESIDENCE:** La Vega, Dominican Republic

**ACQUIRED:** Signed as a non-drafted free-agent on July 2, 2014; signed by Mariners scouts Eddy Toledo and Kelvin Dominguez.

Danny De Jesus Contreras...2015: Began professional career with the DSL Mariners-2... hit first career home run and drove in a season-high 4 runs on June 20 at DSL Astros-2 (3x4, 2 R, 2 2B, HR, 4 RBI)...2016: Appeared in 65 games with the DSL Mariners...among the DSL League leaders ranked T12th in walks (40) and T15th in games (65)...led the team with 40 walks...recorded 8 multi-walk games, including a season-high 4 walks on July 11 vs. DSL Rojos...his 4 walks in a game were T3rd-most in the DSL and T9th-most in single game in the minor league this season...recorded 12 multi-hit contests, including a season-high 3 hits on June 23 vs. DSL Rojos (3x5, R, 4 RBI, 2 SB).

#### **PLAYING RECORD**

YEAR	CLUB	LG	AVG.	G	AB	R	Н	TB	2B	3B	HR	RBI	SH	SF	НВ	BB	S0	SB-CS	SLG	OBP	Е
2015	Mariners-2	DSL	.214	64	238	29	51	81	14	2	4	29	1	2	4	21	54	4-2	.340	.287	12
2016	Mariners	DSL	.240	65	217	40	52	70	14	2	0	29	1	0	1	40	54	11-3	.323	.359	8

COOK, Rvan RHP

**AGE:** 29, turns 30 on June 30 **BORN:** 6-30-87 in Clovis, CA

BATS: Right THROWS: Right HEIGHT: 6-2 WEIGHT: 220

**RESIDENCE:** Scottsdale. AZ

**ACQUIRED:** Signed as a Major League free agent on Jan. 7, 2016; re-signed as a Minor League free agent on Nov. 14, 2016

Ryan William Cook...graduated from Clovis (CA) High School in 2005...attended University of Southern California...was 18-13 with a 5.33 ERA in 46 games, 42 starts, in three seasons with the Trojans...originally signed by Arizona scout Hal Kurtzman...2008: Made professional debut with Yakima of the Northwest League and was 2-2 with a 4.64 ERA in seven starts earned his first professional win Aug. 13 against Everett...2009: Was 11-11 with a 3.66 ERA in 25 starts for A South Bend...T4th in Midwest League in wins and 10th in ERA...the ERA was lowest in Arizona farm system...on disabled list May 19-June 1 with a blister on finger...named to Midwest League Midseason All-Star team...had no decision in lone postseason start Sept. 11 vs. Fort Wayne...2010: Combined to go 5-8 with a 4.30 ERA in 24 starts with A Visalia, AA Mobile and AAA Reno...began season at Visalia, going 4-7 with a 4.24 ERA in 20 starts...promoted to Reno May 3 and made one start before returning to Visalia...on disabled list May 15-27 with a sprained left foot... transferred to Mobile Aug. 17 and made three starts...made one relief appearance in the Southern League playoffs...2011: Made Major League debut with Arizona, posting 7.04 ERA (6 ER, 7.2 IP) in 12 relief appearances in three stints...selected from AA Mobile July 20 and made ML debut that day vs. Milwaukee...led Arizona farm system with 19 saves... combined to go 1-5 with a 2.21 ERA in 48 relief outings with Mobile and Reno...converted 19-of-24 save chances...2012: Was Oakland's representative on A.L. All-Star team...

### COOK (continued)

went 6-2 with 14 saves, a 2.09 ERA in 71 appearances...tied Oakland rookie record for games pitched (Aaron Small, 1997) and had the third best save total...2nd among A.L. rookies in saves and appearances...posted 0.69 ERA over first 24 games (through June 8)...took over as closer and had 5.24 ERA over 24-game stretch (June 9-Aug. 8)...upon return to setup role, had 0.72 ERA over his final 23 games...among A.L. relievers ranked 3rd in opponents batting average, 4th in in slugging percentage (.261), 5th in ERA, T6th in wins (6), 9th in on-base percentage (.256) and T9th in strikeouts (80)...did not allow a run over first 21 games (23.0 IP); the longest season-opening scoreless streak by player on Oakland Opening Day roster since at least 1916; Alex Kellner (21.0 IP in 1953)...third pitcher in A's history with four strikeouts in an inning April 27 at Baltimore...recorded first Major League win May 17 at Texas...recorded his first save June 12 at Colorado...pitched a perfect seventh inning in the All-Star Game July 10 at Kansas City, striking out Harper and Wright...was the seventh Oakland rookie to be named to A.L. All-Star team (Gross, 1977; Keough, 1978; Canseco, 1986; McGwire, 1987; Grieve, 1998; Bailey, 2009)...appeared in four postseason games...2013: Was 6-4 with two saves and a 2.54 ERA in a team-leading 71 relief appearances...allowed 0.27 HR/9.0 IP (2 HR, 67.1 IP), 4th-lowest among American League relievers...opponents stole 16 bases with him on the mound, tied for most among A.L. relievers and most by an Oakland reliever (previous: 15 by Rollie Fingers, 1976 & Dave Heaverlo, 1978)...did not allow a run on the road until May 26 at Houston, which snapped a 22.2-inning scoreless streak on the road dating back to Aug. 11, 2012, the 3rd-longest by a reliever in Oakland history...had a season-high 12.1 inning scoreless streak from July 8 to Aug. 7...allowed his first home run of the season Aug. 10 at Toronto (Jose Reyes), the first home run since Aug. 4, 2012 against Toronto (David Cooper), snapping a 72-game, 75.2-inning, 302-batters faced homerless streak...the 75.2-inning homerless streak was fifth longest in Oakland history by a reliever...2014: Appeared in 54 games despite two stints on the disabled list and was 1-3 with a save and a 3.42 ERA...on the 15-day disabled list March 28-April 6, 2014 (right shoulder inflammation), including rehab assignment with A Stockton...on 15-day disabled list May 9-June 2, 2014 (right forearm strain), including rehab assignment with A Stockton...struck out 50 batters in 50.0 innings...allowed 12-of-29 (41.4%) inherited runners to score...had a save and a 1.17 ERA in eight interleague appearances and has a 1.82 ERA in 26 career interleague appearances...2015: Had an 18.69 ERA (18 ER, 8.2 IP) in 9 relief appearances for Oakland and Boston...with AAA Nashville and AAA Pawtucket, he combined to go 4-1 with a 3.16 ERA (15 ER, 42.2 IP) with 36 strikeouts...acquired by Boston in exchange for PTBNL or cash considerations July 31; appeared in 5 games in three stints with Boston...his 8 saves with Nashville tied for the team lead...with Pawtucket did not allow a run in his 7 appearances, holding opponents to .067 average (2x30) in 9.1 IP...with Nashville had a 1.80 ERA (3 ER, 16.0 IP) before allowing 12 runs in his next 10 games...finished stint with Nashville in his final 6 outings (6.0 IP)...2016: Did not appear in a Major League game...placed on the 60-day Disabled List with a strained right latissimus dorsi muscle on March 12...on rehab assignment with the AZL Mariners, July 10-28, but only appeared in 1 game (7/10 vs AZL Padres, 1.0,0,0,0,0,0).

YEAR	CLUB	LG	W-L	ERA	G	GS	CG	SH0	SV	IP	Н	R	ER	HR	HB	BB	S0	WP	BK
2008	Yakima	NWST	2-2	4.64	7	7	0	0	0	33.0	37	25	17	4	5	11	23	1	0
2009	South Bend	MID	11-11	3.66	25	25	0	0	0	142.2	140	71	58	5	10	44	103	7	1
2010	Visalia	CAL	4-7	4.24	20	20	0	0	0	108.1	110	62	51	3	13	36	100	8	1
	Reno	PCL	0-0	10.80	1	1	0	0	0	5.0	7	6	6	1	2	2	5	0	1
	Mobile	SOU	1-1	2.89	3	3	0	0	0	18.2	13	7	6	1	1	10	12	1	0
2011	Mobile	SOU	1-4	2.25	34	0	0	0	13	44.0	28	12	11	2	2	14	50	3	0
	ARIZONA	NL	0-1	7.04	12	0	0	0	0	7.2	11	6	6	0	0	8	7	1	1
	Reno	PCL	0-1	2.12	14	0	0	0	6	17.0	13	6	4	0	1	8	12	4	0
2012	OAKLANDê	AL	6-2	2.09	71	0	0	0	14	73.1	42	18	17	4	4	27	80	4	0
2013	OAKLAND	AL	6-4	2.54	71	0	0	0	2	67.1	62	22	19	2	4	25	67	7	0
2014	Stockton#	CAL	0-0	6.75	3	0	0	0	0	2.2	2	2	2	1	0	2	2	0	0
	OAKLAND	AL	1-3	3.42	54	0	0	0	1	50.0	32	19	19	3	2	22	50	3	0
2015	Nashville	PCL	4-1	4.05	30	0	0	0	8	33.1	32	16	15	3	3	14	26	2	0
	OAKLAND	AL	0-2	10.38	4	0	0	0	0	4.1	7	5	5	0	0	3	3	0	0
	Pawtucket	INT	0-0	0.00	7	0	0	0	1	9.1	2	0	0	0	0	2	10	0	0
	BOSTON	AL	0-0	27.00	5	0	0	0	0	4.1	13	14	13	4	0	4	3	1	0
2016	AZL Mariners#	AZL	0-0	0.00	0	0	0	0	0	1.0	0	0	0	0	0	0	0	0	0

COVELLE, Paul RHP

AGE: 23, turns 24 on Sept. 12

BATS: Right

BORN: 9-12-93 in Melrose, MA

THROWS: Right

HEIGHT: 6-1

WEIGHT: 210

RESIDENCE: Medford, MA

**ACQUIRED:** Mariners 27th round selection in the 2016 MLB First-Year Player Draft; signed by Mariners scout Brian Nichols.

Paul Covelle...graduated from Malden Catholic (MA) High School in 2012...graduated from Franklin Pierce University in 2016 with a degree in Criminal Justice...selected to ABCA/Rawlings All-American Second Team, ABCA/Rawlings All-East Region First Team, CCA All-East Region Second Team and All-Northeast-10 Conference Second Team...2016: Appeared in 19 relief appearances with Short-A Everett in first professional season...ranked among the Northwest League leaders in wins (T13th/4) and holds (T16th/3)...earned first career win in 2nd career appearance on Aug. 27 vs. Boise (2.1.1.0.0.2).

### **PLAYING RECORD**

YEAR	CLUB	LG	W-L	ERA	G	GS	CG	SH0	SV	IP	Н	R	ER	HR	HB	BB	S0	WP	BK
2016	Everett	NWST	4-3	4.65	19	0	0	0	0	31.0	29	17	16	1	3	13	20	4	0

# COWAN, Jordan

INF

AGE: 21, turns 22 on April 13 BATS: Left BORN: 4-13-95 in Seattle, WA THROWS: Right HEIGHT: 6-0

**WEIGHT:** 160

**RESIDENCE:** Covington, WA

**ACQUIRED:** Mariners 37th round selection in the 2013 MLB First-Year Player Draft; signed by Mariners scout Joe Ross.

Jordan Dale Cowan...graduated from Kentlake (WA) High School in June, 2013...2013: Began pro career with the Mariners in the Arizona League...reached base 35 of 41 games with an at-bat...promoted to Pulaski on Aug. 29 and appeared in 2 games...2014: Spent season with Everett...season-high 7-game hit streak, July 1-8 (.407/11x27, 3 R, 2B, RBI)...2015: Spent majority of season with Short-A Everett (Short-A), but also appeared in games with AA Jackson (5/25-6/10) and A Bakersfield (8/23-30)...played for the Adelaide Bite in the Australian Baseball League...2016: spent a majority of the season with A Bakersfield (7/2-end of the season), but also appeared in 12 games with Short-A Everett 6/17-7/1)...on the disabled to open the season with a right shoulder dislocation, list April 7-June 17...played for the Adelaide Bite in the Australian Baseball League.

#### **PLAYING RECORD**

YEAR	CLUB	LG	AVG	G	AB	R	Н	TB	2B	3B	HR	RBI	SH	SF	HB	BB	S0	SB-	CS	SLG	0BP	E
2013	Peoria	AZL	.262	42	149	26	39	50	7	2	0	13	1	1	1	15	26	3-	5	.336	.331	6
	Pulaski	APPY	.125	2	8	1	1	1	0	0	0	0	0	0	0	1	1	0-0	0	.125	.222	0
2014	Everett	NWST	.231	63	216	24	50	61	6	1	1	11	8	1	1	19	36	2-0	6	.282	.295	5
2015	Jackson	SOU	.190	8	21	1	4	4	0	0	0	2	2	0	0	3	6	0-0	0	.190	.292	0
	Everett	NWST	.254	57	197	28	50	68	11	2	1	19	9	0	2	25	38	12-	-9	.345	.344	4
	Bakersfield	CAL	.375	6	24	4	9	11	2	0	0	2	2	0	0	1	3	0-	1	.458	.400	0
2016	Everett	NWST	.370	12	46	10	17	24	4	0	1	6	0	2	1	8	6	3-0	0	.522	.473	3
	Bakersfield	CAL	.306	43	170	25	52	69	6	1	3	21	1	2	0	14	32	3-	3	.406	.357	5
YEAR	CLUB	LG		W-	L E	RA	G	GS	CG	SH0	S١	1	IP	Н	R	ER	HR	HB	BB	S0	WP	BK
2013	Pulaski	AP	PY	0-	1 5	40	1	0	0	0	(	) 1	2	3	1	1	0	0	0	0	0	0

2013 Pulaski APPY 0-1 5.40 1 0 0 0 0 1.2 3 1 1 0 0 0 0 0 0 2 2014 Everett NWST 0-1 4.91 3 0 0 0 0 3.2 3 2 2 0 0 1 2 1 0

CRUZ, Aronny

LHP

AGE: 21, turns 22 on July 23

BORN: 7-23-95 in Santiago de los Caballeros, DR
THROWS: Left HEIGHT: 6-2 WEIGHT: 175

RESIDENCE: Santiago de los Caballeros, Santiago, DR

**ACQUIRED:** Signed as a minor league free agent on July 2, 2016.

Aronny Cruz...2014: Began his professional career with the Dominican Summer League Royals, appearing in 13 games, 4 starts...recorded first career win on July 15 vs. the DSL A's...2015: Spent second season with the DSL Royals appearing in 18 games...2016: Appeared in 10 games with the DSL Mariners...did not allow a run over final 10.2 innings, Aug. 3-26 (2-0-1, 5 H, 0 R, 4 BB, 10 K).

YEAR	CLUB	LG	W-L	ERA	G	GS	CG	SH0	SV	IP	Н	R	ER	HR	HB	BB	S0	WP	BK
2014	Royals	DSL	1-0	1.77	13	4	0	0	2	35.2	26	9	7	0	3	16	27	3	0
2015	Royals	DSL	4-2	1.60	18	0	0	0	3	33.2	23	10	6	0	2	19	31	4	0
2016	Mariners	DSL	3-1	2.75	10	0	0	0	1	19.2	12	6	6	0	2	8	17	1	0

CUENCA, Saul RHP

AGE: 18, turns 19 on March 22 BORN: 3-22-98 in Barquisimeto, Lara, VZ

BATS: Right THROWS: Right HEIGHT: 6-5 WEIGHT: 195

RESIDENCE: Cabudare, Lara, Venezuela

**ACQUIRED:** Signed as a non-drafted free-agent on July 7, 2014; signed by Mariners scouts Emilio Carrasquel and Illich Salazar.

Saul Alejandro Cuenca...**2015:** Began professional career with the DSL Mariners-2... recorded first career win on June 10 vs. DSL Astros-2 (5.0,4,1,0,0,2,6)...**2016:** Spent 2nd season with the DSL Mariners, appearing in 14 games in relief...struck out at least 1 batter in 13 of 14 games, averaging 10.2 strikeouts per 9.0 innings (23 K, 20.1 IP).

#### **PLAYING RECORD**

YEAR	CLUB	LG	W-L	ERA	G	GS	CG	SH0	SV	IP	Н	R	ER	HR	HB	BB	S0	WP	BK
2015	Mariners-2	DSL	2-2	3.76	13	10	0	0	2	40.2	40	26	17	2	2	32	26	8	0
2016	Mariners	DSL	0-1	8.41	14	0	0	0	0	20.1	15	19	19	3	3	20	23	7	0

DAVIS, Kyle RHP

AGE: 23, turns 24 on Sept. 21. BORN: 9-21-93 in Anaheim, CA

BATS: Right THROWS: Right HEIGHT: 6-0 WEIGHT: 200

RESIDENCE: Garden Grove, CA

ACQUIRED: Mariners 14th round selection in the 2016 MLB First-Year Player Draft; signed by Mariners scout Rvan Holmes.

Kyle Davis...graduate of Pacifica (CA) High School in 2012...graduated from the University of Southern California in May, 2016... **2016**: Missed entire season with an internal impingement injury in right shoulder.

#### PLAYING RECORD

<u>YEAR CLUB LG W-L ERA G GS CG SHO SV IP H R ER HR HB BB SO WP BK</u>
2016 Injured – Did Not Pitch

### **DE LA CRUZ, Adonis**

RHP

AGE: 22, turns 23 on Dec. 20
BATS: Right
BATS: Right
BORN: 12-20-94 in Santo Domingo Norte, DR
THROWS: Right
HEIGHT: 6-2
WEIGHT: 170

RESIDENCE: Santo Domingo Norte, DR

**ACQUIRED:** Signed as a non-drafted free agent on February 15, 2013; signed by Mariners scouts Eddy Toledo and Franklin Taveras Jr.

Adonis Berd De La Cruz...2013: Began pro career with the Mariners in the Dominican Summer League...2014: Spent second season with the Mariners in the DSL...2015: Spent season with DSL Mariners-2 converting to a pitcher...recorded first career win on Aug. 7 at DSL Astros-2 (5.0,4,2,0,0,2,HB)...struck out a season-high 8 batters and recorded the win in final start of the season on Aug. 19 at DSL Astros-2 (6.0,4,1,0,2,8,HB)...2016: Made 18 relief appearances with the Rookie DSL Mariners...limited opponents to a .198 (33x167) average, while walking 13 and striking out 38...ranked T11th with 7 saves among all DSL relievers...did not allow an earned run over 16.1 innings over final 7 relief appearances (1 R), July 26-Aug. 23 (.194/12x62, 4 BB, 17 K)...struck out at least 1 batter in 14 of 18 appearances, including a season-high 7 strikeouts in 3.0 innings on Aug. 8 at DSL Giants (3.0,4,1,0,0,7)...went 7-for-8 in save opportunities, going 1-0 with 7 saves and a 1.13 ERA (2 ER, 16.0 IP); limited opponents to a .217 (13x60) average, while walking 3 and striking out 14...tossed at least 2.0 innings in 13 of 18 appearances, including a season-high 4.1 innings on July 11 vs. DSL Rojos (4.1,3,2,2,2,5).

ILAN	OLUD	Lu	AVU.	u	AD	n	- 11	ID	20	JD	IIIn	noi	JII	JI.	ш	טט	30	30-03	JLU	UDI	
2013	Mariners	DSL	.155	41	129	14	20	28	5	0	1	8	3	1	5	17	39	3-1	.217	.276	3
2014	Mariners	DSL	.229	43	144	17	33	50	5	0	4	23	1	1	3	12	22	4-5	.347	.300	2
VEAD	CLUD	1.0		14/		DΛ	•	CC	00	CHO	CI		ID.		D	FD	LID	UD DI	0.0	WD	DV

ILAII	OLOD	Lu	44-F	LIIA	u	uu	ou	3110	94				LII		IID	טט	50	**:	DI
2015	Mariners-2	DSL	2-0	3.40	14	4	0	0	1	47.2	40	25	18	4	10	15	33	5	
2016	Mariners	DSL	5-0	1.39	18	0	0	0	7	45.1	33	9	7	0	2	13	38	3	0

DECARLO, Joe

**AGE:** 23, turns 24 on Sept. 13 **BORN:** 9-13-93 in Newark, DE

BATS: Right THROWS: Right HEIGHT: 6-0 WEIGHT: 205

**RESIDENCE:** Glen Mills. PA

**ACQUIRED:** Mariners 2nd (64 overall) round selection in the 2012 MLB First-Year Player Draft; signed by Mariners scout Mike Moriarty.

Joseph Thomas DeCarlo...graduated from Garnet Valley (PA) High School in June, 2012...2012: Began pro career with the AZL Mariners...19 of 43 hits went for extra bases (12 2B, 3 3B, 4 HR)...hit grand slam home run and set a season high with 4 RBI on July 16 at AZL Padres (1x3, 2 R, HR, 4 RBI, 2 BB)...participated in the Mariners Instructional League...2013: Limited to only 27 games with Pulaski due to injury...placed on the DL on July 31 with a sprained left wrist...participated in the Mariners Instructional League...2014: Spent season with Clinton...on the disabled list with a fractured 5th digit on left hand. June 13-Aug. 5...appeared in 4 games on rehab assignment with the AZL Mariners (7/31) and Everett (8/1-3)...season-high 15 games hit streak, Aug. 10-26 (.357/20x56, 7 R, 5 2B, HR, 8 RBI, 3 HBP, 2 BB)...2015; Appeared in a team-high 115 games with Clinton...finished T1st in the Midwest League with 78 hits while, while also ranking 3rd in the league with 18 HBP...reached base safely via hit, walk or HBP in 94 of 115 games, including hits in 60 games...recorded first career multi-home run contest on April 16 at Kane County (3x4, 3 R, 2 HR, 2 RBI, 2 BB)...2016: Spent season with High-A Bakersfield...among California League leaders finished T5th in walks (59), T8th in on-base percentage (.389) and 10th in OPS (.833)...hit safely in a season-high 14 games (.380/19x50, 8 R, 3 2B, 5 HR, 15 RBI, 5 BB, HBP)...recorded a season-high 5 RBI on July 1 at Modesto (2x5, 2 R, 2B, HR, 5 RBI, HBP)...hit .322 (29x90) with 16 runs scored, 6 doubles, 5 home runs, 15 RBI, 20 walks and 1 stolen bases in 26 games in August.

### **PLAYING RECORD**

YEAR	CLUB	LG	AVG	G	AB	R	Н	TB	2B	3B	HR	RBI	SH	SF	HB	BB	S0	SB-CS	SLG	OBP	E
2012	Peoria	AZL	.236	53	182	29	43	73	12	3	4	31	0	2	8	31	47	0-2	.401	.368	10
2013	Pulaski	APPY	.250	27	96	18	24	40	4	0	4	15	0	0	1	17	42	0-1	.417	.368	3
2014	Clinton	MID	.246	80	268	29	66	102	19	1	5	42	1	3	9	36	84	0-1	.381	.351	20
	Peoria	AZL	.500	1	2	1	1	- 1	0	0	0	0	0	0	0	0	0	0-0	.500	.500	0
	Everett	NWST	.222	3	9	2	2	3	1	0	0	1	0	0	1	1	5	0-0	.333	.364	0
2015	Clinton	MID	.203	115	384	47	78	128	16	2	10	37	0	5	18	70	123	2-1	.333	.348	23
2016	Bakersfield	CAL	.265	105	377	58	100	171	21	4	14	54	1	0	11	59	110	1-0	.454	.379	11

### **DOMINGUEZ, Ronald**

RHP

AGE: 23

BORN: 1-13-94 in Villa Mella, Santo Domingo, DR
BATS: Right

THROWS: Right

HEIGHT: 6-2

WEIGHT: 180

RESIDENCE: Villa Mella, Santo Domingo, DR

**ACQUIRED:** Signed as a non-drafted free agent on April 14, 2011; signed by Mariners scouts Franklin Taveras Jr., Patrick Guerrero and Bob Engle.

Ronald Israel Dominguez...2011: Began pro career in the Dominican Summer League... tossed season-high 9.1 consecutive scoreless innings, July 26-Aug. 9...2012: Went 5-0 with 8 saves and 0.94 ERA (4 ER, 38.1 IP) in 18 games with the DSL Mariners...limited opponents to a .161 average (20x124), while walking 5 and striking out 37...struck out 7 of the 9 batters he faced to set a season high in 2.2 scoreless innings on Aug. 10 vs. DSL Athletics...held opponents scoreless in 15 of 18 appearances, including tossing a seasonhigh 12.1 scoreless innings from June 2-23...2013: Spent season with DSL Mariners...2014: Appeared in 17 games in relief with the AZL Mariners, allowing only 2 earned runs over 42.1 innings in relief...tied for the team lead with 5 wins, including recording 4 wins over final 6 games (8/5-26)...allowed only 1 earned run over 29.2 innings in 12 relief appearances from July 11-Aug. 26, including a string of 16.2 consecutive scoreless innings (8/5-26)...among AZL relievers finished 2nd in fewest baserunners allowed per 9.0 innings (7.02) and 4th in opponent batting average (.153)...named to the Arizona League Post-Season All-Star team as a reliever...2015: Spent a majority of the season with A Clinton, but also appeared in 2 games with High-A Bakersfield (May 16-19)...limited opponents to a .213 (44x207) average, while walking 10 and striking out 58...allowed only 1 run (1 ER) over 16.2 innings, June 21-July 12; during this 9-game stretch went 1-0 with 1 save an a 0.54 ERA, while walking 1 and striking out 19...2016: Spent majority of season with Clinton, but also appeared in 12 games with High-A Bakersfield to begin the season (4/7-5/15)...recorded the loss despite tossing a first career complete game on Aug. 13 at Burlington (8.0,6,1,1,0,9)...struck out a career-high 11 batters in 7.0 innings on Aug. 18 vs. Quad Cities (7.0,2,2,2,0,11,HR).

#### PLAYING RECORD

YEAR	CLUB	LG	W-L	ERA	G	GS	CG	SH0	SV	IP	Н	R	ER	HR	HB	BB	S0	WP	BK
2011	Mariners	DSL	2-1	1.33	10	0	0	0	4	27.0	24	5	4	1	2	7	18	1	0
2012	Mariners	DSL	5-0	0.94	18	0	0	0	8	38.1	20	5	4	1	1	5	37	2	1
2013	Mariners	DSL	1-0	3.89	15	0	0	0	2	39.1	41	22	17	5	2	6	31	1	0
2014	Peoria	AZL	5-1	.43	17	0	0	0	2	42.1	21	3	2	0	1	11	36	2	1
2015	Bakersfield	CAL	0-1	16.87	2	0	0	0	0	2.2	6	5	5	0	1	1	3	1	0
	Clinton	MID	2-3	2.72	27	0	0	0	4	56.1	44	19	17	3	1	10	58	1	0
2016	Clinton	MID	3-4	2.69	22	10	1	0	3	80.1	73	27	24	5	1	11	91	6	0
	Bakersfield	CAL	0-2	3.38	12	0	0	0	0	16.0	22	14	6	1	1	8	12	0	1

**DUGGER**, Robert

RHP

AGE: 21, turns 22 on July 3. BORN: 7-3-91 in Tucson, AZ

BATS: Right THROWS: Right HEIGHT: 6-2 WEIGHT: 185

RESIDENCE: Magnolia, TX

**ACQUIRED:** Mariners 18th round selection in the 2016 MLB First-Year Player Draft; signed by Mariners scout Taylor Terrasas.

Robert Lee Dugger...graduated from Tomball (TX) High School in 2013...attended Cisco Junior College in 2014-2015 before transferring to Texas Tech University in 2016...**2016**: Began professional career, appearing in 12 games, 6 starts, combined between the AZL Mariners (6/30-7/27), AAA Tacoma (7/28-8/4) and Short-A Everett (8/5-end of season)... recorded first career win on Aug. 18 with Everett vs. Tri-City (5.0,4,1,1,1,7).

### **PLAYING RECORD**

YEAR	CLUB	LG	W-L	ERA	G	GS	CG	SH0	SV	IP	Н	R	ER	HR	HB	BB	S0	WP	BK
2016	Peoria	AZL	0-0	1.04	4	0	0	0	2	8.2	6	1	1	0	1	1	9	0	0
	Tacoma	PCL	0-0	6.75	2	0	0	0	0	4.0	5	3	3	0	0	0	4	0	0
	Everett	NWST	2-1	5.47	6	6	0	0	0	26.1	25	18	16	5	2	10	25	2	0

### **ELLINGSON, David**

**RHP** 

AGE: 22 BORN: 1-23-95 in Woodlands, TX

BATS: Right THROWS: Right HEIGHT: 6-2 WEIGHT: 200

RESIDENCE: Woodlands, TX

**ACQUIRED:** Mariners 34th round selection in the 2016 MLB First-Year Player Draft; signed by Mariners scout Ross Vecchio.

David George Ellingson...graduated from The Woodlands (TX) College Park in 2013... attended Georgetown University from 2014-2016...2016: Began professional season with Rookie AZL Mariners...among Arizona League pitchers ranked T12th with 4 saves...earned first career save in his professional debut on July 5 vs. AZL Giants (1.0,0,0,0,0,0,HB).

#### **PLAYING RECORD**

YEAR	CLUB	LG	W-L	ERA	G	GS	CG	SH0	SV	IP	Н	R	ER	HR	HB	BB	S0	WP	BK
2016	Peoria	AZL	1-0	0.00	12	0	0	0	3	10.1	12	6	0	0	3	2	8	0	0

### **ENCARNACION, Frank**

RHP

AGE: 22, turns 23 on Feb. 13

BATS: Right

BORN: 2-13-95 in Santo Domingo Este, DR

THROWS: Right

HEIGHT: 6-3

WEIGHT: 195

**RESIDENCE:** Santo Domingo Este, Dominican Republic

**ACQUIRED:** Signed as a non-drafted free-agent on April 22, 2014; signed by Mariners scouts Eddy Toledo and Domingo Toribio.

Frank Valentin Encarnacion...2014: Began professional career with the Mariners in the Dominican Summer League...recorded first career win on Aug. 5 at DSL Rockies (5.0,1,1,1,2,3,HR)...2015: Spent season with the DSL Mariners-2...allowed 2 earned runs or less in 12 of 14 starts, including 8 starts allowing 1 earned run or less...went 4-0 with a 0.39 ERA (1 ER, 23.0 IP) over final 4 starts of the season, Aug. 4-21 (.165/13x79, 8 BB, N...2016: Appeared in 17 games, 3 starts with the Rookie DSL Mariners...among DSL pitchers, ranked 6th in opponent average (.178)...tossed at least 2.0 innings in 13 of his 17 appearances, including a season-high 7.1 innings on June 8 vs. DSL Rojos (7.1,2,0,0,0,3).

YEAR	CLUB	LG	W-L	ERA	G	GS	CG	SH0	SV	IP	Н	R	ER	HR	HB	BB	S0	WP	BK
2014	Mariners	DSL	1-1	5.71	14	5	0	0	0	34.2	23	28	22	0	3	36	30	17	0
2015	Mariners-2	DSL	5-1	2.62	14	14	0	0	0	68.2	59	26	20	0	3	28	53	8	0
2016	Mariners	DSL	4-3	2.37	17	3	0	0	4	57.0	34	17	15	2	1	27	51	2	0

ESPINAL. Erik RHF

AGE: 20, turns 21 on Nov. 14
BATS: Right
BORN: 11-14-96 in Bonao, Monsenor Nouel, DR
THROWS: Right
HEIGHT: 5-9
WEIGHT: 155

RESIDENCE: Bonao, Monsenor Nouel, DR

**ACQUIRED:** Signed as a non-drafted minor league free agent on Feb. 5, 2016; signed by Mariners scouts Kelvin Dominguez and Eddy Toledo.

Erik Jannser Espinal...**2016:** Appeared 16 games in relief in first professional season with Rookie DSL Mariners...earned his first career win on July 11 vs. DSL Rojos (1.0,1,0,0,0,1)... struck out a season-high 5 batters on June 28 vs. DSL D'Backs2 (2.2,3,2,2,1,5).

#### PLAYING RECORD

YEAR CLUB LG ERA GS CG SHO ER 2016 Mariners DSL 2-1 2.22 16 24.1 20 6 2 10 22 7 0

ESPINO, Elias RHF

**AGE:** 19, turns 20 on April 19 **BORN:** 4-19-97 in La Vega, DR

BATS: Right THROWS: Right HEIGHT: 6-2 WEIGHT: 195

RESIDENCE: La Vega, DR

ACQUIRED: Signed with the Mariners as a non-drafted minor league free agent on

November 18, 2016; signed by Mariners scout Nllson Antigua. Espino Vladimir Nunez...is under contract for the 2017 season.

EUSEBIO, Ricky

AGE: 23, turns 24 on Nov. 25

BATS: Right

BORN: 11-25-93 in Miami, FL

THROWS: Right

HEIGHT: 5-11

WEIGHT: 200

OF

**RESIDENCE:** Miami. FL

**ACQUIRED:** Selected by the Mariners in the 16th round in the 2015 MLB First-Year Player Draft.; signed by Mariners scout Noel Sevilla.

Ricky Eusebio...graduated from Gulliver Prep (FL) in 2012...guided team to the state championship in 2010...played 3 seasons of baseball at the University of Miami, 2013-15... 2015: Began his professional career with the AZL Mariners...finished 15th in the Arizona League in on-base percentage (.352) and T15th in stolen bases (12)...reached bases safely in 32 of 44 games, including 25 games with at least 1 hit...2016: Appeared in 111 games with A Clinton...recorded 20 multi-hit games, including a season-high 4 hits on Aug. 3 at Cedar Rapids (4x4, 2 R, HR, RBI).

#### **PLAYING RECORD**

YEAR	CLUB	LG	AVG.	G	AB	R	Н	TB	2B	3B	HR	RBI	SH	SF	HB	BB	S0	SB-CS	SLG	0BP	Ε
2015	Peoria	AZL	.257	44	152	28	39	48	7	1	0	8	3	1	5	18	25	12-2	.316	.352	1
2016	Clinton	MID	.232	111	383	47	89	126	15	2	6	39	0	6	8	37	87	6-7	.329	.313	3

# FERNANDEZ, Rafael INF

AGE: 22, turns 23 on April 21 BORN: 4-21-94 in Bejuma, Carabobo, VZ

BATS: Switch THROWS: Right HEIGHT: 5-9 WEIGHT: 170

RESIDENCE: Miranda, Carabobo, VZ

**ACQUIRED:** Signed as a non-drafted free agent on July 28, 2010; signed by Mariners scouts Emilio Carrasquel, Russell Vasquez and Illich Salazar.

Rafael Jose Fernandez...2011: Began pro career with the VSL Mariners...2012: Appeared in 50 games with VSL Mariners...2013: Spent third season with the Mariners in the VSL...finished 2nd on the team with 17 stolen bases...season-high 8-game hit streak, June 27-July 7 (.242/14x33, 9 R, 2B, 2 3B, 4 RBI, 4 BB, SB)...hit .329 (24x73) with 15 runs, 4 extra-base hits and 7 RBI in 20 games in June...2014: Appeared in 7 games with the AZL Mariners, before being promoted to Pulaski on July 1...season-high 7-game hit streak, July 10-17 (.517/15x29, 6 R, 2 2B, 8 RBI, 6 BB, 2 SB), July 10-17...2015: Appeared in only 14 games combined between AA Jackson (4/25-30), A Clinton (5/1-6/11), A Everett (6/12-7/15), AAA Tacoma (7/16-7/22) and R AZL Mariners (7/23-27)...also made two stints on the disabled list: May 7-June 12 with right shoulder strain and July 28-Sept. 23 with left hamate fracture...2016: Appeared in 85 games with A Clinton...recorded a season-high 3 hits on July 22 at Lansing (3x3, R, RBI, HBP).

#### **PLAYING RECORD**

YEAR	CLUB	LG	AVG	G	AB	R	Н	TB	2B	3B	HR	RBI	SH	SF	HB	BB	S0	SB-CS	SLG	OBP	Е
2011	Mariners	DSL	.250	44	100	24	25	28	3	0	0	8	3	0	3	21	9	9-4	.280	.395	12
2012	Mariners	DSL	.214	50	145	23	31	42	8	0	1	17	6	0	2	17	23	6-3	.290	.305	5
2013	Mariners	VSL	.284	58	211	40	60	78	6	3	2	18	6	2	2	21	24	17-5	.370	.352	7
2014	Peoria	AZL	.211	7	19	4	4	4	0	0	0	1	1	0	0	7	4	0-1	.211	.423	0
	Pulaski	APPY	.303	31	109	27	33	37	4	0	0	12	10	1	3	16	14	7-2	.339	.403	6
2015	Jackson	SOU	.000	1	0	1	0	0	0	0	0	0	0	0	0	0	0	0-0	.000	.000	0
	Clinton	MID	.000	1	5	1	0	0	0	0	0	0	0	0	0	1	- 1	0-0	.000	.167	0
	Everett	NWST	.364	10	33	7	12	15	3	0	0	2	1	0	0	5	4	2-0	.455	.447	1
	Tacoma	PCL	.000	1	2	0	0	0	0	0	0	0	0	0	0	0	2	0-0	.000	.000	0
	Peoria	AZL	.000	1	1	0	0	0	0	0	0	0	0	0	0	0	0	0-0	.000	.000	0
2016	Clinton	MID	.218	85	285	24	62	71	6	0	1	30	2	10	2	35	36	2-4	.249	.306	8

FESTA, Matt RHP

AGE: 23, turns 24 on March 11 BORN: 3-11-93 in Brooklyn, NY

BATS: Right THROWS: Right HEIGHT: 6-1 WEIGHT: 190

RESIDENCE: Staten Island, NY

ACQUIRED: Mariners 7th round selection in the 2016 MLB First-Year Player Draft; signed

by Mariners scout Ross Vecchio.

Matthew Joseph Festa...graduated from St. Joseph By the Sea (NY) High School in 2011...attended Dominican (NY) College in 2012 before transferring to East Stroudsburg in 2013...highest draft pick in East Stroudsburg history...**2016**: Began first professional season with Short-A Everett...among the Northwest League leaders in wins (T2nd/6) and strikeouts (T5th/58)...went 4-1 with a 2.55 ER (10 ER, 35.1 IP) in 8 games as a starter and 2-1 with a 5.40 ERA (15 ER, 25.0 IP) in 6 games as a reliever...earned his first career win in relief on July 6 vs. Eugene (2.2,3,1,1,1,3)...went 3-0 with a 1.38 ERA (4 ER, 26.0 IP) over final 5 games/4 starts, Aug. 10-Sept. 1 (.200/19x95, 4 BB, 33 K)...struck out a season-high 9 batters in 5.0 innings to earn 6th win of the season on Sept. 1 at Boise (5.0,5,2,2,1,9,HR).

#### PLAYING RECORD

YEAR	CLUB	LG	W-L	ERA	G	GS	CG	SH0	SV	IP	Н	R	ER	HR	HB	BB	S0	WP	BK
2016	Everett	NWST	6-2	3.73	14	8	0	0	0	60.1	60	29	25	3	2	14	58	2	2

FILIA, Eric OF

AGE: 24, turns 25 on July 6 BORN: 7-6-92 in Carlsbad, CA

BATS: Left THROWS: Right HEIGHT: 6-0 WEIGHT: 189

**RESIDENCE:** Huntington Beach, CA

**ACQUIRED:** Mariners 20th round selection in the 2016 MLB First-Year Player Draft; signed by Mariners scout Ryan Holmes.

Eric Robert Filia...graduated from Edison (CA) High School in 2011...competed on the Babe Ruth gold medal-winning team at the Tournament of the Stars in Cary, N.C...named to Team USA's National Team Trial squad in 2009 and 2010...attended UCLA from 2012-16... missed the 2014 season due to injury and also missed the 2015 season...named to the All-Pac-12 team in 2016...2016: Reached base safely in 58 of 68 games, including 48 games with at least 1 hit in first professional season with Short-A Everett...earned the Northwest League batting title after, batting .362 (89x246)...named to the Postseason All-Star Team as the league's Most Valuable Player...one of 5 Everett players named to the Northwest League All-Star team (2x3, R, 2 RBI)...led the Northwest League in average (.362), hits (89), total bases (122), on-base percentage (.450) and lowest total plate appearances per strikeouts (15.37), while also ranking among the leaders in slugging percentage (2nd/.496). OPS (2nd/.946), doubles (T2nd/19), walks (4th/39), total plate appearances (7th/292) and runs scored (T8th/43)...recorded 29 multi-hit contests, including a season-high 5 hits on Aug. 27 vs. Vancouver (5x5. 4 R. 2 2B)...hit .342 (27x79) with 6 doubles. 38 RBI and 14 walks with RISP...named Northwest League Player of the August by MiLB.com; led the Northwest League in batting average (.424), hits (42), runs (24), doubles (10) and on-base percentage (.500), while finishing 2nd in total bases (55) and OPS (1.045)...posted 18 hits in a 6-game span Aug. 26-31...hit .438 (7x16) with 1 run scored, 2 doubles, 4 RBI, 4 walks and 2 stolen bases in 5 games for Everett in the postseason.

YEAR	CLUB	LG	AVG.	G	AB	R	Н	TB	2B	3B	HR	RBI	SH	SF	HB	BB	S0	SB-CS	SLG	OBP	Е
2016	Everett	NWST	.362	68	246	43	89	122	19	1	4	46	3	1	3	39	19	10-5	.496	.450	0
	Tacoma	PCL	.000	1	1	1	0	0	0	0	0	0	0	0	0	1	0	0-0	.000	.500	0

FORTUNATO, Ivan RHF

AGE: 18, turns 19 on Dec. 1 BORN: 12-1-98 in Santo Domingo, DR

BATS: Right THROWS: Right HEIGHT: 6-1 WEIGHT: 190

**RESIDENCE:** Santo Domingo, DR

ACQUIRED: Signed as a non-drafted free agent on July 2, 2015; signed by Mariners

scouts Eddy Toledo and Tim Kissner

Ivan Fortunato...2016: Began professional career with the Mariners in the Dominican Summer League, appearing in 3 games in relief.

#### **PLAYING RECORD**

YEAR CLUB LG W-L ERA GS CG SHO SV ER HB BB 2016 Mariners DSL 0-0 11.37 0 0 0 6.1 10 11 8 0 6 0

GAMBOA, Miguel INF

**AGE:** 19, turns 20 on Oct. 22 **BORN:** 10-22-97 in Cancun, MX

BATS: Switch THROWS: Right HEIGHT: 5-11 WEIGHT: 175

**RESIDENCE:** Cancun, MX

ACQUIRED: Signed as a non-drafted minor league free agent on Feb. 5, 2016; signed by

Mariners scout Ted Heid.

Miguel Anselmo Gamboa...2016: Began professional career with the Mariners in the Dominican Summer League...drove in a season-high 4 runs on July 7 vs. DSL Cubs-2 (2x4, R, 3B, 4 RBI, BB, SB).

#### **PLAYING RECORD**

YEAR CLUB G AB R TB 2B 3B HR RBI SH SF HB BB S0 SB-CS SLG ORP F 2016 Mariners DSL .261 40 111 21 41 .387 29 3-1 8

GARCIA, Danny LHP

**AGE:** 22 **BORN:** 2-21-94 in Miami, FL

BATS: Left THROWS: Left HEIGHT: 6-0 WEIGHT: 185

**RESIDENCE:** Miami, FL

**ACQUIRED:** Mariners 15th round selection in the 2016 MLB First-Year Player Draft; signed by Mariners scout Noel Sevilla.

Daniel Luis Garcia...graduated from Westwood Christian (FL) High School in 2013... attended the University of Miami from 2014-2016...2016: Appeared in in 12 games/6 starts with Short-A Everett in first professional season...earned first career win in professional debut on July 3 at Tri-City (2.0,1,0,0,1,1)...went 2-2 with a 4.07 ER (11 ER, 24.1 IP) in 6 games as a starter, and as a reliever, went 4-0 with a 2.95 ERA (6 ER, 18.1 IP) in 6 relief appearances...tossed a season-high 14.1 scoreless innings over 4 starts, Aug. 11-27...went 5-1 with a 1.89 ERA (7 ER, 33.1 IP) over 8 games/4 starts, July 24-Sept. 2 (.210/25x119, 6 BB, 18 K).

#### PLAYING RECORD

YEAR CLUB LG W-L ERA GS CG SHO SV IΡ Н R ER HR HB BB S0 WP BK 2016 Everett NWST 6-2 3 59 12 n 42 2 40 18 17 0

GAVIGLIO, Sam RHP

**AGE:** 26, turns 27 on May 22 **BORN:** 5-22-90 in Ashland, OR

BATS: Right THROWS: Right HEIGHT: 6-2 WEIGHT: 200

RESIDENCE: Ashland, OR

**ACQUIRED:** Traded to Seattle from St. Louis in exchange for Ty Kelley (inf) on Nov. 20, 2014.

Samuel Joseph Gaviglio...graduated from Ashland (OR) High School in 2008...lettered three seasons in baseball and two in football...named the Oregon 5A Pitcher of the Year as a senior...selected by Tampa Bay in the 40th round of the 2008 June Draft, but did not sign...played college baseball at Oregon State, 2009-2011...2011: Selected in the 5th round of the 2011 June Draft by St. Louis...made professional debut making 2 starts with Batavia in the New York-Penn League (0.00 ERA)...2012: Spent season at A Quad Cities in the Midwest League...2013: Made 9 appearances (8 starts) between A Palm Beach and the GCL Cardinals after missing most of the season with a right forearm strain...pitched for Salt River in the Arizona Fall League (3-0, 3.58 ERA)...2014: Spent entire season with AA Springfield...ranked 3rd in the Texas League in strikeouts (126), T11th in games started and T15th in innings pitched (136.2)...posted a 2.90 ERA in 11 G/10 GS post All-Star break,

### GAVIGLIO (continued)

compared to a 5.42 mark in 14 starts before the break...struck out season-high 11 batters in 7.0 innings June 10 vs. Tulsa...2015: Spent the season with AAA Tacoma...struck out a season-high 9 batters on May 18 vs. Las Vegas (6.0,5,4,4,1,9)...on the disabled list with a right elbow strain, July 16-Aug. 24...appeared on rehab assignment with the AZL Mariners, Aug. 18-24 (2 GS, 0 ER, 4.0 IP)...pitched for the Gigantes del Cibao in the Dominican Winter League...2016: Spent most of the season with AA Jackson, but also appeared in 10 games/9 starts with AAA Tacoma (6/3-7 & July 21-end of season)...tossed at least 6.0 innings in 19 of 26 starts, including 17 quality starts...tossed first career complete game and shutout on Aug. 8 vs. Sacramento (9.0,4,0,0,1,6).

### **PLAYING RECORD**

YEAR	CLUB	LG	W-L	ERA	G	GS	CG	SH0	SV	IP	Н	R	ER	HR	HB	BB	S0	WP	BK
2011	Batavia	NYP	0-0	0.00	2	2	0	0	0	4.0	2	0	0	0	0	0	4	0	0
2012	Quad Cities	MID	9-9	3.92	23	23	0	0	0	133.0	128	74	58	12	11	30	113	16	0
2013	GCL Cardinals	GCL	0-0	0.00	2	1	0	0	0	8.0	4	0	0	0	0	1	9	0	0
	Palm Beach	FSL	4-1	2.72	7	7	0	0	0	39.2	29	13	12	2	1	12	30	1	0
2014	Springfield	TEX	5-12	4.28	25	24	0	0	0	136.2	153	79	65	8	9	46	126	12	3
2015	Tacoma	PCL	8-7	5.13	21	17	0	0	0	101.2	102	64	58	16	4	39	79	4	0
	AZL Mariners	AZL	0-0	0.00	2	2	0	0	0	4.0	2	0	0	0	0	0	1	0	0
2016	Jackson	SOU	5-5	4.15	18	17	0	0	0	102.0	104	51	47	7	1	22	73	3	0
	Tacoma	PCI	3-2	3 71	10	a	- 1	1	Λ	63.0	50	20	26	7	1	1/	50	2	Λ

### **GILLIES, Darin**

RHP

AGE: 24, turns 25 on Nov. 6 BORN: 11-6-92 in San Jose, CA **BATS:** Right

**THROWS:** Right **HEIGHT:** 6-4 WEIGHT: 220

**RESIDENCE:** Tempe, AZ

ACQUIRED: Mariners 10th round selection in the 2015 MLB First-Year Player draft; signed by Mariners scout Chris Pelekoudas.

Darin Paul Gillies...graduated from San Benito (CA) High School...graduated from Arizona State University in 2015...2015: Began professional career with Everett in the Northwest League...recorded first career win and tossed a season-high 5.0 innings on July 9 at Boise (5.0,3,2,2,2,1,HR)...2016: Split season between A Clinton (4/2-6/22) and High-A Bakersfield (6/23-end of the season)...limited opponents to a .186 (44x236) average, while walking 18 and striking out 75...averaged 10.12 strikeouts per 9.0 innings...struck out a season-high 5 in 3.0 innings on May 26 vs. Wisconsin w/Clinton (3.0,1,0,0,1,5,HB)...on the disabled list with right elbow tendinitis, Aug. 26-Sept. 7...at the time of promotion to Bakersfield, led the Midwest League in lowest batting average by a reliever (.159/21x132) and fewest baserunners per 9.0 innings ratio by a reliever (7.65)...named to the Midwest League All-Star Team (0.2,3,2,2,0,0,HR).

### PLAYING RECORD

YEAR	CLUB	LG	W-L	ERA	G	GS	CG	SH0	SV	IP	Н	R	ER	HR	HB	BB	S0	WP	BK
2015	Everett	NWST	1-2	4.36	16	6	0	0	0	43.1	46	30	21	3	8	26	37	6	0
2016	Clinton	MID	5-2	1.19	21	0	0	0	7	37.2	21	6	5	3	2	9	39	1	0
	Bakersfield	CAL	2-1	2.48	18	0	0	0	1	29.0	23	8	8	4	0	9	36	0	0

#### GONZALEZ. Ivan

**INF** 

AGE: 21, turns 22 on Oct. 28 BORN: 10-28-95 in Bani, Peravia, DR

**BATS:** Right **THROWS:** Right **HEIGHT: 5-11 WEIGHT: 180** 

RESIDENCE: Bani, Peravia, Dominican Republic

ACQUIRED: Signed as a non-drafted free-agent on July 29, 2014; signed by Mariners scout Eddy Toledo.

Ivan Gabriel Gonzalez...2013: Began professional career with the Mariners in the Dominican Summer League...2014: Spent second season with the DSL Mariners...hit safely in 37 of 50 games with 16 multi-hit efforts, batting a team-high .310 (58x187)... finished tied for the team lead with 14 doubles...had season-high 12-game hit streak from July 31-Aug. 19 (.340/17x50, 10 R, 6 2B, HR, 7 RBI, 4 BB, 3 SB)...hit first career home run on July 7 at DSL Nationals (3x4, 3 R, HR, RBI)...2015: Spent third season with the DSL Mariners-1...among Dominican Summer League leaders, ranked 3rd in total bases (121), T3rd in hits (90), 7th in average (.342), 10th in runs scored (52) T11th in doubles, T13th in games (69), T13th in at-bats (263) and T13th in total plate appearances (302)...recorded 27 multi-hit games, including 7 3-hit games, 1 4-hit and a season-high 5 hits on July 31 at DSL Mets-1 (5x6, R)...recorded 4 season-high 10-game hitting streak, June 2-12 (.405/15x37,

### GONZALEZ (continued)

11 R, 7 2B, 3B, 4 RBI, HBP, 6 BB, 7 SB)...recorded a season-high 4 stolen bases on June 9 vs. DSL Orioles-2 (1x4, R, RBI, BB, 4 SB); 1 of 8 players in the DSL and 1 of 3 DSL Mariners to record at least 4 stolen bases in a single game in 2015...drove in a season-high 4 runs on July 27 vs. DSL Rockies (4x5, 2 2B, 4 RBI)...hit .356 (57x160) with 31 runs scored, 9 doubles, 1 triple, 24 RBI, 15 walks and 6 stolen bases in final 42 games, July 1-Aug. 22...2016: Split season between Short-A Everett (6/16-22), R AZL Mariners (6/23-8/24) and A Clinton (8/25-end of season), appearing in a combined 35 games...on the 7-day disabled list with a right quadriceps strain, Sept. 3-20.

#### PLAYING RECORD

YEAR	CLUB	LG	AVG.	G	AB	R	Н	TB	2B	3B	HR	RBI	SH	SF	HB	BB	S0	SB-CS	SLG	OBP	Е	
2013	Mariners	DSL	.209	12	43	7	9	11	0	1	0	7	0	2	2	4	3	5-4	.256	.294	5	
2014	Mariners	DSL	.310	50	187	35	58	80	14	1	2	23	- 1	3	6	14	26	7-5	.428	.371	9	
2015	Mariners-1	DSL	.342	69	263	52	90	121	18	2	3	39	3	6	4	26	38	19-4	.460	.401	10	
2016	Everett	NWST	.000	2	6	0	0	0	0	0	0	0	0	0	0	0	5	0-0	.000	.000	1	
	Peoria	AZL	.194	29	67	11	13	19	2	2	0	6	0	0	1	9	25	3-3	.284	.299	8	
	Clinton	MID	.000	4	14	0	0	0	0	0	0	1	1	0	0	0	4	0-1	.000	.000	0	

**GORGAS, Marvin** RHP

**AGE: 21** BORN: 1-19-96 in Chicago, IL

**BATS:** Right **THROWS:** Right **HEIGHT:** 5-9 **WEIGHT: 185** 

**RESIDENCE:** East Hampton, CT

ACQUIRED: Mariners 13th round selection in the 2014 MLB First-Year Player Draft; signed by Mariners scout Brian Nichols.

Marvin Miguel Gorgas...graduated East Hampton (CT) High School in June, 2014 ...2014: Limited to 2 games with the AZL Mariners due to an injury...placed on the disabled list on July 14 and underwent UCL surgery (Tommy John) on right elbow on July 30...2015: Began season on the disabled list rehabbing after Tommy John surgery in 2014...reinstated from the DL on July 12 and appeared in 11 games to conclude the season with the AZL Mariners...recorded first career win on Aug. 24 at AZL Reds (1.2,1,0,0,0,1)...2016: Made 19 relief appearances with Short-A Everett...also appeared in 1 game with AAA Tacoma (8/3 at El Paso) and 3 games with A Clinton (6/23-30 & 9/3-end of season)...among Northwest League relievers ranked T7th in saves (5)...struck out at least 1 batter in 16 of 19 games with Everett, including 2 season-high games with 4 strikeouts: June 17 at Tri-City (1.2,0,0,0,0,4) and July 25 at Salem-Keizer (2.2,1,0,0,2,4).

### PLAYING RECORD

YEAR	CLUB	LG	W-L	ERA	G	GS	CG	SH0	SV	IP	Н	R	ER	HR	НВ	BB	S0	WP	BK	
2014	Peoria	AZL	0-0	0.00	2	1	0	0	0	2.2	1	0	0	0	0	3	3	0	0	
2015	Peoria	AZL	1-2	9.31	11	1	0	0	0	9.2	17	11	10	0	3	7	9	2	0	
2016	Everett	NWST	1-1	2.33	19	0	0	0	5	27.0	13	7	7	2	0	10	29	0	0	
	Clinton	MID	1-0	6.23	3	0	0	0	0	4.1	4	3	3	1	0	2	5	0	0	
	Tacoma	PCI	0-0	0.00	1	Λ	Λ	Λ	Λ	12	2	Λ	Λ	Λ	Λ	1	Λ	Λ	Λ	

### **GREBECK, Austin**

BORN: 8-8-94 in Laguna Beach, CA

OF

AGE: 22, turns 23 on Aug. 8

**BATS:** Right THROWS: Right **HEIGHT:** 5-8 WEIGHT: 155

**RESIDENCE:** Favetteville. GA

ACQUIRED: Mariners 21st round selection in the 2016 MLB First-Year Player Draft; signed by Mariners scout Jeff Sakamoto.

Austin Grebeck...son of former Major League outfielder Craig Grebeck...graduated from Mater Dei (CA) High School in 2013...attended the University of Oregon from 2014-2016...2016: Appeared in 65 games in first professional season with Short-A Everett... ranked among the Northwest League leaders in runs scored (T8th/43), walks (T10th/33), games (T11th/65), stolen bases (T16th/11) and doubles (T18th/12)...season-high 4 hits on Aug. 30 at Boise (4x6, 3 R)...recorded a season-high 5 RBI on Aug. 11 at Vancouver (2x5, 2 R, 2B, HR, 5 RBI)...season-high 16-game hitting streak, Aug. 14-Sept. 2 (.344/21x61, 10 R, 3 2B, 3B, 7 RBI, 9 BB, 2 SB); longest in the Northwest League in 2016...25-game on-base streak, Aug. 8-Sept. 5 (.322/29x90, 20 R, 6 2B, 3B, HR, 18 RBI, HBP, 18 BB, 6 SB).

YEAR	CLUB	LG	AVG.	G	AB	R	Н	TB	2B	3B	HR	RBI	SH	SF	HB	BB	S0	SB-CS	SLG	OBP	Е
2016	Everett	NWST	.241	65	220	43	53	73	12	1	2	25	1	3	3	33	54	11-6	.332	.346	1

GREER. David INF

AGE: 21, turns 22 on July 4
BATS: Right
BORN: 7-4-95 in Scottsdale, AZ
THROWS: Right
HEIGHT: 6-1
WEIGHT: 205

**RESIDENCE:** Scottsdale, AZ

**ACQUIRED:** Mariners 10th round selection in the 2016 MLB First-Year Player Draft; signed by Mariners scout Amanda Hopkins.

David Cosgrove Greer...graduated from Desert Mountain (AZ) High School in 2013... three-time All-State selection, including 2013 First Team...attended Arizona State University from 2013-2016...named to the Pac-12 All-Conference team and a Louisville Slugger All-American, third team in 2016...2016: Reached base safely in 22 of 25 games, including at least 1 hit in 19 games in first professional season with Short-A Everett...recorded a season-high 10-game hitting streak, June 23-Aug. 10 (.368/14x38, 7 R, 4 2B, HR, 4 RBI, 4 BB, 2 SB)...recorded a season-high 4 hits on Aug. 30 at Boise (4x6, R, 2B, 3 RBI, SB).

#### PLAYING RECORD

TB 2B 3B HR RBI HB BB YEAR CLUB G AB R SF S<sub>0</sub> SB-CS SLG Ε 2016 Everett NWST .274 25 95 17 26 41 0 14 0 13 32 3-0 432 .367 0

GREGORIO, Osmy

Manaria DR

AGE: 18, turns 19 on May 27 BATS: Right BORN: 5-27-98 in San Pedro De Macoris, DR THROWS: Right HEIGHT: 6-2 WEIGHT: 17

RESIDENCE: Boca Chica, DR

**ACQUIRED:** Signed as a non-drafted minor league free agent on March 14, 2016; signed by Mariners scouts Emilio De Los Santos and Eddy Toledo.

Osmy Gregorio...2016: Began first professional season with the Mariners in the Dominican Summer League, appearing in 46 games.

#### **PLAYING RECORD**

YEAR CLUB LG G AB R н TB 2B 3B HR RBI SH SB-CS SLG 2016 Mariners DSL .227 46 172 26 39 53 10 24 6-7 .308 .338 11

GRIFFEY, Trey OF

AGE: 23 BORN: 1-19-94 in Seattle, WA
BATS: Left THROWS: Left HEIGHT: 6-3 WEIGHT: 210

**RESIDENCE:** Windermere, FL

**ACQUIRED:** Mariners 24th round selection in the 2016 MLB First-Year Player Draft; signed by Mariners scout Tom McNamara.

Trey Griffey...son of Mariners and MLB Hall of Famer Ken Griffey Jr., and grandson of former Mariners outfielder Ken Griffey Sr....graduated from Dr. Phillips (FL) High School in 2012...also attended West Orange (FL) High School from 2009-2011...played in the Under Armour All-America Football game in 2012...attended the University of Arizona from 2012-2016...redshirted his freshman football season at Arizona (2012)...is under contract for the 2017 season.

**GUERRINI**, Ray

C

**AGE:** 23, turns 24 on Oct. 22 **BORN:** 10-22-93 in Euclid, OH

BATS: Right THROWS: Right HEIGHT: 6-1 WEIGHT: 195

**RESIDENCE:** Highland Heights, OH

**ACQUIRED:** Signed with the Mariners as a minor league free agent on June 17, 2016; signed by Mariners scout Ross Vecchio.

Raymond Joseph Guerrini...graduated from Mayfield (OH) High School in 2012... attended West Virginia University 2013-2016...2016: Split first professional season between Short-A Everett (6/17-7/19), R AZL Mariners (7/20-8/8) and High-A Bakersfield (8/9-end of season).

YEAR	CLUB	LG	AVG.	G	AB	R	Н	TB	2B	3B	HR	RBI	SH	SF	HB	BB	S0	SB-CS	SLG	0BP	Ε
2016	Everett	NWST	.222	14	36	3	8	9	1	0	0	3	0	0	3	4	13	0-0	.250	.349	1
	Peoria	AZL	.267	8	15	2	4	6	0	1	0	2	0	1	2	1	6	0-0	.400	.389	1
	Bakersfield	CAL	.308	5	13	6	4	5	1	0	0	0	0	0	1	7	5	2-1	.385	.571	0

GUZMAN, Carlos LHF

AGE: 20 BORN: 1-28-97 in San Ignacio de Sabaneta, DR BATS: Right THROWS: Left HEIGHT: 6-1 WEIGHT: 170

**RESIDENCE:** Puerto Plata, DR

**ACQUIRED:** Signed as a non-drafted free-agent on May 26, 2014; signed by Mariners scout Eddy Toledo and Kelvin Dominguez.

Carlos Ariel Guzman...2014: Began professional career with the Mariners in the Dominican Summer League...2015: Appeared in 14 games, 3 starts, with the DSL Mariners-1...recorded first career win on July 14 at DSL Twins (1.0,1,0,0,1,2)...2016: Spent 3rd season with the Mariners in the DSL, appearing in 16 games, 1 start...did not allow a run over final 8 games, July 22-Aug. 27 (2-0, 7 H, 0 R, 5 BB, 1 HB, 14 K).

#### **PLAYING RECORD**

YEAR	CLUB	LG	W-L	ERA	G	GS	CG	SH0	SV	IP	Н	R	ER	HR	HB	BB	S0	WP	BK
2014	Mariners	DSL	0-1	14.90	8	3	0	0	1	9.2	12	17	16	0	1	20	7	3	0
2015	Mariners-1	DSL	1-1	7.20	14	3	0	0	0	25.0	39	26	20	2	1	15	19	11	0
2016	Mariners	DSL	3-0	4.42	16	1	0	0	0	18.1	14	10	9	0	1	21	22	7	0

### HAGADONE, Nick LHP

Bio can be found in the invited players section of the media guide.

HALE, Conner INF

AGE: 24, turns 25 on Oct. 10 BORN: 10-10-92 in Clearwater, FL

BATS: Right THROWS: Right HEIGHT: 6-1 WEIGHT: 200

RESIDENCE: New Port Richey, FL

**ACQUIRED:** Selected by the Mariners in the 9th round in the 2015 MLB First-Year Player Draft; signed by Mariners scout Ben Collman.

Conner Joseph Hale...graduated from J.W. Mitchell (FL) High School in 2011...played two seasons at State College of Florida (2012-13) before transferring for final two seasons at LSU (2014-15)...named 2015 NCAA Baton Rouge All-Tournament Team, First-Team All-SEC and First-Team All-Louisiana...2015: Began professional career with Everett in the Northwest League, appearing in 48 games...recorded a season-high 3 hits on July 9 at Boise (3x4, R, RBI) and Aug. 30 vs. Tri-City (3x4, R, RBI)...2016: Appeared in 109 games with A Clinton...recorded 30 multi-hit games, including 5 3-hit games and 2 season-high 4-hit games: May 19 at Quad Cities (4x5, 2 R, 2B, HR, RBI) and June 28 at Wisconsin (4x5, R, HR, 3 RBI)...recorded 3 hitting streaks of at least 7 games: May 11-18 (7 G, .500/14x28, 5 R, 2B, 3 HR, 4 RBI), June 4-13 (8G, .400/14x35, 4 R, 4 2B, 6 RBI) and June 25-July 1 (7G, .552/16x29, 8 R, 2 2B, 2 HR, 10 RBI, 2 BB)...named Midwest League Player of the Week, June 27-July 3 (.522/12x23, 7 R, 2B, 2 HR, 7 RBI, 3 RBI).

#### **PLAYING RECORD**

YEAR	CLUB	LG	AVG.	G	AB	R	Н	TB	2B	3B	HR	RBI	SH	SF	HB	BB	S0	SB-CS	SLG	OBP	E
2015	Everett	NWST	.163	48	147	9	24	31	7	0	0	12	4	0	1	12	22	2-0	.211	.231	10
2016	Clinton	MID	.261	109	402	51	105	141	13	1	7	43	4	4	0	22	95	3-2	.351	.297	6

### HAMMOND, Ted RHP

**AGE:** 23, turns 24 on Dec. 17 **BORN:** 12-17-93 in Seattle, WA

BATS: Right THROWS: Right HEIGHT: 6-2 WEIGHT: 195

**RESIDENCE:** Lake Forest Park. WA

**ACQUIRED:** Signed as a non-drafted minor league free agent on June 30, 2016; signed by Mariners scout Jeff Sakamoto.

Theodore Elliott Hammond...graduated from Shorecrest (WA) High School in 2012... attended Seattle University from 2012-2016...**2016**: Appeared in 11 games with Rookie AZL Mariners in his first professional season...among Arizona League pitchers ranked T14th with 2 holds and T18th with 3 wins...averaged 11.57 strikeouts per 9.0 innings...struck out a least 1 batter in 10 of 11 appearances, including a season-high 6 strikeouts on Aug. 17 vs. AZL Giants (3.0,1,0,0,2,6)...earned first career win on July 20 at AZL Reds (3.0,2,1,1,1,3)... tossed a season-high 9.2 scoreless innings over final 5 appearances of the season, Aug. 10-Aug. 29 (5 H, 3 BB, 16 K)...tossed a season-high 3.0 innings twice: July 20 at AZL Reds (3.0,2,1,1,1,3) and Aug. 17 vs. AZL Giants (3.0,1,0,0,2,6).

YEAR (	CLUB	LG	W-L	ERA	G	GS	CG	SHO	SV	IP	Н	R	ER	HR	HB	BB	SO	WP	BK
2016	Peoria	AZL	3-1	1.93	11	0	0	0	1	18.2	17	6	4	0	0	6	24	2	0

HARPER, Ryne

AGE: 27, turns 28 on March 28 BORN: 3-27-89 in Nashville, TN **BATS:** Right **THROWS:** Right **HEIGHT:** 6-3 WEIGHT: 210

**RESIDENCE:** Clarksville, TN

ACQUIRED: Acquired by the Mariners as PTBNL from Atlanta Braves on Dec. 11 completing a trade that sent RHP Jose Ramirez to Atlanta on Dec. 4.

Ryne Richard Harper...graduated from Clarksville (TN) High School in 2007...played 4 seasons at Austin Peay University, 2008-10...originally selected by the Atlanta Braves in the 37th round over the 2011 MLB First-Year Player Draft...2011: Split first professional season with GCL Braves and Danville...garnered Appalachian League Pitcher of the Week Honors for the week ending Aug. 21 (1-0, 0.00, 2 G, 6.1 IP, 2 H, 6 K, 1 BB)...2012: Split season between Rome and Lynchburg...combined averaged 11.68 strikeouts per 9.0 innings (90 SO, 69.1 IP)...tossed 17.2 scoreless inning over 10 relief appearances, Aug. 5-Sept. 1 with Lynchburg...2013: Spent season Mississippi (AA), recording a team-high 11 saves... paced M-Braves pitchers in games (41), while his 1.79 ERA (11 ER, 55.1 IP)...selected as Mississippi's Pitcher of the Month in August after posting a 2.08 ERA (3 ER/13.0 IP) in 12 games, recording 5 saves...2014: Put together a career year with Mississippi (AA), establishing career highs in wins (9), games (48), innings (76.2) and strikeouts (93)...in 18 games from July 1-Sept. 1, went 5-2 with a 1.48 ERA (5 ER, 30.1 IP) and 31 strikeouts... fanned 10.9 batters per 9.0 IP (274 K, 231.2 IP)...pitched for the Peoria Javelinas of the Arizona Fall League in the offseason (9 G, 2-0, 3.97 ERA, 5 ER, 11.1 IP)...2015: Appeared in 23 games with Mississippi (AA)...struck out 40 batters in 33.2 innings pitched while walking only 11...also appeared in 1 game with the Rome (A)...pitched for the Caneros de los Mochis in the Mexican Winter League...2016: Made 42 relief appearances with AA Jackson...among Southern League relievers, led the league in strikeouts per 9.0 innings (12.57) and fewest baserunners per 9.0 innings (10.46)...also ranked among Southern League pitchers in appearances (13th/42), strikeouts (14th/95) and saves (T18th/6)... averaged 12.57 strikeouts per 9.0 innings...did not allow an earned run over 14.2 innings over 10 games, April 14-May 17...went 3-3 with 4 saves and a 1.82 ERA (8 ER, 39.2 IP) over final 23 games, June 17-Sept. 4 (.170/23x135, 15 BB, 55 K).

#### PLAYING RECORD

YEAR	CLUB	LG	W-L	ERA	G	GS	CG	SH0	SV	IP	Н	R	ER	HR	HB	BB	S0	WP	BK
2011	GCL Braves	GCL	1-0	0.00	6	0	0	0	2	8.2	3	0	0	0	0	2	11	0	0
	Danville	APP	2-0	0.83	11	0	0	0	1	21.2	12	2	2	1	0	4	26	1	0
2012	Rome	SAL	0-2	4.32	15	0	0	0	5	25.0	30	12	12	5	2	7	41	4	0
	Lynchburg	CAR	2-1	1.83	27	0	0	0	0	44.1	40	9	9	0	1	13	49	4	1
2013	Mississippi	SOU	6-3	1.79	41	0	0	0	11	55.1	47	17	11	3	3	18	54	1	0
2014	Mississippi	SOU	9-5	2.58	48	0	0	0	1	76.2	69	24	22	5	2	24	93	6	0
2015	Rome	SAL	0-0	5.40	1	0	0	0	0	1.2	2	1	1	0	0	0	3	1	0
	Mississippi	SOU	0-1	1.87	23	0	0	0	0	33.2	22	8	7	1	1	11	40	5	0
2016	Jackson	SOLL	4-5	2.51	42	Λ	Λ	Ω	6	68 N	52	23	19	2	2	25	95	2	1

**HEBERT, Brock** 

INF

AGE: 25, turns 26 on May 11 **BATS:** Right

BORN: 5-11-91 in Houma, LA

**HEIGHT:** 5-10 THROWS: Right **WEIGHT: 180** 

**RESIDENCE:** Bourg, LA

ACQUIRED: Mariners 14th round selection in the 2012 MLB First-Year Player Draft; signed by Mariners scout Devitt Moore.

Brock Terrel Hebert...graduated from South Terrebonne (LA) High School in 2009... attended Southeastern Louisiana University from 2010-12...named Southland Conference Hitter of the Year and Southland Conference Player of the Year...2012: Began pro career with Pulaski...singled in first career at-bat on June 19 vs. Burlington (1x4)...promoted to Everett on July 24...hit safely in season-high 16 straight games, Aug. 13-Sept. 1...2013: Spent majority of season with Clinton, but also appeared in games with High Desert (6/20-7/2 & 8/2-12) and Everett (7/26-8/1)...on the disabled list with a sprained right wrist, July 2-26...played for Adelaide in the Australian Baseball League...2014: Spent majority of the season with High Desert, but also appeared in games with Tacoma (5/26-29) and Jackson (7/1-9/1)...season-high 10-game hit streak with High Desert, April 16-29 (.400/16x40, 7 R, 2 2B, 7 RBI, 4 BB, 2 SB)...2015: Began season with A Bakersfield, appearing in only 12 before being placed on the DL with pneumonia on May 1...appeared in 5 games on a rehab assignment with the AZL Mariners (7/20-27), before being reinstated from the DL on July 28...2016: Split season between High-A Bakersfield (4/2-5/28) and AA Jackson (5/29-end of season)...on the disabled list with a right shoulder rotator cuff contusion, May 5-27.

#### PLAYING RECORD

YEAR	CLUB	LG	AVG	G	AB	R	Н	TB	2B	3B	HR	RBI	SH	SF	НВ	BB	S0	SB-CS	SLG	OBP	Ε
2012	Pulaski	APPY	.288	30	111	18	32	40	5	0	1	16	0	1	5	13	21	8-4	.360	.385	7
	Everett	NWST	.246	33	118	25	29	35	2	2	0	7	2	2	1	24	31	11-2	.297	.372	6
2013	Clinton	MID	.277	59	191	41	53	65	9	0	1	16	3	1	5	22	42	15-6	.340	.365	17
	High Desert	t CAL	.281	17	64	13	18	28	6	1	1	11	1	1	2	8	16	0-1	.453	.373	2
	Everett	NWST	.217	6	23	3	5	9	2	1	0	1	0	0	2	3	4	2-0	.391	.357	0
2014	High Desert	t CAL	.267	50	195	35	52	81	12	4	3	30	1	2	3	13	55	9-2	.415	.319	7
	Tacoma	PCL	.200	3	10	0	2	2	0	0	0	0	0	0	0	1	2	0-0	.200	.273	0
	Jackson	SOU	.177	39	113	12	20	22	2	0	0	10	3	0	3	10	37	3-0	.195	.262	10
2015	Bakersfield	CAL	.297	12	37	5	11	21	2	1	2	12	1	2	1	5	11	2-3	.568	.378	2
	Clinton	MID	.266	34	128	19	34	47	11	1	0	9	2	2	0	15	43	4-1	.367	.338	4
	Peoria	AZL	.091	5	11	1	1	1	0	0	0	0	0	0	2	1	3	2-1	.091	.286	2
2016	Bakersfield	CAL	.299	23	87	17	26	38	7	1	1	7	0	2	2	17	25	3-1	.437	.425	6
	Jackson	SOU	.218	56	170	29	37	56	8	4	1	22	3	2	5	43	59	3-1	.329	.385	5

YEAR	CLUB	LG	W-L	ERA	G	GS	CG	SH0	SV	IP	Н	R	ER	HR	HB	BB	S0	WP	BK	
2013	Clinton	MID	0-0	0.00	1	0	0	0	0	1.0	0	0	0	0	0	1	0	0	0	
2014	Jackson	SOU	0-0	0.00	1	0	0	0	0	1.0	1	0	0	0	0	1	1	0	0	

**HELDER**, Eugene

INF

AGE: 21 BORN: 2-26-96 in Orangestad, Aruba

BATS: Right THROWS: Right HEIGHT: 5-11 WEIGHT: 165

RESIDENCE: Orangestad, Aruba

**ACQUIRED:** Signed as a non-drafted free agent on October 29, 2013; signed by Mariners scout Karel Williams.

Eugene Alexander Helder Jr...**2014:** Began professional career with the Mariners in the Venezuelan Summer League...recorded 2 season-high 10-game hit streaks: May 26-June 14 (.375/14x43, 8 R, 2 2B, 5 RBI, 4 BB, 3 SB) and July 5-17 (.317/13x41, 6 R, 6 2B, 3B, 4 RBI, 2 BB, SB)...**2015:** Finished first season with the DSL Mariners-1 after spending the 2014 season with the VSL Mariners...reached base safely in 46 of 58 games, including 42 games with at least 1 hit...recorded 23 multi-hit games, including a season-high 5 hits on Aug. 6 vs. DSL Twins (5x5, R, 3 2B, 3 RBI, SB)...recorded 5 consecutive multi-hit games, June 11-16 (.565/13x23, 4 R, 2 2B, 3 RBI)...**2016:** Appeared in 59 games with Rookie DSL Mariners...recorded 2 season-high 4-hit games: June 8 vs. DSL D'Backs2 (4x5, 2B, RBI, SB) and July 6 vs. DSL Giants (4x5, R, 3 RBI).

#### **PLAYING RECORD**

YEAR	CLUB	LG	AVG.	G	AB	R	Н	TB	2B	3B	HR	RBI	SH	SF	HB	BB	S0	SB-CS	SLG	OBP	E
2014	Mariners	VSL	.267	61	225	40	60	82	11	4	1	27	2	3	3	22	19	6-2	.364	.336	17
2015	Mariners-1	DSL	.313	58	233	37	73	89	16	0	0	24	2	0	2	13	17	9-4	.382	.355	12
2016	Mariners	DSL	.277	59	202	33	56	66	3	2	- 1	29	3	1	7	17	16	19-5	.327	.349	3

**HERB**, Tyler

RHP

AGE: 24, turns 25 on April 28
BATS: Right

**BORN:** 4-28-92 in Harrisburg, PA **THROWS:** Right **HEIGHT:** 6-4

**WEIGHT:** 190

RESIDENCE: Lykens, PA

**ACQUIRED:** Mariners 29th round pick in the 2014 MLB First-Year Player Draft; signed by Mariners scout Devitt Moore.

Tyler Matthew Herb...graduated from Coastal Carolina University (SC) in June 2014...2014: Split first professional season between the AZL Mariners (6/20-7/5), High Desert (7/11-22) and Clinton (7/24-8/30)...recorded win in first career appearance with the AZL Mariners at AZL White Sox (1.1,2,1,0,0,1,1)...2015: Made 27 starts with Clinton... finished T4th in the Midwest League games started (27) and 15th in innings pitched (139.2)... tossed at least 6.0 innings in 11 starts, including tossing a season-high 6.2 innings on May 7 vs. Kane County (6.2,5,1,1,3,6,HB)...recorded 9 quality starts...struck out a season-high 7 batters in 6.0 innings on May 23 vs. Burlington (6.0,5,1,1,3,7,HR)...on the 7-day Disabled List with a back muscle strain, July 31-Aug. 1...went 3-0 with a 3.30 ERA (11 ER, 30.0 IP) in final 6 starts of the season, Aug. 12-Sept. 7...2016: Went 9-4 with a 3.98 ERA (62 ER, 140.1 IP) in 26 starts combined between High-A Bakersfield (4/2-7/3) and AA Jackson (7/4-end of season)...named to the California League All-Star team (1.0,1,0,0,0,1)...struck out 10 or more batters in 3 starts with Bakersfield: April 19 at Modesto (5.2,5,2,2,1,10), April 30 at Inland Empire (6.0,4,3,3,1,11) and June 17 at Lancaster (6.0,4,5,0,1,10,HR,3HB)...recorded first career AA win on July 21 vs. Chattanooga (6.0,2,0,0,5,4).

#### PLAYING RECORD

YEAR	CLUB	LG	W-L	ERA	G	GS	CG	SH0	SV	IP	Н	R	ER	HR	HB	BB	S0	WP	BK	
2014	Peoria	AZL	1-1	6.14	5	0	0	0	1	7.1	12	6	5	0	0	1	12	4	0	
	High Desert	CAL	0-2	6.43	4	0	0	0	0	7.0	12	7	5	1	0	2	9	4	0	
	Clinton	MID	2-1	3.57	11	0	0	0	1	22.2	27	10	9	1	3	6	24	5	0	
2015	Clinton	MID	7-8	4.64	27	27	1	0	0	139.2	174	82	72	6	7	52	95	19	2	
2016	Bakersfield	CAL	7-3	3.28	15	15	0	0	0	85.0	77	45	31	8	7	28	93	6	0	
	Jackson	SOU	2-3	5.04	11	11	0	0	0	55.1	57	35	31	4	4	27	41	5	0	

# **HERNANDEZ**, Anjul

RHP

AGE: 21 BORN: 1-2-96 in Ocumare del Tuy, VZ

BATS: Right THROWS: Right HEIGHT: 6-2 WEIGHT: 192

RESIDENCE: Ocumare del Tuy, VZ

**ACQUIRED:** Signed as a non-drafted free agent on March 25, 2013; signed by Mariners scouts Emilio Carrasquel and Ubaldo Heredia.

Anjul David Hernandez...2013: Began pro career with the Mariners in the Venezuelan Summer League...2014: Spent second season with the VSL Mariners, appearing in 13 games (11 GS)...went 2-0 with a 1.71 ERA (4 ER, 21.0 IP) over final 4 starts from July 9-30... 2015: Finished first season with the DSL Mariners-2 after spending the previous 2 seasons with the VSL Mariners...limited opponents to a .226 (43x190) average, while walking 16 and striking out 33...went 0-2 with a 1.59 ERA (6 ER, 34.0 IP) over 6 starts, June 18-July 17 (.185/23x122, 9 BB, 20 K)...2016: Appeared in 14 games/5 starts with the Rookie DSL Mariners...limited opponents to a .184 (38x206) average, while walking 14 and striking out 49...ranked among DSL leaders in ERA (8th/1.37), WHIP (8th/0.88) and opponent batting average (10th/.184)...also among DSL relievers ranked 5th in fewest baserunners per 9.0 innings (7.34)...1 of 3 DSL Mariners to be named to the DSL AL All-Star team...went 1-1 with a 1.27 ERA (4 ER, 28.1 IP) in 5 starts and 3-0 with 4 saves and a 1.47 ERA (5 ER, 30.2 IP) in 9 relief appearances...recorded at least 1 strikeout in all 14 appearances, including 12 games with at least 2 strikeouts...struck out a season-high 7 batters in 6.0 innings on July 22 vs. DSL Giants (6.0,2,1,1,2,7,HB)...did not allow an earned run in 15.2 innings over 6 appearances, June 21-July 14.

#### **PLAYING RECORD**

YEAR	CLUB	LG	W-L	ERA	G	GS	CG	SH0	SV	IP	Н	R	ER	HR	HB	BB	S0	WP	BK	
2013	Mariners	VSL	5-1	4.31	13	9	0	0	1	54.1	62	35	26	1	6	19	31	9	1	
2014	Mariners	VSL	3-1	4.18	13	11	0	0	0	60.1	69	36	28	2	15	10	41	11	2	
2015	Mariners-2	DSL	1-3	2.63	10	10	0	0	0	51.1	43	21	15	1	6	16	33	2	0	
2016	Mariners	DSL	4-1	1.37	14	5	0	0	4	59.0	38	11	9	0	5	14	49	2	0	

# **HERNANDEZ**, Brayan

OF

AGE: 19, turns 20 on Sept. 11

BORN: 9-11-97 in Rio Chico, Miranda, Venezuela

THROWS: Right HEIGHT: 6-2 WEIGHT: 175

RESIDENCE: Rio Chico Arriba, Miranda, Venezuela

**ACQUIRED:** Signed as a non-drafted free-agent on July 27, 2014; signed by Mariners scouts Kim Kissner, Emilio Carrasquel and Illich Salazar.

Brayan Alexi Hernandez...2015: Began professional career with the Mariners-2 in the Dominican Summer League...season-high 4 hits on July 28 vs. DSL Athletics-2 (4x5, RBI)...2016: Split season between the DSL Mariners (6/4-7/14) and the AZL Mariners (7/15-end of season), batting .281 (74x263) with 43 runs scored, 14 doubles, 4 triples, 6 home runs, 34 RBI, 2 HBP, 17 walks and 21 stolen bases in 64 games...recorded a season-high 5 hits on June 7 at DSL Rojos (5x6x, 3 R, 2B, RBI)...named to the Dominican Summer League All-Star team, but did not play due to promotion to AZL Mariners...hit all 5 of his home runs with the DSL Mariners over a 12-game stretch, June 9-23, including 3 home runs over a 4-game stretch, June 9-13...promoted to the AZL Mariners on July 15...hit safely in a season-high 12 straight games, July 16-30 (.353/18x51, 4 R, 3 2B, 3B, HR, 8 RBI, BB, 3 SB); marked the longest hitting streak by a Mariners player and T9th-longest in the Arizona league in 2016.

YEAR	CLUB	LG	AVG.	G	AB	R	Н	TB	2B	3B	HR	RBI	SH	SF	HB	BB	S0	SB-CS	SLG	OBP	E
2015	Mariners-	2 DSL	.224	50	174	32	39	57	8	2	2	22	3	1	0	18	44	9-6	.328	.295	2
2016	Mariners	DSL	.278	31	133	30	37	62	6	2	5	15	1	1	1	10	23	12-2	.466	.331	0
	Peoria	AZL	.285	33	130	13	37	52	8	2	1	19	1	1	1	7	36	9-3	.400	.324	2

HERNANDEZ, Carlos RHF

AGE: 21 BORN: 2-8-96 in San Felix, Bolivar, VZ

BATS: Right THROWS: Right HEIGHT: 6-3 WEIGHT: 195

RESIDENCE: Puerto Ordaz, Bolivar, VZ

**ACQUIRED:** Signed as a non-drafted free-agent on May 5, 2014; signed by Mariners scouts Emilio Carrasquel and Luis Martinez.

Carlos Alfredo Hernandez...2014: Began professional career with the Mariners in the Venezuelan Summer League...allowed only 2 earned runs in over first 25.2 innings (8 G, 2-1-1, 0.70), before allowing 4 earned run in final appearance of the season...recorded wins in back-to-back appearances, July 22 vs. VSL Tigers (5.0,2,0,0,0,5) and July 28 at VSL Cubs (5.0,7,0,0,0,3)...2015: Finished first season with the DSL Mariners-1 after spending the 2014 season with the VSL Mariners...went 7-1 with 1 save and a 1.68 ERA (11 ER, 59.0 IP) in 14 games, 9 starts...limited opponents to a .155 (33x208) average, while walking 10 and striking out 50...led the DSL in WHIP (0.73) and lowest opponents batting average (.159), while ranking 6th in ERA (1.68) and T6th in wins (7)...made 5 appearances in relief to start the season, June 1-17, going 3-0 with 1 save and a 1.93 ERA (3 ER, 14.0 IP)...moved to the starting rotation on June 23 for the remainder of the season, going 4-1 with a 1.60 ERA (8 ER, 45.0 IP)...went 4-0 with 1 save and a 1.57 ERA (4 ER, 23.0 IP) in 7 games, 2 starts in June; limited opponents to a .143 (12x84) average, while walking 2 and striking out 22...tossed at least 6.0 innings in 4 of his 9 starts, recording 3 quality starts...tossed season-high 7.0 innings on July 4 at DSL Rockies (7.0,4,0,0,1,4)...struck out a season-high 10 batters in 6.0 innings on Aug. 14 vs. DSL Orioles-2 (6.0,4,2,2,1,10,HB)...2016: Appeared in 1 game with A Clinton (6/19), before transferring to R AZL Mariners on June 23 for the remainder of the season.

#### PLAYING RECORD

YEAR	CLUB	LG	W-L	ERA	G	GS	CG	SHO	SV	IP	Н	R	ER	HR	HB	BB	SO	WP	BK	
2014	Mariners	VSL	2-2	1.93	9	3	0	0	1	28.0	32	8	6	0	0	6	19	5	0	
2015	Mariners-1	DSL	7-1	1.68	14	9	0	0	1	59.0	33	16	11	1	3	10	50	6	0	
2016	Clinton	MID	0-0	0.00	1	0	0	0	0	1.0	0	0	0	0	1	0	1	0	0	
	Peoria	AZL	1-2	4.50	16	1	0	0	2	38.0	42	24	19	3	2	10	32	6	1	

HERRMANN, Spencer LHP

AGE: 23, turns 24 on Aug. 6 BORN: 8-6-93 in Jacksonville, FL

BATS: Left THROWS: Left HEIGHT: 6-4 WEIGHT: 235

RESIDENCE: Jacksonville, FL

**ACQUIRED:** Mariners 36th round selection in the 2014 MLB First-Year Player Draft; signed by Mariners scout Brian Nichols.

Spencer Edward Herrmann...attended Fisher College (MA) from 2013-2014...attended the University of North Florida from 2011-2013...2014: Split first professional season between the AZL Mariners (6/23-7/24), Pulaski (7/30-8/4 & 8/21-29) and High Desert (8/10-16)...began career with the AZL Mariners allowing only 1 unearned run and striking out 11 in 10.2 innings over 4 relief appearances (3-0, 0.00 ERA)...after promotion to Pulaski, tossed 16.0 scoreless innings over 4 relief appearances from July 30-Aug. 26...2015: Spent season with A Everett, appearing in 17 games, 1 start...tossed at least 2.0 innings in 12 appearances, including a season-high 3.1 innings on July 15 vs. Vancouver (3.1,2,1,1,0,4)... limited opponents to a .223 (31x139) average, while averaging 9.48 strikeouts per 9.0 innings...2016: Spent most of the season with A Clinton, but also appeared in 9 games with High-A Bakersfield (July 25-Aug. 10 and Aug. 18-end of the season)...tossed more than 1.0 innings in 26 of his 37 games, including a season-high 3.0 innings on Aug. 26 vs. Stockton w/Bakersfield (3.0,3,1,1,0,4,HR)...named to the Midwest Postseason All-Star team as the league's best left-handed reliever...among Midwest League leaders ranked T2nd with 8 holds.

	YEAR	CLUB	LG	W-L	ERA	G	GS	CG	SHO	SV	IP	н	R	ER	HR	HB	BB	S0	WP	BK	
	2014	Peoria	AZL	3-0	0.00	4	0	0	0	0	10.2	7	1	0	0	0	2	11	0	0	
ı		Pulaski	APPY	1-0	1.69	5	1	0	0	0	21.1	16	4	4	1	1	5	22	1	1	
		High Desert	CAL	0-1	11.88	2	2	0	0	0	8.1	11	11	11	2	1	4	6	2	0	
	2015	Everett	NWST	1-2	5.45	17	1	0	0	3	38.0	31	24	23	3	3	17	42	4	0	
	2016	Clinton	MID	0-0	1.73	28	0	0	0	3	41.2	28	10	8	1	4	23	45	1	1	
		Bakersfield	CAL	0-0	4.50	9	0	0	0	0	14.0	18	7	7	1	1	8	13	0	0	

HORSTMAN, Ryan LHP

AGE: 24, turns 25 on July 20 BORN: 7-20-92 in Bennington, VT

BATS: Left THROWS: Left HEIGHT: 6-1 WEIGHT: 185

**RESIDENCE:** South Hadley, MA

**ACQUIRED:** Mariners 4th round selection in the 2013 MLB First-Year Player Draft; signed by Mariners scout Brian Nichols.

Ryan Adam Horstman...graduated from South Hadley (VT) High School in June, 2011...led team to Western Massachusetts Division 2 title in 2010...attended St. John's University, 2012-2013 (red-shirted in 2012)...2013: Appeared in 1 game with Everett, before being placed on the disabled list on July 26 with a left elbow stress reaction...2014: On the disabled list for the season with a strained left elbow...tossed 6.2 scoreless innings on a rehab assignment with the AZL Mariners, June 23-July 5...2015: Went 3-0 with a 0.00 ERA (0 ER, 13.2 IP) in an injured shortened season combined between, A Clinton, Short-A Everett and Rookie AZL Mariners...combined to limit opponents to a .091 (4x44) average, while walking 6 and striking out 20...on the DL with a left forearm strain, May 1-Aug. 27...appeared in 1 game on rehab assignment with the AZL Mariners on Aug. 25 at AZL Indians (1.0,0,0,0,1,2)...reinstated from the DL and assigned to Everett on Aug. 28... pitched for Peoria Javenlias Arizona Fall League Roster (0-0, 0.93 ERA, 1 ER, 9.2 IP)...2016: Went 1-4 with 2 saves and a 4.78 ERA (20 ER, 37.2 IP) in 33 games combined between High-A Bakersfield (4/2-5/2), AA Jackson and (5/3-7/20) Rookie AZL Mariners (rehab assignment)...struck out a season-high 6 batters over 2.0 innings on April 11 vs. Modesto (2.0,0,0,0,0,6)...on the disabled list with a left forearm strain, July 21-Sept 20...included a rehab appearance with the AZL Mariners vs. the AZL Padres on Aug. 2 (0.1,1,1,1,3,0).

# **PLAYING RECORD**

YEAR	CLUB	LG	W-L	ERA	G	GS	CG	SH0	SV	IP	Н	R	ER	HR	HB	BB	S0	WP	BK	
2013	Everett	NWST	0-0	4.50	1	1	0	0	0	2.0	3	2	1	0	0	0	3	0	0	
2014	Peoria	AZL	0-0	0.00	4	1	0	0	0	6.2	6	0	0	0	0	2	7	1	0	
2015	Clinton	MID	2-0	0.00	7	0	0	0	0	8.2	4	0	0	0	1	3	12	1	0	
	Everett	NWST	1-0	0.00	3	0	0	0	0	4.0	0	0	0	0	0	2	6	1	0	
	Peoria	AZL	0-0	0.00	1	1	0	0	0	1.0	0	0	0	0	0	1	2	0	0	
2016	Peoria	AZL	0-0	27.00	1	0	0	0	0	0.1	1	1	1	0	0	3	0	0	0	
	Bakersfield	CAL	0-1	2.63	9	0	0	0	2	13.2	8	4	4	1	0	3	23	2	0	
	.lackson	SOLL	1-3	5.70	23	0	0	Ω	Ω	23.2	26	20	15	1	1	27	26	3	0	

HUNTER, Kyle LHP

AGE: 27, turns 28 on June 18 BORN: 6-18-89 in Richmond, VA

BATS: Right THROWS: Left HEIGHT: 6-2 WEIGHT: 207

RESIDENCE: Galesburg, IL

**ACQUIRED:** Mariners 31st round selection in the 2011 MLB First-Year Player Draft; signed by Mariners scout Jesse Kapellusch.

Kyle J. Hunter...graduated from Galesburg (IL) High School in 2008...drafted in the 33rd round of the 2008 draft by Tampa Bay, but did not sign...played for Kansas State from 2009-2011...drafted by the New York Yankees in the 43rd round of the 2010 draft, but chose to return to school...2011: Began pro career with Pulaski...went 1-0 with a 0.71 ERA (1 ER, 12.2 IP, 2 BB, 19 K) over first 5 appearances...promoted to Everett on Aug. 4... tossed 10.0 scoreless innings, Aug. 4-15...participated in the 2011 Mariners Instructional League...2012: Spent season with Clinton...led all Midwest League relievers with 84.2 innings and lowest walk per 9.0 inning ratio (1.17), while ranking 5th in fewest baserunners per 9.0 innings (9.89)...2013: Began season with High Desert, appearing in 8 games before being promoted to Jackson on April 27...held opponents scoreless in 28 of 34 appearances with Jackson...limited opponents to a .222 (47x212) average, including a .189 (10x53) clip vs. lefties...went 2-0 with a save and a 0.89 ERA (4 ER. 40.2 IP) in 30 relief appearances and 1-0 with a 2.65 ERA (5 ER, 17.0 IP) in 4 starts...played for the Peoria Javelinas in the Arizona Fall League...2014: Appeared in 38 games (3 GS) with Jackson...went 3-0 with 0.32 ERA (1 ER, 28.0 IP) in final 15 appearances (1 GS), July 16-Aug. 31...pitched for Tigres de Aragua in the Venezuelan Winter League...2015: Spent season with AA Jackson...on the disabled list with a left forearm strain, May 1-July 4...appeared in 4 games with the AZL Mariners on rehab assignment, June 22-July 2 (1-1, 1.42/1 ER, 6.1 IP)...went 2-1 with a 2.50 ERA (10 ER, 36.0 IP) in 19 games, 3 starts after returning from the DL...pitched for the Tigres de Aragua in the Venezuelan Winter League...2016: Split season between High-A Bakersfield (4/2-24), AA Jackson (4/25-6/14 & 6/23-end of season) and AAA Tacoma (6/15-22).

#### PLAYING RECORD

YEAR	CLUB	LG	W-L	ERA	G	GS	CG	SH0	SV	IP	Н	R	ER	HR	HB	BB	S0	WP	BK
2011	Everett	NWST	2-0	1.82	10	0	0	0	2	24.2	28	6	5	0	1	6	31	2	0
	Pulaski	APPY	1-2	1.61	10	1	0	0	0	22.1	23	6	4	1	0	3	31	1	0
2012	Clinton	MID	4-5	2.98	39	0	0	0	3	84.2	81	36	28	5	1	11	71	6	0
2013	High Desert	CAL	1-1	3.65	8	0	0	0	0	12.1	12	7	5	2	0	4	12	0	0
	Jackson	SOU	3-0	1.40	34	4	0	0	1	57.2	47	11	9	2	1	16	43	1	0
2014	Jackson	SOU	5-3	3.25	38	3	0	0	1	74.2	79	28	27	8	2	21	46	2	0
2015	Jackson	SOU	3-1	3.05	24	5	0	0	0	44.1	36	16	15	2	0	19	28	2	0
	Peoria	AZL	1-1	1.42	4	0	0	0	0	6.1	7	1	1	0	0	1	7	4	0
2016	Bakersfield	CAL	0-0	1.04	5	0	0	0	0	8.2	4	1	1	0	0	0	7	0	0
	Jackson	SOU	3-4	4.25	27	4	0	0	0	72.0	74	39	34	5	1	29	43	3	0
	Tacoma	PCL	0-0	8.31	2	0	0	0	0	4.1	6	4	4	1	0	3	3	0	0

**RHP** INMAN, Ryne

AGE: 20, turns 21 on May 13 BORN: 5-13-96 in Atlanta, GA

**BATS:** Right **THROWS:** Right **HEIGHT:** 6-5 **WEIGHT: 215** 

**RESIDENCE:** Lawrenceville, GA

ACQUIRED: Mariners 15th round selection in the 2015 MLB First-Year Player draft; signed by Mariners scout Dustin Evans.

Ryne Walker Inman...graduated from Parkview (GA) High School in 2014...also attended Peachtree Ridge (GA) High School...led Parkview to back-to-back appearances in the state semifinals in Class AAAAAA...2015: Began his professional career with the AZL Mariners... limited opponents to a .185 (20x108) average, while walking 8 and striking out 27...earned first career win on July 20 at AZL Reds (3.0,3,0,0,0,3)...allowed 7 runs in 0.1 innings on July 26 at AZL Padres (0.1,6,7,7,1,1), combined to go 1-0 with a 1.16 ERA (4 ER, 31.0 IP) in other 10 appearances...2016: Spent season with Rookie AZL Mariners...ranked among the Arizona League leaders in hits allowed (1st/73), starts (T1st/12), innings pitched (2nd/62.1), total batters faced (2nd/275), runs allowed (T4th/39) anad strikeouts (T5th/52)...also among AZL starters ranked 2nd in strikeouts per 9.0 innings (7.53) and opponent batting average (.285) and 3rd in walks per 9.0 innings (3.14)...struck out a season-high 7 batters twice: July 14 at AZL Padres (6.0,1,0,0,0,7) and June 28 vs. AZL Dodgers (3.2,4,5,1,4,7)...tossed season-high 15.0 scoreless innings over 4 starts, July 30-Aug. 15.

### PLAYING RECORD

YEAR	CLUB	LG	W-L	ERA	G	GS	CG	SH0	SV	IP	Н	R	ER	HR	HB	BB	S0	WP	BK
2015	Peoria	AZL	1-1	3.45	11	7	0	0	0	31.1	20	12	12	0	1	8	27	2	0
2016	Peoria	AZL	2-3	3.47	13	12	0	0	1	62.1	73	39	24	5	2	20	52	6	0

**IZTURIS**, Cesar INF

AGE: 17, turns 18 on Nov. 11 BORN: 11-11-99 in Barquisimeto, VZ

**BATS:** Switch THROWS: Right **HEIGHT:** 5-11 **WEIGHT: 160** 

**RESIDENCE:** Barquisimeto. VZ

ACQUIRED: Signed with the Mariners as a non-drafted minor league free agent on July 19, 2016; signed by Mariners scout Emilio Carrasquel.

Cesar Daniel Izturis...is under contract for the 2017 season.

# JACKSON, Drew

AGE: 23, turns 24 on July 28 BORN: 7-28-93 in Berkeley, CA

**BATS:** Right **THROWS:** Right **HEIGHT:** 6-2

**WEIGHT: 200** 

INF

RESIDENCE: Orinda, CA

ACQUIRED: Selected by the Mariners in the 5th round in the 2015 MLB First-Year Player Draft; signed by Mariners scout Stacey Pettis.

Drew Hamilton Jackson...graduated from Miramonte (CA) High School in 2012... originally selected by the San Francisco Giants in the 37th round of the 2012 MLB First-Year Player Draft, but did not sign...played 3 season at Stanford University, 2013-15... his brother, Brett, was a first round selection by the Cubs in the 2009 MLB Draft out of the University of California...2015: Began his professional career with the Short-A Everett AquaSox...named the Northwest League Player of the Year...named by Baseball America as the 5th-best prospect in the Northwest League following the 2015 season...named to the Northwest League All-Star team as the starting shortstop (1x2, R, 2B)...among All minor league players in 2015, ranked 6th in average (.358), T11th in on base percentage (.432) and 14th in stolen bases (47)...named Northwest League Player of the Week, July

# JACKSON (continued)

20-26 (6 G. .577/15x26, 8 R, 2 2B, HR, 2 RBI, 2 BB, 4 SB) and Aug. 3-9 (.3 G, .500/5x10, 7 R, 2 2B, 4 BB, 4 SB)...led the Northwest League in average (.358), stolen bases (47), on base percentage (.432) and runs scored (64), while ranking 2nd in OPS (.879) and hits (81), 5th in slugging percentage (.447), lowest TPA/SO (7.60) and 13th in walks (30)...reached base safely in 50 of 59 games, including hits in 44 games...recorded 25 multi-hit games, including 3 season-high 4 hit games: July 21 at Hillsboro (4x5, R, 2B), Aug. 1 at Salem-Keizer (4x5, 3 R, HR, 3 RBI, 2 SB) and Aug. 22 at Tri-City (4x4, 2 R, BB)...hit safely in a season-high 20 consecutive games, July 19-Aug. 15 (.513/41x80, 31 R, 6 2B, 3B, 2 HR, 14 RBI, 1 HBP, 13 BB, 20 SB); 2nd-longest streak in the Northwest League in 2015...hit first career home run on July 24 vs. Spokane with a solo home run in the 7th inning (3x4, 3 R, HR, RBI, BB, SB)...hit .318 (14x44) in 11 games in June, hit .383 (31x81) in 21 games in July and .417 (35x84) with 26 runs scored, 5 doubles, 1 triple, 1 home run, 11 RBI, 16 walks and 20 stolen bases in 23 games in August...led the Northwest League during the month of August in average (.417), on base percentage (.505), OPS (1.041) and stolen bases (20), also ranking T1st in runs scored (35), T3rd in walks (16)...named the Mariners #3 prospect by Baseball America heading into 2016...2016: Appeared in 124 games in first full season in the minor leagues with High-A Bakersfield...recorded 39 multi-hit games, including season-high 4 hits on July 28 vs. Lancaster (4x4, 2 R, HR, RBI, SB)...recorded a seasonhigh 8-game hitting streak, July 9-17 (.405/15x37, 8 R, 2 2B, HR, 6 RBI, HBP, 2 BB)...hit grand slam home run and drove in a season-high 4 RBI on July 14 vs. Modesto (1x5, 2 R, HR, 4 RBI, BB)...on the Peoria Javelinas Arizona Fall League Roster.

### **PLAYING RECORD**

YEAR	CLUB	LG	AVG.	G	AB	R	Н	TB	2B	3B	HR	RBI	SH	SF	HB	BB	S0	SB-CS	SLG	0BP	Е
2015	Everett	NWST	.358	59	226	64	81	101	12	1	2	26	7	2	1	30	35	47-4	.447	.432	11
2016	Bakersfield	CAL	.258	124	524	87	135	181	24	2	6	47	3	9	10	50	105	16-8	.345	.332	30

# JIMENEZ, Anthony

OF

AGE: 21, turns 22 on Oct. 21 BORN: 10-21-95 in Caja Seca, VZ

BATS: Right THROWS: Right HEIGHT: 5-11 WEIGHT: 165

**RESIDENCE:** Merida, VZ

**ACQUIRED:** Signed as a non-drafted free agent on July 3, 2013; signed by Mariners scout Emilio Carrasquel.

Anthony De Jesus Jimenez...2014: Began professional career with VSL Mariners...led the Venezuelan Summer League in stolen bases (23), while also ranking T1st doubles (19). 2nd in runs scored (45), 3rd in on-base percentage (.388), 4th in walks (32), T4th in extrabase hits (23), 5th in hits (64), T5th in games played (64) and 6th in average (.294)...seasonhigh 12-game hit streak, July 2-15 (.409/18x44, 8 R, 6 2B, 3B, 10 RBI, 5 BB, 7 SB)...2015: Finished first season with the DSL Mariners-1 after spending the 2014 season with the VSL Mariners...finished among the DSL leaders in stolen bases (T3rd, 30), hit by pitch (T12th, 13) and runs scored (T14th, 50)...recorded 19 multi-hit games, including back-to-back games with a season-high 4 hits: June 8 vs. DSL Rojos (4x5, 3 R, HR, RBI, 2 SB) and June 9 vs. DSL Giants (4x7, R, 4 SB)...season-high 4 stolen bases on June 9 vs. DSL Giants (4x7, R, 4 SB); 1 of 8 players in the DSL and 1 of 3 DSL Mariners this season to record at least 4 stolen bases in a single game in 2015...played for the Tigres de Aragua in the Venezuelan Winter League...2016: Spent season with Rookie AZL Mariners, appearing in 53 games... ranked among the Arizona League leaders in games (1st/53), total bases (T2rd/82), hits (4th/58), triples (T4th/5), stolen bases (T6th/14), average (7th/.312), at-bats (8th/186), runs scored (T11th/30), total plate appearances (T11th/203), OPS (13th/.799), slugging percentage (14th/.441), extra-base hits (T14th/17), on-base percentage (17th/.358) and doubles (T18th/11)...recorded 18 multi-hit games, including 5 season-high 3-hit games... hit .370 (17x46) with 4 doubles, 2 triples, 6 RBI, 1 walk and 1 stolen base vs. left-handed pitchers...hit .363 (29x80) with 13 runs scored, 6 doubles, 2 triples, 11 RBI, 3 walks and 6 stolen bases in 23 games in August...hit .311 (14x45) with 2 doubles, 2 triples, 1 home run, 19 RBI and 4 walks with RISP.

YEAR	CLUB	LG	AVG.	G	AB	R	Н	TB	2B	3B	HR	RBI	SH	SF	HB	BB	S0	SB-CS	SLG	OBP	E
2014	Mariners	VSL	.294	64	218	45	64	91	19	4	0	28	2	5	5	32	38	23-5	.417	.388	7
2015	Mariners-1	DSL	.287	62	237	50	68	101	10	4	5	30	1	1	13	19	28	30-6	.426	.370	5
2016	Peoria	AZL	.312	53	186	30	58	82	11	5	1	22	1	1	2	12	43	14-6	.441	.358	4

JOSEPH, Luis INF

AGE: 20, turns 21 on Sept. 20
BATS: Switch
BORN: 9-20-96 in Guaymate, La Romana, DR
THROWS: Right HEIGHT: 5-9 WEIGHT: 180

RESIDENCE: Guaymate, La Romana, DR

**ACQUIRED:** Signed as a non-drafted free agent on March 31, 2014; signed by Mariners scouts Eddy Toledo and Rudy Jabalara.

Luis Alberto Joseph...**2014:** Began professional career with the Mariners in the Dominican Summer League...**2015:** Finished second season in the Dominican Summer League, his first with the DSL Mariners-2...named to the Dominican Summer League All-Star team...among the DSL leaders finished 5th in hits (90), 7th in RBI (48), 9th in at-bats (269), T11th in total bases (112) and 15th in average (.331)...recorded a hit in 25 of first 26 games, May 30-June 30 (.420/42x100, 23 R, 6 2B, HR, 24 RBI)...recorded a season-high 16-games hitting streak, May 30-June 18 (.441/26x59, 18 R, 4 2B, HR, 16 RBI, 2 BB, 4 SB); 16-game streak was the 13th-longest in the DSL in 2015...recorded a team-high 28 multi-hit games, including 2 season-high 4-hit contests: June 15 at DSL Cardinals (4x5, R, 2B, 4 RBI) and July 28 vs. DSL Astros Orange (4x5, 3 R, 3B, 3 RBI)...recorded his first career home run on July 28 vs. DSL Astros Orange (4x5, 3 R, HR, 3 RBI)...hit .381 (37x97) with 10 doubles, 2 triples, 1 home run, 47 RBI and 2 walks with RISP...**2016**: Appeared in 27 games with the DSL Mariners.

### **PLAYING RECORD**

YEAR	CLUB	LG	AVG.	G	AB	R	Н	TB	2B	3B	HR	RBI	SH	SF	HB	BB	S0	SB-CS	SLG	OBP	E
2014	Mariners	DSL	.226	54	186	22	42	55	11	1	0	13	3	1	1	12	36	3-10	.296	.275	16
2015	Mariners-2	2 DSL	.331	66	269	48	89	112	16	2	1	48	0	3	3	8	27	13-6	.416	.353	12
2016	Mariners	DSL	.229	27	70	14	16	18	0	1	0	6	1	1	0	8	13	4-1	.257	.304	1

JUDY, Josh RHP

AGE: 31 BORN: 2-9-86, in Morgantown, WV

BATS: Right THROWS: Right HEIGHT: 6-4 WEIGHT: 200

**RESIDENCE:** Cuyahoga Falls, OH

ACQUIRED: Signed as a minor league free agent on January 17, 2017.

Joshua S. Judy...in 2004 graduated from University High School in Morgantown, West Virginia, where he played baseball and football...attended Indiana Tech, where in 2007 he was an NAIA honorable mention All-American and first-team All-WHAC...originally selected by the Cleveland Indians in the 34th round of the 2007 First-Year MLB Draft...2007: Began pro career with GCL Indians, appearing in 9 games in relief...2008: Ranked 3rd in the South Atlantic League with 12 wins...2009: In 41 apps at A Kinston and AA Akron combined to finish 4-3, 2.83...began the season at Kinston...on 4/21, after 5 scoreless apps (4.2 IP) and 3 saves, was promoted to Akron...served as the Aeros' closer the second half of the season and after the All-Star break converted all 9 save opps while posting a 1.47 ERA in 16 apps... beginning July 1 posted a 1.07 ERA the rest of the season...following the season pitched for Peoria in the Arizona Fall League (11 G, 2-2, 1.59, 17 IP, 13 H, 8 BB, 20 K)...2010: Made 38 apps at AAA Columbus and 2 apps for AA Akron...began the season on the Clippers' disabled list with a sore right arm after experiencing pain near the end of spring training...on May 17, after a couple apps at Akron, joined Columbus for the remainder of the season... posted a 2.25 ERA over 19 apps during the season's second half...following the season pitched for Aquilas in the Dominican Winter League (1.50 ERA, 12 IP, 11 H, 5 SV)...on November 19 was added to the Indians 40-man roster...2011: Spent most of the season with AAA Columbus, where in 50 relief apps...in his Major League debut made 12 apps during 4 stints with the Indians (5/22-5/25, 7/1-7/6, 8/22-8/23, 9/2-end of season)...in 18 apps for the Clippers in June and July he went 2-1, 1.35 with 8 saves...made his debut on 5/22 vs. the Reds at Cle's Progressive Field (1.0 IP, 2 H, 1 K)...designated for assignment by the Indiands on Dec. 12 and claimed off waivers by the Cincinnati Reds on Dec. 23...2012: Outrighted by the Reds to AAA Louisville on March 26...made 40 relief appearances with Louisville...tossed more than 1.0 inning in 23 of 40 games, including a season-high 3.2 innings on Aug. 22 at Indianapolis...2013: Signed a minor league contract with the Los Angeles Angels on May 2...split season between AA Arkansas and AAA Salt Lake, appearing in 33 combined games...signed a minor league contract with the Los Angeles Dodgers on Nov. 22...2014: Made 23 relief appearances with AAA Albuquerque...2015: Appeared in 53 games with York in the Independent League...also appeared in 34 games with Obregon in the Mexican Winter League...2016: Spent season with Quintana Roo in the Mexican League, appearing in 50 games.

#### **PLAYING RECORD**

YEAR	CLUB	LG	W-L	ERA	G	GS	CG	SH0	SV	IP	Н	R	ER	HR	НВ	BB	S0	WP	BK
2007	GCL Indians	GULF	1-2	0.63	9	0	0	0	0	14.1	11	4	1	0	2	8	14	0	0
	Mahoning Vy	NYP	0-0	0.00	4	1	1	0	0	11.0	7	0	0	0	1	3	7	0	0
2008	Lake County	SAL	12-1	3.51	35	0	- 1	0	0	74.1	60	38	29	6	6	25	80	4	0
	Kinston	CARO	0-0	1.93	7	0	0	0	0	14.0	12	3	3	0	0	1	17	0	0
2009	Akron	EAST	4-3	3.10	36	1	11	0	0	49.1	35	19	17	2	3	18	63	2	0
	Kinston	CARO	0-0	0.00	5	0	3	0	0	4.2	4	0	0	0	0	0	7	0	0
2010	Akron	EAST	0-0	9.00	2	0	0	0	0	2.0	6	2	2	0	0	0	2	1	0
	Columbus	INT	3-0	2.68	38	0	2	0	0	47.0	48	18	14	5	0	14	55	1	0
2011	Columbus	INT	6-2	3.12	50	0	23	0	0	52.0	44	23	18	5	1	25	60	1	0
	CLEVELAND	AL	0-0	7.07	12	0	0	0	0	14.0	18	11	11	4	4	4	10	0	0
2012	Louisville	INT	2-2	6.99	40	0	- 1	0	0	56.2	68	44	44	6	2	30	56	2	0
2013	Arkansas	TEX	0-1	6.50	18	0	6	0	0	18.0	20	14	13	6	1	5	19	1	0
	Salt Lake	PCL	0-1	7.02	15	0	1	0	0	16.2	30	16	13	3	2	10	10	1	0
2014	Albuquerque	PCL	2-2	5.79	23	0	2	0	0	28.0	35	20	18	1	1	8	24	1	0
2015	York	IND	2-2	2.68	53	0	0	0	12	50.1	50	25	15	3	1	15	52	3	1
2016	QuintanaRoo	MEX	3-4	1.20	50	0	2	0	0	52.2	35	7	7	1	1	8	46	1	0

KERSKI, Kody RHP

AGE: 24, turns 25 on April 18 BORN: 4-18-92 in Waterbury, CT

BATS: Right THROWS: Right HEIGHT: 5-10 WEIGHT: 185

**RESIDENCE:** Waterbury, CT

**ACQUIRED:** Mariners 8th round selection in the 2014 MLB First-Year Player Draft; signed by Mariners scout Brian Nichols.

Kody Steven Kerski...graduated from Sacred Heart (CT) University in June, 2014...2014: Began professional career with Everett...led all AquaSox relievers with 4 wins and finished T2nd on the team with 3 saves...struck out a season-high 6 batters in 3.2 innings and picked up first career win on June 24 at Salem-Keizer (3.2,2,0,0,1,6)...2015: Made 40 relief appearances with A Clinton...struck out a season-high 5 strikeouts in 2.0 innings on Aug. 15 vs. Great Lakes (2.0,0,0,0,0,5)...averaged 9.30 strikeouts per 9.0 innings (62 SO, 60 IP)... held opponents scoreless in 25 of 40 games and 1 run or less in 34 games...went 3-1 with 3 saves and a 0.76 ERA (3 ER, 35.2 IP) over final 21 games, June 27-Sept. 6...pitched for the Adelaide Bite in the ABL...2016: Spent season with High-A Bakersfield...struck out a season-high 5 batters in 3.0 innings on June 12 vs. Stockton (3.0,4,0,0,5).

### **PLAYING RECORD**

YEAR	CLUB	LG	W-L	ERA	G	GS	CG	SH0	SV	IP	Н	R	ER	HR	HB	BB	S0	WP	BK	
2014	Everett	NWST	4-3	2.95	25	0	0	0	3	39.2	39	18	13	0	1	17	46	4	0	
2015	Clinton	MID	4-3	1.80	40	0	0	0	8	60.0	59	22	12	1	3	15	62	4	0	
2016	Bakersfield	CAL	3-2	3.75	41	0	0	0	2	69.2	76	32	29	3	5	20	62	3	1	

### KIEKHEFER, Dean

LHP

RHP

Bio can be found in the invited players section of the media guide.

KNIGGE, Tyler

**AGE:** 28, turns 29 on Oct. 27 **BORN:** 10-27-88 in Portland, OR

BATS: Right THROWS: Right HEIGHT: 6-4 WEIGHT: 220

**RESIDENCE:** Lewiston, ID

ACQUIRED: Acquired by Seattle from the Philadelphia organization in a Minor League

Outright Trade on July 21.

Tyler C. Knigge...attended Lewis and Clark State College from 2008-09...originally selected by the Philadelphia Phillies in the 12th round of the 2010 MLB First-Year Player Draft...2010: Appeared in 10 games, 4 starts with the GCL Jays and 1 game with Williamsport during his first professional season...2011: Spent with Lakewood...recorded first career win on May 11 at Greensboro (3.0,0,0,0,1,0)...2012: Made a career-high 55 relief appearances combined between Clearwater and Reading...began season with Clearwater and was named Florida State All-Star team...32 of 34 of appearances were scoreless... promoted to Reading on July 12, appearing in 21 games...went 1-1 with a 7.50 ERA (10 ER, 12.0 IP) in 10 games with the Peoria Javelinas in the Arizona Fall League...2013: Spent entire season with Reading, finishing T6th in the Eastern League in appearances (48)...tossed season-high 14.0 scoreless innings, May 24-June 26 (10 G)...2014: Shuttled between Reading and Lehigh Valley...had a 22.0-inning scoreless streak with Reading, May 2-July 20...over final 7 appearances with Lehigh Valley, went 3-0 with a 0.84 ERA (1

# KNIGGE (continued)

ER, 10.2 IP)...2015: Split season between AAA Lehigh Valley, PHI (4/9/5/16, 5/25-6/12 & 7/9-20), AA Reading, PHI (5/17-24 & 6/13-7/8) and AA Jackson...acquired by Seattle in a Minor League Outright Trade on July 21...appeared in 16 games with Jackson to end the season...on the DL with right groin strain, June 27-July 8...2016: Missed the entire season on the DL with a right triceps strain, April 7-Sept. 20...had UCL reconstruction surgery on right elbow on April 21; surgery performed by Dr. Khalfayan.

### **PLAYING RECORD**

YEAR	CLUB	LG	W-L	ERA	G	GS	CG	SH0	SV	IP	Н	R	ER	HR	HB	BB	S0	WP	BK
2010	GCL Phillies	GCL	0-3	5.04	10	4	0	0	0	30.1	27	17	17	4	2	14	27	6	0
	Williamsport	NYP	0-1	27.00	1	0	0	0	0	0.1	1	1	1	0	1	0	0	0	0
2011	Lakewood	SAL	4-3	3.32	43	0	0	0	4	65.0	58	29	24	4	2	24	54	9	1
2012	Clearwater	FSL	4-1	0.6	34	0	0	0	9	44.2	26	3	3	0	0	11	45	4	1
	Reading	EAS	0-0	2.92	21	0	0	0	2	24.2	25	13	8	1	1	12	25	1	1
2013	Reading	EAS	4-3	4.25	48	0	0	0	3	65.2	60	33	31	8	1	30	55	6	1
2014	Reading	EAS	3-0	2.06	18	0	0	0	3	35.0	27	8	8	0	1	10	22	1	0
	Lehigh Valley	INT	4-3	4.61	27	0	0	0	0	41.0	44	22	21	2	0	12	25	7	0
2015	Reading	EAS	0-0	4.26	8	0	0	0	2	12.2	11	6	6	2	0	3	13	0	0
	Lehigh Valley	INT	0-0	5.28	20	0	0	0	0	29.0	40	19	17	1	2	13	18	3	0
	Jackson	SOU	0-1	4.05	16	0	0	0	2	20.0	20	10	9	0	0	10	13	4	0
2016					II.	<b>JURE</b> I	D – D	ID NOT	PITCH	ł									

KOVAL, Michael RHP

**AGE:** 21, turns 22 on April 20 **BORN:** 4-20-95 in Upland, CA

BATS: Right THROWS: Right HEIGHT: 6-1 WEIGHT: 180

RESIDENCE: Alta Loma, CA

**ACQUIRED:** Mariners 11th round selection in the 2016 MLB First-Year Player Draft; signed by Mariners scout Gary Patchett.

Michael Anthony Koval...graduated from Alta Loma (CA) High School in 2013...attended Cal Poly Pomona University from 2014-2016...selected as NCAA All-American and named the 2016 California Collegiate Athletic Association (CCAA) Pitcher of the Year...2016: Made 24 relief appearance with Short-A Everett...finished T3rd in the Northwest League with 24 appearances...set season-highs in strikeouts and innings pitched, while earning first career win on July 25 at Salem-Keizer (3.0,4,3,3,1,4)...limited right-handed batters to a .183 (17x93) average (2 2B, 5 BB, 18 K).

### **PLAYING RECORD**

YEAR	CLUB	LG	W-L	ERA	G	GS	CG	SH0	SV	IP	Н	R	ER	HR	HB	BB	S0	WP	BK
2016	Everett	NWST	3-2	2.29	24	0	0	0	2	35.1	37	13	9	0	2	10	25	4	0

INF

# LANTIGUA, Jonas

AGE: 22, turns 23 on Dec. 15

BORN: 12-15-94 in Bonao, DR

THROWS: Right HEIGHT: 6-5 WEIGHT: 205

**RESIDENCE:** Santo Domingo Este, DR

**ACQUIRED:** Signed as minor league free agent on March 13, 2016.

Jonas Lantigua...2012: Began professional career with the Padres in the Dominican Summer League...2013: Spent 2nd season with the DSL Padres...hit first career home run, a grand slam, on June 12 at the DSL Twins (2x4, R, HR, 4 RBI)...2014: Spent season with the AZL Padres, appearing in 43 games...2015: Spent season with the AZL Padres... recorded a season-high 4 hits on Aug. 28 vs. AZL White Sox (4x4, R, 2B)...2016: Missed the entire season after being placed on the 60-day disabled list on June 27 with a right elbow ulnar collateral ligament injury...had UCL reconstruction surgery on June 28; surgery was performed by Dr. Khalfayan.

YEAR	CLUB	LG	AVG.	G	AB	R	Н	TB	2B	3B	HR	RBI	SH	SF	HB	BB	S0	SB-CS	SLG	OBP	E
2012	Padres	DSL	.198	46	167	8	33	45	10	1	0	14	0	2	3	1	45	1-0	.269	.214	17
2013	Padres	DSL	.273	64	238	22	65	87	15	2	1	38	0	1	4	24	55	0-2	.366	.348	10
2014	Padres	AZL	.298	43	160	18	38	64	14	0	4	24	0	3	1	14	48	0-1	.400	.298	7
2015	Padres	AZL	.264	31	110	9	29	41	6	0	2	15	0	0	0	8	32	2-2	.373	.314	9
2016									IN.	JURE	D – D	ID NO	T PITO	H							

LAW, Adam INF

**AGE:** 27 **BORN:** 2-5-90 in Orem, UT

BATS: Right THROWS: Right HEIGHT: 6-0 WEIGHT: 200

**RESIDENCE:** Provo, UT

**ACQUIRED:** Acquired by Seattle in outright trade from Los Angeles-NL on July 1, 2016.

Adam Charles Law...Father Vance Law was a former Major Leaguer who played for Pittsburgh, Chicago (AL), Montreal, Chicago (NL) and Oakland...Grandfather Vernon was the 1960 Cy Young Winner for the Pittsburgh Pirates...graduated from Provo (UT) High School in 2008...also lettered four times in golf, three times in basketball and was all-state in basketball for the two-time state champions...originally selected by the Los Angeles Dodgers in the 12th round of the 2013 MLB First-Year Player Draft out of Brigham Young University (UT)...2013: Combined to hit .343 (81x236) with 50 runs scored, 13 doubles, 2 triples, 30 RBI and 40 stolen bases in first professional season with AZL Dodgers and Short-A Ogden...ranked among the leaders in several Arizona League categories including; batting average (.357, 1st), stolen bases (21, T2nd) and OBP (.430, 1st)...ranked 5th in the Pioneer League in steals (19)...honored as MiLB.com Organizational All-Star as the best third baseman in the Dodger farm system...2014: Appeared in 106 games with A Rancho Cucamonga...recorded 29 multi-hit contests, including a season-high 4 hits on May 31 at Lancaster (4x6, 3 R, 2B)...hit safely in a season-high 15 straight games, April 10-27 (.390/23x59, 14 R, 5 2B, 8 RBI, HBP, 8 BB, 4 SB)...2015: Split season between A Rancho Cucamonga (4/9-29) and AA Tulsa (5/1-8/18)...limited to only 72 games due to 2 DL stints (5/4-5/19 & 8/19-9/15)...season-high 11-game hitting streak, April 17-29 w/Rancho Cucamonga (.511/23x45, 11 R, 3 2B, 3B, 6 RBI, HBP, 6 BB, 3 SB)...2016: Appeared in 47 games with AA Jackson...acquired by Seattle in an outright trade from AA Tulsa (Los Angeles-NL) on July 1...hit first career home run with an inside-the-park homer in the 5th inning in Jackson debut on July 3 vs. Mississippi (1x2, R, HR, RBI, 2 BB)...reached base safely in 26 consecutive games, July 28-Aug. 25 (.394/37x94, 14 R, 8 2B, 3B, 2 HR, 16 RBI, 4 HBP, 11 BB, 7 SB)...recorded 18 multi-hit contests, including a season-high 4 hits on Aug. 22 vs. Tennessee (4x5, 2 R, 2B, SB)...hit .361 (35x97) with 13 runs scored, 7 doubles, 2 home runs, 16 RBI, 9 walks and 6 stolen bases in 27 games in August.

#### PLAYING RECORD

YEAR	CLUB	LG	AVG.	G	AB	R	Н	TB	2B	3B	HR	RBI	SH	SF	HB	BB	S0	SB-CS	SLG	0BP	Ε
2013	Dodgers	AZL	.357	33	129	29	46	54	6	1	0	15	5	2	5	13	23	21-3	.419	.430	4
	Ogden	PI0	.327	25	107	21	35	44	7	1	0	15	3	0	1	7	13	19-1	.411	.374	3
2014	Rancho Cu	ica CAL	.273	106	403	65	110	134	20	2	0	37	10	5	9	41	69	19-10	.333	.349	6
2015	Rancho Cu	ica CAL	.394	17	71	15	28	35	5	1	0	8	0	1	1	8	14	4-2	.493	.457	2
	Tulsa	TEX	.236	72	229	32	54	64	10	0	0	15	5	1	2	18	36	1-0	.279	.296	4
2016	Tulsa	TEX	.276	30	76	13	21	24	3	0	0	5	4	1	2	8	12	3-2	.316	.356	3
	Jackson	SOLL	321	47	162	20	52	72	q	1	3	19	2	3	4	20	31	10-3	444	402	3

**LEWIS. Kyle** 

OF

AGE: 21, turns 22 on July 13

BORN: 7-13-95 in Snellville, GA

BATS: Right THROWS: Right HEIGHT: 6-4 WEIGHT: 205

RESIDENCE: Palm Coast. FL

**ACQUIRED:** Mariners 1st round selection (11th overall) in the 2016 MLB First-Year Player Draft; signed by Mariners scout John Wiedenbauer.

Kyle Alexander Lewis...graduated from Shiloh (GA) High School in 2013...lettered in both baseball and basketball...named a 2013 Rawlings/Perfect game High School Senior Preseason All-America honorable mention and selected as an All-State selection...attended Mercer University from 2013-2016...a two-time Southern Conference Player of the Year (2015 & 2016)...2016 Golden Spikes Award; was the 8th outfielder in Golden Spikes Award history to win the award...named Baseball America's 2016 College Player of the Year and was selected as a First Team All-America by Baseball America also in 2016 honored with a number of other collegiate baseball awards including being named to six All-America teams...had a 48-game on-base streak, compiled 27 multi-hit performances in 2016, and ranked 4th nationally in walks while setting a school record with 66...2016: Reached base safely in 26 of 30 games in first professional season with Short-A Everett...finished T2nd in the Northwest League with 5 triples...named to the Northwest League All-Star team (did not play due to injury)...recorded a season-high 5 RBI on June 27 vs. Boise (2x4, R. 2B, 5 RBI, BB)...injured in a collision at home plate on July 19 vs. Tri-City and did not play the remainder of the season...placed on the MiL 60-day disabled list with a torn anterior cruciate ligament (ACL) as well as a torn medial & lateral meniscus in his right knee.

#### PLAYING RECORD

AVG. TB 2B 3B HR RBI SH SF HB BB SO SB-CS YEAR CLUB I G G AB R SLG Everett

LIBERATO, Luis

OF

AGE: 21, turns 22 on December 18 BORN: 12-18-95 in Santiago, La Canela, DR **THROWS:** Left **HEIGHT:** 6-1 **WEIGHT: 175 BATS:** Left

RESIDENCE: Santiago, La Canela, DR

ACQUIRED: Signed as a non-drafted free agent on December 6, 2012; signed by Mariners scouts Tim Kissner and Franklin Taveras Jr.

Luis David Liberato...2013: Began pro career with the Mariners in the Dominican Summer League...hit safely in 14 of 16 games, July 16-Aug. 2 (.357/25x70, 12 R, 5 2B, 3B, HR, 9 RBI, 6 SB)...2014: Appeared in 49 games with the AZL Mariners...2015: Spent majority of season with Everett, but also appeared in games with A-Clinton (5/1-9) and AA Jackson (6/4-11)...named Northwest League Player of the Week, June 22-28 (.458/11x24, 2 2B, 2 3B, HR, 3 RBI, BB, 2 SB)...2016: Appeared in 100 games with A Clinton...among the Midwest League leaders, finished T2nd in triples (8)...hit safely in 16 of 19 games, June 17-July 10 (.351/26x74, 18 R, 6 2B, 3B, HR, 10 RBI, 10 BB, SB)...on the 7-day disabled list with a right hamstring strain, Aug. 23-Sept. 3.

### PLAYING RECORD

YEAR	CLUB	LG	AVG.	G	AB	R	Н	TB	2B	3B	HR	RBI	SH	SF	HB	BB	S0	SB-CS	SLG	OBP	E
2013	Mariners	DSL	.255	57	204	39	52	72	8	3	2	17	2	1	3	23	50	14-8	.353	.338	2
2014	Peoria	AZL	.211	49	175	28	37	55	6	3	2	14	4	1	1	29	47	14-2	.314	.325	5
2015	Jackson	SOU	.000	3	10	0	0	0	0	0	0	0	0	0	0	0	2	0-0	.000	.000	0
	Clinton	MID	.133	8	30	3	4	7	1	1	0	0	0	0	0	2	10	1-0	.233	.188	0
	Everett	NWST	.260	53	181	34	47	82	10	5	5	31	7	3	0	24	47	10-3	.453	.341	2
2016	Clinton	MID	.258	100	372	65	96	137	19	8	2	29	1	12	0	47	100	4-2	.368	.340	2

# LITTLEWOOD. Marcus

C

Bio can be found in the invited players section of the media guide.

LOPEZ, Pablo

RHP

BORN: 3-7-96 Cabimas, Zulia, VZ AGE: 20, turns 21 on March 7

**BATS:** Right

**THROWS:** Right **HEIGHT:** 6-3 **WEIGHT: 196** 

RESIDENCE: Cabimas, Zulia, VZ

ACQUIRED: Signed as a non-drafted free agent July 4, 2012; signed by Mariners scouts Bob Engle and Emilio Carrasquel.

Pablo Jose Lopez...2013: Began pro career with the Mariners in the Venezuelan Summer League...finished 2nd in the league in WHIP (0.93) and opponent average (.209) and 4th in ERA (2.57) and wins (7)...recorded first career win on May 29 vs. DSL TB (5.0,1,0,0,0,4)... went 6-0 with a 1.98 ERA (9 ER, 41.0 IP) over 7 starts, May 29-July 6...participated in the Mariners Instructional League...2014: Missed season having UCL surgery (Tommy John) on right elbow on Nov. 11, 2013...2015: Spent season with the AZL Mariners in the Rookie Arizona League...among Arizona League relievers, finished with the 2nd-lowest walks per 9.0 innings (0.98)...2016: Spent season with A Clinton, after transferring to the team on May 28...tossed at least 6.0 innings in 9 games, including 8 of 13 starts...recorded 8 quality starts...went 6-1 with a 1.88 ERA (15 ER, 71.2 IP) in 13 starts.

#### PLAYING RECORD

YEAR	CLUB	LG	W-L	ERA	G	GS	CG S	SHO	SV	IP	Н	R	ER	HR	HB	BB	S0	WP	BK
2013	Mariners	VSL	7-1	2.57	12	12	0	0	0	66.2	51	25	19	2	5	11	38	5	1
2014						IN	JURED	- DID	NOT	PITCH									
2015	Peoria	AZL	2-1	3.13	12	3	0	0	0	37.1	37	20	13	1	3	6	26	3	2
2016	Clinton	MID	7-1	2.13	17	13	0	0	0	84.1	68	22	20	4	3	9	56	3	1

### MACHI. Jean

**RHP** 

Bio can be found in the invited players section of the media guide.

MACK, Chantz

AGE: 25, turns 26 on May 4 BORN: 5-4-91 in Miami, FL

**BATS:** Left **THROWS:** Left **HEIGHT: 5-10** WEIGHT: 205

**RESIDENCE:** Homestead, FL

ACQUIRED: Mariners 29th round selection in the 2013 MLB First Year Player Draft; signed by Mariners scout Noel Sevilla.

Chantz Alan Mack...graduated from Archbishop Carroll (FL) High School in June, 2009...attended Southridge (FL) High School (07-08), Coral Reef (FL) High School (2005-07) and Archbishop Carroll (2008)...graduated from University of Miami in May, 2013...2013: Began pro career with the Mariners in the Arizona League...singled in first professional at-bat on June 20 at AZL Padres (2x3, R, 2 BB)...promoted to Everett on July 9...seasonhigh 9-game hit streak, July 25-Aug. 8 (.455/15x33, 7 R, 6 2B, 3 RBI, 3 BB, SB)...appeared in 5 games with Jackson, Aug. 21-26...2014: Spent majority of season with Clinton, but also appeared in games with Tacoma (4/18-20) and High Desert (8/14-9/1)...season-high 4 hits on July 4 vs. Kane County (4x4, 3B, RBI)...season-high 9-game hit streak, July 29-Aug. 6 (.381/16x42, 9 R, 4 2B, 3B, 2 HR, 12 RBI, 3 BB)...2015: Split season between A Clinton (4/7-7/27) and High-A Bakersfield (7/28-end of season)...with Clinton reached base safely in 15 straight games, June 17-July 5 (.352/19x54, 10 R, 3 2B, 7 RBI, 6 BB)...promoted to High-A Bakersfield on July 28...recorded first career multi-home run game on Aug. 25 vs. Visalia (3x5, 2 R, 2 HR, 4 RBI)...2016: Spent majority of the season with High-A Bakersfield, but also appeared in 5 games with AA Jackson (June 29-July 6)...recorded 40 multi-hit contests combined between Bakersfield (38) and Jackson (2), including a season-high 5 hits on June 19 at Lancaster (5x6, 3 R, 2 2B, 3B, HR, 5 RBI...finished among the California League leaders in walks (1st/80) and RBI (2nd/89)...hit for the cycle for the first time in his career on June 19 at Lancaster (5x6, 3 R, 2 2B, 3B, HR, 5 RBI)...hit safely in a season-high 11 games, June 12-26 (.413/19x46, 4 R, 3 2B, 2 3B, HR, 13 RBI, 4 BB)...drove in a seasonhigh 5 batters twice: April 24 vs. Lake Elsinore (2x4, 2 2B, 5 RBI) and June 19 at Lancaster (5x6, 3 R, 2 2B, 3B, HR, 5 RBI...hit safely in 17 consecutive home games, July 28-Aug. 26 (.380/27x71, 17 R, 2B, 4 HR, 18 RBI, 10 BB)...reached base safely in 23 consecutive games to close out the season, Aug. 12-end of season (.326/29x89, 24 R, 2 2B, 5 HR, 20 RBI, 25 BB, 2 SB).

### **PLAYING RECORD**

YEAR	CLUB	LG	AVG	G	AB	R	Н	TB	2B	3B	HR	RBI	SH	SF	HB	BB	S0	SB-CS	SLG	OBP	Ε
2013	Peoria	AZL	.304	13	46	8	14	21	5	1	0	11	0	2	1	11	16	0-3	.457	.433	1
	Everett	NWST	.280	35	118	12	33	48	9	0	2	14	3	1	2	13	34	5-1	.407	.358	0
	Jackson	SOU	.277	5	22	2	5	5	0	0	0	1	0	0	0	0	5	1-0	.227	.227	0
2014	Tacoma	PCL	.400	2	5	1	2	2	0	0	0	0	0	0	0	1	3	0-0	.400	.500	0
	Clinton	MID	.282	73	273	32	77	120	11	4	8	50	2	4	2	29	40	7-3	.440	.351	6
	High Deser	t CAL	.222	17	63	5	14	23	3	0	2	4	0	0	0	4	13	2-1	.365	.269	0
2015	Clinton	MID	.261	88	310	46	81	108	16	4	1	26	1	2	4	49	79	3-5	.348	.367	7
	Bakersfield	CAL	.230	33	122	16	28	58	4	1	8	22	0	3	1	11	35	3-2	.475	.292	0
2016	Jackson	SOU	.307	56	192	28	59	80	21	0	0	23	1	0	0	32	41	2-0	.417	.404	2
	Tacoma	PCL	.045	8	22	1	- 1	1	0	0	0	1	0	1	0	3	7	0-0	.045	.160	1

MARISCAL, Chris

INF

AGE: 23, turns 24 on April 26 BORN: 4-26-93, in Fresno, CA

**BATS:** Right **THROWS:** Right **HEIGHT: 5-10** WEIGHT: 180

RESIDENCE: Fresno, CA

ACQUIRED: Mariners 14th round selection in the 2014 MLB First-Year Player Draft;

signed by Mariners scout Stacey Pettis.

Chris Mariscal...graduated from Colvis North (CA) High School in 2011...drafted in the 41st round of the 2011 MLB draft by the Baltimore Orioles, but did not sign... attended Fresno State University from 2011-2014...named Second-Team All Mountain West in 2013...2014: Began professional career with Everett...hit safely in 41 of 51 games. including 25 of first 27 appearances...singled in first career plate appearance on June 14 vs. Hillsboro (1x3, 2 R, BB)...season-high 13-game hit streak, June 30-July 17 (.269/14x52, 6 R, 2B, 3B, HR, 7 RBI, 7 BB, SB)...recorded a season-high 5 hits on Aug. 28 at Boise (5x6, 3 R, 2 2B, 2 RBI)...2015: Played in 106 games with Clinton...recorded a season-high 10-game hitting streak, May 18-May 27 (.310/13x42, 5 R, 2B, HR, 13 RBI, 2 BB, SB)...hit .372 (35x94) with 8 runs scored, 7 doubles, 2 triples, 12 home runs, 9 walks and 1 stolen base in 23 games in the month of June...finished 4th in the Midwest League in average, 6th in on base percentage (.433) and T7th in OPS (.922)...reached base safely in 37 of 42 games, including hits in 34 contests, from May 18-July 7 (.343/58x169, 16 R. 9 2B, 2 3B.

# MARISCAL (continued)

HR, 27 RBI, HBP, 14 BB, 2 SB)...recorded 24 multi-hit games, including a season-high 4 hits on June 26 at Wisconsin (4x4, 2B, 3B, 6 RBI, HBP)...recorded a career-high 6 RBI on June 26 at Wisconsin (4x4, 2B, 3B, 6 RBI, HBP)...was 1 of 6 players in the Midwest League to drive in at least 6 runs and T3rd-most in a single game...2016: Spent season with A Clinton, appearing in 97 games...among Midwest League leaders finished 10th in on-base percentage (.372)...hit .332 (81x244) with 37 runs, 14 doubles, 1 triple, 2 home runs, 27 RBI, 4 HBP, 25 walks and 7 stolen bases over final 69 games (5/21-9/4)...hit at least .300 in June (16 G, .308/16x52, 5 R, 4 2B, 3B, 10 RBI, 6 BB, SB), July (17 G, .300/18x60, 7 R, 3 2B, 8 RBI, 6 BB, SB), August (26 G, .313/30x96, 18 R, 4 2B, HR, 4 RBI, 8 BB, 4 SB) and September (4 G, .571/8x14, 4 R, 2 2B, HR, 3 RBI, 3 BB)...reached base safely in final 27 games of the season, Aug. 4-Sept. 4 (.364/36x99, 21 R, 6 2B, 2 HR, 7 RBI, 2 HBP, 10 BB, 4 SB), including hitting safely in a season-high 10-game hitting streak, Aug. 18-28 (.421/16x38, 5 R, 3 2B, HR, 4 RBI, SB).

#### PLAYING RECORD

YEAR	CLUB	LG	AVG.	G	AB	R	Н	TB	2B	3B	HR	RBI	SH	SF	НВ	ВВ	S0	SB-	·cs	SLG	0BP	E
2014	Everett	NWST	.262	51	187	25	49	66	9	1	2	16	3	0	3	24	52	2-	3	.353	.355	20
2015	Clinton	MID	.236	105	382	35	90	115	13	3	2	44	4	4	6	41	113	5-	6	.301	.316	19
2016	Clinton	MID	.301	97	336	42	101	137	23	2	3	41	5	2	6	35	100	9-	0	.408	.372	8
YEAR	CLUB	LG		W-	L E	RA	G	GS	CG	SH0	S١	1	IP	Н	R	ER	HR	HB	BB	S0	WP	BK
2015	Clinton	MII	D	0-	0 0.	.00	1	0	0	0	(	) (	).1	0	0	0	0	0	0	1	0	0
2016	Clinton	MII	D	0-	0 9.	.00	1	0	0	0	(	) 1	.0	1	1	1	- 1	0	0	0	0	0

### MARLETTE. Tyler

C

Bio can be found in the invited players section of the media guide.

MARTE, Christopher

BORN: 4-2-99 in La Vega, DR

AGE: 17, turns 18 on April 2

**BATS:** Right

**THROWS:** Right **HEIGHT:** 6-2 **WEIGHT: 175** 

**RESIDENCE:** La Vega, DR

ACQUIRED: Signed with the Mariners as a non-drafted minor league free agent on November 18, 2016; signed by Mariners Francisco Rosario.

Christopher Julian Marte...is under contract for the 2017 season.

# MARTIN. Cody

RHP

Bio can be found in the invited players section of the media guide.

### MARTINEZ, Edwin

RHP

AGE: 21, turns 22 on July 31

BORN: 7-31-95, in Santo Domingo Este, DR

**BATS:** Right

**HEIGHT:** 6-6 **THROWS:** Right **WEIGHT: 240** 

**RESIDENCE:** Santo Domingo Este, Dominican Republic

ACQUIRED: Signed as a non-drafted free-agent on March 31, 2014; signed by Mariners

scout Eddy Toledo.

Edwin Augusto Martinez...2014: Began professional career with the Mariners in the Dominican Summer League...earned first career win and struck out a season-high 10 batters on Aug. 6 at DSL Orioles (7.0,2,0,0,0,10)...2015: Appeared in 3 games in relief with the Mariners-1 in the DSL...received a 72-game suspension without pay after testing positive for metabolites of Stanozolol, a performance-enhancing substance that violated of the Minor League Drug Prevention and Treatment Program...2016: Made 12 relief appearances with the Rookie DSL Mariners...limited opponents to a .232 (16x69) average.

YEAR	CLUB	LG	W-L	ERA	G	GS	CG	SH0	SV	IP	Н	R	ER	HR	НВ	ВВ	S0	WP	BK
2014	Mariners	DSL	1-1	2.22	17	8	0	0	2	56.2	44	20	14	0	6	18	42	4	0
2015	Mariners-1	DSL	0-0	4.05	3	0	0	0	0	6.2	5	3	3	- 1	0	1	4	0	0
2016	Mariners	DSL	1-1	2.84	12	0	0	0	1	19.0	16	11	6	0	3	17	9	5	0

McCLAIN, Reggie RHP

**AGE:** 24, turns 25 on Nov. 16 **BORN:** 11-16-92 in Duluth, GA

BATS: Right THROWS: Right HEIGHT: 6-2 WEIGHT: 180

**RESIDENCE:** Bradenton, FL

**ACQUIRED:** Mariners 13th round selection in the 2016 MLB First-Year Player Draft; signed by Mariners scout Tony Russo.

Reginald Kristen McClain...graduated from Northview (GA) High School in June 2011... attended the University of Georgia, 2012-13 (injury redshirted freshman season...transferred to the State College of Florida in Manatee-Sarasota in 2013...transferred to the University of Missouri, Columbia following the 2014 season and graduated in May 2016...**2016:** Began professional season with Short-A Everett...finished T8th in the Northwest League with 55 strikeouts...averaged 10.24 strikeouts per 9.0 innings...season-high 10 batters on July 17 at Hillsboro (4.0,1,0,0,0,10)...earned first career win on Aug. 10 at Vancouver (4.0,2,1,1,0,4).

#### PLAYING RECORD

<u>YEAR CLUB LG W-L ERA G GS CG SHO SV IP H R ER HR HB BB SO WP BK</u>
2016 Everett NWST 3-3 4.47 13 7 0 0 0 48.1 45 24 24 5 2 5 55 3 1

MEDINA, Jeffeson

RHP

AGE: 22, turns 23 on May 31 BORN: 5-31-94 in Ciudad Ojeda, VZ

BATS: Right THROWS: Right HEIGHT: 6-2 WEIGHT: 190

**RESIDENCE:** Cabimas, Zulia, VZ

**ACQUIRED:** Signed as a non-drafted free agent on July 19, 2011; signed by Mariners scouts Fernando Soto and Luis Feunmayor.

Jeffeson David Medina...2012: Began pro career with the Mariners in the Venezuelan Summer League...recorded win in first career appearance on May 7 at VSL DET (3.0,7,3,2,0,2,HB)...2013: Spent majority of the season with the AZL Mariners, but also appeared in 1 game with Everett (9/2)...led the AZL Mariners in wins (4) and innings pitched (52.1)...tossed a season-high 16.0 scoreless innings over 3 games (2 GS), July 11-24 (2-0, 0.00 ERA, 9 H, 2 BB, 5 K, 4 HB)...2014: Made 1 starts with Pulaski on June 19, before being transferred to Everett on June 22...2015: Appeared in 31 games, 16 starts with A Clinton in the Midwest League...2016: Split season between A Clinton and Short-A Everett.

#### PLAYING RECORD

YEAR	CLUB	LG	W-L	ERA	G	GS	CG	SHO	SV	IP	Н	R	ER	HR	HB	BB	S0	WP	BK	
2012	Mariners	VSL	2-3	4.81	11	4	0	0	1	39.1	58	29	21	1	5	9	18	3	0	
2013	Peoria	AZL	4-3	2.58	11	8	0	0	1	52.1	44	18	15	- 1	9	14	34	5	1	
	Everett	NWST	1-0	1.69	1	- 1	0	0	0	5.1	3	1	1	0	0	4	2	0	0	
2014	Pulaski	APPY	0-0	0.00	1	- 1	0	0	0	5.0	4	2	0	0	0	1	5	0	0	
	Everett	NWST	2-8	4.19	13	13	0	0	0	68.2	77	41	32	2	4	22	43	4	1	
2015	Clinton	MID	5-11	4.69	31	16	0	0	2	103.2	93	62	54	6	5	63	82	21	2	
2016	Clinton	MID	0-6	6.75	16	7	0	0	1	45.1	77	41	34	3	4	18	29	4	0	
	Fyorott	TZWM	1_0	117	13	2	Λ	Λ	Λ	36.2	38	10	17	3	3	10	27	6	Λ	

MILLER. Brandon

RHP

**AGE:** 21, turns 22 on June 16 **BORN:** 6-16-95 in Ephrata, PA

BATS: Right THROWS: Right HEIGHT: 6-4 WEIGHT: 210

**RESIDENCE:** Stevens, PA

**ACQUIRED:** Mariners 6th round selection in the 2016 MLB First-Year Player Draft; signed by Mariners scout Ross Vecchio.

Brandon Cole Miller...graduated from Ephrata (PA) High School in 2013...attended Millersville University from 2014-2016...the highest draft selection in Marauder history when selected in the 6th round of the MLB First-Year Player Draft; topping Jim Todd's 1969 10th-round selection...consensus first team All-American (NCBWA, D2CCA, ABCA) and was a finalist for the Brett Tomko Award as a junior in 2016...PSAC East Co-Pitcher of the Year, D2CCA and NCBWA Atlantic Region Pitcher of the Year...2016: Began professional season with Short-A Everett...named to the Northwest League All-Star Team (1.0,1,0,0,0)...named Northwest League Pitcher of the Week, Aug. 22-28 (5.0,0,0,0,5)... recorded first career win on June 24 vs. Boise (3.2,2,1,1,0,5,HR)...went 1-1 with a 1.46 ERA (4 ER, 24.2 IP) over 6 games/5 starts, June 24-July 20 (.172/15x87, 4 BB, 21 K), including tossing 16.0 scoreless innings over 4 starts, July 4-20.

YEAR	CLUB	LG	W-L	ERA	G	GS	CG	SHO	SV	IP	Н	R	ER	HR	HB	BB	SO	WP	BK
2016	Everett	NWST	4-2	2.72	14	13	0	0	0	56.1	47	18	17	3	4	7	51	3	0

MILLER, Ian OF

AGE: 25 BORN: 2-21-92 in Philadelphia, PA

BATS: Left THROWS: Right HEIGHT: 6-0 WEIGHT: 170

**RESIDENCE:** Dowington, PA

**ACQUIRED:** Mariners 14th round selection in the 2013 MLB First-Year Player Draft; signed by Mariners scout Brian Nichols.

Ian Andrew Miller...graduated from Bishop Shanahan (PA) High School in June, 2010... attended Wagner College from 2010-2013...2013: Spent majority of the season with Pulaski, but also appeared in 12 games with Everett to end the season (8/15-9/2)...named to the Appalachian League Postseason All-Star team as an outfielder...reached base safely in 19 of 21 games from July 17-Aug. 13 (.333/29x87, 20 R, 3 2B, 7 RBI, 6 SB)...participated in the Mariners Instructional League...2014: Limited to only 45 games with Clinton due to two stints on the disabled list: April 18-26 and June 6-Sept. 17 with lower back strain... season-high 4 hits on May 7 at Burlington (4x8, 3 R, 2B, 2 RBI)...2015: Split the season between High-A Bakersfield (4/9-5/27) and AA Jackson...named Southern League Player of the Week, Aug. 31-Sept. 7 (.464/13x28, 4 R, 3 2B, 1 3B, 5 RBI, 4 SB); marks the first weekly honor in career...finished 4th in the Southern League with 29 stolen bases, despite appearing in only 87 games...with Bakersfield recorded a season-high 4 hits on May 25 vs. High Desert (4x4, R, 4 SB)...stole a career-high 4 bases on May 25 vs. High Desert (4x4, R, 4 SB); 1 of 27 minor league players, including 1 of 5 Mariners MiL players, to steal at least 4 bases in a single game in 2015...played for Cangerieros de Santurce in the Puerto Rican Winter League...2016: Spent season with AA Jackson...among Southern League leaders ranked 2nd in stolen bases (49), 3rd in lowest total player appearance per strikeout (9.15), T4th in triples (7) and 10th in runs scored (64)...successful in 49 of 52 attempted stolen bases, including recording 8 games with 2 steals and 1 game with a season-high 3 stolen bases on Aug. 9 vs. Birmingham (2x4, R, RBI, 3 SB...led all Mariners Minor League players in stolen bases and ranked 2nd-most in the Southern League...hit safely in a season-high 11 games to begin the season, April 7-23 (.333/13x39, 8 R, 3B, 4 RBI, HBP, 2 BB, 5 SB).

#### **PLAYING RECORD**

YEAR	CLUB	LG	AVG	G	AB	R	Н	TB	2B	3B	HR	RBI	SH	SF	HB	BB	S0	SB-CS	SLG	OBP	Е
2013	Everett	NWST	.333	12	42	7	14	14	0	0	0	1	2	0	0	4	6	3-1	.333	.391	1
	Pulaski	APPY	.297	40	155	30	46	54	5	0	1	13	2	0	3	16	29	14-6	.348	.374	2
2014	Clinton	MID	.271	45	166	33	45	58	5	4	0	13	1	2	0	16	35	16-2	.349	.332	1
2015	Bakersfield	CAL	.296	39	159	20	47	56	5	2	0	6	1	0	1	10	34	21-5	.352	.341	3
	Jackson	SOU	.254	87	347	40	88	111	13	5	0	23	3	4	1	29	53	29-13	.320	.310	1
2016	Jackson	SOU	.253	114	430	64	109	131	8	7	0	28	4	8	7	45	54	49-3	.305	.331	3

MILLS, Brad LHP

AGE: 31, turns 32 on March 5 BORN: 3-5-85 in Mesa, AZ

BATS: Right THROWS: Left HEIGHT: 6-0 WEIGHT: 200

**RESIDENCE:** Mesa, AZ

ACQUIRED: Signed as a minor league free agent on Dec. 17, 2015...resigned a MiL contract with Seattle on Oct. 17, 2016.

Bradley Aaron Mills...graduated from Mountain View High School in Mesa, AZ in 2003... graduated from the University of Arizona with a degree in civil engineering...selected by Toronto in the 4th round of the 2007 MLB First-Year Player Draft...2007: Made pro debut with Auburn...2008: Began season at Lansing, making 15 starts...promoted to High-A Dunedin and posted 4-0 record with 1.35 ERA before promotion to AA New Hampshire where he was 3-2 with a 1.10 ERA...2009: Promoted to Toronto for June 18 start...Major League debut June 18 but received no-decision vs. Philadelphia...began season with AAA Las Vegas, making 13 of his 14 starts prior to promotion...with Las Vegas was 2-8 in 14 starts with 4.08 ERA...did not pitch after July 2 due to a rib cage strain...2010: Made 7 appearances in 3 stints with Toronto...first Major League win July 28 vs. Baltimore, pitching 7.0 scoreless innings...spent majority of season with AAA Las Vegas with a club high 100 strikeouts...2011: Finished 1-2 with a 9.82 ERA in five games, including four starts, in thre stints with Toronto...spent majority of season with AAA Las Vegas, going 11-9 with a 4.00 ERA in 24 starts...led club in wins, innings pitched (157.1), ERA and strikeouts (136)...was starting pitcher for PCL in Triple-A All-Star Game...2012: Recalled from AAA Salt Lake July 8 made Angels debut that day vs. Baltimore; earned win with 5.0 shutout innings...with Salt Lake, went 5-10 with 5.86 ERA in 21 games, including 19 starts...was acquired from Toronto in off-season in exchange for Jeff Mathis...2013: With Los Angeles (AL) during spring but claimed off waivers by Texas March 24...outrighted to AAA Round Rock March

# MILLS (continued)

28 and went 7-5 with 3.87 ERA in 18 games, 17 starts, before release on July 18...pitched for Orix in Japanese Leagues and made one start...began season 6-0 with 2.87 ERA in first 11 games through June 6...went 1-5 with 5.45 ERA over final seven starts...on disabled list May 15-22 with strained left elbow...2014: Played in Milwaukee, Oakland and Toronto organizations, including 3 stints in Majors with Oakland and Toronto...in Majors, was 1-1 with 9.15 ERA (21 ER, 20.2 IP) in 5 games, including 3 starts...in minors, combined to go 6-3 with a 2.01 ERA (24 ER, 107.1 IP) in 20 games, including 18 starts...started year at AAA Nashville in Milwaukee organization before trade to Oakland for cash considerations in minor league deal June 17...designated for assignment July 7...claimed off waivers by Toronto July 17...2015: Spent the majority of the season with AAA Nashville but made one start with Oakland...was designated for assignment Aug. 15 and was outrighted to Nashville on Aug. 17...2016: Spent season with AAA Tacoma, making 9 starts, May 15-June 26...on the disabled list twice with a left should strain, April 7-May 15 and June 26-Sept. 20.

#### **PLAYING RECORD**

YEAR	CLUB	LG	W-L	ERA	G	GS	CG	SH0	SV	IP	Н	R	ER	HR	HB	BB	S0	WP	BK
2007	Auburn	NYP	2-0	2.00	6	2	0	0	0	18.0	9	4	4	0	1	6	21	0	0
2008	Lansing	MID	6-3	2.55	15	15	0	0	0	81.1	71	30	23	3	5	28	92	2	0
	Dunedin	FSL	4-0	1.35	6	6	0	0	0	33.1	25	9	5	2	0	12	35	1	0
	N. Hampshire	EAST	3-2	1.10	6	6	0	0	0	32.2	24	11	4	2	1	12	32	2	0
2009	Las Vegas	PCL	2-8	4.06	14	14	1	0	0	84.1	83	43	38	6	4	35	72	4	1
	TORONTO	AL	0-1	14.09	2	2	0	0	0	7.2	14	12	12	4	0	6	9	0	0
2010	Las Vegas	PCL	8-6	4.97	20	20	0	0	0	112.1	118	66	62	15	2	43	100	4	1
	TORONTO	AL	1-0	5.64	7	3	0	0	0	22.1	20	14	14	2	1	13	18	1	0
2011	Las Vegas	PCL	11-9	4.00	24	24	1	0	0	157.1	161	73	70	20	5	39	136	6	1
	TORONTO	AL	1-2	9.82	5	4	0	0	0	18.1	23	20	20	4	2	12	18	1	0
2012	Salt Lake	PCL	5-10	5.86	21	19	0	0	0	109.0	133	73	71	13	5	40	67	2	0
	LOS ANGELES	AL	1-0	0.00	1	1	0	0	0	5.0	3	0	0	0	0	0	6	0	0
2013	Round Rock	PCL	7-5	3.87	18	17	0	0	0	97.2	92	48	42	9	4	29	73	0	2
2014	Nashville	PCL	4-2	1.56	14	12	0	0	0	75.0	51	18	13	5	4	18	77	2	1
	OAKLAND	AL	1-1	4.41	3	3	0	0	0	16.1	19	9	8	2	1	7	14	1	0
	TORONTO	AL	0-0	27.00	2	0	0	0	0	4.1	10	13	13	3	1	4	5	0	0
	Buffalo	INT	2-1	3.06	6	6	0	0	0	32.1	26	11	11	2	0	5	26	1	0
2015	Nashville	PCL	5-12	4.52	24	24	0	0	0	137.1	134	74	69	12	3	55	95	6	0
	OAKLAND	AL	0-0	5.40	1	1	0	0	0	5.0	7	3	3	1	1	1	1	0	0
2016	Tacoma	PCL	3-3	5.28	9	9	0	0	0	44.1	48	26	26	8	0	22	32	3	0

# MISIEWICZ, Anthony

LHP

**AGE:** 22, turns 23 on Nov. 1 **BORN:** 11-1-94 in Detroit, MI

BATS: Right THROWS: Left HEIGHT: 6-1 WEIGHT: 200

RESIDENCE: Mt. Clemens, MI

**ACQUIRED:** Mariners 18th round selection in the 2015 MLB First-Year Player draft; signed by Mariners scout Jay Catalano.

Anthony Misiewicz...graduated from Anchor Bay (MI) High School in 2012...threw no-hitter against Bishop Foley on April 9, 2012...played 3 seasons of baseball at Michigan State University, 2013-15...**2015:** Began his professional career with Short-A Everett... limited opponents to a .189 (30x159) average, while walking 10 and striking out 40...earned first career win on July 2 at Tri-City (3.0,2,1,1,1,1)...struck out a season-high 7 batters in 4.0 innings on July 23 vs. Spokane (4.0,0,0,0,1,7)...tossed a season-high 16.0 scoreless innings over 4 games July 13-July 28...**2016:** Spent season with High-A Bakersfield... named California League Pitcher of the Week, April 25-May 1 (8.0,2,0,0,1,4)...led all minor league players with 29 starts...tossed career-high 8.0 innings twice: April 29 at Inland Empire (8.0,2,0,0,1,4) & July 8 at Visalia (8.0,6,2,2,0,5,HR)...recorded 1st complete game in Bakersfield's 1-2 loss at Visalia on July 8 (8.0,6,2,2,0,5)...struck out a season-high 9 batters in 6.0 innings on Aug. 19 at Stockton (6.0,5,5,5,1,9,3HR).

#### **PLAYING RECORD**

YEAR	CLUB	LG	W-L	ERA	G	GS	CG	SH0	SV	IP	Н	R	ER	HR	HB	BB	S0	WP	BK
2015	Everett	NWST	3-2	2.14	14	7	0	0	0	46.1	30	11	11	1	0	10	40	1	0
2016	Bakersfield	CAL	7-10	4 79	29	29	1	Ω	0	157 2	166	91	84	21	1	47	115	10	0

#### **5-HIT MARINERS**

There have been 43 different occasions in club history that a player has logged a 5-hit game...Mike Carp was the latest Mariners player to join the 5-hit club on Sept. 20 at Minnesota...the club record is 6 hits by Raul Ibañez on Sept. 22, 2004 at Anaheim.

MOBLEY, Cody RHF

AGE: 20, turns 21 on Sept. 23 BORN: 9-23-96 in Evansville, IN

BATS: Right THROWS: Right HEIGHT: 6-3 WEIGHT: 200

**RESIDENCE:** Mount Vernon, IN

**ACQUIRED:** Mariners 8th round selection in the 2015 MLB First-Year Player draft; signed by Mariners scout Jay Catalano.

Cody Lawrence Mobley...graduated from Mount Vernon (IN) High School in 2015 ...2015: Began his professional career with the AZL Mariners in the Arizona Rookie League...limited opponents to a .135 (12x89) average, while walking 10 and striking out 19...tossed a scoreless 8th and 9th innings in professional debut on June 27 at AZL Dodgers (2.0,0,0,0,1,3)...earned first career win on Aug. 4 at AZL Indians (3.0,2,2,2,1,1,HB)...2016: Made 1 appearance with the Mariners in the Arizona League.

# **PLAYING RECORD**

YEAR	CLUB	LG	W-L	ERA	G	GS	CG	SH0	SV	IP	Н	R	ER	HR	HB	BB	S0	WP	BK
2015	Peoria	AZL	2-0	1.71	9	3	0	0	0	26.1	12	5	5	1	1	10	19	3	2
2016	Peoria	AZL	0-0	13.50	1	1	0	0	0	1.1	4	2	2	0	1	1	0	0	0

# MONTILLA, Geoandry

AGE: 20, turns 21 on May 14 BORN: 5-14-96 in Maracaibo, Zulia, VZ

BATS: Right THROWS: Right HEIGHT: 6-0 WEIGHT: 165

RESIDENCE: Maracaibo, Zulia, VZ

**ACQUIRED:** Signed as a non-drafted free agent on October 25, 2013; signed by Mariners scouts Emilio Carrasquel and Fernando Soto.

Geoandry de Jesus Montilla...**2014:** Began professional career with the Mariners in the VSL...doubled in first career plate appearance on May 14 vs. the VSL Cubs...**2015:** Spent season with DSL Mariners-1...named to the Dominican Summer League All-Star Team... reached base safely in 37 of 40 games, including 32 games with at least 1 hit...recorded a season-high 18-game hitting streak, June 4-27 (.361/26x72, 17 R, 5 2B, 3B, 3 HR, 18 RBI, 6 BB, 3 SB); streak was T5th-longest in the DSL this season...hit .350 (26x60) with 12 runs scored, 2 doubles, 1 triple, 2 home runs, 13 RBI, 11 walks and 2 stolen bases in 17 games in July...**2016:** Appeared in 55 games with the Rookie DSL Mariners...recorded 2 season-high 3-hit games: June 13 vs. DSL D'Backs2 (3x4, 2 R, 2 HR, 5 RBI, BB)...recorded first career multi-home run game on June 13 vs. DSL D'Backs2 (3x4, 2 R, 2 HR, 5 RBI, BB)...hit safely in 18 of 20 games in June (.353/24x68, 18 R, 4 2B, 3B, 3 HR, 11 RBI, HBP, 14 BB, 2 SB), including a season-high 10-game hitting streak, June 17-30 (.371/13x35, 8 R, 3B, 3 RBI, HBP, 8 BB, SB).

### **PLAYING RECORD**

YEAR	CLUB	LG	AVG.	G	AB	R	Н	TB	2B	3B	HR	RBI	SH	SF	HB	BB	S0	SB-CS	SLG	OBP	E
2014	Mariners	VSL	.223	44	121	10	27	33	6	0	0	11	1	1	1	11	34	3-1	.273	.291	4
2015	Mariners-1	DSL	.333	40	150	32	50	78	9	2	5	32	0	2	0	20	32	5-2	.520	.407	6
2016	Mariners	DSL	.297	55	175	37	52	79	11	2	4	19	2	0	5	30	36	8-7	.451	.410	3

### **MOORE. ANDREW**

RHP

**WEIGHT: 160** 

Bio can be found in the invited players section of the media guide.

### MORALES, Jhombeyker

AGE: 22, turns 23 on July 17 BORN: 7-17-94 in Palo Negro, VZ

BATS: Right THROWS: Right HEIGHT: 6-0

RESIDENCE: Turmero, VZ

ACQUIRED: Signed as a non-drafted free agent on March 12, 2012; signed by Mariners

scout Illich Salazar.

Jhombeyker Damir Morales...2012: Began pro career with the VZL Mariners...2013: Spent second season with the Mariners in the Venezuelan Summer League, batting .314 (54x172) with 30 runs scored, 11 extra-base hits and 24 RBI in 51 games...recorded 2 season-high 4-hit games, May 18 at VSL DET (4x4, 3 R, HR, 3 RBI, BB) and June 5 vs. VSP PHI (4x5, R, 2 RBI)...season-high 13-game hit streak, July 12-31 (.333/14x42, 5 R, 5 2B, 5 RBI, 3 BB)...2014: Spent season with the DSL Mariners, appearing in 36 games...hit safely in 14 of first 15 games, May 31-June 18 (.393/24x61, 13 R, 6 2B, 3B, 3 HR, 15 RBI, 8 BB, 3 SB)...drove in 11 of 22 RBI in a 5 game stretch from June 12-18, including a season-high 4 RBI on June 16 at DSL Nationals (1x3, 3 R, 2B, 4 RBI, 2 BB)...2015: Spent the majority of the season with the Arizona League Mariners, but also appeared in games with AAA

# MORALES (continued)

Tacoma (6/1-2) and A Clinton (6/4-16), combining to bat .275 (60x218) with 23 runs scored, 7 doubles, 2 triples, 26 RBI, 3 HBP, 6 walks and 16 stolen bases...among Arizona League Leaders, ranked 5th in at-bats (199) and plate appearances (213), T7th in games (50), 8th in hits (56) and T9th in stolen bases (16)...hit safely in a season-high 9-games, June 20-July 2 (.405/15x37) with 6 runs scored, 2 doubles, 1 triple, 7 RBI, 2 HBP, 2 walks and 4 stolen bases...recorded 18 multi-hit games, including a season-high 4 hits on June 20 at AZL Padres (4x5, 2 R, 3 RBI)...hit .309 (21x68) with 1 double, 1 triple, 25 RBI and 3 walks with RISP, including batting .429 (12x28) with 1 double, 12 RBI and 1 walk with RISP and 2 outs...2016: Spent a majority of the season with Short-A Everett, but also appeared in 5 games with A Clinton (4/21-29) and 5 games with A Bakersfield (5/7-15)...recorded seasonhigh 8-game hitting streak, July 16-23 (.355/11x31, 5 R, 3 2B, 3 RBI, 2 BB).

# PLAYING RECORD

YEAR	CLUB	LG	AVG.	G	AB	R	Н	TB	2B	3B	HR	RBI	SH	SF	HB	BB	S0	SB-CS	SLG	OBP	Е
2012	Mariners	VSL	.208	18	48	8	10	15	2	0	1	7	0	0	2	6	7	0-2	.313	.321	5
2013	Mariners	VSL	.314	51	172	30	54	67	10	0	1	24	5	2	6	11	20	1-4	.390	.372	11
2014	Mariners	DSL	.297	36	138	23	41	62	10	1	3	22	3	2	4	13	27	7-3	.449	.369	12
2015	Tacoma	PCL	.000	1	2	0	0	0	0	0	0	0	0	0	0	0	2	0-0	.000	.000	0
	Clinton	MID	.235	5	17	0	4	5	1	0	0	1	0	0	0	1	3	0-0	.294	.278	2
	Peoria	AZL	.281	50	199	23	56	66	6	2	0	25	3	2	3	5	37	16-4	.332	.306	11
2016	Everett	NWST	.269	59	197	29	53	69	9	2	1	28	5	3	4	15	40	10-3	.350	.326	11
	Clinton	MID	.077	5	13	1	1	2	1	0	0	0	0	3	0	1	3	0-0	.154	.143	1
	Bakersfield	CAL	.077	5	13	0	1	1	0	0	0	1	0	1	0	1	4	0-0	.077	.143	0

### MORGAN, Gareth

OF

AGE: 20, turns 21 on April 12

BORN: 4-12-96, in Toronto, Canada

**BATS:** Right

**THROWS:** Right **HEIGHT:** 6-4

**WEIGHT: 220** 

RESIDENCE: Toronto, Ontario, Canada

ACQUIRED: Mariners 2nd round selection in the 2014 MLB First-Year Player Draft; signed by Mariners scout Wayne Norton.

Gareth B. Morgan...graduated from Blyth Academy in 2014...also attended Vaughan Road Academy...was a three-year member of the Canadian Junior National Team...played with the Langley Blaze travel team...Perfect Game 1st Team All-American (2014), Perfect Game Canada/Puerto Rico - All Region First Team (2014)...2014: Began professional career with the AZL Mariners...hit first career home run July 31 at AZL Padres (1x5, R, HR, RBI)...2015: Finished 2nd season with the AZL Mariners...led the Arizona League in games (55), at-bats (222) and plate appearances (241), while also raking T5th in extra-base hits (21), T6th in home runs (5), T8th in RBI (30), T10th in doubles (12), T11th in triples (4), 12th in runs scored (31) and T15th in hits (50)...2016: Split season between the AZL Mariners (6/14-6/19 & 8/13-16) and High-A Bakersfield (6/20-8/12 & 8/17-end of season).

#### PLAYING RECORD

YEAR	CLUB	LG	AVG.	G	AB	R	Н	TB	2B	3B	HR	RBI	SH	SF	HB	BB	S0	SB-CS	SLG	OBP	Е
2014	Peoria	AZL	.148	45	155	15	23	39	8	1	2	12	2	1	4	16	73	4-1	.252	.244	3
2015	Peoria	AZL	.225	55	222	31	50	85	12	4	5	30	0	4	3	12	89	5-1	.383	.270	7
2016	Peoria	AZL	.216	35	125	17	27	43	5	4	- 1	11	1	0	0	8	58	5-1	.344	.261	4
	Bakersfield	d CAL	.385	3	13	3	5	8	3	0	0	4	0	0	1	0	7	0-0	.615	.429	0

#### MOSES. DeAires

OF

AGE: 21, turns 22 on Nov. 30

BORN: 11-30-95 in Nashville, TN

**BATS:** Left

THROWS: Left

**HEIGHT:** 5-9

**WEIGHT:** 170

**RESIDENCE:** Old Hickory, TN

**ACQUIRED:** Mariners 19th round selection in the 2016 MLB First-Year Player Draft; signed by Mariners scout Jay Catalano.

DeAires Moses...graduated from East Nashville (TN) Magnet School in 2014...originally selected by the Mariners in 31st round of the 2014 MLB First-Year Player Draft, but did not sign...graduated from Volunteer State Community College in June, 2016...2016: Began professional season with the R AZL Mariners...singled in first career at-bat on July 18 vs. AZL Brewers (2x2, R, SB).

YEAR	CLUB	LG	AVG.	G	AB	R	Н	TB	2B	3B	HR	RBI	SH	SF	HB	BB	S0	SB-CS	SLG	0BP	Ε
2016	Peoria	AZL	.300	22	50	11	15	17	2	0	0	1	0	0	0	8	20	8-2	.340	.397	4

MOTA. Ismerling

BORN: 9-2-97 in San Cristobal, DR

AGE: 19, turns 20 on Sept. 2 **HEIGHT:** 6-1

**THROWS:** Right **BATS:** Right RESIDENCE: Cambita, San Cristobal, Dominican Republic

ACQUIRED: Signed as a non-drafted free-agent on July 7, 2014; signed by Mariners

scouts Eddy Toledo, Scott Hunter, Rudy Jabalara.

Ismerling Mota...2015: Began professional career with the DSL Mariners-1...finished 5th in the DSL in home runs per at-bat (1/29.83) and T8th in the league with 6 home runs... doubled in first professional at-bat and also hit first career home run on May 30 vs. DSL Red Sox-1 (2x4, 2 R, HR, RBI)...hit safely in a season-high 15 games, July 2-24 (.400/22x55, 5 R. 4 2B. 14 RBI, HBP, 3 BB, SB)...reached base safely in 40 of 47 games, including 33 games with at least 1 hit...2016: Appeared in 22 games with the R AZL Mariners.

# PLAYING RECORD

YEAR	CLUB	LG	AVG.	G	AB	R	Н	TB	2B	3B	HR	RBI	SH	SF	HB	BB	S0	SB-CS	SLG	OBP	E
2015	Mariners-1	DSL	.318	47	179	26	57	83	8	0	6	39	1	2	3	16	25	2-1	.464	.380	2
2016	Peoria	AZL	.150	22	60	4	9	12	3	0	0	2	0	0	0	2	13	0-0	.200	.177	2

# MOYERS, Steven

LHP

RHP

**WEIGHT: 185** 

AGE: 23, turns 24 on Sept. 27 BORN: 9-27-93 in Sharon, CT

**BATS:** Right THROWS: Left **HEIGHT:** 6-0 **WEIGHT: 190** 

**RESIDENCE:** Longmeadow, MA

ACQUIRED: Signed as a non-drafted minor league free agent on June 22, 2016; Signed by Mariners scout Brian Nichols.

Steven Moyers...graduated from East Longmeadow (MA) High School in 2012...played baseball, golf and soccer...attended the University of Rhode Island from 2013-2016...2016: Spent majority of the season with R AZL Mariners, but also made 1 appearance with Short-A Everett (9/4)...recorded first career win on July 10 vs. AZL Padres (1.0,1,0,0,0,0).

#### PLAYING RECORD

YEAR	CLUB	LG	W-L	ERA	G	GS	CG	SH0	SV	IP	Н	R	ER	HR	HB	BB	S0	WP	BK
2016	Peoria	AZL	2-2	4.57	14	4	0	0	1	41.1	46	26	21	2	2	12	29	3	0
	Everett	NWST	0-0	0.00	1	0	0	0	0	2.0	1	0	0	0	0	0	1	0	0

**MUNOZ**, Luis

AGE: 20, turns 21 on Nov. 4 BORN: 11-4-96 in Tenares, DR

**BATS:** Right **THROWS:** Right **HEIGHT:** 6-1 **WEIGHT: 220** 

**RESIDENCE:** Tenares, DR

ACQUIRED: Signed as a non-drafted minor league free agent on March 18, 2016; Signed by Mariners scout Francisco Rosario.

Luis Francis Munoz...2016: Began professional career with the Rookie DSL Mariners... recorded first career win on July 26 vs. DSL Cubs2 (6.0,1,0,0,1,4)...struck out a seasonhigh 8 batters in 4.0 inning on June 14 vs. DSL Dodgers1 (4.0,2,2,2,3,8,HR).

#### PLAYING RECORD

YEAR	CLUB	LG	W-L	ERA	G	GS	CG	SH0	SV	IP	Н	R	ER	HR	HB	BB	S0	WP	BK
2016	Mariners	DSL	3-2	2.61	13	12	0	0	0	51.2	40	19	15	2	7	19	35	9	1

# MUNOZ, Oberto

**AGE:** 20 BORN: 2-18-97 in Maracaibo,

Zulia, Venezuela

**THROWS:** Right **BATS:** Right **HEIGHT:** 6-0 **WEIGHT: 170** 

RESIDENCE: Maracaibo, Zulia, Venezuela

ACQUIRED: Signed as a non-drafted free-agent on April 24, 2014; signed by Mariners scouts Emilio Carrasquel and Fernando Soto.

Oberto Jesus Munoz...2014: Began professional career with the Mariners in the Venezuelan Summer League...2015: Spent season with the DSL Mariners-1 in the Dominican Summer League...2016: Missed entire season after being placed on the 60-day disabled list with patella chondromalacia in left knee on June 4.

YEAR	CLUB	LG	AVG.	G	AB	R	Н	TB	2B	3B	HR	RBI	SH	SF	HB	BB	S0	SB-CS	SLG	OBP	E
2014	Mariners	VSL	.113	20	53	2	6	7	1	0	0	1	0	0	0	7	13	1-0	.132	.217	1
2015	Mariners-1	DSL	.259	34	108	15	28	31	3	0	0	15	1	1	1	10	21	0-0	.287	.325	3
2016							IN.	JURE	D - DI	D NO	T PLA	Υ									

C

NEIDERT, Nick RHP

**AGE:** 20, turns 21 on Nov. 20 **BORN:** 11-20-96 in Atlanta, GA

BATS: Right THROWS: Right HEIGHT: 6-1 WEIGHT: 190

RESIDENCE: Lawrenceville, GA

**ACQUIRED:** Mariners 2nd round selection (60th overall) in the 2015 MLB First-Year Player draft; signed by Mariners scout Dustin Evans.

Nicholas William Neidert...graduated from Peachtree Ridge (GA) High School in 2015... selected as a 1st-team All-American and Southeast All-Region 1st-team by Perfect Game in 2015...2015: Began his professional career with the AZL Mariners in the Arizona Rookie League...went 0-1 with a 1.23 ERA (3 ER, 22.0 IP) over final 6 starts of the season, July 25-Aug. 27 (.173/13x75, 7 BB, 14 SO)...named the Mariners #5 prospect by Baseball America heading into the 2016 season...2016: Spent season with A Clinton, making 19 starts after being transferred to the LumberKings from Extended Spring Training on May 24...tossed at least 6.0 innings in 7 of 19 starts, including recording 6 quality starts...tossed a career-high 8.0 inning and recorded the win on July 3 at Peoria (8.0,5,2,2,0,11,2HR)... recorded 2 games with at least 11 strikeouts: June 23 vs. Kane County (6.0,5,1,1,1,12) and July 3 at Peoria (8.0,5,2,2,0,11)...won 4 consecutive decision, June 15-July 3, going 4-0 with a 2.67 ERA (8 ER, 27.0 IP).

#### **PLAYING RECORD**

YEAR	CLUB	LG	W-L	ERA	G	GS	CG	SH0	SV	IP	Н	R	ER	HR	HB	BB	S0	WP	BK
2015	Peoria	AZL	0-2	1.53	11	11	0	0	0	35.1	25	7	6	1	0	9	23	2	0
2016	Clinton	MID	7-3	2.57	19	19	0	0	0	91.0	75	26	26	7	6	13	69	4	0

# NEWSOME, Ljay RHP

**AGE:** 20, turns 21 on Nov. 8 **BORN:** 11-8-96 in La Plata, MD

BATS: Right THROWS: Right HEIGHT: 5-11 WEIGHT: 210

RESIDENCE: Mechanicsville, MD

**ACQUIRED:** Mariners 26th round selection in the 2015 MLB First-Year Player draft; signed by Mariners scout Mike Moriarty.

Ljay Wyatt Newsome...graduated from Chopticon (MD) High School in 2015...allowed 1 hit and struck out 17 batters in 7.0 shutout innings to lead Chopticon to Maryland 3A State Championship in 2015...2015: Began professional career with the AZL Mariners in the Arizona League...limited opponents to a .111 (4x36) average, while striking out 10 in 10.2 innings...2016: Began professional season with Short-A Everett...led the Northwest League in WHIP (1.22) and average (.255), while also ranking among the leaders in wins (T2dn/6), strikeouts (T5th/58), ERA (6th/4.30) innings pitched (10th/60.2) and games started (T17th/11)...1 of 5 Everett players named to the Northwest League All-Star team (1.0,1,0,0,0,1)...named Northwest League Pitcher of the Week twice: June 20-26 (2 G, 2-0, 0.75 ERA, 12.0 IP, 5 H, 2 R/1ER, 1 BB, 11 K, HR) and Aug. 8-14 (1 GS, 1-0, 6.2 IP, 2 H, 1 R/ER, 0 BB, 6 K, HR)...season-high 8 strikeouts on July 10 vs. Spokane (5.1,7,3,3,0,8).

#### **PLAYING RECORD**

YEAR	CLUB	LG	W-L	ERA	G	GS	CG	SH0	SV	IP	Н	R	ER	HR	HB	BB	S0	WP	BK	
2015	Peoria	AZL	1-0	0.84	5	0	0	0	0	10.2	4	1	1	0	0	0	10	0	0	
2016	Everett	NWST	6-3	4.30	14	11	0	0	0	60.2	59	33	29	11	6	15	58	0	0	

NIETO, Arturo
AGE: 24, turns 25 on Dec. 9
BORN: 12-9-92 in Maracay, VZ

BATS: Right THROWS: Right HEIGHT: 6-2 WEIGHT: 195

RESIDENCE: El Limon, Aragua, VZ

**ACQUIRED:** Signed as a non-drafted free agent on Dec. 2, 2010; signed by Mariners scouts Emilio Carrasquel and Illich Salazar.

Arturo Jose Nieto...attended the Unidad Educativa "Luis Armando Reveron"...2011: Began pro career with the VSL Mariners...2012: Appeared in 17 games with VSL Mariners...2013: Spent season with the Mariners in the Dominican Summer League...hit .353 (35x99) with 15 runs scored, 2 extra-base hits, 13 RBI and 8 stolen bases over final 35 games of the season (7/1-8/23)...2014: Appeared in 18 games combined between the AZL Mariners (6/21-8/15) and High Desert (8/17-30)...2015: Spent season with Short-A Everett...hit safely in a season-high 9 games, July 19-Aug. 10 (.469/15x32, 4 R, 3 2B, 7 RBI, 3 BB, SB)...recorded 9 multi-hit games, including a season-high 3 hits on July 26 vs. Vancouver (3x5, RBI)...2016: Appeared in 80 games with A Clinton...hit safely in 13 of final 15 games of the season, Aug. 12-Sept. 5 (.357/20x56, 3 R, 5 2B, HR, 9 RBI, BB).

### PLAYING RECORD

YEAR	CLUB	LG	AVG.	G	AB	R	Н	TB	2B	3B	HR	RBI	SH	SF	HB	BB	S0	SB-CS	SLG	OBP	E
2011	Mariners	DSL	.231	31	91	7	21	26	5	0	0	11	4	0	4	6	11	2-1	.286	.307	1
2012	Mariners	DSL	.140	17	43	6	6	10	2	1	0	4	1	0	1	7	8	0-0	.233	.275	2
2013	Mariners	DSL	.299	52	147	18	44	50	3	0	1	17	3	0	9	24	27	8-3	.340	.428	7
2014	Peoria	AZL	.179	12	28	4	5	5	0	0	0	4	0	0	1	6	7	0-1	.179	.343	1
	High Deser	rt CAL	.000	6	13	0	0	0	0	0	0	1	1	0	1	1	4	0-0	.000	.133	1
2015	Everett	NWST	.288	40	118	9	34	39	5	0	0	13	3	2	2	13	21	1-1	.331	.363	2
2016	Clinton	MID	.228	80	272	24	62	78	10	0	2	18	0	4	3	15	78	0-1	.287	.276	4

NITTOLI, Vinny RHP

AGE: 26, turns 27 on Nov. 11 BORN: 11-11-90, in Tempe, AZ

**BATS:** Right THROWS: Right **HEIGHT:** 6-2 **WEIGHT: 210** 

**RESIDENCE:** Pleasanton, CA

ACQUIRED: Mariners 25th round selection in the 2014 MLB First-Year Player Draft; signed by Mariners scout Jay Catalano.

Michael Vincent Nittoli...graduated from Pine Richland (PA) High School in 2010... graduated from Xavier (OH) University in June, 2014...2014 All-Big East First Team...2014: Began professional career with Everett...recorded first career win on July 20 at Spokane (1.0,1,0,0,0,2)...placed on the disabled list on Aug. 12 and underwent surgery to UCL surgery (Tommy John) on right elbow on Aug. 14...2015: Began season on the disabled list rehabbing from Tommy John surgery...reinstated from the DL on July 28 and appeared in 7 games in relief with the AZL Mariners...2016: Appeared 40 games combined between A Clinton (4/2-5/10) and High-A Bakersfield (5/11-end of season)...struck out 74 batters in 65.0 innings, averaging 10.25 strikeouts per 9.0 innings.

### PLAYING RECORD

YEAR	CLUB	LG	W-L	ERA	G	GS	CG	SH0	SV	IP	Н	R	ER	HR	HB	BB	S0	WP	BK	
2014	Everett	NWST	1-1	4.03	12	0	0	0	0	22.1	20	11	10	2	1	9	18	2	1	
2015	Peoria	AZL	0-1	3.60	7	0	0	0	1	10.0	8	4	4	- 1	0	2	7	0	0	
2016	Clinton	MID	1-0	2.13	9	0	0	0	3	12.2	10	6	3	1	0	4	11	7	1	
	Bakersfield	CAL	4-5	4.30	31	0	0	0	3	52.1	46	31	25	7	3	19	63	5	0	

# OCHOA, Sebastian

OF

OF

AGE: 18, turns 19 on May 8 BORN: 5-8-98 in Maracay, VZ

**BATS:** Right **THROWS:** Right **HEIGHT:** 6-1 **WEIGHT: 180** 

RESIDENCE: Cagua, VZ

**ACQUIRED:** Signed as a non-drafted minor league free agent on Feb. 3, 2016; signed by Mariners scout Emilio Carrasquel.

Sebastian Jose Ochoa... 2016: Appeared in 37 games in first professional season with the DSL Mariners...hit first career home run on July 14 vs DSL D'Backs2 (1x3, R, HR, 2 RBI)...season-high 3 hits on June 15 at DSL Dodgers1 (3x4, 2B, SB).

#### PLAYING RECORD

YEAR CLUB AVG. G AB R Н TB 3B HR RBI SH SB-CS LG SF HB BB SO SLG OBP

# **OJEDA, Dimas**

BORN: 9-19-95 in Fort Worth, TX

AGE: 21, turns 22 on Sept. 19 THROWS: Left **HEIGHT:** 6-1 **WEIGHT: 195 BATS:** Left

**RESIDENCE:** Haltom City. TX

ACQUIRED: Mariners 17th round selection in the 2016 MLB First-Year Player Draft; signed by Mariners scout Stephen Tromblee.

Dimas Oieda...graduated from Haltom (TX) High School in 2013...named District Utility Player of the Year in 2012 and the District Defensive Player of the Year in 2013...graduated in top 10 percent and named Distinguished Achievement Program graduate...attended McLennan Community College from 2014-2016...2016: Split season between the Rookie AZL Mariners (6/20-7/20) and Short-A Everett (7/21-end of season) in first professional season...hit first career home run on June 29 vs. AZL Cubs (1x2, R, HR, 2 RBI, HBP).

YEAR	CLUB	LG	AVG.	G	AB	R	Н	TB	2B	3B	HR	RBI	SH	SF	HB	BB	S0	SB-CS	SLG	OBP	Е
2016	Peoria	AZL	.260	17	50	9	13	24	6	1	1	6	1	0	2	4	15	1-0	.480	.333	4
	Everett	NWST	.266	34	128	22	34	57	8	0	5	22	0	1	1	15	29	0-0	.445	.347	1

O'NEIL, Tyler OF

Bio can be found in the invited players section of the media guide.

OWINGS, Micah RHP

Bio can be found in the invited players section of the media guide.

PAEZ, Paul LHP

AGE: 24, turns 25 on April 29 BORN: 4-29-92 in West Covina, CA

BATS: Left THROWS: Left HEIGHT: 5-10 WEIGHT: 220

RESIDENCE: Baldwin Park, CA

**ACQUIRED:** Selected by the Mariners from New York-NL in Triple-A Phase of Rule 5 Draft on Dec. 8, 2016

Paul Cesar Baez ...graduated from Bishop Amat (CA) High School in 2010...attended Rio Hondo (CA) College...originally selected by the New York Mets in the 38th round of the 2013 MLB First-Year Player Draft; signed by Mets scout Fred Mazuca...2013: Began professional career with Brooklyn in the New York-Penn League, appearing in 16 games in relief...2014: Spent majority of the season with Single-A Savannah, appearing in 21 games in relief, but also appeared in 6 games with Short-A Brooklyn (7/20-8/9)...2015: Made 20 relief appearances with Single-A Savannah...also appeared in 3 games with St. Lucie in the Florida State League (7/17-8/8)...2016: Began season with Single-A St. Lucie, holding opponents scoreless in 17 of 20 appearances...tossed 18.2 scoreless innings over 10 games, April 20-June 24...promoted to Double-A Binghamton on Aug. 2...recorded first career AA win in first appearance on Aug. 2 vs. Harrisburg (1.0,0,0,0,2).

# **PLAYING RECORD**

YEAR	CLUB	LG	W-L	ERA	G	GS	CG	SH0	SV	IP	Н	R	ER	HR	HB	BB	S0	WP	BK
2013	Brooklyn	NYP	2-2	3.74	16	0	0	0	0	21.2	19	11	9	0	1	9	15	0	0
2014	Savannah	SAL	1-2	4.08	21	0	0	0	1	35.1	32	19	16	2	2	11	29	3	0
	Brooklyn	NYP	1-0	0.00	6	0	0	0	0	5.1	2	0	0	0	0	2	7	0	0
2015	Savannah	SAL	3-2	1.36	20	0	0	0	0	39.2	34	8	6	0	1	6	34	1	0
	St. Lucie	FSL	1-0	6.75	3	0	0	0	0	6.2	11	8	5	1	0	0	3	2	0
2016	St. Lucie	FSL	2-0	1.00	20	0	0	0	3	36.0	26	8	4	1	0	5	28	1	0
	Binghamton	EAST	2-1	9.15	14	0	0	0	0	19.2	29	20	20	4	0	7	27	1	0

PAGAN, Emilio RHP

AGE: 25, turns 26 on May 7 BORN: 5-7-91 in Greenville, SC

BATS: Right THROWS: Right HEIGHT: 6-3 WEIGHT: 205

**RESIDENCE:** Simpsonville, SC

**ACQUIRED:** Mariners 10th round selection in the 2013 MLB First-Year Player Draft; signed by Mariners scout Devitt Moore.

Emilio Enrique Pagan...graduated from J.L. Mann (SC) High School in June, 2009... played two seasons at Gardner-Webb in 2010-11, before transferring to Belmont Abbey College...graduated from Belmont Abbey College in 2013; was the 9th player selected and the highest player selected in school history...2013: Began pro career with Pulaski...was the only relief pitcher named to the Appalachian League Postseason All-Star team...promoted to Short-A Everett on Aug. 14...allowed first run of the season on Aug. 22, snapping a string of 22.1 scoreless innings to begin the season...participated in the Mariners Instructional League...2014: Spent season with Clinton...led all Mariners farmhands and finished T5th in the Midwest League with 16 saves...held opponents scoreless in 29 of 42 appearances, including tossing a season-high 11.0 scoreless innings from April 15-May 7 (7 G)...averaged 10.0 strikeouts per 9.0 innings...pitched for Gigantes de Carolina in the Puerto Rican Winter League...2015: Spent season with Bakersfield...limited opponents to a .218 (63x289) average, while averaging 10.11 strikeouts per 9.0 innings (88 SO, 78.1 IP)...finished T10th in the California League with 8 saves...T5th-most among all Mariners farmhands...went 2-4 with 5 saves and a 1.83 ERA (12 ER, 59.0 IP) over final 29 appearances, May 19-Sept. 6... tossed a season-high 16.0 consecutive innings without an earned run, Aug. 2-Sept. 6 (1-0-4, .156/9x57, 4 BB, 19 SO)...struck out at least 1 batter in 38 of 42 appearances, including a season-high 5 batters on Aug. 21 at San Jose (3.0,0,0,0,0,5)...2016: Went 5-3 with 10 saves and a 2.49 ERA (18 ER, 65.0 IP) in 41 relief appearances combined between AA Jackson and AAA Tacoma (6/18-end of season)...limited opponents to a .192 (47x238) average, while walking 29 and striking out 84...averaged 11.63 strikeouts per 9.0 innings...struck out a season-high 5 batters in 2.0 innings on May 6 vs. Jacksonville w/Jackson (2.0,1,0,0,0,5)... tossed a season-high 13.2 scoreless innings over 9 relief appearances, April 22-May 21,

# PAGAN (continued)

going 2-0 with 6 saves (8 H, 5 BB, 1 HBP, 20 K)...named to the Southern League All-Star team (did not pitch due to promotion to AAA Tacoma)...named Southern League Pitcher of the Week, June 6-12 (3 G, 1-0-1, 0.00 ERA, 1 H, 1 BB, 10 K)...made AAA debut with the Rainiers on June 18 vs. Fresno (2.1,2,0,0,2,3)...earned 1st AAA win on Aug. 23 vs. Las Vegas (2.2,3,0,0,1,0)...on the Peoria Javelinas Arizona Fall League Roster.

### **PLAYING RECORD**

YEAR	CLUB	LG	W-L	ERA	G	GS	CG	SH0	SV	IP	Н	R	ER	HR	HB	BB	S0	WP	BK	
2013	Pulaski	APPY	1-0	0.00	15	0	0	0	12	20.1	9	0	0	0	1	5	27	1	0	
	Everett	NWST	0-1	4.50	5	0	0	0	0	6.0	8	4	3	1	0	1	8	1	0	
2014	Clinton	MID	2-3	2.89	42	0	0	0	16	56.0	43	19	18	4	4	14	62	1	0	
2015	Bakersfield	CAL	3-8	2.53	42	0	0	0	8	78.1	63	29	22	5	5	27	88	4	2	
2016	Jackson	SOU	4-1	1.17	18	0	0	0	9	30.2	19	4	4	1	1	11	45	3	0	
	Tacoma	PCL	1-2	3.67	23	0	0	0	1	34.1	28	14	14	6	0	18	39	0	0	

PENA, Onil

C

AGE: 20, turns 21 on Nov. 6 BORN: 11-6-96 in Pepillo Salcedo, DR

BATS: Right THROWS: Right HEIGHT: 6-0 WEIGHT: 180

**RESIDENCE:** Montecristi, DR

**ACQUIRED:** Signed as a non-drafted free agent on July 2, 2013; signed by Mariners scouts Tim, Kissner, Eddy Toledo and Kelvin Dominguez.

Onil Tomas Pena...2014: Began professional career with the DSL Mariners...season-high 16-game hitting streak, June 11-July 2 (.397/29x73, 11 R, 9 EBH, 12 RBI)...2015: Finished second season in the Dominican Summer League, his first with the DSL Mariners-2...recorded 2 season-high 4-hit games: July 27 at DSL Astros Orange (4x5, R, 2B, 3 RBI) and Aug. 19 at DSL Astros Orange (4x5, R, 3 RBI, 2 SB)...hit .349 (38x109) with 15 runs, 9 doubles, 4 home runs, 30 RBI, 5 HBP, 8 walks and 4 stolen bases over final 28 games...2016: Spent season with the R AZL Mariners, appearing in 35 games.

#### PLAYING RECORD

YEAR	CLUB	LG	AVG.	G	AB	R	Н	TB	2B	3B	HR	RBI	SH	SF	HB	BB	S0	SB-CS	SLG	OBP	Е
2014	Mariners	DSL	.302	38	149	20	45	64	9	2	2	22	3	1	6	8	26	8-3	.430	.360	10
2015	Mariners-2	DSL.	.278	59	212	25	59	86	12	0	5	40	1	0	10	17	39	5-2	.406	.360	3
2016	Peoria	AZL	.209	35	110	15	23	37	4	2	2	13	2	0	2	12	39	1-2	.336	.294	7

PEREZ, Daury

RHP

AGE: 18, turns 19 on Nov. 3 BORN: 11-3-98 in Santo Domingo, DR

BATS: Right THROWS: Right HEIGHT: 6-4 WEIGHT: 180

RESIDENCE: Santo Domingo, DR

ACQUIRED: Signed with the Mariners as a non-drafted minor league free agent on November 18, 2016; signed by Mariners scout Emilio De Los Santos and Eddy Toledo. Daury Perez...is under contract for the 2017 season.

**PEREZ. Miguel** 

INF

AGE: 16, turns 17 on August 21 BORN: 8-21-00 in Santo Domingo, DR

BATS: Right THROWS: Right HEIGHT: 6-2 WEIGHT: 170

RESIDENCE: Santo Domingo, DR

ACQUIRED: Signed as a non-drafted free agent on August 23, 2016; signed by Mariners

scouts Eddy Toledo.

Miguel Jose Perez...is under contract for the 2017 season.

PEREZ, Nolan

INF

AGE: 17, turns 18 on May 9 BORN: 5-9-99 in Barquisimeto, VZ

BATS: Both THROWS: Right HEIGHT: 6-1 WEIGHT: 190

**RESIDENCE:** Lara, VZ

**ACQUIRED:** Signed as a non-drafted free agent on July 3, 2015; signed by Mariners scouts Emilio Carrasquel and Tim Kissner.

Nolan Enrique Perez...2016: Began professional career with the Mariners in the Dominican Summer League, appearing in 36 games.

YEAR	CLUB	LG	AVG.	G	AB	R	Н	TB	2B	3B	HR	RBI	SH	SF	HB	BB	S0	SB-CS	SLG	OBP	Е
2016	Mariners	DSL	.197	36	117	17	23	35	4	1	2	14	1	0	7	12	32	4-3	.299	.307	7

PEREZ, Robert OF

AGE: 16, turns 17 on June 26 BORN: 6-26-00 in Barquisimeto, VZ

BATS: Right THROWS: Right HEIGHT: 6-1 WEIGHT: 170

**RESIDENCE:** Cabudare, VZ

**ACQUIRED:** Signed as a non-drafted minor league free agent on July 7, 2016; signed by Mariners scout Emilio Carrasquel.

Robert Alexander Perez...is under contract for the 2017 season.

PEREZ, Ulises RHP

AGE: 19, turns 20 on July 14 BORN: 7-14-97 in Valencia, VZ

BATS: Right THROWS: Right HEIGHT: 6-3 WEIGHT: 160

RESIDENCE: Carabobo, VZ

**ACQUIRED:** Signed as a non-drafted free agent on July 2, 2013; signed by Mariners scouts Emilio Carrasquel and Illich Salazar.

Ulises Eduardo Perez...2014: Began season with the Mariners in the Venezuelan Summer League...promoted to the AZL Mariners on July 28...recorded first career save on Aug. 20 vs. AZL Rangers (1.1,0,0,0,0,1)...2015: Appeared in 14 games in relief with the AZL Mariners...allowed only 4 hits over 8.0 scoreless innings in final 7 appearances...limited opponents to a .200 (11x55) average, including a .125 (3x24) clip vs. lefties...2016: Made in 14 starts with the Rookie DSL Mariners...limited opponents to a .228 (49x215) average, while walking 34 and striking out 43...ranked T4th with 14 starts among all DSL starters... tossed a season-high 11.0 scoreless innings over 2 starts, June 29 at DSL D'Backs2 (6.0,1,0,0,3,3) and July 5 at DSL Giants (5.0,2,0,0,1,2).

#### **PLAYING RECORD**

YEAR	CLUB	LG	W-L	ERA	G	GS	CG	SH0	SV	IP	Н	R	ER	HR	HB	BB	S0	WP	BK	
2014	Mariners	VSL	0-5	5.09	12	12	0	0	0	46.0	63	37	26	1	11	16	28	17	0	
	Peoria	AZL	0-1	2.16	7	0	0	0	1	8.1	5	2	2	0	1	4	10	1	0	
2015	Peoria	AZL	2-1	3.60	14	0	0	0	0	15.0	11	9	6	0	4	11	8	3	0	
2016	Mariners	DSL	3-1	3.49	14	14	0	0	0	59.1	49	39	23	0	5	34	43	17	1	

PERRY, Blake RHP

AGE: 25 BORN: 2-3-92 in Danville, KY

BATS: Left THROWS: Right HEIGHT: 6-5 WEIGHT: 195

**RESIDENCE:** Danville, KY

ACQUIRED: Signed as a Minor League free agent on November 16, 2016.

Blake Christian Perry...graduated from The Pendleton School at IMG Academy (FL)... originally selected by the Arizona Diamondbacks in the 6th round of the 2015 MLB First-Year Player Draft...2010: Signed with the Diamondback on Aug. 16...made professional debut with Short-A Missoula, on Sept. 5 vs. Helena (1.0,1,0,0,0,0)...2011: Spent majority of season with the AZL D-backs, but also made 2 starts with Short-A Yakima (Aug. 24-30)... recorded first career win on Aug. 18 vs. AZL Reds (8.0,5,2,1,1,4,2HB)...2012: Split season between Single-A South Bend (5/18-6/19) and Short-A Yakima (6/21-end of season)... tossed first career complete game on June 30 vs. Tri-City (9.0,3,1,1,0,5)...2013: Appeared in 26 games, 21 starts with Single-A South Bend...earned first career save on June 1 at Bowling Green (3.0,2,0,0,0,2)...2014: Spent second season with Single-A South Bend, making 25 starts...won 4 consecutive starts, May 17-June 11 (1.61 ERA/4 ER, 22.1 IP, 10 H, 9 BB, 19 K)...tossed at least 6.0 innings in 12 starts and recorded 12 quality starts... on the disabled list May 28-June 11...2015: Made 22 starts with High-A Visalia...averaged 9.87 strikeouts per 9.0 innings (131 K, 119.1 IP)...struck out a season-high 10 batters in 4.2 innings on June 25 at High Desert (4.2,9,9,5,1,10,4HR)...made 2 stints on the disabled list, April 9-29 and Aug. 26-Sept. 12...2016: Spent season with High-A Visalia, making only 18 relief appearances...on the DL with right shoulder rotator cuff strain, June 3-Sept. 20.

YEAR	CLUB	LG	W-L	ERA	G	GS	CG	SH0	SV	IP	Н	R	ER	HR	HB	BB	S0	WP	BK
2010	Missoula	PIO	0-0	0.00	1	1	0	0	0	1.0	1	0	0	0	0	0	0	0	0
2011	AZL D'Backs	ARIZ	1-5	5.00	12	11	0	0	0	63.0	65	48	35	3	10	19	49	7	1
	Yakima	NWST	1-0	4.09	2	2	0	0	0	11.0	7	5	5	0	2	5	8	1	0
2012	South Bend	MID	0-1	8.10	6	3	0	0	0	13.1	9	14	12	1	0	19	13	3	1
	Yakima	NWST	5-1	2.37	13	12	1	0	0	68.1	52	22	18	4	6	17	58	4	0
2013	South Bend	MID	8-7	4.49	26	21	0	0	1	112.1	107	71	56	7	19	67	85	11	- 1
2014	South Bend	MID	9-6	4.21	25	25	0	0	0	134.2	115	68	63	11	13	66	126	4	0
2015	Visalia	CAL	9-4	5.05	22	22	0	0	0	119.1	120	75	67	19	10	55	131	12	0
2016	Visalia	CAL	0-1	4.63	18	0	0	0	0	23.1	23	13	12	0	2	6	32	2	0

PETTY, Kyle INF

AGE: 26, turns 27 on March 1 BORN: 3-1-91 in Flemington, NJ

BATS: Right THROWS: Right HEIGHT: 6-5 WEIGHT: 215

**RESIDENCE:** Stewartsville, NJ

**ACQUIRED:** Mariners 23rd round selection in the 2013 MLB First-Year Player Draft; signed by Mariners scout Mike Moriarty.

Kyle Scott Petty...graduated from Phillipsburg (NJ) High School in 2009...graduated from California University of Pennsylvania in 2013...named Tino Martinez Award Semifinalist in 2012 and 2013...2013: Began pro career with the Mariners in the Arizona League...hit safely in 16 of 22 games, including a season-high 8 games from June 27-July 6 (.531/17x32, 8 R, 3 2B, 3B, 6 RBI, 2 BB, 2 SB)...promoted to Everett on July 24...hit first career home run on July 31 vs. Boise (1x3, 2 R, HR, 2 RBI)...2014: Appeared in 63 games with Everett... drove in a season-high 4 RBI on July 6 vs. Tri-City (2x4, R, 2B, HR, 4 RBI)...2015: Spent entire season with Bakersfield...recorded 23 multi-hit contests, including a season-high 4 hits on Aug. 29 at High Desert (4x6, 3 R, 3B, 3 RBI)...recorded a season-high 4 RBI on Aug. 11 at Lake Elsinore (3x5, 2 R, 2B, HR, 4 RBI)...played for the Adelaide Bite in the Australian Baseball League...2016: Split season between High-A Bakersfield (4/2-6/22 & 8/10-end of season) and AA Jackson (6/23-8/9)...recorded 43 multi-hit games, including a seasonhigh 4 hits on April 18 at Modesto (4x7, 2B)...among California League leaders ranked 2nd in average (.329) and on-base percentage (.409), 3rd in OPS (.930) and 5th in slugging percentage (.521)...named to the California League All-Star team (0x3, BB as starting DH)...also named to the California League Postseason All-Star Team (as 1B)...recorded a season-high 10 game hitting streak, May 19-29 (.462/18x39, 13 R, 6 2B, HR, 8 RBI, HBP, 6 BB, 2 SB)...recorded 2 multi-home run games and drove in a season-high 5 runs: June 17 at Lancaster (3x5, 2 R, 2 HR, 5 RBI) and Aug. 14 vs. Lake Elsinore (3x5, 3 R, 2 HR, 5 RBI, SB)...hit .345 (29x133) with 23 runs scored. 10 doubles, 3 home runs, 19 RBI, 13 walks and 3 stolen bases in 28 games in May.

#### **PLAYING RECORD**

YEAR	CLUB	LG	AVG	G	AB	R	Н	TB	2B	3B	HR	RBI	SH	SF	HB	BB	S0	SB-CS	SLG	OBP	E
2013	Peoria	AZL	.349	22	83	15	29	39	8	1	0	13	1	0	2	3	23	6-0	.470	.386	2
	Everett	NWST	.264	27	91	10	24	34	4	0	2	12	0	1	2	7	23	5-1	.374	.327	1
2014	Everett	NWST	.251	63	231	29	58	85	19	1	2	23	- 1	2	6	18	67	8-1	.368	.319	12
2015	Bakersfield	CAL	.255	96	353	40	90	137	8	6	9	46	0	0	2	29	84	11-3	.388	.315	8
2016	Bakersfield	CAL	.329	86	353	65	116	184	24	1	14	62	3	0	8	42	91	12-6	.521	.409	8
	Jackson	SOU	.194	37	129	12	25	35	8	1	0	16	1	0	2	12	35	0-0	.271	.271	0

PIERCE, Rohn RHP

**AGE:** 24 **BORN:** 1-21-93, in Buffalo, NY

BATS: Right THROWS: Right HEIGHT: 6-3 WEIGHT: 210

**RESIDENCE:** North Tonawanda, NY

**ACQUIRED:** Mariners 19th round selection in the 2014 MLB First-Year Player Draft; signed by Mariners scout Brian Nichols.

Rohn Harrison Pierce...graduated from Newfane (NY) High School in 2011...named 2011 Western New York Player of the Year (7-0, 0.40 ERA, 120 K, 66.1 IP)...First-team All-League Honors in 2009 and 2010...threw 2 no-hitters during his prep career... attended Canisius College (NY) from 2012-2014...named the 2014 Metro Atlantic Athletic Conference Pitcher of the Year...2014 All-MAAC First Team...2014: Began professional career with Pulaski...recorded first career win on July 4 vs. Bristol (2.2,1,0,0,1,3)...went 3-0 and tossed 12.2 scoreless innings over 5 appearances, Aug. 2-17...limited opponents to a .217 (33x152) average, including a .172 (10x58) clip vs. lefties...struck out at least 1 batters all 18 appearances, including a season-high 6 strikeouts in 2.1 innings on July 20 vs. Bluefield (2.1,3,1,1,0,5,HB)...averaged 11.91 strikeouts per 9.0 innings...2015: Split season between Short-A Everett (6/23-7/8, 7/11-13 & 7/28-9/7), A Clinton (4/9-6/22 & 7/14-27) and High-A Bakersfield (7/9-10)...combined to average 10.30 strikeouts per 9.0 innings (90 SO, 78.2 IP)...finished T12th in the Northwest League with 4 wins...2016: Spent season with A Clinton, appearing in 23 games after being transferred from Extended Spring Training on May 7...limited opponents to a .171 (19x111) average, including .113 (6x53) clips vs. righthanded batters...recorded 4 wins over 5 appearances, Aug. 5-19, including 3 wins in a row, Aug. 12-19 (2 H, 4 BB, 5 K)...did not allow an earned run in 14.2 innings over final 10 relief appearances, Aug. 2-Sept. 3...on the disabled list with a right shin contusion, May 27-July 13...appeared in 1 game on rehab assignment with the AZL Mariners vs. the AZL Padres on July 10 (1.0,0,0,0,0,1).

#### **PLAYING RECORD**

YEAR	CLUB	LG	W-L	ERA	G	GS	CG	SHO	SV	IP	Н	R	ER	HR	HB	BB	S0	WP	BK	
2014	Pulaski	APPY	5-1	3.40	18	0	0	0	0	42.1	33	17	16	4	8	13	56	2	0	
2015	Bakersfield	CAL	0-0	3.86	1	0	0	0	0	2.1	2	1	1	1	2	1	1	0	0	
	Clinton	MID	2-4	5.80	25	0	0	0	0	45.0	48	30	29	4	7	17	53	7	1	
	Everett	NWST	4-0	5.17	12	1	0	0	0	31.1	25	18	18	3	4	14	36	0	1	
2016	Peoria	AZL	0-0	0.00	1	0	0	0	0	1.0	0	0	0	0	0	0	1	0	0	
	Clinton	MID	6-0	1.99	23	0	0	0	0	31.2	19	12	7	0	3	11	24	3	1	

PINEDA, Rafael RHP

**AGE:** 26 **BORN:** 2-3-91 in Salem, OR

BATS: Right THROWS: Right HEIGHT: 6-6 WEIGHT: 210

**RESIDENCE:** Fort Worth, TX

**ACQUIRED:** Mariners 30th round selection in the 2013 MLB First-Year Player Draft; signed by Mariners scout Ben Collman.

Rafael Emilio Pineda...graduated from Crowley (TX) High School in 2009...attended Texas A&M University, 2009-2013...originally selected by the Cincinnati Reds in the 40th round of the 2012 MLB First-Year Player Draft...2013: Began pro career with Pulaski... recorded first career win in relief on July 31 vs. Bristol (2.0,2,0,0,1,3)...struck out a season-high 7 batters on Aug. 8 at Kingsport (3.0,1,1,1,0,7)...2014: Spent majority of season with Clinton, but also appeared in 5 games (2 GS) with High Desert (8/15-30)...held opponents scoreless in 24 of 40 appearances and allowed 1 earned run or less in 34 games...2015: Spent majority of the season with High-A Bakersfield, but also made 1 appearance with AAA Tacoma...finished T10th in the California League with 8 saves...went 2-2 with 5 saves and a 2.72 ERA (13 ER, 43.0 IP) in final 21 games (6/25-9/5)...made AAA debut in only appearance with Tacoma this season on May 19 vs. Las Vegas, allowing 1 walk in 1.0 scoreless inning...2016: Spent majority of season on the 60-day disabled list, April 7-Aug. 28, after having surgery on March 29 to repair a medial meniscus tear in right knee... appeared in 3 games on rehab assignment with R AZL Mariners (8/17-25), before being activated on the High-A Bakersfield roster on Aug. 28.

### **PLAYING RECORD**

YEAR	CLUB	LG	W-L	ERA	G	GS	CG	SH0	SV	IP	Н	R	ER	HR	HB	BB	S0	WP	BK
2013	Pulaski	APPY	2-3	4.25	20	0	0	0	3	29.2	26	14	14	1	0	7	40	4	0
2014	Clinton	MID	4-4	2.42	40	0	0	0	3	78.0	82	27	21	5	2	18	52	7	0
	High Desert	CAL	1-0	3.38	5	2	0	0	0	13.1	16	6	5	1	1	3	10	0	0
2015	Bakersfield	CAL	3-3	3.33	40	0	0	0	8	81.0	82	32	30	9	3	15	63	1	0
	Tacoma	PCL	0-0	0.00	1	0	0	0	0	1.0	0	0	0	0	0	1	0	0	0
2016	Peoria	AZL	2-0	0.00	3	1	0	0	0	4.1	3	0	0	0	0	0	5	0	0
	Bakersfield	CAL	1-0	8.44	3	0	0	0	0	5.1	7	6	5	1	1	2	8	1	0

PISTORESE, Joe LHP

**AGE:** 24, turns 25 on Oct. 15 **BORN:** 10-15-92 in Bellevue, WA

BATS: Left THROWS: Left HEIGHT: 6-2 WEIGHT: 190

RESIDENCE: Kalispell, MT

**ACQUIRED:** Mariners 17th round selection in the 2015 MLB First-Year Player draft; signed by Mariners scout Jeff Sakamoto.

Joseph Taylor Pistorese...graduated from Flathead (HS) High School in 2011...originally selected by the White Sox in the 44th round of the 2011 MLB First-Year Player Draft... graduated from Washington State University in 2015...2015: Began his professional career with Short-A Everett...also among NWL relievers finished 2nd in baserunners per 9.0 IP (7.65), opponent batting average (.182) and fewest walks per 9.0 IP (1.49)...named Northwest League Player of the Week, Aug. 17-23 (7.1,1,0,0,1,9)...recorded the win in professional debut on June 24 at Spokane (1.2,2,0,0,0,1)...struck out a season-high 8 batters on July 26 vs. Vancouver (3.0,3,2,2,1,8)...averaged 9.78 strikeouts per 9.0 innings (46 SO, 42.1 IP)...received a 50-games suspension after testing positive for Amphetamine, which was a violation of the Minor League Drug Prevention and Treatment Program...2016: Appeared in 23 relief appearances combined between R AZL Mariners (6/22-23). A Clinton (6/24-8/8) and High-A Bakersfield (8/9-end of season)...combined to average 12.32 strikeouts per 9.0 innings...on the 7-day Disabled List, with right oblique muscle strain, May 31-June 23...appeared in 1 game on rehab assignment with the AZL Mariners on June 22 vs. AZL White Sox (2.0,0,0,0,0,4)...recorded the win and struck out a season-high 6 batters in 2.0 innings in Bakersfield debut on Aug. 10 at Visalia (2.0,1,0,0,0,6).

#### PLAYING RECORD

YEAR	CLUB	LG	W-L	ERA	G	GS	CG	SH0	SV	IP	Н	R	ER	HR	HB	BB	S0	WP	BK
2015	Everett	NWST	6-0	1.28	16	0	0	0	3	42.1	28	7	6	2	1	7	46	1	0
2016	Peoria	AZL	0-0	0.00	1	0	0	0	0	2.0	0	0	0	0	0	0	4	0	0
	Clinton	MID	1-0	0.49	12	0	0	0	1	18.1	10	1	1	0	0	2	23	1	0
	Bakersfield	CAL	2-2	6.43	10	0	0	0	0	14.0	19	10	10	4	0	2	20	2	0

**PIZZANO**, Dario

OF

**AGE:** 25, turns 26 on April 25 **BORN:** 4-25-91 in Boston, MA

BATS: Left THROWS: Right HEIGHT: 5-11 WEIGHT: 200

**RESIDENCE:** Saugus, MA

**ACQUIRED:** Mariners 15th round selection in the 2012 MLB First-Year Player Draft; signed by Mariners scout Brian Nichols.

Dario Pizzano...graduated from Malden Catholic (MA) High School in May, 2009... Catholic Conference Player of the Year...played three seasons at Columbia University, 2010-2012...named to All-lvy League first team all three seasons...named lvy League Player of the Year in 2012...2012: Began rookie campaign appearing in 53 games with Pulaski...won the Appalachian League batting title (.356), while also leading the league in on-base percentage (.442)...recorded a single in first career at-bat on June 23 at Princeton (2x3, R, BB)...hit safely in 40 of 52 games with an at-bat, including 18 multi-hit contests... hit safely in 24 of 26 games in August (.429/42x98, 18 R, 12 2B, 3B, HR, 18 RBI, 8 BB), including a 15-game hit streak from Aug. 1-15 (.450/27x60, 13 R, 9 2B, 9 RBI)...promoted to Everett on Aug. 25...participated in the Mariners Instructional League...2013: Appeared in 126 games with Clinton...finished 2nd in the Midwest League in doubles (40), while also ranking among the league leaders in average (4th/.311), extra-base hits (T4th/53) and on-base percentage (5th/.392)...led all Mariners farmhands with 40 doubles, while ranking T6th amongst all minor league players...40 doubles were the 3rd-most in Clinton franchise history (1. Tod Ronson, 44 in 1987, 2. Vinnie Catricala, 41 in 2010)...reached base safely via a hit or walk in 127 of 143 games, including 35 straight games from July 18-Aug. 26; 3rd-longest on-base streak in the Midwest League in 2013...recorded a career-high 19 games, Aug. 7-26 (.373/28x75, 14 R, 12 2B, 3B, HR, 11 RBI, 9 BB)...participated in the Mariners Instructional League...2014: Split season between High Desert (4/3-5/14) and Jackson (5/15-9/1)...hit grand slam home run and set season-high with 5 RBI on June 2 vs. Huntsville (1x2, 2 R, HR, RBI, BB)... 2015: Spent season with AA Jackson...hit safely in 43 of 58 games he has appeared with the Generals...recorded a career-high 25-game hitting streak, April 16-May 17...during the streak hit .396 (40x101) with 11 runs scored, 5 doubles, 3 triples, 1 home run, 14 RBI, 5 walks and 2 stolen bases; ranked as the 3rd-longest hitting streak in the minor leagues in 2015...went 3-for-4 with 2 runs scored, 1 double, 1 triple, 6 RBI and 1 walk on May 27 vs. Montgomery...set a career-high in RBI (previous: 5 RBI, 6/2/14 vs. Huntsville w/Jackson) and were the 2nd-most RBI by a Generals player in a single game this season, trailing only Jabari Blash's 7 RBI...named to the Southern League All-Star Team, but did not play due to injury...placed on the disabled list with a sprained right hand on June 25 for the remainder of the season...2016: Spent the majority of the season with AAA Tacoma (4/7-8/8), but also appeared in 22 games with AA Jackson (8/9end of season)...combined to hit .238 (76x320) with 29 runs scored, 14 doubles, 6 triples, 2 home runs, 37 RBI and 27 walks in 99 games... recorded a season-high 10 game hitting streak, April 29-May 19 (.394/13x33, 4 R, 2 2B, 3B, 4 RBI, 2 BB)...hit .313 (20x64) with 6 runs scored, 3 doubles, 2 triples, 10 RBI and 4 walks in 19 games in May.

### **PLAYING RECORD**

YEAR	CLUB	LG	AVG	G	AB	R	Н	TB	2B	3B	HR	RBI	SH	SF	HB	BB	S0	SB-CS	SLG	OBP	Ε
2012	Pulaski	APPY	.356	53	188	34	67	96	15	1	4	28	1	4	6	12	32	3-1	.294	.269	2
	Everett	NWST	.333	6	21	1	7	10	3	0	0	1	0	0	0	4	2	0-0	.476	.440	1
2013	Clinton	MID	.311	126	463	75	144	218	40	5	8	70	0	4	3	61	48	8-4	.471	.392	2
2014	High Dese	rt CAL	.275	35	138	33	38	67	16	2	3	21	0	1	0	23	16	0-0	.486	.377	0
	Jackson	SOU	.228	81	272	32	62	110	14	5	8	55	0	6	5	45	38	1-1	.404	.341	3
2015	Jackson	SOU	.308	58	221	26	68	101	13	4	4	33	0	1	2	19	20	2-0	.457	.366	0
2016	Jackson	SOU	.164	22	73	6	12	18	2	2	0	8	1	0	1	11	9	0-0	.247	.279	0
	Tacoma	PCL	.259	77	247	23	64	90	12	4	2	29	4	0	1	16	42	0-0	.364	.302	0

**POVSE. Max** 

RHP

Bio can be found in the invited players section of the media guide.

QUEVEDO, Yojhan

BORN: 11-6-93 in Santa Barbara, DR

AGE: 23, turns 24 on Nov. 6 **BATS:** Switch **THROWS:** Right **HEIGHT:** 6-1 **WEIGHT: 185** 

RESIDENCE: Santa Barbara, DR

ACQUIRED: Signed as a non-drafted free agent on January 24, 2011; signed by Mariners scout Emilio Carrasquel.

Yoihan Jose Quevedo...2011: Began pro career with the VSL Mariners...2012: Spent season with the VSL Mariners, batting .318 (35x110) with 4 doubles, 3 home runs and 15 RBI in 35 games...recorded season-high 4 hits on July 18 at VSL DET (4x6, 2 R, 2B, RBI)...2013: Appeared in 59 games with the VSL Mariners, batting .295 (62x210) with 48 runs scored, 18 extra-base hits and 48 RBI...drove in a season-high 5 runs on May 13 vs. VSL DET (2x4, R, 2B, HR, 5 RBI)...recorded season-high 9-game hitting streak with 6 multi-hit contests, May 13-23 (.421/16x38m 10 R, 4 2B, 3B, 2 HR, 14 RBI, 2 BB, SB)... hit .381 (32x84) with 8 extra-base hits and 46 RBI with RISP...participated in the Mariners Instructional League...2014: Spent season with the AZL Mariners, appearing in 33 games... drove in a season-high 4 runs on July 29 at AZL Rangers (1x4, 3B, 4 RBI)...2015: Appeared in 46 dames with Short-A Everett...recorded a season-high 4 RBI twice: July 19 at Hillsboro (1x3, 2B, 4 RBI, BB) and July 23 at Spokane (3x4, R, 2B, HR, 4 RBI)...2016: Appeared in 45 games with Short-A Everett...among qualifying catchers in the Northwest League, led the league in caught stealing percentage (13 CS, 21 SB, 38.2%).

### PLAYING RECORD

YEAR	CLUB	LG	AVG.	G	AB	R	Н	TB	2B	3B	HR	RBI	SH	SF	HB	BB	S0	SB-CS	SLG	0BP	Е
2011	Mariners	DSL	.205	19	44	8	9	9	0	0	0	4	1	0	0	7	8	0-0	.205	.314	3
2012	Mariners	DSL	.318	35	110	15	35	48	4	0	3	15	0	0	1	5	8	1-4	.436	.353	5
2013	Mariners	VSL	.295	59	210	48	62	87	14	1	3	48	0	3	3	20	16	10-2	.414	.360	2
2014	Peoria	AZL	.281	33	114	12	32	45	7	3	0	18	0	1	0	6	19	1-0	.395	.314	4
2015	Everett	NWST	.238	46	164	20	39	53	9	1	1	24	0	6	3	14	23	0-1	.323	.299	2
2016	Everett	NWST	.225	45	151	18	34	42	6	1	0	13	0	4	0	6	23	0-0	.278	.255	10

# **RAMSEY, James**

OF

AGE: 26, turns 27 on Dec. 12 BORN: 12-19-89 in Atlanta, GA

**BATS:** Left **THROWS:** Right **HEIGHT:** 6-0 WEIGHT: 200

**RESIDENCE:** Alpharetta, GA

ACQUIRED: Acquired by Seattle as outright trade to AAA Tacoma from AAA Oklahoma

City (Los Angeles-NL) on August 4, 2016.

James Brogran Ramsey...graduated from Wesleyan (GA) High School in 2008, earning varsity letters in football, basketball, tennis and baseball...led Wesleyan High School baseball team to the 6-AA Championship in 2007...graduated from Florida State University in 2012 with a degree in finance...three-time recipient of the Golden Torch Award for the highest GPA on the baseball team...two-time All-American (2011-12), earned All-ACC Academic Baseball Team honors in 2010-11 and three-time member of the ACC academic Honor Roll...named the 2012 ACC Player of the Year...finished his senior season as the American Baseball Coaches Association National Player of the Year and was a semifinalist for the Dick Howser Trophy and Golden Spikes Award...played in the College World Series twice during his collegiate career (2010 & 2012)...originally selected by the Minnesota Twins in the 22nd round of the 2011 June Draft, but did not sign...both parents are FSU alumni as his mom, Mary Beck, played tennis and his father, Craig, played baseball...Dad was captain of the 1980 College World Series team...2012: Selected by the St. Louis Cardinals in the 1st round (23rd overall) of the MLB First-Year Draft...2013: Saw time at three levels of the organization, beginning at Palm Beach (High-A) for a second year before a promotion to AA Springfield for most of the season...Promoted to Triple-A Memphis on 8/31 and played in one game...played for Salt River in the Arizona Fall League and was named a league Rising Star...named a St. Louis organizational All-Star by MILB.com...2014: Split season between AA Springfield and AAA Columbus...was a Texas League midseason All-Star...acquired by Cleveland from St. Louis in exchange for RHP Justin Masterson on July 30...at the time of the trade was 6th in the Texas League in home runs (13) despite missing three weeks (5/17-6/9) with an abdominal injury...started in the SiriusXM All-Star Futures Game for Team USA in Target Field...also named to the Texas League postseason All-Star team...went 5-for-5 w/2 2B, 1 HR, 4 RBI on 8/14 vs. Lehigh Valley...named 12th-best prospect in the Indians system entering 2015 (Baseball America)...2015: Finished 11th in the International League in walks (53)....2016: Began season...designated for by Cleveland on April 4...outright trade to AAA Oklahoma City on May 10 (LAD)...designated for assignment by Los Angeles

# RAMSEY (continued)

on May 28 and outrighted to Oklahoma City on June 4...acquired by Seattle in an outright trade to AAA Tacoma from AAA Oklahoma City (LAD)...combined to hit .265 (93x351) with 45 runs scored, 18 doubles, 4 triples, 9 home runs and 44 RBI in 110 games between Oklahoma City and Tacoma.

# **PLAYING RECORD**

YEAR	CLUB	LG	AVG.	G	AB	R	Н	TB	2B	3B	HR	RBI	SH	SF	HB	BB	S0	SB-CS	SLG	OBP	E
2012	Palm Beac	hFSL	.229	56	210	36	48	66	9	3	1	14	1	2	1	33	59	10-2	.333	.314	0
2013	Palm Beac	h FSL	.361	18	61	17	22	34	5	2	1	7	0	1	3	12	12	1-0	.481	.557	0
	Springfield	I TEX	.251	93	347	61	87	147	11	2	15	44	6	4	6	53	108	8-4	.356	.424	4
	Memphis	PCL	.000	1	3	0	0	0	0	0	0	0	0	0	0	0	1	0-0	.000	.000	0
2014	Springfield	I TEX	.300	67	243	47	73	128	14	1	13	36	1	1	5	31	66	4-2	.389	.527	0
	Columbus	INT	.284	28	109	17	31	51	9	1	3	16	1	2	2	13	34	1-0	.365	.468	0
2015	Columbus	INT	.243	126	440	46	107	168	21	2	12	42	5	2	3	53	128	3-4	.327	.382	1
2016	Okla City	PCL	.264	83	254	33	67	110	13	3	8	38	1	0	5	24	80	5-4	.339	.433	1
	Tacoma	PCL	.268	27	97	12	26	36	5	1	1	6	1	0	0	12	33	0-1	.349	.371	_1

RATLIFF, Lane LHP

AGE: 21, turns 22 on March 22 BORN: 3-22-95 in Hattiesburg, MS

BATS: Left THROWS: Left HEIGHT: 6-3 WEIGHT: 185

**RESIDENCE:** Purvis, MS

**ACQUIRED:** Mariners 6th round selection in the 2014 MLB First-Year Player Draft; signed by Mariners scout Ben Collman.

Christopher Lane Ratliff...graduated from Purvis (MS) High School in June, 2013... played 2013 season at Jones County (MS) Community College...2014: In first professional season appeared in 6 games combined between Pulaski and the AZL Mariners...on the disabled with a left elbow strain, June 30-Aug. 8...2015: Limited to only 9 starts with Short-A Everett due to injuries...on the disabled list with a left elbow strain, June 30-Aug. 8...2016: Made 21 relief appearances with Short-A Everett...among Northwest League relievers, ranked T1st in strikeouts per 9.0 innings (13.65)...averaged 13.65 strikeouts per 9.0 innings...struck out at least 1 batters in 18 of 21 appearances...struck out a seasonhigh 5 batters in 2.1 innings on June 26 vs. Boise (2.1,1,0,0,0,5).

#### **PLAYING RECORD**

YEAR	CLUB	LG	W-L	ERA	G	GS	CG	SH0	SV	IP	Н	R	ER	HR	HB	BB	S0	WP	BK	
2014	Pulaski	APPY	0-0	15.00	2	1	0	0	0	3.0	7	6	5	0	0	1	4	0	0	
	Peoria	AZL	0-1	0.00	4	0	0	0	1	5.1	2	1	0	0	2	3	6	1	0	
2015	Everett	NWST	1-4	7.06	9	9	0	0	0	29.1	27	23	23	6	4	16	23	4	0	
	Everett	NWST	2-1	6.23	21	0	0	0	1	30.1	36	25	21	1	4	13	46	2	1	

RENGIFO, Luis INF

AGE: 20 BORN: 2-26-97 in Naguanagua, VZ

BATS: Both THROWS: Right HEIGHT: 5-10 WEIGHT: 150

RESIDENCE: Carabobo, VZ

**ACQUIRED:** Signed as a non-drafted free agent on July 8, 2013; signed by Mariners scouts Tim Kissner, Emilio Carrasquel and Illich Salazar.

Luis Jose Rengifo...2014: Began professional career with the Mariners in the Venezuelan Summer League...season-high 8-game hitting streak, May 19-29 (.313/10x32, 7 R, 2B, HR, 7 RBI)...2015: Finished first season with the DSL Mariners-1 after spending the 2014 season with the VSL Mariners...finished 10th in the Dominican Summer League in average (.336)...recorded 24 multi-hit games, including a season-high 5 hits, Aug. 19 at DSL Astros Orange (5x5, 4 R, 2B, HR, RBI)...2016: Appeared in 34 games with Rookie AZL Mariners...ranked 3rd in the Arizona League with 22 stolen bases...recorded 4 multi-stolen base games, including a season-high 4 steals on July 25 vs. AZL Royals; 1 of 16 minor league players to record at least 4 stolen bases in a game, T2nd-most (Ricardo Cubillan, DSL Red Sox1 – 5).

YEAR	CLUB	LG	AVG.	G	AB	R	Н	TB	2B	3B	HR	RBI	SH	SF	HB	BB	S0	SB-CS	SLG	OBP	E
2014	Mariners	VSL	.198	64	227	39	45	63	11	2	1	20	6	1	5	39	45	11-5	.278	.327	12
2015	Mariners-2	DSL.	.336	60	217	49	73	101	10	6	2	35	7	3	5	22	22	19-8	.465	.405	8
2016	Peoria	AZL	.239	34	109	16	26	40	7	2	1	9	0	- 1	1	13	31	22-3	.367	.325	9

OF

RIDINGS, Steven RHP

AGE: 23 BORN: 2-28-94 in Virginia Beach, VA

BATS: Right THROWS: Right HEIGHT: 6-4 WEIGHT: 210

**RESIDENCE:** Harwood, MD

**ACQUIRED:** Mariners 29th round selection in the 2016 MLB First-Year Player Draft; signed by Mariners scout Ross Vecchio.

Steven Ridings...graduated from Annapolis Area (MD) Christian School in 2012... graduated from Messiah College in May, 2016...named MAC Commonwealth Pitcher of the Year in 2016...Academic All-MAC for baseball in 2016...three-time All-MAC Commonwealth...2016: Earned first career win in only appearance with AZL Mariners on Aug. 28 vs. AZL Rangers (1.0,0,0,0,0,2).

# **PLAYING RECORD**

YEAR	CLUB	LG	W-L	ERA	G	GS	CG	SH0	SV	IP	Н	R	ER	HR	HB	BB	S0	WP	BK
2016	Peoria	AZL	1-0	0.00	1	0	0	0	0	1.0	0	0	0	0	0	0	2	0	0

RIVERA, Jansiel

BORN: 8-28-98 in Beverly, MA

AGE: 18, turns 19 Aug. 28 BATS: Left

THROWS: Left HEIGHT: 6-1 WEIGHT: 205

RESIDENCE: Methune, MA

**ACQUIRED:** Mariners 22nd round selection in the 2016 MLB First-Year Player Draft; signed by Mariners scout Tim Kissner.

Jansiel Rivera...graduated from Methune (MA) High School in 2016...2016: Began professional career with the R AZL Mariners, appearing in 14 games before being transferred to the DSL Mariners on July 15...hit first career home run on July 18 at DSL Dodgers-1 (2x5, R, HR, 2 RBI).

#### **PLAYING RECORD**

YEAR	CLUB	LG	AVG.	G	AB	R	Н	TB	2B	3B	HR	RBI	SH	SF	HB	BB	S0	SB-CS	SLG	OBP	Ε
2016	Mariners	DSL	.198	32	96	12	19	29	1	3	1	12	2	0	3	20	27	4-4	.302	.347	1
	Peoria	AZL	.244	14	45	8	11	15	2	1	0	3	0	1	0	9	17	2-1	.333	.370	3

# RIVERA, Michael RHP

AGE: 19, turns 20 on June 19 BORN: 6-19-97 in Perth Amboy, NJ

BATS: Right THROWS: Right HEIGHT: 6-3 WEIGHT: 220

RESIDENCE: Trujillo Alto, Puerto Rico

**ACQUIRED:** Mariners 27th round selection in the 2015 MLB First-Year Player draft; signed by Mariners scout Noel Sevilla.

Michael Jesse Rivera...graduated from Colegio Hector Urdaneta in 2015...2015: Began first professional season with the AZL Mariners in the Arizona League...pitched for the Cangrejeros de Santurce in the Puerto Rican Winter League...2016: Combined to appear in 18 games with Short-A Everett (6/16-22) and R AZL Mariners (6/23-end of season)...did not allow an earned run in 11.1 innings with the AZL Mariners, July 21-Aug. 3, including tossing a 5.0 shutout innings on July 25 vs. AZL Royals (5.0,2,0,0,0,4).

#### **PLAYING RECORD**

YEAR	CLUB	LG	W-L	ERA	G	GS	CG	SH0	SV	IP	Н	R	ER	HR	HB	BB	S0	WP	BK
2015	Peoria	AZL	1-1	3.18	8	0	0	0	0	11.1	12	6	4	1	1	5	10	2	1
2016	Peoria	AZL	3-2	4.10	16	0	0	0	0	37.1	34	19	17	- 1	7	16	36	9	0
	Everett	NWST	0-0	1.50	2	0	Ω	Ω	Ω	6.0	4	1	1	Ω	1	3	2	0	Ω

RIZZO, Joe INF

AGE: 18, turns 19 March 31 BORN: 3-31-98 in Englewood, NJ

BATS: Left THROWS: Right HEIGHT: 5-11 WEIGHT: 195

RESIDENCE: Deerfield Beach, FL

**ACQUIRED:** Mariners 2nd round selection in the 2016 MLB First-Year Player Draft; signed by Mariners scout Ross Vecchio.

Joseph Rizzo...graduated from Oakton (VA) High School in 2016...committed to play baseball at the University of South Carolina, Columbia before being selected by the Mariners...was rated as the No. 40 prospect by Baseball America entering the 2016 MLB First-Year Player Draft...named the Virginia 6A Player of the Year and selected to play in Perfect Game All-American Class in 2016...2016: Appeared in 39 games with Rookie AZL Mariners in first professional season...among Arizona League leaders ranked 16th in average (.291) and 19th in on-base percentage (.353)...recorded 12 multi-hit contests.

# RIZZO (continued)

including 3 3-hit game and a season-high 4 hits on Aug. 27 at AZL Brewers (4x4, 3 RBI)... reached base safely in first 11 straight games, including hits in 10 games, June 20-July 4 (.348/16x46, 10 R, 2 2B, 3B, 2 HR, 8 RBI, 4 BB, SB)...recorded first career hit in the 6th inning, an inside-the-park home run, in his professional debut on June 20 at AZL Padres (1x5, R, HR, 3 RBI).

#### **PLAYING RECORD**

TB 2B 3B HR RBI SH SF BB S0 SB-CS YEAR CLUB LG AVG. G AB R HB SLG 0BP Ε .355 2016 Peoria AZI. .291 39 148 21 43 58 21 17 392

ROSA, Joseph INF

AGE: 19, turns 20 on March 6 BORN: 3-6-97 in Manhattan, NY

BATS: Switch THROWS: Right HEIGHT: 5-10 WEIGHT: 165

RESIDENCE: Santiago de los Cavalleros, Dominican Republic

**ACQUIRED:** Signed as a non-drafted free-agent on July 2, 2014; signed by Mariners scouts Eddy Toledo and Scott Hunter.

Joseph Frances Rosa...**2015**: Began professional career with the DSL Mariners-1 in the Dominican Summer League...among DSL leaders finished 2nd in runs scored (63), 7th in total plate appearances (314), 8th in at-bats (271), T8th in hits (84) and triples (7) and T13th in games (69)...season-high 11-game hitting streak, July 16-30 (.298/14x47, 14 R, 3 2B, 2 3B, 3 RBI, 5 BB, 4 SB)...**2016**: Appeared in 43 games with Rookie AZL Mariners... also appeared in 4 games with High-A Bakersfield, June 1-11...ranked among the Arizona League leaders in triples (T4th/5), average (T8th/.305), slugging percentage (9th/.455), stolen bases (T11th/12), OPS (12th/.800), hits (T18th/47), total bases (19th/70) and RBI (T19th/19)...combined to recorded 12 multi-hit contests between Bakersfield and AZL Mariners, including 3 3-hit games and a season-high 4 hits on July 15 vs. AZL Angels (4x5, 2 2B)...reached base safely in 20 of 21 games, including at least 1 hit in 18 games, July 23-Aug. 27 (.307/23x75, 12 R, 2 2B, 3B, 2 HR, 9 RBI, 5 BB, 8 SB)...drove in a season-high 4 runs with a grand slam home run on Aug. 13 at AZL Royals (2x3, R, HR, 4 RBI).

#### PLAYING RECORD

YEAR	CLUB	LG	AVG.	G	AB	R	Н	TB	2B	3B	HR	RBI	SH	SF	HB	BB	S0	SB-CS	SLG	OBP	E
2015	Mariners-1	DSL	.310	69	271	63	84	108	10	7	0	20	4	2	8	29	36	21-9	.399	.390	17
2016	Peoria	AZL	.305	43	154	17	47	70	7	5	2	23	1	4	1	9	26	12-7	.455	.345	11
	Bakersfield	CAL	.308	4	13	2	4	4	0	0	0	1	0	0	1	0	5	0-1	.308	.357	0

ROSARIO, Ronald

OF

AGE: 20
BORN: 2-8-97 in Sabana Grande de Palenque, DR
BATS: Left
THROWS: Left
HEIGHT: 6-2
WEIGHT: 165

RESIDENCE: Juan Baron, DR

**ACQUIRED:** Signed as a non-drafted free agent on July 2, 2013; signed by Mariners scout Tim Kissner and Eddy Toledo.

Ronald Rosario...2014: Began professional career with the Mariners in the Dominican Summer League, appearing in 29 games...2015: Spent season with the Mariners-2...2016: Appeared in 52 games with the Rookie DSL Mariners...recorded 11 multi-hit games, including 2 season-high 4-hit games: July 7 vs. DSL Cubs2 (4x5, 2 R, 2 2B) and July 18 at DSL Dodgers1 (4x5, R, 2B, 2 RBI)...hit safely in a season-high 8 consecutive games, July 5-18 (.500/18x36, 8 R, 3 2B, 7 RBI, 2 BB, 2 SB)...hit .391 (27x69) with 10 runs scored, 5 doubles, 1 triples, 13 RBI, 3 and 3 stolen bases in 19 games in July...hit .344 (21x61) with 3 doubles, 3 triples, 1 home run, 31 RBI and 3 walked with RISP, including batting .320 (8x25) with 1 double, 2 triples, 1 home run, 10 RBI and 2 walks with RISP and 2 outs.

YEAR	CLUB	LG	AVG.	G	AB	R	Н	TB	2B	3B	HR	RBI	SH	SF	НВ	BB	S0	SB-CS	SLG	OBP	E
2014	Mariners	DSL	.198	29	96	12	19	22	1	1	0	9	1	1	0	12	39	4-1	.229	.284	1
2015	Mariners-2	DSL	.208	53	168	13	35	45	8	1	0	16	0	0	- 1	16	34	2-8	.268	.281	3
2016	Mariners	DSL	.292	52	171	29	50	74	13	4	1	31	4	2	0	13	33	6-4	.433	.335	0

SANDOVAL, Jose

BORN: 10-23-96 in La Guaira, Venezuela

AGE: 20, turns 21 on Oct. 23

**BATS:** Right

**THROWS:** Right

**HEIGHT:** 6-2 **WEIGHT: 195** 

RESIDENCE: La Guaira, Venezuela

ACQUIRED: Signed as a non-drafted free agent on April 18, 2013; signed by Mariners scouts Emilio Carrasquel and Ubaldo Heredia.

Jose Gregorio Sandoval...2014: Began professional career with the Mariners in the Venezuelan Summer League...hit first career home run on May 16 at VSL Rays (1x1,R, HR, RBI)...2015: Appeared in 64 games with the Mariners-1 in the Dominican Summer League...2016: Appeared in 43 games with the DSL Mariners...hit safely in 10 of 12 games, June 13-28 (.429/18x42, 9 R, 3 2B, 3B, HR, 8 RBI, 3 HBP, 2 BB, 2 SB).

### **PLAYING RECORD**

YEAR	CLUB	LG	AVG.	G	AB	R	Н	TB	2B	3B	HR	RBI	SH	SF	HB	BB	S0	SB-CS	SLG	OBP	E
2014	Mariners	VSL	.235	51	166	20	39	48	4	1	1	21	1	2	0	6	44	3-3	.289	.259	7
2015	Mariners-1	DSL	.219	64	251	27	55	71	8	1	2	24	1	0	5	10	67	5-7	.283	.263	1
2016	Mariners	DSL	.264	43	125	23	33	46	3	2	2	17	1	3	5	5	35	8-1	.368	.316	1

# SANTIAGO, Jose

RHP

AGE: 22, turns 23 on March 1 BORN: 3-1-94 in Santo Domingo Norte, DR

**BATS:** Right **THROWS:** Right **HEIGHT:** 6-1 **WEIGHT: 190** 

RESIDENCE: Santo Domingo Norte, DR

ACQUIRED: Signed as a non-drafted free agent on February 18, 2013; signed by Mariners scouts Tim Kissner and Eddy Toledo.

Jose Luis Santiago...2013: Began pro career with the Mariners in the Dominican Summer League...2014: Began season with the DSL Mariners...made 6 starts before being promoted to the AZL Mariners on July 7...finished tied for the team lead in wins (5)...recorded wins in 5 of 6 relief appearances from July 19-Aug. 20 (5-0, 1.93 ERA)...struck out a seasonhigh 10 batters in 5.0 innings on Aug. 25 at AZL Reds (5.0,6,3,1,2,10,2WP)...ranked 6th in the Arizona League in ERA and 2nd in opponents batting average (.190)...2015: Spent season with Short-A Everett, appearing in 13 games, 11 starts...struck out a season-high 7 batters in 5.0 innings on July 10 at Boise (5.0,4,3,3,1,7,HR,2WP)...**2016:** Spent season on the restricted list...received a 76-game suspension without pay after testing positive for Stanozolol, a performance-enhancing substance in violation of the Program on May 20.

### **PLAYING RECORD**

YEAR	CLUB	LG	W-L	ERA	G	GS	CG	SHO	SV	IP	Н	R	ER	HR	HB	BB	S0	WP	BK	
2013	Mariners	DSL	0-3	4.30	14	14	0	0	0	52.1	50	33	25	0	5	34	44	6	1	
2014	Mariners	DSL	2-2	3.51	6	6	0	0	0	25.2	19	13	10	0	2	13	31	4	0	
	Peoria	AZL	5-1	2.80	9	8	0	0	0	45.0	31	18	14	1	3	20	45	6	0	
2015	Everett	NWST	2-3	5.74	13	11	0	0	0	47.0	51	34	30	9	2	28	44	10	3	
2016					SI	<b>JSPEN</b>	IED -	DID NO	T PIT	CH										

### SANTOS. Daniel

**AGE:** 18 BORN: 1-25-99 in Broward County, FL

**BATS:** Right THROWS: Right **HEIGHT:** 6-2 **WEIGHT: 185** 

**RESIDENCE:** Villa Duarte. DR

ACQUIRED: Signed as a non-drafted free agent on July 2, 2015; signed by Mariners scouts Eddy Toledo and Scott Hunter.

Daniel Santos...2016: Began professional career with the Mariners in the Dominican Summer League, appearing in 27 games.

### **PLAYING RECORD**

YEAR CLUB LG H TB 2B 3B HR RBI SH SLG OBP 2016 Mariners DSL .167 27 78 9 13 14 0 0 7 12 3-0 .179 .286

### 1-0 GAMES

The Mariners have been involved in 106 games decided by a 1-0 score...Seattle is 49-51 in those games...the Mariners played two 1-0 game (2-0 record) last season, after playing 6 in 2015 (1-5 record)...last Mariners last 1-0 win came July 16, 2016 vs. Houston.

#### **DOUBLEHEADERS**

Mariners have played in 72 doubleheaders in club history, last playing a straight DH in Oakland on May 7, 2014...Seattle has swept 12 doubleheaders (last: Aug. 28, 2004 vs. KC), been swept 17 times (last: July 24, 2007 at TEX) and split 42 doubleheaders.

SCHIRALDI, Lukas RHP

**AGE:** 24, turns 25 on July, 25 **BORN:** 7-25-93, in Austin, TX

BATS: Right THROWS: Right HEIGHT: 6-6 WEIGHT: 210

**RESIDENCE:** Austin, TX

ACQUIRED: Mariners 15th round selection in the 2014 MLB First-Year Player Draft;

signed by Mariners scout Ben Collman.

Lukas O'Neal Schiraldi...graduated from St. Michaels Academy in Austin, TX in 2011... named to the All-State team as a pitcher his senior season...also played football and basketball...spent the 2012-13 seasons as Navarro College...attended the University of Texas at Austin in 2014...2014: Began professional career with Everett, making 8 starts... recorded first career win and set a season-high with 6 strikeouts on July 29 vs. Tri-City (5.0,3,0,0,1,6)...2015: Spend season with A Clinton...named to the Midwest League Western Division All-Star team...went 4-4 with a 4.54 ERA (34 ER, 67.1 IP) in 13 starts prior to the All-Star break, but 0-9 with a 5.92 ERA (39 ER, 59.1 IP) in 13 starts following the All-Star break...2016: Went 6-7 with a 3.84 ERA (41 ER, 96.0 IP) in 35 games, 14 starts combined between A Clinton (4/7-5/23 and 6/30-end of season and High-A Bakersfield (5/24-6/29)...combined to limit opponents to a .226 (81x358) average, while walking 73 and striking out 125...struck out a season-high 8 batters twice: May 3 vs. Fort Wayne w/Clinton (6.2,5,4,4,2,8,HR,HB) and May 24 vs. Rancho Cucamonga w/Bakersfield (5.0,5,4,4,5,8)... went 2-1 with a 0.71 ERA (2 ER, 25.1 IP) in 17 relief appearances with Clinton, July 9-Sept. 5; during this stretch limited opponents to a .167 (15x90) average, while walking 11 and striking out 48...tossed a season-high 14.1 consecutive scoreless innings over 10 relief appearances, Aug. 6-Sept. 5 (9 H, 6 BB, 2 HBP, 28 K).

# **PLAYING RECORD**

YEAR	CLUB	LG	W-L	ERA	G	GS	CG	SH0	SV	IP	Н	R	ER	HR	HB	BB	S0	WP	BK
2014	Everett	NWST	1-2	5.18	8	8	0	0	0	24.1	25	15	14	3	1	10	29	9	0
2015	Clinton	MID	4-13	5.19	26	26	2	0	0	126.2	117	83	73	5	12	71	99	25	2
2016	Clinton	MID	6-4	2.68	28	9	0	0	2	74.0	52	27	22	1	5	49	98	22	1
	Rakersfield	CAL	0-3	7 77	7	5	Λ	Λ	Λ	22 N	29	19	19	Ω	3	24	27	q	Λ

**SEAGER**, Justin

INF

AGE: 24, turns 25 on May 15 BORN: 5-15-92 in Charlotte, NC

BATS: Right THROWS: Right HEIGHT: 6-4 WEIGHT: 195

**RESIDENCE:** Kannapolis, NC

**ACQUIRED:** Mariners 12th round selection in the 2013 MLB First-Year Player Draft; signed by Mariners scout Devitt Moore.

Justin Ryan Seager...graduated from Northwest Cabarrus (NC) High School in 2010... attended University of North Carolina. Charlotte from 2010-2013...named Atlantic 10 Conference Co-Player of the Year, First-Team All-Conference, NCCSIA All-State First Team in 2013...older brother Kyle is the Mariners third baseman, while young brother Corey plays for the Los Angeles Dodgers...2013; Began pro career with Everett, finishing tied for the team lead with 36 RBI...singled in first professional at-bat on June 21 vs. Hillsboro (2x4)...set season highs in hits and RBI on Aug. 12 at Salem-Keizer (4x5, R, 2B, 4 RBI)... participated in the Mariners Instructional League...2014: Appeared in 110 games with Clinton...season-high 4 hits on May 7 at Burlington (4x7, 3 R, 3B, 2 RBI)...recorded 2 hitting streak of at least 11 games: May 30-June 13 (13 G, .367/18x49, 9 R, 3 2B, HR, 7 RBI, 3 BB) and July 28-Aug. 7 (11 G, .370/17x46, 7 R, 3B, HR, 9 RBI, 4 BB, SB)...drove in a seasonhigh 4 runs on Aug. 6 vs. Beloit (2x4, 2 R, 3B, HR, 4 RBI)...2015: Spent season with A Bakersfield in the California League, appearing in 83 games...2016: Spent a majority of the season with A Bakersfield, but also appeared in 2 games with AA Jackson (April 14-25)... recorded first career multi-home run game and drove in a career-high 7 runs on Aug. 13 vs. Lake Elsinore (3x6, 3 R, 2 HR, 7 RBI)...hit 4 of his 13 home runs on the season-during a 3-game stretch, Aug. 13-15 (.429/6x14, 6 R, 2B, 4 HR, 9 RBI).

#### **PLAYING RECORD**

YEAR	CLUB	LG	AVG	G	AB	R	Н	TB	2B	3B	HR	RBI	SH	SF	HB	BB	S0	SB-CS	SLG	OBP	Е
2013	Everett	NWST	.267	61	240	29	64	86	13	0	3	30	0	2	7	14	62	1-1	.358	.323	9
2014	Clinton	MID	.240	110	383	41	92	116	11	2	3	37	3	4	11	35	101	2-3	.303	.319	20
2015	Bakersfield	CAL	.191	83	278	20	53	78	17	1	2	22	1	2	10	24	88	2-0	.281	.277	7
2016	Bakersfield	CAL	.222	80	275	56	61	110	8	1	13	49	4	0	9	38	77	0-0	.400	.331	8
	Jackson	SOU	.000	2	6	0	0	0	0	0	0	0	0	0	0	0	3	0-0	.000	.000	1

 YEAR CLUB
 LG
 W-L
 ERA
 G
 GS
 CG
 SHO
 SV
 IP
 H
 R
 ER
 HR
 HB
 BB
 SO
 WP
 BK

 2016
 Bakersfield
 CAL
 0-1
 13.50
 1
 0
 0
 0
 0.2
 2
 1
 1
 0
 0
 0
 0

SHANK, Zach

**AGE: 26 BORN:** 1-6-91 in York, PA **BATS:** Right THROWS: Right **HEIGHT:** 6-1 WEIGHT: 180

**RESIDENCE:** Lititz, PA

ACQUIRED: Mariners 28th round selection in the 2013 MLB First-Year Player Draft: signed by Mariners scout Brian Nichols.

Zachary Jay Shank...graduated from Warwick (PA) High School in 2009...graduated from Marist College in 2013...named First Team All-MAAC in 2013...2013: Began pro career with Pulaski...also appeared in 8 games with Clinton, Aug. 23-Sept. 2...2014: Began season with Clinton...season-high 4 hits on May 3 at Wisconsin (4x5, 4 R, 2 RBI, BB)...seasonhigh 12-game hit streak, May 25-June 6 (.417/20x48, 9 R, 6 2B, 2 HR, 6 RBI, 5 BB, SB)... promoted to High Desert on July 1, appearing in 55 games to close out the season...2015: Spent majority of season with AA Jackson (4/20-6/16 & 7/29-end of season), but also appeared in 33 games with AAA Tacoma (6/17-7/28)...on the disabled list with left ankle sprain from May 24-June 12...recorded a season-high 4 hits with Jackson on Aug. 27 at Montgomery (4x6, R. 2B, 2 RBI)...2016: Spent the majority of the season with AAA Tacoma. but also appeared in 39 games with AA Jackson (4/7-5/21& 6/12-20)...received the Alvin Davis "Mr. Mariner" Award for his exemplary play and leadership skills both on and off the field this season...recorded 32 multi-hit games, including 2 season-high 4-hit games: June 6 at Las Vegas (4x5, R, 2B, 2 RBI, SB) and Aug. 3 at El Paso w/Tacoma (4x5, R, 2B, RBI)... made his AAA debut with Tacoma on May 22 vs. Iowa (0x1 as PH)...recorded his first career multi-home run game on June 5 at Las Vegas (3x4, 3 R, 2 HR, 2 RBI).

### PLAYING RECORD

YEAR	CLUB	LG	AVG	G	AB	R	Н	TB	2B	3B	HR	RBI	SH	SF	HB	BB	S0	SB-CS	SLG	0BP	Е
2013	Pulaski	APPY	.230	52	183	30	42	66	11	5	1	19	4	2	5	21	22	9-0	.361	.322	5
	Clinton	MID	.286	8	21	4	6	9	0	0	1	4	0	1	2	1	3	1-0	.429	.360	2
2014	Clinton	MID	.302	69	235	49	71	108	17	1	6	30	4	2	9	21	39	7-3	.460	.378	6
	High Dese	rt CAL	.260	55	227	35	59	90	9	5	4	26	5	2	4	10	42	3-2	.396	.300	13
2015	Jackson	SOU	.249	60	197	23	49	68	7	6	0	10	2	1	8	19	50	5-1	.345	.338	2
	Tacoma	PCL	.252	33	111	13	28	40	5	2	1	8	2	1	0	7	11	1-0	.360	.294	4
2016	Jackson	SOU	.286	39	133	20	38	45	3	2	0	17	3	0	0	12	35	0-1	.338	.362	
	Tacoma	PCL	.292	81	281	41	82	111	16	2	3	22	2	3	3	23	55	1-5	.395	.350	7
YEAR	CLUB	LG	ì	W-	L E	RA	G	GS	CG	SH0	SI	1	IP	Н	R	ER	HR	HB BB	S0	WP	BK

INF SMITH, Tyler

0 4.0

n

Bio can be found in the invited players section of the media guide.

STRAIN, Joey RHP

**AGE:** 23 BORN: 1-17-94 in Annapolis, MD

2014 High Desert

**BATS:** Right **THROWS:** Right **HEIGHT:** 6-2 WEIGHT: 210

**RESIDENCE:** Prince Frederick, MD

**ACQUIRED:** Mariners 22nd round selection in the 2015 MLB First-Year Player draft; signed by Mariners scout Joe Barbera.

Joseph Ronald Strain...graduated Huntingtown (MD) High School in 2011...played 3 seasons at Winthrop (SC) University, 2012-15...2015: Began professional career with the AZL Mariners in the Arizona League...made 5 relief appearances with the ALZ Mariners before being promoted to Short-A Everett on July 12...recorded first career win on Aug. 19 vs. Spokane (0.2,1,0,0,1,0,HB)...2016: Spent season with A Clinton, appearing in 43 games, 1 starts...among Midwest League relievers ranked 1st in fewest walks per 9.0 innings (0.67), 2nd in fewest baserunners per 9.0 innings (9.62), T5th in appearances (43), T7th in save opportunities (13) and T10th in saves (9)...led all LumberKings relievers with 7 wins...did not allow a run 13.1 innings in relief over 6 games, May 19-June 5 (.217/10x46, 1 BB, 11 K)...struck out a season-high 5 batters in 2.0 innings on June 2 vs. Quad Cities (2.0,1,0,0,0,5)...went 4-1 with 2 saves and a 1.00 ERA (3 ER, 27.0 IP) over final 16 games/1 start, July 17-Sept. 5 (.194/19x98, 3 BB, 17 K).

YEAR	CLUB	LG	W-L	ERA	G	GS	CG	SHO	SV	IP	H	R	ER	HR	НВ	BB	SO	WP	BK
2015	Peoria	AZL	0-0	1.59	5	0	0	0	1	5.2	6	1	1	0	0	1	8	0	0
	Everett	NWST	1-0	3.42	14	0	0	0	2	23.2	30	12	9	1	1	3	24	1	0
2016	Clinton	MID	7-3	2.56	43	1	0	0	9	70.1	68	23	20	1	0	6	54	3	1

SUAREZ, Michael LHP

AGE: 21, turns 22 on March 21

BORN: 3-21-95 in San Felipe, VZ

THROWS: Left

HEIGHT: 6-2

WEIGHT: 180

**RESIDENCE:** Urachiche, VZ

**ACQUIRED:** Signed as a non-drafted free agent on April 26, 2013; signed by Mariners scouts Emilio Carrasquel and Ubaldo Heredia.

Michael Enrique Suarez...2013: Began pro career with the Mariners in the Venezuelan Summer League...2014: Appeared in 13 games (9 GS) with the VSL Mariners...struck out a season-high 8 batters on July 5 at VSL Rays (4.0,3,3,1,8,2WP)...finished 2nd in the league in strikeouts and opponents batting average, T2nd in wins and 6th in ERA...2015: Spent season with the DSL Mariners-1...finished 6th in the DSL with 76 strikeouts... averaged 11.40 strikeouts per 9.0 innings (76 SO, 60.0 IP)...struck out a season-high 10 batters on July 16 vs. DSL Dodgers (6.0,4,0,0,0,10)...2016: Split season between Rookie DSL Mariners (6/4-7/22) and Rookie AZL Mariners (7/23-8/25)...recorded 9 combined quality starts...struck out a season-high 9 strikeouts twice: June 28 vs. DSL D'Backs (6.0,7,3,3,2,9,HR) and July 15 at DSL D'Backs (7.0,2,0,0,1,9).

### **PLAYING RECORD**

YEAR	CLUB	LG	W-L	ERA	G	GS	CG	SHO	SV	IP	Н	R	ER	HR	HB	BB	S0	WP	BK
2013	Mariners	VSL	0-0	5.02	15	3	0	0	0	28.2	36	17	16	0	1	10	23	5	0
2014	Mariners	VSL	6-0	1.72	13	9	0	0	0	57.2	41	18	11	1	1	16	60	10	3
2015	Mariners-1	DSL	4-6	4.50	16	9	0	0	3	60.0	71	39	30	0	2	16	76	14	3
2016	Mariners	DSL	1-2	2.15	8	8	0	0	0	46.0	36	11	11	1	3	7	50	5	0
	Peoria	AZL	4-0	3.22	7	5	0	0	1	36.1	42	17	13	2	0	9	35	1	0

SURREY, Elliot LHP

AGE: 23 BORN: 2-22-94 in La Crescenta, CA

BATS: Left THROWS: Left HEIGHT: 6-0 WEIGHT: 190

RESIDENCE: Van Nuys, CA

**ACQUIRED:** Mariners 26th round selection in the 2016 MLB First-Year Player Draft; signed by Mariners scout Gary Patchett.

Elliot Surrey...graduated from Crescenta Valley (CA) High School in 2012...named the Pacific League's Most Valuable Player in 2012...graduated from University of California, Irvine in 2016...2016: Began professional season with Short-A Everett...among Northwest League relievers, ranked 5th in strikeouts per 9.0 innings (10.23)...also ranked among the league's pitching leaders holds (T8th/4) and games (T10th/22)...named Northwest League Pitcher of the Week, June 28-July 3 (3 G, 0-0, 1 SV, 0.00 ERA, 6.0 IP, 1 H, 0 BB, 6 K)... opened the season tossing 14.0 scoreless innings over 8 games (7 H, 0 R, 2 BB, 16 K)... earned first career win on July 9 vs. Spokane (2.0,3,0,0,0,4,HB)...averaged 10.23 strikeouts per 9.0 innings.

#### PLAYING RECORD

YEAR	CLUB	LG	W-L	ERA	G	GS	CG	SH0	SV	IP	Н	R	ER	HR	HB	BB	S0	WP	BK
2016	Everett	NWST	1-2	3.69	22	0	0	0	2	31.2	31	16	13	2	3	9	36	6	1

TAGO, Peter RHP

Bio can be found in the invited players section of the media guide.

TAVERAS, Andy RHP

AGE: 20, turns 21 on April 30 BORN: 4-30-96 in Santiago, DR

BATS: Right THROWS: Right HEIGHT: 6-2 WEIGHT: 200

**RESIDENCE:** Santiago, DR

**ACQUIRED:** Signed by the Mariners as a non-drafted free agent on July 2, 2015; signed by Mariners scouts Eddy Toledo and Kelvin Dominguez.

Andy Alexander Taveras...2015: Began professional career with the Mariners-2 in the Dominican Summer League, appearing in 4 games in relief...2016: Made 15 relief appearances with the DSL Mariners.

YEAR	CLUB	LG	W-L	ERA	G	GS	CG	SH0	SV	IP	Н	R	ER	HR	HB	BB	S0	WP	BK
2015	Mariners-2	DSL	0-0	4.91	4	0	0	0	0	7.1	10	7	4	0	1	3	6	5	1
2016	Mariners	DSL	1-3	6.98	15	0	0	0	0	19.1	18	19	15	2	4	14	12	5	0

TAYLOR, Chuck
AGE: 25, turns 26 on April 25
BORN: 9-21-93 in Corpus Christi, TX

BATS: Left THROWS: Right HEIGHT: 5-11 WEIGHT: 200

**RESIDENCE:** Arlington, TX

**ACQUIRED:** Selected by Seattle from Arizona in Triple-A Phase of Rule 5 Draft on December 8, 2016.

Charles Demetrius Taylor...graduated from Mansfield Timberview (TX) High School in 2012...originally selected by the Arizona Diamondback in the 4th round of the 2012 MLB First-Year Player...2012: Began professional career with the AZL Diamondbacks, appearing in 52 games...recorded a season-high 5 hits on June 24 at AZL Brewers (5x6, 3 R, 2B, 2 RBI, HBP, SB)...2013: Appeared in 60 games with Short-A Missoula...hit first career home run on June 30 vs. Helena (2x4, 2 R, 2B, HR, 2 RBI)...hit safely in 20 of last 24 game, Aug. 8-Sept, 7 (.301/31x103, 18 R, 5 2B, 3B, HR, 11 RBI, 2 HBP, 10 BB, 2 SB)...2014: Spent season with Single-A South Bend...recorded a season-high 13-game hitting streak, May 12-30 (.396/21x53, 7 R, 3 2B, HR, 5 RBI, HBP, 3 BB, 3 SB)...recorded 29 multi-hit contests, including 2 season-high 4-hit games (July 30 vs. Bowling Green and Aug. 3 at Dayton)...2015: Split season between Single-A Kane County (4/6-15 & 6/4-8/23) and High-A Visalia (4/16-6/3 & 8/24-end of season)...hit safely in a season-high 11 consecutive games with Kane County, June 29-July 10 (.404/19x47, 10 R, 3 2B, 7 RBI, HBP, 3 BB, 2 SB)...promoted to High-A Visalia on Aug. 24...2016: Began season with High-A Visalia, April 6-July 3...on the disabled list with a dislocated right shoulder, April 11-May 17... promoted to Double-A Mobile on July 4, appearing in 41 games.

### **PLAYING RECORD**

YEAR	CLUB	LG	AVG	G	AB	R	Н	TB	2B	3B	HR	RBI	SH	SF	HB	BB	S0	SB-CS	SLG	0BP	E
2012	AZL D'Ba	cks ARIZ	.234	52	205	41	48	59	7	2	0	16	4	1	3	20	55	16-7	.288	.310	3
2013	Missoula	PI0	.291	60	220	38	64	91	12	3	3	25	0	2	7	28	47	3-5	.414	.385	2
2014	South Ber	nd MID	.285	109	400	60	114	148	17	4	3	50	- 1	6	5	60	74	11-6	.370	.380	3
2015	Kane Cou	nty MID	.280	73	289	39	81	92	7	2	0	24	3	4	7	28	48	8-3	.318	.354	1
	Visalia	CAL	.235	48	179	22	42	61	7	3	2	9	0	1	2	22	45	4-7	.341	.324	0
2016	Visalia	CAL	.273	42	154	27	42	64	5	4	3	19	1	2	1	26	39	1-3	.416	.377	0
	Mobile	SOU	.238	41	84	11	20	29	6	0	1	11	0	1	3	6	15	1-0	.345	.309	0

TAYLOR, Logan

INF

**AGE:** 23, turns 24 on Sept. 23 **BORN:** 9-22-93 in Houston, TX

BATS: Right THROWS: Right HEIGHT: 6-1 WEIGHT: 200

**RESIDENCE:** Deer Park. TX

**ACQUIRED:** Selected by the Mariners in the 12th round in the 2015 MLB First-Year Player Draft; signed by Mariners scout Ben Collman.

Logan Wayne Taylor...graduated from Deer Park (TX) High School in 2012...played 3 season at Texas A&M University, 2013-15...2015: Began his professional career with the Short-A Everett AquaSox...named to the Northwest League All-Star team as the starting left fielder (0x4, BB)...finished among the Northwest League leaders in RBI (T5th, 42), HBP (T9th, 7), at-bats (10th, 249), average (T14th, 267) and triples (T14th, 2)...reached base safely in 20 consecutive games, July 4-28 (.333/25x75, 13 R, 6 2B, 2 HR, 20 RBI, 4 HBP, 10 BB, 6 SB)...2016: Spent season with A Clinton, appearing in 118 games...among Midwest League leaders ranked T4th in RBI (75) and T6th in walks (60)...recorded 27 multi-hit games, including 2 season-high 4 hits: Aug. 15 vs. Quad Cities (4x4, R, 2 2B, 2 RBI) and Aug. 23 at Beloit (4x5, R, 2B, RBI)...named to the Midwest League All-Star team (1x2)...hit safely in 17 of final 21 games with 6 multi-hit contests, Aug. 15-Sept. 5 (.371/26x70, 13, R, 6 2B, 3B, 3 HR, 14 RBI, 13 BB, SB).

#### PLAYING RECORD

YEAR	CLUB	LG	AVG.	G	AB	R	Н	TB	2B	3B	HR	RBI	SH	SF	HB	BB	S0	SB-CS	SLG	OBP	Е
2015	Everett	NWST	.267	60	217	33	58	85	11	2	4	42	3	4	7	23	52	10-2	.392	.351	8
2016	Clinton	MID	.268	118	406	59	109	166	23	2	10	75	8	5	8	60	118	5-8	.409	.367	17

THEN, Juan RHP

AGE: 17

BORN: 2-7-00 in San Francisco De Macoris, DR

BATS: Right

THROWS: Right

HEIGHT: 6-1

WEIGHT: 155

RESIDENCE: Pimentel, San Francisco De Macoris, DR

**ACQUIRED:** Signed as a minor league free agent on July 2, 2016; signed by Mariners scout Eddy Toledo.

Juan Manuel Then...is under contract for the 2017 season.

THONVOLD, Lance

AGE: 23, turns 24 on July 8 BORN: 7-8-93 in Scottsdale, AZ

**BATS:** Right **THROWS:** Right **HEIGHT:** 6-4 WEIGHT: 245

**RESIDENCE:** Eden Prairie, MN

ACQUIRED: Mariners 24th round selection in the 2015 MLB First-Year Player draft; signed by Mariners scout Tony Russo.

Lance Lee Thonvold...graduated Socastee (SC) High School in 2015...2015: Began professional career with Short-A Everett in the Northwest League...picked up first career win on July 24 vs. Spokane (2.0,0,0,0,1,4)...2016: Missed entire season having UCL surgery (Tommy John) on right elbow on June 9, 2016; surgery performed by Dr. Khalfayan.

### PLAYING RECORD

YEAR	CLUB	LG	W-L	ERA	G	GS	CG	SH0	SV	IP	Н	R	ER	HR	HB	BB	S0	WP	BK
2015	Everett	NWST	1-1	3.12	17	0	0	0	2	26.0	26	11	9	2	0	6	29	2	1
2016						II.	JURE	D - DI	D NOT	PITCH									

### THURMAN, Nick

AGE: 23, turns 24 on Sept. 9 BORN: 9-9-93 in Springfield, MI BATS: Left

**THROWS:** Right **HEIGHT:** 6-2 **WEIGHT: 215** 

**RESIDENCE:** Madisonville. LA

ACQUIRED: Signed as a minor league free agent on June 17, 2016; signed by Mariners scout Taylor Terrasas.

Nickolas Lvn Thurman...graduated from Belle Chasse (LA) High School in 2012... named to the First Team All-State, First Team-All Metro and First Team All-District in 2011... graduated from the University of Louisiana, Lafayette in May, 2016...2016: Appeared in 44 games with Short-A Everett in first professional season...reached base safely in 13 straight games, including at least 1 hit in 12 games, July 16-Aug. 5 (.320/16x50, 8 R, 3 2B, 2 HR, 8 RBI, HBP, 3 BB).

#### PLAYING RECORD

YEAR CLUB AVG. R н TB 2B 3B HR RBI SH BB S0 SB-CS SLG OBP Е LG G AB SF HB 2016 Everett 44 146 21 .355 0

# TORRES, Andres

RHP

AGE: 21, turns 22 on Oct. 31 BORN: 10-31-95, in Departamento Libertador, VZ **BATS:** Right **THROWS:** Right **HEIGHT:** 6-2 **WEIGHT: 175** 

RESIDENCE: Guatire, Miranda, Venezuela

ACQUIRED: Signed as a non-drafted free-agent on April 25, 2014; signed by Mariners scouts Emilio Carrasquel and Ubaldo Heredia.

Andres Elias Torres...2014: Began professional career with the Mariners in the Venezuelan Summer League...recorded first career win on June 22 vs. VSL Tigers (4.0,2,0,0,1,4)...went 2-0 with a 0.65 ERA (2 ER, 27.2 IP) over final 5 games (4 GS), July 4-Aug. 1...2015: Made 12 relief appearances with the AZL Mariners in the Arizona League...2016: Made 14 starts with the Rookie DSL Mariners...limited opponents to a .191 (53x278) average, while walking 14 and striking out 55...ranked among DSL leaders in wins (1st/10), innings pitched (4th/78.1), games started (T4th/14), ERA (5th/1.26), WHIP (T6th, 0.86), total batters faced (10th/302) and opponent batting averge (14th/.191)...also among DSL starters ranked 5th in opponent average (.191)...allowed 3 earned runs or less in all 14 starting, including 11 starts allowing 1 earned run or less...went 6-2 with a 0.70 ERA (4 ER, 51.1 IP) in final 9 starts, July 6-Aug. 23.

#### PLAYING RECORD

YEAR	CLUB	LG	W-L	ERA	G	GS	CG	SH0	SV	IP	Н	R	ER	HR	HB	BB	S0	WP	BK
2014	Mariners	VSL	3-1	1.39	10	6	0	0	0	45.1	30	11	7	0	3	8	42	8	0
2015	Peoria	AZL	1-2	5.40	12	0	0	0	0	16.2	19	14	10	2	2	6	16	2	1
2016	Mariners	DSL	10-3	1.26	14	14	0	0	0	78.1	53	17	11	2	8	14	55	7	1

### GAME DEFINITIONS

Night Game: Any game scheduled to start after 5 p.m. local time is considered a night game. If a game is scheduled to start at 5 p.m. and is delayed by rain or for any other reason, it is considered a day game. If a game is scheduled to start at 5:01 p.m. or later, it is considered a night game.

Suspended Game: A game becomes a suspended game if it has progressed far enough (4 1/2 or 5 innings) to be an official game and is stopped because of (1) a curfew imposed by law, or (2) a pre-arranged time limit, or (3) darkness when local law prohibits turning on the lights or when lights are not available.

TORRES, Chris INF

AGE: 19 BORN: 2-6-98 in Santiago de los Caballero, DR BATS: Switch THROWS: Right HEIGHT: 5-11 WEIGHT: 170

RESIDENCE: Santiago de los Caballero, DR

**ACQUIRED:** Signed as a non-drafted free agent on August 21, 2014; signed by Mariners scouts Tim Kissner, Eddy Toledo and Kelvin Dominguez.

Christopher Angel Torres...2015: Began professional career with the DSL Mariners-2... finished 5th in the DSL in walks (51)...averaged 5.37 PA/BB, 8th-highest among all minor league players in 2015...reached base safely via hit, walk or hit by pitch in 57 of 63 games with an at-bat...season-high 4 RBI on July 10 at DSL Nationals (3x4, R, 4 RBI, BB, SB)...2016: Appeared in 44 games with Rookie AZL Mariners...ranked among the Arizona League leaders in runs scored (T8th/31), stolen bases (T11th/12), triples (T13th/4) and walks (T19th/19)...hit safely in a season-high 9 consecutive games, Aug. 12-23 (.275/11x40, 6 R, 2B, 3B, 5 RBI, HBP, 4 BB, 2 SB).

#### **PLAYING RECORD**

YEAR	CLUB	LG	AVG.	G	AB	R	Н	TB	2B	3B	HR	RBI	SH	SF	HB	BB	S0	SB-CS	SLG	OBP	E
2015	Mariners-	2 DSL	.251	64	215	40	54	74	8	3	2	30	3	2	3	51	56	20-9	.344	.399	30
2016	Peoria	AZL	.257	44	167	31	43	60	9	4	0	17	0	2	1	19	44	12-4	.359	.337	14

#### **TORRES, Daniel**

C

AGE: 24, turns 25 on May 29 BORN: 5-29-92 in New Orleans, LA

BATS: Right THROWS: Right HEIGHT: 6-0 WEIGHT: 185

**RESIDENCE:** Safety Harbor, FL

**ACQUIRED:** Mariners 20th round selection in the 2013 MLB First-Year Player Draft; signed by Mariners scout Rob Mummau.

Daniel A. Torres...graduated from Countryside (LA) High School in June, 2010... originally selected by Baltimore in the 46th round of the 2010 MLB First-Year Player draft... attended Saint Leo University from 2010-2013...2013: Spent majority of season with the AZL Mariners (6/21-7/7 & 7/12-25), but also appeared in games with Tacoma (7/8-11), Everett (7/26-8/1), Pulaski (8/2-26) and Clinton (8/27-9/2)...2014: Appeared 41 games with Pulaski...recorded 3 season-high 3-hit games: June 19 vs. Burlington (3x5, R, 3B, RBI, SB), July 13 at Greenville (3x4, R, 2B, BB) and Aug. 4 vs. Kingsport (3x5, 2 R, RBI)...2015: Split season between A Clinton (4/9-6/3) and A Bakersfield (6/4-end of season), appearing in a combined 79 games...2016: Spent season with High-A Bakersfield, appearing in 74 games...hit grand slam home run on Aug. 25 vs. San Jose (2x4, 2 R, HR, 4 RBI)...drove in a season-high 5 runs on Sept. 5 at Stockton (2x5, 2B, 5 RBI)...recorded 16 multi-hit games, including 5 season-high 3-hit games.

#### **PLAYING RECORD**

YEAR	CLUB	LG	AVG	G	AB	R	Н	TB	2B	3B	HR	RBI	SH	SF	HB	BB	S0	SB-CS	SLG	OBP	Ε
2013	Peoria	AZL	.240	17	50	7	12	14	2	0	0	1	2	0	0	4	11	1-1	.280	.296	0
	Tacoma	PCL	.000	1	1	0	0	0	0	0	0	0	0	0	0	0	0	0-0	.000	.000	0
	Everett	NWST	.000	2	7	1	0	0	0	0	0	0	0	0	0	1	3	0-0	.000	.125	0
	Pulaski	APPY	.148	9	27	4	4	4	0	0	0	1	0	0	2	2	8	0-0	.148	.258	2
	Clinton	MID	.333	2	6	0	2	2	0	0	0	0	0	0	0	1	1	0-0	.333	.429	0
2014	Pulaski	APPY	.243	41	136	18	33	39	4	1	0	15	2	4	1	19	26	1-2	.287	.331	3
2015	Clinton	MID	.188	24	85	11	16	18	2	0	0	10	0	1	0	13	19	0-0	.212	.293	3
	Bakersfield	CAL	.168	55	179	13	30	37	7	0	0	9	1	1	0	25	50	0-2	.207	.268	3
2016	Bakersfield	CAL	.228	74	259	29	59	75	10	0	2	32	3	3	2	30	61	0-1	.290	.310	9

#### TRINIDAD. Edinson

RHP

**AGE:** 21, turns 22 on May 12 **BORN:** 5-12-95 in Santiago, DR

BATS: Right THROWS: Right HEIGHT: 6-2 WEIGHT: 190

**RESIDENCE:** Santiago, DR

**ACQUIRED:** Signed as a non-drafted free agent on November 15, 2015; signed by Mariners scouts Eddy Toledo and Kelvin Dominguez.

Edinson Tomas Trinidad...**2016:** Made 13 relief appearances in first professional season with the Rookie DSL Mariners...limited opponents to a .193 (11x57) average, while walking 15 and striking out 9...earned first career in on June 14 vs. DSL Dodgers1 (1.0,0,0,0,0,1)... did not allow an earned run in 10.2 innings over 7 appearances July 8-Aug. 20 (2-0, .152/5x33, 9 BB, 7 K).

YEAR	CLUB	LG	W-L	ERA	G	GS	CG	SH0	SV	IP	Н	R	ER	HR	HB	BB	S0	WP	BK
2016	Mariners	DSL	3-0	2.81	13	0	0	0	0	16.0	11	10	5	0	2	15	9	7	2

UHL, Ryan INF

**AGE:** 23, turns 24 on May 26 **BORN:** 5-26-93 in St. Marys, PA

BATS: Right THROWS: Right HEIGHT: 6-6 WEIGHT: 230

**RESIDENCE:** St. Marys, PA

**ACQUIRED:** Selected by the Mariners in the 7th round in the 2015 MLB First-Year Player Draft; signed by Mariners scout Mike Moriarty.

Ryan Timothy Uhl...graduated from St. Marys (PA) High School in 2011...played 4 season at Indiana University of Pennsylvania, 2012-15...became the 8th player in program history to be selected in the draft...one of eight finalists for the Tino Martinez Award (the Division II Player of the Year) and also named ABCA and NCBWA All-America First Team (first base)...2015: Began his professional career with the Short-A Everett AquaSox... went 3-for-3 with 1 run and 1 RBI in professional debut with the AquaSox on June 18 vs. Eugene...drove in a season-high 4 runs on July 2 at Tri-City (2x3, R, 2B, 4 RBI, HBP, BB)... hit 4 home runs during first season, including his first career home run on July 13 at Boise (1x4, R, HR, 3 RBI)...hit safely in first 6 career games, June 18-25 (.409/x22, 3 R, 2B, 4 RBI, HBP, 2 BB)...also had 6-game hitting streak, Aug. 6-13 (.421/8x19, 5 R, 2 2B, 2 HR, 2 RBI, 1 HBP, 5 BB)...2016: Limited to only 10 games with R AZL Mariners due to injury...on the disabled list with lumbar disc herniation, April 7-Aug. 3...appeared in 1 game on rehab assignment with the AZL Mariners on June 30.

#### **PLAYING RECORD**

YEAR	CLUB	LG	AVG.	G	AB	R	Н	TB	2B	3B	HR	RBI	SH	SF	HB	BB	S0	SB-CS	SLG	OBP	E
2015	Everett	NWST	.259	60	201	23	52	79	15	0	4	35	0	2	6	24	65	0-1	.393	.352	7
2016	Peoria	A7I	136	10	22	4	3	7	1	Ω	- 1	4	Ω	0	Ω	4	7	1-0	318	269	Ω

#### **UNSWORTH. Dylan**

**RHP** 

Bio can be found in the invited players section of the media guide.

#### VALLE, Sebastian

\_

Bio can be found in the invited players section of the media guide.

#### **VELOZ.** Luis

OF

AGE: 17, turns 18 on Dec. 15

BORN: 12-15-99 in Santo Domingo Centro, DR

THROWS: Right HEIGHT: 6-4 WEIGHT: 180

RESIDENCE: Santo Domingo, DR

**ACQUIRED:** Signed as a minor league free agent on July 10, 2016; signed by Mariners scouts Emilio De Los Santos, Eddy Toledo and Scott Hunter.

Luis Felipe Veloz...under contract for the 2017 season.

#### **VENDITTE. Pat**

SHP

Bio can be found in the invited players section of the media guide.

#### VENTURINO, Joseph

OF

AGE: 22, turns 23 on July 18 BORN: 7-18-94 in Staten Island, NY

BATS: Right THROWS: Right HEIGHT: 6-0 WEIGHT: 185

**RESIDENCE:** Barnegat Township, NJ

ACQUIRED: Mariners 36th round selection in the 2016 MLB First-Year Player Draft;

signed by Mariners scout Brian Nichols.

Joseph Venturino...graduated from Monsignor Farrell (NJ) High School in 2012... graduated from Ramapo College in June 2016...named NJAC Player of The Year, NJAC First Team All-Conference and D3baseball.com All-Region First Team, ABCA/Rawlings All-Region First Team and ECAC All-Star...helped the Roadrunners to three NCAA Tournament appearances including the 2015 New England Regional Championship and an appearance in the 2015 NCAA Division III World Series...2016: Appeared in 7 games with the AZL Mariners (6/22-7/6) before being promoted to Short-A Everett on July 7...reached base safely in 20 of 22 games with Everett, including 17 games with at least 1 hit, July 19-Sept. 1 (.342/25x73, 13 R, 5 2B, 9 RBI, 2 HBP, 8 BB, SB)...recorded 2 season-high 3-hit games: Aug. 11 at Vancouver (3x5, 2 R, 4 RBI) and Aug. 16 vs. Salem-Keizer (3x3, R, 2B, BB).

YEAR	CLUB	LG	AVG.	G	AB	R	Н	TB	2B	3B	HR	RBI	SH	SF	HB	BB	S0	SB-CS	SLG	OBP	Е
2016	Peoria	AZL	.167	7	12	3	2	2	0	0	0	1	0	0	1	1	2	0-0	.167	.286	1
	Everett	NWST	.298	32	94	14	28	33	5	0	0	10	0	0	2	11	19	1-0	.351	.383	3

VIEHOFF, Tim LHF

AGE: 23, turns 24 on Dec. 17 BORN: 12-17-93 in Bloomsburg, PA

BATS: Left HEIGHT: 6-4 WEIGHT: 190

RESIDENCE: Derry, NH

**ACQUIRED:** Mariners 12th round selection in the 2016 MLB First-Year Player Draft; signed by Mariners scout Brian Nichols.

Timothy Viehoff...graduated from Pinkerton (NH) Academy in 2012...attended Southern New Hampshire University, 2013-16...the highest pick for the Penmen, surpassing Jason Paul (15th round/461st overall by Atlanta in 2004)...**2016:** Appeared in 12 games, 6 starts with Short-A Everett in his first professional season...finished T8th in the Northwest League with 55 strikeouts...averaged 12.69 strikeouts per 9.0 innings.

#### **PLAYING RECORD**

YEAR	CLUB	LG	W-L	ERA	G	GS	CG	SH0	SV	IP	Н	R	ER	HR	HB	BB	S0	WP	BK
2016	Everett	NWST	0-2	2.77	12	6	0	0	0	39.0	17	13	12	3	1	23	55	5	0

#### WALDROP, Kyle

OF

Bio can be found in the invited players section of the media guide.

WALKER, Matt RHP

**AGE:** 22, turns 23 on Sept. 28 **BORN:** 9-28-94 in Aledo, TX

BATS: Right THROWS: Right HEIGHT: 6-6 WEIGHT: 205

**RESIDENCE:** Fort Worth, TX

**ACQUIRED:** Mariners 36th round selection in the 2015 MLB First-Year Player draft; signed by Mariners scout John Wiedenbauer.

Matt Walker...graduated Aledo (TX) High School in 2014...played 2015 season at Weatherford (TX) College...named NTJACAC Pitcher of the Year...2015: Began professional career with AZL Mariners in the Arizona League...limited opponents to a .213 (16x75) average, while averaging 13.08 strikeouts per 9.0 innings...earned first career win on July 13 at AZL Padres (3.0,0,0,0,2,5,WP)...2016: Made 48 relief appearances with A Clinton... among Midwest League relievers ranked T2nd in saves (13), 3rd in appearances (48), and 4th in save opportunities (15) and strikeouts per 9.0 innings (10.14)...averaged 10.14 strikeouts per 9.0 innings...went 3-1 with 11 saves and a 0.29 ERA (1 ER, 31.1 IP) over 26 games, June 3-Aug. 21 (.167/19x114, 3 BB, 35 K).

#### **PLAYING RECORD**

YEAR	CLUB	LG	W-L	ERA	G	GS	CG	SH0	SV	IP	Н	R	ER	HR	HB	BB	S0	WP	BK
2015	Peoria	AZL	3-0	2.95	14	0	0	0	2	21.1	16	7	7	1	2	7	31	2	0
2016	Clinton	MID	4-3	3.12	48	0	0	0	13	57.2	52	21	20	0	3	17	65	15	0

WALTON, Donnie

INF

**AGE:** 22, turns 23 on May 25 **BORN:** 5-25-94 in Dallas, TX

BATS: Switch THROWS: Right HEIGHT: 5-10 WEIGHT: 175

**RESIDENCE:** Stillwater, OK

**ACQUIRED:** Mariners 5th round selection in the 2016 MLB First-Year Player Draft; signed by Mariners scout Tv Bowman.

Donovan R. Walton...graduated from Bishop Kelley (OK) High School in 2012... graduated from Oklahoma State University in 2016...earned All-Big 12 First Team accolades three times (2014-16)...his father, Rob, is the Oklahoma State pitching coach and played professional baseball in the Baltimore Orioles organization following a standout career for the Cowboys...previously drafted twice before, going in the 23rd round to Milwaukee in 2015 and in the 36th round to the New York Mets in 2012...2016: Spent season with Short-A Everett, appearing in 43 games in his first professional season... among the Northwest League leaders ranked T8th in runs scored (43) and T9th in home runs (5)...1 of 5 Everett players named to the Northwest League All-Star team (2x2)... recorded a season-high 10-game hitting streak, Aug. 6-20 (.277/14x47, 11 R, 2 2B, 5 RBI, SB)...reached base safely in final 23 consecutive games, Aug. 5-Sept. 5 (.283/28x99, 27 R, 7 2B, 2B, 2 HR, 12 RBI, 7 BB, 2 SB).

YEAR	CLUB	LG	AVG.	G	AB	R	Н	TB	2B	3B	HR	RBI	SH	SF	HB	BB	S0	SB-CS	SLG	0BP	Ε
2016	Everett	NWST	.281	43	178	43	50	75	8	1	5	23	1	1	1	22	24	6-0	.421	.361	9

WARREN, Art RHF

AGE: 23, turns 24 on March 23 BORN: 3-23-93 in Defiance, OH

BATS: Right THROWS: Right HEIGHT: 6-3 WEIGHT: 230

**RESIDENCE:** Napoleon, OH

ACQUIRED: Mariners 23rd round selection in the 2015 MLB First-Year Player draft;

signed by Mariners scout Jay Catalano.

Arthur Frank Warren...graduated from Napoleon (OH) High School in 2011...pitched 2 seasons at University of Cincinnati, 2012-13...redshirted 2014 season after having Tommy John surgery on right elbow...spent the 2015 season with Ashland University...2015: Began professional career with the AZL Mariners in the Arizona League...recorded first career win on Aug. 23 vs. AZL Rangers (2.0,0,0,0,1,1)...2016: Went 11-2 with a 3.17 ERA (39 ER, 110.2 IP) in 27 games/20 starts combined between A Clinton (4/7-6/29) and High-A Bakersfield (6/30-end of season)...named to the Midwest League All-Star team (did not pitch due to promotion to Bakersfield)...at the time of his promotion to Bakersfield on June 30, was among the Midwest League leaders in wins (T1st/9) and ERA (3rd/2.19)...went 6-0 with a 1.58 ERA (9 ER, 55.1 IP) in his first 10 starts of the season with Clinton (4/12-6/1)... struck out a season-high 7 batters in 5.0 innings on April 12 vs. Beloit (5.0,2,0,0,1,7).

#### **PLAYING RECORD**

YEAR	CLUB	LG	W-L	ERA	G	GS	CG	SHO	SV	IP	Н	R	ER	HR	HB	BB	SO	WP	BK
2015	Peoria	AZL	1-0	3.86	6	0	0	0	0	7.0	7	3	3	0	0	3	10	2	0
2016	Clinton	MID	9-1	2.19	14	14	0	0	0	74.0	71	23	18	1	5	18	55	9	0
	Bakersfield	CAL	2-1	5.15	13	6	0	0	0	36.2	42	26	21	1	4	28	38	3	0

#### **WAWOE**, Gianfranco

INF

AGE: 22, turns 23 on July 25 BORN: 7-25-94 in Willemstad, Curacao

BATS: Switch THROWS: Right HEIGHT: 6-0 WEIGHT: 170

RESIDENCE: Willemstad, Curacao

**ACQUIRED:** Signed as a non-drafted free agent on February 14, 2011; signed by Mariners scouts Karel Williams and Emilio Carrasquel.

Gianfranco Wawoe...2011: Began pro career with the VSL Mariners...2012: Appeared in 50 games with the VSL Mariners...season-high 4 hits on July 7 at VSL TB (4x5, 2B, 2 RBI)...2013: Spent 3rd season with the Mariners in the VSL...ranked among the VSL League leaders ranked T1st in games played (68), 2nd in on-base percentage (.415) and runs (63), 3rd in hits (80) and stolen bases (21), 4th in doubles (19) and at-bats (244), T4th in extra-base hits (29) and 5th in average (.328)...participated in the Mariners Instructional League...2014: Appeared in 56 games with Pulaski...recorded 17 multi-hit games, including a season-high 4 hits on Aug. 29 at Bluefield (4x5, 2 2B, RBI)...2015: Spent majority of the season with A Clinton, but also appeared in 4 games with AA Jackson (6/4-15)...hit safely in a season-high 17 straight games, April 14-May 5 (.348/23x66, 12 R, 2B, 2 HR, 5 RBI, 6 BB, 3 SB); streak was T2nd-longest in the Midwest League in 2015...recorded 19 multi-hit games, including a season-high 4 hits on Aug. 9 at South Bend (4x5, 2 R, 2B, HR, 2 RBI)...2016: Spent season with High-A Bakersfield, appearing in 102 games...on the disabled list with a sprained left thumb, May 25-June 6...from May 15-July 10, hit safely in 35 of 38 games with 16 multi-hit contests (.391/59x151, 36 R, 7 2B, 4 HR, 24 RBI, 2 HBP, 15 BB, 6 SB)...hit safely in a season-high 16 consecutive games, June 6-26 (.403/25x62, 17 R, 2B, 2 HR, 9 RBI, HBP, 6 BB, SB); T3rd-longest hitting streak in the California League in 2016...recorded 30 multi-hit games, including 2 season-high 4-hit games: May 19 at High Desert (4x5, 4 R, 2B, HR, 3 RBI) and June 12 vs. Stockton (4x5, 2 R)...drove in a seasonhigh 5 runs on Aug. 8 vs. San Jose (2x5, R, 2 2B, 5 RBI).

#### **PLAYING RECORD**

YEAR	CLUB	LG	AVG.	G	AB	R	Н	TB	2B	3B	HR	RBI	SH	SF	HB	BB	S0	SB-CS	SLG	0BP	E
2011	Mariners	DSL	.179	36	78	13	14	16	2	0	0	8	0	0	5	17	14	3-2	.205	.360	10
2012	Mariners	DSL	.253	50	166	28	42	53	9	1	0	10	0	0	2	20	25	8-4	.319	.340	21
2013	Mariners	VSL	.328	68	244	63	80	125	19	4	6	30	2	1	4	33	25	21-7	.512	.415	10
2014	Pulaski	APPY	.275	56	200	30	55	72	9	1	2	19	5	1	1	11	30	7-4	.360	.315	13
2015	Clinton	MID	.263	94	315	49	83	120	13	0	8	28	7	3	3	27	52	11-7	.381	.325	14
	Jackson	SOU	.333	4	12	1	4	6	2	0	0	0	0	0	0	0	1	0-1	.500	.333	0
2016	Bakersfield	CAL	.288	102	396	72	114	155	17	0	8	55	3	9	3	32	61	12-6	.391	.343	20

WEBER, Rvan

RHP

Bio can be found in the invited players section of the media guide.

WELLS. Nick LHP

AGE: 21 BORN: 2-21-96 in Alexandria, VA

BATS: Left THROWS: Left HEIGHT: 6-5 WEIGHT: 200

**RESIDENCE:** Gainesville, VA

**ACQUIRED:** Acquired by Seattle along with LH Rob Rasmussen and LH Nick Brentz from the Toronto Blue Jays in exchange for RHP Mark Lowe on July 31.

Nicholas David Wells...graduated Battlefield (VA) High School in 2014...selected in the 3rd round of the 2014 MLB First-Year Player Draft by Toronto...2014: Began professional season with the GCL Blue Jays...earned first career win on Aug. 18 vs. GCL Tigers (4.0,5,2,2,1,1)...2015: Began season with Bluefield (TOR) in the Appalachian League, but finished with Short-A Everett after joining the Mariners organization in a trade...acquired by Seattle along with LH Rob Rasmussen and LH Jake Brentz from the Toronto Blue Jays in exchange for RHP Mark Lowe on July 31...with Everett tossed a season-high 12.0 scoreless innings over 3 starts, Aug. 7-18 (5.0,1,0,0,0,8)...named Northwest League Player of the Week, Aug. 3-9 (5.0,1,0,0,0,8)...2016: Made 18 starts with A Clinton...on the disabled list with a left oblique strain, June 17-Aug. 12...appeared in 4 games with R AZL Mariners on rehab assignment, July 26-Aug. 12.

#### **PLAYING RECORD**

YEAR	CLUB	LG	W-L	ERA	G	GS	CG	SHO	SV	IP	Н	R	ER	HR	HB	BB	S0	WP	BK	
2014	GCL Blue Jays	GCL	1-3	5.71	11	4	0	0	0	34.2	44	27	22	1	0	11	18	5	0	
2015	Bluefield	APP	1-2	4.78	7	7	0	0	0	32.0	30	17	17	4	0	11	31	1	0	
2015	Everett	NWST	1-0	1.00	4	3	0	0	0	18.0	6	2	2	0	1	4	16	0	0	
2016	Clinton	MID	1-9	5.55	18	18	0	0	0	84.1	95	61	52	9	2	38	60	3	1	
	Peoria	AZL	0-0	0.00	4	4	0	0	0	10.0	6	0	0	0	0	2	6	0	0	

WEST, Jared LHP

AGE: 23, turns 24 on June 8 BORN: 6-8-93 in Spring, TX

BATS: Right THROWS: Left HEIGHT: 6-6 WEIGHT: 220

**RESIDENCE:** Shreveport, LA

**ACQUIRED:** Mariners 29th round selection in the 2015 MLB First-Year Player draft; signed by Mariners scout Ben Collman.

Jared Walker West...graduated from Newton (CT) High School in 2012...pitched 3 seasons at Louisiana State University, Shreveport...2015: Began his professional career with the AZL Mariners...did not allow an earned run over 18.0 innings (1 R) in 14 relief appearances throughout the season...earned the win in professional debut on June 24 at AZL Athletics with a scoreless 5th inning (1.0,1,0,0,0,2)...2016: Spent the season on the disabled list with a left shoulder strain; had labrum surgery on Aug. 9.

#### **PLAYING RECORD**

YEAR	CLUB	LG	W-L	ERA	G	GS	CG	SH0	SV	IP	Н	R	ER	HR	HB	BB	S0	WP	BK
2015	Peoria	AZL	3-0	0.00	14	0	0	0	2	18.0	10	1	0	0	1	3	16	1	0
2016					IN	JUREI	) – D	ID NOT	PITCH	ł									

WILCOX, Kyle RHP

AGE: 22, turns 23 on June 8 BORN: 6-14-94 in Danbury, CT

BATS: Right THROWS: Left HEIGHT: 6-3 WEIGHT: 200

RESIDENCE: Sandy Hook, CT

**ACQUIRED:** Mariners 6th round selection (185th overall) in the 2015 MLB First-Year Player draft; signed by Mariners scout Brian Nicols.

Kyle Matthew Wilcox...graduated from Newton (CT) High School in 2012...pitched 3 seasons at Bryant University...**2015**: Began his professional career with Short-A Everett... finished 2nd in the Northwest League with 9 saves...recorded saves in each of first 2 career appearances, June 21 vs. Eugene (1.1,2,1,1,1,3) and June 24 at Spokane (1.2,1,0,0,1,2), while picking up first career win in 3rd appearance on June 29 vs. Boise (2.1,0,0,0,1,1,HB)... averaged 9.25 strikeouts per 9.0 innings (24 SO, 23.1 IP), including a season-high 3 strikeouts 3 times...**2016**: Spent season with A Clinton, appearing in 36 games, 9 starts... went 1-3 with a 7.41 ERA (31 ER, 37.2 IP) in 9 starts (4/10-4/23) and 3-2 with a 6.81 ERA (29 ER, 38.1 IP) in 27 relief appearances...went 1-0 with a 0.52 ERA (1 ER, 17.1 IP) over 9 appearances, July 31-Aug. 29 (6 H, 8 BB, HB, 25 K).

YEAR	CLUB	LG	W-L	ERA	G	GS	CG	SH0	SV	IP	Н	R	ER	HR	HB	BB	S0	WP	BK
2015	Everett	NWST	2-3	3.47	19	0	0	0	9	23.1	15	10	9	1	3	12	24	4	0
2016	Clinton	MID	4-5	7.11	36	9	0	0	0	76.0	73	64	60	2	4	68	80	17	2

ZABALA, Aneurys RHP

AGE: 20, turns 21 on Dec. 21

BATS: Right

BORN: 12-21-96, in Santo Domingo Centro, DR

THROWS: Right

HEIGHT: 6-2

WEIGHT: 175

**RESIDENCE:** Santo Domingo, Dominican Republic

**ACQUIRED:** Signed as a non-drafted free-agent on April 30, 2014; signed by Mariners scouts Eddy Toledo and Tim Kissner.

Aneurys Zabala Perez...2014: Began professional career with the Mariners in the Dominican Summer League...recorded first career win on July 10 vs. DSL Cardinals (5.0,4,1,0,4,4)...2015: Made 14 relief appearances with the AZL Mariners...2016: Made 16 relief appearances with the Rookie AZL Mariners...among Arizona League relievers ranked in 3rd in opponent average (.167)...averaged 10.08 strikeouts per 9.0 innings...struck out at least 1 batter in 13 of 16 appearances, including a season-high 4 strikeouts 3 times: June 25 vs. AZL A's (2.0,1,0,0,0,4), July 29 vs. AZL Reds (1.2,2,0,0,1,4) and Aug. 2 vs. AZL Padres (2.1,2,3,1,2,4)...tossed at least 2.0 innings in relief, including a season-high 3.0 innings on June 29 vs. AZL Cubs (3.0,1,0,0,0,3).

#### **PLAYING RECORD**

YEAR	CLUB	LG	W-L	ERA	G	GS	CG	SH0	SV	IP	Н	R	ER	HR	HB	BB	S0	WP	BK
2014	Mariners	DSL	1-6	4.33	14	12	1	0	0	54.0	56	40	26	0	3	38	32	19	0
2015	Peoria	AZL	2-2	6.56	14	0	0	0	3	23.1	25	19	17	1	4	12	21	6	0
2016	Peoria	A7I	1-5	2 88	16	0	Ω	Ω	1	25.0	15	15	8	- 1	3	15	28	6	Ω

#### **ZAMMARELLI, Nick**

INF

AGE: 22, turns 23 on July 30 BORN: 7-30-94 in Providence, RI THROWS: Right HEIGHT: 6-1

6-1 **WEIGHT:** 195

RESIDENCE: Lincoln, RI

**ACQUIRED:** Mariners 8th round selection in the 2016 MLB First-Year Player Draft; signed by Mariners scout Joe Barbera.

Nicholas Charles Zammarelli...graduated from Lincoln (RI) High School in 2013... honorable mention pick to the Rawlings All-American Team...originally selected by Boston in the 2013 MLB First-Year Player Draft, but did not sign...attended Elon University from 2014-2016...named to the First-Team All-CAA and to the Third-Team Louisville Slugger All-America team in 2016...2016: Appeared in 65 games with Short-A Everett in first professional season...appeared in games at first base, third base, left field, right field and designated hitter...named to the Postseason All-Star team as the league's best 3B...ranked among the Northwest League leaders in nearly every offensive categories, including hits (2nd/84), total bases (2nd/119), average (3rd/.329), OPS (3rd/.858), slugging percentage (4th/.467), RBI (T4th/43), on-base percentage (5th/.391), runs scored (T5th/44), extrabase hits (T5th/24), doubles (T5th/18), at-bats (6th/255), home runs (T9th/5), total plate appearances (10th/284) and games (T11th/65)...named Northwest League Player of the Week, July 18-24 (.393/11x28, 4 R, 3 2B, 2 HR, 8 RBI, BB)...recorded 25 multi-hit games, including 7 3-hit games and 3 season-high 4-hit games: July 9 vs. Spokane (3x4, R, 3 RBI), Aug. 18 vs. Tri-City (4x5, R, 2 2B, 5 RBI) and Aug. 26 vs. Vancouver (4x5, 3 R, 2 2B, HR, 2 RBI)...hit safely in a season-high 9 straight games, July 20-29 (.421/16x38, 5 R, 4 2B, HR, 5 RBI, 3 BB)...combined to hit .354 (69x195) with 33 runs scored, 14 doubles, 1 triple, 4 HR, 35 RBI, 19 walks and 3 stolen bases in 49 games between July (27 G, .343/37x108, 5 2B, 3 HR, 13 RBI, 8 BB, SB) and August (22 G, .368/32x87, 16 R, 9 2B, 3B, HR, 22 RBI, 11 BB, 2 SB)...hit .385 (15x39) with 7 doubles, 1 home run, 24 RBI and 3 walks with RISP.

YEAR	CLUB	LG	AVG	G	AB	R	Н	TB	2B	3B	HR	RBI	SH	SF	НВ	BB	S0	SB-CS	SLG	0BP	Ε
2016	Everett	TOWIN	320	65	255	11	Ω/	110	10	- 1	5	12	2	Λ	2	25	67	2-2	467	201	- Ω

Player	Hit	Last	HR	Last
Canó	7	6/12/16 vs. TEX (1B)	1	8/28/09 vs. CWS w/NYY
Cruz	7	5/15/15 vs. BOS (1B)	4	9/10/10 vs. NYY w/TEX
Martin	5	7/20/16 vs. CWS (HR)	3	7/20/16 vs. CWS
Ruiz	5	6/15/11 vs. FLA w/PHI (1B)	2	5/4/10 vs. STL w/ PHI
Seager	1	4/23/14 vs. HOU (HR)	1	4/23/14 vs. HOU
Valencia	5	5/8/09 vs. HOU w/OAK (1B)		
Zunino	1	6/28/13 vs. CHI (1B)		

ZOKAN, Jacob LHP

AGE: 25, turns 26 on April 27
BATS: Right
BORN: 4-27-91 in Columbia, SC
THROWS: Left HEIGHT: 6-1 WEIGHT: 195

RESIDENCE: Columbia, SC

**ACQUIRED:** Mariners 9th round selection in the 2013 MLB First-Year Player Draft; signed by Mariners scout Devitt Moore.

Jacob Michael Zokan...graduated from Spring Valley (SC) High School in June, 2009... played 4 seasons at College of Charleston and graduated in 2013...2013: Began pro career with Pulaski, but promoted to Everett on July 5...struck out season-high 9 batters on Aug. 17 vs. Eugene (5.1,6,5,5,2,9,HR,HB,BK)...participated in the Mariners Instructional League...2014: Split season between Clinton (4/4-4/30) and High Desert (5/3-8/19), but also appeared on rehab assignment with the AZL Mariners (7/7-11, 7/14-28) and Everett (7/12-13)...on the disabled list twice with a left UCL sprain (5/9-7/28 & 8/24-9/17)...2015: Split season between High-A Bakersfield (4/9-24 & 7/30-8/31) and AA Jackson (4/25-7/29)...on the 7-day DL twice with a left shoulder strain (6/25-7/30 & 8/12-9/1)...2016: Appeared in 22 games with High-A Bakersfield...limited opponents scoreless in 18 of 22 appearances, including holding opponents to a .195 (26x133) average, while walking 2 and striking out 43...on the 7-day Disabled List with left shoulder impingement syndrome, April 7-May 21... opened the season tossing 18.2 scoreless innings over first 11 appearances (5/23-6/24)... averaged 10.36 strikeouts per 9.0 innings, including striking out a season-high 4 batters three times; June 24 vs. Modesto (2.0,0,0,0,0,4), June 28 at San Jose (2.0,1,1,1,0,4) and Aug. 5 at Lake Elsinore (2.0,3,1,1,0,4,HR)...combined with starter Osmer Morales and reliever Isaac Sanchez on a no-hitter as Bakersfield defeated Modesto 3-0 on June 24... placed on the disabled list on August 6 and underwent UCL surgery (Tommy John) on left elbow on August 25; surgery performed by Dr. Ed Khalfayan.

#### **PLAYING RECORD**

YEAR	CLUB	LG	W-L	ERA	G	GS	CG	SH0	SV	IP	Н	R	ER	HR	HB	BB	S0	WP	BK
2013	Pulaski	APPY	0-0	2.08	3	0	0	0	0	4.1	6	1	1	0	0	0	5	0	0
	Everett	NWST	5-3	4.18	10	9	0	0	0	51.2	46	24	24	7	6	13	54	2	1
2014	Peoria	AZL	0-1	3.00	3	2	0	0	0	6.0	8	2	2	0	0	0	7	0	0
	Everett	NWST	0-0	0.00	1	1	0	0	0	2.0	1	0	0	0	0	1	2	0	0
	Clinton	MID	1-1	2.21	4	4	0	0	0	20.1	24	6	5	1	1	4	17	2	0
	High Desert	CAL	2-2	7.85	7	7	0	0	0	28.2	39	26	25	8	1	8	26	5	1
2015	Jackson	SOU	3-4	4.27	13	11	0	0	0	59.0	68	34	28	8	6	28	42	5	0
	Bakersfield	CAL	1-1	1.52	5	5	0	0	0	23.2	19	9	4	0	1	5	16	2	0
2016	Bakersfield	CAL	3-1	1.45	22	0	0	0	6	37.1	26	6	6	1	1	2	43	3	0

#### BY THE NUMBERS

During the 40 years of Mariners baseball, 73 different uniform numbers have appeared in an official game by either a manager, coach or player...every number from #1-67 has been worn (also: 00, 88, 89, 96, 97 & 99)...the highest numbered jersey is #99 (James Jones and Daniel Robertson)...the most common uniform number has been #27, worn by 28 different players and coaches...ironically Diego Segui (wearing #27) threw out the first pitch in franchise history on April 6, 1977 vs. the California Angels...#34 has been worn in 38 of 40 seasons (95%), most recently by Felix Hernandez (2006-current).

#### 2016 MLB FIRST-YEAR PLAYER DRAFT

RD	PLAYER	POS	В-Т	НТ	WT	BIRTHDAT	E SCHOOL HO	OMETOWN
1*	Kyle Lewis	0F	R-R	6-4	210	7/13/95	Mercer University Sn	ellville, GA
2*	Joe Rizzo	3B	L-R	5-11	195	3/31/98	Oakton High School C	Oak Hill, VA
3*	Bryson Brigman	SS	R-R	5-11	180	6/19/95	University of San Diego Sa	n Jose, CA
4*	Thomas Burrows	LHP	L-L	6-2	225	9/14/94	University of Alabama FI	orence, AL
5*	Donnie Walton	SS	S-R	5-10	174	5/25/94	Oklahoma State University	Tulsa, OK
6*	Brandon Miller	RHP	R-R	6-4	195	6/26/95	Millersville University E	Ephrata, PA
7*	Matt Festa	RHP	R-R	6-2	195	3/11/93	East Stroudsburg University Staten	Island, NY
8*	Nick Zammarelli	3B	L-R	6-2	193	7/30/94	Elon University	Lincoln, RI
9*	Jason Goldstein	C	R-R	5-11	195	3/09/94	University of Illinois Highla	nd Park, IL
10*	David Greer	3B	R-R	6-1	209	7/4/95	Arizona State University Sco	ttsdale, AZ
11*	Michael Koval	RHP	R-R	6-1	180	4/20/95	Cal Poly Pomona Alta	Loma, CA
12*	Timothy Viehoff	LHP	L-L	6-4	210	12/17/93	Sou. New Hampshire Univ. Mand	chester, NH
13*	Reggie McClain	RHP	R-R	6-2	180	11/16/92	University of Missouri Columbia	Duluth, GA
14*	Kyle Davis	RHP	R-R	6-0	200	9/21/93	Univ. of Southern California Garden	Grove, CA
15*	Danny Garcia	LHP	L-L	6-0	185	2/21/94	University of Miami	Miami, FL
16	Lyle Lin	С	R-R	6-1	200	6/26/97	Junipero Serra Catholic HS San Juan Ca	pistrano, CA
17*	Dimas Ojeda	0F	L-L	6-1	195	9/19/95	McLennan Community College	Haltom, TX
18*	Robert Dugger	RHP	R-R	6-2	185	7/3/95	Texas Tech University Ma	agnolia, TX
19*	DeAires Moses	CF	L-L	5-9	170	11/30/95	Volunteer State CC Goodle	ettsville, TN
20*	Eric Filia	RF	L-R	6-0	189	7/6/92	UCLA Huntington	Beach, CA
21*	Austin Grebeck	CF	R-R	5-8	155	8/8/94	University of Oregon Lagun	na Hills, CA
22*	Jansiel Rivera	CF	L-L	6-1	205	8/28/98	Methuen High School Me	ethuen, MA
23*	Jack Anderson	RHP	R-R	6-3	210	1/10/94	Penn State University Ev	vanston, IL
24*	Trey Griffey	CF	L-L	6-3	210	1/19/94	University of Arizona Winde	ermere, FL
25*	Ryan Fucci	CF	R-R	6-2	220	9/17/92	Wright St. University Lex	kington, KY
26*	Elliot Surrey	LHP	L-L	6-0	190	2/22/94	UC Irvine La Cre	scenta, CA
27*	Paul Covelle	RHP	R-R	6-0	205	9/12/93	Franklin Pierce University Me	edford, MA
28*	Nathan Bannister	RHP	R-R	6-3	224	12/7/93	University of Arizona	Peoria, AZ
29	Steven Ridings	RHP	R-R	6-4	210	2/28/94	Messiah College Hai	rwood, MD
30	Tyler Duncan	CF	L-R	6-4	190	8/26/98	Edward Milne Secondary Victoria, B	3C, Canada
31	Lincoln Henzman	RHP	R-R	6-2	205	7/4/95	Louisville University Lex	kington, KY
32	Kenyon Yovan	RHP	R-R	6-2	220	12/28/97	Westview High School Po	ortland, OR
33	Morgan McCullough	SS	L-R	5-8	175	12/19/97		Seattle, WA
34*	David Ellingson	RHP	R-R	6-2	200	1/23/95		dlands, TX
35	Will Ethridge	RHP	R-R	6-5	190	12/20/97	Parkview High School	Atlanta, GA
36*	Joe Venturino	2B	R-R	6-0	185	7/18/94	Ramapo College Barnega	t Light, NJ
37	Eli Wilson	C	R-R	6-2	190	7/6/98	Garfield High School	Seattle, WA
38	James Reily	RHP	R-R	6-3	200	3/20/98	ŭ ŭ	ardonia, NY
39	Camryn Williams	SS	S-R	6-2	190	2/7/98	•	Tampa, FL
40	Adley Rutschman	С	S-R	6-2	205	2/6/98	Sherwood High School She	rwood, OR

<sup>\*</sup> Signed as of Feb. 1, 2016 (29 of 40) Mariners first selection was the 60th overall pick



# 2017 SEATTLE MARINERS – MISCELLANEOUS



Edgar Martinez will have his number retired by the Mariners in August.



# MISCELLANEOUS

### USEFUL SEATTLE PHONE NUMBERS (206 area code unless noted) AIRLINES HOTELS

Alaska	1-800-252-7522
American	1-800-433-7300
Continental	1-800-523-3273
Delta	1-800-221-1212
Northwest	1-800-225-2525
United	1-800-241-6522
IIS Air	1-800-428-4322

#### **TAXI COMPANIES**

Airport Taxi	547-4700
Farwest Cabs	622-1717
Yellow Cabs	622-6500

#### **TELEPHONE COMPANY**

CenturyLink1-800-	603 <u>-</u> 6000

IIOIEE	
Courtyard Marriott	213-0100
Crowne Plaza	
Edgewater Hotel	728-7000
Fairmont Olympic	621-1700
Four Seasons Hotel	749-7000
Grand Hyatt Seattle	774-1234
Hilton Seattle Airport	244-4800
Hilton Seattle (Downtown)	
Hotel 1000	957-1000
Inn at El Gaucho	728-1133
Marriott (SeaTac)	241-2000
Pan Pacific	264-8111
Paramount	663-1144
Red Lion	971-8000
Renaissance-Madison	583-0300
Residence Inn Downtown/Lake Union.	624-6000
Sheraton Seattle	621-9000
Silver Cloud	204-9800
SpringHill Suites by Marriott	254-0500
The Sorrento	
W Hotel Seattle	264-6000
Warwick	443-4300
Westin Seattle	728-1000

#### **REGULAR SEASON HOTELS**

	100111101110
Atlanta	Ritz Carlton Buckhead (404) 237-2700
Baltimore	Four Seasons Baltimore (410)-576-5800
Boston	Sheraton Boston (617) 236-2000
Chicago (AL)	Westin Chicago on Michigan Ave. (312) 943-7200
	Westin Čleveland (216) 771-7700
Colorado	Ritz Carlton Denver (303) 312-3800
Detroit	The Townsend Hotel (248) 642-7900
Houston	Four Seasons Houston (713) 650-1300
Kansas City	Intercontinental (816) 756-1500
Los Angeles (AL)	
Minnesota	The Grand Hotel (612) 288-8888
New York (AL)	
Oakland	Westin St. Francis - San Francisco (415) 397-7000
Tampa Bay	Renaissance Vinoy (727) 894-1000
Texas	Four Seasons Irving (972) 717-0700
Toronto	Park Hyatt Toronto (416) 925-1234
Washington D.C.	Ritz Carlton Pentagon (703) 415-5000

#### **HOW TO FIGURE**

**Batting Average** — Divide the total number of hits collected by a player by the total number of at bats. Example: Player A is 12-of-40 or .300.

Slugging Percentage — Divide the number of total bases by the total number of at bats. Example: Player A's 12 hits include six singles (6), one double (2), two triples (6) and three home runs (12) for a total of 26 total bases in 40 at bats and a .650 slugging percentage.

On-Base Percentage — Divide the total of hits, walks and hit by pitch by the total of at bats, all bases on balls, hit by pitch and sacrifice flies.

Earned Run Average — The total number of earned runs allowed by a pitcher is divided by the total number of innings pitched and then multiplied by nine for his per-game average. Example: Pitcher B has allowed 12 earned runs in 45 innings of work for a 2.40 ERA.

**Fielding Percentage** — The sum of putouts and assists is divided by the sum of putouts, assists and errors. Example: Player C has made 16 putouts and 24 assists and two errors. That's 40 putouts and assists divided by 42 chances for a fielding average of .952.

Magic Number — Determine the number of games yet to be played by the division leader, add one, then subtract the number of games ahead in the loss column of the standings from the closest opponent.

#### SAFECO FIELD

Since the Inaugural Game of July 15, 1999, over 44 million fans have passed through the gates of Safeco Field.

The Mariners are truly a regional team drawing from one of the largest geographic home territories in Major League Baseball – Washington, Oregon, Idaho, Montana, Alaska and parts of Western Canada. We have learned from surveys that over half our fans come from outside King County, and nearly half, 48%, tell us they travel more than one hour to get to the ballpark on game days.

Once they arrive at Safeco Field, fans are treated to one of the best ballparks in baseball, with a combination of the charm of a classic ballpark and the modern touches that make a fan's game experience that much better, including free WiFi and one of the largest HD videoscreens in all of MLB.

Sightlines from all seating areas are designed for optimal viewing. There are plenty of places to gather and casually watch the game while enjoying the beauty of the natural surroundings of Puget Sound and the downtown

### Inaugural Game Starting Line-up

D. Bell 2B D. Seaui 1B K. Griffey Jr. CF A. Rodriguez SS E. Martinez DH J. Buhner RF B. Huskev LF R. Davis 3R D. Wilson С J. Moyer LHP

SD 001-000-002-370 SEA 000-000-020-280

Seattle skyline. The Children's Hospital Playfield on the Main Concourse and Kids Corner on the View Level provide a place for kids to blow off some steam. "The 'Pen' continues to be a festive "event-within-an-event" atmosphere that attracts thousands of people before and during each game.

Designed as an extension of The 'Pen's casual atmosphere, Edgar's Cantina and Home Run Porch feature south of the border flavors with a Northwest twist courtesy of Safeco Field consulting chef Ethan Stowell.

The Baseball Museum of the Pacific Northwest and Seattle Mariners Hall of Fame provide a connection to the region's rich baseball history. They are co-located on the Main Concourse along the third base line and are open to all fans during games.

In addition to baseball, Safeco Field has hosted such events as varied as U.S. Men's soccer matches, Women's Gold Cup Soccer, the 2001 Seattle Bowl NCAA football game, WWE's Wrestlemania XIX, the WIAA State High School Baseball Championships, Mariners Cup invitational high school baseball tournaments, major concerts, numerous graduations, weddings, proms, trade shows, birthday parties and holiday celebrations.

Over the years, Safeco Field has received numerous honors and appeared on many Top 10 and "best" lists. The ballpark was one of only two Seattle buildings to be named in the American Institute of Architects poll of American's favorite buildings. Opposing players have named it their second favorite ballpark to play in, behind Wrigley Field (MLB.com players' survey). ESPN.com staff and readers named the ballpark among their Top 10 in separate surveys, and noted travel guidebook Zagat ranked Safeco Field one of the top family-friendly attractions in the nation.

Safeco Field has achieved something fans, public officials and the Mariners ownership craved for most of the franchise history – stability for Major League Baseball in the Northwest. The public-private partnership that built the ballpark resulted in a beautiful facility for all to enjoy and a solid foundation for the Seattle Mariners. On October 1, 2011, the bonds that were used to finance construction of Safeco Field were paid off, five years ahead of schedule. The Mariners and the Washington State Major League Baseball Public Facilities District have maintained the ballpark in first-class condition and are looking forward to many more years at "the best ballpark in baseball."

#### **FISHEL AWARD RECIPIENTS**

The Robert O. Fishel Award goes to the "active, non-uniformed representative of Major League Baseball whose ethics, character, dedication, service, professionalism and humanitarianism best represent the standards propounded by Robert O. Fishel...the Mariners have had two recipents, **Randy Adamack** (2005) and **Tim Hevly** (2013).

#### SAFECO FIELD FIRSTS

Groundbreaking:	March 8, 1997
Grass Installed:	May 24, 1999
Inaugural Game:	July 15, 1999
Opponent:	San Diego Padres
Ceremonial First Pitch:	Dave Niehaus - Mariners Broadcaster
First Pitch:	Jamie Moyer, 7:15 p.m., called strike
First Safeco Field Home Run:	Russ Davis (July 17, 1999)
First Safeco Field Grand Slam:	Raul Ibañez (July 17, 1999)
First Triple Play:	August 9, 2010 vs. Oakland (5-4-3 in the 4th inning)
First Perfect Game (opponent):	Philip Humber - Chicago White Sox (April 21, 2012)
First Perfect Game (Mariners):	Felix Hernandez (August 15, 2012 vs. Tampa Bay)

#### RETRACTABLE ROOF

During the 2016 season, the Safeco Field retractable roof was closed (or moved during play) in 18 of 81 games (22%). Since Safeco Field opened in July 1999, the roof has been in use during 306 of 1,424 games (21%). The roof is necessary to guard against the risk of a rain out. With almost half of all fans reporting that they drive an hour or more to get to Safeco Field, fans are assured that if they make the trip, they'll see a ballgame.

Safeco Field's retractable roof covers but does not enclose the field and seating areas, thus preserving an open-air environment. The structure has a footprint of nearly nine acres, weighs 22 million pounds, and contains enough steel to build a 55-story skyscraper. The three movable panels glide on 128 steel wheels powered by 96 10-horsepower electric motors. The roof can extend or retract in 10-20 minutes, depending on weather conditions.

#### SCOREBOARD SYSTEM

Debuted in 2013, Safeco Field is home to one of the largest HD videoscreens in all of MLB. The LED technology, from Sanyo, measures 56.7' high by 201.5' wide. The total viewing area, 11,425 square feet, is equal to about 2,182 42-inch flat screen TVs. The 1080p x 3840 screen resolution provides image quality that is superior to broadcast HD signals. The video screen can be programmed for live action or video replays, split into sectors for graphics and animation and statistical data. The videoscreen integrates seamlessly with the Out-of-Town LED board and the LED ribbon boards on the Terrace Club fascia.

#### **PLAYING FIELD**

Safeco Field's playing surface is designed for the Northwest climate and the retractable roof. A blend of Kentucky bluegrass and perennial ryegrass provides a durable playing surface that grows well despite low levels of direct sunlight. The retractable roof can remain closed, if needed, for six consecutive days without harming the grass.

#### **CONCESSIONS AND RESTAURANTS**

Safeco Field's concessions and catering services are provided by Centerplate, one of the nation's largest providers of food, catering, merchandise and facility management services for sports, convention and entertainment venues. Fans will find a variety of fresh, high-quality choices from the Northwest and around the world available at the ballpark including local favorites such as Ivar's and Kidd Valley. Safeco Field consulting chef Ethan Stowell has created a variety of menu items including grass-fed beef burgers, BBQ beef and pork sandwiches, hot links, and oyster Po 'Boys, all using fresh, local ingredients. Fans will also find sushi and other Asian delicacies, organic, gluten-free and vegetarian options, and classic ballpark fare. The Hit it Here Café and Edgar's Cantina provide seating before and during games, and the members-only Terrace Club, KeyBank Diamond Club, Emerald Queen All-Star Club, private and group suites, offer a selection of creative and delicious food in a relaxed setting.

#### SPECIAL FEATURES

Safeco Field has a number of unique and interesting areas for fans to enjoy before and during games. "The 'Pen" is an event-within-an-event. Located behind left and center field, the updated area features premium concessions from noted chef and Seattleite Ethan Stowell, New Haven-style pizza from a custom brick oven, and tortas. There's a cozy fire pit, The Rail bar and Caught Looking Lounge (which features cocktails), a Seattle Mariners Team Store, as well as the Fan Walk personalized bricks. The terraces behind the center field fence offer a lively atmosphere to meet and mingle with other fans and one of the best views of the game.

**Lookout Landing**, located at the end of the left field line of the 300 (view level), provides incredible views both inside and outside the park.

The **Outside Corner** Picnic Patio, directly above the Home Plate Gate entrance on the 300 level, is a gathering spot that offers breathtaking views of Puget Sound and the Olympic Mountains as well as tables and benches for pre- and in-game family picnics.

The **Seattle Children's Playfield** is located on the Main Concourse in center field. It lets kids work off excess energy on fun, baseball-themed playground equipment. Inside the Playfield is Moose's Munchies, a concession stand just for kids featuring menu items like peanut butter and jelly sandwiches, small hot dogs, Cracker Jack and soft drinks, all served in a souvenir plastic bucket.

Immediately outside the Playfield is the **Seattle Children's Wishing Well**, which spouts a column of water when the Mariners hit a home run. Coins tossed into the Wishing Well are donated to Seattle Children's to support patient care.

The flagship **Mariners Team Store** is open year-round with one of the world's largest selections of Mariners apparel and merchandise for men, women and children. The Kid's Clubhouse, located next to the Children's Playfield, caters to children and youth.

Works by 11 Northwest artists are incorporated into the design of the ballpark and parking garage. The ambitious \$1.3 million **public art program** includes a variety of installations that celebrate the game of baseball including a huge bronze mitt outside the Left Field Gate and a chandelier of 1,000 translucent, regulation-sized baseball bats above the Home Plate Gate grand staircase.

#### SUSTAINABILITY

The Seattle Mariners are committed to operating the franchise and Safeco Field in an environmentally responsible manner. Since 2005, the recycling rate has increased from 12% to 87% in 2015, earning the Mariners Major League Baseball's American League Recycling Champions Award for the sixth consecutive year. Nearly everything used at Safeco Field is recyclable or compostable including all the food service items (plates, knives, forks, spoons, cups, straws, bottles, etc.). Zero Waste Stations have replaced garbage cans on concourses and cleaning crews hand-separate plastics and food waste after each game.

In 2015, Safeco Field became the first MLB ballpark to illuminate the playing field with LED lights. The lights reduce glare and shadows on the field for a better experience for players and fans (both at the ballpark and watching at home on HD TV). The lights use 60% less power and will last an estimated 30-years (vs. three years for the old metal halide lights).

An array of solar panels on the roof of the skybridge to the parking garage generates 40,000-kilowatt hours of power annually and four electric vehicle charging stations are available to the public year round.

Through conservation and capital investments, the Mariners have significantly reduced consumption of electricity, water, natural gas and sewer charges. These efforts have reduced CO2 emissions by 21.2 million pounds.

MARINERS	<b>LOW HIT</b>	GAMES
No-Hitters (5):		
Randy Johnson	6/2/90	DET
Chris Bosio	4/22/93	BOS
6-Pitchers Combined*		LAD
Felix Hernandez <sup>^</sup>	8/15/12	TB
Hisashi Iwakuma	8/12/15	BAL
Kevin Millwood (6.0 IP), Charlie		
Luetge (0.1 IP), Brandon League (0.1 Perfect Game	0.2 IP), Tom Wilhelmsen	(1.0 IP)
1-Hitters (12):		
Jim Beattie	9/27/1983	KC
Mike Trujillo	9/20/1986	KC
Mark Langston	9/24/1988	@TEX
Brian Holman	4/20/1990	@OAK
Randy Johnson	8/14/1991	OAK
Randy Johnson	5/16/1993	@OAK
Randy Johnson	7/16/1998	MIN
Gil Meche	6/13/2000	@KC
Felix Hernandez	4/11/2007	@BOS
Jarrod Washburn	7/6/2009	BAL
Mike Montgomery Taijuan Walker	6/30/2015	@SD
	7/31/2015	@MIN

Team 2-Hitters: 36 Jast 4/18/15 vs. TEX

Location:

- March 30, 1994 King County Executive Gary Locke appoints a 28-member task force to assess the need for, cost, potential location and advisability of public investment in a new Major League Baseball stadium.
- January 11, 1995 Stadium Alternative Task Force recommends public involvement in financing a new MLB stadium.
- **September 19, 1995** A proposal to increase the sales tax by .01% in King County to pay for construction of the ballpark is narrowly defeated by voters.
- October 14, 1995 A special session of the Washington state legislature authorizes a different funding package for a new stadium that includes a car rental surcharge, a ballpark admissions tax, a King County food and beverage tax in restaurants, a credit against the state sales tax and sale of special stadium-themed license plates.
- October 23, 1995 King County Council approves the funding package and establishes the Washington State Major League Baseball Stadium Public Facilities District (PFD) to own the ballpark and oversee its design, construction and operation.
- January 29, 1996 Seattle-based NBBJ is chosen by the PFD Board as the project architect.

  April 1996 Hunt-Kiewit is chosen by the PFD Board as general contractor for construction of the ballpark.
- September 9, 1996 The ballpark site is selected south of the Kingdome between Royal Brougham Way and South Atlantic Street.
- March 8, 1997 30,000 people turn out as Ken Griffey Jr. helps officially break ground for the new ballpark.
- **June 4, 1998** Naming rights for the ballpark are sold to Seattle-based Safeco Corporation. The ballpark is christened Safeco Field.
- **July 15, 1999** A sellout crowd of 44,604 attends the Inaugural Game against San Diego.
- July 10, 2001 The 72nd MLB All-Star Game is held at Safeco Field. The AL defeats the NL, 4-1. The Mariners are represented by eight players and manager Lou Piniella.
- April 2, 2007 The Baseball Museum of the Pacific Northwest opened on the main councourse between sections 132-136.
- October 1, 2011 The Limited Tax General Obligation bonds for the construction of Safeco Field are retired five years ahead of schedule.
- **August 6, 2016** Ken Griffey Jr.'s number 24 is displayed in center field, the first retired number in franchise history.

#### SAFECO FIELD BASICS

Dave Niehaus Way & Edgar Martinez Drive

Site Footprint:	19.59 Acres
Ballpark Square Footage:	1,172,127 Gross Square Ft.
Seating	
Seating Capacity:	47,943
Main Level	20,845
Club Level	4,614
Suite Level	1,972
View Level	
Bleachers	3,721
Hit it Here Cafe	204
All-Star Club	165
Diamond Club	399
Suites	
Private	59
0	0

#### THE ROOF

The Mariners have played 1,424 games at Safeco Field, combining for a winning record of 749-675 (.526)...here is a breakdown of wins and losses by roof position:

	necora	Percent by Root Positi
Open:	591-527 (.528)	1,118 of 1,424 (79%)
Closed:	95-94 (.502)	189 of 1,424 (13%)
Moved:	63-54 (.538)	117 of 1,424 (8%)

#### **Dimensions**

	Difficusions
	331
Left Power Alley	378
Center Field	401
	381
Right Foul Line	
Elevation	5' below street leve
Field Wall Height	8' high
Elevators/Escalators:	9 elevators and escalators to all levels
	Field
Surface	Grass
Ga	ate Opening Times

### All Gates......2 hours prior to game time Batting Practice

Mariners	2 h	ours	35	minutes	prior to	game
Visitors	1	hour	35	minutes	prior to	game

#### BASEBALL MUSEUM OF THE PACIFIC NORTHWEST

The Baseball Museum of the Pacific Northwest and Seattle Mariners Hall of Fame is located on the Main Concourse (100 level) of Safeco Field, opposite Sections 132-136, the Museum is open to all fans during every Mariners home game.

With the assistance of noted baseball historian Dave Eskenazi, the museum explores the rich history of baseball in the Pacific Northwest from the 1880s to today. Artifacts, photos and interactive exhibits invite fans into the region's baseball history documenting amateur, minor league and Major League Baseball.

The Seattle Mariners Hall of Fame celebrates the best of Mariners Baseball. There are nine current inductees – Alvin Davis, Dave Niehaus, Jay Buhner, Edgar Martinez, Randy Johnson, Dan Wilson, Ken Griffey Jr., Lou Piniella and Jamie Moyer.

The Baseball Museum of the Pacific Northwest is funded through the proceeds of the sales of personalized bricks in the Bullpen Market Fan Walk of Safeco Field. In total, 12,500 bricks were sold by the Washington State Major League Baseball Stadium Public Facilities District (PFD). The PFD and Mariners worked closely with Bronskill & Company, the international design company that created Major League Baseball's All-Star FanFest, to create an exciting mix of exhibits, displays, dynamic attractions and activities that make up this guest experience.



# MISCELLANEOUS

#### **GROUND RULES**

#### **Photographer's Areas**

The ball is "in play" if it hits any of the railings defining the photographer wells and bounces back onto the playing field.

#### **Ball Hitting Roof Trusses**

A batted ball hitting a roof truss in fair territory shall be judged fair or foul in relation to where it lands or is touched by a fielder. If a batted ball if caught by a fielder, the batter is out and base runners advance at their own risk.

A batted ball hitting a roof truss in foul territory is a dead ball, regardless of where it lands or is caught by a fielder.

#### **Outfield Area**

Netting in the right field corner in foul territory is above and beyond the wall. A batted ball that bounds into the netting is a dead ball whether or not it rebounds onto the playing field: Two Bases.

#### **Dugouts**

A ball must enter the dugout to be considered a dead ball.

#### Movement of Roof

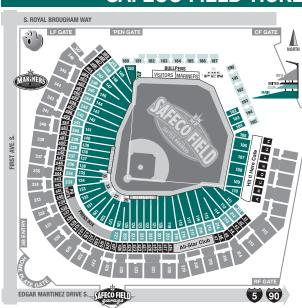
If a game is started with the roof closed, it may be opened when, in the opinion of the home club, climactic conditions warrant such opening. However, roof may be opened only once during a game and shall commence only between innings after the umpire crew chief has been notified. Prior to opening of roof, the visiting club may challenge the opening if it feels a competitive imbalance will arise. The crew chief will make a final decision based on the merits of the challenge.

If a game is started with the roof open, it may be closed during the game. The decision to close the roof shall be made by the home club, and may be made solely for the comfort of its fans. Play will continue during roof closure if possible. However, the umpires have the right to stop play during this process if they determine it is necessary to do so.

#### KINGDOME FAREWELL

After 22-and-a-half years, the Seattle Mariners said farewell to the Kingdome on Sunday, June 27, 1999. A sold-out crowd of 56,530 fans watched the Mariners defeat the Texas Rangers 5-2. A post-game ceremony featured a ceremonial "final pitch" in the Kingdome, as Bob "Scrap Iron" Stinson caught a pitch tossed by Cory Segui, the grandson of Diego Segui. Segui and Stinson made up the starting battery of the Mariners inaugural game on April 6, 1977. Mariners Legends who participated in the post-game ceremony included Hall of Famer Gaylord Perry, Ruppert Jones, Alvin Davis, Julio Cruz and Harold Reynolds.

MARINERS	<b>MOST</b>	HOME RUNS IN A GAME
BATTER	HR	DATE
Mike Cameron	4	May 2, 2002 at Chicago (AL)
Jeff Burroughs	3	Aug. 14, 1981 at Minnesota
Gorman Thomas	3	April 11, 1985 vs. Oakland
Jim Presley	3	Sept. 1, 1986 vs. Detroit
Mickey Brantley	3	Sept. 14, 1987 vs. Cleveland
Dan Wilson	3	April 11, 1996 at Detroit
Ken Griffey Jr.	3 3	May 24, 1996 vs. New York (AL)
Edgar Martinez	3	July 6, 1996 at Texas
Ken Griffey Jr.	3	April 25, 1997 at Toronto
Edgar Martinez	3	May 18, 1999 vs. Minnesota
Alex Rodriguez	3	April 16, 2000 at Toronto
Jose Lopez	3	Sept. 22, 2010 at Toronto

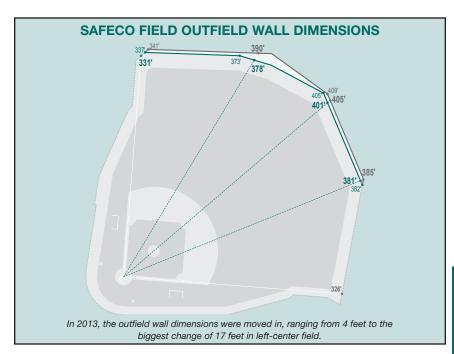


For pricing information visit

MARINERS COM/TICKETS

#### **Where to Buy Tickets**

- Safeco Field Box Office 10 a.m. - 6 p.m. daily (excluding holidays)
  - Mariners Team Stores
    - Downtown Seattle 4th & Stewart
  - Bellevue Square
  - Southcenter Mall
  - Alderwood Mall
- MARINERS COM
- ticketmaster
- 1-888-SEA-HITS
- ☐ Diamond Club ☐ Main Level ☐ Club Level ☐ Holland America Line Suite Deck ☐ View Level ☐ Bleacher Level



### **SCELLANEOU**

#### SPRING TRAINING INFORMATION Peoria, Arizona

#### **Training Facility and Offices:**

Peoria Sports Complex 15707 North 83rd Avenue Peoria, AZ 85382 623-776-4800

#### Cactus League Ticket Outlets:

- Tickets may be purchased via phone at 800-677-1227
- Online at www.mariners.com.
- In person at the Peoria Sports Complex box office located at 16101 N. 83rd Ave., Peoria, AZ 85382.

Individual game tickets are priced from \$8 to \$28.

#### Stadium:

Peoria Stadium Capacity: 12,518

#### Team Hotel:

LaQuinta Inn & Suites 16321 N. 83rd Ave Peoria, AZ 85382 623-487-1900

#### Minor League Hotel:

Hampton Inn 8408 W Paradise Lane Peoria, AZ 85382 623-486-9918

#### 2017 SPRING TRAINING SCHEDULE

Schedule and times subject to change

	Schedule and times s	subject to change		
Day/Date	Opponent	Site	Time*	Radio/TV
Saturday, Feb. 25	San Diego Padres (charity)	Peoria	1:10/12:10	R
Sunday, Feb. 26	San Diego Padres	Peoria	1:10/12:10	R
Monday, Feb. 27	Kansas City Royals	Peoria	1:10/12:10	R
Tuesday, Feb. 28	Chicago White Sox (ss)	Glendale	1:05/12:05	R
Wednesday, March 1	Cleveland Indians	Goodyear	1:05/12:05	R
Thursday, March 2	Milwaukee Brewers	Peoria	1:10/12:10	R
Friday, March 3	Texas Rangers	Surprise	1:10/12:10	R
Saturday, March 4	Colorado Rockies	Salt River	1:10/12:10	R
Sunday, March 5	Oakland Athletics	Peoria	1:10/12:10	R/TV
	Los Angeles Dodgers	Glendale	1:05/12:05	
Monday, March 6	Texas Rangers	Peoria	1:10/12:10	R-d/TV
Tuesday, March 7	OFF DAY			
Wednesday, March 8	Cleveland Indians	Peoria	7:10/6:10	R/TV
Thursday, March 9	Chicago Cubs	Mesa	1:05/12:05	R-d
Friday, March 10	Chicago Cubs	Peoria	1:10/12:10	R-d/TV
Saturday, March 11	Cincinnati Reds	Peoria	1:10/12:10	R/TV
Sunday, March 12	Los Angeles Angels	Tempe	1:10	R
Monday, March 13	Milwaukee Brewers	Maryvale	1:05	R-d
Tuesday, March 14	Chicago White Sox	Peoria	1:10	R-d/TV
Wednesday, March 15	Los Angeles Dodgers	Peoria	1:10	R-d/TV
Thursday, March 16	Kansas City Royals (ss)	Surprise	1:05	R-d
Friday, March 17	Arizona Diamondbacks	Salt River	1:10	
	Los Angeles Dodgers	Glendale	7:05	R
Saturday, March 18	San Francisco Giants	Peoria	1:10	R/TV
Sunday, March 19	Texas Rangers	Surprise	1:05	R
Monday, March 20	OFF DAY			
Tuesday, March 21	Oakland Athletics	Peoria	7:10	R/TV
Wednesday, March 22	Los Angeles Angels	Peoria	1:10	R-d/TV
Thursday, March 23	San Francisco Giants	Scottsdale	6:05	R
Friday, March 24	Kansas City Royals	Peoria	1:10	R-d/TV
	Los Angeles Angels	Tempe	5:10	
Saturday, March 25	Texas Rangers	Peoria	1:10	R/TV
Sunday, March 26	Cincinnati Reds	Goodyear	1:10	R
Monday, March 27	San Diego Padres	Peoria	1:10	R
Tuesday, March 28	Arizona Diamondbacks	Peoria	1:10	R/TV
Wednesday, March 29	Los Angeles Dodgers	Peoria	1:10	R/TV
Thursday, March 30	OFF DAY			
Friday, March 31	Colorado Rockies	Peoria	6:40	R/TV
Saturday, April 1	Colorado Rockies	Salt River	12:10	R/TV
Local Time (at game si	ital except when noted			

Local Time (at game site) except when noted Bold indicates Home team (ss) split squad game Daylight saving time begins March 12 Arizona is MT thru March 11; PT beginning March 12

TV: ROOT SPORTS R: 710 ESPN Seattle R-d: Delayed on 710 ESPN; live on mariners.com

## SCELLANEOUS

#### PEORIA SPORTS COMPLEX

The City of Peoria, Seattle Mariners and San Diego Padres opened the Peoria Sports Complex in 1994, the first shared spring training facility in Arizona. Peoria Stadium is the centerpiece of the complex, which includes five and a half practice fields as well as headquarters for both teams on 145 acres.

- Peoria Stadium has undergone extensive renovations over last three years, adding seats, two fan pavilion areas and an expanded Team Store. The park seats 12,518 fans. The dimensions of the outfield are 340 ft. down each line, 385 ft. in the power alleys and 410 ft. to center.
- Complex is located 20 miles northwest of downtown Phoenix, just off Loop 101.
- The Mariners used the Padres facilities in the spring training of 1993, when the Seattle club played all its Cactus League games on the road.
- From the Mariners inception in 1977 through 1992, Tempe Diablo Stadium was the spring home of the Mariners.
- The Mariners facilities are used in the summer by their Peoria team (Arizona League), and in the fall for Instructional League and Arizona Fall League baseball.
- The Peoria Sports Complex is "green" and environmentally friendly, and promotes renewable, clean energy. The rooftop solar panels supply nearly half of the facility's annual energy use.

The team Spring Training facilities are LEED Gold certified. LEED certified buildings save money and resources and have a positive impact on the health of occupants, while promoting renewable, clean energy. LEED, or Leadership in Energy & Environmental Design, is a green building certification program that recognizes best-in-class building strategies and practices.

**DIRECTIONS:** The Peoria Sports Complex is located east of West Loop 101 between Bell and Thunderbird. **From I-10:** Take Loop 101 North. Exit Bell Road (exit 14) and head east. Turn south on 83rd Avenue. Peoria Sports Complex is approximately one-quarter mile down on the east side of 83rd Avenue. **From I-17:** Take Loop 101 West and exit on Bell Road east (exit 14). From Bell Road, turn south on 83rd Avenue. Peoria Sports Complex is approximately one-quarter mile down on the east side of 83rd Avenue.



#### **CLUB SPRING TRAINING RECORDS**

Year	W	L	T	Year	W	L	T	Year	W	L	T	Year	W	L	T_
1977	9	15		1987	12	17		1997	16	16		2007	14	20	
1978	12	13		1988	15	15		1998	18	14		2008	13	16	3
1979	9	13	1	1989	16	15		1999	20	12		2009	16	18	3
1980	8	12		1990	7	9		2000	13	16	1	2010	12	18	2
1981	11	18		1991	17	13		2001	13	19	1	2011	16	13	2
1982	10	12	1	1992	13	16		2002	15	17		2012	16	9	1
1983	11	14	1	1993	16	14		2003	13	18	2	2013	22	11	
1984	14	13	1	1994	21	9		2004	18	10	1	2014	18	12	3
1985	12	16	1	1995	5	8		2005	13	16	3	2015	13	17	2
1986	13	15		1996	13	15		2006	11	17	1	2016	16	14	3

#### **BATTING (Individual Spring)**

GAMES — 30, Josh Wilson (2009)
AT BATS — 92, Ken Griffey Jr. (1989)
RUNS — 22, Julio Cruz (1979)
HITS — 35, Carlos Guillen (1999)
DOUBLES — 10, Bochte (1978); Bragg (1996)
TRIPLES — 5, Harold Reynolds (1989)
HOME RUNS — 9, Michael Morse (2013)
RUNS BATTED IN — 27, Raul Ibañez (2005)
WALKS — 19, Alvin Davis (1987)
STRIKEOUTS — 25, Richie Sexson (2005)
STOLEN BASES — 14, Julio Cruz (1979), 1 CS
LONGEST HITTING STREAK — 19, Ichiro (2005)
BATTING AVERAGE (min 50 AB) — .492, Michael Morse (2008)

#### **PITCHING (Individual Spring)**

GAMES — 14, Ayala (1994); Mesa (1999) WINS — 4, 5x, last: Moyer (1999); Garcia (1999) LOSSES — 4, Wheelock (1977) & Jones (1992) ERA (min. 20 IP) — 0.44, Matt Young (1983) INNINGS — 33.2, Steve Trout (1988) WALKS — 20, Bob Galasso (1977) STRIKEOUTS — 29, Freddy Garcia (1999)

#### **GENERAL (Club)**

MOST RUNS, GAME - 19, vs. OAK (3/22/78) MOST RUNS, GAME, OPP. - 22, vs. MIL (3/17/02) MOST CONSECUTIVE WINS - 10 (2/23-3/4/13) MOST CONSECUTIVE LOSSES - 9 (3/15-23/87) NO-HITTERS - 1, vs. OAK (3/14/84) SHUTOUTS - 31, last done vs. SD (3/2/16)

Year

2013

2014

#### MARINERS SPRING TRAINING ATTENDANCE RECORDS

Year	Att. D	ates	Avg.	Year	Att. [	Att. Dates		
1977	N/A			1995	25,159	6	4,193	
1978	N/A			1996	97,073	13	7,467	
1979	11,778	12	982	1997	126,233	15	8,416	
1980	8,147	10	815	1998	120,922	16	7,558	
1981	12,381	14	884	1999	117,295	15	7,820	
1982	15,448	10	1,556	2000	107,611	14	7,687	
1983	13,913	10	1,391	2001	124,553	15	8,304	
1984	19,856	14	1,418	2002	145,146	15	9,676	
1985	30,223	13	2,325	2003	89,549	13	6,888	
1986	27,855	12	2,321	2004	136,170	14	9,726	
1987	40,515	14	2,894	2005	135,013	15	9,001	
1988	55,824	16	3,489	2006	117,866	15	7,858	
1989	60,513	15	4,034	2007	129,269	18	8,079	
1990	16,418	7	2,345	2008	124,960	14	8,926	
1991	46,471	11	4,225	2009	120,924	17	7,113	
1992	46,776	12	3,898	2010	120,358	15	8,024	
1993	All road ga	mes		2111	112,338	16	7,021	
1994	94,642	13	7,280	2012	102,681	16	6,418	

2015	132,519	16	8,282
2016	150,846	18	8,380
Т	OP 10	HOM	ΙE
	CRO	WDS	
13,36	66 vs. Cu	bs (3/12/	04)
13,17	'1 vs. Ari	(3/28/04)	)
13,06	0 vs. Cu	bs (3/23/	02)
13,05	55 vs. LAI	D (3/15/1	5)
13,04	l8 vs. Ari	(3/22/02)	)
12,75	8 vs. SF	(3/15/02)	)
12,71	1 vs. Ari	(3/19/08)	)
12,36	7 vs. Co	I (3/13/0 <sup>4</sup>	1)
12,30	1 vs. CW	/S (3/24/	06)

12,207 vs. Cubs (3/18/01)

Att. Dates

16 6,743

107,894

111,614

Avg.

14 7,972

## ISCELLANEOU

#### 2016 SPRING TRAINING STATISTICS

	207	16	SP	KII	NG	IH	AI	NIL	NG	51	ΙAΙ	15		S		
NAME	AVG	G		R	Н	2B	3B	HR	RBI	HBP	BB	S0	SB	CS	OBP	SLG
Aoki Ascanio	.250 .250	19 8		9	15 2	2	0	0	2	1	3	6 1	0	1	.297	.283
Barbosa	.000	1	0	1	0	0	0	0	0	0	0	0	0	0	.000	.000
Baron	.300	8	10	0	3	1	0	0	0	0	0	0	0	0	.300	.400
Baxter	.250	3		1	1	0	0	1	2	0	0	1	0	0	.250	1.000
Bishop Brady	.333	8	6 1	3 0	2	0	0	0	1 0	1	0	1	0	1	.429	.333
Brantly TM	.375	14	16	1	6	2	Ö	1	2	1	1	3	0	Ő	.444	.688
Caballero	.000	1	1	1	0	0	0	0	0	0	0	0	0	0	.000	.000
Canó Clevenger	.368 .250	19 14		9	21 9	3 1	1	7 0	17 4	0	4	8 6	0	0	.410 .270	.825
Cousino	.000	5		0	0	Ó	0	0	0	0	0	2	0	1	.000	.000
Cruz	.167	18		6	9	2	0	4	9	1	4	17	0	0	0237	.426
Fields	.000	7	3	4	0	0	0	0	1	0	3	1	3	0	.429	.000
Gonzalez Gutierrez	.429 .250	12 14	14 36	5 7	6 9	0 1	0	0 4	1 7	0	4	5 16	3 0	0	.556 .263	.429 .611
Hebert	1.000	1	1	1	1	0	0	1	2	0	0	0	0	0	1.000	4.000
Heredia	.000	2		0	0	0	0	0	0	0	0	1	0	0	.000	.000
lannetta A. Jackson	.227	18 3		7 1	10 0	3 0	0	1 0	9	0	7	13 1	0	0	.327	.364
D. Jackson	.143	6		i	1	Ö	ő	ő	Ö	ò	ò	i	Ö	ő	.143	.143
Kelly	1.000	1	1	0	1	0	0	0	0	0	0	0	0	0	1.000	1.000
Landry Lee	.000 .264	4 24	3 53	0 12	0 14	0 4	0	0 1	0 7	0 1	0 4	2 9	0	0	.000	.000
Lerud	.250	7	8	1	2	0	0	Ó	1	Ó	3	3	0	0	.455	.250
Liberato	.200	5	5	0	1	0	0	0	0	0	0	1	0	0	.200	.200
Lind	.262	15		6	11	5	0	2	6	0	5	9	0	0	.333	.524
Littlewood Lopes	.000	4		0	0 1	0	0	0	0	0	1	0	0	0	.167	.000
Lucas	.278	20	36	6	10	2	Ó	Ō	3	0	4	10	0	0	.350	.333
Mack	.000	1	0	0	0	0	0	0	0	0	0	0	0	1	.000	.000
Mariscal Marte	.000 .364	1 20	0 55	0 13	0 20	0 6	0	0 1	0 6	0	0 7	0	0	0 1	.000	.000
Martin	.189	18		7	10	0	0	2	8	1	1	13	6	0	.218	.302
Miller	.000	4	1	1	0	0	0	0	0	0	0	0	0	1	.000	.000
Navarro	.146	27	41	6	6	2	1	1	3	0	7 6	10 4	0	0	.265	.317
O'Malley O'Neill	.471 .400	21 11	34 10	16 3	16 4	0	1	1	5 5	0	0	4	5 1	1	.561 .400	.706 .700
Paolini	.000	1	0	1	Ö	Ö	Ö	ò	Ö	Ö	Ő	Ö	ó	ő	.000	.000
Peterson	.000	. 2		0	0	0	0	0	0	0	0	0	0	0	.000	.000
Pizzano Powell	.235 .148	14 14	17 27	4 1	4	1	0	1 0	3 5	0	3	2 5	0	0	.333	.471 .185
Robertson	.400	27	50	5	20	6	3	0	13	0	5	5	0	0	.455	.640
Romero	.357	17	42	6	15	2	0	1	8	0	1	8	0	2	.372	.476
Sardinas Seager	.323 .321	25 19		13 9	21 18	5 3	1	2	16 13	0	4	14 14	3 1	2	.362 .367	.523 .518
Shank	.500	3		2	1	0	ó	0	0	0	0	1	Ó	0	.500	.500
S. Smith	.541	14	37	4	20	4	2	1	10	1	2	6	0	0	.575	.838
T. Smith C. Taylor	.280 .190	17 20	25 42	6 5	7 8	2	0	0	1	0	4 5	4 12	1	0	.379	.360
L. Taylor	.000	20		0	0	0	0	0	0	0	0	1	0	0	.000	.000
Walker	.000	1	1	0	0	0	0	0	0	0	0	0	0	0	.000	.000
Wawoe	.000	4		1	0	0	0	0	0	0	0	0	0	0	.000	.000
Wilson Zunino	.667 .158	5 9		1 2	2	0	1	0	2	0	0	0 4	0	0	.667 .227	1.333
TEAM	.281	33	1163	192	327	67	15	35	184	9	103	244	29	11	.342	.455
OPPONENTS	.375	14	16	1	6	2	0	1	2	1	1	3	0	0	.444	.688
NAME	W-L	ERA	G	GS	SV	IP 4.0	H	R	ER	HR	HBP	BB	SO_	WP	BK	AVG
Altavilla Anderson	2-0 0-0	0.00 7.71	3 2	0	0	4.0 2.1	2	0	0	0	0	2	2	0	0	.167 .222
Aro	0-0	8.53	6	Ō	1	6.1	9	8	6	1	1	2	7	0	0	.346
Benoit	1-0	1.50	6	0	0	6.0	4	1	1	1	0	0	6	0	0	.190
Brewer Cishek	0-0 1-0	9.00 4.50		0	0 1	1.0 8.0	1 8	1 5	1	0	0 1	1	0 7	1 0	0	.500 .267
Coleman	0-0	3.12	7	0	i	8.2	9	6	3	2	Ó	5	10	1	0	.265
Cook	0-0	0.00		0	0	1.0	1	0	0	0	0	0	1	0	0	.250
De Fratus	0-0 1-0	9.45 6.00	5 3	0	0	6.2 3.0	8 2	7 2	7 2	1	1	5 4	4 2	1	0	.286
Fry Guaipe	0-0	2.31	8	0	0	11.2	6	3	3	1	0	2	6	0	0	.150
Harper	0-0	0.00	1	0	0	1.0	0	0	0	0	0	2	2	0	0	.000
Hernandez	0-2	4.11	4	4	0	15.1	18	8	7	0	0	3	13	1	0	.273
Horstman Iwakuma	0-0 2-0	0.00 6.00	1	0 4	0	1.0 12	1 16	0 8	0 8	0 1	0	1 4	0 7	0	0	.333
Karns	2-1	5.46		7	0	28	29	22	17	3	0	9	25	4	0	.274
Kittredge	0-0	0.00		0	0	1.0	0	0	0	0	0	0	2	0	0	.000
C. Martin	0-0	4.50		1	0	8.0	10	4	4	0	0	3	7	0	0	.313
Miley Montgomery	0-1 1-0	4.74 1.69	5 9	5 1	0	19.0 10.2	20 9	10 3	10 2	3 0	0	3	14 4	0 1	0	.270
Moore	0-0	0.00	1	Ö	0	2.0	3	1	0	0	0	0	1	0	0	.333
Morales	0-0	0.00		0	0	0.2	.1	0	0	0	0	0	.1	0	0	.250
Nuno Pagan	1-1 0-0	3.77 0.00	10 4	0	0 1	14.1 4.0	14 1	6 2	6 0	1	0	5 2	11	1 0	0	.255 .077
Parker	0-0	3.60		0	1	10.0	7	4	4	0	0	3	5 10	0	0	.200
Paxton	2-1	10.80	5	5	Ó	15.0	25	19	18	5	1	8	6	ī	0	.352
Peralta	0-1	5.73		0	1	11.0	10	7	7	1	0	3	12	0	0	.238
Pineda Roach	0-1 0-0	36.00 0.96		0	0 1	1.0 18.2	3 19	4 6	4 2	1	0	2	1 19	0	0	.500 .264
Rollins	0-1	2.57	5	0	ó	7.0	5	2	2	0	0	0	2	0	0	.208
Sampson	1-0	4.50	4	0	0	10.0	13	5	5	0	1	0	8	1	0	.342
Unsworth	0-0	18.00		0	0	2.0	5	4	4	1	0	0	3 2	0	0	.455
	0.0															.000
Vincent TM Walker	0-0 1-3	0.00 6.55		0 6	1	1.0 22.0	0 31	0 16	0 16							
Vincent TM Walker Wieland	0-0 1-3 0-1	0.00 6.55 6.55	6	6 0	1 0 0	22.0 11.0	31 10	0 16 8	16 8	3	0	4	23 9	0	0	.337
Walker Wieland Zych	1-3 0-1 1-0	6.55 6.55 5.59	6 4 9	6 0 0	0 0 1	22.0 11.0 9.2	31 10 11	16 8 6	16 8 6	3 0 3	0 0 1	4 4 1	23 9 18	0 0 1	0 0 1	.337 .233 .282
Walker Wieland	1-3 0-1	6.55 6.55	6 4 9 33	6 0	0	22.0 11.0	31 10	16 8	16 8	3 0	0	4	23 9	0	0	.337 .233

#### **BROADCASTERS**



**RICK RIZZS**, the Mariners primary voice on radio, is in his 32nd season with the broadcast team in 2017 after rejoining the team in 1995. Rick is the recipient of the 2017 Keith Jackson Award from the Seattle Sports Commission for excellence in communicating the sports stories of the state of Washington.

Rick is a 1975 graduate of Southern Illinois University in Carbondale. From 1975-80, he handled baseball play-by-play duties at the double-A level for Alexandria, Amarillo and Memphis. He became the sports director at WBNS radio in Columbus, Ohio in 1981, where he called Ohio State football and triple-A baseball for two seasons. He was named the

Ohio "Sportscaster of the Year" in 1981 by the Ohio Sportscasters Association. Rick was originally hired to broadcast Mariners games in 1983 and spent nine seasons with the club. In 2000, Rick was named the Chicago-area sportscaster of the year by the Chicago Pitch and Hit Club. He also spent three seasons calling the play-by-play with Bob Rathbun on radio for the Detroit Tigers from 1992-94.

Throughout the year, Rick also heads Toys For Kids, a non-profit he co-founded in 1995. Toys for Kids directly serves over 8,000 homeless, hospitalized or disadvantaged children during the holidays.

Rick resides in Issaquah. Rick has one son, Nick, and two grandsons, Jaxon and Braedon and one granddaughter, Ryan.



DAVE SIMS is in his 11th season with the Mariners broadcast team in 2017. The versatile Sims, who has national experience in baseball, basketball and football, grew up in Philadelphia and attended Bethany College in West Virginia. Sims, who focuses on play-by-play duties on Mariners television broadcasts, is familiar to sports fans across the country for calling MLB and college basketball games for ESPN, as well as NFL play-by-play on Westwood One/CBS Radio Sports, including NFC playoff games. The two-time Emmy Award winner has also called play-by-play for NCAA Basketball regular season games and tournament coverage. Sims was the recipient of the Big East Media Award in 2005,

and also won the American Football Foundation's Lindsey Nelson Outstanding Sportscaster Award. Sims began his career as a sportswriter for the New York Daily News. He then became a weekend sports anchor at WCBS-TV in New York. In 1991, Sims joined ESPN as a play-by-play announcer for college basketball. On radio, he provided play-by-play for CBS Radio/Westwood One's Sunday night NFL broadcast starting in 2005. Sims has also called NCAA Basketball Tournament action for Westwood One. He co-hosts "Basketball & Beyond with Coach K" for XM Satellite Radio with Duke University coach Mike Krzyzewski.

Sims and his wife Abby have two sons.



MIKE BLOWERS, who enters his 11th season as the Mariners television analyst, is a long-time fan favorite who did three tours with the Mariners (1992-1995, 1997, 1999). Prior to joining the Mariners broadcast team in 2007, Blowers spent four years as the pre- and post-game analyst on KOMO 1000 News broadcasts of Mariners games. Blowers was a stand-out at Bethel High School in Spansaway, WA, and was a Pac-10 Triple Crown winner while with the University of Washington. During his 11-year MLB career, Blowers also played for the Yankees (1989-91), Dodgers (1996) and Athletics (1998). He played in the postseason with the Mariners in 1995 and 1997. During Seattle's

memorable 1995 season, he set career highs in almost every statistical category, including 113 hits, 24 doubles, 23 homers and 96 RBI. He tied a Major League record with three grand slams in a single month in August of '95, when he hit .283 with nine homers and a clubrecord tying 33 RBI. Blowers received the first-ever "Unsung Hero" award from the Seattle chapter of the Baseball Writers Association of America in 1993. He was originally selected by the Montreal Expos in the 10th round of the 1986 June draft. After being traded to the Yankees on Aug. 29, 1989, Blowers made his Major League debut with the Yankees on Sept. 1 vs. California. He actually made his first ML start against the Mariners on Sept. 5, 1989.

Blowers lives in Graham, with his wife Nicole and their four children.



AARON GOLDSMITH enters his fifth season with the Mariners broadcast team in 2017 after being hired on January 17, 2013. Goldsmith calls Mariners baseball on radio and TV, and will be actively involved in non-game related broadcasting, including the Mariners Hot Stove Show, Cactus League Report and Sunday Mariners Magazine. Aaron also broadcasts Major League Baseball and college basketball on FOX and FS1.

A St. Louis, Mo., native, Aaron graduated from Principia College in Elsah, IL, with a BA in history. After college he attended the Broadcast Center in St. Louis, earning a certificate in Radio Broadcasting and

Production. He spent the 2012 season as the lead announcer for the AAA Pawtucket Red Sox, calling all 144 PawSox games on the club's 14-station network, as well as handling 10 telecasts. Aaron was the co-host of the weekly PawSox Insider radio show, and was the author of the highly-regarded MLB.com blog, 45 Miles from Fenway. Prior to joining Pawtucket, Goldsmith spent the 2010 and 2011 seasons as the radio broadcaster for the Frisco RoughRiders, the Double-A affiliate of the Texas Rangers. He also served as the team's Manager of Broadcasting/Media Development. In 2009, Aaron was the broadcaster/ studio host for the Portland Sea Dogs, the Red Sox AA affiliate in the Eastern League. Goldsmith began his broadcast career in 2007 with the Gateway Grizzlies in the independent Frontier League, and called the Bourne Braves games in the Cape Cod Baseball League in 2008, Aaron lives in Kirkland with his wife and two children.



**KEVIN CREMIN** is in his 35th season as Executive Producer/ Engineer for all Mariners radio broadcasts in 2017. He is responsible for the technical aspects of each broadcast, as well as relaying updated game information to the entire broadcast crew. Cremin also produces the Hot Stove Show and Sunday Magazine shows for 710 ESPN Seattle.

The Tulsa, Okla., native attended the University of Oklahoma and studied journalism. After spending eight years in the circulation department of the Tulsa World & Tribune, he joined the Mariners Radio Network full-time in 1983. He is currently the senior radio engineer in the AL. He and his wife. Margaret, reside in Seattle. They have two

daughters: Kate and Colleen and her husband Mike Ferrell.



JIM ARMINTROUT enters his first full season with Mariners television in 2017. He currently serves as the director for telecasts on ROOT SPORTS™ Northwest.

Born and raised in Edmonds, Wash., Jim has been working in the television industry for more than 30 years, including the last 24 years as a producer or director with MLB, NBA, NFL and NHL clubs. He directed Mariners telecasts for NHK (Japan) from 2001-2003, and since 2013 has directed a partial schedule of Mariners telecasts. Most recently, he has directed Colorado Rockies telecasts on ROOT SPORTS™ Rocky Mountain and Los Angeles Lakers telecasts on Spectrum SportsNet.

He resides in Golden, Colo., with his wife Guadalupe and daughters, Alea and Kiera.

#### SPANISH BROADCASTER



**ALEX RIVERA** is in his 10th season as Spanish play-by-play voice of the Mariners broadcast team in 2016. The former Latin and Reggae musician, brings flavor and soul to the Mariners Spanish Broadcast Team. Since making the cross-country move, the New York native has built up a wealth of experience in the Seattle area. On top of collaborating on previous Spanish broadcasts with the Mariners, Alex has also worked for Spanish publications El Mundo and La Voz as well as Radio Sol during his career in print and on the airwaves. Alex lives in Edmonds with his wife Cindy and daughters, Gloria and Alexis.

#### RADIO/TELEVISION INFORMATION



710 ESPN Seattle (AM) is the flagship station for Mariners Baseball, broadcasting every Mariners regular season game and 33 spring training games (9 on a delayed basis) in 2017. The new radio agreement runs through the 2019 season.

The Mariners have a year-round presence on 710 ESPN Seattle including play, as well as pre-game and post-game programming, a weekly magazine feature program during the

baseball season, the Hot Stove Show during the off-season and the Cactus League Report during Spring Training.

#### RADIO NETWORK STATIONS (as of Jan. 27, 2017)

Washington
KXRO 1320 AM / 101.7 FM
KPUG 1170
KELA 1470
KMAX 840
KCRK 92.1 FM
KXLE 1240 / 95.3 FM
KFKB 1490
KLOG 1490
KWIQ 1020 (ESPN)
KBRC 1430
KONP 1450
KMAS 1030
KXLY 920 / KXLX 700 (ESPN)
KJOX 1340 (ESPN)
KGDC 1320
KKRT 900 (ESPN)
KBBO 1390 AM / 104.5 FM
Oregon

Idaho Aberdeen **KRLC 1350** Lewiston Bellingham **KLER 1300** Orofino Centralia/Chehalis Alaska Colfax Colville **KTZN 550** Anchorage Ellensburg **KINY 800** Juneau Forks **KTKN 930** Ketchikan Kelso/Lonaview **KIFW 1230** Sitka Moses Lake Mt. Vernon/Anacortes **British Columbia** Port Angeles TSN 1040/1410 Vancouver, BC Shelton/Olympia Spokane

#### Seattle Mariners Radio Rightsholders

1977-1984 KVI 1985-2002 **KIRO** 2003-2008 **KOMO** 710 ESPN Seattle 2009-



KTIX 1240 KXTG 750 AM / 102.9 FM **KRCO 690** 

Albany/Corvalis Pendleton Portland Prineville/ Bend

Tri-Cities Walla Walla

Wenatchee Yakima



ROOT SPORTS Northwest is television home of Mariners Baseball, carrying every Mariners regular season game (except games restricted by MLB national agreements) as well as 16 spring training games in 2017.

**ROOT SPORTS Northwest** is distributed to approximately 3.2 million homes through the states of Washington, Oregon, Idaho, Montana and Alaska. All games are produced in high definition. For six consecutive years, the regional sports network has been the recipient of EMMY Awards for the quality of its production.

In addition to spring training and regular season games, Mariners programming includes pre and post-game shows, the Batting Practice Show before most Saturday home games, and the weekly Mariners All-Access, which includes behind-the-scenes features, instruction and other unique aspects of Mariners Baseball.

All games televised by **ROOT SPORTS Northwest** are available in high definition.

SPANISH AUDIO FEED: ROOT SPORTS Northwest provides a Spanish-language feed of all Mariners home games telecasts. The feed is available to all ROOT affiliates (cable. satellite, etc.) which provide Secondary Audio Programming (SAP) to their subscribers.

#### PRE-GAME WORKOUT SCHEDULE

For home games, the Mariners clubhouse opens 3 hours, 50 minutes prior to game time and closes when the Mariners take the field for batting practice.

	12:10	12:40	1:10	6:10	<i>/</i> :10
Mariners hit	9:30	10:00	10:30	3:30	4:30
Visitors hit	10:30	11:00	11:30	4:30	5:30
Field preparation	11:15	11:45	12:15	5:15	6:15

### HOME OF THE MARINERS













#### **SCOUTS**



Todd Donovan
East Coast Player
Personnel Coordinator



Jason Karegeannes Midwest Player Personnel Coordinator



Brendan Domaracki West Coast Player Personnel Coordinator



Woody Woodward Special Assistant Scouting



Bill Masse Special Assistant Scouting



Lee MacPhail Pro Scout



John Hester Pro Scout



Greg Hunter Pro Scout



Bobby Korecky Pro Scout



Jason Lefkowitz Pro Scout



Nick Manno Pro Scout



Howard McCullough Pro Scout



John McMichen Pro Scout



Andy Pratt Pro Scout



Justin Germano Pro Scout



Austin Wates Pro Scout



Jesse Kapellusch Southeast Crosschecker



Mark Lummus Midwest Crosschecker



Devitt Moore Northeast Crosschecker



Chris Pelekoudas West Coast Crosschecker



Wayne Norton Canadian Supervisor



Eric Farris Player/Scouting Development Rover



Eddy Toledo Supervisor, Dominican Republic



Coordinator Special Projects Int'l



Northwest Pittsburg, CA



Ty Bowman Midwest Dallas, TX



Ben Collman Upper Midwest German Valley, IL



Ryan Holmes West Moorpark, CA



Amanda Hopkins West Phoenix, AZ



Jackson Laumann Souteast Florence, KY



Mike Moriarty Mid Atlantic Marlton, NJ



Rob Mummau South Palm Harbor, FL



Brian Nichols Norteast & Eastern Canada



Gary Patchett Orange County Wildomar, CA



Dan Rovetto South FL & Puerto Rico Davie, FL



Jeff Sakamoto Northwest & Western Canada Tualatin, OR



Ben Sanderson Carolinas Durham, NC



Taylor Terrasas AR, LA & MS Baton Rouge, LA



Stephen Tromblee South TX San Antonio, TX



Ross Vecchio Great Lakes Canonsburg, PA



John Wiedenbauer AL & GA Johns Creek, GA



Joshua Jackson Florida



Les McTavish Canada



Alex Ross Northwest



Kevin Gunter Mid-Atlantic



Rafael Santa Domingo Puerto Rico

#### **INTERNATIONAL AREA SCOUTS**

Nilson AntiguaDom	ninican Republic
Tim Ballard	Australia
Luis CaballeroDominica	n Republic/Panama
Emilio Carrasquel	Venezuela
Alfredo CelestinDom	ninican Republic
Emilio De Los Santos	Dominican Republic
Kelvin DominguezDom	ninican Republic
Luis Fuenmayor	Venezuela
Francisco Garcia	Mexico
Ubaldo Heredia	Venezuela
Sam Kan	Taiwan/Korea

Tristan Loetzsch	Australia
Luis Martinez	Venezuela
Diego Mina	Venezuela
Francisco Minjarez	Mexico
Manny Noto	Japan
Rigoberto Rangel	Panama
Francisco Rosario	Dominican Republic
Illich Salazar	Venezuela
Fernando Soto	Venezuela
Audo Vicente	Latin America
Karel Williams	Aruba/Bonaire

### A CAPSULE HISTORY OF PROFESSIONAL BASEBALL IN SEATTLE

- **1890:** The first professional baseball team in Seattle was organized. The Seattle Reds played in the Class-C Pacific Northwest League.
- **1892:** The Reds (first-half champions) won the P.N.L. Pennant when the Portland club declined to enter the playoffs because of financial problems.
- **1896:** Club was re-named "Braves" and moved into its first stadium (Athletic Park 14th and Yesler).
- **1903:** The AAA Pacific Coast League was formed and Seattle was a charter member. Thus, Seattle had two professional baseball teams for one season (the Braves played in the Pacific National League and folded after one year).
- 1906-17: Seattle ended its membership in the P.C.L. and joined the Class-B Northwestern League.
- **1919:** Seattle re-joined the Pacific Coast League. The club was named "Indians" and played a 225-game schedule (the extended season format continued through the 1957 P.C.L. season).
- **1937:** Emil Sick bought the Seattle franchise for \$115,000 and immediately changed the nickname to "Rainiers" (Mr. Sick also owned and operated the Rainier Brewing Company).
- **1938:** On June 15, the Rainiers moved into the newly-built Sicks' Stadium (seating capacity of 11,500). Local sports hero Fred Hutchinson went 25-7 in his rookie season.
- 1939-41: The Rainiers won three consecutive P.C.L. pennants.
- 1946: The Seattle Steelheads of the West Coast Negro Baseball League played their inaugural game on June 1 vs. the San Diego Tigers at Sick's Stadium.
- **1955:** Hutchinson returned as manager of the Rainiers and led the club to another P.C.L. crown. In addition, the first official proposal for a domed stadium in Seattle was made (bond issues for the project failed in 1960 and 1964).
- 1960: Sick sold the club to the Boston Red Sox. Seattle became the Red Sox AAA affiliate.
- **1965-68:** The California Angels purchased the club and Bob Lemon managed Seattle to its last baseball championship in 1966.
- **1967:** Public approval was given for funds needed to build a domed stadium (completion was scheduled to be prior to the 1972 season).
- 1969: An expansion team, the Seattle Pilots came into existence and began play in the American League. Sicks' Stadium was expanded to seat 28,500, and 677,944 fans came out to watch the 64-98 expansion team. Third baseman Tommy Harper led the junior circuit with 73 stolen bases.
- **1970:** On March 31, financial difficulties resulted in the Pilots moving to Milwaukee (club was re-named "Brewers"). Plans to build a domed stadium were temporarily interrupted.
- 1972-76: Seattle fielded a team in the Class-A Northwest League.
- 1977: On April 6, Major League Baseball returned to Seattle when the Mariners played the California Angels before a Kingdome crowd of 57,762. The Mariners starting pitcher that night was Diego Segui, a member of the 1969 Pilots.
- 1995: On October 2, Seattle won its first American League West pennant.
- 1999: On June 27, Mariners played the final game in the Kingdome defeating Texas 5-2.
- **1999:** On July 15, Seattle played their first game in Safeco Field against the San Diego Padres, losing 3-2.
- 2001: On October 6, Seattle tied a ML record by recording its 116th win of the season.
- 2008: On July 23 vs. Boston, the Mariners played the 5,000th game in club history.
- 2009: On June 23 vs. San Diego, Ken Griffey Jr. hit the 5,000th home run in club history.
- 2012: On August 15 vs. Tampa Bay, Felix Hernandez threw the first perfect game in club history.
- **2016:** On July 24 in Cooperstown, NY, Ken Griffey Jr. became the first player inducted into the National Baseball Hall of Fame as a Mariner.

# FOLLOW US ALL SELSON IONG PER ROOTSPORTS.com

ROOT



#### 2017 SPECIAL EVENTS

	201 <i>1</i>	SPECIAL EVENTS
Date	Орр	Event
April 10	Astros	Opening Day presented by Your Local Ford Store
		Safeco Insurance Magnetic Schedules +
April 11	Astros	BECU Half-Price Night #
April 12 April 14	Astros Rangers	Safeco Insurance Triple Play Ticket Night # Ken Griffey Jr. Replica Statue Night ***
Арін 14	nangers	College Night Ticket Special #
April 15	Rangers	Boeing Salute to Armed Forces Night Ticket Special #
		Boeing Mariners Military Cap Night *
April 17	Marlins	BECU Half-Price Night #
April 18	Marlins	Safeco Insurance Triple Play Ticket Night #
April 19	Marlins	ROOT SPORTS Ichiro Dual Bobblehead Day *
May 2	Angels	BECU Half-Price Night #
May 3	Angels	Safeco Insurance Triple Play Ticket Night #
May 5	Rangers	Mariners Beard Hat Night *
May C	Danasra	College Night Ticket Special #
May 6	Rangers	Felix Hernandez Bobblehead Night * Peanut Butter Drive presented by Your Local Ford Store
May 7	Rangers	Aquafina Little League Day – Kyle Seager Caps ++
May 15	Athletics	BECU Half-Price Night #
May 16	Athletics	Cedar Grove Safeco Field Soil Night%
May 17	Athletics	Safeco Insurance Triple Play Ticket Night #
May 18	White Sox	Bark at the Park Night Ticket Special #
May 19	White Sox	Kuma Bear Hoodie Night **
		College Night Ticket Special #
May 20	White Sox	ROOT SPORTS Jay Buhner Bobblehead Night *
May 21	White Sox	EQC 2nd Chance Mother's Day – Mariners Beach Totes ^
M 01	Destina	Aquafina Little League Day – Mariners Gym Bags ++
May 31	Rockies	Safeco Insurance Triple Play Ticket Night #
June 2	Rays	Fireworks Night (postgame) – "Sounds of Seattle"
June 3	Rays	College Night Ticket Special # KeyBank Nelson Cruz Bobblehead Night *
June 4	Rays	Little League Day – Playground Bat & Ball Set ++
ourio 4	nayo	Baseball Tomorrow Fund Equipment Drive
June 6	Twins	BECU Half-Price Night #
June 7	Twins	Safeco Insurance Triple Play Ticket Night #
June 19	Tigers	BECU Half-Price Night #
June 21	Tigers	Safeco Insurance Triple Play Ticket Night #
June 22	Tigers	Pride Night Ticket Special #
June 23	Astros	Fireworks Night (postgame) – "Dancing Through the Decades"
June 24	Astros	Stihl Turn Back the Clock Night – Mariners Cap *
June 25	Astros	EQC 2nd Chance Father's Day – Backpack Coolers ^^
June 28	Phillies	Aquafina Youth Baseball Day – Mariners Wall Stickers ++ MLB Network Mariners Reusable Grocery Bag Day *
July 3	Royals	Fireworks Night (postgame) – Patriotic Theme
July 4	Royals	Mariners Patriotic Cowboy Hat Day **
July 5	Royals	Safeco Insurance Triple Play Ticket Night #
July 6	Athletics	AvoDerm & Nylabone Bark at the Park Night Ticket Special #
July 7	Athletics	Mariners Snow Globe Night *
July 8	Athletics	ROOT SPORTS Kyle Seager Bobblehead Night *
July 9	Athletics	Boeing Salute to Kids Day – Mariners T-Shirts ++
lulu 00	VI	KeyBank Run Around the Bases +++
July 20	Yankees	Stitch 'n Pitch Night Ticket Special #
July 21	Yankees Yankees	"I Club NY" T-Shirt Night *  FOC Solute to Native American Night - Marinara Federas AAA
July 22 July 23	Yankees	EQC Salute to Native American Night – Mariners Fedoras ^^^ Comcast "Rise with King Felix" Book Day ++
July 23	Idinoos	KeyBank Run Around the Bases +++
July 28	Mets	Fireworks Night (postgame) – Sing-A-Long
July 29	Mets	Replica USS Mariner Day **
July 30	Mets	Run Around the Bases +++
August 11	Angels	ROOT SPORTS Edgar Martinez Bobblehead Night ***
August 12	Angels	Edgar Martinez Number Retirement Ceremony & Replica Number ***
August 13	Angels	Edgar Martinez Replica Jersey Day ***
		KeyBank Run Around the Bases +++
September 1	Athletics	EQC Girls Night Out Ticket Special #
September 3	Athletics	Boeing Salute to Kids Day – Mariners Backpacks ++
September 4	Antron	KeyBank Run Around the Bases +++ BECU Half-Price Day #
September 5	Astros Astros	Bark at the Park Night Ticket Special #
September 6	Astros	Cedar Grove Safeco Field Soil Night%
ocptember o	Adii 03	Safeco Insurance Triple Play Ticket Night #
September 8	Angels	EQC Guys Night Out Ticket Special #
September 9	Angels	ROOT SPORTS Robinson Canó Bobblehead Night *
	-	Salute to Latin American Beisbol Night
September 10	Angels	KeyBank Run Around the Bases +++
September 19		BECU Half-Price Night #
September 20	Rangers	Safeco Insurance Triple Play Ticket Night #
September 21		College Night Ticket Special #
September 22	Indians	Fan Appreciation Night – Team Posters +
Contombox 00	Indiana	Fireworks Night (postgame)
September 23		Oktoberfest Ticket Special #
September 24	iiiuiaiis	Ivar's & Kidd Valley Kids Appreciation Day – Moose Posters ++

#### **Giveaway Quantities:**

- + All Fans
- ++ All Kids 14 & Under
- +++ All Kids 14 & Under (postgame)
  - \* First 20,000 Fans
  - \*\* First 15,000 Fans
  - \*\*\* First 45,000 Fans
  - ^ First 10,000 Moms
- ^^ First 10,000 Dads
- ^^^ First 10,000 Fans 21 and over
  - # Special ticket required. Purchase at Mariners.com/ Promotions
  - % 5,000 Fans (postgame)

Half-Price Nights Pres. by BECU: Select View Level seats for \$13. Plus, Happy Hour specials available at all Rolling Roof Stands until first pitch. Tickets not available for purchase day of game.

#### **Triple Play Ticket Nights**

Pres. by Safeco Insurance: Ticket, hot dog and Pepsi brand soft drink or beer\* starting at \$26. Available in select View, Terrace Club and Main Level seats. Tickets not available for purchase day of game. (\* 16 oz. domestic draft)

Military Specials Pres. by EQC: U.S. Military receive 10% off select Main, Terrace and View Level seats at all regular season home games, excluding Opening Night. Limit four tickets per ID. Valid military ID required. For more information visit, Mariners.com/Specials.

Senior Specials: Fans 60+ receive 10% off select Main, Terrace and View Level seats at all regular season home games, excluding Opening Night. Limit one ticket per ID.

Valid ID required. Available in-person only at Mariners Team Stores and Safe-co Field Box Office. Cannot be combined with any other offer.

College Nights: College students can get a ticket for one low price with valid

Girls & Guys Night Out Pres. by EQC: Get a ticket, a giveaway item and your first drink for one low price!

King's Court: Tickets available in the King's Court for every Felix Hernandez home start and includes King's Court T-shirt and 'K' card. Tickets can be purchased at Mariners.com/Felix.





Dan Altavilla (all-tuh-VIL-uh)

Casey Candaele (can-DELL)

Robinson Canó (kah-NOH)

Steve Cishek (SEE-shek)

Jarrod (juh-ROD) Dyson

Casey Fien (FEEN)

Yovani (yoh-VAH-nee) Gallardo (guy-ARE-doh)

Ben Gamel (GAM-uhl)

Nick Hagadone (HAG-ah-donn)

Mitch Haniger (HAN-ih-ger)

Guillermo (gee-YAIR-mo) Heredia (her-ED-dee-uh)

Hisashi (he-sash-ee) Iwakuma (ee-wah-kuma)

Dean Kiekhefer (KEE-keff-ur)

Jean (gene) Machi (ma-CHEE)

Leonys (lay-OH-niece) Martin (mar-TEEN)

James Pazos (PAH-zohse)

Max Povse (POVE-see)

Marc Rzepczynski (zep-CHIN-ski)

Jean (gene) Segura (seh-GOO-ruh)

Scott Servais (service)

Shae (shay) Simmons

Drew Smyly (SMY-lee)

Sebastian Valle (VAH-yeh)

Pat Venditte (ven-DITT-ee)

Thyago (tea-AH-go) Vieira (vee-AIR-uh)

Daniel Vogelbach (VOE-gull-back)

Rob Whalen (WAY-len)

Mike Zunino (zoo-NEE-no)

Tony Zych (ZICK)

# THE OFFICIAL BLOG OF THE SEATTLE MARINERS From the corner of EDGAR & DAVE

Mariners.com/Blog

#### 2017 SEATTLE MARINERS SCHEDULE

SUN MON TUE WE	ED THU FF	RI SAT	SUN	MON	TUE	WED	THU	FRI	SAT
APRIL				1 Т	<sup>2</sup> LAA 7:10	3 LAA 7:10	LAA 7:10	<sup>5</sup> TEX 7:10	6:10
HOU HOU HOU 5:10 5:10			7 TEX 1:10	8 T	9 PHI 4:05	PHI 10:05	TOR 4:07	TOR 4:07	TOR 10:07
LAA HOU HOU HOU HOU 12:37 2:10 7:10 7:10	)U 13 T 14 10 7:	TEX TEX T	TOR 10:07	OAK 7:10	0AK 7:10	0AK 7:10	CWS 7:10	CWS 7:10	CWS 7:10
TEX MIA MIA MIA 19 1:10 7:10 7:10 12:			CWS 1:10	22	WAS 4:05	WAS 4:05	WAS 1:05	BOS 4:10	BOS 1:05
23 0AK 1:07 30 T CLE 10:10 T 4:10 Z5 DET DE 4:10 4:10			28 29 30 31				MAY	Y	
SUN MON TUE WE	ED THU FF	RI SAT	SUN	MON	TUE	WED	THU	FRI	SAT
JUNE	COL TI 12:40 7:	B TB 10 7:10	JULY				1 LAA 7:07		
TB MIN MIN 7:10 7:10 7:10 7:10	N MIN 70 10 7:10 7:		LAA 12:37	<sup>3</sup> KC <sup>T</sup> 7:10	KC 3:40	<sup>5</sup> KC <sup>E</sup> 7:10	OAK 7:10	<sup>7</sup> OAK 7:10	OAK 7:10
TOR MIN MIN MIN 1:10 5:10 5:10 5:10			9 OAK 1:10	10 E	11 All-Star Game at Miami	12	13 T	CWS 5:10	CWS 4:10
18 TE 19 TE 20 T 21 TEX DET DET DE 12:05 7:10 7:10 7:	T DET HC		CWS 11:10	HOU 5:10	18 HOU 5:10	19 HOU 11:10	NYY F 7:10	21 TE NYY 7:10	22 TE NYY 6:10
25	TE 29 T 30		23 TE NYY 1:10 30 E NYM 1:10	BOS 7:10	BOS 7:10	BOS 12:40	27	28 E NYM 7:10	29 E NYM 1:10
SUN MON TUE WE	ED THU FF	RI SAT	SUN	MON	TUE	WED	THU	FRI	SAT
<b>AUG.</b> 1 TEX 5:05 2 TE			S	EP	TEM	IBE	R	1 OAK 7:10	OAK 6:10
KC OAK OAK 11:15 7:07 12:		12 T 1A LAA 10 6:10	OAK 1:10	HOU 3:40	<sup>5</sup> HOU 7:10	HOU 7:10	7	8 LAA 7:10	, LAA 6:10
LAA BAL BAL BAL 1:10 7:10 7:10 12:			LAA 1:10	TEX 5:05	TEX 5:05	TEX 5:05	TEX 5:05	HOU 5:10	HOU 4:10
TB ATL ATL ATL 10:10 4:35 4:35			HOU 11:10	18	TEX 7:10	TEX 7:10	TEX 7:10	CLE 7:10	CLE 1:10
NYY BAL BAL BAL 10:05 4:05 4:05 12:			24 CLE 1:10 OCT. 1 LAA 12:07	0AK 7:07	OAK 7:07	OAK 12:37	28	LAA 7:07	LAA 6:07
Home T=Tacoma @ Home  Road F=Everett @ Home  FOLLOW THE MARINERS									

All times Pacific

#### Subject to change





Official Apps

At Bat Ballpark