

6 December 2018, Nyon, Switzerland

2018/19 UEFA European Under-17 and Under-19 Championships Elite round draws



DRAW PROCEDURE

Elite rounds

18th UEFA European Under-17 and Under-19 Championships, 2018/19

TEAMS WHO HAVE QUALIFIED FOR THE ELITE ROUND OF THE U17 COMPETITION

Groups	Group winners	Runners-up						
1	Netherlands	Sweden						
2	Ukraine	Iceland						
3	Austria	Slovenia						
4	Spain	Israel						
5	Kosovo	Scotland						
6	Denmark	Russia						
7	France	Poland						
8	Czech Republic	Norway						
9	Hungary	Romania						
10	Slovakia	Northern Ireland						
11	Portugal	Belarus						
12	Belgium	Greece						
13	Italy	Croatia						

Four best third-placed teams					
Bosnia and Herzegovina					
Serbia					
Switzerland					
Turkey					
Seeded teams					

England

Germany

TEAMS WHO HAVE QUALIFIED FOR THE ELITE ROUND OF THE U19 COMPETITION

Groups	Group winners	Runners-up					
1	Israel	Azerbaijan					
2	Italy	Denmark					
3	Czech Republic	Croatia					
4	Scotland	Wales					
5	Turkey	England					
6	France	Belgium					
7	Hungary	Slovenia					
8	Ukraine	Norway					
9	Serbia	Poland					
10	Republic of Ireland	Netherlands					
11	Russia	Cyprus					
12	Spain	Switzerland					
13	Greece	Romania					

Seeded teams
Portugal
Germany

COEFFICIENT RANKING SYSTEM

Reference period

The elite round coefficient ranking list is established for the elite round draw on the basis of the associations' results in the qualifying round of the current competition.

Match points

Points are awarded for each match played in the qualifying round.

Points are awarded as follows: 3 points for a win; 1 point for a draw, 0 points for a defeat.

Coefficient calculation

Each association's elite round coefficient is calculated by adding up the points obtained in the qualifying round, then dividing the total by the number of matches played.

If two or more associations have an equal elite round coefficient, the following criteria are applied, in the order given, to determine their final rankings:

- a) better goal difference;
- b) higher number of goals scored;
- c) lower disciplinary points total based only on yellow and red cards received in the qualifying round (red card = 3 points, yellow card = 1 point, expulsion for two yellow cards in one match = 3 points);
- d) higher position in the qualifying round coefficient ranking list;
- e) drawing of lots.

DRAW PROCEDURE

For the U17 competition, the 32 associations will be drawn into 8 groups of 4 teams, while for the U19 competition, the 28 associations will be drawn into 7 groups of 4 teams, as follows:

Pot A (yellow balls)

Associations ranked 1 to 8 (U17) and 1 to 7 (U19)

Pot B (red balls)

Associations ranked 9 to 16 (U17) and 8 to 14 (U19)

Pot C (green balls)

Associations ranked 17 to 24 (U17) and 15 to 21 (U19)

Pot D (blue balls)

Associations ranked 25 to 32 (U17) and 22 to 28 (U19)

The draw will start with Pot D and end with Pot A. Each pot will be emptied before moving to the next pot.

First draw phase

• The teams in Pot D will be drawn one after another and placed in the *fourth* position in Groups 1 to 8 (U17)/Groups 1 to 7 (U19).

Second draw phase

• The teams in Pot C will be drawn one after another and each one placed in the *third* position in one of the eight groups (U17)/seven groups (U19).

Third draw phase

• The teams in Pot B will be drawn one after another and each one placed in the **second** position in one of the eight groups (U17)/seven groups (U19).

Fourth draw phase

• The teams in Pot A will be drawn one after another and each one placed in the *first* position in one of the eight groups (U17)/seven groups (U19).

On the basis of previous decisions taken by the UEFA Executive Committee and the UEFA Emergency Panel, the following countries cannot be drawn into the same group: Russia and Ukraine, Kosovo and Serbia, and Kosovo and Bosnia-Herzegovina.

For both competitions, the teams will be allocated to groups in numerical order in such a way as to ensure that no winners and runners-up from the same qualifying group meet each other in the elite round. If clashes arise, the team drawn will be moved to the next available group. The draw continues by first filling the slot left vacant. If clashes arise in the last three or four groups, the teams will be allocated to groups appropriately.

For U17 only: there is no protection with regard to teams that finished third in their qualifying groups.

MATCH DATES

The elite round of the U17 competition must be completed by Sunday 31 March 2019. The elite round of the U19 competition must be completed by Sunday 19 May 2019.

QUALIFICATION FOR THE FINAL TOURNAMENT

The eight group winners and the seven best runners-up will qualify for the final tournament of the U17 competition, while the seven group winners will qualify for the final tournament of the U19 competition. Those final tournaments will take place as follows:

2018/19 UEFA European	2018/19 UEFA European
Under-17 Championship	Under-19 Championship
Republic of Ireland, 3–19 May 2019	Armenia, 14–27 July 2019

U17 ONLY - DETERMINATION OF THE TEAMS QUALIFIED FOR THE NEXT STAGE

To determine the seven best runners-up in the elite round, only the matches of the runners-up against the winners and third-placed teams of their group are taken into account. The following criteria are applied in the order given:

- a) higher number of points;
- b) superior goal difference;
- c) higher number of goals scored;
- d) lower disciplinary points total based only on yellow and red cards received (red card = 3 points, yellow card = 1 point, expulsion for two yellow cards in one match = 3 points);
- e) higher position in the coefficient ranking list used for the qualifying round draw;
- f) drawing of lots.

UEFA UNDER-17 NATIONAL TEAM COEFFICIENTS

Calculation for the 2018/19 elite round

		2018/19 qualifying round results									
No.	Country		Pts	М	Coeff.	F	А	GD	DP	СР	
1.	England	Seeded									
2.	Germany	Seeded									
3.	Netherlands	Winners	9	3	3.000	22	5	17			
4.	Portugal	Winners	9	3	3.000	18	1	17			POT A
5.	Italy	Winners	9	3	3.000	13	0	13			Ö
6.	Slovakia	Winners	9	3	3.000	12	0	12			
7.	Spain	Winners	9	3	3.000	10	0	10			
8.	Belgium	Winners	9	3	3.000	9	0	9	0		
9.	Czech Republic	Winners	9	3	3.000	9	0	9	2		
10.	France	Winners	9	3	3.000	9	2	7			
11.	Denmark	Winners	9	3	3.000	9	3	6			
12.	Ukraine	Winners	7	3	2.333	16	4	12			
13.	Austria	Winners	7	3	2.333	10	2	8			POT
14.	Hungary	Winners	7	3	2.333	4	0	4			Ο
15.	Slovenia	Runners-up	7	3	2.333	4	2	2			D
16.	Russia	Runners-up	6	3	2.000	13	2	11			
17.	Israel	Runners-up	6	3	2.000	10	4	6			
18.	Sweden	Runners-up	6	3	2.000	11	6	5			
19.	Norway	Runners-up	6	3	2.000	7	3	4			
20.	Poland	Runners-up	6	3	2.000	10	7	3			
21.	Croatia	Runners-up	6	3	2.000	6	3	3			
22.	Kosovo	Winners	6	3	2.000	3	2	1			POT C
23.	Iceland	Runners-up	5	3	1.667	11	3	8			
24.	Romania	Runners-up	5	3	1.667	6	2	4			
25.	Scotland	Runners-up	5	3	1.667	4	3	1			
26.	Bosnia and Herzegovina	Third	4	3	1.333	11	4	7			
27.	Northern Ireland	Runners-up	4	3	1.333	7	2	5			
28.	Turkey	Third	4	3	1.333	7	4	3			
29.	Switzerland	Third	4	3	1.333	4	2	2			OT D
30.	Serbia	Third	4	3	1.333	4	4	0			
31.	Belarus	Runners-up	4	3	1.333	4	6	-2			
32.	Greece	Runners-up	4	3	1.333	2	4	-2			

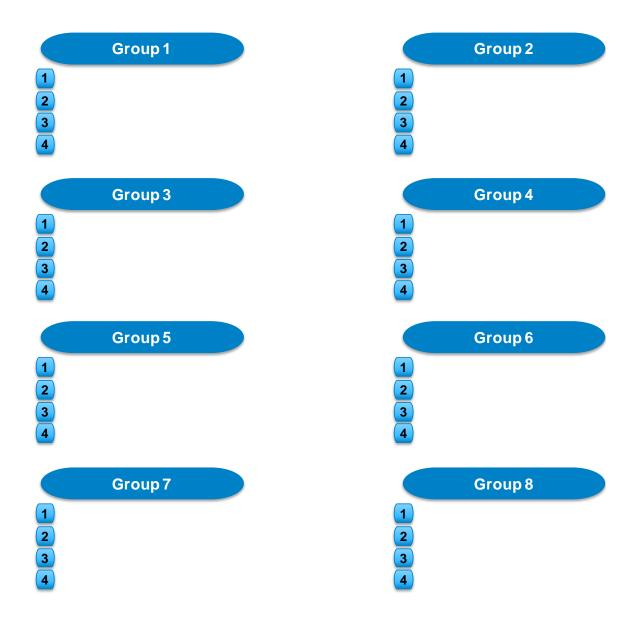
Legend:

Pts = Points; M = Matches; F = For (goal); A = Against (goal); GD = Goal difference; DP = Disciplinary points; CP = 2018/19 qualifying round coefficient



ELITE ROUND DRAW RESULTS

18th UEFA European Under-17 Championship, 2018/19



UEFA UNDER-19 NATIONAL TEAM COEFFICIENTS

Calculation for the 2018/19 elite round

		2018/19 qualifying round results									
No.	Country		Pts	М	Coeff.	F	A	GD	DP	СР	
1.	Portugal	Seeded									
2.	Germany	Seeded									
3.	Greece	Winners	9	3	3.000	12	3	9			
4.	Spain	Winners	9	3	3.000	10	1	9			
5.	Italy	Winners	9	3	3.000	7	0	7			POT A
6.	Republic of Ireland	Winners	9	3	3.000	8	2	6			0
7.	France	Winners	7	3	2.333	10	2	8			
8.	Scotland	Winners	7	3	2.333	9	3	6			
9.	Serbia	Winners	7	3	2.333	9	4	5			Ω
10.	Israel	Winners	7	3	2.333	7	3	4			
11.	Russia	Winners	7	3	2.333	5	1	4			
12.	Czech Republic	Winners	7	3	2.333	6	4	2			Ο
13.	Hungary	Winners	7	3	2.333	4	2	2			POT
14.	Netherlands	Runners-up	6	3	2.000	12	2	10			
15.	England	Runners-up	6	3	2.000	7	2	5			
16.	Ukraine	Winners	6	3	2.000	6	3	3			U
17.	Turkey	Winners	6	3	2.000	5	2	3			
18.	Wales	Runners-up	6	3	2.000	5	3	2			
19.	Switzerland	Runners-up	6	3	2.000	4	2	2			POT C
20.	Azerbaijan	Runners-up	6	3	2.000	6	5	1			Δ.
21.	Norway	Runners-up	6	3	2.000	4	3	1			
22.	Belgium	Runners-up	5	3	1.667	8	3	5			
23.	Croatia	Runners-up	5	3	1.667	5	4	1			
24.	Romania	Runners-up	4	3	1.333	12	6	6			
25.	Slovenia	Runners-up	4	3	1.333	7	5	2			
26.	Denmark	Runners-up	4	3	1.333	3	1	2			
27.	Poland	Runners-up	4	3	1.333	5	4	1			POT [
28.	Cyprus	Runners-up	4	3	1.333	1	2	-1			

Legend:

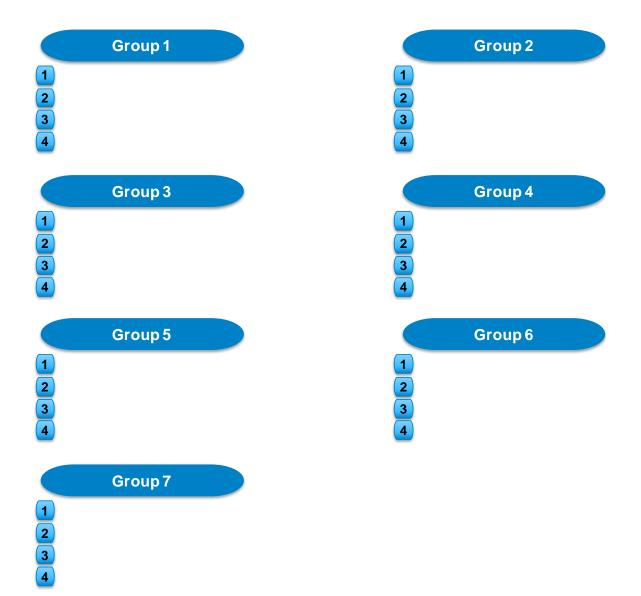
Pts = Points; M = Matches; F = For (goal); A = Against (goal); GD = Goal difference;

DP = Disciplinary points; CP = 2018/19 qualifying round coefficient



ELITE ROUND DRAW RESULTS

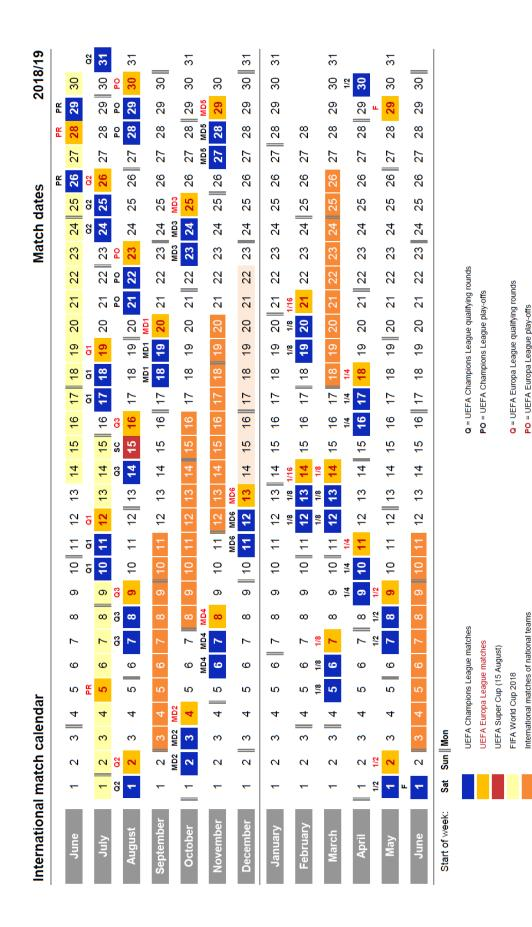
18th UEFA European Under-19 Championship, 2018/19



INTERNATIONAL MATCH DATES 2018/19

JEFA

FIFA Club World Cup (dates to be confirmed)







NOTES



UEFA ROUTE DE GENÈVE 46 CH-1260 NYON 2 SWITZERLAND TELEPHONE: +41 848 00 27 27 TELEFAX: +41 848 01 27 27 **UEFA**.com

WE CARE ABOUT FOOTBALL