# Present status of solar distillation

G.N. Tiwari \*, H.N. Singh, Rajesh Tripathi

Centre for Energy Studies, Indian Institute of Technology, Delhi, Hauz Khas, New Delhi 110016, India Received 6 June 2003; accepted 10 July 2003

# Abstract

In this communication an attempt has been made to review, in brief, work on solar distillation, its present status in the world today and its future perspective. The review also includes water sources, water demand, availability of potable water and purification methods including the state of art and historical background. The classification of distillation units has been done on the basis of literature survey till today. The basic heat and mass transfer relation responsible for developing, testing procedure for various designs of solar stills have also been discussed. The present status of solar distillation units in India, economics of single and double slope fibre re-inforced plastic on the basis of long-term performance and recommendations for future have been discussed in brief.

#### 1. Introduction

More than two-third of the earth's surface is covered with water. Most of the available water is either present as seawater or icebergs in the Polar Regions. More than 97% of the earth's water is salty; rest around 2.6% is fresh water. Less than 1% fresh water is within human reach. Even this small fraction is believed to be adequate to support life and vegetation on earth. Nature itself provides most of the required fresh water, through hydrological cycle. A very large-scale process of solar distillation naturally produces fresh water. The essential features of this process are thus summarized as the production of vapours above the surface of the liquids, the transport of vapours by winds, the cooling of airvapour mixture, condensation and precipitation. This natural process is copied on a small scale in basin type solar stills.

As the available fresh water is fixed on earth and its demand is increasing day by day due to increasing population and rapidly increasing of industry, hence there is an essential and earnest need to get fresh water from the saline/brackish water present on or inside the earth. This process of getting fresh water from saline/brackish water can be done easily and economically by desalination.

According to World Health Organization (WHO), the permissible limit of salinity in water is 500 ppm and for special cases up to 1000 ppm while most of the water available on earth has the salinity up to 10,000 ppm whereas seawater normally has salinity in the range of 35,000-45,000 ppm in the form of total dissolved salts.

Excess brackishness causes the problem of taste. stomach problems and laxative effects. One of the control measures includes supply of water with total dissolved solids within permissible limits of 500 ppm or less. This is accomplished by several desalination methods like reverse osmosis, electro dialysis, vapour compression, multistage flash distillation, multiple-effect distillation and solar distillation, which are used for purification of water. Among these, the solar stills can be used as desalinators for such remote settlements where salty water is the only type of moisture available, power is scarce and demand is less than 200 m<sup>3</sup>/day. On the other hand, setting of water pipelines for such areas is uneconomical and delivery by truck is unreliable and expensive. Since other desalination plants are uneconomical for low-capacity fresh water demand, under these situations, solar stills are viewed as means to attain self-reliance and ensure regular supply of water.

# Nomenclature

С	constant	• q_ew	evaporative heat transfer rate from water
d	average spacing between water and glass	•	surface to glass cover $(W/m^2)$
	surface (m)	$\dot{q}_{-rg}$	radiative heat transfer rate from glass to
$d_w \\ F^0$	depth of the water (m)		ambient (W/m <sup>2</sup> )
$F^{\theta}$	solar still efficiency factor (dimensionless)	rw	radiative heat transfer rate from water sur-
Gr	Grashof number (dimensionless)		face to glass cover (W/m <sup>2</sup> )
h	convective heat transfer coefficient from	R	defined constant in Eq. (5)
	basin liner to water (W/m <sup>2</sup> °C)	$R_{g}$	reflectivity of the glass (dimensionless)
/few	convective heat transfer coefficient from	$R_w$	reflectivity of water (dimensionless)
	water surface to glass (W/m <sup>2</sup> °C)	Ta	ambient air temperature (°C)
i	rate of interest (%)	$T_{b}$	basin temperature (°C)
IðtÞ	solar radiation intensity (W/m <sup>2</sup> )	T <sub>k</sub>	average glass temperature (°C)
k	thermal conductivity (W/m °C)	$T_w$	average water temperature (°C)
L	latent heat of vaporization (J/kg)	Tw0	temperature of basin water at $t = 0$ (°C)
fii.	yield of still per unit area per hour (kg/m <sup>2</sup> /hr)	$U_L$	overall heat transfer coefficient (W/m <sup>2</sup> °C)
n	constant	UA	unacost
Nu	Nusselt number (dimensionless)	<	total absorptance at basin liner
Р	initial cost	ag	absorptance of glass
$P_{g}$	partial vapour pressure at glass temperature	<	total absorptance at water mass
8	$(N/m^2)$	Þeff	effective absorptance-transmittance product
Pr	Prandtl number (dimensionless)	8	emittance (dimensionless)
Pv,	partial vapour pressure at water tempera-	$\eta_i$	instantaneous efficiency of solar still (di-
	ture $(N/m^2)$		mensionless)
$\dot{q}_{_{cg}}$	convective heat transfer rate from glass to	Dt	temperature difference (°C)
• 0	ambient (W/m <sup>2</sup> )	X	effective transmittance after reflection and
• q_cw	convective heat transfer rate from water		absorption from glass
•	surface to glass cover $(W/m^2)$		

Among the non-conventional methods to disinfect the polluted water, the most prominent method is the 'solar distillation'. Comparatively this requires simple technology as no skilled workers needed and low maintenance due to which it can be used anywhere with lesser number of problems.

# 2. Historical review

As early as in the fourth century B.C., Aristotle described a method to evaporate impure water and then condense it for potable use. However, historically the earliest documented work on solar distillation was by Arab alchemists in the 16th century (Mouchot, 1869). Della Porta (1589) used wide earthen pots, as shown in Fig. 1, exposed to the intense heat of the solar rays to evaporate water and collect the condensate into vases placed underneath (Nebbia and Mennozi, 1966).

Talbert et al. (1970) gave an excellent historical review of solar distillation. Delyannis and Delyannis (1973) reviewed the major solar distillation plants around the world. This review also included the work of

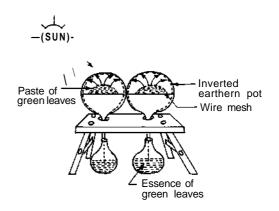


Fig. 1. Historical solar distillation apparatus.

Delyannis (1965), Delyannis and Piperoglou (1968), and Delyannis and Delyannis (1970). Malik et al. (1982) reviewed the work on passive solar distillation system till 1982 and this was updated up to 1992 by Tiwari (1992), which also included active solar distillation. Delyannis (1987) reviewed the status of solar assisted desalination.

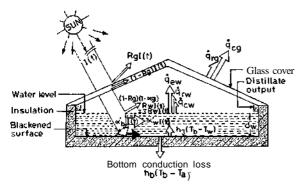


Fig. 2. Fraction of solar flux at different components of the distillation unit.

Gomkale (1988) studied in detail the solar distillation systems as per Indian scenario. Fath (1998) reviewed various designs of solar stills and studied the suitability of solar stills for providing potable water.

## 3. Principle of solar distillation: a state of the art

Fig. 2 shows the various components of energy balance and thermal energy loss in a conventional double slope symmetrical solar distillation unit (also known as roof type or greenhouse type). It is an air tight basin, usually constructed out of concrete/cement, galvanized iron sheet (GI) or fibre re-inforced plastic (FRP) with a top cover of transparent material like glass, plastic etc. The inner surface of the base known as basin liner is blackened to efficiently absorb the solar radiation incident on it. There is a provision to collect distillate output at lower ends of top cover. The brackish or saline water is fed inside the basin for purification using solar energy.

The performance of a conventional solar distillation system can be predicted by various methods such as, computer simulation (Cooper, 1969), thermic circuit and the sankey-diagrams (Frick, 1970), periodic and transient analysis (Cooper, 1970; Nayak et al., 1980; Sodha et al., 1980; Tiwari and Bapeswar Rao, 1983; El-Sayed, 1983; Tiwari and Madhuri, 1987), iteration methods (Toure and Meukam, 1997), numerical methods (Lof et al., 1961; Sartori, 1987; Sharma and Mullick, 1991).

In most of the above-mentioned methods, the basic internal heat and mass transfer relations, given by Dunkle (1961), has been used.

## 4. Distillate output

Following Dunkle (1961), the hourly evaporation per  $m^2$  from solar still is given by

$$\dot{q}_{\rm ew} = 0.016 h_{\rm cw} (P_{\rm w} - P_{\rm g})$$
 (i)

where

2

$$\mathbf{M} = \mathbf{h} - = C - \{Gr - Pr \}$$
(2)

The hourly distillate output per m<sup>2</sup> from a distiller unit is given by

$$\begin{array}{l} & \underset{m\_}{\overset{\text{ffew} \ -\ r\ h}{W}} & \underset{L=x}{\overset{\text{ffew} \ -\ r\ h}{W}} \\ &= 0.0163(P_{w}-P_{g}) \begin{pmatrix} k \\ b \end{pmatrix} \left(\frac{3600}{L}\right) C(GrPr)^{n} \end{array}$$
(3)

$$\frac{dA}{R} = C\partial GrPrP$$
(4)

where

$$R = 0.0163(P_{\rm w} - P_{\rm g})\left(\frac{k}{d}\right)\left(\frac{3600}{L}\right) \tag{5}$$

The constants C and n are calculated by regression analysis for known hourly distillate output (Dunkle, 1961), water and condensing cover temperatures and design parameters for any shape and size of solar stills (Kumar and Tiwari, 1996).

#### 5. Classification of solar distillation systems

On the basis of various modifications and mode of operations introduced in conventional solar stills, these solar distillation systems are classified as passive and active solar stills. In the case of active solar stills, an extra-thermal energy by external mode is fed into the basin of passive solar still for faster evaporation. The external mode may be collector/concentrator panel (Rai and Tiwari, 1982; Fernandez and Chargoy, 1990; Lawrence and Tiwari, 1990; Zaki et al., 1992; Kudish et al., 2002), waste thermal energy from any chemical/industrial plant (Tleimat and Howe, 1966) etc. If no such external mode is used then that type of solar still is known as passive solar still (Bloemer et al., 1965; Kudish, 1982; Delyannis and Delyannis, 1983; Tiwari et al., 1986; Yadav and Tiwari, 1987; Clark, 1990).

Different types of solar still available in the literature are conventional Solar Stills, Single-slope Solar Still with Passive Condenser, Double Condensing Chamber Solar Still (Tiwari et al., 1997), Vertical Solar Still (Coffey, 1975; Kiatsiriroat et al., 1987; Kiatsiriroat, 1989), Conical Solar Still (Tleimat and Howe, 1967), Inverted Absorber Solar Still (Suneja and Tiwari, 1999), Multi-Wick Solar Still (Frick and Sommerfeld, 1973; Sodha et al., 1981; Tiwari, 1984), Multiple Effect Solar Still (Barrera, 1993; Franco and Saravia, 1994; Adhikari et al., 1995; Fath, 1996; Tanaka et al., 2000a,b).

Figs. 3 and 4 show the cross-sectional view of FRP multi-wick solar still (Sodha et al., 1981; Tiwari and

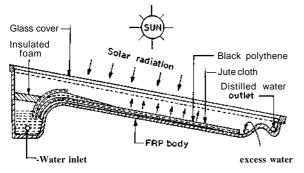


Fig. 3. Cross-sectional view of FRP multi-wick solar still.

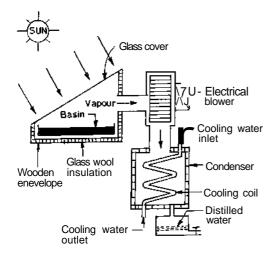


Fig. 4. Hybrid solar distillation system.

Salem, 1984; Tiwari et al., 1986) and a hybrid solar distillation system (Varol and Yazar, 1996) respectively. FRP multi-wick solar still explains the passive mode while the hybrid solar distillation system explains the active mode of solar still.

# 6. Performance of solar still

Following Tiwari (2002), the instantaneous efficiency of a distiller unit is given as

$$n n = W = W$$
(6)

Simplifying above equation we can write

$$\eta_{i} = F' \left[ (\alpha \tau)'_{\text{eff}} + U'_{\text{L}} \left( \frac{T_{w0} - T_{a}}{I(t)} \right) \right]$$
(7)

where

$$U_L \ 0 \ C/_L[\exp(-a \bullet At)] \tag{8}$$

Above equation describes the characteristic curve of a solar still in terms of solar still efficiency factor  $(F^0)$ , effective transmittivity-absorptivity product  $[(at)^A]$  and overall heat loss coefficient (U<sub>L</sub>) (Tiwari and Noor, 1996).

A detailed analysis of the equations of ^ justifies that the overall top loss coefficient (UL) should be maximum for faster evaporation that will result in higher distillate output.

The meteorological parameters namely wind velocity (Soliman, 1972), solar radiation, sky temperature, ambient temperature, salt concentration, algae formation on water and mineral layers on basin liner affect significantly the performance of solar stills (Garg and Mann, 1976).

For better performance of a conventional solar still, following modifications were suggested by various researchers: reducing bottom loss coefficient (Cooper, 1969; Tiwari and Madhuri, 1987), reducing water depth in basin/multi-wick solar still (Tiwari and Madhuri, 1987; Yadav and Tiwari, 1989; Lawrence et al., 1990), using reflector (Wibulswas and Tadtium, 1984; Tamini, 1987), using internal (Ahmed, 1988) and external condensers (Fatani and Zaki, 1995), using back wall with cotton cloth (Wibulswas and Tadtium, 1984), use of dye (Rajvanshi and Hsieh, 1979; Sodha et al., 1980; Rajvanshi, 1981; Lawrence et al., 1988), use of charcoal (Naima and Kawi, 2002a,b), use of energy storage element (Naima and Kawi, 2002a,b), use of sponge cubes (Bassam et al., 2003), multi-wick solar still (Sodha et al., 1981), condensing cover cooling (Bapeshwar and Tiwari, 1984; Tiwari and Prasad, 1996; Bassam et al., 1997), inclined solar still (Malik et al., 1982), increasing evaporative area (Kwatra, 1996).

It is observed that there is about 10-15% effect in overall daily yield due to change of climatic and operational parameters within the expected range.

#### 7. Global status of solar distillation

As per documented literature survey, most of distillation systems have been abandoned due to very slow production rate. However, research in the area of solar distillation is limited in the following academic organizations namely IIT Delhi, CAZRI, Jodhpur, and SPRERI, Anand (India); UNAM Ciudad Universitaria, Coyoacaan (Mexico); RYUKYUS, NAGOYA and CHUO Universities (Japan); BEN-GURION University of the Negev (Israel); TECHNISCHE Universitat Bergakademie Freiberg (Germany); ALEX-ANDRIA University (Egypt); Jordan University of Science and Technology, Irbid (Jordan); University of Ouargla (Algeria); XiAn Jiao Tong University (China); University of Foggia (Italy); NCSR "DEMOKRITOS" Laboratory for Solar and other Energy Systems (Greece).

#### 8. Economic evaluation

It is very important to conduct economic analysis and evaluation of an engineering system to test its techno-economic and socio-viability. The solar distillation engineering system is meant to get distilled water for various purposes. The cost of the water produced depends on the capital cost of equipment, the cost of the energy and the operation and maintenance cost other than energy. In the case of solar stills, the cost of energy is a very small fraction of the total one, since the energy other than solar is generally required for operating pumps and controls. Thus, the major share of the water cost in solar distillation is that of amortization of the capital cost. The production rate is proportional to the area of the solar still, which means the cost per unit of water produced is nearly the same regardless of the size of the installation. This is in contrast with conditions for fresh water supplies as well as for most other desalination methods, where the capital cost of equipment per unit of capacity decreases as the capacity increases.

This means that solar distillation may be more attractive than other methods for small sizes. Howe and Tleimat (1974) reported that the solar distillation plants having capacity less than 200  $m^2/day$  are more economical than other plants.

Kudish and Gale (1986) have presented the economic analysis of solar distillation plant in Israel assuming the maintenance cost of the system to be constant. An economic analysis for basin and multiple-wick type solar stills has been carried out by various scientists (Delyannis and Delyannis, 1985; Tiwari and Yadav, 1985; Mukherjee and Tiwari, 1986; Yadav and Tiwari, 1987). They have done economic analysis by incorporating the effect of subsidy, rainfall, salvage value and maintenance cost of the system. Barrera (1992) had developed a solar water still called staircase solar still in Mexico and presented a techno-economic analysis for the same. He stated that distilled water production for potable use might be 3.5 times more economical than chemical water acquisition.

Zein and Al-Dallal (1984) performed chemical analysis to find out its possible use as potable water and results were compared with tap water. They concluded that the condensed water can be mixed with well water to produce potable water and quantity of this water is comparable with that of obtained from industrial distillation plants. Further the tests performed showed that impurities like nitrates, chlorides, iron, and dissolved solids in the water are completely removed by the solar still. The pay back period  $n_p$  can be obtained as

$$NP = [\log(UA/(UA - i \times PPP = \log\delta 1 \mid b i)]$$
(9)

where P and i are initial cost and the rate of interest respectively and UA is unacost (Tiwari, 2002). If payback period is less than the life of solar still, the investment is advisable otherwise not.

#### 9. Conclusions and recommendations

On the basis of discussion in various sections, the following conclusions and recommendations can be inferred:

- (a) The double slope FRP conventional solar still is the most economical solar still to provide drinking water for domestic applications at decentralized level. This is due to the fact that it is simple in design and fabrication, easy to handle (unskilled manpower is sufficient) along with longer life, low unacost and low cost of water per litre. Further, due to low operation and maintenance cost it is most suitable in rural areas of remote region.
- (b) The active solar still is more suitable for commercial applications like distilled water for selling purposes, extraction of essence from different seeds and green leaves etc., use in batteries, chemical laboratories etc.
- (c) For every new design at different operating temperature ranges, the values of C and n should be calculated for actual field conditions to know internal heat transfer for realistic performance estimations and projections.

#### References

- Adhikari, R.S., Kumar, A., Sodha, G.D., 1995. Simulation studies on a multi-stage stacked tray solar still. J. Solar Energy 54(5), 317.
- Ahmed, S.T., 1988. Study of single effect solar still with an internal condenser. Int. J. Solar Wind Tech. 5 (6), 637.
- Bapeshwar, V., Tiwari, G.N., 1984. Effect of water flow over the glass on the performance of a solar still coupled with a flat plate collector. Int. J. Solar Energy 2, 277.
- Barrera, E., 1992. A technical and economical analysis of solar water still in Mexico. J. Renewable Energy 2 (4), 489.
- Barrera, E.C., 1993. Double effect spherical solar still. J. Sun World 17 (1).
- Bassam, A., Hijleh, K.A., Mousa, H.A., 1997. Water film cooling over the glass cover of a solar still including evaporation effects. J. Energy 22, 43.
- Bassam, A., Hijleh, K.A., Rababa'h, H.M., 2003. Experimental study of a solar still with sponge cubes in basin. J. Energy Convers. Manag. 44 (9), 1411.

- Bloemer, J.W., Irwin, J.R., Eibling, J.A., Lof, G.O.G., 1965. A practical basin type solar still. J. Solar Energy 9, 197.
- Clark, J.A., 1990. The steady-state performance of a solar still. J. Solar Energy 44 (1), 43.
- Coffey, J.P., 1975. Vertical solar distillation: technical note. J. Solar Energy 17, 375.
- Cooper, P.I., 1969. Digital simulation of transient solar still processes. J. Solar Energy 12 (3), 313.
- Cooper, P.I., 1970. The transient analysis of glass covered solar still. Ph.D. Thesis. University of Western Australia, Australia.
- Della Porta, G.B., 1589. Magiae naturalis libri XX, Napoli.
- Delyannis, A.A., 1965. Solar stills provide an island's inhabitants with water. Sun at Work 10 (1), 6.
- Delyannis, E.E., 1987. Status of solar assisted desalination: a review. In: Proceedings of 3rd World Congress on Desalination, Cannes, p. 67.
- Delyannis, A., Delyannis, E., 1973. Solar distillation plant of high capacity. In: Proceedings of 4th International Symposium on Fresh Water from Sea, vol. 4, p. 487.
- Delyannis, A.A., Delyannis, E.A., 1970. Solar desalting. J. Chem. Eng. 19, 136.
- Delyannis, E., Delyannis, A., 1983. Recent solar distillation development. Desalination 45, 361.
- Delyannis, E.E., Delyannis, A., 1985. Economics of solar stills. Desalination 52, 167.
- Delyannis, A., Piperoglou, E., 1968. The Patmos solar distillation plant: technical note. J. Solar Energy 12, 113.
- Dunkle, R.V., 1961. Solar water distillation; the roof type still and a multiple effect diffusion still, International Developments in Heat Transfer ASME. In: Proceedings of International Heat Transfer Part V, University of Colorado, pp. 895.
- El-Sayed, M.M., 1983. Comparison of transient performance predictions of a solar operated diffusion type still with a roof type still. J. Solar Energy Eng., Trans. ASME 105, 23.
- Fatani, A.A., Zaki, G.M., 1995. Analysis of roof type solar stills with assisting external condensers. Int. J. Solar Energy 17 (1), 27.
- Fath, H.E.S., 1996. Improvement of basin solar still productivity by purging its vapor to a second effect still. Desalination 107, 223.
- Fath, H.E.S., 1998. Solar distillation: a promising alternative for free energy, simple technology and clean environment. Mechanical Department, Faculty of Engineering, Alexandria University, Alexandria, Egypt, personal communication.
- Fernandez, J., Chargoy, N., 1990. Multistage, indirectly heated solar still. J. Solar Energy 44 (4), 215.
- Franco, J., Saravia, L., 1994. A new design for a passive atmospheric multistage still. J. Renewable Energy 4 (1), 119.
- Frick, B., 1970. Some new considerations about solar stills. In: Proceedings of International Solar Energy Congress, Melbourne, p. 395.
- Frick, G., Sommerfeld, J.Von., 1973. Solar stills of inclined evaporating cloth. J. Solar Energy 14, 427.
- Garg, H.P., Mann, H.S., 1976. Effect of climatic, operational and design parameters on the year round performance of single sloped and double sloped solar still under Indian and arid zone condition. J. Solar Energy 18, 159.

- Gomkale, S.D., 1988. Solar distillation as a means to provide Indian villages with drinking water. Desalination 69, 171.
- Howe, E.D., Tleimat, B.W., 1974. Twenty years of work on solar distillation at the University of California. J. Solar Energy 16, 97.
- Kiatsiriroat, T., 1989. Review of research and development on vertical solar stills. ASEAN J. Sci. Technol. Develop. 6 (1), 15.
- Kiatsiriroat, T., Bhattacharya, S.C., Wibulswas, P., 1987. Transient simulation of vertical solar still. J. Energy Convers. Manag. 27 (2), 247.
- Kudish, A.I., 1982. A low cost design solar desalination unit. J. Energy Convers. Manag. 22 (3), 269.
- Kudish, A.I., Evseeva, E.G., Walter Gerd, Priebe Thomas, 2002. Simulation study on a solar desalination system utilizing an evaporator/condenser chamber. J. Energy Convers. Manag., in press.
- Kudish, A.I., Gale, J., 1986. Solar desalination in conjunction with controlled environment agriculture in arid zone. J. Energy Convers. Manag. 26, 201.
- Kumar, S., Tiwari, G.N., 1996. Estimation of convective mass transfer in solar distillation systems. J. Solar Energy 57, 459.
- Kwatra, H.S., 1996. Performance of a solar still: predicted effect of enhanced evaporation area in yield and evaporation temperature. J. Solar Energy 56 (3), 261.
- Lawrence, S., Gupta, S., Tiwari, G.N., 1988. Experimental validation of thermal analysis of solar still with dye. Int. J. Solar Energy 6, 291.
- Lawrence, S.A., Tiwari, G.N., 1990. Theoretical evaluation of solar distillation under natural circulation with heat exchanger. J. Energy Convers. Manag. 30, 205.
- Lawrence, S.A., Gupta, S.P., Tiwari, G.N., 1990. Effect of heat capacity on the performance of solar still with water flow over the glass cover. J. Energy Convers. Manag. 30, 277.
- Lof, G.O.G., Eibling, J.A., Bloemer, J.W., 1961. Energy balances in solar distillation. J. Am. Inst. Chem. Eng. 7 (4), 641.
- Malik, M.A.S., Tiwari, G.N., Kumar, A., Sodha, M.S., 1982. Solar Distillation. Pergamon Press, Oxford, UK.
- Mouchot, A., 1869. La Chaleur Solavie et ses Applications. Gauthier-Villars, Paris.
- Mukherjee, K., Tiwari, G.N., 1986. Economic analysis of various designs of conventional solar stills. J. Energy Convers. Manag. 26, 155.
- Naima, M.M., Kawi, M.A.A.El., 2002a. Non-conventional solar stills with energy storage element. Desalination 153, 71.
- Naima, M.M., Kawi, M.A.A.El., 2002b. Non-conventional solar stills with charcoal particles as absorber medium. Desalination 153, 55.
- Nayak, J.K., Tiwari, G.N., Sodha, M.S., 1980. Periodic theory of solar still. Int. J. Energy Res. 4, 41.
- Nebbia, G., Mennozi, G., 1966. A short history of water desalination, Acque Dolce Dal Mare, II Inchiesta Internazionole. In: Proceedings of International Symposium, Milano, p. 129.
- Rai, S.N., Tiwari, G.N., 1982. Single basin solar still coupled with flat plate collector. J. Energy Convers. Manag. 23, 145.
- Rajvanshi, A.K., 1981. Effect of various dyes on solar distillation. J. Solar Energy 27, 51.

- Rajvanshi, A.K., Hsieh, C.K., 1979. Effect of dye on solar distillation: analysis and experimental evaluation. In: Proceedings of International Congress of ISES, Georgia, p. 20,327.
- Sartori, E., 1987. On the nocturnal production of a conventional solar still using solar pre-heated water. In: Advances in Solar Energy Technology, vol. 2. Pergamon Press, p. 1427.
- Sharma, V.B., Mullick, S.C., 1991. Estimation of heat transfer coefficients, the upward heat flow and evaporation in a solar still. J. Solar Energy Eng., Trans. ASME 113, 36.
- Sodha, M.S., Kumar, A., Tiwari, G.N., Pandey, G.C., 1980. Effect of dye on thermal performance of solar still. J. Appl. Energy 7, 147.
- Sodha, M.S., Kumar, A., Tiwari, G.N., Tyagi, R.C., 1981. Simple multiple-wick solar still: analysis and performance. J. Solar Energy 26 (2), 127.
- Sodha, M.S., Nayak, J.K., Tiwari, G.N., Kumar, A., 1980. Double basin solar still. J. Energy Convers. 20 (1), 23.
- Soliman, H.S., 1972. Effect of wind on solar distillation. J. Solar Energy 13, 403.
- Suneja, S., Tiwari, G.N., 1999. Optimization of number of effects for higher yield from an inverted absorber solar still using the Runge-Kutta method. Desalination 120, 197.
- Talbert, S.G., Eibling, J.A., Lof, G.O.G., 1970. Manual on solar distillation of saline water. R&D Progress Report No. 546, US Department of the Interior.
- Tamini, A., 1987. Performance of a solar still with reflectors and black dye. Int. J. Solar Wind Tech. 4, 443.
- Tanaka, H., Nosoko, T., Nagata, T., 2000a. A highly productive basin-type-multiple-effect coupled solar still. Desalination 130, 279.
- Tanaka, H., Nosoko, T., Nagata, T., 2000b. Parametric investigation of a basin-type-multiple-effect coupled solar still. Desalination 130, 295.
- Tiwari, G.N., 1984. Demonstration plant of multi-wick Solar still. J. Energy Convers. Manag. 24, 313.
- Tiwari, G.N., 1992. Contemporary physics—solar energy and energy conservation. In: Recent Advances in Solar Distillation. Wiley Eastern Ltd., New Delhi, India. Chapter II.
- Tiwari, G.N., 2002. Solar Energy. Narosa Publishing House, New Delhi, India.
- Tiwari, G.N., Bapeswar Rao, V.S.V., 1983. Transient performance of single basin solar still with water flowing over the glass cover. Desalination 48 (1), 101.

- Tiwari, G.N., Kupfermann, A., Agrawal, S., 1997. A new design of double condensing chamber solar still. Desalination 114, 153.
- Tiwari, G.N., Madhuri, 1987. Effect of water depth on daily yield of still. Desalination 61, 67.
- Tiwari, G.N., Mukherjee, Kumar A., Yadav, Y.P., 1986. Comparison of various designs of solar stills. Desalination 60, 191.
- Tiwari, G.N., Noor, M.A., 1996. Characterization of solar still. Int. J. Solar Energy 18, 147.
- Tiwari, G.N., Prasad, B., 1996. Thermal modeling of concentrator assisted solar distillation with water flow over the glass cover. Int. J. Solar Energy 18 (3), 173.
- Tiwari, G.N., Salem, G.M., 1984. Double slope fibre reinforced plastic (FRP) multiwick still. Solar Wind Technol. 1, 229.
- Tiwari, G.N., Yadav, Y.P., 1985. Economic analysis of largescale solar distillation plant. J. Energy Convers. Manag. 25, 423.
- Tleimat, B.W., Howe, E.D., 1966. Nocturnal production of solar distiller. J. Solar Energy 10 (2), 61.
- Tleimat, B.W., Howe. E.D., 1967. Comparison of plastic and glass condensing covers for solar distillers. In: Proceedings of Solar Energy Society, Annual Conference, Arizona.
- Toure, S., Meukam, P., 1997. A numerical model and experimental investigation for a solar still in climatic conditions in Abidjan. J. Renewable Energy 11 (3), 319.
- Varol, H.S., Yazar, A., 1996. A hybrid high efficiency single basin solar still. Int. J. Energy Res. 20, 541.
- Wibulswas, P., Tadtium, S., 1984. Improvement of a basin type solar still by means of a vertical back wall. In: International Symposium Workshop on Renewable Energy Sources, Lahore. Elsevier, Amsterdam.
- Yadav, Y.P., Tiwari, G.N., 1987. Monthly comparative performance of solar stills of various designs. Desalination 67, 565.
- Yadav, Y.P., Tiwari, G.N., 1989. Demonstration plant of fibre reinforced plastic multiwick solar still: an experimental study. J. Solar Wind Technol. 7, 653.
- Zaki, G.M., Al-Turki, A., AI-Fatani, M., 1992. Experimental investigation on concentrator assisted solar stills. J. Solar Energy 11, 193.
- Zein, M., Al-Dallal., 1984. Solar desalination correlation with meteorological parameters. In: IInd Arab International Conference, p. 288.