COLUMBUS BLUE JACKETS 2018-19 MEDIA GUIDE





Table of Contents	Il
Staff Directory	
John P. McConnell, Majority Owner / Governor	
Mike Priest, President / Alternate Governor	3
John Davidson, Pres. Hockey Ops / Alternate Gover	nor4
Executive Staff Profiles	5-7

HOCKEY OPERATIONS

Jarmo Kekalainen, General Manager	9
Hockey Operations Management	10-11
Scouting Staff Profiles	12-14
John Tortorella, Head Coach	15
Coaching Staff Profiles	16-19
Medical Staff Profiles	20-21
Athletic Training & Equipment Staff Profiles	21-22

CLUB INFORMATION

Blue Jackets in the Classroom / CBJ Foundation	24-25
Fan Development	26
Blue Jackets in the Community	27
OhioHealth Ice Haus / Chiller Ice Rinks	28
Nationwide Arena	29
Arena Map & Directions	30
Blue Jackets Television & Radio	31-32

PLAYERS

ILAILIS	
2018-19 Organizational Roster	
Josh Anderson	36-37
Cam Atkinson	38-39
Oliver Bjorkstrand	40-41
Sergei Bobrovsky	42-43
Brandon Dubinsky	44-45
Pierre-Luc Dubois	46-47
Anthony Duclair	48-49
Nick Foligno	50-51
Markus Hannikainen	52-53
Scott Harrington	54-55
Boone Jenner	56-57
Seth Jones	
Joonas Korpisalo	60-61
Dean Kukan	62-63
Sonny Milano	64-65
Ryan Murray	66-67
Riley Nash	68-69
Markus Nutivaara	70-71
Artemi Panarin	72-73
David Savard	74-75
Lukas Sedlak	76-77
Alexander Wennberg	78-79
Zach Werenski	
Vitaly Abramov / Jean-Francois Berube	82-83
Paul Bittner / Alex Broadhurst	
Gabriel Carlsson / Adam Clendening	86-87
Ryan Collins / Tommy Cross	88-89
Zac Dalpe / Jonathan Davidsson	90-91
Maxime Fortier / Nathan Gerbe	92-93
Matiss Kivlenieks / Ryan MacInnis	94-95
Eric Robinson / Justin Scott	96-97
Kole Sherwood / Blake Siebenaler	98-99
Dillon Simpson / Doyle Somerby	

Kevin Stenlund / Calvin Thurkauf Sam Vigneault Emil Bemstrom / Tim Berni	104
Trey Fix-Wolansky / Liam FoudyVladislav Gavrikov / Kale Howarth	107
Marcus Karlberg / Kirill MarchenkoElvis Merzlikins / Carson Meyer	109
Andrew Peeke / Robbie Stucker Daniil Tarasov / Alexandre Texier Peter Thome / Veeti Vainio	111
Veini Vehvilainen / Daniel Zaar Cleveland Monsters (AHL Affiliate)	113

2017-18 SEASON IN REVIEW

Final NHL Standings & Leaders	117-121
NHL Team Rankings	122
Blue Jackets Season Notes	123-128
CBJ Final Statistics	129
CBJ Even/PP/SH/Home/Road Statistics	130
CBJ Time On Ice & Face-Off Percentage	131
CBJ Game-by-Game Results	132-133
CBJ Statistical Breakdown	134-135
CBJ Highs & Lows	136-137
CBJ Injury Report/Transactions	138-139

VS. THE NHL

All Times Describes Other Clubs
All-Time Record vs. Other Clubs
Last 10 Games vs. Other Clubs142-143
Anaheim Ducks
Arizona Coyotes 146-147
Boston Bruins
Buffalo Sabres 150-151
Calgary Flames 152-153
Carolina Hurricanes154-155
Chicago Blackhawks156-157
Colorado Avalanche
Dallas Stars 160-161
Detroit Red Wings 162-163
Edmonton Oilers 164-165
Florida Panthers 166-167
Los Angeles Kings 168-169
Minnesota Wild170-171
Montreal Canadiens 172-173
Nashville Predators174-175
New Jersey Devils176-177
New York Islanders178-179
New York Rangers180-181
Ottawa Senators 182-183
Philadelphia Flyers184-185
Pittsburgh Penguins186-187
St. Louis Blues
San Jose Sharks
Tampa Bay Lightning192-193
Toronto Maple Leafs194-195
Vancouver Canucks
Vegas Golden Knights
Washington Capitals
Winnipeg Jets

RECORD BOOK

All-Time Statistics	. 205-220
Record by Season	. 221-224
Individual Leaders by Season	. 225-228
Top Single Seasons	. 228-231
Career Leaders	. 231-232
Team Records	. 233-243
Player Records	. 244-247
2016-17 Statistics, Notes, Results	. 248-249
2015-16 Statistics, Notes, Results	. 250-251
2014-15 Statistics, Notes, Results	. 252-253

2013-14 Statistics, Notes, Results	254-255
2012-13 Statistics, Notes, Results	256-257
2011-12 Statistics, Notes, Results	258-259
2010-11 Statistics, Notes, Results	260-261
2009-10 Statistics, Notes, Results	262-263
2008-09 Statistics, Notes, Results	264-265
2007-08 Statistics, Notes, Results	266-267
2006-07 Statistics, Notes, Results	268-269
2005-06 Statistics, Notes, Results	270-271
2003-04 Statistics, Notes, Results	272-273
2002-03 Statistics, Notes, Results	274-275
2001-02 Statistics, Notes, Results	276-277
2000-01 Statistics, Notes, Results	278-279

PLAYOFFS

281
282
283
284
285-286
287-289
289-291

HISTORY

John H. McConnell	293
About the Blue Jackets	294
Franchise Timeline	295-302
All-Time Transactions	303-308
All-Time Player Register	309-325
All-Time Numerical Roster	326-328
NHL Draft History	329-331
Personnel & Franchise Firsts	332-334
Blue Jackets Honor Roll & Team Awards	335-338

MEDIA INFORMATION

CBJ Communications Staff & Media Information 340	
NHL Directory / Roster of Officials / Critical Dates341-342	
2018-19 Schedule343	

CREDITS

Blue Jackets Communications Department

VP of Communications & Team ServicesTodd Sharrock	
Director of Communications	Karen Davis
Manager of Communications	Glenn Odebralski
Editorial Assistance	Sean Neidig

Blue Jackets Creative Services Department

Manager	of Advertising & Creative	e ServicesJack Lyttle
Senior Gra	aphic Designer	Jason Duignan
Graphic D	esigner	Andrew Dennis

Photography

Jamie Sabau/Getty Images; Greg Bartram, Cleveland Monsters, Scott Rovak/Getty Images

The information contained in this publication was compiled by the Columbus Blue Jackets Hockey Club and is intended for the personal or editorial use of the media and fans. Any commercial use of this information is prohibited without the written consent of the Columbus Blue Jackets Hockey Club.

All NHL and team logos depicted within this publication are the property of NHL Enterprises, Inc. and the respective teams and may not be reproduced from commercial purposes without that prior written consent of NHL Enterprises, Inc.

COLUMBUS BLUE JACKETS

200 W. Nationwide Blvd., Columbus 0H 43215 Phone: (614) 246-462

OWNERSHIP/SENIOR MANAGEMENT

Majority Owner/Governor:	John P. McConnell
President/Alternate Governor:	Mike Priest
President of Hockey Operations/Alternate C	Governor:John Davidson

EXECUTIVE STAFF - BUSINESS OPERATIONS

Senior Vice President/General Counsel:Greg Kirstein
Senior Vice President/Chief Revenue Officer:Cameron Scholvin
Senior Vice President/Chief Financial Officer:T.J. LaMendola
Vice President, Ticket Sales & Service:Joe Andrade
Vice President, Partner Activation & Premium Service: Becky Coffey
Vice President, Community Development/
Executive Director, CBJ Foundation:Kathryn Dobbs
Vice President, Digital Marketing & Media: Marc Gregory
Vice President, Marketing:J.D. Kershaw
Vice President, Communications & Team Services:Todd Sharrock
Vice President, Corporate Partnerships:Ryan Shirk

HOCKEY OPERATIONS

General Manager:	Jarmo Kekalainen
Associate General Manager:	
Director of Player Personnel:	Basil McRae
Director of Hockey Administration:	Josh Flynn
Assistant to the General Manager:	
Director of High Performance:	Nelson Ayotte
Assistant General Manager, Cleveland	Monsters:Blake Geoffrion
Director of Amateur Scouting:	
Director of European Scouting:	Josef Boumedienne
Assistant Director of Amateur Scouting	g:Chris Morehouse
Amateur Scouts: M	
Marshall Davids	on, Greg Drechsel, Danny Flynn,
Derek Ginnell,	•
Pro Scouts:	Bob Halkidis, Doug MacDonald,
Sam McI	
Pro Video Coordinator:	
Head Athletic Trainer:	Mike Vogt
Assistant Athletic Trainers:	
Equipment Manager:	Tim LeRoy
Assistant Equipment Managers:	
Executive Assistant:	Beth Carlisle

COACHING STAFF

Head Coach:	John Tortorella
Assistant Coaches:Brad Larsen	, Kenny McCudden, Brad Shaw
Goaltending Coach:	Manny Legace
Video Assistant Coach:	Dan Singleton
Strength & Conditioning Coach:	Kevin Collins
Development Coaches:	. Gregory Campbell, Chris Clark
European Development Coach:	Jarkko Ruutu
Goaltending Development Coach:	Jim Corsi
Assistant Development Coach:	Jared Boll
European Prospects Strength & Condition	ning Coach:Daniel Tjarnqvist
Skating Consultant:	Lee Harris

CORPORATE DEVELOPMENT & PREMIUM SEATING

Director of Corporate Partnerships:	Craig Smith
Partnership Activation Manager:	Samantha Hagan
Premium Experience Manager:	Susan Oilar
Corporate Partnership Account Executives	:Justin Baldinger,
Marc Gossel	in, Sam Morgan, Doug Vinci
Premium Relationship Executive:	Morgan Obendorfer
Partnership Activation Specialists:	Caleb Horsley,
	Victoria King, Molly Taylor
Premium Experience Specialist:	Kayla Constantino

COMMUNICATIONS & TEAM SERVICES

Director of Communications:	Karen Davis
Manager of Communications:	Glenn Odebralski
Manager of Team Services:	Julie Gamble
Communications Assistant:	Kaylea Konoval

COMMUNITY & FAN DEVELOPMENT

Associate Executive Director, CBJ Foundation:Katie	Matney
Director of Fan Development & Community Programs:Andee	Boiman
Manager of CBJ Foundation:Darla	Owens
Manager of Education & Community Partnerships:Michelle Brue	ggeman
Grassroots Hockey Manager:Jason Zu	umpano
Mascot Services Coordinator:Andrew Ap	pelhans
Coordinator of Community Dev. & CBJ Foundation: Mered	ith Bush
Fan Development Coordinator:Jo	e Renza

GAME OPERATIONS & EVENT PRESENTATION

Exec. Producer & Sr. Director of Event Presentation:	Derek Dawley
Manager of Event Presentation:	Jason Abbadie
Senior Editor/Producer:	David Traube
Production Manager:	Andy Hookman
Broadcast Engineer:	Rick Shepherd
Producer/Videographer:	Tanner Smith

MARKETING

Director of Marketing:	Jim Riley
Marketing Manager:	Ben Harrison
Manager of Advertising & Creative S	ervices:Jack Lyttle
Senior Graphic Designer:	Jason Duignan
Graphic Designers:	Patrick Cantwell, Andrew Dennis

DIGITAL MARKETING & MEDIA

Director of Digital Media:	TJ Ansley
Director of Digital Marketing & Analytics:	Jeff Eldersveld
CRM Manager:	Amy French
Analysts, Business/Consumer:Cha	arlie Jacobs/Francesco Marini
Digital & Social Media Coordinators: An	thony Allocco, Carson Reider
Marketing Automation Coordinator:	Mitch Berg
CRM Coordinator:	Luke Napolitano

HUMAN RESOURCES & LEGAL

Director of Human Resources:	Becky Magaw
Director, Legal Affairs:	Pete Lovins
Paralegal:	Ken Erney
Human Resources Generalist:	
Payroll & Benefits Coordinator:	Shaun Skaggs
Human Resources Assistant:	Brooklyn Stinson-Hill
Office Manager/Executive Assistant::	Heidi Gibbs

FINANCE & INFORMATION TECHNOLOGY

Director of Finance/Controller:	Joe Rudolf
Director of Information Technology:	Jim Connolly
Senior Accountant:	Zachary Kramer
Staff Accountant:	Nora Ludwig
Accounts Payable Coordinator:	Heather Benintendi
Systems Analyst:	Matthew DeStephen
Technical Support Specialist:	Brad Zarnoch

TICKET SALES & OPERATIONS

Senior Director of Service & Retention:Kelly Jones
Group Sales Manager:Dani Nell
Manager of Season Ticket Services:Carmelo Marzullo
Ticket Operations Manager:Kevin O'Malley
Ticket Operations Specialist: Matt Kill
Group Sales Coordinator:Courtney Crum
Ticket Sales and Service Coordinator:Sarah Page
Ticket Sales Account Executives:Noah Heiber, Chelsea Kempton
Senior Ticket Account Specialist:Cody Craig
Season Ticket Account Specialists:Emily Auker, Maxwell Cohen,
Amanda Crandell, Jared Crockett, Richard Grimshaw
Senior Group Event Specialists:Leah Cover, Grant Jamieson
Group Event Specialists:Alexa Edwards, Mark Kijowski,
Patrick Reilly, Sarah Sculley, Alec Snider
Ticket Sales Consultants:Aaron Best, Brett Dymek, Ricky Frey,
Tyra Keuchler, Noah LaChance, Evan Myers,
Shawn Parsons, Herkko Pollanen, Noah Skladan,
Alli Sobotka, Steven Wilhelm, Brooke Zinader

BROADCASTING

Director of Broadcasting:	Russ Mollohan
Television Play-By-Play Announcer:	Jeff Rimer
Television Color Analyst & Team Ambassador:	Jody Shelley
Radio Play-By-Play Announcer:	Bob McElligott
TV Hosts/Reporter: Bill Davidge, Brian Giesensch	nlag/Dave Maetzold

ARENA MANAGEMENT

General Manager:	Mike Gatto
Associate General Manager:	Derek Smith
Associate General Manager, Ticket	ing & Administration:Cait Schumann
Assistant General Manager, Oper	ations:Mark Greiner
Director of Arena Operations:	Brad Cleveland
Director of Event Production:	Matt Berens
Director of Guest Services:	Michael Hunter
Chief Engineer:	Kevin Herron
Security Manager:	Brian Santiago
Operations Manager:	Todd Martin
Assistant Operations Supervisor:	Adam McClung
Box Office Manager:	Dennis Novak
Event Services Manager:	Elizabeth Fisher
Event Manager:	Meagan Yanczura
Ice Technician:	Ian Huffman
Event Services Coordinator:	Christian Salvito
Audio/Video Engineer:	Jeff Baumgartner
	Jordan Kowbasa
Housekeeping Supervisors:J.R. Ja	ames (Lead Supervisor), Roger Penick, Jr.
Conversion Supervisor:	Robert (BJ) Beach
	Chad Kemp
	Paul Van Culin, Jacob Winner
Engineers:	Mike Perakis, Doug Van Culin
	Jeff James, Anthony Kincaid
	Christopher Brown
	Monett Davis, Christy Swaim
	ott McPherson, Regina Wannemacher
	James Allen, Sal Dell'anno,
	larence Maxwell, Constantine Polites,
	Justin Roberts, Charles Stephens
Administrative Assistant:	Jessica Fortin
Receptionists:	Angela Armocida, Amanda Johnson





JOHN P. MCCONNELL MAJORITY OWNER, GOVERNOR

John P. McConnell is chairman and chief executive officer of Worthington Industries. He is majority owner of the Columbus Blue Jackets National Hockey League franchise and

chairman emeritus of the Columbus Blue Jackets Foundation. The foundation uses the unique resources of its professional athletes, coaches and staff to improve the quality of life throughout central Ohio.

McConnell currently serves as Chairman of the board of directors for OhioHealth and has previously served on the boards of the Greater Columbus Chamber of Commerce, Nationwide Children's Hospital, the YMCA and the Columbus Zoological Association.

Worthington Industries is a leading global diversified metals manufacturing company with 2018 fiscal year sales of \$3.5 billion. Headquartered in Columbus, Ohio, Worthington is North America's premier value-added steel processor providing customers with wide ranging capabilities, products and services for a variety of markets including automotive, construction and

agriculture; a global leader in manufacturing pressure cylinders for industrial gas and cryogenic applications, CNG and LNG storage, Cryogenic transportation and storage and alternative fuel tanks, oil and gas equipment, and consumer products for camping, grilling, hand torch solutions and helium balloon kits; and a manufacturer of operator cabs for heavy mobile industrial equipment; laser welded blanks for light weighting applications; automotive racking solutions; and through joint ventures, complete ceiling grid solutions; automotive tooling and stampings; and steel framing for commercial construction. Worthington employs approximately 12,000 people and operates 84 facilities in 11 countries.

Founded in 1955, the company operates under a longstanding corporate philosophy rooted in the golden rule. Earning money for its shareholders is the first corporate goal. This philosophy serves as the basis for an unwavering commitment to the customer, supplier, and shareholder, and as the company's foundation for one of the strongest employeeemployer partnerships in American industry.

SENIOR MANAGEMENT



MIKE PRIEST PRESIDENT, ALTERNATE GOVERNOR

Michael Priest was named president of the Columbus Blue Jackets on April 19, 2007. As the club's top business executive, he oversees all aspects of the franchise operations and serves

as an alternate governor for the club on all National Hockey League-related matters. He has also served as the president of JMAC, Inc., the parent company of the Blue Jackets, since 2001.

Priest joined JMAC, Inc. as vice president, controller in 1996 and was promoted to vice president and chief financial officer in 1997. JMAC, Inc. is the private family holding company of John P. McConnell and the McConnell family, majority owner of the Blue Jackets. JMAC, Inc. also directs numerous investments and charitable activities for the McConnell family.

Priest began his career in 1986 with the public accounting firm of Meaden & Moore, CPAs. During his tenure with Meaden & Moore, he earned his Certified Public Accountant certificate and achieved partner level.

A native of south central Ohio, Priest graduated cum laude from The Ohio State University with a bachelor's degree in business administration in 1986. He currently serves on the board of directors for Delaware County Bank & Trust as well as the Executive Committee for the Greater Columbus Sports Commission. Priest is one of four managing board members for Columbus Arena Management, LLC (CAM). CAM is the management company for Nationwide Arena.



JOHN DAVIDSON PRESIDENT OF HOCKEY OPERATIONS, ALTERNATE GOVERNOR

John Davidson was named president of hockey operations and alternate governor of the Columbus Blue Jackets in October 2012 and in his role oversees all hockey operations activities for the club.

In his six seasons, Columbus has gone 238-178-42 (.566), including a franchise-best 50-24-8 record (108 pts) in 2016-17 and 45-30-7 (97 pts.), the second-best mark in club history, in 2017-18. The Jackets have registered 42-plus wins in four of the past five campaigns, had three consecutive winning seasons for the first time from 2012-15 and have earned three Stanley Cup Playoff berths.

He joined the Blue Jackets after serving as the president of hockey operations of the St. Louis Blues from 2006-12. During his tenure, the Blues averaged 39 wins and 90 points, including a 49-22-11 record, 109 points and a Central Division title in 2011-12.

One of hockey's most respected figures and the current chairman of the Hockey Hall of Fame selection committee, Davidson has enjoyed a long and distinguished career that spans four decades. Prior to his successful stint with the Blues, he was the longtime analyst for New York Rangers games on Madison Square Garden Network (MSG), as well as various NHL national broadcast partners in the United States and Canada. His outstanding work during a 20-plus year broadcasting career earned him numerous honors.


In 2009, he received the prestigious Foster Hewitt Memorial Award for outstanding contributions as a hockey broadcaster by The Hockey Hall of Fame and was inducted on Nov. 9, 2009. The NHL and USA Hockey honored Davidson with the Lester Patrick Award for his contributions to ice hockey in the United States in March 2004. He also won two New York Emmy Awards for "Outstanding On-Camera Achievement" in 2001 and 1995 and was part of MSG's Rangers broadcast team that won the CableACE Award for "Outstanding Live Event Coverage" in 1994.

Davidson began his broadcast career with MSG in 1983 and then spent two years on the popular "Hockey Night in Canada" from 1984-86. He rejoined MSG prior to the 1986-87 season, beginning a partnership with Rangers play-by-play announcer Sam Rosen that concluded following the 2005-06 season. During that time, Davidson also served as NBC's analyst for the NHL All-Star Game from 1990-93 and was lead analyst for the network's hockey coverage at the 1992 (Albertville, France), 1994 (Lillehammer, Norway), 1998 (Nagano, Japan), 2002 (Salt Lake City) and 2006 (Torino, Italy) Winter Olympic Games. He worked for TBS at the 1990 Goodwill Games, contributed to ABC's coverage of the NHL in 1994 and served on the numberone broadcast team with Mike Emrick for FOX's coverage of the NHL regular season, All-Star Games and Stanley Cup Playoffs and Finals from 1995-1999.

In addition, his work included several All-Star Games and Stanley Cup Finals for OLN, ESPN and SportsChannel, the 1991 Canada Cup for "Hockey Night in Canada" and the 1996 World Cup of Hockey for FX. He served as ESPN's studio analyst for the 1993 Stanley Cup Playoffs. The 2005-06 season marked his final season in the broadcast booth on OLN (now NBC Sports Network) and NBC.

Davidson enjoyed a successful junior career as a goaltender with the Calgary Centennials prior to being selected by the Blues with their first pick, fifth overall, in the 1973 Entry Draft. That year, he became the first goaltender to go directly from junior hockey to the NHL as he appeared in 39 games with St. Louis during the 1973-74 season. After two years with the Blues, he joined the Rangers in June 1975 and went on to play eight seasons in New York. In 1978-79, he went 20-15-4 with a 3.52 goals-against average in 39 games and then went 11-7 with a 2.28 goals-against average in 18 playoff games to lead the Rangers to the Stanley Cup Finals. He was forced to retire due to injuries during the 1982-83 season.

Davidson was born on Feb. 27, 1953 in Ottawa, Ontario and raised in Calgary, Alberta. He and his wife, Diana, are the parents of two daughters, Lindsay and Ashley, and have three grandsons.





CAMERON SCHOLVIN SENIOR VICE PRESIDENT AND CHIEF REVENUE OFFICER

Cameron Scholvin is the senior vice president and chief revenue officer for the Columbus Blue Jackets. He rejoined the organization in August 2016 after previously serving as the club's senior vice

president of corporate development from 2008-12.

In between, Scholvin spent four years as the regional vice president, Midwest region for IMG College from 2012-16. In that role, he oversaw relationships with 14 universities, including BCS schools Ohio State, Michigan, Nebraska, Notre Dame, Kansas and Cincinnati, as well as the Mid-American Conference. He managed IMG College's sponsorship development and partnership marketing efforts to help build the university partner brands while driving significant revenue to the schools.

In his previous stint with the Blue Jackets, he was responsible for the coordination of all sales and service initiatives in the areas of corporate partnerships and premium seating. Scholvin joined the club after spending 11 years with the Orlando Magic, where he served as vice president of corporate partnerships for both the NBA franchise and its official training facility, the RDV Sportsplex. He began his tenure with the Magic as a member of the corporate sales team before being elevated to director of the department.

The Muncy, Pennsylvania native is a graduate of Princeton University. Currently residing in Columbus, he and his wife, Rebekah, are the parents of sons, Tate, Charles, Maverick, and daughter, Elizabeth.



GREG KIRSTEIN SENIOR VICE PRESIDENT AND GENERAL COUNSEL

Greg Kirstein has been the senior vice president and general counsel of the Columbus Blue Jackets since 1998, when the then-NHL expansion franchise opened its doors for business. In that

role, Kirstein serves on the club's executive staff and oversees the team's legal and human resources departments. Kirstein joined the organization after practicing for 16 years as a litigator and sports lawyer. His law firm experience includes Vorys, Sater, Seymour and Pease (1982-87); Squire, Sanders and Dempsey (now Squire, Patton & Boggs) (1987-93) and Ray, Alton and Kirstein (1993-98), while also representing Minor League Baseball's Columbus Clippers and the East Coast Hockey League's Columbus Chill.

A Pittsburgh native, Kirstein received his B.A. in Journalism from The Ohio State University in 1977 and spent three years as a sports writer with The Pittsburgh Press and Miami Herald. Kirstein graduated from the Duquesne University School of Law in 1982. He took a one-year hiatus from practicing law to serve as the assistant athletic director at Temple University from 1985-86.

Kirstein was also one of the original founders and board members of Chiller LLC, the parent company of the Blue Jackets' suburban ice rinks, and served as its president from 1998-2000. He is heavily involved in the community, serving for the past 12 years as a commissioner of the Capital Hockey Conference and serving statewide on the Hockey Advisory Committee for the Ohio High School Athletic Association.

Kirstein also taught sports law at Ohio State's Moritz College of Law for six years and serves as the secretary of the Columbus Blue Jackets Foundation. In 2018, he was inducted into the Bethel Park (PA) High School Great Alumni Hall of Fame. In 2017, Kirstein received the Distinguished Alumni Award from Ohio State's Stadium Scholarship Alumni Society. In 2016, he received the Duquesne University Law School's Distinguished Alumnus Award. He was also named Columbus Business First's Top Corporate Counsel in 2012.

Additionally, he serves as the Athletic Department representative to the Duquesne Alumni Board of Governors.

He and his wife, Joyce, reside in Dublin and are the parents of adult children, Katie and Matt.



T.J. LAMENDOLA SENIOR VICE PRESIDENT AND CHIEF FINANCIAL OFFICER

T.J. LaMendola joined the Columbus Blue Jackets in 1999 as director of finance and was named chief financial officer for the organization in July 2001. His responsibilities include the oversight of

budgeting, forecasting, financial reporting, internal controls, risk management and information technology for the Blue Jackets. In addition to his duties with the club, he also serves as the treasurer for the Columbus Blue Jackets Foundation and is a member of the National Hockey League Pension Society Board of Directors.

LaMendola came to the Blue Jackets from Karrington Health Inc.,

where he served as the controller for the \$50 million public company and was responsible for day-to-day finances from 1997-99. He began his career in public accounting with Deloitte & Touche LLP and spent nearly five years specializing in both manufacturing and service organizations.

A native of Dayton, Ohio, LaMendola attended Miami University in Oxford and earned a bachelor's degree in accounting in 1992. He became a Certified Public Accountant a year later. He and his wife, Sue, are the parents of three sons, Nicholas, Christopher and Andrew. The family resides in Dublin.



JOE ANDRADE VICE PRESIDENT OF TICKET SALES AND SERVICE

Joe Andrade was named the vice president of ticket sales and service for the Columbus Blue Jackets in April 2013. He currently oversees strategy, recruiting, sales training and development for all

ticket sales and service.

Before joining the Blue Jackets, Andrade spent the previous five years as the senior director of ticket sales for the National Basketball Association's Orlando Magic from 2008-13. Prior to his stint with the Magic, he worked for the Los Angeles Clippers, serving as the director

of ticket sales from 2004-08. He also held similar positions with the Miami Heat and New Orleans Hornets. Andrade's sales experience in major league sports also includes time as the director of inside sales and group sales for Major League Baseball's Tampa Bay Rays.

A native of Cohasset, Massachusetts, Andrade received a bachelor's degree in sports management from the University of Massachusetts in 1997. He and his wife, Liz, have been proud foster parents through the Bair Foundation for the past three years and currently reside in Dublin.



BECKY COFFEYVICE PRESIDENT OF PARTNER ACTIVATION & PREMIUM SERVICE

Becky Coffey was named vice president, partner activation and premium service for the Columbus Blue Jackets in July 2018. She was promoted to the position after having served as the club's director

of corporate development services since December 2015.

In her current role, Coffey develops business strategy around partner activation and premium service while overseeing the execution of all elements within more than 100 partnership agreements. Her responsibilities also include managing the customer service provided to more than 100 premium seating owners of suites, loge boxes and terrace tables at Nationwide Arena.

Prior to joining the Blue Jackets, Coffey had been the director of partnership activation for the Chicago Bears, where she supported all team sponsorship activation for corporate partners and managed key league sponsor relationships. Coffey's experience with the NFL club over a 15-year tenure also included various positions in client services, sales and marketing and customer service. Her professional career began with Palace Sports and Entertainment/Detroit Pistons and included experience with the Indiana Pacers.

Coffey is a native of Rensselaer, Indiana and a Butler University graduate. She and her husband, Mike, are the parents of daughters, Kaitlyn and Lylah. The family resides in Dublin.



KATHRYN DOBBSVICE PRESIDENT OF COMMUNITY DEVELOPMENT & EXECUTIVE DIRECTOR OF COLUMBUS BLUE JACKETS FOUNDATION

Kathryn Dobbs is the vice president of community development for the Columbus Blue Jackets and leads the team's philanthropic arm as executive

director of the Columbus Blue Jackets Foundation. In this dual role, Dobbs directs all aspects of the franchise's community-centric activities including fundraising, grant-making, community outreach, and volunteerism. Additionally, Dobbs oversees fan development with an emphasis on growing the game of hockey in Central Ohio. In 2017, Dobbs was named 40 Under 40 by Columbus Business First and the Blue Jackets Foundation was the recipient of the Outstanding Foundation Award by the Association of Fundraising Professionals Central Ohio chapter.

Prior to joining the Blue Jackets, Dobbs served as vice president of philanthropy for YMCA of Central Ohio. Previously, the University of North Georgia graduate spent more than a dozen years as a senior-level executive with the YMCA organization in multiple locations around the United States. During her tenure, she worked with non-profit boards to train and engage volunteers in cause-driven programs and executed nationally and internationally recognized marketing and fundraising campaigns.

Dobbs' experience also includes developing and managing innovative fundraising and promotional programs, multi-channel communication campaigns, and high-profile events. She is a native of Thunder Bay, Ontario and currently lives in suburban Columbus with her daughter, Myah.



MARC GREGORY VICE PRESIDENT OF DIGITAL MARKETING AND MEDIA

Marc Gregory was named the vice president of digital marketing and media for the Columbus Blue Jackets in July 2011. He is responsible for the club's overall digital strategy including website,

social media, mobile initiatives, customer relationship management, research and analytics. In addition, he oversees the club's broadcast department and partnerships with television rights holder FOX Sports Ohio, flagship station Sports Radio 97.1 The Fan, and Blue Jackets Radio Network affiliates.

Gregory joined the organization as director of advertising and promotions in 1999, was promoted to executive director of marketing in 2004 and was named vice president of marketing in May 2006.

Gregory came to Columbus after spending five years with the LPGA's Giant Eagle Classic, serving as the senior tournament coordinator directing the sales, marketing, public relations and operations efforts surrounding the event.

A native of Youngstown, Ohio, Gregory is a 1994 graduate of the University of Michigan. He and his wife, Melissa; daughters, Emerson and Kellyn; and son, Vincent reside in Powell.



J.D. KERSHAW VICE PRESIDENT OF MARKETING

J.D. Kershaw was named vice president of marketing for the Columbus Blue Jackets in July 2011 and oversees the club's event and partnership marketing efforts, as well as its advertising, creative

services, event presentation and promotions initiatives. He joined the Blue Jackets in 2000 as director of fan development and was promoted to director of marketing & fan development in 2006.

Prior to his arrival in Columbus, he spent two years working for the National Hockey League's European office from 1998-2000 and served as a marketing manager for the San Jose Sharks from 1994-97.

A native of Niagara Falls, Ontario, Kershaw received a bachelor's degree in public policy from Hamilton College, where he was also a member of the school's hockey team. He and his wife, Kimberly, are the parents of a son, Trebor, and daughters, Jadia and Clara Mac. The family resides in Lewis Center.



TODD SHARROCK VICE PRESIDENT OF COMMUNICATIONS AND TEAM SERVICES

Todd Sharrock serves as the vice president of communications and team services for the Columbus Blue Jackets. He is responsible for the club's media relations and publicity initiatives, editorial

content and the production of team publications, as well as team services efforts that include the coordination of team travel, player relocation and serving as a liaison between the club's business and hockey operations departments.

Sharrock joined the Blue Jackets in February 2000 and has been actively involved in the club's community relations programs, as well as the development and implementation of its website operations and social media initiatives.

He came to Columbus after spending five seasons with the International Hockey League's Houston Aeros from 1994-99 and serving as a media relations consultant for Houston NFL Holdings LLC during its successful bid to acquire an expansion franchise (Texans). He served as the assistant director of public relations for the NHL's Dallas Stars in 1993-94 and director of public relations with the Dallas Freeze of the Central Hockey League in 1992-93.

A native of Galion, Ohio, Sharrock attended The Ohio State University, where he earned a bachelor's degree in journalism and a master's degree in sport management. He currently serves on the Board of Commissioners for the Greater Columbus Sports Commission. He and his wife, Krystal, are the parents of a son, Landry, and daughter, Maggie. The family resides in New Albany.



RYAN SHIRK VICE PRESIDENT OF CORPORATE PARTNERSHIPS

Ryan Shirk was named vice president of corporate partnerships for the Columbus Blue Jackets in December 2016. Shirk, who had a previous five-year stint with the club, returned to Coumbus

after spending two seasons as director of corporate partnerships with the Cleveland Browns. With the Browns, he helped lead the NFL club to record numbers related to new sponsorship sales.

During his initial tenure with the Jackets from 2010-15, Shirk served as an account executive before being promoted to director

of corporate development. He originally came to Columbus after working in both the NBA and Major League Baseball with the New Orleans Hornets and Tampa Bay Rays, respectively, as a top performing account executive in ticketing, premium seating and sponsorship sales.

A native of Toledo, Ohio, Shirk earned a bachelor's degree in business management from Grove City College of Grove City, Pennsylvania. He and his wife, Tiffaney, are the parents of two daughters, Vivian and Audrey, and son, Bennett.

HOCKEY OPERATIONS





JARMO KEKALAINEN GENERAL MANAGER

Jarmo Kekalainen was named the third general manager in Columbus Blue Jackets history on February 13, 2013. Since his arrival, the Blue Jackets have enjoyed their best stretch in club history, posting the best record in franchise history in

2016-17 (50-24-8, 108 pts) and the second-best mark in 2017-18 (45-30-7, 97 pts.). Columbus has also registered 42-plus wins in four of the past five campaigns, had three consecutive winning seasons for the first time from 2012-15 and earned three Stanley Cup Playoff berths during his tenure.

Kekalainen has also served as assistant general manager for Finland's World Cup of Hockey 2016 team and at the 2014 Olympic Games in Sochi, Russia, where the squad won a bronze medal. He arrived in Columbus after a stint as the president and general manager of Jokerit in the Finnish Elite League from 2010-13.

Kekalainen spent eight seasons with the St. Louis Blues from 2002-10. He joined the club as director of amateur scouting and was named assistant general manager and director of amateur scouting in 2005. In that role, he was involved in all facets of hockey operations, including professional scouting efforts and overseeing the club's amateur scouting and draft preparations. During his eight years in St. Louis, the Blues drafted players such as David Backes, Roman Polak, David Perron, T.J. Oshie, Patrik Berglund and Alex Pietrangelo.

Kekalainen was a member of the Ottawa Senators organization from 1995-2002, serving as director of player personnel for three years and also overseeing the amateur draft and the club's scouting efforts in Europe. While working with the Senators, he also served

as general manager of IFK Helsinki in the Finnish Elite League from 1995 to 1999 and led the club to the league championship in 1998.

Αs player, а Kekalainen appeared in 55 career NHL games with the Senators and Boston Bruins during a six-year career. A left wing, he scored five goals and added eight assists for 13 points with penalty minutes, including a career-high 1-5-6 and 14 penalty minutes in 28 games with the Senators during the 1993-94 season. He also played in the American Hockey League and his native Finland before wrapping up his playing career with Vasteras IK in the Swedish Elite League in 1994-95.

Before signing with the Bruins, Kekalainen played two seasons at Clarkson University from 1987-89. He was named to the Eastern Collegiate Athletic Conference First All-Star Team after tallying 19-25-44 and 47 penalty minutes in 31 games during the 1988-89 season. He also represented Finland at the 1986 World Junior Championships and the 1991 Canada Cup Tournament.

Kekalainen was born on July 3, 1966 in Tampere, Finland. He has a bachelor's degree in management from Clarkson University and a master's in business marketing from the University of Tampere.

He and his wife, Tiina, are the parents of daughters, Emilia and Sofia.







BILL ZITO ASSOCIATE GENERAL MANAGER

Bill Zito was named associate general manager of the Columbus Blue Jackets on Sept. 6, 2018 after serving as the club's assistant general manager since joining the organization on Aug. 12, 2013. He

brings nearly three decades of experience encompassing a variety of aspects of the game of hockey to the organization.

Since joining the Blue Jackets, he has been an integral part of the club's management team in the areas of contract negotiations, scouting and player evaluation, salary cap management and budgeting. He also is the general manager of the Cleveland Monsters, Columbus' American Hockey League affiliate, that captured the first Calder Cup championship in franchise history in 2016.

Zito served as the general manager of the United States Men's National Team that captured bronze at the 2018 IIHF World Championships in Denmark and was a member of the management team for the Team USA squad that won a bronze medal at the 2015 IIHF World Championships.

Zito joined the Blue Jackets after using scouting as a platform to

build Acme World Sports into one of the top hockey agencies in the business. In 2013, Forbes ranked Acme as the eighth-most valuable hockey agency in the world with almost \$200 million in contracts under management. In 2007, The Hockey News lauded Zito in their "genius" issue for his scouting prowess, noting his ability to uncover late-round or undrafted, lesser-known players as well as the top picks.

As the agency's founder and president, he represented players such as Vezina Trophy and Conn Smythe Trophy winner Tim Thomas, Vezina Trophy winner Tuukka Rask, Vezina Trophy finalist Antti Niemi and All-Stars Kimmo Timonen and Brian Rafalski.

He is a graduate of Yale University, where he played varsity hockey from 1984-87. After a one-year stint playing hockey in Europe, Zito attended law school at the University of Wisconsin and during that time served as an assistant coach for the Badgers hockey team. Upon earning his law degree, he practiced appellate litigation and sports law in Chicago before founding Acme in 1995.

Zito was born on September 16, 1964 in Pittsburgh, Pennsylvania. He and his wife, Julie, are the parents of twin daughters, Gigi and Frankie, and son, Billy.



BASIL McRAE DIRECTOR OF PLAYER PERSONNEL

Basil McRae was named the Blue Jackets' director of player personnel on July 6, 2016, rejoining the club after originally serving as a scout in 2013-14.

McRae, who has been a part owner of the Ontario Hockey League's London Knights

since 2000, also spent the past two years as alternate governor and general manager of the club. Last season, London captured OHL and Memorial Cup championships. Prior to his original stint in Columbus, McRae served as a scout for the St. Louis Blues for five seasons.

In addition to nearly two decades of scouting experience, McRae played 16 seasons in the NHL between 1981-96, registering 53 goals and 83 assists for 136 points with 2,453 penalty minutes in 576 games with the Quebec Nordiques, Toronto Maple Leafs, Detroit Red Wings, Minnesota North Stars, Tampa Bay Lightning, St. Louis Blues and Chicago Blackhawks. The Beaverton, Ontario native was a fifth round pick of Quebec in the 1980 NHL Draft.

He and his wife, Jill, are the parents of son, Philip, and daughters, Alexandra and Abigail.



JOSH FLYNN DIRECTOR OF HOCKEY ADMINISTRATION

Josh Flynn is the director of hockey administration for the Columbus Blue Jackets. He is responsible for assisting in all facets of the hockey operations department, including salary cap management, contract negotiations

and research, salary arbitration, statistical research and strategic planning, and he is the club's liaison to the National Hockey League regarding matters pertaining to the NHL-NHLPA collective bargaining agreement.

Flynn joined the Blue Jackets hockey operations department in June 2008 after spending the previous two seasons with KO Sports Agency in Denver, Colorado, where he worked on contract negotiations for several NHL players represented by the agency.

Flynn was born on December 8, 1982 in Toronto, Ontario. He received a bachelor's degree in political science from the University of Toronto in 2004 and earned his Juris Doctorate from the Sturm College of Law at the University of Denver in 2007.

He and his wife, Jen, reside in Upper Arlington with her daughter, Parker.



TOM BARK ASSISTANT TO THE GENERAL MANAGER

Tom Bark joined the Columbus Blue Jackets' hockey operations department in 2015. He currently serves as the assistant to the general manager and is responsible for assisting the senior hockey operations

staff with player evaluation, hockey operations research and development, data analytics, and strategic planning.

Bark also served as analytics consultant for the South Korean Ice

Hockey Team for the 2018 Winter Olympics and the 2018 IIHF World Championships. He previously spent three years with Acme World Sports as an associate specializing in regulatory compliance, player evaluation and global market dynamics.

Bark was born in Seoul, South Korea and raised in Toronto. He graduated from Lake Forest College in 2013, and earned Juris Doctorate from Moritz College of Law at The Ohio State University in 2017.



NELSON AYOTTE DIRECTOR OF HIGH PERFORMANCE

Nelson Ayotte joined the Columbus Blue Jackets in July 2016 as high performance consultant and now serves as the club's director of high performance.

Ayotte joined the Blue Jackets after spending the previous 11 seasons with

the St. Louis Blues as their strength and conditioning coach. He is recognized as one of the top sports performance training coaches in the world and is a level five rating with the National Canadian Coaching Program which is its highest rating.

Ayotte was chosen as Canadian coach of the year in 1998 and Quebec coach of the year in 1998, 1999 and 2000. He also won the

Canadian Military Land Forces Coach of the Year in 2002. Ayotte has coached with Canadian National teams, US Olympic track and field, and worked with several professional athletes in the NHL, NFL, MLB, NBA and PGA. He has lectured on training methodology across North and South America and also in Europe.

Ayotte is an innovator of sports training and holistic physical fitness with several supplement products and training systems to his credit. He graduated from the International Coaching School of the University of Victoria B.C and is a Master-course conductor of the National Coaching Institute of Montreal, Quebec. Nelson and his wife, Esther, have two sons, Jeremy and Nicolas.



BLAKE GEOFFRIONASSISTANT GENERAL MANAGER, CLEVELAND MONSTERS

Blake Geoffrion was named assistant general manager of the Cleveland Monsters on July 19, 2016 after spending two of the previous three seasons as a professional scout with the Blue Jackets.

The native of Brentwood, Tennessee registered eight goals and five assists for 13 points with 34 penalty minutes in 55 career NHL games with the Nashville Predators and Montreal Canadiens from 2010-12. He also appeared in 84 AHL games with Milwaukee and

Hamilton, notching 21-43-64 and 59 penalty minutes.

Nashville's first pick, 56th overall, in the 2006 NHL Draft, Geoffrion collected 55-59-114 and 147 career NCAA games in four seasons at the University of Wisconsin from 2006-10. Geoffrion won the Hobey Baker Award as the top collegiate player in the nation in 2009-10 after recording 28-22-50 in 40 games for the Badgers in 2009-10. He also helped Team USA capture bronze at the 2007 IIHF World Junior Championships and gold at the 2006 IIHF World U18 Championships. He and his wife, Katelyn, and daughter, Blake, reside in Chicago.



VILLE SIREN DIRECTOR OF AMATEUR SCOUTING

Ville Siren was named director of amateur scouting of the Columbus Blue Jackets on July 6, 2016 after serving as the club's head amateur scout since joining the organization on July 8, 2013.

Siren spent nine seasons as a member of the St. Louis Blues scouting staff from 2003-13. During that time, he was instrumental in the club's selection of current NHL players such as Vladimir Tarasenko (1st Rd., 2010), Lars Eller (1st Rd., 2007), Patrik Berglund (1st Rd., 2006), Nikita Nikitin (5th Rd., 2004) and Roman Polak (6th Rd., 2004).

Prior to joining the Blues, he spent the 2002-03 season working with Tampere of the Finnish Elite League and scouted for the Washington Capitals from 1999-2002. A defenseman, Siren was selected by the

Hartford Whalers in the second round, 23rd overall, of the 1983 NHL Draft and made his NHL debut with the Pittsburgh Penguins during the 1985-86 season. He went on to register 14 goals and 68 assists for 82 points with 276 penalty minutes in 290 career NHL games with the Penguins and Minnesota North Stars from 1985-90.

He also played nine seasons in Finland, Sweden and Switzerland before retiring in 1999, and represented Finland in numerous international competitions including the 1984 and 1992 Olympic Games, 1987 and 1991 Canada Cup tournaments, 1983 and 1984 World Junior Championships and 1985, 1991 and 1993 World Championships. Siren was born on Feb. 11, 1964 in Tampere, Finland. He is the father of a son, Viktor.



JOSEF BOUMEDIENNE DIRECTOR OF EUROPEAN SCOUTING

Josef Boumedienne was promoted to director of European scouting on July 6, 2016 after originally joining the Blue Jackets as its European scout on July 8, 2013.

Boumedienne retired from hockey in

2013 following a 17-year playing career in North America and Europe that concluded with HC Slovan Bratislava in the Kontinental Hockey League. After being selected by New Jersey in the fourth round, 91st overall, in the 1996 NHL Draft, he played in the NHL and American Hockey League

from 2000-04 and 2007-09, collecting 4-12-16 and 36 penalty minutes in 47 career NHL games with New Jersey, Tampa Bay and Washington and 33-143-176 and 443 penalty minutes in 295 career AHL games. He also played in Sweden, Finland, Switzerland and Russia during his career and represented Sweden at the 1997 and 1998 World Junior Championships.

Boumedienne was born on Jan. 12, 1978 in Stockholm, Sweden. He and his wife, Petra, are the parents of three sons, Sami, Sascha and Wilson.



CHRIS MOREHOUSE ASSISTANT DIRECTOR OF AMATEUR SCOUTING

Chris Morehouse was named assistant director of amateur scouting of the Columbus Blue Jackets on July 6, 2016. He most recently served as a pro scout for the club after originially joining the Jackets'

scouting department as an amateur scout in 2013.

Morehouse joined the Blue Jackets after graduating from St. Thomas

University in Fredericton, New Brunswick. As a player, Morehouse spent three seasons with the Moncton Wildcats of the Quebec Major Junior Hockey League from 2005-08. He played professionally for two seasons in the ECHL and Central Hockey League from 2009-11 before playing two seasons and earning his degree at St Thomas. Morehouse is a native of Saint John, New Brunswick. He currently lives in Canton, Michigan with his wife, Ashley, their son, Judson, and their two dogs.



MIKE ANTONOVICH AMATEUR SCOUT

Mike Antonovich joined the Columbus Blue Jackets as an amateur scout in 2014. Prior to joining Columbus, he served as an amateur scout with the St. Louis Blues from 1997-2014 and served as an assistant coach

in the International Hockey League, coaching the Minnesota Moose in 1995-96 and Phoenix Roadrunners in 1996-97.

He played 14 seasons as a professional between 1972-96 and recorded 10 goals and 15 assists for 25 points with 37 penalty minutes in 87 career

NHL games with the Minnesota North Stars, Hartford Whalers and New Jersey Devils from 1975 to 1984.

Selected by the Minnesota North Stars with their eighth selection, 113th overall, at the 1971 NHL Draft, he spent most of his career in the WHA, tallying 182-188-370 and 195 penalty minutes in 486 career games with the Minnesota Fighting Saints, Edmonton Oilers and New England Whalers from 1972-79 after playing at the University of Minnesota for three seasons. He is a native of Calumet, Minnesota.



MARSHALL DAVIDSON AMATEUR SCOUT

Marshall Davidson was hired by the Blue Jackets as an amateur scout on July 16, 2013. He had spent the previous five seasons serving in a similar capacity within the St. Louis Blues organization.

A native of Calgary, Alberta, Davidson has extensive coaching experience, having been involved with various Bantam and Midget

AAA programs in western Canada for over 25 years. He served behind the bench alongside current president and CEO of Hockey Canada, Tom Renney, with the Columbia Valley Rockies of the Kootenay International Jr. Hockey League for several years, helping to guide the team to back-to-back Keystone Cup championships in the late-1980s. Marshall and his wife, Barb, have two children, Heather and Robbie.



GREG DRESCHEL AMATEUR SCOUT

Greg Drechsel joined the Columbus Blue Jackets as an amateur scout in August 2011 after spending the previous eight years at Clarkson University, most recently serving as associate head coach. During that time

he helped the Golden Knights win one ECAC regular season title, a league tournament championship and a pair of berths in the NCAA tournament.

Prior to his arrival at Clarkson, he was a member of the Los Angeles Kings scouting staff from 1996-03, including serving as the assistant

director of amateur scouting from 2000-03. He began his coaching career as an assistant at Clarkson from 1989-93 before stints at Miami (Ohio) University in 1993-94 and at the University of Denver from 1994-96.

Drechsel is a 1988 graduate of Colgate University, where he earned a bachelor's degree in psychology and registered 52-78-130 and 216 penalty minutes in 128 career games. He and his wife, Sandy, are the parents of daughters, Madeline and Hannah. The family resides in Potsdam, New York.



BOB HALKIDIS PRO SCOUT

Bob Halkidis joined the Columbus Blue Jackets as a professional scout in July 2013. He played 16 seasons as a professional between 1985-01 and registered eight goals and 32 assists for 40 points with 825 penalty minutes in 256 career NHL games with

Buffalo, Los Angeles, Toronto, Detroit, Tampa Bay and the New York Islanders from 1985 to 1996.

A defenseman and forward, Halkidis was selected by the Buffalo Sabres in the fourth round, 81st overall, at the 1984 NHL Draft and made his NHL debut with the Sabres during the 1985 Stanley Cup Playoffs. He was part of three championship teams in three different leagues during his career, winning the 1987 Calder Cup (AHL) with Rochester, 1996 Turner Cup (IHL) with Utah and a title in Finland in 1998 with HIFK Helsinki. A native of Toronto, Ontario, Halkidis resides in Charlotte, North Carolina with his wife, Stacy, sons, Beau and Brennan, and daughter, Haley.



SAM MCMASTER PRO SCOUT

Sam McMaster was named a pro scout for the Columbus Blue Jackets in August 2011. He has been a member of the Blue Jackets organization since 1999, serving as an amateur scout prior to his promotion.

A highly respected judge of talent with over 20 years of NHL experience working in hockey operations for several teams, McMaster

served as the general manager of the Los Angeles Kings from 1994-97. He also spent many successful years as an administrator in junior hockey.

While working in the Ontario Hockey League, he served as the general manager of the Sudbury Wolves and the Sault Ste. Marie Greyhounds, helping his teams to 10 playoff berths in 11 seasons, three regular season championships and one playoff championship. A native of Vancouver, British Columbia, he and his wife, Colleen, reside in Phoenix, Arizona.



RICH SUTTER PRO SCOUT

Longtime NHL player Rich Sutter joined the Columbus Blue Jackets as a pro scout in 2016 after serving as an assistant coach at the University of Lethbridge during the 2015-16 campaign. He previously served as

a pro scout with the Minnesota Wild from 1999-2005 and Phoenix Coyotes from 2005-08 and was assistant general manager of the Western Hockey League's Lethbridge Hurricanes from 2008-10.

Sutter was the Pittsburgh Penguins' first pick, 10th overall, in the 1982 NHL Draft and made his NHL debut during the 1982-83 campaign. He went on to record 149 goals and 166 assists for 315 points with 1,411

penalty minutes in 874 career NHL games with the Penguins, Philadelphia Flyers, Vancouver Canucks, St. Louis Blues, Chicago Blackhawks, Toronto Maple Leafs and Tampa Bay Lightning during a 13-year playing career from 1982-95.

Prior to making his NHL debut, the Viking, Alberta native spent three seasons with the WHL's Lethbridge Broncos, registering 98-79-177 in 193 career games from 1980-83. Along with his twin brother, Ron, he led the Hurricanes to a Memorial Cup in 1983 after posting 37-30-67 in 64 regular season games and adding 14-9-23 in 17 playoff contests. He is one of six brothers who reached the NHL in the late-1970s and early-1980s and combined to tally 2,936 points in 4,994 games.



MILAN TICHY AMATEUR SCOUT

Milan Tichy has been a member of the Blue Jackets scouting staff since 1999, serving as a part-time European scout from 1999-2008 before being promoted to full-time amateur scout in 2008. He scouts

players in the Czech Republic, Slovakia, Finland, Russia, Sweden and Germany. Prior to joining the Blue Jackets, he served as a part-time amateur European scout for the Nashville Predators.

Tichy was the Chicago Blackhawks' eighth pick, 153rd overall, in the 1989 Entry Draft. He made his NHL debut in 1992-93 with the Blackhawks. and registered five assists and 40 penalty minutes in 23 career games with the Blackhawks and New York Islanders spanning 1992-1996 before a back injury in 1996 forced him to retire from hockey.

Prior to making his NHL debut, Tichy spent four seasons in the International Hockey League from 1991-96, totaling 32-103-135 and 206 penalty minutes in 190 career games with the Indianapolis Ice and Denver Grizzlies. He spent the 1993-94 season with the Moncton Hawks of the American Hockey League, collecting 1-20-21 and 103 penalty minutes in 48 games.

Tichy spent the 1987-1991 seasons playing in the Czech Elite League for Plzen and Trencin. He also represented the National Team in 1990-91 and in 1989 helped Team Czechoslovakia win the bronze medal at the World Junior Championships, while being named to the tournament's All-Star Team. He and his wife, Michaela, are the parents of sons, Jeremy and Nicholas.



FEDOR TYUTIN PRO SCOUT

Former Blue Jackets defenseman Fedor Tyutin rejoined the organization as a scout prior to the 2018-19 season. The blueliner ranks second on the franchise's list in games played and sits atop the club's all-time list

for a defenseman in assists and points with 39-146-185 and 351 penalty minutes in 553 career contests over eight seasons from 2008-16. The native of Izhevsk, Russia collected 55-209-264 and 548 penalty minutes in 872 career NHL games with the New York Rangers, Blue Jackets and

Colorado Avalanche from 2003-17.

Tyutin represented Russia at various international tournaments, including representing the country in the 2006, 2010 and 2014 Olympic Games. He also participated in three IIHF World Championships (2008, 2011 and 2013) and two IIHF World Junior Championships (2002 and 2003).

He and his wife, Sarah, are the parents of daughters, Leeza, Nina and Danika

SCOUTING STAFF AMATEUR:

Oscar Akerlund Simon Barrette Danny Flynn Derek Ginnell Stephane Leblanc Dave Peters Boris Yemelyanov

PRO:

Doug MacDonald

PRO VIDEO COORDINATOR:

Jim Viers

SKATING CONSULTANT:

Lee Harris





JOHN TORTORELLA HEAD COACH

John Tortorella was named head coach of the Columbus Blue Jackets on October 21, 2015. He has compiled a 575-462-138 record (.548 points percentage) in 1,175 games during his NHL coaching career with

the Tampa Bay Lightning, New York Rangers, Vancouver Canucks and Blue Jackets. His teams have qualified for the Stanley Cup Playoffs 10 times and he led the Lightning to the 2004 Stanley Cup championship and the Rangers to the 2012 Eastern Conference Final.

He is the winningest coach in Blue Jackets history as he has led the club to a 129-87-23 record (.588) in 239 games. Columbus earned back-to-back berths in the Stanley Cup Playoffs for the first time in 2017 and 2018. his first two full seasons behind the bench.

Tortorella won his second Jack Adams Award as the NHL's Coach of the Year after he led the Blue Jackets to the best season in franchise history in 2016-17 (50-24-8, 108 points), finishing with the fourth-best record in the NHL and reaching the Stanley Cup Playoffs for the third time in franchise history.

The Boston native ranks first all-time among U.S.-born coaches in NHL wins and in March 2013 became the 30th coach in NHL history to record 400 wins. On Mar. 19, 2016, he became the 26th coach in League history to reach 1,000 games as a head coach in a 6-3 win over the New Jersey Devils and on Dec. 18, 2016, he became the 24th coach to record 500 victories in a 4-3 overtime win at Vancouver.

Tortorella made his NHL head coaching debut with Tampa Bay and compiled a 239-222-74 record in 535 games during six-plus seasons with the club from 2001-08. He led the Lightning to the Southeast Division title in 2002-03 and 2003-04. In the latter campaign, he won the Jack Adams Award as the club went 46-22-14 (106 points) and won the Stanley Cup.

He joined the Rangers in February 2009 and posted a 171-118-30 record in 319 games with the club, including a four-game stint as interim coach during the 1999-00 season. He led New York to the playoffs on four occasions and ranks fourth on the club's all-time wins list and is fifth in games coached. In 2011-12, he guided the Rangers to the third-best regular season in franchise history with a 51-24-7 mark (109 points) and a spot in the Eastern Conference Final. He joined the Canucks prior to the 2013-14 campaign and guided the club to a 36-35-11 mark.

Internationally, Tortorella served as head coach for Team USA at the World Cup of Hockey 2016 and was an assistant coach with Team USA at the 2010 Olympic Games, helping the club capture a silver medal. He also served as head coach at the 2008 World Championships and was an assistant coach for Team USA at the 2005 World Championships.

He began his coaching career in 1986-87 with the Virginia Lancers of the Atlantic Coast Hockey League, leading the club to a championship and winning Coach of the Year honors in back-to-back seasons in 1986-87 and 1987-88. He returned to coaching with the American Hockey League's Rochester Americans from 1995-97 and won the 1996 Calder Cup championship in his first season. He went on to serve as an assistant coach with the Buffalo Sabres, Phoenix Coyotes and Rangers.

As a player, Tortorella was a member of the Salem State College team before transferring to the University of Maine, where he spent three seasons. During the 1981-82 season, Tortorella played for Kristianstads IK in Sweden before returning to play in the ACHL with the Hampton Roads Gulls, Erie Golden Blades and Virginia Lancers.

Tortorella was born on June 24, 1958. He and his wife, Christine, are the parents of daughter, Brittany, and son, Dominick. Actively involved in the community, Tortorella and his family support numerous causes through The John and Christine Tortorella Family Foundation. Animal rescue and fundraising for local shelters is a passion for the Tortorella family.

CAREER RECORD			KEG	REGULAR SEASON						PLAYOFFS		
VEAD												

YEAR	TEAM	LEAGUE	GP	W	L	OT	PTS.	PCT.	RESULTS
1986-87	Virginia	ACHL	58	36	19	3	75	.647	Won ACHL Championship
1987-88	Virginia	AAHL	43	37	5	1	75	.872	Lost in League Final
1995-96	Rochester	AHL	80	37	34	9	83	.519	Won Calder Cup
1996-97	Rochester	AHL	80	40	30	10	90	.563	Lost in Second Round
1999-00	NY Rangers	NHL	4	0	3	1	1	.125	Did not qualify
2000-01	Tampa Bay	NHL	43	12	27	4	28	.326	Did not qualify
2001-02	Tampa Bay	NHL	82	27	40	15	69	.421	Did not qualify
2002-03	Tampa Bay	NHL	82	36	25	21	93	.567	Lost in East Conf. Semifinals
2003-04	Tampa Bay	NHL	82	46	22	14	106	.646	Won Stanley Cup
2005-06	Tampa Bay	NHL	82	43	33	6	92	.561	Lost in East Conf. Quarterfinals
2006-07	Tampa Bay	NHL	82	44	33	5	93	.567	Lost in East Conf. Quarterfinals
2007-08	Tampa Bay	NHL	82	31	42	9	71	.433	Did not qualify
2008-09	NY Rangers	NHL	21	12	7	2	26	.619	Lost in East Conf. Quarterfinals
2009-10	NY Rangers	NHL	82	38	33	11	87	.530	Did not qualify
2010-11	NY Rangers	NHL	82	44	33	5	93	.567	Lost in East Conf. Quarterfinals
2011-12	NY Rangers	NHL	82	51	24	7	109	.665	Lost in East Conf. Finals
2012-13	NY Rangers	NHL	48	26	18	4	56	.583	Lost in East Conf. Semifinals
2013-14	Vancouver	NHL	82	36	35	11	83	.506	Did not qualify
2015-16	Columbus	NHL	75	34	33	8	76	.507	Did not qualify
2016-17	Columbus	NHL	82	50	24	8	108	.659	Lost in East Conf. Quarterfinals
2017-18	COLUMBUS		82	45	30	7	97	.591	Qualified as East Conf. 1st WC
CBJ Totals			239	129	87	23	281	.588	
NHL Totals			1,175	575	462	138	1,288	.548	
AHL Totals			160	77	64	19	173	.541	



BRAD LARSEN ASSISTANT COACH

Brad Larsen joined the Columbus Blue Jackets as an assistant coach on June 16, 2014 after spending two seasons as head coach of the Springfield Falcons, the club's American Hockey League affiliate at the time.

Originally hired by the Falcons as an assistant coach prior to the 2010-11 season, Larsen was promoted to head coach on May 21, 2012 and guided the club to a 92-45-15 record and a pair of Northeast Division titles in his two campaigns behind the bench. In his first year, he led Springfield to a 45-22-9 record (99 pts.), which represented a 21-point improvement over

the previous season. The Falcons posted the first 100-point campaign in franchise history in 2013-14, finishing with the AHL's third-best record at 47-23-6 (100 pts.).

Larsen enjoyed a 13-year playing career that saw him register 19 goals and 29 assists for 48 points and 134 penalty minutes in 294 NHL games with the Colorado Avalanche and Atlanta Thrashers. He also appeared in 384 career AHL contests before retiring at the end of the 2009-10 season.

Larsen was born on June 28, 1977 in Nakusp, British Columbia. He and his wife, Hannah, are the parents of a son, Ty, and daughter, Faith. The family resides in New Albany.



BRAD SHAW ASSISTANT COACH

Brad Shaw was named assistant coach of the Columbus Blue Jackets on June 17, 2016, joining the club after spending the previous 10 years with the St. Louis Blues. He served as an assistant coach from 2006-12 and associate coach from 2012-16. During his

tenure in St. Louis, he helped the club to six appearances in the Stanley Cup Playoffs in his final eight seasons, including each of the final five, and a berth in the Western Conference Final in 2015-16.

Shaw joined the Blues after serving as an assistant coach and interim head coach with the New York Islanders in 2005-06. He spent the previous three seasons as head coach of the Cincinnati Mighty Ducks, Anaheim's American Hockey League affiliate, leading the club to a pair of appearances in the Calder Cup Playoffs and a 44-31-4-1 record in 2004-05. He also served as an assistant coach with the Tampa Bay Lightning

(1999-00), head coach of the International Hockey League's Detroit Vipers (2000-01) and assistant coach with the AHL's Springfield Falcons (2001-02).

A defenseman, Shaw played 15 seasons in the NHL, IHL and AHL from 1984-99. He made his NHL debut in 1985-86 with the Hartford Whalers and went on to appear in 377 career games, registering 22 goals and 137 assists for 159 points and 208 penalty minutes with the Whalers, Ottawa Senators, Washington Capitals and Blues. He was named to the NHL All-Rookie Team with Hartford in 1989-90. During that time, he also spent two seasons as a player-assistant coach with the Detroit Vipers from 1995-97 and helped the club win the IHL's Turner Cup championship in 1996-97

Shaw was born on April 28, 1964 in Cambridge, Ontario. He and his wife, Mary, are the parents of three children, Taylore, Brady, and Caroline.



KENNY MCCUDDEN ASSISTANT COACH

Kenny McCudden joined the Columbus Blue Jackets coaching staff in June 2015 after spending 16 seasons as the skating and skills coach of the American Hockey League's Chicago Wolves.

McCudden originally joined the Wolves in 1994, spent three seasons with the club from 1994-97 and then returned prior to the 2002-03 season. He was a part of teams that qualified for the former International Hockey League Turner Cup Playoffs three times and the American Hockey League Calder Cup Playoffs on eight occasions. He helped the Wolves advance to the 2005 Calder Cup Final and capture the Calder Cup championship in 2008.

McCudden has worked with numerous NHL players and instructed at prospect camps for the Colorado Avalanche, St. Louis Blues and Atlanta

Thrashers, as well as the Ontario Hockey League's Sudbury Wolves and the Ontario Hockey Association. He was the skating and skills coach for the United States Women's National Team from 2011-14. His stint with Team USA included serving as a scout for the silver medal-winning squad at the 2014 Winter Olympics in Sochi, Russia.

The Chicago native was born on August 6, 1961. He has worked with thousands of youth and amateur players in the Chicago-area as operator and owner of Ice Company Hockey Schools since 1990. He began his career with the Chicago Blackhawks in 1979 as a 17-year-old stick boy and was the team's assistant equipment manager when he left the organization in 1985.

McCudden and his wife, Cathy, reside in Columbus.



MANNY LEGACE GOALTENDING COACH

Manny Legace joined the Blue Jackets on July 5, 2018 after spending five seasons as the goaltending coach for the club's American Hockey League affiliates, the Cleveland Monsters and Springfield Falcons.

Legace, enjoyed an 18-year playing career

that included 11 NHL seasons in which he compiled a 187-99-41 record with a 2.41 goals-against average (GAA), .912 save percentage (SV%) and 24 shutouts (SO) in 365 games with the Los Angeles Kings, Detroit Red Wings, St. Louis Blues and Carolina Hurricanes. He was a member of Detroit's 2002 Stanley Cup championship squad and represented St. Louis at the 2008 NHL All-Star Game.

The Toronto, Ontario native helped Canada win a silver medal at the 1994 Winter Olympic Games a year after being named the top goaltender and winning a gold medal at the 1993 IIHF World Junior Championships. He was an AHL All-Star and earned the Baz Bastien Award as the AHL's Top Goaltender in 1995-96 and was an Ontario Hockey League All-Star and the league's Goaltender of the Year with the Niagara Falls Thunder in 1992-93.

In addition to working with goaltenders in the Blue Jackets organization for several years, Legace has extensive teaching and coaching experience. He opened his first hockey school in 1996, served as goaltending coach for USHL's Muskegon Lumberjacks and has operated Legace Hockey Academy in southeast Michigan since 2012.



KEVIN COLLINS STRENGTH & CONDITIONING COACH

Kevin Collins was named strength and conditioning coach for the Columbus Blue Jackets on June 29, 2010.

Collins joined the Blue Jackets after spending the previous five seasons with

the Buffalo Sabres organization as strength and conditioning/video coach. He spent two seasons with the Portland Pirates (2008-10) and the previous three with the Rochester Americans (2005-08), the Sabres' American Hockey League affiliates. He started his career as an intern for

Sabres Strength and Conditioning Coach Doug McKenney in 2004-05.

A Detroit, Michigan native, Collins played four years of collegiate hockey at SUNY Brockport, where he graduated with degrees in Exercise Physiology and Business Management. He is certified through National Strength and Conditioning Association (NSCA) as a certified strength and conditioning specialist.

Collins was born April 11, 1982. He and his wife, Amanda, are the parents of daughters, Audrey and Karli, and reside in Blacklick.



DAN SINGLETON VIDEO ASSISTANT COACH

Dan Singleton joined the Blue Jackets in September 2000 as video coordinator. He was named video assistant coach in June 2011. He came to Columbus after spending the previous six years as the video coordinator for the Michigan State University hockey team. He also served as a video coach for Team USA's Men's Ice Hockey Team that earned a bronze medal at the 2015 IIHF World

Championships in Prague, Czech Republic.

Born in Boulder, Colorado, he grew up in Ottawa, Ontario and attended McGill University in Montreal, earning a bachelor's degree in physical education in 1994. He then went to Michigan State, where he earned a master's degree in sports psychology in 1998.



CHRIS CLARK DEVELOPMENT COACH

Former Columbus Blue Jackets forward Chris Clark joined the organization's hockey operations department on June 5, 2012, when he was named development coach for the club.

In his role, Clark works with young players throughout the organization, assisting with the development of prospects playing in the professional minor leagues, various major junior leagues and college hockey.

Clark registered 103-111-214 and 700 penalty minutes in 607 career NHL games with the Blue Jackets, Washington Capitals and Calgary Flames. The South Windsor, Connecticut native appeared in 89 games with

Columbus between 2009-11 and notched 8-12-20 and 59 penalty minutes while serving as an alternate captain. He spent four-plus seasons with the Capitals, tallying 60-63-123 and 278 penalty minutes in 240 games with the club and serving as captain from 2006-09.

Calgary's third pick, 77th overall, in the 1994 NHL Draft, Clark earned All-ECAC honors during four seasons at Clarkson University from 1994-98. He spent six seasons in the Flames organization from 1998-04, including 2003-04 when he collected 10-15-25 and 106 penalty minutes in 82 games and added 3-3-6 and 30 penalty minutes in 26 playoff games to help the Flames reach the Stanley Cup Final.



GREGORY CAMPBELL DEVELOPMENT COACH

Former Blue Jackets forward Gregory Campbell joined the organization's hockey operations department in 2017 as a development coach. In his role, Campbell works with young players throughout the

organization, assisting with the development of prospects playing in the professional minor leagues, including spending time throughout the season with the Cleveland Monsters, as well as various major junior leagues and college hockey.

Campbell recorded 71-116-187 and 696 penalty minutes in 803 career NHL games with the Blue Jackets, Boston Bruins and Florida Panthers

from 2003-16. The native of London, Ontario appeared in all 82 games with Columbus in 2015-16, registering 3-8-11 and 78 penalty minutes. He played in five seasons with the Bruins from 2010-15, tallying 39-52-91 and 306 penalty minutes in 358 games with the club and helped Boston win the Stanley Cup in 2011 with 1-3-4 in 25 playoff games.

Florida's third round pick, 67th overall, in the 2002 NHL Draft, Campbell made his NHL debut with the Panthers in 2003-04 and notched 29-56-85 and 312 penalty minutes in 363 games over seven seasons. The forward notched 42-81-123 and 261 penalty minutes in 185 career Ontario Hockey League games with the Plymouth Whalers and Kitchener Rangers from 2000-03, helping the Rangers capture the CHL Memorial Cup in 2003.



JARKKO RUUTU EUROPEAN DEVELOPMENT COACH

Jarkko Ruutu joined the Columbus Blue Jackets in 2015 as the club's first European development coach. In his role, Ruutu primarily works with young players throughout the organization, assisting in


the development of prospects playing in professional leagues and various major junior leagues across Europe.

Ruutu tallied 58-84-142 and 1,078 penalty minutes in 652 career NHL games with the Vancouver Canucks, Pittsburgh Penguins, Ottawa Senators and Anaheim Ducks over a 10-year career. A native of Vantaa, Finland, he registered career highs in goals, assists (tied), points, games

played (tied) and penalty minutes with 12-14-26 and 144 penalty minutes in 82 games with Ottawa in 2009-10.

Vancouver's third pick, 68th overall, in the 1998 NHL Draft, Ruutu also posted 77-91-168 and 1,072 penalty minutes in 318 career games in Finland's Liiga with HIFK and Jokerit before finishing his playing career with EHC Biel-Bienne in the Swiss league in 2014-15. He represented Finland at the 2002, 2006 and 2010 Olympics as well as the 1998, 2001, 2005, 2006, 2007 and 2009 IIHF World Championships and 2004 World Cup.

He and his wife, Sofia, are the parents of a daughter, Greta. The family resides in Helsinki, Finland.



JIM CORSI GOALTENDING DEVELOPMENT COACH

Jim Corsi was named the club's goaltending development coach on Aug. 21, 2018 and will work with the club's goaltending prospects throughout the system. He brings over 40 years of

experience to the organization as a player, coach, manager and analyst. Prior to spending the 2017-18 season as a coach at his alma mater, Concordia University, the Montreal, Quebec native served as goaltending coach for the St. Louis Blues from 2014-17.

He spent 16 seasons as the goaltending coach with the Buffalo Sabres, working with the organization's goaltenders and prospects throughout the system. During his tenure, Corsi helped develop Vezina Trophy

winners Ryan Miller (2009-10) and 2014 Hockey Hall of Fame goaltender Dominik Hasek (1998-99, 2000-01). He also has served as a coach for the Italian Men's and Canadian Women's National teams, along with professional European (Schwenningen HC, German League,) junior (OHL's St. Michael's Majors) and collegiate programs (Ottawa University, McGill University, Concordia University).

Corsi's playing career included stints with the NHL's Edmonton Oilers and the World Hockey Association's Quebec Nordiques. He also played internationally in Europe, Russia and China from 1980-92. He represented Italy numerous times in international competition, including the 1984 Winter Olympics and eight World Ice Hockey Championships (1981-83, 1985-87, 1989-90).



JARED BOLL ASSISTANT DEVELOPMENT COACH

Veteran Blue Jackets forward Jared Boll rejoined the organization as an assistant development coach prior to the 2018-19 season.

Boll, who spent the past two seasons

with the Anaheim Ducks, retired following the 2017-18 campaign having registered 28 goals and 38 assists for 66 points with 1,298 penalty minutes in 579 games during his 11-year NHL career. The 32-year-old spent nine seasons in Columbus, tallying 27-35-62 and 1,195 penalty minutes in 518 games from 2007-16. He is the club's all-time leader in penalty minutes

and ranks fourth in games played.

Born in Charlotte, North Carolina and raised in Crystal Lake, Illinois, Boll was selected by the Blue Jackets in the fourth round, 101st overall, at the 2005 NHL Draft. After spending two seasons with the Ontario Hockey League's Plymouth Whalers from 2005-07, he made his NHL debut the following season and notched 5-5-10 and a career-high 226 penalty minutes in 75 games with the Jackets. He set a career high in points with 4-10-14 in 75 games in 2008-09 and scored a career-best seven goals and added five assists for 12 points in 73 contests in 2010-11.

He and his wife, Lauren, reside in Upper Arlington, Ohio.



DANIEL TJARNQVIST EUROPEAN PROSPECTS STRENGTH & CONDITIONING COACH

Daniel Tjarnqvist joined the organization as European Prospects Strength and Conditioning Coach prior to the 2018-19 campaign.

Tjarnqvist retired in 2014-15 after a

20-year playing career across several leagues, including the NHL, SHL, KHL and DEL. The defenseman was selected in the fourth round, 88th overall, by the Florida Panthers in the 1995 NHL Draft and tallied 18 goals and 72 assists for 90 points and 128 penalty minutes in 352 career NHL

games with the Atlanta Thrashers, Minnesota Wild, Edmonton Oilers and Colorado Avalanche from 2001-09.

Born in Umea, Sweden, Tjarnqvist finished his playing career with Kolner Haie in the German League from 2012-15 and also played in the KHL with Lokomotive in 2007-08 and 2009-11. He represented Sweden in various international tournaments, including the 2006 Winter Olympics, 2004 World Cup and 2000-04 IIHF World Championships.

He and his wife, Louise, are the parents of two sons, Jacob and Axel. The family resides in Stockholm, Sweden.



JOSEPH RUANE, D.O. MEDICAL DIRECTOR

Dr. Joseph Ruane is the medical director for the Columbus Blue Jackets and has been a member of the club's medical team since the inaugural 2000-01 season. He is the founder and medical director of the McConnell Spine, Sport and Joint Center and is a Clinical Assistant Professor of Sports

Medicine at The Ohio State University College of Osteopathic Medicine. He is also the co-founder of the OhioHealth Sports Medicine Institute.

With his passion for athletics, Dr. Ruane's special interests include regenerative tissue therapies, soft-tissue pain syndromes, challenges of the aging population

and patient education. He has earned several awards for excellence in teaching and clinical service, and is published in peer-reviewed journals and texts. He also travels nationally, educating his peers in musculoskeletal medicine.

Dr. Ruane graduated from the Philadelphia College of Osteopathic Medicine and served his residency at Doctors Hospital in Columbus, where he was chief resident in Family Medicine. He completed a Fellowship in Sports Medicine with Horizon Orthopedic, the team physicians for MLB's Cleveland Indians.

To learn more about Dr. Ruane and his practice, visit www. spinesportandjointcenter.com.



GREG BELLISARI, M.D. TEAM PHYSICIAN

Dr. Greg Bellisari is a Board Certified orthopedic surgeon with fellowship training in Sports Medicine. A Florida native, he completed undergraduate training and medical school at The Ohio State University.

Dr. Bellisari went on to complete a fellowship

training program in Sports Medicine at OrthoCarolina while caring for amateur, collegiate and professional athletes. He is a former professional athlete who played

in the NFL after playing college football at Ohio State.

As a medical professional, Dr. Bellisari has been involved in multiple youth and high school sports programs. He is a member of the OhioHealth Sports Medicine Institute and enjoys taking care of central Ohio athletes at all levels. He was nationally nominated as a "Best Doctor" in orthopedic sports medicine in 2017-18 and earned "teacher of the year" for his involvement in the orthopedic residency program.



JASON DAPORE, D.O. TEAM PHYSICIAN

Dr. Jason Dapore is a fellowship-trained sports medicine physician with special interests in musculoskeletal ultrasound, platelet rich plasma injection therapy, osteopathic manipulative therapies and sports performance. With his passion for sports and an active lifestyle, Dr.

Dapore has dedicated his career to restoring patients—at all levels of activity—back to their fullest.

Dr. Dapore received his medical degree from the Ohio University College of Osteopathic Medicine. He served as Chief Resident for Doctors Hospital Family

Medicine program and completed his Primary Care Sports Medicine Fellowship at The Ohio State University.

Dr. Dapore was recently named to *Columbus Business First* Forty Under 40 Class of 2013. His practice is dedicated to comprehensive non-operative musculoskeletal care from acute injuries to chronic musculoskeletal pain. Dr. Dapore is a proud member of the OhioHealth Sports Medicine Institute.

To learn more about Dr. Dapore and his practice, visit www. spinesportandjointcenter.com or follow him on Twitter @jdapore.



MARK TRIFFON, M.D. TEAM PHYSICIAN

Dr. Mark Triffon specializes in fractures, pediatrics, sports medicine and shoulder, elbow and knee disorders. Along with providing care to the Columbus Blue Jackets, Dr. Triffon serves as head team physician for Rahal Letterman Racing and assists with care of the Columbus Crew SC

and numerous local high schools.

Dr. Triffon earned his Doctorate Degree in Medicine from The Ohio State University, College of Medicine and Public Health. He completed a residency in orthopedic surgery at the University of Southern California, Los Angeles, and a Fellowship in Sports Medicine at the Minneapolis Sports Medicine Center, Minneapolis, Minnesota.

Prior to his tenure as an assistant professor of orthopedic surgery at The Ohio State University, he was a clinical instructor of orthopedics and rehabilitation at Vanderbilt University. Dr. Triffon is a proud member of the OhioHealth Sports Medicine Institute.

To learn more about Dr. Triffon and his practice, visit www.ortho-ohio.com.



GREGORY A. REKOS, D.D.S., M.S. TEAM PHYSICIAN

Dr. Gregory Rekos graduated with honors from West Virginia University School of Dentistry. He completed his specialty training in Oral and Maxillofacial Surgery at The Ohio State University, where he also earned his master's degree. He is board certified by the American Board of Oral and

managing facial trauma, orthognathic surgery, as well as the removal of wisdom teeth and placement of dental implants.

As a former athlete, Dr. Rekos appreciates the injury potential in any sporting activity and has treated athletes of all ages and skill levels. His private practice is located in Dublin, Ohio. He maintains hospital privileges at both Dublin Methodist Hospital and Grant Medical Center.

To learn more about Dr. Rekos and his practice, visit www.omfso.com.



Dr. Rekos practices the full scope of oral surgery with a special interest in



RICHARD SCHEETZ, D.D.S., M.S. TEAM PHYSICIAN

Dr Richard Scheetz, a native of Boardman Ohio, is a board certified Oral and Maxillofacial Surgeon and has been a team physician during 13 of the club's 15 seasons. He has been voted the best Oral and Maxillofacial Surgeon by his peers in central Ohio in the most recent poll for dentists. He has

given lectures to physicians and dentists locally, regionally, nationally and internationally on topics relative to Oral and Maxillofacial (jaw and face) surgery.

Dr. Scheetz was a varsity wrestler at The University of Notre Dame and received his dental and Oral and Maxillofacial surgery training at The Ohio State University,

MEDICAL SUPPORT STAFF DENTISTRY: Andy Gilbert, D.D.S, M.S.

Andy Gilbert, D.D.S, M.S. Dante Colosimo, D.D.S Douglas Goff, D.D.S **NEUROPSYCHOLOGIST:**

Robert Bornstein, PhD

where he also earned a Master's Degree in Anatomy. Part of his training included serving as an honorary registrar in London, England at Westminster Hospital. He was a member of the Maxillofacial Trauma Team at Grant Medical Center for 15 years and has also treated athletes from professional basketball, football, lacrosse, and soccer. His practice primarily focuses on oral and facial reconstruction (orthognathic surgery), dental implants and wisdom teeth removal and he maintains hospital privileges at OhioHealth hospitals Grant Medical Center and Dublin Methodist Hospital.

To learn more about Dr Scheetz and his practice, visit www.omfso.com.

OPHTHALMOLOGY:

Ken Cahill, M.D. Greg Denaeyer, O.D. Alice Epitropoulos, M.D. Karl Pappa, M.D. John Stechschulte, M.D.

TEAM PHYSICAL THERAPIST:

Ryan Goodman, MPT, OhioHealth



MIKE VOGT HEAD ATHLETIC TRAINER

Mike Vogt joined the Columbus Blue Jackets as the head athletic trainer during the summer of 2008 after spending seven seasons with the Minnesota Wild as the club's assistant athletic trainer. He served as an athletic trainer for Team USA's Men's Ice Hockey Team that earned a bronze

medal at the 2015 IIHF World Championships in Prague, Czech Republic.

During the lockout season of 2004-05, Vogt served as the head athletic trainer for the University of Minnesota's men's hockey team. Prior to joining the Wild, he served as the head athletic trainer/strength and conditioning coach for the WNBA's Minnesota Lynx and the head athletic trainer/strength and conditioning coach for

the two-time ABL Champion Columbus Quest. Vogt brings 22 years of amateur and professional sports medicine experience to the Blue Jackets.

A native of Canton, Ohio, Vogt earned his bachelor of science degree from The Ohio State University in 1994. He is also certified as a Certified Strength and Conditioning Specialist, earning that certificate in 1999. He is a member of the National Athletic Trainers' Association, Ohio's Athletic Trainers' Association, Professional Hockey Athletic Trainer's society, and the National Strength and Conditioning Association.

He and his wife, Monica, reside in Upper Arlington with their son, Cole, and daughter, Olivia.



CHRIS STRICKLAND ASSISTANT ATHLETIC TRAINER

Chris Strickland joined the Columbus Blue Jackets as assistant athletic trainer in 2008 after spending the previous four years with the Colorado Rockies Baseball Club, where he was named the 2007 Colorado Rockies Player Developmental Man of the Year. His experience

also includes five years in the NBA with the Minnesota Timberwolves, Cleveland Cavaliers and Dallas Mavericks, as well as serving as the head athletic trainer with the Saint Paul Saints Baseball Club for six years.

He is a graduate of the University of North Texas, where he received a degree in kinesiology and biology with an emphasis in sports medicine. He earned a master's of science degree in rehabilitative science from The California University of Pennsylvania in 2009.

A nationally certified athletic trainer, Strickland is a member of the Professional Hockey Athletic Training Society (PHATS), NATA and the Southwest Athletic Trainers' Association, and was active in the Professional Baseball Athletic Trainers' Society from 2004-08.

He and his wife, Zenia, are the parents of daughters, Azul, Genesis and Cielo, and son, Presley.

2018-19 COLUMBUS BLUE JACKETS MEDIA GUIDE / BLUEJACKETS.COM



NATES GOTO ASSISTANT ATHLETIC TRAINER

Naoto "Nates" Goto joined the Columbus Blue Jackets as assistant athletic trainer in June 2012. Prior to joining the club, he spent seven seasons with the New York Islanders, including six as the assistant athletic trainer and one as the team's massage therapist.

He arrived in New York after serving as the head athletic trainer for the Niagara University men's ice hockey team from 1996-2005. During that time, he also worked with the Florida Panthers as an athletic trainer and was the head athletic trainer for the 2003 Men's NCAA Frozen Four Tournament held

at HSBC Arena in Buffalo, New York. His experience also includes stints at Siena College, Rensselaer Polytechnic Institute, the Arena Football League's Albany Firebirds, as well as at the 1992 USA Cup Hockey Tournament and the summer Empire State Games from 1991-96.

A member of the National Athletic Trainers' Association, Goto received a bachelor's degree in physical education from Nippon Sports Science University in Tokyo, Japan and a master's degree in physical education while completing the N.A.T.A. Approved Graduate Athletic Training Curriculum at Western Michigan University.



TIM LEROY EQUIPMENT MANAGER

Tim LeRoy joined the Columbus Blue Jackets as equipment manager prior to the inaugural 2000-01 season and has over 20 years of experience in professional hockey. He came to Columbus after spending six years with the Florida Panthers, most recently as the

club's associate equipment manager.

The Kalamazoo, Michigan native began his career with the International Hockey League's Kalamazoo Wings as an assistant equipment manager from 1987-90. He then spent three years with the Kansas City Blades, San Jose's IHL affiliate, from 1990-93. Tim and his wife, Angie, are the parents of a son, Kolter and reside in Westerville..



JAMIE HEALY ASSISTANT EQUIPMENT MANAGER

Jamie Healy has served as the assistant equipment manager for the Columbus Blue Jackets since prior to the inaugural 2000-01 season. He also recently served as an equipment manager for Team USA's Men's Ice Hockey Team that earned a bronze medal at

the 2015 IIHF World Championships in Prague, Czech Republic.

Prior to coming to Columbus, Healy spent the 1999-00 season as equipment manager for the East Coast Hockey League champion Peoria Rivermen. The Kalamazoo, Michigan native has also served as the equipment manager for the Alexandria Warthogs (WPHL, 1998-99) and Kalamazoo Wings (IHL, 1993-95).

His family includes wife, Darlene, and sons, Garrett, and Brendan. The family resides in Columbus.



JASON STYPINSKI ASSISTANT EQUIPMENT MANAGER

Jason Stypinski joined the Blue Jackets as an equipment assistant prior to the 2005-06 season. Prior to joining the club, he served as a facilities director for the Chiller Ice Rinks and also worked Blue Jackets games as a locker

room attendant for visiting teams playing at Nationwide Arena.

Stypinski spent several years as an equipment manager in the ECHL, serving in that capacity for the Peoria Rivermen (2000-01), Jackson Bandits (1999-00), Columbus Chill (1996-99) and Jacksonville Lizard Kings (1995-96).

CLUB INFORMATION









BOOK JACKETS READING INCENTIVE PROGRAM

The Book Jackets reading program, presented by College Advantage, is a literacy incentive initiative established by the team in 2000 using the excitement of Columbus Blue Jackets hockey to encourage students in grades K-8 to spend more time reading. The program is easy for teachers to implement and helps students to become all-star readers by tracking minutes read and providing great Blue Jackets incentives to reach reading goals.

POWER PLAY CHALLENGE

The Blue Jackets have introduced a new initiative for central Ohio elementary schools - Blue Jackets Power Play Challenge, a FREE, hockey-themed wellness curriculum to assist physical education teachers in the fight against childhood obesity. The program, offered at no cost to the school, is centered around five CBJ-themed activities that students can complete during PE class focused on staying active and making healthy choices. Each school receives complimentary street hockey equipment, staff training and curriculum, student incentives, and a field trip to an OhioHealth Chiller location for ice skating along with a stick and ball for each student to keep to further encourage play at home.

STUDENT ACHIEVERS Powered by AEP

The Columbus Blue Jackets are proud to offer Student Achievers as a program that recognizes high performing and improved students for their academic accomplishments in grades K-12. Through Student Achievers, students that receive straight A's, or improve a full letter grade in one subject, over the course of a grading period are eligible to receive FREE Blue Jackets tickets.

FUTURE GOALS - HOCKEY SCHOLAR™ Powered by EVERFI

The NHL and the NHL Players Association have launched a North American education initiative, Future Goals - Hockey Scholar[™]. The online course is a unique tool that leverages the exciting game of hockey to teach science, technology, engineering and math (STEM) concepts to students in grades 4-8. This course, aligned to state science and math standards, also introduces students to STEM careers in hockey.

PARTNERS IN EDUCATION

Avondale Elementary, on the near west side of Columbus, is the Blue Jackets' official "Adopt-A-School" partner. This partnership includes beautification projects at the school by team staff and volunteers, Career Day presenters, guest speakers, and engaged Blue Jackets staffers that participate as pen pals with students. The students also visit Nationwide Arena for an annual party during which they meet their pen pals.

For more information about the Blue Jackets Community Education initiatives, visit BlueJackets.com/Education.







The Columbus Blue Jackets Foundation is dedicated to the health and wellness of children in central Ohio. The Foundation dedicates time, resources, and financial support to organizations making a difference in the areas of pediatric cancer, reading, fitness through play, and the growth and development of amateur hockey.

This year, the Foundation announced a total of \$1,100,000 awarded to local charitable and youth hockey organizations for the current grant cycle, the third year in a row the total has surpassed \$1,000,000. Since its inception in 2000, the Foundation has awarded over \$10.4 million to various nonprofit organizations throughout central Ohio.







FIGHT AGAINST PEDIATRIC CANCER

Through a variety of fundraisers, the team and Foundation have raised over \$2.5 million to help fund programs at Nationwide Children's Hospital and other local organizations supporting pediatric cancer patients and their families. The Foundation also works to ease the stress on pediatric cancer families by hosting them at games, providing opportunities to interact with players, and funding summer camps.

FITNESS THROUGH PLAY

The team and Foundation are committed to encouraging the use of proper safety equipment and teaching kids to take care of their bodies, primarily through the distribution of sport helmets. Each year, the Foundation and Nationwide Children's Hospital team up to distribute Blue Jackets-branded bike helmets to area youth visiting the hospital as a result of head traumas or as a preventive measure. The Foundation also supports playground building in an effort to provide children with safe places to exercise and interact.

GROWTH & DEVELOPMENT OF AMATEUR HOCKEY

With the help of Blue Jackets players, the Foundation has helped support youth hockey teams through sponsorships and clinics. Since 1995, the number of registered youth hockey players in the Columbus area has increased from 150 to over 4,500. In addition, through partnerships with Columbus Ice Hockey Club and the city parks and recreation departments, kids have the opportunity to learn street hockey through the Foundation's Skills & Drills program.

READING

In addition to keeping kids healthy through fitness, the Foundation is committed to their health and wellness through reading. In a partnership with PNC Bank and the YMCA of Central Ohio, Time Out to Read encourages kids to read for 30 minutes a day. Through a continuing partnership with the Columbus Metropolitan Library, the Foundation is providing support for several Homework Help Centers in new branches opening in the next year. The collaboration also encompasses the Yellow Apron Program to provide reading buddies for children visiting the library.

For more information about the Blue Jackets Foundation, visit Blue Jackets. com/foundation.



FOUNDATION

DEVELOPMENT

The Columbus Blue Jackets and the Columbus Blue Jackets Foundation are committed to the development of youth and amateur hockey. From street hockey initiatives to learn-to-play programs, our goal is to remove barriers of entry and introduce more families into the hockey community.

Through a variety of programming and events, the Columbus Blue Jackets Fan Development Department aims to introduce and enourage participation in the sport of hockey to as many people as possible, educate these new fans about the game and assist in the development of the hockey community at all levels. For more information, visit www.bluejackets.com/community.



GET OUT AND LEARN!

The Blue Jackets invite first-time participants, boys and girls ages 5 to 8, to try hockey for free through the Get Out And Learn! (GOAL!) program. These FREE hour-long clinics are held year-round at local rinks introducing the sport to almost 500 kids each year. Participants receive their own CBJ-branded stick, jersey and winter gloves to keep.



BLUE JACKETS LEARN TO PLAY

Part of a National Hockey League-wide initiative in partnership with the National Hockey League Players' Association, the Blue Jackets Learn to Play program will provide first-time participants, between 5-8 years of age, free head-to-toe equipment, age appropriate instruction through USA Hockey and certified coaching, led by former Blue Jackets player Andrew Cassels, in a fun and safe atmosphere. This program is designed to reduce cost barriers associated with an introductory program, and serve as a next step for kids that can already skate on their own, but have not yet participated in any organized hockey programs.



STREET HOCKEY

Through partnerships with the YMCA of Central Ohio and city parks and recreation departments, the Blue Jackets have bolstered their street hockey offerings to include one-time community clinics, staff training, curriculum and equipment donation. These free, grassroots initiatives - CBJ Hockey To Go, Summer Takeover, Street Jackets and Skills & Drills - provide kids the opportunity to learn the basic skills of hockey while developing important life skills. All a kid needs to participate is a pair of sneakers.



SHOOTOUT SHOWCASE

Launched during the 2010-11 season the Shootout Showcase is an annual event featuring youth hockey clubs from around the state of Ohio, competing in a single elimination shootout tournament featured on FOX Sports Ohio during Blue Jackets broadcasts.



HIGH SCHOOL HOCKEY

The Blue Jackets support the growth and awareness of high school hockey across Ohio. To support central Ohio high school hockey the Blue Jackets Cup is the regular season ending tournament for 40 high school hockey teams playing in the Capital Hockey Conference and the Ohio Scholastic Hockey League. The Blue Jackets and Nationwide Arena, in partnership with the Ohio High School Athletic Association, host the OHSAA Championships every March along with the Sr. All-Star Game. In addition, all OHSAA team jerseys are on permanent display at Nationwide Arena.



OHIO AAA BLUE JACKETS

The Ohio AAA Blue Jackets program was formed to create, develop, and maintain an elite hockey program in Ohio focused on player development that provides the training and environment for players to fully develop and enhance their skills. This program also aims to provide the elite player with the support necessary to succeed as a student-athlete, and also assist and promote player advancement to the junior and collegiate level. There are currently eight boys teams from squirt major to midget major level.



BLUE JACKETS MOBILE TOUR Presented by OhioHealth

The Blue Jackets Mobile Tour, presented by OhioHealth, features a 50' promotional truck that has been co-branded and customized to convert into a fully furnished lounge area where fans can gather at events across Ohio. The truck is equipped with a 22' retractable awning that comes off the side of the vehicle and covers the space that is appointed with custom flooring, couches, high-top tables and chairs, three 60" televisions and replica CBJ locker stalls. Additional attractions include a skee-puck game and video gaming consoles.

Throughout the year, Blue Jackets players, team personalities, staff and season ticket holders give their time, attention and care to give back to the community. For more information about the Blue Jackets in the community, visit bluejackets.com/community.













ANNUAL HOSPITAL VISIT

The Blue Jackets' visit to Nationwide Children's Hospital has become a long-standing tradition for the organization. On this day, all CBJ players visit children receiving various treatments. During this visit, the players provide each child with a Boich Courage Kit filled with CBJ toys.

HOCKEY FIGHTS CANCER

In conjunction with the National Hockey League's Hockey Fights Cancer initiatives, the Blue Jackets hold a variety of special activities throughout the selected month including hospital visits, hosting numerous cancer patients to home games and making donations to the cause. On one special game, the Blue Jackets also wear specially designed lavender jerseys during pregame warm-ups at Hockey Fights Cancer Night presented by OhioHealth to honor those who have battled and are currently battling cancer.

PLAYER DAY OF SERVICE Presented by Kroger

Each season, the Blue Jackets players spend a day off the ice helping serve the community at various non-profits like Mid-Ohio Foodbank, the Furniture Bank of Central Ohio and LifeCare Alliance.

TOY DRIVE

Through a joint partnership, the Blue Jackets support The Big 10TV Toy Drive to collect toys at an in-game toy drive for the Salvation Army's Christmas Cheer program, which makes holiday gifts possible for families in need.

BLOOD DRIVE

Each year, the Columbus Blue Jackets and OhioHealth team up with American Red Cross during September to make a goal to help save lives at the annual "Hockey: It's In Your Blood!" blood drive at Nationwide Arena.

RECYCLE THE GAME

In an effort to eliminate barriers to playing hockey, the Blue Jackets Foundation collects used equipment to be sold at an annual sale at an OhioHealth Chiller Ice Rink to offer pre-owned equipment at affordable prices. Proceeds are then reinvested in the local youth hockey community.

MILITARY APPRECIATION

The Blue Jackets salute those who served or are currently serving the nation's armed forces during the club's annual Military Appreciation Night presented by Elk & Elk. As a way to show support and gratitude for all active and retired service members, the Blue Jackets wear specially designed camouflage-style jerseys during pregame warm-ups and provide over 1,000 tickets for service members to enjoy the game. In addition to this special evening, a member of our military is recognized at every home game.



One outstanding feature that sets Nationwide Arena apart as a premier sports and entertainment facility is the OhioHealth Ice Haus, the club's official practice rink attached to the main arena. The Blue Jackets hold the distinction of being the first team in the National Hockey League to have its practice rink located at the same location where it plays its games. This unique configuration has since been used as a model for new NHL buildings.

The OhioHealth Ice Haus is a 63,000-square foot facility located on the west side of Nationwide Arena. It contains four separate team locker rooms and one officials' room. As the practice home of the Blue Jackets and the official home rink of the Ohio Junior Blue Jackets Tier 1 AAA hockey program and several Central Ohio high school teams, the OhioHealth Ice Haus features fixed seating for 750 people and an overall capacity of 1,500.

In addition, the facility is also used for youth hockey, figure skating, public skating and private rentals. During Blue Jackets games, fans may check out the action within the OhioHealth Ice Haus from the open viewing areas located on the main concourse and inside the arena's pub.



In addition to the OhioHealth Ice Haus in downtown Columbus, other facilities within the family of OhioHealth Chiller Ice Rinks include three suburban locations that each feature dual rinks – OhioHealth Chiller Dublin, OhioHealth Chiller Easton, and OhioHealth Chiller North. Outside of central Ohio, the Chiller Ice Rinks group operates NTPRD (National Trail Parks and Recreation District) Chiller in Springfield, Ohio, as well.

With demand for ice at unprecedented levels in Central Ohio, expansion plans to add a third ice sheet at Chiller North were announced in January 2018. The expansion at Chiller North, which will encompass approximately 30,000 square feet at a cost of \$5 million and will add one regulation National Hockey League rink, 200 x 85 feet, four public locker rooms with shower facilities, as well as two larger private locker rooms that can serve as home base for area high school or travel hockey teams. The additional sheet of ice will provide approximately 80 weekly hours for high demand programming at the facility.

For additional information on any of the rinks, visit www. thechiller.com.





OhioHealth Ice Haus

200 W. Nationwide Blvd. Columbus, OH 43215 (614) 246-3380

OhioHealth Chiller North

8144 Highfield Dr. Lewis Center, OH 43035 (614) 549-0009

OhioHealth Chiller Dublin

7001 Dublin Park Dr. Dublin, OH 43016 (614) 764-1000

OhioHealth Chiller Ice Works

401 E. Wilson Bridge Rd. Worthington, OH 43085 (614) 433-9600

OhioHealth Chiller Easton

3600 Chiller Lane Columbus, OH 43219 (614) 475-7575

NTPRD Chiller

301 West Main St. Springfield, OH 45504 (937) 323-RINK (7465)

2018-19 COLUMBUS BLUE JACKETS MEDIA GUIDE / BLUEJACKETS.COM



In addition to being known as home of the Columbus Blue Jackets, Nationwide Arena is also the destination of choice by many of the nation's top-grossing touring acts. From U2 to The Rolling Stones, Eric Clapton to Foo Fighters and Prince to Billy Joel and Elton John, Nationwide Arena has hosted the world's best entertainers since opening its doors in September 2000.

Last season's concert schedule ran the gamut from rock icons like the Eagles, Hall and Oates, Dead & Co. and Roger Waters to chart toppers like Justin Timberlake and Tim McGraw and Faith Hill. Artists on the performance schedule at Nationwide Arena in 2018-19 include Maroon 5, Phil Collins, Fleetwood Mac and Bob Seger.

Besides exciting NHL action and the hottest concerts, the arena also annually hosts a wide range of premier events including Disney on Ice and WWE, just to name a few.

In April 2018, Nationwide Arena hosted the NCAA Division I Women's Basketball Final Four and National Championship. The event resulted in \$21.7 million in direct visitor spending for the region's economy. Additionally, close to 20,000 unique visitors from outside central Ohio generated \$5.9 million in spending from 32,747 hotel room nights. Nearly 80,000 people attended the event over four days.

High school hockey action is also another annual staple at Nationwide Arena as the Ohio High School Athletic Association (OHSAA) state ice hockey championships will be played in March for the 17th consecutive year.

As a multipurpose sports and entertainment venue, Nationwide Arena holds the distinction as the first NHL building to have the team's practice facility attached to the arena where the team plays its games. In addition to serving as the Blue Jackets official practice facility, the OhioHealth Ice Haus also offers hockey, public skating and is available for private rental. The OhioHealth Ice Haus serves as home of the AAA Ohio Blue Jackets hockey program and several central Ohio high school teams.

Nationwide Arena is the centerpiece of the Arena District, a 75-acre dynamic, mixed-use development located in the heart of downtown Columbus. This entertainment district features a variety of restaurants, premier office space, exciting entertainment venues, residential space and acres of parks and green space.

Together, the Arena District and Nationwide Arena provide a very inviting business and entertainment destination attracting residents, tenants and visitors from across the country. With its reputation as a "must play" venue for top touring acts, quality family entertainment and specialty sporting events, Nationwide Arena attracts an average of more than one million guests annually.

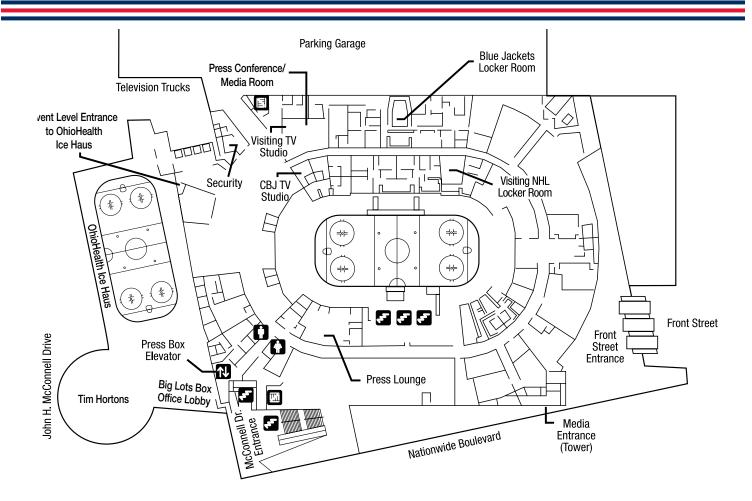
For more information on upcoming events, concerts, conventions and more hosted by Nationwide Arena, visit NationwideArena.com, "like" us at Facebook.com/NationwideArenaColumbus, or follow along on Twitter (@NationwideArena) and Instagram (@NationwideArena).







CLUB INFORMATION



DIRECTIONS TO NATIONWIDE ARENA AND OHIOHEALTH ICE HAUS

Nationwide Arena is located at 200 West Nationwide Blvd. on the north side of downtown Columbus.

FROM NORTH (ON I-71)

South on I-71 to I-670 West. Exit at Neil Avenue. Turn left at intersection onto Neil Avenue. Proceed to the signed event parking entrances. -or- South on I-71 to I-670 West. Exit onto N. Third St. Turn right onto Chestnut Street. Proceed to the signed event parking entrances on Chestnut Street.

FROM NORTH (ON OH-315)

South on OH-315 to I-670 East. Exit at Neil Avenue. Turn right at intersection onto Neil Avenue. Turn left onto Nationwide Blvd. Proceed to the signed event parking entrances.

FROM SOUTH (ON I-71)

North on I-71. Exit at Front St. (#100A). Turn left at intersection onto Front Street. Proceed North on Front Street to signed event parking entrances near Front Street and Nationwide Blvd.

FROM EAST (ON I-70)

West on I-70. Get off at Downtown exit. Continue onto Mound Street to Front Street. Turn right onto Front Street. Proceed North on Front Street to signed event parking entrances near Front Street and Nationwide Blvd.

FROM EAST (ON I-670)

West on I-670. Exit at Neil Avenue. Turn left at intersection onto Neil Avenue. Proceed to the signed event parking entrances.

FROM WEST (ON I-70)

East on I-70 to I-670 East. Exit at Neil Avenue. Turn right at intersection onto Neil Avenue. Turn left onto Nationwide Blvd. Proceed to the signed event parking entrances. -or- East on I-70 to OH-315 North to I-670 East. Exit at Neil Avenue. Turn right at intersection onto Neil Avenue. Turn left onto Nationwide Blvd. Proceed to the signed event parking entrances.

FROM WEST (ON I-670)

East on I-670. Exit onto Neil Avenue. Turn right at intersection onto Neil Avenue. Turn left onto Nationwide Blvd. Proceed to the signed event parking entrances.

BLUE JACKETS ON FOX SPORTS OHIO

FOX Sports Ohio has been the television home of Blue Jackets hockey since the inaugural 2000-01 season and its Emmy-winning coverage will feature 80 regular season games during the 2018-19 season. The FOX Sports Ohio/Blue Jackets broadcast team features play-by-play announcer Jeff Rimer, color analyst Jody Shelley, contributor and host Bill Davidge, host Brian Giesenschlag and rink side reporter Dave Maetzold.

FOX Sports Ohio brings the excitement of the NHL to over 5.2 million homes across Ohio, as well as parts of Kentucky and West Virginia. The network will air 40 home games and 40 away contests during the 2018-19 campaign with NBC Sports Network set to televise the Monday, February

18 encounter between the Blue Jackets and Tampa Bay Lightning live to a national audience from Nationwide Arena and the Thursday, March 7 road contest between the Jackets and Pittsburgh Penguins.

Throughout the season, live game night coverage on FOX Sports Ohio begins with *Blue Jackets Live*, a 30-minute pre-game show featuring highlights, player interviews and analysis. Coverage continues after the game with the post-game edition of Blue Jackets Live, presented by IGS Energy. The pre- and post-game shows will be hosted by Bill Davidge and Brian Giesenschlag.



JEFF RIMER TELEVISION PLAY-BY-PLAY

Jeff Rimer is the play-by-play announcer for Columbus Blue Jackets hockey on FOX Sports Ohio and has enjoyed a broadcasting career that spans over four decades. He has spent

the past 28 years calling play-by-play action on television for the Blue Jackets, Florida Panthers and Washington Capitals and called his 2,000th NHL game on Mar. 11, 2017 at Buffalo.

The Toronto, Ontario native began his career CFAC-Radio in Calgary and then spent over four years working for the Canadian Broadcast Company, including serving as the network's gymnastics commentator during the 1976 Summer Olympic Games in Montreal. He also served as the sports director at CFCF-Radio in Montreal for eight years during which time he hosted Montreal Canadiens pre- and post-game shows.

Rimer moved to the Baltimore-area in 1984 as game host for the Capitals on Home Team Sports (HTS) and WDCA-TV and took over play-

by-play duties in 1990. He also served as the sports director at WBAL-Radio in Baltimore, hosting pre- and post-game shows for Orioles baseball, co-hosted syndicated college basketball shows with Billy Packer and Maryland Head Coach Gary Williams and was a sideline reporter for Maryland Terrapins football. He was awarded a regional Emmy Award for his play-by-play work and won a United Press International National Broadcasting Award for his work at WBAL.

In 1993-94, Rimer was the play-by-play voice of the Capitals and the expansion Florida Panthers before taking over full-time in Florida the following season. He would spend 11 seasons with the Panthers before joining the Blue Jackets and FOX Sports Ohio prior to the 2005-06 campaign.

Rimer and his wife, Ferrel, and are the parents of son, Josh, and daughter, Kylie. The couple has three grandchildren.



JODY SHELLEY TELEVISION ANALYST

Former Columbus Blue Jackets forward Jody Shelley rejoined the organization in August 2013 when he was named a broadcast associate and team ambassador. He began

serving as the club's television color analyst on FOX Sports Ohio in 2014-15. In addition to his broadcast duties, the Columbus fan favorite is also actively engaged in various business and community initiatives for the organization.

In addition to his duties on FOX Sports Ohio, Shelley is featured on Jackets TV on BlueJackets.com and co-hosts "The Inside Edge" with club radio play-by-play announcer Bob McElligott, a weekly radio show on the Blue Jackets Radio Network and flagship station Sports Radio 97.1 The Fan.

Shelley, who retired in 2013 after a career that spanned 16 years and over 600 NHL games, was signed by the Blue Jackets as a free agent on Jan. 31, 2001 and made his NHL debut with the club against the Pittsburgh Penguins on Feb. 17, 2001. He went on to appear in 380 games with the club, registering 11 goals and 18 assists for 29 points with 1,025 penalty minutes. He led the Blue Jackets in penalty minutes four times (2001-06) and owns the club record for penalty minutes in a season with 249 PIM in 2002-03. Through the 2015-16 campaign, Shelley sits

second on the club's all-time list in penalty minutes and ranks seventh on the club's all-time games played list. He was also an active participant in the club's community initiatives through the Columbus Blue Jackets Foundation and received the team's Community Service Award for the 2006-07 season.

After leaving Columbus in January 2008, Shelley spent parts of three seasons with the San Jose Sharks. He then joined the New York Rangers during the 2009-10 season before spending his final three campaigns with the Philadelphia Flyers. He wrapped up his NHL career with 18-36-54 and 1,538 penalty minutes in 627 games. He also appeared in nine Stanley Cup Playoff games with San Jose and Philadelphia.

Prior to turning professional, he spent three seasons with the Halifax Mooseheads of the Quebec Major Junior Hockey League. He tallied 48-50-98 and 933 penalty minutes in 181 games from 1994-97 and had his number 25 retired by the club. He began the 1997-98 season at Dalhousie University before making his pro debut with the American Hockey League's Saint John Flames that same year.

Shelley was born on February 7, 1976 in Thompson, Manitoba and raised in Yarmouth, Nova Scotia. He and his wife, Mandy, are the parents of a son, Owen, and daughter, Evelyn. The family resides in Powell.





BILL DAVIDGE PRE-AND-POST-GAME TV ANALYST

Bill Davidge is in his 18th season as a Blue Jackets broadcaster and fifth as the pre- and post-game analyst on FOX Sports Ohio. After serving as color analyst on the Blue Jackets

Radio Network from 2000-09, Davidge spent the next five seasons providing commentary in the television booth. He brings over 45 years of hockey experience as a player, scout and coach to game broadcasts on FOX Sports Ohio.

Prior to joining the broadcast team, Davidge spent the 1999-00 season as a scout for the club. From 1995-99, he served as part-time scout/player development coach for the Florida Panthers and also was a part-time scout for the Detroit Red Wings from 1990-94.

Davidge played four years of college hockey at The Ohio State

University, serving as team captain as a junior and senior and earning scholar-athlete recognition each season before graduating with honors in 1977. After spending the 1977-78 season as a graduate assistant coach at Miami (Ohio) University and earning his Master's in Education, he was hired as an assistant coach and served in that capacity for eight years. In 1985, he was promoted to head coach/professor and spent four seasons behind the bench and teaching. Upon retiring from college coaching, he continued to teach at Miami University as a professor in the Department of Physical Education, Health and Sport Studies.

A native of Dunnville, Ontario, he is the father of two sons, Rob, and Willy J., and a daughter, Miranda. He and his wife, Jayna, reside in Columbus.

EL DORADO GAMING SCIOTO DOWNS BLUE JACKETS RADIO NETWORK

Fans can catch all the action of Blue Jackets hockey on the El Dorado Gaming Scioto Downs Blue Jackets Radio Network, which boasts 424stations across Ohio and West Virginia. The network, with Bob McElligott calling the play-by-play action, will carry all games on flagship stations Sports Radio 97.1 The Fan (WBNS-FM) or CD 102.5FM (WWCD-FM). Fans can also access the radio broadcast via the team website (BlueJackets.com) and the mobile app.

Fans can also tune in via the Blue Jackets Radio Network affiliates – WATH- AM 970/FM 97.1 Athens/Nelsonville; WBLL- AM 1390/FM 106.9 Bellefontaine/Urbana; WING- AM 1410 Dayon; WJAW- FM 100.9 McConnelsville; WMOA- AM 1490 Marietta; WMRN- AM 1490 Marion; WLOH- AM 1320/FM 99.3 Lancaster/Logan; WEOL- AM 930 Elyria; WFIN-

AM 1330/FM 95.5 Findlay/Bowling Green; WBEX- AM 1490/FM 92.7 Chillicothe/Frankfort; WCHO- AM 1250 Washington Court House; WILE-AM 1270/FM 107.9 Cambridge/Zanesville; WNXT- AM 1260 Portsmouth/ Wheelersburg; WMPO- AM 1390/FM 103.7 Middleport/Pomeroy; WMOH-AM 1450 Hamilton; WARF- AM 1350 Akron; WINT- AM 1330/FM 92.1 Willoughby/Ashtabula; WCIT- AM 940 Lima; WTCR- AM 1420 Huntington, WV; WIRO- AM 1230 Ironton; WWOW- AM 1360 Conneaut; WMOV-AM 1360/FM 93.5 Ravenswood/Ripley, WV; WDLR- AM 1550/FM 92.9 Delaware/Marysville; WKKI- FM 94.3 Celina; WFOB- AM 1430, WBVI- FM 96.7 Fostoria; WSRW- AM 1590/FM 101.5 Hillsboro/Wilmington; WSAI- AM 1360 Cincinnati, WNCO-AM 1340 Ashland/Mansfield and WBNS- FM 95.3 Kenton.



BOB McELLIGOTT RADIO PLAY-BY-PLAY

Bob McElligott joined the Columbus Blue Jackets broadcast team as radio broadcaster in August of 2009 and assumed play-by-play duties prior to the 2013-14 season. In addition

to describing the action of all 82 regular season games, as well as playoff games, Bob hosts #CBJin30, a daily podcast that airs throughout the season. The podcast can be found at bluejackets.com, the CBJ mobile app, iTunes, Google Play and Soundcloud. Bob also teams up with TV color analyst Jody Shelley to bring you The Inside Edge at 7:00 p.m. Wednesday nights on 97.1 The Fan, flagship station of the Blue Jackets Radio Network. He also hosts features on Jackets TV, available at bluejackets.com and the CBJ mobile app.

Before moving to Columbus, McElligott spent ten seasons serving as the broadcaster for the Syracuse Crunch, the Blue Jackets' American Hockey League affiliate at the time. In addition to calling the action on radio and television for the Crunch, he produced a regular Crunch feature for the Blue Jackets Radio Network and called play-by-play action during

several Blue Jackets games as a fill in.

Beyond his work with the AHL club, the Somerset, Pennsylvania native has been the radio and television voice of the Syracuse Chiefs of the International Baseball League. McElligott has called football, basketball, hockey and lacrosse at both the collegiate and high school levels for Spectrum and ESPN3.com. He has also hosted talk shows and provided morning and afternoon sports updates at WSYR in Syracuse.

McElligott began his career in professional sports as the mascot for the Johnstown (PA) Chiefs of the ECHL. He later served as the radio voice of the team. McElligott has also called Single-A baseball in Kinston (NC), Wilmington (DE), Prince William (VA) and Salem (VA), all members of the Carolina League.

Outside of the Blue Jackets, McElligott helps as a consultant to students in the video production program at Bishop Hartley High School. He also works with students on internet broadcasts of Hartley football and baseball games.

He and his wife, Kathy, are the parents of sons, Matthew and Braden.

PLAYERS



ORGANIZATIONAL ROSTER - FORWARDS

For	wards	Ht.	Wt.	DOB	Birthplace	Shoots	'17-18 Club	League	GP	G	Α	Pts.	+/-	PIM
43	Abramov, Vitaly	5-9	175	5-8-98	Chelyabinsk, Russia	L	Gatineau	QMJHL	16	12	14	26	5	21
							Victoriaville	QMJHL	40	33	45	78	47	46
77	Anderson, Josh	6-3	224	5-7-94	Burlington, Ontario	R	COLUMBUS	NHL	63	19	11	30	-1	42
							Cleveland	AHL	1	0	0	0	-2	0
13	Atkinson, Cam	5-8	177	6-5-89	Riverside, Connecticut	R	COLUMBUS	NHL	65	24	22	46	19	14
52	Bemstrom, Emil	5-10	181	6-1-99	Nykoping, Sweden	R		llsvenskan	33	8	7	15	8	33
							Leksands IF J20	•	18	12	13	25	0	12
57	Bittner, Paul	6-4	208	11-4-96	Crookston, Minnesota	L	Cleveland	AHL	52	9	9	18	-12	17
28	Bjorkstrand, Oliver	6-0	177	4-10-95	Herning, Denmark	R	COLUMBUS	NHL	82	11	29	40	4	9
25	Broadhurst, Alex	6-0	178	3-7-93	Orland Park, Illinois	L	Cleveland	AHL	66	19	22	41	-10	20
						_	COLUMBUS	NHL	2	0	0	0	0	2
29	Dalpe, Zac	6-2	194	11-1-89	Paris, Ontario	R	COLUMBUS	NHL	12	0	0	0	-3	1322
			4==			_	Cleveland	AHL	35	11	15	26	-7	35
32	Davidsson, Jonathan	5-11	175	3-12-97	Tyreso, Sweden	R	Djurgårdens IF	SHL	52	10	21	31	18	12
17	Dubinsky, Brandon	6-2	208	4-29-86	Anchorage, Alaska	L	COLUMBUS	NHL	62	6	10	16	-2	33
18	Dubois, Pierre-Luc	6-3	214	6-24-98	Ste-Agathe-des-Monts, Quebec	L	COLUMBUS	NHL	82	20	28	48	8	49
91	Duclair, Anthony	5-11	193	8-26-95	Pointe-Clair, Quebec	L	ARIZONA	NHL	33	9	6	15	-5	10
,,	Fin Walenalor Torre	F /	17/	F 2/ 00	Education Albanta	n	CHICAGO	NHL	23	2 32	6	8	0 -15	6
64	Fix-Wolansky, Trey	5-6 6-0	176 205	5-26-99	Edmonton, Alberta	R	Edmonton	WHL	71	32 15	57 18	89 33	-15 1	81 50
71 36	Foligno, Nick		205 183	10-31-87 12-15-97	Buffalo, New York	L R	COLUMBUS	NHL QMJHL	72 61	32	43	33 75	23	50 48
36 19	Fortier, Maxime Foudy, Liam	5-10 6-0	174	2-4-00	Montreal, Quebec	K L	Halifax London	OHL	32	32 19	43 19	75 38	-2	48 22
37	Hannikainen, Markus	6-0 6-1	200	3-26-93	Toronto, Ontario Helsinki, Finland	L	COLUMBUS	NHL	33	3	3	30 6	-2 -1	6
3/	nannikainen, Markus	0-1	200	3-20-73	netsinki, rintanu	L	Cleveland	AHL	აა 8	ა 0	3	3	- i 1	0
47	Howarth, Kale	6-5	207	6-10-97	Red Deer. Alberta	L	Trail	BCHL	44	24	38	62	n/a	50
38	Jenner, Boone	6-2	206	6-15-93	Dorchester, Ontario	Ĺ	COLUMBUS	NHL	75	13	19	32	11/4	39
62	Karlberg, Marcus	5-7	165	1-23-00	Leksand, Sweden	R	Leksands IF J20		39	15	32	47	8	24
02	Nartberg, Marcas	٥,	100	1 20 00	Leksana, Sweden			llsvenskan	2	1	0	1	1	4
46	MacInnis, Ryan	6-3	185	2-14-96	St. Louis, Missouri	L	Tucson	AHL	59	6	8	14	3	22
	Marchenko, Kirill	6-3	187	6-21-00	Barnaul, Russia	R	HC Yugra	KHL	2	Ō	Ō	0	-1	0
			,	5 2. 55	2441,400.4	••	Mamonty Yugry	MHL	31	8	8	16	10	33
94	Meyer, Carson	5-9	168	8-18-97	Powell, Ohio	R	Miami (OH)	NCHC	34	6	4	10	-22	48
22	Milano, Sonny	6-0	195	5-12-96	Massapequa, New York	Ĺ	COLUMBUS	NHL	55	14	8	22	-8	10
	, , , , ,						Cleveland	AHL	9	2	3	5	-4	4
20	Nash, Riley	6-1	190	5-9-89	Consort, Alberta	R	BOSTON	NHL	76	15	26	41	16	18
9	Panarin, Artemi	5-11	168	10-30-91	Korkino, Russia	R	COLUMBUS	NHL	81	27	55	82	23	26
50	Robinson, Eric	6-2	201	6-14-95	Bellmawr, New Jersey	L	Princeton	ECAC	36	17	14	31	4	44
					•		COLUMBUS	NHL	1	0	0	0	1	0
67	Scott, Justin	6-1	198	8-13-95	Burlington, Ontario	L	Cleveland	AHL	73	6	12	18	-9	73
45	Sedlak, Lukas	6-0	205	2-25-93	Ceske Budejovice, Czech Republic	: L	COLUMBUS	NHL	53	4	4	8	-3	21
88	Sherwood, Kole	6-1	199	1-22-97	Columbus, Ohio	R	Kitchener	OHL	57	30	30	60	11	56
69	Stenlund, Kevin	6-4	210	9-20-96	Huddinge, Sweden	R	HV 71	SHL	43	7	15	22	4	28
							Cleveland	AHL	7	0	2	2	-1	4
42	Texier, Alexandre	6-0	185	9-13-99	Grenoble, France	L	KalPa	Liiga	53	9	22	31	5	30
48	Thurkauf, Calvin	6-2	212	6-27-97	Zug, Switzerland	L	Cleveland	AHL	75	11	13	24	-12	40
74	Vigneault, Sam	6-5	203	9-7-95	Baie-Comeau, Quebec	L	Cleveland	AHL	56	9	13	22	-7	42
10	Wennberg, Alexander	6-2	196	9-22-94	Stockholm, Sweden	L	COLUMBUS	NHL	66	8	27	35	22	12
63	Zaar, Daniel	5-11	177	4-24-94	Helsingborg, Sweden	R	Malmo	SHL	50	9	17	26	-4	6

PRONUNCIATION GUIDE


Vitaly Abramov Josh Anderson Cam Atkinson Oliver Bjorkstrand Brandon Dubinsky Pierre- Luc Dubois Anthony Duclair Nick Foligno Maxime Fortier Liam Foudy Nathan Gerbe vih-TAL-ee ah-BRAHM-awf AN-duhr-suhn AT-kihn-suhn bih-YOHRK-strand doo-BIHN-skee PEE-aihr-LEWK doo-BWAH doo-KLAIR foh-LEE-noh max-EEHM FOHR-tyay FOO-dee GUHR-bee Markus Hannikainen Boone Jenner Sonny Milano Artemi Panarin Lukas Sedlak Kole Sherwood Kevin Stenlund Calvin Thurkauf Sam Vigneault Alexander Wennberg Daniel Zaar hah-nih-KIGH-nehn JEH-nehr mih-LA-noh AR-tem-ee PUH-nair-en SED-lak SHUHR-wud STEHN-luhnd TUHR-KAWF VEEN-yoh WEHN-buhrg ZAHR

ORGANIZATIONAL ROSTER - DEFENSE & GOALTENDERS

Def	ense	Ht.	Wt.	DOB	Birthplace	Shoots	'17-18 Club	League	GP	G	Α	Pts.	+/-	PIM
2	Berni, Tim	5-11	174	2-11-00	Mannedorf, Switzerland	L	GCK Lions U20	Swiss-Jr.	1	0	1	1	n/a	0
							GC Kusnacht	Swiss-B	36	5	10	15	-11	41
							ZSC Lions	Swiss-A	8	0	0	0	-2	0
53	Carlsson, Gabriel	6-5	192	1-2-97	Orebro, Sweden	L	COLUMBUS	NHL	14	0	2	2	0	4
							Cleveland	AHL	33	2	3	5	-3	14
6	Clendening, Adam	6-0	194	10-26-92	Niagara Falls, New York	R	ARIZONA	NHL	5	0	2	2	-1	2
							Tucson	AHL	21	1	4	5	2	40
							Rockford	AHL	38	4	26	30	2	48
59	Collins, Ryan	6-5	206	5-6-96	Bloomington, Minnesota	R	Cleveland	AHL	57	0	10	10	-20	39
49	Cross, Tommy	6-3	198	9-12-89	Hartford, Connecticut	L	Providence	AHL	73	8	28	36	30	83
	Gavrikov, Vladislav	6-3	205	11-21-95	Yaroslavl, Russia	L	St. Petersburg	KHL	50	5	9	14	21	26
4	Harrington, Scott	6-2	205	3-10-93	Kingston, Ontario	L	COLUMBUS	NHL	32	3	3	6	0	8
3	Jones, Seth	6-4	211	10-3-94	Arlington, Texas	R	COLUMBUS	NHL	78	16	41	57	10	30
14	Kukan, Dean	6-2	186	7-8-93	Volketswil, Switzerland	L	Cleveland	AHL	32	1	14	15	-3	20
							COLUMBUS	NHL	11	0	4	4	2	2
27	Murray, Ryan	6-1	198	9-27-93	Regina, Saskatchewan	L	COLUMBUS	NHL	44	1	11	12	4	8
							Cleveland	AHL	1	1	0	1	0	0
65	Nutivaara, Markus	6-1	182	6-6-94	Oulu, Finland	L	COLUMBUS	NHL	61	7	16	23	13	14
							Cleveland	AHL	3	0	0	0	-2	0
68	Peeke, Andrew	6-3	205	3-17-98	Parkland, Florida	R	Notre Dame	H-East	39	5	9	14	12	22
58	Savard, David	6-2	229	10-22-90	St. Hyacinthe, Quebec	R	COLUMBUS	NHL	81	4	12	16	2	32
44	Siebenaler, Blake	6-2	207	2-27-96	Toledo, Ohio	R	Cleveland	AHL	23	3	3	6	-6	2
79	Simpson, Dillon	6-1	201	2-10-93	Edmonton, Alberta	L	Bakersfield	AHL	61	4	14	18	-5	18
33	Somerby, Doyle	6-6	222	7-4-94	Marblehead, Massachusetts	L	Cleveland	AHL	38	1	7	8	-19	33
78	Stucker, Robbie	6-3	179	9-30-98	St. Paul, Minnesota	R	Chicago	USHL	34	4	15	19	-2	26
							Fargo	USHL	22	1	12	13	4	8
87	Vainio, Veeti	6-2	181	6-16-97	Espoo, Finland	R	Kekko-Vantaa	Mestis	11	2	2	4	0	29
	,				• ,		Peliitat	Mestis	2	1	1	2	2	2
8	Werenski, Zach	6-2	211	7-19-97	Grosse Pointe, Michigan	L	COLUMBUS	NHL	77	16	21	37	8	16
Goa	ltenders	Ht.	Wt.	DOB	Birthplace	Catches	'17-18 Club	League	GP	MIN	W-L	OT/T	GAA	SV%
35	Berube, Jean-Francois	6-1	181	7-13-91	Repentigny, Quebec	L	Rockford	AHL	15	835		-8-0	2.37	0.92
							CHICAGO	NHL	13	667	3	-6-1	3.78	0.894
72	Bobrovsky, Sergei	6-2	180	9-20-88	Novokuznetsk, Russia	L	COLUMBUS	NHL	65	3,912	37	-22-6	2.42	0.921
80	Kivlenieks, Matiss	6-2	180	8-26-96	Riga, Latvia	L	Cleveland	AHL	43	2,296	14	-21-1	3.21	0.891
70	Korpisalo, Joonas	6-3	188	4-28-94	Pori, Finland	L	COLUMBUS	NHL	18	1,049	8	-8-1	3.32	0.897
							Cleveland	AHL	8	479	3	-4-1	2.26	0.924
90	Merzlikins, Elvis	6-3	183	4-13-96	Riga, Latvia	L	Lugano	Swiss-A	42	2,431	19	-16-1	2.72	0.921
	Tarasov, Daniil	6-4	181	3-27-99	Novokuznetsk, Russia	L	Tolpar Ufa	MHL	40	2,172	24	-10-0	1.85	0.928
41	Thome, Peter	6-4	202	5-24-97	Minneapolis, Minnesota	L	North Dakota	NCHC	12	, 702	5-	4-0/3	2.31	0.910
31	Vehvilainen, Veini	6-1	183	2-13-97	Jyväskylä, Finland	L	Kärpät	Liiga	35	2,031		-5-8	1.89	0.925

PRONUNCIATION GUIDE

Jean-Francois Berube Sergei Bobrovsky Adam Clendening Vladislav Gavrikov Matiss Kivlenieks Joonas Korpisalo Dean Kukan Elvis Merzlikins Ryan Murray ZHAWN-fran-SWUH beh-ROO-bay SAIR-gay bawb-RAWF-skee klehn-DEHN-ihng vla-dih-SLAV GAV-rih-kawv ma-TEES kiv-LEN-icks YOH-nuhs kohr-pih-SAL-oh KOO-kahn EHL-vihs muhrz-LIGH-kihns MUHR-ree Markus Nutivaara David Savard Blake Siebenaler Doyle Somerby Daniil Tarasov Peter Thome Veeti Vainio Veini Vehvilainen Zach Werenski noo-tih-VAH-ruh suh-VAHRD SEE-beh-nay-luhr DOIL SUH-muhr-bee DAN-ihI TAIR-ah-sawv TOH-mee vee-eh-TAY VIGH-n'yoh veh-NEE veh-vih-LIE-nihn wuh-REHN-skee



POSITION **RIGHT WING**

SHOOTS **RIGHT**

HEIGHT 6-3

WEIGHT 224

DOB 05/07/94

BIRTHPLACE

BURLINGTON, ONTARIO

VS. THE NHL

<u>TEAM</u>	<u>GP</u>	<u> </u>	<u> </u>	<u>PTS</u>	<u>PIM</u>
ANA	3	1	2	3	7
ARI	4	1	0	1	6
BOS	6	1	3	4	13
BUF	5	1	2	3	6
CGY	4	1	0	1	2
CAR	10	1 1 1 1 1 3	2 0 3 2 0 1 0	4	2
CHI	3	1	0	- 1	0
COL	4	0	0	0	0
CBJ	0	0	0	0	0
DAL	4	1	0	- 1	4
DET	4	0	0	0	2
EDM	3	0	1	1	0
FLA	6	3	2	5	2
LAK	3	0	1	1	9
MIN	5	1	0	1	PIM 7 6 13 6 2 0 0 4 2 9 7 0 4 2 2 8 4 1 5 4 0 4 9 4 0
MTL	5	3	2	5	0
NSH	5	1	1	2	4
NJD	6	1	0	1	2
NYI	8	6	1	7	2
NYR	9	2	2	4	8
OTT	6	1	2	3	4
PHI	7	0	0	0	15
PIT	8	0	3	3	4
SJS	4	1	1	2	0
STL	3	1	0	1	4
TBL	6	3	2	5	9
TOR	8	2	0	2	4
VAN	3	0	0	0	0
VGK	1	1	0	1	2
WSH	11	0	0	0	15
TEAM ANA ARI BOS BUF CGY CHI COL CBJ DAL DET EDM FLA LAK MIN MTL NSH NJD NYI NYR OTT PHI PIT SJS STL TOR VAN VGK WSH WPG TOT:	3 4 6 5 4 10 3 4 0 4 4 3 6 3 5 5 5 6 8 9 6 7 8 4 3 6 8 3 1 1 1 5 1 5 1 5 1 5 1 5 1 1 1 5 1 5 1	1 0 0 1 0 0 3 0 1 1 6 2 1 0 0 1 1 3 2 0 1 1 0 0 1 1 0 0 1 1 1 0 1 1 1 1 1 1	0 0 1 2 1 0 2 1 0 2 2 0 3 1 0 2 0 0 0 0 0 0 0 0 0 0 0 0 0 0 0 0 0	3 1 4 3 1 4 1 0 0 1 0 1 5 1 1 5 2 1 7 4 3 0 3 2 0 1 0 1 0 2 0 1 0 2 0 1 0 2 0 1 0 2 0 1 0 2 0 1 0 2 0 1 0 2 0 1 0 2 0 1 0 2 0 1 0 2 0 1 0 2 0 2	2 15 2 135
TOT:	159	37	27	64	135

JOSH ANDERSON

JAWSH AN-dur-suhn

G Α **PTS** +/-SHOTS SPCT. TOI HITS **GVA** TKA BKSHOTS 11 19 5 188 10.1 18:02 109 20

Games lost to injury: 17... Multi-point (goal) games: 4 (1)... Most Points: 3 - Dec. 1 vs. Anaheim... Most Goals: 2 - Nov. 2 vs. Florida... Most Assists: 2 - Dec. 1 vs. Anaheim... Most PIM: 5 (2x) - Feb. 6 vs. Washington, most recent... Most Shots: 8 - Feb. 14 at Toronto... TOI: 22:48 - Jan. 8 at Toronto.

2017-18 SEASON

- Set career highs in goals, shots and points, finishing tied for the lead on the club in game-winning goals and fifth in goals
- Missed 17-straight games with a knee injury from Mar. 1-Apr. 3
- Tallied 3-4-7 during a career-best five-game point streak from Nov. 22-Dec. 1
- Tied his career high with three points on Dec. 1 vs. Anaheim (1-2-3)
- Notched his first career overtime goal on Oct. 27 vs. Winnipeg
- Skated in his 100th career NHL contest on Oct. 17 at Winnipeg

CAREER HIGHLIGHTS

- Finished second on the Jackets in shooting percentage (14.3) and third in even strength goals (17) in 2016-17
- Posted his first career multi-goal/multi-point game with 2-1-3 on Nov. 4, 2016 vs. Montreal
- Collected 1-3-4 in 12 games with Columbus in 2015-16, including first career NHL goal on Jan. 9, 2016 vs. Carolina (Cam Ward)
- Finished second on Lake Erie (AHL) in goals, third in penalty minutes and plus/minus rating and fourth in points with 18-21-39, 108 penalty minutes and +14 in 58 games
- Notched 7-5-12 in 15 games to help Lake Erie capture the 2016 Calder Cup
- Suited up for Columbus and Springfield (AHL) in first professional season in 2014-15
- Made NHL debut on Jan. 16, 2015 vs. NY Rangers and posted first NHL point (assist) on Jan. 29, 2015 at Florida
- Posted his first career multi-goal/multi-point game with 2-1-3 on Nov. 4, 2016 vs. Montreal and added a second threepoint night (1-2-3) on Nov. 29 vs. Tampa Bay
- Tallied first professional goal and added an assist for first multi-point game on Dec. 13, 2014 at Norfolk (Ilva Bryzgalov)
- Made AHL debut on Oct. 17, 2014 at Syracuse

AMATEUR CAREER

- Ranked fifth on London (OHL) in goals (27) in 2013-14 and recorded career-high totals in goals and points (52) during the regular season
- Recognized as the league's "hardest worker" by the OHL Western Conference Coaches Poll
- Won second straight OHL title with Knights in 2012-13, finishing sixth on London in scoring and first-T in games played with 23-26-29 in 68 games
- Played his rookie season in the OHL with London in 2011-12, tallying five points in 19 playoff games to help the Knights capture the J. Ross Robertson Cup as OHL champions
- Finished second in the SCTA scoring race with 41-35-76 in 58 games played.

INTERNATIONAL CAREER

• Represented Canada at the 2014 IIHF World Junior Championships

PERSONAL

- Nickname is "Andy" ... Twitter handle is @JoshAnderson_77
- Most memorable hockey moment was winning the 2016 Calder Cup
- Would attend a Super Bowl if he could attend any sporting event in the world
- Favorite social media app is Instagram
- One thing most people don't know about him is he won a Canadian national championship in baseball

- Signed a three-year contract with the Jackets on Oct. 3, 2017
- Signed a three-year, entry level contract with the Blue Jackets on Nov. 5, 2013
- Columbus' fourth round pick, 95th overall, in the 2012 NHL



GP: 78, 2016-17 **Goals:** 19, 2017-18 **Assists:** 12, 2016-17 **Points:** 30, 2017-18 12, 2016-17 +/-: PIM: 89, 2016-17 PPG: 1, 2017-18 SHG: 0 **GWG**: 5, 2017-18 **Shots:** 188, 2017-18 Shot %: 14.3, 2016-17 TOI: 18:02, 2017-18 Hits: 147, 2016-17 **Blocked Shots:** 40, 2016-17 **Multi-point Games:** 4 (2x), 2017-18 **Multi-goal Games:** 2, 2016-17 **Multi-assist Games:** 1 (2x), 2017-18

PENALTY SHOTS - 1

DATE OPPONENT GOALIE (RESULT)
11/11/17 at DET Howard (No Goal)

HAT TRICKS - 0

DATE OPPONENT GOALIE (RESULT)

SHOOTOUTS

	G	S	S %	GDG
2017-18	1	1	100.0	1
CAREER	1	1	100.0	1

GAME HIGHS

2 (3x), 11/2/17 at FLA Goals: **Assists:** 2 (2x), 12/1/17 vs. ANA **Points:** 3 (3x), 12/1/17 vs. ANA PIM: 7 (4x), 4/8/17 at PHI 4, 11/4/16 vs. MTL +/-: **Shots:** 8, 2/14/18 at TOR TOI: 22:48, 1/8/18 at TOR Hits: 8, 1/17/15 at BOS **Blocked Shots:** 4 (2x), 1/7/18 vs. FLA **Goal Streak:** 2 (6x), 11/28-12/1/17 (2-2-4) **Assist Streak:** 2 (3x), 12/27-12/29/17 (1-2-3) **Point Streak:** 5, 11/22-12/1/17 (3-4-7) **GP Streak:** 61, 10/10/17-2/26/18

CAREER STATS

 Multi-goal Games:
 3x, 11/2/17 at FLA (2-0-2)


 Multi-assist Games:
 2x, 12/1/17 vs. ANA (1-2-3)

 Multi-point Games:
 8x, 12/29/17 at OTT (1-1-2)

 3-point Games:
 3x, 12/1/17 vs. ANA (1-2-3)

 4+ point Games:
 0

 Overtime Goals:
 2x, 11/22/17 vs. CGY (2:02)



NHL/CBJ FIRSTS

 Game:
 1/16/15 vs. NYR

 Goal:
 1/9/16 vs. CAR

 Assist:
 1/29/15 at FLA

CARE	ER RECOF	RD					REGI	JLA	R SE	ASO	N					PLAYOFFS				
Year	Team	League	GP	TOI	G	Α	PTS	+/-	PIM	PP	SH	GW	S	S%	GP	G	Α	PTS	PIM	
2010-11	Burlington	SCTA	58	n/a	41	35	76	n/a	n/a	n/a	n/a	n/a	n/a	n/a						
	Burlington	OJHL	4	n/a	0	2	2	n/a	0	0	0	0	n/a	n/a	1	0	0	0	0	
2011-12	London	OHL	64	n/a	12	10	22	17	34	0	0	2	n/a	n/a	19	2	3	5	4	
2012-13	London	OHL	68	n/a	23	26	49	10	77	5	2	4	n/a	n/a	19	1	2	3	23	
2013-14	London	OHL	59	n/a	27	25	52	31	81	11	3	1	n/a	n/a	9	5	4	9	14	
2014-15	Columbus	NHL	6	13:27	0	1	1	-1	2	0	0	0	10	0.0						
	Springfield	AHL	52	n/a	7	10	17	1	76	1	1	1	79	8.9						
2015-16	Columbus	NHL	12	10:41	1	3	4	0	2	0	0	0	11	9.1						
	Lake Erie	AHL	58	n/a	18	21	39	14	108	2	2	3	140	15.0	15	7	5	12	24	
2016-17	Columbus	NHL	78	12:01	17	12	29	12	89	0	0	3	119	14.3	5	1	1	2	2	
2017-18	Columbus	NHL	63	18:02	19	11	30	-1	42	1	0	5	188	10.1	6	1	2	3	21	
	Cleveland	AHL	1	n/a	0	0	0	-2	0	0	0	0	7	0.0						
CBJ/NHL T	otals		159	14:22	37	27	64	10	135	1	0	8	328	11.3	11	2	3	5	23	
AHL Totals			111		25	31	56	15	184	3	3	4	226	11.1	15	7	5	12	24	
OHL Total	s		191		62	61	123	58	192	16	5	7			47	8	9	17	41	



POSITION **RIGHT WING**

SHOOTS **RIGHT**

HEIGHT 5-8

WEIGHT 177

DOB 06/05/89

BIRTHPLACE

RIVERSIDE, CONNECTICUT

VS. THE NHL

<u>TEAM</u>	<u>GP</u>	G	<u>A_</u>	<u>PTS</u>	<u>PIM</u>
ANA ARI BOS BUF	12	0	4 5	4	2
ARI	12 13 14 14	2	5	7	2 2 4 0
BOS	14	2	2 5	4	4
BUF	14	4	5	9	0
CGY	13	2 4 0	7	4 7 4 9 7 11 9 8	4 8 2 0
CAR	21	3	8	11	8
CHI	13 21 14 0 10 21 14 14 11 12 15	3 4 6	8 5	9	2
COL	14	6	2 0	8	
CBJ	0	0	0	0	0
DAL	10	3 12 7	3	6 19	2
DET	21	12	7 3	19	2 10
EDM	14	7	3	10	8
FLA	14	6	5	10 11 5 7 11 4	10 0
LAK	11	5	0	5	0
MIN	12	5 6 1 6 13	2 5	7	2 2 4
MTL	15	6	5	11	2
NSH	14	1	3	4	4
NJD	21	6	6	12	2 10
NYI	21 20 14 22 21 12	13	10	23 11 13 11 8	10
NYR	20	8	3 5	11	0
OTT	14	8 9	5	13	0 6 8
PHI	22	9	2	11	8
PIT	21	5	3	8	8
SJS	12	2	4	6 14 3 8 9	0
STL	16	5 1 3	9	14	6
TBL	13	1	2	3	2 4
TOR	14	3	5	8	4
VAN	14	5 0	5 4 1	9	2 0
VGK	1	0	1	1	
WSH	22	9	7	16	2
CGY CAR CHI COL CBJ DAL DET EDM FLA LAK MIN NSH NJD NYI NYR OTT PHI PIT SJS STL TOR VAN VGK WSH WPG TOT:	16 13 14 14 1 22 10	5 145	7 1 128	1 16 6 273	2 6 116
TOT:	447	145	128	273	116

CAM ATKINSON

KAM AT-kihn-suhn

2017-18 STATISTICS

G Α **PTS** +/-SH SHOTS SPCT. TOI HITS GVA TKA BKSHOTS 24 22 19 231 10.4 18:54 32 31

Games lost to injury: 15... Multi-point (goal) games: 8 (3)... Most Points: 3 (2x) - Mar. 15 at Philadelphia, most recent... Most Goals: 3 - Mar. 15 at Philadelphia... Most Assists: 2 (3x) - Mar. 29 at Calgary, most recent... Most PIM: 2 (7x) - Apr. 5 vs. Pittsburgh, most recent... **TOI:** 24:27 - Apr. 3 vs. Detroit.

2017-18 SEASON

- Finished second on club in goals (tied), joining Rick Nash (eight-straight) as only players in club history to record 20 goals in five-straight seasons (Mar. 27 at Edmonton)
- Tied for the Jackets' lead in game-winning goals
- Set career highs in plus/minus rating and TOI/game
- Notched 18-15-33 and was +19 in his final 33 games, including tying his career high with a nine-game point streak from Mar. 17-Apr. 5 (8-5-13)
- Had 9-9-18 in 16 March games, finishing with second-most points in a single month in club history (tied)
- Tallied fourth career hat trick on Mar. 15 at Philadelphia
- Missed four games due to a lower body injury from Oct. 30-Nov. 6 and 11 games due to a foot injury from Dec. 27-
- Became the seventh player to skate in 400 career Blue Jackets games on Nov. 22 vs. Calgary

CAREER HIGHLIGHTS

- Led Columbus in points for the second consecutive season in 2016-17, setting career highs in goals (35), assists (27) and points (62) and finished eighth-T in the NHL in goals
- Tallied 121st career goal on Apr. 9, 2017 at Toronto to move into second place all-time on the Jackets' goals scoring list
- Registered his 100th career NHL goal (second of game) on Dec. 20, 2016 vs. Los Angeles and picked up 200th career NHL point (assist) on Dec. 23, 2016 vs. Montreal
- Set then-career highs in goals (27), assists (26), points (53), shorthanded goals (2), shots (226), TOI/game (17:47) and games played (81) in 2015-16
- Skated in his 300th NHL game on Apr. 9, 2016 vs. Chicago
- Set then-career highs in goals (22), penalty minutes (22), time on ice (16:59) and points (40, tied) in 2014-15
- Recorded 21 goals and 40 points in 79 games and ranked second on the club in shots (216), third in goals and first-T in game-winning goals (5) in 2013-14
- Became the third rookie in franchise history to record a hat trick with three goals on Apr. 5, 2012 at Colorado (Semyon Varlamov-2, empty net-1)
- Scored the game-deciding shootout goal on Mar. 18, 2012 at Calgary on the first shootout attempt of his NHL career
- Finished the 2011-12 season ranked fourth in the AHL in power play goals (13) and 11th in goals (29) and led Springfield (AHL) in goals, power play goals and shorthanded goals (2, tied), while ranking third in points (44)

AMATEUR CAREER

- Played three seasons at Boston College from 2008-11, finishing with 68-56-124 in 117 games
- Led Hockey East in goals and points and was second in the nation in goals in 2010-11 with 31-21-52 in 39 games
- Was a finalist for the Hobey Baker Award, named Hockey East First-Team All-Star and Hockey East Tournament MVP in 2010-11

- Led the nation in goals (30), ranked third-T in points (53) and was sixth-T in power play goals (11), while helping Boston College win the NCAA Championship (scored two goals in the championship game) in 2009-10
- Was named the NCAA Northeast Regional Most Outstanding Player and selected for the NCAA All-Tournament Team in 2009-10
- His first collegiate goal was the game-winning goal on Oct. 10, 2008 vs. Wisconsin during his freshman season

INTERNATIONAL CAREER

- Represented the United States at the 2012 and 2018 IIHF . World Championships
- Finished third among all skaters in the 2018 tournament in goals and sixth-T in points with 7-4-11 in 10 contests and was named one of the USA's top three players after helping the country capture bronze

PERSONAL

- Nickname is "Atki" ... Twitter handle is @CamAtkinson13
- His first job was working at a furniture store
- His favorite holiday is Christmas and favorite actor is **Denzel Washington**
- One reality TV show he would be good at is Family Feud
- Started The Force Network Fund in 2015 to raise funds for military and first responder charitable organizations

- Signed a six-year contract extension with the Jackets on Nov. 17, 2017
- Signed a three-year contract extension with Columbus on Mar. 2, 2015
- Signed a two-year contract extension with the Blue Jackets on Apr. 26, 2013
- Signed a two-year, entry level contract with the Blue Jackets on Mar. 27, 2011
- Columbus' sixth round pick, 157th overall, in the 2008 **NHL Draft**



GP: 82, 2016-17 **Goals:** 35, 2016-17 **Assists:** 27, 2016-17 **Points:** 62, 2016-17 +/-: 19, 2017-18 PIM: 22 (3x), 2016-17 PPG: 10, 2016-17 SHG: 3, 2016-17 **GWG**: 9, 2016-17 **Shots:** 240, 2016-17 Shot %: 14.6, 2016-17 TOI: 18:54, 2017-18 Hits: 55 (2x), 2014-15 **Blocked Shots:** 40, 2015-16 **Multi-point Games:** 14, 2016-17 **Multi-goal Games:** 7, 2016-17 3 (2x), 2017-18 **Multi-assist Games:**

PENALTY SHOTS - 1

DATE OPPONENT GOALIE (RESULT)
10/22/16 at DAL Lehtonen (No Goal)

HAT TRICKS - 4

DATE	OPPONENT	GOALIE (RESULT)
4/5/12	at COL	Varlamov (2, EN)
3/27/15	at CHI	Crawford (2, EN)
1/25/16	vs. MTL	Condon (3)
3/15/18	at PHI	Mrazek (2, EN)

SHOOTOUTS

	G	S	S %	GDG
2017-18	2	5	40.0	1
CAREER	13	36	36.1	7

GAME HIGHS

Goals: 3 (4x), 3/15/18 at PHI **Assists:** 4, 11/12/16 vs. STL **Points:** 4 (2x), 11/12/16 vs. STL PIM: 6, 12/16/13 vs. WPG +/-: 3 (8x), 3/6/18 vs. VGK **Shots:** 9 (2x), 11/8/14 vs. TBL TOI: 24:27, 4/3/18 vs. DET Hits: 5, 12/13/14 vs. PIT **Blocked Shots:** 4 (2x), 12/8/15 vs. LAK **Goal Streak:** 3 (6x), 3/31-4/5/18 (4-1-5) **Assist Streak:** 3 (3x), 12/5-12/10/16 (2-4-6) **Point Streak:** 9 (2x), 3/9-4/5/18 (8-5-13) **GP Streak:** 157, 10/22/15 - 4/9/17

CAREER STATS

 Multi-goal Games:
 21x, 4/3/18 vs. DET (2-0-2)

 Multi-assist Games:
 11x, 3/29/18 at CGY (0-2-2)

 Multi-point Games:
 51x, 4/3/18 vs. DET (2-0-2)

 3-point Games:
 9x, 3/15/18 at PHI (3-0-3)

 4+ point Games:
 2x, 11/12/16 vs. STL (0-4-4)

 Overtime Goals:
 5x, 3/19/18 at BOS (2:55)



NHL/CBJ FIRSTS

 Game:
 10/7/11 vs. NSH

 Goal:
 10/10/11 vs. VAN

 Assist:
 2/26/12 at PIT

CARE	ER RECORI						REGI	JLA	R SE	ASO	N					PL	AY	OFF	S
Year	Team	League	GP	TOI	G	Α	PTS	+/-	PIM	PP	SH	GW	S	S%	GP	G	Α	PTS	PII
2005-06	Avon Old Farms	USHS	25	n/a	15	20	35	n/a	16	n/a	n/a	n/a	n/a	n/a					
2006-07	Avon Old Farms	USHS	27	n/a	28	24	52	n/a	12	n/a	n/a	n/a	n/a	n/a		•••			
2007-08	Avon Old Farms	USHS	28	n/a	26	37	63	n/a	10	n/a	n/a	n/a	n/a	n/a					
2008-09	Boston College	H-EAST	36	n/a	7	12	19	-5	28	3	1	2	85	8.2		•••			
2009-10	Boston College	H-EAST	42	n/a	30	23	53	26	30	11	2	2	170	17.6		•••			
2010-11	Boston College	H-EAST	39	n/a	31	21	52	21	28	8	4	5	177	17.5		•••			
	Springfield	AHL	5	n/a	3	2	5	2	0	1	0	1	14	21.4					
2011-12	Columbus	NHL	27	15:23	7	7	14	1	14	1	0	0	66	10.6					
	Springfield	AHL	51	n/a	29	15	44	5	31	13	2	4	172	16.9					
2012-13	Columbus	NHL	35	15:35	9	9	18	9	4	1	0	1	91	9.9	6	1	2	3	
	Springfield	NHL	33	n/a	17	21	38	7	14	6	1	5	115	14.8					
2013-14	Columbus	NHL	79	15:47	21	19	40	-4	18	4	1	5	216	9.7					
2014-15	Columbus	NHL	78	16:59	22	18	40	-2	22	7	1	7	212	10.4					
2015-16	Columbus	NHL	81	17:47	27	26	53	-8	22	4	2	3	226	11.9					
2016-17	Columbus	NHL	82	18:05	35	27	62	13	22	10	3	9	240	14.6	5	2	1	3	
2017-18	Columbus	NHL	65	18:54	24	22	46	19	14	3	1	5	231	10.4	6	2	2	4	
CBJ/NHL T	otals		447	17:12	145	128	273	28	116	30	8	30	1,282	11.3	17	5	5	10	
AHL Totals	5		89	•••	49	38	87	14	45	20	3	10	301	16.3	•••	•••	•••	•••	
NCAA Tota	als		117	•••	68	56	124	42	86	22	7	9	432	15.7	•••	•••	•••	•••	
USHS Tota	ls		80		69	81	150	•••	38	•••	•••			•••					



POSITION **RIGHT WING** SHOOTS

RIGHT HEIGHT

6-0

WEIGHT 177

DOB 04/10/95

BIRTHPLACE

HERNING, DENMARK

VS. THE NHL

<u>TEAM</u>	GP	G	Α	PTS	<u>PIM</u>
ANA ARI	2	0		2	
ARI	2	0 0 0	2 0 0	0	0
BOS	4	0	0	0	5
BUF	6	2	2	4	0
CGY	2	0	1	1	0
CAR	6	1	3	4	0
CHI	3	0	0	0	0
COL	2	0	0	0	0
CBJ	0	0	0	0	0
DAL	2	2	0	2	0
DET	5	0	3	3	2
EDM	2	1	1	2	0
FLA	4	2	0	2	0
LAK	2	1	0	1	0
MIN	3	0	1	2 0 4 1 4 0 0 2 3 2 2 1 1 0	0
MTL	4	0	0	0	0
NSH	4	1	0	1	0
NJD	9	5	4	9	0
NYI	8	2 0 1 0 0 2 0 1 2 1 0 0 1 5 2 1 0 0 0 0 0 0 0 0 0 0 0 0 0 0 0 0 0 0	7	1 9 9 5	2
NYR	6	1	4	5	2
OTT	4	0	2	2	0
PHI	7	1	2	3	0
PIT	6	0	1	1	0
SJS	3	0	1	1	4
STL	2	0	1	1	0
TBL	3	0	1	1	0
TOR	7	2	2	4	0
VAN	2	0	0	0	0
BOS BUF CGY CAR CHI COL CBJ DAL DET EDM FLA LAK MIN MTL NSH NJD NYI NYR OTT PHI PIT SJS STL TBL TOR VAN VGK WSH WPG	2 4 6 2 6 3 2 0 2 5 2 4 4 9 8 6 4 7 6 3 2 3 7 2 2 5 3 7 2 7 2 7 2 7 2 7 2 7 2 7 2 7 2 7 2 7	2 0 0 0 0	2 1 3 0 0 0 0 1 0 0 4 7 4 2 2 1 1 1 2 0 0 0 0 0 0 0 0	2 3 1 1 1 4 0 0 2	0 0 5 0 0 0 0 0 0 0 0 0 0 0 0 0 0 0 0 0
WSH	5	0	0	0	0
WPG	3	0	2	2	0
TOT.	120	21	40	61	15

OLIVER BJORKSTRAND

AWL-ih-vuhr bih-YOHRK-strand

G Α PTS +/-SH SHOTS SPCT. TOI HITS GVA TKA BKSHOTS 29 2 163 6.7 14:18 25 26

Games lost to injury: 0... Multi-point (goal) games: 8 (2)... Most Points: 3 - Dec. 14 vs. NY Islanders... Most Goals: 2 (2x) - Jan. 2 at Dallas, most recent... Most Assists: 3 - Dec. 14 vs. NY Islanders... Most PIM: 5 - Oct. 30 vs. Boston... Most Shots: 8 - Feb. 16 vs. Philadelphia... TOI: 20:32 - Mar. 2 at Anaheim.

2017-18 SEASON

- Set career highs, finishing fourth on the club in assists and sixth in points
- Was one of two Jackets to play in all 82 games (Pierre-Luc
- Skated in his 100th career NHL game on Feb. 24 vs. Chicago
- Set career highs in assists and points with three assists on Dec. 14 vs. the NY Islanders
- Collected 5-2-7 in eight contests from Oct. 21-Nov. 6

CAREER HIGHLIGHTS

- Recorded 6-7-13 in 26 games with Columbus in 2016-17, including 4-6-10 with three multi-point outings in 15 games from Feb. 26-Apr. 6
- Collected his first career NHL multi-assist game (0-2-2) on Feb. 26, 2017 at NY Rangers
- Notched 14-12-26 in 37 games for Cleveland in 2016-17 and participated in his first AHL All-Star Classic on Jan. 30, 2017 in Allentown, PA
- Ranked second among Blue Jackets rookies in goals and third in assists, points and shots (25) with 4-4-8 in 12 games in 2015-16
- Collected his first career NHL assist on Mar. 24, 2016 vs. Carolina
- Tallied the first two goals of his NHL career, including the game-winner, on Mar. 19, 2016 vs. New Jersey
- Made his NHL debut on Mar. 17, 2016 vs. Detroit
- Finished third on Lake Erie (AHL) in goals, posting 17-12-29 with 10 penalty minutes and an "even" plus/minus rating in 51 games in 2015-16
- Captured the Jack A. Butterfield Trophy (Playoff MVP) after leading Lake Erie to the 2016 Calder Cup championship and leading the postseason in goals and finishing third-T in points with 10-6-16 in 17 contests
- Tied AHL record with six game-winners in the postseason, including in each of the final three games of the finals against Hershey (OT winner in Game 4 in Series Clincher)
- Notched his first career pro goal on Dec. 12, 2015 vs. Chicago (AHL) and posted an assist in his AHL debut on Oct. 9, 2015 at Rochester

AMATEUR CAREER

- Named WHL Player of the Year after leading the conference in goals, points and plus/minus with 63-55-118, +60 in 59 games with Portland in 2014-15
- Led the WHL in playoff goals (13, tied) and finished fifth in points (25) in 2015
- Finished second-T in the WHL in goals after recording 50-59-109 in 69 games with Portland 2013-14
- Led the league in playoff goals and points (tied) with 16-17-33 in 21 games in 2014
- Guided Portland to the club's fourth consecutive WHL finals game appearance
- Led all WHL rookies in goals (31) and points (63) in his first season with Portland in 2012-13
- Co-winner of Winterhawks' Rookie of the Year Award with defenseman Seth Jones
- Led all WHL rookies in playoff scoring with 8-11-19 in 21 contests to help Portland win the 2013 Ed Chynoweth Cup as league champs
- Selected by Portland in the opening round, 26th overall, of the 2012 CHL Import Draft

INTERNATIONAL CAREER

- Played in seven games for Denmark and tallied 1-2-3 at the 2018 IIHF World Championships
- Skated in three games for Team Denmark at the 2015 IIHF World Championships and served as alternate captain at the IIHF World Junior Championships finishing with 4-1-5 in five games
- Served as an alternate captain for Denmark at the 2014 IIHF World Junior Championships, earning 4-2-6 in five
- Represented Denmark at the IIHF World Junior Championships, recording 2-0-2 in six games in 2012
- Served as an alternate captain on Denmark at the IIHF World U-18 Championships, finishing second on the club with 4-3-7 in six appearances.

PERSONAL

- Nickname is "Biorky"... Twitter handle is @Obiorkstrand
- Favorite sport is soccer and favorite athlete is Cristiano Ronaldo
- One word to describe him is quiet
- One thing on his Bucket List is to travel to Africa
- Most memorable hockey moments are the 2016 Calder Cup championship and playing in his first NHL game

- Signed a three-year contract extension with Columbus on July 15, 2018
- Signed a three-year, entry level contract with Columbus on Dec. 26, 2013
- Columbus' third round pick, 89th overall, in the 2013



GP:	82, 2017-18
Goals:	11, 2017-18
Assists:	29, 2017-18
Points:	40, 2017-18
+/-:	6, 2015-16
PIM:	9, 2017-18
PPG:	3, 2017-18
SHG:	0
GWG:	2 (2x), 2017-18
Shots:	163, 2017-18
Shot %:	16.0, 2015-16
TOI:	15:58, 2015-16
Hits:	64, 2017-18
Blocked Shots:	43, 2017-18
Multi-point Games:	8, 2017-18
Multi-goal Games:	2, 2017-18
Multi-assist Games:	3, 2017-18

PENALTY SHOTS - 0

DATE OPPONENT GOALIE (RESULT)

HAT TRICKS - 0

DATE OPPONENT GOALIE (RESULT)

SHOOTOUTS

	G	S	S %	GDG
2017-18	1	5	20.0	0
CAREER	1	6	16.7	0

GAME HIGHS

Goals: 2 (3x), 1/2/18 at DAL **Assists:** 3, 12/14/17 vs. NYI **Points:** 3, 12/14/17 vs. NYI PIM: 5, 10/30/17 vs. BOS +/-: 3 (2x), 2/14/18 at TOR **Shots:** 8, 2/16/18 vs. PHI TOI: 20:32, 3/2/18 at ANA Hits: 3 (3x), 3/31/18 at VAN **Blocked Shots:** 3 (4x), 2/2/18 vs. SJS **Goal Streak:** 2 (3x), 2/10-2/13/18 (2-2-4) **Assist Streak:** 3 (3x), 2/10-2/14/18 (2-3-5) **Point Streak:** 4, 4/2-4/8/16 (2-3-5) **GP Streak:** 86, 4/4/17-4/7/18 current

CAREER STATS

 Multi-goal Games:
 3x, 1/2/18 at DAL (2-0-2)

 Multi-assist Games:
 5x, 4/3/18 vs. DET (0-2-2)

 Multi-point Games:
 13x, 4/3/18 vs. DET (0-2-2)

 3-point Games:
 1, 12/14/17 vs. NYI (0-3-3)

 4+ point Games:
 0

 Overtime Goals:
 0



NHL/CBJ FIRSTS

 Game:
 3/17/16 vs. DET

 Goal:
 3/19/16 vs. NJD

 Assist:
 3/24/16 vs. CAR

CARE	ER RECO I	RD					REGI	JLA	R SE	ASO	N					PL	AY	OFF	S
Year	Team	League	GP	TOI	G	Α	PTS	+/-	PIM	PP	SH	GW	S	S%	GP	G	Α	PTS	PIM
2011-12	Herning	Denmark	36	n/a	13	13	26	n/a	10	n/a	n/a	4	n/a	n/a	10	1	2	3	4
2012-13	Portland	WHL	65	n/a	31	32	63	38	10	9	0	7	n/a	n/a	21	8	11	19	4
2013-14	Portland	WHL	69	n/a	50	59	109	44	36	17	4	10	n/a	n/a	21	16	17	33	8
2014-15	Portland	WHL	59	n/a	63	55	118	60	35	10	8	10	n/a	n/a	17	13	12	25	10
2015-16	Columbus	NHL	12	15:58	4	4	8	6	0	0	0	1	25	16.0					
	Lake Erie	AHL	51	n/a	17	12	29	0	10	5	0	3	144	11.8	17	10	6	16	2
2016-17	Columbus	NHL	26	14:05	6	7	13	4	6	0	0	2	55	10.9	5	0	1	1	0
	Cleveland	AHL	37	n/a	14	12	26	-1	6				105	13.3					
2017-18	Columbus	NHL	82	14:18	11	29	40	4	9	3	0	2	163	6.7	6	1	2	3	0
CBJ/NHL T	otals		120	14:25	21	40	61	14	15	3	0	5	243	8.6	11	1	3	4	0
AHL Total :	s		88	•••	31	24	55	-1	16	9	0	5	249	13.3	17	10	6	16	2
WHL Total	ls		193	•••	144	146	290	142	81	36	12	27		•••	59	37	40	77	22
Denmark '	Totals		36	•••	13	13	26		10		n/a	4		•••	10	1	2	3	4



POSITION
GOALTENDER
CATCHES
LEFT

HEIGHT 6-2

WEIGHT

DOB 09/20/88

BIRTHPLACE NOVOKUZNETSK, RUSSIA

VS. THE NHL

TEAM GP W-L-OT SO GA GAA SV% 1 32 2.67 .916 ARI 6-1-1 2 16 2.02 .937 0 33 3.70 .895 BOS 10 2-5-2 0 36 2.50 .921 **BUF** 15 10-4-1 CGY 12 7-2-2 1 22 1.88 .933 33 2.10 .931 CAR 16 9-7-0 0 24 2.47 .924 CHI 10 6-3-1 0 21 2.38 .913 COL 9 5-2-1 0 0 0.00 .000 **CBJ** 0-0-0 0 1 21 1.74 .944 12 10-1-1 DET 12-4-1 2 35 1.98 .936 0 28 2.82 .896 **EDM** 7-4-0 FIA 15 12-1-2 1 28 1.88 .943 10 2-5-2 0 26 2.64 .905 LAK 1 20 1.78 .938 MIN 11 8-2-1 MTL 15 9-5-1 1 30 2.00 .936 2 29 2.64 .919 NSH 12 7-5-0 NID 19 2 44 2.38 .920 13-5-1 NYI 21 15-5-0 2 45 2.27 .926 8-10-2 1 55 2.71 .912 NYR 21 OTT 12 6-5-1 0 30 2.61 .907 2 27 1.91 .933 PHI 14 10-3-1 0 64 2.88 .909 PIT 23 11-7-5 SJS 13 6-5-2 1 33 2.53 .926 4-5-0 STL 0 19 2.34 .918 0 24 2.76 .904 **TBL** 11 5-3-1 9-3-0 2 24 2.00 .929 TOR 12 VAN 1 30 2.78 .909 11 3-5-2 0-1-0 0 5 5.08 .865 WSH 22 7-10-4 0 64 3.02 .900 WPG 10 3-5-1 0 31 3.77 .883 TOT: 395218-129-3624 929 2.44 .920

SERGEI BOBROVSKY

SAIR-gay bawb-RAWF-skee

<u>72</u>

2017-18 STATISTICS

OT SA GA GAA SV SV% MIN SO G Α PIM 37 1,993 2.42 1,835 .921 3,911:34 5 0 3 O

Games lost to injury: 1... Most Saves: 42 (44 Shots) - Jan. 7 vs. Florida... Most Shots Faced: 45 - Dec. 18 at Boston.

2017-18 SEASON

- His five shutouts (tied) and 37 wins were the second-most in his career and he ranked fourth-T in the league in shutouts and fifth in wins
- Won seven-straight games from Mar. 4-22 and finished campaign with 12-2-1 record, 2.33 GAA and .926 SV% since Feb. 24
- Earned his 200th career NHL win on Jan. 2 at Dallas
- Set the club goaltending record with his 267th game as a Blue Jacket on Nov. 27 at Montreal
- Named the NHL's Second Star of the Week (ending Nov. 26) after going 3-0-0 with a 1.32 GAA and .950 SV%
- Posted back-to-back home shutouts on Nov. 17 (NYR, 36 saves) and Nov. 22 (CGY, 22 saves)
- Won first four games of the season, including stopping all 29 shots for a CBJ record 20th career shutout in the season opener on Oct. 6 vs. the NY Islanders

CAREER HIGHLIGHTS

- Won second career Vezina Trophy as NHL's top goaltender, was a finalist for the Hart Memorial Trophy (League MVP) and named NHL First Team All-Star in 2016-17 after finishing 41-17-5 with 2.06 GAA, .931 SV% and seven shutouts
- Led the NHL in goals-against average (2.06) and save percentage (.931) and finished third in wins (41) and shutouts (seven, tied)
- Had a 12-game regulation unbeaten streak (10-0-2) from Feb. 26-Mar. 28 with a 1.07 GAA, .968 SV% and four shutouts
- Tied the Blue Jackets record with shutouts in threestraight games from Mar. 2-7, 2017 (Steve Mason, 2008-09)
- Made his NHL All-Star Game debut at STAPLES Center in Los Angeles (second selection), helping Metro Division win tournament with 16 saves in two games
- Won 14-straight contests from Nov. 29-Jan. 3, tied for the second-longest win streak in NHL history
- Named the NHL's First Star in December with a 12-0-0 record, 1.75 GAA and .939 SV% to set career and club marks for most wins in a month
- Posted his first shutout of the season in his 100th win as a Blue Jacket on Dec. 22 at Dallas (32 saves)
- Became the franchise's all-time leader in wins with 97th victory on Apr. 6, 2016 at Toronto
- Was the first goaltender in club history to record 30 wins in back-to-back seasons with 32 in 2013-14 and 30 in 2014-15
- Set personal and franchise records for saves in a game with 52 on Dec. 4, 2014 at Florida (4-3 SOW)
- Turned aside 36 shots for his 100th career NHL victory on Nov. 15, 2014 vs. San Jose (2-1 W)
- Recorded career highs in both shutouts (5) and wins (32), becoming the second Jackets goalie to earn 30+ wins (Steve Mason; 2008-09) in a season in 2013-14
- Won Vezina Trophy as league's top goalie and named NHL First Team All-Star in 2012-13
- Set Blue Jackets single-season record for best GAA (2.00) and SV% (.932) in 2012-13
- Finished second in the NHL in GAA and fifth in SV%, seventh-T in wins (21) and sixth in shutouts (4) in 2012-13
- Earned his 50th career NHL victory in 100th career appearance on Mar. 10, 2013 at Detroit (21 saves, 3-2 W)
- Recorded first career NHL shutout on Mar. 9, 2013 vs. Detroit (30 saves, 3-0 W)

- Won his Blue Jackets debut, making 32 saves and stopping 5-of-6 in the shootout in a 3-2 victory on Jan. 19, 2013 at Nashville
- Was second among NHL rookies in wins (28) and games started (52), while ranking fifth in save percentage (.915) and goals-against average (2.59) in 2010-11
- Posted a 9-0-1 mark in 10-straight starts from Oct. 26-Nov. 15, 2010
- Won six-straight games and allowed two or fewer goals in each game from Nov. 11, 2010-Jan. 25, 2011
- Spent four seasons with Metallurg (Russia/KHL) from 2006-10

INTERNATIONAL CAREER

- His five shutouts (tied) and 37 wins were the second-most in his career and he ranked fourth-T in the league in shutouts and fifth in wins
- Went 2-2 with a 2.53 GAA, .930 SV% and one shutout in four games for Russia in the World Cup of Hockey 2016
- Led Russia to a bronze medal and was named one of club's three best players at the 2016 IIHF World Championships (7-2-0, 1.73 GAA, .931 SV%)
- Led Russia to a silver medal at the 2015 IIHF World Championships (6-3-0, 2.32 GAA, .906 SV%)
- Represented Russia at the 2014 IIHF World Championships (Gold) and 2014 Olympic Games (1-0-1, 1.15 GAA, 952 SV%)
- Represented Russia at the 2008 IIHF World Junior Championships (Bronze) and at the 2007 Canada-Russia Super Series

PERSONAL

- Nickname is "Bob" ... Twitter handle is @SergeiBobrovsky
- If he could attend any sporting event, he would attend a UFC event
- Favorite holiday is New Year's
- He is learning to play the guitar
- Favorite movie is "Gladiator" and favorite actor is Al Pacino

- Signed a four-year contract extension with the Blue Jackets on Jan. 9, 2015
- Signed a two-year contract extension with the Blue Jackets on June 30, 2013
- Acquired by Columbus from Philadelphia in exchange for second and fourth round picks in the 2012 NHL Draft and a fourth round pick in the 2013 NHL Draft on June 22, 2012
- Signed by the Flyers as a free agent on May 6, 2010

GP: 65, 2017-18 Wins: 41, 2016-17 **Minutes:** 3,912, 2017-18 Saves: 1,835, 2017-18 **Save Percentage:** .932, 2012-13 **Goals-Against Average:** 2.00, 2012-13 **Shutouts:** 7, 2016-17 Assists: 3, 2017-18 **Penalty Minutes:** 8, 2016-17

PENALTY SHOTS - 10

DATE	OPPONENT	SKATER (RESULT)
10/30/10	vs. NYI	Nielsen (Goal)
1/23/11	at CHI	Hossa (Goal)
11/14/11	at CAR	Dwyer (Goal)
1/12/12	at NYI	Grabner (No Goal)
11/22/13	at VAN	Hansen (No Goal)
3/20/14	at MTL	Eller (No Goal)
1/19/15	at MIN	Parise (No Goal)
10/10/15	at NYR	Nash (No Goal)
1/20/16	vs. WSH	Ovechkin (No Goal)
12/18/17	at BOS	Schaller (No Goal)

SHOOTOUTS

	SV	S	SV%	REC
2017-18	25	35	.714	4-4
CAREER	109	151	.722	23-19

GAME HIGHS

Saves: 52, 12/4/14 at FLA **Shots:** 55, 12/4/14 at FLA **EV Saves:** 43, 12/4/14 at FLA PP Saves: 17, 12/11/14 at WSH Assists: 1 (10x), 4/3/18 vs. DET PIM: 2 (9x), 2/26/17 at NYR Win Streak: 14, 11/29/16-1/3/17 **Point Streak:** 16, 11/25/16-1/3/17 (15-0-1) **GP Streak:** 20, 3/31-10/19/13 **GS Streak:** 20, 3/31-10/19/13

NHL FIRSTS

 Game:
 10/7/10 at PIT

 Win:
 10/7/10 at PIT

 Shutout:
 3/9/13 vs. DET

CBJ FIRSTS

 Game:
 1/19/13 at NSH

 Win:
 1/19/13 at NSH

 Shutout:
 3/9/13 vs. DET



CAREI	CAREER RECORD REGULAR SEASON															P	LAY	OFF	S
Year	Team	League	GP	W	L	ОТ	so	GA	SA	SV%	GAA	MIN	GP	W-L	SO	GA	SV%	GAA	MIN
2006-07	Metallurg	KHL	8	n/a	n/a	n/a	0	13	n/a	n/a	2.78	280							
2007-08	Metallurg	KHL	24	n/a	n/a	n/a	1	57	n/a	n/a	2.97	1,153							
2008-09	Metallurg	KHL	32	7	20	2	1	69	n/a	n/a	2.53	1,636	•••						
2009-10	Metallurg	KHL	35	9	22	3	1	89	n/a	n/a	2.72	1,964							
2010-11	Philadelphia	NHL	54	28	13	8	0	130	1,527	.915	2.59	3,017	6	0-2	0	10	.877	3.23	186
2011-12	Philadelphia	NHL	29	14	10	2	0	78	769	.899	3.02	1,550	1	0-0	0	5	.722	8.11	37
2012-13	SKA	KHL	24	18	3	n/a	4	46	n/a	n/a	1.94	1,420							
	Columbus	NHL	38	21	11	6	4	74	1,084	.932	2.00	2,219							
2013-14	Columbus	NHL	58	32	20	5	5	131	1,699	.923	2.38	3,299	6	2-4	0	20	.908	3.17	378
	Russia	Olympics	3	1	0	1	0	3	63	.952	1.15	157							
2014-15	Columbus	NHL	51	30	17	3	2	134	1,632	.918	2.69	2,994							
2015-16	Columbus	NHL	37	15	19	1	1	97	1,049	.908	2.75	2,116							
2016-17	Columbus	NHL	63	41	17	5	7	127	1,854	.931	2.06	3,708	5	1-4	0	20	.882	3.87	310
2017-18	Columbus	NHL	65	37	22	6	5	158	1,993	.921	2.42	3,912	6	2-4	0	22	.900	3.18	415
CBJ Totals			312	176	106	26	24	721	9,311	.922	2.371	18,248	17	5-12	0	62	.898	3.37	1,103
NHL Totals			395	218	129	36	24	929	11,607	.920	2.44	22,816	24	5-14	0	77	.891	3.49	1,325
KHL/Russia	Totals		123	34	35	7	7	274	•••	•••	2.55	6,452	•••	•••		•••	•••	•••	•••



POSITION
CENTER
SHOOTS
LEFT

HEIGHT 6-2

WEIGHT

DOB 04/29/86

BIRTHPLACE ANCHORAGE, ALASKA

VS. THE NHL

TEAM	GP	G	<u> </u>	PTS	<u>PIM</u>
ANA	15	3	4	7	43
ARI	18	2	4	6	20
BOS	31	4	11	15	16
BUF	31	8	15	23	26
CGY	13	2	2	4	6
CAR	38	11	10	21	17
CHI	16	4	5	9	26
COL	17	4	3	7	30
CBJ	17 3 15	1	1	2	0
DAL	15	0	9	9	27
DET	18	5	12	9 17 2	4 28
EDM	13	0	2	2	28
FLA	28	2	8	10	28 50
LAK	18	1	7	8	50
CGY CAR CHI COL CBJ DAL DET EDM FLA LAK MIN	18	3	9	12	25
MTL NSH NJD	34	8	12 5	20 7	23
NSH	15	2	5	7	6
NJD	51	16	20	36	64
NYI	53	14	30	44	47
NYR	19	3	6	9	10
OTT	29	7	4	11 24	10 44 84 68
PHI	50	10	14	24	84
PIT	49	13	20	33	68
SJS	14	1	8	9	10
NYR OTT PHI PIT SJS STL TBL	17 31	1	11	12	10 18
TBL	31	6	3	9	39
TOR	29	7	16	23	26
VAN VGK	12 1	0	4	4	17
VGK	1	0	0	0	0
WSH	38	7	0 15	22	43
WPG	28	2	7	9	24
тот:	762	147	277	424	869

BRANDON DUBINSKY

BRAN-duhn doo-BIHN-skee

2017-18 STATISTICS

SHOTS G Α **PTS** +/-SH SPCT. TOI HITS **GVA** TKA BKSHOTS 10 0 O 89 6.7 15:20 145 12 25

Games lost to injury: 18... Multi-point (goal) games: 1 (0)... Most Points: 2 - Dec. 1 vs. Anaheim... Most Goals: 1 (6x) - Apr. 7 at Nashville, most recent... Most Assists: 1 (10x) - Feb. 10 vs. New Jersey, most recent... Most PIM: 5 - Dec. 12 vs. Edmonton... Most Shots: 4 (3x) - Mar. 9 vs. Detroit, most recent... TOI: 22:20 - Nov. 10 vs. Carolina.

2017-18 SEASON

- Missed 18 contests with a fractured orbital bone from Dec. 14-Jan. 25
- Notched assists in three-straight games from Nov. 14-20
- Collected his 200th career point as a Blue Jacket (assist) on Nov. 6 at NY Rangers
- Tallied points in three-straight games (1-2-3) from Nov. 2-6, including his first goal of the season on Nov. 4 at Tampa Bay

CAREER HIGHLIGHTS

- Registered his seventh career 40-point campaign and third in the past four seasons in 2016-17 with 12-29-41 in 80 contests
- Led the Jackets in hits for the second-straight season (248, 7th in NHL) as well as penalty minutes (91) in 2016-17
- Skated in his 700th career NHL game in the season finale on Apr. 9, 2017 at Toronto
- Played in his 300th career Blue Jackets game on Mar. 28, 2017 vs. Buffalo
- Collected his 400th career NHL point on an assist on Mar. 5, 2017 at New Jersey
- Finished second on Columbus in assists and fifth in points with third career 30-assist and sixth career 40-point campaign with 17-31-48 in 75 games in 2015-16
- Played in his 600th career NHL game on Feb. 25, 2016 vs. New Jersev
- Finished fifth-T on the Jackets in goals (13) and sixth in hits (153) in 47 games in 2014-15
- Set a career high with an eight-game point streak to end the season from Mar. 28-Apr. 11, 2015 (4-7-11)
- Tallied his 300th career NHL point with a goal on Feb. 14, 2015 at NY Islanders
- Skated in his 500th career NHL game on Dec. 11, 2014 at Washington
- Finished second on the Jackets in assists (34) and hits (234), while leading the team in penalty minutes (98) and face-off winning pct. (52.9) in 2013-14
- Set a new career high in assists and reached 50 points for the second time in his NHL career (54 with NY Rangers in 2010-11) in 2013-14
- Led CBJ in points-per-game (0.69) and finished tied for the team lead in assists (18) in 2012-13
- Ranked second on the NY Rangers in penalty minutes (110), fourth in plus/minus (+16) and hits (207) and fifth-T in takeaways (37) in 2011-12
- Led the Rangers in goals, assists, points and multi-point games (13) with 24-30-54 in 77 games in 2010-11
- Led NY Rangers in game-winning goals (5) and shorthanded goals (2, 13th in NHL), was second in goals (20) and third in points (44) in 2009-10
- Ranked seventh in the NHL in hits (251) and led the team in face-off percentage (53.6) in 2008-09
- Was selected to play in the NHL YoungStars Game at the 2009 All-Star Weekend
- Ranked seventh among NHL rookies in points with 14-26-40 in 82 games for the Rangers in 2007-08

AMATEUR CAREER

- Played four seasons with Portland (WHL) from 2002-06, posting 82-148-230 and 430 penalty minutes in 234 games
- Led the Winterhawks in assists, points and plus/minus rating and was named WHL Second Team All-Star in 2005-06 with 21-46-67, +12 in 51 games
- Was second on Portland in assists and third in points with 23-36-59 and 140 penalty minutes in 68 games in 2004-05

INTERNATIONAL CAREER

- Had 0-1-1, four penalty minutes and was +1 in two games for Team USA at the World Cup of Hockey 2016
- Represented the United States at the 2010 IIHF World Championships, leading the team in scoring with 3-7-10

PERSONAL

- Nickname is "Dubi" ... Twitter handle is @BDubi17
- Most memorable hockey moment was scoring his first NHL goal on Nov. 8, 2007 vs. Pittsburgh
- His first job was taping drywall
- One thing most people don't know about him is that he reads a lot of non-fiction books
- Favorite musical artist is Coldplay and favorite TV show is Shark Tank

- Signed a six-year contract extension with the Blue Jackets on July 11, 2014
- Acquired by Columbus with Artem Anisimov, Tim Erixon and a first round pick in the 2013 NHL Draft from NY
 Rangers in exchange for Rick Nash, Steven Delisle and
 a conditional third round pick in the 2013 NHL Draft on
 July 23, 2012
- Signed a four-year contract with the Rangers on July 21, 2011
- Signed a two-year contract extension with the Rangers on Sept. 19, 2009
- Signed a three-year, entry level contract with the Rangers on Apr. 20, 2006
- NY Rangers' fourth round pick, 60th overall, in the 2004 NHL Draft

GP: 82 (2x), 2008-09 **Goals:** 24, 2010-11 **Assists:** 34, 2013-14 **Points:** 54, 2010-11 +/-: 16 (2x), 2016-17 PIM: 112, 2008-09 PPG: 6, 2009-10 SHG: 2 (3x), 2013-14 **GWG**: 7, 2008-09 **Shots:** 202, 2010-11 Shot %: 13.0, 2014-15 TOI: 20:13, 2010-11 Hits: 251, 2008-09 **Blocked Shots:** 60, 2016-17 **Multi-point Games:** 13, 2010-11 **Multi-goal Games:** 3 (2x), 2010-11 **Multi-assist Games:** 5 (3x), 2014-15

PENALTY SHOTS - 2

DATEOPPONENTGOALIE (RESULT)3/31/15vs. NJDSchneider (Goal)3/19/17at NJDSchneider (Goal)

HAT TRICKS - 0

DATE OPPONENT GOALIE (RESULT)

SHOOTOUTS

G S S% GDG 2017-18 0 1 0 0 CAREER 4 16 25.0 3

GAME HIGHS

Goals: 2 (10x), 1/17/17 vs. CAR **Assists:** 3 (5x), 1/25/16 vs. MTL Points: 4, 12/10/13 vs. NJD PIM: 20 (2x), 12/9/13 at PIT +/-: 4, 12/12/10 vs. WSH **Shots:** 10, 2/19/16 vs. BUF TOI: 26:48, 3/25/10 at NJD Hits: 10 (3x), 1/2/12 at PHI **Blocked Shots:** 4 (3x), 3/27/18 at EDM **Goal Streak:** 4, 2/13-2/19/15 (4-2-6) **Assist Streak:** 4, (2x) 10/31-11/6/15 (1-4-5) **Point Streak:** 8, 3/28-4/11/15 (4-7-11) **GP Streak:** 182, 10/4/07-11/7/09

CAREER STATS

 Multi-goal Games:
 10x; 1/17/17 vs. CAR (2-0-2)

 Multi-assist Games:
 40x; 2/11/17 vs. DET (0-2-2)

 Multi-point Games:
 85x; 12/1/17 vs. ANA (1-1-2)

 3-point Games:
 13x; 2/7/17 at DET (1-2-3)

 4+ point Games:
 1x; 12/10/13 vs. NJD (1-3-4)

 Overtime Goals:
 1x, 2/17/17 vs. PIT (1:04)

NHL FIRSTS

 Game:
 3/8/07 at NYI

 Goal:
 11/8/07 vs. PIT


 Assist:
 10/25/07 vs. NJD

CBJ FIRSTS

 Game:
 1/19/13 at NSH

 Goal:
 2/11/13 vs. SJS

 Assist:
 1/26/13 vs. CHI



CARE	ER RECOF	RD					REGI	JLA	R SE	ASO	N					PL	AYO	OFF	S
Year	Team	League	GP	TOI	G	Α	PTS	+/-	PIM	PP	SH	GW	S	S%	GP	G	Α	PTS	ΡI
2002-03	Portland	WHL	44	n/a	8	18	26	-6	35	2	1	1	n/a	n/a	7	2	2	4	
2003-04	Portland	WHL	71	n/a	30	48	78	-4	137	12	1	5	n/a	n/a	5	0	2	2	
2004-05	Portland	WHL	68	n/a	23	36	59	1	160	8	0	5	n/a	n/a	7	4	5	9	
2005-06	Portland	WHL	51	n/a	21	46	67	12	98	9	1	3	n/a	n/a	12	5	10	15	
	Hartford	AHL													11	5	5	10	
2006-07	NY Rangers	NHL	6	8:09	0	0	0	0	2	0	0	0	9	0.0			•••		
	Hartford	AHL	71	n/a	21	22	43	8	115	3	1	3	162	13.0	7	1	3	4	
2007-08	NY Rangers	NHL	82	14:29	14	26	40	8	79	1	0	0	157	8.9	10	4	4	8	
2008-09	NY Rangers	NHL	82	16:38	13	28	41	-6	112	3	1	7	188	6.9	7	1	3	4	
2009-10	NY Rangers	NHL	69	19:33	20	24	44	9	54	6	2	5	165	12.1			•••	•••	
2010-11	NY Rangers	NHL	77	20:13	24	30	54	-3	100	4	2	2	202	11.9	5	2	1	3	
2011-12	NY Rangers	NHL	77	16:16	10	24	34	16	110	0	1	1	140	7.1	9	0	2	2	
2012-13	Alaska	ECHL	17	n/a	9	7	16	3	22	3	1	1	72	12.5			•••		
	Columbus	NHL	29	18:24	2	18	20	2	76	1	0	0	50	4.0			•••		
2013-14	Columbus	NHL	76	18:46	16	34	50	5	98	4	2	2	189	8.5	6	1	5	6	
2014-15	Columbus	NHL	47	18:03	13	23	36	11	43	0	1	1	100	13.0			•••		
2015-16	Columbus	NHL	75	18:45	17	31	48	-16	71	5	0	3	158	10.8			•••		
2016-17	Columbus	NHL	80	17:53	12	29	41	16	91	1	1	5	115	10.4	5	1	1	2	
2017-18	Columbus	NHL	62	15:21	6	10	16	-2	33	0	1	0	89	6.7	6	0	0	0	
CBJ Totals			369	17:53	66	145	211	16	412	11	5	11	701	9.4	17	2	6	8	
NHL Total:	•		762	17:32	147	277	424	40	869	25	11	26	1,562	9.4	48	9	16	25	
AHL Totals			71	•••	21	22	43	8	115	3	1	3	162	13.0	18	6	8	14	
ECHL Tota	ls		17	•••	9	7	16	3	22	3	1	1	72	12.5	•••		•••		
WHL Total	S		234	•••	82	148	230	3	430	31	3	14	•••	•••	31	11	19	30	



POSITION CENTER SHOOTS LEFT

HEIGHT 6-3

WEIGHT 214

DOB 6/24/98

BIRTHPLACE

ST-AGATHE-DES-MONTS, QUEBEC

VS. THE NHL

ILAM	<u> </u>	<u> </u>		<u> </u>	F IIVI
ANA	2	0	2	2	2
ARI	2	0	1	1	0
BOS	3	0	0	0	11
BUF	3	0 0 1 3 0 1 0 0 1 0	2 1 0 0	1	2 0 111 0 0 4 0 4 0 2 2 0 4 0
CGY	2	3	0	3	0
CAR	4	0	1	1	4
CHI	2	1	1	2	0
COL	2	0	2	2	4
CBJ	0	0	0	0	0
DAL	2	0	0	0	2
DET	3	1	0	1	2
EDM	2	0	2	2	0
FLA	3	1	4	5	4
LAK	2	0	0 1 1 2 0 0 0 2 4 0 0 0	0	0
MIN	2	0	0	0	0
MTL	3	1	0	1	0
NSH	2	1	0	1	10
NJD	4	2	1 2 0	3	0
NYI	4	3	2	5	2
NYR	4	0	0	0	0
OTT	3	0	1	1	2
PHI	4	0	0	0	2
PIT	4	1	5	6	0
SJS	2	0 1 1 2 3 0 0 0 1 0 0	1	1	0
STL	2	0	0	0	0
TBL	3	0	1	1	0
TOR	3	2	0	2	0
ANA ANA ARI BOS BUF CGY CAR CHI COL CBJ DAL DET EDM FLA LAK MIN MTL NSH NJD NYI NYR OTT PHI SJS STL TOR VAN VGK WSH WPG	2 2 3 3 2 4 4 4 4 3 4 4 2 2 3 3 2 2 4 2 2 9 2 3 3 2 2 4 2 2 9 3 3 2 2 4 2 2 9 3 3 2 2 4 2 2 9 3 3 2 2 4 2 2 9 3 3 2 2 4 2 2 9 3 3 2 2 4 2 2 9 3 3 2 2 4 2 2 9 3 3 2 2 4 2 2 9 3 3 2 2 4 2 2 9 3 3 2 2 4 2 2 9 3 3 2 2 4 2 2 9 3 3 2 2 4 2 2 9 3 3 2 2 4 2 2 9 3 3 2 2 4 2 2 9 3 3 2 2 4 2 2 9 3 3 2 2 4 2 2 9 3 3 2 2 4 2 2 9 3 3 2 2 4 2 2 9 3 3 2 2 4 4 4 4 3 4 4 2 2 3 3 3 2 2 4 4 4 4	2 1 1 1 0	1 0 5 1 0 1 0 2 2	2 1 0 1 3 1 2 2 0 0 1 1 2 5 0 0 1 1 3 5 0 1 0 1 0 1 0 1 0 1 0 1 0 1 0 1 0 1 0	10 0 2 0 2 0 0 0 0
VGK	2	1	2	3	2 0
WSH	4	1_	2	3	0
WPG	2	0	0	0	2
TOT:	92	20	28	10	40

PIERRE-LUC DUBOIS

pee-AIHR-lewk doo-BWAH

2017-18 SEASON

TKA BKSHOTS GP G PIM GW SHOTS TOI HITS GVA +/-SPCT. 20 48 49 12.1 16:38 127 28 6 n 165 29 38 46

Games lost to injury: 0... Multi-point (goal) games: 12 (1)... Most Points: 3 (2x) - Mar. 29 at Calgary, most recent... Most Goals: 3 - Mar. 29 at Calgary... Most Assists: 2 (7x) - Apr. 5 vs. Pittsburgh, most recent... Most PIM: 10 - Apr. 7 at Nashville... Most Shots: 5 (9x) - Mar. 17 vs. Ottawa, most recent... TOI: 24:59 - Jan. 7 vs. Florida.

2017-18 SEASON

- Finished seventh-T among NHL rookies for goals and eighth in assists and points
- Set CBJ single season rookie records in goals, points and games played and was one of two Jackets to skate in all 82 contests (Bjorkstrand)
- Collected two assists to break the Jackets' single season rookie points mark (48) on Apr. 5 vs. Pittsburgh (47, Werenski in 2016-17)
- Notched 5-4-9 during a career-best five-game point streak (Mar. 27-Apr. 5), including goals in three-straight from Mar. 29-Apr. 3 (5-0-5)
- Tallied his first career overtime goal on Apr. 3 vs. Detroit
- Tied CBJ's single month rookie mark in points with 5-9-14 in 16 March games (Zherdev; 14, Mar. 2004)
- Posted his first career hat trick, becoming CBJ's single season rookie leader in goals (19) on Mar. 29 at Calgary
- Recorded 4-8-12 in 15 December games, the third-most points by a rookie in a single month in club history
- Collected his first career NHL assist on Nov. 2 at Florida
- Became the fourth teenager to score a goal in his NHL debut in CBJ history (13th to debut) on Oct. 6 vs. the NY Islanders

PERSONAL

- Nickname is ""PL" ... Twitter handle is @18Dubois
- Most memorable hockey moment was scoring in his first NHL game on Oct. 6, 2018 vs. the NY Islanders
- Would be a guitar teacher if he wasn't a hockey player
- Favorite person to follow on social media is David Spade
- Would have John Krasinski play him in a movie about his life

CAREER TRANSACTIONS

- Signed a three-year, entry level contract with the Blue Jackets on July 1, 2016
- Columbus' first round pick, third overall, in the 2016 NHL Draft

AMATEUR CAREER

- Tallied 21-34-55 in 48 games split between Cape Breton and Blainville-Boisbriand of the Quebec Major Junior Hockey League in 2016-17
- Collected 6-12-18 in 20 games, while serving as alternate captain of Cape Breton
- Notched 15-22-37 in 28 games with Blainville-Boisbriand following a trade and added 9-13-22 in 19 postseason games to help club reach 2017 QMJHL final
- Finished second in 2017 QMJHL playoff power play goals (six), fifth in points and seventh-T in goals and assists
- Finished third in the QMJHL in points, fifth in goals and sixth in assists and plus/minus rating with 42-57-99, 112 penalty minutes and was +40 in 62 games with Cape Breton in 2015-16
- Led Cape Breton in assists, points and plus/minus and added 7-5-12 and 14 penalty minutes in 12 playoff games
- Named to 2015-16 QMJHL Second All-Star Team and was awarded the Paul Dumont Trophy for Personality of the Year and the Mike Bossy Trophy as the Best Professional Prospect in the QMJHL

INTERNATIONAL CAREER

- Posted 3-4-7 in nine games for Team Canada at the 2018 IIHF World Championships
- Helped Canada capture a silver medal at the 2017 IIHF World Junior Championships with 0-5-5 in seven games
- Helped Canada capture a gold medal at the 2015 Ivan Hlinka Memorial Tournament, posting 2-3-5 in five games
- Registered 0-1-1 in six contests to help Canada capture bronze at 2014 IIHF U18 World Championships.



82, 2017-18 GP: **Goals:** 20, 2017-18 **Assists:** 28, 2017-18 **Points:** 48, 2017-18 +/-: 8, 2017-18 PIM: 49, 2017-18 PPG: 6, 2017-18 SHG: 0 **GWG**: 4, 2017-18 **Shots:** 165, 2017-18 Shot %: 12.1, 2017-18 TOI: 16:38, 2017-18 Hits: 127, 2017-18 **Blocked Shots:** 46, 2017-18 **Multi-point Games:** 12, 2017-18 **Multi-goal Games:** 1, 2017-18 **Multi-assist Games:** 7, 2017-18

PENALTY SHOTS - O

DATE OPPONENT GOALIE (RESULT)

HAT TRICKS - 1

DATE OPPONENT GOALIE (RESULT) 3/29/18 at CGY Gillies (3)

SHOOTOUTS

	G	S	S %	GDG
2017-18	1	3	33.3	1
CAREER	1	3	33.3	1

GAME HIGHS

Goals: 3, 3/29/18 at CGY **Assists:** 2 (7x), 4/5/18 vs. PIT **Points:** 3 (2x), 3/29/18 at CG PIM: 10, 4/7/18 at NSH +/-: 3 (2x), 3/6/18 vs. VGK **Shots:** 5 (9x), 3/17/18 vs. OTT TOI: 24:59, 1/7/18 vs. FLA Hits: 9, 11/27/18 at MTL **Blocked Shots:** 4, 12/14/17 vs. NYI **Goal Streak:** 3 (2x), 3/29-4/3/18 (5-0-5) **Assist Streak:** 3 (2x), 3/4-3/8/18 (1-5-6) **Point Streak:** 5, 3/27-4/5/18 (5-4-9) **GP Streak:** 82, 10/6/17-4/7/18 current

CAREER STATS

 Multi-goal Games:
 1x, 3/29/18 vs. CGY (3-0-3)

 Multi-assist Games:
 7x, 4/5/18 vs. PIT (0-2-2)

 Multi-point Games:
 12x, 4/5/18 vs. PIT (0-2-2)

 3-point Games:
 2x, 3/29/18 vs. CGY (3-0-3)

 4+ point Games:
 0

 Overtime Goals:
 1x, 4/3/18 vs. DET (2:55)



NHL/CBJ FIRSTS

 Game:
 10/6/17 vs. NYI

 Goal:
 10/6/17 vs. NYI

 Assist:
 11/2/17 at FLA

CARE	CAREER RECORD REGULAR SEASON															PLAYOFFS					
Year	Team	League	GP	TOI	G	Α	PTS	+/-	PIM	PP	SH	GW	S	S%	GP	G	Α	PTS	PIM		
2014-15	Cape Breton	QMJHL	54	n/a	10	35	45	4	58	3	1	1	106	9.4	7	2	3	5	6		
2015-16	Cape Breton	QMJHL	62	n/a	42	57	99	40	112	10	3	6	236	17.8	12	7	5	12	14		
2016-17	Cape Breton	QMJHL	20	n/a	6	12	18	4	33	3	0	1	68	8.8	•••						
	Blainville-Boisbriand	QMJHL	28	n/a	15	22	37	13	45	5	0	4	98	15.3	19	9	13	22	26		
2017-18	Columbus	NHL	82	16:38	20	28	48	8	49	6	0	4	165	12.1	6	2	2	4	6		
CBJ/NHL T	otals		82	16:38	20	28	48	8	49	6	0	4	165	12.1	6	2	2	4	6		
QMJHL To	tals		164		73	126	199	61	248	21	4	12	508	14.4	38	18	21	39	46		



POSITION
LEFT WING
SHOOTS
LEFT

HEIGHT 5-11

WEIGHT 193

DOB 8/26/95

BIRTHPLACE

POINTE-CLAIRE, QUEBEC

VS. THE NHL

<u>TEAM</u>	GP	G	Α	PTS	<u>PIM</u>
ANA	12	7 0 0 4 2 1 0 1 2 1 1	2	9	
ARI	1	0	0	0	2
BOS	6	0	1	1	0
BUF	3	0	0	0	4
CGY	11	4	2	6	12
CAR	6	2	4	6	0
CHI	6	1	0	1	2
COL	9	0	1	1	6
CBJ	5	1	3	4	2
DAL	8	2	6	8	2
DET	7	1	3	4	2
EDM	10	1	3	4	4
FLA	3	0	2	2	2
LAK	10	2	1	3	8
MIN	7	2	0	2	2
MTL	6	1	5	6	2
NSH	7	3	1	4	0
NJD	6	1	1	2	0
NYI	7	2 2 1 3 1 1 3	3	4	0
NYR	6	3	0	3	2
OTT	6	3	0	3	0
PHI	7	3 0 0 0 1	2	2	0
PIT	3	0	1	1	2
SJS	11	0	2	2	0
STL	8	1	2	3	0
TBL	7	0	1	1	9
TOR	9	0	1	1	4
VAN	9	0	2	2	0
VGK	4	0	0	0	2
ARI BOS BUF CGY CAR CHI COL CBJ DAL DET EDM FLA LAK MIN MTL NSH NJD NYI NYR OTT PHI PIT SJS STL TOR VAN VGK WSH WPG	12 1 6 3 11 6 6 9 5 8 7 10 3 10 7 6 7 6 6 7 3 11 8 7 9 9 4 4 9	0 0 0 0 1	2 0 1 0 2 4 0 1 3 6 3 3 2 1 0 5 1 1 3 0 0 2 1 2 2 1 1 2 0 1 2 2 1 1 1 2 0 1 2 2 1 1 1 2 0 1 1 2 2 1 1 1 2 0 1 1 2 2 1 1 1 2 0 1 1 2 1 1 1 2 1 1 1 1	9 0 1 0 6 6 1 1 4 8 4 4 2 3 2 6 4 2 3 2 1 2 0 1 0 1	10 2 4 12 0 2 6 2 2 2 4 2 8 2 2 0 0 0 2 0 0 9 4 0 2 0 4 8 2 2 0 0 0 4 8 2 0 0 0 0 0 0 0 0 0 0 0 0 0 0 0 0 0 0
WPG	9_	1_	2	3_	4
TOT:	212	37	52	20	83

ANTHONY DUCLAIR

AN-thuh-nee doo-KLAIR

2017-18 STATISTICS

TKA RKSHOTS GP G GVA Α +/-SH GW SHOTS SPCT. TOI HITS 23 -5 3 56 11 12 16 Λ 2 97 11.3 13:17 46 21 26

Games lost to injury: 13... Multi-point (goal) games: 3 (1)... Most Points: 3 (2x) - Jan. 25 at Detroit, most recent... Most Goals: 3 - Nov. 18 at Ottawa... Most Assists: 2 (2x) - Feb. 23 vs. San Jose, most recent... Most PIM: 4 (2x) - Dec. 28 vs. Toronto, most recent... Most Shots: 6 - Oct. 12 vs. Detroit ... TOI: 18:45 - Feb. 1 at Vancouver.

2017-18 SEASON

- Played 56 games between Arizona (33 games) and Chicago (23) and 16 games with Tucson (AHL)
- Skated in his 200th career NHL game on Feb. 6 vs. Calgary
- Registered 1-2-3 with Chicago on Jan. 25 at Detroit
- Recorded a three-game point streak from Nov. 16-20 with Arizona (3-2-5), including his second career hat trick on Nov. 18 at Ottawa

CAREER HIGHLIGHTS

- Played 58 games with Arizona in 2016-17, recording 5-10-15 and 14 PIM
- Added 1-7-8 in 16 games with Tucson in the AHL
- Skated in his 100th career NHL game on Oct. 15, 2016 vs. Philadelphia
- Led Arizona in plus/minus (+12), finshed second in power play goals (eight) and third in goals with 20-24-44 in 81 games in 2015-16
- Tied for the league lead among rookies in power play goals and finished fifth in goals
- Recorded his first career hat trick against Anaheim on Oct. 14, 2015
- Made the Rangers out of training camp in 2014-15, posting 1-6-7 in 18 contests
- Scored his first NHL goal on Oct. 27, 2014 vs. Minnesota (Darcy Kuemper)
- Recorded his first NHL assist and had 0-2-2 on Oct. 11, 2014 at Columbus
- Made his NHL debut on Oct. 9, 2014 at St. Louis

AMATEUR CAREER

- Played in 26 games with Quebec (QMJHL) in 2014-15, posting 15-19-34 and tallied 8-18-26 in 22 postseason games with the Remparts
- Recorded 50-49-99 for Quebec (QMJHL) to rank sixth in the league in scoring in 2013-14
- Ranked third in the league in goals, seventh in power play goals (15) and game-winning goals (seven) in 2013-14
- Named a QMJHL First Team All-Star after registering at least one point in 45 of 59 regular season games with 30 multi-point efforts
- Had two hat tricks and a four-goal game in 2013-14 and recorded 2-5-7 on Jan. 30, 2014 vs. Halifax
- Recorded 20-30-50 in 55 games with Quebec (QMJHL) in 2012-13, ranking fourth on the team in goals (tied) and points
- Played 63 games in his first season with Quebec (QMJHL) in 2011-12, posting 31-35-66 and a +38 plus/minus rating while ranking second on the team in goals and third in points

INTERNATIONAL CAREER

- Won a gold medal with Canada at the 2015 IIHF World Junior Championships after posting 4-4-8 and a +11 plus/minus rating in seven game
- Registered 1-1-2 in five games and won a gold medal with Canada at the 2013 U18 Ivan Hlinka Memorial

PERSONAL

- Nickname is "Duke" ... Twitter handle is @aduclair10
- Would be a pro soccer player if he wasn't a hockey player
- Favorite sport is football and favorite athlete is Lebron James
- Person he would most liked to have dinner with is Rihanna
- One thing on his Bucket List is to go to Haiti and help those in need

- Signed a one-year contract with Columbus on July 4, 2018
- Acquired by Chicago with Adam Clendening from Arizona in exchange for Richard Panik and Laurent Dauphin on January 10, 2018
- Signed a one-year contract with Arizona on Sept. 3, 2017
- Acquired by Arizona with John Moore, Tampa Bay's 2nd round pick in 2015 NHL Draft and the NY Rangers' 1st round pick in the 2016 NHL Draft from the Rangers in exchange for Keith Yandle, Chris Summers and Arizona's 4th round pick on March 1, 2015
- Signed a three-year, entry level contract with the Rangers on January 2, 2014
- Drafted by New York in 3rd round, 80th overall, in the 2013 NHL Draft



GP: 81, 2015-16 **Goals:** 20, 2015-16 24, 2015-16 **Assists: Points:** 44, 2015-16 +/-: 12, 2015-16 PIM: 49, 2015-16 PPG: 8, 2015-16 SHG: 0 **GWG**: 2 (2x), 2017-18 **Shots:** 105, 2015-16 Shot %: 19.0, 2015-16 TOI: 14:23, 2015-16 Hits: 46, 2017-18 **Blocked Shots:** 27, 2015-16 **Multi-point Games:** 8, 2015-16 **Multi-goal Games:** 3, 2015-16 **Multi-assist Games:** 3, 2015-16

PENALTY SHOTS - 2

DATE OPPONENT GOALIE (RESULT)
1/9/16 vs. NSH Hutton (No Goal)
3/5/16 vs. FLA Montoya (No Goal)

HAT TRICKS - 2

DATE OPPONENT GOALIE (RESULT)
10/14/15 at ANA Khudobin (2), Anderson (1)
11/18/17 at OTT Condon (3)

SHOOTOUTS

	G	5	5%	GDG
2017-18	0	2	0.0	0
CAREER	3	9	33.3	3

GAME HIGHS

Goals: 3 (2x), 11/18/17 at OTT **Assists:** 3, 2/18/16 vs. DAL **Points:** 3 (5x), 1/25/18 at DET PIM: 9, 3/19/16 vs. TBL +/-: 4, 1/25/18 at DET **Shots:** 6 (2x), 10/12/17 vs. DET TOI: 19:43, 12/27/16 vs. DAL Hits: 4, 2/12/18 at ARI **Blocked Shots:** 3, 11/27/15 vs. CGYI **Goal Streak:** 2 (6x), 1/4-1/6/18 (2-0-2) **Assist Streak:** 4, 11/14-11/21/15 (1-4-5) **Point Streak:** 5 (2x), 3/22-3/31/16 (2-4-6) **GP Streak:** 74, 12/19/15-12/3/16

CAREER STATS

 Multi-goal Games:
 4x, 11/18/17 at OTT (3-0-3)

 Multi-assist Games:
 7x, 2/23/18 vs. SJS (0-2-2)

 Multi-point Games:
 13x, 2/23/18 vs. SJS (0-2-2)

 3-point Games:
 5x, 1/25/18 at DET (1-2-3)

 4+ point Games:
 0

 Overtime Goals:
 1x, 11/18/17 at OTT (1:23)

NHL FIRSTS

 Game:
 10/9/14 at STL

 Goal:
 10/27/14 vs. MIN

 Assist:
 10/11/14 at CBJ

CBJ FIRSTS

Game: n/a
Goal: n/a
Assist: n/a



CARE	CAREER RECORD REGULAR SEASON														PLAYOFFS					
Year	Team	League	GP	TOI	G	Α	PTS	+/-	PIM	PP	SH	GW	S	S%	GP	G	Α	PTS	PIM	
2011-12	Quebec	QMJHL	63	n/a	31	35	66	38	50	4	0	4	126	24.6	11	3	5	8	8	
2012-13	Quebec	QMJHL	55	n/a	20	30	50	23	22	3	0	3	122	16.4	11	3	5	8	12	
2013-14	Quebec	QMJHL	59	n/a	50	49	99	19	56	15	3	7	208	24.0						
2014-15	NY Rangers	NHL	18	12:09	1	6	7	4	4	0	0	0	18	5.5						
	Quebec	QMJHL	26	n/a	15	19	34	3	24	3	3	1	76	19.7	22	8	18	26	18	
2015-16	Arizona	NHL	81	14:23	20	24	44	12	49	8	0	2	105	19.0						
2016-17	Arizona	NHL	58	13:18	5	10	15	-7	14	0	0	1	76	6.6						
	Tucson	AHL	16	n/a	1	7	8	-11	4	0	0	0	26	3.8						
2017-18	Arizona	NHL	33	13:27	9	6	15	-5	10	3	0	1	68	13.2						
	Chicago	NHL	23	13:02	2	6	8	0	6	0	0	1	29	6.9						
NHL Total:	s		213	13:37	37	52	89	4	83	11	0	5	296	12.5	•••			•••	•••	
AHL Total			16	•••	1	7	8	-11	4	0	0	0	26	3.8	•••			•••	•••	
QMJHL To	tals		203	•••	116	133	249	83	152	25	6	15	532	21.8	44	14	28	42	38	



POSITION

LEFT WING/RIGHT WING

SHOOTS

HEIGHT

WEIGHT 205

DOB 10/31/87

BIRTHPLACE BUFFALO, NEW YORK

VS. THE NHL

<u>TEAM</u>	<u>GP</u>	<u> </u>	<u>_A</u>	<u>PTS</u>	<u>PIM</u>
ANA	16	4	9	13	8
ARI BOS	17 44	2	7	9	10
BOS	44	8	11	19	30
BUF	37	9	5	14	25
CGY	16	6	5	11	10
CAR CHI COL CBJ DAL	36 17	3	11	14	25 15
CHI	17	2	6	8	15
COL	16	4	8	12	17
CBJ	16 4 17	2	0	2	2
DAL	17	1	14	15 6	20
DET	20	3	3	6	19
EDM	18	4	5	9	19
EDM FLA LAK	32	8	10	18	23
LAK	17	2	7	9	13
MIN MTL NSH	32 17 16	4	6	10	6
MTL	41 19	9	9	18	49
NSH	19	4	5	9	18
NJD	37	10	8	18	32
NYI	35 40 13	12	9	21	15
NYR	40	9	13	21 8	26 4
OTT	13	4 14	4	8	4
PHI	33	14	8	22	30
PIT	36	7	17	24	30
SJS	18	2	6	8	12
NJD NYI NYR OTT PHI PIT SJS STL TBL TOR	18	3	4	7	24
TBL	30 41	8	4	12	20 38
TOR	41	9	9	18	38
VAN	18	1	5	6	30
VGK	2 34	0	2	2	0
WSH	34	7	13	20	41
VGK WSH WPG TOT:	30	8	8	16	20
тот:	768	169	231	400	631

NICK FOLIGNO NIHK foh-LEE-noh

71

2017-18 SEASON

G Α **PTS** +/-PIM SH SHOTS SPCT. TOI HITS **GVA** TKA BKSHOTS 15 18 33 50 1 137 10.9 18:21 182 34

Games lost to injury: 10... Multi-point (goal) games: 6 (1)... Most Points: 3 - Feb. 14 at Toronto... Most Goals: 2 - Feb. 14 at Toronto... Most Assists: 2 (4x) - Mar. 20 at NY Rangers, most recent... Most PIM: 7 - Dec. 12 vs. Edmonton... Most Shots: 6 - Feb. 10 vs. New Jersey... TOI: 25:30 - Oct. 30 vs. Boston.

2017-18 SEASON

- Collected his 400th career NHL point with his second assist of the game on Mar. 20 at the NY Rangers
- Posted 2-5-7 in nine games from Mar. 4-20
- Became the ninth player to play in 400 career Blue Jackets games on Feb. 10 vs. New Jersey
- Tallied his 100th career Jackets goal on Dec. 14 vs. the NY Islanders
- Collected 3-5-8 in the first nine games of the season from Oct. 6-25
- Skated in his 700th career NHL game on Oct. 13 vs. the NY Rangers

CAREER HIGHLIGHTS

- Became the first player in NHL history to win the King Clancy Memorial Trophy and Mark Messier Leadership Award in the same campaign in 2016-17
- Led the Blue Jackets in power play goals (11), finished second in goals (26) and led team forwards in time on ice (18:25) in 2016-17
- Recorded 25 goals in a season for the second time in his NHL career with a goal on Mar. 31, 2017 at Chicago
- Collected his 200th NHL assist on Dec. 3, 2016 at Arizona
- Named the franchise's sixth captain and first since 2011-12, finishing fifth on the team in assists (25) in 2015-16
- Recorded his 100th assist as a Blue Jacket on Feb. 27, 2016 vs. Florida and played in 600th career NHL game one contest later on Feb. 29 at NY Rangers
- Led the Blue Jackets in goals, points, plus/minus, power play goals (11) and multi-point games (17) and finished second in assists, while posting career highs in goals, assists, points, plus/minus, multi-point games and shots on goal (182) with 31-42-73 and +16 in 79 games in 2014-15
- Became the fourth player to record 30 goals and third to post 70 points in a single season in franchise history in 2014-15
- Posted his first career hat trick (3-0-3) on Apr. 4, 2015 vs.
 Pittsburgh (2-Marc-Andre Fleury, 1-empty net)
- Tallied 1-1-2 and served as a team captain in his first career NHL All-Star Game held on Jan. 25, 2015 at Nationwide Arena
- Had a career-best eight-game point streak from Dec. 27, 2014-Jan. 14, 2015 (2-7-9)
- Posted his 100th career point as a Blue Jacket with an assist in his 500th NHL game on Dec. 31, 2015 vs. Minnesota
- Scored the game-winning goal 2:49 into OT in Game 4 of the Eastern Conference Quarterfinals vs. Pittsburgh on Apr. 23, 2014 to give Columbus the first home playoff win in club history
- Dished out a career-high 210 hits, finishing fourth on Columbus and 28th-T in the NHL in 2013-14
- Scored the first goal of Columbus' season in his Blue Jackets debut on Jan. 19, 2013 at Nashville
- Was one of three Senators to play in all 82 games in 2011-12 and one of two to play all 82 games in 2010-11
- Played in the 300th game of his NHL career on Dec. 13, 2011 at Buffalo
- Split the 2007-08 season between Ottawa and Binghamton (AHL)

AMATEUR CAREER

- Played in three seasons with Sudbury (OHL) from 2004-07 after spending just over a season with the United States National Team Development Program
- Ranked second on Sudbury in points (88) and playoff points (29), leading the club to the OHL Final in 2006-07
- Was selected to play in the CHL Top Prospects Game in 2005-06

INTERNATIONAL CAREER

- Tallied 3-2-5 in 10 games for Team USA at the 2016 IIHF World Championships
- Also represented the United States at the 2009 and 2010 IIHF World Championships

PERSONAL

- Nickname is "Fliggy" ... Twitter handle is @NickFoligno
- Would have been a teacher if he wasn't a hockey player
- Favorite sport is lacrosse and favorite athlete is Michael Jordan
- One word to describe him is "caring"
- Would attend the Super Bowl if he could attend any sporting event in the world

- Signed a six-year contract extension wih the Blue Jackets on Dec. 31, 2014
- Signed a three-year contract with the Blue Jackets on July 6, 2012
- Rights acquired by Columbus from Ottawa in exchange for Marc Methot on July 1, 2012
- Signed a two-year contract extension with Ottawa on July 21, 2010
- Signed a three-year, entry level contract with the Senators on March 21, 2007
- Ottawa's first round pick, 28th overall, in the 2006 NHL Draft



GP: 82 (2x), 2011-12 **Goals:** 31, 2014-15 42, 2014-15 **Assists: Points:** 73, 2014-15 +/-: 16, 2014-15 PIM: 124, 2011-12 PPG: 11 (2x), 2016-17 SHG: **GWG**: 5 (2x), 2016-17 **Shots:** 185, 2016-17 Shot %: 17.0, 2014-15 18:49, 2014-15 TOI: Hits: 210, 2013-14 **Blocked Shots:** 60, 2017-18 **Multi-point Games:** 17, 2014-15 **Multi-goal Games:** 6, 2014-15 **Multi-assist Games:** 6, 2016-17

PENALTY SHOTS - 1

DATE OPPONENT GOALIE (RESULT)
12/26/10 vs. PIT Fleury (No Goal)

HAT TRICKS - 2

DATEOPPONENTGOALIE (RESULT)4/4/15vs. PITFleury (2, EN)2/25/16vs. NJDSchneider (2), Kinkiad

SHOOTOUTS

	G	S	S %	GDG
2017-18	0	1	0.0	0
CAREER	0	11	0.0	0

GAME HIGHS

Goals: 3 (2x), 2/25/16 vs. NJD **Assists:** 3 (4x), 10/28/16 at ANA **Points:** 4, 2/25/16 vs. NJD PIM: 17 (2x), 1/30/14 vs. WSH 3 (10x), 3/20/18 at NYR +/-: **Shots:** 8, 1/8/11 vs. TBL TOI: 25:30, 10/30/17 vs. BOS Hits: 8 (2x), 3/19/18 at BOS **Blocked Shots:** 4 (3x), 3/15/18 at PHI **Goal Streak:** 3, 12/5-12/8/11 (3-0-3) **Assist Streak:** 6, 10/9-10/23/14 (3-6-9) **Point Streak:** 8, 12/27/14-1/14/15 (2-9-11) **GP Streak:** 210, 3/16/10-3/26/13

CAREER STATS

 Multi-goal Games:
 16x, 2/14/18 at TOR (2-1-3)

 Multi-assist Games:
 30x, 3/20/18 at NYR (0-2-2)

 Multi-point Games:
 69x, 3/20/18 at NYR (0-2-2)

 3-point Games:
 14x, 2/14/18 at TOR (2-1-3)

 4+ point Games:
 1x, 2/25/16 vs. NJD (3-1-4)

 Overtime Goals:
 3x, 1/8/17 vs. PHI (2:33)

NHL FIRSTS

 Game:
 10/3/07 at TOR

 Goal:
 10/18/07 vs. MTL


 Assist:
 11/29/07 vs. NSH

CBJ FIRSTS

 Game:
 1/19/13 at NSH

 Goal:
 1/19/13 at NSH

 Assist:
 1/26/13 vs. CHI



CAREI	CAREER RECORD REGULAR SEASON															PL	AYO	OFF	S
Year	Team	League	GP	TOI	G	Α	PTS	+/-	PIM	PP	SH	GW	S	S%	GP	G	Α	PTS	PIM
2003-04	USNTDP	U-17	18	n/a	7	9	16	n/a	28	n/a	n/a	n/a	n/a	n/a					
	USNTDP	NAHL	43	n/a	8	12	20	n/a	44	n/a	n/a	n/a	n/a	n/a	7	2	1	3	8
2004-05	USNTDP	U-18	4	n/a	2	1	3	n/a	0	n/a	n/a	n/a	n/a	n/a					
	Sudbury	OHL	65	n/a	10	28	38	5	111	3	0	4	n/a	n/a	12	5	5	10	16
2005-06	Sudbury	OHL	65	n/a	24	46	70	19	146	8	5	2	n/a	n/a	10	1	3	4	28
2006-07	Sudbury	OHL	66	n/a	31	57	88	13	135	8	3	3	n/a	n/a	21	12	17	29	36
2007-08	Ottawa	NHL	45	9:09	6	3	9	0	20	0	0	0	44	13.6	4	1	0	1	2
	Binghamton	AHL	28	n/a	6	13	19	4	16	1	0	1	46	13.0					
2008-09	Ottawa	NHL	81	13:40	17	15	32	-10	59	7	0	2	145	11.7					
2009-10	Ottawa	NHL	61	14:18	9	17	26	6	53	2	0	2	83	10.8	6	0	1	1	2
2010-11	Ottawa	NHL	82	15:34	14	20	34	-19	43	5	0	3	149	9.4					
2011-12	Ottawa	NHL	82	14:38	15	32	47	2	124	1	0	3	153	9.8	7	1	3	4	8
2012-13	Columbus	NHL	45	16:31	6	13	19	6	28	1	0	2	69	8.7					
2013-14	Columbus	NHL	70	16:03	18	21	39	5	96	3	0	5	111	16.2	4	2	0	2	4
2014-15	Columbus	NHL	79	18:49	31	42	73	16	50	11	0	3	182	17.0					
2015-16	Columbus	NHL	72	16:53	12	25	37	-14	53	0	0	2	149	8.1					
2016-17	Columbus	NHL	79	18:25	26	25	51	-4	55	11	0	5	185	14.1	4	0	2	2	6
2017-18	Columbus	NHL	72	18:21	15	18	33	1	50	2	0	1	137	10.9	6	2	1	3	4
CBJ Totals			417	17:37	108	144	252	10	332	28	0	18	833	13.0	14	4	3	7	14
NHL Totals			768	15:55	169	231	400	-11	631	43	0	28	1,407	12.0	31	6	7	13	26
AHL Totals	;		28		6	13	19	4	16	1	0	1	46	13.0		•••	•••		
OHL Totals	5		196	•••	65	131	196	37	392	19	8	9	•••	•••	43	18	25	43	80
USNTDP To	otals		65	•••	17	22	39	•••	72	•••	•••	•••	•••	•••	7	2	1	3	8



POSITION
LEFT WING
SHOOTS
LEFT

HEIGHT 6-1

WEIGHT

DOB 03/26/93

BIRTHPLACE HELSINKI, FINLAND

VS. THE NHL

ILAM	<u> Ur</u>	<u> </u>		<u> </u>	L IIIVI
ANA	0		0	0	
ANA ARI BOS	1	0 0 0	0	0	0
BOS	2	0	0	0 0	0
BUF	2	0	0 0 0 0	0	0
CGY	3	1	0	1	0
CAR	3	1	1	1 2 0	2
CHI	1	0	0	0	0
COL	3	0	0	0	0
CBJ	0	0	1 0 0 0 0	0 0 0	0
DAL	1	0	0	0	0
DET	1	0	0	0	0
EDM	1	1 1 0 0 0 0 0 0	0 0 0	0 1 0	0
FLA	3	1	0	1	2
LAK	0	0	0	0	0
MIN	0	0 0 0 0 0	0 0 1 0	0 0 1 0	0
MTL	2	0	0	0	4
NSH	1	0	1	1	0
NJD	4	0	0	0	4
NYI	2	0	1	1 0	0
NYR	3	0	0	0	0
OTT	1	0	0 0	0	0
PHI	1	0	0	0 0	0
PIT	2	0	0	0	0
SJS	0	0 0	0	0	0
STL	1	0	0	0	0
TBL	4	1	1 0	2	0
TOR	2	0	0	0	0
VAN	2	0	0	0	0
BUF CGY CAR CHI COL CBJ DAL DET EDM FLA LAK MIN MTL NSH NJD NYI NYR OTT PHI PIT SJS STL TBL TOR VAN VGK	0 1 2 3 3 1 3 0 1 1 1 3 0 0 2 1 4 2 3 1 1 2 0 1 0 1 0 1 0 1 0 1 0 1 0 1 0 1 0	0 0 0	0	0 0 0	0 0 0 0 0 0 0 0 0 4 0 0 0 0 0 0 0 0 0 0
WSH WPG	1	0	0 0	0	0
WPG	0_			0	0
TOT-	47	4	А	Ω	12

MARKUS HANNIKAINEN

MAHR-kuhs hah-nih-KIGH-nehn

37

2017-18 STATISTICS

GP G A PTS +/- PIM PP SH GW SHOTS SPCT. TOI HITS GVA TKA BKSHOTS 33 3 6 -1 6 0 0 0 31 9.7 8:22 31 4 10 15

Games lost to injury: 0... Multi-point (goal) games: 1 (0)... Most Points: 2 - Nov. 4 at Tampa Bay... Most Goals: 1 (3x) - Mar. 29 at Calgary, most recent... Most Assists: 1 (3x) - Apr. 7 at Nashville most recent... Most PIM: 4 - Dec. 8 at New Jersey... Most Shots: 4 - Dec. 29 at Ottawa... TOI: 12:57 - Mar. 29 at Calgary.

2017-18 SEASON

- Collected 1-1-2 in his final three games played of the campaign
- Played in 13-straight games from Dec. 18-Jan. 12
- Notched goals in two-straight games from Nov. 2-4 (2-1-3), including his first career multi-point contest (1-1-2) on Nov. 4 at Tampa Bay
- Added 0-3-3 in eight games with Cleveland (AHL)

CAREER HIGHLIGHTS

- Recorded his first career NHL assist on Feb. 25, 2017 vs. the NY Islanders
- Registered his first career NHL goal on Jan. 21, 2017 in a 3-2 win vs. Carolina (Michael Leighton)
- Started his second professional season in North America with Cleveland (AHL) where he led the team in goals (19), shots (177) and finished third in points (37) and plus/minus (6) in 57 games in 2016-17
- Skated in four games with Columbus in 2015-16, including making his NHL debut on Nov. 28 at St. Louis
- Posted 7-13-20 in 50 games with Lake Erie (AHL) in first North American pro season in 2015-16
- Added 3-7-10 in 16 playoff games to help the Monsters capture the 2016 Calder Cup
- Scored a goal in his AHL debut on Oct. 9, 2015 at Rochester
- Collected 19-27-46, 51 penalty minutes and +22 plus/minus rating in 60 games in 2014-15 with JYP HT Jyvaskyla in his first full season in Liiga
- Finished second on JYP in goals, third in assists and points and was among Liiga's leaders in goals (fourth-T), assists (10th-T), points (eighth), plus/minus (first) and games played (first-T)

- Appeared in 18 games with Jokerit (Liiga) in 2013-14, posting 3-3-6 and also played in four matchups on a loan to HPK Hameenlinna (Liiga)
- Added 2-5-7 in 15 games with K-Vantaa of Mestis, Finland's second tier professional league in 2013-14
- Earned 0-1-1 in 20 games with Jokerit (Liiga) in 2012-13
- Saw first action with Jokerit of the Finnish Liiga in 2011-12

INTERNATIONAL CAREER

 Competed for Finland at the 2013 IIHF World Junior Championships, skating in six games

PERSONAL

- Nickname is "Hanni" or "Heineken"
- Most memorable hockey moments are winning the 2016 Calder Cup and making his NHL debut
- His first job was as a sales clerk at a market
- Favorite sport is soccer and favorite athlete is Bastian Schweinsteiger
- The talent he'd most like to have is to speak multiple languages

- Signed a two-year contract extension with the Blue Jackets on Mar. 21, 2017
- Signed a two-year, entry level contract with Columbus on Apr. 20, 2015



GP:	33, 2017-18
Goals:	3, 2017-18
Assists:	3, 2017-18
Points:	6, 2017-18
+/-:	0, 2017-18
PIM:	6 (2x), 2017-18
PPG:	0
SHG:	0
GWG:	0
Shots:	31, 2017-18
Shot %:	12.5, 2016-17
TOI:	9:07, 2016-17
Hits:	31, 2017-18
Blocked Shots:	15, 2017-18
Multi-point Games:	1, 2017-18
Multi-goal Games:	0
Multi-assist Games:	0

PENALTY SHOTS - 0

DATE OPPONENT GOALIE (RESULT)

HAT TRICKS - 0

DATE OPPONENT GOALIE (RESULT)

SHOOTOUTS

	G	S	S %	GDG
2017-18	0	1	0	0
CAREER	0	1	0	0

GAME HIGHS

Goals:	1 (4x), 3/29/18 at CGY
Assists:	1 (4x), 4/7/18 at NSH
Points:	2, 11/4/17 at TBL
PIM:	4 (2x), 12/8/17 at NJD
+/-:	2, 2/25/17 vs. NYI
Shots:	4, 12/29/17 at OTT
TOI:	12:57, 3/29/18 at CGY
Hits:	4 (2x), 2/20/18 at NJD
Blocked Shots:	3, 12/29/17 at OTT
Goal Streak:	2, 11/2-11/4/17 (2-1-3)
Assist Streak:	1 (4x), 4/7/18 (0-1-1)
Point Streak:	2, 11/2-11/4/17 (2-1-3)
GP Streak:	13, 12/18/17-1/12/18

CAREER STATS

Multi-goal Games:	0
Multi-assist Games:	0
Multi-point Games:	1x, 11/4/18 at TBL (1-1-2)
3-point Games:	0
4+ point Games:	0
Overtime Goals:	0




NHL/CBJ FIRSTS

 Game:
 11/28/15 at STL

 Goal:
 1/21/17 vs. CAR

 Assist:
 2/25/17 vs. NYI

CARE	ER RECOR	D					REGI	JLA	R SE	ASO	N					PL	AY	OFF	S
Year	Team	League	GP	TOI	G	Α	PTS	+/-	PIM	PP	SH	GW	S	S %	GP	G	Α	PTS	PIN
2010-11	Jokerit	Finland Jr.	36	n/a	7	12	19	n/a	12	n/a	n/a	n/a	n/a	n/a	9	1	1	2	1
2011-12	Jokerit	Liiga	15	n/a	0	0	0	1	4	0	0	0	n/a	n/a	12	5	5	10	
	K-Vantaa	Mestis	10	n/a	2	0	2	1	4	n/a	n/a	n/a	n/a	n/a					
2012-13	Jokerit	Liiga	20	n/a	0	1	1	-3	4	0	0	0	34	0.0	1	0	0	0	(
	K-Vantaa	Mestis	21	n/a	3	6	9	n/a	4	n/a	n/a	n/a	n/a	n/a					
2013-14	Jokerit	Liiga	18	n/a	3	3	6	5	4	0	0	1	34	8.8	2	1	0	1	(
	HPK	Liiga	4	n/a	0	0	0	1	4	0	0	0	n/a	n/a					
	K-Vantaa	Mestis	15	n/a	2	5	7	1	2	0	0	n/a	n/a	n/a			•••		
	Jokerit	Finland Jr.	4	n/a	3	0	3	-3	0	1	0	n/a	n/a	n/a	4	1	3	4	
2014-15	JYP	Liiga	60	n/a	19	27	46	22	51	4	1	6	242	7.9	12	4	5	9	(
2015-16	Columbus	NHL	4	7:08	0	0	0	-2	0	0	0	0	3	0.0					
	Lake Erie	AHL	50	n/a	7	13	20	6	20	2	0	0	139	5.0	16	3	7	10	
2016-17	Columbus	NHL	10	9:07	1	1	2	0	6	0	0	0	8	12.5					
	Cleveland	AHL	57	n/a	19	18	37	6	22	6	2	2	177	10.7					
2017-18	Columbus	NHL	33	8:22	3	3	6	-1	6	0	0	0	31	9.7					
	Cleveland	AHL	8	n/a	0	3	3	1	0	0	0	0	20	0.0					
CBJ/NHL T	otals		47	8:26	4	4	8	-3	12	0	0	0	42	9.5	•••	•••	•••	•••	
AHL Totals			115	•••	26	34	60	13	42	8	2	3	336	7.7	16	3	7	10	
Liiga Total			117	•••	22	31	53	26	67	4	1	7	350	6.3	15	5	5	10	6
Mestis Tot			46	•••	7	11	18	2	10	•••	•••	•••		•••	•••			•••	
Finland Jr			67		23	26	29	-1	28	•••	•••	•••		•••	25	7	9	16	



POSITION DEFENSE SHOOTS LEFT

HEIGHT 6-2

WEIGHT 205

DOB 03/10/93

BIRTHPLACE KINGSTON, ONTARIO

VS. THE NHL

TEAM	GP	G	<u> </u>	PTS	<u>PIM</u>
ANA ARI BOS	1	0	0	0	2
ARI	2	0	0	0	4
BOS	4	0	0	0	0
BUF	3	0	0	0	0
CGY	0	0	0	0	0
CAR	4	0 0 0 0 0 0	1	0 0 0 0 1 0	0
CHI	2	0	0	0	0
COL	2	0	0	0	0
CBJ	1	0	0	0	0
DAL	3	0	0	0	0
DET	3	0	0	0	2
EDM	1	0	1	1	2
FLA	3	0	0	0	2
LAK	0	0	0	0	0
MIN	1	0	0	0	2
MTL	4	0 0 0 0 0 0 0 0 0 2 0 0 1 0	1	1	2
NSH	3	0	1	1	0
NJD	7	2	0	2	0
NYI	4	0	0	0	2
NYR	3	0	0	0	2
OTT	2	1	1	2	2
PHI	4	0	0	0	0
PIT	6	0	0	0	0
SJS	0	0 0 0 0	0	0 0 1 0 0 0 1 1 2 0 0 0 0 0 0 0 0 0 0 0	0
STL	0	0	0	0	0
TBL	2	0	0	0	0
TOR	3	0	0	0	0
VAN	3	0	1	1	0
VGK	1	0	0	0	0
WSH	6	0	0	0	PIM 2 4 0 0 0 0 0 0 0 0 0 0 0 0 0 0 0 0 0 0
BUF CGY CAR CHI COL CBJ DAL DET EDM FLA LAK MIN MTL NSH NJD NYI NYR OTT PHI PIT SJS STL TBL TOR VAN VGK WSH WPG TOT:	1 2 4 3 0 4 2 2 1 3 3 1 3 0 1 4 3 7 4 3 2 4 6 0 0 2 3 3 1 6 1 79	0	0 0 0 0 1 0 0 0 0 1 1 0 0 0 1 0 0 0 0 0	9	<u>4</u> 26
TOT:	79	3	6	9	26

SCOTT HARRINGTON

SKAWT HAIR-ihng-tuhn

2017-18 STATISTICS

GP G A PTS +/- PIM PP SH GW SHOTS SPCT. TOI HITS GVA TKA BKSHOTS 32 2 3 5 0 8 0 0 1 28 7.1 13:18 35 3 7 44

Games lost to injury: 1... Multi-point (goal) games: 0 (0)... Most Points: 1 (5x) - Apr. 7 at Nashville, most recent... Most Goals: 1 (2x) - Feb. 20 at New Jersey, most recent... Most Assists: 1 (3x) - Apr. 7 at Nashville, most recent... Most PIM: 2 (4x) - Dec. 12 vs. Edmonton, most recent... Most Shots: 3 (3x) - Feb. 24 vs. Chicago, most recent... TOI: 20:17 - Feb. 18 vs. Pittsburgh.

2017-18 SEASON

- Set career highs in goals, assists, points, games played and shots
- Tallied his first career game-winning goal on Feb. 20 at New Jersey
- Played in career-best 24-straight games from Nov. 28-Jan. 23
- Collected 1-1-2 over three-game stretch from Dec. 8-12

CAREER HIGHLIGHTS

- Notched his first career NHL goal and added an assist for his first career multi-point game on Jan. 22, 2017 at Ottawa
- Posted his first point in a Blue Jackets uniform with an assist on Jan. 21, 2017 vs. Carolina
- Made his Jackets debut on Nov. 15, 2016 vs. Washington
- Skated in two games with Cleveland, including his team debut on Oct. 14, 2016 vs. Rockford
- Registered 0-1-1 in 15 games with Toronto in 2015-16, including first career NHL point with an assist on Oct. 24 at Montreal
- Added 1-2-3 in 17 games with the Toronto Marlies (AHL) before suffering an upper body injury in early-January and missing the rest of the season
- Made his NHL debut with Pittsburgh, skating in 10 contests in 2014-15
- Added 2-10-12 with 20 penalty minutes and a +19 plus/minus rating in 48 contests with Wilkes-Barre/Scranton (AHL)
- Played in first pro season, collecting 5-19-24 and 55 penalty minutes in 76 games with Wilkes-Barre/Scranton (AHL) and added 0-1-1 in 16 postseason contests in 2013-14

AMATEUR CAREER

- Tallied 3-16-19 in 50 games with London (OHL) in 2012-13 and was named to the OHL First All-Star Team
- Captained the Knights to their second-straight OHL championship with 0-4-4 and 14 penalty minutes in 17 postseason contests
- Named to the OHL First All-Star Team after tallying career highs in assists and points with 3-23-26 with 32 penalty minutes in 44 games with the Knights in 2011-12
- Serving as an alternate captain, helped the club capture the OHL championship with 1-6-7 in 19 postseason games
- Set OHL career highs in goals, penalty minutes and games played with 6-16-22 and 51 penalty minutes in 67 games with London in 2010-11
- Named to the OHL First All-Rookie Team after collecting 1-13-14 and 20 penalty minutes in 55 games in OHL rookie campaign with the Knights in 2009-10

INTERNATIONAL CAREER

- Was named a top-three player for Canada at the 2013 IIHF World Junior Championships after serving as alternate captain and posting 0-2-2 in six contests
- Earned a bronze medal with Canada at the 2012 IIHF World Junior Championships, registering 1-3-4 in five games

Helped Canada win gold at the 2010 Ivan Hlinka Memorial Tournament

PERSONAL

- Nickname is "Harry"... Twitter handle is @S_Harrington06
- Would be a teacher if he wasn't a hockey player
- Favorite TV show is Entourage and favorite movie is The Departed
- Would have Bradley Cooper play him in a movie about his life
- The reality TV show he would be good at is The Voice

- Signed a two-year contract extension with Columbus on Mar. 21, 2017
- Signed by the Blue Jackets to a one-year, two-way NHL/ AHL contract on July 25, 2016
- Acquired by Columbus with a conditional fifth round pick from Toronto in exchange for Kerby Rychel on June 25, 2016
- Acquired by Toronto with Nick Spaling, Kasperi Kapanen, and first and third round selections in the 2016 NHL Draft from Pittsburgh in exchange for Phil Kessel, Tim Erixon, Tyler Biggs and a second round pick in the 2016 NHL Draft on July 1, 2015
- Signed a three-year, entry level contract with the Penguins on July 26, 2011
- Pittsburgh's second round pick, 54th overall, in the 2011 NHL Draft



32, 2017-18 GP: **Goals:** 2, 2017-18 **Assists:** 3, 2017-18 5, 2017-18 **Points:** +/-: 3, 2016-17 PIM: 10, 2016-17 PPG: 0 SHG: 0 **GWG**: 1, 2017-18 **Shots:** 28, 2017-18 Shot %: 7.1, 2017-18 TOI: 15:48, 2014-15 Hits: 35, 2017-18 **Blocked Shots:** 44, 2017-18 **Multi-point Games:** 1, 2016-17 **Multi-goal Games:** 0 **Multi-assist Games:** 0

PENALTY SHOTS - 0

DATE OPPONENT GOALIE (RESULT)

HAT TRICKS - 0

DATE OPPONENT GOALIE (RESULT)

SHOOTOUTS

	G	S	S %	GDG
2017-18	0	0	0.0	0
CAREER	0	0	0.0	0

GAME HIGHS

1 (3x), 2/20/18 at NJD Goals: **Assists:** 1 (6x), 4/7/18 at NSH **Points:** 2, 1/22/17 at OTT PIM: 4, 4/6/17 at WPG +/-: 3, 1/21/17 vs. CAR **Shots:** 3 (6x), 2/24/18 vs. CHI TOI: 22:37, 12/23/14 at TBL Hits: 4 (3x), 4/7/18 at NSH **Blocked Shots:** 5 (2x), 12/5/17 vs. NJD **Goal Streak:** 1 (3x), 2/20/18 (1-0-1) 2, 1/21-1/22/17 (1-2-3) **Assist Streak:** 2, 1/21-1/22/17 (1-2-3) **Point Streak: GP Streak:** 24, 11/28/17-1/23/18

CAREER STATS

Multi-goal Games:	0
Multi-assist Games:	0
Multi-point Games:	1x, 1/22/17 at OTT (1-1-2)
3-point Games:	0
4+ point Games:	0
Overtime Goals:	0
3-point Games: 4+ point Games:	C

NHL FIRSTS

 Game:
 12/18/14 vs. COL

 Goal:
 1/22/17 at OTT

 Assist:
 10/24/15 at MTL

CBJ FIRSTS

 Game:
 11/15/16 vs WSH

 Goal:
 1/22/17 at OTT

 Assist:
 1/21/17 vs. CAR



CAREI	ER RECOR	D					REGI	JLA	R SE	ASO	N					PL	AY (OFF	S
Year	Team	League	GP	TOI	G	Α	PTS	+/-	PIM	PP	SH	GW	S	S %	GP	G	Α	PTS	PIN
2009-10	London	OHL	55	n/a	1	13	14	25	20	1	0	n/a	n/a	n/a	12	0	2	2	4
2010-11	London	OHL	67	n/a	6	16	22	-14	51	0	1	n/a	n/a	n/a	6	0	1	1	
2011-12	London	OHL	44	n/a	3	23	26	26	32	2	0	n/a	n/a	n/a	19	1	6	7	
2012-13	London	OHL	50	n/a	3	16	19	21	26	1	0	n/a	n/a	n/a	17	0	4	4	1
	Wilkes-Barre	AHL													2	1	0	1	
2013-14	Wilkes-Barre	AHL	76	n/a	5	19	24	9	55	3	0	1	102	4.9	16	0	1	1	1
2014-15	Pittsburgh	NHL	10	15:48	0	0	0	-10	4	0	0	0	9	0.0					
	Wilkes-Barre	AHL	48	n/a	2	10	12	19	20	1	0	0	54	3.7	8	0	1	1	
2015-16	Toronto	NHL	15	13:05	0	1	1	0	4	0	0	0	9	0.0					
	Toronto	AHL	17	n/a	1	2	3	4	14	0	0	1	20	5.0					
2016-17	Columbus	NHL	22	13:00	1	2	3	3	10	0	0	0	16	6.3	3	0	0	0	1
	Cleveland	AHL	2	n/a	0	0	0	1	0	0	0	0	4	0.0					
2017-18	Columbus	NHL	32	13:18	3	3	6	0	8	0	0	1	28	7.1					
CBJ Totals			54	13:11	3	5	8	3	18	0	0	1	44	6.8	3	0	0	0	1
NHL Totals			79	13:30	3	6	9	-7	26	0	0	1	62	4.8	3	0	0	0	1
AHL Totals			143		8	31	39	33	89	4	0	2	180	4.4	26	1	2	3	1
OHL Totals			216	•••	13	68	81	58	129	4	1				54	1	13	14	2



POSITION
LEFT WING
SHOOTS
LEFT

HEIGHT 6-2

WEIGHT 206

DOB 06/15/93

BIRTHPLACE DORCHESTER, ONTARIO

VS. THE NHL

IEAM	<u>GP</u>	<u> </u>	<u> </u>	<u> </u>	PIM
ANA	8	1	1	2	2
ARI	8	3	3	6	12
ANA ARI ANA ARI BOS BUF CGY CAR CHI COL CBJ DAL DET EDM FLA LAK MIN MTL NSH NJD NYI NYR OTT PHI PIT SJS STL TOR VAN VGK WSH WPG TOT:	8 8 12 9 18 8 0 8 14 8 7 11 9 18 17 16 11 19 17 9 9 13 13 9 2 19 8 3 42	1 3 4 3 1 5 0 5 0 2 4 2 5 0 1 4 2 6 3 2 4 6 5 4 1 3 4 1 0 1 4 86	1 3 1 0 5 1 1	2 6 5 4 1 10 1 6 0 3 10 6 9 2 2 8 3 10 9 5 5 7 9 7 4 6 8 2 0 6 5 161	2 122 177 0 122 2 8 8 0 9 2 2 6 6 6 0 0 0 4 6 6 8 8 4 10 13 35 0 6 8 8 10 2 2 2 3 0 2 2 5 5 0 2 5
BUF	12	3	1	4	17
CGY	9	1	0	- 1	0
CAR	18	5	5	10	12
CHI	8	0	1	1	2
COL	8	5	1	6	8
CBJ	0	0	0	0	0
DAL	8	2	1	3	9
DET	14	4	6	10	2
EDM	8	2	4	6	6
FLA	14	5	4	9	6
LAK	8	0	2	2	0
MIN	7	1	1	2	0
MTL	11	4	4	8	4
NSH	9	2	1	3	6
NJD	18	6	4	10	6
NYI	17	3	6	9	8
NYR	16	2	3	5	4
OTT	11	4	1	5	10
PHI	19	6	1	7	13
PIT	17	5	4	9	35
SJS	9	4	3	7	0
STL	9	1	3	4	6
TBL	13	3	3	6	8
TOR	13	4	4	8	10
VAN	9	1	1	2	2
VGK	2	0	0	0	2
WSH	19	1_	5	6	23
WPG	8	4	1 6 4 4 2 1 4 6 3 1 1 4 3 3 3 4 1 0 5 1 75	5	0
TOT:	342	86	75	161	225

BOONE JENNER BOON JEH-nuhr

38

2017-18 STATISTICS

G Α **PTS** +/-PIM PP SH GW SHOTS SPCT. TOI HITS **GVA** TKA BKSHOTS 13 19 2 187 7.0 16:27 205 34

Games lost to injury: 7... Multi-point (goal) games: 5 (0)... Most Points: 3 (2x) - Mar. 27 at Edmonton, most recent... Most Goals: 1 (13x) - Apr. 5 vs. Pittsburgh, most recent... Most Assists: 2 (3x) - Mar. 27 at Edmonton, most recent... Most PIM: 15 - Dec. 21 at Pittsburgh... Most Shots: 7 (2x) - Jan. 7 vs. Florida, most recent... TOI: 21:57 - Oct. 30 vs. Boston.

2017-18 SEASON

- Tied his career high in assists and led the Jackets in hits, finishing 20th in the NHL
- Posted 8-11-19 and was +11 in the final 28 games of the season
- Notched a career-long six-game point streak from Mar. 8-19 (5-3-8), including a four-game goal streak from Mar. 12-19 (4-1-5)
- Skated in his 300th NHL game on Dec. 31 vs. Tampa Bay
- Collected his third career three-point game on Nov. 2 at Florida (1-2-3)
- Missed the first seven games of the season with an upper body injury, snapping his games played streak at 175

CAREER HIGHLIGHTS

- Tied for the team lead in playoff goals and points with 2-1-3 in five contests in the 2017 Stanley Cup Playoffs
- Played in all 82 games in 2016-17 for second consecutive season and 175-straight dating back to Mar. 21, 2015
- Set a career high, finishing second on the club and 19th-T in the NHL with 216 hits in 2016-17
- Played in his 200th career NHL game on Nov. 18, 2016 vs. the NY Rangers
- Registered the 100th point of his NHL career with his second assist of the game on Nov. 12, 2016 vs. St. Louis
- Set career highs with 30-19-49, 77 PIM, nine power play goals, 225 shots and 213 hits in 82 games in 2015-16
- Led Columbus in multi-point games (12), finished second in goals, power play goals, hits and game-winning goals (3, tied) and third in shots and points (tied)
- Became the fifth player to record 30 goals in a single season in franchise history on Apr. 2, 2016 at Carolina
- Tallied his first career three-point game (1-2-3) on Nov. 14, 2015 vs. Arizona and first three-assist contest on Jan. 25, 2016 vs. Montreal
- Skated in his 100th career NHL game on Apr. 6, 2015 at NY Rangers
- Registered a career-high four-game goal streak from Dec. 1-9, 2014 (4-0-4)
- Notched the first multi-assist game of his NHL career with two assists on Nov. 7, 2014 at Carolina
- Led all NHL rookie forwards in hits (212) and game-winning goals (5, tied); finished sixth-T in goals (16) and sixth in shooting pct. (12.6) in 2013-14
- Set Blue Jackets record for most game-winning goals by a rookie (5) in 2013-14
- Converted his first career penalty shot attempt on Jan. 11, 2014 at Winnipeg, becoming the second rookie in Blue Jackets history to score a penalty shot goal (David Vyborny, 2000-01) and the first to score a GWG in that manner
- Scored his first and second career NHL goals on Oct. 17, 2013 at Montreal (Carey Price), both on the power play, becoming the first NHL player since Dustin Penner (on Nov. 30, 2005) to score his first two career goals with the man advantage in the same game
- Made his NHL debut on Oct. 4, 2013 vs. Calgary
- Led all Springfield (AHL) forwards in scoring during the 2013 Calder Cup Playoffs (2-3-5)
- Made his professional debut with Springfield on Apr. 4, 2012 at Bridgeport

AMATEUR CAREER

- Played in four seasons with Oshawa (OHL), collecting 111-135-246 and 265 penalty minutes in 227 games from 2009-13
- Finished third in the OHL in goals (45), fourth-T in game-winning goals (8) and 10th in points (82) in final season with Oshawa in 2012-13

INTERNATIONAL CAREER

- Helped Canada capture gold at the 2016 IIHF World Championships with 2-2-4 in 10 games
- Represented Canada at the IIHF World Junior Championships for the second-straight year in 2013
- Recorded 0-2-2 and 29 penalty minutes in five games at the 2012 IIHF World Junior Championships, helping Canada win bronze
- Won a gold medal with Team Canada at the 2011 U18 Junior World Cup
- Won a silver medal with Team Ontario at IIHF World U17 Hockey Challenge in 2010, serving as team captain

PERSONAL

- Nickname is "Bam Bam" ... Instagram handle is @BooneJenner
- His first job was working at a golf course
- Favorite sport is lacrosse and favorite athlete is Tom Brady
- If he could trade places with one person for a day, it would be golfer Jordan Spieth
- A reality TV show he would be good at is Big Brother

- Signed a four-year contract extension with the Jackets on July 5, 2018
- Signed a two-year contract extension with Columbus on Feb. 29, 2016
- Signed a three-year entry level contract with the Blue Jackets on Mar. 28, 2012
- Columbus' second round pick, 37th overall, in the 2011 NHL Draft



GP:	82 (2x), 2016-17
Goals:	30, 2015-16
Assists:	19 (2x), 2017-18
Points:	49, 2015-16
+/-:	14, 2016-17
PIM:	77, 2015-16
PPG:	9, 2015-16
SHG:	2. 2016-17
GWG:	5, 2013-14
Shots:	225, 2015-16
Shot %:	13.3, 2015-16
TOI:	18:16, 2014-15
Hits:	216, 2016-17
Blocked Shots:	83, 2017-18
Multi-point Games:	12, 2015-16
Multi-goal Games:	3, 2015-16
Multi-assist Games:	3, 2017-18

PENALTY SHOTS - 2

DATEOPPONENTGOALIE (RESULT)1/11/14at WPGPavelec (Goal)12/13/14vs. PITGreiss (Goal)

HAT TRICKS - 0

DATE OPPONENT GOALIE (RESULT)

SHOOTOUTS

	G	S	S %	GDG
2017-18	0	2	0.0	0
CAREER	2	7	28.6	2

GAME HIGHS

Goals: 2 (6x), 3/19/17 at NJD **Assists:** 3, 1/25/16 vs. MTL **Points:** 3 (4x), 3/27/18 at EDM PIM: 15 (2x), 12/21/17 at PIT +/-: 3 (4x), 3/27/18 at EDM **Shots:** 7 (3x), 1/7/18 vs. FLA TOI: 21:57, 10/30/17 vs. BOS Hits: 11, 11/27/17 at MTL **Blocked Shots:** 4 (4x), 12/14/17 vs. NYI **Goal Streak:** 4 (2x), 3/12-3/19/18 (4-1-5) **Assist Streak:** 3 (2x), 11/2-11/6/17 (1-4-5) **Point Streak:** 6, 3/8-3/19/18 (5-3-8) 175, 3/21/15-4/9/17 **GP Streak:**

CAREER STATS


 Multi-goal Games:
 6x, 3/19/17 at NJD (2-0-2)

 Multi-assist Games:
 8x, 3/27/18 at EDM (1-2-3)

 Multi-point Games:
 32x, 3/27/18 at EDM (1-2-3)

 4+ point Games:
 0

 Overtime Goals:
 0



NHL/CBJ FIRSTS

 Game:
 10/4/13 vs. CGY

 Goal:
 10/17/13 at MTL

 Assist:
 11/29/13 vs. EDM

CARE	ER RECOF	RD					REGI	JLA	R SE	ASO	N					PL	AY(OFF	S
Year	Team	League	GP	TOI	G	Α	PTS	+/-	PIM	PP	SH	GW	S	S%	GP	G	Α	PTS	PIN
2009-10	Oshawa	OHL	65	n/a	19	30	49	-22	91	8	2	3	n/a	n/a					
2010-11	Oshawa	OHL	63	n/a	25	41	66	10	57	4	2	3	n/a	n/a	10	7	5	12	14
2011-12	Oshawa	OHL	43	n/a	22	27	49	12	59	7	4	3	n/a	n/a	6	4	7	11	10
	Springfield	AHL	5	n/a	1	0	1	-1	2	0	0	0	9	11.1					
2012-13	Oshawa	OHL	56	n/a	45	37	82	23	58	12	0	8	n/a	n/a	9	2	6	8	;
	Springfield	AHL	5	n/a	3	1	4	1	0	1	0	1	14	21.4	8	2	3	5	8
2013-14	Columbus	NHL	72	14:04	16	13	29	6	45	4	0	5	127	12.6	6	3	2	5	4
2014-15	Columbus	NHL	31	18:16	9	8	17	-5	12	2	0	2	83	10.8					
2015-16	Columbus	NHL	82	16:24	30	19	49	-15	77	9	1	3	225	13.3					
2016-17	Columbus	NHL	82	16:03	18	16	34	14	52	0	2	4	211	8.5	5	2	1	3	14
2017-18	Columbus	NHL	75	16:28	13	19	32	1	39	2	0	2	187	7.0	6	1	2	3	4
CBJ/NHL T	otals		342	16:01	86	75	161	1	225	17	3	16	833	10.3	17	6	5	11	22
AHL Totals	s		10	•••	4	1	5	0	2	1	0	1	23	17.4	8	2	3	5	8
OHL Total :	S		227	•••	111	135	246	23	265	31	8	9	•••	•••	25	13	18	21	32



DEFENSE
SHOOTS
RIGHT
HEIGHT
6-4
WEIGHT
211
DOB

10/03/94

BIRTHPLACE ARLINGTON, TEXAS

VS. THE NHL

<u>TEAM</u>	<u>GP</u>	<u> </u>	<u> </u>	<u>PTS</u>	<u>PIM</u>
ANA	12		4 5 3 5 4 4 6 0	5	0
ARI	11	1 0 3	5	5	4
BOS	12	3	3	6	10
BUF	13	1 1 0	5	6	4
CGY	13	1	4	5	2
CAR	18	0	4	4	4
CHI	16	0	4	4	6
COL	14	1 1 1 3 0 4	6	7	4
CBJ	5	1	0	1	2
DAL	14	1	3	4	2
DET	15	3	8	11	4
EDM	13	0	3	3	16
FLA	12	4	6	10	10
LAK	11	1 2 3	5	6	0
MIN	17	2	3	5	4
MTL	13	3	4	7	6
NSH	4	0	4	4	0
NJD	16	1	6	7	2
NYI	16	1 3	2	5	0
NYR	15	3	6	9	2
OTT	12	1 2 0 0	10	11	2
PHI	15	2	6	8	8
PIT	14	0	5	5	10
SJS	11	0	2	2	4
STL	16	0 2	0	0	6
TBL	12	2	2	4	2
TOR	12	3 3 0	7	10	0
VAN	11	3	5	8	2
VGK	2	0	1	1	2
WSH	12	3	7	10	2
TEAM ANA ARI BOS BUF CGY CAR CHI COL CBJ DAL DET EDM FLA LAK MIN MTL NSH NJD NYI NYR OTT PHI PIT SJS STL TOR VAN VGK WSH WPG TOT:	GP 12 11 12 13 18 16 14 15 13 12 11 17 13 4 16 15 12 15 14 11 16 12 12 11 2 12 11 2 11 3 393	3 2 45	3 8 3 6 5 3 4 4 6 2 6 10 6 5 2 7 5 1 7 7	5 5 6 6 5 4 4 7 1 4 11 3 10 6 5 7 4 7 5 9 11 8 5 2 0 4 10 9 182	0 4 10 4 2 4 4 6 4 16 10 0 4 6 6 2 2 2 2 2 2 2 2 2 2 2 2 2 2 2 120 120
TOT:	393	45	137	182	120

SETH JONES SEHTH JOHNZ

2017-18 SEASON

G Α **PTS** +/-PIM PP SH GW SHOTS SPCT. TOI HITS **GVA** TKA **BKSHOTS** 16 41 10 30 4 249 24:36 92 55 124

Games lost to injury: 3... Multi-point (goal) games: 13 (1)... Most Points: 4 - Mar. 31 at Vancouver... Most Goals: 2 - Mar. 9 vs. Detroit... Most Assists: 3 (2x) - Apr. 3 vs. Detroit, most recent... Most PIM: 6 - Dec. 21 at Pittsburgh... Most Shots: 7 (2x) - Mar. 8 vs. Colorado, most recent... TOI: 30:08 - Dec. 27 at Pittsburgh.

2017-18 SEASON

- Became the first skater in club history to be named to the First or Second NHL All-Star Team (Second Team)
- Finished fourth in voting for the James Norris Memorial Trophy as the league's best defenseman
- Set career highs as well as single season club records for moste goals (tied with Werenski) and points by a defenseman, finishing fourth-T among NHL blueliners in goals and 10th-T in points
- Registered 8-13-21 and was +11 in his final 17 games of the campaign
- Tied club record for points by a defenseman in single game with 1-3-4 on Mar. 31 at Vancouver and added 0-3-3 a game later on Apr. 3 vs. Detroit
- Notched 100th career CBJ point in a three-point night on Feb. 26 vs. Washington
- Selected to play in second-straight NHL All-Star Game, but id not play due to illness
- Had a careeer-high six-game point streak from Dec. 18-29 (3-4-7)
- Collected his 100th NHL assist on Oct. 17 at Winnipeg

CAREER HIGHLIGHTS

- Set then-career highs in goals (12) as well as in assists (30) and points (42) for the second-straight season in 2016-17
- His 12 goals in 2016-17 tied the franchise mark for most goals by a defenseman in a single season (Bryan Berard; 2005-06) and his 42 points were the fourth-most in club history
- Tallied his first career multi-goal game with two goals on Jan. 31 at NY Rangers
- Made his NHL All-Star Game debut at STAPLES Center in Los Angeles, helping Metropolitan Division win title with 2-0-2 and +4 in two games
- Set then-career highs in assists (28) and points (31) along with shots (157), hits (86), blocked shots (118) and TOI/ game (22:04), finishing second on the club in blocked shots, fourth in TOI/game and leading club defensemen in both assists and points in 2015-16
- Tallied 2-18-20 and logged 24:27 TOI/game in 41 contests with Columbus and collected 1-10-11 in 40 games with Nashville
- Made his Blue Jackets debut in his 200th career NHL game on Jan. 8, 2016 at Carolin
- Tallied career-high three points with 1-2-3 on Nov. 14, 2015 vs. Winnipeg
- Suited up for all six of Nashville's 2015 Western Conference Quarterfinal contests vs. Chicago, tying for the team lead in assists (4)
- Set then-career highs in goals, points, assists (tied) with 8-19-27 in 82 games with Nashville in 2014-15
- Was Nashville's only defenseman and one of four Preds total – to appear in all 82 of the team's games in 2014-15
- Played in his 100th career NHL game on Nov. 29, 2014 vs. Columbus
- Ranked fifth-Tamong NHL rookie defensemen in goals (6), sixth-T in assists (19) and seventh in points (25) in 2013-14
- Made his NHL debut on his 19th birthday on Oct. 3, 2013 at St. Louis

AMATEUR CAREER

- Recipient of the Jim Piggott Trophy as Western Hockey League Rookie of the Year, Canadian Hockey League's Top Prospect of the Year and was a WHL First-Team All-Star after ranking fourth among WHL blueliners, and first among rookie defensemen, in points with 14-42-56 with Portland in 2012-13
- Ranked second among WHL defensemen in goals (5) and plus/minus rating (+15), and third in points (15) during the 2013 WHL Playoffs, helping the Winterhawks claim the Ed Chynoweth Cup as league champions

INTERNATIONAL CAREER

- Appeared in three games for Team North America at the World Cup of Hockey 2016
- Named one of the United States' three best players for the second consecutive year at the 2015 IIHF World Championships after posting 1-3-4 in 10 games
- Named Best Defenseman, tournament All-Star and one of the United States' three best players at the 2014 IIHF World Championships after recording 2-9-11
- Led Team USA as well as tournament defensemen in assists and points while playing as USA's youngest player
- Helped the United States claim the gold medal at the 2013 IIHF World Junior Championships, leading all defensemen in assists (6) and ranking second among blueliners in points (7) and plus/minus rating (+8) while skating as youngest member of Team USA

PERSONAL

- Nickname is "Jonesy" ... Twitter handle is @seth_jones3
- Would attend the Wimbledon championships if he could attend any sporting event in the world
- Favorite holiday is Thanksgiving
- Favorite TV shows are Family Feud and House
- His father, Popeye Jones, enjoyed an 11-year playing career in the NBA and is currently an assistant coach with the Indiana Pacers

- Signed a six-year contract extension with the Blue Jackets on June 29, 2016
- Acquired by Columbus from Nashville in exchange for Ryan Johansen on Jan. 6, 2016
- Nashville's first round pick, fourth overall, in the 2013 NHL Draft

GP: 82, 2014-15 **Goals:** 16, 2017-18 **Assists:** 41, 2017-18 **Points:** 57, 2017-18 +/-: 10, 2017-18 PIM: 30, 2017-18 PPG: 7, 2017-18 SHG: 1, 2014-15 **GWG**: 4, 2017-18 **Shots:** 249, 2017-18 Shot %: 7.9, 2016-17 TOI: 24:36, 2017-18 Hits: 92, 2017-18 **Blocked Shots:** 124, 2017-18 **Multi-point Games:** 13, 2017-18 **Multi-goal Games:** 1 (2x), 2017-18 **Multi-assist Games:** 7 (2x), 2017-18

PENALTY SHOTS - 0

DATE OPPONENT GOALIE (RESULT)

HAT TRICKS - 0

DATE OPPONENT GOALIE (RESULT)

SHOOTOUTS

	G	S	5%	GDG
2017-18	0	0	0.0	0
CAREER	0	1	0.0	0

GAME HIGHS

Goals: 2 (2x), 3/9/18 vs. DET **Assists:** 3 (2x), 4/3/18 vs. DET **Points:** 4, 3/31/18 at VAN PIM: 6, 12/21/17 at PIT +/-: 4, 11/4/17 at TBL **Shots:** 7 (2x), 3/8/18 vs. COL TOI: 30:46, 11/30/13 vs. PHI Hits: 7, 1/16/16 vs. COL **Blocked Shots:** 6, 11/12/13 at NYI **Goal Streak:** 3, 3/8-3/12/18 (4-3-7) **Assist Streak:** 4 (2x), 2/13-2/19/17 (0-6-6) **Point Streak:** 6, 12/18-12/29/17 (3-4-7) **GP Streak:** 178, 4/5/14-11/5/16

CAREER STATS

 Multi-goal Games:
 2x, 3/9/18 vs. DET

 Multi-assist Games:
 22x, 4/3/18 vs. DET (0-3-3)

 Multi-point Games:
 34x, 4/3/18 vs. DET (0-3-3)

 3-point Games:
 4x, 4/3/18 vs. DET (0-3-3)

 4+ point Games:
 1x, 3/31/18 at VAN (1-3-4)

 Overtime Goals:
 5x, 3/8/18 vs. COL (0:59)

NHL FIRSTS

 Game:
 10/3/13 at STL

 Goal:
 10/12/13 vs. NYI

 Assist:
 10/8/13 vs. MIN

CBJ FIRSTS


 Game:
 1/8/16 at CAR

 Goal:
 2/27/16 vs. FLA

 Assist:
 1/13/16 at TOR



CAREE	R RECO	RD					REGI	JLA	R SE	ASO	N					PL	AY	OFF	S
Year	Team	League	GP	TOI	G	Α	PTS	+/-	PIM	PP	SH	GW	S	S %	GP	G	Α	PTS	PIM
2010-11	USNTDP	USHL	28	n/a	1	13	14	5	20	0	0	0	41	2.4					
	USNTDP	U-18	12	n/a	0	7	7	n/a	4	n/a	n/a	n/a	n/a	n/a					
2011-12	USNTDP	USHL	20	n/a	4	8	12	5	6	1	0	1	40	10.0					
	USNTDP	U-18	32	n/a	4	15	19	n/a	12	n/a	n/a	n/a	n/a	n/a					
2012-13	Portland	WHL	61	n/a	14	42	56	46	33	4	0	n/a	n/a	n/a	21	5	10	15	4
2013-14	Nashville	NHL	77	19:37	6	19	25	-23	24	2	0	2	100	6					
2014-15	Nashville	NHL	82	19:52	8	19	27	3	20	2	1	0	123	6.5	6	0	4	4	6
2015-16	Nashville	NHL	40	19:38	1	10	11	-5	10	0	0	0	74	1.4					
	Columbus	NHL	41	24:27	2	18	20	-9	12	1	0	0	83	2.4					
2016-17	Columbus	NHL	75	23:24	12	30	42	6	24	1	0	3	152	7.9	5	0	2	2	0
2017-18	Columbus	NHL	78	24:36	16	41	57	10	30	7	0	4	249	6.4	6	1	4	5	4
CBJ Totals			194	24:06	30	89	119	7	66	9	0	7	484	6.2	11	1	6	7	4
NHL Totals			393	21:54	45	137	182	-18	120	13	1	9	781	5.8	17	1	10	11	10
WHL Totals			61	•••	14	42	56	46	33	4	0		•••	••••	21	5	10	15	4



POSITION **GOALTENDER** CATCHES HEIGHT 6-3

WEIGHT 188 **DOB**

04/28/94

BIRTHPLACE **PORI, FINLAND**

VS. THE NHL

TEAM GP W-L-OT SO GA GAA SV% ARI 000, 00,0 0 0 0 12 2.90 .909 BOS 2-0-2 **BUF** 9 3.18 .906 1-2-0 0 CGY 1-1-0 0 3 2.12 .933 CAR 9 2.16 .924 2-0-2 5 5.00 .828 CHI 0-1-0 5 2.48 .912 COL 2 2-0-0 0 0 0.00 .000 **CBJ** 0-0-0 0 5 2.86 .921 1-1-0 DET 1-0-0 3 3.00 .914 0 10 4.29 .880 **EDM** 1-1-0 FIA 2 1-1-0 0 7 3.41 889 LAK 0-1-0 0 5 5.00 .853 0 0.00 .000 MIN 0-0-0 0 MTL 2-0-0 0 4 2.00 .938 NSH 0 10 3.36 .902 0-3-0 NID 1-1-0 0 3 1.53 .938 NYI 2-1-1 1.87 .941 0 9 3.05 .899 NYR 1-2-0 OTT 2-1-0 0 10 3.35 .895 2 1.85 .938 PHI 1-0-0 0 4 4.07 .882 PIT 0-1-0 0 0 0.00 .000 SIS 0 0-0-0 0 STL 0-1-0 4 4.00 .905 0 12 3.30 .895 **TBL** 1-3-0 0 16 2.67 .922 **TOR** 4-2-0 VAN 1-0-1 6 2.88 .910 VGK 1-0-0 0 1 1.00 .974 0 0-0-0 0 0 0.00 .000 2 1-1-0 0 7 3.56 .879 TOT: 63 31-24-6 1 174 2.87 .910

JOONAS KORPISALO

YOH-nuhs kohr-pih-SAL-loh

2017-18 STATISTICS

GP	W	L	ОТ	SA	GA	GAA	SV	SV%	MIN	SO	G	Α	PIM
18	8	8	1	564	58	3.32	506	.897	1,048:49	0	0	0	0

Games lost to injury: 0... Most Saves: 39 (41 Shots) - Dec. 20 vs. Toronto... Most Shots Faced: 42 - Oct. 28 at St. Louis.

2017-18 SEASON

- Won three-straight games from Mar. 6-19 and as 3-0-1 in Represented Finland at the 2017 IIHF World Championfour-straight contests from Mar. 6-31
- Won three-straight starts from Nov. 28-Dec. 20
- Stopped 24-of-26 shots for first win of campaign on Oct. 17 at Winnipeg
- Also went 3-4-1 with a 2.26 GAA and .924 SV% in eight games with Cleveland (AHL)

CAREER HIGHLIGHTS

- Went 7-5-1 with a 2.88 GAA and .905 SV% in 14 games with the Jackets in 2016-17
- Turned aside all 24 shots for his first NHL shutout on Feb. 25, 2017 vs. NY Islanders (7-0 W)
- Stopped 31-of-32 shots to win his Blue Jackets season debut on Jan. 13, 2017 at Tampa Bay (3-1 W)
- Also posted a 7-6-3 record with a 2.69 GAA and .907 SV% in 16 games with Cleveland (AHL) in 2016-17
- Posted a 16-11-4 record with a 2.60 GAA and a .920 SV% in 31 contests with Columbus in 2015-16, leading the club in wins, GAA and SV%
- Finished third among NHL rookie goaltenders in wins and SV% and fourth in games played, shots-against (969) and saves (891)
- Went 13-3-3 with a 2.28 GAA and .929 SV% in 19 starts from Jan. 13-Mar. 8, 2016, including 12-straight starts from Jan. 23-Feb. 22, 2016
- Stopped 30 shots in regulation/overtime and 5-of-6 on Dec. 19, 2015 vs. Philadelphia to capture first NHL win (3-2 SOW)
- Made his NHL debut on Dec. 14, 2015 vs. Tampa Bay, turning aside 27 shots (2-1 L)
- Posted an 8-8-2 record with a 2.36 GAA and .913 SV% in 18 regular season contests with Lake Erie (AHL) in 2015-16
- Went 6-2 with a 2.96 GAA in nine playoff contests to help Lake Erie capture the 2016 Calder Cup
- Played in 38 games for Ilves of Finland's Elite League in 2014-15 before transitioning to Springfield (AHL)
- Finished 14-13-7 with a 2.34 GAA and .919 SV% for Ilves
- Made 21 saves in AHL debut on Mar. 22, 2014 vs. Syracuse
- Appeared in games for six different clubs in three different European leagues over the course of the 2013-14 season
- Earned a 1.42 GAA and .957 SV% in eight appearances with Ilves (Liiga) in 2013-14
- Recorded a 2.71 GAA and .900 SV% in 18 appearances with Kiekko in Finland's Mestis league in 2012-13

AMATEUR CAREER

- Spent the 2011-12 season with Jokerit (Finland Jr.), going 28-11 in 39 games
- Won the Jorma Valtonen Award as the top goaltender in Finland's junior league
- Appeared in 20 games in 2010-11 with Jokerit (Finland U-18)

INTERNATIONAL CAREER

- ships (2-3 in six games, 3.82 GAA, .858 SV%)
- Represented Finland at the 2012 IIHF World Under-18 Junior Championships and went 3-3 with a 3.02 GAA, .902 SV% and one shutout in seven games, helping the club reach the bronze medal game
- Played in two international games with Finland's Under-17 team, recording a 1.46 GAA and .914 SV%

PERSONAL

- Nickname is "Korpi"... Twitter handle is @jkorpisalo
- Most memorable hockey moment was winning the 2016 Calder Cup championship
- Favorite sport other than hockey is tennis
- Favorite athlete is F1 driver is Kimi Räikkönen
- Would attend the World Cup Final (soccer) if he could attend any sporting event in the world

- Signed a two-year contract extension with the Jackets on June 9, 2017
- Signed a three-year entry level contract with the Blue Jackets on Mar. 21, 2014
- Columbus' third round pick, 62nd overall, in the 2012 **NHL Draft**



GP: 31, 2015-16 Wins: 16, 2015-16 1,804, 2015-16 **Minutes:** Saves: 891, 2015-16 .920, 2015-16 **Save Percentage: Goals-Against Average:** 2.60, 2015-16 **Shutouts:** 1, 2016-17 Assists: 0 **Penalty Minutes:** 2, 2015-16

PENALTY SHOTS - 0

DATE OPPONENT SKATER (RESULT)

SHOOTOUTS

 SV
 S
 SV%
 REC

 2017-18
 5
 5
 1.000
 2-0

 CAREER
 21
 26
 .808
 6-2

GAME HIGHS

Saves:

Shots: 48, 3/26/16 at NSH **EV Saves:** 44: 2/9/16 vs. NYI PP Saves: 8 (3x), 4/9/17 at TOR Assists: PIM: 2, 12/21/15 at PIT Win Streak: 3 (3x), 3/6-3/19/18 **Point Streak:** 6, 2/4-2/16/16 (4-0-2) **GP Streak:** 13, 1/21-2/22/16 (12 GS) **GS Streak:** 12, 1/23-2/22/16

44, 2/9/16 vs. NYI




NHL/CBJ FIRSTS

 Game:
 12/14/15 vs. TBL

 Win:
 12/19/15 vs. PHI

 Shutout:
 2/25/17 vs. NY I

CARE	ER RECORI						REGI	JLA	R SE	ASC	N					PL	AY	OFF	S
Year	Team	League	GP	w	L	ОТ	so	GA	SA	SV%	GAA	MIN	GP	W-L	so	GA	SV%	GAA	MIN
2010-11	Jokerit U18	Fin-U18	20	16	4	0	0	53	n/a	n/a	2.55	1,200	8	5-3	0	22	.916	2.87	460
2011-12	Jokerit Jr.	Fin-Jr.	39	28	11	0	4	78	n/a	.920	2.04	2,295	4	3-1	1	8	.926	1.77	270
2012-13	Jokerit	Liiga	1	0	0	0	0	0	n/a	1.000	.00	15							
	Kiekko-Vantaa	Mestis	18	n/a	n/a	n/a	0	45	n/a	.900	2.71	997							
	Jokerit Jr.	Fin-Jr.	13	n/a	n/a	n/a	1	35	n/a	.914	2.67	787							
2013-14	Jokerit	Liiga	1	0	1	0	0	3	n/a	.813	5.32	34							
	Kiekko-Vantaa	Mestis	4	n/a	n/a	n/a	0	11	n/a	.895	3.31	199							
	Ilves Tampere Jr.	Fin-Jr.	2	n/a	n/a	n/a	0	5	n/a	.906	2.50	120							
	Ilves Tampere	Liiga	8	3	1	0	1	8	n/a	.957	1.42	337							
	LeKi Lempaala	Mestis	2	n/a	n/a	n/a	0	7	n/a	.851	6.13	68							
	Jokerit Jr.	Fin-Jr.	1	n/a	n/a	n/a	0	1	n/a	.972	0.97	60							
2014-15	Ilves Tampere	Liiga	38	14	13	7	2	83	n/a	.919	2.34	2,132	2				.951	1.24	
	Springfield	AHL	3	0	2	0	0	9	74	.878	3.20	169							
2015-16	Columbus	NHL	31	16	11	4	0	78	969	.920	2.60	1,804							
	Lake Erie	AHL	18	8	8	2	2	42	481	.913	2.36	1,066	9	6-2	0	25	.898	2.96	507
2016-17	Columbus	NHL	14	7	5	1	1	38	401	.905	2.88	791							
	Cleveland	AHL	16	7	6	3	0	42	451	.907	2.69	935							
2017-18	Columbus	NHL	18	8	8	1	0	58	564	.897	3.32	1,049			•••				
	Cleveland	AHL	8	3	4	1	0	18	236	.924	2.26	479			•••	•••			
CBJ/NHL 1	Totals		63	31	24	6	1	174	1,760	.910	2.87	3,642	•••	•••	•••	•••	•••	•••	••
AHL Total	S		45	18	20	6	2	111	1,242	.911	2.51	2,649	9	6-2	0	25	.898	2.96	507
Liiga Tota	ls		48	17	15	7	3	94	•••	•••	•••	2,518	2	•••		•••	.951	1.24	••
Mestis To	tals		24	•••	•••	•••	0	63	•••	•••	•••	1,264	•••	•••		•••			
Finland Jr	. Totals		55	•••	•••	•••	5	119				3,262	4	3-1	1	8	.926	1.77	27
Finland U	-18 Totals		20	16	4	0	0	53	•••	•••	2.55	1,200	8	5-3	0	22	.916	2.87	46



POSITION
DEFENSE
SHOOTS
LEFT
HEIGHT
6-2
WEIGHT

186 DOB 07/08/93

BIRTHPLACE VOLKETSWIL, SWITZERLAND

VS. THE NHL

ILAM	<u> </u>	<u> </u>		<u> </u>	F IIVI
ANA	0	0	0	0	0
ANA ARI	1 0	0	0	0	0
BOS	0	0	0	0	0
BUF	1	0	0	0	0
CGY	0	0	0	0	0
CAR	1	0	0	0	0
CHI	1 0	0	0	0	0 0 0
COL	0	0	0	0	0
CB1 CHI	0	O	0	0	0
DAL DET	0	0	0	0	0
DET	0	U	0	0	0
EDM	0	0	0	0	0 0 0
FLA	0	0	0	0	0
FLA LAK	0	0	0	0	0
MIN MTL NSH	1 0	0	1	1	0
MTL		U	0	0	0
NSH	2 0	U	0	0	0
NYI	0	0	0	0	0 0 0
NYI	3	0	0	0	0
NYR	1 0	0	0	0	0
OTT		0 0	0	0	0
OTT PHI PIT SJS STL TBL	1 1 1 0 0	0	1	1	0
PIT	1	0	0	0	0
SJS	1	0	1	1	0 0 0
STL	0	0 0	0	0	0
TBL		0	0	0	0
TOR	2 0	0	1	1	0
TOR VAN VGK	0	0	0	0	0
VGK	0	0 0	0	0	0
WSH <u>WPG</u>	3	0	1 0	0	2
WPG	0	0		0	2 0
TOT	10	Λ	Л	А	2

DEAN KUKAN DEEN KOO-kahn



2017-18 STATISTICS

G Α **PTS** +/-PIM SH GW **SHOTS** SPCT. TOI HITS **GVA** TKA BKSHOTS 12 0.0 12:22 3

Games lost to injury: 12... Multi-point (goal) games: 0 (0)... Most Points: 1 (4x) - Feb. 16 vs. Philadelphia, most recent... Most Goals: 0... Most Assists: 1 (4x) - Feb. 16 vs. Philadelphia, most recent... Most PIM: 2 - Feb. 9 at Washington... Most Shots: 4 - Feb. 9 at Washington... TOI: 16:30 - Apr. 7 at Nashville.

2017-18 SEASON

- Had assists in back-to-back games with Columbus on Jan. 30-Feb. 2 and Feb. 14-16
- Registered his first career NHL assist and point on Jan. 30 vs. Minnesota
- Recorded 1-14-15 with 20 penalty minutes in 32 games with Cleveland (AHL)
- Selected to play in the AHL All-Star Classic, but missed game due to recall to Columbus

CAREER HIGHLIGHTS

- Collected 4-25-29 and 43 penalty minutes in 72 games with Cleveland (AHL) in 2016-17, ranking third on the team in assists and leading club defensemen in assists and points
- Made his NHL debut on Mar. 26, 2016 at Nashville and was +9 in eight contests with Columbus in 2015-16
- Tied franchise rookie record at +4 on Apr. 2, 2016 at Carolina and Apr. 6, 2016 at Toronto.
- Added 3-10-13 in 33 games with Lake Erie (AHL) in 2015-16 and notched 1-4-5 in 17 postseason contests to help the Monsters capture the Calder Cup
- Scored a goal in his AHL debut on Oct. 9, 2015 at Rochester
- Recorded 3-10-13 in 52 games in second full season with Luleå HF of the Swedish Hockey League in 2014-15
- Helped Luleå capture the 2015 Champions Hockey League championship, a tournament featuring teams from several first-tier leagues in Europe
- Played in 54 games for Luleå HF (SHL) in 2013-14, registering 4-8-12
- Played for three different teams in Sweden's hockey system, including 16 games with Luleå HF in 2012-13
- Made SHL debut in 2011-12, skating in three games with Luleå HF
- Spent most of 2011-12 season with Luleå J20, registering 5-16-21 in 42 games

INTERNATIONAL CAREER

- Played for Switzerland in the 2017 IIHF World Championships, recording 0-1-1 in eight games
- Represented Switzerland at the 2015 IIHF World Championships
- Skated in seven games for Switzerland at the 2014 IIHF World Championships
- Suited up for Switzerland at 2013 IIHF World Junior Championships, recording 0-1-1 in six contests
- Tallied 1-1-2 in six games for Switzerland at the 2012 IIHF World Junior Championships

PERSONAL

- Nickname is "Kuks" ... Instagram handle is @dkukan
- Most memorable hockey moment was playing in the 2018 IIHF World Championships final
- Favorite activity away from the rink is fishing
- Would have his favorite actor, Leonardo Dicaprio, play him in a movie about his life
- One thing on his Bucket List is to learn to surf

- Signed a two-year contract extension with Columbus on March 14, 2018
- Signed a one-year, two-way NHL/AHL contract extension with the Blue Jackets on June 9, 2017
- Signed a two-year, entry level contract with Columbus on June 1, 2015



GP:	11, 2017-18
Goals:	0
Assists:	4, 2017-18
Points:	4, 2017-18
+/-:	9, 2015-16
PIM:	2, 2017-18
PPG:	0
SHG:	0
GWG:	0
Shots:	12, 2017-18
Shot %:	0.0 (2x), 2017-18
TOI:	17:21, 2015-16
Hits:	7, 2015-16
Blocked Shots:	10 (2x), 2017-18
Multi-point Games:	0
Multi-goal Games:	0
Multi-assist Games:	0

PENALTY SHOTS - 0

DATE OPPONENT GOALIE (RESULT)

HAT TRICKS - 0

DATE OPPONENT GOALIE (RESULT)

SHOOTOUTS

	G	S	S %	GDG
2017-18	0	0	0.0	0
CAREER	0	0	0.0	0

GAME HIGHS

Goals:	0
Assists:	1 (4x), 2/16/18 vs. PHI
Points:	1 (4x), 2/16/18 vs. PHI
PIM:	2, 2/9/18 at WSH
+/-:	4 (2x), 4/6/16 at TOR
Shots:	4, 2/9/18 at WSH
TOI:	21:57, 4/4/16 vs. NYR
Hits:	2, 4/6/16 at TOR
Blocked Shots:	3, 1/25/18 at ARI
Goal Streak:	0

Assist Streak: 2 (2x), 2/14-2/16/18 (0-2-2)
Point Streak: 2 (2x), 2/14-2/16/18 (0-2-2)
GP Streak: 8, 3/26-4/9/16

CAREER STATS

Multi-goal Games:	0
Multi-assist Games:	0
Multi-point Games:	0
3-point Games:	0
4+ point Games:	0
Overtime Goals:	0




CBJ/NHL FIRSTS

 Game:
 3/26/16 at NSH

 Goal:
 n/a

 Assist:
 1/30/18 vs. MIN

CARE	ER RECOR	D					REGU	JLAI	R SE	ASO	N				PLAYOFFS						
Year	Team	League	GP	TOI	G	Α	PTS	+/-	PIM	PP	SH	GW	S	S%	GP	G	Α	PTS	PIM		
2011-12	Luleå HF	SHL	3	n/a	0	0	0	0	0	0	0	0	3	0.0							
	Luleå J20	SuperElit	42	n/a	5	16	21	5	8	n/a	n/a	n/a	n/a	n/a	3	0	2	2	2		
2012-13	Luleå HF	SHL	16	n/a	1	3	4	9	0	0	0	0	11	9.1	15	0	1	1	0		
	Asploven HC	Allsvenskan	2	n/a	0	0	0	-2	4	0	0	0	n/a	n/a							
	Tingsryds AIF	Allsvenskan	16	n/a	0	2	2	-6	2	0	0	0	n/a	n/a							
2013-14	Luleå HF	SHL	54	n/a	4	8	12	8	12	0	1	1	68	5.9	6	1	1	2	C		
2014-15	Luleå HF	SHL	52	n/a	3	10	13	2	14	0	0	2	47	6.4	7	0	2	2	C		
2015-16	Columbus	NHL	8	17:21	0	0	0	9	0	0	0	0	3	0.0							
	Lake Erie	AHL	33	n/a	3	10	13	3	8	1	0	0	41	7.3	17	1	4	5	2		
2016-17	Cleveland	AHL	72	n/a	4	25	29	-7	43	2	0	0	95	4.2							
2017-18	Columbus	NHL	11	12:22	0	4	4	2	2	0	0	0	12	0.0							
	Cleveland	AHL	32	n/a	1	14	15	-3	20	1	0	0	56	1.8							
NHL/CBJ T	otals		19	14:28	0	4	4	11	2	0	0	0	15	0.0	•••	•••	•••	•••	•••		
AHL Total :	s		137	•••	8	49	57	-7	71	4	0	1	192	4.2	17	1	4	5	2		
SHL Totals	3		125	•••	8	21	29	19	26	0	1	3	129	6.2	28	1	4	5	0		
Allsvenska	an Totals		18	•••	0	2	2	-8	6	0	0	0	22	9.1	•••	•••	•••		•••		
SuperElit			53		7	17	24	0	10				•••		3	0	2	2	2		



POSITION **LEFT WING** SHOOTS LEFT HEIGHT

6-0 WEIGHT

195 **DOB**

05/12/96 BIRTHPLACE

MASSAPEQUA, NEW YORK

VS. THE NHL

<u>TEAM</u>	<u>GP</u>	<u> </u>	<u> </u>	<u>PTS</u>	<u>PIM</u>
ANA	3		0	1	0
ARI	1	1 0	0	0	0
BOS	3	1	0	1	0
BUF	2	0	1	1	0
CGY	2	0	1	1	0
CAR	3	0 2	2	1 1 1 4	0
CHI	1	1 0 0	0 0 1 1 2 0 0	1 0	2
COL	2	0	0	0	0
CBJ	0	0	0	0	0
DAL	1			0	0
DET	2	1	0 0 0	0 1 0	0
EDM	1	0	0	0	4
FLA	3	0 1 0 1 1 0 0 0 0	1	2	0
LAK	2	1	1 0	1	2
MIN	1	0	0 0	0	0
MTL	3	0	0	0	0
NSH	2	0	0	1 0 0 0	0
NJD	0	0	0	0	0
NYI	2	1	0	1	0
NYR	5	0	0	0	0
OTT	3	2 0 1 1 0 0	0 1 1 1	3 1 2 1 0 1	0
PHI	1	0	1	1	0
PIT	4	1	- 1	2	0
SJS	1	1	0	1	0
STL	2	0	0	0	0
TBL	3	0	1	1	2
TOR	3	0	0	0	0
VAN	1	0	0	0	0
VGK	3 1 3 2 2 3 1 2 0 1 3 2 0 2 5 3 1 4 1 2 3 3 1 1	0 0	0	0 0	0
WSH	2	1	0	1	0
ANA ARI BOS BUF CGY CAR CHI COL CBJ DAL DET EDM FLA MIN MTL NSH NJD NYI NYR OTT PHI PIT SJS STL TOR VAN VGK WSH WPG TOT	2 2 62	1 0 14	9	1 0 23	0 0 0 0 0 0 0 0 0 0 0 0 0 0 0 0 0 0 0
TOT	62	14	9	23	10

SONNY MILANO **SUH-nee mih-LAHN-oh**



2017-18 SEASON

G Α PTS +/-PIM SH GW SHOTS SPCT. TOI HITS **GVA** TKA BKSHOTS 8 -8 10 3 69 20.3 11:39 28 18 14

Games lost to injury: 13... Multi-point (goal) games: 2 (2)... Most Points: 2 (2x) - Dec. 29 at Ottawa, most recent... Most Goals: 2 (2x) - Dec. 29 at Ottawa, most recent... Most Assists: 1 (8x) - Apr. 5 vs. Pittsburgh, most recent... Most PIM: 4 -Mar. 27 at Edmonton... Most Shots: 6 - Mar. 22 vs. Florida... TOI: 18:21 - Mar. 2 at Anaheim.

2017-18 SEASON

- Finished second among Jackets rookies in goals, assists, points and games played
- His 20.3 shooting percentage was the highest by a CBJ rookie in a single season and his 14 goals were fourthmost (20-Dubois in 2017-18, 17-Nash in 2002-03 and 16-Jenner in 2013-14)
- three points in four games from Mar. 29-Apr. 5 (1-2-3)
- Notched three goals in two games from Dec. 27-29
- Tied the club mark with goals in three-straight games to begin a season (4-0-4), including two goals on Oct. 10 at Carolina
- Notched his first career NHL goal in the season opener on Oct. 6 vs. the NY Islanders (Thomas Greiss)
- Added 2-3-5 in nine contests with Cleveland (AHL)

CAREER HIGHLIGHTS

- Played in four regular season games with Columbus in 2016-17 and made his playoff debut on Apr. 16, 2017 vs. Pittsburah
- Led Cleveland (AHL) in assists and points and ranked second in goals with 18-29-47 in 64 games in 2016-17
- Made his NHL debut on Mar. 31, 2016 at NY Islanders and picked up his first NHL assist a game later on Apr. 2 at Carolina

AMATEUR CAREER

- Recorded 14-17-31 in 54 games with Lake Erie (AHL) in 2015-16, finishing fifth on the club in goals
- Appeared in 17 postseason games with Lake Erie, posting 4-4-8 en route to a 2016 Calder Cup championship
- Recorded first pro point (assist) in his AHL debut on Mar. 27, 2015 vs. Worcester
- Made his OHL debut in 2014-15 with Plymouth, serving as alternate captain and leading the club in scoring with 22-46-68 in 50 games

INTERNATIONAL CAREER

- Helped the United States earn bronze at the 2018 IIHF World Championships with 1-1-2 in eight contests
- Helped the USA win a bronze medal at the 2016 IIHF World Junior Championships with 1-7-8 in seven contests
- Notched 2-2-4 in five tournament appearances for Team USA at 2015 IIHF World Junior Championships
- Had three goals in four games from Feb. 26-Mar. 4 and Playing with the United States National Development Program in 2013-14, finished second in scoring with 14-25-39 in 25 games
 - Helped Team USA capture a gold medal at 2014 IIHF World U18 Championships in Finland, posting 3-7-10 in seven games
 - Led Team USA in scoring at the 2013 IIHF U17 World **Hockey Challenge**

PERSONAL

- His most memorable hockey moment was his first NHL game on Mar. 31, 2016 at the NY Islanders
- Would be a basketball player if he wasn't a hockey player
- Favorite actor is Leonardo Dicaptrio and favorite movie is The Departed
- The person (celebrity or historical) he would most like to have dinner with is Bella Heathcote
- Favorite activity away from the rink is Xbox

- Signed a three-year, entry level contract on Sept. 11, 2014
- Columbus' first round pick, 16th overall, in the 2014 NHL



GP: 55, 2017-18 **Goals:** 14, 2017-18 8, 2017-18 **Assists: Points:** 22, 2017-18 1, 2015-16 +/-: PIM: 10, 2017-18 PPG: 0 SHG: 0 **GWG**: 3, 2017-18 **Shots:** 69, 2017-18 Shot %: 20.3, 2017-18 TOI: 13:22, 2015-16 Hits: 28, 2017-18 **Blocked Shots:** 11, 2017-18 **Multi-point Games:** 2, 2017-18 **Multi-goal Games:** 2, 2017-18 **Multi-assist Games:** 0

PENALTY SHOTS - 0

DATE OPPONENT GOALIE (RESULT)

HAT TRICKS - 0

DATE OPPONENT GOALIE (RESULT)

SHOOTOUTS

	G	S	S %	GDG
2017-18	0	2	0.0	0
CAREER	0	2	0.0	0

GAME HIGHS

Goals: 2 (2x), 12/29/17 at OTT **Assists:** 1 (9x), 4/5/18 vs. PIT **Points:** 2 (2x), 12/29/17 at OTT PIM: 4, 3/27/18 at EDM +/-: 2, 10/10/17 at CAR **Shots:** 6, 3/22/18 vs. FLA TOI: 18:21, 3/2/18 at ANA Hits: 2 (5x), 3/31/18 at VAN **Blocked Shots:** 2, 4/2/16 at CAR **Goal Streak:** 3, 10/6-10/10/17 (4-0-4) **Assist Streak:** 2, 11/4-11/6/17 (0-2-2) 3, 10/6-10/10/17 (4-0-4) **Point Streak: GP Streak:** 20, 2/26-4/7/18

CAREER STATS

 Multi-goal Games:
 2x, 12/29/17 at OTT (2-0-2)

 Multi-assist Games:
 0

 Multi-point Games:
 2x, 12/29/17 at OTT (2-0-2)

 3-point Games:
 0

 4+ point Games:
 0

 Overtime Goals:
 1x, 10/10/17 at CAR (4:29)



CBJ/NHL FIRSTS

 Game:
 3/31/16 at NYI

 Goal:
 10/6/17 vs. NYI

 Assist:
 4/2/16 at CAR

CARE	ER RECO F	RD					REGI	JLA	R SE	ASO	N					PL	AY	OFF	S
Year	Team	League	GP	TOI	G	Α	PTS	+/-	PIM	PP	SH	GW	S	S %	GP	G	Α	PTS	PIM
2012-13	USNTDP	USHL	38	n/a	10	12	22	-27	12	3	0	0	67	14.9					
2013-14	USNTDP	USHL	25	n/a	14	25	39	21	21	3	2	8	68	20.1					
2014-15	Plymouth	OHL	50	n/a	22	46	68	-17	24	7	0	1	n/a	n/a					
	Springfield	AHL	10	n/a	0	5	5	-7	0	0	0	0	10	0.0					
2015-16	Columbus	NHL	3	13:22	0	1	1	1	0	0	0	0	2	0.0					
	Lake Erie	AHL	54	n/a	14	17	31	12	22	6	0	3	98	14.3	17	4	4	8	4
2016-17	Columbus	NHL	4	11:41	0	0	0	-3	0	0	0	0	2	0.0	1	0	0	0	0
	Cleveland	AHL	63	n/a	18	29	47	-5	24	5	2	1	143	12.6					
2017-18	Columbus	NHL	55	11:39	14	8	22	-8	10	0	0	3	69	20.3	3	0	0	0	0
	Cleveland	AHL	9	n/a	2	3	5	-4	4	1	0	1	17	11.8					
CBJ/NHL T	otals		62	11:44	14	9	23	-10	10	0	0	3	73	19.2	4	0	0	0	0
AHL Totals	S		136		34	54	88	-4	50	12	2	5	268	12.7	17	4	4	8	4
OHL Total	S		50	•••	22	46	68	-17	24	7	0	1	•••	•••	•••	•••		•••	
USHL Tota	ıls		63	•••	24	37	61	-6	33	6	2	2	135	17.8	•••	•••	•••	•••	•••



POSITION
DEFENSE
SHOOTS
LEFT

HEIGHT 6-1

WEIGHT 198

DOB 09/27/93

BIRTHPLACE REGINA, SASKATCHEWAN

VS. THE NHL

TEAM	GP	G	Α	PTS	<u>PIM</u>
ANA	6	0	1	1	
ARI	7	0	1	1	6
BOS	11	0 0 0	4	4	4
BUF	10	0	4	4	2
CGY	8	0 0 0	2	2	0
CAR	13	0	3	3	4
CHI	6	0	1	1	2
COL	6	1	3	4	4
CBJ	0	0	0	0	0
DAL	4	0	0	0	0
DET	10	0	1	1	2
EDM	9	0	3	3	4
FLA	9	0	2	2	4
LAK	8	0	2	2	2
MIN	6	0	2	2	4
MTL	10	0	0	0	10
NSH	6	1 0 0 0 0 0 0 0 0	1 1 4 4 2 3 1 3 0 0 1 3 2 2 2 2 0 1 2 1 2 3 2 1 2 1 2 3 2 1 2 1 2 1 2 1 2	1 4 4 2 3 1 4 0 0 1 3 2 2 2 0 2 2 3 7 2 4 3 2 2 3 5 1 0	2
NJD	13	0	2	2	2
NYI	12	2	1	3	0
NYR	16	1 0	6	7	0
OTT	12	0	2	2	4
PHI	9		3	4	2
PIT	12	1	2	3	4
SJS	4	1 1 1	1	2	0
STL	9	0	2	2	6
TBL	12	0	3	3	4
TOR	9	3	2	5	2
VAN	7	0 0	1	1	6
VGK	1	0	0	0	0
WSH	12	1 0 12	2 3 60	3	10
WPG	7	0	3	3	0
ANA ARI BOS BUF CGY CAR CHI COL CBJ DAL DET EDM FLA LAK MIN MTL NSH NJD NYI NYR OTT PHI PIT SJS STL TOR VAN VGK WSH WPG TOT:	6 7 11 10 8 13 6 0 4 10 9 8 6 10 6 13 12 16 12 9 12 9 7 1 12 7	12	60	3 3 72	0 6 4 2 0 4 4 2 4 10 2 2 4 4 0 6 4 2 6 0 10 0 90

RYAN MURRAY RIGH-unn MUHR-ee

27

2017-18 SATISTICS

+/-G Α PTS SH GW SHOTS SPCT. TOI HITS **GVA** TKA BKSHOTS 11 O 34 2.9 18:26 31 18

Games lost to injury: 35... Multi-point (goal) games: 1 (0)... Most Points: 2 - Mar. 19 at Boston... Most Goals: 1 - Oct. 6 vs. NY Islanders... Most Assists: 2 - Mar. 19 at Boston... Most PIM: 4 - Nov. 4 at Tampa Bay... Most Shots: 3 (2x) - Nov. 2 at Florida, most recent... TOI: 22:39 - Nov. 17 vs. NY Rangers.

2017-18 SEASON

- Collected 0-5-5 in his final nine games of the season, including third career two-assist game on Mar. 19 at Boston
- Missed 34 games with an upper body injury from Nov. 28-Feb. 16
- Notched his first goal of the season on Oct. 6 vs. the NY Islanders

CAREER HIGHLIGHTS

- Notched 2-9-11 in 60 games with the Jackets in 2016-17
- Skated in his 200th career NHL game on Jan. 21, 2017 vs. Carolina
- Recorded his second career multi-assist game with two assists on Jan. 17, 2017 vs. Carolina
- Set career highs in assists, points, penalty minutes and tied career high in goals with 4-21-25 and 40 penalty minutes in 82 games in 2015-16
- Led Columbus and was 14th in the NHL in blocked shots (171), recording a blocked shot in 48-straight games from Dec. 17-Apr. 8, the longest streak since the Coyotes' Zbynek Michalek finished the 2008-09 season with a 77game blocked shot streak
- Tallied his first career multi-assist game with two assists on Feb. 22, 2016 at Boston
- Played in his 100th career NHL game on Nov. 22, 2015 vs. San Jose
- Missed 68 games with knee and ankle injuries in 2014-15
- Finished second on the Jackets in blocked shots (97) and fourth in TOI/game (19:52) in rookie pro/NHL season in 2013-14
- Among first-year blueliners, finished fourth in TOI/game, eighth in blocked shots, third-T in PPG (3), fifth-T in PP points (7) and 10th-T in points (21) in 2013-1
- Scored his first career NHL goal on Oct. 25, 2013 vs. Toronto (Jonathan Bernier)
- Recorded his first career NHL point/assist and recorded a +3 rating on Oct. 10, 2013 at Buffalo
- Made his NHL debut on Oct. 4, 2013 vs. Calgary, recording one shot on goal and 14:19 TOI

AMATEUR CAREER

- Skated in 191 career WHL games with Everett Silvertips, recording 22-99-121 and a +51 rating from 2009-12
- Appeared in 23 games with the Silvertips in 2012-13 prior to suffering a season-ending shoulder injury on Nov. 16, 2012 at Victoria
- Led all Everett defensemen in goals, assists and points in 2011-12 with 9-22-31 in 46 games
- Set WHL career highs in games (70), assists (40) and points (46, 17th among league D) in 2010-11
- Named Everett's Rookie of the Year with 5-22-27 in 52 gamess in 2009-10

INTERNATIONAL CAREER

- Appeared in three games for Team North America at the World Cup of Hockey 2016
- Helped Canada win gold at the 2016 IIHF World Championships with 0-5-5 and was +6 in 10 contests
- Tallied 0-3-3 and was +6 in six games at 2012 IIHF World Junior Championships, helping Canada win a bronze medal
- Was the second-youngest player to ever represent Hockey Canada at the IIHF World Championships (Paul Kariya in 1993), in 2012, skating in six games
- Named captain of Team Canada at the 2011 IIHF World Under-18 Junior Championships, ranking second on the team in points (10) in seven games and was selected First Team All-Star
- Had two assists in five games for Team Canada at 2010 Ivan Hlinka Memorial Tournament

PERSONAL

- Nickname is "Mur"
- Most memorable hockey moment was winning gold at the 2016 IIHF World Championships
- Would like his favorite actor, Matt Damon to play him in a movie about his life
- Has been playing the guitar for several years
- Favorite TV show is Blacklist and favorite movie is Good Will Hunting

- Signed a one-year qualifying offer with Columbus on July 14, 2018
- Signed a two-year contract extension with the Blue Jackets on Feb. 11, 2016
- Signed a three-year, entry level contract with Columbus on July 24, 2012
- Columbus' first round pick, second overall, in the 2012 NHL Draft



GP:	82, 2015-16
Goals:	4 (2x), 2015-16
Assists:	21, 2015-16
Points:	25, 2015-16
+/-:	4 (2x), 2017-18
PIM:	40, 2015-16
PPG:	3, 2013-14
SHG:	0
GWG:	0
Shots:	90, 2015-16
Shot %:	12.5, 2014-15
TOI:	22:50, 2015-16
Hits:	51, 2015-16
Blocked Shots:	171, 2015-16
Multi-point Games:	3, 2015-16
Multi-goal Games:	0
Multi-assist Games:	1 (3x), 2017-18

PENALTY SHOTS - 0

DATE OPPONENT GOALIE (RESULT)

HAT TRICKS - 0

DATE OPPONENT GOALIE (RESULT)

SHOOTOUTS

	G	S	S %	GDG
2017-18	0	0	0.0	0
CAREER	0	0	0.0	0

GAME HIGHS

Goals: 1 (12x), 10/6/17 vs. NYI **Assists:** 2 (3x), 3/19/18 at BOS **Points:** 2 (6x), 3/19/18 at BOS PIM: 4 (6x), 11/4/17 at TBL +/-: 4, 11/20/15 vs. NSH **Shots:** 5 (2x), 3/13/16 vs. TBL TOI: 31:49, 12/19/15 vs. PHI Hits: 4, 3/26/16 at NSH **Blocked Shots:** 8, 2/5/16 at CGY **Goal Streak:** 1 (12x), 10/6/17 (1-0-1) **Assist Streak:** 4, 1/10-1/17/14 (0-4-4) **Point Streak:** 4, 1/10-1/17/14 (0-4-4) **GP Streak:** 83, 10/9/15-10/13/16

CAREER STATS

 Multi-goal Games:
 0

 Multi-assist Games:
 3x, 3/19/18 at BOS (0-2-2)

 Multi-point Games:
 6x, 3/19/18 at BOS (0-2-2)

 3-point Games:
 0

 4+ point Games:
 0

 Overtime Goals:
 0




NHL/CBJ FIRSTS

 Game:
 10/4/13 vs. CGY

 Goal:
 10/25/13 vs. TOR

 Assist:
 10/10/13 at BUF

CARE	ER RECOI	RD		REGULAR SEASON											PLAYOFFS						
Year	Team	League	GP	TOI	G	Α	PTS	+/-	PIM	PP	SH	GW	S	S%	GP	G	Α	PTS	PΙΛ		
2008-09	Everett	WHL													5	0	1	1			
2009-10	Everett	WHL	52	n/a	5	22	27	33	31	3	0	0	n/a	n/a	7	2	5	7			
2010-11	Everett	WHL	70	n/a	6	40	46	18	45	3	0	1	n/a	n/a	4	1	2	3	4		
2011-12	Everett	WHL	46	n/a	9	22	31	0	31	2	1	0	n/a	n/a	4	3	2	5	(
2012-13	Everett	WHL	23	n/a	2	15	17	0	14	2	0	0	n/a	n/a							
2013-14	Columbus	NHL	66	19:52	4	17	21	4	10	3	0	0	62	6.5	5	0	1	1	(
2014-15	Columbus	NHL	12	18:54	1	2	3	1	8	1	0	0	8	12.5							
2015-16	Columbus	NHL	82	22:50	4	21	25	-10	40	1	0	0	90	4.4							
2016-17	Columbus	NHL	60	18:19	2	9	11	3	24	0	0	0	52	3.8							
2017-18	Columbus	NHL	44	18:26	1	11	12	4	8	0	0	0	34	2.9	6	0	1	1	:		
	Cleveland	AHL	1	n/a	1	0	1	0	0	0	0	0	2	50.0							
CBJ/NHL T	otals		264	20:10	12	60	72	2	90	5	0	0	246	4.9	11	0	2	2	2		
AHL Totals			1	•••	1	0	1	0	0	0	0	0	2	50.0	•••	•••	•••	•••			
WHL Total	S		191		22	99	121	51	121	10	1	1			20	6	10	16	8		



POSITION CENTER SHOOTS RIGHT

HEIGHT 6-1

WEIGHT

DOB 05/09/89

BIRTHPLACE CONSORT, ALBERTA

VS. THE NHL

<u>TEAM</u>	<u>GP</u>	<u> </u>	<u> </u>	<u>PTS</u>	<u>PIM</u>
ANA	8	0 2 0	4 3 4 5 2 4 1 4 6 4 3 3 2 2 0 1 2 3 4 1 3 4 1 3 4 1 3 4 1 3 4 1 4 1 3 4 1 4 1		0
ARI	8	2	3	5	0 4 6 4 0 0 8 6 4 17 2 4 2 4 6 2 6 2 10 4 0 0 0 0 0 0 0 0 0 0 0 0 0 0 0 0 0
BOS	10	0	4	4	4
BUF	17	3	5	8	6
CGY	9	3 2 2 2 0 2	2	4	4
CAR	6	2	4	6	0
CHI	10	2	1	3	0
COL	9	0	4	4	0
CBJ	16	2	6	8	8
DAL	10	1	4	5	6
DET	14	0	3	3	4
EDM	10	1	3	4	17
FLA	16	1 0 1 4 0	2	6	2
LAK	8	0	2	2	0
MIN	10	1	0	1	0
MTL	17	1 2 1 1 3	1	3	2
NSH	9	1	2	3	4
NJD	20	1	3	4	2
NYI	19	3	4	7	4
NYR	19	1 4 1 4	1	2	2
OTT	16	4	3	7	4
PHI	16	1	1	2	6
PIT	20	4	4	8	2
SJS	9	2	3 3 5 0	5	6
STL	10	2	3	5	2
TBL	21	4	5	9	10
TOR	17	0	0	0	4
VAN	9	0	0	0	0
VGK	2	1	0 0	1	0
WSH	21	4	4	8	2
TEAM ANA ARI BOS BUF CGY CAR CHI COL CBJ DAL DET EDM FLA LAK MIN MTL NSH NJD NYI NYR OTT PHI PIT SJS STL TBL TOR VAN VGK WSH WPG TOT:	8 8 10 17 9 16 10 16 10 17 9 20 19 16 20 9 10 21 17 9 2 21 13	2 4 0 0 1 4 3	<u>5</u> 86	4 5 4 8 4 6 3 4 8 5 3 4 6 2 1 3 3 4 7 2 7 2 8 5 5 9 0 0 1 8 8 139	2 0 101
TOT:	399	53	86	139	101

RILEY NASH RYE-lee NAHSH



2017-18 STATISTICS

G Α **PTS** +/-SH SHOTS SPCT. TOI HITS **GVA** TKA BKSHOTS 15 26 16 113 13.3 15:25 86 14 55

Games lost to injury: 6... Multi-point (goal) games: 8 (2)... Most Points: 3 – Dec. 27 vs. Ottawa... Most Goals: 2 (2x) – Feb. 13 vs. Calgary, most recent... Most Assists: 2 (4x) – Mar. 13 at Carolina, most recent... Most PIM: 4 – Mar. 23 at Dallas... Most Shots: 6 (2x) – Dec. 7 vs. Arizona, most recent... TOI: 22:09 – Mar. 19 vs. Columbus.

2017-18 SEASON

- Played in 76 games with Boston and set new career highs in goals, assists, points, shooting percentage and plus/minus
- Recorded eight multi-point games, including a threepoint effort (2-1-3) on Dec. 27 vs. Ottawa
- Tallied 8-11-19 in 22 games from Feb. 7-March 23
- Had three three-game point streaks and points in backto-back games on seven other occasions

CAREER HIGHLIGHTS

- Collected an assist for Boston in his first Stanley Cup Playoffs game on Apr. 12, 2017 vs. Ottawa
- Played in a career-high 81 games with the Bruins in 2016-17, collecting 7-10-17
- Played in his 300th career NHL game on Feb.12, 2017 vs. Montreal
- Notched 9-13-22 in 64 appearances with Carolina in 2015-16
- Had a career-best four-game point streak from Feb. 13-19, 2016 (3-2-5 totals), including goals in a career-high three straight games
- Played his 200th career NHL game on Dec. 19, 2015 at Pittsburgh
- Established career highs in assists and points with 8-17-25 in 68 contests with the Hurricanes in 2014-15
- Skated in his 100th career NHL game on Mar. 25, 2014 vs. the NY Islanders
- Played his first full NHL season in 2013-14, notching 10-14-24 in 73 contests with Carolina
- Split the 2012-13 campaign between Carolina and Charlotte (AHL)
- Made his NHL debut on Dec. 21, 2011 vs. Phoenix and recorded his first NHL point with an assist in the next game, Dec. 23 vs. Ottawa
- Ranked second among Charlotte (AHL) rookies in scoring in 2010-11 with 14-28-32 in 79 games


AMATEUR CAREER

- Played three seasons at Cornell University with 37-65-102 in 102 career college games
- Earned ECAC Hockey First Team honors in 2008-09 and Third Team honors in 2009-10 and was an honorable mention All-Ivy League selection both years
- Led Cornell in scoring in 2008-09 with 35 points in 36 games.
- Named both the ECAC Hockey and Ivy League Rookie of the Year in 2007-08 as he led the team in assists and was second on the team in scoring with 12-20-32 totals

PERSONAL

- Nickname is "Nasher" ... Twitter handle is @rileynash20
- Would attend the Super Bowl if he could attend any event in the world
- Would be a pilot if he wasn't a hockey player
- Favorite musical artist is Eric Church and favorite actor is Will Ferrell
- One realtity TV show he would be good at is Jeopardy

- Signed a three-year contract with the Blue Jackets on July 1, 2018
- Signed a two-year contract with Boston on July 1, 2016
- Signed by Carolina to a one-year contract on July 1, 2015
- Re-signed to a two-year, two-way NHL/AHL contract with Carolina on July 9, 2013
- Signed a three-year, entry level contract with the Hurricanes on July 19, 2010
- Acquired by Carolina from Edmonton for Ottawa's 2nd round pick in 2010 NHL Draft on June 25, 2010
- Edmonton's first round pick, 21st overall, in the 2007 NHL Draft



GP: 81, 2016-17 **Goals:** 15, 2017-18 **Assists:** 26, 2017-18 **Points:** 41, 2017-18 +/-: 16, 2017-18 PIM: 29, 2013-14 PPG: 2 (2x), 2017-18 SHG: 1, 2016-17 **GWG:** 3, 2013-14 **Shots:** 125, 2016-17 Shot %: 13.3, 2017-18 TOI: 16:19, 2014-15 Hits: 88, 2014-15 **Blocked Shots:** 67, 2017-18 **Multi-point Games:** 8, 2017-18 **Multi-goal Games:** 2, 2017-18 **Multi-assist Games:** 4, 2017-18

PENALTY SHOTS - 0

DATE OPPONENT GOALIE (RESULT)

HAT TRICKS - 0

DATE OPPONENT GOALIE (RESULT)

SHOOTOUTS

G S S% GDG 2017-18 0 2 0.0 0 CAREER 6 14 42.9 1

GAME HIGHS

Goals: 2 (5x), 2/13/18 vs. CGY **Assists:** 2 (8x), 3/13/18 at CAR **Points:** 3 (2x), 12/27/17 vs. OTT PIM: 15, 12/10/13 at EDM +/-: 3 (3x), 12/27/17 vs. OTT **Shots:** 6 (3x), 12/7/17 vs. ARI TOI: 22:24, 10/21/14 at WPG Hits: 6 (2x), 1/22/17 at PIT **Blocked Shots:** 4, 10/11/17 at COL **Goal Streak:** 3, 2/13-2/18/16 (3-1-4) **Assist Streak:** 3, 11/8-11/13/14 (1-3-4) **Point Streak:** 4, 2/13-2/19/16 (3-2-5) **GP Streak:** 87, 1/13/14-2/3/15

CAREER STATS

 Multi-goal Games:
 5x, 2/13/18 vs. CGY (2-0-2)

 Multi-assist Games:
 8x, 3/13/18 at CAR (0-2-2)

 Multi-point Games:
 12x, 3/13/18 at CAR (0-2-2)

 3-point Games:
 2x, 12/27/17 vs. OTT (2-1-3)

 4+ point Games:
 0

 Overtime Goals:
 0

NHL FIRSTS

 Game:
 12/21/11 vs. PHX

 Goal:
 3/2/13 vs. FLA

 Assist:
 12/23/11 vs. OTT

CBJ FIRSTS

 Game:
 n/a

 Goal:
 n/a

 Assist:
 n/a



CAREE	R RECO	RD					REGI	JLA	R SE	ASO	N					PLAYOFFS					
Year	Team	League	GP	TOI	G	Α	PTS	+/-	PIM	PP	SH	GW	S	S%	GP	G	Α	PTS	PIM		
2007-08	Cornell	ECAC	36	n/a	12	20	32	5	28	7	0	2	n/a	n/a							
2008-09	Cornell	ECAC	36	n/a	13	22	35	6	34	4	1	2	n/a	n/a							
2009-10	Cornell	ECAC	30	n/a	12	23	35	12	39	3	0	1	n/a	n/a	•••						
2010-11	Charlotte	AHL	79	n/a	14	18	32	5	26	2	0	1	121	11.6	16	1	3	4	16		
2011-12	Carolina	NHL	5	10:34	0	1	1	1	2	0	0	0	2	0.0							
	Charlotte	AHL	58	n/a	8	12	20	-15	26	6	0	2	91	8.8							
2012-13	Carolina	NHL	32	12:48	4	5	9	-4	8	0	0	0	36	11.1							
	Charlotte	AHL	51	n/a	13	24	37	14	20	6	0	2	103	12.6	5	1	2	3	0		
2013-14	Carolina	NHL	73	12:40	10	14	24	0	29	1	0	3	86	11.6							
2014-15	Carolina	NHL	68	16:19	8	17	25	-10	12	1	0	0	94	8.5							
2015-16	Carolina	NHL	64	12:57	9	13	22	-5	18	2	0	1	76	11.8							
2016-17	Boston	NHL	81	13:48	7	10	17	-1	14	0	1	2	125	5.6	6	0	2	2	2		
2017-18	Boston	NHL	76	15:25	15	26	41	16	18	2	0	1	113	13.3	9	0	1	1	4		
NHL Totals			399	14:04	53	86	139	-3	101	6	1	7	532	10.0	15	0	3	3	6		
AHL Totals			188	•••	35	54	89	4	72	14	0	5	315	11.1	21	2	5	7	16		
NCAATotal			102	•••	37	65	102	23	101	14	1	5	•••	•••	•••	•••	•••	•••			



POSITION
DEFENSE
SHOOTS
LEFT

HEIGHT 6-1

WEIGHT

DOB 06/06/94

BIRTHPLACE OULU, FINLAND

VS. THE NHL

<u>IEAM</u>	<u>GP</u>	<u> </u>	<u> </u>	<u> 112</u>	PIM
ANA	3	0		0	0
ARI	4	0 0 0	0 0 4	0 0 4	0
BOS	6	0	4	4	2
BUF	5	0	3	3	0
CGY	4	1	0	1	0
CAR	5	0	0	0	0
CHI	2	0	0	0	0
COL	3	0	0	0	0
CBJ	0	0 1 0 0 0	0	0	0
DAL	4	0	0	0	0
DET	4	0	1	1	0
EDM	4	0 0 1 0	1	3 1 0 0 0 0 0 1 2 2	0
FLA	6	0	2	2	0
LAK	3	0	0	0	0
MIN	2	0 0 0 1 2 2 0 0 0 1 0 0	1	1 2 0 0 2 2 3 0 1 0 1 1 2	0
MTL	6	0	2	2	2
NSH	2	0	0	0	2
NJD	4	0	0	0	2
NYI	5	1	1	2	0
NYR	7	2	0	2	2
OTT	3	2	1	3	0
PHI	6	0	0	0	0
PIT	5	0	1	1	4
SJS	3	0	0	0	2
STL	4	1	0	1	0
TBL	6	0	1	1	0
TOR	6	0	2	2	0
VAN	4	0	0	0	0
VGK	1	1	0	1	0
WSH	6	0	1	1	2
ANA ARI BOS BUF CGY CAR CHI COL CBJ DAL DET EDM FLA LAK MIN MTL NSH NJD NYI NYR OTT PHI PIT SJS STL TOR VAN VGK WSH WPG TOT:	3 4 6 5 4 5 2 3 0 4 4 4 6 3 2 6 2 4 5 7 3 6 5 3 4 6 6 4 1 6 4 127	1 0 0	3 0 0 0 0 1 1 2 0 0 1 0 1 0 1 0 0 1 0 0 1 0 0 1 0 0 1 0 0 1 0 0 1 0 0 1 0 0 0 1 0	1 1 0 30	0 0 2 0 0 0 0 0 0 0 0 0 0 0 0 0 0 0 0 0
TOT:	127	9	21	30	20

MARKUS NUTIVAARA

MAHR-kuhs noo-tih-VAH-ruh



2017-18 STATISTICS

Α PTS +/-PIM SH SHOTS SPCT. TOI HITS **GVA** TKA BKSHOTS 16 13 1 79 8.9 16:02 42 19

Games lost to injury: 16... Multi-point (goal) games: 3 (0)... Most Points: 2 (3x) - Nov. 20 at Buffalo, most recent... Most Goals: 1 (7x) - Mar. 29 at Calgary, most recent... Most Assists: 2 (3x) - Nov. 20 at Buffalo, most recent... Most PIM: 4 - Dec. 27 at Pittsburgh... Most Shots: 4 - Mar. 20 at NY Rangers... TOI: 24:16 - Dec. 27 at Pittsburgh.

2017-18 SEASON

- Finished third among Jackets defensemen and set career highs in goals, assists, points and TOI/game
- Notched 4-1-5 in seven games from Mar. 17-29, including goals in two-straight (Mar. 27-29)
- Skated in his 100th career NHL game on Jan. 2 at Dallas
- Collected 1-7-8 in 12 games from Oct. 30-Nov. 24
- Tallied back-to-back multi-assist games from Oct. 30-Nov. 2, including his first career multi-assist/point game on Oct. 30 vs. Boston

CAREER HIGHLIGHTS

- Made the Blue Jackets roster out of training camp in 2016-17 after spending the previous two seasons with Karpat (Liiga) in his native Finland
- Tallied a goal and an assist in his Stanley Cup Playoffs debut on Apr. 18, 2017 vs. Pittsburgh
- Was a season-high +3 on three occasions (Nov. 12, 2016 vs. St. Louis, Feb. 25 vs. NY Islanders and Mar. 11 at Buffalo)
- Had assists in back-to-back games from Dec. 9-10, 2016
- Collected his first NHL point with an assist on Nov. 4, 2016 vs. Montreal and tallied his first NHL goal four games later on Nov. 12 vs. St. Louis (Carter Hutton)
- Recorded two hits in 13:28 of ice time in his NHL debut on Oct. 13, 2016 vs. Boston
- Skated for Kärpät in the Finnish Elite League (Liiga), recording 6-16-22 in 50 games in 2015-16
- Ranked second among club defensemen in goals (tied), assists and points (tied)
- Added 1-4-5 in seven games during the 2016 Liiga playoffs
- Posted 0-2-2 in 35 regular season games with Kärpät (Liiga) in 2014-15
- Helped the club capture the 2015 Liiga championship with 1-5-6 in 16 playoff games

AMATEUR CAREER

- Suited up in 19 games for Kärpät U20 of the Jr. A SM-liiga and 11 games for Jokipojat of Mestis, Finland's second-tier professional league in 2013-14
- Helped Kärpät capture a silver medal in the Jr. A SM-liiga playoffs with 1-4-5 in 12 games

INTERNATIONAL CAREER

 Named one of Finland's top three players at the 2018 IIHF World Championships after finishing tied for the tournament lead among defensemen in scoring with 3-6-9 in eight contests

PERSONAL

- Nickname is "Nuti" ... Twitter handle is @mauripellervo
- Most memorable hockey moment was winning the championship in the Finnish League
- Favorite sport is soccer and favorite athlete is Christiano Ronaldo
- Would be a firefighter if he wasn't a hockey player
- One word to describe him is "relaxed"

- Signed a four-year contract extension with the Jackets on Mar. 29, 2018
- Signed a two-year, entry level contract with the Blue Jackets on May 3, 2016
- Columbus' seventh round pick, 189th overall, in the 2015 NHL Draft



SINGLE SEASON HIGHS

GP:	66, 2016-17
Goals:	7, 2017-18
Assists:	16, 2017-18
Points:	23, 2017-18
+/-:	13, 2017-18
PIM:	14, 2017-18
PPG:	1, 2017-18
SHG:	0
GWG:	1, 2017-18
Shots:	79, 2017-18
Shot %:	8.9, 2017-18
TOI:	16:02, 2017-18
Hits:	42, 2017-18
Blocked Shots:	40, 2017-18
Multi-point Games:	3, 2017-18
Multi-goal Games:	0
Multi-assist Games:	3, 2017-18

PENALTY SHOTS - 0

DATE OPPONENT GOALIE (RESULT)

HAT TRICKS - 0

DATE OPPONENT GOALIE (RESULT)

SHOOTOUTS

	G	S	S %	GDG
2017-18	0	0	0.0	0
CAREER	0	0	0.0	0

GAME HIGHS

Goals: 1 (9x), 3/29/18 at CGY **Assists:** 2 (3x), 11/20/17 at BUF **Points:** 2 (3x), 11/20/17 at BUF PIM: 4, 12/27/17 at PIT +/-: 3 (5x), 3/29/18 at CGY **Shots:** 4 (2x), 3/20/18 at NYR TOI: 24:16, 12/27/17 at PIT Hits: 4, 12/27/17 at PIT **Blocked Shots:** 4, 12/23/16 vs. MTL **Goal Streak:** 2, 3/27-3/29/18 (2-0-2) **Assist Streak:** 2 (3x), 12/27-12/29/17 (0-2-2) **Point Streak:** 3, 3/17-3/20/18 (2-1-3) **GP Streak:** 42, 10/13/16-1/14/17

CAREER STATS

 Multi-goal Games:
 0

 Multi-assist Games:
 3x, 11/20/17 at BUF (0-2-2)

 Multi-point Games:
 3x, 11/20/17 at BUF (0-2-2)

 3-point Games:
 0

 4+ point Games:
 0

 Overtime Goals:
 0



NHL/CBJ FIRSTS

 Game:
 10/13/16 vs. BOS

 Goal:
 11/12/16 vs. STL

 Assist:
 11/4/16 vs. MTL

CARE	ER RECO	RD					REGI	JLA	R SE	ASO	N					PL	AY	OFF	S
Year	Team	League	GP	TOI	G	Α	PTS	+/-	PIM	PP	SH	GW	S	S %	GP	G	Α	PTS	PIM
2012-13	Pelicans U20	Jr. A SM-liiga	42	n/a	4	11	15	4	14	n/a	n/a	n/a	n/a	n/a					
2013-14	Kärpät U20	Jr. A SM-liiga	19	n/a	2	9	11	11	10	n/a	n/a	n/a	n/a	n/a	12	1	4	5	2
	Jokipojat	Mestis	11	n/a	0	3	3	5	4	n/a	n/a	n/a	n/a	n/a					
2014-15	Kärpät	Liiga	35	n/a	0	2	2	7	4	n/a	n/a	n/a	n/a	n/a	16	1	5	6	C
	Kärpät U20	Jr. A SM-liiga	7	n/a	2	6	8	5	0	n/a	n/a	n/a	n/a	n/a	5	3	2	5	C
	Hokki	Mestis	2	n/a	0	2	2	3	2	n/a	n/a	n/a	n/a	n/a					
2015-16	Kärpät	Liiga	50	n/a	6	16	22	10	14	n/a	n/a	n/a	n/a	n/a	7	1	4	5	C
2016-17	Columbus	NHL	66	13:12	2	5	7	7	6	0	0	0	66	3.0	2	1	1	2	C
2017-18	Columbus	NHL	61	16:02	7	16	23	13	14	1	0	1	79	8.9	6	0	0	0	C
	Cleveland	AHL	3	n/a	0	0	0	-2	0	0	0	0	4	0.0					
CBJ/NHL 1	Totals		127	14:34	9	21	30	20	20	1	0	1	145	6.2	8	1	1	2	0
AHL Total	s		3	•••	0	0	0	-2	0	0	0	0	4	0.0	•••	•••	•••	•••	••
Liiga Tota	ls		85	•••	6	18	24	17	18	•••	•••		•••	•••	23	2	9	11	C
Mestis To	tals		13	•••	0	5	5	8	6	•••	•••		•••	•••	•••	•••	•••	•••	••
Jr. A SM-li	iga Totals		68	•••	8	26	34	20	24	•••	•••	•••	•••	•••	17	4	6	10	7



POSITION
LEFT WING
SHOOTS
RIGHT

HEIGHT 5-11

WEIGHT 168

DOB 10/30/91

BIRTHPLACE KORKINO, RUSSIA

VS. THE NHL

<u>TEAM</u>	<u>GP</u>	G	<u> </u>	PTS	<u>PIM</u>
ANA	8	1	3	4	2
ARI	8	1 2 3 2 2	8 3 4 4 0 1 7	10	2 8 0 2 2 2 0 4 0 0 0 2 4 2 0 6 0 6 0 6 0
BOS	7	3	3	6	0
BUF	7	2	4	6	2
CGY	8	2	4	6	2
CAR	8	1 0 4 4 1 5	0	1	2
CHI	2	0	1	1	0
COL	11	4	7	11	4
CBJ	4	4	3	7	0
DAL	11	1	6	7	10
DET	7	5	6	11	0
EDM	8	5	4	9	0
FLA	7	0	4	4	2
LAK	8	1	5	6	4
MIN	11	5 0 1 2 1 1 3 4 10 2 4 9	8	10	2
MTL	7	1	3	4	0
NSH	11	1	5	6	6
NJD	8	3	9	12	0
NYI	8	4	10	14	0
NYR	8	10	3	13	6
OTT	7	2	4	6	2
PHI	8	4	4	8	6
PIT	8	9	5	14	0
SJS	7	3 4 1 3	4	7	2
STL	12	4	6	10	11
TBL	7	1	1	2	0
TOR	7	3	6	9	4
VAN	8	1 1	6	7	0
VGK	2	1	3	4	0
WSH	8	3	3	6	2 11 0 4 0 0 2
ANA ARI BOS BUF CGY CAR CHI COL CBJ DAL DET EDM FLA LAK MIN MTL NSH NJD NYI NYR OTT PHI PIT SJS STL TBL TOR VAN VGK WSH WPG TOT:	8 8 7 8 8 11 4 11 7 8 8 11 7 11 8 8 8 7 8 7 8 7 8 7 8	3 5 88	3 6 6 4 4 5 8 3 5 9 10 3 4 4 5 6 1 6 6 6 3 7 7 1 7 1 8 7 1 7 1 7 1 7 1 7 1 7 1 7 1	4 10 6 6 1 1 1 1 7 7 1 1 1 9 4 6 6 10 4 6 12 14 13 6 8 14 7 7 10 2 9 7 7 4 6 1 1 1 1 2 9 7 7 7 7 7 8 7 8 7 7 8 7 8 7 7 8 7 8 7	2 79
тот:	243	88	145	233	79

ARTEMI PANARIN

ahr-TEHM-ee pah-NAHR-ihn

2017-18 STATISTICS

G Α PTS +/-PIM PP SH GW **SHOTS** SPCT. TOI HITS **GVA** TKA BKSHOTS 55 82 23 5 228 11.8 20:08 15 51 70

Games lost to injury: 0... Multi-point (goal) games: 19 (3)... Most Points: 5 - Dec. 8 at New Jersey... Most Goals: 3 - Mar. 20 at NY Rangers... Most Assists: 5 - Dec. 8 at New Jersey... Most PIM: 4 - Dec. 9 vs. Arizona... Most Shots: 7 - Jan. 7 vs. Florida... TOI: 25:09 - Jan. 7 vs. Florida..

2017-18 SEASON

- In his first season with the Jackets set franchise single season records with career highs in assists and points, finishing 20th in the NHL in scoring
- Finished second in the NHL in scoring since Feb. 24 with 10-23-33 in 20 games (Connor McDavid, 37), including fivestraight multi-point efforts from Mar. 27-Apr. 5 (2-11-13)
- Set a club record for most points in a single month with 8-17-25 in 16 games in March
- Set career highs and tied the Blue Jackets record for assists and points in a single game with 0-5-5 on Dec. 8 at New Jersey
- Notched his first CBJ goal on Oct. 13 vs. the NY Rangers
- Set the club record for most assists and points (0-3-3) in a debut on Oct. 6 vs. the NY Islanders

CAREER HIGHLIGHTS

- Was a Second Team NHL All-Star with Chicago in 2016-17
- Set a career high with 31 goals and reached the 70-point mark for the second consecutive season in 2016-17, finishing 11th-T in the NHL in points and 21st-T in goals
- Named the NHL's First Star of the Week twice (Dec. 12-18; 3-7-10 in four games, Mar. 27-Apr. 2; 5-1-6 in four games)
- Recorded a career-high nine-game point streak from Dec. 11-29 (5-10-15)
- Registered his 100th career NHL point on Dec. 4, 2016 vs. Winnipeg
- Earned the 2016 Calder Trophy as the NHL's top rookie after leading rookies in goals, assists, points, game-winning goals (7) and multi-point games (21) with 30-47-77 in 80 games with Chicago in 2015-16
- Joined Sidney Crosby (11 times, 2005-06) as the only rookies since 1993-94 to score three-plus points in a game 10 times in a season
- Became the fifth Blackhawks rookie to net 30 goals and the first since 2002 to notch a hat trick
- Scored a goal in his NHL debut on Oct. 7, 2015 vs. NY Rangers and netted his first career hat trick on Feb. 17, 2016 at NY Rangers (both vs. Henrik Lundqvist)
- Posted a career-high four points in back-to-back games (Apr. 1 at Winnipeg, 2-2-4; Apr. 3 vs. Boston, 1-3-4), becoming the first Hawks rookie to do so in consecutive games and the first NHL rookie to do so since 2007-08 (Nicklas Backstrom)
- Shared the team lead in scoring with 2-5-7 in seven games during the 2016 Stanley Cup Playoffs
- Recorded team-highs in goals and points with 26-36-62 in 54 regular season games with the KHL's SKA St. Petersburg in 2014-15 as well as selected to the KHL All-Star Game and KHL First All-Star Team
- Shared the league lead in playoff assists and shared third in playoff points with 5-15-20 in 20 postseason games en route to the 2015 Gagarin Cup as league champions
- Tallied a team-best in points with 20-20-40 over 51 games with SKA St. Petersburg in 2013-14
- Split the 2012-13 season between Vityaz Chekhov and SKA St. Petersburg of the KHL tallying 11-7-18 in 40 games for Vityaz Chekhov and one assist in three contests with SKA St. Petersburg
- Collected 2-7-9 in 14 playoff games with SKA St. Petersburg in 2013
- Split the 2011-12 season between Vityaz Chekhov and Ak Bars Kazan of the KHL in 2011-12, registering 12-14-26 in 38 games with Vityaz Chekhov and 1-4-5 over 12 contests with Ak Bars Kazan

- Notched 5-16-21 in 40 games in 2010-11 with Vityaz Chekhov and 5-12-17 in 13 contests with Russkie Vityazi Chekhov of the MHL
- Tallied 1-8-9 in 20 games with Vityaz Chekhov and 20-24-44 in 38 contests with Russkie Vityazi Chekhov in 2009-10
- Made his KHL debut, posting one assists in five games with Vityaz Chekhov in 2008-09
- Also compiled 29-39-68 in 62 matchups with Vityaz Chekhov-2 in Russia's third-tier league

INTERNATIONAL CAREER

- Was named the 2017 IIHF World Championships Best Forward and to the All-Star team after helping Russia capture a bronze medal with 4-13-17 in nine games
- Had 1-1-2 in four games with Team Russia at the World Cup of Hockey 2016
- Won bronze with Russia at the 2016 IIHF World Championships, ranking second on the team with 6-9-15 in 10 games
- Captured a silver medal with Russia at the 2015 IIHF World Championships, posting 5-5-10 in 10 contest
- Won gold with Russia at the 2011 IIHF World Junior Championships after recording 3-2-5, including the championship-winning goal, in seven games

PERSONAL

- Nickname is "Bread Man" ... Twitter handle is @9Artemi
- Would attend a UFC or boxing event if he could attend any sporting event in the world
- Favorite App is YouTube and favorite actor is Jackie Chan
- The talent he'd most liked to have is to remember everything
- Favorite vacation spot is Nice, France

CAREER TRANSACTIONS

- Acquired by Columbus from Chicago with Tyler Motte and a 2017 sixth-round pick in exchange for Brandon Saad, Anton Forsberg and a 2018 fifth-round pick on June 23, 2017
- Signed a two-year contract extension with the Blackhawks on Dec. 28, 2016
- Signed a two-year, entry-level deal as a free agent with Chicago on May 1, 2015

SINGLE SEASON HIGHS

GP: 82, 2016-17 **Goals:** 31, 2016-17 **Assists:** 55, 2017-18 **Points:** 82, 2017-18 +/-: 23, 2017-18 PIM: 32, 2015-16 PPG: 9, 2016-17 SHG: 0 7, 2015-16 **GWG**: **Shots:** 228, 2017-18 Shot %: 16.0, 2015-16 TOI: 20:08, 2017-18 Hits: 46, 2015-16 **Blocked Shots:** 19, 2017-18 **Multi-point Games:** 21, 2015-16 **Multi-goal Games:** 7, 2015-16 **Multi-assist Games:** 14, 2015-16

PENALTY SHOTS - 0

DATE OPPONENT GOALIE (RESULT)

HAT TRICKS - 2

DATEOPPONENTGOALIE (RESULT)2/17/16at NYRLundqvist (3)3/20/18at NYRLundqvist (2, EN)

SHOOTOUTS

G S S% GDG 2017-18 6 10 60.0 2 CAREER 11 17 64.7 5

GAME HIGHS

3 (2x), 3/20/18 at NYR Goals: **Assists:** 5, 12/8/17 at NJD **Points:** 5, 12/8/17 at NJD PIM: 5, 11/09/16 at STL +/-: 4, 12/8/17 at NJD **Shots:** 7 (3x), 1/7/18 vs. FLA TOI: 25:09, 1/7/18 vs. FLA 4, 12/06/15 vs. WPG Hits: **Blocked Shots:** 2 (2x), 11/14/17 at MTL **Goal Streak:** 5, 3/27-4/4/17 (6-1-7) **Assist Streak:** 5 (3x), 3/27-4/5/18 (2-11-13) **Point Streak:** 9, 12/11-12/29/16 (5-10-15) **GP Streak:** 187, 2/13/16-4/5/18

CAREER STATS

 Multi-goal Games:
 13x, 3/20/18 at NYR (3-1-4)

 Multi-assist Games:
 32x, 4/5/18 vs. PIT (0-2-2)

 Multi-point Games:
 58x, 4/5/18 vs. PIT (0-2-2)

 3-point Games:
 17x, 4/3/18 vs. DET (1-2-3)

 4+ point Games:
 5x, 3/31/18 at VAN (0-4-4)

 Overtime Goals:
 3x, 1/8/18 at TOR (3:11)

NHL FIRSTS

 Game:
 10/7/15 vs. NYR

 Goal:
 10/7/15 vs. NYR

 Assist:
 10/10/15 vs. NYI

CBJ FIRSTS

 Game:
 10/6/17 vs. NYI

 Goal:
 10/13/17 vs. NYR

 Assist:
 10/6/17 vs. NYI



CAREE	R RECORI)					REGI	JLA	R SE	ASO	N					PLAYOFFS					
Year	Team	League	GP	TOI	G	Α	PTS	+/-	PIM	PP	SH	GW	S	S %	GP	G	Α	PTS	PIM		
2008-09	Vityaz Chekhov	KHL	5	n/a	0	1	1	-3	2	0	0	0	6	0.0							
	Vityaz Chekhov-	2 Russia	62	n/a	29	39	68	n/a	70	n/a	n/a	n/a	n/a	n/a	13	4	5	9	28		
2009-10	Vityaz Chekov	KHL	20	n/a	1	8	9	1	16	0	0	0	25	4.0							
	Russkie Vityaz	MHL	38	n/a	20	24	44	19	55	n/a	n/a	n/a	n/a	n/a	3	1	2	3	0		
2010-11	Vityaz Chekhov	KHL	40	n/a	5	16	21	-5	18	3	0	1	58	8.6							
	Russki Vityaz	MHL	13	n/a	5	12	17	15	22	n/a	n/a	n/a	n/a	n/a							
2011-12	Vityaz Chekhov	KHL	38	n/a	12	14	26	1	49	4	0	0	106	11.3							
	Ak Bars Kazan	KHL	12	n/a	1	4	5	5	4	0	0	0	21	4.8	3	0	0	0	0		
2012-13	Vityaz Chekhov	KHL	40	n/a	11	7	18	-9	22	3	0	1	96	11.5							
	SKA	KHL	3	n/a	0	1	1	1	2	0	0	0	10	0.0	14	2	7	9	0		
2013-14	SKA	KHL	51	n/a	20	20	40	21	30	3	0	3	132	15.2	4	0	0	0	0		
2014-15	SKA	KHL	54	n/a	26	36	62	18	37	8	0	7	161	16.1	20	5	15	20	4		
2015-16	Chicago	NHL	80	18:31	30	47	77	8	32	8	0	7	187	16.0	7	2	5	7	14		
2016-17	Chicago	NHL	82	19:28	31	43	74	18	21	9	0	5	211	14.7	4	0	1	1	0		
2017-18	Columbus	NHL	81	20:08	27	55	82	23	26	7	0	5	228	11.8	6	2	5	7	6		
CBJ Totals			81	20:08	27	55	82	23	26	7	0	5	228	11.8	6	2	5	7	6		
NHL Totals			243	19:23	88	145	233	49	79	24	0	17	626	14.1	17	4	11	15	20		
KHL Totals			263	•••	76	107	183	30	170	21	0	12	615	12.4	41	7	22	29	6		
MHL Totals			51	•••	25	36	61	34	77	•••	•••	•••		•••	3	1	2	3	0		



POSITION
DEFENSE
SHOOTS
RIGHT

HEIGHT 6-2

WEIGHT

DOB 10/22/90

BIRTHPLACE ST. HYACINTHE, QUEBEC

VS. THE NHL

ILAM	UF_	<u> </u>		<u> </u>	F IIVI
ANA	10	0	3	3	8
ARI	10	0	3	3	2
BOS	13	1	0		6
BUF	14	3	3	1 6	2 6 8
CGY	10 10 13 14 8	0	3	3	2
CAR	20	0	5	5	10 8
CHI	13	0	5 4	4	8
COL	11	1	2 0	3	2
CBJ	0	1 0 0		5 4 3 0	2 0
DAL	12	0	3	3	8
DET	17	1	5	6	6
EDM	10	3	1	4	4
FLA	14	1	1 2	3	2
LAK	20 13 11 0 12 17 10 14 14 12 13	3 1 1 4	6	3 6 4 3 7 6	10
MIN	12	4	2 4	6	18
MTL	13	1 0 0	4	5 0 5 10 7 4 7 4	8
NSH	12	0	0	0	8
NJD	20	0	5	5	19 16 14
NYI	18	2	8	10	16
NYR	20	2	5	7	14
OTT	13	2 2 0	2	4	23 12
PHI	20	2	5	7	12
PIT	18	0	4	4	8
SJS	14	2 0	2	4	6
STL	12	0	3	3	8
TBL	13	2	3	5	8 4
TOR	15	1	2	3	4
ANA ARI BOS BUF CGY CAR CHI COL CBJ DAL DET EDM FLA LAK MIN MTL NSH NJD NYI NYR OTT PHI PIT SJS STL TOR VAN VGK WSH WPG	20 18 20 13 20 18 14 12 13 15 9 2 20 10	1 0 0	3	3 1 4	2 0 4
VGK	2		1	1	0
WSH	20	3	1	4	4
WPG	10	3 0	3	125	2
TOT	407	22	0.3	125	226

DAVID SAVARD DAY-vid suh-VAHRD



2017-18 SEASON

G Α PTS +/-PIM SH GW **SHOTS** SPCT. TOI HITS **GVA** TKA BKSHOTS 12 32 O 145 2.8 19:23 144 27 143

Games lost to injury: 0... Multi-point (goal) games: 2 (0)... Most Points: 2 (2x) - Mar. 15 at Philadelphia, most recent... Most Goals: 1 (4x) - Feb. 6 vs. Washington... Most Assists: 2 - Mar. 15 at Philadelphia... Most PIM: 4 (2x) - Jan. 30 vs. Minnesota, most recent... Most Shots: 7 - Feb. 14 at Toronto... TOI: 24:47 - Jan. 12 vs. Vancouver.

2017-18 SEASON

- Set career high in shots and led Blue Jackets defensemen in games played
- Led the club in blocked shots and finished fourth in hits
- Registered 0-6-6 and was +18 in 20 games from Feb. 16-Mar. 27
- Skated in his 400th career NHL game on Mar. 22 vs. Florida
- Collected points in two-straight games from Oct. 30-Nov. 2 (1-1-2)

CAREER HIGHLIGHTS

- Set a franchise record and finished third-T in the NHL in plus/minus with a +33 in 2016-17, one behind the league leaders (Minnesota's Ryan Suter and Jason Zucker)
- Finished second on the club in time on ice (21:50) and blocked shots (126) in 2016-17
- Posted his 100th career point (goal), added two assists for his first three-point game and tied a club record with +5 plus/minus rating on Feb. 25, 2017 vs. NY Islanders
- Skated in his 300th career NHL game on Feb. 15, 2017 vs. Toronto
- Posted career highs in TOI/game (23:10) and shots (122) and finished second on the team in TOI/game, third in blocked shots (111) and second-T among club defensemen in goals, assists and points with 4-21-25 in 65 games in 2015-16
- Skated in his 200th NHL game on Nov. 3, 2015 at San Jose
- Registered career highs in goals, assists, points and penalty minutes, while leading Columbus defensemen in goals and ranking second in points with 11-25-36 and 71 penalty minutes in 82 games in 2014-15
- His 11 goals in 2014-15 are tied for the third-most in club history, behind Bryan Berard (12 in 2005-06) and Seth Jones (12 in 2016-17)
- Led Columbus in hits (195), finished second in TOI/game (22:56) and third in blocked shots (105) and was one of two players (Ryan Johansen) to play in all 82 games in 2014-15
- Finished fourth on Columbus in blocked shots (81) and second-T in goals (5) by a defenseman in first full NHL season in 2013-14
- Dished out four assists in six games in 2014 NHL Stanley Cup Playoffs which was second-T on the Jackets and first-T among CBJ defensemen (Jack Johnson)
- Skated in his 100th NHL game on Apr. 4, 2014 vs. Chicago
- Scored the first overtime/game-winning goal of his NHL career on Dec. 12, 2013 at NY Rangers
- Led all Springfield (AHL) defensemen in postseason scoring (2-3-5) in the 2013 Calder Cup Playoffs
- Finished second among Falcons defensemen in regular season scoring in 2012-13 with 5-26-31 in 60 games
- Recorded an eight-game point streak with the Falcons from Nov. 11-30, 2013 (2-8-10)
- Scored the first goal of his NHL career and added an assist for his first multi-point game on Feb. 7, 2012 vs. Minnesota (Niklas Backstrom)
- Made his NHL debut on Oct. 7, 2011 vs. Nashville and tallied the first point of his NHL career with an assist (Vinny Prospal goal) on Oct. 15, 2011 at Dallas

AMATEUR CAREER

- Played three seasons with Baie-Comeau and Moncton (QMJHL) from 2007-10
- Won the QMJHL's Emile-Bouchard Trophy for Best Defenseman and Kevin Lowe Trophy for Best Defensive Defenseman and named to the QMJHL First All-Star Team in 2009-10
- Became the first defenseman to lead the QMJHL in assists (64) in 2009-10
- Led league defensemen in assists (64) and points (77) and ranked third-T in game-winning goals (4) in 2009-10
- Helped Moncton win the QMJHL championship and advance to the Memorial Cup in 2009-10
- Led Moncton in plus/minus rating (+29) and was second among Wildcats defensemen in points (44) in 2008-09

INTERNATIONAL CAREER

 Helped Canada capture gold at the 2015 IIHF World Championships

PERSONAL

- Nickname is "Savy" ... Twitter handle is @dsavy58
- His first job was delivering newspapers
- If he wasn't a hockey player, he would have been a carpenter
- Would trade places with his favorite athlete, Roger Federer in a Wimbeldon final, for a day
- Favorite musical artist is Neil Young and favorite actor is Matthew McConaughey

CAREER TRANSACTIONS

- Signed a five-year contract extension with the Blue Jackets on September 8, 2015
- Signed a two-year contract extension with Columbus on July 5, 2014
- Signed a one-year, two-way (NHL/AHL) contract extension with Columbus on July 15, 2013
- Signed a three-year, entry level contract with the Blue Jackets on June 2, 2010
- Columbus' fourth round pick, 94th overall, in the 2009 NHL Draft

SINGLE SEASON HIGHS

GP:	82, 2014-15
Goals:	11, 2014-15
Assists:	25, 2014-15
Points:	36, 2014-15
+/-:	33, 2016-17
PIM:	71, 2014-15
PPG:	3, 2014-15
SHG:	0
GWG:	3, 2014-15
Shots:	145, 2017-18
Shot %:	9.8, 2014-15
TOI:	23:10, 2015-16
Hits:	195, 2014-15
Blocked Shots:	143, 2017-18
Multi-point Games:	4, 2014-15
Multi-goal Games:	1, 2015-16
Multi-assist Games:	3, 2014-15

PENALTY SHOTS - 0

DATE OPPONENT GOALIE (RESULT)

HAT TRICKS - 0

DATE OPPONENT GOALIE (RESULT)

SHOOTOUTS

	G	S	S %	GDG
2017-18	0	0	0.0	0
Career	0	0	0.0	0

GAME HIGHS

Goals: 2, 3/4/16 vs. EDM **Assists:** 2 (7x), 3/15/18 at PHI **Points:** 3, 2/25/17 vs. NYI PIM: 15, 11/19/15 at OTT +/-: 5, 2/25/17 vs. NYI **Shots:** 7 (3x), 2/14/18 at TOR TOI: 30:48, 11/20/16 vs. NSH 10, 1/9/15 at TOR Hits: **Blocked Shots:** 6, 3/20/18 at NYR **Goal Streak:** 2, 3/10-3/11/17 (2-0-2) **Assist Streak:** 4, 3/28-4/4/15 (0-4-4) **Point Streak:** 4, 3/28-4/4/15 (0-4-4) 143, 2/1/14-12/15/15 **GP Streak:**

CAREER STATS

 Multi-goal Games:
 1x, 3/4/16 vs. EDM (2-0-2

 Multi-assist Games:
 7x, 3/15/18 at PHI (0-2-2)

 Multi-point Games:
 14x, 3/15/18 at PHI (0-2-2)

 3-point Games:
 1x, 2/25/17 vs. NYI (1-2-3)

 4+ point Games:
 0

 Overtime Goals:
 0



NHL/CBJ FIRSTS

 Game:
 10/7/11 vs. NSH

 Goal:
 2/7/12 vs. MIN

 Assist:
 10/15/11 at DAL

CARE	ER RECOR	D					REGI	JLA	R SE	ASO	N					PL	AY	OFF	S
Year	Team	League	GP	TOI	G	Α	PTS	+/-	PIM	PP	SH	GW	S	S%	GP	G	Α	PTS	PIM
2007-08	Baie-Comeau	QMJHL	35	n/a	1	6	7	-2	22	1	0	0	35	2.9					
	Moncton	QMJHL	32	n/a	0	5	5	-19	18	0	0	0	46	0.0					
2008-09	Moncton	QMJHL	68	n/a	9	35	44	29	33	6	0	2	127	7.1	10	5	5	10	10
2009-10	Moncton	QMJHL	64	n/a	13	64	77	32	36	7	0	4	186	7.0	21	1	14	15	8
2010-11	Springfield	AHL	72	n/a	11	32	43	-6	18	2	0	1	95	11.6					
2011-12	Columbus	NHL	31	16:34	2	8	10	0	16	1	0	0	34	5.9					
	Springfield	AHL	44	n/a	4	18	22	6	72	2	0	1	59	6.8					
2012-13	Columbus	NHL	4	13:12	0	0	0	-3	0	0	0	0	1	0.0					
	Springfield	AHL	60	n/a	5	26	31	12	40	2	1	0	104	4.8	8	2	3	5	8
2013-14	Columbus	NHL	70	17:49	5	10	15	2	28	1	0	1	63	7.9	6	0	4	4	4
2014-15	Columbus	NHL	82	22:56	11	25	36	0	71	3	0	3	112	9.8					
2015-16	Columbus	NHL	65	23:10	4	21	25	-7	45	1	0	0	122	3.3					
2016-17	Columbus	NHL	74	21:50	6	17	23	33	44	0	0	0	135	4.4	5	0	1	1	4
2017-18	Columbus	NHL	81	19:23	4	12	16	2	32	0	0	0	145	2.8	6	0	0	0	(
CBJ/NHL T	otals		407	20:37	32	93	125	27	236	6	0	4	612	5.2	17	0	5	5	8
AHL Totals	•		176	•••	20	76	96	12	130	6	1	2	258	7.8	8	2	3	5	8
OMJHL To	tals		199		23	110	133	40	109	14	0	6	394	5.8	31	6	19	25	18



POSITION CENTER SHOOTS LEFT

HEIGHT 6-0

WEIGHT 205

DOB 02/25/93

BIRTHPLACE CESKE BUDEJOVICE, CZECH REPUBLIC

VS. THE NHL

IEAM	<u> </u>	<u> </u>	<u> </u>	<u> PIJ</u>	PIIVI
ANA	4	0	1		0
ARI	4	0	1 0 0 0 0 0 0 0 0 0 0 0 0 0 0 0 0 0 0 0	1 0 1 0 0 1 0 0 0 2 2 0 0 0 0 0	0
BOS	3	0	1	1	0
BUF	2	0	0	0	0
CGY	3	0	0	0	4
CAR	7	1	0	1	2
CHI	4	0	0	0	2
COL	3	0	0	0	0
CBJ	0	0	0	0	0
DAL	4	0	2	2	0
DET	3	1	1	2	0
EDM	3	0	0	0	0
FLA	4	0	0	0	0
LAK	3	0	0	0	0
MIN	3	0	0	0	0
MTL	4	0	0	0	0
NSH	1	0	0	0	0
NJD	5	2	0	2	0
NYI	6	1	0	1	5
NYR	6	2	0	2	4
OTT	4	1	1	2	0
PHI	5	0	0	0	2
PIT	6	0	0	0	11
SJS	2	0	1 2 0 0	1	0
STL	2	0	2	2	2
TBL	5	0	0	0	0
TOR	5	1	0	1	4
ANA ARI BOS BUF CGY CAR CHI COL DET EDM FLA LAK MIN NYI NYR OTT PHI PIT SJS STL TOR VAN VGK WSH WPG TOT:	4 4 3 2 3 7 4 3 0 4 3 3 4 1 5 6 6 4 5 6 2 2 5 5 3 1 8 2 15	0 0 0 0 1 0 0 0 0 0 0 0 0 0 0 0 0 0 0 0	0	2 1 2 2 0 0 1 2 0 1 0 1 2 0	0 0 0 0 0 0 0 0 0 0 0 0 0 0 0 0 0 0 0
VGK	1	0	0	0	0
WSH	8	0	1 0 10	1	2
WPG	2	2	0	2	2
TOT:	115	11	10	21	46

LUKAS SEDLAK LOO-kuhsh SEHD-lak

45

2017-18 STATISTICS

GP G A PTS +/- PIM PP SH GW SHOTS SPCT. TOI HITS GVA TKA BKSHOTS 53 4 4 8 -3 21 0 0 0 50 8.0 9:24 77 10 13 26

Games lost to injury: 20... Multi-point (goal) games: 1 (0)... Most Points: 2 - Jan. 2 at Dallas... Most Goals: 1 (4x) - Dec. 20 vs. Toronto, most recent... Most Assists: 2 - Jan. 2 at Dallas... Most PIM: 7 - Dec. 21 at Pittsburgh... Most Shots: 4 (2x) - Nov. 24 vs. Ottawa, most recent... TOI: 15:19 - Jan. 2 at Dallas.

2017-18 SEASON

- Missed final seven games of the regular season due to an upper body injury
- Skated in his 100th career NHL game on Feb. 2 vs. San Jose
- Collected two assists on Jan. 2 at Dallas
- Missed 13-straight games with an ankle injury from Oct. 25-Nov. 20
- Posted two goals in three games from Oct. 13-17 (2-0-2)

CAREER HIGHLIGHTS

- Led the club in faceoff percentage (52.4) and finished second among Jackets rookies in goals (7) and points (13-tied) in 2016-17
- Won 60.7 pct. of his faceoffs over a seven-game stretch from Mar. 19-31, 2017 (34-of-56)
- Recorded a shorthanded penalty shot goal on his first career attempt on Mar. 19, 2017 at New Jersey (Cory Schneider)
- Notched his first career NHL goal and added an assist on Dec. 9, 2016 at Detroit (Petr Mrazek)
- Registered his first career multi-point game with two assists on Oct. 12, 2016 vs. St. Louis
- Picked up assists in back-to-back games from Oct. 27-28, including his first NHL point on Oct. 27, 2016 at San Jose
- Recorded three shots on 8:45 of ice time in his NHL debut on Oct. 21, 2016 vs. Chicago
- Skated in 54 games with Lake Erie (AHL), tallying 14-4-18 and a +13 plus/minus rating in 2015-16
- Set AHL career highs in goals and points and finished fourth-T on the club in plus/minus and fifth-T in goals
- Helped the Monsters capture the 2016 Calder Cup after registering 9-7-16 with 18 penalty minutes in 17 postseason contests, finishing second in the AHL in playoff goals and third-T in points
- Collected 6-10-16 with 30 penalty minutes in 51 games with Springfield (AHL) in 2014-15, leading the club in plus/minus rating (+10)
- Contributed 8-6-14 in 54 games during the regular season in 2013-14, as well as 0-1-1 in four playoff appearances with Springfield (AHL)
- Made his AHL debut with Springfield on Oct. 5, 2013 vs. Manchester and scored first AHL goal on Oct. 12, 2013 vs. Worcester

AMATEUR CAREER

- Finished third-T on Chicoutimi (QMJHL) in playoff scoring with 1-4-5 in six games in 2013
- Tallied 15-19-34 in 48 games with Chicoutimi (QMJHL) in 2012-13
- Played his first season in North America in 2011-12, ranking second on Chicoutimi (QMJHL) in plus/minus rating and seventh in points with 17-28-45, +24 in 50 games
- Spent his first full season in the Czech U-20 League in 2010-11

INTERNATIONAL CAREER

- Captained the Czech Republic at the 2013 IIHF World Junior Championships, recording 1-2-3 in six games played
- Captained the Czech Republic at the 2011 World Under-18 Junior Championships, registering 3-1-4 and two penalty minutes in five games

PERSONAL

- Nickname is "Sedsy" ... Twitter handle is @sedli22
- Favorite sport other than hockey is volleyball
- Most memorable hockey moment was his first NHL game on Oct. 21, 2016 vs. Chicago
- Favorite TV show is How I Met Your Mother
- His summer activites included driving through Europe

CAREER TRANSACTIONS

- Signed a two-year contract extension with the Blue Jackets on Mar. 21, 2017
- Signed a one-year NHL/AHL contract extension with Columbus on May 25, 2016
- Signed a three-year, entry level contract with the Blue Jackets on Apr. 10, 2013
- Columbus' sixth round pick, 158th overall, at the 2011 Draft



SINGLE SEASON HIGHS

GP: 62, 2016-17 **Goals:** 7, 2016-17 **Assists:** 6, 2016-17 13, 2016-17 **Points:** 10, 2016-17 +/-: PIM: 25, 2016-17 PPG: 0 SHG: 1, 2016-17 **GWG**: 0 **Shots:** 57, 2016-17 Shot %: 12.3, 2016-17 TOI: 9:43, 2016-17 Hits: 77, 2017-18 **Blocked Shots:** 28, 2016-17 **Multi-point Games:** 2, 2016-17 **Multi-goal Games: Multi-assist Games:** 1 (2x), 2017-18

PENALTY SHOTS - 1

DATE3/19/17

opponent Goalie (Result)

schneider (Goal)

HAT TRICKS - 0

DATE OPPONENT GOALIE (RESULT)

SHOOTOUTS

	G	S	S %	GDG
2017-18	0	0	0.0	0
Career	0	0	0.0	0

GAME HIGHS

Goals: 1 (11x), 12/20/17 vs. TOR **Assists:** 2 (2x), 1/2/18 at DAL **Points:** 2 (3x), 1/2/18 at DAL PIM: 7, 12/21/17 at PIT +/-: 3, 11/24/17 vs. OTT **Shots:** 4 (2x), 11/24/17 vs. OTT TOI: 15:19, 1/2/18 at DAL Hits: 6, 2/15/17 vs. TOR **Blocked Shots:** 2 (13x), 2/13/18 at NYI **Goal Streak:** 2, 12/9-12/10/16 (2-1-3) 2, 10/27-10/28/16 (0-2-2) **Assist Streak:** 2 (3x), 12/27-12/29/16 (1-1-2) **Point Streak: GP Streak:** 55, 10/21/16-2/17/17

CAREER STATS

Multi-goal Games:0Multi-assist Games:2x, 1/2/18 at DAL (0-2-2)Multi-point Games:3x, 1/2/18 at DAL (0-2-2)3-point Games:04+ point Games:0Overtime Goals:0



 Game:
 10/21/16 vs. CHI

 Goal:
 12/9/16 at DET

 Assist:
 10/27/16 at SJS



CARE	ER RECOF	RD					REGI	JLA	R SE	ASO	N					PLAYOFFS						
Year	Team	League	GP	TOI	G	Α	PTS	+/-	PIM	PP	SH	GW	S	S %	GP	G	Α	PTS	PIM			
2009-10	Ceske	Czech Jr.	11	n/a	4	8	12	n/a	4	n/a	n/a	n/a	n/a	n/a								
2010-11	Ceske	Czech Jr.	47	n/a	14	13	27	n/a	65	n/a	n/a	n/a	n/a	n/a								
2011-12	Chicoutimi	QMJHL	50	n/a	17	28	45	24	57	4	1	2	126	13.5	18	5	3	8	18			
2012-13	Chicoutimi	QMJHL	48	n/a	15	19	34	1	64	5	3	1	112	13.4	6	1	4	5	8			
2013-14	Springfield	AHL	54	n/a	8	6	14	-1	26	0	0	1	61	13.1	4	0	1	1	0			
2014-15	Springfield	AHL	51	n/a	6	10	16	10	30	0	1	1	70	8.6								
2015-16	Lake Erie	AHL	54	n/a	14	4	18	13	27	0	1	3	91	15.3	17	9	7	16	18			
2016-17	Columbus	NHL	62	9:43	7	6	13	10	25	0	1	0	57	12.3	2	0	0	0	0			
2017-18	Columbus	NHL	53	9:24	4	4	8	-3	21	0	0	0	50	8.0								
CBJ/NHL T	otals		115	9:34	11	10	21	7	46	0	1	0	107	10.3	2	0	0	0	0			
AHL Totals	5		159	•••	28	20	48	22	83	0	2	5	222	12.6	21	9	8	17	18			
QMJHL To	tals		98	•••	32	47	79	25	121	9	4	3	238	13.5	24	6	7	13	26			
Czech Jr. T	otals		58		18	21	39	•••	69	•••	•••	•••	•••	•••	•••	•••	•••	•••	•••			



POSITION CENTER SHOOTS LEFT

HEIGHT 6-2

WEIGHT

DOB 09/22/94

BIRTHPLACE STOCKHOLM, SWEDEN

VS. THE NHL

<u>TEAM</u>	GP	G	Α	PTS	<u>PIM</u>
ANA	6	0	4	4	
ARI	7	3	4	7	2
BOS	12	0 3 2	8	10	0
BUF	10	0	5	5	2
CGY	6	0	1	1	5
CAR	16	2	4	6	8
CHI	6	1	3	4	2
COL	7	0	1	1	2
CBJ	0	0	0	0	0
DAL	7	0	3	3	2
DET	11	1	3	4	2
EDM	8	0	9	9	2
FLA	9	1	3	4	2
LAK	7	0	1	1	0
MIN	8	2	3	5	2
MTL	10	1	10	11	0
NSH	5	1	2	3	2
NJD	15	1	4	5	0
NYI	17	1	8	9	0
NYR	15	4	4	8	6
OTT	8	0	5	5	2
PHI	15	1	7	8	0
PIT	13	3	4	7	4
SJS	6	0	1	1	4
STL	6	1	1	2	0
TBL	10	2	2	4	0
TOR	9	2	5	7	2
VAN	8	1	2	3	0
VGK	2	0	2	2	2
ARI BOS BUF CGY CAR CHI COL CBJ DAL DET EDM FLA LAK MIN MTL NSH NJD NYI NYR OTT PHI PIT SJS STL TOR VAN VGK WSH WPG	6 7 12 10 6 16 6 7 0 7 11 8 9 7 8 10 5 15 17 15 8 15 16 10 9 8 2 16 16 16 16 16 16 16 17 18 18 18 18 18 18 18 18 18 18 18 18 18	0 0 2 1 0 0 0 1 1 1 1 1 4 0 1 2 1 0 1 2 1 1 0 1 2 1 1 0 1 2 1 1 0 1 2 1 1 2 1 2	4 4 8 5 1 4 3 1 0 3 3 9 3 1 3 10 2 4 8 4 5 7 4 1 1 2 5 2 2 7 5 121	4 7 10 5 1 6 4 1 0 3 4 9 4 1 5 11 3 5 9 8 5 8 5 8 7 1 2 4 7 3 2 8 7 8 7 8 7 8 7 8 7 8 7 8 7 8 7 8 7 8	4 2 0 2 5 8 2 2 0 2 0 2 0 0 6 2 0 4 4 0 0 2 0 0 0 0 0 0 0 0 0 0 0 0 0
WPG	8_	2	5	7	0
TOT:	263	33	121	15/	57

ALEXANDER WENNBERG

al-ehx-AN-duhr WEHN-buhrg

2017-18 SEASON

Α PTS +/-SHOTS SPCT. TOI HITS **GVA** TKA BKSHOTS 27 22 74 10.8 18:08 28 15 36

Games lost to injury: 15... Multi-point (goal) games: 7 (0)... Most Points: 4 - Mar. 12 vs. Montreal... Most Goals: 1 (8x) - Mar. 20 at NY Rangers, most recent... Most Assists: 3 - Mar. 12 vs. Montreal... Most PIM: 4 (2x) - Dec. 1 vs. Anaheim, most recent... Most Shots: 4 (3x) - Oct. 28 at St. Louis, most recent... TOI: 23:01 - Oct. 14 at Minnesota.

2017-18 SEASON

- Finished second on the team in plus/minus and fourth in assists
- Notched 2-9-11 and was +17 in 11 games from Mar. 6-27, including setting the club record with +6 on Mar. 27 at Edmonton
- Missed eight games with a back injury from Dec. 23-Jan. 8
- Posted 1-8-9 in the first 12 games of the campaign, including points in three-straight contests from Oct. 13-17 (1-3-4)

CAREER HIGHLIGHTS

- Led Columbus in assists (46) and multi-point games (14, tied) and finished second in points (59), setting career highs in goals (13), assists and points, plus/minus (+21) and games played (80) in 2016-17
- His 46 assists in 2016-17 were the 15th-T most in the NHL and fourth-most in a single season in Blue Jackets history
- Skated in his 200th NHL game on Mar. 4, 2017 at Ottawa
- Tallied his 100th career NHL point with an assist on Jan. 24, 2017 at NY Islanders
- Set a career high with a six-game point streak (2-6-8) from Dec. 22-Jan. 3, including his first career multi-goal game (2-0-2) on Dec. 29, 2016 at Winnipeg
- Had 4-15-19 in the first 19 games of the 2016-17 season, including two three-game point streaks
- Collected a career-high four assists on Nov. 4, 2016 vs. Montreal, which was one short of tying the franchise single-game mark
- Set then-career highs with 8-32-40 in 69 games, as well as TOI/game (15:51) and shots (97), to lead the Blue Jackets in assists, rank fourth in multi-point contests (9) and sixth in points in 2015-16
- His two penalty minutes were the fewest in the NHL among players playing at least 45 games
- Registered 7-32-39 over his final 54 games (.722 points per game)
- Scored on first career penalty shot attempt on Feb. 16, 2016 vs. Boston (Tuukka Rask)
- Played in his 100th career NHL game on Jan. 12, 2016 at NY Islanders
- Led Blue Jackets rookies in assists and games played and ranked second in goals and points with 4-16-20 in 68 games in 2014-15
- Scored his first NHL goal on Dec. 22, 2014 vs. Nashville (Pekka Rinne)
- Recorded his first NHL point (assist) in his NHL debut on Oct. 9, 2014 at Buffalo
- Completed rookie campaign in the Swedish Hockey League with Frolunda HC, finishing second on the club with 16 goals in 2013-14
- Was a finalist for the SHL's Rookie of the Year Award in 2013-14
- Made the jump to Sweden's Hockey Allsvenskan, recording 14-18-21 in 46 games in 2012-13

INTERNATIONAL CAREER

- Recorded 1-7-8 in eight contests with Sweden at the 2016 IIHF World Championships
- Won a silver medal with Team Sweden at 2013 IIHF World Junior Championships, tallying 2-1-3 in six appearances
- Won a silver medal with Team Sweden at 2012 IIHF World U18 Championships, recording 3-6-9 in six games

PERSONAL

- Nickname is "Wenny" ... Twitter handle is @AlexWennberg
- Would attend a World Cup Final if he could attend any sporting event in the world
- Favorite TV show is Friends and artist is Kygo
- Plays the guitar and piano
- Would trade places with Roger Federer for a day

CAREER TRANSACTIONS

- Signed a six-year contract with the Jackets on Sept. 1, 2017
- Signed a three-year entry level contract with the Blue Jackets on May 16, 2014
- Columbus' first round pick, 14th overall, in the 2013 NHL Draft



SINGLE SEASON HIGHS

GP: 80, 2016-17 **Goals:** 13, 2016-17 **Assists:** 46, 2016-17 59, 2016-17 **Points:** +/-: 22, 2017-18 PIM: 22, 2014-15 PPG: 3, 2017-18 SHG: 0 **GWG**: 5, 2016-17 **Shots:** 109, 2016-17 Shot %: 11.9, 2016-17 TOI: 18:22, 2016-17 Hits: 58 (2x), 2016-17 **Blocked Shots:** 56, 2016-17 **Multi-point Games:** 14, 2016-17 **Multi-goal Games:** 2, 2016-17 **Multi-assist Games:** 9 (2x), 2016-17

PENALTY SHOTS - 1

DATE OPPONENT GOALIE (RESULT)
2/16/16 vs. Boston Rask (Goal)

HAT TRICKS - 0

DATE OPPONENT GOALIE (RESULT)

SHOOTOUTS

G S S% GDG 2017-18 0 4 0.0 0 Career 6 20 30.0 3

GAME HIGHS

2 (2x), 2/26/17 at NYR Goals: **Assists:** 4, 11/4/16 vs. MTL **Points:** 4 (2x), 3/12/18 vs. MTL PIM: 5, 12/16/16 at CGY 6. 3/27/18 at EDM +/-: **Shots:** 6, 10/14/14 vs. DAL TOI: 23:53, 2/28/17 at MTL Hits: 6, 11/22/14 at PHI **Blocked Shots:** 4, 10/21/16 vs. CHI **Goal Streak:** 2, 1/31-2/3/17 (2-2-4) **Assist Streak:** 4, 3/6-3/12/18 (1-6-7) **Point Streak:** 6, 12/22/16-1/3/17 (2-6-8) **GP Streak:** 80, 3/22/16-3/18/17

CAREER STATS

 Multi-goal Games:
 2x, 2/26/17 at NYR (2-0-2)


 Multi-assist Games:
 25x, 3/27/18 at EDM (0-2-2)

 Multi-point Games:
 3x, 3/27/18 at EDM (0-2-2)

 3-point Games:
 5x, 1/31/17 at NYR (1-2-3)

 4+ point Games:
 2x, 3/12/18 vs. MTL (1-3-4)

 Overtime Goals:
 1x, 10/14/17 at MIN (0:47)



NHL/CBJ FIRSTS

 Game:
 10/9/14 at BUF

 Goal:
 12/22/14 vs. NSH

 Assist:
 10/9/14 at BUF

CAREI	ER RECORI)					REGI	JLA	R SE	ASO	N					PL	AY	OFF	S
Year	Team	League	GP	TOI	G	Α	PTS	+/-	PIM	PP	SH	GW	S	S %	GP	G	Α	PTS	PIM
2011-12	Djurgarden J20	SWE-Jr.	42	n/a	1	18	19	7	6	n/a	n/a	n/a	n/a	n/a	3	0	1	1	0
	Djurgarden	Allsvenskan	1	n/a	0	0	0	0	0	0	0	0	0	0.0					
2012-13	Djurgarden	Allsvenskan	46	n/a	14	18	32	10	14	2	0	4	74	18.9	3	0	3	3	C
	Djurgarden J20	SWE-Jr.	2	n/a	1	1	2	2	0	n/a	n/a	n/a	n/a	n/a	1	0	1	1	0
2013-14	Frolunda	SHL	50	n/a	16	5	21	-5	8	9	0	3	76	21.1	7	1	0	1	(
2014-15	Columbus	NHL	68	15:37	4	16	20	-19	22	1	0	0	85	4.7					
	Springfield	AHL	6	n/a	0	3	3	4	12	0	0	0	7	0.0					
2015-16	Columbus	NHL	69	15:51	8	32	40	-1	2	1	0	1	97	8.2					
2016-17	Columbus	NHL	80	18:22	13	46	59	9	21	2	0	5	109	11.9	5	0	1	1	2
2017-18	Columbus	NHL	66	18:08	8	27	35	22	12	3	0	2	74	10.8	3	1	1	2	C
CBJ/NHL To	otals		283	17:03	33	121	154	11	57	7	0	8	365	9.0	8	1	2	3	2
AHL Totals	•		6		0	3	3	4	12	0	0	0	7	0.0	•••		•••		••
SHL Totals			50	•••	16	5	21	-5	8	9	0	3	76	21.1	7	1	0	1	(
Allsvenska	n Totals	•••	14	18	32	10	14	2	0	4	74	18.9	3	0	3	3	(
SWE-Jr. To					2	19	21	9	6	•••					4	0	2	2	(



POSITION
DEFENSE
SHOOTS
LEFT

HEIGHT 6-2

WEIGHT

DOB 07/19/97

BIRTHPLACE GROSSE POINTE, MICHIGAN

VS. THE NHL

TEAM	GP	G	<u> </u>	PTS	PIM
ANA	4	2	2	4	0
ANA ARI	4	1	1	2	0
BOS	6	0	2	2	0
BUF	6	0	3	3	0
CGY	4	0	2	2	0
CAR	4 6 6 4 4 0 4 6 4 6 4 6 3 8	1	1	2	2
CHI	4	1	1	2	0
COL	4	1	2	3	0
CBJ	0	0	0	0	0
DAL	4	0	3	3	2
DET	6	0	1	1	2
EDM	4	0	3	3	0
FLA	6	1	2	3	2
LAK	4	0	2	2	0
MIN	4	1	0	- 1	0
MTL	6	1	2	3	2
NSH	3	2	3	5	0
NJD	8	1	1	2	2
NYI	8	2	6	8	0
NYR	9	1	6	7	2
OTT	6	2	2	4	0
PHI	6	1	2	3	0
PIT	5	1	0	1	0
SJS	4	1	0	1	4
STL	4	1	0	1	2
TBL	6	1	2	3	0
TOR	4	0	4	4	0
VAN	4	1	1	2	4
BOS BUF CGY CAR CHI COL CBJ DAL DET EDM FLA LAK MIN MTL NSH NJD NYI NYR OTT PHI PIT SJS STL TOR VAN VGK WSH WPG	8 9 6 5 4 4 6 4 2 9	2 1 0 0 0 1 1 1 0 0 0 1 1 1 2 1 2 1 1 1 1	1 1 2 0 3 1 3 2 2 0 2 3 1 6 6 2 2 0 0 0 2 4 1 0 1 2 7 7 7 7 7 7 7 7 7 7 7 7 7 7 7 7 7 7	4 2 2 3 2 2 2 3 0 3 1 3 3 2 1 3 5 2 8 7 4 3 1 1 1 3 4 2 1 3 3	0 0 0 0 0 0 2 0 0 0 2 0 0 0 0 0 0 0 0 0
WSH	9	2	1	3	0
WPG	3	1	2	3	4
TOT	155	27	E7	0.4	20

ZACH WERENSKI

ZAK wuh-REHN-skee

2017-18 SEASON

Α PTS +/-SH SHOTS SPCT. TOI HITS **GVA** TKA **BKSHOTS** 22:35 21 3 207 7.7 58 32

Games lost to injury: 4... Multi-point (goal) games: 7 (0)... Most Points: 3 - Feb. 13 at NY Islanders... Most Goals: 1 (16x) - Apr. 5 vs. Pittsburgh, most recent... Most Assists: 3 - Feb. 13 at NY Islanders... Most PIM: 2 (8x) - Mar. 22 vs. Florida, most recent... Most Shots: 10 - Dec. 5 vs. New Jersey... TOI: 28:12 - Nov. 28 vs. Carolina

2017-18 SEASON

- Finished fourth-T among NHL defensemen and along with Seth Jones set CBJ single season record for goals by a blueliner
- Finished second on the club in TOI/game and fourth in shots and blocked shots
- Tallied 5-6-11 and was +6 in 18 games from Mar. 1-Apr. 5
- Collected a career-high three assists on Feb. 13 at the NY Islanders
- Recorded an assist in his NHL All-Star Game debut on Jan. 28 at Amalie Arena in Tampa
- Skated in his 100th career NHL game on Nov. 22 vs. Calgary
- Recorded the game-winning goal in back-to-back games from Nov. 14-17

CAREER HIGHLIGHTS

- Led Jackets defensemen in assists (36) and points (47) and ranked seventh among NHL rookies and 13th among NHL defensemen in scoring in 2016-17
- Finished third in Calder Trophy voting in 2016-17 and earned All-Rookie Team honors after leading league rookies in plus/minus and power play assists (17) and finishing second-T in power play points (21) and third in assists
- Recorded the second-most points by a defenseman (James Wisniewski, 51; 2013-14) and third-most goals (12 - Bryan Berard, 2005-06; Seth Jones, 2016-17) in a season in franchise history
- Tallied the sixth-most points by a teenage defenseman in his rookie season in NHL history in 2016-17 (47)
- Notched 3-13-16 in 17 games with five multi-point outings from Feb. 15-Mar. 22, 2017
- Set the Blue Jackets rookie record with his 40th point of the season on Mar. 10, 2017 vs. Buffalo (Rick Nash-39, 2002-03)
- Posted his first career three-point game (1-2-3) on Feb. 19, 2017 vs. Nashville
- Named NHL Rookie of the Month for November 2016 after recording 3-7-10 in 14 games
- Had a four-game point streak to begin his NHL career (Oct. 13-22; 2-3-5) in 2016-17
- Collected an assist in NHL debut on Oct. 13, 2016 vs. Boston and became the 12th-youngest player to make NHL debut in Jackets uniform. Made his pro debut with Lake Erie (AHL), recording 1-0-1 in seven regular season games and added 5-9-14 in 17 postseason contests to help the Monsters capture the 2016 Calder Cup
- Finished second among AHL defensemen in goals (tied) and points and recorded the most assists and points by an 18-year old in a single playoff in AHL history

AMATEUR CAREER

- Registered 11-24-35 in 36 games in sophomore campaign at Michigan (Big Ten) in 2015-16
- Named AHCA First Team All-American, Big Ten Defensive Player of the Year and a First Team All-Big Ten selection after finishing second in the nation in scoring by a defenseman

- Notched 9-16-25 in 35 games as a freshman at Michigan in 2014-15, leading all Big Ten defensemen with nine goals and finished tops among U-M blueliners and second among Big Ten defensemen in points
- Skating as the youngest player in NCAA hockey, finished second among freshman Division I blueliners in scoring

INTERNATIONAL CAREER

- Captained the United States to a bronze medal at the 2016 IIHF World Junior Championships
- Named as the tournament's Best Defenseman and selected to the All-Star Team after leading blueliners in goals and points (tied) with 2-7-9 in seven contests
- Collected 1-1-2 in five games for the United States at the 2015 IIHF World Junior Championships
- Played with the United States National Development Program in the U17 and U18 teams in 2013-14
- Helped Team USA capture a gold medal at the 2014 U17 World Hockey Challenge

PERSONAL

- Nickname is "Z" ... Twitter handle is @ZachWerenski
- Most memorable hockey moment was scoring his first NHL goal on Oct. 15, 2016 vs. San Jose
- Would attend the World Cup if he could attend any sporting event in the world
- Favorite TV show is The Office and favorite movie is Austin Powers
- One word to describe him is "quiet"

CAREER TRANSACTIONS

- Signed a three-year, entry level contract with the Blue Jackets on Mar. 29, 2016
- Columbus' first round pick, eighth overall, in the 2015 NHL Draft



SINGLE SEASON HIGHS

GP: 78, 2016-17 **Goals:** 16, 2017-18 **Assists:** 36, 2016-17 **Points:** 47, 2016-17 +/-: 17, 2016-17 PIM: 16, 2017-18 PPG: 4, 2016-17 SHG: 0 **GWG**: 3, 2017-18 **Shots:** 207, 2017-18 Shot %: 7.7, 2017-18 TOI: 22:35, 2017-18 Hits: 58, 2017-18 **Blocked Shots:** 92, 2017-18 **Multi-point Games:** 12, 2016-17 **Multi-goal Games: Multi-assist Games:** 9, 2016-17

PENALTY SHOTS - 0

DATE OPPONENT GOALIE (RESULT)

HAT TRICKS - 0

DATE OPPONENT GOALIE (RESULT)

SHOOTOUTS

	G	S	S %	GDG
2017-18	0	1	0.0	0
Career	0	1	0.0	0

GAME HIGHS

1 (27x), 4/5/18 vs. PIT Goals: **Assists:** 3, 2/13/18 at NYI **Points:** 3 (2x), 2/13/18 at NYI PIM: 2 (15x), 3/22/18 vs. FLA +/-: 4, 11/4/17 at TBL **Shots:** 10, 12/5/17 vs. NJD TOI: 28:12, 11/28/17 vs. CAR Hits: 4, 2/26/18 vs. WSH **Blocked Shots:** 6, 12/2/17 at WSH **Goal Streak:** 2 (6x), 3/6-3/8/18 (2-1-3) **Assist Streak:** 3 (3x), 3/10-3/13/17 (1-3-4) 5, 3/10-3/18/17 (2-5-7) **Point Streak: GP Streak:** 78, 10/13/16-4/2/17

CAREER STATS

 Multi-goal Games:
 0

 Multi-assist Games:
 12x, 2/13/18 at NYI (0-3-3)

 Multi-point Games:
 19x, 3/8/18 vs. COL (1-1-2)

 3-point Games:
 2x, 2/13/18 at NYI (0-3-3)

 4+ point Games:
 0

 Overtime Goals:
 2x, 11/14/17 at MTL (1:09)



NHL/CBJ FIRSTS

 Game:
 10/13/16 vs. BOS

 Goal:
 10/15/16 vs. SJS

 Assist:
 10/13/16 vs. BOS

CARE	ER RECOI	RD				1	REGI	JLA	R SE	ASO	N					PL	AY	OFF	S
Year	Team	League	GP	TOI	G	Α	PTS	+/-	PIM	PP	SH	GW	S	S %	GP	G	Α	PTS	PIN
2013-14	USNTDP	USHL	35	n/a	6	13	19	n/a	17	n/a	n/a	n/a	n/a	n/a					
	USNTDP	U-17	16	n/a	2	11	13	n/a	25	n/a	n/a	n/a	n/a	n/a					
2014-15	Michigan	Big Ten	35	n/a	9	16	25	9	8	3	0	1	80	11.3					
2015-16	Michigan	Big Ten	36	n/a	11	25	36	5	20	7	0	0	100	11.0					
2015-16	Lake Erie	AHL	7	n/a	1	0	1	2	0	0	0	1	19	5.3	17	5	9	14	2
2016-17	Columbus	NHL	78	20:54	11	36	47	17	14	4	0	1	188	5.9	3	1	0	1	(
2017-18	Columbus	NHL	77	22:35	16	21	37	8	16	3	0	3	207	7.7	6	1	2	3	2
CBJ/NHL T	otals		155	21:44	27	57	84	25	30	7	0	4	395	6.8	9	2	2	4	2
AHL Totals	i		7	•••	1	0	1	2	0	0	0	1	19	5.3	17	5	9	14	2
NCAA Tota	als		71	•••	20	41	61	14	28	10	0	4	180	11.1	•••		•••	•••	
USHL Tota	ls		35		6	13	19		17								•••		



VITALY ABRAMOV

vih-TAL-ee ah-BRAHM-awf

43

CAREER HIGHLIGHTS

2017-18: Totaled 45-59-104 in 56 games between Gatineau and Victoriaville in the Quebec Major Junior Hockey League... Named to the QMJHL Second All-Star Team after finishing second in the league in goals, assists and points... Posted a league-leading +52 plus/minus... Added 9-7-16 with 21 penalty minutes in 13 playoff contests with Victoriaville and led the team to a QMJHL semifinals appearance... Had 1-0-1 in five games for Russia at the IIHF World Junior Championships... 2016-17: Recorded 46-58-104 in 66 games with the Gatineau Olympics (OMJHL)... Named QMJHL Most Valuable Player (Michel Brière Trophy) after capturing Jean Beliveau Trophy as league's leading scorer and was named to QMJHL First All-Star team... Made pro debut with 1-3-4 in four games with Cleveland (AHL)... Made AHL debut on Apr. 8 at Grand Rapids and posted first goal and assist a game later on Apr. 9 vs. Grand Rapids... **2015-16:** Notched 38-55-93 with 36 penalty minutes and a +36 plus/minus rating in 63 games with Gatineau (QMJHL)... Named QMJHL Rookie of the Year and Offensive Rookie of the Year and was selected to the OMJHL All-Rookie team

after leading league rookies in goals, assists and points... Added 7-6-13 with eight penalty minutes and was +7 in 10 postseason contests... **2014-15:** Played for Belye Medvedi Chelyabinsk of the MHL (Russia Jr.), registering 8-6-14 in 20 games... Helped Russia capture gold at U17 World Hockey Challenge with 6-3-9 in six games.

PERSONAL


Nickname is "V"... Would attend a tennis Grand Slam event if he could attend any sporting event in the world... Favorite sport is soccer and favorite athlete is Roger Federer... Favorite activity away from the rink is chess... Reality TV show he would be good at is *The Bachelor*... Talent he'd most like to have is to fly.

CAREER TRANSACTIONS

Signed a three-year, entry level contract with the Blue Jackets on Dec. 23, 2016... Columbus' third round pick, 65th overall, in the 2016 NHL Draft.



CAREI	ER RECORI	D					REGI	ULA	R SE	ASO	N					PL	AY	OFF	S
Year	Team	League	GP	TOI	G	Α	PTS	+/-	PIM	PP	SH	GW	S	S %	GP	G	Α	PTS	PIM
2014-15	Belye Medvedi	MHL	20	n/a	8	6	14	6	8	n/a	n/a	n/a	n/a	n/a	2	0	0	0	4
	Traktor Chelyb.	Russia U17	15	n/a	20	19	39	n/a	12	n/a	n/a	n/a	n/a	n/a		•••	•••		
2015-16	Gatineau	QMJHL	63	n/a	38	55	93	36	36	11	0	6	222	17.1	10	7	6	13	8
2016-17	Gatineau	QMJHL	66	n/a	46	58	104	13	76	6	1	4	245	18.8	7	1	6	7	12
	Cleveland	AHL	4	n/a	1	3	4	3	2	0	0	0	5	20.0					
2017-18	Gatineau	QMJHL	16	n/a	12	14	26	5	21	4	0	2	57	21.1					
	Victoriaville	QMJHL	40	n/a	33	45	78	47	46	8	1	7	158	20.9	13	9	7	16	21
AHL Totals	•		4	•••	1	3	4	3	2	0	0	0	5	20.0	•••	•••	•••	•••	
QMJHL Tot	tals		185	•••	129	172	301	101	179	29	2	19	682	18.9	30	17	19	36	41
MHL Total:	S		20	•••	8	6	14	6	8	•••	•••	•••	•••	•••	2	0	0	0	4



BIRTHPLACE

REPENTIGNY, QUEBEC

JEAN-FRANCOIS BERUBE

ZHAWN-fran-SWUH beh-ROO-bay

35

CAREER HIGHLIGHTS

2017-18: Appeared in 13 NHL games with Chicago and posted a 3-6-1 record with a 3.78 goals-against average and 894 save percentage... Made a career-best 42 saves (one goal allowed) on Feb. 23 vs. San Jose... Played 15 games with Rockford (AHL) and went 7-8-0 with a 2.37 GAA and .920 SV%... 2016-17: Played 14 games with NY Islanders (seven starts), going 3-2-2, .889 SV% and 3.42 GAA... 2015-16: Went 3-2-1 with a 2.71 GAA and .914 SV% in seven contests with the NY Islanders... Made his Stanley Cup Playoffs debut on May 6 vs. Tampa Bay... Made a season-high 40 saves on Feb. 2 vs.Minnesota in his first NHL win... Stopped 30 shots in his NHL debut on Oct. 10 at Chicago... Appeared in five games with Bridgeport (AHL) and went 4-1-0 with a 1.25 GAA and .960 SV%... 2014-15: Played in 52 games with Manchester (AHL) and compiled a 37-9-4 record with a 2.18 GAA and .913 SV%... Led all AHL goaltenders in wins... Named to AHL All-Star Game... Posted a 13-3 record in 17 postseason contests to lead Manchester to the 2015 Calder Cup... Made 30 or more saves five times including in three-straight games from Dec. 26-31... 2013-14: Compiled a 28-17-0 record in 48 games with Manchester (AHL), posting a 2.37 GAA and .913 SV%... Allowed seven goals in four Calder

Cup Playoff contests for a .936 SV%... 2012-13: Appeared in 24 games Ontario (ECHL) with a 15-6-2 record, 2.24 GAA and .910 SV%... Posted a 6-4 record with 2.07 GAA and .914 SV% in 10 playoff games with the club... 2011-12: Posted a 17-13-4 record in 37 games with Ontario (ECHL)... Had a 2.87 GAA and .907 save percentage... 2010-11: Played 50 games with Montreal (QMJHL) and went 32-7-8, 2.60 GAA, .902 SV% and three shutouts... 2009-10: Went 17-18-5 with a 3.03 GAA and .897 SV% in 45 contests for Montreal (QMJHL)... Made his pro debut at the end of the campaign, going 2-1-0 in three games with Manchester (AHL)... Made his AHL debut on Apr. 2 vs. Bridgeport, allowing only one goal with 23 saves in his first AHL win... 2008-09: Played in 20 games with Montreal (QMJHL) with a 6-7-2 record, 2.89 GAA and .900SV%.

PERSONAL

Nickname is "Rubes"... Twitter handle is @J_Rouby... Would be in real estate if he wasn't a hockey player... Favorite musical artist is Eric Church and favorite athlete is Tom Brady.

CAREER TRANSACTIONS

Acquired by Columbus from Chicago in exchange for Jordan Schroeder on June 27, 2018... Signed a two-year contract with Chicago on July 1, 2017... Selected by Vegas in the NHL Expansion Draft on June 21, 2017... Signed a one-year contract extension with NY Islanders on July 5, 2016... Claimed off waivers by the NY Islanders on Oct. 6, 2015... Signed a two-year contract extension with Los Angeles on July 15, 2014... Signed a three-year entry level contract with Los Angeles on May 24, 2011... Los Angeles' fourth round pick, 95th overall, in the 2009 NHL Draft.



CARE	ER RECOR	D					REGI	JLA	R SE	ASC	N					PI	AY	OFF	S
Year	Team	League	GP	w	L	ОТ	so	GA	SA	SV%	GAA	MIN	GP	W-L	so	GA	SV%	GAA	MIN
2008-09	Montreal	QMJHL	20	6	7	2	1	51	508	.900	2.89	1,060	1	0-0	0	1	.967	3.00	20
2009-10	Montreal	QMJHL	45	17	18	5	1	121	1,178	.897	3.03	2,394	7	3-4	0	18	.910	2.40	449
	Manchester	AHL	3	2	1	0	0	11	76	.855	3.67	180							
2010-11	Montreal	QMJHL	50	32	7	8	3	127	1,295	.902	2.60	2,935	10	6-4	2	29	.901	2.79	623
2011-12	Ontario	ECHL	37	17	13	4	0	100	1,074	.907	2.87	2,091	4	1-2	0	11	.878	3.20	207
2012-13	Manchester	AHL	2	0	2	0	0	7	54	.870	4.32	97							
	Ontario	ECHL	24	15	6	2	1	53	587	.910	2.24	1,419	10	6-4	1	21	.914	2.07	608
2013-14	Manchester	AHL	48	28	17	0	3	110	1,261	.913	2.37	2,790	4	1-3	1	7	.936	1.67	252
2014-15	Manchester	AHL	52	37	9	4	2	110	1,267	.913	2.18	3,025	17	13-3	0	39	.898	2.30	1,019
2015-16	NY Islanders	NHL	7	3	2	1	0	18	210	.914	2.71	399	1	0-0	0	0	1.000	0	5
	Bridgeport	AHL	5	4	1	0	1	6	151	.960	1.25	287							
2016-17	NY Islanders	NHL	14	3	2	2	0	30	271	.889	3.42	527							•••
2017-18	Chicago	NHL	13	3	6	1	0	42	398	.894	3.78	667							•••
	Rockford	AHL	15	7	8	0	2	33	411	.920	2.37	834							
NHL Total :	S		34	9	10	4	0	90	879	.898	3.39	1,593	1	0-0	0	0	1.000	0	5
AHL Totals	5		125	78	38	4	8	277	3,220	.914	2.30	7,213	21	14-6	1	46	.907	2.17	1,271
ECHL Tota	ls		61	32	19	6	1	153	1,661	.908	2.62	3,510	14	7-6	1	32	.904	2.36	815
QMJHL To	tals		115	55	32	15	5	299	2,981	.900	2.81	6,388	18	9-8	2	48	.909	2.64	1,093



PAUL BITTNER PAWL BIHT-nuhr

57

CAREER HIGHLIGHTS

2017-18: Played in 52 games with Cleveland (AHL) and posted 9-9-18 with 17 penalty minutes... Scored his first professional goal on Oct. 31 vs. Rockford... Notched a point in three-straight games from Nov. 12-18 (2-2-4)... Recorded two two-point games... 2016-17: Played in 31 games with Cleveland (AHL), collecting 0-3-3 with 10 penalty minutes... Recorded his first professional point with an assist on Dec. 2 vs. Milwaukee... 2015-16: Tallied 10-11-21 in 25 games with Portland before missing rest of WHL campaign with hip injury... Invited to Team USA camp for IIHF World Junior Championships, but did not participate due to injury... Made AHL debut with Lake Erie on Apr. 14 vs. Charlotte and skated in two games with the Monsters... 2014-15: Posted 34-37-71 with 52 penalty minutes and a +39 plus/minus rating in 66 games with Portland (WHL)... Finished third on the club in goals and plus/minus and fourth in assists and points... Added 4-8-12 in 17 playoff games... Played on same line as CBJ forward Oliver Bjorkstrand... 2013-14: Registered 22-27-49 with 27 penalty minutes and +25 in 63 games for the Winterhawks (WHL)... Also tallied 6-6-12 in 21 postseason contests in helping Portland capture WHL Championship... Posted 2-1-3 in five games with Team USA at the Ivan Hlinka Memorial Tournament... **2012-13:** Recorded 12-11-23 with 12 penalty minutes and +8 in 45 games in first season in WHL with Winterhawks.

PERSONAL

Nickname is "Bitts"... Twitter handle is @bittner_7... His most memorable hockey moment was winning the 2013 WHL championship with Portland... His first job was working on a farm... Favorite activities away from the rink are hiking and video games... Favorite musical artist is Oasis and favorite actor is Leo Dicaprio... A thing that people would be surprised to know about him is that he can play the piano.

CAREER TRANSACTIONS

Signed a three-year, entry level contract with the Blue Jackets on Aug. 20, 2015... Columbus' first second round pick, 38th overall, in the 2015 NHL Draft.



CARE	ER RECO I	RD					REGI	JLA	R SE	ASO	N					PL	AY	OFF	S
Year	Team	League	GP	TOI	G	Α	PTS	+/-	PIM	PP	SH	GW	S	S %	GP	G	Α	PTS	PIM
2011-12	Crookston	USHS	25	n/a	15	6	21	n/a	10	n/a	n/a	n/a	n/a	n/a	1	0	0	0	0
2012-13	Portland	WHL	45	n/a	12	11	23	8	12	2	0	5	n/a	n/a	19	0	0	0	0
2013-14	Portland	WHL	63	n/a	22	27	49	25	27	4	0	3	n/a	n/a	21	6	6	12	11
2014-15	Portland	WHL	66	n/a	34	37	71	39	52	8	1	4	n/a	n/a	17	4	8	12	6
2015-16	Portland	WHL	25	n/a	10	11	21	-4	21	4	0	1	n/a	n/a					
	Lake Erie	AHL	2	n/a	0	0	0	1	0	0	0	0	5	0.0					
2016-17	Cleveland	AHL	31	n/a	0	3	3	-11	10	0	0	0	32	0.0					
2017-18	Cleveland	AHL	52	n/a	9	9	18	-12	17	6	0	4	108	8.3					
AHL Totals	s		85	n/a	9	12	21	-22	27	6	0	4	145	6.2	•••	•••	•••	•••	
WHL Total	ls		199	•••	78	86	164	68	112	18	1	13	•••	•••	57	10	14	24	17
USHS Tota	ıls		25	•••	15	6	21	•••	10	•••	•••			•••	1	0	0	0	0



178

DOB

03/07/93

BIRTHPLACE

ORLAND PARK, ILLINOIS

ALEX BROADHURST AL-ehx BRAWD-hurst

25

CAREER HIGHLIGHTS

2017-18: Made his NHL debut on Apr. 3 vs. Detroit and played his second NHL game in the regular season finale on Apr. 7 at Nashville... Recorded 19-22-41 with 20 penalty minutes in 66 games with Cleveland (AHL)... Led the team in goals, finished second in assists (tied) and points... 2016-17: Posted 11-14-25 with 23 penalty minutes in 52 games with Cleveland (AHL)... Ranked seventh-T on the team in goals, assists and points... 2015-16: Recorded 10-26-36 with 14 penalty minutes in 60 contests with Lake Erie (AHL)... Finished third on the club in assists and fifth in points... Added 3-9-12 in 17 postseason contests to help the Monsters capture the Calder Cup... Finished second-T on the club (fifth-T in AHL) in playoff assists and fifth-T in points... 2014-15: Collected 6-8-14 with four penalty minutes and +2 in 29 games with Rockford (AHL)... Missed most of season with a broken arm suffered on Nov. 26 vs. lowa... 2013-14: Tallied 16-29-45 and 32 penalty minutes in 75 games with Rockford (AHL) in first professional season... Finished second on club in assists, third in points and third-T in games played... 2012-**13:** Posted 23-40-63 with 36 penalty minutes and +30 in 65 games in only OHL season with London... Finished third on the team in assists and points... Helped the Knights capture the OHL championship with 10-18-28 in 21 playoff games... 2011-12: Recorded 26-47-73 with 40 penalty min-

utes and +32 in 53 games with Green Bay (USHL)... Helped Green Bay capture Clark Cup and was named to USHL First All-Star Team... **2010-11:** Tallied 13-20-33 in 55 games in first season with Green Bay (USHL).

PERSONAL

Nickname is "Broady"... Twitter handle is @Broady181... He would attend a World Cup Final if he could attend any sporting event in the world... Favorite TV shows are Entourage and Game of Thrones... Has been playing the guitar for six years.

CAREER TRANSACTIONS

Signed a one-year, two-way NHL/AHL contract extension with Columbus on June 18, 2018... Signed a one-year, two-way NHL/AHL contract extension with the Blue Jackets on June 22, 2017... Signed a one-year NHL/AHL contract with Columbus on July 25, 2016... Acquired by Columbus from Chicago with Brandon Saad and Michael Paliotta in exchange for Artem Anisimov, Marko Dano, Corey Tropp, Jeremy Morin and a fourth round pick in the 2016 NHL Draft on June 30, 2015... Signed a three-year, entry level contract with the Blackhawks on May 31, 2013... Chicago's first seventh round pick, 199th overall, in the 2011 NHL Draft.



CARE	ER RECO	RD				ı	REGI	JLA	R SE	ASO	N					PL	AY	OFF	S
Year	Team	League	GP	TOI	G	Α	PTS	+/-	PIM	PP	SH	GW	S	S %	GP	G	Α	PTS	PIM
2010-11	Green Bay	USHL	55	n/a	13	20	33	15	22	1	1	4	82	15.9	11	3	6	9	4
2011-12	Green Bay	USHL	53	n/a	26	47	73	32	40	5	2	6	129	20.2	12	9	9	18	6
2012-13	London	OHL	65	n/a	23	40	63	30	36	4	0	9	n/a	n/a	21	10	18	28	22
2013-14	Rockford	AHL	75	n/a	16	29	45	-1	32	2	0	1	104	15.4					
2014-15	Rockford	AHL	29	n/a	6	8	14	2	4	2	0	0	44	13.6	7	0	1	1	2
2015-16	Lake Erie	AHL	60	n/a	10	26	36	-3	14	5	0	3	98	10.2	17	3	9	12	6
2016-17	Cleveland	AHL	52	n/a	11	14	25	0	23	5	0	2	74	14.9					
2017-18	Columbus	NHL	2	10:03	0	0	0	0	2	0	0	0	1	0.0					
	Cleveland	AHL	66	n/a	19	22	41	-10	20	4	1	1	133	14.3					
NHL Totals	i		2	10:03	0	0	0	0	2	0	0	0	1	0.0	•••			•••	
AHL Totals	;		282	•••	62	99	161	-12	93	18	1	7	453	13.7	24	3	10	13	8
OHL Totals	3		65	•••	23	40	63	30	36	4	0	9	•••	•••	21	10	18	28	22
USHL Tota	ls		108	•••	39	67	106	47	62	6	3	10	211	18.5	23	12	15	27	10



POSITION
DEFENSE
SHOOTS
LEFT
HEIGHT
6-5
WEIGHT
192
DOB
01/02/97
BIRTHPLACE
OREBRO, SWEDEN

GABRIEL CARLSSON

GA-bree-ehl KAHRL-suhn

53

CAREER HIGHLIGHTS

2017-18: Began the campaign with Columbus and posted 0-2-2 in 14 contests... Recorded 2-3-5 in 33 games with Cleveland (AHL)... 2016-17: Posted 2-2-4 in 40 games with Linkoping of the Swedish Hockey League before making his North American pro debut at the end of the campaign... Played in three games with Cleveland (AHL) before making his NHL debut on Apr. 8 at Philadelphia... Collected his first NHL point (assist) on Apr. 9 at Toronto... Skated in all five Blue Jackets Stanley Cup Playoffs games vs. Pittsburgh... 2015-16: Collected 1-8-9 in 45 contests as the youngest full-time player on Linkoping (SHL)... Added 2-6-8 in 11 contests with Linkoping Jr. (SuperElit)... Notched 0-3-3 in seven games with Sweden at the IIHF World Junior Championships... 2014-15: Made his SHL debut, recording 0-2-2 in seven games with Linkoping and added 0-1-1 in 10 playoff contests... Also posted 0-7-7 with 14 penalty minutes and +21 in 39 games with Linkoping Jr. and 2-3-5 in seven games with Linkoping U18 (Sweden U18)... Skated for Sweden at the Under-18 Five Nations tournament... **2013-14:** Posted 4-15-19 with 14 penalty minutes and +35 in 40 games with Linkoping U18 (Sweden U19)... Represented Sweden at the Ivan Hlinka Memorial and World Under-17 Hockey Challenge.

PERSONAL


Nickname is "Gabe"... Twitter handle is @Gabbbecarlssn... Would be an athletic trainer if he wasn't a hockey player... His Bucket List includes to go sky diving and bungee jumping... The reality TV show he would be good at is Wipe Out.

CAREER TRANSACTIONS

Signed a three-year, entry level contract with the Blue Jackets on Apr. 19, 2016... Columbus' second first-round pick, 29th overall, in the 2015 NHL Draft.



CAREE	R RECORI	D				1	REGI	JLA	R SE	ASO	N					PL	AY	OFF	S
Year	Team	League	GP	TOI	G	Α	PTS	+/-	PIM	PP	SH	GW	S	S%	GP	G	Α	PTS	PIM
2014-15	Linkoping	SHL	7	n/a	0	2	2	3	0	0	0	0	8	0.0	10	0	1	1	2
	Linkoping JR.	SuperElit	39	n/a	0	7	7	21	14	0	0	0	47	0.0	3	0	2	2	4
	Linkoping U18	Sweden U18	7	n/a	2	3	5	2	2	0	0	0							
2015-16	Linkoping	SHL	45	11:59	1	8	9	4	2	0	0	0	39	2.6	6	0	0	0	0
	Linkoping JR.	SuperElit	11	n/a	2	6	8	6	8	0	0	0	27	7.4	1	0	0	0	0
2016-17	Linkoping	SHL	40	n/a	2	2	4	8	6	0	0	1	36	5.6	6	0	0	0	0
	Cleveland	AHL	3	n/a	0	1	1	2	2	0	0	0	4	0.0					
	Columbus	NHL	2	17:07	0	1	1	-2	0	0	0	0	3	0.0	5	0	0	0	0
2017-18	Columbus	NHL	14	11:20	0	2	2	0	4	0	0	0	18	0.0					
	Cleveland	AHL	33	n/a	2	3	5	-3	14	0	0	0	30	6.7					
NHL Totals			16	12:03	0	3	3	-2	4	0	0	0	21	0.0	5	0	0	0	0
AHL Totals			36	•••	2	4	6	-1	16	0	0	0	34	5.9	•••	•••	•••	•••	
SHL Totals			92	•••	3	12	15	15	8	0	0	1	75	3.6	22	0	1	1	2
SuperElit			50	•••	2	13	15	27	22	0	0	0	74	2.7	4	0	2	2	2
Sweden U18	3		65	•••	9	23	32	41	20	0	0	0	•••	•••	5	0	0	0	4



POSITION
DEFENSE
SHOOTS
RIGHT
HEIGHT
6-0
WEIGHT
194
DOB
10/26/92
BIRTHPLACE
NIAGARA FALLS, NEW YORK

ADAM CLENDENING

A-duhm klehn-DEHN-ihng

CAREER HIGHLIGHTS

2017-18: Played in five NHL games with Arizona and registered 0-2-2... Totaled 5-30-35 in 59 AHL games split between Tucson and Rockford, finishing ninth-T among league blueliners in assists... Recorded seven multi-point games, all with Rockford, including a three-assist game on Mar. 26 at Manitoba... Led all AHL defensemen in playoff assists and points with 1-13-14 in 13 outings... 2016-17: Tallied 2-9-11 with 17 penalty minutes and a +3 plus/minus in 31 games with the NY Rangers... Scored a goal and had an assist on Jan. 7 at Columbus... 2015-16: Played in 20 NHL games with Edmonton and nine with Pittsburgh, totaling 1-6-7... Added three assists in six games with the AHL's Wilkes-Barre/Scranton Penguins... 2014-15: Collected 1-1-2 in four appearances with Chicago and 0-2-2 in 17 games with Vancouver... Scored a goal in his NHL debut with Chicago on Nov. 20 at Calgary and collected his first NHL assist a game later on Nov. 22 at Edmonton... Registered 1-12-13 in 38 games with Rockford (AHL) and 1-4-5 in 11 contests for Utica (AHL) for a total of 2-16-18 in 49 AHL games... Played in 23 playoff games with Utica and tallied 3-5-8... 2013-14: Tallied 12-47-59 with 64 penalty minutes and a +5 rating

in 74 games with Rockford (AHL)... Named to the AHL First All-Star Team... Registered 15 multi-point games, including a three-assist outing on Feb. 22 against Milwaukee... 2012-13: Played 73 games in his first AHL season with Rockford and totaled 9-37-46 with 67 penalty minutes and a +17 rating, leading all AHL defensemen in assists... Named to the AHL All-Star Game and Second All-Star Team... Posted 11 multi-point games... 2011-12: Registered 4-29-33 in 38 games at Boston University with a +11 plus/minus and 64 penalty minutes... Tied for the Hockey East lead among defensemen in points...Named to the Hockey East First All-Star Team and the New England D1 All-Stars... Collected 1-4-5 in six games for the United States at the IIHF World Junior Championships... 2010-11: Tallied 5-21-26 in 39 games in his first year at Boston University... Named to the Hockey East All-Rookie Team.

PERSONAL

Nickname is "Clendo"... Twitter handle is @clenny5... Would be a golfer if he wasn't a hockey player and his favorite athlete is Rory McIlroy... Favorite TV show is Suits and favorite movie is Wedding Crashers... One word ot describe him is "outgooing".

CAREER TRANSACTIONS

Signed a one-year, two-way NHL/AHL deal with Columbus on July 1, 2018... Acquired by Chicago from Arizona with Anthony Duclair for Richard Panik and Laurent Dauphin on Jan. 10, 2018... Signed a one-year contract with Arizona on July 1, 2017... Signed a one-year contract with the NY Rangers on July 1, 2016... Claimed off of waivers by Edmonton from Anaheim on Jan. 27, 2016... Acquired by Anaheim from Pittsburgh with David Perron in exchange for Carl Hagelin on Jan. 16, 2016... Acquired by Pittsbugh from Vancouver with Nick Bonino and a 2016 second round pick in exchange for Brandon Sutter and a 2016 third round pick on July 28, 2015... Signed a one-year contract extension with Vancouver on July 8, 2015... Acquired by Vancouver from Chicago in exchange for Gustav Forsling on Jan. 29, 2015... Signed a three-year, entry level contract with Chicago on June 1, 2012... Chicago's second round pick, 36th overall, in the 2011 NHL Draft.



CARE	ER RECOR	D					REGU	JLA	R SE	ASO	N					PL	AY	OFF	S
Year	Team	League	GP	TOI	G	Α	PTS	+/-	PIM	PP	SH	GW	S	S %	GP	G	Α	PTS	PIM
2010-11	Boston Univ.	H-EAST	39	n/a	5	21	26	8	80	1	0	1	72	6.9					
2011-12	Boston Univ.	H-EAST	38	n/a	4	29	33	11	64	2	0	1	116	3.4					
2012-13	Rockford	AHL	73	n/a	9	37	46	17	67	6	0	0	136	6.6					
2013-14	Rockford	AHL	74	n/a	12	47	59	5	64	3	1	2	213	5.6					
2014-15	Rockford	AHL	38	n/a	1	12	13	-4	20	0	0	0	89	1.1					
	Utica	AHL	11	n/a	1	4	5	5	28	0	0	0	22	4.5	23	3	5	8	26
	Chicago	NHL	4	13:10	1	1	2	1	2	1	0	0	2	50.0					
	Vancouver	NHL	17	17:27	0	2	2	1	8	0	0	0	15	0.0					
2015-16	Pittsburgh	NHL	9	13:08	0	1	1	3	10	0	0	0	11	0.0					
	W-B/Scranton	AHL	6	n/a	0	3	3	4	0	0	0	0	10	0.0					
	Edmonton	NHL	20	15:33	1	5	6	3	10	0	0	0	32	3.1					
2016-17	NY Rangers	NHL	31	15:49	2	9	11	3	17	1	0	0	38	5.3					
2017-18	Arizona	NHL	5	15:56	0	2	2	-1	2	0	0	0	4	0.0					
	Tucson	AHL	21	n/a	1	4	5	2	40	0	0	0	38	2.6					
	Rockford	AHL	38	n/a	4	26	30	2	48	2	0	0	90	4.4	13	1	13	14	8
NHL Totals	S		86	15:41	4	20	24	10	49	2	0	0	102	3.9	•••	•••	•••	•••	•••
AHL Totals	S		261	•••	28	133	161	31	267	11	1	2	598	4.7	36	4	18	22	34
NCAA Tota	als		77		9	50	59	19	144	3	0	2	188	4.8			•••		



POSITION
DEFENSE
SHOOTS
RIGHT
HEIGHT
6-5
WEIGHT

DOB 05/06/96

BIRTHPLACE BLOOMINGTON, MINNESOTA

RYAN COLLINS RIGH-uhn KAWL-ihnz



CAREER HIGHLIGHTS

2017-18: Played in 57 games with Cleveland (AHL), collecting 0-10-10 and 39 penalty minutes... Finished second among Cleveland rookie defensemen in assists and points... Recorded three assists on Mar. 16 at Texas, his first three-point game, with a career-best +4 plus/minus rating... **2016-17:** Tallied 3-6-9 and was +12 in 37 games as a junior at the University of Minnesota (Big Ten)... Set career highs in goals, points (tied), plus/minus and games played... Named to the Academic All-Big Ten Team... Made his pro debut with Cleveland (AHL), playing in five games... Made his AHL debut on Apr. 7 at Milwaukee and recorded his first point (assist) two days later on Apr. 9 vs. Grand Rapids... 2015-16: Recorded 0-4-4 in 29 contests during sophomore campaign at Minnesota... Named to the Academic All-Big Ten Team... **2014-15:** Registered 1-8-9 in 32 games as a freshman at Minnesota... Named the team's Rookie of the Year... Notched first collegiate goal on Mar. 14 vs. Penn State... Skated in five games at the IIHF World Junior Championships... 2013-14: Competed with the United States National

Development Program... Helped Team USA win gold at the IIHF World U18 Championships in Finland, recording 0-2-2 in seven matches... **2012-13:** Appeared in 38 games with the United States National Team Development Program... **2011-12:** Skated with Benilde-St. Margaret (USHS), which earned the Class AA state high school championship in the winter

PERSONAL


Nickname is "Colly"... Would be an entrepreneur if he wasn't a hockey player... His favorite activity away from the rink is dinner with his teammates... Has played the guitar since high school... Person (historical or celebrity) he would most like to have dinner with is Abraham Lincoln.

CAREER TRANSACTIONS

Signed a three-year, entry level contract with the Blue Jackets on Apr. 5, 2017... Columbus' second round pick, 47th overall, in the 2014 NHL Draft.



CARE	ER RECOI	RD					REGI	JLA	R SE	ASO	N					PL	AY	OFF	S
Year	Team	League	GP	TOI	G	Α	PTS	+/-	PIM	PP	SH	GW	S	S%	GP	G	Α	PTS	PIM
2011-12	Benilde	USHS	23	n/a	1	3	4	8	6	n/a	n/a	n/a	n/a	n/a	6	0	1	1	2
2012-13	USNTDP	USHL	38	n/a	0	4	4	-15	12	n/a	n/a	n/a	n/a	n/a					
2013-14	USNTDP	USHL	26	n/a	0	2	2	12	10	n/a	n/a	n/a	n/a	n/a					
2014-15	Minnesota	Big Ten	32	n/a	1	8	9	7	14	0	0	0	30	3.3					
2015-16	Minnesota	Big Ten	29	n/a	0	4	4	-4	35	0	0	0	22	0.0					
2016-17	Minnesota	Big Ten	37	n/a	3	6	9	12	28	0	0	0	25	12.0					
	Cleveland	AHL	5	n/a	0	1	1	4	2	0	0	0	9	0.0					
2017-18	Cleveland	AHL	57	n/a	0	10	10	-20	39	0	0	0	62	0.0					
AHL Totals	s		62		0	11	11	-16	41	0	0	0	71	0.0	•••	•••	•••	•••	
NCAA Tota	als		98		4	18	22	15	77	0	0	0	77	5.2	•••	•••	•••	•••	
USHL Tota	ıls		64	•••	0	6	6	-3	22	•••		•••		•••	•••	•••	•••	•••	•••
USHS Tota	ıls		23		1	3	4	8	6	•••	•••	•••	•••		6	0	1	1	2



POSITION
DEFENSE
SHOOTS
LEFT
HEIGHT
6-3
WEIGHT
198
DOB
09/12/89
BIRTHPLACE
HARTFORD, CONNECTICUT

TOMMY CROSS

TAW-mee KRAWS

CAREER HIGHLIGHTS

2017-18: Serving as captain of Providence (AHL) for the third-straight campaign, tallied 8-28-36 and was +30 in 73 games... Set career highs in assists, points and plus/minus, finishing fifth-T in the AHL in plus/minus... Led club defensemen in goals, assists and points... Recorded seven twopoint games, including five two-assist games... Registered 1-2-3 with 12 penalty minutes in four playoff contests... 2016-17: Collected an assist in his Stanley Cup Playoffs debut with Boston on Apr. 17, 2017 vs. Ottawa... Totaled 12-23-35 with 69 penalty minutes and a +18 plus/minus rating in 74 games with Providence (AHL)... Established career high in goals and then-career bests in assists and points... Added 2-7-9 in 16 Calder Cup Playoffs games... Recorded points in six straight games from Feb. 24-Mar. 7 (3-5-8)... 2015-16: Tallied 0-1-1 in three NHL games, including making his NHL debut with Boston on Oct. 14 at Colorado... Recorded his first NHL point, an assist, on Oct. 17 at Edmonton... Registered 3-20-23 in 64 games with Providence (AHL) with a career-high 97 penalty minutes... 2014-15: Totaled 4-18-22 in 54 games with Providence (AHL)... Appeared in four Calder Cup Playoffs contests with 1-0-1 and four penalty minutes...

2013-14: Played in 55 games with Providence (AHL) with 3-4-7 and 54 penalty minutes... Registered one assist in four playoff games... 2012-13: Tallied 1-10-11 in 42 games with Providence (AHL) and 6-13-19 in 24 games with South Carolina (ECHL)... Appeared in 12 playoff games with Providence with 0-3-3... Recorded his first AHL point, an assist, on Nov. 30 vs. Connecticut... **2011-12:** Registered 5-19-24 with a +15 rating and 66 penalty minutes in 44 games as a senior at Boston College (Hockey East)... Helped the Eagles win the NCAA Championship for the second time in his career and the Hockey East title for the third time... Made his AHL debut with Providence on Apr. 13 vs. Bridgeport and played two AHL games... 2010-11: Recorded 7-11-18 in 28 games as a junior at Boston College... 2009-10: Totaled 5-5-10 in 38 games in his sophomore campaign at Boston College... Helped the Eagles claim the 2010 NCAA Championship and the Hockey East title... 2008-09: Played in 24 games as a freshman at Boston College and recorded eight assists for 0-8-8 and 24 penalty minutes... 2007-08: Had 0-4-4 in nine games with the Ohio Junior Blue Jackets in the USHL and compiled 5-16-21 in 19 contests at Westminster Prep (USHS-Prep).



Nickname is "Tommy" or "TC"... Twitter handle is @tcross4... His most memorable hockey moment was winning an NCAA Championship at Boston College in 2010... Favorite musical artist is Zac Brown Band and favorite actress is Annabelle Wallis... Traveling to Alaska and Iceland are on his Bucket List.

CAREER TRANSACTIONS

Signed a one-year, two-way contract with Columbus on July 1, 2018... Signed a one-year, two-way NHL/AHL extension with Boston on June 14, 2017... Signed a one-year, two-way NHL/AHL extension with Boston on July 1, 2016... Signed a one-year, two-way extension with Boston on June 18, 2015... Signed a one-year, two-way NHL/AHL contract extension with Boston on July 19, 2014... Signed a two-year, entry level contract with the Bruins on April 10, 2012... Boston's second-round pick, 35th overall, in the 2007 NHL Draft.



CARE	R RECORI	D					REGI	JLA	R SE	ASO	N					PL	AY	OFF	S
Year	Team	League	GP	TOI	G	Α	PTS	+/-	PIM	PP	SH	GW	S	S%	GP	G	Α	PTS	PIM
2008-09	Boston College	H-EAST	24	n/a	0	8	8	-7	24	0	0	0	32	0.0					
2009-10	Boston College	H-EAST	38	n/a	5	5	10	3	36	2	0	0	39	12.8					
20110-11	Boston College	H-EAST	28	n/a	7	11	18	13	45	3	0	2	72	9.7					
2011-12	Boston College	H-EAST	44	n/a	5	19	24	15	66	2	0	4	104	4.8					
	Providence	AHL	2	n/a	0	0	0	1	2	0	0	0	4	0.0					
2012-13	Providence	AHL	42	n/a	1	10	11	15	23	1	0	1	53	1.9	12	0	3	3	8
	South Carolina	ECHL	24	n/a	6	13	19	-1	23	2	0	1	48	12.5					
2013-14	Providence	AHL	55	n/a	3	4	7	-9	54	0	0	0	50	6.0	4	0	1	1	4
2014-15	Providence	AHL	54	n/a	4	18	22	5	85	2	0	0	73	5.5	4	1	0	1	4
2015-16	Boston	NHL	3	13:05	0	1	1	-1	0	0	0	0	0	0.0					
	Providence	AHL	64	n/a	3	20	23	5	97	0	0	1	104	2.9	3	1	1	2	4
2016-17	Boston	NHL													1	0	1	1	0
	Providence	AHL	74	n/a	12	23	35	18	69	3	0	2	138	8.7	16	2	7	9	20
2017-18	Providence	AHL	73	n/a	8	28	36	30	83	5	0	2	167	4.8	4	1	2	3	12
NHL Totals			3	13:05	0	1	1	-1	0	0	0	0	0	0.0	1	0	1	1	0
AHL Totals			364	•••	31	103	134	65	413	11	0	6	589	5.3	43	5	14	19	48
ECHL Total	S		24	•••	6	13	19	-1	23	2	0	1	48	12.5	•••	•••	•••	•••	•••
NCAA Tota	ls		134	•••	17	43	60	24	171	7	0	6	247	6.9		•••	•••	•••	•••





ZAC DALPE ZAK DAL-pee

29

CAREER HIGHLIGHTS

2017-18: Started the campaign with the Blue Jackets and played in 12 games... Recorded 11-15-26 with 35 penalty minutes in 35 games with Cleveland (AHL)... Finished sixth in goals (tied) and points and seventh in assists... Notched a point in eight-straight games for Cleveland from Dec. 23-Jan. 19 (6-4-10)... **2016-17:** Split campaign between Minnesota and Columbus organizations... Posted 8-6-14 in 20 games with Cleveland (AHL) after being claimed off waivers by Columbus... Registered 1-2-3 in nine games with Minnesota and 2-0-2 in 12 games with Iowa (AHL)... 2015-16: Made Stanley Cup Playoffs debut in Game 1 of Western Conference Ouarterfinal on Apr. 14 at Dallas... Skated 9:39 and registered two shots, three hits and won 6-of-9 faceoffs in Wild debut on Apr. 5 vs. San Jose... Missed most of campaign with a torn labrum in his left hip (Nov. 5 - Feb. 18) and a knee injury (Feb. 24 - Mar. 30)... 2014-15: Tallied 1-2-3 in 21 games with Buffalo... Added 16-12-28 in 44 contests with Rochester (AHL), leading club in goals and ranking third in shots (135)... 2013-14: Spent majority of the season with Vancouver and recorded NHL career-highs with 4-3-7 in 55 games... Added 0-3-3 in six games with Utica (AHL)... 2012-13: Posted 1-2-3 in 10 games with Carolina... Led Charlotte (AHL) with a career-best +16 rating while finishing third in goals and fourth in points with 21-21-42 in 54 games... 2011-12: Led Charlotte (AHL) in shorthanded goals (two), ranked third in goals (18) and shots (183), fourth in power play goals (six) and fifth in points (32)... 2010-11: Made his NHL debut, recording 3-1-4 in 15 contests with Carolina... Tallied first career NHL goal, the game-winner, on Jan. 1 vs. New Jersey (Johan Hedberg)... Recorded an assist in his NHL debut in the first game of the 2010 NHL Premiere in Helsinki, Finland on Oct. 7 vs. Minnesota... Added AHL career highs with 23-34-57 in 61 games with Charlotte... Finished third in scoring among AHL rookies and named to the AHL

All-Rookie Team... Ranked second among AHL rookies in postseason scoring and third-T in goals with 6-7-13 in 16 contests as Charlotte advanced to the 2011 Eastern Conference Final... 2009-10: Ranked first in the CCHA in goals and second in points with 21-24-45 in 39 games during his sophomore season at Ohio State... Named to the 2010 All-CCHA First Team and 2010 NCAA West Second All-American Teams... 2008-09: Ranked third among CCHA rookies in goals and fifth-T in points with 13-12-25 in 37 contests at Ohio State... Ranked seventh-T among NCAA rookies in goals... Named to the 2009 CCHA All-Rookie Team and was one of three finalists for the CCHA Rookie of the Year.

PERSONAL

Nickname is "Dalps"... Plays the guitar and would be a musician if he wasn't a hockey player... Athlete he most admires is Muhammad Ali... One thing most people don't know about him is that he's a huge UFC fan.

CAREER TRANSACTIONS

Signed a two-year, two-way NHL/AHL contract extension with the Blue Jackets on June 9, 2017... Claimed off waivers by Columbus and assigned to Cleveland (AHL) on Feb. 27, 2017... Signed by the Wild to a one-year contract on June 30, 2016... Signed with Minnesota to a one-year, two-way NHL/AHL contract on July 1, 2015... Signed with Buffalo to a one-year contract on July 13, 2014... Acquired by Vancouver with Jeremy Welsh from Carolina in exchange for Kellan Tochkin and a 2014 fourth round selection (Josh Wesley) on Sept. 28, 2013... Signed by the Hurricanes to a one-year, two-way NHL/AHL contract on July 19, 2013... Signed a three-year, entry-level contract with Carolina on March 18, 2010... Carolina's second round pick, 45th overall, in the 2008 NHL Draft.

CAREE	R RECO	RD					REGI	JLA	R SE	ASO	N					PL	AY	OFF	S
Year	Team	League	GP	TOI	G	Α	PTS	+/-	PIM	PP	SH	GW	S	S %	GP	G	Α	PTS	PIM
2008-09	Ohio State	CCHA	37	n/a	13	12	25	7	25	2	0	3	108	12.0					
2009-10	Ohio State	CCHA	39	n/a	21	24	45	12	19	8	0	2	151	13.9					
	Albany	AHL	9	n/a	6	2	8	0	0	0	0	1	24	25.0	8	3	3	6	0
2010-11	Carolina	NHL	15	7:56	3	1	4	0	0	0	0	1	16	18.8					
	Charlotte	AHL	61	n/a	23	34	57	7	21	7	2	2	170	13.5	16	6	7	13	6
2011-12	Carolina	NHL	16	9:35	1	2	3	-3	4	0	0	0	20	5.0					
	Charlotte	AHL	56	n/a	18	14	32	-1	17	6	2	2	183	9.8					
2012-13	Carolina	NHL	10	12:18	1	2	3	-7	0	0	0	0	18	5.6					
	Charlotte	AHL	54	n/a	21	21	42	16	12	6	3	3	176	11.9	5	0	0	0	4
2013-14	Vancouver	NHL	55	7:08	4	3	7	-7	6	1	0	0	52	7.7					
	Utica	AHL	6	n/a	0	3	3	-6	2	0	0	0	14	0.0					
2014-15	Buffalo	NHL	21	9:17	1	2	3	-11	4	0	0	0	29	3.4					
	Rochester	AHL	44	n/a	16	12	28	-7	0	3	1	1	135	11.9					
2015-16	Minnesota	NHL	2	10:15	1	0	1	0	0	0	0	0	3	33.3	3	0	0	0	0
20.5 .0	lowa	AHL	8	n/a	3	1	4	1	24	0	0	1	26	11.5					
2016-17	Minnesota	NHL	9	8:33	1	2	3	0	9	0	0	0	8	12.5					
20.0 .,	lowa	AHL	12	n/a	2	0	2	0	0	0	0	0	40	5.0					
	Cleveland	AHL	20	n/a	8	6	14	-2	22	3	0	3	50	16.0					
2017-18	Columbus	NHL	12	7:27	0	0	0	-3	13	0	0	0	18	0.0					•••
_31, 10	Cleveland	AHL	35	n/a	11	15	26	-7	35	4	1	3	141	7.8					•••
CBJ Totals	Cicretaria	71112	12	7:27	0	0	0	-3	13	0	ò	0	18	0.0					
NHL Totals			140	8:21	12	12	24	-31	36	1	ő	1	164	7.3	 3		0		 0
AHL Totals			305		108	108	216	1	133	29	9	16	959	11.3	29	9	10	19	10
NCAA Total	s		76	•••	34	36	70	19	44	10	ó	5	259	13.1		_			
Tichini Total				•••		30								1911	•••	•••	•••	•••	



POSITION
RIGHT WING
SHOOTS
RIGHT
HEIGHT
5-11
WEIGHT
175
DOB
03/12/97
BIRTHPLACE

TYRESO, SWEDEN

JONATHAN DAVIDSSON

JAWN-ah-thuhn DAY-vihn-suhn

35

CAREER HIGHLIGHTS

2017-18: Set SHL career highs with 10-21-31 and 18 penalty minutes in 52 games with Djurgårdens IF... Added 4-4-8 in 11 playoff contests... Finished second on the team in assists, points and plus/minus (tied)... 2016-17: Posted 3-9-12 and 16 penalty minutes in 44 games with Djurgårdens IF of the SHL... Added 5-7-12 in 11 contests with the club's junior team (SuperElit)... 2015-16: Made SHL debut with Djurgårdens IF, skating in 12 games... Registered 9-28-37 in 27 games with junior team (SuperElit)... 2014-15: Notched 17-28-45 and was +24 in 39 games with Djurgårdens IF junior team (SuperElit)... Posted an assist in five games with Sweden at IIHF U18 World Championships... 2013-14: Registered a goal in 11 games with Djurgårdens IF junior team (SuperElit)... Collected 22-40-62 and 34 penalty minutes in 35 games with Djurgårdens IF J18 team (J18 Elit/J18 Allsvenskan).

PERSONAL


Nickanme is "Johny"... Twitter handle is @9jdavids... Would be a professional fisherman if he wasn't a hockey player... Favorite TV show is Storm Hunters and favorite movie is The Revenant... One word to describe him is "clever"... One thing most people don't know about him is that he got very good grades in school.

CAREER TRANSACTIONS

Signed a three-year, entry-level contract with the Blue Jackets on May 4, 2018... Columbus' sixth round pick, 170th overall, in the 2017 NHL Draft...



CAREE	R RECORE						REGI	JLA	R SE	ASO	N					PL	AY(DFF	S
Year	Team	League	GP	TOI	G	Α	PTS	+/-	PIM	PP	SH	GW	S	S%	GP	G	Α	PTS	PIM
2012-13	Djurgårdens J20	SuperElit	1	n/a	0	0	0	2	0	n/a	n/a	n/a	n/a	n/a		•••	•••	•••	
	Djurgårdens J18	J18 Elit	18	n/a	6	5	11	12	0	n/a	n/a	n/a	n/a	n/a					
	Djurgårdens J18	J18 Allsven.	17	n/a	8	15	23	12	18	n/a	n/a	n/a	n/a	n/a	4	1	3	4	4
2013-14	Djurgårdens J20	SuperElit	11	n/a	1	0	1	-4	12	n/a	n/a	n/a	n/a	n/a					
	Djurgårdens J18	J18 Elit	18	n/a	14	25	39	29	16	n/a	n/a	n/a	n/a	n/a					
	Djurgårdens J18	J18 Allsven.	17	n/a	8	15	23	12	18	n/a	n/a	n/a	n/a	n/a	4	1	3	4	4
2014-15	Djurgårdens J20	SuperElit	39	n/a	17	28	45	24	18	n/a	n/a	n/a	n/a	n/a	5	0	2	2	0
	Djurgårdens J18	J18 Elit	5	n/a	4	3	7	6	2	n/a	n/a	n/a	n/a	n/a				•••	
	Djurgårdens J18	J18 Allsven.	5	n/a	5	3	8	6	4	n/a	n/a	n/a	n/a	n/a	5	0	2	2	0
2015-16	Djurgårdens IF	SHL	12	2:43	0	0	0	-1	2	0	0	0	3	0.0				•••	
	Djurgårdens J20	SuperElit	27	n/a	9	28	37	11	34	n/a	n/a	n/a	n/a	n/a	7	4	5	9	0
	Asploven HC	Allsven.	9	n/a	0	0	0	-2	2	n/a	n/a	n/a	n/a	n/a					
2016-17	Djurgårdens IF	SHL	44	12:10	3	9	12	-6	16	0	0	2	67	4.5	2	0	0	0	0
	Djurgårdens J20	SuperElit	11	n/a	5	7	12	10	0	n/a	n/a	n/a	n/a	n/a	1	1	0	1	2
2017-18	Djurgårdens IF	SHL	52	14:24	10	21	31	18	12	1	0	3	97	10.3	11	4	4	8	6
SHL Totals			108		13	30	43	11	30	1	0	5	167	7.8	13	4	4	8	6
SuperElit To	otals		89	•••	32	63	95	43	64	•••	•••			•••	13	5	7	12	2
J18 Elit Tota	als		41	•••	24	33	57	47	18	•••	•••			•••	•••		•••	•••	
J18 Allsven	skan Totals		40	•••	17	23	40	22	26	•••	•••			•••	18	5	8	13	12



RIGHT WING SHOOTS RIGHT HEIGHT 5-10 WEIGHT 183 **DOB** 12/15/97 BIRTHPLACE **MONTREAL, QUEBEC**

MAXIME FORTIER

max-EEHM FOHR-tyay

CAREER HIGHLIGHTS

PERSONAL

Nickname is "Forts"... Twitter handle is @max9forts... Would attend a New York Yankees playoff game if he could attend any sporting event in the world... Favorite activities away from the rink are swimming and tennis... Favorite musical artist is Luke Combs and favorite actor is Gerard Butler... A European road trip is on his Bucket List.

2017-18: Recorded 32-43-75 in 61 games with Halifax in the QMJHL... Added 5-3-8 in nine playoff games... Finished second-T in the league in shorthanded goals (five) and 16th-T in points... Finished second on the club in goals, assists and plus/minus (tied) and third in points... 2016-17: Tallied career highs with 32-55-87 in 68 games with Halifax... Led team in assists and points and ranked second in goals... Finished sixth-T in the league in assists and ninth in points... 2015-16: Collected 31-46-77 in 68 contests with Halifax... Led team in goals, assists and points... 2014-15: Played in first full QMJHL season with Halifax, registering 9-21-30 in 63 outings... Added 4-3-7 in 10 playoff contests... 2013-14:

Made QMJHL debut, picking up an assist in three regular


season games with Halifax and 1-2-3 in five playoff contests.

CAREER TRANSACTIONS

Signed a three-year, entry level contract with Columbus on Nov. 5, 2017.



CARE	ER RECOR	D					REGI	JLA	R SE	ASO	N					PL	AY	OFF	S
Year	Team	League	GP	TOI	G	Α	PTS	+/-	PIM	PP	SH	GW	S	S %	GP	G	Α	PTS	PIM
2012-13	Lac StLouis	QMAAA	34	n/a	15	10	25	n/a	6	n/a	n/a	n/a	n/a	n/a	5	1	2	3	0
2013-14	Halifax	QMJHL	3	n/a	0	1	1	-3	0	0	0	0	6	0.0	5	1	2	3	2
	Lac StLouis	QMAAA	40	n/a	40	28	68	n/a	20	n/a	n/a	n/a	n/a	n/a	13	8	6	14	21
2014-15	Halifax	QMJHL	63	n/a	9	21	30	-1	28	0	0	1	150	6.0	10	4	3	7	0
2015-16	Halifax	QMJHL	68	n/a	31	46	77	-23	22	9	0	2	236	13.1			•••		
2016-17	Halifax	QMJHL	68	n/a	32	55	87	-1	20	7	6	5	250	12.8	6	4	2	6	2
2017-18	Halifax	QMJHL	61	n/a	32	43	75	23	48	6	5	4	265	12.1	9	5	3	8	0
QMJHL To	tals		263	•••	104	166	270	-5	118	22	11	12	907	11.5	30	14	10	24	4
QMAAA To	otals		74	•••	55	38	93	•••	26			•••	•••	•••	18	9	8	17	21



POSITION
CENTER/LEFT WING
SHOOTS
LEFT
HEIGHT
5-4
WEIGHT
176
DOB
7/24/87
BIRTHPLACE
OXFORD, MICHIGAN



NATHAN GERBE NAY-thuhn GUHR-bee

24

CAREER HIGHLIGHTS

2017-18: Began campaign with Geneve-Servette in Switzerland's top men's league (NLA), recording 2-5-7 and 85 penalty minutes in 19 contests before transitioning to North America... Skated in two games with the Blue Jackets, including making his club debut on Feb. 22 at Philadelphia... Added 4-14-18 in 24 contests with the AHL's Cleveland Monsters... 2016-17: Notched 11-17-28 and 22 penalty minutues in 26 games with Geneve-Servette (NLA)... 2015-16: Posted 3-4-7 in 47 outings with Carolina... 2014-15: Tallied 10-18-28 and 34 penalty minutes in 78 games with Carolina... 2013-14: Tied career highs in goals and points and set career high in games played with 16-15-31 and 36 penalty minutes in 81 contests with Carolina... 2012-13: Picked up 5-5-10 in 42 games with Buffalo... 2011-12: Notched a career high in assists with 6-19-25 and 32 penalty minutes in 62 contests with Buffalo... 2010-11: Set career highs in goals and points with 16-15-31 in 64 appearances with Buffalo... 2009-10: Split campaign between Buffalo and Portland (AHL), collecting 2-3-5 in 10 games with the Sabres and adding 11-27-38 in 44 contests with the Pirates... Tallied his first NHL goal/multi-point game with 1-1-2 on Dec. 9 vs. Washington (Jose Theodore)... Played in the AHL All-Star Game... 2008-09: Made his NHL debut, collecting 0-1-1 in 10 contests with Buffalo... Collected his first NHL assist/ point on Dec. 13 at New Jersey... Had 15:09 of ice time in his NHL debut on Dec. 6 at Tampa Bay... Added 30-26-56 and 63 penalty minutes in 57 appearances with Portland (AHL)... Captured the Red Garrett Memorial Award as the

AHL Rookie of the Year and was named to the All-Rookie Team... **2007-08:** Notched 35-33-68 in 43 contests as a junior at Boston College (Hockey East)... Led the NCAA in goals and points and was a finalist for the Hobey Baker Award as the Top Collegiate Player... Was named to the NCAA East First All-American and Hockey East First All-Star teams... Scored the game-deciding goal to lead the Ea-

gles to an NCAA championship... **2006-07:** Picked up 25-22-47 and 76 penalty minutes in 41 games in sophomore campaign at Boston College... Was named to the Hockey East Second All-Star Team after helping the Eagles win the league championship ..Collected 0-6-6 in seven games to help the USA earn bronze at the 2007 IIHF World Junior Championships... **2005-06:** Made collegiate debut, posting 11-7-18 in 39 outings at Boston College (Hockey East)... Skated in seven contests for the United States at the 2006 IIHF World Junior Championships.

PERSONAL

Nickname is "Gerbs"... Twitter handle is @NathanGerbe14... His most memorable hockey moment was his first NHL game on Dec. 6, 2008 at Tampa Bay... Favorite TV shows are Peaky Blinders and Vikings... Favorite holiday is Christmas... His first job was working in construction... He can play the quitar and ukulele.

CAREER TRANSACTIONS

Signed a two-year, two-way NHL/AHL contract extension with the Blue Jackets on Mar. 15, 2018... Signed a one-year, two-way NHL/AHL contract as a free agent with Columbus on Jan. 24, 2018... Signed with Geneve-Servette HC of the Switzerland National League A on Oct. 14, 2016... Signed a one-year contract as a free agent with the NY Rangers on Oct. 7, 2016... Signed by the Hurricanes to a two-year contract extension on June 24, 2014... Signed a one-year, two-way NHL/AHL contract with Carolina on July 26, 2013... Contract bought out by Buffalo on July 4, 2013... Re-signed by Buffalo to a three-year contract on June 29, 2011... Signed a three-year, entry level contract with the Sabres on May 6, 2008... Buffalo's fifth-round pick, 142nd overall, in the 2005 NHL Draft.

CAREE	R RECORI	D					REGI	JLA	R SE	ASO	N					PL	AY	OFF	S
Year	Team	League	GP	TOI	G	Α	PTS	+/-	PIM	PP	SH	GW	S	S%	GP	G	Α	PTS	PIM
2005-06	Boston College	Hockey East	39	n/a	11	7	18	5	75	2	1	2	n/a	n/a					
2006-07	Boston College	Hockey East	41	n//a	25	22	47	16	76	9	4	6	n/a	n/a					
2007-08	Boston College	Hockey East	43	n/a	35	33	68	22	65	9	3	4	n/a	n/a					
2008-09	Buffalo	NHL	10	13:37	0	1	1	3	4	0	0	0	24	0.0					
	Portland	AHL	57	n/a	30	26	56	2	63	13	0	4	236	12.7	5	0	0	0	4
2009-10	Buffalo	NHL	10	14:39	2	3	5	1	4	2	0	1	29	6.9	2	1	1	2	0
	Portland	AHL	44	n/a	11	27	38	-5	46	6	0	1	136	8.1	4	1	1	2	4
2010-11	Buffalo	NHL	64	13:20	16	15	31	11	34	2	0	3	171	9.4	7	2	0	2	18
2011-12	Buffalo	NHL	62	14:12	6	19	25	2	32	0	0	2	137	4.4					
2012-13	Buffalo	NHL	42	12:30	5	5	10	-3	14	0	1	0	64	7.8					
2013-14	Carolina	NHL	81	16:24	16	15	31	-6	36	3	2	1	221	7.2					
2014-15	Carolina	NHL	78	16:27	10	18	28	-14	34	2	0	2	235	4.3					
2015-16	Carolina	NHL	47	13:28	3	4	7	-15	14	0	0	0	73	4.1					
2016-17	Geneve	NLA	26	n/a	11	17	28	9	22	2	0	3	114	9.6	4	0	2	2	2
2017-18	Geneve	NLA	19	n/a	2	5	7	-11	85	1	0	0	66	3.0					
	Columbus	NHL	2	8:36	0	0	0	-1	0	0	0	0	1	0.0					
	Cleveland	AHL	24	n/a	4	14	18	-11	16	0	0	1	74	5.4					
CBJ Totals			2	8:36	0	0	0	-1	0	0	0	0	1	0.0	•••	•••	•••	•••	•••
NHL Totals			396	14:39	58	80	138	-22	172	9	3	9	955	6.1	9	3	1	4	18
AHL Totals			125		45	67	112	-14	125	19	0	6	446	10.1	9	1	1	2	8
NLA Totals			45		13	22	35	-2	107	3	0	3	180	7.2	4	0	2	2	2
NCAA Total	s		119		64	58	122	43	186	20	8	12		•••	•••	•••	•••	•••	



MATISS KIVLENIEKS

MAH-this kihv-LEH-nihx

80

CAREER HIGHLIGHTS

2017-18: Went 14-21-4 with a 3.21 GAA, .891 SV% and one shutout in 43 games in his first pro season with Cleveland (AHL)...Finished third among AHL rookies in minutes and eighth-T in wins... Collected his first pro win by stopping 20-of-21 shots in a 2-1 OT victory on Nov. 3 at Tucson... Turned aside 31-of-34 shots in a 4-1 loss in his AHL debut on Oct. 15 at Manitoba.... 2016-17: Went 36-7-6 with a 1.85 GAA, .932 SV% and five shutouts in 49 games to help Sioux City capture the Anderson Cup as the USHL's regular season champions... Was named the USHL's Player of the Year and Goaltender of the Year and to the First All-Star Team after leading the league in wins, GAA, SV%, shutouts (tied) and finishing second in minutes played (2,991)... His GAA was the second-lowest mark for a season in USHL Tier 1 history (Green Bay's Adam Huska - 1.82, 2015-16) and his SV% was the second-highest mark (Lincoln's David Reekie - .935, 2007-08)... Led the club in the playoffs to Game 5 of the Clark Cup Final, going 8-5 with a 2.08 GAA, .925 SV% and two shutouts in 13 games, leading the USHL in minutes (807) and ranking second in shutouts and third in GAA and SV%... 2015-16: Spent the campaign with the Coulee Region Chill of the North American Hockey League, post-

ing a 16-10-1 record with a 2.41 GAA, .925 SV% and two shutouts in 29 games... Finished fifth in the league in SV%... Was named the best goaltender at the 2016 IIHF Division I Group A World Junior Championships after leading Latvia to a gold medal with a tournament-best 1.71 GAA and .941 SV%... 2014-15: Went 21-12-0 with a 2.23 GAA, .930 SV% and four shutouts in 33 games with Forest Lake of the Minnesota Junior Hockey League... Made NAHL debut with Coulee Region... Was named the best goaltender at the 2015 IIHF Division I Group A World Junior Championships after leading Latvia to a bronze medal with a 1.75 GAA and .928 SV%.

PERSONAL


Nickname is "Kivi"... Twitter handle is @Matiss35... His role models growing up were his parents... Would be a goalie coach if he wasn't a hockey player... Favorite sport is snow-boarding and favorite athlete is David Beckham... Would like Johnny Depp to play him in a movie about his life.

CAREER TRANSACTIONS

Signed a three-year, entry-level contract with Columbus on May 25, 2017.



CAREE	R RECOR	D				REG	ULA	AR S	EAS	ON					PL	AY	OFF	S	
Year	Team	League	GP	W	L	ОТ	so	GA	SA	SV%	GAA	MIN	GP	W-L	SO	GΑ	SV%	GAA	MIN
2013-14	Edina	MnJHL	40	11	27	1	2	n/a	n/a	.908	3.95	2,218	2	0-2	0	n/a	.911	4.50	120
2014-15	Forest Lake	MnJHL	33	21	12	0	4	n/a	n/a	.930	2.23	1,940	4	2-2	1	n/a	.950	1.75	240
	Coulee Region	NAHL	1	0	1	0	0	n/a	n/a	.902	4.05	59							
2015-16	Coulee Region	NAHL	29	16	10	1	2	n/a	n/a	.925	2.41	1,618	4	1-3	0	n/a	.893	3.42	210
2016-17	Sioux City	USHL	49	36	7	6	5	92	1,362	.932	1.85	2,991	13	8-5	2	28	.925	2.08	807
2017-18	Cleveland	AHL	43	14	21	4	1	123	1,128	.891	3.21	2,296							
AHL Totals			43	14	21	4	1	123	1,128	.891	3.21	2,296	•••	•••		•••	•••	•••	
USHL Total	s		49	36	7	6	5	92	1,362	.932	1.85	2,991	13	8-5	2	28	.925	2.08	807
NAHL Total	ls		30	16	11	1	2	•••	•••	.924	2.47	1,677	4	1-3	0	•••	.893	3.42	210
MnJHL Tota	als		73	32	39	1	6			.917	3.15	2,409	6	2-4	1	•••	.933	2.67	360



CENTER
SHOOTS
LEFT
HEIGHT
6-3
WEIGHT
185
DOB
02/14/96
BIRTHPLACE
ST. LOUIS, MISSOURI

RYAN MACINNIS RIGH-uhn muh-KIH-nihs

46

CAREER HIGHLIGHTS

2017-18: Registered 6-8-14 and 22 penalty minutes in 59 games with Tucson (AHL)... Added 2-1-3 in nine playoff contests... Tallied two multi-point games... Recorded points in four straight games from Mar. 25-Apr. 4 (2-2-4)... 2016-17: Totaled 8-9-17 and 50 penalty minutes in 68 contests with Tucson (AHL)... Scored his first AHL goal on Oct. 28 against Stockton... Recorded his first point as a pro, an assist, on Oct. 21 at Stockton... 2015-16: Played in two games with Springfield at the end of the campaign, making his AHL debut on Apr. 16... Notched 38-43-81 and a +15 plus/minus rating in 59 contes with Kitchener (OHL)... Led the team in goals and points (tied) and ranked second-T in assists... Tallied 27 multi-point games... Had 9-3-12 over six games from Feb. 15-26... Had a 21-game point streak from Nov. 11-Jan. 24 (13-23-36)... 2014-15: Recorded 25-37-62 in 67 games with Kitchener, ranking first on the club in assists and points and tying for the team lead in goals... Notched 16 multi-point games, including two multi-goal contests... Scored a goal and added three assists on Nov. 11 against Peterborough... **2013-14:** Totaled 16-21-37 and 10 multi-point outings in 66 appearances with Kitchener... Finished third-T on the team

in points and fifth in assists... Recorded an assist in his OHL debut on Sept. 20 and scored his first OHL goal in his second OHL game on Sept. 27... **2012-13:** Registered 8-6-14 in 41 games with the USNDP (USHL).

PERSONAL


Nickname is "Maccer"... Twitter handle is @ryanmacinnis?... His dad is Hockey Hall of Fame defenseman Al MacInnis... Would attend The Masters if he could attend any sporting event in the world... Would be a golfer if he wasn't a hockey player and his favorite athlete is Tiger Woods... Would have Ryan Reynolds play him in a movie about his life... One word to describe him is "calm"... Favorite holiday is Christmas.

CAREER TRANSACTIONS

Acquired by Columbus from Arizona in exchange for D Jacob Graves and a conditional sixth round pick in the 2019 NHL Draft on July 18, 2018... Signed a three-year, entry level contract with the Coyotes on Apr. 10, 2015... Phoenix's second round pick, 43rd overall in the 2014 NHL Draft.



CARE	ER RECOF	RD					REGI	JLA	R SE	ASO	N					PL	AY	OFF	S
Year	Team	League	GP	TOI	G	Α	PTS	+/-	PIM	PP	SH	GW	S	S %	GP	G	Α	PTS	PIM
2012-13	USNTDP	USHL	41	n/a	8	6	14	-13	6	n/a	n/a	n/a	n/a	n/a					
2013-14	Kitchener	OHL	66	n/a	16	21	37	-28	18	6	0	1	n/a	n/a					
2014-15	Kitchener	OHL	67	n/a	25	37	62	-8	28	8	3	1	n/a	n/a	6	3	5	8	6
2015-16	Kitchener	OHL	59	n/a	38	43	81	15	49	16	0	9	n/a	n/a	9	5	8	13	8
	Springfield	AHL	2	n/a	0	0	0	-1	0	0	0	0	0	0.0					
2016-17	Tucson	AHL	68	n/a	8	9	17	-21	50	1	0	1	76	10.5					
2017-18	Tucson	AHL	59	n/a	6	8	14	3	22	1	0	1	88	6.8	9	2	1	3	2
AHL Totals	;		129	n/a	14	17	31	-19	72	2	0	2	164	8.5	9	2	1	3	2
OHL Totals	3		192	n/a	79	101	180	-21	95	30	3	11	•••	•••	15	8	13	21	14
USHL Tota	ls		41	n/a	8	6	14	-13	6	•••	•••	•••	•••	•••	•••	•••	•••	•••	•••



POSITION
LEFT WING
SHOOTS
LEFT
HEIGHT
6-2
WEIGHT
201
DOB
06/14/95
BIRTHPLACE
BELLMAWR, NEW JERSEY

ERIC ROBINSON AIR-ihk RAW-bihn-suhn

50

CAREER HIGHLIGHTS

2017-18: Made his NHL debut at the end of the campaign, appearing in the Jackets' regular season finale on Apr. 7 at Nashville... Tallied 17-14-31 with a +4 plus/minus and 44 penalty minutes in his senior season at Princeton (ECAC)... Setting collegiate career highs, ranked third-T on the team in goals and sixth in points... Serving as team captain, helped the Tigers capture the ECAC tournament championship... Recorded nine multi-point games, including fourstraight outings from Mar. 3-16 (4-4-8)... Totaled 10-8-18 in 15 games from Jan. 13-Mar. 16... Scored two goals and registered an assist on Nov. 11 at Rensselaer... . 2016-17: Played in 34 games as a junior at Princeton and registered 13-8-21... Led the team in shots (148) and ranked second-T in goals and sixth in points... Scored two goals, including the game-winner, on Feb. 3 at Yale... 2015-16: Tallied 7-4-11 in 31 games as a sophomore at Princeton... Scored two goals vs. Penn State on Dec. 11... 2014-15: Collected 2-2-4

in 27 contests in his freshman campaign at Princeton... Scored in his collegiate debut on Oct. 31 vs. Yale... **2013-14:** Registered 8-16-24 in 50 games with Dubuque (USHL) and appeared in three playoff games... Won the bronze medal with the team at the Junior Club World Cup.

PERSONAL


Nickname is "Robby"... Twitter handle is @e_robinson19... His brother, Buddy, is a forward in the Calgary Flames organization... Would attend the Super Bowl if he could attend any sporting event in the world... One word to describe him is "passionate"... Traveling in Europe is on his Bucket List.

CAREER TRANSACTIONS

Signed a two-year, entry level contract with the Blue Jackets on Mar. 26, 2018.



CARE	ER RECO I	RD					REGI	JLA	R SE	ASO	N					PL	AY	OFF	S
Year	Team	League	GP	TOI	G	Α	PTS	+/-	PIM	PP	SH	GW	S	S %	GP	G	Α	PTS	PIM
2013-14	Dubuque	USHL	50	n/a	8	16	24	-1	24	1	0	0	102	7.8	3	0	0	0	0
2014-15	Princeton	ECAC	27	n/a	2	2	4	-17	8	0	0	0	52	3.8		•••			
2015-16	Princeton	ECAC	31	n/a	7	4	11	-13	10	0	0	1	87	8.0		•••			
2016-17	Princeton	ECAC	34	n/a	13	8	21	-3	12	3	0	2	148	8.8		•••			
2017-18	Princeton	ECAC	36	n/a	17	14	31	4	44	1	1	2	130	13.1		•••			
	Columbus	NHL	1	11:21	0	0	0	1	0	0	0	0	2	0.0		•••			
NHL Totals	5		1	11:21	0	0	0	1	0	0	0	0	2	0.0	•••	•••	•••	•••	•••
NCAA Tota	als		128	•••	39	28	67	-29	74	4	1	5	417	9.4	•••	•••	•••	•••	•••
USHL Tota	ls		50	,,,	8	16	24	-1	24	1	0	0	102	7.8	3	0	0	0	0



POSITION
CENTER
SHOOTS
LEFT
HEIGHT
6-1
WEIGHT
198
BORN
08/13/95
BIRTHPLACE
BURLINGTON, ONTARIO

JUSTIN SCOTT JUHS-tihn SKAWT

67

CAREER HIGHLIGHTS

2017-18: Collected 6-12-18 in 73 games with Cleveland (AHL)... Finished second on the team with 73 penalty minutes...Recorded 1-7-8 in the final 12 games of the season with two-point outings on Mar. 28 at Stockton (0-2-2) and Apr. 3 at lowa (1-1-2)... 2016-17: Made pro debut, recording 13-10-23 and 55 penalty minutes in 58 contests with Cleveland... Led club rookies in goals and points (tied) and ranked second in assists... Finished fourth on the team in goals... Notched his first AHL goal on Oct. 28 vs. San Antonio... Made his pro debut on Oct. 14 vs. Rockford and tallied his first AHL point with assist a day later vs. Rockford... **2015-16:** Notched 28-37-65, 60 penalty minutes and was +32 in 67 games with Barrie (OHL)... Serving as alternate captain, set career highs in assists, points, penalty minutes and plus/minus... Led club in games played and finished fourth in goals and plus/minus (tied) and fifth in assists and points... Ranked second in the OHL in the playoffs in goals and eighth in points with 17-3-20 in 15 contests... 2014-15:

Posted career high in games played and goals with 30-23-53 in 68 contests for Barrie... Added 1-6-7 in nine postseason games... **2013-14:** Collected 7-13-20 in 61 regular season games and 2-1-3 in 11 postseason contests with Barrie... **2012-13:** Made OHL debut, registering 4-5-9 and 24 penalty minutes in 55 games with Barrie.

PERSONAL

Nickname is "Scotter"... Twitter handle is @JustinScott95... His most memorable hockey moment was signing his first NHL contract... Would be a baseball player or firefighter if he wasn't a hockey player... One thing on his Bucket List is to visit every MLB stadium.

CAREER TRANSACTIONS

Signed a three-year, entry level contract with the Blue Jackets on Apr. 15, 2016.



CARE	ER RECO I	RD					REGI	JLA	R SE	ASO	N					PL	AY	OFF	S
Year	Team	League	GP	TOI	G	Α	PTS	+/-	PIM	PP	SH	GW	S	S%	GP	G	Α	PTS	PIM
2012-13	Barrie	OHL	55	n/a	4	5	9	-1	24	0	0	1	n/a	n/a	7	0	0	0	0
2013-14	Barrie	OHL	61	n/a	7	13	20	8	29	0	0	1	n/a	n/a	11	2	1	3	4
2014-15	Barrie	OHL	68	n/a	30	23	53	26	39	2	2	5	n/a	n/a	9	1	6	7	10
2015-16	Barrie	OHL	67	n/a	28	37	65	32	60	4	4	5	n/a	n/a	15	17	3	20	8
2016-17	Cleveland	AHL	58	n/a	13	10	23	0	55	1	0	1	110	11.8					
2017-18	Cleveland	AHL	73	n/a	6	12	18	-9	73	0	1	1	112	5.4					
AHL Totals	:		131	•••	19	22	41	-9	128	1	1	2	222	8.6	•••	•••	•••		
OHL Totals	i		251	•••	69	78	147	65	152	6	6	12	•••	•••	42	20	10	30	22



RIGHT HEIGHT WEIGHT

01/22/97 **BIRTHPLACE NEW ALBANY, OHIO**

199

DOB

KOLE SHERWOOD

KOHL SHUHR-wud

CAREER HIGHLIGHTS

2017-18: Recorded 30-30-60 with 56 penalty minutes in 57 games with Kitchener (OHL)... Led the team in game-winning goals (seven) and finished second in goals and third in assists, points and penalty minutes... Posted 16 multi-point games, including three four-point outings...Added 14-12-26 and 30 penalty minutes in 19 postseason contests as Kitchener reached the OHL semifinals... Tied for the league lead in penalty minutes during the postseason and ranked third in goals and sixth in points... 2016-17: Notched 33-52-85 in 60 OHL games with the Flint Firebirds before making his pro debut with Cleveland (AHL) at the end of the campaign... Made AHL debut on Apr. 2 at Iowa... Finished ninth-T in OHL in scoring and led the Firebirds in assists, while ranking second in points and third in goals... Posted 27 multi-point contests with Flint, including 5-2-7 on Jan. 10 at Saginaw, which was one goal shy of tying the OHL single-game mark... 2015-16: Made OHL debut, registering 12-22-34 in 63 regular season games with London... Skated in seven postseason games, helping Knights capture OHL championship... Club also captured the CHL Memorial Cup title... Tallied a goal and an assist in his OHL debut on Sept.

25 vs. Hamilton... 2014-15: Skated for Ohio AAA Blue Jackets U18 team (T1EHL U18), recording 22-26-48 and 29 penalty minutes in 31 games... Led T1EHL U18 in goals... Added 1-1-2 in three games with Youngstown (USHL)... 2013-14: Notched 24-18-42 and 17 penalty minutes in 34 games with Ohio AAA Blue Jackets U16 team (T1EHL U16)... 2012-13: Tallied 13-11-24 and 19 penalty minutes in 40 games with Ohio AAA Blue Jackets U16 team (T1EHL U16).

PERSONAL


Nickname is "Sherzy" or "Woody"... Twitter handle is @92ksherwood... His most memorable hockey moment was winning the 2016 Memorial Cup... Favorite musical artist is Drake and favorite actor is Jason Statham... One thing most people don't know about him is that he has a lot of food allergies.

CAREER TRANSACTIONS

Signed a three-year, entry level contract with the Blue Jackets on July 7, 2015.



CARE	ER RECOR	D					REGI	JLA	R SE	ASO	N					PL	AYO	OFF	S
Year	Team	League	GP	TOI	G	Α	PTS	+/-	PIM	PP	SH	GW	S	S %	GP	G	Α	PTS	PIM
2012-13	AAA Blue Jacke	ts T1EHL U16	40	n/a	13	11	24	n/a	19	4	0	3	n/a	n/a	4	1	3	4	2
2013-14	AAA Blue Jacke	ts T1EHL U16	34	n/a	24	18	42	n/a	17	9	0	3	n/a	n/a					
2014-15	AAA Blue Jacke	ts T1EHL U18	31	n/a	22	26	48	n/a	29	2	2	3	n/a	n/a	4	1	3	4	16
	Youngstown	USHL	3	n/a	1	1	2	2	0	0	0	0	3	33.3					
2015-16	London	OHL	63	n/a	12	22	34	9	53	2	0	0	143	8.4	7	0	0	0	0
2016-17	Flint	OHL	60	n/a	33	52	85	13	60	5	0	6	292	11.3	5	4	1	5	10
	Cleveland	AHL	2	n/a	0	0	0	0	2	0	0	0	3	0.0					
2017-18	Kitchener	OHL	57	n/a	30	30	60	11	56	6	0	7	216	13.9	19	14	12	26	30
AHL Totals			2	•••	0	0	0	0	2	0	0	0	3	0.0	•••	•••	•••		
OHL Totals	;		180	•••	75	104	179	33	169	13	0	13	651	11.5	31	18	13	31	40
USHL Total	ls		3	•••	1	1	2	2	0	0	0	0	3	33.3	•••	•••	•••	•••	•••
T1EHL U18	Totals		31	•••	22	26	48	•••	29	2	2	3	•••	•••	4	1	3	4	16
T1EHL U16	Totals		74	•••	37	29	66	•••	36	13	0	6	•••	•••	4	1	3	4	2



DEFENSE
SHOOTS
RIGHT
HEIGHT
6-2
WEIGHT
207
BORN
02/27/96
BIRTHPLACE
TOLEDO, OHIO

BLAKE SIEBENALER

BLAYK SEE-beh-nay-luhr

44

CAREER HIGHLIGHTS

2017-18: Recorded 3-3-6 with two penalty minutes in 23 games with Cleveland (AHL)... Had points in back-to-back games from Dec. 20-22 (1-1-2)... 2016-17: Tallied 3-3-6 with 10 penalty minutes in his first pro campaign with Cleveland (AHL)... Led club rookie defensemen in goals, assists, points and games played... Scored his first AHL goal on Dec. 3 vs. Milwaukee... Recorded his first two pro assists on Oct. 25 at Iowa... Made his AHL debut on Oct. 14 vs. Rockford... 2015-16: Collected 7-22-29 with 15 penalty minutes and was +4 in 65 games with Niagara (OHL)... Finished second among club defensemen in goals, assists and points... Added 1-5-6 in 17 playoff games to help IceDogs reach OHL Championship finals... 2014-15: Recorded 12-25-37 with 30 penalty minutes and a +7 plus/minus rating in 66 games with Niagara... Finished second among club defensemen in goals, assists and points and third-T in plus/minus rating... Had 0-1-1 and eight penalty minutes in 11 playoff games...

2013-14: Notched 6-24-30 with 24 penalty minutes in first season with Niagara... **2012-13:** Posted 9-9-18 in 39 games with Belle Tire U16 (T1EHL U16) and added 1-2-3 in 11 games with the Indiana Ice (USHL).

PERSONAL

Nickname is "Seebz"... Instagram handle is @blake.siebenaler... Would attend the Little League World Series if he could attend one sporting event in the world... Favorite activity away from the rink is yoga... Person he'd most like to have dinner with Jennifer Aniston... Favorite holiday is Halloween.

CAREER TRANSACTIONS

Signed a three-year, entry level contract with the Blue Jackets on June 1, 2015... Columbus' second third round selection, 77th overall, in the 2014 NHL Draft.



CARE	ER RECO I	RD					REGI	JLA	R SE	ASO	N					PL	AY	OFF	S
Year	Team	League	GP	TOI	G	Α	PTS	+/-	PIM	PP	SH	GW	S	S %	GP	G	Α	PTS	PIN
2011-12	Cleveland	T1EHL U16	40	n/a	5	7	12	n/a	6										
2012-13	Belle Tire	T1EHL U16	39	n/a	9	9	18	n/a	22						11	4	3	7	
	Indiana	USHL	11	n/a	1	2	3	-11	8	1	0	0	13	7.7					
2013-14	Niagara	OHL	68	n/a	6	24	30	-16	24	3	0	0	n/a	n/a	7	1	3	4	
2014-15	Niagara	OHL	66	n/a	12	25	37	7	30	5	0	1	n/a	n/a	11	0	1	1	
2015-16	Niagara	OHL	65	n/a	7	22	29	4	15	1	0	3	n/a	n/a	17	1	5	6	
2016-17	Cleveland	AHL	43	n/a	3	3	6	-14	10	0	0	1	62	4.8					
2017-18	Cleveland	AHL	23	n/a	3	3	6	-6	2	0	0	0	25	12.0					
AHL Totals	3		66	•••	6	6	12	-20	12	0	0	1	87	6.9	•••	•••	•••	•••	
OHL Total :	5		199	•••	25	71	96	-5	69	9	0	4	•••	•••	35	2	9	11	1
USHL Tota	ls		11	•••	1	2	3	-11	8	1	0	0	13	7.7	•••	•••	•••	•••	



EDMONTON, ALBERTA

DILLON SIMPSON

DIH-luhn SIHMP-suhn

CAREER HIGHLIGHTS

2017-18: Tallied 4-14-18 and 18 penalty minutes in 61 games for Bakersfield (AHL)... Tied for the team lead among blueliners in points and finished second in goals and assists... Recorded three multi-point games, including two goals on Mar. 17 at San Diego... 2016-17: Played in three NHL games with Edmonton, including making his NHL debut on Dec. 8 at Philadelphia... Added 3-8-11 with 26 penalty minutes and a +8 plus/minus rating in 53 contests with Bakersfield... **2015-16:** Totaled 4-16-20, 20 penalty minutes and was +8 in 57 games with Bakersfield... Tied for the club lead in plus/ minus... Set AHL career highs and finished third-T among club blueliners in goals and fourth in assists... Recorded four multi-point games... 2014-15: Recorded 3-14-17 in 71 games for Oklahoma City... Led all club rookies in games played and was third among team rookies in assists and fourth in points... Notched his first AHL goal on Oct. 25 at Texas... Made his pro debut on Oct. 11 at San Antonio... 2013-14: Recorded 7-16-23 in 42 games with the University of North Dakota (NCHC) in his senior season... Was the 10th youngest captain in program history... Named to the NCHC First All-Star Team after leading team defensemen in goals... Led the NCAA with 109 blocked shots and finished second among college blueliners in power play tallies (six)...


2012-13: Posted 5-19-24 in 42 games in his junior season at North Dakota (WCHA)... Led UND defensemen in scoring and ranked sixth among WCHA blueliners in assists... 2011-12: Tallied 2-16-18 in 42 games for North Dakota as a junior... Was named a WCHA Scholar Athlete... Recorded 0-11-11 in 12 games from Nov. 5-Jan. 7... 2010-11: Collected 2-8-10 in 30 contests as a freshman with North Dakota... Tallied his first collegiate point with a goal on Oct. 29 vs. Denver.

PERSONAL


Nickname is "Simmer"... Twitter handle is @simmer18... His dad, Craig, was a 10-year NHL veteran... Would be in the finance industry if he wasn't a hockey player... One word to describe him is "reliable".... A reality TV show he would be good at is The Amzaing Race.

CAREER TRANSACTIONS

Signed a two-year, two-way NHL/AHL contract with Columbus on July 1, 2018... Signed a one-year extension with Edmonton on July 16, 2017... Signed a three-year entry level deal with Edmonton on April 22, 2017... Edmonton's fourthround pick, 92nd overall, in the 2011 NHL Draft.



CAREI	ER RECORI	D					REGI	JLA	R SE	ASO	N					PL	AYO	OFF	S
Year	Team	League	GP	TOI	G	Α	PTS	+/-	PIM	PP	SH	GW	S	S %	GP	G	Α	PTS	PIM
2010-11	North Dakota	WCHA	30	n/a	2	8	10	10	8	1	0	0	n/a	n/a					
2011-12	North Dakota	WCHA	42	n/a	2	16	18	9	8	1	0	1	n/a	n/a				•••	
2012-13	North Dakota	WCHA	42	n/a	5	19	24	4	12	3	0	1	n/a	n/a				•••	
2013-14	North Dakota	NCHC	42	n/a	7	16	23	-1	20	6	0	2	n/a	n/a				•••	
2014-15	Oklahoma City	AHL	71	n/a	3	14	17	4	14	0	0	0	59	5.1	10	0	0	0	0
2015-16	Bakersfield	AHL	57	n/a	4	16	20	8	20	0	0	0	59	6.8					
2016-17	Edmonton	NHL	3	10:53	0	0	0	0	2	0	0	0	2	0.0					
	Bakersfield	AHL	53	n/a	3	8	11	8	26	0	0	1	58	5.2					
2017-18	Bakersfield	AHL	61	n/a	4	14	18	-5	18	0	0	1	85	4.7					
NHL Totals	•		3	10:53	0	0	0	0	2	0	0	0	2	0.0	•••	•••	•••	•••	
AHL Totals			242		14	52	66	15	78	0	0	2	261	5.4	10	0	0	0	2
WCHA/NCI	HC Totals		156		16	59	75	22	48	11	0	4	•••	•••	•••	•••	•••	•••	



DEFENSE
SHOOTS
LEFT
HEIGHT
6-6
WEIGHT
222
DOB
07/04/94
BIRTHPLACE
MARBLEHEAD, MASSACHUSETTS

DOYLE SOMERBY

DOIL SUH-muhr-bee

CAREER HIGHLIGHTS

2017-18: Recorded 1-7-8 in 38 games with Cleveland (AHL)... Finished third among club rookie defensemen in assists and points... Scored his first professional goal on Apr. 14 at Grand Rapids... Tallied his first AHL point with an assist on Nov. 12 at Iowa... Made his pro debut on Oct. 22 vs. San Jose... **2016-17:** Recorded 1-2-3 and was a career-high +11 in 39 games in senior season at Boston University (Hockey East)... Served as team captain... 2015-16: Set collegiate career highs with 5-8-13 in 39 games as a junior at Boston University... Ranked second in the league with 77 blocked shots... 2014-15: Played in 39 games for BU in sophomore campaign, registering 1-6-7... Ranked second on the team in blocked shots (51) and penalty minutes (45)... Scored the game-winning goal in the NCAA national semifinal win on Apr. 9 vs. North Dakota... 2013-14: Collected 1-3-4 in 34 games as a freshman at BU... Led all freshmen skaters with 53 blocked shots... Registered first collegiate point (assist)

on Oct. 26 vs. Michigan State... **2012-13:** Serving as team captain, tallied 4-8-12 in 30 games at Kimball Union Academy (USHS)... Added 2-0-2 in 10 games with the Muskegon Lumberjacks in the USHL.

PERSONAL

Nickname is "Summy"... Twitter handle is @dsum27... Would be a TV broadcaster if he wasn't a hockey player... Favorite movies are The Town and Lord of the Rings... Would trade places with Christiano Rinaldo for a day... The reality TV show he would be good at is Wipeout.

CAREER TRANSACTIONS

Signed a two-year, entry level contract with the Blue Jackets on Aug. 21, 2017... NY Islanders' fifth-round pick, 125th overall, in the 2012 NHL Draft.



CARE	ER RECOR	D					REGI	JLA	R SE	ASO	N					PL	AY	OFF	S
Year	Team	League	GP	TOI	G	Α	PTS	+/-	PIM	PP	SH	GW	S	S%	GP	G	Α	PTS	PΙΛ
2010-11	Kimball Union	USHS	33	n/a	2	5	7	n/a	n/a	n/a	n/a	n/a	n/a	n/a					
2011-12	Kimball Union	USHS	31	n/a	1	13	14	n/a	n/a	n/a	n/a	n/a	n/a	n/a					
2012-13	Kimball Union	USHS	30	n/a	4	8	12	n/a	n/a	n/a	n/a	n/a	n/a	n/a					
	Muskegon	USHL	10	n/a	2	0	2	0	6	0	0	0	9	22.2					
2013-14	Boston Univ.	H-East	34	n/a	1	3	4	-12	49	0	0	1	33	3.0					
2014-15	Boston Univ.	H-East	39	n/a	1	6	7	8	45	0	0	1	37	2.7	•••				
2015-16	Boston Univ.	H-East	39	n/a	5	8	13	4	28	1	0	3	45	11.1					
2016-17	Boston Univ.	H-East	39	n/a	1	2	3	11	34	0	0	0	30	3.3					
2017-18	Cleveland	AHL	38	n/a	1	7	8	-19	33	0	0	0	31	3.2					
AHL Totals	S		38	•••	1	7	8	-19	33	0	0	0	31	3.2	•••	•••	•••	•••	
NCAA Tota	als		151	•••	8	19	27	11	156	1	0	5	145	5.5	•••	•••	•••	•••	
JSHL Tota	ls		10	•••	2	0	2	0	6	0	0	0	9	22.2	•••	•••	•••	•••	
USHS Tota	ls		94		7	36	43					•••			•••	•••			



POSITION
CENTER
SHOOTS
RIGHT
HEIGHT
6-4
WEIGHT
210
DOB
09/20/96
BIRTHPLACE
STOCKHOLM, SWEDEN

KEVIN STENLUND

KEH-vihn STEHN-luhnd

69

CAREER HIGHLIGHTS

2017-18: Registered 7-15-22 in 43 contests with HV71 in the Swedish Hockey League... Set career highs in assists and points, finished second on the club in game-winning goals (four), third in penalty minutes (28), fourth-T in assists and fifth-T in points... Made North American pro debut at end of the campaign, collecting 0-2-2 in seven AHL appearances with Cleveland... Picked up his first AHL assist on Mar. 24... Made his AHL debut on Mar. 20 vs. Chicago... 2016-17: Recorded 13-7-20 in 48 games with HV71 (SHL)... Set career highs in goals, plus/minus (+9) and games played and finished fifth on club in goals... Added 4-6-10 in 16 playoff games to help team capture SHL championship... 2015-16: Posted 1-1-2 and 20 penalty minutes in 43 games with HV71 (SHL)... Added 5-19-24, 31 penalty minutes and was +11 in 17 games with HV71 Jr (SuperElit)... 2014-15: Registered 14-22-36 and 16 penalty minutes in 36 games for HV71 Jr, serving as team captain... Tied for team lead in assists and finished second in points and third-T in goals... Also collected 1-0-1 with two penalty minutes in 17 games with HV71 in SHL debut... **2013-14:** Tallied 4-5-9 and 16 penalty minutes in 29 games with HV71 Jr.

PERSONAL


Twitter handle is @StenlundKevin... Would be a soccer player if he wasn't a hockey player... Would have his favorite actor, Leonardo Dicaprio, play him in a movie about his life... Favorite holiday is Christmas... Favorite athlete is Zlatan Ibrahimović.

CAREER TRANSACTIONS

Signed a three-year entry level contract with the Blue Jackets on May 23, 2017... Columbus' second second round selection, 58th overall, in the 2015 NHL Draft.



CAREE	R RECORI	D					REGI	JLA	R SE	ASO	N					PL	AYC)FF	S
Year	Team	League	GP	TOI	G	Α	PTS	+/-	PIM	PP	SH	GW	S	S %	GP	G	Α	PTS	PIM
2011-12	Botkyrka U20	J20 Elit	2	n/a	0	0	0	n/a	0	n/a	n/a	n/a	n/a	n/a	5	3	0	3	4
	Botkyrka U18	Sweden-U18	16	n/a	24	15	39	n/a	44	n/a	n/a	n/a	n/a	n/a	5	4	4	8	20
2012-13	HV71 U18	Sweden-U18	5	n/a	1	2	3	-2	0	n/a	n/a	n/a	n/a	n/a					
2013-14	HV71 U18	Sweden-U18	9	n/a	8	3	11	n/a	4	n/a	n/a	n/a	n/a	n/a					
	HV71 U20	SuperElit	29	n/a	4	5	9	6	16	n/a	n/a	n/a	n/a	n/a	7	1	1	2	0
2014-15	HV71	SHL	17	n/a	1	0	1	-3	2	0	0	0	7	14.3					
	HV71 U20	SuperElit	36	n/a	14	22	36	4	16	n/a	n/a	n/a	n/a	n/a	6	1	3	4	4
2015-16	HV71	SHL	43	n/a	1	1	2	-6	20	0	0	0	26	3.8	6	1	0	1	2
	HC Vita Hasten	Allsvenskan	1	n/a	0	0	0	-1	0	n/a	n/a	n/a	n/a	n/a					
	HV71 Jr	SuperElit	17	n/a	5	19	24	11	31	n/a	n/a	n/a	n/a	n/a					
2016-17	HV71	SHL	48	n/a	13	7	20	9	16	2	0	2	75	17.3	16	4	6	10	6
	Vasterviks IK	Allsvenskan	2	n/a	1	3	4	2	2	n/a	n/a	n/a	n/a	n/a			•••	•••	
	HV71 J20	SuperElit	3	n/a	2	1	3	-4	12	n/a	n/a	n/a	n/a	n/a				•••	
2017-18	HV71	SHL	43	n/a	7	15	22	4	28	1	0	4	78	9.0	2	0	1	1	2
	Cleveland	AHL	7	n/a	0	2	2	-1	4	0	0	0	6	0.0				•••	
AHL Totals			7	•••	0	2	2	-1	4	0	0	0	6	0.0	•••	•••	•••	•••	•••
SHL Totals			151	•••	22	23	45	4	66	3	0	6	186	11.8	24	5	7	12	10
Allsvenskar		•••	1	3	4	1	2	•••	•••	•••	•••	•••	•••	•••	•••	•••	•••		
SuperElit To		•••	25	47	72	17	75	•••	•••	•••	•••	•••	13	2	4	6	4		
Sweden-U1	8 Totals		30	•••	33	20	53	•••	48	•••	•••	•••	•••	•••	5	4	4	8	20



POSITION
CENTER
SHOOTS
LEFT
HEIGHT
6-2
WEIGHT
212
DOB
06/27/97
BIRTHPLACE
ZUG, SWITZERLAND

CALVIN THURKAUF KAL-vihn TUHR-KAWF

48

CAREER HIGHLIGHTS

2017-18: Totaled 11-13-24 and 40 penalty minutes in 75 games with Cleveland (AHL)... Led team in games played and finished second among club rookies in goals, assists (tied) and points... Finished the season with 5-5-10 in the final 11 games... Made his AHL debut on Oct. 7 vs. Rockford and scored first goal a game later on Oct. 13 at Manitoba... **2016-17:** Recorded 33-37-70 in 60 regular season games with the Kelowna Rockets (WHL)... Led the club in goals and ranked second in points and fourth in assists... Added 8-13-21 in 17 postseason games to lead Rockets to WHL final vs. Seattle... Finished eighth-T in the WHL in postseason goals and assists and ranked 13th-T in points... Notched 2-2-4 in four games while serving as captain for Switzerland at the IIHF World Junior Championships... 2015-16: Tallied 18-27-45 with 54 penalty minutes and was +19 in 61 games with Kelowna... Led club rookies in goals and points and ranked second-T in assists... Added 2-6-8 and 16 penalty minutes in

18 playoff contests... Collected 1-1-2 in six games with Switzerland at the IIHF World Junior Championships... **2014-15:** Recorded 11-10-21 and 54 penalty minutes in 38 games with Zug U20 team in the Elite Jr. A league in Switzerland.

PERSONAL

Nickname is "Turks"... Twitter handle is @calvinthurkauf... Would attend the Olympics if he could attend any sporting event in the world... If he wasn't a hockey player, he would be a pilot... Favorite TV show is Game of Thrones and his favorite movie is Transformers... One word to describe him is "funny".

CAREER TRANSACTIONS

Signed three-year, entry level contract with the Blue Jackets on Dec. 30, 2016... Columbus' seventh round pick, 185th overall, in the 2016 NHL Draft.



CARE	R RECOR	D					REGI	JLA	R SE	ASO	N					PL	AY	OFF	S
Year	Team	League	GP	TOI	G	Α	PTS	+/-	PIM	PP	SH	GW	S	S %	GP	G	Α	PTS	PIM
2012-13	Zug U17	Elite Novizen	27	n/a	21	17	38	n/a	70	n/a	n/a	n/a	n/a	n/a	10	8	5	13	10
	Zug U20	Elite Jr. A	4	n/a	1	0	1	n/a	2	n/a	n/a	n/a	n/a	n/a	2	0	0	0	0
2013-14	Zug U17	Eilite Novizen	4	n/a	3	4	7	n/a	16	n/a	n/a	n/a	n/a	n/a	4	1	3	4	35
	Zug U20	Elite Jr. A	8	n/a	1	1	2	n/a	6	n/a	n/a	n/a	n/a	n/a	2	0	0	0	4
2014-15	Zug U20	Elite Jr. A	38	n/a	11	10	21	n/a	54	n/a	n/a	n/a	n/a	n/a	12	1	1	2	20
	SC Langenthal	NLB													1	0	0	0	4
2015-16	Kelowna	WHL	61	n/a	18	27	45	19	54	8	0	2	n/a	n/a	18	2	6	8	16
2016-17	Kelowna	WHL	60	n/a	33	37	70	34	87	9	0	6	n/a	n/a	17	8	13	21	24
2017-18	Cleveland	AHL	75	n/a	11	13	24	-12	40	0	0	2	101	10.9					
AHL Totals			75	•••	11	13	24	-12	40	0	0	2	101	10.9	•••	•••	•••	•••	•••
WHL Totals	3	121		51	64	115	53	141	17	0	8		•••	35	10	19	29	40	
Elite Jr. A T	otals	50	•••	13	11	24	•••	62	•••	•••	•••	•••	•••	16	1	1	2	0	



SAM VIGNEAULT SAM VEEN-yoh

74

CAREER HIGHLIGHTS

2017-18: Recorded 9-13-22 and 42 penalty minutes in 56 games with Cleveland (AHL)... Finished fourth on the team in power play goals (four) and fifth-T in penalty minutes, while ranking second-T among club rookies in assists and third in goals and points... Scored two goals on Dec. 16 at Texas, his first two-goal game in the AHL... 2016-17: Posted 12-24-36 and 41 penalty minutes in 39 games in junior campaign at Clarkson University (ECAC)... Set career highs in assists, points, penalty minutes and games played, leading the team in assists and points and finishing second in goals... Made his pro debut with Cleveland at the end of the campaign, recording 1-4-5 in 16 games... Recorded his first AHL goal and added an assist on Apr. 1 at Chicago... Made pro debut on Mar. 17 vs. Texas... 2015-16: Recorded 12-14-26 and 20 penalty minutes in 36 games as a sophomore at Clarkson (ECAC)... Led the club in goals and points and was eighth-T in the NCAA (second in the ECAC) in game-win-

ning goals with six... Attended the Blue Jackets' 2016 Development Camp as an invite... **2014-15:** Led Clarkson rookies in points with 6-7-13 in 31 contests... Notched game-winner in NCAA debut on Oct. 10 at Niagara... **2013-14:** Finished second on Andre-Laurendeau (QCHL) in scoring with 28-32-60 in 37 games... Added 4-9-13 in 10 playoff contests.

PERSONAL

Nickname is "Sammy"... Twitter handle is @SamVigneault... His most memorable hockey moment was signing his first NHL contract... His first job was working in a hockey pro shop... Would be a stock broker or coach if he wasn't a hockey player... Favorite musical artist is Sam Hunt and favorite actor is Will Ferrell.

CAREER TRANSACTIONS

Signed a two-year, entry level contract with the Blue Jackets on Mar. 16, 2017.



CAREI	ER RECOR	D					REGI	JLA	R SE	ASO	N					PL	AY	OFF	S
Year	Team	League	GP	TOI	G	Α	PTS	+/-	PIM	PP	SH	GW	S	S%	GP	G	Α	PTS	PIM
2013-14	Andre-Laurd.	QCHL	37	n/a	28	32	60	32	70	n/a	n/a	n/a	n/a	n/a	10	4	9	13	10
2014-15	Clarkson	ECAC	31	n/a	6	7	13	-4	18	0	0	2	27	22.2					
2015-16	Clarkson	ECAC	36	n/a	12	14	26	0	20	4	0	6	65	18.5		•••	•••		
2016-17	Clarkson	ECAC	39	n/a	12	24	36	9	41	1	0	2	84	14.3					
	Cleveland	AHL	16	n/a	1	4	5	0	8	1	0	0	20	5.0					
2017-18	Cleveland	AHL	56	n/a	9	13	22	-7	42	4	0	0	56	16.1					
AHL Totals			72	•••	10	17	27	-7	50	5	0	0	76	13.2	•••	•••	•••		
NCAA Tota			106	•••	30	45	75	5	79	5	0	10	168	17.9	•••	•••	•••	•••	
QCHL Tota					28	32	60	32	70	•••	•••	•••	•••	•••	10	4	9	13	10




EMIL BEMSTROM eh-MIHL BEHM-struhm

POSITION CENTER/RIGHT WING SHOOTS RIGHT DRAFTED 2017 (ROUND 4, 117TH OVERALL) **HEIGHT** 5-10 WEIGHT 181

DOB 06/01/99 **BIRTHPLACE NYKOPING, SWEDEN**

CARE	ER RECORD						REGI	ULA	R SE	ASO	N					PL	AY	OFF	S
Year	Team	League	GP	TOI	G	Α	PTS	+/-	PIM	PP	SH	GW	S	S%	GP	G	Α	PTS	PIM
2015-16	Leksands IF J20	SuperElit	5	n/a	0	0	0	1	2	n/a	n/a	n/a	n/a	n/a					
	Leksands IF J18	J18 Elit	20	n/a	10	12	22	n/a	2	n/a	n/a	n/a	n/a	n/a					
	Leksands IF J18	J18 Allsven.	15	n/a	8	10	18	9	6	n/a	n/a	n/a	n/a	n/a	5	1	3	4	0
2016-17	Leksands IF	SHL	5	n/a	0	0	0	-1	0	0	0	0	0	0					
	Leksands IF J20	SuperElit	28	n/a	21	12	33	3	35	n/a	n/a	n/a	n/a	n/a	3	0	0	0	0
	Leksands IF J18	J18 Allsven.		n/a						n/a	n/a	n/a	n/a	n/a	1	1	0	1	0
2017-18	Leksands IF	Allsvenskan	33	n/a	8	7	15	8	33	n/a	n/a	n/a	n/a	n/a	11	2	0	2	2
	Leksands IF J20	SuperElit	18	n/a	12	13	25	0	12	n/a	n/a	n/a	n/a	n/a					
SHL Totals			5	•••	0	0	0	-1	0	0	0	0	0	0	•••	•••	•••	•••	
Allsvenska	n Totals		33	•••	8	7	15	8	33				•••	•••	11	2	0	2	2
SuperElit T	venskan Totals erElit Totals		51	•••	33	25	58	4	49				•••	•••	3	0	0	0	0
J18 Elit Tot				•••	10	12	22	0	2				•••	•••	•••			•••	
J18 Allsven	llsvenskan Totals			•••	8	10	18	9	6	•••	•••	•••	•••	•••	6	2	3	5	0



TIM BERNI **TIHM buhrn-EE**

POSITION DEFENSE SHOOTS LEFT **DRAFTED**

WEIGHT

2018 (ROUND 6, 159TH OVERALL)

DOB 02/11/00 **BIRTHPLACE**


MANNEDORF, SWITZERLAND

CARE	ER RECOR	D					REGI	JLA	R SE	ASO	N					PL	AY	OFF	S
Year	Team	League	GP	TOI	G	Α	PTS	+/-	PIM	PP	SH	GW	S	S %	GP	G	Α	PTS	PIM
2016-17	GCK Lions U20	Swiss-Jr.	41	n/a	4	12	16	n/a	18	n/a	n/a	n/a	n/a	n/a	12	0	3	3	20
2017-18	ZSC Lions	Swiss-A	8	n/a	0	0	0	-2	0	0	0	0	n/a	n/a	15	0	0	0	6
	GC Kusnacht	Swiss-B	36	n/a	5	10	15	-11	41	n/a	n/a	n/a	n/a	n/a					
	GCK Lions U20	Swiss-Jr.	1	n/a	0	1	1	n/a	0	n/a	n/a	n/a	n/a	n/a	1	0	1	1	0
Swiss-A			8	•••	0	0	0	-2	0	0	0	0	•••	•••	15	0	0	0	6
Swiss-B			36	•••	5	10	15	-11	41	•••	•••	•••	•••	•••	•••		•••	•••	•••
Swiss-Jr. T	otals		42	•••	4	13	17	•••	18	•••	•••	•••	•••	•••	13	0	4	4	20

HEIGHT

5-11

174




TREY FIX-WOLANSKY

TREY FIX - uhl-AN-skee

POSITION
RIGHT WING
SHOOTS
RIGHT
DRAFTED
2018 (ROUND 7, 204TH OVERALL)

HEIGHT 5-6 WEIGHT 176 DOB 05/26/99 BIRTHPLACE EDMONTON, ALBERTA

CARE	ER RECOR	D					REGI	JLA	R SE	ASO	N					PL	AY	OFF	S
Year	Team	League	GP	TOI	G	Α	PTS	+/-	PIM	PP	SH	GW	S	S%	GP	G	Α	PTS	PIM
2015-16	Spruce Grove	AJHL	51	n/a	16	15	31	0	74	3	0	4	n/a	n/a	14	5	9	14	8
2016-17	Edmonton	WHL	70	n/a	24	30	54	-16	69	10	0	2	n/a	n/a					
2017-18	Edmonton	WHL	71	n/a	32	57	89	-15	81	11	1	5	n/a	n/a					
WHL Total	s		141	•••	56	87	143	-31	150	21	1	7	•••	•••	•••	•••	•••	•••	•••
AJHL Tota					16	15	31	0	74	3	0	4	•••	•••	14	5	9	14	8
AJHL Tota						15	31	0	74	3	0	4	•••	•••	14	5	9	14	



LIAM FOUDY LEE-uhm FOO-dee

2018 (ROUND 1, 18TH OVERALL)

POSITION CENTER SHOOTS LEFT DRAFTED

TER 6-0 TTS WEIGHT _____ 174 DOB 02/04/00 BIRTHPLACE SCARBOROUGH, ONTARIO

CARE	ER RECOR	D					REGI	JLA	R SE	ASO	N					PL	AY	OFF	S
Year	Team	League	GP	TOI	G	Α	PTS	+/-	PIM	PP	SH	GW	S	S %	GP	G	Α	PTS	PIM
2015-16	Markham AAA	GTMMHL	32	n/a	19	19	38	n/a	14	n/a	n/a	n/a	n/a	n/a					
2016-17	London	OHL	58	n/a	9	6	15	1	19	0	0	4	50	18.0	13	0	0	0	0
2017-18	London	OHL	65	n/a	24	16	40	-2	22	1	5	4	136	17.6	4	1	1	2	0
OHL Totals	s		123	•••	33	22	55	-1	41	1	5	8	186	17.7	17	1	1	2	0
GTMMHL 1	Totals 123 MHL Totals 32					19	38	•••	14	•••	•••	•••	•••	•••	•••	•••		•••	•••

HEIGHT



VLADISLAV GAVRIKOV

vla-dih-SLAV GAV-rih-kawv

POSITION DEFENSE SHOOTS LEFT **DRAFTED 2015 (ROUND 6, 159TH OVERALL)**

WEIGHT

HEIGHT

6-3

205

DOB 11/21/95 **BIRTHPLACE** YAROSLAVL, RUSSIA

CAREI	ER RECOR	D					REGI	JLA	R SE	ASO	N					PL	AY	OFF	S
Year	Team	League	GP	TOI	G	Α	PTS	+/-	PIM	PP	SH	GW	S	S%	GP	G	Α	PTS	PIM
2011-12	Loko Yaroslavl	MHL	8	n/a	1	1	2	0	4	n/a	n/a	n/a	n/a	n/a	2	0	0	0	0
2012-13	Loko Yaroslavl	MHL	47	n/a	3	3	6	-1	18	n/a	n/a	n/a	n/a	n/a					
2013-14	Loko Yaroslavl	MHL	45	n/a	3	9	12	33	28	n/a	n/a	n/a	n/a	n/a	7	0	2	2	4
2014-15	Yaroslavl	KHL	16	n/a	0	1	1	3	4	0	0	0	9	0.0	4	0	0	0	0
	HK Ryazan	VHL	11	n/a	1	2	3	3	4	n/a	n/a	n/a	n/a	n/a					
	Loko Yaroslavl	MHL	16	n/a	1	6	7	7	16	n/a	n/a	n/a	n/a	n/a	5	0	0	0	2
2015-16	Yaroslavl	KHL	42	n/a	3	4	7	17	18	0	0	0	49	6.1	5	1	0	1	2
2016-17	Yaroslavl	KHL	54	n/a	3	4	7	8	38	3	0	0	77	3.9	15	1	4	5	14
2017-18	St. Petersburg	KHL	50	n/a	5	9	14	21	26	0	0	0	58	8.6	15	1	4	5	2
KHL Totals			162	•••	11	18	29	49	86	3	0	0	193	5.7	39	3	8	11	18
VHL Totals			11	•••	1	2	3	3	4	•••	•••	•••	•••	•••	•••	•••	•••	•••	
MHL Totals			116		8	19	27	39	66				•••		14	0	2	2	6



KALE HOWARTH **KALE HOW-wuhrth**

POSITION CENTER **SHOOTS** LEFT **DRAFTED**

2017 (ROUND 5, 148TH OVERALL)

HEIGHT 6-5 WEIGHT 207

DOB 06/10/97 **BIRTHPLACE RED DEER, ALBERTA**

CARE	ER RECO	RD					REGI	JLA	R SE	ASO	N					PL	AY	OFF	S
Year	Team	League	GP	TOI	G	Α	PTS	+/-	PIM	PP	SH	GW	S	S %	GP	G	Α	PTS	PIM
2014-15	Red Deer	AMHL	33	n/a	5	6	11	n/a	48	0	0	1	n/a	n/a					
2015-16	Trail	BCHL	53	n/a	12	15	27	n/a	62	5	0	1	n/a	n/a					
2016-17	Trail	BCHL	51	n/a	30	29	59	n/a	46	14	2	2	n/a	n/a	9	1	1	2	10
2017-18	Trail	BCHL	44	n/a	24	38	62	n/a	50	6	0	0	n/a	n/a					
BCHL Tota	ls		148	•••	66	82	148	•••	158	25	2	3	•••	•••	9	1	1	2	10
AMHL Tota	als		33		5	6	11	•••	48	0	0	1	•••	•••	•••	•••	•••	•••	



MARCUS KARLBERG MAHR-kuhs KAHRL-buhrg

POSITION
RIGHT WING/LEFT WING
SHOOTS
RIGHT
DRAFTED
2018 (ROUND 3, 80TH OVERALL)

HEIGHT 5-8 WEIGHT 165 DOB 01/23/00 BIRTHPLACE LEKSAND, SWEDEN

CARE	ER RECOR	D					REG	JLA	R SE	ASO	N					PL	AY	OFF	S
Year	Team	League	GP	TOI	G	Α	PTS	+/-	PIM	PP	SH	GW	S	S %	GP	G	Α	PTS	PIM
2015-16	Leksands IF J18	SWE J18 Elit	11	n/a	0	4	4	n/a	16	n/a	n/a	n/a	n/a	n/a					
	Leksands IF J18	J18 Allsvenskan	13	n/a	3	4	7	1	8	n/a	n/a	n/a	n/a	n/a					
2016-17	Leksands IF J20	SuperElit	11	n/a	1	5	6	-4	2	n/a	n/a	n/a	n/a	n/a	1	0	0	0	0
	Leksands IF J18	SWE J18 Elit	18	n/a	10	21	31	n/a	53	n/a	n/a	n/a	n/a	n/a					
	Leksands IF J18	J18 Allsvenskan	10	n/a	3	4	7	-2	14	n/a	n/a	n/a	n/a	n/a	5	5	2	7	0
2017-18	Leksands IF	Allsvenskan	2	n/a	1	0	1	1	4	n/a	n/a	n/a	n/a	n/a					
	Leksands IF J20	SuperElit	39	n/a	15	32	47	8	24	n/a	n/a	n/a	n/a	n/a	2	0	0	0	4
	Leksands IF J18	SWE J18 Elit	6	n/a	6	1	7	n/a	2	n/a	n/a	n/a	n/a	n/a					
	Leksands IF J18	J18 Allsvenskan	5	n/a	4	3	7	3	4	n/a	n/a	n/a	n/a	n/a	3	2	2	4	2
Allsvensl	kan Totals		2		1	0	1	1	4			•••							
SuperElit	t Totals		50		16	37	53	4	26			•••			3	0	0	0	4
J18 Allsv	enskan Totals		29		10	11	21	2	26			•••			8	7	4	11	2
SWE J18	Elit Totals		37	•••	11	32	43	2	71			•••	•••	•••	•••	•••	•••	•••	
SWE J18	2 Totals		2		0	0	0		0					•••	•••		•••		



KIRILL MARCHENCKO kih-RIHL MAHR-chehn-koh

POSITION
RIGHT WING/LEFT WING
SHOOTS
RIGHT
DRAFTED
2018 (ROUND 2, 49TH OVERALL)

HEIGHT 6-3 WEIGHT 187 DOB 07/21/00 BIRTHPLACE BARNAUL, RUSSIA

CARE	ER RECORE)					REGI	JLA	R SE	ASO	N					PL	AY	OFF	S
Year	Team	League	GP	TOI	G	Α	PTS	+/-	PIM	PP	SH	GW	S	S %	GP	G	Α	PTS	PIM
2016-17	Mamonty Yugry	MHL	29	n/a	15	11	26	11	2	5	0	2	76	19.7					
	HC Yugra U18	Russia U18	2	n/a	2	3	5	n/a	2	n/a	n/a	n/a	n/a	n/a					
2017-18	HC Yugra	KHL	2	13:51	0	0	0	-1	0	0	0	0	3	0.0					
	Mamonty Yugry	MHL	31	n/a	8	8	16	10	33	2	0	0	72	11.1	8	4	3	7	6
KHL Totals	; · · · ·		2	13:51	0	0	0	-1	0	0	0	0	3	0.0	•••		•••	•••	•••
MHL Total:	s		60	•••	23	19	42	21	35	7	0	2	148	15.5	8	4	3	7	6
Russia U18	3 Totals		2		2	3	5		2	•••	•••	•••	•••		•••		•••	•••	



ELVIS MERZLIKINS


EHL-vihs muhrz-LIGH-kihnz

POSITION
GOALTENDER
CATCHES
LEFT
DRAFTED

RAFTED
2014 (ROUND 3, 76TH OVERALL)

HEIGHT 6-3 WEIGHT 187 DOB 04/13/94 BIRTHPLACE RIGA, LATVIA

CARE	ER RECOR	D				REG	ULA	R SE	ASC	N					PL	AY	OFF	S	
Year	Team	League	GP	w	L	ОТ	SO	GA	SA	SV%	GAA	MIN	GP	W-L	SO	GA	SV%	GAA	MIN
2011-12	Lugano U20	Swiss-Jr	8	n/a	n/a	n/a	n/a	n/a	n/a	n/a	3.52	n/a	3	n/a	n/a	n/a	n/a	5.07	n/a
2012-13	Lugano U20	Swiss-Jr	30	n/a	n/a	n/a	n/a	n/a	n/a	n/a	2.76	n/a	4	n/a	n/a	n/a	n/a	3.84	n/a
2013-14	HC Lugano	Swiss-A	22	11	10	0	1	45	596	.925	2.13	1,269	1	0-0	0	1	.976	.750	80
	Lugano U20	Swiss-Jr	12	n/a	n/a	n/a	n/a	n/a	n/a	n/a	2.07	n/a	10	n/a	n/a	n/a	n/a	1.68	n/a
2014-15	HC Lugano	Swiss-A	21	11	7	1	1	57	659	.913	2.61	1,309	1	0-1	0	2	.857	3.33	37
2015-16	HC Lugano	Swiss-A	44	23	13	4	1	125	1,609	.922	2.76	2,713	15	8-6	0	36	.937	2.32	930
2016-17	HC Lugano	Swiss-A	40	19	16	1	3	116	1,387	.916	2.89	2,408	11	5-5	0	25	.933	2.29	654
2017-18	HC Lugano	Swiss-A	40	19	15	1	4	110	1,390	.921	2.72	2,431	18	11-7	2	40	.935	2.17	1,104
Swiss-A To	otals		167	83	61	7	10	453	5,641	.920	2.68	10,130	46	24-19	2	104	.932	2.25	1,701
Swiss-Jr To	otals		50	•••	•••	•••	•••	•••	•••	•••	2.78	•••	17	•••	•••	•••	•••	3.53	•••




CARSON MEYER KAR-suhn MIGH-uhr

POSITION RIGHT WING SHOOTS RIGHT DRAFTED

2017 (ROUND 6, 179TH OVERALL)

HEIGHT 5-11 WEIGHT 185 DOB 08/18/97 BIRTHPLACE POWELL, OHIO

CARE	ER RECORE)					REG	JLA	R SE	ASO	N					PL	AY	OFF	S
Year	Team	League	GP	TOI	G	Α	PTS	+/-	PIM	PP	SH	GW	S	S%	GP	G	Α	PTS	PIM
2012-13	Blue Jackets U16	T1EHL U16	40	n/a	10	10	20	n/a	4	3	0	2	n/a	n/a					
2013-14	Blue Jackets U16	T1EHL U16	36	n/a	14	19	33	n/a	18	0	0	4	n/a	n/a					
2014-15	Blue Jackets U18	T1EHL U18	32	n/a	21	30	51	n/a	43	5	1	3	n/a	n/a	4	2	7	9	0
	Tri-City	USHL	2	n/a	0	1	1	0	0	0	0	0	3	0.0					
2015-16	Tri-City	USHL	56	n/a	32	19	51	10	47	8	0	2	171	18.7	11	5	6	11	4
2016-17	Miami (OH)	NCHC	32	n/a	10	16	26	-2	14	1	0	0	61	16.4					••
2017-18	Miami (OH)	NCHC	34	n/a	6	4	10	-22	48	2	0	1	52	11.5					••
NCAA Tota	als		66	•••	16	20	36	-24	62	3	0	1	113	14.2	•••	•••		•••	•••
USHL Tota	ls		58	•••	32	20	52	10	47	8	0	2	174	18.4	11	5	6	11	4
T1EHL U18	3 Totals		32	•••	21	30	51	•••	43	5	1	3	•••	•••	4	2	7	9	0
T1EHL U16	Totals		76		24	29	53		22	3	0	6			•••	•••			•••



ANDREW PEEKE AN-droo PEEK

POSITION
DEFENSE
SHOOTS
RIGHT
DRAFTED
2016 (ROUND 2, 34TH OVERALL)

HEIGHT 6-3 WEIGHT 205 DOB 03/17/98 BIRTHPLACE PARKLAND, FLORIDA

CARE	ER RECORI	D					REGI	JLA	R SE	ASO	N					PL	AY	OFF	S
Year	Team	League	GP	TOI	G	Α	PTS	+/-	PIM	PP	SH	GW	S	S %	GP	G	Α	PTS	PIM
2014-15	Selects Hockey	USPHL 18U	28	n/a	8	12	20	n/a	8	n/a	n/a	n/a	n/a	n/a	4	1	1	2	2
2015-16	Green Bay	USHL	56	n/a	4	26	30	7	30	1	0	0	88	4.5	4	1	1	2	2
2016-17	Notre Dame	Hockey East	40	n/a	4	10	14	9	16	0	0	1	56	7.1					
2017-18	Notre Dame	Big Ten	39	n/a	5	9	14	12	22	2	0	1	57	8.8					
NCAA Tota	als		79		9	19	28	21	38	2	0	2	113	8.0	•••	•••	•••		
USHL Tota	ls		56	•••	4	26	30	7	30	1	0	0	88	4.5	4	1	1	2	2
USPHL 18	J Totals		28		8	12	20		8		•••	•••	•••	•••	4	1	1	2	2



ROBBIE STUCKER RAW-bee STUH-kuhr

POSITION DEFENSE SHOOTS RIGHT DRAFTED

RAFTED
2017 (ROUND 7, 210TH OVERALL)

HEIGHT 6-3 WEIGHT 185 DOB 09/30/98 BIRTHPLACE ST. PAUL, MINNESOTA

CAREI	ER RECORE						REGI	JLA	R SE	ASO	N					PL	AY	OFF	S
Year	Team	League	GP	TOI	G	Α	PTS	+/-	PIM	PP	SH	GW	S	S %	GP	G	Α	PTS	PIM
2013-14	St. Thomas	USHS	12	n/a	0	1	1	n/a	0	n/a	n/a	n/a	n/a	n/a					
2014-15	St. Thomas	USHS	25	n/a	6	12	18	n/a	10	n/a	n/a	n/a	n/a	n/a	3	0	0	0	0
2015-16	St. Thomas	USHS	25	n/a	3	18	21	n/a	16	n/a	n/a	n/a	n/a	n/a	3	1	3	4	0
	Team Southeast	USHS	21	n/a	0	8	8	n/a	30	n/a	n/a	n/a	n/a	n/a					
2016-17	St. Thomas	USHS	25	n/a	8	32	40	n/a	20	n/a	n/a	n/a	n/a	n/a	3	2	5	7	2
	Team Southeast	USHS	19	n/a	0	13	13	n/a	40	n/a	n/a	n/a	n/a	n/a	3	1	3	4	4
2017-18	Chicago	USHL	34	n/a	4	15	19	-2	26	0	1	0	62	6.5					
	Fargo	USHL	22	n/a	1	12	13	4	8	1	0	1	35	2.9	14	2	8	10	12
USHL Total	ls		56	•••	5	27	32	2	34	1	1	1	97	5.2	14	2	8	10	12
USHS Total	ls		127	•••	17	84	101	n/a	116	•••	•••	•••	•••	•••	12	4	11	15	6



DANIIL TARASOV

da-NEEL tair-AW-sawv

POSITION GOALTENDER CATCHES LEFT **DRAFTED 2017 (ROUND 3, 86TH OVERALL)**

WEIGHT 181

DOB 03/27/99 **BIRTHPLACE NOVOKUZNETSK, RUSSIA**

CARE	ER RECOR	D				REG	ULA	R SE	ASC	N					PL	AY	OFF	S	
Year	Team	League	GP	w	L	ОТ	SO	GA	SA	SV%	GAA	MIN	GP	W-L	SO	GA	SV%	GAA	MIN
2014-15	Salavat Yulaev	Russia U17	1	n/a	n/a	n/a	n/a	n/a	n/a	.848	n/a	n/a	•••						
	Salavat Yulaev	Russia U16	23	n/a	n/a	n/a	n/a	n/a	n/a	.936	n/a	n/a							
2015-16	Tolpar Ufa	MHL	9	3	0	n/a	0	12	147	.918	2.55	282	2	0-2	0	2	.933	1.52	79
	Salavat Yulaev	Russia U17	20	n/a	n/a	n/a	n/a	n/a	n/a	.946	n/a	n/a							
2016-17	Tolpar Ufa	MHL	DNP	- Injure	ed														
2017-18	Tolpar Ufa	MHL	40	24	10	n/a	6	67	937	.928	1.85	2,171	3	0-3	0	7	.901	2.36	178
MHL Total	ls '		49	27	10	•••	6	79	1,084	.927	1.93	2,453	5	0-5	0	9	.911	2.10	257
Russia U17	7 Totals		21						•••			•••		•••					
Russia U16	6 Totals		23		•••	•••	•••		•••	.936	•••	•••	•••	•••	•••		•••	•••	

HEIGHT

6-4



ALEXANDRE TEXIER

Al-ehx-AHN-duhr tehx-EE-ay

POSITION CENTER **SHOOTS LEFT DRAFTED**

2017 (ROUND 2, 45TH OVERALL)

HEIGHT 6-0 **WEIGHT** 185

DOB 09/13/99 BIRTHPLACE **GRENOBLE, FRANCE**

CARE	ER RECOR	D					REGI	JLA	R SE	ASO	N					PL	AY	OFF	S
Year	Team	League	GP	TOI	G	Α	PTS	+/-	PIM	PP	SH	GW	S	S%	GP	G	Α	PTS	PIM
2013-14	Grenoble U18	France U18	8	n/a	7	4	11	n/a	4	n/a	n/a	n/a	n/a	n/a					
2014-15	Grenoble U18	France U18	17	n/a	16	18	34	n/a	32	n/a	n/a	n/a	n/a	n/a	6	6	6	12	6
2015-16	Grenoble U22	France U22	11	n/a	9	8	17	n/a	14	n/a	n/a	n/a	n/a	n/a		•••	•••		
	Grenoble U18	France U18	17	n/a	40	30	70	n/a	26	n/a	n/a	n/a	n/a	n/a	6	9	12	21	10
2016-17	Grenoble	France	40	n/a	10	9	19	-1	69	4	0	2	73	13.7	12	5	5	10	12
2017-18	KalPa	Liiga	53	n/a	13	9	22	5	38	2	0	2	119	10.9	6	1	1	2	25
Liiga Tota	ls		53	•••	13	9	22	5	38	2	0	2	119	10.9	6	1	1	2	25
France Tot	tals		40	•••	10	9	19	-1	69	4	0	2	73	13.7	12	5	5	10	12
France U2	2 Totals		11	•••	9	8	17	•••	14		•••	•••	•••		•••	•••	•••	•••	•••
France U1	8 Totals		42	•••	63	52	115	•••	62		•••	•••	•••		12	15	18	33	16



PETER THOME **PEE-tuhr TOH-may**

POSITION GOALTENDER CATCHES LEFT **DRAFTED** 2016 (ROUND 6, 155TH OVERALL)

WEIGHT 202

DOB 5/24/97 **BIRTHPLACE** MINNEAPOLIS, MINNESOTA

CARE	ER RECOR	D		17 7 10 0 0 67 533 .874 4.10 883													S		
Year	Team	League	GP	W	L	OT/T	SO	GA	SA	SV%	GAA	MIN	GP	W-L	SO	GA	SV%	GAA	MIN
2013-14	Chicago	T1EHLU16	17	7	10	0	0	67	533	.874	4.10	883							
2014-15	Chicago	T1EHLU18	19	12	5	1	3	35	509	.931	1.90	996	2						2.39
2015-16	Aberdeen	NAHL	47	17	21	9	4	113	1,590	.929	2.43	2,788							
	Omaha	USHL	1	0	1	0	0	1	10	.900	1.89	32							
2016-17	Omaha	USHL	14	7	3	1	0	44	344	.872	3.56	741							
	Chicago	USHL	5	3	1	1	0	11	124	.911	2.37	278							
	Waterloo	USHL	15	11	4	0	1	41	410	.900	2.74	898	2	0-0	0	3	.800	4.89	37
2017-18	North Dakota	NCHC	12	5	4	0/3	1	27	301	.910	2.31	702							
NCHC Tota	als		12	5	4	0/3	1	27	301	.910	2.31	702	•••	•••	•••	•••	•••	•••	
USHL Tota	ıls		35	21	9	2	1	97	888	.891	2.99	1,949	2	0-0	0	3	.800	4.89	37
NAHL Tota	als		47	17	21	9	4	113	1,590	.929	2.43	2,788		•••		•••			

HEIGHT

6-4



VEETI VAINIO vee-eh-TAY VIGH-n'yoh

POSITION DEFENSE SHOOTS RIGHT **DRAFTED**

2015 (ROUND 5, 141ST OVERALL)

HEIGHT DOB 6/16/97 **WEIGHT BIRTHPLACE ESPOO, FINLAND**

CAREI	ER RECOR	D					REGI	JLA	R SE	ASO	N					PL	AY	OFF	S
Year	Team	League	GP	TOI	G	Α	PTS	+/-	PIM	PP	SH	GW	S	S%	GP	G	Α	PTS	PIM
2012-13	Blues U18	Finland-U18	27	n/a	2	9	11	n/a	30	n/a	n/a	n/a	n/a	n/a					
2013-14	Blues U20	Jr. A SM-liiga	35	n/a	9	14	23	21	46	n/a	n/a	n/a	n/a	n/a	11	5	5	10	2
2014-15	Blues	Liiga	2	n/a	0	1	1	0	0	0	0	0	4	0.0	1	0	0	0	0
	Blues U20	Jr. A SM-liiga	42	n/a	13	31	44	22	42	n/a	n/a	n/a	n/a	n/a	5	2	5	7	4
2015-16	Blues	Liiga	30	n/a	0	4	4	-2	47	0	0	0	90	0.0		•••			
	KeuPa HT	Mestis	6	n/a	1	4	5	2	18	n/a	n/a	n/a	n/a	n/a		•••			
	Blues Jr.	Jr Liiga	1	n/a	0	0	0	0	0	n/a	n/a	n/a	n/a	n/a	2	2	0	2	2
2016-17	КооКоо	Liiga	7	n/a	0	1	1	-3	4	0	0	0	7	0.0		•••			
	Peliitat	Mestis	2	n/a	1	1	2	2	2	n/a	n/a	n/a	n/a	n/a					
2017-18	Kekko-Vantaa	Mestis	11	n/a	2	2	4	0	29	n/a	n/a	n/a	n/a	n/a					
Liiga Total	s		39	•••	0	6	6	-5	51	0	0	0	101	0.0	1	0	0	0	0
Mestis Tota	als		19	•••	4	7	11	4	49	•••	•••	•••	•••	•••	•••	•••	•••	•••	
Jr. A SM-lii	ga Totals		78	•••	22	45	67	43	88	•••	•••	•••	•••	•••	18	9	10	19	8
Finland-U1	18 Totals		27	•••	2	9	11	n/a	30	•••	•••	•••	•••	•••	•••	•••	•••	•••	

6-2

181



VEINI VEHVILAINEN

veh-NEE veh-vih-LIGH-nihn

POSITION
GOALTENDER
CATCHES
LEFT
DRAFTED
2018 (ROUND 6, 173TH OVERALL)

6-1 WEIGHT 183

HEIGHT

DOB 02/13/97 BIRTHPLACE JYVÄSKYLÄ, FINLAND

CARE	ER RECOR	D				REG	ULA	R SE	ASC	N					PL	AY	OFF	S	
Year	Team	League	GP	w	L	OT/T	so	GA	SA	SV%	GAA	MIN	GP	W-L	so	GA	SV%	GAA	MIN
2014-15	JYP-Akatemia	Mestis	26	n/a	n/a	n/a	n/a	n/a	n/a	.917	2.57	n/a	4	n/a	n/a	n/a	.922	2.56	n/a
2015-16	JYP	Liiga	28	15	7	4	3	56	751	.925	2.04	1,649	3	0-2	0	9	.796	3.70	146
	JYP-Akatemia	Mestis	7	n/a	n/a	n/a	n/a	n/a	n/a	.925	2.92	n/a							
2016-17	JYP	Liiga	9	2	5	2	0	19	216	.912	2.29	499							
	Sport	Liiga	9	2	5	2	0	19	246	.929	2.12	538							
	JYP-Akatemia	Mestis	7	n/a	n/a	n/a	n/a	n/a	n/a	.904	2.45	n/a							
2017-18	Kärpät	Liiga	35	20	5	8	4	64	850	.925	1.89	2,030	17	11-4	3	26	.933	1.57	995
Liiga Total	ls '	3	81	39	22	16	7	158	2,063	.923	2.01	4,716	20	11-6	3	35	.919	1.84	1,141
Mestis Tot	als		40		•••		•••	•••	• •••	.915	2.60	•••	4	•••	•••		.922	2.56	•••



DANIEL ZAAR DAN-yehi zahr

2012 (ROUND 6, 152ND OVERALL)

POSITION RIGHT WING SHOOTS RIGHT DRAFTED HEIGHT 5-11 WEIGHT 177 DOB 04/24/94 BIRTHPLACE HELSINGBORG, SWEDEN


CARE	ER RECOR	D					REGI	JLA	R SE	ASO	N					PL	AYO	OFF	S
Year	Team	League	GP	TOI	G	Α	PTS	+/-	PIM	PP	SH	GW	S	S %	GP	G	Α	PTS	PIM
2010-11	Rogle Jr.	Swe-Jr.	26	n/a	3	3	6	n/a	14	n/a	n/a	n/a	n/a	n/a	3	0	0	0	0
	Rogle U-18	Swe-U18	23	n/a	16	18	34	n/a	4	n/a	n/a	n/a	n/a	n/a					
2011-12	Rogle Jr.	Swe-Jr.	44	n/a	14	24	38	6	28	n/a	n/a	n/a	n/a	n/a	7	5	3	8	8
	Rogle U-18	Swe-U18	7	n/a	6	6	12	8	0	n/a	n/a	n/a	n/a	n/a					
2012-13	Rogle	SHL	25	6:08	2	1	3	-4	0	0	0	0	29	6.9	7	1	0	1	2
	Karlskoga	Allsvenskan	21	n/a	2	8	10	3	4	n/a	n/a	n/a	n/a	n/a	6	2	1	3	2
	Rogle Jr.	Swe-Jr.	17	n/a	11	8	19	7	6	n/a	n/a	n/a	n/a	n/a	1	0	0	0	2
2013-14	Rogle	Allsvenskan	68	n/a	22	36	58	n/a	44	n/a	n/a	n/a	n/a	n/a	16	6	16	22	16
2014-15	Lulea	SHL	55	14:52	9	18	27	-4	18	3	0	1	147	6.1	9	2	2	4	6
2015-16	Lake Erie	AHL	71	n/a	21	22	43	-6	22	4	0	2	207	10.1	17	7	5	12	4
2016-17	Cleveland	AHL	55	n/a	8	22	30	-13	24	3	0	2	150	5.3					
2017-18	Malmo	SHL	50	14:54	9	17	26	-4	6	4	0	1	90	10.0	10	0	2	2	2
AHL Totals	5		126		29	44	73	-19	46	7	0	4	357	8.1	17	7	5	12	4
SHL Totals	•		130		20	36	56	-12	24	7	0	2	266	7.5	26	3	4	7	10
Allsvenska	an Totals		89	•••	24	44	68	•••	48	•••	•••	•••		•••	22	8	17	25	16
Sweden Jr.	. Totals		87	•••	28	35	63	•••	48	•••	•••	•••		•••	11	5	3	8	10
Sweden U-	-18 Totals		30	•••	22	24	46	•••	4	•••	•••	•••	•••	•••	•••		•••	•••	•••



CLEVELAND MONSTERS

Quicken Loans Arena / 1 Center Ice / Cleveland, Ohio 44115 clevelandmonsters.com/ p: 413.739.4625

DIRECTORY



Majority Owner:	Dan Gilbert
General Manager:	Bill Zito
Assistant General Manager:	Blake Geoffrion
Head Coach:	John Madden
Assistant Coach:	Steve McCarthy
Assistant Coach:	Carey Krug
Goaltending Coach:	Jim Corsi
Strength & Conditioning Coach:	Kevin Schmalzried
Video Coach:	Austin Powell
Head Athletic Trainer:	Tom Bourdon
Equipment Manager:	Dustin Halstead
Head Team Physician:	Dr. Scott Singer

Head Orthopedic Surgeon:	Dr. Jared Levin
Director of Hockey Affairs, Team Services:	Jock Callander
VP of Marketing & Communications:	Pam Frasco
VP of Broadcasting:	Dave Dombrowski
VP of Digital and Web Services:	Brandon Jirousek
Sr. Director of Game Presentation:	Matt Bettinger
Sr. Director of Ticket Sales & Service:	Matt Kalister
Sr. Director of Corporate PartnershipMarketing	Greg Prymicz
Sr. Director, Corporate Partnership Development:.	Neil Foriter
Home Arena:C	Quicken Loans Arena
Capacity:	20,500

John Madden was named head coach of the Columbus Blue Jackets' American Hockey League affiliate, the Cleveland Monsters, on August 29, 2016 and has led the club to a 64-70-11-7 record, including a 39-29-4-4 mark in 2016-17.

He spent three seasons as an assistant coach with Florida and helped the Panthers win an Atlantic Division title in 2015-16 after posting franchise bests in wins and points with a 47-26-9 record (103 points). After going 29-45-8 (66 pts.) in 2013-14, Florida went 85-55-24 (.591 point percentage) over the next two seasons.

The Toronto, Ontario native was originally hired by Florida as a pro scout on September 26, 2013 before being named an assistant coach with the Panthers on November 8, 2013. Prior to joining the club, he served on the Montreal Canadiens scouting staff in 2012-13.

Madden completed a 13-year NHL playing career in 2011-12, helping the Panthers capture a Southeast Division championship. The center registered 165-183-348 with 219 penalty minutes and a +20 plus/minus rating in 898 career games with the Panthers, Minnesota Wild, Chicago Blackhawks and New Jersey Devils from 1998-2012. He helped the Devils capture Stanley Cups in 2000 and 2003 and won his third with the Blackhawks in 2010. He was awarded the Frank J. Selke Trophy as the NHL's best defensive forward in 2000-01 and was runner-up for the award in 2002-03, 2003-04 and 2007-08.

Madden also recorded 58-96-154 with 84 penalty minutes in 149 career AHL games with the Albany River Rats from 1997-99. Prior to turning pro, he collected 80-100-180 and 123 penalty minutes in 160 games at the University of Michigan from 1993-97. He helped the Wolverines capture the NCAA championship in 1996 and the CCHA championship in 1994, 1996 and 1997. He was named a Hobey Baker Award finalist in 1996-97 after tallying career highs in assists and points with 26-37-63 in 42 contests.

2017-18 AHL STANDINGS

EASTERN CONFERENCE

ATLANTIC	GP	W	L	OTL	SOL	GF	GΑ	PTS
Lehigh Valley	76	47	19	5	5	260	218	104
Wilkes-Barre/Scranton	76	45	22	6	3	252	223	99
Charlotte	76	46	26	1	3	262	212	96
Providence	76	45	26	3	2	231	187	95
Bridgeport	76	36	32	5	3	206	214	80
Hartford	76	34	33	6	3	208	252	77
Springfield	76	32	37	5	2	210	233	71
Hershey	76	30	37	4	5	201	249	69
NORTH	GΡ	W	L	OTL	SOL	GF	GΑ	PTS
Toronto	76	54	18	2	2	254	170	112
Syracuse	76	46	22	3	5	234	189	100
Rochester	76	37	22	11	6	234	221	91
Rochester Utica	76 76	37 38	22 26	11 8	6 4	234 211	221 216	91 88
Utica Binghamton					-			
Utica	76	38	26	8	4	211	216	88

2018-19 SCHEDULE

ОСТ	DAY	OPPONENT	DEC	DAY	OPPONENT	FEB	DAY	OPPONENT
5	Fri.	ROCKFORD	15	Sat.	ROCHESTER	17	Sun.	@ Utica
6	Sat.	ROCKFORD	19	Wed.	@ Grand Rapids	20	Wed.	@ Rochester
8	Mon.	@ Toronto	21	Fri.	BELLEVILLE	22	Fri.	MILWAUKEE
11	Thu.	W-B/SCRANTON	22	Sat.	BELLEVILLE	24	Sun.	MILWAUKEE
13	Sat.	W-B/SCRANTON	26	Wed.	ROCHESTER	28	Thu.	LAVAL
19	Fri.	@ Utica	28	Fri.	GRAND RAPIDS			
20	Sat.	@ Binghamton	29	Sat.	@ Grand Rapids	MAR	DAY	OPPONENT
24	Wed.	@ Chicago				1	Fri.	LAVAL
26	Fri.	@ Milwaukee	JAN	DAY	OPPONENT	2	Sat.	@ Toronto
27	Sat.	@ Rockford	5	Sat.	UTICA	7	Thu.	BELLEVILLE
			6	Sun.	UTICA	8	Fri.	BELLEVILLE
NOV	DAY	OPPONENT	9	Wed.	@ Belleville	13	Wed.	@ Milwaukee
2	Fri.	TORONTO	11	Fri.	@ Syracuse	15	Fri.	@ Chicago
4	Sun.	GRAND RAPIDS	12	Sat.	@ Binghamton	16	Sat.	@ Rockford
7	Wed.	@ Rochester	18	Fri.	@ Laval	22	Fri.	@ Rochester
9	Fri.	LAVAL	19	Sat.	@ Laval	23	Sat.	HERSHEY
10	Sat.	LAVAL	23	Wed.	TORONTO	24	Sun.	HERSHEY
16	Fri.	@ Hershey	24	Thu.	CHICAGO	29	Fri.	LEHIGH VALLEY
17	Sat.	@ Hershey	26	Sat.	CHICAGO	30	Sat.	LEHIGH VALLEY
23	Fri.	TORONTO						
25	Sun.	@ Toronto	FEB	DAY	OPPONENT	APR	DAY	OPPONENT
28	Wed.	TORONTO	1	Fri.	@ W-B/Scranton	3	Wed.	@ Laval
30	Fri.	SYRACUSE	2	Sat.	@ Syracuse	5	Fri.	@ Laval
			5	Tue.	@ Charlotte	6	Sat.	@ Belleville
DEC	DAY	OPPONENT	6	Wed.	@ Charlotte	8	Mon.	ROCHESTER
1	Sat.	SYRACUSE	9	Sat.	BINGHAMTON	11	Thu.	CHARLOTTE
5	Wed.	@ Lehigh Valley	10	Sun.	BINGHAMTON	12	Fri.	CHARLOTTE
7	Fri.	@ W-B/Scranton	12	Tue.	ROCHESTER	14	Sun.	@ Toronto

@ Belleville

WESTERN CONFERENCE

CENTRAL	GP	W	L	OTL	SOL	GF	GΑ	PTS
Chicago	76	42	23	7	4	244	208	95
Grand Rapids	76	42	25	2	7	237	210	93
Manitoba	76	42	26	4	4	253	198	92
Rockford	76	40	28	4	4	239	234	88
lowa	76	33	27	10	6	232	246	82
Milwaukee	76	38	32	4	2	216	235	82
CLEVELAND	76	25	41	7	3	190	258	60
PACIFIC	GP	W	L	OTL	SOL	GF	GA	PTS
PACIFIC Tucson	GP 68	W 42	L 20	OTL 5	SOL 1	GF 214	GA 173	PTS 90
			_					
Tucson	68	42	20	5	1	214	173	90
Tucson Texas	68 76	42 38	20 24	5	1 6	214 223	173 231	90 90
Tucson Texas Ontario	68 76 68	42 38 36	20 24 25	5 8 4	1 6 3	214 223 200	173 231 194	90 90 79
Tucson Texas Ontario San Jose	68 76 68 68	42 38 36 34	20 24 25 26	5 8 4 4	1 6 3 4	214 223 200 186	173 231 194 198	90 90 79 76
Tucson Texas Ontario San Jose San Diego	68 76 68 68	42 38 36 34 36	20 24 25 26 28	5 8 4 4 3	1 6 3 4 1	214 223 200 186 202	173 231 194 198 197	90 90 79 76 76

AFFILIATE

Sat.

@ Lehigh Valley

15

Fri.

2017-18 FINAL STATISTICS - CLEVELAND MONSTERS

201	7-10 FINAL 31F	11131163	CLL	VELA	ושאו	MOIN	3 I Er	13							
No.	Player		Pos	GP	G	Α	Р	+/-	PIM	PP	SH	GW	ОТ	S	S %
19	Carter Camper +	CLE	C	53	13	29	42	-22	10	6	0	2	1	111	11.7
25	Alex Broadhurst +	CLE	Č	66	19	22	41	-10	20	4	1	1	1	133	14.3
14	Jordan Schroeder +	CLE	Č	48	14	22	36	-12	14	1	4	0	0	118	11.9
17	Terry Broadhurst	CLE	LW	49	13	19	32	-16	8	3	2	1	0	120	10.8
16	Miles Koules *	CLE	RW	68	13	14	27	-17	10	6	0	1	Ö	123	10.6
28	Zac Dalpe	CLE	C	35	11	15	26	-7	35	4	1	3	2	141	7.8
27	Calvin Thurkauf *	CLE	Č	75	11	13	24	-12	40	0	0	2	0	101	10.9
24	Cameron Gaunce +	CLE	D	67	3	21	24	0	96	0	0	1	1	76	3.9
3	Brady Austin	CLE	D	65	6	17	23	2	42	0	0	Ö	0	107	5.6
21	Sam Vigneault *	CLE	C	56	9	13	22	-7	42	4	0	0	0	56	16.1
57	Paul Bittner	CLE	LW	52	9	9	18	-/ -12	17	6	0	4	0	108	8.3
20	Justin Scott +	CLE	C	73	6	12	18	-12 -9	73	0	1	1	0	112	5.4
90	Nathan Gerbe	CLE	C	24	4	14	18	-11	75 16	0	0	1	1	74	5.4
46	Dean Kukan +	CLE	D	32	1	14	15	-3	20	1	0	Ö	0	56	1.8
65	Garret Cockerill *	CLE	D	40	3	11	14	-4	32	1	0	0	0	59	5.1
18	Tyler Motte +	CLE	LW	17	9	2	11	-4	25	3	1	1	0	58	15.5
22	Joe Pendenza	CLE	C	46	6	4	10	-9	31	0	0	1	0	80	7.5
6	Ryan Collins *+	CLE	D	57	0	10	10	-20	39	0	0	Ö	0	62	0.0
18	Ryan Kujawinski	BNG	Č	5	1	1	2	-2	7	0	0	0	0	7	14.3
10	Nyun Kujuwinski	TUC	Č	19	0	2	2	5	4	0	0	0	0	, 17	0.0
		CLE	Č	17	4	1	5	-3	8	0	0	0	0	27	14.8
		TOTAL	Č	41	5	4	9	0	19	0	0	0	0	51	9.8
5	John Ramage +	CLE	Ď	33	2	7	9	-10	37	0	1	1	Ö	52	3.8
26	Doyle Somerby *	CLE	D	38	1	7	8	-19	33	0	0	0	Ö	31	3.2
13	Spencer Naas *	CLE	F	12	4	3	7	0	2	0	0	0	Ö	25	16.0
61	Grant Besse *	CLE	LW	11	1	6	7	5	0	0	0	0	Ö	23	4.3
7	Nick Moutrey +	CLE	LW	22	3	3	6	-3	18	1	1	0	Ö	41	7.3
, 34	Jacob Graves	CLE	D	23	3	3	6	-1	29	0	0	1	Ö	5	60.0
4	Blake Siebenaler	CLE	D	23	3	3	6	-6	2	0	0	0	Ö	25	12.0
29	Hayden Hodgson *	CLE	RW	41	3	3	6	-11	35	0	0	1	0	49	6.1
23	Sonny Milano +	CLE	LW	9	2	3	5	-4	4	1	0	1	0	17	11.8
53	Gabriel Carlsson *+	CLE	D	33	2	3	5	-3	14	0	0	0	0	30	6.7
61	Andre Benoit +	CLE	D	31	1	4	5	-1	22	0	0	0	0	46	2.2
19	Jefferson Dahl	CLE	F	7	2	2	4	0	0	0	0	0	0	15	13.3
64	Phil Lane +	MIL	RW	3	1	0	1	0	0	0	0	0	0	2	50.0
		BNG	F	3	0	0	0	0	0	0	0	0	0	2	0.0
		CLE	RW	4	1	2	3	5	6	0	0	0	0	1	100.0
		TOTAL	RW	10	2	2	4	5	6	0	0	0	0	5	40.0
8	Kale Kessy	MB	LW	1	0	0	0	0	5	0	0	0	0	0	0.0
	•	CLE	LW	15	1	3	4	1	56	0	0	0	0	14	7.1
		TOTAL	LW	16	1	3	4	1	61	0	0	0	0	14	7.1
64	Jordan Maletta +	CLE	C	28	0	4	4	1	32	0	0	0	0	25	0.0
8	Sam Kurker *+	CLE	RW	12	2	1	3	-1	4	0	0	0	0	17	11.8
11	Markus Hannikainen +	CLE	LW	8	0	3	3	1	0	0	0	0	0	20	0.0
2	Scott Savage *	CLE	D	16	0	3	3	-5	6	0	0	0	0	22	0.0
17	John Mitchell +	CLE	C	3	1	1	2	-2	0	0	0	0	0	6	16.7
44	Brett Gallant	CLE	LW	35	1	1	2	-8	66	0	0	0	0	22	4.5
82	Kevin Stenlund	CLE	C	7	0	2	2	-1	4	0	0	0	0	6	0.0
5	Ryan Murray	CLE	D	1	1	0	1	0	0	0	0	0	0	2	50.0
35	Matiss Kivlenieks *+	CLE	G	43	0	1	1	0	0	0	0	0	0	0	0.0
77	Josh Anderson +	CLE	RW	1	0	0	0	-2	0	0	0	0	0	7	0.0
2	Tyler Barnes +	CLE	RW	1	0	0	0	0	2	0	0	0	0	1	0.0
65	Markus Nutivaara +	CLE	D	3	0	0	0	-2	0	0	0	0	0	4	0.0
13	Bobby MacIntyre *+	CLE	LW	5	0	0	0	-2	0	0	0	0	0	2	0.0
19	Michael Kirkpatrick *+	CLE	C	6	0	0	0	-2	0	0	0	0	0	6	0.0
70	Joonas Korpisalo +	CLE	G	8	0	0	0	0	0	0	0	0	0	0	0.0
31	Ivan Kulbakov *+	CLE	G	8	0	0	0	0	2	0	0	0	0	0	0.0
39	Brad Thiessen	CLE	G	9	0	0	0	0	0	0	0	0	0	0	0.0
37	Jeff Zatkoff +	CLE	G	17	0	0	0	0	2	0	0	0	0	0	0.0
	TOTALS			76	195	315	503	-42	1,028	43	10	32	6	2244	8.4
NO.	GOALTENDER	GP	MII	N	w	L	ОТ	so	SA		SV	SV%	GA	GAA	
70	Joonas Korpisalo +	8	478:38		3	4	1	0	236		218	0.924	18	2.26	
39	Brad Thiessen	9	524:26		4	2	3	0	216		191	0.884	25	2.86	
35	Matiss Kivlenieks *+	43	2296:1		14	21	4	1	1128		1005	0.891	123	3.21	
37	Jeff Zatkoff	17	911:49		4	9	2	2	426		377	0.885	49	3.22	
31	Ivan Kulbakov +	8	345:49	9:00	0	5	0	0	165		142	0.861	23	3.99	
	Empty Net	47	59:18	:00					17				17	17.20	
	Totals	76	4616:1	5:00	25	41	7	3	2188		1933	0.883	255	3.31	

⁺ Inactive * Rookie

2017-18 SEASON IN REVIEW



ATLANTIC Tampa Bay Boston Toronto Florida Detroit Montreal Ottawa

NY Rangers

EACTEDN CONFEDENCE

EASI	EUIA		INL	.EU	CIA	CE		
RANK	GP	W	L	ОТ	GF	GA	PTS	
[1]	82	54	23	5	296	236	113	
[2]	82	50	20	12	270	214	112	
[4]	82	49	26	7	277	232	105	
[9]	82	44	30	8	248	246	96	
[13]	82	30	39	13	217	255	73	
[14]	82	29	40	13	209	264	71	
[15]	82	28	43	11	221	291	67	

Buffalo	[16]	82	25	45	12	199	280	62
METROPOLITAN	RANK	GP	w	L	ОТ	GF	GA	PTS
Washington	[3]	82	49	26	7	259	239	105
Pittsburgh	[5]	82	47	29	6	272	250	100
Philadelphia	[6]	82	42	26	14	251	243	98
Columbus	[7]	82	45	30	7	242	230	97
New Jersey	[8]	82	44	29	9	248	244	97
Carolina	[10]	82	36	35	11	228	256	83
NY Islanders	[11]	82	35	37	10	264	296	80

WESTERN CONFERENCE

CENTRAL	RANK	GP	W	L	ОТ	GF	GA	PTS
Nashville	[1]	82	53	18	11	267	211	117
Winnipeg	[2]	82	52	20	10	277	218	114
Minnesota	[4]	82	45	26	11	253	232	101
Colorado	[8]	82	43	30	9	257	237	95
St. Louis	[9]	82	44	32	6	226	222	94
Dallas	[10]	82	42	32	8	235	225	92
Chicago	[13]	82	33	39	10	229	256	76

PACIFIC	RANK	GP	W	L	ОТ	GF	GA	PTS
Vegas	[3]	82	51	24	7	272	228	109
Anaheim	[5]	82	44	25	13	235	216	101
San Jose	[6]	82	45	27	10	252	229	100
Los Angeles	[7]	82	45	29	8	239	203	98
Calgary	[11]	82	37	35	10	218	248	84
Edmonton	[12]	82	36	40	6	234	263	78
Vancouver	[14]	82	31	40	11	218	264	73
Arizona	[15]	82	29	41	12	208	256	70

2018 STANLEY CUP PLAYOFF RESULTS

34

82

EASTERN CONFERENCE QUARTERFINALS

[12]

Tampa Bay defeated New Jersey, 4-1 Boston defeated Toronto, 4-3

Washington defeated Columbus, 4-2

Pittsburgh defeated Philadelphia 4-2

WESTERN CONFERENCE QUARTERFINALS

Nashville defeated Colorado, 4-2 Winnipeg defeated Minnesota, 4-1 Vegas defeated Los Angeles, 4-0 San Jose defeated Anaheim, 4-0

EASTERN CONFERENCE SEMIFINALS

Tampa Bay defeated Boston, 4-1 Washington defeated Pittsburgh, 4-2

WESTERN CONFERENCE SEMIFINALS

Winnipeg defeated Nashville, 4-3 Vegas defeated San Jose, 4-2

EASTERN CONFERENCE FINALS

Washington defeated Tampa Bay, 4-3

WESTERN CONFERENCE FINALS

Vegas defeated Winnipeg, 4-1

STANLEY CUP FINAL

Washington defeated Vegas, 4-1

2017-18 NHL AWARDS

STANLEY CUP

Washington Capitals

PRESIDENTS' TROPHY

Nashville Predators

PRINCE OF WALES TROPHY

Washington Capitals

CLARENCE S. CAMPBELL BOWL

Vegas Golden Knights

CONN SMYTHE TROPHY

Alex Ovechkin

Washington Capitals

ART ROSS TROPHY (Scoring leader)

Connor McDavid

Edmonton Oilers

MAURICE RICHARD TROPHY

(Goal-scoring leader)

Alex Ovechkin

Washington Capitals

WILLIAM M. JENNINGS TROPHY

(Goaltender(s) for team allowing fewest goals) Los Angeles Kings

Jonathan Ouick

HART MEMORIAL TROPHY

(Most valuable player)

Taylor Hall

New Jersey Devils

TED LINDSAY AWARD

(Most outstanding player as voted on by fellow **NHLPA** members)

Connor McDavid

Edmonton Oilers

VEZINA TROPHY

(Outstanding goaltender)

Pekka Rinne

268

231

77

Nashville Predators

CALDER MEMORIAL TROPHY (Outstanding first year player)

Mathew Barzal **New York Islanders**

FRANK J. SELKE TROPHY

(Outstanding defensive forward)

Anze Kopitar

Los Angeles Kings

JAMES NORRIS MEMORIAL TROPHY

(Outstanding defenseman)

Victor Hedman Tampa Bay Lightning

KING CLANCY MEMORIAL TROPHY

(Humanitarian contribution to hockey)

Daniel and Henrik Sedin Vancouver Canucks

MESSIER LEADERSHIP AWARD

Deryk Engelland

Vegas Golden Knights

BILL MASTERTON MEMORIAL TROPHY (Perserverance, sportsmanship and dedication to

hockey)

Brian Boyle New Jersey Devils

LADY BYNG MEMORIAL TROPHY

(Sportsmanship and gentlemanly conduct)

William Karlsson Vegas Golden Knights

JACK ADAMS AWARD (Outstanding coach)

Gerard Gallant Vegas Golden Knights

GENERAL MANAGER OF THE YEAR

George McPhee

Vegas Golden Knights

WILIE O'REE COMMUNITY HERO AWARD

Darcy Haugan

Humbolt Broncos

NHL FIRST ALL-STAR TEAM

Pos.	Name	Team
LW	Taylor Hall	New Jersey Devils
C	Connor McDavid	Edmonton Oilers
RW	Nikita Kucherov	Tampa Bay Lightning
D	Drew Doughty	Los Angeles Kings
D	Victor Hedman	Tampa Bay Lightning
G	Pekka Rinne	Nashville Predators

NHL SECOND ALL-STAR TEAM

Pos.	Name	Team
LW	Claude Giroux	Philadelphia Flyers
C	Nathan MacKinnon	Colorado Avalanche
RW	Blake Wheeler	Winnipeg Jets
D	P.K. Subban	Nashville Predators
D	Seth Jones Col	umbus Blue Jackets
G	Connor Hellebuyck	Winnipea Jets

NHL ALL-ROOKIE TEAM

Pos.	Name	Team
F	Mathew Barzal	New York Islanders
F	Brock Boeser	Vancouver Canucks
F	Clayton Keller	Arizona Coyotes
D	Will Butcher	New Jersey Devils
D	Charlie McAvoy	Boston Bruins
G	Juuse Saros	Nashville Predators

2017-19 NILL LEADEDS

RK	PLAYER	TEAM	GP	TOI/G	G	Α	PTS	+/-	PIM	PP	SHG	GW	S	S %
1	Connor McDavid	EDM	82	21:33	41	67	108	20	26	5	1	7	274	15.0
2	Claude Giroux	PHI	82	20:21	34	68	102	28	20	9	0	1	193	17.6
3	Nikita Kucherov	TBL	80	19:49	39	61	100	15	42	8	0	7	279	14.0
4	Evgeni Malkin	PIT	78	18:59	42	56	98	16	87	14	0	7	239	17.6
5	Nathan MacKinnon	COL	74	19:54	39	58	97	11	55	12	0	12	284	13.7
6	Taylor Hall	NJD	76	19:08	39	54	93	14	34	13	1	7	278	14.0
7	Anze Kopitar	LAK	82	22:05	35	57	92	21	20	7	0	6	200	17.5
	Phil Kessel	PIT	82	18:41	34	58	92	-4	36	12	0	6	261	13.0
9	Blake Wheeler	WPG	81	20:15	23	68	91	13	52	6	0	2	246	9.3
10	Sidney Crosby	PIT	82	20:41	29	60	89	0	46	9	0	6	247	11.7
11	Alex Ovechkin	WSH	82	20:08	49	38	87	3	32	17	0	7	355	13.8
12	Steven Stamkos	TBL	78	18:46	27	59	86	18	72	15	0	1	212	12.7
13	Brad Marchand	BOS	68	19:42	34	51	85	25	63	8	1	8	182	18.7
	Mathew Barzal *	NYI	82	17:45	22	63	85	1	30	5	0	4	170	12.9
	Jakub Voracek	PHI	82	19:27	20	65	85	10	50	5	0	3	228	8.8
16	John Tavares	NYI	82	19:55	37	47	84	-12	26	12	2	3	257	14.4
	Mikko Rantanen	COL	81	18:57	29	55	84	0	34	12	0	3	178	16.3
	Johnny Gaudreau	CGY	80	19:25	24	60	84	2	26	3	0	4	227	10.6
19	Evgeny Kuznetsov	WSH	79	18:48	27	56	83	3	48	7	1	8	187	14.4
20	Artemi Panarin	CBJ	81	20:07	27	55	82	23	26	7	0	5	228	11.8
21	David Pastrnak	BOS	82	17:57	35	45	80	10	37	13	0	5	246	14.2
22	Jamie Benn	DAL	82	19:49	36	43	79	20	54	9	1	7	241	14.9
23	William Karlsson	VGK	82	18:43	43	35	78	49	12	8	4	6	184	23.4
	Tyler Seguin	DAL	82	20:54	40	38	78	12	43	14	1	6	335	11.9
	Aleksander Barkov	FLA	79	22:04	27	51	78	9	14	5	5	3	256	10.5
DEF RK	ENSEMEN SCORING LEA													
III	PLAYER	ADERS TEAM	GP	TOI/G	G	Α	PTS	+/-	PIM	PP	SHG	GW	S	S %
		TEAM WSH	82	24:46	15	53	PTS 68	+/-	32	4	0	4	237	S % 6.3
1 2	PLAYER	TEAM												6.3
1	PLAYER John Carlson	TEAM WSH	82	24:46	15	53	68	0	32	4	0	4 2 3	237	6.3 3.6 3.9
1 2 4	PLAYER John Carlson Brent Burns	TEAM WSH SJS DAL PHI	82 82 82 78	24:46 25:14	15 12	53 55 59 52	68 67 67 65	0 -16 10 10	32 46 26 25	4 5 1 7	0 0 0	4 2 3 2	237 332	6.3 3.6 3.9 5.9
1 2 4 5	PLAYER John Carlson Brent Burns John Klingberg Shayne Gostisbehere Victor Hedman	TEAM WSH SJS DAL PHI TBL	82 82 82 78 77	24:46 25:14 24:04 21:27 25:51	15 12 8 13 17	53 55 59 52 46	68 67 67 65 63	0 -16 10 10 32	32 46 26 25 54	4 5 1 7 2	0 0 0 0	4 2 3 2 1	237 332 204 221 216	6.3 3.6 3.9 5.9 7.9
1 2 4 5 6	PLAYER John Carlson Brent Burns John Klingberg Shayne Gostisbehere Victor Hedman Erik Karlsson	TEAM WSH SJS DAL PHI TBL OTT	82 82 82 78 77 71	24:46 25:14 24:04 21:27 25:51 26:44	15 12 8 13 17 9	53 55 59 52 46 53	68 67 67 65 63 62	0 -16 10 10 32 -25	32 46 26 25 54 36	4 5 1 7 2 3	0 0 0 0 0	4 2 3 2 1 2	237 332 204 221 216 196	6.3 3.6 3.9 5.9 7.9 4.6
1 2 4 5 6 7	PLAYER John Carlson Brent Burns John Klingberg Shayne Gostisbehere Victor Hedman Erik Karlsson Drew Doughty	TEAM WSH SJS DAL PHI TBL OTT LAK	82 82 82 78 77 71 82	24:46 25:14 24:04 21:27 25:51 26:44 26:50	15 12 8 13 17 9	53 55 59 52 46 53 50	68 67 67 65 63 62 60	0 -16 10 10 32 -25 23	32 46 26 25 54 36 54	4 5 1 7 2 3 3	0 0 0 0 0 0	4 2 3 2 1 2 4	237 332 204 221 216 196 205	6.3 3.6 3.9 5.9 7.9 4.6 4.9
1 2 4 5 6	John Carlson Brent Burns John Klingberg Shayne Gostisbehere Victor Hedman Erik Karlsson Drew Doughty P.K. Subban	TEAM WSH SJS DAL PHI TBL OTT LAK NSH	82 82 82 78 77 71 82 82	24:46 25:14 24:04 21:27 25:51 26:44 26:50 24:06	15 12 8 13 17 9 10	53 55 59 52 46 53 50 43	68 67 67 65 63 62 60	0 -16 10 10 32 -25 23 18	32 46 26 25 54 36 54 82	4 5 1 7 2 3 3 5	0 0 0 0 0 0 1	4 2 3 2 1 2 4 2	237 332 204 221 216 196 205 207	6.3 3.6 3.9 5.9 7.9 4.6 4.9 7.7
1 2 4 5 6 7 8	John Carlson Brent Burns John Klingberg Shayne Gostisbehere Victor Hedman Erik Karlsson Drew Doughty P.K. Subban Torey Krug	TEAM WSH SJS DAL PHI TBL OTT LAK NSH BOS	82 82 82 78 77 71 82 82	24:46 25:14 24:04 21:27 25:51 26:44 26:50 24:06 20:24	15 12 8 13 17 9 10 16	53 55 59 52 46 53 50 43 45	68 67 67 65 63 62 60 59	0 -16 10 10 32 -25 23 18 0	32 46 26 25 54 36 54 82 36	4 5 1 7 2 3 3 5	0 0 0 0 0 0 1	4 2 3 2 1 2 4 2 4	237 332 204 221 216 196 205 207 197	6.3 3.6 3.9 5.9 7.9 4.6 4.9 7.7
1 2 4 5 6 7	John Carlson Brent Burns John Klingberg Shayne Gostisbehere Victor Hedman Erik Karlsson Drew Doughty P.K. Subban Torey Krug Seth Jones	TEAM WSH SJS DAL PHI TBL OTT LAK NSH BOS CBJ	82 82 82 78 77 71 82 82 76 78	24:46 25:14 24:04 21:27 25:51 26:44 26:50 24:06 20:24 24:36	15 12 8 13 17 9 10 16 14	53 55 59 52 46 53 50 43 45 41	68 67 67 65 63 62 60 59 59	0 -16 10 10 32 -25 23 18 0	32 46 26 25 54 36 54 82 36 30	4 5 1 7 2 3 3 5 5	0 0 0 0 0 0 1 0	4 2 3 2 1 2 4 2 4	237 332 204 221 216 196 205 207 197 249	6.3 3.6 3.9 5.9 7.9 4.6 4.9 7.7 7.1 6.4
1 2 4 5 6 7 8	John Carlson Brent Burns John Klingberg Shayne Gostisbehere Victor Hedman Erik Karlsson Drew Doughty P.K. Subban Torey Krug Seth Jones Tyson Barrie	TEAM WSH SJS DAL PHI TBL OTT LAK NSH BOS CBJ COL	82 82 82 78 77 71 82 82 76 78 68	24:46 25:14 24:04 21:27 25:51 26:44 26:50 24:06 20:24 24:36 22:41	15 12 8 13 17 9 10 16 14 16	53 55 59 52 46 53 50 43 45 41	68 67 67 65 63 62 60 59 59	0 -16 10 10 32 -25 23 18 0 10 -15	32 46 26 25 54 36 54 82 36 30 22	4 5 1 7 2 3 3 5 5 7	0 0 0 0 0 0 1 0	4 2 3 2 1 2 4 2 4 4 3	237 332 204 221 216 196 205 207 197 249 178	6.3 3.6 3.9 5.9 7.9 4.6 4.9 7.7 7.1 6.4
1 2 4 5 6 7 8 10	PLAYER John Carlson Brent Burns John Klingberg Shayne Gostisbehere Victor Hedman Erik Karlsson Drew Doughty P.K. Subban Torey Krug Seth Jones Tyson Barrie Keith Yandle	TEAM WSH SJS DAL PHI TBL OTT LAK NSH BOS CBJ COL FLA	82 82 82 78 77 71 82 82 76 78 68	24:46 25:14 24:04 21:27 25:51 26:44 26:50 24:06 20:24 24:36 22:41 24:29	15 12 8 13 17 9 10 16 14 16 14	53 55 59 52 46 53 50 43 45 41 43	68 67 67 65 63 62 60 59 59 57 57	0 -16 10 10 32 -25 23 18 0 10 -15	32 46 26 25 54 36 54 82 36 30 22 35	4 5 1 7 2 3 3 5 5 7 7	0 0 0 0 0 0 1 0 1 0	4 2 3 2 1 2 4 2 4 4 2 4 3 1	237 332 204 221 216 196 205 207 197 249 178 179	6.3 3.6 3.9 5.9 7.9 4.6 4.9 7.7 7.1 6.4 7.9
1 2 4 5 6 7 8 10 12	PLAYER John Carlson Brent Burns John Klingberg Shayne Gostisbehere Victor Hedman Erik Karlsson Drew Doughty P.K. Subban Torey Krug Seth Jones Tyson Barrie Keith Yandle Alex Pietrangelo	TEAM WSH SJS DAL PHI TBL OTT LAK NSH BOS CBJ COL FLA STL	82 82 82 78 77 71 82 82 76 78 68 82 78	24:46 25:14 24:04 21:27 25:51 26:44 26:50 24:06 20:24 24:36 22:41 24:29 25:44	15 12 8 13 17 9 10 16 14 16 14 8	53 55 59 52 46 53 50 43 45 41 43 48 39	68 67 67 65 63 62 60 59 59 57 57	0 -16 10 10 32 -25 23 18 0 10 -15 7	32 46 26 25 54 36 54 82 36 30 22 35 22	4 5 1 7 2 3 3 5 5 7 7 1 3	0 0 0 0 0 0 1 0 1 0	4 2 3 2 1 2 4 2 4 4 3 1 5	237 332 204 221 216 196 205 207 197 249 178 179 216	6.3 3.6 3.9 5.9 7.9 4.6 4.9 7.7 7.1 6.4 7.9 4.5
1 2 4 5 6 7 8 10 12 13 14	PLAYER John Carlson Brent Burns John Klingberg Shayne Gostisbehere Victor Hedman Erik Karlsson Drew Doughty P.K. Subban Torey Krug Seth Jones Tyson Barrie Keith Yandle Alex Pietrangelo Roman Josi	TEAM WSH SJS DAL PHI TBL OTT LAK NSH BOS CBJ COL FLA STL NSH	82 82 82 78 77 71 82 82 76 78 68 82 78	24:46 25:14 24:04 21:27 25:51 26:44 26:50 24:06 20:24 24:36 22:41 24:29 25:44 24:28	15 12 8 13 17 9 10 16 14 16 14 8 15	53 55 59 52 46 53 50 43 45 41 43 48 39 39	68 67 67 65 63 62 60 59 59 57 57 56 54	0 -16 10 10 32 -25 23 18 0 10 -15 7 8	32 46 26 25 54 36 54 82 36 30 22 35 22	4 5 1 7 2 3 3 5 5 7 7 1 3 7	0 0 0 0 0 0 1 0 1 0 0	4 2 3 2 1 2 4 4 2 4 4 3 3 1 5 3 3	237 332 204 221 216 196 205 207 197 249 178 179 216 253	6.3 3.6 3.9 5.9 7.9 4.6 4.9 7.7 7.1 6.4 7.9 4.5 6.9
1 2 4 5 6 7 8 10 12	John Carlson Brent Burns John Klingberg Shayne Gostisbehere Victor Hedman Erik Karlsson Drew Doughty P.K. Subban Torey Krug Seth Jones Tyson Barrie Keith Yandle Alex Pietrangelo Roman Josi Morgan Rielly	TEAM WSH SJS DAL PHI TBL OTT LAK NSH BOS CBJ COL FLA STL NSH TOR	82 82 82 78 77 71 82 82 76 68 82 78 75	24:46 25:14 24:04 21:27 25:51 26:44 26:50 24:06 20:24 24:36 22:41 24:29 25:44 24:28 21:35	15 12 8 13 17 9 10 16 14 16 14 8 15 14 6	53 55 59 52 46 53 50 43 45 41 43 48 39 39	68 67 67 65 63 62 60 59 59 57 57 56 54 53	0 -16 10 10 32 -25 23 18 0 10 -15 7 8 24 -4	32 46 26 25 54 36 54 82 36 30 22 35 22 24	4 5 1 7 2 3 3 5 5 7 7 1 3 7	0 0 0 0 0 0 1 0 1 0 0 0	4 2 3 2 1 2 4 4 2 4 4 3 1 5 3 0 0	237 332 204 221 216 196 205 207 197 249 178 179 216 253 182	6.3 3.6 3.9 5.9 7.9 4.6 4.9 7.7 7.1 6.4 7.9 4.5 6.9 5.5
1 2 4 5 6 7 8 10 12 13 14 15	John Carlson Brent Burns John Klingberg Shayne Gostisbehere Victor Hedman Erik Karlsson Drew Doughty P.K. Subban Torey Krug Seth Jones Tyson Barrie Keith Yandle Alex Pietrangelo Roman Josi Morgan Rielly Jake Gardiner	TEAM WSH SJS DAL PHI TBL OTT LAK NSH BOS CBJ COL FLA STL NSH TOR	82 82 82 78 77 71 82 82 76 78 68 82 75 76	24:46 25:14 24:04 21:27 25:51 26:44 26:50 24:06 20:24 24:36 22:41 24:29 25:44 24:28 21:35 22:31	15 12 8 13 17 9 10 16 14 16 14 8 15 14 6	53 55 59 52 46 53 50 43 45 41 43 48 39 39 46 47	68 67 67 65 63 62 60 59 59 57 57 56 54 53 52	0 -16 10 10 32 -25 23 18 0 10 -15 7 8 24 -4 9	32 46 26 25 54 36 54 82 36 30 22 35 22 24 14	4 5 1 7 2 3 3 5 5 7 7 1 3 7	0 0 0 0 0 0 1 0 1 0 0 0 0	4 2 3 2 1 1 2 4 4 4 3 1 1 5 5 3 0 0 0	237 332 204 221 216 196 205 207 197 249 178 179 216 253 182 133	6.3 3.6 3.9 5.9 7.9 4.6 4.9 7.7 7.1 6.4 7.9 4.5 6.9 5.5 3.3
1 2 4 5 6 7 8 10 12 13 14	John Carlson Brent Burns John Klingberg Shayne Gostisbehere Victor Hedman Erik Karlsson Drew Doughty P.K. Subban Torey Krug Seth Jones Tyson Barrie Keith Yandle Alex Pietrangelo Roman Josi Morgan Rielly Jake Gardiner Kris Letang	TEAM WSH SJS DAL PHI TBL OTT LAK NSH BOS CBJ COL FLA STL NSH TOR TOR PIT	82 82 82 78 77 71 82 82 76 78 68 82 78 82 78	24:46 25:14 24:04 21:27 25:51 26:44 26:50 24:06 20:24 24:36 22:41 24:29 25:44 24:28 21:35 22:31 25:19	15 12 8 13 17 9 10 16 14 16 14 8 15 14 6 5	53 55 59 52 46 53 50 43 45 41 43 48 39 39 46 47 42	68 67 67 65 63 62 60 59 57 57 56 54 53 52 52	0 -16 10 10 32 -25 23 18 0 10 -15 7 8 24 -4 9 -9	32 46 26 25 54 36 54 82 36 30 22 35 22 24 14 32 56	4 5 1 7 2 3 3 5 5 7 7 1 3 7 1 1 4	0 0 0 0 0 0 1 0 1 0 0 0 0 0	4 2 3 2 1 1 2 4 4 4 3 1 5 5 3 0 0 0 1	237 332 204 221 216 196 205 207 197 249 178 179 216 253 182 133 222	6.3 3.6 3.9 5.9 7.9 4.6 4.9 7.7 7.1 6.4 7.9 5.5 3.3 3.8 4.1
1 2 4 5 6 7 8 10 12 13 14 15 17	John Carlson Brent Burns John Klingberg Shayne Gostisbehere Victor Hedman Erik Karlsson Drew Doughty P.K. Subban Torey Krug Seth Jones Tyson Barrie Keith Yandle Alex Pietrangelo Roman Josi Morgan Rielly Jake Gardiner Kris Letang Ryan Suter	TEAM WSH SJS DAL PHI TBL OTT LAK NSH BOS CBJ COL FLA STL NSH TOR TOR PIT MIN	82 82 82 78 77 71 82 82 76 78 68 82 75 76 82 79	24:46 25:14 24:04 21:27 25:51 26:44 26:50 24:06 20:24 24:36 22:41 24:29 25:44 24:28 21:35 22:31 25:19 26:46	15 12 8 13 17 9 10 16 14 16 14 8 15 14 6 5 9	53 55 59 52 46 53 50 43 45 41 43 48 39 39 46 47 42 45	68 67 67 65 63 62 60 59 57 57 56 54 53 52 52 51	0 -16 10 10 32 -25 23 18 0 10 -15 7 8 24 -4 9 -9 -1	32 46 26 25 54 36 54 82 36 30 22 35 22 24 14 32 56 34	4 5 1 7 2 3 3 5 5 7 7 1 3 7 1 1 4 1	0 0 0 0 0 0 1 0 1 0 0 0 0 0 0 0 0 0 0 0	4 2 3 2 1 1 2 4 4 4 3 1 5 5 3 0 0 1 2 2	237 332 204 221 216 196 205 207 197 249 178 179 216 253 182 133 222 149	6.3 3.6 3.9 5.9 7.9 4.6 4.9 7.7 7.1 6.4 7.9 5.5 3.3 3.8 4.1 4.0
1 2 4 5 6 7 8 10 12 13 14 15 17 19	John Carlson Brent Burns John Klingberg Shayne Gostisbehere Victor Hedman Erik Karlsson Drew Doughty P.K. Subban Torey Krug Seth Jones Tyson Barrie Keith Yandle Alex Pietrangelo Roman Josi Morgan Rielly Jake Gardiner Kris Letang Ryan Suter Matt Dumba	TEAM WSH SJS DAL PHI TBL OTT LAK NSH BOS CBJ COL FLA STL NSH TOR TOR PIT MIN MIN	82 82 82 78 77 71 82 82 76 78 68 82 78 75 76 82 79	24:46 25:14 24:04 21:27 25:51 26:44 26:50 24:06 20:24 24:36 22:41 24:29 25:44 24:28 21:35 22:31 25:19 26:46 23:48	15 12 8 13 17 9 10 16 14 16 14 8 15 14 6 5 9 6	53 55 59 52 46 53 50 43 45 41 43 48 39 39 46 47 42 45 36	68 67 67 65 63 62 60 59 57 57 56 54 53 52 52 51 51	0 -16 10 10 32 -25 23 18 0 10 -15 7 8 24 -4 9 -9 -1 15	32 46 26 25 54 36 54 82 36 30 22 35 22 24 14 32 56 34 41	4 5 1 7 2 3 3 5 5 7 7 1 3 7 1 1 4 1	0 0 0 0 0 0 1 0 0 0 0 0 0 0 0 0 0 0 0 0	4 2 3 2 1 2 4 4 4 3 1 5 3 0 0 0 1 2 4	237 332 204 221 216 196 205 207 197 249 178 179 216 253 182 133 222 149 176	6.3 3.6 3.9 5.9 7.9 4.6 4.9 7.7 7.1 6.4 7.9 4.5 6.9 5.5 3.3 3.8 4.1 4.0 8.0
1 2 4 5 6 7 8 10 12 13 14 15 17 19 20	John Carlson Brent Burns John Klingberg Shayne Gostisbehere Victor Hedman Erik Karlsson Drew Doughty P.K. Subban Torey Krug Seth Jones Tyson Barrie Keith Yandle Alex Pietrangelo Roman Josi Morgan Rielly Jake Gardiner Kris Letang Ryan Suter Matt Dumba Dustin Byfuglien	TEAM WSH SJS DAL PHI TBL OTT LAK NSH BOS CBJ COL FLA STL NSH TOR TOR PIT MIN MIN WPG	82 82 82 78 77 71 82 82 76 78 68 82 78 75 76 82 79 78	24:46 25:14 24:04 21:27 25:51 26:44 26:50 24:06 20:24 24:36 22:41 24:29 25:44 24:28 21:35 22:31 25:19 26:46 23:48 24:20	15 12 8 13 17 9 10 16 14 16 14 8 15 14 6 5 9 6	53 55 59 52 46 53 50 43 45 41 43 48 39 39 46 47 42 45 36 37	68 67 67 65 63 62 60 59 57 57 56 54 53 52 52 51 51 50 45	0 -16 10 10 32 -25 23 18 0 10 -15 7 8 24 -4 9 -9 -1 15 15	32 46 26 25 54 36 54 82 36 30 22 35 22 24 14 32 56 34 41	4 5 1 7 2 3 3 5 5 7 7 1 3 7 1 4 1 2 4	0 0 0 0 0 0 1 0 0 0 0 0 0 0 0 0 0 0 0 0	4 2 3 2 1 2 4 4 2 4 4 3 1 5 3 0 0 0 1 2 4 1 1	237 332 204 221 216 196 205 207 197 249 178 179 216 253 182 133 222 149 176 193	6.3 3.6 3.9 5.9 7.9 4.6 4.9 7.7 7.1 6.4 7.9 4.5 6.9 5.5 3.3 3.8 4.0 8.0 4.1
1 2 4 5 6 7 8 10 12 13 14 15 17 19 20 21	John Carlson Brent Burns John Klingberg Shayne Gostisbehere Victor Hedman Erik Karlsson Drew Doughty P.K. Subban Torey Krug Seth Jones Tyson Barrie Keith Yandle Alex Pietrangelo Roman Josi Morgan Rielly Jake Gardiner Kris Letang Ryan Suter Matt Dumba Dustin Byfuglien Dougie Hamilton	TEAM WSH SJS DAL PHI TBL OTT LAK NSH BOS CBJ COL FLA STL NSH TOR TOR PIT MIN MIN WPG CGY	82 82 82 78 77 71 82 82 76 78 68 82 78 75 76 82 79 78 82 69 82	24:46 25:14 24:04 21:27 25:51 26:44 26:50 24:06 20:24 24:36 22:41 24:29 25:44 24:28 21:35 22:31 25:19 26:46 23:48 24:20 21:31	15 12 8 13 17 9 10 16 14 16 14 8 15 14 6 5 9 6	53 55 59 52 46 53 50 43 45 41 43 48 39 39 46 47 42 45 36 37 27	68 67 67 65 63 62 60 59 59 57 56 54 53 52 52 51 51 50 45	0 -16 10 10 32 -25 23 18 0 10 -15 7 8 24 -4 9 -9 -1 15 15 1	32 46 26 25 54 36 54 82 36 30 22 35 22 24 14 32 56 34 41 112 64	4 5 1 7 2 3 3 5 5 7 7 1 3 7 1 4 1 2 4 6	0 0 0 0 0 0 1 0 0 0 0 0 0 0 0 0 0 0 0 0	4 2 3 2 1 2 4 4 2 4 4 3 1 5 3 0 0 0 1 2 4 1 4	237 332 204 221 216 196 205 207 197 249 178 179 216 253 182 133 222 149 176 193 270	6.3 3.6 3.9 5.9 7.9 4.6 4.9 7.7 7.1 6.4 7.9 4.5 6.9 5.5 3.3 3.8 4.1 4.0 8.0 4.1 6.3
1 2 4 5 6 7 8 10 12 13 14 15 17 19 20	John Carlson Brent Burns John Klingberg Shayne Gostisbehere Victor Hedman Erik Karlsson Drew Doughty P.K. Subban Torey Krug Seth Jones Tyson Barrie Keith Yandle Alex Pietrangelo Roman Josi Morgan Rielly Jake Gardiner Kris Letang Ryan Suter Matt Dumba Dustin Byfuglien	TEAM WSH SJS DAL PHI TBL OTT LAK NSH BOS CBJ COL FLA STL NSH TOR TOR PIT MIN MIN WPG	82 82 82 78 77 71 82 82 76 78 68 82 78 75 76 82 79 78	24:46 25:14 24:04 21:27 25:51 26:44 26:50 24:06 20:24 24:36 22:41 24:29 25:44 24:28 21:35 22:31 25:19 26:46 23:48 24:20	15 12 8 13 17 9 10 16 14 16 14 8 15 14 6 5 9 6	53 55 59 52 46 53 50 43 45 41 43 48 39 39 46 47 42 45 36 37	68 67 67 65 63 62 60 59 57 57 56 54 53 52 52 51 51 50 45	0 -16 10 10 32 -25 23 18 0 10 -15 7 8 24 -4 9 -9 -1 15 15	32 46 26 25 54 36 54 82 36 30 22 35 22 24 14 32 56 34 41	4 5 1 7 2 3 3 5 5 7 7 1 3 7 1 4 1 2 4	0 0 0 0 0 0 1 0 0 0 0 0 0 0 0 0 0 0 0 0	4 2 3 2 1 2 4 4 2 4 4 3 1 5 3 0 0 0 1 2 4 1 1	237 332 204 221 216 196 205 207 197 249 178 179 216 253 182 133 222 149 176 193	6.3 3.6 3.9 5.9 7.9 4.6 4.9 7.7 7.1 6.4 7.9 4.5 6.9 5.5 3.3 3.8 4.0 4.0 4.0

23

24 25

26

Oliver Ekman-Larsson

Jeff Petry

Nick Leddy

Jake Muzzin

ARI

MTL

NYI

LAK

82

82

80

23:40

23:29

22:25

21:39

14

12 10

42 42

42

42

-28

-30

-42

10

44

28

20

40

0

0

3 2 1

202

178

153

154

6.9

6.7

6.5

5.2

GOALS

RK PLAYER **TEAM** GP G Alex Ovechkin WSH 49 82 WPG 2 Patrik Laine 82 44 William Karlsson VGK 82 43 Evgeni Malkin PIT 78 42 Eric Staal MIN 82 42 Connor McDavid EDM 82 41 Tyler Seguin DAL 82 40 Anders Lee NYI 82 40 Nikita Kucherov TBL 80 39 Nathan MacKinnon COL 74 39 NJD 76 39 Taylor Hall NYI 82 37 12 John Tavares Jamie Benn DAL 82 36 James van Riemsdyk TOR 36

ASSISTS

RK	PLAYER	TEAM	GP	Α
1	Claude Giroux	PHI	82	68
	Blake Wheeler	WPG	81	68
3	Connor McDavid	EDM	82	67
4	Jakub Voracek	PHI	82	65
5	Mathew Barzal *	NYI	82	63
6	Nikita Kucherov	TBL	80	61
7	Sidney Crosby	PIT	82	60
	Johnny Gaudreau	CGY	80	60
9	Steven Stamkos	TBL	78	59
	John Klingberg	DAL	82	59
11	Nathan MacKinnon	COL	74	58
	Phil Kessel	PIT	82	58
13	Anze Kopitar	LAK	82	57
14	Evgeni Malkin	PIT	78	56
	Evgeny Kuznetsov	WSH	79	56

+/- RATING

RK	PLAYER	TEAM	GP	+/-
1	William Karlsson	VGK	82	49
2	Jonathan Marchessault	VGK	77	36
3	Sean Couturier	PHI	82	34
	Josh Manson	ANA	80	34
	Yanni Gourde *	TBL	82	34
6	Victor Hedman	TBL	77	32
7	Dustin Brown	LAK	81	31
	Reilly Smith	VGK	67	31
9	Anton Stralman	TBL	80	29
10	Claude Giroux	PHI	82	28
11	Patrik Nemeth	COL	68	27
	Filip Forsberg	NSH	67	27
13	Brayden McNabb	VGK	76	26
	Ryan Ellis	NSH	44	26

POWER PLAY GOALS

RK	PLAYER	TEAM	GP	PPG
1	Patrik Laine	WPG	82	20
2	Alex Ovechkin	WSH	82	17
3	Steven Stamkos	TBL	78	15
	Ryan O'Reilly	BUF	81	15
	Patric Hornqvist	PIT	70	15
6	Evgeni Malkin	PIT	78	14
	Tyler Seguin	DAL	82	14
	Anders Lee	NYI	82	14
	Mika Zibanejad	NYR	72	14
10	Taylor Hall	NJD	76	13
	Vincent Trocheck	FLA	82	13
	David Pastrnak	BOS	82	13
	Filip Forsberg	NSH	67	13

POWER PLAY ASSISTS

	/ * * * * * * * * * * * * * * * * * * *			
RK	PLAYER	TEAM	GP	PPA
1	Blake Wheeler	WPG	81	34
2	Phil Kessel	PIT	82	30
	Jakub Voracek	PHI	82	30
4	Sidney Crosby	PIT	82	29
5	Nikita Kucherov	TBL	80	28
	John Carlson	WSH	82	28
7	Claude Giroux	PHI	82	27
8	Shayne Gostisbehere	PHI	78	26
	Josh Bailey	NYI	76	26
10	Evgeni Malkin	PIT	78	24
	Taylor Hall	NJD	76	24
	Victor Hedman	TBL	77	24
	Morgan Rielly	TOR	76	24

POWER PLAY POINTS

RK	PLAYER	TEAM	GP	PPP
1	Phil Kessel	PIT	82	42
2	Blake Wheeler	WPG	81	40
3	Evgeni Malkin	PIT	78	38
	Sidney Crosby	PIT	82	38
5	Taylor Hall	NJD	76	37
6	Claude Giroux	PHI	82	36
	Nikita Kucherov	TBL	80	36
8	Mikko Rantanen	COL	81	35
	Jakub Voracek	PHI	82	35
10	Steven Stamkos	TBL	78	33
	Shayne Gostisbehere	PHI	78	33
12	Nathan MacKinnon	COL	74	32
	John Carlson	WSH	82	32

SHORTHANDED GOALS

RK	PLAYER	TEAM	GP	SHG
1	Aleksander Barkov	FLA	79	5
2	William Karlsson	VGK	82	4
	Austin Watson	NSH	76	4
	Evander Kane	SJS	78	4
5	Brayden Point	TBL	82	3
	Brian Gibbons	NJD	59	3
	Vincent Trocheck	FLA	82	3
	Leon Draisaitl	EDM	78	3
	Andrew Cogliano	ANA	80	3
	Viktor Arvidsson	NSH	78	3
	Blake Comeau	COL	79	3
	Blake Coleman *	NJD	79	3
	Tim Schaller	BOS	82	3
	Brandon Tanev	WPG	61	3

SHORTHANDED ASSISTS

RK	PLAYER	TEAM	GP	SHA
1	Ryan O'Reilly	BUF	81	4
	Brandon Sutter	VAN	61	4
3	Brad Marchand	BOS	68	3
	Connor McDavid	EDM	82	3
	Derek MacKenzie	FLA	75	3
	Colton Sissons	NSH	81	3
	Ryan Ellis	NSH	44	3

SHORTHANDED POINTS

RK	PLAYER	TEAM	GP	SHP
1	Aleksander Barkov	FLA	79	5
	William Karlsson	VGK	82	5
	Austin Watson	NSH	76	5
	Brayden Point	TBL	82	5
	Brian Gibbons	NJD	59	5

GAME-WINNING GOALS

RK	PLAYER	TEAM	GP	G
1	Brayden Point	TBL	82	12
	Nathan MacKinnon	COL	74	12
3	Sean Monahan	CGY	74	11
4	Patrik Laine	WPG	82	8
	Brayden Schenn	STL	82	8
	William Nylander	TOR	82	8
	Brandon Saad	CHI	82	8
	Adam Henrique	ANA	81	8
	Evgeny Kuznetsov	WSH	79	8
	Brad Marchand	BOS	68	8

SHOTS

RK	PLAYER	TEAM	GP	S
1	Alex Ovechkin	WSH	82	355
2	Tyler Seguin	DAL	82	335
3	Brent Burns	SJS	82	332
4	Evander Kane	SJS	78	307
5	Vladimir Tarasenko	STL	80	306
6	Vincent Trocheck	FLA	82	287
7	Patrick Kane	CHI	82	285
8	Nathan MacKinnon	COL	74	284
9	Nikita Kucherov	TBL	80	279
10	Brendan Gallagher	MTL	82	278
	Taylor Hall	NJD	76	278

SHOOTING PERCENTAGE

RK	PLAYER	TEAM	GP	G	S	S %
1	William Karlsson	VGK	82	43	184	23.4
2	Anders Lee	NYI	82	40	208	19.2
3	Brad Marchand	BOS	68	34	182	18.7
4	Yanni Gourde *	TBL	82	25	136	18.4
5	Mark Scheifele	WPG	60	23	125	18.4
6	Patrik Laine	WPG	82	44	241	18.3
7	Auston Matthews	TOR	62	34	187	18.2
8	Matt Nieto	COL	74	15	84	17.9
9	Nick Schmaltz	CHI	78	21	118	17.8
10	Claude Giroux	PHI	82	34	193	17.6

* = Rookie

2017-18 NHL ROOKIE LEADERS

INDIVIDUAL SCORING LEADERS

RK	PLAYER	TEAM	GP	TOI/G	G	Α	PTS	+/-	PIM	PP	SHG	GW	S	S %
1	Mathew Barzal	NYI	82	17:45	22	63	85	1	30	5	0	4	170	12.9
2	Clayton Keller	ARI	82	18:05	23	42	65	-7	24	6	0	3	212	10.8
3	Yanni Gourde	TBL	82	16:09	25	39	64	34	50	7	1	5	136	18.4
4	Kyle Connor	WPG	76	16:54	31	26	57	8	16	7	0	7	192	16.1
5	Brock Boeser	VAN	62	17:29	29	26	55	-5	16	10	0	4	179	16.2
6	Alex DeBrincat	CHI	82	14:48	28	24	52	6	6	6	0	1	181	15.5
	Nico Hischier	NJD	82	16:18	20	32	52	10	26	1	0	2	180	11.1
8	Pierre-Luc Dubois	CBJ	82	16:38	20	28	48	8	49	6	0	4	165	12.1
9	Danton Heinen	BOS	77	15:01	16	31	47	10	16	2	1	4	135	11.9
10	Will Butcher	NJD	81	16:03	5	39	44	1	8	3	0	1	88	5.7
11	Alexander Kerfoot	COL	79	13:26	19	24	43	-7	28	5	0	0	81	23.5
	Jake DeBrusk	BOS	70	14:22	16	27	43	13	19	2	0	5	143	11.2
13	Mikhail Sergachev	TBL	79	15:21	9	31	40	11	38	3	0	5	141	6.4
14	Adrian Kempe	LAK	81	13:19	16	21	37	11	49	1	0	3	119	13.4
	Alex Tuch	VGK	78	15:15	15	22	37	3	27	4	0	4	171	8.8
16	Jesper Bratt	NJD	74	15:15	13	22	35	-16	18	4	1	2	100	13.0
17	Christian Fischer	ARI	79	13:54	15	18	33	-17	14	5	0	3	154	9.7
18	Ryan Pulock	NYI	68	18:24	10	22	32	-4	14	5	0	0	184	5.4
	Charlie McAvoy	BOS	63	22:08	7	25	32	20	53	2	0	2	77	9.1
20	Nolan Patrick	PHI	73	13:43	13	17	30	1	30	5	0	2	127	10.2
	Charles Hudon	MTL	72	14:01	10	20	30	-12	38	3	0	1	179	5.6

GOALS

RK	PLAYER	TEAM	GP	G
1	Kyle Connor	WPG	76	31
2	Brock Boeser	VAN	62	29
3	Alex DeBrincat	CHI	82	28
4	Yanni Gourde	TBL	82	25
5	Clayton Keller	ARI	82	23
6	Mathew Barzal	NYI	82	22
7	Nico Hischier	NJD	82	20
	Pierre-Luc Dubois	CBJ	82	20
9	Alexander Kerfoot	COL	79	19
10	Mark Jankowski	CGY	72	17

ASSISTS

RK	PLAYER	TEAM	GP	<u>A</u>
1	Mathew Barzal	NYI	82	63
2	Clayton Keller	ARI	82	42
3	Yanni Gourde	TBL	82	39
	Will Butcher	NJD	81	39
5	Nico Hischier	NJD	82	32
6	Danton Heinen	BOS	77	31
	Mikhail Sergachev	TBL	79	31
8	Pierre-Luc Dubois	CBJ	82	28
9	Jake DeBrusk	BOS	70	27
10	Kyle Connor	WPG	76	26
	Brock Boeser	VAN	62	26

+/- RATING

RK	PLAYER	TEAM	GP	+/-
1	Yanni Gourde	TBL	82	34
2	Matt Grzelcyk	BOS	61	21
3	Charlie McAvoy	BOS	63	20
4	Travis Dermott	TOR	37	16
5	Joakim Ryan	SJS	62	13
	Jake DeBrusk	BOS	70	13
	Christian Djoos	WSH	63	13
	Chandler Stephenson	WSH	67	13
9	Mikhail Sergachev	TBL	79	11
	Adrian Kempe	LAK	81	11
	Anthony Cirelli	TBL	18	11

POWER PLAY GOALS

RK	PLAYER	TEAM	GP	PPG
1	Brock Boeser	VAN	62	10
2	Yanni Gourde	TBL	82	7
	Kyle Connor	WPG	76	7
4	Clayton Keller	ARI	82	6
	Pierre-Luc Dubois	CBJ	82	6
	Alex DeBrincat	CHI	82	6
7	Seven Players			5

POWER PLAY ASSISTS

PLAYER	TEAM	GP	PPA
Mathew Barzal	NYI	82	22
Will Butcher	NJD	81	20
Clayton Keller	ARI	82	14
Brock Boeser	VAN	62	13
Mikhail Sergachev	TBL	79	13
Alexander Kerfoot	COL	79	12
Samuel Girard	COL	73	12
Danton Heinen	BOS	77	10
Pierre-Luc Dubois	CBJ	82	9
Jesper Bratt	NJD	74	8
	Mathew Barzal Will Butcher Clayton Keller Brock Boeser Mikhail Sergachev Alexander Kerfoot Samuel Girard Danton Heinen Pierre-Luc Dubois	Mathew Barzal NYI Will Butcher NJD Clayton Keller ARI Brock Boeser VAN Mikhail Sergachev TBL Alexander Kerfoot COL Samuel Girard COL Danton Heinen BOS Pierre-Luc Dubois CBJ	Mathew BarzalNYI82Will ButcherNJD81Clayton KellerARI82Brock BoeserVAN62Mikhail SergachevTBL79Alexander KerfootCOL79Samuel GirardCOL73Danton HeinenBOS77Pierre-Luc DuboisCBJ82

POWER PLAY POINTS

RK	PLAYER	TEAM	GP	PPP
1	Mathew Barzal	NYI	82	27
2	Brock Boeser	VAN	62	23
	Will Butcher	NJD	81	23
4	Clayton Keller	ARI	82	20
5	Alexander Kerfoot	COL	79	17
6	Mikhail Sergachev	TBL	79	16
7	Pierre-Luc Dubois	CBJ	82	15
8	Yanni Gourde	TBL	82	13
	Samuel Girard	COL	73	13
10	Alex DeBrincat	CHI	82	12
	Jesper Bratt	NJD	74	12
	Danton Heinen	BOS	77	12

SHORTHANDED GOALS

RK	PLAYER	TEAM	GP	SHG
1	Blake Coleman	NJD	79	3
2	J.T. Compher	COL	69	2
	Mark Jankowski	CGY	72	2

SHORTHANDED ASSISTS

RK	PLAYER	TEAM	GP	SHA
<u>RK</u> 1	Markus Hannikainen	CBJ	33	1
	Eight Players			1

SHORTHANDED POINTS

KK	PLAYEK	IEAM	GP	SHP
1	Blake Coleman	NJD	79	3
2	Four Players			2

GAME-WINNING GOALS

RK	PLAYER	TEAM	GP	G
1	Kyle Connor	WPG	76	7
2	Yanni Gourde	TBL	82	5
	Mikhail Sergachev	TBL	79	5
	Jake DeBrusk	BOS	70	5
5	Five Players			4

SHOTS

PLAYER	TEAM	GP	S
Clayton Keller	ARI	82	212
Kyle Connor	WPG	76	192
Ryan Pulock	NYI	68	184
Alex DeBrincat	CHI	82	181
Nico Hischier	NJD	82	180
	Clayton Keller Kyle Connor Ryan Pulock Alex DeBrincat	Clayton Keller ARI Kyle Connor WPG Ryan Pulock NYI Alex DeBrincat CHI	Clayton Keller ARI 82 Kyle Connor WPG 76 Ryan Pulock NYI 68 Alex DeBrincat CHI 82

SHOOTING PERCENTAGE

RK	PLAYER	TEAM	GP	G	S	<u>S%</u>
1	Yanni Gourde	TBL	82	25	136	18.4
2	Brock Boeser	VAN	62	29	179	16.2
3	Kyle Connor	WPG	76	31	192	16.1
4	Alex DeBrincat	CHI	82	28	181	15.5
5	Mark Jankowski	CGY	72	17	118	14.4

2018-19 COLUMBUS BLUE JACKETS MEDIA GUIDE / BLUEJACKETS.COM

120

GOALS-AGAINST AVERAGE +

RK	PLAYER	TEAM	GP	MIN	GA	GAA	W	L	ОТ
1	Carter Hutton	STL	32	1,609:32	56	2.09	17	7	3
2	Antti Raanta	ARI	47	2,599:07	97	2.24	21	17	6
	Marc-Andre Fleury	VGK	46	2,673:24	100	2.24	29	13	4
4	Corey Crawford	CHI	28	1,583:30	60	2.27	16	9	2
5	Pekka Rinne	NSH	59	3,475:27	134	2.31	42	13	4
6	Philipp Grubauer	WSH	35	1,864:48	73	2.35	15	10	3
	Ryan Miller	ANA	28	1,353:16	53	2.35	12	6	6
8	Connor Hellebuyck	WPG	67	3,965:54	156	2.36	44	11	9
	Tuukka Rask	BOS	54	3,173:05	125	2.36	34	14	5
10	Jonathan Quick	LAK	64	3,677:05	147	2.40	33	28	3
11	Sergei Bobrovsky	CBJ	65	3,911:34	158	2.42	37	22	6
12	Johh Gibson	ANA	60	3,428:29	139	2.43	31	18	7
13	Juuse Saros	NSH	26	1,496:40	61	2.45	11	5	7
14	Roberto Luongo	FLA	35	1,965:58	81	2.47	18	11	2
15	Ben Bishop	DAL	53	2,886:50	120	2.49	26	17	5

WINS

RK	PLAYER	TEAM	GP	MIN	W	L	OT
1	Connor Hellebuyck	WPG	67	3,965:54	44	11	9
	Andrei Vasilevskiy	TBL	65	3,825:11	44	17	3
3	Pekka Rinne	NSH	59	3,475:27	42	13	4
4	Frederik Andersen	TOR	66	3,888:31	38	21	5
5	Sergei Bobrovsky	CBJ	65	3,911:34	37	22	6
6	Devan Dubnyk	MIN	60	3,450:19	35	16	7
7	Tuukka Rask´	BOS	54	3,173:05	34	14	5
	Braden Holtby	WSH	54	3,067:48	34	16	4
9	Jonathan Quick	LAK	64	3,677:05	33	28	3
10	Cam Talbot	EDM	67	3,730:06	31	31	3
	John Gibson	ANA	60	3,428:29	31	18	7
12	Martin Jones	SJS	60	3,415:44	30	22	6
13	Marc-Andre Fleury	VGK	46	2,673:24	29	13	4
14	Matt Murray	PIT	49	2,732:58	27	16	3
	lake Allen	STI	59	3.316:58	27	25	3

SAVE PERCENTAGE ⁺

RK	PLAYER	TEAM	GP	MIN	GA	SA	SV%	W	L	ОТ
1	Carter Hutton	STL	32	1,609:32	56	810	.931	17	7	3
2	Antti Raanta	ARI	47	2,599:07	97	1,388	.930	21	17	6
3	Roberto Luongo	FLA	35	1,965:58	81	1,143	.929	18	11	2
	Corey Crawford	CHI	28	1,583:30	60	842	.929	16	9	2
5	Ryan Miller	ANA	28	1,353:16	53	739	.928	12	6	6
6	Marc-Andre Fleury	VGK	46	2,673:24	100	1,376	.927	29	13	4
	Pekka Rinne	NSH	59	3,475:27	134	1,840	.927	42	13	4
8	John Gibson	ANA	60	3,428:29	139	1,872	.926	31	18	7
9	* Juuse Saros	NSH	26	1,496:40	61	810	.925	11	5	7
10	Connor Hellebuyck	WPG	67	3,965:54	156	2,048	.924	44	11	9
11	Philipp Grubauer	WSH	35	1,864:48	73	953	.923	15	10	3
12	Jonathan Quick	LAK	64	3,677:05	147	1,867	.921	33	28	3
	Sergei Bobrovsky	CBJ	65	3,911:34	158	1,993	.921	37	22	6
14	Semyon Varlamov	COL	51	2,861:03	128	1,595	.920	24	16	6

SHUTOUTS

RK	PLAYER	TEAM	GP	MIN	SO	SA	W	L	OT
1	Andrei Vasilevskiy	TBL	65	3825:11	8	2075	44	17	3
	Pekka Rinne	NSH	59	3475:27	8	1840	42	13	4
3	Connor Hellebuyck	WPG	67	3965:54	6	2048	44	11	9
4	Sergei Bobrovsky	CBJ	65	3911:34	5	1993	37	22	6
	Frederik Andersen	TOR	66	3888:31	5	2211	38	21	5
	Jonathan Quick	LAK	64	3677:05	5	1867	33	28	3
	Devan Dubnyk	MIN	60	3450:19	5	1769	35	16	7
	Ben Bishop	DAL	53	2886:50	5	1437	26	17	5
9	John Gibson	ANA	60	3428:29	4	1872	31	18	7
	Martin Jones	SJS	60	3415:44	4	1699	30	22	6

^{*=} Rookie + Minimum 25 Games Played

GO	ALS F	OR	
RK	TEAM	TOTAL	GF/G
1	TBL	290	3.54
2	WPG	273	3.33
3	TOR	270	3.29
	PIT	270	3.29
5	VGK	268	3.27
6	BOS	267	3.26
7	NSH	261	3.18
	NYI	261	3.18
9	WSH	256	3.12
10	COL	255	3.11
11	MIN	250	3.05
12	PHI	249	3.04
13	SJS	247	3.01
14	FLA	245	2.99
15	NJD	243	2.96
16	LAK	237	2.89
17	CBJ	236	2.88
18	DAL	231	2.82
	ANA	231	2.82
20	EDM	229	2.79
21	CHI	228	2.78
	NYR	228	2.78
23	CAR	225	2.74
24	STL	223	2.72
	OTT	219	2.67
26	VAN	218	2.66
27	CGY	216	2.63
28	DET	212	2.58
29	MTL	207	2.52
30	ARI	206	2.51
31	BUF	198	2.42

PO	WER	PLA	Υ		P	ENALT	YK	ILL		SF	l GF		SF	l GA	
RANK	TEAM	ADV	PPGF	%	R/	ANK TEAM	ADV	PPGF	%	RAI	NK TEAM	SHGF	RAN	NK TEAM	SHGA
1	PIT	260	68	26.2	1	LAK	260	39	85.0	1	NJD	12	1	PIT	3
2	TOR	224	56	25.0	2	SJS	224	34	84.8	2	EDM	11		TBL	3
3	TBL	276	66	23.9	3	BOS	245	40	83.7	3	FLA	10		SJS	3
4	BOS	259	61	23.6	4	COL	269	45	83.3		NSH	10	4	ANA	4
5	WPG	274	64	23.4	5	ANA	274	46	83.2		ANA	10		LAK	4
6	NYI	250	58	23.2	6	NSH	299	54	81.9	6	BOS	9	6	NYR	5
7	WSH	244	55	22.5	7	CGY	269	49	81.8		BUF	9		TOR	5
8	COL	296	65	22.0		NJD	258	47	81.8		TBL	9		FLA	5
9	VAN	247	53	21.5		WPG	274	50	81.8		DET	9		DET	5
10	NJD	252	54	21.4	10	VGK	237	44	81.4		WPG	9		NSH	5
	VGK	248	53	21.4		TOR	231	43	81.4	11	SJS	8		EDM	5
12	NSH	273	58	21.3		NYR	247	46	81.4		VGK	8		VGK	5
13	MTL	245	52	21.2	13	MIN	272	51	81.2	13	MTL	7	13	NJD	6
	NYR	241	51	21.2	14	DAL	281	54	80.8		CGY	7		MTL	6
15	PHI	261	54	20.7	15	WSH	269	53	80.3		COL	7		OTT	6
16	SJS	257	53	20.6	16	FLA	227	45	80.2		VAN	7		CAR	6
17	LAK	240	49	20.4	17	PIT	265	53	80.0		DAL	7		MIN	6
	MIN	240	49	20.4	18	STL	231	47	79.6		MIN	7	18	CHI	7
19	DAL	244	47	19.3		ARI	225	46	79.6	19	PIT	6		CGY	7
20	BUF	257	49	19.1	20) CHI	235	49	79.2	20	NYI	5		CBJ	7
21	FLA	249	47	18.9	21		276	60	78.3		NYR	5		WPG	7
22	CAR	239	44	18.4	22	BUF	235	52	77.9		CHI	5		WSH	8
23	ANA	214	38	17.8	23	DET	258	58	77.5		STL	5	23	STL	9
24	DET	234	41	17.5		CAR	191	43	77.5		LAK	5	24	PHI	10
25	CBJ	227	39	17.2	25	EDM	245	57	76.7	25	OTT	4		BOS	10
26	ARI	243	41	16.9	26	OTT	235	56	76.2		TOR	4		BUF	10
27	OTT	247	41	16.6		CBJ	214	51	76.2		WSH	4		VAN	10
28	CHI	269	43	16.0	28	TBL	268	64	76.1		CBJ	4		DAL	10
!	CGY	269	43	16.0	29	PHI	223	54	75.8	29	PHI	3		ARI	10
30	STL	246	38	15.4	30) MTL	263	68	74.1		CAR	3	30	NYI	11
31	EDM	210	31	14.8	31	NYI	235	63	73.2	31	ARI	2	31	COL	13

TEAM NOTES

COLUMBUS BLUE JACKETS COMPLETE 17TH NHL SEASON: The Columbus Blue Jackets completed their 17th season in the National Hockey League with a 45-30-7 record (97 pts.), finishing fourth in the Metropolitan Division, seventh in the Eastern Conference and 14th overall in the NHL... The 2017-18 season marked the second-best regular season in club history after 2016-17's 50-24-8 (108 pts.) campaign. The Blue Jackets hit the 42-win mark for the fourth time in the past five seasons. The previous high was 41 wins in 2008-09 when the club qualified for the Stanley Cup Playoffs for the first time with a 41-31-10 record (92 pts.). Columbus went 15-4-2 over the final 21 games of the season, including a 10-game winning streak from Mar. 4-22 that was the second-longest in club history (16, Nov. 29, 2016-Jan. 3, 2017) and tied for the longest in the NHL this past season.

JACKETS REACH PLAYOFFS IN BACK-TO-BACK YEARS FOR THE FIRST TIME: Columbus qualified for the Stanley Cup Playoffs in consecutive seasons for the first time in club history. The Blue Jackets clinched a spot in the 2018 postseason in a 5-4 overtime loss vs. Pittsburgh on Apr. 5. It was the fourth time in club history and third in the past five seasons that the franchise competed for the Stanley Cup in the postseason. It also marked the second-straight season the Jackets fell to the eventual Cup champion, after falling to Washington in six contests. In 2016-17, the Jackets posted the fourth-best record in the NHL and competed in the Stanley Cup Playoffs as the third-place team in the Metropolitan Division, falling to Pittsburgh in five games. The franchise fell in the Eastern Conference Quarterfinals in each of its first two appearances, 2-4 to Pittsburgh in 2014 and 0-4 to Detroit in 2009.

BLUE JACKETS AT HOME: The Blue Jackets went 26-12-3 (55 pts.) at Nationwide Arena in 2017-18, scoring 118 goals (2.88 per game) and allowing 98 goals (2.39) in 41 games... The 26 wins and 55 points were the second-most in club history, trailing the 2016-17 campaign when Columbus went 28-12-1 (59 pts.) at home, scoring 129 goals (3.15) and allowing 87 (2.12) in 41 games... The Jackets tied the franchise record for the longest home winning streak by winning eight in a row from Feb.24-Mar. 22 (8, Nov. 29, 2016-Jan. 3, 2017)... Columbus also won five-straight at home from Nov. 17-Dec. 1 and dropped a season high three in a row (0-2-1) from Jan. 30-Feb. 6... In 17 seasons, Columbus is 337-262-81 in 680 home games.

COLUMBUS ON THE ROAD: Columbus went 19-18-4 (42 pts.) on the road last season, scoring 124 goals (3.02 per game) and allowing 132 goals (3.22) in 41 games... The Blue Jackets won a season-best six consecutive road games from Mar. 4-29, beating San Jose (4-2 on Mar. 4), Philadelphia (5-3 on Mar. 15), Boston (5-4 OT on Mar. 19), NY Rangers (5-3 on Mar. 20), Edmonton (7-3 on Mar 27) and Calgary (5-1 on Mar. 29)... In 17 NHL seasons, Columbus is 243-357-80 in 680 road games.

GOALS FOR/GOALS AGAINST: The Blue Jackets scored 236 goals in 82 games (not including SO goals) to average 2.88 goals per game (17th in NHL)... The club's 236 goals marked the second-highest total in club history (247, 2016-17)... The Jackets scored five or more goals 18 times, including a season-high seven goals twice (7-3 win at Florida on Nov. 2 and 7-3 win at Edmonton on Mar. 27)... The Blue Jackets allowed 226 goals in 82 games, averaging 2.76 goals-against per game (9th-T in NHL)... The club surrendered two goals or fewer in 40 games (34-5-1), allowed two goals 18 times, one goal 17 times and posted five shutouts.

ON THE POWER PLAY: Columbus converted 39-of-227 power play opportunities (17.2 percent), which ranked 25th in the NHL... The club was 25-of-119 at home (21.0 pct./17th-T in NHL) and 14-of-108 on the road (13.0 pct./30th in NHL)... Columbus scored a power play goal in 31-of-82 games and was 21-6-4 in those contests... Columbus scored two or more power play goals in a game seven times, including a season-high three power play goals on Apr. 3 vs. Detroit (3-of-5)... The club's season high for attempts was seven on Dec. 1 vs. Anaheim (1-of-7)... From Feb. 10 through the end of the season (28 games), the Blue Jackets converted 18-of-75 PP opportunities (24.0 pct./7th in the NHL over that span)... D Seth Jones led the club in power play scoring with 7-17-24, followed by LW Artemi Panarin (7-14-21), C Pierre-Luc Dubois (6-9-15), D Zach Werenski (3-7-10) and RW Cam Atkinson (3-7-10).

PENALTY KILLING: The Blue Jackets killed off 163-of-214 opponent power plays (76.2 pct.), which ranked 26th-T in the NHL... The club stopped 86-of-105 attempts at home (81.9 pct./14th in NHL) and 77-of-109 attempts on the road (70.6 pct./30th in NHL)... The club posted a 31-13-2 record when not allowing a PP goal and 14-17-5 when scored on... The Jackets killed off all six power plays against in a 2-1 OT win vs. Winnipeg on Oct. 27 and allowed a season-high three PP goals on five attempts in a 5-3 loss at the NY Rangers on Nov. 6.

SHORTHANDED SCORING: The Blue Jackets scored four shorthanded goals, which ranked 25th-T in the NHL... The club scored two shorthanded goals at home (23rd-T in NHL) and two shorthanded goals on the road (20th-T in NHL)... LW Matt Calvert led the club in shorthanded scoring with 2-0-2... The club allowed seven shorthanded goals (18th-T in NHL), including one at home (1st-T in NHL) and six on the road (27th-T in NHL).

Date	Opponent	Goal Scorer	Assists	Goalie	Per.	Time	Result
Oct. 17	at Winnipeg	Joel Armia	Byfuglien	Joonas Korpisalo	3rd	18:23	W, 5-2
Nov. 2	at Florida	Vincent Trocheck	Yandle, MacKenzie	Sergei Bobrovsky	2nd	8:43	W, 7-3
Dec. 2	at Washington	Matt Calvert	Dubinsky	Braden Holtby	2nd	16:28	L, 3-4
Dec. 12	Edmonton	Mark Letestu		Sergei Bobrovsky	2nd	19:59	L, 2-7
Feb. 26	Washington	Cam Atkinson		Empty Net	3rd	17:18	W, 5-1
Mar. 1	at Los Angeles	Jeff Carter	Folin	Joonas Korpisalo	3rd	8:22	L, 2-5
Mar. 2	at Anaheim	Andrew Cogliano		Sergei Bobrovsky	2nd	11:17	L, 2-4
Mar. 9	Detroit	Matt Calvert	Wennberg, Savard	Jared Coreau	1st	15:33	W, 3-2
Mar. 20	at NY Rangers	Kevin Hayes	Fast	Sergei Bobrovsky	2nd	13:44	W, 5-3
Mar. 27	at Edmonton	Connor McDavid	Nugent-Hopkins, Benning	Sergei Bobrovsky	1st	6:06	W, 7-3
Apr. 7	at Nashville	Brandon Dubinsky	Hannikainen, Harrington	Juuse Saros	3rd	7:20	L, 2-4

2018-19 COLUMBUS BLUE JACKETS MEDIA GUIDE / BLUEJACKETS.COM

SEASON NOTES

IN THE PENALTY BOX: The Blue Jackets accumulated 565 penalty minutes in 82 games, averaging 6.9 penalty minutes per game (3rd in NHL)... The 565 PIM were the fewest in club history (714 in 2016-17)... Columbus racked up season highs in penalties and penalty minutes with 10 for 37 PIM on Dec. 21 at Pittsburgh... Columbus was not penalized in three games (Nov. 11 at Detroit, Jan. 2 at Dallas, Feb. 18 vs. Pittsburgh), which was one shy of the total of four in the franchise's first 16 seasons... C/LW Nick Foligno led the club with 50 PIM, while C Pierre-Luc Dubois was second with 49 PIM... D lan Cole was the most penalized player on the club's roster with 76 PIM in 67 games, including 24 PIM in 20 games as a Blue Jacket.

ATTENDANCE REPORT: Columbus averaged 16,659 fans per game (683,004 total) with eight sellouts in 41 home games at Nationwide Arena (capacity – 18,144) this season... The home campaign featured eight sellouts and three crowds over 19,000.... The 16,659 average attendance was the highest since 2005-06 (16,796)... The April 5 game vs. Pittsburgh drew a crowd of 19,157, which was the largest of the season and fifth-largest for a regular season game at Nationwide Arena in club history... In 679 regular season games at Nationwide Arena since joining the NHL in 2000, the Blue Jackets have averaged 15,916 fans per game (10,806,998 total), which is 87.8 percent of capacity. There have been 183 sellouts.

CBJ VS. EASTERN/WESTERN CONFERENCE: The Blue Jackets posted a 30-17-5 record in games played against Eastern Conference opponents... The club was 14-10-4 within the Metropolitan Division and went 16-7-1 vs. the Atlantic Division... In 455 games all-time vs. the Eastern Conference, Columbus is 222-180-53... The Blue Jackets also posted a 15-13-2 mark vs. Western Conference teams, including an 8-7-1 record vs. Pacific Division clubs and a 7-6-1 mark vs. the Central Division.

BACK-TO-BACKS: The Blue Jackets played 17 back-to-back sets during the 2017-18 season and posted an overall record of 18-15-1 with a 10-7-0 mark in first games and 8-8-1 in second games... The club swept five of their back-to-back sets: Oct. 13 vs. NY Rangers (3-1) and Oct. 14 at Minnesota (5-4 OT); Dec. 8 at New Jersey (5-3) and Dec. 9 vs. Arizona (1-0); Jan. 7 vs. Florida (3-2 SO) and Jan. 8 at Toronto (3-2 OT); Mar. 8 vs. Colorado (5-4 OT) and Mar. 9 vs. Detroit (3-2); and Mar. 19 at Boston (5-4 OT) and Mar. 20 at NY Rangers (5-3)... The club was swept in four sets: Nov. 6 at NY Rangers (3-5) and Nov. 7 vs. Nashville (1-3); Jan. 11 at Buffalo (1-3) and Jan. 12 vs. Vancouver (2-5); Feb. 2 vs. San Jose (1-3) and Feb. 3 at NY Islanders (3-4); and Mar. 1 at Los Angeles (2-5) and Mar. 2 at Anaheim (2-4).

MISCELLANEOUS NEWS & NOTES: The Blue Jackets ranked second in the NHL in goals scored by defensemen with 51 (Nashville, 56)... The Jackets are 161-10-14 in their last 185 games when taking a lead into the third period, including a 30-3-3 mark in 2017-18... In its 45 wins, the club averaged 3.67 goals-for and 1.76 goals-against... The Jackets averaged 33.7 shots on goal per game (5th in NHL) and allowed 31.3 shots-against (11th-T in NHL)... The club racked up 1,745 hits (21.3/17th-T in NHL), 1,218 blocked shots (14.9/15th in NHL), 617 takeaways (12th in NHL) and 518 giveaways (4th fewest in NHL)... Columbus scored 169 goals at 5-on-5 (7th in NHL) and allowed 149 goals-against at 5-on-5 (12th in NHL)... The Jackets went 12-3-1 (25 pts.) in March, which was the second-best month in club history in terms of wins and points (14-0-0/28 pts. in December 2016).

BLUE JACKETS IN OVERTIME: Columbus went 9-3 in games decided in overtime last season (15-3-4 including shootouts, which led the NHL in OT/SO games and wins)... The club was 4-2 at home (9-2-1 including shootouts) and 5-1 on the road (6-1-3 including shootouts)... Columbus won its first six games decided in overtime and was 8-0-1 in its first nine decided in OT or shootout... LW Artemi Panarin and D Seth Jones each tallied 1-2-3 lead the club in overtime scoring, while RW Josh Anderson scored two OT goals; C Alexander Wennberg, RW Cam Atkinson, D Zach Werenski each added 1-1-2 and D Ryan Murray collected 0-2-2. Rookies LW Sonny Milano (Oct. 10 at Carolina) and C Pierre-Luc Dubois (Apr. 3 vs. Detroit) also scored the first OT goals of their NHL careers.

OVERTIME WINS – 9						
Date	Opponent	GWG	Assist(s)	Opp. Goaltender	Time	Score
Oct. 10, 2017	at Carolina	Sonny Milano	Unassisted	Scott Darling	4:29	2-1
Oct. 14, 2017	at Minnesota	Alexander Wennber	g Panarin, Jones	Devan Dubnyk	0:47	5-4
Oct. 27, 2017	Winnipeg	Josh Anderson	Unassisted	Steve Mason	2:38	2-1
Nov. 14, 2017	at Montreal	Zach Werenski	Atkinson, Dubinsky	Charlie Lindgren	1:09	2-1
Nov. 22, 2017	Calgary	Josh Anderson	Foligno	Mike Smith	2:02	1-0
Jan. 8, 2018	at Toronto	Artemi Panarin	Werenski, Jones	Frederik Andersen	3:11	3-2
Mar. 8, 2018	Colorado	Seth Jones	Dubois, Panarin	Semyon Varlamov	0:59	5-4
Mar. 19, 2018	at Boston	Cam Atkinson	Murray, Wennberg	Tuukka Rask	2:55	5-4
Apr. 3, 2018	Detroit	Pierre-Luc Dubois	Murray, Bjorkstrand	Jimmy Howard	2:55	5-4
OVERTIME LOSSES – 3						
Date	Opponent	GWG	Assist(s)	CBJ Goaltender	Time	Score
Feb. 16, 2018	Philadelphia	Sean Couturier	Konecny	Sergei Bobrovsky	1:52	1-2
Mar. 31, 2018	at Vancouver	Alexander Edler	Sutter	Joonas Korpisalo	1:21	4-5
Apr. 5, 2018	Pittsburgh	Phil Kessel	Unassisted	Sergei Bobrovsky	1:06	4-5

SHOOTOUT REPORT

Columbus went 6-4 in shootouts in 2017-18, converting 13-of-41 attempts (31.7 pct./16th in the NHL) and stopping 30-of-40 (75.0 pct./6th-T in the NHL)... The 10 shootouts were the third-highest in the NHL (Nashville-13, Anaheim-11)... The Blue Jackets were 5-1 at home, converting 10-of-23 attempts (43.5 pct.) and stopping 18-of-22 attempts (81.8 pct.)... The Jackets were 1-3 on the road, converting 3-of-18 attempts (16.7 pct.) and stopping 12-of-18 opponent attempts (66.7 pct.).

SHOC	TOUT RESU	JLTS: (Bold	indica	tes goal; U	nderline	indicates	deciding	goal)						
Date		Oppone	nt	CBJ S	Shooters		(Opp Shoo	ters		CBJ Go	alie C	pp Goalie	Result
Oct. 3	0, 2017	Boston	1	10	, <u>9</u> , 28			18, 63			Bobrov	/sky	Rask	4-3 W
Nov. 4	ł, 2017	at Tampa	Bay	28	3, 9, 22			86, 21, <u>9</u>	<u>91</u>		Bobrovsky		Vasilevskiy	4-5 L
Nov. 1	1, 2017	at Detro	it	13, 9 , 28, 8	3, 17, 10, 38	3, 71, <u>7</u>	51 , 72, 1	4, 40, 21, 3	71, 39, 42,	83	Bobrov	/sky	Howard	2-1 W
Nov. 2	28, 2017	Carolin	a	<u>13</u> , 9				20, 86	j		Korpis	alo	Darling	3-2 W
Dec. 2	21, 2017 at Pittsburgh		rgh	13 , 9, 7, 28				71 , 87, 81	, <u>58</u>		Bobrov	/sky	Murray	2-3 L
Dec. 2	ec. 23, 2017 Philadelphia		hia	13	s, 9, <u>18</u>			14, 28, 9	93		Bobrov	/sky	Elliott	2-1 W
Dec. 2	27, 2017	at Pittsbu	9		18, 9			<u>71</u> , 87			Bobrov	/sky	Murray	4-5 L
Jan. 7,	Jan. 7, 2018 Florida			9 , 28, 38, 1	18, 22, 7 , 3	7, <u>77</u>	21, 16 ,	11, 27, 62	, 19 , 63, 90)	Bobro	•	Reimer	3-2 W
Jan. 1	8, 2018	Dallas		36	5, 9 , 10			90, 47, 9	91		Korpis	alo	Bishop	2-1 W
Jan. 30, 2018 Minnesota			ta	13, 9	9 , 36, 10			10 , 3, 9,	<u>11</u>		Bobro	/sky	Dubnyk	2-3 L
NO.	PLAYER		RD. 1	RD. 2	RD. 3	RD. 4	RD. 5	RD. 6	RD. 7	RD. 8	RD. 9	TOTAL	S PCT.	GWG
77	Josh Ande	rson								1-1		1-1	1.000	1
7	Jack Johns	on			0-1			1-1			1-1	2-3	.667	1
9	Artemi Par	narin	1-1	5-9								6-10	.600	2
13	Cam Atkin	son	2-5									2-5	.400	1
18	Pierre-Luc	Dubois	0-1		1-1	0-1						1-3	.333	1
28	Oliver Bjor	kstrand	0-1	0-1	1-2	0-1						1-5	.200	0
10	Alexander	Wennberg	0-1		0-1	0-1		0-1				0-4	.000	0
22	Sonny Mila	ino			0-1		0-1					0-2	.000	0
8	Zach Were	nski				0-1						0-1	.000	0
17	Brandon D	ubinsky					0-1					0-1	.000	0
38	Boone Jen	ner			0-1				0-1			0-2	.000	0
71	Nick Foligr									0-1		0-1	.000	0
37	Markus Ha								0-1			0-1	.000	0
36	Jussi Jokin	en	0-1		0-1							0-2	.000	0
NO.	PLAYER		RD. 1	RD. 2	RD. 3	RD. 4	RD. 5	RD. 6	RD. 7	RD. 8	RD. 9	TOTAL	SV PCT.	REC
72	Sergei Bob	rovsky	4-8	6-8	5-6	2-4	2-2	1-2	2-2	2-2	1-1	25-33	.714	4-4
70	Joonas Kor	pisalo	2-2	2-2	1-1							5-5	1.000	2-0

CR1 KECOKD	CBJ RECORD WHEN												
		2017											
Player	Goal	Assis											
Josh Anderson	12-6-0	5-4-1											
Cam Atkinson	14-3-3	14-3-											
Oliver Bjorkstrand	6-3-0	16-7-											

2017-18	SEASON	
Assist	Point	Mult
5-4-1	16-8-1	2-2-0

BLUE JACKETS CAREER

		2017-18 5	EASON		BLUE JACKETS CAREER							
Player	Goal	Assist	Point	Multi-Point	Goal	Assist	Point	Multi-Point				
Josh Anderson	12-6-0	5-4-1	16-8-1	2-2-0	24-8-2	17-7-1	37-13-3	6-2-0				
Cam Atkinson	14-3-3	14-3-2	26-6-4	7-0-1	80-27-13	87-22-6	145-47-17	45-3-3				
Oliver Bjorkstrand	6-3-0	16-7-2	20-9-2	6-2-0	13-5-0	22-10-2	31-14-2	10-3-0				
Sergei Bobrovsky	0-0-0	3-0-0	3-0-0	0-0-0	0-0-0	6-2-0	6-2-0	0-0-0				
Matt Calvert	3-5-1	10-3-1	13-8-2	1-0-0	42-20-6	52-12-4	85-31-10	17-1-1				
Gabriel Carlsson *	0-0-0	0-1-1	0-1-1	0-0-0	0-0-0	1-1-1	1-1-1	0-0-0				
Ian Cole	2-0-0	4-0-0	5-0-0	2-0-0	2-0-0	4-0-0	5-0-0	2-0-0				
Brandon Dubinsky	2-3-1	8-2-0	9-5-1	1-0-0	44-14-5	84-25-13	110-39-15	36-0-4				
Pierre-Luc Dubois *	13-3-2	13-4-4	22-7-5	9-1-2	13-3-2	13-4-4	22-7-5	9-1-2				
Nick Foligno	10-4-0	8-5-1	18-7-1	2-4-0	62-27-3	73-36-12	121-57-13	32-11-4				
Markus Hannikainen *	2-0-1	0-2-1	2-2-1	0-0-1	3-0-1	1-2-1	4-2-1	0-0-1				
Scott Harrington	2-0-0	0-3-0	2-3-0	0-0-0	3-0-0	2-3-0	4-3-0	1-0-0				
Boone Jenner	10-1-2	12-3-1	18-4-3	5-0-0	56-21-3	45-15-6	84-32-9	25-6-1				
Jack Johnson	1-2-0	5-2-1	6-4-1	0-0-0	19-11-5	68-35-14	83-44-9	12-3-1				
Jussi Jokinen +	0-0-0	0-1-0	0-1-0	0-0-0	0-0-0	0-1-0	0-1-0	0-0-0				
Seth Jones	10-3-2	21-7-4	24-10-5	11-0-2	20-5-3	50-16-5	61-20-7	19-5-2				
Dean Kukan *	0-0-0	0-2-2	0-2-2	0-0-0	0-0-0	0-2-2	0-2-2	0-0-0				
Mark Letestu	1-0-0	2-1-0	3-1-0	0-0-0	26-11-2	35-13-6	56-23-7	11-1-2				
Sonny Milano *	7-4-1	6-0-2	13-4-3	1-1-0	7-4-1	7-0-2	14-4-3	1-1-0				
Tyler Motte +	3-0-0	1-1-0	4-1-0	0-0-0	3-0-0	1-1-0	4-1-0	0-0-0				
Ryan Murray	1-0-0	9-1-0	10-1-0	1-0-0	9-3-0	43-13-1	49-16-1	6-0-0				
Markus Nutivaara	6-1-0	7-5-1	13-6-1	3-0-0	7-2-0	12-5-1	19-7-1	3-0-0				
Artemi Panarin	14-6-3	26-7-4	33-13-5	14-0-5	14-6-3	26-7-4	33-13-5	14-0-5				
David Savard	2-1-1	8-1-2	9-2-3	2-0-0	19-10-2	54-25-7	67-34-9	12-2-0				
Jordan Schroeder	1-0-0	1-0-0	2-0-0	0-0-0	1-0-0	1-0-0	2-0-0	0-0-0				
Lukas Sedlak	4-0-0	3-0-0	7-0-0	1-0-0	10-1-0	7-1-0	16-2-0	3-0-0				
Thomas Vanek	4-0-0	7-0-1	9-0-1	3-0-0	4-0-0	7-0-1	9-0-1	3-0-0				
Alexander Wennberg	6-2-0	16-5-0	19-7-0	6-1-0	20-8-3	66-23-2	77-30-5	26-4-0				
Zach Werenski	10-3-3	12-5-0	19-7-3	6-1-0	18-6-3	32-11-1	45-14-4	15-4-0				

BLUE JACKETS MULTI-POINT GAMES

	GOALS			A.	ASSISTS		POINTS				
	2	3+	TOTAL	2	3+	TOTAL	2	3+	TOTAL		
Josh Anderson	1	0	1	1	0	1	3	1	4		
Cam Atkinson	2	1	3	3	0	3	6	2	8		
Oliver Bjorkstrand	2	0	2	2	1	3	7	1	8		
Matt Calvert	0	0	0	1	0	1	1	0	1		
lan Cole	0	0	0	1	0	1	2	0	2		
Brandon Dubinsky	0	0	0	0	0	0	1	0	1		
Pierre-Luc Dubois *	0	1	1	7	0	7	10	2	12		
Nick Foligno	1	0	1	4	0	4	5	1	6		
Markus Hannikainen *	0	0	0	0	0	0	1	0	1		
Boone Jenner	0	0	0	3	0	3	3	2	5		
Seth Jones	1	0	1	5	2	7	9	4	13		
Sonny Milano *	2	0	2	0	0	0	2	0	2		
Ryan Murray	0	0	0	1	0	1	1	0	1		
Markus Nutivaara	0	0	0	3	0	3	3	0	3		
Artemi Panarin	2	1	3	7	4	11	11	8	19		
David Savard	0	0	0	1	0	1	2	0	2		
Lukas Sedlak	0	0	0	1	0	1	1	0	1		
Thomas Vanek	1	1	2	0	0	0	2	1	3		
Alexander Wennberg	0	0	0	4	1	5	6	1	7		
Zach Werenski	0	0	0	2	1	3	6	1	7		

⁺ Traded or Claimed Player * Rookie

BLUE JACKETS SCORING BY MONTHS													
PLAYER	OCT.	NOV.	DEC.	JAN.	FEB.	MAR.	APR.	TOTAL					
Josh Anderson	3-3-6, 10 gm	6-2-8, 13 gm	5-5-10, 15 gm	1-0-1, 10 gm	3-1-4, 13 gm	0-0-0, 0 gm	1-0-1, 2 gm	19-11-30, 63 gm					
Cam Atkinson	4-1-5, 11 gm	2-2-4, 10 gm	0-4-4, 11 gm	1-1-2, 2 gm	5-5-10, 13 gm	9-9-18, 16 gm	3-0-3, 2 gm	24-22-46, 65 gm					
Oliver Bjorkstrand	2-4-6, 12 gm	3-5-8, 13 gm	1-9-10, 15 gm	2-0-2, 10 gm	2-4-6, 13 gm	1-5-6, 16 gm	0-2-2, 3 gm	11-29-40, 82 gm					
Alex Broadhurst *	0-0-0, 0 gm	0-0-0, 0 gm	0-0-0, 0 gm	0-0-0, 0 gm	0-0-0, 0 gm	0-0-0, 0 gm	0-0-0, 2 gm	0-0-0, 2 gm					
Matt Calvert	3-3-6, 12 gm	0-2-2, 2 gm	1-3-4, 14 gm	2-1-3, 10 gm	1-2-3, 13 gm	1-4-5, 15 gm	1-0-1, 3 gm	9-15-24, 69 gm					
Gabriel Carlsson *	0-1-1, 4 gm	0-0-0, 4 gm	0-1-1, 6 gm	0-0-0, 0 gm	0-0-0, 0 gm	0-0-0, 0 gm	0-0-0, 0 gm	0-2-2, 14 gm					
lan Cole					0-0-0, 1 gm	2-5-7, 16 gm	0-0-0, 3 gm	2-5-7, 20 gm					
Zac Dalpe	0-0-0, 9 gm	0-0-0, 1 gm	0-0-0, 0 gm	0-0-0, 0 gm	0-0-0, 2 gm	0-0-0, 0 gm	0-0-0, 0 gm	0-0-0, 12 gm					
Brandon Dubinsky	0-2-2, 12 gm	2-5-7, 13 gm	1-2-3, 6 gm	0-0-0, 1 gm	2-1-3, 13 gm	0-0-0, 14 gm	1-0-1, 3 gm	6-10-16, 62 gm					
Pierre-Luc Dubois *	1-0-1, 12 gm	3-3-6, 13 gm	4-8-12, 15 gm	2-1-3, 10 gm	4-5-9, 13 gm	5-9-14, 16 gm	1-2-3, 3 gm	20-28-48, 82 gm					
Nick Foligno	3-5-8, 12 gm	1-1-2, 13 gm	3-1-4, 15 gm	2-5-7, 10 gm	4-1-5, 9 gm	2-5-7, 13 gm	0-0-0, 0 gm	15-18-33, 72 gm					
Nathan Gerbe	0-0-0, 0 gm	0-0-0, 0 gm	0-0-0, 0 gm	0-0-0, 0 gm	0-0-0, 2 gm	0-0-0, 0 gm	0-0-0, 0 gm	0-0-0, 2 gm					
Markus Hannikainen *	0-0-0, 4 gm	2-2-4, 8 gm	0-0-0, 9 gm	0-0-0, 6 gm	0-0-0, 2 gm	1-0-1, 3 gm	0-1-1, 1 gm	3-3-6, 33 gm					
Scott Harrington	0-0-0, 2 gm	0-0-0, 1 gm	1-1-2, 15 gm	0-1-1, 8 gm	1-0-1, 5 gm	0-0-0, 0 gm	0-1-1, 1 gm	2-3-5, 31 gm					
Boone Jenner	1-0-1, 5 gm	2-5-7, 13 gm	1-3-4, 15 gm	0-0-0, 10 gm	2-5-7, 13 gm	6-6-12, 16 gm	1-0-1, 3 gm	13-19-32, 75 gm					
Jack Johnson	1-3-4, 12 gm	0-0-0, 13 gm	1-2-3, 15 gm	0-0-0, 10 gm	1-0-1, 13 gm	0-2-2, 11 gm	0-1-1, 3 gm	3-8-11, 77 gm					
Jussi Jokinen +				0-0-0, 4 gm	0-1-1, 10 gm			0-1-1, 14 gm					
Seth Jones	2-6-8, 12 gm	1-3-4, 13 gm	4-7-11, 15 gm	1-9-10, 10 gm	1-6-7, 13 gm	7-7-14, 13 gm	0-3-3, 2 gm	16-41-57, 78 gm					
Dean Kukan *	0-0-0, 0 gm	0-0-0, 0 gm	0-0-0, 0 gm	0-1-1, 2 gm	0-3-3, 8 gm	0-0-0, 0 gm	0-0-0, 1 gm	0-4-4, 11 gm					
Mark Letestu					1-0-1, 1 gm	0-2-2, 16 gm	0-1-1, 3 gm	1-3-4, 20 gm					
Sonny Milano *	5-1-6, 11 gm	0-4-4, 11 gm	3-0-3, 9 gm	0-0-0, 4 gm	1-0-1, 1 gm	4-2-6, 16 gm	1-1-2, 3 gm	14-8-22, 55 gm					
Tyler Motte +	1-0-1, 1 gm	2-1-3, 13 gm	0-0-0, 9 gm	0-1-1, 8 gm	0-0-0, 0 gm			3-2-5, 30 gm					
Ryan Murray	1-2-3, 12 gm	0-2-2, 12 gm	0-0-0, 0 gm	0-0-0, 0 gm	0-0-0, 4 gm	0-6-6, 14 gm	0-1-1, 2 gm	1-11-12, 44 gm					
Markus Nutivaara	0-3-3, 7 gm	1-5-6, 13 gm	1-4-5, 13 gm	1-1-2, 10 gm	0-2-2, 8 gm	4-1-5, 10 gm	0-0-0, 0 gm	7-16-23, 61 gm					
Artemi Panarin	1-9-10, 12 gm	4-2-6, 13 gm	5-13-18, 15 gm	3-4-7, 10 gm	5-6-11, 13 gm	8-17-25, 16 gm	1-4-5, 2 gm	27-55-82, 81 gm					
Eric Robinson *							0-0-0, 1 gm	0-0-0, 1 gm					
David Savard	2-2-4, 12 gm	0-3-3, 12 gm	0-1-1, 15 gm	1-0-1, 10 gm	1-1-2, 13 gm	0-5-5, 15 gm	0-0-0, 3 gm	4-12-16, 81 gm					
Jordan Schroeder	0-0-0, 0 gm	0-0-0, 6 gm	0-0-0, 6 gm	1-1-2, 9 gm	0-0-0, 0 gm	0-0-0, 0 gm	0-0-0, 0 gm	1-1-2, 21 gm					
Lukas Sedlak	2-0-2, 8 gm	0-1-1, 4 gm	2-0-2, 15 gm	0-2-2, 10 gm	0-0-0, 12 gm	0-0-0, 4 gm	0-0-0, 0 gm	4-3-7, 53 gm					
Thomas Vanek						7-7-14, 16 gm	0-1-1, 3 gm	7-8-15, 19 gm					
Alexander Wennberg	1-8-9, 12 gm	0-1-1, 7 gm	3-3-6, 11 gm	1-2-3, 6 gm	1-4-5, 13 gm	2-9-11, 16 gm	0-0-0, 2 gm	8-27-35, 68 gm					
Zach Werenski	3-3-6, 12 gm	4-3-7, 13 gm	4-1-5, 11 gm	0-3-3, 10 gm	0-4-4, 13 gm	4-5-9, 16 gm	1-1-2, 2 gm	16-21-37, 77 gm					

BLUE JACKETS "THREE STARS OF THE GAME" AWARD

(1ST STAR-5 PTS.; 2ND STAR-3 PTS.; 3RD STAR-1 PT.)

PLAYER	1ST STAR	2ND STAR	3RD STAR	# OF STARS	PTS.
Sergei Bobrovsky	15	5	5	25	95
Artemi Panarin	7	7	5	19	61
Seth Jones	5	2	2	9	33
Pierre-Luc Dubois *	1	6	7	14	30
Cam Atkinson	3	2	5	10	26
Josh Anderson	3	3	1	7	25
Zach Werenski	3	1	0	4	18
Joonas Korpisalo	2	2	1	5	17
Oliver Bjorkstrand	2	1	2	5	15
Boone Jenner	0	3	2	5	11
Nick Foligno	1	0	3	4	8
Thomas Vanek	1	1	0	2	8
Alexander Wennberg	1	0	2	3	7
Markus Nutivaara	1	0	1	2	6
Scott Harrington	1	0	0	1	5
Sonny Milano *	1	0	0	1	5
lan Cole	0	1	0	1	3
Jack Johnson	0	0	2	2	2
Tyler Motte +	0	0	2	2	2
David Savard	0	0	2	2	2
Matt Calvert	0	0	1	1	1
Lukas Sedlak	0	0	1	1	1
. To ded and letter delete a 8 B					

⁺ Traded or Claimed Player * Rookie

PLAYER NOTES PANARIN HAS RECORD-BR

PANARIN HAS RECORD-BREAKING SEASON, AMONG NHL'S TOP-SCORING LEFT WINGS: LW Artemi Panarin completed a successful first season as a Blue Jacket by leading the club in scoring and ranking among the top-scoring left wings in the NHL with 27-55-82, 26 penalty minutes and a +23 plus/minus rating in 81 games... He led the club in goals, assists (16th-T in NHL), points (20th in NHL), plus/minus rating (11th among NHL forwards), power play goals (7, tied) and game-winning goals (5, tied)... His 82 points were the most in club history (79, Rick Nash in 2008-09), while his 55 assists also set a new club standard (52, Ray Whitney in 2002-03)... Finished the season with five-straight multi-point games (2-11-13) from Mar. 27-Apr. 5, while collecting points in 14 of his last 16 (9-20-29) and 20 of his last 23 outings (12-24-36)... Collected his second career hat trick on Mar. 20 at NY Rangers (3-1-4).

NHL'S TOP 10 SCORING LEFT WINGS

1.	Taylor Hall, New Jersey	76 GP, 39-54-93	6.	Jamie Benn, Dallas	82 GP, 36-43-79
2.	Alex Ovechkin, Washington	82 GP, 49-38-87	7.	Jonathan Huberdeau, Florida	82 GP, 27-42-69
3.	Brad Marchand, Boston	68 GP, 34-51-85	8.	David Perron, Vegas	70 GP, 16-50-66
4.	Johnny Gaudreau, Calgary	80 GP, 24-60-84	9.	Filip Forsberg, Nashville	67 GP, 26-38-64
5.	ARTEMI PANARIN, COLUMBUS	81 GP, 27-55-82		Jason Zucker, Minnesota	82 GP, 33-31-64

BOBROVSKY AMONG NHL'S BEST BETWEEN THE PIPES: Two-time Vezina Trophy winner G Sergei Bobrovsky was once again among the NHL's top netminders as he went 37-22-6 with a 2.42 goals-against average, .921 save percentage and five shutouts in 65 games... Ranked second in the NHL in minutes played (3,912, trailing WPG-Connor Hellebuyck-3,966), was fourth-T in shutouts, fifth in wins and seventh in GAA and SV% among goaltenders with a minimum of 45 games played... His 3,912 minutes played were the second-most in a season by a Blue Jackets netminder (4,511, Marc Denis in 2002-03)... Finished the season by going 12-2-1 with a 2.35 GAA, .926 SV% and one shutout in his final 15 appearances... Made 29 saves to record his 20th career shutout in the season-opener on Oct. 6 vs. NY Islanders... Also recorded shutouts on Nov. 17 vs. NY Rangers (36 saves), Nov. 22 vs. Calgary (22 saves), Dec. 9 vs. Arizona (35 saves) and Mar. 22 vs. Florida (33 saves)... Set club record for a goaltender with his 267th game played on Nov. 27 at Montreal... Made a season-high 42 saves in a 3-2 shootout win vs. Florida on Jan. 7... Named NHL's 2nd Star for week ending Nov. 26 (3-0-0, 1.32 GAA, .950 SV%).

JONES PUTS TOGETHER NORRIS-WORTHY CAMPAIGN, HAS RECORD-SETTING SEASON: D Seth Jones was among the NHL's top defensemen in 2017-18, finishing fourth in the Norris Trophy voting and was named to the NHL's Second All-Star Team as he racked up a career-high 16-41-57 with 30 PIM and a +10 plus/minus rating in 78 games, ranking fourth-T among NHL defensemen in goals and 10th-T in points... Set a new club record for points by a defenseman (51, James Wisniewski in 2013-14) and shared the club mark for goals with teammate Zach Werenski (12, Jones in 2016-17 and Bryan Berard in 2005-06)... Ranked third on the club and fourth-T among NHL defensemen with four game-winning goals... Led club in power play scoring with 7-17-24, ranking first-T among NHL defensemen in PP goals and eighth-T in PP points... Led club in ice time (24:36) and shots on goal (249, 4th among NHL defensemen)... Racked up 6-10-16 over his final 11 games... Scored a season-high two goals vs. on Mar. 9 vs. Detroit, collected 0-3-3 on Apr. 5 vs. Detroit and a season-best 1-3-4 on Mar. 31 at Vancouver, tying the single game club record for points by a blueliner.

NO SOPHOMORE SLUMP FOR WERENSKI: After earning All-Rookie Team honors and being a finalist in voting for the Calder Trophy in 2016-17, D Zach Werenski followed up his stellar first NHL season by earning his first trip to the NHL All-Star Game in 2017-18... Tallied 16-21-37 with 16 penalty minutes and a +8 plus/minus rating in 77 games, sharing a new club record for goals by a defenseman with teammate Seth Jones (12, Jones in 2016-17 and Bryan Berard in 2005-06) and ranking fourth-T among NHL defensemen in that category... Collected a career-high three assists on Feb. 13 vs. NY Islanders... Tallied 5-6-11 over his final 18 outings.

ATKINSON BECOMES SECOND JACKET TO SCORE 20 OR MORE GOALS IN FIVE-STRAIGHT SEASONS: RW Cam Atkinson became the second Blue Jacket to hit the 20-goal mark in five consecutive seasons from 2017-18 as he tallied 24-22-46 with 14 penalty minutes and a career-best +19 plus/minus rating in 65 games... Joined Rick Nash (8, 2003-12) as the only players in club history to score at least 20 goals in five-straight campaigns... Led the club in game-winning goals (5, tied), ranked second in goals and third in plus/minus... After missing 11 games due to injury, he returned to action at Arizona on Jan. 25 and went on to rack up 18-15-33 over his final 33 games, including tying a career-high with a nine-game point streak in his final nine appearances from Mar. 19-Apr. 5 (8-5-13)... Collected his fourth career hat trick on Nov. 15 at Philadelphia, which ranks second in club history (5, Rick Nash)... Had six of his eight multi-point games over his final 19 games.

DUBOIS HAS RECORD-SETTING ROOKIE CAMPAIGN: C Pierre-Luc Dubois, the third overall pick in the 2016 NHL Draft, made his NHL debut in 2017-18 and put together one of the best rookie campaigns in Blue Jackets history with 20-28-48, 49 penalty minutes and a +8 plus/minus rating in 82 games... Set CBJ rookie records for goals (17, Rick Nash in 2002-03), points (47, Zach Werenski in 2016-17) and games played (81, William Karlsson in 2015-16, Serge Aubin in 2000-01)... His 12 multi-point games were tied for the most by a Blue Jackets rookie (Zach Werenski, 2016-17)... Ranked seventh in goals and eighth in assists and points among NHL rookies... Since Feb. 27, tallied 17-26-43 in 59 games, ranking among the top five rookies in all three categories... Scored a goal in his first NHL game on Oct. 6 vs. NY Islanders... Picked up 5-9-14 in 16 games in March, which ties the club record for most points in a month by a CBJ rookie (14, Nikolai Zherdev in March 2004)... Collected his first career hat trick on Mar. 29 at Calgary... Scored his first overtime game-winner vs. Detroit on Apr. 3.

COLE, LETESTU AND VANEK ADDITIONS PAY BIG DIVIDENDS DOWN THE STRETCH: Columbus added three veterans at the trade deadline, acquiring former Blue Jacket C Mark Letestu from Nashville (2018 4th round pick) on Feb. 25 and a day later added D Ian Cole from Ottawa (F Nick Moutrey, 2020 3rd round pick) and RW Thomas Vanek from Vancouver (F Jussi Jokinen, F Tyler Motte)... Columbus went 14-4-2 in 20 games post-deadline... Vanek tallied 7-8-15, eight PIM and was +9 in 19 games and collected his 11th career hat trick (5th among current NHL players) and added an assist on Mar. 27 at Edmonton... Cole notched 2-5-7, 24 PIM and was even or plus in 17 of his 20 games with the club (+11)... Letestu picked up 1-3-4, was even and won 52.9 pct. in the faceoff circle in 20 outings.

MISCELLANEOUS PLAYER NEWS & NOTES: RW Oliver Bjorkstrand collected 11-29-40, and two game-winning goals, ranking third on the club in assists and fifth in points and was one of two Blue Jackets to appear in all 82 games (Dubois)... RW Josh Anderson was fourth on the club in goals with 19 despite missing 17 of the last 19 games due to injury... LW Sonny Milano scored his first NHL goal in the season-opener on Oct. 6 vs. NY Islanders and finished his rookie campaign with 14-8-22 in 55 games with his 14 goals the fourth-most in club history by a rookie (20, Dubois in 2017-18; 17, Rick Nash in 2002-03; 16, Boone Jenner in 2013-14)... LW Nick Foligno collected 8-11-19 in his final 30 games... C Alexander Wennberg ranked second on the club in plus/minus rating with a career-best +22 and finished the campaign with 2-8-10 in his last 14 outings... D Markus Nutivaara tripled his offensive production in his second season with 7-16-23, +13 in 61 games compared to 2-5-7, +7 in 66 games during his rookie season in 2016-17... LW Boone Jenner finished the season with 9-19-19 in his final 32 games, including 7-5-12 in the last 17 outings.

NO.	PLAYER		POS	GP	G	Α	Р	+/-	PIM	PP	SH	GW	S	S %	TOI/G	FO%	
9	Artemi Panarin		L	81	27	55	82	23	26	7	0	5	228	11.8	20:07	0.00	
3	Seth Jones		D	78	16	41	57	10	30	7	0	4	249	6.4	24:36	0.00	
26	Thomas Vanek	VAN	L	61	17	24	41	-12	28	4	0	1	121	14.0	13:58	21.1	
		CBJ		19	7	8	15	9	8	0	0	0	47	14.9	14:28	40.0	
		TOT		80	24	32	56	-3	36	4	0	1	168	14.3	14:05	25.0	
18	Pierre-Luc Dubois *	•	C	82	20	28	48	8	49	6	0	4	165	12.1	16:38	43.8	
13	Cam Atkinson		R	65	24	22	46	19	14	3	1	5	231	10.4	18:54	32.3	
28	Oliver Bjorkstrand		R	82	11	29	40	4	9	3	0	2	163	6.7	14:17	12.5	
8	Zach Werenski		D	77	16	21	37	8	16	3	0	3	207	7.7	22:34	0.00	
10	Alexander Wennbe	erg	C	66	8	27	35	22	12	3	0	2	74	10.8	18:07	45.2	
71	Nick Foligno		L	72	15	18	33	1	50	2	0	1	137	10.9	18:21	45.9	
38	Boone Jenner		C	75	13	19	32	1	39	2	0	2	187	7.0	16:27	55.5	
77	Josh Anderson		R	63	19	11	30	-1	42	1	0	5	188	10.1	18:02	41.9	
11	Matt Calvert		L	69	9	15	24	-10	33	1	2	0	108	8.3	13:22	34.1	
55	Mark Letestu	EDM	C	60	8	11	19	-17	10	3	2	1	95	8.4	13:04	53.5	
		CBJ		20	1	3	4	0	0	0	0	0	16	6.3	12:09	52.9	
		TOT		80	9	14	23	-17	10	3	2	1	111	8.1	12:50	53.3	
65	Markus Nutivaara		D	61	7	16	23	13	14	1	0	1	79	8.9	16:01	0.0	
22	Sonny Milano *		L	55	14	8	22	-8	10	0	0	3	69	20.3	11:38	0.0	
23	lan Cole	PIT	D	47	3	10	13	3	52	0	0	0	63	4.8	17:37	0.0	
		CBJ		20	2	5	7	11	24	0	0	0	21	9.5	18:08	0.0	
		TOT		67	5	15	20	14	76	0	0	0	84	6.0	17:46	0.0	
17	Brandon Dubinsky		C	62	6	10	16	-2	33	0	1	0	89	6.7	15:20	54.7	
58	David Savard		D	81	4	12	16	2	32	0	0	0	145	2.8	19:22	0.0	
27	Ryan Murray		D	44	1	11	12	4	8	0	0	0	34	2.9	18:26	0.0	
7	Jack Johnson		D	77	3	8	11	-6	22	0	0	1	88	3.4	19:32	0.0	
45	Lukas Sedlak		C	53	4	4	8	-3	21	0	0	0	50	8.0	09:24	51.5	
37	Markus Hannikaine	n *	L	33	3	3	6	-1	6	0	0	0	31	9.7	08:22	75.0	
64	Tyler Motte +		C	31	3	2	5	-3	2	0	0	0	42	7.1	9:56	35.7	
4	Scott Harrington		D	32	2	3	5	0	8	0	0	1	28	7.1	13:17	0.0	
44	Taylor Chorney	WSH	D	24	1	3	4	8	8	0	0	0	14	7.1	12:59	0.0	
		CBJ		1	0	0	0	2	0	0	0	0	0	0.0	16:41	0.0	
		TOT		25	1	3	4	10	8	0	0	0	14	7.1	13:08	0.0	
46	Dean Kukan *		D	11	0	4	4	2	2	0	0	0	12	0.0	12:21	0.0	
14	Jordan Schroeder		L	21	1	1	2	-4	4	0	0	0	20	5.0	7:28	61.9	
53	Gabriel Carlsson *		D	14	0	2	2	0	4	0	0	0	18	0.0	11:19	0.0	
36	Jussi Jokinen +		LW	14	0	1	1	-2	4	0	0	0	13	0.0	10:00	47.0	
29	Zac Dalpe		C	12	0	0	0	-3	13	0	0	0	18	0.0	7:26	29.2	
24	Nathan Gerbe		C	2	0	0	0	-1	0	0	0	0	1	0.0	8:36	0.0	
50	Eric Robinson *		L	1	0	0	0	1	0	0	0	0	2	0.0	11:21	0.0	
62	Alex Broadhurst *		C	2	0	0	0	0	2	0	0	0	1	0.0	10:02	0.0	
No	GOALTENDER		CD	BAIN!	147		ОТ	50	C A	C\/	SV%	C.A.		C			DIA
No. 72	Sergei Bobrovsky		GP 65	MIN 3,912	W 37	L 22	6	SO 5	SA 1,993	SV 1,835	.921	GA 158		GAA 2.42	G 0	A 3	PIM 0
72 70	,		65 18		3/ 8				1,993 564							0	
70	Joonas Korpisalo		١ŏ	1,049	ŏ	8	1	0	504	506	.897	58		3.32	0	U	0

⁺ Traded or Claimed Player * Rookie

SCORING AND GOALTENDING BREAKDOWN

	Even Strength Power Play		Sho	rthan	ded		-	Hom	e			Road							
PLAYER	G	Α	P	G	Α	P	G	Α	P	GP	G	Α	P	+/-	GP	G	Α	P	+/-
Artemi Panarin	20	41	61	7	14	21	0	0	0	41	9	27	36	1	40	18	28	46	22
Cam Atkinson	20	15	35	3	7	10	1	0	1	35	12	14	26	12	30	12	8	20	7
Pierre-Luc Dubois *	14	19	33	6	9	15	0	0	0	41	9	15	24	1	41	11	13	24	7
Seth Jones	9	24	33	7	17	24	0	0	0	40	12	20	32	1	38	4	21	25	9
Oliver Bjorkstrand	8	23	31	3	6	9	0	0	0	41	4	13	17	5	41	7	16	23	-1
Nick Foligno	13	16	29	2	2	4	0	0	0	37	9	6	15	-2	35	6	12	18	3
Boone Jenner	11	18	29	2	1	3	0	0	0	38	6	8	14	2	37	7	11	18	-1
Alexander Wennberg	5	24	29	3	2	5	0	1	1	35	3	16	19	11	31	5	11	16	11
Zach Werenski	13	14	27	3	7	10	0	0	0	38	7	7	14	-3	38	9	14	23	11
Josh Anderson	18	8	26	1	3	4	0	0	0	32	9	5	14	-3	31	10	6	16	2
Matt Calvert	6	15	21	1	0	1	2	0	2	33	6	6	12	-3	36	3	9	12	-7
Markus Nutivaara	6	15	21	1	1	2	0	0	0	30	3	5	8	-1	31	4	11	15	14
Sonny Milano *	14	4	18	0	4	4	0	0	0	26	5	4	9	-2	29	9	4	13	-6
David Savard	4	11	15	0	0	0	0	1	1	40	3	5	8	10	41	1	7	8	-8
Thomas Vanek	7	7	14	0	1	1	0	0	0	9	3	3	6	6	10	4	5	9	3
Brandon Dubinsky	5	8	13	0	1	1	1	1	2	33	3	4	7	4	29	3	6	9	-6
Ryan Murray	1	11	12	0	0	0	0	0	0	22	1	5	6	5	22	0	6	6	-1
Jack Johnson	3	8	11	0	0	0	0	0	0	39	1	4	5	-1	38	2	4	6	-5
Lukas Sedlak	4	4	8	0	0	0	0	0	0	27	2	2	4	1	26	2	2	4	-4
Ian Cole	2	5	7	0	0	0	0	0	0	10	2	1	3	7	10	0	4	4	4
Markus Hannikainen *	3	2	5	0	0	0	0	1	1	11	0	1	1	1	22	3	2	5	-2
Tyler Motte +	3	2	5	0	0	0	0	0	0	16	2	2	4	-1	15	1	0	1	-2
Scott Harrington	2	2	4	0	0	0	0	1	1	16	0	2	2	0	16	2	1	3	0
Dean Kukan	0	4	4	0	0	0	0	0	0	5	0	3	3	3	6	0	1	1	-1
Mark Letestu	1	3	4	0	0	0	0	0	0	10	1	0	1	0	10	0	3	3	0
Gabriel Carlsson *	0	2	2	0	0	0	0	0	0	8	0	0	0	-2	6	0	2	2	2
Jordan Schroeder	1	1	2	0	0	0	0	0	0	9	1	0	1	-2	12	0	1	1	-2
Alex Broadhurst *	0	0	0	0	0	0	0	0	0	1	0	0	0	0	1	0	0	0	0
Taylor Chorney	0	0	0	0	0	0	0	0	0	0	0	0	0	0	1	0	0	0	2
Zac Dalpe	0	0	0	0	0	0	0	0	0	5	0	0	0	-2	7	0	0	0	-1
Nathan Gerbe	0	0	0	0	0	0	0	0	0	1	0	0	0	-1	1	0	0	0	0
Jussi Jokinen +	0	0	0	0	1	1	0	0	0	8	0	0	0	-1	6	0	1	1	-1
Eric Robinson *	0	0	0	0	0	0	0	0	0	0	0	0	0	0	1	0	0	0	1

		HU	IVIE			KU	AU			IOIAL				
GOALTENDER	GP	REC	GAA	SV%	GP	REC	GAA	SV%	GP	REC	GAA	SV%		
Sergei Bobrovsky	33	20-10-3	2.18	.928	32	17-12-3	2.67	.913	65	37-22-6	2.42	.921		
Joonas Korpisalo	9	6-2-0	2.47	.924	9	2-6-1	4.11	.872	19	8-8-1	3.32	.897		

⁺ Traded or Claimed Player * Rookie

TIME ON ICE

		TO	TAL	EVEN ST	RENGTH	SHORTI	HANDED	POWE	R PLAY		SHIFT	5
PLAYER	GP	TOI	TOI/G	TOI	TOI/G	TOI	TOI/G	TOI	TOI/G	Shifts	TOI/S	Sft/G
Seth Jones	78	1,918:57	24:36	1,566:32	20:05	141:42	1:49	210:43	2:42	2,256	0:51	28.9
Zach Werenski	77	1,738:21	22:34	1,492:39	19:23	58:39	0:45	187:03	2:25	2,047	0:51	26.6
Artemi Panarin	81	1,630:35	20:07	1,390:12	17:09	1:47	0:01	238:36	2:56	1,875	0:52	23.1
David Savard	81	1,569:47	19:22	1,376:13	16:59	179:12	2:12	14:22	0:10	1,984	0:47	24.5
Jack Johnson	77	1,505:04	19:32	1,332:54	17:18	161:04	2:05	11:06	0:08	1,920	0:47	24.9
Pierre-Luc Dubois *	82	1,364:02	16:38	1,192:20	14:32	12:41	0:09	159:01	1:56	1,727	0:47	21.1
Nick Foligno	72	1,321:13	18:21	1,062:35	14:45	86:39	1:12	171:59	2:23	1,638	0:48	22.8
Boone Jenner	75	1,234:36	16:27	1,067:26	14:13	68:19	0:54	98:51	1:19	1,575	0:47	21.0
Cam Atkinson	65	1,228:36	18:54	957:05	14:43	92:27	1:25	179:04	2:45	1,542	0:48	23.7
Alexander Wennberg	66	1,196:40	18:07	959:45	14:32	67:17	1:01	169:38	2:34	1,489	0:48	22.6
Oliver Bjorkstrand	82	1,171:58	14:17	1,029:08	12:33	0:32	0:00	142:18	1:44	1,485	0:47	18.1
Josh Anderson	63	1,136:23	18:02	988:36	15:41	62:00	0:59	85:47	1:21	1,416	0:48	22.5
Markus Nutivaara	61	977:44	16:01	940:50	15:25	2:51	0:02	34:03	0:33	1,280	0:46	21.0
Brandon Dubinsky	62	951:12	15:20	832:41	13:25	98:54	1:35	19:37	0:18	1,293	0:44	20.9
Matt Calvert	69	922:57	13:22	797:21	11:33	105:50	1:32	19:46	0:17	1,268	0:44	18.4
Ryan Murray	44	811:12	18:26	710:11	16:08	88:55	2:01	12:06	0:16	1,058	0:46	24.0
Sonny Milano *	55	640:44	11:38	548:53	9:58	0:00	0:00	91:51	1:40	870	0:44	15.8
Lukas Sedlak	53	498:13	9:24	462:36	8:43	33:15	0:37	2:22	0:02	727	0:41	13.7
Scott Harrington	32	425:35	13:17	397:42	12:25	27:00	0:50	0:53	0:01	574	0:44	17.9
Ian Cole	20	362:47	18:08	327:37	16:22	34:39	1:43	0:31	0:01	465	0:47	23.3
Tyler Motte +	31	308:00	9:56	291:26	9:24	15:01	0:29	1:33	0:03	439	0:42	14.2
Markus Hannikainen *	33	276:17	8:22	258:32	7:50	16:15	0:29	1:30	0:02	414	0:40	12.5
Thomas Vanek	19	274:56	14:28	244:59	12:53	0:08	0:00	29:49	1:34	364	0:45	19.2
Mark Letestu	20	243:18	12:09	207:07	10:21	31:08	1:33	5:03	0:15	369	0:40	18.5
Gabriel Carlsson *	14	158:37	11:19	155:07	11:04	3:22	0:14	0:08	0:00	209	0:46	14.9
Jordan Schroeder	21	157:01	7:28	154:12	7:20	0:29	0:01	2:20	0:06	235	0:40	11.2
Jussi Jokinen	14	140:13	10:00	113:00	8:04	10:35	0:45	16:38	1:11	204	0:41	14.6
Dean Kukan *	11	135:59	12:21	132:27	12:02	2:33	0:13	0:59	0:05	183	0:45	16.6
Zac Dalpe	12	89:18	7:26	86:25	7:12	0:00	0:00	2:53	0:14	139	0:39	11.6
Alex Broadhurst *	2	20:05	10:02	19:15	9:37	0:00	0:00	0:50	0:25	25	0:48	12.5
Nathan Gerbe	2	17:12	8:36	17:12	8:36	0:00	0:00	0:00	0:00	25	0:41	12.5
Taylor Chorney	1	16:41	16:41	14:00	14:00	2:41	2:41	0:00	0:00	23	0:44	23.0
Eric Robinson *	1	11:21	11:21	11:05	11:05	0:00	0:00	0:16	0:16	14	0:49	14.0

FACE-OFF REPORT

EVEN STRENGT		ENGTH	PO	POWER PLAY SHORTHANDED				NDED	7	TOTAL FACE-OFFS				
PLAYER	GP	W	L	FO%	W	L	FO%	W	L	FO%	W	L	TOTAL	FO%
Pierre-Luc Dubois *	82	407	540	43.0%	50	46	52.1%	4	5	44.4%	461	591	1052	43.8
Brandon Dubinsky	62	436	360	54.8%	10	7	58.8%	75	64	54.0%	521	431	952	54.7
Alexander Wennberg	66	295	351	45.7%	41	47	46.6%	14	26	35.0%	350	424	774	45.2
Nick Foligno	72	267	312	46.1%	42	54	43.8%	31	35	47.0%	340	401	741	45.9
Boone Jenner	75	222	165	57.4%	27	23	54.0%	19	27	41.3%	268	215	483	55.5
Lukas Sedlak	53	177	167	51.5%	3	4	42.9%	11	9	55.0%	191	180	371	51.5
Mark Letestu	20	103	90	53.4%	1	2	33.3%	22	20	52.4%	126	112	238	52.9
Cam Atkinson	65	18	36	33.3%	1	1	50.0%	2	7	22.2%	21	44	65	32.3
Jordan Schroeder	21	38	24	61.3%	1	0	100.0%	0	0	n/a	39	24	63	61.9
Josh Anderson	63	23	31	42.6%	3	5	37.5%	0	0	n/a	26	36	62	41.9
Jussi Jokinen +	14	14	15	48.3%	4	6	40.0%	6	6	50.0%	24	27	51	47.1
Matt Calvert	69	11	23	32.4%	1	2	33.3%	3	4	42.9%	15	29	44	34.1
Zac Dalpe	12	6	16	27.3%	1	1	50.0%	0	0	n/a	7	17	24	29.2
Tyler Motte +	31	5	8	38.5%	0	0	n/a	0	1	0.0%	5	9	14	35.7
Oliver Bjorkstrand	82	1	6	14.3%	0	1	0.0%	0	0	n/a	1	7	8	12.5
Artemi Panarin	81	0	7	0.0%	0	0	n/a	0	0	n/a	0	7	7	0.0
Thomas Vanek	19	1	1	50.0%	1	2	33.3%	0	0	n/a	2	3	5	40.0
Markus Hannikainen	33	3	0	100.0%	0	0	n/a	0	1	0.0%	3	1	4	75.0

							awa						
GM	DATE	OPPONENT	DEC	RECORD	SCORE	CBJ GOALS	GWG	PP	PK	SF-SA	W-GOALIE	L-GOALIE	ATT
1 2	10/6 10/7	NYI at CHI	W L	01-00-00 01-01-00	5-0 1-5	22,13,27,8p,18 22	Milano Saad	1-2 0-2	1-1 1-2	37-29 33-29	Bobrovsky Crawford	Greiss Korpisalo	18,595+ 21,264
3	10/7	at CAR	W*	02-01-00	2-1	22,22	Milano	0-2	3-3	27-38	Bobrovsky	Darling	7,892
4	10/13	NYR	W	03-01-00	3-1	3,9,45	Panarin	0-3	4-4	43-38	Bobrovsky	Lundqvist	15,342
5	10/14	at MIN	W*	04-01-00	5-4	8,58,13,77,10	Wennberg	0-3	1-3	35-21	Bobrovsky	Dubnyk	19,064
6	10/17	at WPG	W	05-01-00	5-2	13,71,7,45,8	Johnson	0-3	1-1	39-26	Korpisalo	Mason	15,321
7	10/19	TBL	L	05-02-00	0-2		Sergachev	0-3	2-2	43-21	Vasilevskiy	Bobrovsky	13,155
8	10/21	LAK	L	05-03-00	4-6	71p,28,11,22	Kopitar	1-3	2-2	36-32	Quick	Bobrovsky	15,329
9	10/25	BUF	W	06-03-00	5-1	28p,3,71,11,77	Jones	1-2	1-1	38-35	Bobrovsky	Johnson	14,383
10	10/27	WPG	W*	07-03-00	2-1	13,77	Anderson	0-4	6-6	37-30	Bobrovsky	Mason	14,224
11	10/28 10/30	at STL BOS	L W**	07-04-00 08-04-00	1-4 4-3	11 58,38,64	Upshall Panarin	0-2 0-5	3-3 2-4	37-42 32-30	Allen	Korpisalo Rask	17,834 13,396
12 13	10/30	at FLA	W	08-04-00	4-3 7-3	77,77,37,28p,28,64,38p		0-5 2-4	2- 4 1-1	32-30 40-34	Bobrovsky Bobrovsky	Reimer	9,311
14	11/4	at TBL	O**	09-04-00	7-5 4-5	3,8,37,17	Stamkos	0-4	2-3	34-36	Vasilevskiy	Bobrovsky	19,092
15	11/6	at NYR	Ĺ	09-05-01	3-5	9,77,28	Buchnevich	0-1	2-5	25-26	Lundqvist	Bobrovsky	17,348
16	11/7	NSH	Ĺ	09-06-01	1-3	18	Jarnkrok	0-4	4-4	36-29	Rinne	Korpisalo	14,996
17	11/10	CAR	L	09-07-01	1-3	17	Staal	0-2	1-1	26-29	Ward	Bobrovsky	16,049
18	11/11	at DET	W**	10-07-01	2-1	9	Johnson	0-2	0-0	32-33	Bobrovsky	Howard	19,515
19	11/14	at MTL	W*	11-07-01	2-1	77,8	Werenski	0-2	2-2	25-29	Bobrovsky	Lindgren	21,302
20	11/17	NYR	W	12-07-01	2-0	8,9p	Werenski	1-3	3-3	42-36	Bobrovsky	Lundqvist	17,093
21	11/20	at BUF	W	13-07-01	3-2	18,9,38	Jenner	0-1	3-3	29-32	Bobrovsky	Lehner	16,551
22 23	11/22 11/24	CGY OTT	W* W	14-07-01 15-07-01	1-0 5-2	77 13,65,13,71,64	Anderson Atkinson	0-2 0-2	1-1 3-3	41-22 32-26	Bobrovsky Bobrovsky	Smith Anderson	16,290 17,084
24	11/27	at MTL	L	15-07-01	1-3	18	Drouin	0-2	2-3	38-28	Price	Bobrovsky	21,302
25	11/28	CAR	W**	16-08-01	3-2	77,8	Atkinson	0-1	1-1	38-31	Korpisalo	Darling	13,947
26	12/1	ANA	W	17-08-01	4-2	17,9p,77,71	Anderson	1-7	4-4	31-27	Korpisalo	Gibson	16,206
27	12/2	at WSH	Ë	17-09-01	3-4	9,11s,8	Kuznetsov	0-0	1-2	35-23	Holtby	Bobrovsky	18,506
28	12/5	NJD	L	17-10-01	1-4	71	Hall	0-6	1-1	42-36	Schneider	Bobrovský	14,282
29	12/8	at NJD	W	18-10-01	5-3	18,45,4,10p,8	Wennberg	1-2	4-4	28-24	Bobrovsky	Schneider	16,514
30	12/9	ARI	W	19-10-01	1-0	77	Anderson	0-2	4-4	34-35	Bobrovsky	Raanta	17,785
31	12/12	EDM	L	19-11-01	2-7	28,7	Benning	0-2	2-4	29-38	Brossoit	Bobrovsky	14,767
32	12/14	NYI	W	20-11-01	6-4	8,65,18p,3,71,77	Foligno	1-2	3-4	35-25	Bobrovsky	Greiss	15,696
33 34	12/16	at CAR at BOS	L	20-12-01	1-2 2-7	10	Hanifin	0-4	2-2 2-4	36-24 18-45	Darling Rask	Bobrovsky	11,357
34 35	12/18 12/20	TOR	L W	20-13-01 21-13-01	2-7 4-2	77,3p 45,3,18p,10	McAvoy Dubois	1-5 1-2	2-4 1-1	37-41	Korpisalo	Bobrovsky McElhinney	17,565 17,708
36	12/20	at PIT	O**	21-13-01	2-3	18,9p	Letang	1-4	3-5	32-41	Murray	Bobrovsky	18,625
37	12/23	PHI	W**	22-13-02	2-1	3p	Dubois	1-3	3-3	36-31	Bobrovsky	Elliott	17,812
38	12/27	at PIT	O**	22-13-03	4-5	22,38,9,9	Malkin	0-3	2-4	33-37	Murray	Bobrovsky	18,652
39	12/29	at OTT	L	22-14-03	4-5	22,77,22,8p	Ryan	1-5	1-1	25-28	Condon	Bobrovsky	17,031
40	12/31	TBL	L	22-15-03	0-5		Johnson	0-4	4-5	21-35	Vasilevskiy	Korpisalo	18,878+
41	1/2	at DAL	W	23-15-03	2-1	28,28	Bjorkstrand	0-1	0-0	26-22	Bobrovsky	Bishop	17,235
42	1/4	at COL	L	23-16-03	0-2		Rantanen	0-3	2-3	34-32	Bernier	Bobrovsky	13,763
43	1/7	FLA	W** W*	24-16-03	3-2	71p,18p	Anderson	2-4	2-3	48-44	Bobrovsky	Reimer	16,535
44 45	1/8 1/11	at TOR at BUF	L VV	25-16-03 25-17-03	3-2 1-3	71,18,9 9p	Panarin Okposo	0-3 1-1	1-2 0-0	33-37 45-29	Bobrovsky Ullmark	Andersen Bobrovsky	18,933 18,071
46	1/12	VAN	Ĺ	25-17-03	2-5	3p,11	Gaunce	1-2	1-3	29-29	Markstrom	Bobrovsky	16,705
47	1/18	DAL	W**	26-18-03	2-1	14	Panarin	0-2	4-4	26-36	Korpisalo	Bishop	17,574
48	1/23	at VGK	L	26-19-03	3-6	65,77,11	Neal	0-3	1-3	32-38	Fleury	Bobrovsky	18,231
49	1/25	at ARI	W	27-19-03	2-1	10p,13	Atkinson	1-1	0-1	27-39	Bobrovsky	Raanta	12,281
50	1/30	MIN	O**	27-19-04	2-3	58,9p	Parise	1-3	1-2	30-43	Dubnyk	Bobrovsky	17,734
51	2/2	SJS	L	27-20-04	1-3	38	Labanc	0-1	1-3	29-28	Jones	Bobrovsky	16,867
52	2/3	at NYI	L	27-21-04	3-4	77p,13,71	Nelson	1-3	1-2	49-38	Halak	Korpisalo	13,597
53	2/6 2/9	WSH at WSH	L L	27-22-04 27-23-04	2-3 2-4	58,17 18,9	Backstrom	0-3 0-3	0-1 3-4	39-25 37-17	Holtby Holtby	Bobrovsky Bobrovsky	16,419 18,506
54 55	2/9	NJD	W	28-23-04	2-4 6-1	18,9,77,28,71,11p	Beagle Panarin	1-5	3- 4 1-1	50-35	Bobrovsky	Kinkaid	18,510+
56	2/13	at NYI	W	29-23-04	4-1	28p,18p,17,13	Dubois	2-4	2-3	51-30	Bobrovsky	Halak	10,232
57	2/14	at TOR	Ľ	29-24-04	3-6	71,71,7	Marner	0-2	3-3	57-28	Andersen	Korpisalo	18,890
58	2/16	PHI	0*	29-24-05	1-2	13	Couturier	0-0	1-1	36-25	Neuvirth	Bobrovsky	17,364
59	2/18	PIT	L	29-25-05	2-5	9,10	Sheahan	0-2	0-0	37-23	Jarry	Bobrovsky	19,100+
60	2/20	at NJD	W	30-25-05	2-1	38,4	Harrington	0-3	2-2	19-31	Bobrovsky	Kinkaid	14,024
61	2/22	at PHI	L	30-26-05	1-2	9	Patrick	0-2	4-5	20-20	Mrazek	Bobrovsky	19,727
62	2/24	CHI	W	31-26-05	3-2	13p,18,77	Anderson	1-1	3-3	29-33	Bobrovsky	Forsberg	18,792+
63	2/26	WSH	W	32-26-05	5-1 2.5	9p,22,55,3p,13s	Milano	2-4	2-3	35-26	Bobrovsky	Holtby	17,386
64 65	3/1 3/2	at LAK at ANA	L L	32-27-05 32-28-05	2-5 2-4	13,3 22,8	Pearson Manson	0-3 0-4	1-2 2-2	32-34 36-35	Quick Gibson	Korpisalo Bobrovsky	18,230 16,447
66	3/4	at SJS	W	33-28-05	4-2	71,22,9,9	Panarin	0-4	4-4	28-35	Bobrovsky	Jones	17,211
67	3/6	VGK	W	34-28-05	4-1	9,8,23,18	Werenski	0-2	2-2	21-38	Korpisalo	Fleury	17,402
68	3/8	COL	W*	35-28-05	5-4	38,26,8p,26,3	Jones	1-5	2-3	44-27	Korpisalo	Varlamov	15,236
69	3/9	DET	W	36-28-05	3-2	11s,3,3	Jones	0-2	2-2	36-24	Bobrovsky	Correau	17,284
70	3/12	MTL	W	37-28-05	5-2	71,10p,3p,38,23	Jones	2-3	2-2	25-40	Bobrovsky	Lindgren	15,864
71	3/15	at PHI	W	38-28-05	5-3	28,38,13,13,13	Atkinson	0-1	2-3	29-30	Bobrovsky	Mrazek	19,354
72	3/17	OTT	W	39-28-05	2-1	38,65p	Nutivaara	1-2	1-1	35-24	Bobrovsky	Condon	17,612
73	3/19	at BOS	W*	40-28-05	5-4	38,22,26,9,13	Atkinson	0-2	3-4	25-38	Korpisalo	Rask	17,565
74 75	3/20	at NYR	W	41-28-05	5-3	10,9,65,9,9	Panarin	0-2	2-4	31-32	Bobrovsky	Lundqvist	17,194
75 76	3/22 3/24	FLA STL	W L	42-28-05 42-29-05	4-0 1-2	13,22,3,26 13	Atkinson Tarasenko	1-3 0-3	4-4 2-2	33-33 34-28	Bobrovsky Allen	Luongo Bobrovsky	16,919 19,080+
76 77	3/2 4 3/27	at EDM	W	42-29-05	7-3	26,9,26,38,13,26,65	Jenner	0-3 0-3	2-2 2-3	34-28 27-25	Bobrovsky	Talbot	18,347
77 78	3/27	at CGY	W	44-29-05	7-3 5-1	37,18,18,65,18p	Dubois	1-3	2-3 2-2	28-38	Bobrovsky	Gillies	18,967
79	3/31	at VAN	0*	44-29-06	4-5	3p,18p,8,13	Edler	2-3	1-1	30-29	Demko	Korpisalo	18,865
80	4/3	DET	W*	45-29-06	5-4	13p,13p,22,9p,18	Dubois	3-5	1-3	41-27	Bobrovsky	Howard	18,477+
81	4/5	PIT	O*	45-29-07	4-5	8,11,33p,13	Kessel	1-3	1-3	30-43	Murray	Bobrovsky	19,158+
82	4/7	at NSH	L	45-30-07	2-4	77,17s	Forsberg	0-1	3-5	31-27	Rinne	Korpisalo	17,594

^{*}Overtime ** Shootout + Home Sellout

2017-18 SEASON

HOME													
GM	DATE	OPPONENT	DEC	RECORD	SCORE	CBJ GOALS	GWG	PP	PK	SF-SA	W-GOALIE	L-GOALIE	ATT
1	10/6	NYI	W	01-00-00	5-0	22,13,27,8p,18	Milano	1-2	1-1	37-29	Bobrovsky	Greiss	18,595+
2	10/13	NYR	W	02-00-00	3-1	3,9,45	Panarin	0-3	4-4	43-38	Bobrovsky	Lundqvist	15,342
3	10/19	TBL	L	02-01-00	0-2		Sergachev	0-3	2-2	43-21	Vasilevskiy	Bobrovsky	13,155
4	10/21	LAK	L	02-02-00	4-6	71p,28,11,22	Kopitar	1-3	2-2	36-32	Quick	Bobrovsky	15,329
5	10/25	BUF	W	03-02-00	5-1	28p,3,71,11,77	Jones	1-2	1-1	38-35	Bobrovsky	Johnson	14,383
6	10/27	WPG	W*	04-02-00	2-1	13,77	Anderson	0-4	6-6	37-30	Bobrovsky	Mason	14,224
7	10/30	BOS NSH	W**	05-02-00	4-3 1-3	58,38,64 18	Panarin	0-5 0-4	2-4 4-4	32-30 36-29	Bobrovsky Rinne	Rask	13,396
8 9	11/7 11/10	CAR	L L	05-03-00 05-04-00	1-3 1-3	18 17	Jarnkrok Staal	0-4	4-4 1-1	36-29 26-29	Ward	Korpisalo Bobrovsky	14,996 16,049
10	11/10	NYR	W	05-04-00	2-0	8,9p	Werenski	1-3	3-3	42-36	Bobrovsky	Lundqvist	17,093
11	11/22	CGY	W*	07-04-00	1-0	77	Anderson	0-2	1-1	41-22	Bobrovsky	Smith	16,290
12	11/24	OTT	W	08-04-00	5-2	13,65,13,71,64	Atkinson	0-2	3-3	32-26	Bobrovsky	Anderson	17,084
13	11/28	CAR	W**	09-04-00	3-2	77,8	Atkinson	0-1	1-1	38-31	Korpisalo	Darling	13,947
14	12/1	ANA	W	10-04-00	4-2	17,9p,77,71	Anderson	1-7	4-4	31-27	Korpisalo	Gibson	16,206
15	12/5	NJD	L	10-05-00	1-4	71	Hall	0-6	1-1	42-36	Schneider	Bobrovsky	14,282
16	12/9	ARI	W	11-05-00	1-0	77	Anderson	0-2	4-4	34-35	Bobrovsky	Raanta	17,785
17	12/12	EDM	L	11-06-00	2-7	28,7	Benning	0-2	2-4	29-38	Brossoit	Bobrovsky	14,767
18	12/14	NYI	W	12-06-00	6-4	8,65,18p,3,71,77	Foligno	1-2	3-4	35-25	Bobrovsky	Greiss	15,696
19	12/20	TOR	W	13-06-00	4-2	45,3,18p,10	Dubois	1-2	1-1	37-41	Korpisalo	McElhinney	17,708
20	12/23	PHI	W**	14-06-00	2-1	3p	Dubois	1-3	3-3	36-31	Bobrovsky	Elliott	17,812
21 22	12/31	TBL FLA	L W**	14-07-00	0-5 3-2	71n 10n	Johnson	0-4	4-5 2-3	21-35 48-44	Vasilevskiy	Korpisalo	18,878+ 16,535
22	1/7 1/12	VAN	L	15-07-00 15-08-00	3-2 2-5	71p,18p 3p,11	Anderson Gaunce	2-4 1-2	2-3 1-3	48-44 29-29	Bobrovsky Markstrom	Reimer Bobrovsky	16,705
24	1/12	DAL	W**	16-08-00	2-3	3p,11	Panarin	0-2	4-4	26-36	Korpisalo	Bishop	17,574
25	1/30	MIN	O**	16-08-01	2-3	58,9p	Parise	1-3	1-2	30-43	Dubnyk	Bobrovsky	17,734
26	2/2	SJS	Ĺ	16-09-01	1-3	38	Labanc	0-1	1-3	29-28	Jones	Bobrovsky	16,867
27	2/6	WSH	Ĺ	16-10-01	2-3	58,17	Backstrom	0-3	0-1	39-25	Holtby	Bobrovsky	16,419
28	2/10	NJD	W	17-10-01	6-1	18,9,77,28,71,11p	Panarin	1-5	1-1	50-35	Bobrovsky	Kinkaid	18,510+
29	2/16	PHI	O*	17-10-02	1-2	13	Couturier	0-0	1-1	36-25	Neuvirth	Bobrovsky	17,364
30	2/18	PIT	L	17-11-02	2-5	9,10	Sheahan	0-2	0-0	37-23	Jarry	Bobrovsky	19,100+
31	2/24	CHI	W	18-11-02	3-2	13p,18,77	Anderson	1-1	3-3	29-33	Bobrovsky	Forsberg	18,792+
32	2/26	WSH	W	19-11-02	5-1	9p,22,55,3p,13s	Milano	2-4	2-3	35-26	Bobrovsky	Holtby	17,386
33	3/6	VGK	W	20-11-02	4-1	9,8,23,18	Werenski	0-2	2-2	21-38	Korpisalo	Fleury	17,402
34	3/8	COL	W*	21-11-02	5-4	38,26,8p,26,3	Jones	1-5	2-3	44-27	Korpisalo	Varlamov	15,236
35	3/9	DET MTL	W W	22-11-02	3-2 5-2	11s,3,3	Jones	0-2	2-2 2-2	36-24 25-40	Bobrovsky	Correau	17,284
36 37	3/12 3/17	OTT	W	23-11-02 24-11-02	3-2 2-1	71,10p,3p,38,23 38,65p	Jones Nutivaara	2-3 1-2	2-2 1-1	25-40 35-24	Bobrovsky Bobrovsky	Lindgren Condon	15,864 17,612
38	3/1/	FLA	W	25-11-02	4-0	13,22,3,26	Atkinson	1-3	4-4	33-24	Bobrovsky	Luongo	16,919
39	3/24	STL	Ľ	25-11-02	1-2	13,22,3,20	Tarasenko	0-3	2-2	34-28	Allen	Bobrovsky	19,080+
40	4/3	DET	w*	26-12-02	5-4	13p,13p,22,9p,18	Dubois	3-5	1-3	41-27	Bobrovsky	Howard	18,477+
41	4/5	PIT	0*	26-12-03	4-5	8.11.33p.13	Kessel		1-3	30-43	Murray	Bobrovsky	19,158+
41 ROAD	4/5	PIT	O*	26-12-03	4-5	8,11,33p,13	Kessel	1-3	1-3	30-43	Murray	Bobrovsky	19,158+
	DATE	OPPONENT	DEC	RECORD	SCORE	CBJ GOALS	GWG	1-3 PP	PK	SF-SA	W-GOALIE	L-GOALIE	ATT
ROAD GM 1	DATE 10/7	OPPONENT at CHI	DEC L	RECORD 00-01-00	SCORE 1-5	CBJ GOALS	GWG Saad	1-3 PP 0-2	PK 1-2	SF-SA 33-29	W-GOALIE Crawford	L-GOALIE Korpisalo	ATT 21,264
ROAD GM 1 2	DATE 10/7 10/10	OPPONENT at CHI at CAR	DEC L W*	RECORD 00-01-00 01-01-00	SCORE 1-5 2-1	CBJ GOALS 22 22,22	GWG Saad Milano	1-3 PP 0-2 0-3	PK 1-2 3-3	SF-SA 33-29 27-38	W-GOALIE Crawford Bobrovsky	L-GOALIE Korpisalo Darling	ATT 21,264 7,892
ROAD GM 1 2 3	DATE 10/7 10/10 10/14	OPPONENT at CHI at CAR at MIN	DEC L W* W*	RECORD 00-01-00 01-01-00 02-01-00	SCORE 1-5 2-1 5-4	CBJ GOALS 22 22,22 8,58,13,77,10	GWG Saad Milano Wennberg	1-3 PP 0-2 0-3 0-3	PK 1-2 3-3 1-3	SF-SA 33-29 27-38 35-21	W-GOALIE Crawford Bobrovsky Bobrovsky	L-GOALIE Korpisalo Darling Dubnyk	ATT 21,264 7,892 19,064
ROAD GM 1 2 3 4	10/7 10/10 10/14 10/17	OPPONENT at CHI at CAR at MIN at WPG	DEC L W* W*	RECORD 00-01-00 01-01-00 02-01-00 03-01-00	1-5 2-1 5-4 5-2	CBJ GOALS 22 22,22 8,58,13,77,10 13,71,7,45,8	GWG Saad Milano Wennberg Johnson	1-3 PP 0-2 0-3 0-3 0-3	PK 1-2 3-3 1-3 1-1	SF-SA 33-29 27-38 35-21 39-26	W-GOALIE Crawford Bobrovsky Bobrovsky Korpisalo	L-GOALIE Korpisalo Darling Dubnyk Mason	ATT 21,264 7,892 19,064 15,321
ROAD GM 1 2 3 4 5	DATE 10/7 10/10 10/14 10/17 10/28	OPPONENT at CHI at CAR at MIN at WPG at STL	DEC L W* W* W	RECORD 00-01-00 01-01-00 02-01-00 03-01-00 03-02-00	1-5 2-1 5-4 5-2 1-4	CBJ GOALS 22 22,22 8,58,13,77,10 13,71,7,45,8 11	GWG Saad Milano Wennberg Johnson Upshall	1-3 PP 0-2 0-3 0-3 0-3 0-2	PK 1-2 3-3 1-3 1-1 3-3	SF-SA 33-29 27-38 35-21 39-26 37-42	W-GOALIE Crawford Bobrovsky Bobrovsky Korpisalo Allen	L-GOALIE Korpisalo Darling Dubnyk Mason Korpisalo	ATT 21,264 7,892 19,064 15,321 17,834
ROAD GM 1 2 3 4 5 6	10/7 10/10 10/14 10/17 10/28 11/2	OPPONENT at CHI at CAR at MIN at WPG at STL at FLA	DEC L W* W* W L	RECORD 00-01-00 01-01-00 02-01-00 03-01-00 03-02-00 04-02-00	1-5 2-1 5-4 5-2 1-4 7-3	CBJ GOALS 22 22,22 8,58,13,77,10 13,71,7,45,8 11 77,77,37,28p,28,64,38p	GWG Saad Milano Wennberg Johnson Upshall Bjorkstrand	1-3 PP 0-2 0-3 0-3 0-3 0-2 2-4	PK 1-2 3-3 1-3 1-1 3-3 1-1	SF-SA 33-29 27-38 35-21 39-26 37-42 40-34	W-GOALIE Crawford Bobrovsky Bobrovsky Korpisalo Allen Bobrovsky	L-GOALIE Korpisalo Darling Dubnyk Mason Korpisalo Reimer	ATT 21,264 7,892 19,064 15,321 17,834 9,311
ROAD GM 1 2 3 4 5 6 7	10/7 10/10 10/14 10/17 10/28 11/2 11/4	OPPONENT at CHI at CAR at MIN at WPG at STL at FLA at TBL	DEC L W* W* W L W O**	RECORD 00-01-00 01-01-00 02-01-00 03-01-00 03-02-00 04-02-00 04-02-01	1-5 2-1 5-4 5-2 1-4 7-3 4-5	CBJ GOALS 22 22,22 8,58,13,77,10 13,71,7,45,8 11 77,77,37,28p,28,64,38p 3,8,37,17	GWG Saad Milano Wennberg Johnson Upshall Bjorkstrand Stamkos	1-3 PP 0-2 0-3 0-3 0-3 0-2 2-4 0-4	PK 1-2 3-3 1-3 1-1 3-3 1-1 2-3	SF-SA 33-29 27-38 35-21 39-26 37-42 40-34 34-36	W-GOALIE Crawford Bobrovsky Bobrovsky Korpisalo Allen Bobrovsky Vasilevskiy	L-GOALIE Korpisalo Darling Dubnyk Mason Korpisalo Reimer Bobrovsky	ATT 21,264 7,892 19,064 15,321 17,834 9,311 19,092
ROAD GM 1 2 3 4 5	DATE 10/7 10/10 10/14 10/17 10/28 11/2 11/4 11/6	OPPONENT at CHI at CAR at MIN at WPG at STL at FLA at TBL at NYR	DEC L W* W* W L	RECORD 00-01-00 01-01-00 02-01-00 03-01-00 03-02-00 04-02-00	5CORE 1-5 2-1 5-4 5-2 1-4 7-3 4-5 3-5	CBJ GOALS 22 22,22 8,58,13,77,10 13,71,7,45,8 11 77,77,37,28p,28,64,38p	GWG Saad Milano Wennberg Johnson Upshall Bjorkstrand Stamkos Buchnevich	1-3 PP 0-2 0-3 0-3 0-3 0-2 2-4 0-4 0-1	PK 1-2 3-3 1-3 1-1 3-3 1-1 2-3 2-5	SF-SA 33-29 27-38 35-21 39-26 37-42 40-34 34-36 25-26	W-GOALIE Crawford Bobrovsky Bobrovsky Korpisalo Allen Bobrovsky Vasilevskiy Lundqvist	L-GOALIE Korpisalo Darling Dubnyk Mason Korpisalo Reimer Bobrovsky Bobrovsky	ATT 21,264 7,892 19,064 15,321 17,834 9,311 19,092 17,348
ROAD GM 1 2 3 4 5 6 7 8	10/7 10/10 10/14 10/17 10/28 11/2 11/4	OPPONENT at CHI at CAR at MIN at WPG at STL at FLA at TBL	DEC L W* W* W L W O** L	RECORD 00-01-00 01-01-00 02-01-00 03-01-00 03-02-00 04-02-00 04-02-01 04-03-01	1-5 2-1 5-4 5-2 1-4 7-3 4-5	CBJ GOALS 22 22,22 8,58,13,77,10 13,71,7,45,8 11 77,77,37,28p,28,64,38p 3,8,37,17 9,77,28	GWG Saad Milano Wennberg Johnson Upshall Bjorkstrand Stamkos	1-3 PP 0-2 0-3 0-3 0-3 0-2 2-4 0-4	PK 1-2 3-3 1-3 1-1 3-3 1-1 2-3	SF-SA 33-29 27-38 35-21 39-26 37-42 40-34 34-36	W-GOALIE Crawford Bobrovsky Bobrovsky Korpisalo Allen Bobrovsky Vasilevskiy	L-GOALIE Korpisalo Darling Dubnyk Mason Korpisalo Reimer Bobrovsky Bobrovsky Howard	ATT 21,264 7,892 19,064 15,321 17,834 9,311 19,092
ROAD GM 1 2 3 4 5 6 7 8 9	DATE 10/7 10/10 10/14 10/17 10/28 11/2 11/4 11/6 11/11	OPPONENT at CHI at CAR at MIN at WPG at STL at FLA at TBL at NYR at DET	DEC L W* W* W L W O** L W**	RECORD 00-01-00 01-01-00 02-01-00 03-01-00 03-02-00 04-02-00 04-02-01 04-03-01 05-03-01	SCORE 1-5 2-1 5-4 5-2 1-4 7-3 4-5 3-5 2-1	CBJ GOALS 22 22,22 8,58,13,77,10 13,71,7,45,8 11 77,77,37,28p,28,64,38p 3,8,37,17 9,77,28 9	GWG Saad Milano Wennberg Johnson Upshall Bjorkstrand Stamkos Buchnevich Johnson	1-3 PP 0-2 0-3 0-3 0-3 0-2 2-4 0-4 0-1 0-2	PK 1-2 3-3 1-3 1-1 3-3 1-1 2-3 2-5 0-0	SF-SA 33-29 27-38 35-21 39-26 37-42 40-34 34-36 25-26 32-33	W-GOALIE Crawford Bobrovsky Bobrovsky Korpisalo Allen Bobrovsky Vasilevskiy Lundqvist Bobrovsky	L-GOALIE Korpisalo Darling Dubnyk Mason Korpisalo Reimer Bobrovsky Bobrovsky	ATT 21,264 7,892 19,064 15,321 17,834 9,311 19,092 17,348 19,515 21,302
ROAD GM 1 2 3 4 5 6 7 8 9 10	DATE 10/7 10/10 10/14 10/17 10/28 11/2 11/4 11/6 11/11 11/14	OPPONENT at CHI at CAR at MIN at WPG at STL at FLA at TBL at NYR at DET at MTL at BUF at MTL	DEC L W* W* W L W O** L W**	RECORD 00-01-00 01-01-00 02-01-00 03-01-00 03-02-00 04-02-01 04-03-01 05-03-01 07-03-01 07-04-01	SCORE 1-5 2-1 5-4 5-2 1-4 7-3 4-5 3-5 2-1 2-1	CBJ GOALS 22 22,22 8,58,13,77,10 13,71,7,45,8 11 77,77,37,28p,28,64,38p 3,8,37,17 9,77,28 9 77,8 18,9,38 18	GWG Saad Milano Wennberg Johnson Upshall Bjorkstrand Stamkos Buchnevich Johnson Werenski	1-3 PP 0-2 0-3 0-3 0-3 0-2 2-4 0-4 0-1 0-2 0-2	PK 1-2 3-3 1-3 1-1 3-3 1-1 2-3 2-5 0-0 2-2 3-3 2-3	SF-SA 33-29 27-38 35-21 39-26 37-42 40-34 34-36 25-26 32-33 25-29	W-GOALIE Crawford Bobrovsky Bobrovsky Korpisalo Allen Bobrovsky Vasilevskiy Lundqvist Bobrovsky Bobrovsky	L-GOALIE Korpisalo Darling Dubnyk Mason Korpisalo Reimer Bobrovsky Bobrovsky Howard Lindgren Lehner Bobrovsky	ATT 21,264 7,892 19,064 15,321 17,834 9,311 19,092 17,348 19,515 21,302 16,551 21,302
ROAD GM 1 2 3 4 5 6 7 8 9 10 11 12 13	DATE 10/7 10/10 10/14 10/17 10/28 11/2 11/4 11/6 11/11 11/14 11/20 11/27 12/2	OPPONENT at CHI at CAR at MIN at WPG at STL at FLA at TBL at NYR at DET at MTL at BUF at MTL at WSH	DEC L W* W* W L W O** L W** W* W*	RECORD 00-01-00 01-01-00 02-01-00 03-01-00 03-02-00 04-02-00 04-02-01 04-03-01 05-03-01 07-03-01 07-04-01 07-05-01	SCORE 1-5 2-1 5-4 5-2 1-4 7-3 4-5 3-5 2-1 2-1 3-2 1-3 3-4	CBJ GOALS 22 22,22 8,58,13,77,10 13,71,7,45,8 11 77,77,37,28p,28,64,38p 3,8,37,17 9,77,28 9 77,8 18,9,38 18 9,11s,8	GWG Saad Milano Wennberg Johnson Upshall Bjorkstrand Stamkos Buchnevich Johnson Werenski Jenner Drouin Kuznetsov	1-3 PP 0-2 0-3 0-3 0-3 0-2 2-4 0-4 0-1 0-2 0-2 0-1 0-5 0-0	PK 1-2 3-3 1-3 1-1 3-3 1-1 2-3 2-5 0-0 2-2 3-3 2-3 1-2	SF-SA 33-29 27-38 35-21 39-26 37-42 40-34 34-36 25-26 32-33 25-29 29-32 38-28 35-23	W-GOALIE Crawford Bobrovsky Bobrovsky Korpisalo Allen Bobrovsky Vasilevskiy Lundqvist Bobrovsky Bobrovsky Bobrovsky Holtby	L-GOALIE Korpisalo Darling Dubnyk Mason Korpisalo Reimer Bobrovsky Bobrovsky Howard Lindgren Lehner Bobrovsky Bobrovsky	ATT 21,264 7,892 19,064 15,321 17,834 9,311 19,092 17,348 19,515 21,302 16,551 21,302 18,506
ROAD GM 1 2 3 4 5 6 7 7 8 9 10 11 12 13 14	DATE 10/7 10/10 10/14 10/17 10/28 11/2 11/4 11/6 11/11 11/14 11/20 11/27 12/2 12/8	OPPONENT at CHI at CAR at MIN at WPG at STL at FLA at TBL at NYR at DET at MTL at BUF at MTL at BUF at MSH at NJD	DEC L W* W* W L W O** L W** W* W* W*	RECORD 00-01-00 01-01-00 02-01-00 03-01-00 03-02-00 04-02-00 04-02-01 04-03-01 05-03-01 07-03-01 07-04-01 07-05-01 08-05-01	1-5 2-1 5-4 5-2 1-4 7-3 4-5 3-5 2-1 2-1 3-2 1-3 3-4 5-3	CBJ GOALS 22 22,22 8,58,13,77,10 13,71,7,45,8 11 77,77,37,28p,28,64,38p 3,8,37,17 9,77,28 9 77,8 18,9,38 18 9,11s,8 18,45,4,10p,8	GWG Saad Milano Wennberg Johnson Upshall Bjorkstrand Stamkos Buchnevich Johnson Werenski Jenner Drouin Kuznetsov Werenski	1-3 PP 0-2 0-3 0-3 0-3 0-2 2-4 0-4 0-1 0-2 0-2 0-1 0-5 0-0 1-2	PK 1-2 3-3 1-3 1-1 2-3 2-5 0-0 2-2 3-3 2-3 1-2 4-4	SF-SA 33-29 27-38 35-21 39-26 37-42 40-34 34-36 25-26 32-33 25-29 29-32 38-28 35-23 28-24	W-GOALIE Crawford Bobrovsky Bobrovsky Korpisalo Allen Bobrovsky Vasilevskiy Lundqvist Bobrovsky Bobrovsky Bobrovsky Price Holtby Bobrovsky	L-GOALIE Korpisalo Darling Dubnyk Mason Korpisalo Reimer Bobrovsky Bobrovsky Howard Lindgren Lehner Bobrovsky Bobrovsky	ATT 21,264 7,892 19,064 15,321 17,834 9,311 19,092 17,348 19,515 21,302 16,551 21,302 18,506 16,514
ROAD GM 1 2 3 4 5 6 6 7 8 9 10 11 12 13 14 15	DATE 10/7 10/10 10/14 10/17 10/28 11/2 11/4 11/6 11/11 11/14 11/20 11/27 12/2 12/8 12/16	OPPONENT at CHI at CAR at MIN at WPG at STL at FLA at TBL at NYR at DET at MTL at BUF at MTL at WSH at NJD at CAR	DEC L W* W* W L W** W** W** W* L L W L	RECORD 00-01-00 01-01-00 02-01-00 03-01-00 03-02-00 04-02-01 04-03-01 05-03-01 07-03-01 07-03-01 07-05-01 08-05-01 08-06-01	SCORE 1-5 2-1 5-4 5-2 1-4 7-3 4-5 3-5 2-1 2-1 3-2 1-3 3-4 5-3 1-2	CBJ GOALS 22 22,22 8,58,13,77,10 13,71,7,45,8 11 77,77,37,28p,28,64,38p 3,8,37,17 9,77,28 9 77,8 18,9,38 18 9,11s,8 18,45,4,10p,8 10	GWG Saad Milano Wennberg Johnson Upshall Bjorkstrand Stamkos Buchnevich Johnson Werenski Jenner Drouin Kuznetsov Werenski Hanifin	1-3 PP 0-2 0-3 0-3 0-3 0-2 2-4 0-4 0-1 0-2 0-2 0-1 0-5 0-0 1-2 0-4	PK 1-2 3-3 1-3 1-1 2-3 2-5 0-0 2-2 3-3 2-3 1-2 4-4 2-2	SF-SA 33-29 27-38 35-21 39-26 37-42 40-34 34-36 25-26 32-33 25-29 29-32 38-28 35-23 28-24 36-24	W-GOALIE Crawford Bobrovsky Bobrovsky Korpisalo Allen Bobrovsky Vasilevskiy Lundqvist Bobrovsky Bobrovsky Bobrovsky Price Holtby Bobrovsky Darling	L-GOALIE Korpisalo Darling Dubnyk Mason Korpisalo Reimer Bobrovsky Bobrovsky Howard Lindgren Lehner Bobrovsky Bobrovsky Bobrovsky Bobrovsky	ATT 21,264 7,892 19,064 15,321 17,834 9,311 19,092 17,348 19,515 21,302 16,551 21,302 18,506 16,514 11,357
ROAD GM 1 2 3 4 5 6 7 8 9 10 11 12 13 14 15 16	DATE 10/7 10/10 10/14 10/17 10/28 11/2 11/4 11/6 11/11 11/14 11/20 11/27 12/2 12/8 12/16 12/18	OPPONENT at CHI at CAR at MIN at WPG at STL at FLA at TBL at NYR at DET at MTL at BUF at MTL at WSH at NJD at CAR at BOS	DEC L W* W* W C L W** W* W* W L W* W*	RECORD 00-01-00 01-01-00 02-01-00 03-01-00 03-02-00 04-02-01 04-03-01 05-03-01 07-03-01 07-04-01 08-05-01 08-06-01 08-07-01	SCORE 1-5 2-1 5-4 5-2 1-4 7-3 4-5 3-5 2-1 2-1 3-2 1-3 3-4 5-3 1-2 2-7	CBJ GOALS 22 22,22 8,58,13,77,10 13,71,7,45,8 11 77,77,37,28p,28,64,38p 3,8,37,17 9,77,28 9 77,8 18,9,38 18 9,115,8 18,45,4,10p,8 10 77,3p	GWG Saad Milano Wennberg Johnson Upshall Bjorkstrand Stamkos Buchnevich Johnson Werenski Jenner Drouin Kuznetsov Werenski Hanifin McAvoy	1-3 PP 0-2 0-3 0-3 0-3 0-2 2-4 0-4 0-1 0-2 0-2 0-1 0-5 0-0 1-2 0-4 1-5	PK 1-2 3-3 1-3 1-1 3-3 1-1 2-3 2-5 0-0 2-2 3-3 1-2 4-4 2-2 2-4	SF-SA 33-29 27-38 35-21 39-26 37-42 40-34 34-36 25-26 32-33 25-29 29-32 38-28 35-23 28-24 36-24 18-45	W-GOALIE Crawford Bobrovsky Bobrovsky Korpisalo Allen Bobrovsky Vasilevskiy Lundqvist Bobrovsky Bobrovsky Bobrovsky Price Holtby Bobrovsky Darling Rask	L-GOALIE Korpisalo Darling Dubnyk Mason Korpisalo Reimer Bobrovsky Bobrovsky Howard Lindgren Lehner Bobrovsky Bobrovsky Schneider Bobrovsky Bobrovsky	ATT 21,264 7,892 19,064 15,321 17,834 9,311 19,092 17,348 19,515 21,302 16,551 21,302 18,506 16,514 11,357 17,565
ROAD GM 1 2 3 4 5 6 7 8 9 10 11 12 13 14 15 16 17	DATE 10/7 10/10 10/14 10/17 10/28 11/2 11/4 11/6 11/11 11/14 11/20 11/27 12/2 12/8 12/16 12/18 12/21	OPPONENT at CHI at CAR at MIN at WPG at STL at FLA at TBL at NYR at DET at MTL at BUF at MTL at WSH at NJD at CAR at NJD at CAR at BOS at PIT	DEC L W* W* W L W** W** W* L W**	RECORD 00-01-00 01-01-00 02-01-00 03-01-00 03-02-00 04-02-00 04-02-01 05-03-01 05-03-01 07-03-01 07-03-01 07-05-01 08-05-01 08-06-01 08-07-01	SCORE 1-5 2-1 5-4 5-2 1-4 7-3 4-5 3-5 2-1 2-1 3-2 1-3 3-4 5-3 1-2 2-7 2-3	CBJ GOALS 22 22,22 8,58,13,77,10 13,71,7,45,8 11 77,77,37,28p,28,64,38p 3,8,37,17 9,77,28 9 77,8 18,9,38 18 9,11s,8 18,45,4,10p,8 10 77,3p 18,9p	GWG Saad Milano Wennberg Johnson Upshall Bjorkstrand Stamkos Buchnevich Johnson Werenski Jenner Drouin Kuznetsov Werenski Hanifin McAvoy Letang	1-3 PP 0-2 0-3 0-3 0-3 0-3 0-4 0-1 0-2 0-2 0-1 0-5 0-0 1-2 0-4 1-5 1-4	PK 1-2 3-3 1-3 1-1 3-3 1-1 2-3 2-5 0-0 2-2 3-3 2-3 1-2 4-4 2-2 4-4 2-4 3-5	SF-SA 33-29 27-38 35-21 39-26 37-42 40-34 34-36 25-26 32-33 25-29 29-32 38-28 35-23 28-24 18-45 32-41	W-GOALIE Crawford Bobrovsky Bobrovsky Korpisalo Allen Bobrovsky Vasilevskiy Lundqvist Bobrovsky Bobrovsky Bobrovsky Price Holtby Bobrovsky Darling Rask Murray	L-GOALIE Korpisalo Darling Dubnyk Mason Korpisalo Reimer Bobrovsky Bobrovsky Howard Lindgren Lehner Bobrovsky Schneider Bobrovsky Bobrovsky Bobrovsky	ATT 21,264 7,892 19,064 15,321 17,834 9,311 19,092 17,348 19,515 21,302 16,551 21,302 18,506 16,514 11,357 17,565 18,625
ROAD GM 1 2 3 4 5 6 7 8 9 10 11 12 13 14 15 16 17 18	DATE 10/7 10/10 10/14 10/17 10/28 11/2 11/4 11/6 11/11 11/14 11/20 11/27 12/2 12/8 12/16 12/18 12/21 12/27	OPPONENT at CHI at CAR at MIN at WPG at STL at FLA at TBL at NYR at DET at MTL at BUF at MTL at WSH at NJD at CAR at BOS at PIT at PIT	DEC L W* W* W L W** W** W* L W* U U U U U U U U U U U U U	RECORD 00-01-00 01-01-00 02-01-00 03-01-00 03-02-00 04-02-00 04-02-01 04-03-01 05-03-01 07-03-01 07-04-01 07-05-01 08-05-01 08-07-01 08-07-02 08-07-02	SCORE 1-5 2-1 5-4 5-2 1-4 7-3 4-5 3-5 2-1 2-1 3-2 1-3 3-4 5-3 1-2 2-7 2-3 4-5	CBJ GOALS 22 22,22 8,58,13,77,10 13,71,7,45,8 11 77,77,37,28p,28,64,38p 3,8,37,17 9,77,28 9 77,8 18,9,38 18 9,11s,8 18,45,4,10p,8 10 77,3p 18,9p 22,38,9,9	GWG Saad Milano Wennberg Johnson Upshall Bjorkstrand Stamkos Buchnevich Johnson Werenski Jenner Drouin Kuznetsov Werenski Hanifin McAvoy Letang Malkin	1-3 PP 0-2 0-3 0-3 0-3 0-2 2-4 0-4 0-1 0-2 0-2 0-1 0-5 1-2 0-4 1-5 1-4 0-3	PK 1-2 3-3 1-3 1-1 3-3 1-1 2-3 2-5 0-0 2-2 3-3 1-2 4-4 2-2 4-4 2-2 2-4 3-5 2-4	SF-SA 33-29 27-38 35-21 39-26 37-42 40-34 34-36 25-26 32-33 25-29 29-32 38-28 35-23 28-24 18-45 32-41 33-37	W-GOALIE Crawford Bobrovsky Bobrovsky Korpisalo Allen Bobrovsky Vasilevskiy Lundqvist Bobrovsky Bobrovsky Bobrovsky Holtby Bobrovsky Darling Rask Murray Murray	L-GOALIE Korpisalo Darling Dubnyk Mason Korpisalo Reimer Bobrovsky Howard Lindgren Lehner Bobrovsky Bobrovsky Bobrovsky Bobrovsky Schneider Bobrovsky Bobrovsky Bobrovsky	ATT 21,264 7,892 19,064 15,321 17,834 9,311 19,092 17,348 19,515 21,302 16,551 21,302 18,506 16,514 11,357 17,565 18,625 18,652
ROAD GM 1 2 3 4 5 6 6 7 8 9 10 11 12 13 14 15 16 17 18	DATE 10/7 10/10 10/14 10/17 10/28 11/2 11/4 11/6 11/11 11/14 11/20 11/27 12/2 12/18 12/16 12/18 12/27 12/29	OPPONENT at CHI at CAR at MIN at WPG at STL at FLA at TBL at NYR at DET at MTL at BUF at MTL at WSH at NJD at CAR at BOS at PIT at PIT at OTT	DEC L W* W* W C W** W** W** W L L U O** C O**	RECORD 00-01-00 01-01-00 02-01-00 03-01-00 03-01-00 04-02-01 04-03-01 05-03-01 07-03-01 07-04-01 08-05-01 08-06-01 08-07-01 08-07-03 08-08-03	SCORE 1-5 2-1 5-4 5-2 1-4 7-3 4-5 3-5 2-1 2-1 3-2 1-3 3-4 5-3 1-2 2-7 2-3 4-5 4-5	CBJ GOALS 22 22,22 8,58,13,77,10 13,71,7,45,8 11 77,77,37,28p,28,64,38p 3,8,37,17 9,77,28 9 77,8 18,9,38 18 9,11s,8 18,45,4,10p,8 10 77,3p 18,9p 22,38,99 22,77,22,8p	GWG Saad Milano Wennberg Johnson Upshall Bjorkstrand Stamkos Buchnevich Johnson Werenski Jenner Drouin Kuznetsov Werenski Hanifin McAvoy Letang Malkin Ryan	1-3 PP 0-2 0-3 0-3 0-3 0-2 2-4 0-4 0-1 0-2 0-2 0-1 0-5 0-0 1-2 0-4 1-5 1-4 0-3 1-5	PK 1-2 3-3 1-3 1-1 3-3 1-1 2-3 2-5 0-0 2-2 3-3 1-2 2-2 4-4 2-2 2-4 3-5 2-5	SF-SA 33-29 27-38 35-21 39-26 37-42 40-34 34-36 25-26 32-33 25-29 29-32 38-28 35-23 28-24 36-24 18-45 32-41 33-37 25-28	W-GOALIE Crawford Bobrovsky Bobrovsky Korpisalo Allen Bobrovsky Vasilevskiy Lundqvist Bobrovsky Bobrovsky Price Holtby Bobrovsky Darling Rask Murray Murray Condon	L-GOALIE Korpisalo Darling Dubnyk Mason Korpisalo Reimer Bobrovsky Bobrovsky Howard Lindgren Lehner Bobrovsky Bobrovsky Bobrovsky Bobrovsky Bobrovsky Bobrovsky Bobrovsky	ATT 21,264 7,892 19,064 15,321 17,834 9,311 19,092 17,348 19,515 21,302 16,551 21,302 16,551 21,302 16,551 21,302 16,551 21,302 18,506 16,514 11,357 17,565 18,625 18,625 18,625
ROAD GM 1 2 3 4 5 6 7 8 9 10 11 12 13 14 15 16 17 18 19 20	DATE 10/7 10/10 10/14 10/17 10/28 11/2 11/4 11/6 11/11 11/20 11/27 12/2 12/8 12/16 12/18 12/21 12/29 1/2	OPPONENT at CHI at CAR at MIN at WPG at STL at FLA at TBL at NYR at DET at MTL at BUF at MTL at WSH at NJD at CAR at BOS at PIT at OTT at DAL	DEC L W* W* W C L W** W* L W* W* L U W**	RECORD 00-01-00 01-01-00 02-01-00 03-01-00 03-01-00 04-02-01 04-03-01 05-03-01 07-03-01 07-03-01 07-05-01 08-05-01 08-06-01 08-07-01 08-07-02 08-07-02 08-03-03	SCORE 1-5 2-1 5-4 5-2 1-4 7-3 4-5 3-5 2-1 2-1 3-2 1-3 3-4 5-3 1-2 2-7 2-3 4-5 4-5 2-1	CBJ GOALS 22 22,22 8,58,13,77,10 13,71,7,45,8 11 77,77,37,28p,28,64,38p 3,8,37,17 9,77,28 9 77,8 18,9,38 18 9,11s,8 18,45,4,10p,8 10 77,3p 18,9p 22,38,9,9	GWG Saad Milano Wennberg Johnson Upshall Bjorkstrand Stamkos Buchnevich Johnson Werenski Jenner Drouin Kuznetsov Werenski Hanifin McAvoy Letang Malkin Ryan Bjorkstrand	1-3 PP 0-2 0-3 0-3 0-3 0-2 2-4 0-4 0-1 0-5 0-0 1-2 0-4 1-5 1-4 0-3 0-1	PK 1-2 3-3 1-3 1-1 3-3 1-1 2-3 2-5 0-0 2-2 3-3 2-3 1-2 4-4 2-2 2-4 3-5 2-4 1-1 0-0	SF-SA 33-29 27-38 35-21 39-26 37-42 40-34 34-36 25-26 32-33 25-29 29-32 38-28 35-23 28-24 18-45 32-41 33-37 25-28 26-22	W-GOALIE Crawford Bobrovsky Bobrovsky Korpisalo Allen Bobrovsky Vasilevskiy Lundqvist Bobrovsky Bobrovsky Bobrovsky Price Holtby Bobrovsky Darling Rask Murray Murray Condon Bobrovsky	L-GOALIE Korpisalo Darling Dubnyk Mason Korpisalo Reimer Bobrovsky Bobrovsky Howard Lindgren Lehner Bobrovsky Schneider Bobrovsky Bobrovsky Bobrovsky Bobrovsky Bobrovsky Bobrovsky	ATT 21,264 7,892 19,064 15,321 17,834 9,311 19,092 17,348 19,515 21,302 16,551 21,302 18,506 16,514 11,357 17,565 18,625 18,652 17,031 17,235
ROAD GM 1 2 3 4 5 6 7 8 9 10 11 12 13 14 15 16 17 18 19 20 21	DATE 10/7 10/10 10/14 10/17 10/28 11/2 11/4 11/6 11/11 11/14 11/20 11/27 12/2 12/8 12/18 12/18 12/21 12/27 12/29 1/2 1/4	OPPONENT at CHI at CAR at MIN at WPG at STL at FLA at TBL at NYR at DET at MTL at BUF at MTL at WSH at NJD at CAR at BOS at PIT at PIT at DAL at COL	DEC L W* W* W L W** W** W** W L L U O*** L U U U U U U U U U U U U U U U U U	RECORD 00-01-00 01-01-00 02-01-00 03-01-00 03-02-00 04-02-01 04-03-01 05-03-01 07-03-01 07-03-01 08-05-01 08-07-01 08-07-01 08-07-02 08-07-03 09-08-03 09-09-03	SCORE 1-5 2-1 5-4 5-2 1-4 7-3 4-5 3-5 2-1 2-1 3-2 1-3 3-4 5-3 1-2 2-7 2-3 4-5 4-5 2-1 0-2	CBJ GOALS 22 22,22 8,58,13,77,10 13,71,7,45,8 11 77,77,37,28p,28,64,38p 3,8,37,17 9,77,28 9 77,8 18,9,38 18 9,11s,8 18,45,4,10p,8 10 77,3p 18,9p 22,38,9,9 22,77,22,8p 28,28	GWG Saad Milano Wennberg Johnson Upshall Bjorkstrand Stamkos Buchnevich Johnson Werenski Jenner Drouin Kuznetsov Werenski Hanifin McAvoy Letang Malkin Ryan Bjorkstrand Rantanen	1-3 PP 0-2 0-3 0-3 0-3 0-2 2-4 0-1 0-2 0-2 0-1 0-5 0-0 1-2 0-4 1-5 1-4 0-3 1-5 0-1 0-3	PK 1-2 3-3 1-3 1-1 3-3 1-1 2-3 2-5 0-0 2-2 3-3 1-2 4-4 2-2 2-4 3-5 2-4 1-1 0-0 2-3	SF-SA 33-29 27-38 35-21 39-26 37-42 40-34 34-36 25-26 32-33 25-29 29-32 38-28 35-23 28-24 36-24 18-45 32-41 33-37 25-28 26-22 34-32	W-GOALIE Crawford Bobrovsky Bobrovsky Korpisalo Allen Bobrovsky Vasilevskiy Lundqvist Bobrovsky Bobrovsky Price Holtby Bobrovsky Darling Rask Murray Murray Condon Bobrovsky Bernier	L-GOALIE Korpisalo Darling Dubnyk Mason Korpisalo Reimer Bobrovsky Bobrovsky Howard Lindgren Lehner Bobrovsky Schneider Bobrovsky	ATT 21,264 7,892 19,064 15,321 17,834 9,311 19,092 17,348 19,515 21,302 16,551 21,302 18,506 16,514 11,357 17,565 18,625 18,652 17,031 17,235 13,763
ROAD GM 1 2 3 4 5 6 7 8 9 10 11 11 12 13 14 15 16 17 18 19 20 21 22	DATE 10/7 10/10 10/14 10/17 10/28 11/2 11/4 11/6 11/11 11/14 11/20 11/27 12/2 12/8 12/16 12/18 12/21 12/27 12/29 1/2 1/4 1/8	OPPONENT at CHI at CAR at MIN at WPG at STL at FLA at TBL at NYR at DET at MTL at BUF at MTL at WSH at NJD at CAR at NJD at CAR at BOS at PIT at PIT at OTT at OTT at OCL at TOR	DEC L W* W* W L W** W** U L W** W* U L W* U L W** W L U W** U L W**	RECORD 00-01-00 01-01-00 02-01-00 03-01-00 03-02-00 04-02-00 04-02-01 05-03-01 05-03-01 07-03-01 07-03-01 07-05-01 08-05-01 08-07-01 08-07-02 08-07-03 08-08-03 09-09-03	1-5 2-1 5-4 5-2 1-4 7-3 4-5 3-5 2-1 2-1 3-2 1-3 3-4 5-3 1-2 2-7 2-3 4-5 4-5 2-1 0-2 3-2	CBJ GOALS 22 22,22 8,58,13,77,10 13,71,7,45,8 11 77,77,37,28p,28,64,38p 3,8,37,17 9,77,28 9 77,8 18,9,38 18 9,11s,8 18,45,4,10p,8 10 77,3p 18,9p 22,38,99 22,77,22,8p 28,28 71,18,9	GWG Saad Milano Wennberg Johnson Upshall Bjorkstrand Stamkos Buchnevich Johnson Werenski Jenner Drouin Kuznetsov Werenski Hanifin McAvoy Letang Malkin Ryan Bjorkstrand Rantanen Panarin	1-3 PP 0-2 0-3 0-3 0-3 0-2 2-4 0-4 0-1 0-2 0-2 0-1 0-5 1-4 0-3 1-5 0-1 0-3 0-3	PK 1-2 3-3 1-3 1-1 3-3 1-1 2-3 2-5 0-0 2-2 3-3 2-3 1-2 4-4 2-2 2-4 3-5 2-4 1-1 0-0	SF-SA 33-29 27-38 35-21 39-26 37-42 40-34 34-36 25-26 32-33 25-29 29-32 38-28 35-23 28-24 18-45 32-41 33-37 25-28 26-22 34-32 33-37	W-GOALIE Crawford Bobrovsky Bobrovsky Korpisalo Allen Bobrovsky Vasilevskiy Lundqvist Bobrovsky Bobrovsky Bobrovsky Bobrovsky Price Holtby Bobrovsky Darling Rask Murray Murray Condon Bobrovsky Bernier Bobrovsky	L-GOALIE Korpisalo Darling Dubnyk Mason Korpisalo Reimer Bobrovsky Bobrovsky Howard Lindgren Lehner Bobrovsky Schneider Bobrovsky Andersen	ATT 21,264 7,892 19,064 15,321 17,834 9,311 19,092 17,348 19,515 21,302 16,551 21,302 18,506 16,514 11,357 17,565 18,625 18,652 17,031 17,235 13,763 18,933
ROAD GM 1 2 3 4 5 6 7 8 9 10 11 12 13 14 15 16 17 18 19 20 21	DATE 10/7 10/10 10/14 10/17 10/28 11/2 11/4 11/6 11/11 11/14 11/20 11/27 12/2 12/8 12/18 12/18 12/21 12/27 12/29 1/2 1/4	OPPONENT at CHI at CAR at MIN at WPG at STL at FLA at TBL at NYR at DET at MTL at BUF at MTL at WSH at NJD at CAR at BOS at PIT at PIT at DAL at COL	DEC L W* W* W L W** W** W** W L L U O*** L U U U U U U U U U U U U U U U U U	RECORD 00-01-00 01-01-00 02-01-00 03-01-00 03-02-00 04-02-01 04-03-01 05-03-01 07-03-01 07-03-01 08-05-01 08-07-01 08-07-01 08-07-02 08-07-03 09-08-03 09-09-03	SCORE 1-5 2-1 5-4 5-2 1-4 7-3 4-5 3-5 2-1 2-1 3-2 1-3 3-4 5-3 1-2 2-7 2-3 4-5 4-5 2-1 0-2	CBJ GOALS 22 22,22 8,58,13,77,10 13,71,7,45,8 11 77,77,37,28p,28,64,38p 3,8,37,17 9,77,28 9 77,8 18,9,38 18 9,11s,8 18,45,4,10p,8 10 77,3p 18,9p 22,38,9,9 22,77,22,8p 28,28	GWG Saad Milano Wennberg Johnson Upshall Bjorkstrand Stamkos Buchnevich Johnson Werenski Jenner Drouin Kuznetsov Werenski Hanifin McAvoy Letang Malkin Ryan Bjorkstrand Rantanen	1-3 PP 0-2 0-3 0-3 0-3 0-2 2-4 0-1 0-2 0-2 0-1 0-5 0-0 1-2 0-4 1-5 1-4 0-3 1-5 0-1 0-3	PK 1-2 3-3 1-3 1-1 3-3 1-1 2-3 2-5 0-0 2-2 3-3 1-2 4-4 2-2 2-4 3-5 2-4 1-1 0-0 2-3 1-2	SF-SA 33-29 27-38 35-21 39-26 37-42 40-34 34-36 25-26 32-33 25-29 29-32 38-28 35-23 28-24 36-24 18-45 32-41 33-37 25-28 26-22 34-32	W-GOALIE Crawford Bobrovsky Bobrovsky Korpisalo Allen Bobrovsky Vasilevskiy Lundqvist Bobrovsky Bobrovsky Price Holtby Bobrovsky Darling Rask Murray Murray Condon Bobrovsky Bernier	L-GOALIE Korpisalo Darling Dubnyk Mason Korpisalo Reimer Bobrovsky Bobrovsky Howard Lindgren Lehner Bobrovsky Schneider Bobrovsky	ATT 21,264 7,892 19,064 15,321 17,834 9,311 19,092 17,348 19,515 21,302 16,551 21,302 16,551 21,302 16,551 21,302 18,506 16,514 11,357 17,565 18,625 18,625 18,635 17,235 13,763 18,933 18,071
ROAD GM 1 2 3 4 5 6 6 7 8 9 10 11 12 13 14 15 16 17 18 19 20 21 22 23	DATE 10/7 10/10 10/14 10/17 10/28 11/2 11/4 11/6 11/11 11/14 11/20 11/27 12/28 12/16 12/18 12/21 12/27 12/29 1/2 1/8 1/8 1/11	OPPONENT at CHI at CAR at MIN at WPG at STL at FLA at TBL at NYR at DET at MTL at BUF at MTL at WSH at NJD at CAR at BOS at PIT at DAL at COL at TOR at BUF	DEC L W* W* W L W** W** W L L O** O** L W L W L W L W L	RECORD 00-01-00 01-01-00 02-01-00 03-01-00 03-01-00 04-02-01 04-03-01 05-03-01 07-03-01 07-03-01 07-05-01 08-05-01 08-07-01 08-07-03 08-08-03 09-08-03 09-09-03 10-10-03	SCORE 1-5 2-1 5-4 5-2 1-4 7-3 4-5 3-5 2-1 2-1 3-2 1-3 3-4 5-3 1-2 2-7 2-3 4-5 4-5 2-1 0-2 3-2 1-3	CBJ GOALS 22 22,22 8,58,13,77,10 13,71,7,45,8 11 77,77,37,28p,28,64,38p 3,8,37,17 9,77,28 9 77,8 18,9,38 18 9,11s,8 18,45,4,10p,8 10 77,3p 18,9p 22,38,9,9 22,77,22,8p 28,28 71,18,9 9p	GWG Saad Milano Wennberg Johnson Upshall Bjorkstrand Stamkos Buchnevich Johnson Werenski Jenner Drouin Kuznetsov Werenski Hanifin McAvoy Letang Malkin Ryan Bjorkstrand Rantanen Panarin Okposo	1-3 PP 0-2 0-3 0-3 0-3 0-2 2-4 0-4 0-1 0-2 0-2 0-1 1-5 0-0 1-2 0-4 1-5 1-4 0-3 1-5 0-1 0-3 1-1	PK 1-2 3-3 1-3 1-1 3-3 2-5 0-0 2-2 3-3 2-3 1-2 2-4 4-4 2-2 2-4 3-5 2-4 1-1 0-0 2-3 1-2 0-0	SF-SA 33-29 27-38 35-21 39-26 37-42 40-34 34-36 25-26 32-33 25-29 29-32 38-28 35-23 28-24 36-24 18-45 32-41 33-37 25-28 26-22 34-32 33-37 45-29	W-GOALIE Crawford Bobrovsky Bobrovsky Korpisalo Allen Bobrovsky Vasilevskiy Lundqvist Bobrovsky Bobrovsky Price Holtby Bobrovsky Darling Rask Murray Murray Condon Bobrovsky Bernier Bobrovsky Ullmark	L-GOALIE Korpisalo Darling Dubnyk Mason Korpisalo Reimer Bobrovsky Bobrovsky Howard Lindgren Lehner Bobrovsky	ATT 21,264 7,892 19,064 15,321 17,834 9,311 19,092 17,348 19,515 21,302 16,551 21,302 18,506 16,514 11,357 17,565 18,625 18,652 17,031 17,235 13,763 18,933 18,071 18,231 12,281
ROAD GM 1 2 3 4 5 6 7 8 9 10 11 12 13 14 15 16 17 18 19 20 21 22 23 24	DATE 10/10 10/14 10/17 10/28 11/2 11/4 11/6 11/11 11/20 11/27 12/2 12/8 12/16 12/18 12/21 12/27 12/29 1/2 1/4 1/8 1/11 1/23	OPPONENT at CHI at CAR at MIN at WPG at STL at FLA at TBL at NYR at DET at MTL at BUF at MTL at WSH at NJD at CAR at BOS at PIT at OTT at OTT at OLL at COL at TOR at BUF at WGK	DEC L W* W* W L W** W** W** W* L U W** W L U W** U U U U U U U U U U U U U U U U U	RECORD 00-01-00 01-01-00 02-01-00 03-01-00 03-02-00 04-02-00 04-02-01 05-03-01 05-03-01 07-03-01 07-03-01 07-05-01 08-05-01 08-07-01 08-07-02 08-07-03 08-08-03 09-09-03 10-10-03 11-11-03 11-12-03	SCORE 1-5 2-1 5-4 5-2 1-4 7-3 4-5 3-5 2-1 2-1 3-2 1-3 3-4 5-3 1-2 2-7 2-3 4-5 2-1 0-2 3-2 1-3 3-6	CBJ GOALS 22 22,22 8,58,13,77,10 13,71,7,45,8 11 77,77,37,28p,28,64,38p 3,8,37,17 9,77,28 9 77,8 18,9,38 18 9,115,8 18,45,4,10p,8 10 77,3p 18,9p 22,38,9,9 22,77,22,8p 28,28 71,18,9 9p 65,77,11	GWG Saad Milano Wennberg Johnson Upshall Bjorkstrand Stamkos Buchnevich Johnson Werenski Jenner Drouin Kuznetsov Werenski Hanifin McAvoy Letang Malkin Ryan Bjorkstrand Rantanen Panarin Okposo Neal	1-3 PP 0-2 0-3 0-3 0-3 0-2 2-4 0-4 0-1 0-5 0-0 1-2 0-4 1-5 1-4 0-3 0-3 1-1 0-3	PK 1-2 3-3 1-3 1-1 3-3 1-1 2-3 2-5 0-0 2-2 3-3 2-3 1-2 2-4 4-4 2-2 2-4 3-5 2-4 1-1 0-0 2-3 1-2 0-0 1-3	SF-SA 33-29 27-38 35-21 39-26 37-42 40-34 34-36 25-26 32-33 25-29 29-32 38-28 35-23 28-24 18-45 32-41 33-37 25-28 26-22 34-32 33-37 45-29 32-38	W-GOALIE Crawford Bobrovsky Bobrovsky Korpisalo Allen Bobrovsky Vasilevskiy Lundqvist Bobrovsky Bobrovsky Bobrovsky Price Holtby Bobrovsky Darling Rask Murray Murray Condon Bobrovsky Bernier Bobrovsky Ullmark Fleury	L-GOALIE Korpisalo Darling Dubnyk Mason Korpisalo Reimer Bobrovsky Bobrovsky Howard Lindgren Lehner Bobrovsky Schneider Bobrovsky	ATT 21,264 7,892 19,064 15,321 17,834 9,311 19,092 17,348 19,515 21,302 16,551 21,302 18,506 16,514 11,357 17,565 18,625 18,652 17,031 17,235 13,763 18,933 18,071 18,231 12,281 13,597
ROAD GM 1 2 3 4 5 6 7 8 9 10 11 12 13 14 15 16 17 18 19 20 21 22 23 24 25 26 27	DATE 10/10 10/14 10/17 10/28 11/2 11/4 11/6 11/11 11/14 11/20 11/27 12/2 12/8 12/16 12/18 12/21 12/27 12/29 1/2 1/4 1/8 1/11 1/23 1/25 2/3 2/9	OPPONENT at CHI at CAR at MIN at WPG at STL at FLA at TBL at NYR at DET at MTL at BUF at MTL at WSH at NJD at CAR at BOS at PIT at DAL at COL at TOR at BUF at WGK at ARI at NYR	DEC L W* W* W L W O** L W** W L L W L L W L W L W L W L L W L W	RECORD 00-01-00 01-01-00 02-01-00 03-01-00 03-01-00 04-02-01 04-03-01 05-03-01 07-03-01 07-03-01 08-05-01 08-05-01 08-07-02 08-07-03 09-08-03 09-09-03 10-10-03 11-11-03 11-11-03 11-11-03 11-13-03	SCORE 1-5 2-1 5-4 5-2 1-4 7-3 4-5 3-5 2-1 2-1 3-2 1-3 3-4 5-3 1-2 2-7 2-3 4-5 4-5 2-1 0-2 3-2 1-3 3-6 2-1 3-4 2-4	CBJ GOALS 22 22,22 8,58,13,77,10 13,71,7,45,8 11 77,77,37,28p,28,64,38p 3,8,37,17 9,77,28 9 77,8 18,9,38 18 9,11s,8 18,45,4,10p,8 10 77,3p 18,9p 22,38,9,9 22,77,22,8p 28,28 71,18,9 9p 65,77,11 10p,13 77p,13,71 18,9	GWG Saad Milano Wennberg Johnson Upshall Bjorkstrand Stamkos Buchnevich Johnson Werenski Jenner Drouin Kuznetsov Werenski Hanifin McAvoy Letang Malkin Ryan Bjorkstrand Rantanen Panarin Okposo Neal Atkinson Nelson Beagle	1-3 PP 0-2 0-3 0-3 0-3 0-2 2-4 0-4 0-1 0-2 0-2 0-1 1-5 0-0 1-2 0-4 1-5 1-4 0-3 1-5 0-1 0-3 1-1 0-3 1-1 1-3 0-3	PK 1-2 3-3 1-3 1-1 3-3 1-1 2-3 2-5 0-0 2-2 3-3 1-2 2-4 4-4 2-2 2-4 3-5 2-4 1-1 0-0 2-3 1-2 0-0 1-3 0-1 1-2 3-4	SF-SA 33-29 27-38 35-21 39-26 37-42 40-34 34-36 25-26 32-33 25-29 29-32 38-28 35-23 28-24 36-24 18-45 32-41 33-37 25-28 26-22 34-32 33-37 45-29 32-38 27-39 49-38 37-17	W-GOALIE Crawford Bobrovsky Bobrovsky Korpisalo Allen Bobrovsky Vasilevskiy Lundqvist Bobrovsky Bobrovsky Price Holtby Bobrovsky Darling Rask Murray Murray Condon Bobrovsky Bernier Bobrovsky Ullmark Fleury Bobrovsky Halak Holtby	L-GOALIE Korpisalo Darling Dubnyk Mason Korpisalo Reimer Bobrovsky Bobrovsky Howard Lindgren Lehner Bobrovsky Raanta Korpisalo Bobrovsky	ATT 21,264 7,892 19,064 15,321 17,834 9,311 19,092 17,348 19,515 21,302 16,551 21,302 16,551 21,302 16,551 21,302 18,506 16,514 11,357 17,565 18,625 18,625 18,632 17,031 17,235 13,763 18,933 18,071 18,231 12,281 13,597 18,506
ROAD GM 1 2 3 4 5 6 7 8 9 10 11 12 13 14 15 16 17 18 19 20 21 22 23 24 25 26 27 28	DATE 10/7 10/10 10/14 10/17 10/28 11/2 11/4 11/6 11/11 11/14 11/20 11/27 12/2 12/8 12/16 12/18 12/21 12/27 12/29 1/2 1/4 1/8 1/11 1/23 1/25 2/3 2/9 2/13	OPPONENT at CHI at CAR at MIN at WPG at STL at FLA at TBL at NYR at DET at MTL at BUF at MTL at WSH at NJD at CAR at BOS at PIT at OTT at OTT at OTT at OLL at COL at TOR at BUF at WSK at ARI at NYI	DEC L W* W* W L W O** L W** W L L W L L O** L W L W L W L W L W L W L W L W L W L	RECORD 00-01-00 01-01-00 02-01-00 03-01-00 03-01-00 04-02-01 04-03-01 05-03-01 07-03-01 07-03-01 07-05-01 08-05-01 08-07-01 08-07-01 08-07-03 09-08-03 09-09-03 10-10-03 11-11-03 11-11-03 11-11-03 11-13-03	SCORE 1-5 2-1 5-4 5-2 1-4 7-3 4-5 3-5 2-1 2-1 3-2 1-3 3-4 5-3 1-2 2-7 2-3 4-5 2-1 0-2 3-2 1-3 3-6 2-1 3-4 2-4 4-1	CBJ GOALS 22 22,22 8,58,13,77,10 13,71,7,45,8 11 77,77,37,28p,28,64,38p 3,8,37,17 9,77,28 9 77,8 18,9,38 18 9,11s,8 18,45,4,10p,8 10 77,3p 18,9p 22,37,22,8p 28,28 71,18,9 9p 65,77,11 10p,13 77p,13,71 18,9 28p,18p,17,13	GWG Saad Milano Wennberg Johnson Upshall Bjorkstrand Stamkos Buchnevich Johnson Werenski Jenner Drouin Kuznetsov Werenski Hanifin McAvoy Letang Malkin Ryan Bjorkstrand Rantanen Panarin Okposo Neal Atkinson Nelson Beagle Dubois	1-3 PP 0-2 0-3 0-3 0-3 0-2 2-4 0-4 0-1 0-5 0-0 1-2 0-4 1-5 1-4 0-3 0-3 1-1 1-3 0-3 2-4	PK 1-2 3-3 1-3 1-1 3-3 1-11 2-3 2-5 0-0 2-2 3-3 2-3 1-2 4-4 2-2 2-4 3-5 2-4 1-1 0-0 2-3 1-2 0-0 1-3 0-1 1-2 3-4 2-3	SF-SA 33-29 27-38 35-21 39-26 37-42 40-34 34-36 25-26 32-33 25-29 29-32 38-28 35-23 28-24 18-45 32-41 33-37 25-28 26-22 34-32 33-37 45-29 32-38 27-39 49-38 37-17 51-30	W-GOALIE Crawford Bobrovsky Bobrovsky Korpisalo Allen Bobrovsky Vasilevskiy Lundqvist Bobrovsky Bobrovsky Bobrovsky Price Holtby Bobrovsky Darling Rask Murray Murray Condon Bobrovsky Bernier Bobrovsky Bernier Bobrovsky Halak Holtby Bobrovsky	L-GOALIE Korpisalo Darling Dubnyk Mason Korpisalo Reimer Bobrovsky Bobrovsky Howard Lindgren Lehner Bobrovsky Schneider Bobrovsky Andersen Bobrovsky Raanta Korpisalo Bobrovsky Halak	ATT 21,264 7,892 19,064 15,321 17,834 9,311 19,092 17,348 19,515 21,302 16,551 21,302 16,551 21,302 18,506 16,514 11,357 17,565 18,625 17,031 17,235 13,763 18,933 18,071 18,231 12,281 13,597 18,506 10,232
ROAD GM 1 2 3 4 5 6 7 8 9 10 11 12 13 14 15 16 17 18 19 20 21 22 23 24 25 26 27 28 29	DATE 10/7 10/10 10/14 10/17 10/28 11/2 11/4 11/6 11/11 11/14 11/20 11/27 12/2 12/8 12/16 12/18 12/21 12/27 12/29 1/2 1/4 1/8 1/11 1/23 1/25 2/3 2/9 2/13 2/14	OPPONENT at CHI at CAR at MIN at WPG at STL at FLA at TBL at NYR at DET at MTL at BUF at MTL at WSH at NJD at CAR at BOS at PIT at PIT at OTT at DAL at COL at TOR at BUF at VGK at ARI at NYI at TOR	DEC L W* W* W L W** W** W L L W** W L L W** L W L W	RECORD 00-01-00 01-01-00 02-01-00 03-01-00 03-01-00 04-02-01 04-03-01 05-03-01 07-03-01 07-03-01 08-05-01 08-05-01 08-07-01 08-07-02 08-07-03 09-09-03 10-10-03 11-11-03 11-11-03 11-11-03 11-13-03 12-13-03 12-14-03	SCORE 1-5 2-1 5-4 5-2 1-4 7-3 4-5 3-5 2-1 2-1 3-2 1-3 3-4 5-3 1-2 2-7 2-3 4-5 2-1 0-2 3-2 1-3 3-6 2-1 3-4 2-4 4-1 3-6	CBJ GOALS 22 22,22 8,58,13,77,10 13,71,7,45,8 11 77,77,37,28p,28,64,38p 3,8,37,17 9,77,28 9 77,8 18,9,38 18 9,11s,8 18,45,4,10p,8 10 77,3p 18,9p 22,38,9,9 22,77,22,8p 28,28 71,18,9 9p 65,77,11 10p,13 77p,13,71 18,9 28p,18p,17,13 71,71,7	GWG Saad Milano Wennberg Johnson Upshall Bjorkstrand Stamkos Buchnevich Johnson Werenski Jenner Drouin Kuznetsov Werenski Hanifin McAvoy Letang Malkin Ryan Bjorkstrand Rantanen Panarin Okposo Neal Atkinson Nelson Beagle Dubois Marner	1-3 PP 0-2 0-3 0-3 0-3 0-2 2-4 0-4 0-1 0-5 0-0 1-2 0-4 1-5 1-4 0-3 1-1 0-3 1-1 1-3 0-3 1-1 1-3 0-3 2-4 0-2	PK 1-2 3-3 1-3 1-1 3-3 1-1 2-3 2-5 0-0 2-2 3-3 1-2 4-4 2-2 2-4 3-5 2-4 1-1 0-0 2-3 1-2 0-0 1-3 0-1 1-2 3-4 2-3 3-3	SF-SA 33-29 27-38 35-21 39-26 37-42 40-34 34-36 25-26 32-33 25-29 29-32 38-28 35-23 28-24 36-24 18-45 32-41 33-37 25-28 26-22 34-32 33-37 45-29 32-38 27-39 49-38 37-17 51-30 57-28	W-GOALIE Crawford Bobrovsky Bobrovsky Korpisalo Allen Bobrovsky Vasilevskiy Lundqvist Bobrovsky Bobrovsky Price Holtby Bobrovsky Darling Rask Murray Murray Condon Bobrovsky Bernier Bobrovsky Ullmark Fleury Bobrovsky Halak Holtby Bobrovsky Andersen	L-GOALIE Korpisalo Darling Dubnyk Mason Korpisalo Reimer Bobrovsky Bobrovsky Howard Lindgren Lehner Bobrovsky Bobrovsky Schneider Bobrovsky Robrovsky Andersen Bobrovsky Robrovsky Ranta Korpisalo Bobrovsky Halak Korpisalo	ATT 21,264 7,892 19,064 15,321 17,834 9,311 19,092 17,348 19,515 21,302 16,551 21,302 18,506 16,514 11,357 17,565 18,625 18,652 17,031 17,235 13,763 18,933 18,071 18,231 12,281 13,597 18,506 10,232 18,890
ROAD GM 1 2 3 4 5 6 7 8 9 10 11 12 13 14 15 16 17 18 19 20 21 22 23 24 25 26 27 28 29 30	DATE 10/7 10/10 10/14 10/17 10/28 11/2 11/4 11/6 11/11 11/14 11/20 11/27 12/2 12/8 12/16 12/18 12/21 12/27 12/29 1/4 1/8 1/11 1/23 1/25 2/3 2/9 2/13 2/14 2/20	OPPONENT at CHI at CAR at MIN at WPG at STL at FLA at TBL at NYR at DET at MTL at BUF at MTL at WSH at NJD at CAR at BOS at PIT at PIT at OTT at DAL at TOR at BUF at WSH at NYI at WSH at NYI at TOR at BUF at WSH at NYI at TOR at BUF at VOK at ARI at NYI at WSH at NYI at WSH at NYI at WSH at NYI at WSH at NYI at TOR at NJD	DEC L W* W* W L W** W** W* L U U U U U U U U U U U U U U U U U U	RECORD 00-01-00 01-01-00 02-01-00 03-01-00 03-02-00 04-02-01 04-03-01 05-03-01 07-03-01 07-03-01 08-05-01 08-07-01 08-07-01 08-07-02 08-07-03 08-08-03 09-09-03 10-10-03 11-11-03 11-12-03 11-13-03 12-14-03 13-14-03	1-5 2-1 5-4 5-2 1-4 7-3 4-5 3-5 2-1 3-2 1-3 3-4 5-3 1-2 2-7 2-3 4-5 4-5 2-1 0-2 3-2 1-3 3-6 2-1 3-6 2-1	CBJ GOALS 22 22,22 8,58,13,77,10 13,71,7,45,8 11 77,77,37,28p,28,64,38p 3,8,37,17 9,77,28 9 77,8 18,9,38 18 9,11s,8 18,45,4,10p,8 10 77,3p 18,9p 22,38,9,9 22,77,22,8p 28,28 71,18,9 9p 65,77,11 10p,13 77p,13,71 18,9 28p,18p,17,13 71,71,7 38,4	GWG Saad Milano Wennberg Johnson Upshall Bjorkstrand Stamkos Buchnevich Johnson Werenski Jenner Drouin Kuznetsov Werenski Hanifin McAvoy Letang Malkin Ryan Bjorkstrand Rantanen Panarin Okposo Neal Atkinson Nelson Beagle Dubois Marner Harrington	1-3 PP 0-2 0-3 0-3 0-3 0-2 2-4 0-4 0-1 0-2 0-2 0-1 0-5 1-4 0-3 1-5 0-3 1-1 0-3 1-1 1-3 0-3 2-4 0-2 0-3	PK 1-2 3-3 1-3 1-1 3-3 1-1 2-3 2-5 0-0 2-2 3-3 1-2 4-4 2-2 4-4 2-2 2-4 3-5 2-4 1-1 0-0 2-3 1-2 0-0 1-3 0-1 1-2 3-4 2-3 3-3 2-2	SF-SA 33-29 27-38 35-21 39-26 37-42 40-34 34-36 25-26 32-33 25-29 29-32 38-28 35-23 28-24 36-24 18-45 32-41 33-37 25-28 26-22 34-32 33-37 45-29 32-38 27-39 49-38 37-17 51-30 57-28 19-31	W-GOALIE Crawford Bobrovsky Bobrovsky Korpisalo Allen Bobrovsky Vasilevskiy Lundqvist Bobrovsky Bobrovsky Price Holtby Bobrovsky Price Holtby Bobrovsky Darling Rask Murray Murray Condon Bobrovsky Bernier Bobrovsky Ullmark Fleury Bobrovsky Halak Holtby Bobrovsky Andersen Bobrovsky	L-GOALIE Korpisalo Darling Dubnyk Mason Korpisalo Reimer Bobrovsky Bobrovsky Howard Lindgren Lehner Bobrovsky Robrovsky Andersen Bobrovsky Andersen Bobrovsky Raanta Korpisalo Bobrovsky Halak Korpisalo Kinkaid	ATT 21,264 7,892 19,064 15,321 17,834 9,311 19,092 17,348 19,515 21,302 18,506 16,514 11,357 17,565 18,625 18,652 17,031 17,235 13,763 18,933 18,071 18,231 12,281 13,597 18,506 10,232 18,890 14,024
ROAD GM 1 2 3 4 5 6 7 8 9 10 11 12 13 14 15 16 17 18 19 20 21 22 23 24 25 26 27 28 29 30 31	DATE 10/10 10/14 10/17 10/28 11/2 11/4 11/6 11/11 11/14 11/20 11/27 12/2 12/8 12/16 12/18 12/21 12/27 12/29 1/2 1/4 1/8 1/11 1/23 1/25 2/9 2/13 2/14 2/20 2/22	OPPONENT at CHI at CAR at MIN at WPG at STL at FLA at TBL at NYR at DET at MTL at BUF at MTL at BUF at MTL at BUF at MTL at BOS at PIT at DAL at COL at TOR at DAL at COL at TOR at WSH at NYI at WSH at NYI at WSH at NYI at WSH at NYI at TOR at NYI at TOR at NYI at TOR at NYI at TOR at NJD at PHI	DEC L W* W* W L W** W** W* L W** W L U U U U U U U U U U U U U U U U U U	RECORD 00-01-00 01-01-00 02-01-00 03-01-00 03-01-00 04-02-01 04-03-01 05-03-01 07-03-01 07-03-01 08-05-01 08-05-01 08-07-02 08-07-03 09-08-03 09-09-03 10-10-03 11-11-03 11-11-03 11-11-03 11-12-03 11-13-03 12-13-03 13-14-03 13-15-03	SCORE 1-5 2-1 5-4 5-2 1-4 7-3 4-5 3-5 2-1 2-1 3-2 1-3 3-4 5-3 1-2 2-7 2-3 4-5 4-5 2-1 0-2 3-2 1-3 3-6 2-1 3-4 4-1 3-6 2-1 1-2	CBJ GOALS 22 22,22 8,58,13,77,10 13,71,7,45,8 11 77,77,37,28p,28,64,38p 3,8,37,17 9,77,28 9 77,8 18,9,38 18 18,9,38 18 18,45,4,10p,8 10 77,3p 18,9p 22,38,9,9 22,77,22,8p 28,28 71,18,9 9p 65,77,11 10p,13 77p,13,71 18,9 28p,18p,17,13 71,71,7 38,4 9	GWG Saad Milano Wennberg Johnson Upshall Bjorkstrand Stamkos Buchnevich Johnson Werenski Jenner Drouin Kuznetsov Werenski Hanifin McAvoy Letang Malkin Ryan Bjorkstrand Rantanen Panarin Okposo Neal Atkinson Nelson Beagle Dubois Marner Harrington Patrick	1-3 PP 0-2 0-3 0-3 0-3 0-2 2-4 0-4 0-1 0-2 0-2 0-1 1-5 0-0 1-2 0-4 1-5 1-4 0-3 1-5 0-1 1-3 0-3 1-1 1-3 0-3 2-4 0-2 0-3 0-2	PK 1-2 3-3 1-3 1-1 3-3 1-1 2-3 2-5 0-0 2-2 3-3 1-2 2-4 4-4 2-2 2-4 3-5 2-4 1-1 0-0 2-3 1-2 0-0 1-3 0-1 1-2 3-4 2-3 3-3 2-2 4-5	SF-SA 33-29 27-38 35-21 39-26 37-42 40-34 34-36 25-26 32-33 25-29 29-32 38-28 35-23 28-24 36-24 18-45 32-41 33-37 25-28 26-22 34-32 33-37 45-29 32-38 27-39 49-38 37-17 51-30 57-28 19-31 20-20	W-GOALIE Crawford Bobrovsky Bobrovsky Korpisalo Allen Bobrovsky Vasilevskiy Lundqvist Bobrovsky Bobrovsky Price Holtby Bobrovsky Darling Rask Murray Murray Condon Bobrovsky Bernier Bobrovsky Ullmark Fleury Bobrovsky Halak Holtby Bobrovsky Andersen Bobrovsky Mrazek	L-GOALIE Korpisalo Darling Dubnyk Mason Korpisalo Reimer Bobrovsky Bobrovsky Howard Lindgren Lehner Bobrovsky Andersen Bobrovsky Raanta Korpisalo Bobrovsky Halak Korpisalo Kinkaid Bobrovsky	ATT 21,264 7,892 19,064 15,321 17,834 9,311 19,092 17,348 19,515 21,302 16,551 21,302 16,551 21,302 16,551 21,302 18,506 16,514 11,357 17,565 18,625 18,625 18,632 17,031 17,235 13,763 18,933 18,071 18,231 12,281 13,597 18,506 10,232 18,890 14,024 19,727
ROAD GM 1 2 3 4 5 6 7 8 9 10 11 12 13 14 15 16 17 18 19 20 21 22 23 24 25 26 27 28 29 30 31 32	DATE 10/10 10/14 10/17 10/28 11/2 11/4 11/6 11/11 11/14 11/20 11/27 12/2 12/8 12/16 12/18 12/21 12/29 1/2 1/4 1/8 1/11 1/23 1/25 2/3 2/14 2/20 2/22 3/1	OPPONENT at CHI at CAR at MIN at WPG at STL at FLA at TBL at NYR at DET at MTL at BUF at MTL at WSH at NJD at CAR at BOS at PIT at OTT at DAL at COL at TOR at BUF at WSH at NJD at VGK at ARI at NJI at WSH at NJI at NJI at NJI at NJI at TOR at NJI at TOR at NJI at TOR at NJI at LAK	DEC L W* W* W L W** W** W L W** W L W** W L W L	RECORD 00-01-00 01-01-00 02-01-00 03-01-00 03-01-00 04-02-01 04-03-01 05-03-01 07-03-01 07-03-01 07-05-01 08-05-01 08-07-01 08-07-01 08-07-03 09-08-03 09-09-03 10-10-03 11-11-03 11-12-03 11-13-03 12-14-03 13-14-03 13-15-03	SCORE 1-5 2-1 5-4 5-2 1-4 7-3 4-5 3-5 2-1 2-1 3-2 1-3 3-4 5-3 1-2 2-7 2-3 4-5 2-1 0-2 3-2 1-3 3-6 2-1 3-6 2-1 3-6 2-1 1-2 2-5	CBJ GOALS 22 22,22 8,58,13,77,10 13,71,7,45,8 11 77,77,37,28p,28,64,38p 3,8,37,17 9,77,28 9 77,8 18,9,38 18 9,11s,8 18,45,4,10p,8 10 77,3p 18,9p 22,37,22,8p 28,28 71,18,9 9p 65,77,11 10p,13 77,p13,71 18,9 28p,18p,17,13 71,71,7 38,4 9 13,3	GWG Saad Milano Wennberg Johnson Upshall Bjorkstrand Stamkos Buchnevich Johnson Werenski Jenner Drouin Kuznetsov Werenski Hanifin McAvoy Letang Malkin Ryan Bjorkstrand Rantanen Panarin Okposo Neal Atkinson Nelson Beagle Dubois Marner Harrington Patrick Pearson	1-3 PP 0-2 0-3 0-3 0-3 0-2 2-4 0-4 0-1 0-2 0-2 0-1 0-5 0-0 1-2 0-4 1-5 1-5 0-1 0-3 1-1 1-3 0-3 1-1 1-3 0-3 2-4 0-2 0-3 0-3 0-3 0-3 1-1 1-3 0-3 0-3 1-1 1-3 0-3 1-1 1-3 0-3 0-3 1-1 1-3 0-3 0-3 1-1 1-3 0-3 1-1 1-3 0-3 1-1 1-3 0-3 1-1 1-3 0-3 1-1 1-3 0-3 1-1 1-3 0-3 1-1 1-3 0-3 1-1 1-3 0-3 1-1 1-3 1-3 1-3 1-3 1-3 1-3 1-3 1-3 1	PK 1-2 3-3 1-3 1-1 3-3 1-1 2-3 2-5 0-0 2-2 3-3 2-3 1-2 4-4 2-2 2-4 3-5 2-4 1-1 0-0 2-3 1-2 0-0 1-3 0-1 1-2 3-4 2-3 3-3 2-2 4-5 1-2	SF-SA 33-29 27-38 35-21 39-26 37-42 40-34 34-36 25-26 32-33 25-29 29-32 38-28 35-23 28-24 18-45 32-41 33-37 25-28 26-22 34-32 33-37 45-29 32-38 27-39 49-38 37-17 51-30 57-28 19-31 20-20 32-34	W-GOALIE Crawford Bobrovsky Bobrovsky Korpisalo Allen Bobrovsky Vasilevskiy Lundqvist Bobrovsky Bobrovsky Bobrovsky Price Holtby Bobrovsky Darling Rask Murray Murray Condon Bobrovsky Bernier Bobrovsky Halak Holtby Bobrovsky Andersen Bobrovsky Andersen Bobrovsky Andersen Bobrovsky Mrazek Quick	L-GOALIE Korpisalo Darling Dubnyk Mason Korpisalo Reimer Bobrovsky Bobrovsky Howard Lindgren Lehner Bobrovsky Schneider Bobrovsky Andersen Bobrovsky Raanta Korpisalo Bobrovsky Halak Korpisalo Kinkaid Bobrovsky Korpisalo	ATT 21,264 7,892 19,064 15,321 17,834 9,311 19,092 17,348 19,515 21,302 16,551 21,302 16,551 21,302 16,551 21,302 18,506 16,514 11,357 17,565 18,625 18,625 18,625 17,031 17,235 13,763 18,933 18,071 18,231 12,281 13,597 18,506 10,232 18,890 14,024 19,727 18,230
ROAD GM 1 2 3 4 5 6 7 8 9 10 11 12 13 14 15 16 17 18 19 20 21 22 23 24 25 26 27 28 29 30 31 32 33	DATE 10/7 10/10 10/14 10/17 10/28 11/2 11/4 11/6 11/11 11/14 11/20 11/27 12/2 12/8 12/16 12/18 12/21 12/27 12/29 1/2 1/4 1/8 1/11 1/23 1/25 2/3 2/9 2/13 2/14 2/20 2/22 3/1 3/2	OPPONENT at CHI at CAR at MIN at WPG at STL at FLA at TBL at NYR at DET at MTL at BUF at MTL at WSH at NJD at CAR at BOS at PIT at OTT at OTT at OTT at OTT at COL at TOR at BUF at VGK at ARI at NYI at WSH at NYI at NYI at TOR at NJD at TOR at NJD at TOR at NJD at PIT	DEC L W* W* W L W** W L W** W L W** W L W L	RECORD 00-01-00 01-01-00 02-01-00 03-01-00 03-01-00 04-02-01 04-03-01 05-03-01 07-03-01 07-03-01 08-05-01 08-05-01 08-07-01 08-07-02 08-07-03 09-08-03 09-09-03 10-10-03 11-11-03	SCORE 1-5 2-1 5-4 5-2 1-4 7-3 4-5 3-5 2-1 2-1 3-2 1-3 3-4 5-3 1-2 2-7 2-3 4-5 2-1 0-2 3-2 1-3 3-6 2-1 3-4 2-4 4-1 3-6 2-1 1-2 2-5 2-4	CBJ GOALS 22 22,22 8,58,13,77,10 13,71,7,45,8 11 77,77,37,28p,28,64,38p 3,8,37,17 9,77,28 9 77,8 18,9,38 18 9,11s,8 18,45,4,10p,8 10 77,3p 18,9p 22,38,9,9 22,77,22,8p 28,28 71,18,9 9p 65,77,11 10p,13 77p,13,71 18,9 28p,18p,17,13 71,71,7 38,4 9 13,3 22,8	GWG Saad Milano Wennberg Johnson Upshall Bjorkstrand Stamkos Buchnevich Johnson Werenski Jenner Drouin Kuznetsov Werenski Hanifin McAvoy Letang Malkin Ryan Bjorkstrand Rantanen Panarin Okposo Neal Atkinson Nelson Beagle Dubois Marner Harrington Patrick Pearson Manson	1-3 PP 0-2 0-3 0-3 0-3 0-2 2-4 0-4 0-1 0-5 0-0 1-2 0-4 1-5 1-4 0-3 1-1 0-3 1-1 1-3 0-3 1-1 1-3 0-3 0-2 0-3 0-4	PK 1-2 3-3 1-3 1-1 3-3 1-1 2-3 2-5 0-0 2-2 3-3 2-3 1-2 4-4 3-5 2-4 1-1 0-0 2-3 1-2 0-0 1-3 0-1 1-2 3-4 2-2 4-5 1-2 2-2 4-1 1-1 2-3 1-2 2-2 4-1 1-1 2-3 1-2 2-2 1-2 2-2 1-2 2-2 1-2	SF-SA 33-29 27-38 35-21 39-26 37-42 40-34 34-36 25-26 32-33 25-29 29-32 38-28 35-23 28-24 36-24 18-45 32-41 33-37 25-28 26-22 34-32 33-37 45-29 32-38 27-39 49-38 37-17 51-30 57-28 19-31 20-20 32-34 36-35	W-GOALIE Crawford Bobrovsky Bobrovsky Korpisalo Allen Bobrovsky Vasilevskiy Lundqvist Bobrovsky Bobrovsky Price Holtby Bobrovsky Price Holtby Bobrovsky Darling Rask Murray Murray Condon Bobrovsky Bernier Bobrovsky Ullmark Fleury Bobrovsky Halak Holtby Bobrovsky Andersen Bobrovsky Andersen Bobrovsky Mrazek Quick Gibson	L-GOALIE Korpisalo Darling Dubnyk Mason Korpisalo Reimer Bobrovsky Bobrovsky Howard Lindgren Lehner Bobrovsky Andersen Bobrovsky Andersen Bobrovsky Raanta Korpisalo Bobrovsky Halak Korpisalo Kinkaid Bobrovsky Korpisalo Bobrovsky	ATT 21,264 7,892 19,064 15,321 17,834 9,311 19,092 17,348 19,515 21,302 16,551 21,302 18,506 16,514 11,357 17,565 18,625 17,031 17,235 13,763 18,933 18,071 18,231 12,281 13,597 18,506 10,232 18,890 14,024 19,727 18,230 16,447
ROAD GM 1 2 3 4 5 6 7 8 9 10 11 12 13 14 15 16 17 18 19 20 21 22 23 24 25 26 27 28 29 30 31 32 33 34	DATE 10/7 10/10 10/14 10/17 10/28 11/2 11/4 11/6 11/11 11/14 11/20 11/27 12/2 12/8 12/16 12/18 12/21 12/27 12/28 1/21 12/27 12/2 1/4 1/8 1/11 1/23 1/25 2/3 2/9 2/13 2/14 2/20 2/22 3/1 3/2 3/4	OPPONENT at CHI at CAR at MIN at WPG at STL at FLA at TBL at NYR at DET at MTL at BUF at MTL at WSH at NJD at CAR at BOS at PIT at PIT at OTT at DAL at COL at TOR at BUF at WSH at NYI at NYI at WSH at NYI at NYI at WSH at NYI at TOR at BUF at YGK at ARI at NYI at TOR at NID at CAR at BUF at TOR at BUF at TOR at BUF at TOR at BUF at VGK at ARI at NYI at WSH at NYI at TOR at NJD at PHI at LAK at ANA at SJS	DEC L W* W* W L W** W** W L U C ** O** L W* L W L W L W L W L W L W L W L W	RECORD 00-01-00 01-01-00 02-01-00 03-01-00 03-02-00 04-02-01 04-03-01 05-03-01 07-03-01 07-05-01 08-05-01 08-07-01 08-07-02 08-07-03 08-08-03 09-09-03 10-10-03 11-11-03 11-11-03 11-13-03 11-13-03 13-14-03 13-15-03 13-16-03 13-16-03 14-17-03	1-5 2-1 5-4 5-2 1-4 7-3 4-5 3-5 2-1 2-1 3-2 1-3 3-4 5-3 1-2 2-7 2-3 4-5 4-5 2-1 0-2 3-2 1-3 3-6 2-1 3-6 2-1 3-6 2-1 1-2 2-5 2-4 4-2	CBJ GOALS 22 22,22 8,58,13,77,10 13,71,7,45,8 11 77,77,37,28p,28,64,38p 3,8,37,17 9,77,28 9 77,8 18,9,38 18 9,11s,8 18,45,4,10p,8 10 77,3p 18,9p 22,38,9,9 22,77,22,8p 28,28 71,18,9 9p 65,77,11 10p,13 77p,13,71 18,9 28p,18p,17,13 71,71,7 38,4 9 13,3 22,8 71,22,9,9	GWG Saad Milano Wennberg Johnson Upshall Bjorkstrand Stamkos Buchnevich Johnson Werenski Jenner Drouin Kuznetsov Werenski Hanifin McAvoy Letang Malkin Ryan Bjorkstrand Rantanen Panarin Okposo Neal Atkinson Nelson Beagle Dubois Marner Harrington Patrick Pearson Manson Panarin	1-3 PP 0-2 0-3 0-3 0-3 0-2 2-4 0-4 0-1 0-5 0-0 1-2 0-4 1-5 1-4 0-3 1-5 0-1 0-3 1-1 1-3 0-3 1-1 1-3 0-3 2-4 0-2 0-3 0-4 0-2	PK 1-2 3-3 1-3 1-1 3-3 1-1 2-3 2-5 0-0 2-2 3-3 1-2 4-4 2-2 2-4 3-5 2-4 1-1 0-0 2-3 1-2 0-0 1-3 0-1 1-2 3-4 2-3 3-3 2-2 4-5 1-2 4-4	SF-SA 33-29 27-38 35-21 39-26 37-42 40-34 34-36 25-26 32-33 25-29 29-32 38-28 35-23 28-24 36-24 18-45 32-41 33-37 25-28 26-22 34-32 33-37 45-29 32-38 27-39 49-38 37-17 51-30 57-28 19-31 20-20 32-34 36-35 28-35	W-GOALIE Crawford Bobrovsky Bobrovsky Korpisalo Allen Bobrovsky Vasilevskiy Lundqvist Bobrovsky Bobrovsky Price Holtby Bobrovsky Darling Rask Murray Murray Condon Bobrovsky Bernier Bobrovsky Ullmark Fleury Bobrovsky Halak Holtby Bobrovsky Halak Holtby Bobrovsky Andersen Bobrovsky Mrazek Quick Gibson Bobrovsky	L-GOALIE Korpisalo Darling Dubnyk Mason Korpisalo Reimer Bobrovsky Bobrovsky Howard Lindgren Lehner Bobrovsky Haber Bobrovsky Bobrovsky Bobrovsky Bobrovsky Bobrovsky Bobrovsky Robrovsky Robrovsky Robrovsky Bobrovsky Robrovsky Bobrovsky Robrovsky Bobrovsky Bobrovsky Bobrovsky Bobrovsky Bobrovsky Bobrovsky Bobrovsky Bobrovsky Bobrovsky Halak Korpisalo Bobrovsky Korpisalo Bobrovsky Korpisalo Bobrovsky	ATT 21,264 7,892 19,064 15,321 17,834 9,311 19,092 17,348 19,515 21,302 18,506 16,551 21,302 18,506 16,514 11,357 17,565 18,652 17,031 17,235 13,763 18,933 18,071 18,231 12,281 13,597 18,506 10,232 18,890 14,024 19,727 18,230 16,447 17,211
ROAD GM 1 2 3 4 5 6 7 8 9 10 11 12 13 14 15 16 17 18 19 20 21 22 23 24 25 26 27 28 29 30 31 32 33 34 35	DATE 10/10 10/14 10/17 10/28 11/2 11/4 11/6 11/11 11/14 11/20 11/27 12/2 12/8 12/16 12/18 12/16 12/18 12/21 12/27 12/29 1/2 1/4 1/8 1/11 1/23 1/25 2/9 2/13 2/14 2/20 2/22 3/1 3/2 3/4 3/15	OPPONENT at CHI at CAR at MIN at WPG at STL at FLA at TBL at NYR at DET at MTL at BUF at MTL at WSH at NJD at CAR at BOS at PIT at PIT at OTT at DAL at TOR at BUF at NYI at NANA at SJS at PHI	DEC L W* W* W L W** W** W* L W** W L L W* L W L W	RECORD 00-01-00 01-01-00 02-01-00 03-01-00 03-01-00 04-02-01 04-03-01 05-03-01 07-03-01 07-03-01 08-05-01 08-05-01 08-07-02 08-07-03 09-08-03 09-09-03 10-10-03 11-11-03 11-12-03 11-13-03 12-13-03 12-14-03 13-15-03 13-16-03 13-17-03 15-17-03	1-5 2-1 5-4 5-2 1-4 7-3 4-5 3-5 2-1 2-1 3-2 1-3 3-4 5-3 1-2 2-7 2-3 4-5 2-1 0-2 3-2 1-3 3-6 2-1 3-4 2-4 4-1 3-6 2-1 1-2 2-5 2-4 4-2 5-3	CBJ GOALS 22 22,22 8,58,13,77,10 13,71,7,45,8 11 77,77,37,28p,28,64,38p 3,8,37,17 9,77,28 9 77,8 18,9,38 18 9,11s,8 18,45,4,10p,8 10 77,3p 18,9p 22,38,9,9 22,77,22,8p 28,28 71,18,9 9p 65,77,11 10p,13 77p,13,71 18,9 28p,18p,17,13 71,71,7 38,4 9 13,3 22,8 71,22,9,9 28,38,13,13,13	GWG Saad Milano Wennberg Johnson Upshall Bjorkstrand Stamkos Buchnevich Johnson Werenski Jenner Drouin Kuznetsov Werenski Hanifin McAvoy Letang Malkin Ryan Bjorkstrand Rantanen Panarin Okposo Neal Atkinson Nelson Beagle Dubois Marner Harrington Patrick Pearson Manson Panarin Atkinson	1-3 PP 0-2 0-3 0-3 0-3 0-2 2-4 0-4 0-1 0-2 0-2 0-1 0-5 0-0 1-2 0-4 1-5 0-1 0-3 1-1 0-3 1-1 1-3 0-3 2-4 0-2 0-3 0-2 0-3 0-2 0-3 0-2 0-3 0-4 0-2 0-1	PK 1-2 3-3 1-3 1-1 3-3 1-1 3-3 2-5 0-0 2-2 3-3 1-2 4-4 2-2 4-4 2-3 1-2 0-0 1-3 0-1 1-2 3-4 2-3 3-3 2-2 4-5 1-2 4-5 1-2 4-4 2-3	SF-SA 33-29 27-38 35-21 39-26 37-42 40-34 34-36 25-26 32-33 25-29 29-32 38-28 35-23 28-24 18-45 32-41 33-37 25-28 26-22 34-32 33-37 45-29 32-38 27-39 49-38 37-17 51-30 57-28 19-31 20-20 32-34 36-35 28-35 29-30	W-GOALIE Crawford Bobrovsky Bobrovsky Korpisalo Allen Bobrovsky Vasilevskiy Lundqvist Bobrovsky Bobrovsky Price Holtby Bobrovsky Darling Rask Murray Condon Bobrovsky Bernier Bobrovsky Ullmark Fleury Bobrovsky Halak Holtby Bobrovsky Andersen Bobrovsky Andersen Bobrovsky Mrazek Quick Gibson Bobrovsky Bobrovsky Bobrovsky	L-GOALIE Korpisalo Darling Dubnyk Mason Korpisalo Reimer Bobrovsky Bobrovsky Howard Lindgren Lehner Bobrovsky Raanta Korpisalo Bobrovsky Halak Korpisalo Kinkaid Bobrovsky Korpisalo Bobrovsky Korpisalo Bobrovsky Jones Mrazek	ATT 21,264 7,892 19,064 15,321 17,834 9,311 19,092 17,348 19,515 21,302 16,551 21,302 16,551 21,302 16,551 21,302 18,506 16,514 11,357 17,565 18,652 17,031 17,235 13,763 18,933 18,071 18,231 12,281 13,597 18,506 10,232 18,890 14,024 19,727 18,230 16,447 17,211 19,354
ROAD GM 1 2 3 4 5 6 7 8 9 10 11 12 13 14 15 16 17 18 19 20 21 22 23 24 25 26 27 28 29 30 31 32 33 34	DATE 10/7 10/10 10/14 10/17 10/28 11/2 11/4 11/6 11/11 11/14 11/20 11/27 12/2 12/8 12/16 12/18 12/21 12/27 12/28 1/21 12/27 12/2 1/4 1/8 1/11 1/23 1/25 2/3 2/9 2/13 2/14 2/20 2/22 3/1 3/2 3/4	OPPONENT at CHI at CAR at MIN at WPG at STL at FLA at TBL at NYR at DET at MTL at BUF at MTL at WSH at NJD at CAR at BOS at PIT at PIT at OTT at DAL at COL at TOR at BUF at WSH at NYI at NYI at WSH at NYI at NYI at WSH at NYI at TOR at BUF at YGK at ARI at NYI at TOR at NID at CAR at BUF at TOR at BUF at TOR at BUF at TOR at BUF at VGK at ARI at NYI at WSH at NYI at TOR at NJD at PHI at LAK at ANA at SJS	DEC L W* W* W L W** W** W L U C ** O** L W* L W L W L W L W L W L W L W L W	RECORD 00-01-00 01-01-00 02-01-00 03-01-00 03-02-00 04-02-01 04-03-01 05-03-01 07-03-01 07-05-01 08-05-01 08-07-01 08-07-02 08-07-03 08-08-03 09-09-03 10-10-03 11-11-03 11-11-03 11-13-03 11-13-03 13-14-03 13-15-03 13-16-03 13-16-03 14-17-03	1-5 2-1 5-4 5-2 1-4 7-3 4-5 3-5 2-1 2-1 3-2 1-3 3-4 5-3 1-2 2-7 2-3 4-5 4-5 2-1 0-2 3-2 1-3 3-6 2-1 3-6 2-1 3-6 2-1 1-2 2-5 2-4 4-2	CBJ GOALS 22 22,22 8,58,13,77,10 13,71,7,45,8 11 77,77,37,28p,28,64,38p 3,8,37,17 9,77,28 9 77,8 18,9,38 18 9,11s,8 18,45,4,10p,8 10 77,3p 18,9p 22,38,9,9 22,77,22,8p 28,28 71,18,9 9p 65,77,11 10p,13 77p,13,71 18,9 28p,18p,17,13 71,71,7 38,4 9 13,3 22,8 71,22,9,9	GWG Saad Milano Wennberg Johnson Upshall Bjorkstrand Stamkos Buchnevich Johnson Werenski Jenner Drouin Kuznetsov Werenski Hanifin McAvoy Letang Malkin Ryan Bjorkstrand Rantanen Panarin Okposo Neal Atkinson Nelson Beagle Dubois Marner Harrington Patrick Pearson Manson Panarin	1-3 PP 0-2 0-3 0-3 0-3 0-2 2-4 0-4 0-1 0-5 0-0 1-2 0-4 1-5 1-4 0-3 1-1 0-3 1-1 1-3 0-3 1-1 1-3 0-3 2-4 0-2 0-3 0-4 0-2 0-3 0-4 0-2 0-3 0-4 0-2 0-3 0-4 0-2 0-3 0-4 0-2 0-3 0-4 0-2 0-3 0-4 0-2	PK 1-2 3-3 1-3 1-1 3-3 1-1 2-3 2-5 0-0 2-2 3-3 1-2 4-4 2-2 2-4 3-5 2-4 1-1 0-0 2-3 1-2 0-0 1-3 0-1 1-2 3-4 2-3 3-3 2-2 4-5 1-2 4-4	SF-SA 33-29 27-38 35-21 39-26 37-42 40-34 34-36 25-26 32-33 25-29 29-32 38-28 35-23 28-24 36-24 18-45 32-41 33-37 25-28 26-22 34-32 33-37 45-29 32-38 27-39 49-38 37-17 51-30 57-28 19-31 20-20 32-34 36-35 28-35	W-GOALIE Crawford Bobrovsky Bobrovsky Korpisalo Allen Bobrovsky Vasilevskiy Lundqvist Bobrovsky Bobrovsky Price Holtby Bobrovsky Darling Rask Murray Murray Condon Bobrovsky Bernier Bobrovsky Ullmark Fleury Bobrovsky Halak Holtby Bobrovsky Halak Holtby Bobrovsky Andersen Bobrovsky Mrazek Quick Gibson Bobrovsky	L-GOALIE Korpisalo Darling Dubnyk Mason Korpisalo Reimer Bobrovsky Bobrovsky Howard Lindgren Lehner Bobrovsky Robrovsky Robrovsky Halak Korpisalo Bobrovsky Halak Korpisalo Kinkaid Bobrovsky Korpisalo Bobrovsky Jones Mrazek Rask	ATT 21,264 7,892 19,064 15,321 17,834 9,311 19,092 17,348 19,515 21,302 18,506 16,551 21,302 18,506 16,514 11,357 17,565 18,652 17,031 17,235 13,763 18,933 18,071 18,231 12,281 13,597 18,506 10,232 18,890 14,024 19,727 18,230 16,447 17,211
ROAD GM 1 2 3 4 5 6 7 8 9 10 11 12 13 14 15 16 17 18 19 20 21 22 23 24 25 26 27 28 29 30 31 32 33 34 35 36	DATE 10/10 10/14 10/17 10/28 11/2 11/4 11/6 11/11 11/14 11/20 11/27 12/2 12/8 12/16 12/18 12/21 12/29 1/2 1/4 1/8 1/11 1/23 1/25 2/3 1/4 2/20 2/22 3/1 3/2 3/4 3/15 3/19	OPPONENT at CHI at CAR at MIN at WPG at STL at FLA at TBL at NYR at DET at MTL at BUF at MTL at WSH at NJD at CAR at BOS at PIT at DAL at COL at TOR at BUF at WSH at NYI at WSH at NYI at OTT at DAL at COL at TOR at BUF at VGK at ARI at NYI at NYI at NYI at TOR at NYI at NYI at TOR at NANA at SJS at PHI at LAK at ANA at SJS at PHI at BOS	DEC L W* W* W L W O** L W** W L L W L L W L L W L W L W L W	RECORD 00-01-00 01-01-00 02-01-00 03-01-00 03-01-00 04-02-01 04-03-01 05-03-01 07-03-01 07-03-01 08-05-01 08-06-01 08-07-01 08-07-02 08-07-03 09-09-03 10-10-03 11-11-03 11-12-03 11-13-03 12-14-03 13-15-03 13-16-03 13-17-03 15-17-03 16-17-03	SCORE 1-5 2-1 5-4 5-2 1-4 7-3 4-5 3-5 2-1 2-1 3-2 1-3 3-4 5-3 1-2 2-7 2-3 4-5 2-1 0-2 3-2 1-3 3-6 2-1 3-6 2-1 3-6 2-1 1-2 2-5 2-4 4-2 5-3 5-4	CBJ GOALS 22 22,22 8,58,13,77,10 13,71,7,45,8 11 77,77,37,28p,28,64,38p 3,8,37,17 9,77,28 9 77,8 18,9,38 18 9,11s,8 18,45,4,10p,8 10 77,3p 18,9p 22,38,9,9 22,77,22,8p 28,28 71,18,9 9p 65,77,11 10p,13 77p,13,71 18,9 28p,18p,17,13 71,71,7 38,4 9 13,3 22,8 71,22,9,9 28,38,13,13,13 38,22,26,9,13	GWG Saad Milano Wennberg Johnson Upshall Bjorkstrand Stamkos Buchnevich Johnson Werenski Jenner Drouin Kuznetsov Werenski Hanifin McAvoy Letang Malkin Ryan Bjorkstrand Rantanen Panarin Okposo Neal Atkinson Nelson Beagle Dubois Marner Harrington Patrick Pearson Manson Panarin Atkinson Atkinson Atkinson	1-3 PP 0-2 0-3 0-3 0-3 0-2 2-4 0-4 0-1 0-2 0-2 0-1 0-5 0-0 1-2 0-4 1-5 0-1 0-3 1-1 0-3 1-1 1-3 0-3 2-4 0-2 0-3 0-2 0-3 0-2 0-3 0-2 0-3 0-4 0-2 0-1	PK 1-2 3-3 1-3 1-1 3-3 1-1 2-3 2-5 0-0 2-2 3-3 2-3 1-2 2-4 3-5 2-4 1-1 0-0 2-3 1-2 2-4 3-3 1-2 2-4 3-3 1-2 2-4 3-3 3-3 2-2 4-5 1-2 2-2 4-5 1-2 2-2 4-5 1-2 2-2 4-5 1-2 2-3 3-4	SF-SA 33-29 27-38 35-21 39-26 37-42 40-34 34-36 25-26 32-33 25-29 29-32 38-28 35-23 28-24 18-45 32-41 33-37 25-28 26-22 34-32 33-37 45-29 32-38 27-39 49-38 37-17 51-30 57-28 19-31 20-20 32-34 36-35 28-35 29-30 25-38	W-GOALIE Crawford Bobrovsky Bobrovsky Korpisalo Allen Bobrovsky Vasilevskiy Lundqvist Bobrovsky Bobrovsky Bobrovsky Price Holtby Bobrovsky Darling Rask Murray Murray Condon Bobrovsky Bernier Bobrovsky Halak Holtby Bobrovsky Andersen Bobrovsky Andersen Bobrovsky Mrazek Quick Gibson Bobrovsky Korpisalo	L-GOALIE Korpisalo Darling Dubnyk Mason Korpisalo Reimer Bobrovsky Bobrovsky Howard Lindgren Lehner Bobrovsky Raanta Korpisalo Bobrovsky Halak Korpisalo Kinkaid Bobrovsky Korpisalo Bobrovsky Korpisalo Bobrovsky Jones Mrazek	ATT 21,264 7,892 19,064 15,321 17,834 9,311 19,092 17,348 19,515 21,302 16,551 21,302 16,551 21,302 16,551 21,302 18,506 16,514 11,357 17,565 18,625
ROAD GM 1 2 3 4 5 6 7 8 9 10 11 12 13 14 15 16 17 18 19 20 21 22 23 24 25 26 27 28 29 30 31 32 24 35 36 37 38 39	DATE 10/10 10/14 10/17 10/28 11/2 11/4 11/6 11/11 11/14 11/20 11/27 12/2 12/8 12/16 12/18 12/16 12/18 12/21 12/27 12/29 1/2 1/4 1/8 1/11 1/23 1/25 2/9 2/13 2/14 2/20 2/22 3/1 3/1 3/2 3/4 3/15 3/19 3/20 3/27 3/29	OPPONENT at CHI at CAR at MIN at WPG at STL at FLA at TBL at NYR at DET at MTL at BUF at MTL at BUF at MTL at BUF at MTL at BOS at PIT at DAL at COL at TOR at DAL at COL at TOR at NYI at WSH at NYI at WSH at NYI at WSH at NYI at TOR	DEC L W* W* W L W** W** W* L W** W L L W* L W* L W L W	RECORD 00-01-00 01-01-00 02-01-00 03-01-00 03-02-00 04-02-01 04-03-01 05-03-01 07-03-01 07-03-01 08-05-01 08-05-01 08-07-02 08-07-03 09-08-03 09-09-03 10-10-03 11-11-03 11-12-03 11-13-03 12-13-03 12-14-03 13-15-03 13-16-03 13-17-03 16-17-03 17-17-03 18-17-03	1-5 2-1 5-4 5-2 1-4 7-3 4-5 3-5 2-1 2-1 3-2 1-3 3-4 5-3 1-2 2-7 2-3 4-5 2-1 0-2 3-2 1-3 3-6 2-1 3-4 2-4 4-1 3-6 2-1 1-2 2-5 2-4 4-5 3-5 2-1 3-5 2-1 3-5 3-6 2-1 3-7 3-7 3-7 3-7 3-7 3-7 3-7 3-7 3-7 3-7	CBJ GOALS 22 22,22 8,58,13,77,10 13,71,7,45,8 11 77,77,37,28p,28,64,38p 3,8,37,17 9,77,28 9 77,8 18,9,38 18 9,11s,8 18,45,4,10p,8 10 77,3p 18,9p 22,38,9,9 22,77,22,8p 28,28 71,18,9 9p 65,77,11 10p,13 77p,13,71 18,9 28p,18p,17,13 71,71,7 38,4 9 13,3 22,8 71,22,9,9 28,38,13,13,13 38,22,26,9,13 10,9,65,9,9 26,9,26,38,13,26,65 37,18,18,65,18p	GWG Saad Milano Wennberg Johnson Upshall Bjorkstrand Stamkos Buchnevich Johnson Werenski Jenner Drouin Kuznetsov Werenski Hanifin McAvoy Letang Malkin Ryan Bjorkstrand Rantanen Panarin Okposo Neal Atkinson Nelson Beagle Dubois Marner Harrington Patrick Pearson Manson Panarin Atkinson Atkinson Panarin Jenner Dubois	1-3 PP 0-2 0-3 0-3 0-3 0-2 2-4 0-4 0-1 0-2 0-2 0-1 0-5 1-4 0-3 1-5 0-1 0-3 1-11 0-3 1-11 0-3 1-11 0-3 0-2 0-3 0-2 0-3 0-2 0-1 0-2 0-3 1-3	PK 1-2 3-3 1-3 1-1 3-3 1-1 2-3 2-5 0-0 2-2 3-3 1-2 4-4 2-2 4-4 2-3 3-5 2-4 1-1 0-0 2-3 1-2 0-0 1-3 0-1 1-2 3-4 2-3 3-3 3-3 2-2 4-5 1-2 2-2 4-4 2-3 3-4 2-3 3-4 2-3 3-4	SF-SA 33-29 27-38 35-21 39-26 37-42 40-34 34-36 25-26 32-33 25-29 29-32 38-28 35-23 28-24 18-45 32-41 33-37 25-28 26-22 34-32 33-37 45-29 32-38 27-39 49-38 37-17 51-30 57-28 19-31 20-20 32-34 36-35 28-35 29-30 25-38 31-32 27-25 28-38	W-GOALIE Crawford Bobrovsky Bobrovsky Korpisalo Allen Bobrovsky Vasilevskiy Lundqvist Bobrovsky Bobrovsky Bobrovsky Price Holtby Bobrovsky Darling Rask Murray Murray Condon Bobrovsky Bernier Bobrovsky Ullmark Fleury Bobrovsky Ullmark Fleury Bobrovsky Halak Holtby Bobrovsky Andersen Bobrovsky Mrazek Quick Gibson Bobrovsky Korpisalo Bobrovsky	L-GOALIE Korpisalo Darling Dubnyk Mason Korpisalo Reimer Bobrovsky Bobrovsky Howard Lindgren Lehner Bobrovsky Korpisalo Bobrovsky Halak Korpisalo Kinkaid Bobrovsky Korpisalo Bobrovsky Jones Mrazek Rask Lundqvist Tallbot Gillies	ATT 21,264 7,892 19,064 15,321 17,834 9,311 19,092 17,348 19,515 21,302 16,551 21,302 16,551 21,302 16,551 21,302 18,506 16,514 11,357 17,565 18,625 18,625 18,625 18,631 17,235 13,763 18,933 18,071 18,231 12,281 13,597 18,506 10,232 18,893 14,024 19,727 18,230 16,447 17,211 19,354 17,565 17,194 18,347 18,967
ROAD GM 1 2 3 4 5 6 7 8 9 10 11 12 13 14 15 16 17 18 19 20 21 22 23 24 25 26 27 28 29 30 31 32 33 34 35 36 37 38	DATE 10/7 10/10 10/14 10/17 10/28 11/2 11/4 11/6 11/11 11/14 11/20 11/27 12/2 12/8 12/16 12/18 12/21 12/27 12/29 1/2 1/4 1/8 1/11 1/23 1/25 2/3 2/9 2/13 2/14 2/20 2/22 3/1 3/2 3/4 3/15 3/19 3/20 3/27	OPPONENT at CHI at CAR at MIN at WPG at STL at FLA at TBL at NYR at DET at MTL at BUF at MTL at WSH at NJD at CAR at BOS at PIT at OTT at DAL at COL at TOR at BUF at WSH at NYI at WSH at NYI at WSH at NYI at WSH at NYI at TOR at BUF at PIT at OTT at DAL at COL at TOR at BUF at TOR at BUF at VGK at ARI at NYI at WSH at NYI at WSH at NJD at PHI at LAK at ANA at SJS at PHI at BOS at PHI at BOS at NYR at EDM	DEC L W* W* W L W** W** W L L W** W L L W L L W L W	RECORD 00-01-00 01-01-00 02-01-00 03-01-00 03-01-00 04-02-01 04-03-01 05-03-01 07-03-01 07-03-01 08-05-01 08-07-01 08-07-01 08-07-02 08-07-03 08-08-03 09-09-03 10-10-03 11-11-03 11-11-03 11-11-03 11-11-03 11-13-03 12-13-03 13-15-03 13-17-03 14-17-03 16-17-03 18-17-03 18-17-03	SCORE 1-5 2-1 5-4 5-2 1-4 7-3 4-5 3-5 2-1 2-1 3-2 1-3 3-4 5-3 1-2 2-7 2-3 4-5 4-5 2-1 0-2 3-2 1-3 3-6 2-1 3-4 4-1 3-6 2-1 1-2 2-5 2-4 4-2 5-3 5-4 5-3 7-3	CBJ GOALS 22 22,22 8,58,13,77,10 13,71,7,45,8 11 77,77,37,28p,28,64,38p 3,8,37,17 9,77,28 9 77,8 18,9,38 18 9,11s,8 18,45,4,10p,8 10 77,3p 18,9p 22,38,9,9 22,77,22,8p 28,28 71,18,9 9p 22,77,22,8p 28,28 71,18,9 9p 10,13 77p,13,71 18,9 28p,18p,17,13 71,71,7 38,4 9 13,3 22,8 71,22,9,9 28,38,13,13,13 38,22,26,9,13 10,9,65,9,9 26,9,26,38,13,26,65	GWG Saad Milano Wennberg Johnson Upshall Bjorkstrand Stamkos Buchnevich Johnson Werenski Jenner Drouin Kuznetsov Werenski Hanifin McAvoy Letang Malkin Ryan Bjorkstrand Rantanen Panarin Okposo Neal Atkinson Nelson Beagle Dubois Marner Harrington Patrick Pearson Manson Panarin Atkinson Panarin Atkinson Panarin Jenner	1-3 PP 0-2 0-3 0-3 0-3 0-2 2-4 0-4 0-1 0-5 0-0 1-2 0-4 1-5 1-4 0-3 1-1 0-3 1-1 1-3 0-3 1-1 1-3 0-3 0-2 0-3 0-2 0-3 0-4 0-2 0-1 0-2 0-1 0-2 0-3	PK 1-2 3-3 1-3 1-1 3-3 1-1 2-3 2-5 0-0 2-2 3-3 1-2 4-4 2-2 2-4 3-5 2-4 1-1 0-0 2-3 1-2 0-0 1-3 0-1 1-2 3-4 2-3 3-3 2-2 4-4 2-3	SF-SA 33-29 27-38 35-21 39-26 37-42 40-34 34-36 25-26 32-33 25-29 29-32 38-28 35-23 28-24 36-24 18-45 32-41 33-37 25-28 26-22 34-32 33-37 45-29 32-38 27-39 49-38 37-17 51-30 57-28 19-31 20-20 32-34 36-35 28-35 29-30 25-38 31-32 27-25	W-GOALIE Crawford Bobrovsky Bobrovsky Korpisalo Allen Bobrovsky Vasilevskiy Lundqvist Bobrovsky Bobrovsky Price Holtby Bobrovsky Price Holtby Bobrovsky Borier Bobrovsky Bernier Bobrovsky Bernier Bobrovsky Halak Holtby Bobrovsky Halak Holtby Bobrovsky Halak Holtby Bobrovsky Hobrovsky Hobrovsky Hobrovsky Hobrovsky Hobrovsky Bobrovsky Bobrovsky Mrazek Quick Gibson Bobrovsky Bobrovsky Bobrovsky Bobrovsky Bobrovsky Bobrovsky Bobrovsky Bobrovsky	L-GOALIE Korpisalo Darling Dubnyk Mason Korpisalo Reimer Bobrovsky Bobrovsky Howard Lindgren Lehner Bobrovsky Halak Korpisalo Bobrovsky Halak Korpisalo Kinkaid Bobrovsky Korpisalo Kinkaid Bobrovsky Jones Mrazek Rask Lundqvist Talbot	ATT 21,264 7,892 19,064 15,321 17,834 9,311 19,092 17,348 19,515 21,302 18,506 16,551 21,302 18,506 16,514 11,357 17,565 18,652 17,031 17,235 13,763 18,933 18,071 18,231 12,281 13,597 18,506 10,232 18,890 14,024 19,727 18,230 16,447 17,211 19,354 17,565 17,194 18,347

TEAM BY PERIOD										
SCORING	1st	2nd	3rd	OT	TOT	AVG				
COLUMBUS	73	79	75	9	236	2.9				
Opponents	59	84	80	3	226	2.8				
SHOTS	1st	2nd	3rd	OT	TOT	AVG				
COLUMBUS	918	956	838	49	2,761	33.7				
Opponents	840	852	821	54	2,567	31.3				

RECORD BY MONTH MONTH REC PTS October 8-4-0 16 November 8-4-1 17 December 6-7-2 14 5-4-1 11 January 5-7-1 February 11 12-3-1 25 March April 1-1-1 3 **TOTALS** 45-30-7 97

MISCELLANEOUS RECORD

One-Goal Games	23-7-7
Two-Goal Games	9-12
Three or More-Goal Games	13-11

RECORD BY DAY

DAY	REC	PTS
Monday	6-3-0	12
Tuesday	11-5-1	23
Wednesday	3-1-1	7
Thursday	8-5-2	18
Friday	8-6-1	17
Saturday	7-8-2	16
Sunday	2-2-0	4
TOTALS	45-30-7	97

RECORD VS. NHL

vs. Metropolitan Division:	14-10-4
vs. Atlantic Division:	16-7-1
vs. EASTERN CONFERENCE:	30-17-5
vs. Central Division:	7-6-1
vs. Central Division: vs. Pacific Division:	7-6-1 8-7-1

BLUE JACKETS RECORD WHEN...

DEGESTICKETS RECORD W	11214		
PLAYING BACK-TO-BACK GAMES	OVERALL	HOME	AWAY
First Game:	10-7-0	7-2-0	3-5-0
Second Game:	8-8-1	4-2-0	4-6-1
SCORING (Includes SO Goals)			
One Goal or Less	2-14-1	2-7-1	0-7-0
Two Goals or Less	13-23-3	7-11-2	6-12-1
Three Goals	7-5-0	5-0-0	2-5-0
Four Goals or More	25-2-4	14-1-1	11-1-3
ALLOWING (Includes SO Goals)			
One Goal or Less	22-0-0	14-0-0	8-0-0
Two Goals or Less	34-5-1	22-2-1	12-3-0
Three Goals	6-6-2	1-4-1	5-2-1
Four Goals or More	5-19-4	3-6-1	2-13-3
In Overtime	15-3-4	9-2-1	6-1-3
Scoring a PP Goal	21-6-4	16-2-2	5-4-2
Shut out on the PP	24-24-3	10-10-1	14-14-2
Allowing a PP Goal	14-17-5	6-5-2	8-12-3
Killing All SH Situations	31-13-2	20-7-1	11-6-1
Scoring First Goal	30-10-6	18-4-2	12-6-4
Allowing First Goal	15-20-1	8-8-1	7-12-0
Leading After 1st Period	22-4-3	13-3-1	9-1-2
Tied After 1st Period	17-12-4	9-4-2	8-8-2
Trailing After 1st Period	6-14-0	4-5-0	2-9-0
Leading After 2nd Period	30-3-3	18-0-1	12-3-2
Tied After 2nd Period	10-3-1	6-2-1	4-1-0
Trailing After 2nd Period	5-24-3	2-10-1	3-14-2
Leading in Shots	26-19-2	19-8-1	7-11-1
Trailing in Shots	18-9-5	6-3-2	12-6-3
Shots Are Tied	1-2-0	1-1-0	0-1-0

HAT TRICKS FOR - 4

GOALS	PLAYER	DATE	OPPONENT	OPPOSING GOALTENDER	RESULT
3	Cam Atkinson	Mar. 15, 2018	at Philadelphia	Petr Mrazek (2, EN)	W, 5-3
3	Artemi Panarin	Mar. 20, 2018	at NY Rangers	Henrik Lundqvist (2, EN)	W, 5-3
3	Thomas Vanek	Mar. 27, 2018	at Edmonton	Cam Talbot (2), Laurent Brossoit	W, 7-3
3	Pierre-Luc Dubois *	Mar. 29, 2018	at Calgary	Jon Gillies	W, 5-1

HAT TRICKS AGAINST - 3

GOALS	PLAYER	DATE	OPPONENT	CBJ GOALTENDER	RESULT
3	Josh Bailey	Dec. 14, 2017	NY Islanders	Sergei Bobrovsky	W, 6-4
3	Nazem Kadri	Feb. 14, 2018	at Toronto	Joonas Korpisalo	L, 3-6
3	Filip Forsberg	Apr. 7, 2018	at Nashville	Joonas Korpisalo (2, EN)	L, 2-4

EXTRA ATTACKER GOALS FOR - 6

DATE	OPPONENT	GOAL SCORER	TIME	PERIOD	RESULT
Oct. 6, 2017	NY Islanders	Ryan Murray	6:57	2nd	W, 5-0
Dec. 14, 2017	NY Islanders	Nick Foligno	17:52	2nd	W, 6-4
Dec. 29, 2017	at Ottawa	Zach Werenski (PP)	19:28	3rd	L, 4-5
Mar. 20, 2018	at NY Rangers	Artemi Panarin	9:28	2nd	W, 5-3
Mar. 31, 2018	at Vancouver	Zach Werenski	18:23	3rd	L, 4-5 (OT)
Mar. 31, 2018	at Vancouver	Cam Atkinson	18:39	3rd	L, 4-5 (OT)

EXTRA ATTACKER GOALS AGAINST - 4

DATE	OPPONENT	GOAL SCORER	TIME	PERIOD	RESULT
Oct. 10, 2017	at Carolina	Jeff Skinner	18:35	3rd	W, 2-1 (OT)
Jan. 7, 2018	Florida	Aleksander Barkov	18:26	3rd	W, 3-2 (SO)
Jan. 18, 2018	Dallas	Alexander Radulov	17:55	3rd	W, 2-1 (SO)
Mar. 20, 2018	at NY Rangers	Chris Kreider (PP)	18:08	3rd	W, 5-3

SPECIAL TEAMS

POWER PLAY	PPG	ATT	PCT	RANK
Overall	39	227	17.2	25th
Home:	25	119	21.0	T-17th
Road:	14	108	13.0	30th
7 shorthanded goals agains	st			T-18th
PENALTY KILLING	GA	ATT	PCT	RANK
PENALTY KILLING Overall:	GA 51	ATT 214	PCT 76.2	RANK T-26th
Overall:	51	214	76.2	T-26th

SHUTOUTS BY BLUE JACKETS - 5

DATE	OPPONENT	GOALTENDER	SV/SCORE
Oct. 6, 2017	NY Islanders	Sergei Bobrovsky	29/W, 5-0
Nov. 17, 2017	NY Rangers	Sergei Bobrovsky	36/W, 2-0
Nov. 22, 2017	Calgary	Sergei Bobrovsky	22/OTW, 1-0
Dec. 9, 2017	Arizona	Sergei Bobrovsky	35/W, 1-0
•		,	•
Mar. 22, 2018	Florida	Sergei Bobrovsky	33/W, 4-0

SHUTOUTS BY OPPONENTS - 3

DATE	OPPONENT	GOALTENDER	SV/SCORE
Oct. 19, 2017	Tampa Bay	Andrei Vasilevskiy	43/L, 0-2
Dec. 31, 2017	Tampa Bay	Andrei Vasilevskiy	21/L, 0-5
Jan. 4, 2018	at Colorado	Jonathan Bernier	34/L, 0-2

PENALTIES

GP	PIM	AVG	RANK
92	565	6.0	3rd

SITUATIONAL SCORING

	GF	GA
5 ON 5	169	149
5 ON 4	36	7
5 ON 3	1	0
4 ON 4	2	5
4 ON 3	1	0
3 ON 3	8	3
3 ON 4	0	1
3 ON 5	0	1
4 ON 5	3	48
Empty Net	10	10
Penalty Shots	0	0
TOTALS	236	226

HIGHS & LOWS

TEAM SCORING		2017-18 SEASON		FRANCHISE RECORD
Most goals – game:	7	2x, MR: Mar. 27 at Edmonton	10	Nov. 4, 2016 vs. Montreal
Most goals – period:	4	2x, MR: 1st period, Feb. 26 vs. Washington	5	2x, MR: 2nd period, Nov. 4, 2016 vs. Montreal
Most goals allowed – game:	7	2x, MR: Dec. 18 at Boston	10	Mar. 30, 2002 at San Jose
Most goals allowed – period:	4	5x, MR: 2nd period, Jan. 12 vs. Vancouver	6	2nd period, Dec. 17, 2005 at Nashville
Fewest goals – game:	0	3x, MR: Jan. 4 at Colorado	0	114x, MR: Jan. 4, 2018 at Colorado
Fewest goals allowed – game:	0	5x, MR: Mar. 22 vs. Florida	0	87x, MR: Mar. 22, 2018 vs. Florida
Most power play goals – game:	3	Apr. 3 vs. Detroit	5	Dec. 10, 2006 vs. Ottawa
Most power play goals allowed – game:	3	Nov. 6 at NY Rangers	5	3x, MR: Jan. 6, 2007 at San Jose
Most power play attempts – game:	7	Dec. 1 vs. Anaheim	13	2x, MR: Jan. 24, 2004 vs. Chicago
Most power play attempts allowed – game:	6	Oct. 27 vs. Winnipeg	12	2x, MR: Oct. 26, 2005 vs. Nashville
Most shorthanded goals – game:	1	4x, MR: Apr. 7 at Nashville	2	3x, MR: Mar. 19, 2017 at New Jersey
Most shorthanded goals allowed – game:	1	7x, MR: Mar. 27 at Edmonton	2	11x, MR: Mar. 13, 2016 vs. Tampa Bay
Best PP efficiency (multiple attempts):	2-of-3	-	2-of-2	3x, MR: Jan. 17, 2012 vs. Edmonton
Best PK efficiency:	6-of-6	-	9-of-9	3x, MR: Mar. 12, 2011 at Carolina
Largest margin of victory:	5	2x, MR: Feb. 10 vs. New Jersey	10	Nov. 4, 2016 vs. Montreal
Largest margin of defeat:	5	3x, MR: Dec. 31 vs. Tampa Bay	8	3x, MR: Nov. 11, 2009 vs. Detroit
Largest margin of deleat.	5	3A, Will. Dec. 31 vs. Tampa bay	O	3x, Min. 140v. 11, 2009 vs. Detroit
SHOTS				
Most shots – game:	57	Feb. 14 at Toronto	60	Dec. 3, 2016 at Arizona
Most shots – period:	26	2x, MR: 1st period, Feb. 13 at NY Islanders	26	2x, MR: 1st period, Feb. 13, 2018 at NY Islanders
Most shots – overtime period:	5	2x, MR: Dec. 21 at Pittsburgh	10	Dec. 3, 2016 at Arizona
Most shots allowed – game:	45	Dec. 18 at Boston	55	Dec. 4, 2014 at Florida
Most shots allowed – period:	24	3rd period, Mar. 12 vs. Montreal	27	1st period, Mar. 26, 2016 at Nashville
Most shots allowed – overtime period:	7	Oct. 10 at Carolina	11	Jan. 11, 2004 at Anaheim
Fewest shots – game:	18	Dec. 18 at Boston	10	Apr. 1, 2003 at Philadelphia
Fewest shots – period:	2	2x, MR: 1st period, Feb. 22 at Philadelphia	0	2nd period, Nov. 5, 2015 at Los Angeles
Fewest shots – overtime period:	1	9x, MR: Apr. 5 vs. Pittsburgh	0	31x, MR: Dec. 5, 2015 vs. Florida
Fewest shots allowed – game:	17	Feb. 9 at Washington	13	Feb. 21, 2009 vs. Anaheim
Fewest shots allowed – period:	2	3rd period, Apr. 7 at Nashville	0	3x, MR: Mar. 18, 2014 vs. Carolina
Fewest shots allowed – overtime period:	0	2x, MR: Nov. 14 at Montreal	0	29x, MR: Nov. 14, 2017 at Montreal
PENALTIES				
Most penalties – game:	10	Dec. 21 at Pittsburgh	21	Jan. 11, 2006 vs. Pittsburgh
Most penalties – period:	6	2nd period, Dec. 21 at Pittsburgh	13	3rd period, Feb. 7, 2006 at Vancouver
Most penalty minutes – game:	37	Dec. 21 at Pittsburgh	70	Feb. 21, 2003 at San Jose
Most penalty minutes – period:	26	2nd period, Dec. 21 at Pittsburgh	52	2nd period, Mar. 26, 2009 vs. Calgary
Fewest penalties – game:	0	3x, MR: Feb. 18 vs. Pittsburgh	0	7x, MR: Feb. 18, 2018 vs. Pittsburgh
Fewest penalty minutes – game:	0	3x, MR: Feb. 18 vs. Pittsburgh	0	7x, MR: Feb. 18, 2018 vs. Pittsburgh
CTDEAVC				
STREAKS	10	Mar 4 22	16	Nov 20 2016 Jan 2 2017
Longest winning streak – overall:	10	Mar. 4-22	16 •	Nov. 29, 2016-Jan. 3, 2017
Longest winning streak - home:	8	Feb. 24-Mar. 22	8	2x, MR: Feb. 24-Mar. 22, 2018
Longest upheaten streak (nt. earned)	6 10	Mar. 4-29	8	2x, MR: Dec. 1-31, 2016
Longest unbeaten streak (pt. earned):	10	Mar. 4-22 (10-0-0)	18 12	Nov. 25, 2016-Jan. 3, 2017 (17-0-1)
Longest unbeaten streak (pt. earned) - home:	8	Feb. 24-Mar. 22 (8-0-0)	12	Feb. 11-Mar. 31, 2013 (9-0-3)
Longest unbeaten streak (pt. earned) – road:	7	Mar. 4-31 (6-0-1)	11	Nov. 20-Dec. 31, 2016(10-0-1)
Longest regulation losing streak – overall:	4	Feb. 2-9	8	3x, MR: Oct. 9-Oct. 22, 2015
Longest regulation losing streak – home:	2	3x, MR: Feb. 2-6	6	2x, MR: Oct. 9-Nov. 10, 2015
Longest regulation losing streak – road:	3	Feb. 22-Mar. 2	9	Oct. 12-Nov. 20, 2005
Longest streak without a win – overall:	5	Jan. 30-Feb. 9 (0-4-1)	9	3x, MR: Oct.24-Nov. 11, 2014 (0-8-1)
Longest streak without a win – home:	3	Jan. 30-Feb. 6 (0-2-1)	8	2x, MR: Dec. 4-31, 2003 (0-6-1-1)
Longest streak without a win – road:	5	Dec. 16-29 (0-3-2)	14	Oct. 9-Dec. 23, 2003 (0-11-1-2)

Bold indicates team record set in 2017-18 Bold italics indicates tied team record in 2017-18

INDIVIDUAL		2017-18 SEASON		FRANCHISE RECORD
Most goals – game:	3	4x, MR: Pierre-Luc Dubois, Mar. 29 at Calgary	4	Geoff Sanderson, Mar. 29, 2003 at Calgary
Most assists – game:	5	Artemi Panarin, Dec. 8 at New Jersey	5	2x, MR: Artemi Panarin, Dec. 8, 2017 at New Jersey
Most points – game:	5	Artemi Panarin, Dec. 8 at New Jersey	5	5x, MR: Artemi Panarin, Dec. 8, 2017 at New Jersey
Most goals – period:	2	6x, MR: Thomas Vanek, 1st period	3	3x, MR: Jeff Carter, 1st period, Dec. 22, 2011 at Nashville
ost gouls pelioui	_	Mar. 27 at Edmonton	•	5.4,
Most assists – period:	3	3x, MR: Seth Jones & Artemi Panarin, 3rd perio	d. 3	12x, MR: Seth Jones & Artemi Panarin, 3rd period,
Periodi.	-	Mar. 31 at Vancouver	, .	Mar. 31, 2018 at Vancouver
Most points – period:	3	5x, MR: Seth Jones & Artemi Panarin, 3rd perio	d. 3	32x, MR: Seth Jones & Artemi Panarin, 3rd period,
, , , , , , , , , , , , , , , , , , ,	_	Mar. 31 at Vancouver	., -	Mar. 31, 2018 at Vancouver
Most power play goals – game:	2	Cam Atkinson, Apr. 3 vs. Detroit	3	Bryan Berard, Jan. 9, 2006 at Phoenix
Most shorthanded goals – game:	1	4x, MR: Brandon Dubinsky, Apr. 7 at Nashville	1	107x, MR: Brandon Dubinsky, Apr. 7, 2018 at Nashville
Most shots on goal – game:	10	Zach Werenski, Dec. 5 vs. New Jersey	10	10x, MR: Zach Werenski, Dec. 5, 2017 vs. New Jersey
Most shots on goal – period:	6	Thomas Vanek, 2nd period, Mar. 8 vs. Colorado	7	2x, MR: Cam Atkinson, 3rd period,
most shots on your period.	ŭ	momas variety zna penoa, man o vs. colorado	,	Nov. 8, 2014 vs. Tampa Bay
Highest Plus/Minus:	+6	Alexander Wennberg, Mar. 27 at Edmonton	+6	Alexander Wennberg, Mar. 27, 2018 at Edmonton
Lowest Plus/Minus:	-4	2x, MR: David Savard, Mar. 31 at Vancouver	-5	4x, MR: Brandon Dubinsky, Oct. 13, 2016 vs. Boston
Most penalty minutes – game:	15	Boone Jenner, Dec. 21 at Pittsburgh	31	Duvie Westcott, Apr. 13, 2006 vs. St. Louis
Most penalty minutes – game. Most penalty minutes – period:	15	Boone Jenner, 2nd period, Dec. 21 at Pittsburgh	31	Duvie Westcott, 2nd period, Apr. 13, 2006 vs. St. Louis
Most ice time – forward (regulation game):	24:30	Artemi Panarin, Oct. 19 vs. Tampa Bay	27:19	Ray Whitney, Oct. 14, 2002 vs. Phoenix
Most ice time – def. (regulation game):	27:31	Seth Jones, Feb. 6 vs. Washington	34:59	Jack Johnson, Feb. 2, 2013 vs. Detroit
Most ice time – dei. (regulation game): Most ice time – forward (overtime game):	25:30	Nick Foligno, Oct. 30 vs. Boston	27:43	David Vyborny, Dec. 8, 2005 vs. NY Islanders
Most ice time – forward (overtime game):	30:08	Seth Jones, Dec. 27 at Pittsburgh	33:18	Deron Quint, Nov. 21, 2001 vs. Detroit
Longest point scoring streak:	9	Cam Atkinson, Mar. 17-Apr. 5	13	Ryan Johansen, Dec. 18, 2014 - Jan. 17, 2015
Longest goal-scoring streak:	4	Boone Jenner, Mar. 12-19	7	Geoff Sanderson, Nov. 5-17, 2002 (8G)
Longest assist-scoring streak:	5	2x, MR: Artemi Panarin, Mar. 27-Apr. 5	8	R.J. Umberger, Nov. 10-26, 2010 (8A)
Most saves by a goalie – game:	42	Sergei Bobrovsky, Jan. 7 vs. Florida, 44 shots	52	Sergei Bobrovsky, Dec. 4, 2014 at Florida, 55 shots
Most saves by a goalie – game. Most saves by a goalie – period:	24	Sergei Bobrovsky, 3rd period, Mar. 12 vs. Montre.		Joonas Korpisalo, 1st period, Mar. 26, 2016 at Nashville
wiost saves by a goalie – period.	24	Serger Bobiovsky, Sia perioa, Mai. 12 vs. Moritie	ai 23	Journas Roi pisaio, Tst periou, Mai. 20, 2010 at Nasifville
MISCELLANEOUS				
Fastest goal to start – game:	0:16	Artemi Panarin, Mar. 6 vs. Vegas		0:10 2x, MR: Cam Atkinson, Mar. 28, 2013 at Edmontor
Fastest goal to start allowed – game:	0:34	Brendan Gallagher, Mar 12 vs. Montreal		0:08 2x, MR: Antti Laaksonen,
				Feb. 10, 2006 vs. Colorado
Fastest goal to start – period:	0:16	Artemi Panarin, 1st period, Mar. 6 vs. Vegas		0:10 2x, MR: Cam Atkinson, first period,
				Mar. 28, 2013 at Edmonton
Fastest goal to start allowed – period:	0:15	Shayne Gostisbehere, 2nd period,		0:08 2x, MR: Antti Laaksonen,
		Mar. 15 at Philadelphia		Feb. 10, 2006 vs. Colorado
Fastest two goals:	0:11	Oliver Bjorkstrand 9:41 (1st) & Boone Jenner 9:52	2 (1st),	0:08 2x, MR: Vinny Prospal 5:37 (2nd) & Mark
		Mar. 15 at Philadelphia		Letestu 5:45 (2nd), Feb. 11, 2013 vs. San Jose
Fastest two goals against:	0:12	Tyson Barrie 6:55 (1st) & Carl Soderberg 7:07 (1st),	0:05 Tomas Holmstrom 10:44 (2nd) & Pavel
		Mar. 8 vs. Colorado		Datsyuk 10:49 (2nd) – Nov. 24, 2007 vs. Detroit
Fastest three goals:	2:37	Pierre-Luc Dubois 16:02 (3rd), Zach Werenski 18:		0:51 Scott Hartnell 2:44 (3rd), Brandon Saad 3:01
		(3rd) & Cam Atkinson 18:39 (3rd), Mar. 31 at Vanc	ouver	(3rd) & Boone Jenner 3:35 (3rd),
				Dec. 22, 2016 vs. Pittsburgh
Fastest three goals against:	3:06	Torey Krug 15:44 (3rd), Patrice Bergeron 17:26 (3	rd)	1:16 Tomas Holmstrom 8:05 (3rd), Holmstrom
		011 5 5 14050(2 1) 5 40 15 1		
		& Jake DeBrusk 18:50 (3rd), Dec. 18 at Boston		8:45 (3rd) & Dan Cleary 9:21 (3rd), Apr. 7, 2010 at Detroit

Bold indicates individual record set in 2017-18 Bold italics indicates tied individual record in 2017-18 The Blue Jackets lost 224 man games due to injury in 2017-18, the seventh-fewest in a single season in club history... The man games missed totals for the club's previous seasons were – **2016-17:** 210; **2015-16:** 298; **2014-15:** 508; **2013-14:** 297; **2012-13:** 137; **2011-12:** 411; **2010-11:** 244; **2009-10:** 275; **2008-09:** 343; **2007-08:** 233; **2006-07:** 290; **2005-06:** 289; **2003-04:** 213; **2002-03:** 199; **2001-02:** 155 and **2000-01:** 176.

Player	Injury	Date of Injury/First Game Missed	First Game Back From Injury	Games Missed
Josh Anderson	Knee	Mar. 1 at Los Angeles	Apr. 5 vs. Pittsburgh	17
Cam Atkinson	Lower Body/Illness	Oct. 30 vs. Boston	Nov. 7 vs. Nashville	4
	Foot	Dec. 27 at Pittsburgh	Jan. 25 at Arizona	11
Sergei Bobrovsky	Illness	Mar. 6 vs. Vegas	Mar. 8 vs. Colorado (backup)	1
Matt Calvert	Upper Body	Nov. 6 at NY Rangers	Dec. 2 at Washingotn	12
	Illness	Mar. 12 vs. Montreal	Mar. 15 at Philadelphia	1
Gabriel Carlsson	Upper Body	Oct. 14 at Minnesota	Nov. 6 at NY Rangers (healthy extra)	10
Zac Dalpe	Upper Body	Nov. 7 vs. Nashville	Nov. 17 vs. NY Rangers (assigned prior)	4
Brandon Dubinsky	Orbital Fracture	Dec. 14 vs. NY Islanders	Jan. 30 vs. Minnesota	18
Nick Foligno	Lower Body	Feb. 20 at New Jersey	Mar. 1 at Los Angeles	4
	Lower Body	Mar. 27 at Edmonton	Apr. 12 at Washington (Game 1 of Playoffs)	6
Scott Harrington	Illness	Feb. 3 at NY Islanders	Feb. 6 vs. Washington (healthy extra)	1
Boone Jenner	Middle Body (INR)	Oct. 6 vs. NY Islanders	Oct. 21 vs. Los Angeles	7
Seth Jones	Upper Body	Mar. 17 vs. Ottawa	Mar. 22 vs. Florida	3
Dean Kukan	Upper Body	Feb. 20 at New Jersey	Mar. 17 vs. Ottawa (healthy extra)	12
Sonny Milano	Upper Body	Jan. 11 at Buffalo	Feb. 16 vs. Philadelphia (assigned prior)	13
Ryan Murray	Upper Body	Nov. 28 vs. Carolina	Feb. 18 vs. Pittsburgh (loaned prior)	34
	Upper Body	Mar. 12 vs. Montreal	Mar. 15 at Philadelphia (healthy extra)	1
Markus Nutivaara	Upper Body	Dec. 2 at Washington	Dec. 8 at New Jersey	2
	Upper Body	Feb. 18 vs. Pittsburgh	Mar. 12 vs. Montreal	11
	Upper Body	Apr. 3 vs. Detroit	Apr. 12 at Washington (Game 1 of Playoffs)	3
Jordan Schroeder	Upper Body	Oct. 6 vs. NY Islanders	Oct. 13 vs. NY Rangers (loaned prior)	3
Lukas Sedlak	Ankle	Oct. 25 vs. Buffalo	Nov. 22 vs. Calgary	13
	Upper Body	Mar. 24 vs. St. Louis		7
Sam Vigneault	Finger (INR)	Oct. 6 vs. NY Islanders	Oct. 21 vs. Los Angeles (assigned prior)	7
Alexander Wennberg	Body	Nov. 14 at Montreal	Nov. 28 vs. Carolina	6
	Back	Dec. 23 vs. Philadelphia	Jan. 11 at Buffalo	8
	Upper Body	Mar. 2 at Anaheim	Mar. 4 at San Jose	1
Zach Werenski	Upper Body	Dec. 20 vs. Toronto	Dec. 29 at Ottawa	4

TOTAL MAN GAMES MISSED: 224

2017-18 TRANSACTIONS


DATE	TRANSACTION	DATE	TRANSACTION
Oct. 3, 2017	Signed RW Josh Anderson to a three-year contract.	Nov. 7, 2017	Activated RW Cam Atkinson off Injured Reserve.
Oct. 3, 2017	Assigned C/LW Tyler Motte, RW Kole Sherwood and D John Ramage to Cleveland (AHL). Placed LW Boone Jenner and C Sam	Nov. 13, 2017	Placed C Zac Dalpe on Injured Reserve and recalled LW Jordan Schroeder from Cleveland (AHL).
	Vigneault on Injured/Non Roster and LW Jordan Schroeder on Injured Reserve.	Nov. 17, 2017 Nov. 17, 2017	Signed RW Cam Atkinson to seven-year contract extension. Activated C Zac Dalpe off Injured Reserve and assigned to
Oct. 5, 2017	Loaned RW Josh Anderson to Cleveland (AHL) for conditioning	N 47 2047	Cleveland (AHL) after clearing waivers.
0 . 0 001=	purposes and assigned D Markus Nutivaara to AHL club.	Nov. 17, 2017	Assigned D Gabriel Carlsson, G Joonas Korpisalo and LW Sonny
Oct. 8, 2017	Recalled RW Josh Anderson from conditioning assignment with Cleveland (AHL).		Milano to Cleveland (AHL) and recalled G Matiss Kivlenieks from AHL club.
Oct. 12, 2017	Activated LW Jordan Schroeder off Injured Reserve and loaned	Nov. 19, 2017	Assigned G Matiss Kivlenieks to Cleveland (AHL) and recalled D
	to Cleveland (AHL) for conditioning purposes. Assigned RW Kole		Gabriel Carlsson, G Joonas Korpisalo and LW Sonny Milano from
	Sherwood from Cleveland to Flint (OHL).		AHL club.
Oct. 15, 2017	Placed D Gabriel Carlsson on Injured Reserve. Recalled D Markus	Nov. 19, 2017	Assigned D Gabriel Carlsson to Cleveland (AHL).
	Nutivaara from Cleveland (AHL).	Nov. 21, 2017	Activated C Lukas Sedlak off Injured Reserve.
Oct. 20, 2017	Activated LW Boone Jenner and C Sam Vigneault off Injured/Non-	Nov. 24, 2017	Assigned LW Markus Hannikainen and G Joonas Korpisalo to
	Roster list. Assigned Vigneault and LW Markus Hannikainen to		Cleveland (AHL) and recalled G Matiss Kivlenieks from AHL club.
	Cleveland (AHL).	Nov. 26, 2017	Assigned G Matiss Kivlenieks to Cleveland (AHL) and recalled LW
Oct. 23, 2017	Recalled LW Jordan Schroeder from conditioning assignment		Markus Hannikainen and G Joonas Korpisalo from AHL club.
	from Cleveland (AHL).	Nov. 28, 2017	Added D Gabriel Carlsson to roster on emergency conditions from
Oct. 23, 2017	Placed C Lukas Sedlak on Injured Reserve and recalled LW Markus		Cleveland (AHL) and assigned LW Markus Hannikainen to AHL club.
	Hannikainen from Cleveland (AHL).	Nov. 29, 2017	Assigned D Gabriel Carlsson and LW Jordan Schroeder to
Oct. 24, 2017	Assigned LW Jordan Schroeder to Cleveland (AHL) after clearing		Cleveland (AHL).
	waivers.	Dec. 1, 2017	Recalled D Gabriel Carlsson and LW Markus Hannikainen from
Oct. 30, 2017	Recalled F Tyler Motte from Cleveland (AHL).		Cleveland (AHL).
Nov. 5, 2017	Signed RW Maxime Fortier to three-year entry-level contract.	Dec. 2, 2017	Activated LW Matt Calvert off Injured Reserve and placed D Ryan
Nov. 5, 2017	Activated D Gabriel Carlsson off Injured Reserve and placed RW		Murray on Injured Reserve (retroactive to Nov. 27).
	Cam Atkinson on Injured Reserve.	Dec. 3, 2017	Assigned LW Sonny Milano to Cleveland (AHL).
Nov. 6, 2017	Placed LW Matt Calvert on Injured Reserve.	Dec. 9, 2017	Recalled LW Sonny Milano from Cleveland (AHL).

DATE Dec. 9, 2017 Dec. 13, 2017 Dec. 17, 2017 Dec. 17, 2017 Dec. 17, 2017 Dec. 17, 2017 Dec. 19, 2017 Dec. 19, 2017 Dec. 19, 2017 Dec. 20, 2017 Dec. 20, 2017 Dec. 20, 2017 Dec. 22, 2017 Dec. 23, 2017 Dec. 23, 2017 Dec. 26, 2017 Dec. 26, 2017 Dec. 27, 2017 Dec. 29, 2017 Dec. 29, 2017 Dec. 20, 201	ordan G on Kukan
 Dec. 13, 2017 Dec. 13, 2017 Dec. 13, 2017 Dec. 17, 2017 Recalled LW Jordan Schroeder from Cleveland (AHL). Dec. 17, 2017 Recalled LW Sonny Milano and D Cameron Gaunce from Cleveland (AHL) and assigned LW Jordan Schroeder and D Gabriel Carlos to AHL club. Dec. 19, 2017 Dec. 20, 2017 Dec. 20, 2017 Dec. 22, 2017 Dec. 22, 2017 Dec. 23, 2017 Assigned LW Sonny Milano to Cleveland (AHL). Dec. 23, 2017 Assigned D Cameron Gaunce, LW Tyler Motte and LW Joschroeder to Cleveland (AHL). Dec. 26, 2017 Placed RW Cam Atkinson and C Alexander Wennber Injured Reserve. Recalled LW Tyler Motte and D Dean Motte from Cleveland (AHL). Dec. 29, 2017 Assigned D Gabriel Carlsson to Cleveland (AHL). Jan. 1, 2018 Added C Zac Dalpe to roster on emergency recall from Cleveland. Jan. 3, 2018 Assigned C Zac Dalpe and D Dean Kukan to Cleveland (AHL). Jan. 3, 2018 Recalled D Dean Kukan from Cleveland (AHL). 	ordan G on Kukan
Dec. 13, 2017 Placed C Brandon Dubinsky on Injured Reserve. Recalled LW Sonny Milano and D Cameron Gaunce from Clev (AHL) and assigned LW Jordan Schroeder and D Gabriel Cat to AHL club. Dec. 19, 2017 Assigned LW Tyler Motte to Cleveland (AHL). Dec. 20, 2017 Recalled D Gabriel Carlsson from Cleveland (AHL). Dec. 22, 2017 Assigned LW Sonny Milano to Cleveland (AHL). Dec. 23, 2017 Assigned D Cameron Gaunce, LW Tyler Motte and LW Jordan Schroeder to Cleveland (AHL). Dec. 26, 2017 Placed RW Cam Atkinson and C Alexander Wennber Injured Reserve. Recalled LW Tyler Motte and D Dean Motte from Cleveland (AHL). Dec. 29, 2017 Assigned D Gabriel Carlsson to Cleveland (AHL). Jan. 1, 2018 Assigned D Gabriel Carlsson to Cleveland (AHL). Added C Zac Dalpe to roster on emergency recall from Cleveland. Assigned C Zac Dalpe and D Dean Kukan to Cleveland (AHL). Recalled D Dean Kukan from Cleveland (AHL).	ordan G on Kukan
Dec. 17, 2017 Recalled LW Sonny Milano and D Cameron Gaunce from Clev (AHL) and assigned LW Jordan Schroeder and D Gabriel Cat to AHL club. Dec. 19, 2017 Assigned LW Tyler Motte to Cleveland (AHL). Dec. 20, 2017 Recalled D Gabriel Carlsson from Cleveland (AHL). Dec. 22, 2017 Assigned LW Sonny Milano to Cleveland (AHL). Dec. 23, 2017 Assigned D Cameron Gaunce, LW Tyler Motte and LW Joschroeder to Cleveland (AHL). Dec. 26, 2017 Placed RW Cam Atkinson and C Alexander Wennber Injured Reserve. Recalled LW Tyler Motte and D Dean Form Cleveland (AHL). Added LW Sonny Milano and LW Joschroeder to roster on emergency recall. Dec. 29, 2017 Assigned D Gabriel Carlsson to Cleveland (AHL). Jan. 1, 2018 Added C Zac Dalpe to roster on emergency recall from Cleveland. Assigned C Zac Dalpe and D Dean Kukan to Cleveland (AHL). Recalled D Dean Kukan from Cleveland (AHL).	ordan G on Kukan
Dec. 17, 2017 Recalled LW Sonny Milano and D Cameron Gaunce from Clev (AHL) and assigned LW Jordan Schroeder and D Gabriel Cat to AHL club. Dec. 19, 2017 Dec. 20, 2017 Dec. 22, 2017 Dec. 22, 2017 Dec. 23, 2017 Dec. 23, 2017 Dec. 26, 2017 Dec. 26, 2017 Dec. 27, 2017 Dec. 28, 2017 Dec. 29, 2017 Assigned LW Cam Atkinson and C Alexander Wennber Injured Reserve. Recalled LW Tyler Motte and D Dean H from Cleveland (AHL). Added LW Sonny Milano and LW Joschroeder to roster on emergency recall. Dec. 29, 2017 Assigned D Gabriel Carlsson to Cleveland (AHL). Jan. 1, 2018 Added C Zac Dalpe to roster on emergency recall from Cleveland. Assigned C Zac Dalpe and D Dean Kukan to Cleveland (AHL). Recalled D Dean Kukan from Cleveland (AHL).	ordan G on Kukan
(AHL) and assigned LW Jordan Schroeder and D Gabriel Cai to AHL club. Dec. 19, 2017 Assigned LW Tyler Motte to Cleveland (AHL). Dec. 20, 2017 Recalled D Gabriel Carlsson from Cleveland (AHL). Dec. 22, 2017 Assigned LW Sonny Milano to Cleveland (AHL). Dec. 23, 2017 Assigned D Cameron Gaunce, LW Tyler Motte and LW Joschroeder to Cleveland (AHL). Dec. 26, 2017 Placed RW Cam Atkinson and C Alexander Wennber Injured Reserve. Recalled LW Tyler Motte and D Dean Form Cleveland (AHL). Added LW Sonny Milano and LW Joschroeder to roster on emergency recall. Dec. 29, 2017 Assigned D Gabriel Carlsson to Cleveland (AHL). Jan. 1, 2018 Added C Zac Dalpe to roster on emergency recall from Cleveland. Assigned C Zac Dalpe and D Dean Kukan to Cleveland (AHL). Recalled D Dean Kukan from Cleveland (AHL).	ordan G on Kukan
to AHL club. Dec. 19, 2017 Dec. 20, 2017 Dec. 22, 2017 Dec. 23, 2017 Dec. 23, 2017 Dec. 26, 2017 Dec. 26, 2017 Dec. 26, 2017 Dec. 27, 2017 Dec. 28, 2017 Dec. 29, 2017 Assigned D Gabriel Carlsson to Cleveland (AHL). Dec. 29, 2017 Added C Zac Dalpe to roster on emergency recall from Clev (AHL). Assigned C Zac Dalpe and D Dean Kukan to Cleveland (AHL). Assigned C Dean Kukan from Cleveland (AHL).	ordan g on Kukan
Dec. 19, 2017 Dec. 20, 2017 Dec. 20, 2017 Dec. 22, 2017 Dec. 23, 2017 Dec. 23, 2017 Dec. 26, 2017 Dec. 26, 2017 Dec. 26, 2017 Dec. 27, 2017 Dec. 28, 2017 Dec. 29, 2017 Dec. 20, 2017 De	g on Kukan
Dec. 20, 2017 Dec. 22, 2017 Dec. 23, 2017 Dec. 23, 2017 Dec. 26, 2017 Dec. 27, 2017 Dec. 28, 2017 Dec. 29, 2017 Assigned D Gabriel Carlsson to Cleveland (AHL). Added C Zac Dalpe to roster on emergency recall from Clev (AHL). Dec. 29, 2018 Assigned C Zac Dalpe and D Dean Kukan to Cleveland (AHL). Recalled D Dean Kukan from Cleveland (AHL).	g on Kukan
Dec. 22, 2017 Dec. 23, 2017 Dec. 23, 2017 Assigned LW Sonny Milano to Cleveland (AHL). Schroeder to Cleveland (AHL). Placed RW Cam Atkinson and C Alexander Wennber Injured Reserve. Recalled LW Tyler Motte and D Dean & from Cleveland (AHL). Added LW Sonny Milano and LW Joschroeder to roster on emergency recall. Dec. 29, 2017 Jan. 1, 2018 Assigned C Zac Dalpe to roster on emergency recall from Cleveland (AHL). Assigned C Zac Dalpe and D Dean Kukan to Cleveland (AHL). Recalled D Dean Kukan from Cleveland (AHL).	g on Kukan
Dec. 23, 2017 Assigned D Cameron Gaunce, LW Tyler Motte and LW Jo Schroeder to Cleveland (AHL). Placed RW Cam Atkinson and C Alexander Wennber Injured Reserve. Recalled LW Tyler Motte and D Dean in from Cleveland (AHL). Added LW Sonny Milano and LW Jo Schroeder to roster on emergency recall. Dec. 29, 2017 Jan. 1, 2018 Assigned D Gabriel Carlsson to Cleveland (AHL). Added C Zac Dalpe to roster on emergency recall from Cleveland (AHL). Assigned C Zac Dalpe and D Dean Kukan to Cleveland (AHL). Recalled D Dean Kukan from Cleveland (AHL).	g on Kukan
Schroeder to Cleveland (AHL). Placed RW Cam Atkinson and C Alexander Wennber Injured Reserve. Recalled LW Tyler Motte and D Dean & From Cleveland (AHL). Added LW Sonny Milano and LW Jo Schroeder to roster on emergency recall. Dec. 29, 2017 Assigned D Gabriel Carlsson to Cleveland (AHL). Jan. 1, 2018 Added C Zac Dalpe to roster on emergency recall from Clev (AHL). Jan. 3, 2018 Assigned C Zac Dalpe and D Dean Kukan to Cleveland (AHL). Recalled D Dean Kukan from Cleveland (AHL).	g on Kukan
Dec. 26, 2017 Placed RW Cam Atkinson and C Alexander Wennber Injured Reserve. Recalled LW Tyler Motte and D Dean H from Cleveland (AHL). Added LW Sonny Milano and LW Jo Schroeder to roster on emergency recall. Dec. 29, 2017 Jan. 1, 2018 Assigned D Gabriel Carlsson to Cleveland (AHL). Added C Zac Dalpe to roster on emergency recall from Clev (AHL). Jan. 3, 2018 Assigned C Zac Dalpe and D Dean Kukan to Cleveland (AHL). Recalled D Dean Kukan from Cleveland (AHL).	Kukan
Injured Reserve. Recalled LW Tyler Motte and D Dean A from Cleveland (AHL). Added LW Sonny Milano and LW Jo Schroeder to roster on emergency recall. Dec. 29, 2017 Assigned D Gabriel Carlsson to Cleveland (AHL). Jan. 1, 2018 Added C Zac Dalpe to roster on emergency recall from Clev (AHL). Jan. 3, 2018 Assigned C Zac Dalpe and D Dean Kukan to Cleveland (AHL). Recalled D Dean Kukan from Cleveland (AHL).	Kukan
from Cleveland (AHL). Added LW Sonny Milano and LW Jo Schroeder to roster on emergency recall. Dec. 29, 2017 Assigned D Gabriel Carlsson to Cleveland (AHL). Jan. 1, 2018 Added C Zac Dalpe to roster on emergency recall from Clev (AHL). Jan. 3, 2018 Assigned C Zac Dalpe and D Dean Kukan to Cleveland (AHL). Recalled D Dean Kukan from Cleveland (AHL).	
Schroeder to roster on emergency recall. Dec. 29, 2017 Assigned D Gabriel Carlsson to Cleveland (AHL). Jan. 1, 2018 Added C Zac Dalpe to roster on emergency recall from Clev (AHL). Jan. 3, 2018 Assigned C Zac Dalpe and D Dean Kukan to Cleveland (AHL). Recalled D Dean Kukan from Cleveland (AHL).	ordan
Dec. 29, 2017 Jan. 1, 2018 Added C Zac Dalpe to roster on emergency recall from Clev (AHL). Jan. 3, 2018 Jan. 3, 2018 Assigned C Zac Dalpe and D Dean Kukan to Cleveland (AHL) Recalled D Dean Kukan from Cleveland (AHL).	
Jan. 1, 2018 Added C Zac Dalpe to roster on emergency recall from Clev (AHL). Jan. 3, 2018 Assigned C Zac Dalpe and D Dean Kukan to Cleveland (AHL). Recalled D Dean Kukan from Cleveland (AHL).	
(AHL). Jan. 3, 2018 Assigned C Zac Dalpe and D Dean Kukan to Cleveland (AHL) Jan. 3, 2018 Recalled D Dean Kukan from Cleveland (AHL).	
(AHL). Jan. 3, 2018 Assigned C Zac Dalpe and D Dean Kukan to Cleveland (AHL) Jan. 3, 2018 Recalled D Dean Kukan from Cleveland (AHL).	eland
lan. 3, 2018 Assigned C Zac Dalpe and D Dean Kukan to Cleveland (AHL lan. 3, 2018 Recalled D Dean Kukan from Cleveland (AHL).	
lan. 3, 2018 Recalled D Dean Kukan from Cleveland (AHL).)
	,.
ian. 4, 2018 — Recalled C Zac Daipe from Cleveland (Ant.).	
,	
Jan. 5, 2018 Assigned C Zac Dalpe and D Dean Kukan to Cleveland (AHL	
Jan. 5, 2018 Recalled G Joonas Korpisalo assigned to Cleveland (AHL) a	and G
Matiss Kivlenieks from AHL club.	
Jan. 7, 2018 Recalled C Zac Dalpe, G Joonas Korpisalo and D Dean Kukan	ı from
Cleveland (AHL) and assigned G Matiss Kivlenieks to AHL clu	ub.
Jan. 9, 2018 Assigned G Joonas Korpisalo to Cleveland (AHL) and recal	lled G
Matiss Kivlenieks from AHL club.	
Jan. 10, 2018 Activated C Alexander Wennberg off Injured Reserve.	
Jan. 11, 2018 Recalled G Joonas Korpisalo from Cleveland (AHL) and assign	ned G
Matiss Kivlenieks to AHL club.	iica G
Jan. 12, 2018 Assigned C Zac Dalpe and D Dean Kukan to Cleveland (AHL)
•	
	anu r
Tyler Motte to Cleveland (AHL).	
Jan. 16, 2018 Recalled G Joonas Korpisalo from Cleveland (AHL).	
Jan. 17, 2018 Claimed F Jussi Jokinen off waivers from Los Angeles.	
Jan. 17, 2018 Placed LW Sonny Milano on Injured Reserve (torn oblique	and (e
recalled F Tyler Motte from Cleveland (AHL).	
Jan. 18, 2018 Assigned LW Markus Hannikainen to Cleveland (AHL).	
Jan. 20, 2018 Recalled LW Markus Hannikainen and D Dean Kukan	from
Cleveland (AHL).	
Jan. 22, 2018 Traded D John Ramage to Arizona in exchange for f	uture
considerations.	
Jan. 22, 2018 Acquired G Jeff Zatkoff from Los Angeles in exchange for f	uture
considerations.	
Jan. 24, 2018 Signed F Nathan Gerbe to a one-year, two-way NHL/AHL co	ntract
for the rest of the 2017-18 campaign.	
Jan. 24, 2018 Assigned LW Tyler Motte to Cleveland (AHL).	
	and E
	ieu r
Nathan Gerbe to Cleveland (AHL).	
Jan. 26, 2018 Assigned LW Markus Hannikainen, G Joonas Korpisalo a	
Dean Kukan to Cleveland (AHL), recalled G Jeff Zatkoff fron	n AHL
club.	
Jan. 27, 2018 Loaned LW Jordan Schroeder to Cleveland (AHL) and recal	iled D
Andre Benoit from AHL club.	
Jan. 29, 2018 Recalled G Joonas Korpisalo, D Dean Kukan, LW M	larkus
Hannikainen and C Zac Dalpe from Cleveland (AHL) and ass	igned
D Andre Benoit and G Jeff Zatkoff to AHL club.	
Jan. 30, 2018 Activated C Brandon Dubinsky off Injured Reserve and assi	ianed
C Zac Dalpe to Cleveland (AHL).	.9
Feb. 2, 2018 Recalled LW Markus Hannikainen from Cleveland (AHL).	
Feb. 3, 2018 Recalled D Cameron Gaunce from Cleveland (AHL).	
Feb. 4, 2018 Assigned D Cameron Gaunce to Cleveland (AHL).	
Feb. 7, 2018 Assigned G Joonas Korpisalo to Cleveland (AHL) and recal	led G
Jeff Zatkoff from AHL club.	
Feb. 10, 2018 Recalled G Joonas Korpisalo from Cleveland (AHL) and assign	ned G
Jeff Zatkoff to AHL club.	
Feb. 13, 2018 Assigned D Andre Benoit from Cleveland (AHL) to Bridgeport ((AHL).
Feb. 16, 2018 Activated LW Sonny Milano off Injured Reserve and assign	
Cleveland (AHL).	
Feb. 17, 2018 Activated D Ryan Murray off Injured Reserve and Ioan	ed to
Cleveland (AHL) for conditioning purposes.	ca to
cicvetana (Artie) for conditioning purposes.	

Placed D Dean Kukan on Injured Reserve. Recalled C Zac Dalpe and D Ryan Murray (conditioning assignment) from Cleveland (AHL).

Feb. 18, 2018

	DATE	TRANSACTION
	Feb. 21, 2018	Placed F Nick Foligno on Injured Reserve retroactive to Feb. 18. Claimed D Taylor Chorney off waivers from Washington.
nd	Feb. 21, 2018	Placed D Markus Nutivaara on Injured Reserve retroactive to Feb. 16. Recalled F Nathan Gerbe from Cleveland (AHL).
son	Feb. 23, 2018	Assigned G Joonas Korpisalo and F Markus Hannikainen to Cleveland (AHL) and recalled G Jeff Zatkoff from AHL club.
	Feb. 24, 2018	Recalled G Joonas Korpisalo and F Markus Hannikainen from Cleveland (AHL) and assigned G Jeff Zatkoff to AHL club.
	Feb. 25, 2018	Assigned LW Markus Hannikainen to Cleveland (AHL).
dan	Feb. 25, 2018	Acquired C Mark Letestu from Nashville in exchange for a 2018
		fourth round draft pick.
on	Feb. 25, 2018	Assigned C Zac Dalpe to Cleveland (AHL).
kan dan	Feb. 26, 2018	Recalled LW Sonny Milano and LW Markus Hannikainen from Cleveland (AHL).
ıan	Feb. 26, 2018	
	Feb. 20, 2016	Acquired D Ian Cole from Ottawa in exchange for F Nick Moutrey and a 2020 third round draft pick.
nd	Feb. 26, 2018	Acquired C Ryan Kujawinski from Arizona in exchange for C
		Jordan Maletta and assigned to Cleveland (AHL).
	Feb. 26, 2018	Acquired LW Thomas Vanek from Vancouver in exchange for F Jussi Jokinen and C Tyler Motte.
	Feb. 26, 2018	Assigned F Nathan Gerbe to Cleveland (AHL).
	Feb. 28, 2018	Activated F Nick Foligno off Injured Reserve.
d G	Mar. 6, 2018	Added G Jeff Zatkoff to roster on emergency recall from Cleveland (AHL).
om	Mar. 8, 2018	Assigned G Jeff Zatkoff to Cleveland (AHL).
	Mar. 11, 2018	Activated D Markus Nutivaara off Injured Reserve.
d G	Mar. 14, 2018	Signed D Dean Kukan to two-year contract extension.
	Mar. 15, 2018	Signed F Nathan Gerbe to two-year, two-way NHL/AHL contract extension.
d G	Mar. 16, 2018	Activated D Dean Kukan off Injured Reserve.
	Mar. 16, 2018	Assigned C Kevin Stenlund from HV71 (SHL) to Cleveland (AHL).
	Mai: 26, 2010	Described Colors Described to the Color of Colors (1997)



Recalled C Alex Broadhurst from Cleveland (AHL).

Mar. 26, 2018



THE CANNON

Nationwide is proud to make some noise for the Columbus Blue Jackets.







CHAMPIONSHIP PARTNER

VS. THE NHL



ALL-TIME RECORD VS. OTHER CLUBS

	TOTAL							AT HOME							ON ROAD										
	GP	W	L	T	OL	GF*	GA*	PTS	G	P 1	W	L	T	OL	GF*	GA*	PTS	GP	W	L	Т	OL	GF*	GA*	PTS
ANAHEIM	57	29	24	1	3	153	158	62	2	B 1	16	11	0	1	77	70	33	29	13	13	1	2	76	88	29
ARIZONA	57	25	26	4	2	139	153	56	2	B 1	15	11	1	1	72	66	32	29	10	15	3	1	67	87	24
BOSTON	27	11	10	0	6	70	89	28	1	4	6	5	0	3	36	47	15	13	5	5	0	3	34	42	13
BUFFALO	29	17	11	1	0	84	75	35	1	3	8	4	1	0	41	32	17	16	9	7	0	0	43	43	18
CALGARY	57	32	19	0	6	149	136	70	2	9 '	18	7	0	4	80	60	40	28	14	12	0	2	69	76	30
CAROLINA	34	16	15	0	3	88	85	35	1	5	8	7	0	1	41	38	17	18	8	8	0	2	47	47	18
CHICAGO	83	33	40	2	8	225	274	76	4	2 '	19	17	1	5	133	143	44	41	14	23	1	3	92	131	32
COLORADO	57	18	33	1	5	118	189	42	2	8	9	15	1	3	56	91	22	29	9	18	0	2	62	98	20
DALLAS	57	24	27	0	6	133	156	54	2	9 .	12	13	0	4	70	81	28	28	12	14	0	2	63	75	26
DETROIT	89	34	42	1	12	201	266	81	4	5 2	20	18	1	7	103	131	48	43	14	24	0	5	98	135	33
EDMONTON	57	22	29	3	3	148	201	50	2	9 '	14	11	3	1	81	97	32	28	8	18	0	2	67	104	18
FLORIDA	27	18	7	0	2	78	59	38	1	4 '	11	2	0	1	39	24	23	13	7	5	0	1	39	35	15
LOS ANGELES	57	23	28	1	5	134	171	52	2	8 1	14	11	0	3	76	87	31	29	9	17	1	2	58	84	21
MINNESOTA	56	29	22	1	4	135	133	63	2	7 '	17	8	1	1	69	54	36	29	12	14	0	3	66	79	27
MONTREAL	26	13	10	1	2	67	56	29	1	1	6	4	0	1	37	24	13	15	7	6	1	1	30	32	16
NASHVILLE	84	25	48	1	10	182	256	61	4	1 '	17	19	0	5	93	113	39	43	8	29	1	5	89	143	22
NEW JERSEY	33	18	13	1	1	87	76	38	1	7 ′	10	7	0	0	51	43	20	16	8	6	1	1	36	33	18
NY ISLANDERS	35	20	9	1	5	116	96	46	1	9 .	13	2	1	3	71	43	30	16	7	7	0	2	45	53	16
NY RANGERS	33	15	14	1	3	101	96	34	1	3	9	9	0	0	52	44	18	15	6	5	1	3	49	52	16
OTTAWA	26	10	14	2	0	72	82	22	1	3	6	6	1	0	37	40	13	13	4	8	1	0	35	42	9
PHILADELPHIA	32	17	11	3	1	83	86	38	1	5	11	2	2	1	39	29	25	16	6	9	1	0	44	57	13
PITTSBURGH	35	12	16	0	7	96	113	31	1	3	8	6	0	4	55	55	20	17	4	10	0	3	41	58	11
ST. LOUIS	83	30	38	3	12	215	251	75	4	1 2	20	14	2	5	118	106	47	42	10	24	1	7	97	145	28
SAN JOSE	57	21	31	0	5	135	161	47	2	9 .	14	12	0	3	78	63	31	28	7	19	0	2	57	98	16
TAMPA BAY	28	10	14	1	3	59	72	24	1	4	6	7	1	0	29	35	13	14	4	7	0	3	30	37	11
TORONTO	25	13	11	1	0	73	74	27	1	1	5	6	0	0	35	38	10	14	8	5	1	0	38	36	17
VANCOUVER	57	19	28	2	8	138	196	48	2	9 .	10	14	2	3	65	96	25	28	9	14	0	5	73	100	23
VEGAS	2	1	1	0	0	7	7	2	1		1	0	0	0	4	1	2	1	0	1	0	0	3	6	0
WASHINGTON	36	12	17	1	6	98	115	31	1	9	8	8	0	3	60	60	19	17	4	9	1	3	38	55	12
WINNIPEG	24	13	11	0	0	67	60	26	1	2	6	6	0	0	30	29	12	12	7	5	0	0	37	31	14
TOTALS	1,360	580	619	33	128	3,451	3,942	1,321	68	0 3	37	262	18	63	1,828	1,840	755	680	243	357	15	65	1,623	2,102	566

LAST 10 GAMES VS. OTHER CLUBS


NOST TO LEAS	T RECENT											
		1	2	3	4	5	6	7	8	9	10	RECORE
NAHEIM	OVERALL	L	W	W	W	W	L	W	L	W	L	6-4-0
	HOME	W	W	W	W	L	W	L .	W	L	W	7-3-
	ROAD	L	W	L	L	W	W	L	W	L	L	4-6-
RIZONA	OVERALL	W	W	W	W	W	W	L	L	W	W	8-2-
	HOME	W	W	W	L	W	W	W	W	W	L	8-2-
	ROAD	W	W	W	L	W	L	L	L	W	L	5-5-
OSTON	OVERALL	W	L	W	W	L	L	W	0	0	W	5-3-
	HOME	W	W	L	0	W	0	L	L	0	W	4-3-
	ROAD	W	L	L	W	0	W	L	0	0	W	4-3-
UFFALO	OVERALL	L	W	W	W	L	W	W	L	L	W	6-4-
	HOME	W	W	W	L	W	L	L	W	L	W	6-4-
	ROAD	L	W	L	W	L	W	W	W	L	L	5-5-0
ALGARY	OVERALL	W	W	W	L	W	L	W	W	W	L	7-3-0
	HOME	W	Ĺ	Ĺ	W	Ë	W	0	0	W	W	5-3-2
	ROAD	W	W	W	W	W	W	W	W	L	0	8-1-
		1	2	3	4	5	6	7	8	9	10	RECORE
AROLINA	OVERALL	L	W	L	W	0	W	W	L	W	L	5-4-
	HOME	W	L	W	W	L	0	L	L	L	W	4-5-
	ROAD	L	W	0	L	W	L	W	0	W	L	4-4-2
HICAGO	OVERALL	W	L	L	W	W	L	W	W	L	L	5-5-
	HOME	W	W	W	W	L	0	L	L	L	L	4-5-
	ROAD	L	L	L	W	L	0	L	L	L	L	1-8-
OLORADO	OVERALL	W	L	W	0	W	W	L	W	0	L	5-3-
	HOME	W	0	W	L	0	W	L	0	W	L	4-3-
	ROAD	L	W	W	W	L	W	L	W	W	0	6-3-
ALLAS	OVERALL	W	W	W	W	W	L	W	1	W	W	8-2-
	HOME	W	W	W	ï	W	Ō	W	ī	ï	ï	5-4-
	ROAD	W	W	.,	W	W	W	W	ī	ī	W	7-3-

		1	2	3	4	5	6	7	8	9	10	RECORD
DETROIT	OVERALL	W	W	W	W	W	W	L	W	0	W	8-1-1
	HOME	W	W	W	L	W	L	W	W	W	W	8-2-0
	ROAD	W	W	W	0	W	W	L	W	W	L	7-2-1
EDMONTON	OVERALL	W	L	W	W	W	L	W	W	W	L	7-3-0
	HOME ROAD	L W	W W	W L	W W	W L	W L	L L	L L	W L	W L	7-3-0 3-7-0
FLORIDA			W									
FLORIDA	OVERALL HOME	W W	W	W W	W W	L O	O W	W W	L W	O W	L W	5-3-2 9-0-1
	ROAD	W	Ľ	Ö	Ë	Ĺ	W	W	W	W	W	6-3-1
LOS ANGELES	OVERALL	L	L	W	0	0	W	L	L	0	W	3-4-3
	HOME	L	W	0	L	W	L	W	L	L	0	3-5-2
	ROAD	L	0	W	L	0	L	L	L	W	L	2-6-2
MINNESOTA	OVERALL	0	W	W	W	L	L	W	W	W	W	7-2-1
	HOME ROAD	O W	W W	L L	W W	W W	L W	W L	L W	W L	L W	5-4-1 7-3-0
	NOAD	**	• • • • • • • • • • • • • • • • • • • •		**	**	V V		• • • • • • • • • • • • • • • • • • • •		VV	730
		1	2	3	4	5	6	7	8	9	10	RECORD
MONTREAL	OVERALL HOME	W W	L W	W W	O W	W	W	W O	W W	L W	L L	6-3-1
	ROAD	L VV	W	VV O	W	L L	L L	W	VV L	W	L	6-3-1 4-5-1
NASHVILLE	OVERALL	L	L	L	L	L	W	L	L	W	L	2-8-0
MASHVILLE	HOME	Ĺ	Ĺ	W	Ĺ	Ĺ	W	W	Ĺ	Ö	Ĺ	3-6-1
	ROAD	L	L	L	L	W	W	L	W	L	L	3-7-0
NEW JERSEY	OVERALL	W	W	W	L	W	W	W	L	L	W	7-3-0
	HOME	W	L	W	L	W	W	W	L	W	W	7-3-0
	ROAD	W	W	W	W	L	W	W	W	L	L	7-3-0
NY ISLANDERS	OVERALL HOME	W W	L W	W W	W W	W	W O	L L	W W	L L	O W	6-3-1 6-2-2
	ROAD	W	VV L	W	vv L	O L	L	W	L VV	Ĺ	W	4-6-0
NY RANGERS	OVERALL	W	W	L	W	W	L	W	L	W	L	6-4-0
NT NAMED IN	HOME	W	W	Ĺ	Ľ	W	Ĺ	Ľ	Ĺ	W	Ĺ	4-6-0
	ROAD	W	L	W	W	L	L	0	0	W	W	5-3-2
		1	2	3	4	5	6	7	8	9	10	RECORD
OTTAWA	OVERALL	w	Ĺ	W	Ĭ	W	Ĺ	W	L	Ĺ	W	5-5-0
	HOME	W	W	L	W	L	L	L	L	W	W	5-5-0
	ROAD	L	L	W	L	W	L	W	L	L	W	4-6-0
PHILADELPHIA	OVERALL	W	L	0	W	L	W	W	W	W	L	6-3-1
	HOME ROAD	O W	W L	W L	W W	W L	W W	W W	W L	W W	W W	9-0-1 6-4-0
PITTSBURGH	OVERALL	0	L	0	0	L	W	0	W	L VV	V V	2-4-4
PITTSBURGH	HOME	0	L I	W	W	L I	W	W	W	i	L I	2-4-4 5-4-1
	ROAD	Ö	Ö	Ľ	0	Ĺ	W	Ľ	W	Ĺ	Ĺ	2-5-3
SAN JOSE	OVERALL	W	L	L	L	L	W	W	W	0	L	4-5-1
	HOME	L	L	L	W	0	W	W	W	L	L	4-5-1
	ROAD	W	L	W	W	L	W	L	L	W	W	6-4-0
STLOUIS	OVERALL	L	L	W	0	L	W	W	W	L W	0	4-4-2 5-4-1
	HOME ROAD	L L	W O	W L	W W	O L	W L	L L	L W	W L	L L	5-4-1 2-7-1
		-		-			-		••		-	
TAMPA DAY	OVERALL	1	2	3	4	5	6	7	8	9	10	RECORD
TAMPA BAY	OVERALL HOME	L L	O L	L W	W L	W	W	L W	L W	L L	L W	3-6-1 4-6-0
	ROAD	0	L W	W	L	L L	L W	VV L	VV L	0	VV O	4-6-0 3-4-3
TORONTO	OVERALL	L	W	W	W	L	W	W	W	L	W	7-3-0
. 5.1.5.11.6	HOME	W	L	W	L	W	L	W	L	Ĺ	L	4-6-0
	ROAD	L	W	W	W	W	L	W	W	W	W	8-2-0
VANCOUVER	OVERALL	0	L	L	W	W	L	W	L	L	W	4-5-1
	HOME	L	L	L	L	W	0	W	W	L	L	3-6-1
	ROAD	0	W	W	W	L	0	L	L	0	0	3-3-4
VEGAS	OVERALL HOME	W W	L									1-1-0 1-0-0
	ROAD	VV L										0-1-0
WASHINGTON	OVERALL	W	L	L	L	L	0	L	W	W	L	3-6-1
	HOME	W	L	Ĺ	W	Ĺ	W	L	W	O	W	5-4-1
	ROAD	Ĺ	Ĺ	Ō	Ĺ	W	Ĺ	Ĺ	W	Ĺ	Ö	2-6-2
WINNIPEG	OVERALL	W	W	L	W	L	L	L	L	W	L	4-6-0
	HOME	W	L	Ļ	Ļ	L	W	W	W	W	L	5-5-0
	ROAD	W	W	L	L	W	W	W	W	L	L	6-4-0



ANAHEIM DUCKS

Honda Center / 2695 E. Katella Ave. / Anaheim, CA 92806 anaheimducks.com / p: 714.940.2900 / @AnaheimDucks



DIRECTORY

First Season: 1993-94 **Home Ice:** Honda Center

Capacity: 17,174 (opened in 1993)

Playoff Appearances: 15 (most recent, 2017-18)

Stanley Cup Titles: 1 (2007)

EVP and General Manager: Bob Murray

Head Coach: Randy Carlyle **Assistant Coaches:** Marty Wilford,

Mark Morrison, Rich Preston

Public Relations Contact: Alex Gilchrist

L OTL

TV Play-by-Play: John Ahlers TV Color Anaylst: Brian Hayward Radio Play-by-Play: Steve Carroll Radio Color Analyst: Dan Wood

2018-19 SCHEDULE

 DATE
 HOME/AWAY
 START (ET)

 Nov. 4, 2018
 at ANA
 9:00 PM

 Dec. 15, 2018
 at CBJ
 7:00 PM

2017-18 SEASON

Record: 44-25-13, 101 pts. **Home:** 26-10-5, 57 pts. **Away:** 18-15-8, 44 pts.

Playoffs: Lost 4-0 (SJS) in First Round

LEADERS

Points: Rickard Rakell, 69 **Goals:** Rickard Rackell, 34 **Assists:** Ryan Getzlaf, 50 +/-: Josh Manson, 34

Def. Points: Josh Manson, 37

GP MIN GA GAA SO

5 2.53

2 118

SV%

.924

Goaltending: John Gibson, 31-18-7, 2.43 GAA

2017-18 RESULTS (1-1-0)

GP MIN GA GAA SO

2 2.00

4.14

0 1 0 0

0 0

DATE Dec. 1, 2017 Mar. 2, 2018			J 4, AI IA 4, C			1	6,206 6,447			Joo	nas	•	DERS Ilo / John Gibson Sergei Bobrovsky				n An	AL derso inson	n						
GOALS BY PERIOD	19	ST	2ND		3RD		ОТ	то	TAL				SHOTS BY PERIOD		IST	2ND)	3RD		от	TOT	AL			
Columbus		2	1		3		-		6				Columbus		22	21		24		-		67			
Anaheim		2	3		1		-		6				Anaheim		17	19)	26		-		62			
POWER PLAY	G	OALS		A	TTEN	/IPTS			РСТ				PENALTY KILLING	K	ILLS		F	ATTE	/IPTS		PC	ст			
Columbus		1			11				9.1				Columbus		6			6			100	0.0			
Anaheim		0			6				0.0				Anaheim		10			11			90).9			
SKATERS																									
COLUMBUS	GP	G	Α	Р	+/-	PIM	PP	SH	GW	EN	S	%	ANAHEIM	GP	G	Α	Ρ	+/-	PIM	PP	SH	GW	EN	S %	
Artemi Panarin	2	1	2	3	0	0	1	0	0	0	7	14.3	Cam Fowler	2	2	1	3	2	0	0	0	0	0	6 33.3	
Josh Anderson	1	1	2	3	2	0	0	0	1	0	3	33.3	Rickard Rakell	1	1	1	2	2	0	0	0	0	0	6 16.7	
Brandon Dubinsky	2	1	1	2	1	0	0	0	0	0	4	25.0	Adam Henrique	2	0	2	2	1	0	0	0	0	0	3 0.0	
Zach Werenski	2	1	1	2	1	0	0	0	0	0	5	20.0	Andrew Cogliano	2	1	0	1	0	2	0	1	0	0	5 20.0	
Oliver Bjorkstrand	2	0	2	2	1	0	0	0	0	0	4	0.0	Josh Manson	2	1	0	1	0	4	0	0	1	0	4 25.0	
GOALTEND	NIC	G																							

COLUMBUS

Joonas Korpisalo 1 60

Sergei Bobrovsky 1 58

SV%

.926

.886

27

ANAHEIM

John Gibson

OLUMBUS VS. ANAHEIM ALL-TIME

SEASON	W-L-T-O	HOME	AWAY	GF-GA	SF-SA	PP	PK	PIM
2000-01	3-0-0-1	2-0-0-0	1-0-0-1	16-10	84-121	8-of-19	13-of-16	36-44
2001-02	3-1-0-0	2-0-0-0	1-1-0-0	10-8	115-123	3-of-12	18-of-19	58-44
2002-03	0-4-0-0	0-2-0-0	0-2-0-0	5-14	113-125	1-of-18	12-of-15	49-55
2003-04	2-1-1-0	2-0-0-0	0-1-1-0	8-7	118-152	2-of-20	19-of-20	44-42
2005-06	2-2-0	1-1-0	1-1-0	9-10	123-150	5-of-37	19-of-22	70-110
2006-07	2-2-0	0-2-0	2-0-0	13-16	130-130	1-of-22	15-of-21	87-78
2007-08	1-1-2	1-0-1	0-1-1	9-7	119-124	6-of-31	20-of-24	99-104
2008-09	1-3-0	0-2-0	1-1-0	9-13	121-98	3-of-24	13-of-15	83-103
2009-10	3-1-0	1-1-0	2-0-0	14-11	131-133	4-of-16	13-of-16	65-79
2010-11	2-2-0	1-1-0	1-1-0	9-13	115-133	3-of-14	10-of-16	61-68
2011-12	2-2-0	1-1-0	1-1-0	13-15	87-117	5-of-15	11-of-17	101-90
2012-13	2-1-0	1-0-0	1-1-0	7-6	73-87	0-of-7	5-of-8	20-18
2013-14	1-1-0	0-1-0	1-0-0	7-6	54-68	2-of-6	6-of-7	25-12
2014-15	1-1-0	1-0-0	0-1-0	6-7	44-74	2-of-7	6-of-9	35-31
2015-16	1-1-0	1-0-0	0-1-0	5-7	70-61	1-of-6	4-of-5	19-21
2016-17	2-0-0	1-0-0	1-0-0	7-2	55-67	1-of-8	7-of-7	21-23
2017-18	1-1-0	1-0-0	0-1-0	6-6	67-62	1-of-11	6-of-6	18-30
TOTAL	29-24-1-3	16-11-0-1	13-13-1-2	153-158	1,619-1,825	48-of-273	197-of-243	891-952

Current Streak: Last 10 Games: **Last Win: Last Regulation Loss: Most Lopsided Win: Most Lopsided Loss:** Last Tie: **Last OT Game:** OT Record (W-L-T): **Most Goals Scored: Most Goals Allowed:**

Most Goals, Both Teams: Longest Win Streak: Longest Pts. Streak: **Longest Pointless Streak: Longest Winless Streak:**

OVERALL 0-1-0 since 3/2/18 6-4-0 12/1/17, 4-2 at CBJ 3/2/18, 2-4 at ANA 4, 2x (10/28/16 most recent, 4-0 at ANA) 4, 10/5/07 (4-0) 6, 1/7/11 (0-6 at ANA) 1/11/04, 2-2 at ANA 11/9/16, 3-2 OTW at CBJ 8-3-1

6, 10/24/09 at ANA (6-4 W) 7, 1/8/12 at ANA (4-7 L) 11, 1/8/12 at ANA (4-7 L) 5, 1/27/01 - 12/31/01 7, 12/6/00 – 12/31/01 (6-0-0-1) 5, 1/30/02 - 3/24/03 5, 2x, 11/1/07 - 12/7/08 (0-3-0-2) AT CBJ 4-0-0 since 3/24/15 7-3-0

12/1/17, 4-2 10/27/13.3-4

3, 2x (2/21/09 most recent, 2-5) None

11/9/16, 3-2 OTW 4-1-0

5, 2x (3/24/15 most recent, 5-3 W) 5, 3x (2/12/12 most recent, 3-5 L) 8, 2x (3/24/15 most recent, 5-3 W) 4, 2x, 3/24/15 - current, most recent

4, 2x, 3/24/15 - current, most recent (4-0-0-0) 3, 3/19/06 - 4/7/07

3, 2x, 12/10/07 - 2/21/09 most recent (0-2-0-1)

AT ANA

0-1-0 since 3/2/18 4-6-0 10/28/16, 4-0 3/2/18, 2-4 4, 10/28/16 [4-0] 6, 1/7/11 (0-6) 1/11/04, 2-2 4/17/13, 3-2 OTW 4-2-1

6, 10/24/09 (6-4 W) 7, 1/8/12 (4-7 L) 11, 1/8/12 (4-7 L) 4, 12/31/08 - 11/19/10

4, 2x, 12/31/08 - 11/19/10, most recent (4-0-0-0)

3, 1/30/02 - 3/24/03

6, 1/30/02 - 10/14/05 (0-5-1-0)

at ANA 4, CBJ 2

ALL-TIME RESULTS

2000-01	(3-0-0-1)	2001-02	(3-1-0-0)	2002-03	(0-4-0-0)	2003-04	4 (2-1-1-0)	2005-0	6 (2-2-0)	2006-	07 (2-2-0)
12/6	at CBJ 5, ANA 2	11/16	at CBJ 3, ANA 2	11/14	ANA 3, at CBJ 2	12/2	at CBJ 2, ANA 1	10/14	at ANA 4, CBJ 3	1/5	CBJ 4, at ANA 3
12/13 at	t ANA 5, CBJ 4 OT	12/14	CBJ 3, at ANA 2	1/15	ANA 4, at CBJ 3	1/11	CBJ 2, at ANA 2 OT	12/28	at CBJ 1, ANA 0	3/14	CBJ 5, at ANA 4 SO
1/27	at CBJ 2, ANA 1	12/31	at CBJ 3, ANA 1	2/19	at ANA 2, CBJ 0	2/18	at ANA 3, CBJ 1	3/5	CBJ 3, at ANA 2 SO	3/29	ANA 5, at CBJ 2
2/25	CBJ 5, at ANA 2	1/30	at ANA 3, CBJ 1	3/24	at ANA 5, CBJ 0	3/26	at CBJ 3, ANA 1	3/19	ANA 4, at CBJ 3	4/7	ANA 4, at CBJ 3
2007-08	(1-1-2)	2008-09	(1-3-0)	2009-10	(3-1-0)	2010-11	(2-2-0)	2011-12	2 (2-2-0)	2012-1	13 (2-1-0)
10/5	at CBJ 4, ANA 0	10/27	ANA 3, at CBJ 2	10/24	CBJ 6, at ANA 4	10/20	at CBJ 3, ANA 1	10/30	at CBJ 3, ANA 1	2/18	at ANA 3, CBJ 2
11/1 at	t ANA 2, CBJ 1 SO	12/7	at ANA 5, CBJ 3	11/13 at	CBJ 3, ANA 2 SO	11/19	CBJ 4, at ANA 3	1/8	at ANA 7, CBJ 4	3/31	at CBJ 2, ANA 1 OT
12/10 A	NA 4, at CBJ 3 OT	12/31	CBJ 2, at ANA 0	12/12	ANA 3, at CBJ 1	1/7	at ANA 6, CBJ 0	2/3	CBJ 3, at ANA 2 OT	4/17	CBJ 3, at ANA 2 OT
1/2	at ANA 2, CBJ 1	2/21	ANA 5, at CBJ 2	3/9	CBJ 5, at ANA 2	1/25	ANA 3, at CBJ 2	2/12	ANA 5, at CBJ 3		
2013-14	(1-1-0)	2014-15	(1-1-0)	2015-16	(1-1-0)	2016-17	(2-0-0)	2017-18	3 (1-1-0)		
10/27	ANA 4, at CBJ 3	10/24	at ANA 4, CBJ 1	11/6	at ANA 4, CBJ 2	10/28	CBJ 4, at ANA 0	12/1	at CBJ 4, ANA 2		

11/9

at CBJ 3, ANA 2 OT

3/2

SHUTOUTS

2/3

CBJ 4 12/28/05, Denis 40 saves (1-0 at CBJ); 10/5/07, Leclaire 28 saves (4-0 at CBJ); 12/31/08, Mason 27 saves (2-0 at ANA);

at CBJ 4, ANA 3 SO

10/28/16, Bobrovsky 35 saves [4-0 at ANA] 2/19/03, Giguere 26 saves (0-2 at ANA); 3/24/03, Giguere 29 saves (0-5 at ANA); 1/7/11, Hiller 27 saves (0-6 at ANA)

2/11

HAT TRICKS

ANA

CBJ 3/24/15, Hartnell against Gibson (2) and 1 EN (5-3 W at CBJ)

at CBJ 5, ANA 3

ANA 2 1/8/12, Perry against Sanford (3) (4-7 L at ANA); 2/12/12, Perry against Mason (3) (3-5 L at CBJ)

PENALTY SHOTS

CBJ 0

3

CBJ 4, at ANA 2

3/24

ANA 3 3/5/06, S. Niedermayer unsuccessful against Leclaire (3-2 SOW at ANA); 1/5/07, Selanne unsuccessful against Norrena (4-3 W at ANA); 12/10/07, Pahlsson goal against Leclaire (3-4 OTL at CBJ)



ARIZONA COYOTES

Gila River Arena / 9400 W. Maryland Ave. / Glendale, AZ 85305 arizonacoyotes.com/p: 623.772.3200/@ArizonaCoyotes



DIRECTORY

First Season: 1979-80

(Relocated from Winnipeg in 1996, Changed name from 'Phoenix' to 'Arizona' in 2014)

Home Ice: Gila River Arena

Capacity: 17,125 (opened in 2003)

Playoff Appearances: 19 (most recent, 2011-12)

Stanley Cup Titles: None

President/General Manager: John Chayka

Head Coach: Rick Tocchet

Assistant Coaches: Scott Allen, John MacLean **Public Relations Contact:** Richard Nairn

TV Play-by-Play: Matt McConnell TV Color Analyst: Tyson Nash Radio Play-by-Play: Bob Heethuis Radio Color Analyst: Paul Bissonnette

2018-19 SCHEDULE

HOME/AWAY START (ET) DATE Oct. 23, 2018 at CBJ 7:00 PM 9:00 PM Feb. 7, 2019 at ARI

2017-18 SEASON

Record: 29-41-12, 70 pts. Home: 16-21-4, 36 pts. Away: 13-20-8, 34 pts. **Playoffs:** Did not qualify

LEADERS

Points: Clayton Keller, 65 Goals: Clayton Keller, 23

Assists: Clayton Keller and Derek Stepan, 42

+/-: Richard Panik, 4

Def. Points: Oliver Ekman-Larsson, 42

Goaltending: Antti Raanta, 21-17-6, 2.24 GAA

2017-18 RESULTS (2-0-0)

GOALTENDING

Sergei Bobrovsky 2 120

GP MIN

GA GAA

0.50

COLUMBUS

DATE Dec. 9, 2017 Jan. 25, 2018		at CB. CBJ 2	J 1, A			1	TTN 7,785 2,281			Ser	gei l		DERS ky / Antti Raanta ky / Antti Raanta			Jos		AL derso kinsor							
GOALS BY PERIOD	15	т	2ND)	3RD		от	TO	TAL				SHOTS BY PERIOD		1ST	2N	D	3RD)	от	TOT	AL			
Columbus		1	()	2		-		3				Columbus		18	2	27	16	5	-		61			
Arizona		0	()	1		-		1				Arizona		21	2	26	27	7	-		74			
POWER PLAY	GC	ALS			ATTEN	лРТS			СТ				PENALTY KILLING	K	ILLS			ATTE	MPTS		P	СТ			
Columbus		1			3			3	33.3				Columbus		4			5			80	0.0			
Arizona		1			5			2	20.0				Arizona		2			3			66	5.7			
SKATERS																									
COLUMBUS	GP	G	Α	Р	+/-	PIM	PP	SH	GW	EN	S	%	ARIZONA	GP	G	Α	Р	+/-	PIM	PP	SH	GW	EN	S	%
Alexander Wennberg	2	1	1	2	1	0	1	0	0	0	1	100.0	Brendan Perlini	2	1	0	1	-1	2	1	0	0	0	8	12.5
Josh Anderson	2	1	0	1	1	2	0	0	1	0	11	9.1	Christian Dvorak	2	0	1	1	-1	0	0	0	0	0	4	0.0
Cam Atkinson	1	1	0	1	1	0	0	0	1	0	4	25.0	Derek Stepan	2	0	1	1	-1	0	0	0	0	0	7	0.0
Pierre-Luc Dubois	2	0	1	1	1	0	0	0	0	0	5	0.0	Jakob Chychrun	2	0	0	0	-2	0	0	0	0	0	7	0.0
	-	-	-		-	0	0	0	0	0	-	0.0	Kevin Connauton	2	0	0	0	0	0	0	0	0	0	2	0.0

SV%

.986

ARIZONA

Antti Raanta

GP MIN

117

GA GAA

1.53

SV%

.951

COLUMBUS VS. ARIZONA ALL-TIME

SEASON	W-L-T-O	HOME	AWAY	GF-GA	SF-SA	PP	PK	PIM
2000-01	2-1-1-0	2-0-0-0	0-1-1-0	10-7	132-125	3-of-25	11-of-13	48-80
2001-02	1-3-0-0	1-1-0-0	0-2-0-0	7-9	108-101	2-of-21	8-of-8	42-66
2002-03	1-2-1-0	1-1-0-0	0-1-1-0	9-12	95-135	3-of-26	22-of-27	94-112
2003-04	0-2-2-0	0-1-1-0	0-1-1-0	8-10	112-120	1-of-19	15-of-18	67-68
2005-06	2-2-0	1-1-0	1-1-0	13-16	102-136	5-of-21	23-of-28	64-48
2006-07	2-1-1	1-1-0	1-0-1	13-11	109-115	4-of-27	26-of-30	82-106
2007-08	3-1-0	1-1-0	2-0-0	11-8	122-122	2-of-11	19-of-23	62-46
2008-09	0-4-0	0-2-0	0-2-0	5-13	135-109	2-of-18	18-of-21	68-72
2009-10	1-2-1	0-1-1	1-1-0	6-10	117-109	2-of-16	18-of-22	95-61
2010-11	1-3-0	1-1-0	0-2-0	10-14	130-112	5-of-18	16-of-17	52-54
2011-12	3-1-0	2-0-0	1-1-0	12-9	144-129	0-of-15	10-of-11	34-42
2012-13	1-2-0	1-0-0	0-2-0	4-10	69-116	0-of-8	12-of-14	40-28
2013-14	2-0-0	1-0-0	1-0-0	6-3	61-66	2-of-5	7-of-7	24-20
2014-15	0-2-0	0-1-0	0-1-0	4-10	57-63	2-of-6	2-of-7	34-22
2015-16	2-0-0	1-0-0	1-0-0	12-7	42-61	2-of-5	7-of-8	41-45
2016-17	2-0-0	1-0-0	1-0-0	6-3	94-52	2-of-11	4-of-6	20-32
2017-18	2-0-0	1-0-0	1-0-0	3-1	61-74	1-of-3	4-of-5	12-8
TOTAL	25-26-4-2	15-11-1-1	10-15-3-1	139-153	1,690-1,745	38-of-255	222-of-265	879-910

Current Streak: Last 10 Games:

Last Win: Last Regulation Loss:

Most Lopsided Win: Most Lopsided Loss:

Last Tie: Last OT Game: OT Record (W-L-T):

Most Goals Scored: Most Goals Allowed: Most Goals, Both Teams: Longest Win Streak: Longest Pts. Streak:

Longest Pts. Streak: Longest Pointless Streak: Longest Winless Streak: **OVERALL** 6-0-0 since 11/14/15

8-2-0

1/25/18, 2-1 at ARI 2/3/15, 1-4 at CBJ 4, 10/9/06 (5-1 at CBJ)

4, 2x (1/23/13 most recent, 1-5 at PHX)

2/2/04, 3-3 at PHX 12/3/16, 3-2 SOW at ARI

3-2-4

7, 12/17/15 (7-5 at ARI) 6, 1/3/15 (3-6 L at ARI) 12, (12/17/15, 7-5 at ARI) 6, 11/14/15 - current

6, 11/14/15 - current (6-0-0-0) 4, 2x, 10/11/08 - 12/20/08, most recent

6, 2/18/03 - 11/20/05 (0-4-2-0)

AT CBJ

3-0-0 since 11/14/15 8-2-0

12/9/17, 1-0 2/3/15, 1-4 4, 10/9/06 (5-1)

3, 5x (2/3/15 most recent, 1-4)

11/16/03, 2-2 4/8/14, 4-3 OTW

2-1-1 5, 5x (11/14/15, most recent, 5-2) 5, 2x (11/12/08, most recent, 2-5)

9, 3/9/06 (5-4 W) 5, 2/25/11 - 4/8/14 5, 2/25/11 - 4/8/14 (5-0-0-0)

4, 1/29/08 - 10/28/09 6, 1/29/08 - 1/11/11 (0-5-0-1) AT ARI

3-0-0 since 12/17/15

5-5-0 1/25/18, 2-1 1/3/15, 3-6

3, 2x (3/3/12 most recent, 5-2) 4, 2x (1/23/13 most recent, 1-5)

2/2/04, 3-3 12/3/16, 3-2 SOW

1-1-3

7, 12/17/15 (7-5 W) 6, 1/3/15 (3-6 L) 12, 12/17/15 (7-5 W)

3, 2x, 12/17/15 - current, most recent

5, 1/8/06 - 2/7/08 (4-0-0-1) 3, 3x, 4/3/12 - 2/16/13, most recent

9, 12/10/00 - 11/20/05 (0-6-3-0)

ALL-TIME RESULTS

2000-01	(2-1-1-0)	2001-02	(1-3-0-0)	2002-03	3 (1-2-1-0)	2003-	04 (0-2-2-0)	2005-06	(2-2-0)	2006-0	7 (2-1-1)
11/11	at CBJ 2, PHX 1	11/27	at CBJ 3, PHX 0	10/14	PHX 4, at CBJ 2	11/16	at CBJ 2, PHX 2 OT	11/20	at PHX 5, CBJ 1	10/9	at CBJ 5, PHX 1
12/10 CI	BJ 1, at PHX 1 OT	12/17	at PHX 4, CBJ 1	12/9 (CBJ 3, at PHX 3 OT	12/23	PHX 2, at CBJ 1	1/8	CBJ 5, at PHX 2	12/14	at PHX 5, CBJ 4 SO
2/21	at PHX 3, CBJ 2	1/26	PHX 3, at CBJ 2	1/4	at CBJ 2, PHX 0	2/2	CBJ 3, at PHX 3 OT	3/9	at CBJ 5, PHX 4	2/6	PHX 3, at CBJ 0
2/28	at CBJ 5, PHX 2	3/3	at PHX 2, CBJ 1	2/18	at PHX 5, CBJ 2	2/20	at PHX 3, CBJ 2	3/21	PHX 5, at CBJ 2	3/3	CBJ 4, at PHX 3
2007-08	(3-1-0)	2008-09	(0-4-0)	2009-10) (1-2-1)	2010-1	1 (1-3-0)	2011-12	(3-1-0)	2012-13	3 (1-2-0)
10/10	at CBJ 3, PHX 0	10/11	at PHX 3, CBJ 1	10/10	CBJ 2, at PHX 0	1/4	at PHX 4, CBJ 2	1/13	at CBJ 4, PHX 3	1/23	at PHX 5, CBJ 1
1/17	CBJ 4, at PHX 3	11/12	PHX 5, at CBJ 2	10/28	PHX 4, at CBJ 1	1/11	PHX 4, at CBJ 3	3/3	CBJ 5, at PHX 2	2/16	at PHX 5, CBJ 3
1/29	PHX 4, at CBJ 2	11/26	PHX 3, at CBJ 2	12/17 F	PHX 2, at CBJ 1 SO	2/25	at CBJ 5, PHX 3	3/6	at CBJ 3, PHX 2	3/16	at CBJ 1, PHX 0 SO
2/7	CBJ 2, at PHX 1	12/20	at PHX 2, CBJ 0	12/21	at PHX 5, CBJ 2	3/24	at PHX 3, CBJ 0	4/3	at PHX 2, CBJ 0		
2013-14	(2-0-0)	2014-15	(0-2-0)	2015-16	(2-0-0)	2016-1	7 (2-0-0)	2017-18	(2-0-0)		
1/2	CBJ 2, at PHX 0	1/3	at ARI 6, CBJ 3	11/14	at CBJ 5, ARI 2	12/3	CBJ 3, at ARI 2 SO	12/9	at CBJ 1, ARI 0		
4/8 at	CBJ 4, PHX 3 OT	2/3	ARI 4, at CBJ 1	12/17	CBJ 7, at ARI 5	12/5	at CBJ 4, ARI 1	1/25	CBJ 2, at ARI 1		

SHUTOUTS

CBJ 7 11/27/01, Tugnutt 26 saves (3-0 at CBJ); 1/4/03, Denis 23 saves (2-0 at CBJ); 10/10/07, Leclaire 32 saves (3-0 at CBJ); 10/10/09, Garon 36 saves (2-0 at PHX);

3/16/13, Bobrovsky 39 saves (1-0 SO at CBJ); 1/2/14, McElhinney 34 saves (2-0 at PHX); 12/9/17, Bobrovsky 35 saves (1-0 at CBJ)

ARI 5 2/6/07, Joseph 28 saves (0-3 at CBJ); 12/20/08, Bryzgalov 33 saves (0-2 at PHX);

3/24/11, Bryzgalov 28 saves (0-3 at PHX); 4/3/12, Smith 54 saves (0-3 at PHX); 3/16/13, Smith 23 saves (0-1 SO at CBJ)

HAT TRICKS

CBJ 2 1/8/06, Berard against Joseph (3) (5-2 W at PHX); 2/25/11, Calvert against Bryzgalov (3) (5-3 W at CBJ)

ARI 1 1/23/13, Sullivan against Mason (1-5 L at PHX)

PENALTY SHOTS

CBJ 2 2/2/04, Vyborny goal against Boucher (3-3 T at PHX); 2/25/11, Umberger unsuccessful against Bryzgalov (5-3 W at CBJ)

ARI 1 2/28/01, Roenick unsuccessful against Denis (5-2 W at CBJ)



BOSTON BRUINS

TD Garden / 100 Legends Way / Boston, MA 02114 bostonbruins.com / p: 617.624.1900 / @NHLBruins



BRAD MARCHAND

DATE

DIRECTORY

First Season: 1924-25 Home Ice: TD Garden

Capacity: 17,565 (opened in 1995)

Playoff Appearances: 71 (most recent, 2017-18)

Stanley Cup Titles: 6 (most recent, 2011)

President: Cam Neely

General Manager: Don Sweeney **Head Coach:** Bruce Cassidy

Assistant Coaches:

Jay Pandolfo, Joe Sacco, Kevin Dean **Public Relations Contact:** Matthew Chmura

TV Play-by-Play: Jack Edwards TV Color Analyst: Andy Brickley Radio Play-by-Play: Judd Sirott Radio Color Analyst: Bob Beers

ATTN

OTL

38

0 0

2018-19 SCHEDULE

DATEHOME/AWAYSTART (ET)Mar. 12, 2019at CBJ7:00 PMMar. 16, 2019at BOS7:00 PMApr. 2, 2019at CBJ7:00 PM

2017-18 SEASON

Record: 50-20-12, 112 pts. **Home:** 28-8-5, 61 pts. **Away:** 22-12-7, 51 pts.

Playoffs: Lost 4-1 (TBL) in East Semifinals

LEADERS

Points: Brad Marchand, 85 Goals: David Pastrnak, 35 Assists: Brad Marchand, 51 +/-: Brad Marchand, 25 Def. Points: Torey Krug, 59

GW GOAL

GAA

10

SV%

.867

Goaltending: Tuukka Rask, 34-14-5, 2.36 GAA

2017-18 RESULTS (2-1-0)

GP MIN

63

125

GAA

3.83

4.80

4

10

0

0

RESULT

Oct. 30, 2017 Dec. 18, 2017 Mar. 19, 2018	at	BOS 7	, CBJ	3 (SO) 2 4 (OT)	1	13,396 17,565 17,565			Tuu	kka F	Rask / S	sky / Tuukka Rask Sergei Bobrovsky Ilo / Tuukka Rask			Cha	arlie I	Panar McAv kinsor	оу						
GOALS BY PERIOD Columbus Boston	1ST 3 1	21	N D 2 6	3RE	1	OT 1 0	TO [*]	TAL 10 14				SHOTS BY PERIOD Columbus Boston		1ST 23 36	2NI 2 3	7	3RD 20 36)	OT 5 4		AL 75 13			
POWER PLAY Columbus Boston	GOA 1 5	LS		ATTE 1 1:	2			8.3 41.7				PENALTY KILLING Columbus Boston	K	7 11		A	ATTE! 12 12			P (58 91				
SKATERS COLUMBUS Markus Nutivaara Boone Jenner Josh Anderson Alexander Wennberg Thomas Vanek	GP G 3 0 3 2 2 1 3 0 1 1 1) 4 ! 1 2		-2	PIM 2 2 7 0 0	PP 0 0 0 0 0 0 0 0	SH 0 0 0 0 0	GW 0 0 0 0 0	EN 0 0 0 0 0 0 0	5	% 0.0 22.2 20.0 0.0 50.0	BOSTON Danton Heinen Brad Marchand David Pastrnak Patrice Bergeron Torey Krug	GP 3 3 2 3	G 1 3 0 2 2	A 5 2 5 2 1	P 6 5 4 3	+/- 1 2 2 2 2	PIM 2 4 0 0 2	PP 0 1 0 1 0	SH 0 0 0 0	GW 0 0 0 0 0	EN 0 0 0 0 0 0	2 11 7 9	% 50.0 27.3 0.0 22.2 20.0
GOALTEND	ING																							

W/L GOALTENDERS

COLUMBUS

Joonas Korpisalo 1

Sergei Bobrovsky 2

SV%

.895

.867

BOSTON

Tuukka Rask

GP MIN

3 188

COLUMBUS VS. BOSTON ALL-TIME

SEASON	W-L-T-O	HOME	AWAY	GF-GA	SF-SA	PP	PK	PIM
2000-01	1-0-0-0	1-0-0-0	0-0-0-0	3-2	34-28	0-of-2	3-of-4	33-9
2001-02	1-1-0-0	0-1-0-0	1-0-0-0	5-9	48-62	0-of-7	7-of-8	19-19
2002-03	0-1-0-0	0-0-0-0	0-1-0-0	2-7	24-45	1-of-4	3-of-6	19-15
2003-04	0-1-0-0	0-1-0-0	0-0-0-0	0-4	24-27	0-of-3	1-of-2	14-26
2005-06	DID NOT PLAY							
2006-07	1-0-0	1-0-0	0-0-0	5-4	42-26	1-of-6	5-of-6	12-12
2007-08	0-1-0	0-0-0	0-1-0	0-2	32-18	0-of-5	2-of-3	11-13
2008-09	1-0-0	1-0-0	0-0-0	2-0	34-35	1-of-3	3-of-3	13-13
2009-10	1-0-0	0-0-0	1-0-0	3-2	25-34	1-of-4	2-of-2	11-13
2010-11	0-0-1	0-0-1	0-0-0	2-2	36-29	0-of-6	1-of-1	2-10
2011-12	0-1-1	0-1-0	0-0-1	4-6	67-56	2-of-9	5-of-8	28-30
2012-13	DID NOT PLAY							
2013-14	0-2-1	0-1-0	0-1-1	4-9	75-103	2-of-10	10-of-11	42-32
2014-15	2-0-1	1-0-1	1-0-0	12-6	89-104	2-of-7	6-of-6	21-33
2015-16	1-0-2	0-0-1	1-0-1	9-8	97-94	2-of-10	11-of-11	25-35
2016-17	1-2-0	1-1-0	0-1-0	9-14	70-109	2-of-9	7-of-7	18-22
2017-18	2-1-0	1-0-0	1-1-0	10-14	75-113	1-of-12	7-of-12	43-65
TOTAL	11-10-0-6	6-5-0-3	5-5-0-3	70-89	772-883	15-of-97	73-of-90	311-347

OVERALL

 Current Streak:
 1-0-0 since 3/19/18

 Last 10 Games:
 5-3-2

 Last Win:
 3/19/18, 5-4 OT at BOS

 Last Regulation Loss:
 12/18/17, 2-7 at BOS

Most Lopsided Win: 4, 2x (12/27/14 most recent, 6-2 at CBJ)

Most Lopsided Loss: 8, 2/4/02 (0-8 at CBJ)

Last Tie: None

Last OT Game: 3/19/18, 5-4 OTW at BOS

OT Record (W-L-T): 4-6-0

Most Goals Scored: 6, 2x (2/22/16, most recent, 6-4 W at BOS)

Most Goals Allowed: 8, 2/4/02 (0-8 L at CBJ)
Most Goals, Both Teams: 10, 2/22/16 (6-4 W at BOS)

Longest Win Streak: 2, 4x, 12/27/16 – 10/30/17, most recent

Longest Pts. Streak: 6, 11/21/14 - 2/22/16 (3-0-0-3)

Longest Pointless Streak: 3, 2/4/02 – 11/14/03

Longest Winless Streak: 7, 3/15/11 – 11/21/14 (0-3-0-4)

AT CBJ

2-0-0 since 12/27/16 4-3-3 10/30/17, 4-3 SO 10/13/16, 3-6 4, 12/27/14 (6-2) 8, 2/4/02 (0-8) None

10/30/17, 4-3 SOW

3-3-0 6, 12/27/14 (6-2 W)

8, 2/4/02 (0-8 L)

9, 2x (10/13/16 most recent, 3-6 L)

2, 2x, 12/27/16 – current, most current 3, 2x, 11/21/14 – 2/16/16, most recent (1-0-2)

2, 2x, 12/10/11 – 10/12/13, most recent 4, 3/15/11 – 11/21/14 (0-2-0-2) AT BOS

1-0-0 since 3/19/18 4-3-3 3/19/18, 5-4 OT 12/18/17, 2-7 4, 11/10/01 (5-1)

5, 2x (12/18/17 most recent, 2-7)

None 3/19/18, 5-4 OTW

1-3-0 6, 2/22/16, (6-4 W)

7, 2x (12/18/17 most recent, 2-7 L)

10, 2/22/16 (6-4 W)

1, 5x, 3/19/18 – current, most recent 3, 2x, 1/17/15 – 2/22/16, most recent (2-0-1) 2, 2x, 11/10/16 – 12/18/17, most recent 3, 11/17/11 – 11/30/13 (0-1-0-2)

ALL-TIME RESULTS

2000-01 (1-0-0-0) 12/8 at CBJ 3, BOS 2 OT	2001-02 (1-1-0-0) 11/10 CBJ 5, at BOS 1 2/4 BOS 8, at CBJ 0	2002-03 (0-1-0-0) 1/18 at BOS 7, CBJ 2	2003-04 (0-1-0-0) 11/14 BOS 4, at CBJ 0	2005-06 (0-0-0) DID NOT PLAY	2006-07 (1- 0-0) 12/26 at CBJ 5, BOS 4 OT
2007-08 (0-1-0) 12/15 at BOS 2, CBJ 0	2008-09 (1-0-0) at CBJ 2, BOS 0	2009-10 (1-0-0) 1/21 CBJ 3, at BOS 2	2010-11 (0-0-1) 3/15 BOS 3, at CBJ 2 SO	2011-12 (0-1-1) 11/17 at BOS 2, CBJ 1 SO 12/10 BOS 5, at CBJ 3	2012-13 (0-0-0) DID NOT PLAY
2013-14 (0-2-1) 10/12 BOS 3 at CBJ 1 11/14 at BOS 3, CBJ 2 OT 11/30 at BOS 3, CBJ 1	2014-15 (2-0-1) 11/21 BOS 4, at CBJ 3 OT 12/27 at CBJ 6, BOS 2 1/17 CBJ 3, at BOS 1	2015-16 (1-0-2) 1/23 at BOS 3, CBJ 2 SO 2/16 BOS 2, at CBJ 1 OT 2/22 CBJ 6, at BOS 4	2016-17 (1-2-0) 10/13 BOS 6, at CBJ 3 11/10 at BOS 5, CBJ 2 12/27 at CBJ 4, BOS 3	2017-18 (2-1-0) 10/30 at CBJ 4, BOS 3 SO 12/18 at BOS 7, CBJ 2 3/19 CBJ 5, at BOS 4 OT	

SHUTOUTS

CBJ 1 3/10/09, Mason 35 saves (2-0 at CBJ)

BOS 3 2/4/02, Grahame 30 saves (0-8 at CBJ); 11/14/03, Potvin 24 saves (0-4 at CBJ); 12/15/07, Auld 32 saves (0-2 at BOS)

HAT TRICKS

CBJ 0 None

BOS 1 2/4/02, Guerin against Denis (3) (0-8 L at CBJ)

PENALTY SHOTS

CBJ 1 2/16/16, Wennberg successful against Rask (1-2 OTL at CBJ)

BOS 1 12/18/17, Schaller unsuccessful against Bobrovsky (2-7 L at BOS)



BUFFALO SABRES

KeyBank Center / One Seymour H. Knox III Plaza / Buffalo, NY 14203 buffalosabres.com / p: 716.855.4100 / @BuffaloSabres



DIRECTORY

First Season: 1970-71 Home Ice: KeyBank Center

Capacity: 19,070 (opened in 1996)

Playoff Appearances: 29 (most recent, 2010-11)

Stanley Cup Titles: None

General Manager: Jason Botterill

Head Coach: Phil Housley **Associate Coach:** Davis Payne

Assistant Coaches:

Chris Hajt, Steve Smith, Tom Ward **Public Relations Contact:** Chris Bandura

Play-by-Play: Rick Jeanneret

Play-By-Play/Reporter: Dave Dunleavy

ATTN

Color Analyst: Rob Ray

2018-19 SCHEDULE

DATE	HOME/AWAY	START (ET)
Oct. 27, 2018	at CBJ	7:00 PM
Jan. 29, 2019	at CBJ	7:00 PM
Mar. 31, 2019	at BUF	6:00 PM

2017-18 SEASON

Record: 25-45-12, 62 pts. Home: 11-25-5, 27 pts. Away: 14-20-7, 35 pts. **Playoffs:** Did not qualify

LEADERS

Points: Jack Eichel, 64

Goals: Jack Eichel & Sam Reinhart, 25

Assists: Jack Eichel, 39 +/-: Casey Mittelstadt, 1

Def. Points: Rasmus Ristolainen, 41

GWG GOAL

Goaltending: Robin Lehner, 14-26-9, 3.01 GAA

2017-18 RESULTS (2-1-0)

RESULT

DATE

Oct. 25, 2017 Nov. 20, 2017		at CB CBJ 3	J 5, B			1	4,383 6,551			Ser	gei [sky / Chad Johnson sky / Robin Lehner			S	eth Joi oone J	nes							
Jan. 11, 2018		at BU	,				8,071						/ Sergei Bobrovsky				yle Ok		ı						
GOALS BY PERIOD	D	1ST	2NE)	3RD)	ОТ	тс	TAL				SHOTS BY PERIO	D	1ST	2	ND	3RD)	от	тот	AL			
Columbus		1	4	4	4	ļ	-		9				Columbus		32		45	35	;	-	1	12			
Buffalo		1	(0	5	i	-		6				Buffalo		36		30	30)	-		96			
POWER PLAY		GOALS		A.	TTEN	MPTS			PCT				PENALTY KILLING	3	KILL	S	,	ATTE	иртѕ		P	т			
Columbus		2			4				50.0				Columbus		4			4			100	0.0			
Buffalo		0			4				0.0				Buffalo		2			4			50	0.0			
SKATERS																									
COLUMBUS	GF	G	Α	Р	+/-	PIM	PP	SH	GW	EN	S	%	BUFFALO	c	iP G	Α	Р	+/-	PIM	PP	SH	GW	EN	S	%
Artemi Panarin	3		1	3	1	0	1	0	0	0	7	28.6	Jack Eichel		3 1	2	-	1	0	0	0	0	1	9	11.1
Seth Jones	3	1	2	3	-1	2	0	0	1	0	13	7.7	Evander Kane		3 1	1	2	-2	2	0	0	0	0	8	12.5
Markus Nutivaara	3	0	3	3	3	0	0	0	0	0	6	0.0	Kyle Okposo		3 1	1	2	1	0	0	0	1	0	11	9.1
Oliver Bjorkstrand	3	1	1	2	0	0	1	0	0	0	12	8.3	Ryan O'Reilly		3 0	2	2	0	0	0	0	0	0	12	0.0
Cam Atkinson	2		2	2	2	0	0	0	0	0	1	0.0	Benoit Pouliot		3 1	0	1	0	0	0	0	0	0	2	50.0
GOALTENI	ווח	NG																							
					_																				
		MIN	GA	GAA		0 V	/ I		OTL	SA		SV%		GP	MIN	GΑ							SA		V%
Sergei Bobrovsky	3	179	5	1.68	(0 2	! 1	l	0	95		.947	Linus Ullmark	1	60	1	1.00	0	1	C) 0		45		.978

W/L GOALTENDERS

Robin Lehner

Chad Johnson

1 59 3

3.06

0 0 1 29

.897

.868

OLUMBUS VS. BUFFALO ALL-TIME

SEASON	W-L-T/O	HOME	AWAY	GF-GA	SF-SA	PP	PK	PIM
2000-01	1-0-0-0	0-0-0-0	1-0-0-0	2-1	18-23	0-of-2	2-of-2	4-4
2001-02	1-0-1-0	0-0-1-0	1-0-0-0	5-3	44-62	2-of-9	7-of-7	16-20
2002-03	1-1-0-0	1-0-0-0	0-1-0-0	7-7	47-65	2-of-13	11-of-11	37-41
2003-04	0-1-0-0	0-0-0-0	0-1-0-0	0-6	23-39	0-of-5	3-of-3	8-12
2005-06	DID NOT PLAY	•						
2006-07	1-0-0	1-0-0	0-0-0	3-2	26-38	1-of-6	4-of-6	21-23
2007-08	1-0-0	0-0-0	1-0-0	3-0	29-21	1-of-6	5-of-5	10-14
2008-09	1-0-0	0-0-0	1-0-0	6-1	25-37	0-of-2	7-of-8	16-6
2009-10	1-0-0	1-0-0	0-0-0	4-0	25-28	2-of-6	5-of-5	20-22
2010-11	0-2-0	0-1-0	0-1-0	4-10	55-67	1-of-10	5-of-10	68-73
2011-12	1-1-0	1-0-0	0-1-0	7-5	77-55	1-of-11	4-of-6	26-34
2012-13	DID NOT PLAY	•						
2013-14	2-1-0	0-1-0	2-0-0	9-9	106-78	1-of-10	5-of-6	32-42
2014-15	2-1-0	1-1-0	1-0-0	9-7	127-78	1-of-9	5-of-7	18-22
2015-16	1-2-0	0-1-0	1-1-0	6-9	92-103	3-of-11	11-for-16	55-25
2016-17	2-1-0	2-0-0	0-1-0	10-9	104-105	2-of-9	5-of-8	34-46
2017-18	2-1-0	1-0-0	1-1-0	9-6	112-96	2-of-4	4-of-4	10-12
TOTAL	17-11-1-0	8-4-1-0	9-7-0-0	84-75	910-895	19-of-112	83-of-104	375-396

Current Streak: Last 10 Games: **Last Win: Last Regulation Loss:**

Most Lopsided Win: Most Lopsided Loss: Last Tie: **Last OT Game:** OT Record (W-L-T):

Most Goals Scored: Most Goals Allowed: Most Goals, Both Teams:

Longest Win Streak:

Longest Pts. Streak:

Longest Pointless Streak: Longest Winless Streak:

OVERALL 0-1-0 since 1/11/18 6-4-0

11/20/17, 3-2 at BUF 1/11/18, 1-3 at BUF 5, 11/14/08 (6-1 at BUF) 6, 3/29/04 (0-6 at BUF) 12/29/01, 2-2 at CBJ 1/18/14, 4-3 SOW at BUF 1-0-1

6, 11/14/08 (6-1 W at BUF) 6, 3/29/04 (0-6 L at BUF)

9, 2x (4/9/11 most recent, 4-5 L at CBJ) 4, 1/26/07 - 2/6/10

4, 2x, 1/26/07 - 2/6/10 most recent (4-0-0-0)

3, 12/3/10 - 10/27/11 3, 12/3/10 - 10/27/11 (0-3-0-0) AT CBJ 3-0-0 since 3/10/17

6-4-0 10/25/17, 5-1 2/19/16, 0-4

> 4, 3x (10/25/17 most recent, 5-1) 4, 2/19/16 (0-4) 12/29/01, 2-2

12/29/01, 2-2 T 0-0-1

5, 2x (10/25/17 most recent, 5-1 W) 6, 11/14/08 (6-1 W) 5, 2x (1/25/14 most recent, 2-5 L)

9, 4/9/11 (4-5 L)

3, 2x (3/10/17 - current, most recent) 3, 10/10/13 - 10/9/14

4, 12/29/01 - 2/6/10 (3-0-1-0) 2, 1/25/14 - 2/24/15 2, 1/25/14 - 2/24/15 (0-2-0-0) **AT BUF**

0-1-0 since 1/11/18 5-5-0 11/20/17, 3-2 1/11/18, 1-3 5, 11/14/08 (6-1) 6, 3/29/04 (0-6) None 1/18/14, 4-3 SOW 1-0-0

6, 3/29/04 (0-6 L)

9, 11/22/02 (4-5 L) 3, 10/10/13 - 10/9/14 (3-0-0-0)

2, 2x, 12/3/10 - 10/27/11, most recent 2, 2x, 12/3/10 - 10/27/11, most recent (0-2-0)

ALL-TIME RESULTS

(1-0-0-0)	2001-02	(1-0-1-0)	2002-03	(1-1-0-0)	2003-04	(0-1-0-0)	2005-06	(0-0-0)	2006-07	(1-0-0)
CBJ 2, at BUF 1	10/19	CBJ 3, at BUF 1	11/3	at CBJ 3, BUF 2	3/29	at BUF 6, CBJ 0	DID NOT I	PLAY	1/26 at 0	CBJ 3, BUF 2
	12/29 BI	JF 2, at CBJ 2 OT	11/22	at BUF 5, CBJ 4						
(1-0-0)	2008-09	(1-0-0)	2009-10	(1-0-0)	2010-11	(0-2-0)	2011-12	(1-1-0)	2012-13	(0-0-0)
CBJ 3, at BUF 0	11/14	CBJ 6, at BUF 1	2/6	at CBJ 4, BUF 0	12/3	at BUF 5, CBJ 0	10/27	at BUF 4, CBJ 2	DID NOT PLAY	
					4/9	BUF 5, at CBJ 4	11/25	at CBJ 5, BUF 1		
(2-1-0)	2014-15	(2-1-0)	2015-16	(1-2-0)	2016-17	(2-1-0)	2017-18	(2-1-0)		
CBJ 4 at BUF 1	10/9	CBJ 3, at BUF 1	10/12	at BUF 4, CBJ 2	3/10	at CBJ 4, BUF 3	10/25	at CBJ 5, BUF 1		
CBJ 4 at BUF 3 SO	2/24	BUF 4, at CBJ 2	2/19	BUF 4, at CBJ 0	3/11	at BUF 5, CBJ 3	11/20	CBJ 3, at BUF 2		
BUF 5 at CBJ 2	4/10	at CBJ 4, BUF 2	4/8	CBJ 4, at BUF 1	3/28	at CBJ 3, BUF 1	1/11	at BUF 3, CBJ 1		
	(1-0-0) CBJ 3, at BUF 0 (2-1-0) CBJ 4 at BUF 1 CBJ 4 at BUF 3 SO	CBJ 2, at BUF 1 10/19 12/29 BI (1-0-0) 2008-09 CBJ 3, at BUF 0 11/14 (2-1-0) 2014-15 CBJ 4 at BUF 1 10/9 2/24	CBJ 2, at BUF 1 10/19 CBJ 3, at BUF 1 12/29 BUF 2, at CBJ 2 OT (1-0-0) 2008-09 (1-0-0) CBJ 3, at BUF 0 11/14 CBJ 6, at BUF 1 (2-1-0) CBJ 4 at BUF 1 10/9 CBJ 3, at BUF 1 2BJ 4 at BUF 3 SO 2/24 BUF 4, at CBJ 2	CBJ 2, at BUF 1 10/19 CBJ 3, at BUF 1 11/3 12/29 BUF 2, at CBJ 2 OT 11/22 (1-0-0) 2008-09 (1-0-0) 2009-10 CBJ 3, at BUF 0 11/14 CBJ 6, at BUF 1 2/6 (2-1-0) 2014-15 (2-1-0) 2015-16 CBJ 4 at BUF 1 10/9 CBJ 3, at BUF 1 10/12 CBJ 4 at BUF 3 SO 2/24 BUF 4, at CBJ 2 2/19	CBJ 2, at BUF 1 10/19 CBJ 3, at BUF 1 11/3 at CBJ 3, BUF 2 12/29 BUF 2, at CBJ 2 OT 11/22 at BUF 5, CBJ 4 (1-0-0) 2008-09 (1-0-0) 2009-10 (1-0-0) CBJ 3, at BUF 0 11/14 CBJ 6, at BUF 1 2/6 at CBJ 4, BUF 0 (2-1-0) 2014-15 (2-1-0) 2015-16 (1-2-0) CBJ 4 at BUF 1 10/9 CBJ 3, at BUF 1 10/12 at BUF 4, CBJ 2 CBJ 4 at BUF 3 SO 2/24 BUF 4, at CBJ 2 2/19 BUF 4, at CBJ 0	CBJ 2, at BUF 1 10/19 CBJ 3, at BUF 1 11/3 at CBJ 3, BUF 2 3/29 12/29 BUF 2, at CBJ 2 OT 11/22 at BUF 5, CBJ 4 (1-0-0) 2008-09 (1-0-0) 2009-10 (1-0-0) 2010-11 CBJ 3, at BUF 0 11/14 CBJ 6, at BUF 1 2/6 at CBJ 4, BUF 0 12/3 4/9 (2-1-0) 2014-15 (2-1-0) 2015-16 (1-2-0) 2016-17 CBJ 4 at BUF 1 10/9 CBJ 3, at BUF 1 10/12 at BUF 4, CBJ 2 3/10 CBJ 4 at BUF 3 SO 2/24 BUF 4, at CBJ 2 2/19 BUF 4, at CBJ 0 3/11	CBJ 2, at BUF 1 10/19 CBJ 3, at BUF 1 11/3 at CBJ 3, BUF 2 3/29 at BUF 6, CBJ 0 12/29 BUF 2, at CBJ 2 OT 11/22 at BUF 5, CBJ 4 (1-0-0) 2008-09 (1-0-0) 2009-10 (1-0-0) 2010-11 (0-2-0) A/9 BUF 5, at CBJ 4 (2-1-0) 2014-15 (2-1-0) 2015-16 (1-2-0) 2016-17 (2-1-0) CBJ 4 at BUF 1 10/9 CBJ 3, at BUF 1 10/12 at BUF 4, CBJ 2 3/10 at CBJ 4, BUF 3 CBJ 4 at BUF 3 SO 2/24 BUF 4, at CBJ 2 2/19 BUF 4, at CBJ 0 3/11 at BUF 5, CBJ 3	CBJ 2, at BUF 1 10/19 CBJ 3, at BUF 1 11/3 at CBJ 3, BUF 2 3/29 at BUF 6, CBJ 0 DID NOT 1 12/29 BUF 2, at CBJ 2 OT 11/22 at BUF 5, CBJ 4 (1-0-0) 2008-09 (1-0-0) 2009-10 (1-0-0) 2010-11 (0-2-0) 2011-12 CBJ 3, at BUF 0 11/14 CBJ 6, at BUF 1 2/6 at CBJ 4, BUF 0 12/3 at BUF 5, CBJ 0 10/27 4/9 BUF 5, at CBJ 4 11/25 (2-1-0) 2014-15 (2-1-0) 2015-16 (1-2-0) 2016-17 (2-1-0) 2017-18 CBJ 4 at BUF 1 10/9 CBJ 3, at BUF 1 10/12 at BUF 4, CBJ 2 3/10 at CBJ 4, BUF 3 10/25 CBJ 4 at BUF 3 SO 2/24 BUF 4, at CBJ 2 2/19 BUF 4, at CBJ 0 3/11 at BUF 5, CBJ 3 11/20	CBJ 2, at BUF 1 10/19 CBJ 3, at BUF 1 11/3 at CBJ 3, BUF 2 3/29 at BUF 6, CBJ 0 DID NOT PLAY (1-0-0) 2008-09 (1-0-0) 2009-10 (1-0-0) 2010-11 (0-2-0) 2011-12 (1-1-0) CBJ 3, at BUF 0 11/14 CBJ 6, at BUF 1 2/6 at CBJ 4, BUF 0 12/3 at BUF 5, CBJ 0 10/27 at BUF 4, CBJ 2 BUF 5, at CBJ 4 11/25 at CBJ 5, BUF 1 (2-1-0) 2014-15 (2-1-0) 2015-16 (1-2-0) 2016-17 (2-1-0) 2017-18 (2-1-0) CBJ 4 at BUF 1 10/9 CBJ 3, at BUF 1 10/12 at BUF 4, CBJ 2 3/10 at BUF 5, CBJ 3 10/25 at CBJ 5, BUF 1 CBJ 4 at BUF 3 SO 2/24 BUF 4, at CBJ 2 2/19 BUF 4, at CBJ 0 3/11 at BUF 5, CBJ 3 11/20 CBJ 3, at BUF 2	CBJ 2, at BUF 1 10/19 CBJ 3, at BUF 1 11/3 at CBJ 3, BUF 2 3/29 at BUF 6, CBJ 0 DID NOT PLAY 1/26 at CBJ 2, at CBJ 2, at CBJ 2 OT 11/22 at BUF 5, CBJ 4 (1-0-0) 2008-09 (1-0-0) 2009-10 (1-0-0) 2010-11 (0-2-0) 2011-12 (1-1-0) 2012-13 CBJ 3, at BUF 0 11/14 CBJ 6, at BUF 1 2/6 at CBJ 4, BUF 0 12/3 at BUF 5, CBJ 0 10/27 at BUF 4, CBJ 2 DID NOT PLAY (2-1-0) 2014-15 (2-1-0) 2015-16 (1-2-0) 2016-17 (2-1-0) 2017-18 (2-1-0) CBJ 4 at BUF 1 10/9 CBJ 3, at BUF 1 10/12 at BUF 4, CBJ 2 3/10 at CBJ 4, BUF 3 10/25 at CBJ 5, BUF 1 CBJ 4 at BUF 3 SO 2/24 BUF 4, at CBJ 2 2/19 BUF 4, at CBJ 0 3/11 at BUF 5, CBJ 3 11/20 CBJ 3, at BUF 2

SHUTOUTS

CBJ 10/19/07, Leclaire 21 saves (3-0 at BUF); 2/6/10, Mason 28 saves (4-0 at CBJ)

3/29/04, Biron 23 saves (0-6 at BUF); 12/3/10, Miller 19 saves (0-5 at BUF); 2/19/16, Lehner 38 Saves (0-4 at CBJ) **BUF** 3

HAT TRICKS

CBJ None **BUF** None

PENALTY SHOTS

CBJ 10/19/07, Nash unsuccessful against Miller (3-0 W at BUF) **BUF** 1/26/07, Paille unsuccessful against Norrena (3-2 W at CBJ)



CALGARY FLAMES

Scotiabank Saddledome / 555 Saddledome Rise S.E. / Calgary, AB T2G 2WI calgaryflames.com / p: 403.777.2177 / @NHLFlames



DIRECTORY

First Season: 1972-73

Home Ice: Scotiabank Saddledome **Capacity:** 19,289 (opened in 1983)

Playoff Appearances: 28 (most recent, 2016-17)

Stanley Cup Titles: 1 (1989) **General Manager:** Brad Treliving

Head Coach: Bill Peters **Associate Coach:** Geoff Ward

Assistant Coach: Ryan Huska, Martin Gelinas **Public Relations Contact:** Peter Hanlon

TV Play-by-Play: Rick Ball
TV Color Analyst: Kelly Hrudey
Radio Play-by-Play: Derek Wills
Radio Color Analyst: Peter Loubardias

2018-19 SCHEDULE

 DATE
 HOME/AWAY
 START (ET)

 Dec. 4, 2018
 at CBJ
 7:00 PM

 Mar. 19, 2019
 at CGY
 9:00 PM

2017-18 SEASON

Record: 37-35-10, 84 pts. **Home:** 17-20-4, 38 pts. **Away:** 20-15-6, 46 pts. **Playoffs:** Did not qualify

LEADERS

Points: Johnny Gaudreau, 84 **Goals:** Sean Monahan, 31 **Assists:** Johnny Gaudreau, 60

+/-: Micheal Ferland, 5

Def. Points: Dougie Hamilton, 44

Goaltending: Mike Smith, 25-22-6, 2.65 GAA

2017-18 RESULTS (2-0-0)

JOHNNY GAUDREAU

DATE Nov. 22, 2017 Mar. 29, 2018	at C	ULT BJ 1, 0 5, at 0	CGY 0 (0 CGY 1	OT)	1	TTN 6,290 8,967			Ser	gei		IDERS sky / Mike Smith sky / Jon Gillies			Jo	W GOA osh And ierre-Lu	derso							
GOALS BY PERIOD	1ST	2NI	D	3RD		ОТ	то	TAL				SHOTS BY PERIO	D	1ST	2	ND	3RD)	ОТ	TOT	ΑL			
Columbus	2		1	2		1		6				Columbus		27		17	23	}	2		69			
Calgary	0		0	1		0		1				Calgary		24		16	18	3	2		60			
POWER PLAY	GOAL	S	A.	TTEM	IPTS			РСТ				PENALTY KILLING	G	KILL!	5	Α	TTE	иртѕ		P	т			
Columbus	1			5				20.0				Columbus		3			3			100	0.0			
Calgary	0			3				0.0				Calgary		4			5			80	0.0			
SKATERS																								
	GP G	Α	Р	+/-	PIM	PP	SH	GW	EN	S	%	CALGARY	G	iP G	Α	P	+/-	PIM	PP	SH	GW	EN	S	%
Pierre-Luc Dubois	2 3	0	3	1	0	1	0	1	0	9	33.3	Chris Stewart		1 1	0	1	0	0	0	0	0	0	3	33.3
Cam Atkinson	2 0	2	2	2	0	0	0	0	0	5	0.0	Mark Giordano		2 0	1	1	-1	6	0	0	0	0	5	0.0
Artemi Panarin	2 0	2	2	2	0	0	0	0	0	5	0.0	Curtis Lazar		1 0	1	1	-1	0	0	0	0	0	3	0.0
Markus Nutivaara	2 1	0	1	3	0	0	0	0	0	4	25.0	Mikael Backlund		2 0	0	0	-1	0	0	0	0	0	3	0.0
Josh Anderson	1 1	0	1	1	0	0	0	1	0	4	25.0	Sam Bennett		2 0	0	0	-1	0	0	0	0	0	5	0.0
GOALTEND	ING																							
COLUMBUS G	P MIN	GΑ	GAA	S	N C	/ L	. 0	TL	SA		SV%	CALGARY	GP	MIN	GΑ	GAA	SC) W	L	. 01	TL	SA	5	SV%
Sergei Bobrovsky	2 122	1	0.49	1	2	0)	0	60		.983	Mike Smith	1	62	1	0.97	0	0	0	1		41		.976
												Jon Gillies	1	60	5	5.00	0	0	1	C)	28		.821

COLUMBUS VS. CALGARY ALL-TIME

SEASON	W-L-T-O	номе	AWAY	GF-GA	SF-SA	PP	PK	PIM
2000-01	3-1-0-0	2-0-0-0	1-1-0-0	12-9	92-109	6-of-21	14-of-16	85-111
2001-02	2-2-0-0	2-0-0-0	0-2-0-0	9-12	96-134	2-of-20	12-of-14	66-76
2002-03	3-0-0-1	1-0-0-1	2-0-0-0	18-9	106-127	5-of-21	20-of-22	93-87
2003-04	1-3-0-0	1-1-0-0	0-2-0-0	5-10	100-135	3-of-33	17-of-18	69-95
2005-06	2-2-0	1-1-0	1-1-0	6-8	85-134	2-of-21	24-of-25	62-52
2006-07	2-2-0	2-0-0	0-2-0	9-13	109-112	5-of-25	17-of-23	73-87
2007-08	2-2-0	1-1-0	1-1-0	8-7	140-96	1-of-18	15-of-17	83-85
2008-09	2-1-1	2-0-0	0-1-1	13-9	126-115	3-of-21	18-of-21	141-132
2009-10	2-1-1	1-0-1	1-1-0	11-12	117-99	4-of-15	11-of-12	36-46
2010-11	1-2-1	1-1-0	0-1-1	10-14	123-106	1-of-11	17-of-20	49-35
2011-12	3-0-1	1-0-1	2-0-0	9-6	109-120	1-of-13	8-of-10	39-49
2012-13	2-0-1	1-0-1	1-0-0	14-9	82-88	1-of-9	8-of-10	25-23
2013-14	1-1-0	0-1-0	1-0-0	5-5	50-54	1-of-6	3-of-3	4-10
2014-15	2-0-0	1-0-0	1-0-0	6-4	52-71	1-of-5	8-of-9	34-26
2015-16	1-1-0	0-1-0	1-0-0	4-5	47-58	0-of-1	1-for1	6-6
2016-17	1-1-0	0-1-0	1-0-0	4-3	63-43	1-of-7	6-of-8	21-21
2017-18	2-0-0	1-0-0	1-0-0	6-1	69-60	1-of-5	3-of-3	6-10
TOTAL	32-19-0-6	18-7-0-4	14-12-0-2	149-136	1,566-1,661	38-of-252	202-of-232	892-951

Current Streak: Last 10 Games: Last Win: **Last Regulation Loss: Most Lopsided Win: Most Lopsided Loss: Last Tie: Last OT Game:** OT Record (W-L-T): **Most Goals Scored: Most Goals Allowed:**

Most Goals, Both Teams: **Longest Win Streak:** Longest Pts. Streak: **Longest Pointless Streak: Longest Winless Streak:**

OVERALL 3-0-0 since 12/16/16 7-3-0 3/29/18, 5-1 at CGY 11/23/16, 0-2 at CBJ 5, 2x (3/26/09, 5-0 at CBJ) 5, 3/25/02 (1-6 at CGY) None 11/22/17, 1-0 OTW at CBJ 8-6-0 7, 1/11/03 (7-2 W at CGY) 6, 4x (10/22/10, 2-6 L at CBJ) 10, 3x (3/29/13, 6-4 W at CGY) 3, 4x, 12/16/16 - current 7, 11/21/11 - 3/29/13 (5-0-0-2) 4, 12/19/03 - 11/3/05 4, 12/19/03 - 11/3/05 (0-4-0-0) AT CBJ

1-0-0 since 11/22/17 5-3-2 11/22/17, 1-0 OT 11/23/16, 0-2 5, 3/26/09 (5-0) 4, 10/22/10 (2-6) None 11/22/17, 1-0 OTW 2-4-0 6, 3/24/01 (6-4 W) 6, 10/22/10 (2-6 L) 10, 3/24/01 (6-4 W) 5, 3/14/01 - 12/19/02 7, 3/14/01 - 11/9/03 (6-0-0-1) 2, 2x, 1/21/16 - 11/23/16 most recent 2, 4x, 1/21/16 - 11/23/16, most recent (0-2-0-0) AT CGY 8-0-0 since 12/1/11 8-1-1 3/29/18, 5-1 3/4/11, 3-4 5, 1/11/03 (7-2) 5, 3/25/02 (1-6) None 3/21/15, 3-2 OTW 6-2-0 7, 1/11/03 (7-2 W) 6, 3x (10/20/09 most recent, 3-6 L) 10, 2x (3/29/13 most recent, 6-4 W) 8, 12/1/11 - current 8, 12/1/11 - current (8-0-0-0) 3, 2x, 11/1/03 - 11/3/05, most recent

4, 3/4/08 - 10/20/09 (0-3-0-1)

CBJ 5, at CGY 1

ALL-TIME RESULTS

11/20 CBJ 2, at CGY 1 OT

3/21

2000-01	(3-1-0-0)	2001-02	(2-2-0-0)	2002-03	3 (3-0-0-1)	2003-04	(1-3-0-0)	2005-0	06 (2-2-0)	2006-	07 (2-2-0)
10/12	CBJ 3, at CGY 2	11/1	at CGY 2, CBJ 1	12/19	at CBJ 3, CGY 0	11/1	at CGY 3, CBJ 0	10/7	CGY 3, at CBJ 1	11/3	at CBJ 5, CGY 4 SO
3/14	at CBJ 3, CGY 0	11/25	at CBJ 4, CGY 3	1/11	CBJ 7, at CGY 2	11/9	at CBJ 4, CGY 3	11/3	at CGY 2, CBJ 1	12/1	at CGY 2, CBJ 1
3/24	at CBJ 6, CGY 4	3/16	at CBJ 3, CGY 1	3/8	CGY 3, at CBJ 2 OT	12/19	CGY 2, at CBJ 1	2/1	CBJ 2, at CGY 1 SO	2/2	at CGY 6, CBJ 2
3/27	at CGY 3, CBJ 0	3/25	at CGY 6, CBJ 1	3/29	CBJ 6, at CGY 4	3/18	at CGY 2, CBJ 0	3/24	at CBJ 3, CGY 2	2/8	at CBJ 2, CGY 1
2007-08	(2-2-0)	2008-09	(2-1-1)	2009-10	0 (2-1-1)	2010-11	(1-2-1)	2011-1	2 (3-0-1)	2012-	13 (2-0-1)
12/1 CE	3J 4, at CGY 3 OT	11/8	at CBJ 3, CGY 1	10/13	at CBJ 2, CGY 1	10/22	CGY 6, at CBJ 2	11/21	at CBJ 4, CGY 1	2/7	CGY 4, at CBJ 3 OT
12/18	CGY 3, at CBJ 1	1/21 at	t CGY 5, CBJ 4 SO	10/20	at CGY 6, CBJ 3	12/13 a	t CGY 3, CBJ 2 OT	12/1	CBJ 4, at CGY 3 SO	3/22	at CBJ 5, CGY 1
3/4	at CGY 1, CBJ 0	2/24	at CGY 4, CBJ 1	11/28	CGY 4, at CBJ 3 SO	12/21	at CBJ 3, CGY 1	12/27	CGY 2, at CBJ 1 SO	3/29	CBJ 6, at CGY 4
3/18	at CBJ 3, CGY 0	3/26	at CBJ 5, CGY 0	1/8	CBJ 3, at CGY 2	3/4	at CGY 4, CBJ 3	3/18	CBJ 2, at CGY 1 SO		
2013-14	(1-1-0)	2014-15	(2-0-0)	2015-16	5 (1-1-0)	2016-17	(1-1-0)	2017-1	8 (2-0-0)		
10/4	CGY 4, at CBJ 3	10/17	at CBJ 3, CGY 2	1/21	CGY 4, at CBJ 2	11/23	CGY 2, at CBJ 0	11/22	at CBJ 1, CGY 0 OT		

12/16

CBJ 4, at CGY 1

3/29

SHUTOUTS

CBJ 5 3/14/01, Tugnutt 30 saves (3-0 at CBJ); 12/19/02, Denis 29 saves (3-0 at CBJ);

CBJ 3, at CGY 2 OT

3/18/08, Norrena 18 saves (3-0 at CBJ); 3/26/09, Mason 33 saves (5-0 at CBJ); 11/22/17, Bobrovsky 22 saves (1-0 OT at CBJ)

CBJ 2, at CGY 1

CGY 5 3/27/01, Brathwaite 19 saves (0-3 at CGY); 11/1/03, McLennan 15 saves (0-3 at CGY);

2/5

3/18/04, Kiprusoff 23 saves (0-2 at CGY); 3/4/08, Kiprusoff 39 saves (0-1 at CGY); 11/23/16, Johnson 34 saves (0-2 at CBJ)

HAT TRICKS

CBJ 3/29/03, Sanderson against Turek (3) and 1 EN (6-4 W at CGY); 3/29/18, Dubois against Gillies (3) (5-1 W at CGY) 2

CGY 10/22/10, Bourque against Mason (3) (2-6 L at CBJ)

PENALTY SHOTS

CBJ 3/4/11, Calvert unsuccessful against Kiprusoff (3-4 L at CGY); 3/4/11, Vermette unsuccessful against Kiprusoff (3-4 L at CGY) 2

CGY 0 None



CAROLINA HURRICANES

PNC Arena / 1400 Edwards Mill Rd. / Raleigh, NC 27607 carolinahurricanes.com / p: 919.467.7825 / @NHLCanes



DIRECTORY

First Season: 1979-80

(Relocated from Hartford in 1997)

Home Ice: PNC Arena

Capacity: 18,680 (opened in 1999)

Playoff Appearances: 13 (most recent, 2008-09)

Stanley Cup Titles: 1 (2006)

President and General Manager: Don Waddell

Head Coach: Rod Brind'Amour

Assistant Coaches: Jeff Daniels, Dean Chynoweth

Public Relations Contact: Mike Sundheim

Play-by-Play: John Forslund **Color Analyst:** Tripp Tracy

ATTN

2018-19 SCHEDULE

DATE	HOME/AWAY	START (ET)
Oct. 5, 2018	at CBJ	7:00 PM
Nov. 17, 2018	at CAR	7:00 PM
Jan. 4, 2019	at CAR	7:30 PM
Mar. 15, 2019	at CBJ	7:00 PM

2017-18 SEASON

Record: 36-35-11, 83 pts. **Home:** 19-16-6, 44 pts. **Away:** 17-19-5, 39 pts. **Playoffs:** Did not qualify

LEADERS

Points: Sebastian Aho, 65 Goals: Sebastian Aho, 29 Assists: Teuvo Teravainen, 41 +/-: Trevor van Riemsdyk, 9 Def. Points: Noah Hanifin, 32

cit i dilita Noull Hallini, 32

GW GOAL

Goaltending: Cam Ward, 23-14-4, 2.73 GAA

.950

2017-18 RESULTS (2-2-0)

RESULT

DATE

Oct. 10, 2017 Nov. 10, 2017 Nov. 28, 2017 Dec. 16, 2017		CAR	3, at 0 3J 3, C	AR 2 (S	,	10 13	892 6,049 3,947 1,357			Can Joo	n Wa nas	ard / Se Korpis	sky / Scott Darling ergei Bobrovsky alo / Scott Darling / Sergei Bobrovsky			Jo C	onny M ordan S am Atk oah Ha	taal insor	1							
GOALS BY PERIOD	19	ST	2ND)	3RD		ОТ	то	TAL				SHOTS BY PERIO	D	1ST	21	ND	3RD)	ОТ	TOT	٨L				
Columbus		3	1	l	1		1		6				Columbus		46		41	34		6	1.	27				
Carolina		2	2	2	4		0		8				Carolina		42		36	35		9	1:	22				
POWER PLAY	G	OALS		АТ	TEN	1PTS		1	РСТ				PENALTY KILLING	G	KILLS	5	A.	TTE	лРТS		PC	т				
Columbus		0			10)			0.0				Columbus		7			7			100	.0				
Carolina		0			7				0.0				Carolina		10			10)		100	.0				
SKATERS																										
COLUMBUS	GΡ	G	Α	Р	+/-	PIM	PP	SH	GW	EN	S	%	CAROLINA	G	P G	Α	P	+/-	PIM	PP	SH	GW	EN	S	%	
Sonny Milano	2	2	1	3	3	0	0	0	1	0	4	50.0	Jordan Staal	4	1 3	0	3	4	6	0	0	1	0	12	25.0	
Alexander Wennberg	4	1	1	2	1	0	0	0	0	0	7	14.3	Noah Hanifin	4	1 2	1	3	1	0	0	0	1	0	9	22.2	
Zach Werenski	4	1	1	2	-2	0	0	0	0	0	12	8.3	Brock McGinn	4	1 2	1	3	3	0	0	0	0	1	6	33.3	
Oliver Bjorkstrand	4	0	2	2	2	0	0	0	0	0	5	0.0	Jeff Skinner	4	1 1	2	3	0	2	0	0	0	0	9	11.1	
Josh Anderson	4	1	0	1	-1	0	0	0	0	0	13	7.7	Derek Ryan	4	1 0	3	3	2	0	0	0	0	0	6	0.0	
GOALTEND	IN	G																								
					_			_				C) (O)	CAROLINA					-							-140/	
COLUMBUS G		1IN	GA	GAA	S		_		TL	SA		SV%	CAROLINA	GP	MIN	GΑ	GAA				. 01		SA		5V%	
Sergei Bobrovsky 3	5 I	82	5	1.65	C) I	2	<u>′</u>	0	90		.944	Cam Ward	- 1	60	ı	1.00	0	1	() 0		26		.962	

W/L GOALTENDERS

Joonas Korpisalo 1

Scott Darling

COLUMBUS VS. CAROLINA ALL-TIME

SEASON	W-L-T/O	HOME	AWAY	GF-GA	SF-SA	PP	PK	PIM
2000-01	1-1-0-0	1-0-0-0	0-1-0-0	4-3	40-58	2-of-11	5-of-6	28-36
2001-02	0-1-0-0	0-0-0-0	0-1-0-0	2-5	18-38	1-of-4	6-of-6	10-10
2002-03	0-2-0-0	0-1-0-0	0-1-0-0	7-10	67-66	2-of-7	7-of-10	27-21
2003-04	1-1-0-0	0-1-0-0	1-0-0-0	4-4	45-63	2-of-9	7-of-8	20-22
2005-06	0-1-0	0-0-0	0-1-0	1-2	26-32	0-of-4	6-of-7	14-8
2006-07	DID NOT PLAY							
2007-08	1-0-0	1-0-0	0-0-0	4-1	23-24	1-of-6	3-of-4	13-17
2008-09	1-0-0	0-0-0	1-0-0	5-1	20-27	2-of-4	3-of-3	6-8
2009-10	1-0-0	1-0-0	0-0-0	3-2	26-26	0-of-3	5-of-5	10-6
2010-11	1-0-0	0-0-0	1-0-0	3-2	28-31	0-of-5	9-of-9	18-12
2011-12	1-0-0	1-0-0	0-0-0	5-1	26-40	1-of-3	5-of-5	10-6
2012-13	DID NOT PLAY							
2013-14	3-2-0	1-1-0	2-1-0	13-11	152-151	2-of-11	14-of-18	38-26
2014-15	1-2-1	0-2-0	1-0-1	9-13	106-131	5-of-16	19-of-23	51-35
2015-16	1-2-1	0-1-1	1-1-0	11-12	131-110	2-of-14	9-of-11	43-37
2016-17	2-1-1	2-0-0	0-1-1	11-10	107-121	0-of-11	11-of-12	26-24
2017-18	2-2-0	1-1-0	1-1-0	6-8	127-122	0-of-10	7-of-7	14-20
TOTAL	16-15-0-3	8-7-0-1	8-8-0-2	88-85	942-1,040	20-of-118	116-of-134	328-288

 Current Streak:
 0-1-0 since 12/16/17

 Last 10 Games:
 5-4-1

 Last Win:
 11/28/17, 3-2 SO at CBJ

 Last Regulation Loss:
 12/16/17, 1-2 at CAR

Last Regulation Loss:12/16/17, 1-2 at CARMost Lopsided Win:4, 3x (4/2/16, most recent, 5-1 at CAR)Most Lopsided Loss:3, 3x (1/8/16 most recent, 1-4 at CAR)Last Tie:None

6, 3/10/03 (5-6 L at CAR)

11, 3/10/03 (5-6 L at CAR)

7, 12/29/07 - 1/10/14 (7-0-0-0)

7, 12/29/07 - 1/10/14

4, 3/7/01 - 3/10/03

Last Tie: None
Last OT Game: 11/28/17, 3-2 SOW at CBJ
OT Record (W-L-T): 4-3-0

Most Goals Scored:

Most Goals Allowed: Most Goals, Both Teams: Longest Win Streak:

Longest Pts. Streak:

Longest Pointless Streak: Longest Winless Streak: AT CBJ

1-0-0 since 11/28/17 4-5-1 11/28/17, 3-2 SO 11/10/17, 1-3 4, 3/23/12 (5-1) 3, 3/8/04 (1-4)

None

11/28/17, 3-2 SOW

1-1-0

5, 4x (4/2/16, most recent, 5-1 W at CAR) 5, 3/23/12 (5-1 W)

4, 4x (1/9/16 most recent, 3-4 OTL)

7, 1/9/16 (3-4 OTL) 4, 12/29/07 - 1/10/14 4, 12/29/07 - 1/10/14 (4-0-0-0)

3, 3/18/14 - 3/15/15

4, 3/7/01 - 3/10/03 3, 3/16/14 - 3/13/13 4, 2x, 3/15/15 - 3/24/16, most recent (0-3-0-1) 5, 3/18/14 - 3/24/16 (0-4-0-1)

AT CAR

0-1-0 since 12/16/17 4-4-2 10/10/17, 2-1 OT 12/16/17, 1-2

4, 2x (4/2/16, most recent, 5-1) 3, 2x (1/8/16, most recent, 1-4)

None

10/10/17, 2-1 OTW

3-2-0

5, 3x (4/2/16, most recent, 5-1 W)

6, 3/10/03 (5-6 L) 11, 3/10/03 (5-6 L) 3, 2/14/09 - 12/23/13

3, 2x, 3/29/14 - 3/10/15, most recent (2-0-0-1)

3, 3/7/01 - 3/10/03

3, 3/7/01 - 3/10/03 (0-3-0-0)

ALL-TIME RESULTS

2000-01 (1-1-0-0) 12/29 at CBJ 3, CAR 1 3/7 at CAR 2, CBJ 1	2001-02 (0-1-0-0) 11/19 at CAR 5, CBJ 2	2002-03 (0-2-0-0) 11/30 CAR 4, at CBJ 2 3/10 at CAR 6, CBJ 5	2003-04 (1-1-0-0) 3/2 CBJ 3, at CAR 0 3/8 CAR 4, at CBJ 1	2005-06 (0-1-0) 12/15 at CAR 2, CBJ 1	2006-07 (0-0-0) DID NOT PLAY
2007-08 (1-0-0) 12/29 at CBJ 4, CAR 1	2008-09 (1-0-0) 2/14 CBJ 5, at CAR 1	2009-10 (1-0-0) 11/7 at CBJ 3, CAR 2	2010-11 (1-0-0) 3/12 CBJ 3, at CAR 2	2011-12 (1-0-0) at CBJ 5, CAR 1	2012-13 (0-0-0) DID NOT PLAY
2013-14 (3-2-0) 12/23 CBJ 4, at CAR 3 1/10 at CBJ 3, CAR 0 1/27 at CAR 3, CBJ 2 3/18 CAR 3, at CBJ 1	2014-15 (1-2-1) 11/4 CAR 4, at CBJ 2 11/7 at CAR 3, CBJ 2 OT 3/10 CBJ 4, at CAR 3 SO 3/15 CAR 3, at CBJ 2	2015-16 (1-2-1) 1/8 at CAR 4, CBJ 1 1/9 CAR 4, at CBJ 3 OT 3/24 CAR 3, at CBJ 2 4/2 CBJ 5, at CAR 1	2016-17 (2-1-1) 1/10 at CAR 5, CBJ 3 1/17 at CBJ 4, CAR 1 1/21 at CBJ 3, CAR 2 3/30 at CAR 2, CBJ 1 OT	2017-18 (2-2-0) 10/10 CBJ 2, at CAR 1 OT 11/10 CAR 3, at CBJ 1 11/28 at CBJ 3, CAR 2 SO 12/16 at CAR 2, CBJ 1	

SHUTOUTS

CBJ 2 3/2/04, Denis 25 saves (3-0 at CAR); 1/10/14, Bobrovsky 36 saves (3-0 W at CBJ)

CAR 0 None

HAT TRICKS

CBJ 2 3/23/12, Umberger against Ward (3) (5-1 W at CBJ); 4/2/16, Saad against Lack (3) (5-1 W at CAR)

CAR 0 None


PENALTY SHOTS

CBJ 0 None CAR 0 None



CHICAGO BLACKHAWKS

United Center / 1901 W. Madison St. / Chicago, IL 60612 chicagoblackhawks.com / p: 312.455.7000 / @NHLBlackhawks



DIRECTORY

First Season: 1926-27 **Home Ice:** United Center

Capacity: 19,717 (opened in 1994)

Playoff Appearances: 62 (most recent, 2016-17) Stanley Cup Titles: 6 (most recent, 2015) President and CEO: John F. McDonough

Senior VP and General Manager: Stan Bowman

Head Coach: Joel Quenneville

Assistant Coaches:

Kevin Dineen, Don Granato, Ulf Samuelsson **Public Relations Contact:** Adam Rogowin

TV Play-by-Play: Pat Foley
TV Color Analyst: Eddie Olczyk
Radio Play-by-Play: John Wiedeman
Radio Color Analyst: Troy Murray

ATTN

2018-19 SCHEDULE

 DATE
 HOME/AWAY
 START (ET)

 Oct. 20, 2018
 at CBJ
 7:00 PM

 Feb. 16, 2019
 at CHI
 8:30 PM

2017-18 SEASON

Record: 33-39-10, 76 pts. **Home:** 18-18-5, 41 pts. **Away:** 15-21-5, 35 pts. **Playoffs:** Did not qualify

LEADERS

Points: Patrick Kane, 76 Goals: Alex DeBrincat, 28 Assists: Patrick Kane, 49 +/-: Alex DeBrincat, 6

Def. Points: Duncan Keith, 32

GW GOAL

GAA

1.00

3.08

GA

GP MIN

60

58

SV%

.970

.897

Goaltending: Corey Crawford, 16-9-2, 2.27 GAA

2017-18 RESULTS (1-1-0)

GP MIN

60

60

GA GAA

2.00

5.00

RESULT

DATE

Oct. 7, 2017 Feb. 24, 2018		at CF at CB	,				1,264 8,792						d / Joonas Korpisalo sky / Anton Forsberg					n Saad Iderso							
GOALS BY PERIOD) 1:	ST	2N[)	3RD)	ОТ	то	TAL				SHOTS BY PERIOD		1ST	2N	D	3RD)	от	тот	AL			
Columbus		1	:	2	1		-		4				Columbus		24	2	4	14	ļ	-		62			
Chicago		3	:	3	1		-		7				Chicago		22	2	2	18	3	-		62			
POWER PLAY	G	OALS			ATTE	иртѕ			РСТ				PENALTY KILLING	ŀ	(ILLS			ATTE	иртѕ		P	ст			
Columbus		1			3				33.3				Columbus		4			5			80	0.0			
Chicago		1			5			:	20.0				Chicago		2			3			66	5.7			
SKATERS																									
COLUMBUS	GP	G	Α	P	+/-	PIM	PP	SH	GW	EN	S	%	CHICAGO	GP	G	Α	P	+/-	PIM	PP	SH	GW	EN	S	%
Pierre-Luc Dubois	2	1	1	2	1	0	0	0	0	0	3	33.3	Patrick Kane	2	1	2	3	1	0	0	0	0	0	8	12.5
Cam Atkinson	2	1	0	1	-3	0	1	0	0	0	8	12.5	Brandon Saad	2	1	1	2	2	0	1	0	1	0	10	10.0
Josh Anderson	1	1	0	1	0	0	0	0	1	0	3	33.3	Jonathan Toews	2	1	1	2	2	0	0	0	0	0	2	50.0
Sonny Milano	1	1	0	1	-1	2	0	0	0	0	2	50.0	Ryan Hartman	2	0	2	2	1	2	0	0	0	0	1	0.0
Seth Jones	2	0	1	1	-3	2	0	0	0	0	8	0.0	Jan Rutta	2	1	0	1	5	0	0	0	0	0	4	25.0
COALTENI																									
GOALTENI	JΙΝ	(1																							

W/L GOALTENDERS

COLUMBUS

Sergei Bobrovsky

Joonas Korpisalo

SV%

.939

.828

33

CHICAGO

Corey Crawford

Anton Forsberg

COLUMBUS VS. CHICAGO ALL-TIME

SEASON	W-L-T/O	HOME	AWAY	GF-GA	SF-SA	PP	PK	PIM
2000-01	1-4-0-0	1-2-0-0	0-2-0-0	9-18	118-137	2-of-25	18-of-23	86-80
2001-02	1-2-2-0	1-0-1-0	0-2-1-0	10-12	124-154	6-of-26	17-of-19	121-135
2002-03	2-3-0-0	2-1-0-0	0-2-0-0	11-15	141-153	2-of-25	21-of-23	105-152
2003-04	4-2-0-0	2-1-0-0	2-1-0-0	17-19	204-188	6-of-34	21-of-25	106-120
2005-06	5-3-0	3-1-0	2-2-0	26-21	212-299	5-of-40	42-of-48	106-100
2006-07	4-4-0	2-2-0	2-2-0	27-26	220-192	11-of-43	26-of-31	116-130
2007-08	4-3-1	2-2-0	2-1-1	27-28	229-217	6-of-38	28-of-35	107-129
2008-09	3-1-2	1-0-2	2-1-0	16-16	175-164	2-of-22	19-of-26	69-59
2009-10	2-2-2	1-1-1	1-1-1	24-21	153-206	3-of-21	17-of-23	54-62
2010-11	2-3-1	0-2-1	2-1-0	17-24	202-193	5-of-28	16-of-21	54-69
2011-12	0-6-0	0-3-0	0-3-0	10-31	190-176	2-of-20	14-of-19	90-92
2012-13	0-2-2	0-1-1	0-1-1	6-9	106-126	1-of-13	9-of-9	46-52
2013-14	0-2-0	0-1-0	0-1-0	4-10	50-71	1-of-7	4-of-6	17-19
2014-15	2-0-0	1-0-0	1-0-0	7-4	46-74	0-of-3	9-of-9	22-10
2015-16	1-1-0	1-0-0	0-1-0	6-8	48-56	1-of-4	7-of-10	39-15
2016-17	1-1-0	1-0-0	0-1-0	4-5	61-58	2-of-6	6-of-7	16-14
2017-18	1-1-0	1-0-0	0-1-0	4-7	62-62	1-of-3	4-of-5	17-13
TOTAL	33-40-2-8	19-17-1-5	14-23-1-3	225-274	2,341-2,526	56-of-358	278-of-339	1,171-of-1,251

Current Streak: Last 10 Games: **Last Win: Last Regulation Loss: Most Lopsided Win: Most Lopsided Loss:** Last Tie: **Last OT Game:** OT Record (W-L-T): **Most Goals Scored: Most Goals Allowed:**

Most Goals, Both Teams: Longest Win Streak: Longest Pts. Streak: **Longest Pointless Streak: Longest Winless Streak:**

OVERALL 1-0-0 since 2/24/18 5-5-0 2/24/18, 3-2 at CBJ 10/7/17, 1-5 at CHI 5, 3/25/10 (8-3 at CBJ) 7, 1/22/04 (0-7 at CHI) 11/23/01, 2-2 at CBJ 4/9/16, 5-4 OTW at CBJ 7-8-2 8, 3/25/10 (8-3 W at CBJ) 4, 2/27/04 - 12/30/05 5, 3/13/09 - 12/1/09 (3-0-0-2)

7, 4x (2/1/11 most recent, 4-7 L at CBJ) 11, 4x (2/1/11 most recent, 4-7 L at CBJ) 8, 10/29/11 - 2/24/13 13, 4/1/11 - 4/4/14 (0-10-0-3)

AT CBJ 4-0-0 since 12/20/14 2/24/18, 3-2 4/4/14, 3-4 5, 3/25/10 (8-3) 6, 2/15/03 (1-7) 11/23/01, 2-2 4/9/16, 5-4 OTW

5-5-1

8, 3/25/10 (8-3 W) 7, 3x (2/1/11 most recent, 4-7 L) 11, 3x (2/1/11 most recent, 4-7 L) 4, 12/20/14 - current 5, 4/8/01 - 1/20/03 (4-0-1-0) 4, 11/10/11 - 1/26/13 9, 10/15/10 - 4/4/14 (0-7-0-2)

AT CHI

0-3-0 since 10/17/15 1-8-1 3/27/15, 5-2 10/7/17, 1-5 3, 3x (3/27/15 most recent, 5-2) 7, 1/22/04 (0-7) 10/14/01, 2-2 3/1/13, 3-4 OTL 2-3-1 7, 10/23/07 (7-4 W) 7, 1/22/04 (0-7 L) 11, 10/23/07 (7-4 W)

3, 2/27/04 - 12/30/05 3, 2x, 3/13/09 - 12/1/09, most recent (2-0-0-1) 4, 2x, 10/29/11 - 2/24/13, most recent 7, 10/15/00 - 12/20/02 (0-6-1-0)

ALL-TIME RESULTS

2000-0	1 (1-4-0-0)	2001-0	02 (1-2-2-0)	2002-0	3 (2-3-0-0)	2003-0	4 (4-2-0-0)	2005-0	6 (5-3-0)	2006-0	7 (4-4-0)
10/7	CHI 5, at CBJ 3	10/14	CBJ 2, at CHI 2 OT	10/10	at CBJ 2, CHI 1	10/16	at CBJ 2, CHI 1	10/9	CBJ 3, at CHI 2	10/7	CBJ 5, at CHI 4
10/15	at CHI 2, CBJ 1	11/23	CHI 2, at CBJ 2 OT	10/29	at CHI 3, CBJ 2	12/26	CBJ 4, at CHI 1	12/26	at CBJ 4, CHI 3 OT	11/12	at CHI 1, CBJ 0
12/3	at CHI 5, CBJ 0	1/10	at CHI 2, CBJ 1	12/20	at CHI 3, CBJ 1	1/22	at CHI 7, CBJ 0	12/30	CBJ 3, at CHI 2	12/16	CHI 6, at CBJ 4
1/12	CHI 3, at CBJ 1	1/12	at CBJ 5, CHI 4	1/20	at CBJ 5, CHI 1	1/24	at CBJ 4, CHI 3	3/7	CHI 3, at CBJ 1	12/31	at CBJ 3, CHI 1
4/8	at CBJ 4, CHI 3 OT	4/14	at CHI 2, CBJ 0	2/15	CHI 7, at CBJ 1	2/25	CHI 4, at CBJ 3	3/15	at CHI 3, CBJ 2	1/16	CBJ 5, at CHI 4 OT
						2/27	CBJ 4, at CHI 3	4/1	at CBJ 5, CHI 2	2/11	CHI 5, at CBJ 4
								4/15	at CBJ 5, CHI 2	3/20	at CBJ 5, CHI 2
								4/16	at CHI 4, CBJ 3	3/30	at CHI 3, CBJ 1
2007-0	8 (4-3-1)	2008-	09 (3-1-2)	2009-1	0 (2-2-2)	2010-11	(2-3-1)	2011-12	2 (0-6-0)	2012-13	(0-2-2)
10/23	CBJ 7, at CHI 4	11/1	CHI 4, at CBJ 3 SO	12/1	at CHI 4, CBJ 3 SO	10/15	CHI 5, at CBJ 2	10/29	at CHI 5, CBJ 2	1/26	CHI 3, at CBJ 2
11/7	at CHI 5, CBJ 2	12/14	at CHI 3, CBJ 1	1/14	at CHI 3, CBJ 0	10/23	CBJ 3, at CHI 2	11/10	CHI 6, at CBJ 3	2/24	at CHI 1, CBJ 0
11/14	at CBJ 4, CHI 2	3/13	CBJ 5, at CHI 3	1/16	CHI 6, at CBJ 5	12/26	at CHI 4, CBJ 1	12/26	at CHI 4, CBJ 1	3/1	at CHI 4, CBJ 3 OT
1/24	CBJ 1, at CHI 0	3/18	at CBJ 4, CHI 3 OT	2/14	CHI 5, at CBJ 4 SO	2/1	CHI 7, at CBJ 4	1/10	at CHI 5, CBJ 2	3/14	CHI 2, at CBJ 1 SO
2/13	CHI 7, at CBJ 2	4/5	CHI 1, at CBJ 0 OT	3/25	at CBJ 8, CHI 3	2/18	CBJ 4, at CHI 3	2/18	CHI 6, at CBJ 1	5,	c 2, at ess . s c
3/14	CHI 6, at CBJ 3	4/8	CBJ 4, at CHI 3 SO	3/28	CBJ 4, at CHI 2	4/1	CHI 4, at CBJ 3 SO	3/20	CHI 5, at CBJ 1		
3/26	at CBJ 4, CHI 0				.,	., .	,		,		
3/30	at CHI 5, CBJ 4 SO										
2013-14	•	2014-1	15 (2-0-0)	2015-16	5 (1-1-0)	2016-17	7 (1-1-0)	2017 1	(110)		
			,		,		, ,	2017-18	,		
3/6	at CHI 6, CBJ 1	12/20	at CBJ 3, CHI 2 SO	10/17	at CHI 4, CBJ 1	10/21	at CBJ 3, CHI 2	10/7	at CHI 5, CBJ 1		
4/4	CHI 4, at CBJ 3	3/27	CBJ 5, at CHI 2	4/9	at CBJ 5, CHI 4 OT	3/31	at CHI 3, CBJ 1	2/24	at CBJ 3, CHI 2		

SHUTOUTS

1/24/08, Leclaire 30 saves (1-0 at CHI); 3/26/08, Norrena 17 saves (4-0 at CBJ) **CBJ** 2

CHI 12/3/00, Thibault 29 saves (0-5 at CHI); 4/14/02, Thibault 28 saves (0-2 at CHI); 1/22/04, Anderson 30 saves (0-7 at CHI); 11/12/06, Boucher 28 saves (0-1 at CHI); 4/5/09, Khabibulin 20 saves (0-1 OT at CBJ); 1/14/10, Huet 24 saves (0-3 at CHI); 2/24/13, Crawford 28 saves (0-1 at CHI)

HAT TRICKS

CBJ 3/27/15, Atkinson against Crawford (2) and 1 EN (5-2 W at CHI)

CHI 1/10/12, Stalberg against Sanford (3) (2-5 L at CHI)

PENALTY SHOTS

CBJ 10/15/00, Vyborny goal against Tallas (1-2 L at CHI); 3/15/06, Fritsche unsuccessful against Khabibulin (2-3 L at CHI); 12/31/06, Nash unsuccessful against Khabibulin (3-1 W at CBJ); 4/8/09, Nash unsuccessful against Khabibulin (4-3 SOW at CHI); 3/25/10, Voracek goal against Huet (8-3 W at CBJ)

3/30/07, Keith unsuccessful against Boucher (1-3 L at CHI); 12/26/10, Skille unsuccessful against Garon (1-4 L at CHI) CHI 2

2018-19 COLUMBUS BLUE JACKETS MEDIA GUIDE / BLUEJACKETS.COM



COLORADO AVALANCHE

Pepsi Center / 1000 Chopper Cir. / Denver, CO 80204 coloradoavalanche.com / p: 303.405.1100 / @Avalanche



DIRECTORY

First Season: 1979-80

(Relocated from Quebec City in 1995)

Home Ice: Pepsi Center

Capacity: 17,809 (opened in 1999)

Playoff Appearances: 23 (most recent, 2017-18)

Stanley Cup Titles: 2 (1996 and 2001) **President & Governor:** Josh Kroenke **EVP & General Manager:** Joe Sakic

Head Coach: Jared Bednar

Assistant Coaches: Ray Bennett, Nolan Pratt **Public Relations Contact:** Jean Martineau

TV Play-by-Play: Marc Moser TV Color Analyst: Peter McNab Radio Play-by-Play: Conor McGahey

2018-19 SCHEDULE

HOME/AWAY START (ET) DATE Oct. 9, 2018 at CBJ 7:00 PM 9:00 PM Feb. 5, 2019 at COL

2017-18 SEASON

Record: 43-30-9, 95 pts. Home: 28-11-2, 58 pts. **Away:** 15-19-7, 37 pts.

Playoffs: Lost 4-2 (NSH) in First Round

LEADERS

Points: Nathan MacKinnon, 97 Goals: Nathan MacKinnon, 39 Assists: Nathan MacKinnon, 58

+/-: Patrik Nemeth, 27 **Def. Points:** Tyson Barrie, 57

Goaltending: Semyon Varlamov, 24-16-6, 2.68 GAA

SV%

1.000

.886

2017-18 RESULTS (1-1-0)

GP MIN

60

61

GA GAA

2.02

3.96

DATE Jan. 4, 2018 Mar. 8, 2018		at CC at CE	DL 2,) I (OT)	1	XTTN 3,763 5,236			Jon	atha		DERS ier / Sergei Bobrovsky llo / Semyon Varlamov			Mik	GO kko F h Jo	Rantan	en						
GOALS BY PERIOD Columbus	19	ST	2NI	3	3RD)	OT	то	TAL 5				SHOTS BY PERIOD Columbus		1ST 17	2NI 2	5	3RD		OT		78			
Colorado		2		1	3	;	0		6				Colorado		19	2	1	17		2		59			
POWER PLAY	G	DALS			ATTE				PCT				PENALTY KILLING	ŀ	(ILLS			ATTE			PC				
Columbus		1			8				12.5				Columbus		4			6			66				
Colorado		2			6	1		-	33.3				Colorado		/			8			87	7. 5			
	GP	G	Α	Р	+/-	PIM	PP	SH	GW	EN	ς	%	COLORADO	GP	G	Α	Р	+/-	PIM	PP	SH	GW	EN	s	%
Seth Jones	2	1	2	3	0	4	0	0	1	0	11	9.1	Mikko Rantanen	2	1	3	4	1	0	1	0	1	0	7	14.3
Thomas Vanek	1	2	0	2	3	0	0	0	0	0	8	25.0	Carl Soderberg	2	2	0	2	-1	0	0	0	0	0	3	66.7
Boone Jenner	2	1	1	2	2	0	0	0	0	0	6	16.7	Nathan MacKinnon	2	0	2	2	2	0	0	0	0	0	14	0.0
Zach Werenski	2	1	1	2	0	0	1	0	0	0	8	12.5	Gabriel Landeskog	2	1	0	1	-1	0	1	0	0	0	2	50.0
Pierre-Luc Dubois	2	0	2	2	0	4	0	0	0	0	2	0.0	Matt Nieto	2	1	0	1	1	0	0	0	0	0	2	50.0
GOALTEND	ΝI	G																							

COLUMBUS

Sergei Bobrovsky 1

Joonas Korpisalo 1

SV%

.938

.852

COLORADO

Jonathan Bernier

Semvon Varlamov 1

GP MIN

60

60

GA GAA

0.00

4.96

OLUMBUS VS. COLORADO ALL-TIME

SEASON	W-L-T-O	HOME	AWAY	GF-GA	SF-SA	PP	PK	PIM
2000-01	0-4-0-0	0-2-0-0	0-2-0-0	6-17	84-114	2-of-12	15-of-21	100-62
2001-02	0-4-0-0	0-2-0-0	0-2-0-0	2-16	103-113	1-of-17	8-of-11	43-75
2002-03	0-3-1-0	0-1-1-0	0-2-0-0	7-17	93-155	2-of-15	21-of-25	86-66
2003-04	1-3-0-0	1-1-0-0	0-2-0-0	8-19	154-150	4-of-25	9-of-15	66-78
2005-06	0-3-1	0-2-0	0-1-1	3-12	109-149	0-of-11	14-of-21	59-37
2006-07	1-3-0	0-2-0	1-1-0	8-11	113-115	1-of-19	11-of-14	49-49
2007-08	2-2-0	2-0-0	0-2-0	11-13	99-105	1-of-12	13-of-16	70-54
2008-09	4-0-0	2-0-0	2-0-0	17-6	104-113	2-of-10	14-of-17	66-44
2009-10	0-4-0	0-2-0	0-2-0	7-16	110-113	3-of-15	11-of-14	44-44
2010-11	1-2-1	1-1-0	0-1-1	9-15	128-124	1-of-10	11-of-13	60-56
2011-12	2-1-1	0-1-1	2-0-0	9-9	117-127	2-of-13	9-of-10	58-54
2012-13	2-1-0	1-0-0	1-1-0	6-8	97-79	2-of-12	7-of-8	51-57
2013-14	0-1-1	0-0-1	0-1-0	5-8	64-51	0-of-5	0-of-4	19-15
2014-15	1-1-0	0-1-0	1-0-0	4-7	71-62	0-of-5	8-of-10	20-8
2015-16	2-0-0	1-0-0	1-0-0	6-4	57-64	1-of-8	8-of-9	21-21
2016-17	1-0-1	0-0-1	1-0-0	5-5	79-47	0-of-5	3-of-4	15-17
2017-18	1-1-0	1-0-0	0-1-0	5-6	78-59	1-of-8	4-of-6	14-18
TOTAL	18-33-1-5	9-15-1-3	9-18-0-2	118-189	1,660-1,740	23-of-202	166-of-218	841-755

Current Streak: Last 10 Games: **Last Win: Last Regulation Loss:** Most Lopsided Win:

Most Lopsided Loss: Last Tie: Last OT Game: OT Record (W-L-T): Most Goals Scored: **Most Goals Allowed:** Most Goals, Both Teams:

Longest Win Streak: Longest Pts. Streak:

Longest Pointless Streak: Longest Winless Streak:

OVERALL 1-0-0 since 3/8/18

5-3-2 3/8/18, 5-4 OT at CBJ 1/4/18, 0-2 at COL 5, 1/2/09 (6-1 at COL) 6, 1/6/04 (0-6 at COL) 1/28/03, 2-2 at CBJ 3/8/18, 5-4 OTW at CBJ 4-5-1

6, 1/2/09 (6-1 W at COL) 6, 1/6/04 (0-6 L at COL) 9, 5x (3/8/18, 5-4 OTW at CBJ) 4, 10/30/08 - 2/10/09

10, 10/14/00 - 1/23/03

14, 10/14/00 - 1/6/04 (0-13-1-0)

AT CBJ

2-0-1 since 1/16/16 4-3-3 3/8/18, 5-4 OT 3/7/15, 0-4

3, 2x (2/10/09 most recent, 3-0) 5, 3x (2/24/12 most recent, 0-5) 1/28/03, 2-2

3/8/18, 5-4 OTW 3-3-1

5, 3x (3/8/18 most recent, 5-4 OTW) 5, 7x (2/24/12 most recent, 0-5 L) 9, 3x (3/8/18 most recent, 5-4 OTW)

11/21 COL 3, at CBJ 2 OT

CBJ 3, at COL 2

4, 12/5/07 - 2/10/09

4, 2x, 10/24/15 - 12/1/16, most recent (3-0-0-1) 4, 12/5/07 - 2/10/09 (4-0-0-0) 5, 4/2/04 - 11/17/06 6, 10/18/00 - 3/13/03 (0-5-1-0) AT COL

0-1-0 since 1/4/18 6-3-1 12/1/16, 3-2 1/4/18, 0-2 5, 1/2/09 (6-1) 6, 1/6/04 (0-6) None

4/15/13, 4-3 OTW 1-2-0 6, 1/2/09 (6-1 W)

6, 1/6/04 (0-6 L)

9, 2x (3/22/11 most recent, 4-5 SOL) 3, 1/4/15 - 12/1/16

3, 2x, 1/4/15 - 12/1/16, most recent

8, 10/14/00 - 1/6/04

at COL 2, CBJ 0

at CBJ 5, COL 4 OT

1/4

3/8

10, 10/14/00 - 3/2/06 (0-9-0-1)

ALL-TIME RESULTS

at COL 5, CBJ 3

COL 3, at CBJ 2 OT

1/4

3/7

2000-01	(0-4-0-0)	2001-02	(0-4-0-0)	2002-03	(0-3-1-0)	2003-0	4 (1-3-0-0)	2005-0	6 (0-3-1)	2006-07	7 (1-3-0)
10/14	at COL 3, CBJ 1	10/20	COL 5, at CBJ 0	11/12	at COL 5, CBJ 4	12/6	at COL 5, CBJ 1	11/25	COL 5, at CBJ 0	11/1	COL 5, at CBJ 3
10/18	COL 5, at CBJ 1	12/8	COL 2, at CBJ 0	1/23	at COL 5, CBJ 0	1/6	at COL 6, CBJ 0	1/7	at COL 3, CBJ 2 SO	11/17	COL 3, at CBJ 0
11/22	at COL 5, CBJ 2	12/12	at COL 5, CBJ 1	1/28 a	t CBJ 2, COL 2 OT	2/28	at CBJ 5, COL 4 OT	2/10	COL 4, at CBJ 1	12/5	CBJ 3, at COL 0
1/10	COL 4, at CBJ 2	3/6	at COL 4, CBJ 1	3/13	COL 5, at CBJ 1	4/2	COL 4, at CBJ 2	3/2	at COL 1, CBJ 0	2/27	at COL 3, CBJ 2
2007-08	(2-2-0)	2008-09	(4-0-0)	2009-10	(0-4-0)	2010-11	1 (1-2-1)	2011-12	2 (2-1-1)	2012-13	(2-1-0)
10/13	at COL 5, CBJ 1	10/30	CBJ 4, at COL 2	12/5	COL 3, at CBJ 2	10/30	at COL 5, CBJ 1	10/12	COL 3, at CBJ 2 SO	1/24	at COL 4, CBJ 0
12/5	at CBJ 5, COL 4	1/2	CBJ 6, at COL 1	12/19	at COL 5, CBJ 2	11/12	COL 5, at CBJ 1	2/24	COL 5, at CBJ 0	3/3	at CBJ 2, COL 1 OT
12/12	at CBJ 4, COL 1	1/13	at CBJ 4, COL 3	1/2	COL 3, at CBJ 2	2/11	at CBJ 3, COL 1	3/1	CBJ 2, at COL 0	4/15	CBJ 4, at COL 3 OT
1/20	at COL 3, CBJ 1	2/10	at CBJ 3, COL 0	2/2	at COL 5, CBJ 1	3/22	at COL 5, CBJ 4 SO	4/5	CBJ 5, at COL 2		
2013-14	(0-1-1)	2014-15	(1-1-0)	2015-16	(2-0-0)	2016-17	7 (1-0-1)	2017-1	8 (1-1-0)		

12/1

SHUTOUTS

12/31

4/1

12/5/06, Norrena 42 saves (3-0 at COL); 2/10/09, LaCosta 31 saves (3-0 at CBJ); 3/1/12, Mason 33 saves (2-0 at COL) CBJ 3

COL 10/20/01, Roy 24 saves (0-5 at CBJ); 12/8/01, Roy 26 saves (0-2 at CBJ); 1/23/03, Roy 18 saves (0-5 at COL); 11

1/6/04, Aebischer 35 saves (0-6 at COL); 11/25/05, Aebischer 35 saves (0-5 at CBJ); 3/2/06, Aebischer 24 saves (0-1 at COL); 11/17/06, Budaj 25 saves (0-3 at CBJ); 2/24/12, Varlamov 28 saves (0-5 at CBJ); 1/24/13, Varlamov 33 saves (0-4 at COL);

CBJ 4, at COL 3

at CBJ 2, COL 1

3/7/15, Varlamov 44 saves (0-4 at CBJ); 1/4/18, Bernier 34 saves (0-2 at COL)

10/24

1/16

HAT TRICKS

CBJ 4/5/12, Atkinson against Varlamov (3) (5-2 W at COL)

CBJ 4, at COL 3

COL 4, at CBJ 0

COL 2 3/13/03, Sakic against Denis (3) (1-5 L at CBJ); 10/13/07, Sakic against Leclaire (3) (1-5 L at COL)

PENALTY SHOTS

CBJ 1/2/09, Nash goal against Budaj (6-1 W at COL) 1

COL 12/12/01, Podein unsuccessful against Denis (1-5 L at COL); 1/23/03, McAmmond unsuccessful against Denis (0-5 L at COL); 3

2/28/04, Kariya unsuccessful against Denis (5-4 OTW at CBJ)



DALLAS STARS

American Airlines Center / 2500 Victory Ave. / Dallas, TX 75219 dallasstars.com / p: 214.387.5500 / @DallasStars



DIRECTORY

First Season: 1967-68

(Relocated from Minneapolis-St. Paul in 1993)

Home Ice: American Airlines Center **Capacity:** 18,532 (opened in 2001)

Playoff Appearances: 31 (most recent, 2015-16)

Stanley Cup Titles: 1 (1999) General Manager: Jim Nill Head Coach: Jim Montgomery

Assistant Coaches:

Rick Bowness, Stu Barnes, Todd Nelson **Public Relations Contact:** Tom Holy

Play-by-Play: Josh Bogorad **Color Analyst:** Daryl Reaugh

ATTN

2018-19 SCHEDULE

 DATE
 HOME/AWAY
 START (ET)

 Nov. 6, 2018
 at CBJ
 7:00 PM

 Nov. 12, 2018
 at DAL
 8:30 PM

2017-18 SEASON

Record: 42-32-8, 92 pts. **Home:** 26-12-3, 55 pts. **Away:** 16-20-5, 37 pts. **Playoffs:** Did not qualify

LEADERS

Points: Jamie Benn, 79 **Goals:** Tyler Seguin, 40 **Assists:** John Klingberg, 59 +/-: Radek Faska, 21

Def. Points: John Klingberg, 67

GWG GOAL

Goaltending: Ben Bishop, 26-17-5, 2.49 GAA

2017-18 RESULTS (2-0-0)

GP MIN

65

60

GA GAA

0.92

1.00

RESULT

DATE

COLUMBUS

Joonas Korpisalo 1

Sergei Bobrovsky 1

Jan. 2, 2018 Jan. 18, 2018		CBJ 2 at CB	, at D		(SO)	1	7,235 7,574			Ser	gei		rsky / Ben Bishop alo / Ben Bishop			Oli	ver E	jorkst Panar							
GOALS BY PERIOD	19	ST	2ND		3RD)	ОТ	то	TAL				SHOTS BY PERIOD		1ST	2NI	D	3RD)	от	тот	AL			
Columbus		1	0		2)	0		3				Columbus		19	1	5	17	7	1		52			
Dallas		0	0		2	!	0		2				Dallas		14	2	0	20)	4		58			
POWER PLAY	G	DALS		P	TTE	иртѕ		1	РСТ				PENALTY KILLING		KILLS			ATTE	MPTS		P	СТ			
Columbus		0			3				0.0				Columbus		4			4	Ļ		100	0.0			
Dallas		0			4				0.0				Dallas		3			3			100	0.0			
SKATERS																									
COLUMBUS	GP	G	Α	Р	+/-	PIM	PP	SH	GW	EN	S	%	DALLAS	GP	G	Α	Р	+/-	PIM	PP	SH	GW	EN	S	%
Oliver Bjorkstrand	2	2	0	2	2	0	0	0	1	0	6	33.3	Alexander Radulov	2	1	0	1	-1	2	0	0	0	0	5	20.0
Lukas Sedlak	2	0	2	2	3	0	0	0	0	0	1	0.0	Devin Shore	2	1	0	1	0	0	0	0	0	0	4	25.0
Jordan Schroeder	2	1	0	1	1	0	0	0	0	0	1	100.0	Jamie Benn	2	0	1	1	2	2	0	0	0	0	4	0.0
Matt Calvert	2	0	1	1	2	0	0	0	0	0	3	0.0	Dan Hamhuis	2	0	1	1	0	0	0	0	0	0	4	0.0
Seth Jones	2	0	1	1	0	0	0	0	0	0	5	0.0	John Klingberg	2	0	1	1	1	0	0	0	0	0	4	0.0
		_																							
GOALTENE	DIN	G																							

W/L GOALTENDERS

SV%

.972

36

DALLAS

Ben Bishop

GP MIN

123

GA GAA

1.46

SV%

.942

DLUMBUS VS. DALLAS ALL-TIME

SEASON	W-L-T/O	HOME	AWAY	GF-GA	SF-SA	PP	PK	PIM
2000-01	1-3-0-0	1-1-0-0	0-2-0-0	5-13	88-106	2-of-9	13-of-16	41-29
2001-02	0-4-0-0	0-2-0-0	0-2-0-0	8-16	102-116	2-of-11	11-of-14	49-43
2002-03	1-2-0-1	1-1-0-0	0-1-0-1	8-11	87-144	3-of-16	20-of-20	65-68
2003-04	0-4-0-0	0-2-0-0	0-2-0-0	7-12	86-117	3-of-18	10-of-11	40-62
2005-06	1-3-0	1-1-0	0-2-0	13-18	92-126	4-of-24	20-of-27	54-50
2006-07	3-1-0	1-1-0	2-0-0	7-7	105-101	0-of-13	18-of-22	50-32
2007-08	1-1-2	0-0-2	1-1-0	8-8	121-111	4-of-19	17-of-17	55-58
2008-09	1-1-2	0-1-1	1-0-1	15-18	136-101	3-of-17	14-of-17	95-65
2009-10	3-1-0	2-0-0	1-1-0	9-5	129-103	4-of-16	16-of-16	58-69
2010-11	2-2-0	1-1-0	1-1-0	5-8	127-101	1-of-12	18-of-21	78-50
2011-12	1-3-0	0-2-0	1-1-0	10-12	112-123	4-of-15	11-of-12	33-39
2012-13	2-0-1	1-0-1	1-0-0	9-7	82-96	2-of-12	6-of-8	32-40
2013-14	2-0-0	1-0-0	1-0-0	7-3	45-67	2-of-5	5-of-7	16-12
2014-15	1-1-0	0-1-0	1-0-0	6-6	55-61	2-of-9	6-of-6	24-24
2015-16	1-1-0	1-0-0	0-1-0	7-8	68-77	1-of-4	6-of-6	29-25
2016-17	2-0-0	1-0-0	1-0-0	6-2	54-70	1-of-4	9-of-9	28-18
2017-18	2-0-0	1-0-0	1-0-0	3-2	52-58	0-of-3	4-of-4	10-8
TOTAL	24-27-0-6	12-13-0-4	12-14-0-2	133-156	1,541-1,678	38-of-207	204-of-233	757-692

Current Streak: Last 10 Games: **Last Win:**

Last Regulation Loss: Most Lopsided Win: **Most Lopsided Loss:**

Last Tie: Last OT Game: OT Record (W-L-T): **Most Goals Scored: Most Goals Allowed: Most Goals, Both Teams: Longest Win Streak:**

Longest Pts. Streak: **Longest Pointless Streak:**

Longest Winless Streak:

OVERALL 5-0-0 since 12/29/15 8-2-0

1/18/18, 2-1 SO at CBJ 12/15/15, 1-5 at DAL

3, 4x (10/22/16 most recent, 3-0 at DAL) 3, 12/29/15 (6-3) 4, 3x (12/15/15 most recent, 1-5 at DAL) 4, 1/31/09 (3-7)

None

1/18/18, 2-1 SOW at CBJ

7-6-0

6, 12/29/15 (6-3 W at CBJ) 7, 1/31/09 (3-7 L at CBJ) 11, 12/18/08 (5-6 SOL at DAL)

5, 12/29/15 - current 5, 2x, 12/29/15 - current, most recent (5-0-0-0) 4, 2/16/09 - 12/6/10 (3-0-0-1)

9, 1/22/03 - 4/11/06

10, 11/17/02 - 4/11/06 (0-9-0-1)

AT CBJ

3-0-0 since 12/29/15 5-4-1 1/18/18, 2-1 SO 10/14/14, 2-4 None

1/18/18, 2-1 SOW 5-4-0

6, 12/29/15 (6-3 W) 7, 1/31/09 (3-7 L) 10, 1/31/09 (3-7 L)

3, 2x, 12/29/15 - current, most recent

4, 3/11/03 - 12/21/05

4, 2x, 10/17/07 - 2/16/09, most recent (0-1-0-3)

AT DAL

2-0-0 since 10/22/16 7-3-0 1/2/18, 2-1 12/15/15, 1-5

3, 3x (10/22/16 most recent, 3-0) 4, 2x, (12/15/15 most recent, 1-5)

None

12/18/08, 5-6 SOL

2-2-0

at CBJ 2, DAL 1 SO

5, 2x (12/18/08 most recent, 5-6 SOL) 6, 2x (12/18/08 most recent, 5-6 SOL)

11, 12/18/08 (5-6 SOL) 4, 12/29/11 - 1/6/15

4, 2x, 12/29/11 - 1/6/15, most recent (4-0-0-0)

5, 1/22/03 - 4/11/06

10, 11/1/00 - 4/11/06 (0-9-0-1)

ALL-TIME RESULTS

2000-01	(1-3-0-0)	2001-02	(0-4-0-0)	2002-03	(1-2-0-1)	2003-04	(0-4-0-0)	2005-0	6 (1-3-0)	2006-0	07 (3-1-0)
11/1	at DAL 4, CBJ 0	12/22	DAL 4, at CBJ 2	11/1	at CBJ 4, DAL 2	10/25	DAL 3, at CBJ 2	11/18	at DAL 6, CBJ 3	12/12	CBJ 3, at DAL 1
11/14	at CBJ 3, DAL 2	1/21	DAL 5, at CBJ 3	11/17 a	it DAL 3, CBJ 2 OT	12/27	DAL 4, at CBJ 3	12/21	DAL 5, at CBJ 3	3/2	CBJ 3, at DAL 2 SO
11/24	at DAL 3, CBJ 0	1/28	at DAL 4, CBJ 2	1/22	at DAL 4, CBJ 2	2/4	at DAL 1, CBJ 0	4/11	at DAL 3, CBJ 2	3/9	DAL 3, at CBJ 0
11/25	DAL 4, at CBJ 2	4/1	at DAL 3, CBJ 1	3/11	DAL 2, at CBJ 0	3/3	at DAL 4, CBJ 2	4/18	at CBJ 5, DAL 4 OT	4/5	at CBJ 2, DAL 1 OT
2007-08	(1-1-2)	2008-09	(1-1-2)	2009-10	(3-1-0)	2010-11	(2-2-0)	2011-12	(1-3-0)	2012-1	3 (2-0-1)
10/17 D	OAL 3, at CBJ 2 SO	10/10 CE	BJ 5, at DAL 4 OT	11/19	CBJ 4, at DAL 1	12/6 a	t CBJ 3, DAL 2 SO	10/15	at DAL 4, CBJ 2	1/28	at CBJ 2, DAL 1
12/3 C	OAL 2, at CBJ 1 SO	12/18 at	DAL 6, CBJ 5 SO	12/23	at DAL 3, CBJ 1	12/18	DAL 2, at CBJ 1	10/18	DAL 3, at CBJ 2	2/26	DAL 5, at CBJ 4 OT
1/19	at DAL 3, CBJ 1	1/31	DAL 7, at CBJ 3	1/10	at CBJ 2, DAL 0	2/13	CBJ 2, at DAL 1	12/29	CBJ 4, at DAL 1	4/25	CBJ 3, at DAL 1
1/22	CBJ 4, at DAL 2	2/16 D	AL 3, at CBJ 2 SO	2/4	at CBJ 2, DAL 1	4/5	at DAL 3, CBJ 0	2/9	DAL 4, at CBJ 2		
2013-14	(2-0-0)	2014-15	(1-1-0)	2015-16	(1-1-0)	2016-17	(2-0-0)	2017-18	3 (2-0-0)		
3/4	at CBJ 4, DAL 2	10/14	DAL 4, at CBJ 2	12/15	at DAL 5, CBJ 1	10/22	CBJ 3, at DAL 0	1/2	CBJ 2, at DAL 1		

11/1

at CBJ 3, DAL 2 OT

1/18

SHUTOUTS

4/9

CBJ 2 1/10/10, Garon 26 saves (2-0 at CBJ); 10/22/16, Bobrovsky 32 saves (3-0 at DAL)

12/29

CBJ 4, at DAL 2

DAL 11/1/00, Belfour 14 saves (0-4 at DAL); 11/24/00, Belfour 23 saves (0-3 at DAL); 3/11/03, Tugnutt 25 saves (0-2 at CBJ); 6 2/4/04, Turco 18 saves (0-1 at DAL); 3/9/07, Turco 30 saves (0-3 at CBJ); 4/5/11, Lehtonen 23 saves (0-3 at DAL)

at CBJ 6, DAL 3

HAT TRICKS

0 CBJ

CBJ 3, at DAL 1

1/6

DAL 3/3/04, Guerin against against Denis (3) (2-4 L at DAL); 12/18/08, Eriksson against Leclaire (3) (5-6 SOL at DAL); 10/14/14, Seguin against Bobrovsky (2) and 1 EN (2-4 L at CBJ)

PENALTY SHOTS

CBJ 10/22/16, Atkinson unsuccessful against Lehtonen (3-0 W at DAL)

DAL 0



DETROIT RED WINGS

Little Caesars Arena / 2645 Woodward Ave. / Detroit, MI 48201 detroitredwings.com / p: 313.471.7000 / @DetroitRedWings



DIRECTORY

First Season: 1926-27

Home Ice: Little Caesars Arena **Capacity:** 19,515 (opened in 2017)

Playoff Appearances: 64 (most recent, 2015-16) Stanley Cup Titles: 11 (most recent, 2008) EVP and General Manager: Ken Holland

Head Coach: Jeff Blashill **Assistant Coaches:**

Dan Bylsma, Doug Houda, Pat Ferschweiler **Public Relations Contact:** Todd Beam

TV Play-by-Play: Ken Daniels

TV Color Analyst: Mickey Redmond Radio Play-by-Play: Ken Kal

Radio Color Analyst: Paul Woods

2018-19 SCHEDULE

 DATE
 HOME/AWAY
 START (ET)

 Oct. 4, 2018
 at DET
 7:30 PM

 Oct. 30, 2018
 at CBJ
 7:00 PM

 Nov. 26, 2018
 at DET
 7:30 PM

2017-18 SEASON

Record: 30-39-13, 73 pts. **Home:** 16-16-9, 41 pts. **Away:** 14-23-4, 32 pts. **Playoffs:** Did not qualify

LEADERS

Points: Dylan Larkin, 63
Goals: Anthony Mantha, 24
Assists: Dylan Larkin, 47
+/-: Darren Helm, 3

Def. Points: Mike Green, 33

GW GOAL

Goaltending: Jimmy Howard, 22-27-9, 2.85

73

.918

.917

2017-18 RESULTS (3-0-0)

DECLIIT

2.24

Nov. 11, 2017 Mar. 9, 2018 Apr. 3, 2018		at CB	2, at [3J 3, [DET 1 (DET 2 DET 4 (1 1	9,515 7,284 8,477			Ser Ser	gei E gei E	Bobrovs	Sky / Jimmy Howard Sky / Jared Coreau Sky / Jimmy Howard			Ja Se	w GOA ack Joh eth Jon erre-Lu	nson es							
GOALS BY PERIOR	D 1	ST	2N[3RD	ı	от	то	TAL				SHOTS BY PERIOD	ı	1ST		ND	3RD		от	тот				
Columbus		3		3	2		1		9				Columbus		31		45	29		4		09			
Detroit		4		ı	2		0		/				Detroit		30		22	26	'	6		84			
POWER PLAY	G	OALS		A	TTEN	ЛРТS			РСТ				PENALTY KILLING		KILLS		A	TTEN	/IPTS		P	СТ			
Columbus		3			9			3	33.3				Columbus		3			5			60	0.0			
Detroit		2			5			4	40.0				Detroit		6			9			66	5.7			
SKATERS																									
COLUMBUS	GP	G	Α	Р	+/-	PIM	PP	SH	GW	EN	S	%	DETROIT	GF	G	Α	P	+/-	PIM	PP	SH	GW	EN	S	%
Seth Jones	3	2	3	5	1	0	0	0	1	0	10	20.0	Henrik Zetterberg	3	0	3	3	1	0	0	0	0	0	6	0.0
Artemi Panarin	3	2	3	5	-1	0	1	0	0	0	15	13.3	Andreas Athanasio	u 3	2	0	2	0	0	0	0	0	0	7 2	28.6
Cam Atkinson	3	2	1	3	-1	0	2	0	0	0	15	13.3	Darren Helm	3	2	0	2	1	2	0	0	0	0	7 2	28.6
Oliver Bjorkstrand	3	0	3	3	3	0	0	0	0	0	4	0.0	Tyler Bertuzzi	2	2	0	2	0	0	1	0	0	0	6 3	33.3
David Savard	3	0	2	2	0	0	0	0	0	0	10	0.0	Gustav Nyquist	3	1	1	2	0	0	1	0	0	0	11	9.1
GOALTENI	אום	ıc																							
COLUMBUS	GP N	ΛIN	GA	GAA	۱ S	o v	V L	. 0	TL	SA		SV%	DETROIT (GP I	MIN	GA	GAA	SC) W	L	. 01	ΓL	SA	S۱	/%

W/I CONTENDED

Sergei Bobrovsky 3 188

.917

Jimmy Howard

Jared Coreau

128

2.81

OLUMBUS VS. DETROIT ALL-TIME

SEASON	W-L-T-O	HOME	AWAY	GF-GA	SF-SA	PP	PK	PIM
2000-01	1-2-0-2	1-0-0-2	0-2-0-0	8-14	133-177	4-of-21	19-of-22	58-60
2001-02	1-2-0-2	0-0-0-2	1-2-0-0	9-15	135-157	1-of-19	13-of-17	48-67
2002-03	0-4-1-0	0-2-1-0	0-2-0-0	13-19	147-155	1-of-28	17-of-19	75-73
2003-04	2-4-0-0	1-2-0-0	1-2-0-0	13-17	163-193	2-of-25	17-of-19	54-74
2005-06	1-5-2	0-4-0	1-1-2	18-37	203-305	3-of-39	35-of-44	105-80
2006-07	3-5-0	2-2-0	1-3-0	14-28	219-260	6-of-51	36-of-40	86-108
2007-08	3-4-1	2-1-1	1-3-0	20-24	181-250	8-of-41	28-of-40	94-98
2008-09	3-3-0	2-1-0	1-2-0	17-18	138-208	2-of-22	20-of-26	71-65
2009-10	1-4-1	1-1-1	0-3-0	8-18	163-212	1-of-16	19-of-25	88-60
2010-11	2-3-1	1-2-0	1-1-1	13-16	187-197	3-of-28	20-of-22	51-59
2011-12	2-3-1	2-1-0	0-2-1	16-22	172-190	4-of-26	19-of-28	77-76
2012-13	4-0-1	2-0-1	2-0-0	15-9	130-159	5-of-24	24-of-25	83-81
2013-14	2-1-0	2-0-0	0-1-0	9-5	102-105	3-of-10	9-of-10	24-22
2014-15	2-1-0	0-1-0	2-0-0	3-6	83-112	1-of-9	9-of-12	34-29
2015-16	1-1-1	1-1-0	0-0-1	7-7	89-85	3-of-11	8-of-9	27-27
2016-17	3-0-0	1-0-0	2-0-0	9-4	91-95	0-of-4	6-of-9	32-22
2017-18	3-0-0	2-0-0	1-0-0	9-7	109-84	3-of-9	3-of-5	10-18
TOTAL	34-42-1-12	20-18-1-7	14-24-0-5	201-266	2,445-2,944	50-of-383	302-372	1,017-1,019

Current Streak: Last 10 Games: Last Win: **Last Regulation Loss:**

Most Lopsided Win: **Most Lopsided Loss:** Last Tie: **Last OT Game:** OT Record (W-L-T):

Most Goals Scored: Most Goals Allowed: Most Goals, Both Teams: Longest Win Streak:

Longest Pts. Streak: **Longest Pointless Streak: Longest Winless Streak:**

OVERALL 6-0-0 since 12/9/16

8-1-1 4/3/18, 5-4 OT at CBJ 3/17/16, 1-3 at CBJ 6, 3/7/09 (8-2 at DET) 8, 11/11/09 (1-9 at CBJ) 4/4/03, 5-5 at CBJ 4/3/18, 5-4 OTW at CBJ 11-12-1

8, 3/7/09 (8-2 W at DET) 9, 11/11/09 (1-9 L at CBJ) 11, 3x (1/15/11 most recent, 5-6 OTL at DET)

6, 12/9/16 - current 6, 2x, 12/9/16 - current, most recent (6-0-0-0)

5, 3/19/08 - 1/6/09 8, 3/21/02 - 11/19/03 (0-6-1-1)

AT CBJ

3-0-0 since 2/11/17 8-2-0 4/3/18, 5-4 OT 3/17/16, 1-3

3, 4x (3/11/14 most recent, 4-1)

8, 11/11/09 (1-9) 4/4/03, 5-5 4/3/18, 5-4 OTW 5-7-1

5, 3x (4/3/18, most recent, 5-4 OTW) 9, 11/11/09 (1-9 L) 11, 12/28/06 (4-7 L)

4, 2/2/13 - 3/25/14 6, 3/28/12 - 3/25/14 (5-0-0-1) 6, 3/11/04 - 4/8/06

6, 3/11/04 - 4/8/06 (0-6-0-0)

AT DET

5-0-1 since 12/16/14 7-2-1 11/11/17, 2-1 SOW 10/15/13, 1-2 6, 3/7/09 (8-2)

5, 2x (3/26/12 most recent, 2-7)

None 11/11/17, 2-1 SOW 6-5-0 8, 3/7/09 (8-2 W)

7, 3/26/12 (2-7 L) 11, 2x (1/15/11 most recent, 5-6 OTL)

3, 12/9/16 - current

6, 12/16/14 - current (5-0-0-1) 4, 4x, 12/26/09 - 11/28/10 most recent

5, 12/26/09 - 1/15/11 (0-4-0-1)

ALL-TIME RESULTS

2000-0	1 (1-2-0-2)	2001-02	(1-2-0-2)	2002-0	3 (0-4-1-0)	2003-04	4 (2-4-0-0)	2005-0	6 (1-5-2)	2006-0	7 (3-5-0)
10/22	DET 2, at CBJ 1 OT	10/16 a	it DET 4, CBJ 3	12/14	at DET 6, CBJ 4	10/22	at DET 4, CBJ 1	10/22	DET 6, at CBJ 0	11/4	at DET 4, CBJ 1
10/28	at DET 4, CBJ 1	11/21 DET	1, at CBJ 0 OT	12/23	DET 1, at CBJ 0	11/19	at DET 5, CBJ 1	10/24	DET 6, at CBJ 2	12/18	at CBJ 4, DET 3
1/31	DET 3, at CBJ 2 OT	12/27 a	it DET 5, CBJ 1	12/26	at DET 4, CBJ 2	11/20	at CBJ 3, DET 0	12/20	at DET 4, CBJ 3 SO	12/20	at DET 5, CBJ 0
2/16	at DET 4, CBJ 2		CBJ 3, at DET 2	3/3	DET 3, at CBJ 2	3/11	DET 4, at CBJ 2	12/31	at DET 5, CBJ 2	12/28	DET 7, at CBJ 4
4/3	at CBJ 2, DET 1	3/21 DET	3, at CBJ 2 OT	4/4	at CBJ 5, DET 5 OT	3/31	DET 3, at CBJ 2	1/18	DET 4, at CBJ 0	1/19	at CBJ 3, DET 1
						4/3	CBJ 4, at DET 1	3/25	CBJ 5, at DET 4 SO	3/22	CBJ 2, at DET 1 SO
								4/7	at DET 6, CBJ 5 SO	4/1	DET 4, at CBJ 1
								4/8	DET 4, at CBJ 2	4/3	at DET 3, CBJ 0
2007-0	8 (3-4-1)	2008-09	(3-3-0)	2009-1	0 (1-4-1)	2010-11	(2-3-1)	2011-12	2 (2-3-1)	2012-13	3 (4-0-1)
11/9	at DET 4, CBJ 1	11/28 a	t DET 5, CBJ 3	11/11	DET 9, at CBJ 1	11/26	DET 2, at CBJ 1	10/21	at DET 5, CBJ 2	1/21	DET 4, at CBJ 3 SO
11/18	DET 5, at CBJ 4 SO	1/6 a	t DET 3, CBJ 0	12/26	at DET 2, CBJ 1	11/28	at DET 4, CBJ 2	10/25	at CBJ 4, DET 1	2/2	at CBJ 4, DET 2
11/24	at CBJ 3, DET 2 SO	1/27 at Cl	BJ 3, DET 2 OT	12/28	at CBJ 1, DET 0 OT	1/14	at CBJ 3, DET 2 SO	1/21	at DET 3, CBJ 2 SO	2/21	CBJ 3, at DET 2
2/15	CBJ 5, at DET 1	2/13 a	it CBJ 3, DET 2	4/1	at DET 3, CBJ 2	1/15	at DET 6, CBJ 5 OT	2/28	DET 5, at CBJ 2	3/9	at CBJ 3, DET 0
3/16	at CBJ 4, DET 3	3/7 C	BJ 8, at DET 2	4/7	at DET 4, CBJ 3	2/4	CBJ 3, at DET 0	3/26	at DET 7, CBJ 2	3/10	CBJ 3, at DET 2 SO
3/19	at DET 3, CBJ 1	3/15 E	DET 4, at CBJ 0	4/9	DET 1, at CBJ 0 SO	3/17	DET 2, at CBJ 0	3/28	at CBJ 4, DET 2		
3/22	DET 4, at CBJ 1										
4/3	at DET 3, CBJ 2										
2013-14	1 (2-1-0)	2014-15	(2-1-0)	2015-16	6 (1-1-1)	2016-17	(3-0-0)	2017-18	3 (3-0-0)		
10/15	at DET 2, CBJ 1	11/18 D	ET 5, at CBJ 0	2/23	at DET 2, CBJ 1 SO	12/9	CBJ 4, at DET 1	11/11	CBJ 2, at DET 1 SO		
3/11	at CBJ 4, DET 1	12/16 CBJ 1	, at DET 0 SO	3/8	at CBJ 5, DET 3	2/7	CBJ 3, at DET 2 OT	3/9	at CBJ 3, DET 2		
3/25	at CBJ 4, DET 2	3/12 CI	BJ 3, at DET 1	3/17	DET 3, at CBJ 1	2/11	at CBJ 2, DET 1	4/3	at CBJ 5, DET 4 OT		

SHUTOUTS

CBJ 6 11/20/03, Denis 25 saves (3-0 at CBJ); 12/28/09, Mason 34 saves (1-0 OT at CBJ); 4/9/10, Mason 45 saves (0-1 SO at CBJ); 2/4/11, Mason 34 saves (3-0 at DET); 3/9/13, Bobrovsky 30 saves (3-0 at CBJ); 12/16/14, Bobrovsky 30 Saves (1-0 SO at DET) DET 12 11/21/01, Legace 38 saves (0-1 OT at CBJ); 12/23/02, Joseph 33 saves (0-1 at CBJ); 10/22/05, Legace 17 saves (0-6 at CBJ); 1/18/06, Osgood 26 saves (0-4 at CBJ); 12/20/06, Hasek 27 saves (0-5 at DET); 4/3/07, Hasek 35 saves (0-3 at DET); 1/6/09, Conklin 23 saves (0-3 at DET); 3/15/09, Osgood 23 saves (0-4 at CBJ); 4/9/10, Howard 22 saves (0-1 SO at CBJ); 3/17/11, MacDonald 37 saves (0-2 at CBJ); 11/18/14, Howard 28 Saves (0-5 at CBJ); 12/16/14, Howard 29 Saves (1-0 SO at DET)

HAT TRICKS

CBJ 3 4/7/06, Nash against Legace (3) (5-6 SOL at DET); 1/27/09, Nash against Osgood (3) (3-2 OTW at CBJ); 3/7/09, Nash against Osgood (2) and Conklin (1) (8-2 W at DET) DET 3 10/22/05, Williams against Denis (3) (0-6 L at CBJ); 12/28/06, Cleary against Norrena (3) (4-7 L at CBJ);

3/19/08, Zetterberg against Norrena (3) (1-3 L at DET)

PENALTY SHOTS

CBJ 11/26/10, Boll unsuccessful against Howard (1-2 L at CBJ); 11/11/17, Anderson unsuccessful against Howard (2-1 OTW at DET) 4/9/10, Bertuzzi unsuccessful against Mason (0-1 SOL at CBJ) DET



EDMONTON OILERS

Rogers Place / 10220 104 Ave. NW / Edmonton, AB T5J 448 edmontonoilers.com / p: 780.414.4000 / @EdmontonOilers



DIRECTORY

First Season: 1979-80 Home Ice: Rogers Place

Capacity: 18,641 (opened in 2016)

Playoff Appearances: 21 (most recent, 2016-17)
Stanley Cup Titles: 5 (most recent, 1990)
President & General Manager: Peter Chiarelli
Senior VP of Hockey Operations: Craig MacTavish

Head Coach: Todd McLellan

Assistant Coaches:

Glen Gulutzan, Trent Yawney, Manny Viveiros

Public Relations Contact: J.J. Hebert

TV Play-by-Play: Kevin Quinn TV Color Analyst: Drew Remenda Radio Play-by-Play: Jack Michaels Radio Color Analyst: Bob Stauffer

2018-19 SCHEDULE

 DATE
 HOME/AWAY
 START (ET)

 Mar. 2, 2019
 at CBJ
 2:00 PM

 Mar. 21, 2019
 at EDM
 9:00 PM

2017-18 SEASON

Record: 36-40-6, 78 pts. **Home:** 19-18-4, 42 pts. **Away:** 17-22-2, 36 pts. **Playoffs:** Did not qualify

LEADERS

Points: Connor McDavid, 108 Goals: Connor McDavid, 41 Assists: Connor McDavid, 67 +/-: Connor McDavid, 20 Def. Points: Darnell Nurse, 26

Goaltending: Cam Talbot, 31-31-3, 3.02 GAA

2017-18 RESULTS (1-1-0)

DATE Dec. 12, 2017 Mar. 27, 2018	EC	SULT OM 7, at BJ 7, at I			1-	TTN 4,767 8,347			Lau	ren		DERS oit / Sergei Bobrovsky sky / Cam Talbot			Ν	W GOA latt Ber oone Je	nning							
GOALS BY PERIOD	1ST	2N	D	3RD		ОТ	TO	TAL				SHOTS BY PERIO	D	1ST	2	ND	3RD)	ОТ	TOT	AL.			
Columbus	3		3	3		-		9				Columbus		23		15	18	}	-		56			
Edmonton	4		4	2		-		10				Edmonton		19		23	21		-	(63			
POWER PLAY	GOA	LS	Α	TTEN	/IPTS		F	СТ				PENALTY KILLING	i	KILLS	5	А	TTE	иртs		PC	т			
Columbus	0			5				0.0				Columbus		4			7			57	7.1			
Edmonton	3			7			4	12.9				Edmonton		5			5			100	0.0			
SKATERS																								
COLUMBUS	GP G	i A	P	+/-	PIM	PP	SH	GW	EN	S	%	EDMONTON	0	iP G	Α	P	+/-	PIM	PP	SH	GW	EN	S	%
Thomas Vanek	1 3	1	4	3	0	0	0	0	0	5	60.0	Connor McDavid		2 2	5	7	1	0	0	1	0	0	7	28.6
Boone Jenner	2 1	2	3	2	2	0	0	1	0	2	50.0	Ryan Nugent-Hopk			1	3	-3	2	1	0	0	0	8	25.0
Oliver Bjorkstrand	2 1	1	2	2	0	0	0	0	0	5	20.0	Matt Benning		2 1	2	3	0	0	0	0	1	0	3	33.3
Markus Nutivaara	2 1	1	2	4	0	0	0	0	0	2	50.0	Jesse Puljujarvi		2 1	1	2	3	0	0	0	0	0	5	20.0
Artemi Panarin	2 1	1	2	0	0	0	0	0	0	5	20.0	Mark Letestu		1 1	1	2	2	0	0	1	0	0	2	50.0
GOALTEND	ING																							
COLUMBUS G	P MIN	GA	GAA	A S	o w	/ L	. 0	TL	SA		SV%	EDMONTON	GΡ	MIN	GΑ	GAA	SC) W	L	01	L L	SA		SV%
Sergei Bobrovsky 2	2 100	8	4.80) () 1	1	l (0	51		.843	Laurent Brossoit	2	93	4	2.59	0	1	0	0		38		.895
Joonas Korpisalo 1	1 20	2	6.00) (0 0	() (0	12		.833	Cam Talbot	1	26	5	11.36	0	0	1	0		18		.722

COLUMBUS VS. EDMONTON ALL-TIME

SEASON	W-L-T/O	HOME	AWAY	GF-GA	SF-SA	PP	PK	PIM
2000-01	1-3-0-0	1-1-0-0	0-2-0-0	11-14	92-114	2-of-13	12-of-18	50-40
2001-02	1-3-0-0	0-2-0-0	1-1-0-0	5-12	98-113	2-of-18	13-of-14	68-97
2002-03	0-3-1-0	0-1-1-0	0-2-0-0	9-18	85-122	1-of-15	7-of-11	36-44
2003-04	0-1-2-1	0-0-2-0	0-1-0-1	12-14	117-132	5-of-20	15-of-16	38-48
2005-06	2-2-0	1-1-0	1-1-0	7-12	104-111	1-of-19	15-of-19	54-54
2006-07	1-3-0	0-2-0	1-1-0	7-13	100-115	3-of-15	15-of-19	91-84
2007-08	1-1-2	1-0-1	0-1-1	9-10	139-94	2-of-18	13-of-15	39-80
2008-09	2-2-0	1-1-0	1-1-0	11-15	132-86	2-of-19	8-of-12	35-49
2009-10	3-1-0	2-0-0	1-1-0	15-13	122-115	4-of-13	15-of-20	61-47
2010-11	2-2-0	2-0-0	0-2-0	11-15	143-127	1-of-18	16-of-19	59-59
2011-12	1-3-0	1-1-0	0-2-0	10-17	118-122	4-of-17	10-of-13	35-43
2012-13	1-2-0	1-1-0	0-1-0	8-12	108-68	1-of-13	9-of-9	48-18
2013-14	1-1-0	1-0-0	0-1-0	4-9	42-59	2-of-6	7-of-11	29-19
2014-15	2-0-0	1-0-0	1-0-0	7-7	51-82	1-of-5	7-of-11	29-17
2015-16	1-1-0	1-0-0	0-1-0	7-8	64-71	1-of-8	3-for-6	22-30
2016-17	2-0-0	1-0-0	1-0-0	6-2	66-56	4-of-9	7-of-7	19-23
2017-18	1-1-0	0-1-0	1-0-0	9-10	56-63	0-of-5	4-of-7	24-20
TOTAL	22-29-3-3	14-11-3-1	8-18-0-2	148-201	1,637-1,650	36-of-231	176-227	737-772

Current Streak:
Last 10 Games:
Last Win:
Last Regulation Loss:
Most Lopsided Win:
Most Lopsided Loss:
Last Tie:
Last OT Game:
OT Record (W-L-T):

OT Record (W-L-T):
Most Goals Scored:
Most Goals Allowed:
Most Goals, Both Teams:
Longest Win Streak:
Longest Pts. Streak:
Longest Pointless Streak:
Longest Winless Streak:

1-0-0 since 3/27/18 7-3-0 3/27/18, 7-3 at EDM 12/12/17, 2-7 at CBJ 4, 2x (3/27/18 most recent, 7-3 at EDM) 7, 11/19/13 (0-7 at EDM) 1/18/04, 4-4 at CBJ 3/18/15, 4-3 SOW at EDM 7-3-3 7, (3/27/18, 7-3 at EDM) 8, 1/13/03 (5-8 L at EDM) 13, 1/13/03 (5-8 L at EDM) 4, 11/16/09 - 10/28/10 4, 2x, 11/16/09 - 10/28/10 (4-0-0-0) 4, 11/9/01 - 1/13/03 12, 11/9/01 - 11/11/05 (0-8-3-1)

OVERALL

AT CBJ 0-1-0 since 12/12/17

7-3-0 1/3/17, 3-1 12/12/17, 2-7 3, 2x (3/4/16, most recent, 6-3)

5, 2x (12/12/17 most recent, 2-7) 1/18/04, 4-4 3/13/15, 5-4 SOW

5-1-3 6, 3/4/16 (6-3)

7, 2x (12/12/17 most recent, 2-7 L) 9, 6x (12/12/17 most recent, 2-7 L) 5, 2x, 3/5/13 - 1/3/17 most recent 5, 2x, 3/5/13 - 1/3/17 most recent (5-0-0-0)

3, 10/25/01 - 11/27/02 7, 10/25/01 - 11/11/05 (0-4-3-0) AT EDM

2-0-0 since 12/13/16 3-7-0 3/27/18, 7-3 2/2/16, 1-5

4, 2x (3/27/18 most recent, 7-3)

7, 11/19/13 (0-7) None 3/18/15, 4-3 SOW 2-2-0 7, 3/27/18 (7-3 W)

7, 3/27/18 (7-3 W) 8, 1/13/03 (5-8 L) 13, 1/13/03 (5-8 L)

2, 2x, 12/13/16 - current most recent 2, 2x, 12/13/16 - current most recent (2-0-0-0)

6, 12/16/10 - 11/19/13

CBJ 7, at EDM 3

6, 2x, 12/16/10 - 11/19/13 most recent (0-6-0-0)

ALL-TIME RESULTS

at CBJ 4, EDM 2

2000-01	(1-3-0-0)	2001-02	(1-3-0-0)	2002-03	(0-3-1-0)	2003-04	4 (0-1-2-1)	2005-	06 (2-2-0)	2006-0	7 (1-3-0)
11/5	EDM 4, at CBJ 2	10/25	EDM 5, at CBJ 2	11/27	EDM 3, at CBJ 1	10/30 a	t EDM 4, CBJ 3 OT	11/1	at EDM 5, CBJ 1	11/10	EDM 4, at CBJ 1
1/3	at CBJ 5, EDM 2	11/2	CBJ 2, at EDM 1	1/13	at EDM 8, CBJ 5	11/25 a	it CBJ 3, EDM 3 OT	11/11	EDM 3, at CBJ 1	12/2	CBJ 4, at EDM 0
1/7	at EDM 4, CBJ 2	11/9	EDM 3, at CBJ 0	3/1 at	: CBJ 3, EDM 3 OT	1/18 a	it CBJ 4, EDM 4 OT	2/2	CBJ 2, at EDM 1 SO	1/31	at EDM 5, CBJ 2
3/26	at EDM 4, CBJ 2	3/26	at EDM 3, CBJ 1	3/28	at EDM 4, CBJ 0	3/16	at EDM 3, CBJ 2	3/11	at CBJ 4, EDM 3 OT	2/22	EDM 4, at CBJ 0
2007-08	(1-1-2)	2008-09	(2-2-0)	2009-10	(3-1-0)	2010-11	(2-2-0)	2011-1	2 (1-3-0)	2012-13	3 (1-2-0)
11/26	at EDM 3, CBJ 1	11/5	at CBJ 5, EDM 4	10/22	at EDM 6, CBJ 4	10/28 a	it CBJ 3, EDM 2 SO	12/2	at EDM 6, CBJ 3	2/10	EDM 3, at CBJ 1
12/31	at CBJ 4, EDM 2	11/18	EDM 7, at CBJ 2	11/16 at	: CBJ 3, EDM 2 SO	12/16	at EDM 6, CBJ 3	1/17	at CBJ 4, EDM 2	3/5	at CBJ 4, EDM 3 SO
3/2 at	EDM 4, CBJ 3 SO	1/20	at EDM 4, CBJ 3	1/7	CBJ 4, at EDM 2	2/5	at CBJ 4, EDM 3	3/14	at EDM 3, CBJ 0	3/28	at EDM 6, CBJ 4
3/7 EC	OM 2, at CBJ 1 OT	2/26	CBJ 1, at EDM 0	3/15	at CBJ 5, EDM 3	3/3	at EDM 4, CBJ 2	3/25	EDM 6, at CBJ 3		
2013-14	(1-1-0)	2014-15	(2-0-0)	2015-16	(1-1-0)	2016-17	(2-0-0)	2017-1	8 (1-1-0)		
11/19	at EDM 7, CBJ 0	3/13 at	CBJ 5, EDM 4 SO	2/2	at EDM 5, CBJ 1	12/13	CBJ 3, at EDM 1	12/12	EDM 7, at CBJ 2		

1/3

at CBJ 3, EDM 1

3/27

SHUTOUTS

11/29

CBJ 2 12/2/06, Norrena 21 saves (4-0 at EDM); 2/26/09, Mason 19 saves (1-0 at EDM) 5 11/9/01, Salo 23 saves (0-3 at CBJ); 3/28/03, Markkanen 26 saves (0-4 at EDM);

3/4

2/22/07, Roloson 28 saves (0-4 at CBJ); 3/14/12, Dubnyk 22 saves (0-3 at EDM); 11/19/13, Dubnyk 14 saves (0-7 at EDM)

at CBJ 6, EDM 3

HAT TRICKS

CBJ 3 12/31/07, Nash against Roloson (2) and 1 EN (4-2 W at CBJ); 12/16/10, Huselius against Khabibulin (3) (3-6 L at EDM);

3/27/18, Vanek against Talbot (2) and Brossoit (1) (7-3 W at EDM)

EDM 1 12/2/11, Jones against Sanford (3) (3-6 L at EDM)

3/18 CBJ 4, at EDM 3 SO

PENALTY SHOTS

CBJ 3 11/26/07, Nash unsuccessful against Roloson (1-3 L at EDM); 3/3/11, Umberger unsuccessful against Dubnyk (2-4 L at EDM);

3/25/12, Nash goal against Dubnyk (3-6 L at CBJ)

EDM 0 None



FLORIDA PANTHERS

BB&T Center / 1 Panther Pkwy. / Sunrise, FL 33323 floridapanthers.com / p: 954.835.7000 / @FlaPanthers



ALEKSANDER BARKOV

DATE

DIRECTORY

First Season: 1993-94 Home Ice: BB&T Center

Capacity: 19,250 (opened in 1998)

Playoff Appearances: 5 (most recent, 2015-16)

Stanley Cup Titles: None

President, Hockey Operations & GM: Dale Tallon

Head Coach: Bob Boughner **Associate Coach:** Jack Capuano Assistant Coach: Paul McFarland

Public Relations Contact: Thomas Drance

TV Play-by-Play: Steve Goldstein TV Color Analyst: Denis Potvin Radio Play-by-Play: Doug Plagens

ATTN

Radio Analyst: Bill Lindsay

2018-19 SCHEDULE

DATE HOME/AWAY START (ET) Oct. 11, 2018 at FLA 7:00 PM 7:00 PM Nov. 15, 2018 at CBJ Jan. 5, 2019 at FLA 7:00 PM

2017-18 SEASON

Record: 44-30-8, 96 pts. **Home:** 27-11-3, 57 pts. Away: 17-19-5, 39 pts. **Playoffs:** Did not qualify

LEADERS

Points: Aleksander Barkov, 78 Goals: Vincent Trocheck, 31 Assists: Aleksander Barkov, 51

GW GOAL

5.84

.857

31

+/-: Jared McCann, 11 Def. Points: Keith Yandle, 56

Goaltending: Roberto Luongo, 18-11-2, 2.47 GAA

2017-18 RESULTS (3-0-0)

RESULT

Nov. 2, 2017 Jan. 7, 2018 Mar. 22, 2018		CBJ 7 at CB at CB	7, at FI 3J 3, F	LA 2 (SO)	9 1	,311 6,535 6,919			Ser Ser	gei l gei l	Bobrov	sky / James Reimer sky / James Reimer sky / Roberto Luongo			O Jo	liver Bj osh And am Atk	jorkst derso	n						
GOALS BY PERIOD	1	ST	2NC)	3RD)	ОТ	то	TAL				SHOTS BY PERIO	D	1ST	21	ND	3RD)	от	тот	AL			
Columbus		3	7	7	3		0		13				Columbus		38		46	33		4		21			
Florida		1	3	3	1		0		5				Florida		31		29	46	,	5	•	11			
POWER PLAY	G	OALS		A	TTEN	ИРТS			РСТ				PENALTY KILLIN	G	KILL	S	Α	TTEN	ЛРТS		P	ст			
Columbus		5			11				45.5				Columbus		7			8			8	7.5			
Florida		1			8				12.5				Florida		6			11			54	1.5			
SKATERS																									
COLUMBUS	GΡ	G	Α	P	+/-	PIM	PP	SH	GW	EN	S	%	FLORIDA		GP G	Α	P	+/-	PIM	PP	SH	GW	EN	S	%
Pierre-Luc Dubois	3	1	4	5	4	4	1	0	0	0	8	12.5	Vincent Trocheck		3 1	2	3	1	0	0	1	0	0	15	6.7
Seth Jones	3	1	3	4	2	4	1	0	0	0	8	12.5	Aleksander Barko		3 1	1	2	-3	0	0	0	0	0	7	14.3
Boone Jenner	3	1	2	3	1	2	1	0	0	0	13	7.7	Jonathan Huberd	eau	3 1	1	2	-2	2	1	0	0	0	13	7.7
Matt Calvert	3	0	3	3	2	2	0	0	0	0	4	0.0	Keith Yandle		3 0	2	2	-1	4	0	0	0	0	11	0.0
Artemi Panarin	3	0	3	3	0	0	0	0	0	0	12	0.0	Mark Pysyk		3 1	0	1	-1	2	0	0	0	0	7	14.3
GOALTENE) 	IG																							
COLUMBUS C	GP I	MIN	GA	GAA	S	o v	/ 1	L 0	TL	SA		SV%	FLORIDA	GP	MIN	GA	GAA	SC) W	ı	0	ΓL	SA	•	5V%
		184	5	1.63		1 3			0	111		.955	Roberto Luongo	1	60	3	3.02	0		1	. (32		.906
	-		_	.100		. •		-	-			55	James Reimer	2	94	6	3.85	0	-	1	1		67		.910

W/L GOALTENDERS

Antti Niemi

COLUMBUS VS. FLORIDA ALL-TIME

SEASON	W-L-T/O	HOME	AWAY	GF-GA	SF-SA	PP	PK	PIM
2000-01	1-1-0-0	0-1-0-0	1-0-0-0	7-9	64-50	1-of-13	8-of-8	32-42
2001-02	0-1-0-0	0-0-0-0	0-1-0-0	0-2	23-29	0-of-4	2-of-2	9-13
2002-03	1-0-0-0	1-0-0-0	0-0-0-0	4-1	22-27	2-of-4	6-of-6	19-26
2003-04	0-1-0-0	0-0-0-0	0-1-0-0	0-1	42-34	0-of-4	3-of-3	11-13
2005-06	1-0-0	0-0-0	1-0-0	5-4	23-52	1-of-8	6-of-7	14-16
2006-07	DID NOT PLAY	1						
2007-08	0-1-0	0-1-0	0-0-0	2-5	36-29	1-of-6	3-of-6	17-17
2008-09	1-0-0	0-0-0	1-0-0	3-1	37-23	0-of-1	3-of-3	6-2
2009-10	1-0-0	1-0-0	0-0-0	3-0	32-32	0-of-2	3-of-3	6-14
2010-11	2-0-0	1-0-0	1-0-0	5-4	70-62	1-of-6	6-of-7	19-17
2011-12	1-0-0	1-0-0	0-0-0	4-1	29-31	1-of-5	3-of-3	8-12
2012-13	DID NOT PLAY	1						
2013-14	3-0-0	2-0-0	1-0-0	13-6	105-91	5-of-10	11-of-11	29-40
2014-15	2-1-0	1-0-0	1-1-0	7-7	76-111	0-of-5	9-of-11	31-29
2015-16	1-1-1	1-0-1	0-1-0	6-7	65-95	2-of-12	13-of-14	36-28
2016-17	1-1-1	1-0-0	0-1-1	6-6	104-89	1-of-8	7-of-7	18-20
2017-18	3-0-0	2-0-0	1-0-0	13-5	121-111	5-of-11	7-of-8	24-30
TOTAL	18-7-0-2	11-2-0-1	7-5-0-1	78-59	849-866	20-of-99	90-of-99	279-319

OVERALL

Current Streak: Last 10 Games: **Last Win: Last Regulation Loss:**

Most Lopsided Win: Most Lopsided Loss:

Last Tie: Last OT Game: OT Record (W-L-T): **Most Goals Scored:**

Most Goals Allowed: Most Goals, Both Teams: **Longest Win Streak:** Longest Pts. Streak:

Longest Pointless Streak: Longest Winless Streak:

4-0-0 since 3/16/17 5-3-2 3/22/18, 4-0 at CBJ

1/14/17, 3-4 at FLA

4, 2x (3/22/18 most recent, 4-0 at CBJ) 3, 2x (11/21/07 most recent, 2-5 at CBJ) 3, 2x (11/21/07 most recent, 2-5)

None

1/7/18, 3-2 SOW at CBJ

7-2-0

7, 2x (11/2/17 most recent, 7-3 W at FLA) 6, 3/1/14 (6-3 W) 6, 3/9/01 (7-6 OTW at FLA) 13, 3/9/01 (7-6 OTW at FLA) 10, 3/21/09 - 12/4/14

10, 3/21/09 - 12/4/14 (10-0-0-0) 1, 7x, 1/14/17, most recent 3, 1/29/15 - 12/27/15 (0-2-0-1)

AT CBJ

10-0-1 since 12/9/09 9-0-1 3/22/18, 4-0 11/21/07, 2-5 4, 3/22/18 (4-0)

None

1/7/18, 3-2 SOW 3-1-0 5, 11/21/07 (2-5 L) 9, 3/1/14 (6-3 W) 6, 12/9/09 - 12/1/14

11, 12/9/09 - current (10-0-0-1) 1, 2x, 11/21/07, most recent 1, 3x, 12/4/15, most recent (0-0-0-1) AT FLA

1-0-0 since 11/2/17 6-3-1

11/2/17, 7-3 1/14/17, 3-4 4, 11/2/17 (7-3) 2, 12/5/01 (0-2)

None 11/26/16, 1-2 SOL

4-1-0

7, 2x (11/2/17 most recent, 7-3 W)

6, 3/9/01 (7-6 OTW) 13, 3/9/01 (7-6 OTW) 5, 1/14/06 - 12/4/14 5, 1/14/06 - 12/4/14 (5-0-0-0)

2, 2x, 1/29/15 - 12/27/15, most recent 4, 1/29/15 - 1/14/17, most recent (0-3-0-1)

ALL-TIME RESULTS

2000-01 11/17 3/9 C	(1-1-0-0) FLA 3, at CBJ 0 BJ 7, at FLA 6 OT	2001-02 12/5	(0-1-0-0) at FLA 2, CBJ 0	2002-03 10/19	at CBJ 4, FLA 1	2003-0 1/3	4 (0-1-0-0) at FLA 1, CBJ 0	2005-0 1/14	06 (1-0-0) CBJ 5, at FLA 4 OT	2006-07 DID NOT PLAY	(0-0-0)
2007-08 11/21	(0-1-0) FLA 5, at CBJ 2	2008-09 3/21	(1-0-0) CBJ 3, at FLA 1	2009-10 12/9	at CBJ 3, FLA 0		(2-0-0) CBJ 3, at FLA 2 OT at CBJ 3, FLA 2 SO	2011-1 3/30	2 (1-0-0) at CBJ 4, FLA 1	2012-13 DID NOT PLAY	(0-0-0)
2013-14	(3-0-0)	2014-15	(2-1-0)	2015-16	, ,	2016-17	` '	2017-1			
2/1	at CBJ 4, FLA 1	12/1	at CBJ 2, FLA 1	12/4	FLA 2, at CBJ 1 SO	11/26	at FLA 2, CBJ 1 SO	11/2	CBJ 7, at FLA 3		
3/1	at CBJ 6, FLA 3	12/4 C	BJ 4, at FLA 3 SO	12/27	at FLA 3, CBJ 2	1/14	at FLA 4, CBJ 3	1/7	at CBJ 3, FLA 2 SO		
4/12	CBJ 3, at FLA 2	1/29	at FLA 3, CBJ 2	2/27	at CBJ 4, FLA 3 SO	3/16	at CBJ 2, FLA 1	3/22	at CBJ 4, FLA 0		

SHUTOUTS

CBJ 2 12/9/09, Mason 32 saves (3-0 at CBJ); 3/22/18, Bobrovsky 33 saves (4-0 at CBJ)

FLA 11/17/00, Kidd 30 saves (0-3 at CBJ); 12/5/01, Luongo 23 saves (0-2 at FLA); 1/3/04, Luongo 42 saves (0-1 at FLA)

HAT TRICKS

CBJ 3/9/01, Quint against Kidd (3) (7-6 OTW at FLA)

FLA None

PENALTY SHOTS

CBJ None FLA 0 None



LOS ANGELES KINGS

STAPLES Center / 1111 S. Figueroa St. / Los Angeles, CA 90015 losangeleskings.com / p: 213.742.7100 / @LAKings



ANZE KOPITAR

DATE

DIRECTORY

First Season: 1967-68 **Home Ice:** STAPLES Center

Capacity: 18,230 (opened in 1999)

Playoff Appearances: 30 (most recent, 2017-18)

Stanley Cup Titles: 2, 2012 & 2014

President: Luc Robitaille

VP and General Manager: Rob Blake

Head Coach: John Stevens **Assistant Coaches:**

Dave Lowry, Don Nachbaur

Public Relations Contact: Jeff Moeller

TV Play-by-Play: Alex Faust TV Color Analyst: Jim Fox

Radio Play-by-Play: Nick Nickson Radio Color Analyst: Daryl Evans

ATTN

OTL

SA

SV%

.853

.839

LOS ANGELES

Jonathan Quick

GP MIN

GA GAA

2018-19 SCHEDULE

 DATE
 HOME/AWAY
 START (ET)

 Nov. 3, 2018
 at LAK
 10:30 PM

 Dec. 13, 2018
 at CBJ
 7:00 PM

2017-18 SEASON

Record: 45-29-8, 98 pts. **Home:** 23-15-3, 49 pts. **Away:** 22-14-5 49 pts.

Playoffs: Lost 4-0 (VGK) in First Round

LEADERS

Points: Anze Kopitar, 92 **Goals:** Anze Kopitar, 35 **Assists:** Anze Kopitar, 57 +/-: Dustin Brown, 31

Def. Points: Drew Doughty, 60

GW GOAL

Goaltending: Jonathan Quick, 33-28-3, 2.40 GAA

SV%

.912

SA

2017-18 RESULTS (0-2-0)

GP MIN

58

GA GAA

5.00

5.16

RESULT

Oct. 21, 2017 Mar. 1, 2018		ζ 6, at (.ΑΚ 5, (15,329 18,230						k / Sergei Bobrovsky k / Joonas Korpisalo					opitar Pearso							
GOALS BY PERIOD Columbus Los Angeles	1ST 5 2	2NI	D 1 5	3RD)	OT -	то	TAL 6 11				SHOTS BY PERIOD Columbus Los Angeles	,	1ST 23 17		D 21 25	3RD 24 24	ŀ	ОТ		AL 68 66			
POWER PLAY Columbus Los Angeles	OALS 1 1		ATT	EMP1 6 4	•			PCT 16.7 25.0				PENALTY KILLING Columbus Los Angeles	KI	3 5		AT	TEMP 4 6			P (75 83				
Matt Calvert Nick Foligno Artemi Panarin Zach Werenski	GP G 2 1 2 1 2 0 2 0 2 1	A 1 1 2 2 0	P 2 2 2 2 1	+/- -2 -4 -2 -2	PIM 0 0 2 0 0 0	PP 0 1 0 0 0	SH 0 0 0 0 0 0 0	GW 0 0 0 0 0	EN 0 0 0 0 0 0	S 4 4 7 3 5	% 25.0 25.0 0.0 0.0 20.0	LOS ANGELES Alex lafallo Dustin Brown Jake Muzzin Anze Kopitar Christian Folin	GP 2 2 2 2 2 2	G 2 1 1 2 0	A 2 3 3 1 3	P 4 4 4 3 3	+/- 6 6 2 6 0	PIM 2 0 0 0 0 0 0	PP 0 0 0 0	SH 0 0 0 0	GW 0 0 1 0	EN 0 1 0 0 0	5 10 3	% 40.0 10.0 33.3 33.3 0.0
GOALTEND	ING																							

W/L GOALTENDERS

COLUMBUS

Joonas Korpisalo 1 60

Sergei Bobrovsky 1

COLUMBUS VS. LOS ANGELES ALL-TIME

SEASON	W-L-T/O	HOME	AWAY	GF-GA	SF-SA	PP	PK	PIM
2000-01	1-3-0-0	1-1-0-0	0-2-0-0	6-14	103-148	2-of-18	15-of-18	52-52
2001-02	1-3-0-0	0-2-0-0	1-1-0-0	6-15	85-119	0-of-16	10-of-18	69-78
2002-03	4-0-0-0	2-0-0-0	2-0-0-0	14-5	110-123	5-of-25	20-of-21	58-76
2003-04	2-1-1-0	2-0-0-0	0-1-1-0	11-10	119-130	3-of-19	7-of-10	32-52
2005-06	1-3-0	1-1-0	0-2-0	12-18	111-121	2-of-22	22-of-27	75-78
2006-07	2-2-0	2-0-0	0-2-0	8-10	104-119	1-of-20	29-of-33	107-61
2007-08	3-0-1	1-0-1	2-0-0	12-7	132-135	2-of-14	18-of-21	42-28
2008-09	2-2-0	1-1-0	1-1-0	7-10	97-110	2-of-13	11-of-12	34-36
2009-10	1-3-0	1-1-0	0-2-0	7-17	92-106	3-of-17	12-of-18	71-38
2010-11	1-2-1	0-1-1	1-1-0	14-16	118-123	0-of-12	11-of-15	42-40
2011-12	2-2-0	1-1-0	1-1-0	7-6	101-135	0-of-17	12-of-14	39-45
2012-13	0-3-0	0-1-0	0-2-0	4-8	54-76	0-of-9	7-of-10	57-46
2013-14	1-0-1	1-0-0	0-0-1	6-5	59-49	2-of-8	9-of-9	18-18
2014-15	0-2-0	0-1-0	0-1-0	5-9	50-71	1-of-4	4-of-5	20-28
2015-16	1-0-1	0-0-1	1-0-0	5-5	48-74	2-of-6	6-of-7	30-28
2016-17	1-0-1	1-0-0	0-0-1	4-5	48-76	1-of-3	2-of-3	11-11
2017-18	0-2-0	0-1-0	0-1-0	6-11	68-66	1-of-6	3-of-4	8-12
TOTAL	23-28-1-5	14-11-0-3	9-17-1-2	134-171	1,499-1,781	27-of-229	198-of-245	765-727

Current Streak: Last 10 Games:

Last Win: **Last Regulation Loss:** Most Lopsided Win: **Most Lopsided Loss:**

Last Tie: Last OT Game: OT Record (W-L-T): **Most Goals Scored:** Most Goals Allowed: Most Goals, Both Teams:

Longest Win Streak: Longest Pts. Streak: **Longest Pointless Streak:** Longest Winless Streak:

OVERALL 0-2-0 since 10/21/17

3-4-3 12/20/16, 3-2 SOW at CBJ 3/1/18, 2-5 at LAK 4, 10/27/02 (5-1 at CBJ)

6, 4x (3/8/10 most recent, 0-6 at LAK)

1/10/04, 2-2 at LAK 12/20/16, 3-2 SOW at CBJ 5-5-1 7, 2/8/06 (7-4 W at CBJ)

8, 11/13/05 (2-8 L at CBJ) 11, 2/8/06 (7-4 W at CBJ) 5, 3/2/02 - 3/25/03 8, 3/2/02 - 2/11/04 (7-0-1-0) 5, 2/24/01 - 2/26/02

5, 2/24/01 - 2/26/02 (0-5-0-0)

LAK 4, at CBJ 3

AT CBJ

0-1-0 since 10/21/17 3-5-2 12/20/16, 3-2 SOW 10/21/17, 4-6 4, 10/27/02 (5-1)

6, 3x (11/13/05 most recent, 2-8)

None

12/20/16, 3-2 SOW 4-3-0 7, 2/8/06 (7-4 W)

8, 11/13/05 (2-8 L) 11, 2/8/06 (7-4 W)

4, 2x, 2/8/06 - 12/21/07, most recent 5, 2/8/06 - 2/10/08 (4-0-0-1) 2, 2x, 3/11/11 - 12/15/11, most recent 4, 1/28/10 - 12/15/11 (0-3-0-1)

12/20 at CBJ 3, LAK 2 SO

3/1

at LAK 5, CBJ 2

AT LAK

0-1-1 since 10/25/16 2-6-2 11/5/15, 3-2 3/1/18, 2-5 3, 10/31/07 (4-1) 6, 3/8/10 (0-6) 1/10/04, 2-2 10/25/16, 2-3 OTL 1-2-1

5, 11/17/10 (5-3 W) 6, 3x (1/8/11 most recent, 4-6 L) 10, 1/8/11 (4-6 L)

3, 3/2/02 - 3/25/03 4, 3/2/02 - 1/10/04 (3-0-1-0) 5, 2/21/04 - 3/17/07 6, 1/10/04 - 3/17/07 (0-5-1-0)

ALL-TIME RESULTS

at LAK 2, CBJ 1 OT

2/9

2000-01	(1-3-0-0)	2001-02	(1-3-0-0)	2002-03	(4-0-0-0)	2003-04	(2-1-1-0)	2005-06	(1-3-0)	2006-07	(2-2-0)
10/9	LAK 7, at CBJ 1	10/23	LAK 7, at CBJ 1	10/27	at CBJ 5, LAK 1	1/10 CBJ 2	, at LAK 2 OT	10/16	at LAK 3, CBJ 1	10/27	at CBJ 2, LAK 0
10/31	at CBJ 4, LAK 1	12/15	at LAK 3, CBJ 2	12/7	CBJ 4, at LAK 2	1/16 at CB	J 3, LAK 2 OT	11/13	LAK 8, at CBJ 2	1/3	at LAK 3, CBJ 0
2/24	at LAK 3, CBJ 1	2/26	LAK 5, at CBJ 1	2/27	at CBJ 3, LAK 1	2/11 at CB	J 3, LAK 2 OT	2/8	at CBJ 7, LAK 4	3/7 at	CBJ 3, LAK 2 OT
3/29	at LAK 3, CBJ 0	3/2	CBJ 2, at LAK 0	3/25 C	BJ 2, at LAK 1 OT	2/21 at	LAK 4, CBJ 3	3/4	at LAK 3, CBJ 2	3/17	at LAK 5, CBJ 3
2007-08	(3-0-1)	2008-09	(2-2-0)	2009-10	(1-3-0)	2010-11	(1-2-1)	2011-12	(2-2-0)	2012-13	(0-3-0)
10/31	CBJ 4, at LAK 1	12/6	at LAK 3, CBJ 0	10/17	at CBJ 4, LAK 1	11/17 C	BJ 5, at LAK 3	12/15	LAK 2, at CBJ 1	2/5	LAK 4, at CBJ 2
12/21	at CBJ 2, LAK 1	12/23	LAK 3, at CBJ 0	10/25	at LAK 6, CBJ 2	1/8 at	LAK 6, CBJ 4	1/7	CBJ 1, at LAK 0	2/15	at LAK 2, CBJ 1
1/3	CBJ 4, at LAK 3	12/29	CBJ 2, at LAK 0	1/28	LAK 4, at CBJ 1	2/16 LAK 4	4, at CBJ 3 SO	2/1	at LAK 3, CBJ 2	4/18	at LAK 2, CBJ 1
2/10 LA	AK 3, at CBJ 2 SO	3/3	at CBJ 5, LAK 4	3/8	at LAK 6, CBJ 0	3/11 L	AK 4, at CBJ 2	3/8	at CBJ 3, LAK 1		
2013-14	(1-0-1)	2014-15	(0-2-0)	2015-16	(1-0-1)	2016-17	(1-0-1)	2017-18	(0-2-0)		
1/21	at CBJ 5, LAK 3	10/26	at LAK 5, CBJ 2	11/5	CBJ 3, at LAK 2	10/25 at LA	K 3, CBJ 2 OT	10/21	LAK 6, at CBJ 4		

SHUTOUTS

2/6

CBJ 3/2/02, Tugnutt 30 saves (2-0 at LAK); 10/27/06, Leclaire 38 saves (2-0 at CBJ); 12/29/08, Mason 24 saves (2-0 at LAK); 1/7/12, Sanford 31 saves (1-0 at LAK)

3/29/01, Potvin 27 saves (0-3 at LAK); 1/3/07, Garon 26 saves (0-3 at LAK); 12/6/08, LaBarbera 23 saves (0-3 at LAK); 5 12/23/08, Quick 24 saves (0-3 at CBJ); 3/8/10, Quick 11 saves (0-6 at LAK)

LAK 3, at CBJ 2 OT

HAT TRICKS

LAK

10/27/02, Wright against Storr (3) (5-1 W at CBJ); 2/27/03, Whitney against Storr (2) and 1 EN (3-1 W at CBJ) CBJ

12/8

LAK 3 11/13/05, Conroy against Denis (2) and Prusek (1) (2-8 L at CBJ); 11/13/05, Frolov against Prusek (2) and Denis (1) (2-8 L at CBJ); 3/11/11, Kopitar against Mason (2-4 L at CBJ)


PENALTY SHOTS

3/25/03, Nedorost unsuccessful against Huet (2-1 OTW at LAK); 10/25/09, Nash unsuccessful against Quick (2-6 L at LAK) CBJ 2 LAK 12/6/08, O'Sullivan unsuccessful against Mason (0-3 L at CBJ)



MINNESOTA WILD

Xcel Energy Center / 199 W. Kellogg Blvd. / St. Paul, MN 55102 minnesotawild.com / p: 651.602.6000 / @mnwild



DIRECTORY

First Season: 2000-01

Home Ice: Xcel Energy Center **Capacity:** 17,954 (opened in 2000)

Playoff Appearances: 9 (most recent, 2017-18)

Stanley Cup Titles: None

Alternate Governor & GM: Paul Fenton

Head Coach: Bruce Boudreau

Assistant Coaches:

Bob Woods, Dean Evason, Darby Hendrickson **Public Relations Contact:** Aaron Sickman

TV Play-by-Play: Anthony LaPanta TV Color Analyst: Mike Greenlay Radio Play-by-Play: Bob Kurtz Radio Color Analyst: Tom Reid

ATTN

2018-19 SCHEDULE

 DATE
 HOME/AWAY
 START (ET)

 Nov. 29, 2018
 at CBJ
 7:00 PM

 Jan. 19, 2019
 at MIN
 9:00 PM

2017-18 SEASON

Record: 45-26-11, 101 pts. **Home:** 27-6-8, 62 pts. **Away:** 18-20-3, 39 pts.

Playoffs: Lost 4-1 (WPG) in First Round

LEADERS

Points: Eric Staal, 76 **Goals:** Eric Staal, 42

Assists: Mikael Granlund, 46

GW GOAL

+/-: Jonas Brodin, 23 **Def. Points:** Ryan Suter, 51

Goaltending: Devan Dubnyk, 35-16-7, 2.52 GAA

2017-18 RESULTS (1-0-1)

RESULT

DATE

Oct. 14, 2017 Jan. 30, 2018			5, at <i>N</i> 3, at C		. ,		9,064 7,734			•	_		sky / Devan Dubnyk c / Sergei Bobrovsky			Alex Zac			ennbe	rg					
GOALS BY PERIOD	19	ST	2ND		3RD)	ОТ	то	TAL				SHOTS BY PERIOD	1	IST	2ND)	3RD)	ОТ	TOT	ΑL			
Columbus		2	1		3		1		7				Columbus		16	21		22	!	6		65			
Minnesota		1	3		2		0		6				Minnesota		17	30)	14		3		64			
POWER PLAY	G	DALS		ı	ATTEN	ИРТS			РСТ				PENALTY KILLING	К	ILLS		A	TTEN	ИРТS		PC	CT T			
Columbus		1			6				16.7				Columbus		2			5			40	0.0			
Minnesota		3			5			(50.0				Minnesota		5			6			83	3.3			
SKATERS																									
COLUMBUS	GP	G	Α	Р	+/-	PIM	PP	SH	GW	EN	S	%	MINNESOTA	GP	G	Α	Р	+/-	PIM	PP	SH	GW	EN	S	%
Artemi Panarin	2	1	4	5	4	0	1	0	0	0	7	14.3	Tyler Ennis	2	2	0	2	-2	0	2	0	0	0	5	40.0
David Savard	2	2	1	3	3	4	0	0	0	0	5	40.0	Matt Dumba	2	0	2	2	1	0	0	0	0	0	4	0.0
Cam Atkinson	2	1	1	2	2	2	0	0	0	0	6	16.7	Ryan Suter	2	0	2	2	-5	0	0	0	0	0	5	0.0
Alexander Wennberg	2	1	1	2	3	0	0	0	1	0	2	50.0	Eric Staal	2	1	0	1	-3	0	0	0	0	0	4	25.0
Seth Jones	2	0	2	2	2	0	0	0	0	0	7	0.0	Jason Zucker	2	1	0	1	-2	2	1	0	0	0	4	25.0
		_																							
GOALTEND	IN	G																							

W/L GOALTENDERS

COLUMBUS

Sergei Bobrovsky 2 125

GP MIN

GA GAA

2.88

SO

0

SA

64

SV%

.906

MINNESOTA

Devan Dubnyk

GP MIN

2 125

GA GAA

3.36

SO

0

SA

65

SV%

.892

COLUMBUS VS. MINNESOTA ALL-TIME

SEASON	W-L-T/O	HOME	AWAY	GF-GA	SF-SA	PP	PK	PIM
2000-01	1-1-0-1	1-0-0-0	0-1-0-1	7-6	75-96	2-of-15	10-of-11	32-40
2001-02	1-2-1-0	0-1-1-0	1-1-0-0	7-12	92-111	5-of-21	20-of-25	69-75
2002-03	3-1-0-0	2-0-0-0	1-1-0-0	13-5	102-93	5-of-18	19-of-20	75-77
2003-04	2-2-0-0	2-0-0-0	0-2-0-0	8-9	102-117	3-of-12	20-of-20	86-61
2005-06	3-1-0	2-0-0	1-1-0	8-9	125-114	2-of-27	17-of-21	47-55
2006-07	2-1-1	2-0-0	0-1-1	11-14	108-113	4-of-19	24-of-31	76-50
2007-08	1-3-0	0-2-0	1-1-0	8-9	116-109	3-of-11	20-of-20	77-53
2008-09	1-2-1	1-1-0	0-1-1	10-12	112-104	0-of-8	13-of-16	35-21
2009-10	2-2-0	2-0-0	0-2-0	9-9	117-104	0-of-11	12-of-13	38-34
2010-11	3-1-0	1-1-0	2-0-0	13-12	117-123	0-of-8	14-of-17	82-55
2011-12	2-2-0	1-1-0	1-1-0	10-10	132-114	3-of-20	9-of-12	56-72
2012-13	1-2-0	0-1-0	1-1-0	4-8	65-91	1-of-10	6-of-9	57-46
2013-14	2-0-0	1-0-0	1-0-0	5-1	70-53	1-of-3	5-of-5	12-10
2014-15	2-0-0	1-0-0	1-0-0	6-2	49-55	2-of-4	6-of-8	16-8
2015-16	0-2-0	0-1-0	0-1-0	4-7	60-56	1-of-3	3-of-4	10-6
2016-17	2-0-0	1-0-0	1-0-0	5-2	65-69	0-of-6	6-of-7	36-34
2017-18	1-0-1	0-0-1	1-0-0	7-6	65-64	1-of-6	2-of-5	10-12
TOTAL	29-22-1-4	17-8-1-1	12-14-0-3	135-133	1,572-1,586	33-of-202	206-of-244	814-709

Current Streak: Last 10 Games: **Last Win: Last Regulation Loss:** Most Lopsided Win:

Most Lopsided Loss: Last Tie: **Last OT Game:** OT Record (W-L-T): **Most Goals Scored: Most Goals Allowed: Most Goals, Both Teams:**

Longest Win Streak: Longest Pts. Streak: **Longest Pointless Streak: Longest Winless Streak:**

OVERALL 3-0-1 since 12/31/16

7-2-1 10/14/17, 5-4 OT at CBJ 1/5/16, 2-4 at CBJ 5, 3/15/03 (5-0 at CBJ)

2/12/02, 3-3 at CBJ 1/30/18, 2-3 SOL at CBJ

8-4-1 5, 4x (10/14/17 most recent, 5-4 OTW at MIN) 5, 2x (11/25/06 most recent, 5-3 W) 6, 4/11/09 (3-6 L at CBJ)

9, 3x (10/14/17 most recent, 5-4 OTW at MIN) 9, 4/11/09 (3-6 L) 5, 4/13/13 - 1/19/15 5, 4/13/13 - 1/19/15 (5-0-0-0)

3, 12/8/07 - 10/25/08 5, 1/17/01 - 3/10/02 (0-3-1-1) AT CBJ

1-0-1 since 3/2/17 5-4-1 3/2/17, 1-0 1/5/16, 2-4 5, 3/15/03 (5-0)

5, 2x (10/14/06 most recent, 0-5 at MIN) 3, 3x (4/7/13 most recent, 0-3) 2/12/02, 3-3

1/30/18, 2-3 SOL 3-1-1

6, 4/11/09 (3-6 L)

8, 3/15/03 - 1/27/07 9, 2/12/02 - 1/27/07 (8-0-1-0)

2, 12/8/07 - 2/2/08 2, 2x, 12/8/07 - 2/2/08 most recent (0-2-0-0) AT MIN

2-0-0 since 12/31/16 7-3-0 10/14/17, 5-4 OT 10/22/15, 2-3 4, 11/23/07 (4-0)

5, 2x (10/14/06 most recent, 0-5)

None

10/14/17, 5-4 OTW

5-3-0

5, 2x (10/14/17 most recent 5-4 OTW) 5, 3x (10/14/06 most recent, 0-5 L) 9, 2x (10/14/17 most recent, 5-4 OTW)

3, 4/13/13 - 1/19/15

3, 4/13/13 - 1/19/15 (3-0-0-0)

4, 4/6/03 - 10/29/05

MIN 3, at CBJ 2 SO

4, 2x, 10/25/08 - 1/23/10 most recent (0-3-0-1)

ALL-TIME RESULTS

2000-01	(1-1-0-1)	2001-02 (1-2-1-0)	2002-03	(3-1-0-0)	2003-04 (2-2-0-0)	2005-06 (3-1-0)	2006-07 (2-1-1)
1/15	at CBJ 3, MIN 0	1/18 MIN 3, at CBJ 1	1/8	CBJ 2, at MIN 1	12/20 at MIN 5, CBJ 2	10/28 at CBJ 2, MIN 1 SO	10/14 at MIN 5, CBJ 0
1/17 at	t MIN 3, CBJ 2 OT	2/12 at CBJ 3, MIN 3 OT	3/15	at CBJ 5, MIN 0	1/31 at CBJ 2, MIN 1 OT	10/29 at MIN 3, CBJ 1	11/25 at CBJ 5, MIN 3
4/6	at MIN 3, CBJ 2	3/10 at MIN 5, CBJ 0	4/2	at CBJ 3, MIN 0	3/14 at MIN 3, CBJ 2	11/30 CBJ 3, at MIN 2 SO	12/29 at MIN 4, CBJ 3 OT
		3/20 CBJ 3, at MIN 1	4/6	at MIN 4, CBJ 3	3/24 at CBJ 2, MIN 0	1/27 at CBJ 4, MIN 3	1/27 at CBJ 3, MIN 2
2007-08	(1-3-0)	2008-09 (1-2-1)	2009-10	(2-2-0)	2010-11 (3-1-0)	2011-12 (2-2-0)	2012-13 (1-2-0)
10/6	at MIN 3, CBJ 2	10/25 at MIN 2, CBJ 1	10/3	at CBJ 2, MIN 1	10/16 CBJ 3, at MIN 2	10/8 at MIN 4, CBJ 2	1/29 at MIN 3, CBJ 2
11/23	CBJ 4, at MIN 0	11/15 at MIN 3, CBJ 2 SO	12/15	at MIN 2, CBJ 1	11/6 MIN 3, at CBJ 2	11/15 MIN 4, at CBJ 2	4/7 MIN 3, at CBJ 0
12/8	MIN 2, at CBJ 1	1/10 at CBJ 4, MIN 2	1/23	at MIN 4, CBJ 2	12/27 at CBJ 4, MIN 3 SO	2/7 at CBJ 3, MIN 1	4/13 CBJ 3, at MIN 2 SO
2/2	MIN 4, at CBJ 1	4/11 MIN 6, at CBJ 3	3/19	at CBJ 4, MIN 2	3/19 CBJ 5, at MIN 4 OT	2/11 CBJ 3, at MIN 1	
2013-14	(2-0-0)	2014-15 (2-0-0)	2015-16	(0-2-0)	2016-17 (2-0-0)	2017-18 (1-0-1)	
12/6	at CBJ 4, MIN 0	12/31 at CBJ 3, MIN 1	10/22	At MIN 3, CBJ 2	12/31 CBJ 4, at MIN 2	10/14 CBJ 5, at MIN 4 OT	

3/2

at CBJ 1, MIN 0

1/30

SHUTOUTS

3/15

CBJ 7 1/15/01, Tugnutt 31 saves (3-0 at CBJ); 3/15/03, Denis 24 saves (5-0 at CBJ); 4/2/03, Denis 27 saves (3-0 at CBJ);

1/5

3/24/04, Denis 20 saves (2-0 at CBJ); 11/23/07, Leclaire 32 saves (4-0 at MIN); 12/6/13, McElhinney 20 saves (4-0 at CBJ);

MIN 4, at CBJ 2

3/2/17, Bobrovsky 38 saves (1-0 at CBJ)

CBJ 3, at MIN 1

MIN 3/10/02, Roloson 14 saves (0-5 at MIN); 10/14/06, Fernandez 24 saves (0-5 at MIN); 4/7/13, Backstrom 24 saves (3-0 at CBJ) 3

HAT TRICKS

CBJ 1/10/09, Filatov against Harding (3) (4-2 W at CBJ)

MIN 3/10/02, Gaborik against Tugnutt (3) (0-5 L at MIN); 1/5/16, Parise against Forsberg (2) and EN (2-4 L at CBJ)

PENALTY SHOTS

CBJ 0 None

CBJ 2, at MIN 1 S0

MIN 2 1/29/13, Bouchard unsuccessful against Mason (2-3 at MIN); 1/29/15, Parise unsuccessful against Bobrovsky (3-1 W at MIN)



MONTREAL CANADIENS

Bell Centre / 1909 Avenue des Canadiens-de-Montreal / Montreal, QC H4B 5G0 montrealcanadiens.com / p: 514.932.2582 / @CanadiensMTL



DIRECTORY

First Season: 1909-10 Home Ice: Bell Centre

Capacity: 21,302 (opened in 1996)

Playoff Appearances: 83 (most recent, 2016-17) Stanley Cup Titles: 24 (most recent, 1993) EVP and General Manager: Marc Bergevin

Head Coach: Claude Julien **Associate Coach:** Kirk Muller

Assistant Coaches:

Dominique Ducharme, Luke Richardson **Public Relations Contact:** Dominick Saillant

TSN Play-by-Play: John Bartlett
TSN Color Analyst: Dave Poulin
TSN 690 Play-by-Play: Dan Robertson

TSN 690 Color Analyst: Sergio Momesso

RDS Play-by-Play: Pierre Houde RDS Color Analyst: Marc Denis

ATTN

98.5 FM Cogeco Play-by-Play: Martin McGuire **98.5 FM Cogeco Color Analyst:** Danny Dubé

2018-19 SCHEDULE

DATE	HOME/AWAY	START (ET)
Jan. 18, 2019	at CBJ	7:00 PM
Feb. 19, 2019	at MTL	7:30 PM
Mar. 28, 2019	at CBJ	7:00 PM

2017-18 SEASON

Record: 29-40-13, 71 pts. **Home:** 18-14-9, 45 pts. **Away:** 11-26-4, 26 pts. **Playoffs:** Did not qualify

LEADERS

Points: Brendan Gallagher, 54 Goals: Brendan Gallagher, 31 Assists: Jonathan Drouin, 33 +/-: Nicolas Deslauriers, 7 Def. Points: Jeff Petry, 42

GW GOAL

1.00

3.47

.974

.860

Goaltending: Carey Price, 16-26-7, 3.11 GAA

2017-18 RESULTS (2-1-0)

RESULT

DATE

Nov. 14, 2017 Nov. 27, 2017		J 2, at I MTL 3,		. ,		1,302 1,302			-	•		sky / Charlie Lindgren ergei Bobrovsky				ach We								
Mar. 12, 2018		CBJ 5, I				5,864				•		sky / Charlie Lindgren				eth Jor		Julii						
Mai: 12, 2010	ut v	203 37		-		3,00 .			5015	,c	00101	only / Charme Emagrem			30		ics							
GOALS BY PERIOD	1ST	2NI	D	3RD)	ОТ	TO	TAL				SHOTS BY PERIOD		1ST	21	ID	3RD)	ОТ	TOT	AL			
Columbus	4		2	1		1		8				Columbus		27		30	30)	1		88			
Montreal	3		1	2	2	0		6				Montreal		29		20	48	3	0		97			
POWER PLAY	GOAL	S	ı	ATTEI	MPTS		P	ст				PENALTY KILLING	K	CILLS		A	TTE	MPTS		P	СТ			
Columbus	2			10	0		2	20.0				Columbus		6			7			85	5.7			
Montreal	1			7	,		1	14.3				Montreal		8			10)		80	0.0			
SKATERS																								
COLUMBUS	GP G	Α	P	+/-	PIM	PP	SH	GW	EN	S	%	MONTREAL	GP	G	Α	P	+/-	PIM	PP	SH	GW	EN	S	%
Alexander Wennberg	1 1	3	4	1	0	1	0	0	0	2	50.0	Jonathan Drouin	3	2	0	2	1	2	1	0	1	0	7	28.6
Seth Jones	3 1	1	2	-2	0	1	0	1	0	9	11.1	Brendan Gallagher	3	2	0	2	3	2	0	0	0	0	10	20.0
Josh Anderson	2 1	1	2	1	0	0	0	0	0	4	25.0	Paul Byron	3	1	1	2	1	0	0	0	0	0	2	50.0
lan Cole	1 1	1	2	1	0	0	0	0	0	1 10	0.00	Alex Galchenyuk	3	0	2	2	-4	0	0	0	0	0	8	0.0
Cam Atkinson	3 0	2	2	-3	0	0	0	0	0	6	0.0	Jeff Petry	3	0	2	2	0	2	0	0	0	0	4	0.0
CONITEND	INC																							
GOALTEND																								
COLUMBUS G	P MIN	GΑ	GΑ	A S	o v	/ L	- 0	TL	SA	S	V %	MONTREAL G	iP M	IN	GΑ	GAA	SC) W	L	. 01	ſL	SA	S	V %

W/L GOALTENDERS

Sergei Bobrovsky 3 180

1.67

Carey Price

Charlie Lindgren 2 121

COLUMBUS VS. MONTREAL ALL-TIME

SEASON	W-L-T/O	НОМЕ	AWAY	GF-GA	SF-SA	PP	PK	PIM
2000-01	1-0-0-0	0-0-0-0	1-0-0-0	2-0	16-27	0-of-4	6-of-6	17-15
2001-02	0-2-0-0	0-1-0-0	0-1-0-0	2-7	49-42	0-of-10	4-of-5	10-20
2002-03	1-0-0-0	0-0-0-0	1-0-0-0	2-1	26-39	2-of-4	5-of-5	16-14
2003-04	0-0-1-0	0-0-0-0	0-0-1-0	1-1	36-31	1-of-3	5-of-5	15-11
2005-06	DID NOT PLAY	•						
2006-07	0-1-0	0-1-0	0-0-0	2-3	33-28	0-of-4	5-of-7	14-8
2007-08	1-0-0	0-0-0	1-0-0	3-0	22-31	0-of-3	6-of-6	21-15
2008-09	1-0-0	1-0-0	0-0-0	3-3	28-37	0-of-8	5-of-7	14-16
2009-10	0-1-0	0-0-0	0-1-0	3-5	36-29	2-of-4	3-of-3	6-8
2010-11	1-0-0	1-0-0	0-0-0	3-0	24-29	1-of-3	3-of-3	6-6
2011-12	1-0-0	0-0-0	1-0-0	2-2	28-20	0-of-4	3-of-3	6-8
2012-13	DID NOT PLAY							
2013-14	1-1-1	0-0-1	1-1-0	8-9	98-103	2-of-17	8-of-11	34-46
2014-15	0-3-0	0-2-0	0-1-0	5-11	75-82	1-of-7	8-of-12	36-28
2015-16	2-1-0	1-0-0	1-1-0	11-6	74-90	2-of-6	610-of-13	29-30
2016-17	2-0-1	2-0-0	0-0-1	12-2	90-97	5-of-11	6-of-7	16-24
2017-18	2-1-0	1-0-0	1-1-0	8-6	88-97	2-of-10	6-of-7	14-20
TOTAL	13-10-1-2	6-4-0-1	7-6-1-1	67-56	723-782	18-of-98	83-of-100	254-269

 Current Streak:
 1-0-0 since 3/12/18

 Last 10 Games:
 6-3-1

 Last Win:
 3/12/18, 5-2 at CBJ

 Last Regulation Loss:
 11/27/17, 1-3 at MTL

 Most Lopsided Win:
 10, 11/4/16 (10-0 at CBJ)

 Most Lopsided Loss:
 3, 2x (2/26/15 most recent, 2-5 at CBJ)

 Last Tie:
 11/11/03, 1-1 at MTL

 Last OT Game:
 11/14/17, 2-1 OTW at MTL

OT Record (W-L-T): 4-2-1

Most Goals Scored: 10, 11/4/16 (10-0 W at CBJ)
Most Goals Allowed: 5, 3x (2/26/15 most recent, 2-5 L at CBJ)

Most Goals, Both Teams: 10, 11/4/16 (10-0 W at CBJ)
Longest Win Streak: 4, 1/25/16 - 12/23/16
Longest Pts. Streak: 6, 1/25/16 - 11/14/17, (5-0-0-1)

Longest Pointless Streak: 4, 1/14/15 - 12/1/15 **Longest Winless Streak:** 4, 1/14/15 - 12/1/15 (0-4-0-0) AT CBJ

4-0-0 since 1/25/16 6-3-1 3/12/18, 5-2 2/26/15, 2-5 10, 11/4/16 (10-0) 3, 2/26/15 (2-5) None

11/15/13, 2-3 SOL 1-1-0

10, 11/4/16 (10-0 W) 5, 2/26/15 (2-5 L) 10, 11/4/16 (10-0 W) 4, 1/25/16 - current

4, 1/25/16 - current (4-0-0-0) 2, 2x, 1/14/15 - 2/26/15, most recent 3, 11/15/13 - 2/26/15 (0-2-0-1) AT MTL

0-1-0 since 11/27/17 4-5-1 11/14/17, 2-1 OT 11/27/17, 1-3

3, 2x (1/26/16 most recent, 5-2)

3, 4/6/02 (1-4) 11/11/03, 1-1 11/14/17, 2-1 OTW 3-1-1

5, 1/26/16 (5-2 W)

5, 2x (10/17/13 most recent, 3-5 L) 8, 2x (10/17/13 most recent, 3-5 L) 1, 7x, 11/14/17, most recent

3, 2x, 1/26/16 - 11/14/17 most recent (2-0-0-1)

2, 2/21/15 - 12/1/15

2, 2/21/15 - 12/1/15 (0-2-0-0)

ALL-TIME RESULTS

/ \											
2000-01	(1-0-0-0)	2001-02	2 (0-2-0-0)	2002-03	(1-0-0-0)	2003-04	(0-0-1-0)	2005-06	(0-0-0)	2006-07	(0-1-0)
12/18	CBJ 2, at MTL 0	10/12 4/6	MTL 3, at CBJ 1 at MTL 4, CBJ 1	2/13 CI	3J 2, at MTL 1 OT	11/11 (CBJ 1, at MTL 1 OT	DID NOT PLAY		2/18	MTL 3, at CBJ 2
2007-08	(1-0-0)	2008-0	9 (1-0-0)	2009-10	(0-1-0)	2010-11	(1-0-0)	2011-12	(1-0-0)	2012-13	(0-0-0)
2/23	CBJ 3, at MTL 0	11/7	at CBJ 4, MTL 3 SO	11/24	at MTL 5, CBJ 3	11/2	at CBJ 3, MTL 0	12/6 CBJ 3, at	MTL 2 SO	DID NOT P	LAY
2013-14	(1-1-1)	2014-15	(0-3-0)	2015-16	(2-1-0)	2016-17	(2-0-1)	2017-18	(2-1-0)		
10/17	at MTL 5, CBJ 3	1/14	MTL 3, at CBJ 2	12/1	at MTL 2, CBJ 1	11/4	at CBJ 10, MTL 0	11/14 CBJ 2, at	MTL 1 OT		
11/15 M	ITL 3, at CBJ 2 SO	2/21	at MTL 3, CBJ 1	1/25	at CBJ 5, MTL 2	12/23	at CBJ 2, MTL 1	11/27 at M	ΓL 3, CBJ 1		
3/20	CBJ 3, at MTL 2	2/26	MTL 5, at CBJ 2	1/26	CBJ 5, at MTL 2	2/28 a	at MTL 1, CBJ 0 OT	3/12 at CB	J 5, MTL 2		

SHUTOUTS

CBJ 4 12/18/00, Tugnutt 27 saves (2-0 at MTL); 2/23/08, Leclaire 31 saves (3-0 at MTL); 11/2/10, Garon 29 saves (3-0 at CBJ);

11/4/16, Bobrovsky 30 saves (10-0 at CBJ)

MTL 1 2/28/17, Price 26 saves (0-1 OT at MTL)

HAT TRICKS

CBJ 1 1/25/16, Cam Atkinson against Condon (3) (5-2 W at CBJ)

MTL 0 None

PENALTY SHOTS

CBJ 0 None

MTL 1 3/20/14, Eller unsuccessful against Bobrovsky (3-2 W at MTL)



NASHVILLE PREDATORS

Bridgestone Arena / 501 Broadway / Nashville, TN 37203 nashvillepredators.com / p: 615.770.2100 / @PredsNHL



DIRECTORY

First Season: 1998-99

Home Ice: Bridgestone Arena **Capacity:** 17,113 (opened in 1996)

Playoff Appearances: 11 (most recent, 2017-18)

Stanley Cup Titles: None

Pres. of Hockey Operations and GM: David Poile

Head Coach: Peter Laviolette **Associate Coach:** Kevin McCarthy **Assistant Coach:** Dan Muse

Public Relations Contact: Kevin Wilson

TV Play-by-Play: Willy Daunic TV Color Analyst: Chris Mason Radio Play-by-Play: Pete Weber Radio Color Analysts: Hal Gill

ATTN

2018-19 SCHEDULE

HOME/AWAY START (ET) DATE Jan. 10, 2019 at CBJ 7:00 PM 8:00 PM Mar. 30, 2019 at NSH

2017-18 SEASON

Record: 53-18-11, 117 pts. Home: 28-9-4, 60 pts. Away: 25-9-7, 57 pts.

Playoffs: Lost 4-3 (WPG) in West Semifinals

LEADERS

Points: Filip Forsberg, 64 Goals: Viktor Arvidsson, 29 Assists: P.K. Subban, 43 +/-: Filip Forsberg, 27

Def. Points: P.K. Subban, 59

GW GOAL

Goaltending: Pekka Rinne, 42-13-4, 2.31 GAA

SV%

.966

.875

SA

59

8

0

2017-18 RESULTS (0-2-0)

RESULT

DATE

Nov. 7, 2017		NSH	3, at (CBJ 1		1	4,996	,		Pekka Rinne / Joo		Rinne / .	Ioonas Korpisalo			Call	e Jai	rnkrol	k						
Apr. 7, 2018		at NS	SH 4, (CBJ 2		1	7,594	ļ		Pek	ka F	Rinne / .	loonas Korpisalo			Filip	For	sberg	l						
GOALS BY PERIOD	15	ST .	2ND		3RD		ОТ	TO	TAL				SHOTS BY PERIOD		IST	2ND)	3RD)	ОТ	TOTA	AL			
Columbus		0	1		2		-		3				Columbus		24	21		22		-	(57			
Nashville		3	1		3		-		7				Nashville		23	21		12	!	-		56			
POWER PLAY	GC	DALS		A	TTEN	ИРТS		F	СТ				PENALTY KILLING	К	ILLS		A	TTEN	ИРТS		PC	T.			
Columbus		0			5				0.0				Columbus		7			9			77	.8			
Nashville		2			9			2	22.2				Nashville		5			5			100	.0			
SKATERS																									
COLUMBUS	GΡ	G	Α	Р	+/-	PIM	PP	SH	GW	EN	S	%	NASHVILLE	GP	G	Α	Р	+/-	PIM	PP	SH	GW	EN	S	%
Josh Anderson	2	1	0	1	1	4	0	0	0	0	5	20.0	Filip Forsberg	2	3	0	3	0	2	2	0	1	1	6	50.0
Brandon Dubinsky	2	1	0	1	-1	0	0	1	0	0	3	33.3	Viktor Arvidsson	1	1	1	2	2	0	0	0	0	1	2	50.0
Pierre-Luc Dubois	2	1	0	1	0	10	0	0	0	0	6	16.7	Miikka Salomaki	2	0	2	2	3	0	0	0	0	0	6	0.0
Markus Hannikainen	1	0	1	1	0	0	0	0	0	0	0	0.0	Matt Irwin	2	1	0	1	0	0	0	0	0	0	6	16.7
Scott Harrington	1	0	1	1	0	0	0	0	0	0	1	0.0	Austin Watson	2	1	0	1	1	10	0	0	0	0	4	25.0
GOALTEND	IN	G																							

W/L GOALTENDERS

COLUMBUS

Joonas Korpisalo 2 119

GP MIN

GA GAA

2.53

SV%

.907

NASHVILLE

Pekka Rinne

Juuse Saros

GP MIN

2 100

1 20

GA

2

GAA

1.20

3.00

0 2

0 0 0 0

COLUMBUS VS. NASHVILLE ALL-TIME

SEASON	W-L-T/O	HOME	AWAY	GF-GA	SF-SA	PP	PK	PIM
2000-01	3-2-0-0	1-1-0-0	2-1-0-0	15-10	136-149	2-of-20	21-of-26	71-63
2001-02	2-2-0-1	2-0-0-1	0-2-0-0	9-10	126-133	2-of-24	21-of-22	103-90
2002-03	1-3-1-0	1-1-0-0	0-2-1-0	6-15	102-168	2-of-17	17-of-23	72-62
2003-04	2-4-0-0	1-2-0-0	1-2-0-0	17-21	181-192	6-of-27	29-of-33	159-141
2005-06	3-5-0	2-2-0	1-3-0	23-34	242-267	7-of-45	52-of-68	148-108
2006-07	0-7-1	0-3-1	0-4-0	12-27	245-203	3-of-38	33-of-40	116-124
2007-08	1-6-1	1-3-0	0-3-1	11-24	280-231	4-of-30	33-of-39	142-120
2008-09	3-2-1	3-0-0	0-2-1	17-19	179-164	3-of-20	22-of-23	72-68
2009-10	1-1-4	1-1-1	0-0-3	13-16	173-210	5-of-21	22-of-24	46-40
2010-11	2-3-1	2-0-1	0-3-0	13-14	183-155	4-of-23	17-of-19	56-62
2011-12	1-4-1	0-2-1	1-2-0	15-23	182-175	6-of-22	8-of-17	63-70
2012-13	4-1-0	2-0-0	2-1-0	14-12	167-152	5-of-12	3-of-6	33-60
2013-14	1-1-0	0-1-0	1-0-0	1-4	55-57	0-of-7	3-of-4	13-19
2014-15	0-2-0	0-1-0	0-1-0	2-7	53-77	2-of-6	8-of-8	16-12
2015-16	1-1-0	1-0-0	0-1-0	5-5	37-87	0-of-2	5-of-6	14-6
2016-17	0-2-0	0-1-0	0-1-0	6-8	71-64	0-of-3	2-of-3	8-10
2017-18	0-2-0	0-1-0	0-1-0	3-7	67-56	0-of-5	7-of-9	30-22
TOTAL	25-48-1-10	17-19-0-5	8-29-1-5	182-256	2,479-2,540	51-of-322	303-370	1,162-1,077

Current Streak: Last 10 Games: Last Win: Last Regulation

Last OT Game:

Last Regulation Loss: Most Lopsided Win: Most Lopsided Loss: Last Tie:

OT Record (W-L-T): Most Goals Scored: Most Goals Allowed: Most Goals, Both Teams: Longest Win Streak:

Longest Pts. Streak: Longest Pointless Streak: Longest Winless Streak: **OVERALL** 0-5-0 since 3/26/16 2-8-0

11/20/15, 4-0 at CBJ 4/7/18, 2-4 at NSH

4, 3x (11/20/15, most recent 4-0 at CBJ) 5, 2x (1/21/06 most recent, 2-7 at NSH)

11/16/02, 1-1 at NSH 1/19/13, 3-2 SOW at NSH

6-10-1

5, 4x (12/22/11 most recent, 5-6 L at NSH) 7, 2x (1/21/06 most recent, 2-7 L at NSH)

7, 24 (1/21/00 midst recent, 2-7 L at NS 11, 12/22/11 (5-6 L at NSH) 3, 2/16/04 - 10/26/05 5, 12/31/09 - 12/1/10 (2-0-0-3) 6, 2x, 11/15/06 - 1/18/07, most recent 12, 11/15/06 - 12/27/07 (0-10-0-2) AT CBJ

0-2-0 since 2/19/17 3-6-1 11/20/15, 4-0 11/7/17, 1-3

4, 2x, (11/20/15 most recent, 4-0) 4, 3x (12/22/14 most recent, 1-5)

None

12/8/11, 3-4 OTL

3-5-0

5, 10/17/08 (5-3 W) 6, 1/29/04 (4-6 L) 10, 1/29/04 (4-6 L) 3, 10/17/08 - 3/31/09

5, 12/31/09 - 2/22/11 (3-0-0-2) 3, 11/15/06 - 1/13/07

6, 11/15/06 - 12/23/07 (0-5-0-1)

AT NSH

0-4-0 since 11/29/14 3-7-0 3/8/14, 1-0 4/7/18, 2-4 4, 11/16/00 (5-1)

5, 2x (1/21/06 most recent, 2-7)

11/16/02, 1-1 1/19/13, 3-2 SOW

3-5-1

5, 3x (12/22/11 most recent, 5-6 L) 7, 2x (1/21/06 most recent, 2-7 L)

11, 12/22/11 (5-6 L) 2, 4/4/13 - 3/8/14

4, 4/4/09 - 3/20/10 (0-0-0-4) 5, 12/27/07 - 3/05/09

17, 11/18/06 - 4/8/11 (0-12-0-5)

ALL-TIME RESULTS

2000-0	1 (3-2-0-0)	2001-02 (2-2-0-1)	2002-03 (1-3-1-0)	2003-04 (2-4-0-0)	2005-06 (3-5-0)	2006-07 (0-7-1)
11/16	CBJ 5, at NSH 1	11/17 at NSH 3, CBJ 2	11/16 CBJ 1, at NSH 1 OT	10/18 at NSH 3, CBJ 2	10/26 at CBJ 3, NSH 2 OT	11/15 NSH 5, at CBJ 4
2/8	at NSH 3, CBJ 1	1/6 at CBJ 4, NSH 3	1/6 NSH 5, at CBJ 1	11/26 at NSH 4, CBJ 2	11/23 NSH 4, at CBJ 2	11/18 at NSH 4, CBJ 2
2/10	at CBJ 3, NSH 2	1/19 at NSH 2, CBJ 1	1/30 at CBJ 2, NSH 1	12/4 NSH 4, at CBJ 2	12/17 at NSH 7, CBJ 3	11/20 NSH 3, at CBJ 1
3/1	CBJ 5, at NSH 2	2/9 NSH 1, at CBJ 0 OT		1/29 NSH 6, at CBJ 4	12/23 NSH 5, at CBJ 4	1/12 at NSH 2, CBJ 0
3/19	NSH 2, at CBJ 1	4/4 at CBJ 2, NSH 1	2/25 at NSH 5, CBJ 0	2/16 at CBJ 4, NSH 2	1/21 at NSH 7, CBJ 2	1/13 NSH 4, at CBJ 1
				3/27 CBJ 3, at NSH 2 OT	1/28 at CBJ 4, NSH 3	1/18 at NSH 4, CBJ 0
					2/11 at NSH 5, CBJ 2	2/25 NSH 4, at CBJ 3 SO
					4/3 CBJ 3, at NSH 1	3/10 at NSH 2, CBJ 1
2007-08	3 (1-6-1)	2008-09 (3-2-1)	2009-10 (1-1-4)	2010-11 (2-3-1)	2011-12 (1-4-1)	2012-13 (4-1-0)
11/10	at NSH 4, CBJ 3 SO	10/17 at CBJ 5, NSH 3	11/21 at NSH 4, CBJ 3 SO	11/22 at CBJ 2, NSH 0	10/7 NSH 3, at CBJ 2	1/19 CBJ 3, at NSH 2 SO
11/12	NSH 4, at CBJ 1	10/18 at NSH 6, CBJ 3	12/10 at NSH 4, CBJ 3 SO	12/1 NSH 4, at CBJ 3 SO	11/19 CBJ 4, at NSH 3 OT	3/19 at CBJ 4, NSH 3
12/23	NSH 3, at CBJ 1	12/11 at CBJ 2, NSH 1 SO		1/2 at NSH 4, CBJ 1	12/8 NSH 4, at CBJ 3 OT	3/23 at NSH 5, CBJ 2
12/27	at NSH 4, CBJ 3	3/05 at NSH 4, CBJ 2		2/22 at CBJ 4, NSH 0	12/22 at NSH 6, CBJ 5	4/4 CBJ 3, at NSH 1
	at CBJ 2, NSH 1 SO	3/31 at CBJ 2, NSH 1		2/27 at NSH 3, CBJ 2	1/19 NSH 3, at CBJ 0	4/27 at CBJ 3, NSH 1
1/31	at NSH 4, CBJ 2	4/4 at NSH 5, CBJ 4 SO	3/20 at NSH 1, CBJ 0 OT	4/8 at NSH 4, CBJ 1	1/23 at NSH 4, CBJ 1	
3/25	at NSH 3, CBJ 0					
3/28	NSH 2, at CBJ 0					
2013-14	(1-1-0)	2014-15 (0-2-0)	2015-16 (1-1-0)	2016-17 (0-2-0)	2017-18 (0-2-0)	
11/27	NSH 4, at CBJ 0	11/29 at NSH 2, CBJ 1	11/20 at CBJ 4, NSH 0	1/26 at NSH 4, CBJ 3	11/7 NSH 3, at CBJ 1	
3/8	CBJ 1, at NSH 0	12/22 NSH 5, at CBJ 1	3/26 at NSH 5, CBJ 1	2/19 NSH 4, at CBJ 3	4/7 at NSH 4, CBJ 2	
	-	,	,	•	•	

SHUTOUTS

NSH

9

CBJ 4 11/22/10, Mason 27 saves (2-0 at CBJ); 2/22/11, Mason 20 saves (4-0 at CBJ); 3/8/14, Bobrovsky 28 saves (1-0 at NSH); 11/20/15, Bobrovsky 39 saves (4-0 at CBJ)

2/9/02, Vokoun 25 saves (0-1 OT at CBJ); 2/25/03, Vokoun 19 saves (0-5 at NSH); 1/12/07, Vokoun 22 saves (0-2 at NSH); 1/18/07, Mason 33 saves (0-4 at NSH); 3/25/08, Ellis 36 saves (0-3 at NSH); 3/28/08, Ellis 43 saves (0-2 at CBJ); 3/20/10, Rinne 33 saves (0-1 OT at NSH); 1/19/12, Rinne 38 saves (0-3 at CBJ); 11/27/13, Mazanec 19 saves (0-4 at CBJ)

HAT TRICKS

CBJ 2 2/10/01, Sanderson against Dunham (3) (3-2 W at CBJ); 12/22/11, Carter against Rinne (3) (5-6 L at NSH)
NSH 2 12/14/09, Sullivan against Mason (3) (3-5 L at CBJ); 4/7/18, Forsberg against Korpisalo (2) and EN (2-4 L at NSH)

PENALTY SHOTS

CBJ 3 3/19/01, Vyborny goal against Vokoun (1-2 L at CBJ); 12/17/05, Vyborny goal against Vokoun (3-7 L at NSH);


1/21/06, Letowski unsuccessful against Vokoun (2-7 L at NSH)

NSH 1 12/23/05, Sullivan unsuccessful against Denis (4-5 L at CBJ)



NEW JERSEY DEVILS

Prudential Center / 25 Lafayette St. / Newark, NJ 07102 newjerseydevils.com/p: 973.757.6100/@NJDevils



DIRECTORY

First Season: 1974-75

(Relocated from Denver in 1982) Home Ice: Prudential Center **Capacity:** 16,514 (opened in 2007)

Playoff Appearances: 23 (most recent, 2017-18) Stanley Cup Titles: 3 (most recent, 2003) **EVP & General Manager:** Ray Shero

Head Coach: John Hynes **Assistant Coaches:**

Alain Nasreddine, Rick Kowalsky, Mike Grier **Public Relations Contact:** Peter Albietz

TV Play-by-Play: Steve Cangialosi TV Color Analyst: Ken Daneyko Radio Play-by-Play: Matt Loughlin Radio Color Analyst: Glenn "Chico" Resch

2018-19 SCHEDULE

DATE	HOME/AWAY	START (ET)
Dec. 20, 2018	at CBJ	7:00 PM
Dec. 23, 2018	at NJD	1:00 PM
Jan. 15, 2019	at CBJ	7:00 PM
Mar. 5, 2019	at NJD	7:00 PM

2017-18 SEASON

Record: 44-29-9, 97 pts. Home: 23-14-4, 50 pts. **Away:** 21-15-5, 47 pts.

Playoffs: Lost 4-1 (TBL) in First Round

LEADERS

Points: Taylor Hall, 93 Goals: Taylor Hall, 39 Assists: Taylor Hall, 54 +/-: Taylor Hall, 14

Def. Points: Will Butcher, 44

Goaltending: Keith Kinkaid, 26-10-3, 2.77 GAA

SA

70

69

0

0

SV%

.914

.884

2017-18 RESULTS (3-1-0)

DATE Dec. 5, 2017 Dec. 8, 2017 Feb. 10, 2018 Feb. 20, 2018	RESULT ATTN NJD 4, at CBJ 1 14,282 CBJ 5, at NJD 3 16,514 at CBJ 6, NJD 1 18,510 CBJ 2, at NJD 1 14,024					W/L GOALTENDERS Cory Schneider / Sergei Bobrovsky Sergei Bobrovsky / Cory Schneider Sergei Bobrovsky / Keith Kinkaid Sergei Bobrovsky / Keith Kinkaid					GW GOAL Taylor Hall Alexander Wennberg Artemi Panarin Scott Harrington														
GOALS BY PERIOD Columbus New Jersey) 15	3 3	2NC	7	3RD	ļ	OT	то	TAL 14 9				SHOTS BY PERIOD Columbus New Jersey	ı	1ST 56 42	2N 4		3RD 42 39	!	OT - -		AL 39 26			
POWER PLAY	GC	DALS		ı	ATTE	MPTS			РСТ				PENALTY KILLING		KILLS		ı	ATTE	иртs		P	СТ			
Columbus		2			16	5			12.5				Columbus		8			8			100	0.0			
New Jersey		0			8	1			0.0				New Jersey		14			16	5		87	7.5			
SKATERS COLUMBUS Artemi Panarin Oliver Bjorkstrand Boone Jenner Seth Jones	GP 4 4 4 4	G 1 1 0	A 7 3 4	P 8 4 4 4	+/- 4 2 0 6	PIM 0 0 0	PP 0 0 0 0 0 0 0	SH 0 0 0 0	GW 1 0 0 0	EN 0 0 0 0	\$ 10 10 8	% 10.0 10.0 12.5 0.0	NEW JERSEY Taylor Hall Stefan Noesen Nico Hischier Jesper Bratt	GP 4 4 4 4	G 2 1 0 1	A 2 2 3 1	P 4 3 3 2	+/- 2 -1 3 -2	PIM 2 2 0 0 0	PP 0 0 0 0	SH 0 0 0 0	GW 1 0 0 0	EN 0 0 0 0	S 16 7 7	% 12.5 14.3 0.0 14.3
Pierre-Luc Dubois	4	2	1	3	3	0	0	0	0	0	10	20.0	Marcus Johansson	2	1	1	2	1	0	0	0	0	0	3	33.3
GOALTEND	IN	G																							

COLUMBUS

Sergei Bobrovsky 4 239

GP MIN

GA GAA

NEW JERSEY

Keith Kinkaid

Cory Schneider

GP MIN

2 119

2 119

GAA

3.02

4.05

0

SV%

.929

126

COLUMBUS VS. NEW JERSEY ALL-TIME

SEASON	W-L-T/O	HOME	AWAY	GF-GA	SF-SA	PP	PK	PIM
2000-01	0-1-1-0	0-1-0-0	0-0-1-0	5-8	39-75	0-of-8	5-of-9	25-33
2001-02	1-0-0-0	1-0-0-0	0-0-0-0	3-1	23-30	0-of-0	1-of-1	9-7
2002-03	1-1-0-0	1-0-0-0	0-1-0-0	6-5	49-65	3-of-11	12-of-12	34-32
2003-04	0-1-0-0	0-1-0-0	0-0-0-0	3-4	31-39	1-of-5	2-of-3	11-15
2005-06	1-0-0	1-0-0	0-0-0	3-2	39-30	1-of-5	7-of-7	21-17
2006-07	0-1-0	0-0-0	0-1-0	0-1	22-21	0-of-4	5-of-5	27-15
2007-08	DID NOT PLAY	,						
2008-09	0-1-0	0-1-0	0-0-0	1-2	27-28	0-of-3	0-of-1	2-of-6
2009-10	0-1-0	0-0-0	0-1-0	3-6	22-30	0-of-3	3-of-6	19-23
2010-11	0-1-0	0-1-0	0-0-0	0-3	13-31	0-of-1	4-of-4	8-0
2011-12	0-0-1	0-0-0	0-0-1	1-1	36-24	0-of-6	3-of-3	6-12
2012-13	DID NOT PLAY	′						
2013-14	3-1-0	2-0-0	1-1-0	12-11	96-111	1-of-12	9-of-12	32-30
2014-15	2-2-0	1-1-0	1-1-0	8-9	122-97	2-of-13	13-of-17	48-38
2015-16	4-1-0	2-0-0	2-1-0	18-8	125-130	2-of-14	17-of-20	49-33
2016-17	3-1-0	1-1-0	2-0-0	10-6	106-119	0-of-6	7-of-9	31-19
2017-18	3-1-0	1-1-0	2-0-0	14-9	139-126	2-of-16	8-of-8	18-34
TOTAL	18-13-1-1	10-7-0-0	8-6-1-1	87-76	889-956	12-of-107	96-of-117	340-314

 Current Streak:
 3-0-0 since 12/8/17

 Last 10 Games:
 7-3-0

 Last Win:
 2/20/18, 2-1 at NJD

Last Regulation Loss:12/5/17, 1-4 at CBJMost Lopsided Win:5, 2x (2/10/18 most recent, 6-1 at CBJ)

 Most Lopsided Loss:
 4, 2/4/17 (1-5 at CBJ)

 Last Tie:
 12/27/00, 2-2 at NJD

 Last OT Game:
 3/31/15, 3-2 OTW at CBJ

OT Record (W-L-T): 3-1

Most Goals Scored:6, 3x (2/10/18 most recent, 6-1 W at CBJ)Most Goals Allowed:6, 2x (3/23/10 most recent, 3-6 L at NJD)

Most Goals, Both Teams: 9, 4x (3/19/16 most recent, 6-3 W at CBJ)
Longest Win Streak: 6, 3/6/15 - 3/19/16

Longest Win Streak: 6, 3/6/15 - 3/19/16
Longest Pts. Streak: 6, 3/6/15 - 3/19/16 (6-0-0-0)
Longest Pointless Streak: 4, 10/28/06 - 3/20/11
Longest Winless Streak: 5, 10/28/06 - 11/23/11 (0-4-0-1)

AT CBJ

7-3-0 2/10/18, 6-1 12/5/17, 1-4

5, 2x (2/10/18 most recent, 6-1)

4, 2/4/17 (1-5) None 3/31/15, 3-2 OTW

1-0-0 since 2/10/18

2-0-0 6, 3x (2/10/18 most recent, 6-1 W)

6, 12/31/00 (3-6 L)

9, 3x (3/19/16 most recent, 6-3 W)

3, 3/31/15 - 3/19/16

3, 3/31/15 - 3/19/16 (3-0-0-0)

2, 1/16/09 - 3/20/11 2, 1/16/09 - 3/20/11 (0-2-0-0) AT NJD

4-0-0 since 3/5/17 7-3-0 2/20/18, 2-1 3/20/16, 1-2

3, 2x (3/19/17 most recent, 4-1) 3, 2x, (2/27/14 most recent, 2-5)

12/27/00, 2-2 12/27/13, 2-1 SOW 1-1-1

5, 12/8/17 (5-3 W) 6, 3/23/10 (3-6 L) 9, 3/23/10 (3-6 L) 4, 3/5/17 - current

4, 3/5/17 - cuurent (4-0-0-0) 3, 10/12/02 - 3/23/10 5, 12/27/00 - 11/23/11 (0-3-1-1)

ALL-TIME RESULTS

2000-01 (0-1-1-0) 12/27 CBJ 2, at NJD 2 OT 12/31 NJD 6, at CBJ 3	2001-02 (1-0-0-0) 12/10 at CBJ 3, NJD 1	2002-03 (1-1-0-0) 10/12 at NJD 3, CBJ 2 12/12 at CBJ 4, NJD 2	2003-04 (0-1-0-0) 1/27 NJD 4, at CBJ 3	2005-06 (1-0-0) 12/11 at CBJ 3, NJD 2 OT	2006-07 (0-1-0) 10/28 at NJD 1, CBJ 0
2007-08 (0-0-0) DID NOT PLAY	2008-09 (0-1-0) 1/16 NJD 2, at CBJ 1	2009-10 (0-1-0) 3/23 at NJD 6, CBJ 3	2010-11 (0-1-0) 3/20 NJD 3, at CBJ 0	2011-12 (0-0-1) 11/23 at NJD 2, CBJ 1 SO	2012-13 (0-0-0) DID NOT PLAY
2013-14 (3-1-0)	2014-15 (2-2-0)	2015-16 (4-1-0)	2016-17 (3-1-0)	2017-18 (3-1-0)	
10/22 at CBJ 4, NJD 1	11/1 at NJD 3, CBJ 2	10/27 CBJ 3, at NJD 1	2/4 NJD 5, at CBJ 1	12/5 NJD 4, at CBJ 1	
12/10 at CBJ 5, NJD 4	2/28 NJD 2, at CBJ 0	11/25 CBJ 2, at NJD 1	3/5 CBJ 3, at NJD 0	12/8 CBJ 5, at NJD 3	
12/27 CBJ 2, at NJD 1 SO	3/6 CBJ 3, at NJD 2	2/25 at CBJ 6, NJD 1	3/7 at CBJ 2, NJD 0	2/10 at CBJ 6, NJD 1	
2/27 at NJD 5, CBJ 2	3/31 at CBJ 3, NJD 2 OT	3/19 at CBJ 6, NJD 3	3/19 CBJ 4, at NJD 1	2/20 CBJ 2, at NJD 1	
		3/20 at NJD 2, CBJ 1			

SHUTOUTS

CBJ 2 3/5/17, Bobrovsky 20 saves (3-0 at NJD); 3/7/17, Bobrovsky 33 saves (2-0 at CBJ)

NJD 3 10/28/06, Brodeur 22 saves (0-1 at NJD); 3/20/11, Brodeur 13 saves (0-3 at CBJ); 2/28/15, Schneider 33 Saves (0-2 at CBJ)

HAT TRICKS

CBJ 1 2/25/16, Nick Foligno against Schneider (2) & Kinkaid (1) (6-1 W at CBJ)

NJD 0 None

PENALTY SHOTS

CBJ 3 3/31/15, Dubinsky goal against Schneider (3-2 OTW at CBJ); 3/19/17, Sedlak goal against Schneider (4-1 W at NJD);

3/19/17, Dubinsky goal against Schneider (4-1 W at NJD)

NJD 0 None



NEW YORK ISLANDERS

Barclays Center / 620 Atlantic Ave. / Brooklyn, NY 11217 newyorkislanders.com / p: 516.501.6700 / @NYIslanders



DIRECTORY

First Season: 1972-73 Home Ice: Barclays Center

Capacity: 15,795 (opened in 2012)

Playoff Appearances: 24 (most recent, 2015-16) Stanley Cup Titles: 4 (most recent, 1983) Pres. of Hockey Ops. & GM: Lou Lamoriello

Head Coach: Barry Trotz

Associate Coach: Lane Lambert

Assistant Coaches:

Scott Gomez, John Gruden

Public Relations Contact: Kimber Auerbach

OTI

TV Play-by-Play: Brendan Burke TV Color Analyst: Butch Goring Radio Play-by-Play: Chris King Radio Analyst: Greg Picker

2018-19 SCHEDULE

DATE	HOME/AWAY	START (ET)
Dec. 1, 2018	at NYI	7:00 PM
Feb. 14, 2019	at CBJ	7:00 PM
Mar. 11, 2019	at NYI	7:00 PM
Mar. 26, 2019	at CBJ	7:00 PM

2017-18 SEASON

Record: 35-37-10, 80 pts. Home: 19-18-4, 42 pts. Away: 16-19-6, 38 pts. **Playoffs:** Did not qualify

LEADERS

Points: Mathew Barzal, 85 Goals: Anders Lee, 40 Assists: Mathew Barzal, 63 +/-: Thomas Hickey, 20 Def. Points: Nick Leddy, 42

Goaltending: Jaroslav Halak, 20-26-6, 3.19 GAA

SV%

.937

.833

SA

111

60

2017-18 RESULTS (3-1-0)

DATE Oct. 6, 2017 Dec. 14, 2017 Feb. 3, 2018 Feb. 13, 2018	at at at	SULT CBJ 5, N CBJ 6, N NYI 4, C J 4, at N	, NYI 0 18,595 , NYI 4 15,696 , CBJ 3 13,597				W/L GOALTENDERS Sergei Bobrovsky / Thomas Greiss Sergei Bobrovsky / Thomas Greiss Jaroslav Halak / Joonas Korpisalo Sergei Bobrovsky / Jaroslav Halak						GW GOAL Sonny Milano Nick Foligno Brock Nelson Pierre-Luc Dubois											
GOALS BY PERIOD Columbus NY Islanders	1ST 6 2) 9	3RD	}	OT -	то	TAL 18 9				SHOTS BY PERIOD Columbus NY Islanders		1ST 82 35		D 66 15	3RD 34 42	1	OT - -		AL 72 22			
POWER PLAY	GOAL	S		ATTE	MPTS			РСТ				PENALTY KILLING		(ILLS		1	ATTE	MPTS		P	СТ			
Columbus	5			11	l			45.5				Columbus		7			10	0		70	0.0			
NY Islanders	3			10)			30.0				NY Islanders		6			1	1		54	4.5			
SKATERS COLUMBUS Oliver Bjorkstrand Artemi Panarin Zach Werenski Pierre-Luc Dubois Cam Atkinson	GP G 4 1 4 0 4 2 4 3 4 3	A 6 7 4 2 1	P 7 7 6 5 4	+/- 3 5 0 2 6	PIM 2 0 0 2 0	PP 1 0 1 2 0	SH 0 0 0 0 0	GW 0 0 0 1	0 0 0	S 16 15 15 12 14	% 6.2 0.0 13.3 25.0 21.4	NEW YORK Josh Bailey John Tavares Casey Cizikas Mathew Barzal Anders Lee	GP 4 4 4 4	G 4 1 0 0	A 1 4 1 2 2	P 5 5 2 2 2 2	+/- 0 -1 -1 -3 -1	PIM 0 2 2 4 0	PP 1 1 0 0 0	SH 0 0 0 0 0 0 0	GOW 0 0 0 0 0	EN 0 0 0 0 0 0	\$ 8 13 5 12 12	% 50.0 7.7 20.0 0.0
GOALTEND	ING																							

COLUMBUS

Sergei Bobrovsky 3

Joonas Korpisalo 1

GP MIN

180

58

GAA

1.67

4.12

GA

SV%

.940

.895

NEW YORK

Jaroslav Halak

Thomas Greiss

GP MIN

148

90

GAA

2.84

6.64

10

COLUMBUS VS. NY ISLANDERS ALL-TIME

SEASON	W-L-T/O	HOME	AWAY	GF-GA	SF-SA	PP	PK	PIM
2000-01	1-0-1-0	0-0-1-0	1-0-0-0	10-8	60-52	3-of-15	5-of-8	24-37
2001-02	1-0-0-0	1-0-0-0	0-0-0-0	4-2	17-41	1-of-3	4-of-4	17-15
2002-03	2-0-0-0	1-0-0-0	1-0-0-0	8-3	54-61	3-of-8	6-of-8	35-35
2003-04	1-0-0-0	1-0-0-0	0-0-0-0	2-1	29-25	0-of-5	6-of-6	17-13
2005-06	1-0-0	1-0-0	0-0-0	3-3	27-40	3-of-7	8-of-10	27-21
2006-07	0-1-0	0-0-0	0-1-0	0-4	26-23	0-of-9	4-of-5	19-27
2007-08	DID NOT PLAY	1						
2008-09	1-0-1	1-0-0	0-0-1	6-5	69-54	2-of-9	5-of-5	12-20
2009-10	0-0-2	0-0-1	0-0-1	4-5	79-53	1-of-7	4-of-4	8-14
2010-11	1-0-0	0-0-0	1-0-0	4-3	38-24	1-of-4	2-of-2	13-27
2011-12	1-0-0	1-0-0	0-0-0	7-3	37-38	2-of-3	2-of-2	19-21
2012-13	DID NOT PLAY	′						
2013-14	3-1-0	2-0-0	1-1-0	11-6	132-119	6-of-18	7-of-9	48-76
2014-15	2-2-0	1-1-0	1-1-0	12-18	131-166	2-of-12	15-of-15	50-44
2015-16	0-3-2	0-1-2	0-2-0	9-18	142-154	1-of-16	12-of-16	48-53
2016-17	3-1-0	2-0-0	1-1-0	18-8	145-105	1-of-6	5-of-5	27-29
2017-18	3-1-0	2-0-0	1-1-0	18-9	172-122	5-of-11	7-of-10	31-33
TOTAL	20-9-1-5	13-2-1-3	7-7-0-2	116-96	1,158-1,077	31-of-133	92-of-109	395-465

OVERALL

Current Streak: 1-0-0 since 2/13/18 Last 10 Games: 6-3-1

Last Win: 2/13/18, 4-1 at NYI **Last Regulation Loss:** 2/3/18, 3-4 at NYI **Most Lopsided Win:** 7, 2/25/17 (7-0 at CBJ)

Most Lopsided Loss: 4, 2x (10/20/15 most recent, 0-4 at CBJ)

3/17/01, 3-3 at CBJ **Last Tie: Last OT Game:** 3/18/17, 3-2 OTW at NYI

OT Record (W-L-T): 6-5-1

Most Goals Scored: 7, 3x (2/25/17 most recent, 7-0 W at CBJ)

6, 2/14/15 (3-6 L at NYI) **Most Goals Allowed:** 12, 12/23/00 (7-5 W at NYI) **Most Goals, Both Teams: Longest Win Streak:** 5, 3/8/02 - 12/8/05 Longest Pts. Streak: 8, 11/3/08 - 11/9/13 (5-0-0-3)

Longest Pointless Streak: 2, 1/10/15 - 2/14/15

Longest Winless Streak: 5, 10/20/15 - 3/31/16 (0-3-0-2) AT CBJ 4-0-2 since 12/12/15

6-2-2 12/14/17, 6-4 10/20/15, 0-4 7, 2/25/17 (7-0) 4, 10/20/15 (0-4) 3/17/01, 3-3

2/9/16, 2-3 SOL 2-3-1

7, 2x (2/25/17 most recent, 7-0 W)

5, 1/10/15 (2-5 L)

10, 2x (12/14/17 most recent, 6-4 W)

5, 3/8/02 - 12/13/08

10, 3/17/01 - 4/6/14 (8-0-1-1) 1, 2x, 10/20/15, most recent

3, 10/20/15 - 2/9/16 (0-1-0-2)

AT NYI

1-0-0 since 2/13/18

4-6-0 2/13/18, 4-1 2/3/18, 3-4 3, 2/13/18 (4-1) 4, 12/23/06 (0-4)

None

3/18/17, 3-2 OTW

4-2-0

7, 12/23/00 (7-5 W) 6, 2/14/15 (3-6 L) 12, 12/23/00 (7-5 W)

2, 2x, 11/24/10 - 10/5/13, most recent

4, 11/3/08 - 10/5/13 (2-0-0-2)

3, 1/12/16 - 1/24/17

3, 2x, 1/12/16 - 1/24/17 most recent (0-3-0-0)

ALL-TIME RESULTS

2000-01 (1-0-1-0)	2001-02 (1-0-0-	0) 2002-03 (2-0-0-0)	2003-04 (1-0-0-0)	2005-06 (1-0-0)	2006-07 (0-1-0)
12/23 CBJ 7, at NYI 5	3/8 at CBJ 4, NY	2 11/29 CBJ 4, at NYI 2	11/22 at CBJ 2, NYI 1	12/8 at CBJ 4, NYI 3 SO	12/23 at NYI 4, CBJ 0
3/17 at CBJ 3, NYI 3 OT		1/25 at CBJ 4, NYI 1			
2007-08 (0-0-0)	2008-09 (1-0-	1) 2009-10 (0-0-2)	2010-11 (1-0-0)	2011-12 (1-0-0)	2012-13 (0-0-0)
DID NOT PLAY	11/3 at NYI 4, CBJ 3 (OT 12/29 at NYI 2, CBJ 1 SO	11/24 CBJ 4, at NYI 3 OT	4/7 at CBJ 7, NYI 3	DID NOT PLAY
	12/13 at CBJ 3, NY	1 3/27 NYI 4, at CBJ 3 OT			
2013-14 (3-1-0)	2014-15 (2-2-	0) 2015-16 (0-3-2)	2016-17 (3-1-0)	2017-18 (3-1-0)	
10/5 CBJ 3, at NYI 2 SO	1/10 NYI 5, at CB.	2 10/20 NYI 4, at CBJ 0	12/10 at CBJ 6, NYI 2	10/6 at CBJ 5, NYI 0	
11/9 at CBJ 5, NYI 2	2/14 at NYI 6, CB.	3 12/12 NYI 3, at CBJ 2 OT	1/24 at NYI 4, CBJ 2	12/14 at CBJ 6, NYI 4	
3/23 at NYI 2, CBJ 0	4/2 at CBJ 4, NYI 3 S	O 1/12 at NYI 5, CBJ 2	2/25 at CBJ 7, NYI 0	2/3 at NYI 4, CBJ 3	
4/6 at CBJ 4, NYI 0	4/11 CBJ 5, at NYI 4 9	O 2/9 NYI 3, at CBJ 2 SO	3/18 CBJ 3, at NYI 2 OT	2/13 CBJ 4, at NYI 1	
		3/31 at NYI 4, CBJ 3			

SHUTOUTS

CBJ 3 4/6/14, Bobrovsky 31 saves (4-0 at CBJ); 2/25/17, Korpisalo 24 saves (7-0 at CBJ); 10/6/17, Bobrovsky 29 saves (5-0 at CBJ) NYI 3 12/23/06, DiPietro 26 saves (0-4 at NYI); 3/23/14, Nabokov 41 saves (0-2 at NYI); 10/20/15, Halak 37 saves (0-4 at CBJ)

HAT TRICKS

CBJ 0 None

NYI 1/12/16, Nelson against Forsberg (3) (2-5 L at NYI); 12/14/17, Bailey against Bobrovsky (3) (6-4 W at CBJ)

PENALTY SHOTS

CBJ 0 None NYI None



NEW YORK RANGERS

Madison Square Garden / 2 Pennsylvania Plz. / New York, NY 10121 newyorkrangers.com / p: 212.465.6486 / @NYRangers



DIRECTORY

First Season: 1926-27

Home Ice: Madison Square Garden **Capacity:** 18,006 (opened in 1968)

Playoff Appearances: 59 (most recent, 2016-17) **Stanley Cup Titles:** 4 (most recent, 1994)

President: Glen Sather

General Manager: Jeff Gorton **Head Coach:** David Quinn

Assistant Coaches: Lindy Ruff, Benoit Allaire,

Greg Brown, David Oliver

Public Relations Contact: John Rosasco

TV Play-by-Play: Sam Rosen

TV Color Analyst: Joe Micheletti/John Giannone

Radio Play-by-Play: Kenny Albert Radio Color Analyst: Dave Maloney

ATTN

2018-19 SCHEDULE

DATE	HOME/AWAY	START (ET)
Nov. 10, 2018	at CBJ	7:00 PM
Dec. 27, 2018	at NYR	7:00 PM
Jan. 13, 2019	at CBJ	6:00 PM
Apr. 5, 2019	at NYR	7:00 PM

2017-18 SEASON

Record: 34-39-9, 77 pts. **Home:** 21-16-4, 46 pts. **Away:** 13-23-5, 31 pts. **Playoffs:** Did not qualify

LEADERS

Points: Mats Zuccarello, 53 **Goals:** Mika Zibanejad, 27 **Assists:** Mats Zuccarello, 37

+/-: Marc Staal, 11

Def. Points: Brady Skjei, 25

GW GOAL

Goaltending: Henrik Lundqvist, 26-26-7, 2.98 GAA

2017-18 RESULTS (3-1-0)

RESULT

DATE

DATE		NESC								-		JALIEI					v do								
Oct. 13, 2017		at CE					5,342				_		sky / Henrik Lundqvist					Panar							
Nov. 6, 2017		at N	/R 5,	CBJ 3	3	1	7,348	;		Her	nrik	Lundqı	rist / Sergei Bobrovsky			Pa	vel B	uchne	evich						
Nov. 17, 2017		at CE	3J 2, N	NYR C)	1	7,093	;		Ser	gei l	Bobrov:	sky / Henrik Lundqvist			Za	ch W	erens	ki						
Mar. 20, 2018		CBJ 5	5, at N	NYR 3	3	1	7,194			Ser	gei l	Bobrov	sky / Henrik Lundqvist			Ar	temi	Panar	in						
GOALS BY PERIOD) 1:	ST	2N[)	3RD)	ОТ	то	TAL				SHOTS BY PERIOD		1ST	2N	D	3RD)	ОТ	TOTA	AL			
Columbus		1		5	7	,	-		13				Columbus		43	5	3	45	5	-	14	41			
NY Rangers		1	:	2	6	,	-		9				NY Rangers		42	4	13	47	,	-	13	32			
POWER PLAY	G	OALS			ATTE	иртs			РСТ				PENALTY KILLING	ŀ	(ILLS		,	ATTE	MPTS		PC	T			
Columbus		1			9)			11.1				Columbus		11			10	6		68	8.8			
NY Rangers		5			16	5		3	31.2				NY Rangers		8			9)		88	3.9			
SKATERS																									
COLUMBUS	GP	G	Α	P	+/-	PIM	PP	SH	GW	EN	S	%	NEW YORK	GP	G	Α	P	+/-	PIM	PP	SH	GW	EN	S	%
Artemi Panarin	4	6	1	7	5	6	1	0	2	1	15	40.0	Mika Zibanejad	4	1	3	4	-3	0	1	0	0	0	7	14.3
Zach Werenski	4	1	3	4	3	0	0	0	1	0	4	25.0	Pavel Buchnevich	4	1	2	3	-4	2	1	0	1	0	6	16.7
Seth Jones	3	1	2	3	2	0	0	0	0	0	9	11.1	Kevin Hayes	4	2	0	2	-2	2	0	1	0	0	11	18.2
Ryan Murray	4	0	3	3	3	0	0	0	0	0	0	0.0	Chris Kreider	4	2	0	2	-6	0	2	0	0	0	11	18.2
Oliver Bjorkstrand	4	1	1	2	1	2	0	0	0	0	8	12.5	Michael Grabner	3	2	0	2	1	2	0	0	0	1	8	25.0
•																									
	. .																								
GOALTENE	DΙΝ	IG																							

W/L GOALTENDERS

COLUMBUS

Sergei Bobrovsky 4 239

GP MIN

GA GAA

8 2.01

NEW YORK

Henrik Lundqvist 4 233

GP MIN

GA GAA

2.84

OTL

SA

SV%

.921

SV%

.939

COLUMBUS VS. NY RANGERS ALL-TIME

SEASON	W-L-T/O	HOME	AWAY	GF-GA	SF-SA	PP	PK	PIM
2000-01	0-1-0-0	0-1-0-0	0-0-0-0	3-4	40-24	2-of-4	5-of-5	24-14
2001-02	1-0-1-0	1-0-0-0	0-0-1-0	4-2	66-61	2-of-12	5-of-6	24-36
2002-03	1-1-0-0	1-0-0-0	0-1-0-0	9-8	56-69	1-of-8	10-of-10	86-96
2003-04	1-0-0-0	1-0-0-0	0-0-0-0	5-0	36-25	3-of-11	3-of-3	15-29
2005-06	1-0-0	1-0-0	0-0-0	4-3	32-36	1-of-3	1-of-1	7-11
2006-07	1-0-0	0-0-0	1-0-0	3-2	25-42	0-of-2	4-of-5	15-9
2007-08	DID NOT PLAY	,						
2008-09	0-1-0	0-1-0	0-0-0	1-3	26-32	0-of-6	7-of-8	18-14
2009-10	0-1-0	0-0-0	0-1-0	4-7	30-33	0-of-1	3-of-4	18-12
2010-11	1-0-0	1-0-0	0-0-0	3-1	23-33	1-of-2	4-of-5	10-4
2011-12	0-0-1	0-0-0	0-0-1	2-3	23-35	1-of-4	2-of-2	4-8
2012-13	DID NOT PLAY	′						
2013-14	2-2-0	0-2-0	2-0-0	10-12	126-143	0-of-10	13-of-16	56-53
2014-15	1-1-2	1-1-0	0-0-2	12-11	122-131	0-of-13	11-of-11	41-55
2015-16	0-4-0	0-2-0	0-2-0	7-15	128-107	2-of-15	5-of-6	21-39
2016-17	3-2-0	1-2-0	2-0-0	21-16	145-151	2-of-11	11-of-12	30-28
2017-18	3-1-0	2-0-0	1-1-0	13-9	141-132	1-of-9	11-of-16	34-20
TOTAL	15-14-1-3	9-9-0-0	6-5-1-3	101-96	1,019-1,054	16-of-111	95-of-110	403-428

Current Streak: 2-0-0 since 1/31/18 Last 10 Games: 6-4-0 **Last Win:** 3/20/18, 5-3 at NYR **Last Regulation Loss:** 11/6/17, 3-5 at NYR Most Lopsided Win: 5, 10/11/03 (5-0 at CBJ) **Most Lopsided Loss:** 3, 2x (10/10/15 most recent, 2-5 at NYR) 2, 5x (4/4/16 most recent, 2-4) **Last Tie:** 1/14/02, 2-2 at NYR **Last OT Game:** 4/6/15, 3-4 OTL at NYR OT Record (W-L-T): 1-3-1 **Most Goals Scored:** 6, 2x (1/31/17 most recent, 6-4 W at NYR) 6, 11/9/02 (6-3 W) **Most Goals Allowed:** 7, 11/23/09 (4-7 L at NYR)

OVERALL

11, 11/23/09 (4-7 L at NYR)

3, 10/11/03 - 2/24/07

Longest Pts. Streak: 3, 2x, 10/11/03 - 2/24/07 (3-0-0-0) 4, 10/9/15 - 4/4/16 **Longest Pointless Streak: Longest Winless Streak:** 7, 1/16/15 - 4/4/16 (0-5-0-2)

AT CBJ

2-0-0 since 10/13/17 4-6-0 11/17/17, 2-0 2/13/17, 2-3 5, 10/11/03 (5-0)

None None 0-0-0 5, 1/7/17 (4-5 L)

9, 2x (1/7/17 most recent, 4-5 L) 4, 1/16/02 - 1/16/06 4, 1/16/02 - 1/16/06 (4-0-0-0)

3, 1/16/15 - 4/4/16 3, 1/16/15 - 4/4/16 (0-3-0-0) **AT NYR**

1-0-0 since /20/18 5-3-2 3/20/18, 5-3 11/6/17, 3-5 3, 2/26/17 (5-2)

3, 2x (10/10/15 most recent, 2-5)

1/14/02, 2-2 4/6/15, 3-4 OTL 1-3-1 6, 1/31/17 (6-4 W) 7, 11/23/09 (4-7 L) 11, 11/23/09 (4-7 L)

2, 2x, 1/31/17 - 2/26/17, most recent 5, 2/19/12 - 4/6/15 (2-0-0-3)

2, 10/10/15 - 2/29/16

4, 2/22/15 - 2/29/16, most recent (0-2-0-2)

ALL-TIME RESULTS

Most Goals, Both Teams:

Longest Win Streak:

2000-	01 (0-1-0-0)	2001-02	2 (1-0-1-0)	2002-03	(1-1-0-0)	2003-04	(1-0-0-0)	2005-06	(1-0-0)	2006-07	(1-0-0)
2/12	NYR 4, at CBJ 3	1/14 (CBJ 2, at NYR 2 OT	11/9	at CBJ 6, NYR 3	10/11	at CBJ 5, NYR 0	1/16	at CBJ 4, NYR 3	2/24	CBJ 3, at NYR 2
		1/16	at CBJ 2, NYR 0	12/3	at NYR 5, CBJ 3						
2007-	08 (0-0-0)	2008-09	9 (0-1-0)	2009-10	(0-1-0)	2010-11	(1-0-0)	2011-12	(0-0-1)	2012-13	(0-0-0)
DID NO	OT PLAY	10/24	NYR 3, at CBJ 1	11/23	at NYR 7, CBJ 4	12/11	at CBJ 3, NYR 1	2/19 a	t NYR 3, CBJ 2 OT	DID NOT F	PLAY
2013-1	14 (2-2-0)	2014-15	(1-1-2)	2015-16	(0-4-0)	2016-17	(3-2-0)	2017-18	(3-1-0)		
11/7	NYR 4, at CBJ 2	10/11	at CBJ 5, NYR 2	10/9	NYR 4, at CBJ 2	11/18	at CBJ 4, NYR 2	10/13	at CBJ 3, NYR 1		
12/12	CBJ 4, at NYR 2	1/16	NYR 2, at CBJ 1	10/10	at NYR 5, CBJ 2	1/7	NYR 5, at CBJ 4	11/6	at NYR 5, CBJ 3		
1/6	CBJ 4, at NYR 3 SO	2/22 a	at NYR 4, CBJ 3 SO	2/29	at NYR 2, CBJ 1	1/31	CBJ 6, at NYR 4	11/17	at CBJ 2, NYR 0		
3/21	NYR 3, at CBJ 1	4/6 a	at NYR 4, CBJ 3 OT	4/4	NYR 4, at CBJ 2	2/13	NYR 3, at CBJ 2	3/20	CBJ 5, at NYR 3		
						2/26	CBJ 5, at NYR 2				

SHUTOUTS

1/16/02, Denis 31 saves (2-0 at CBJ); 10/11/03, Denis 25 saves (5-0 at CBJ); 11/17/17, Bobrovsky 36 saves (2-0 at CBJ) CBJ 3

NYR 0 None

HAT TRICKS

CBJ 3/20/18, Panarin against Lundqvist (2) and EN (5-3 W at NYR)

NYR 12/3/02, Bure against Denis (3) (3-5 L at NYR); 1/7/17, Grabner against McElhinney (3) (4-5 L at CBJ)

PENALTY SHOTS

2/26/17, Saad unsuccessful against Lundqvist (5-2 at NYR) CBJ

1/14/02, Malhotra unsuccessful against Denis (2-2 T at NYR); 10/10/15, Nash unsuccessful against Bobrovsky (2-5 L at NYR) NYR 2



OTTAWA SENATORS

Canadian Tire Centre / 1000 Palladium Dr. / Ottawa, ON K2V 1A5 ottawasenators.com / p: 613.599.0250 / @Senators



DIRECTORY

First Season: 1992-93

Home Ice: Canadian Tire Centre **Capacity:** 17,373 (opened in 1996)

Playoff Appearances: 16 (most recent, 2016-17)

Stanley Cup Titles: None

General Manager: Pierre Dorion **Head Coach:** Guy Boucher

Associate Coach: Marc Crawford

Assistant Coaches:

Rob Cookson, Martin Raymond **Public Relations Contact:** Brian Morris

TSN Play-by-Play: Gord Miller / Chris Cuthbert

TSN Color Analysts:

GA GAA

8 2.69

2

GP MIN

Ray Ferraro / Jamie McLennan / Mike Johnson

TSN 1200 Play-by-Play: Dean Brown TSN 1200 Color Analyst: Gord Wilson RDS Play-by-Play: Michel Lacroix RDS Color Analyst: Norman Flynn

94.5 Unique FM Play-by-Play: Nicholas St. Pierre **94.5 Unique FM Color Analyst:** Alain Sanscartier

2018-19 SCHEDULE

DATE	HOME/AWAY	START (ET)
Dec. 31, 2018	at CBJ	7:00 PM
Feb. 22, 2019	at OTT	7:00 PM
Apr. 6, 2019	at OTT	7:00 PM

2017-18 SEASON

Record: 28-43-11, 67 pts. **Home:** 16-19-6, 38 pts. **Away:** 12-24-5, 29 pts. **Playoffs:** Did not qualify

LEADERS

Points: Erik Karlsson & Mark Stone, 62 **Goals:** Matt Duchene & Ryan Dzingel, 23

Assists: Erik Karlsson, 53

+/-: Mark Stone, 9

Def. Points: Erik Karlsson, 62

Goaltending: Craig Anderson, 23-25-6, 3.32 GAA

OTL

0

SA

60

SV%

.900

.871

2017-18 RESULTS (2-1-0)

DATE	RESULT ATTN					W/L GOALTENDERS GW GOAL																			
Nov. 24, 2017		at CB	3J 5, C	DTT 2	<u> </u>	1	7,084	ļ.		Ser	gei	Bobrov	sky / Craig Anderson			Ca	m At	kinso	n						
Dec. 29, 2017		at OT	T 5, 0	CBJ 4	ļ	1	7,031			Mil	ce C	ondon	/ Sergei Bobrovsky			Во	bby	Ryan							
Mar. 17, 2018		at CB	3J 2, C	OTT 1		1	7,612	!		Ser	gei	Bobrov	rsky / Mike Condon			Ma	ırkus	Nutiv	/aara						
GOALS BY PERIO	D 1:	ST	2NC		3RD)	ОТ	то	TAL				SHOTS BY PERIOD		1ST	2N	D	3R[)	ОТ	TOT	AL			
Columbus		2	5	5	4	ļ	-		11				Columbus		37	3	2	23	3	_		92			
Ottawa		2	4	1	2	!	-		8				Ottawa		22	2	16	30)	-		78			
POWER PLAY	G	OALS			ATTE	ИРТS		1	РСТ				PENALTY KILLING	ŀ	(ILLS			ATTE	MPTS		PC	т			
Columbus		2			9)		:	22.2				Columbus		5			ī	5		100	0.0			
Ottawa		0			5				0.0				Ottawa		7			٥)		77	7.8			
SKATERS																									
COLUMBUS	GP	G	Α	P	+/-	PIM	PP	SH	GW	EN	S	%	OTTAWA	GP	G	Α	P	+/-	PIM	PP	SH	GW	EN	S	%
Sonny Milano	3	2	1	3	1	0	0	0	0	0	6	33.3	Mark Stone	2	1	2	3	0	0	0	0	0	0	7	14.3
Markus Nutivaara	3	2	1	3	2	0	1	0	1	0	5	40.0	Derick Brassard	2	1	1	2	0	0	0	0	0	0	2	50.0
Josh Anderson	2	1	2	3	-2	0	0	0	0	0	10	10.0	Erik Karlsson	3	0	2	2	-1	2	0	0	0	0	8	0.0
Cam Atkinson	2	2	0	2	3	2	0	0	1	0	6	33.3	Dion Phaneuf	2	0	2	2	3	2	0	0	0	0	2	0.0
Nick Foligno	3	1	1	2	1	0	0	0	0	0	3	33.3	Alexandre Burrows	3	1	0	1	1	0	0	0	0	0	5	20.0
GOALTEN	DIN	G																							

COLUMBUS

Sergei Bobrovsky 3 178

SV%

.897

OTTAWA

Mike Condon

Craig Anderson

GP MIN

2 119

1 58

GA GAA

6 3.03

4.12

SO W

0

COLUMBUS VS. OTTAWA ALL-TIME

SEASON	W-L-T-O	HOME	AWAY	GF-GA	SF-SA	PP	PK	PIM
2000-01	0-0-2-0	0-0-1-0	0-0-1-0	5-5	52-53	2-of-11	8-of-11	35-27
2001-02	0-1-0-0	0-1-0-0	0-0-0-0	4-6	28-30	1-of-5	3-of-4	24-36
2002-03	0-1-0-0	0-0-0-0	0-1-0-0	2-5	39-30	0-of-2	3-of-3	8-6
2003-04	0-1-0-0	0-0-0-0	0-1-0-0	2-5	17-35	1-of-9	7-of-12	34-30
2005-06	DID NOT PLAY							
2006-07	1-0-0	1-0-0	0-0-0	6-2	31-33	5-of-11	6-of-7	21-38
2007-08	1-0-0	0-0-0	1-0-0	2-2	24-29	0-of-1	3-of-4	25-9
2008-09	1-0-0	1-0-0	0-0-0	1-0	26-17	0-of-6	5-of-5	15-39
2009-10	0-1-0	0-0-0	0-1-0	1-2	33-36	1-of-6	3-of-4	8-12
2010-11	1-0-0	1-0-0	0-0-0	4-3	23-38	0-of-4	3-of-3	13-15
2011-12	0-1-0	0-0-0	0-1-0	3-4	21-27	1-of-4	0-of-2	4-18
2012-13	DID NOT PLAY							
2013-14	1-2-0	0-2-0	1-0-0	7-8	91-82	6-of-14	11-of-14	69-70
2014-15	1-2-0	0-1-0	1-1-0	8-9	111-104	1-of-10	7-of-9	50-55
2015-16	1-2-0	1-1-0	0-1-0	7-12	106-91	1-of-9	8-of-11	52-45
2016-17	1-2-0	0-1-0	1-1-0	9-11	98-89	3-of-11	7-of-8	41-47
2017-18	2-1-0	2-0-0	0-1-0	11-8	92-78	2-of-9	5-of-5	10-18
TOTAL	10-14-2-0	6-6-1-0	4-8-1-0	72-82	792-772	24-of-112	79-of-102	409-465

OVERALL

 Current Streak:
 1-0-0 since 3/17/18

 Last 10 Games:
 5-5-0

 Last Win:
 3/17/18, 2-1 at CBJ

 Last Regulation Loss:
 12/29/17, 4-5 at OTT

 Most Lopsided Win:
 4, 12/10/06 (6-2, at CBJ)

 Most Lopsided Loss:
 4, 10/14/15 (3-7 at CBJ)

 Last Tie:
 12/21/00, 3-3 at CBJ

 Last OT Game:
 1/22/17, 7-6 OTW at OTT

OT Record (W-L-T): 3-0-2

 Most Goals Scored:
 7, 1/22/17 (7-6 OTW at OTT)

 Most Goals Allowed:
 7, 10/14/15 (3-7 L at CBJ)

 Most Goals, Both Teams:
 13, 1/22/17 (7-6 OTW at OTT)

 Longest Win Streak:
 3, 12/10/06 - 1/30/09

Longest Pts. Streak: 3, 12/10/06 - 1/30/09 (3-0-0-0)
Longest Pointless Streak: 3, 2x, 1/28/14 - 10/28/14, most recent

Longest Winless Streak: 5, 11/4/00 - 11/13/03 (0-3-2-0)

AT CBJ

2-0-0 since 11/24/18 5-5-0 3/17/18, 2-1 1/19/17, 0-2 4, 12/10/06 (6-2) 4, 10/14/15 (3-7) 12/21/00, 3-3

12/31/10, 4-3 OTW 1-0-1

6, 12/10/06 (6-2 W) 7, 10/14/15 (3-7 L) 10, 2x, (10/14/15 most recent, 3-7 L)

3, 12/10/06 - 12/31/10

3, 12/10/06 - 12/31/10 (3-0-0-0) 4, 11/5/13 - 10/14/15

4, 11/5/13- 10/14/15 (0-4-0-0)

AT OTT

0-2-0 since 3/4/17 4-6-0 1/22/17, 7-6 OT 12/29/17, 4-5

3, 2x (2/7/15 most recent, 4-1) 3, 3x (11/19/15 most recent, 0-3)

11/4/00, 2-2 1/22/17, 7-6 OTW 2-0-1

7, 1/22/17 (7-6 OTW) 6, 1/22/17 (7-6 OTW)

13, 1/22/17 (7-6 OTW) 1, 4x, 1/22/17 most recent

1, 5x, 1/22/17 most recent (1-0-0-0) 2, 3x, 3/4/17 - current, most recent

3, 11/4/00 - 11/13/03 (0-2-1-0)

ALL-TIME RESULTS

2000-01 11/4 CBJ 2, at 12/21 at CBJ 3,		OTT 6, at CBJ 4	2002-03 11/23	(0-1-0-0) at OTT 5, CBJ 2	2003-0 11/13	4 (0-1-0-0) at OTT 5, CBJ 2	2005-06 DID NOT I	(0-0-0) PLAY	2006-07 12/10	(1-0-0) at CBJ 6, OTT 2
2007-08 2/21 CBJ 3, at	(1-0-0) 2008 OTT 2 SO 1/30	- 09 (1-0-0) at CBJ 1, OTT 0	2009-10 11/26	(0-1-0) at OTT 2, CBJ 1	2010-1 12/31	1 (1-0-0) at CBJ 4, OTT 3 OT	2011-12 10/22	(0-1-0) at OTT 4, CBJ 3	2012-13 DID NOT PL	(0-0-0) .AY
2013-14	(1-2-0) 2014	15 (1-2-0)	2015-16	(1-2-0)	2016-1	7 (1-2-0)	2017-18	(2-1-0)		
11/5 OTT 4	l, at CBJ 1 10/18	at OTT 3, CBJ 2	10/14	OTT 7, at CBJ 3	1/19	OTT 2, at CBJ 0	11/24	at CBJ 5, OTT 2		
11/17 CBJ 4,	, at OTT 1 10/28	OTT 5, at CBJ 2	11/19	at OTT 3, CBJ 0	1/22	CBJ 7, at OTT 6 OT	12/29	at OTT 5, CBJ 4		
1/28 OTT 3	s, at CBJ 2 2/7	CBJ 4, at OTT 1	2/13	at CBJ 4, OTT 2	3/4	at OTT 3, CBJ 2	3/17	at CBJ 2, OTT 1		

SHUTOUTS

CBJ 1 1/30/09, Mason 17 saves (1-0 at CBJ)

OTT 2 11/19/16, Anderson 25 saves (0-3 at OTT); 1/19/17, Condon 42 saves (0-2 at CBJ)

HAT TRICKS

CBJ 0 None

OTT 1 11/23/02, Hossa against Labbe (3) (3-5 L at OTT)

PENALTY SHOTS

CBJ 0 Nor

OTT 3 12/10/06, Schaefer unsuccessful against Leclaire (6-2 W at CBJ); 10/18/14, Hoffman unsuccessful against McElhinney (2-3 L at OTT);

11/19/15, Hoffman unsuccessful against McElhinney (1-4 L at OTT)



PHILADELPHIA FLYERS

Wells Fargo Center / 3601 S. Broad St. / Philadelphia, PA 19148 philadelphiaflyers.com / p: 215.465.4500 / @NHLFlyers



DIRECTORY

First Season: 1967-68

Home Ice: Wells Fargo Center **Capacity:** 19,543 (opened in 1996)

Playoff Appearances: 39 (most recent, 2017-18)

Stanley Cup Titles: 2 (most recent, 1975)

President: Paul Holmgren

EVP & General Manager: Ron Hextall

Head Coach: Dave Hakstol **Assistant Coaches:**

Kris Knoblauch, Ian Laperriere, Gord Murphy

Public Relations Contact: Zack Hill

TV Play-By-Play: Jim Jackson TV Color Analyst: Chris Therien Radio Play-By-Play: Tim Saunders **Radio Color Analyst:** Steve Coates

2018-19 SCHEDULE

DATE	HOME/AWAY	START (ET)
Oct. 18, 2018	at CBJ	7:00 PM
Dec. 6, 2018	at PHI	7:00 PM
Dec. 22, 2018	at PHI	1:00 PM
Feb. 28, 2019	at CBJ	7:00 PM

2017-18 SEASON

Record: 42-26-14, 98 pts. Home: 22-13-6, 50 pts. Away: 20-13-8, 48 pts.

Playoffs: Lost 4-2 (PIT) in First Round

LEADERS

Points: Claude Giroux, 102 Goals: Claude Giroux, 34 Assists: Claude Giroux, 68 +/-: Sean Couturier, 34

Def. Points: Shayne Gostisbehere, 65

Goaltending: Brian Elliott, 23-11-7, 2.66 GAA

2017-18 RESULTS (2-1-1)

DATE Dec. 23, 2017 Feb. 16, 2018 Feb. 22, 2018 Mar. 15, 2018		at CE PHI 2 at PH CBJ 5	3J 2, F 2, at C II 2, C	BJ 1 (BJ 1		1 1 1	TTN 7,812 7,364 9,727 9,354	,		Ser Mic Pet	gei E :hal r Mr	Bobrov Neuvir azek / :	NDERS sky / Brian Elliott th / Sergei Bobrovsky Sergei Bobrovsky sky / Petr Mrazek		GWG GOAL Pierre-Luc Dubois Sean Couturier Nolan Patrick Cam Atkinson										
GOALS BY PERIOD	15		2ND		3RD		ОТ	то	TAL				SHOTS BY PERIOD	D	1ST			3RD		ОТ	тот				
Columbus		4	2		2		0		8				Columbus		30		51	38		2		21			
Philadelphia		1	2	ŀ	2	2	1		8				Philadelphia		35		32	33		6	1	06			
POWER PLAY	GC	ALS		Δ	TTF	MPTS			РСТ				PENALTY KILLING	,	KILLS		Δ	TTEN	1PTS		P	ст			
Columbus	•	1			6				16.7				Columbus	•	10		•	12				3.3			
Philadelphia		2			12				16.7				Philadelphia		5			6				3.3			
·		_				_									•										
SKATERS																									
COLUMBUS	GΡ	G	Α	Ρ	+/-	PIM	PP	SH	GW	EN	S	%	PHILADELPHIA	GP	G	Α	P	+/-	PIM	PP	SH	GW	EN	S	%
Cam Atkinson	4	4	0	4	2	2	0	0	1	1	17	23.5	Claude Giroux	4	2	2	4	2	0	0	0	0	0	13	15.4
Artemi Panarin	4	1	3	4	3	2	0	0	0	0	8	12.5	Sean Couturier	4	1	3	4	4	2	0	0	1	0	14	7.1
David Savard	4	0	3	3	2	0	0	0	0	0	5	0.0	Shayne Gostisbehe	ere 4	1	3	4	0	0	1	0	0	0	10	10.0
Oliver Bjorkstrand	4	1	1	2	0	0	0	0	0	0	11	9.1	Travis Konecny	3	0	3	3	3	0	0	0	0	0	4	0.0
Seth Jones	4	1	1	2	0	0	1	0	0	0	10	10.0	Andrew MacDona	ıld 4	1	1	2	-1	0	0	0	0	0	4	25.0
GOALTEND	IN	G																							
COLUMBUS G	P M	IN	GA	GA	A S	o v	V L	. 0	TL	SA		SV%	PHILADELPHIA	GP I	ΛIN	GΑ	GAA	SC	W	L	. 0	ΓL	SA	S	SV%

Sergei Bobrovsky 4 245

1.96

Alex Lyon

Brian Elliott

Petr Mrazek

Michal Neuvirth 1 62

1 35

1 65

2 83

0.00

0.92

0.97

3.60

1

0

0 1 0 0 18

36

36

1.000

.972

.972

.833

.925

COLUMBUS VS. PHILADELPHIA ALL-TIME

SEASON	W-L-T/O	HOME	AWAY	GF-GA	SF-SA	PP	PK	PIM
2000-01	0-1-0-0	0-1-0-0	0-0-0-0	3-4	26-31	1-of-2	2-of-2	9-9
2001-02	0-0-2-0	0-0-1-0	0-0-1-0	5-5	48-72	2-of-8	10-of-11	34-26
2002-03	0-1-0-0	0-0-0-0	0-1-0-0	0-4	10-29	0-of-3	7-of-7	21-13
2003-04	0-0-1-0	0-0-1-0	0-0-0-0	1-1	20-41	0-of-2	5-of-5	8-4
2005-06	0-1-0	0-1-0	0-0-0	1-3	24-31	1-of-8	5-of-5	12-16
2006-07	0-1-0	0-0-0	0-1-0	2-3	41-22	1-of-6	4-of-5	10-12
2007-08	DID NOT PLAY	′						
2008-09	1-0-0	1-0-0	0-0-0	3-0	33-20	1-of-6	3-of-3	15-21
2009-10	0-1-0	0-0-0	0-1-0	3-5	28-37	2-of-3	4-of-5	15-11
2010-11	1-0-0	1-0-0	0-0-0	2-1	25-29	1-of-4	2-of-2	6-22
2011-12	0-1-0	0-0-0	0-1-0	2-9	35-33	0-of-2	4-of-5	27-23
2012-13	DID NOT PLAY	′						
2013-14	3-1-0	2-0-0	1-1-0	17-10	124-140	3-of-17	18-of-19	43-39
2014-15	4-1-0	2-0-0	2-1-0	18-14	142-154	7-of-13	11-of-16	39-33
2015-16	3-1-0	2-0-0	1-1-0	8-11	143-129	2-of-15	12-of-13	69-68
2016-17	3-1-0	2-0-0	1-1-0	10-8	97-112	2-of-8	13-of-15	55-41
2017-18	2-1-1	1-0-1	1-1-0	8-8	121-106	1-of-6	10-of-12	26-14
TOTAL	17-11-3-1	11-2-2-1	6-9-1-0	83-86	917-986	24-of-103	110-of-125	389-352

OVERALL

Current Streak: 1-0-0 since 3/15/18 Last 10 Games: 6-3-1 Last Win: 3/15/18, 5-3 at CBJ **Last Regulation Loss:** 2/22/18, 1-2 at PHI

Most Lopsided Win: 3, 5x (12/5/15 most recent, 4-1 at PHI)

Most Lopsided Loss: 7, 11/5/11 (2-9 at PHI) 12/10/03, 1-1 at CBJ **Last Tie: Last OT Game:** 2/16/18, 2-1 OTL at CBJ OT Record (W-L-T): 6-1-3

Most Goals Scored: 6, 12/21/13 (6-3 W at CBJ) **Most Goals Allowed:** 9, 11/5/11 (2-9 L at PHI) 11, 11/5/11 (2-9 L at PHI) Most Goals, Both Teams: **Longest Win Streak:** 5, 12/9/14 - 12/19/15 Longest Pts. Streak: 5, 12/9/14 - 12/19/15 (5-0-0-0)

2, 2x, 11/5/11 - 12/19/13 most recent **Longest Pointless Streak: Longest Winless Streak:** 7, 11/29/00 - 11/24/06 (0-4-3-0)

AT CBJ

11-0-1 since 12/27/08 9-0-1 12/23/17, 2-1 SO 12/13/05, 1-3

3, 3x (1/23/14 most recent, 5-2)

2, 12/13/05 (1-3) 12/10/03, 1-1 2/16/18, 2-1 OTL 6-1-2

6, 12/21/13 (6-3 W) 4, 11/29/00 (3-4 L) 9, 12/21/13 (6-3 W) 11, 12/7/08 - 12/23/17 12, 12/7/08 - current (11-0-0-1)

1, 2x, 12/13/05, most recent 4, 11/29/00 - 12/13/05 (0-2-2-0) AT PHI

1-0-0 since 3/15/18 6-4-0

3/15/18, 5-3 2/22/18, 1-2

3, 2x, (12/5/15, most recent, 4-1)

7, 11/5/11 (2-9) 10/6/01, 3-3 10/6/01, 3-3 T 0-0-1

5, 3x (3/15/18 most recent, 5-3 W)

9, 11/5/11 (2-9 L) 11, 11/5/11 (2-9 L)

2, 2x, 2/17/15 - 12/5/15 most recent 2, 2x, 2/17/15 - 12/5/15 most recent (2-0-0-0)

5, 4/1/03 - 12/19/13

6, 10/6/01 - 12/19/13 (0-5-1-0)

ALL-TIME RESULTS

2000-01 11/29	(0-1-0-0) PHI 4, at CBJ 3	2001-0 10/6 10/8	O2 (0-0-2-0) CBJ 3, at PHI 3 OT at CBJ 2, PHI 2 OT	2002-0 4/1	3 (0-1-0-0) at PHI 4, CBJ 0	2003-0 12/10	14 (0-0-1-0) at CBJ 1, PHI 1 OT	2005-0 12/13	06 (0-1-0) PHI 3, at CBJ 1	2006-07 11/24	(0-1-0) at PHI 3, CBJ 2
2007-08 DID NOT F	(0-0-0) PLAY	2008-0 12/27	09 (1-0-0) at CBJ 3, PHI 0	2009-1 1/19	0 (0-1-0) at PHI 5, CBJ 3	2010-1 10/25	1 (1-0-0) at CBJ 2, PHI 1	2011-1 : 11/5at F	2 (0-1-0) PHI 9, CBJ 2 2012-13	2012-13 DID NOT P	(0-0-0) PLAY
2013-14	(3-1-0)	2014-1	5 (4-1-0)	2015-10	6 (3-1-0)	2016-1	7 (3-1-0)	2017-1	8 (2-1-1)		
12/19	at PHI 5, CBJ 4	11/14	CBJ 4, at PHI 3	12/5	CBJ 4, at PHI 1	1/8	at CBJ 2, PHI 1 OT	12/23	at CBJ 2, PHI 1 SO		
12/21	at CBJ 6, PHI 3	11/22	at PHI 4, CBJ 2	12/19	at CBJ 3, PHI 2 SO	3/13	CBJ 5, at PHI 3	2/16	PHI 2, at CBJ 1 OT		
1/23	at CBJ 5, PHI 2	12/9	at CBJ 3, PHI 2 OT	3/5	at PHI 6, CBJ 0	3/25	at CBJ 1, PHI 0	2/22	at PHI 2, CBJ 1		
4/3	CBJ 2, at PHI 0	2/13 2/17	at CBJ 4, PHI 3 OT CBJ 5, at PHI 2	3/22	at CBJ 3, PHI 2 SO	4/8	at PHI 4, CBJ 2	3/15	CBJ 5, at PHI 3		

SHUTOUTS

12/27/08, Mason 20 saves (3-0 at CBJ); 4/3/14, Bobrovsky 37 saves (2-0 at PHI); 3/25/17, Bobrovsky 36 saves (1-0 at CBJ) CBJ 3 PHI 2

4/1/03, Cechmanek 10 saves (0-4 at PHI); 3/5/16, Mason 19 saves (0-6 at PHI)

HAT TRICKS

CBJ 1 3/15/18, Atkinson against Mrazek (2) and EN (5-3 W at PHI)

PHI 0 None

PENALTY SHOTS

CBJ 0 None PHI 0 None



PITTSBURGH PENGUINS

PPG Paints Arena / 1001 Fifth Ave. / Pittsburgh, PA 15219 pittsburghpenguins.com / p: 412.642.1300 / @penguins



EVGENI MALKIN

DIRECTORY

First Season: 1967-68 Home Ice: PPG Paints Arena Capacity: 18,387 (opened in 2010)

Playoff Appearances: 33 (most recent, 2017-18) Stanley Cup Titles: 5 (most recent, 2017) Co-Owner and Chairman: Mario Lemieux EVP and General Manager: Jim Rutherford

Head Coach: Mike Sullivan

Assistant Coaches:

Sergei Gonchar, Jacques Martin, Mark Recchi **Public Relations Contact:** Jennifer Bullano

Ridgley

TV Play-By-Play: Steve Mears TV Color Analyst: Bob Errey

Radio Play-By-Play: Mike Lange / Josh Getzoff

Radio Color Analyst: Phil Bourque

2018-19 SCHEDULE

DATE	HOME/AWAY	START (ET)
Nov. 24, 2018	at PIT	7:00 PM
Feb. 26, 2019	at CBJ	7:00 PM
Mar. 7, 2019	at PIT	7:00 PM
Mar. 9, 2019	at CBJ	7:00 PM

2017-18 SEASON

Record: 47-29-6, 100 pts. **Home:** 30-9-2, 62 pts. **Away:** 17-20-4, 38 pts.

Playoffs: Lost 4-2 (WSH) in East Semifinals

LEADERS

Points: Evgeni Malkin, 98 Goals: Evgeni Malkin, 42 Assists: Sidney Crosby, 60 +/-: Justin Schultz, 22 Def. Points: Kris Letang, 51

Goaltending: Matt Murray, 27-16-3, 2.92 GAA

2017-18 RESULTS (0-1-3)

DATE		RES					ATTN			-			NDERS				V GC								
Dec. 21, 2017			T 3, C				8,625					•	Sergei Bobrovsky				s Let	_							
Dec. 27, 2017		at Pl	T 5, C	BJ 4 ((SO)		8,652					•	Sergei Bobrovsky				•	Malki							
Feb. 18, 2018		PIT 5	, at C	BJ 2		1	9,100			Tris	tan .	Jarry / S	Sergei Bobrovsky			Rile	ey Sh	neaha	n						
Apr. 5, 2018		PIT 5	, at C	BJ 4 ((OT)	1	9,157	'		Ma	tt M	urray /	Sergei Bobrovsky			Phi	l Kes	ssel							
GOALS BY PERIOD	19	ST	2ND		3RD)	ОТ	TO	ΓAL				SHOTS BY PERIOD)	1ST	2N	D	3RD		ОТ	TOT	AL			
Columbus		5	3	3	4	ļ	0		12				Columbus		37	4	2	45	5	8	1	32			
Pittsburgh		5	2	2	8	3	1		16				Pittsburgh		50	4	6	44	ļ	4	1	44			
•													-												
POWER PLAY	GC	DALS		F	ATTE!	MPTS		F	CT				PENALTY KILLING	i	KILLS		-	ATTE	MPTS		P	CT			
Columbus		2			12	2		1	6.7				Columbus		6			1.	2		50	0.0			
Pittsburgh		6			12	2		5	0.0				Pittsburgh		10			1.	2		83	3.3			
SKATERS																									
COLUMBUS	GP	G	Α	Р	+/-	PIM	PP	SH	GW	EN	S	%	PITTSBURGH	GP	G	Α	Р	+/-	PIM	PP	SH	GW	EN	s	%
Artemi Panarin	4	4	3	7	5	0	1	0	0		15	26.7	Phil Kessel	4	3	3	6	1	0	2	0	1		10	30.0
Pierre-Luc Dubois	4	1	5	6	5	0	0	0	0		14	7.1	Evgeni Malkin	4	2	4	6	1	5	2	0	0	0		13.3
Boone Jenner	4	2	1	3	-2	17	1	0	0	0	12	16.7	Patric Horngvist	3	2	3	5	0	6	1	0	0	0	9	22.2
Matt Calvert	4	1	1	2	0	2	0	0	0	0	9	11.1	Jake Guentzel	4	2	2	4	-2	4	0	0	0	0	-	12.5
Cam Atkinson	3	1	1	2	1	2	0	0	0	0	12	8.3	Riley Sheahan	4	2	1	3	1	0	0	0	1	0	9	22.2
	-	•	•	_	•	_	•	•	•	•	-	0.0			_	•	-	•	·	•	·	•	•	-	
COALTES::0																									
GOALTEND	NIC	G																							

COLUMBUS

Sergei Bobrovsky 4 251

GP MIN

GA GAA

PITTSBURGH

Tristan Jarry

Matt Murray

GP MIN

1 60

3 190

GA GAA

2 2.00

10 3.15

0

3

SA

37

95

0

SV%

.946

.895

SV%

.889

COLUMBUS VS. PITTSBURGH ALL-TIME

SEASON	W-L-T/O	HOME	AWAY	GF-GA	SF-SA	PP	PK	PIM
2000-01	0-1-0-1	0-0-0-1	0-1-0-0	4-8	71-63	1-of-12	8-of-11	49-51
2001-02	1-0-0-1	0-0-0-1	1-0-0-0	7-6	44-69	1-of-7	4-of-6	26-28
2002-03	1-0-0-0	1-0-0-0	0-0-0-0	5-2	34-32	3-of-8	5-of-6	12-16
2003-04	0-1-0-0	0-0-0-0	0-1-0-0	3-5	26-25	1-of-4	3-of-5	15-13
2005-06	1-0-0	1-0-0	0-0-0	6-1	32-29	2-of-6	8-of-8	64-84
2006-07	0-1-0	0-0-0	0-1-0	3-5	39-34	2-of-11	6-of-9	27-41
2007-08	DID NOT PLAY	•						
2008-09	1-1-0	1-0-0	0-1-0	4-7	62-66	1-of-11	3-of-5	20-32
2009-10	0-0-1	0-0-1	0-0-0	3-3	32-32	1-of-7	5-of-5	12-16
2010-11	1-1-0	0-1-0	1-0-0	6-8	48-68	1-of-7	2-of-6	36-39
2011-12	0-1-0	0-0-0	0-1-0	2-4	24-40	0-of-2	3-of-5	10-4
2012-13	DID NOT PLAY	•						
2013-14	0-5-0	0-3-0	0-2-0	7-16	155-145	1-of-14	14-of-19	79-59
2014-15	3-1-0	2-0-0	1-1-0	13-12	117-143	2-of-15	12-of-15	80-79
2015-16	2-2-0	1-1-0	1-1-0	8-10	122-120	1-of-13	13-of-17	49-49
2016-17	2-1-1	2-0-0	0-1-1	13-10	137-125	1-of-8	7-of-8	29-29
2017-18	0-1-3	0-1-1	0-0-2	12-16	132-144	2-of-12	6-of-12	51-42
TOTAL	12-16-0-7	8-6-0-4	4-10-0-3	96-113	1,075-1,135	20-of-137	99-of-137	559-582

OVERALL

Current Streak: Last 10 Games: 2-4-4 Last Win: **Last Regulation Loss:**

Most Lopsided Win: **Most Lopsided Loss: Last Tie:**

Last OT Game: OT Record (W-L-T): **Most Goals Scored:**

Most Goals Allowed: Most Goals, Both Teams:

Longest Win Streak:

Longest Pts. Streak: **Longest Pointless Streak:** Longest Winless Streak:

0-2-3 since 4/4/17

2/17/17, 2-1 OT at CBJ 2/18/18, 2-5 at CBJ 6, 12/22/16 (7-1 at CBJ) 5, 12/4/10 (2-7 at CBJ) None

4-7-0

4/5/18, 4-5 OTL at CBJ

7, 12/22/16 (7-1 W at CBJ) 7, 12/4/10 (2-7 L at CBJ)

3, 4/4/15 - 11/27/15

4, 2/17/01 - 12/31/02 (2-0-0-2) 6, 2/26/12 - 3/28/14

6, 2/26/12 - 3/28/14 (0-6-0-0)

AT CBJ

0-1-1 since 2/18/18 5-4-1 2/17/17, 2-1 OT 2/18/18, 2-5 6, 12/22/16 (7-1) 5, 12/4/10 (2-7) None 4/5/18, 4-5 OTL

4-4-0 7, 12/22/16 (7-1 W)

7, 12/4/10 (2-7 L) 9, 3x (4/5/18 most recent, 4-5 OTL at CBJ) 9, 2x (4/5/18 most recent, 4-5 OTL) 3, 2x, 12/13/14 - 11/27/15, most recent

6, 2/17/01 - 10/30/09 (3-0-0-3) 4, 12/4/10 - 3/28/14

5, 10/30/09 - 3/28/14 (0-4-0-1)

AT PIT

0-2-3 since 12/21/15 2-5-3 11/13/15, 2-1 4/4/17, 1-4 3, 2/8/11 (4-1)

3, 4x (4/4/17 most recent, 1-4)

None

12/27/17, 4-5 SOL

0-3-0

4, 3x (12/27/17 most recent, 4-5 SOL) 5, 6x (12/27/17 most recent, 4-5 SOL)

9, 12/27/17 (4-5 SOL) 1, 4x, 11/13/15, most recent 2, 12/21/17 - current (0-0-0-2)

3, 2x, 2/26/12 - 12/9/13 most recent 5, 12/21/15 - current (0-2-0-3)

ALL-TIME RESULTS

2000-0	1 (0-1-0-1)	2001-	02 (1-0-0-1)	2002-0	3 (1-0-0-0)	2003-0	4 (1-0-0-0)	2005-0	6 (1-0-0)	2006-07	(0-1-0)
10/21	at PIT 5, CBJ 2	2/28	PIT 4, at CBJ 3 OT	12/31	at CBJ 5, PIT 2	12/13	at PIT 5, CBJ 3	1/11	at CBJ 6, PIT 1	10/21	at PIT 5, CBJ 3
2/17	PIT 3, at CBJ 2 OT	3/11	CBJ 4, at PIT 2								
2007-08	3 (0-0-0)	2008-	09 (1-1-0)	2009-1	0 (0-0-1)	2010-11	l (1-1-0)	2011-12	2 (0-1-0)	2012-13	(0-0-0)
DID NO	ΓPLAY	2/6	at PIT 4, CBJ 1	10/30	PIT 4, at CBJ 3 SO	12/4	PIT 7, at CBJ 2	2/26	at PIT 4, CBJ 2	DID NOT P	LAY
		3/12	at CBJ 4, PIT 3 SO			2/8	CBJ 4, at PIT 1				
2013-14	(0-5-0)	2014-1	5 (3-1-0)	2015-16	5 (2-2-0)	2016-17	(2-1-1)	2017-18	(0-1-3)		
11/1	at PIT 4, CBJ 2	12/13	at CBJ 4, PIT 3 SO	11/13	CBJ 2, at PIT 1	12/22	at CBJ 7, PIT 1	12/21	at PIT 3, CBJ 2 SO		
11/2	PIT 3, at CBJ 0	2/19	CBJ 2, at PIT 1	11/27	at CBJ 2, PIT 1 OT	2/3	at PIT 4, CBJ 3 OT	12/27	at PIT 5, CBJ 4 SO		
12/9	at PIT 2, CBJ 1	3/1	at PIT 5, CBJ 3	12/21	at PIT 5, CBJ 2	2/17	at CBJ 2, PIT 1 OT	2/18	PIT 5, at CBJ 2		
12/29	PIT 5, at CBJ 3	4/4	at CBJ 5, PIT 3	3/11	PIT 3, at CBJ 2	4/4	at PIT 4, CBJ 1	4/5	PIT 5, at CBJ 4 OT		
3/28	PIT 2, at CBJ 1										

SHUTOUTS

CBJ 0 None

PIT 11/2/13, Zatkoff 19 saves (0-3 at CBJ)

HAT TRICKS

CBJ 4/4/15, Foligno against Fleury (2) and 1 EN (5-3 W at CBJ); 12/22/16, Hartnell against Murray (2) and Fleury (1) (7-1 W at CBJ) 2 PIT

12/29/13, Neal against McElhinney (3) (3-5 L at CBJ)

PENALTY SHOTS

CBJ 12/13/14, Jenner goal against Greiss (4-3 SOW at CBJ) PIT 10/21/06, Staal goal against Norrena (3-5 L at PIT)



ST. LOUIS BLUES

Enterprise Center / 1401 Clark Ave. at Brett Hull Way / St. Louis, MO 63103 stlouisblues.com/p: 314.622.2500/@StLouisBlues



DIRECTORY

First Season: 1967-68 **Home Ice:** Enterprise Center **Capacity:** 18,724 (opened in 1994)

Playoff Appearances: 41 (most recent, 2016-17)

Stanley Cup Titles: None

Chairman and Governor: Tom Stillman Pres. of Hockey Ops. & GM: Doug Armstrong

Head Coach: Mike Yeo

Associate Coach: Craig Berube

Assistant Coaches: Mike Van Ryn, Steve Ott **Public Relations Contact:** Mike Caruso

TV Play-By-Play: John Kelly

TV Color Analyst: Darren Pang / Bernie Federko

OTI

SA

28

Radio Play-By-Play: Chris Kerber Radio Color Analyst: Joey Vitale

2018-19 SCHEDULE

HOME/AWAY START (ET) DATE Oct. 25, 2018 at STL 8:00 PM 7:00 PM Feb. 2, 2019 at CBJ

2017-18 SEASON

Record: 44-32-6, 94 pts. Home: 24-17-0, 48 pts. Away: 20-15-6, 46 pts. Playoffs: Did not qualify

LEADERS

Points: Brayden Schenn, 70 Goals: Vladimir Tarasenko, 33 Assists: Brayden Schenn, 42

+/-: Vladimir Tarasenko, Jaden Schwartz

& Carl Gunnarsson, 15 Def. Points: Alex Pietrangelo, 54

Goaltending: Jake Allen, 27-25-3, 2.75 GAA

2017-18 RESULTS (0-2-0)

GP MIN

60

GA GAA

4.03

2 2.06 SO

0 0 1 0

0

DATE Oct. 28, 2017 Mar. 24, 2018		at STL 2				1	TTN 7,834 9,080			Jak	e Al		NDERS onas Korpisalo rgei Bobrovsky			Sco		Upsha	all senko						
GOALS BY PERIOD	15	ST.	2N[)	3RD)	от	то	TAL				SHOTS BY PERIOD		1ST	2NI	D	3RD)	ОТ	TOT	AL			
Columbus		0		1	1		-		2				Columbus		22	2		20		-		71			
St. Louis		2		2	2	2	-		6				St. Louis		23	2	4	23		-		70			
POWER PLAY	GC	DALS			ATTE	MPTS		1	РСТ				PENALTY KILLING	i k	ILLS		,	ATTE	иртѕ		P	СТ			
Columbus		0			5	;			0.0				Columbus		5			5			100	0.0			
St. Louis		0			5	i			0.0				St. Louis		5			5			100	0.0			
SKATERS		_															_							_	
	GP	G	Α	P	+/-	PIM		SH		EN		%	ST. LOUIS	GP	G	Α	P	+/-	PIM	PP	SH		EN		%
Cam Atkinson	2	1	0	1	-1	0	0	0	0		10	10.0	Kyle Brodziak	2	1	2	3	3	0	0	0	0	0	8	12.5
Matt Calvert	2	1	0	1	-2	0	0	0	0	0	5	20.0	Scottie Upshall	1	1	2	3	2	0	0	0	1	0	2	50.0
Oliver Bjorkstrand	2	0	1	1	-1	0	0	0	0	0	2	0.0	Joel Edmundson	2	1	1	2	3	0	0	0	0	0	4	25.0
Alexander Wennberg		0	1	1	-1	0	0	0	0	0	5	0.0	Dmitrij Jaskin	2	0	2	2	3	0	0	0	0	0	1	0.0
Brandon Dubinsky	2	0	0	0	-1	0	0	0	0	0	4	0.0	Vladimir Sobotka	2	1	0	1	1	4	0	0	0	0	5	20.0
GOALTEND	IN	G																							

COLUMBUS

Sergei Bobrovsky 1 58

Joonas Korpisalo 1

SV%

.929

.905

ST. LOUIS

Jake Allen

GP MIN

2 120

GA GAA

1.00

SO W

0

OTI

SA

SV%

.972

COLUMBUS VS. ST. LOUIS ALL-TIME

SEASON	W-L-T/O	HOME	AWAY	GF-GA	SF-SA	PP	PK	PIM
2000-01	1-2-2-0	1-0-1-0	0-2-1-0	7-14	110-172	3-of-24	20-of-24	63-63
2001-02	1-3-1-0	1-1-1-0	0-2-0-0	12-16	108-161	3-of-24	13-of-16	54-72
2002-03	2-3-0-0	1-1-0-0	1-2-0-0	12-22	127-159	5-of-26	21-of-28	97-93
2003-04	1-3-0-2	1-1-0-1	0-2-0-1	14-19	162-190	6-of-30	18-of-25	74-84
2005-06	5-2-1	3-1-0	2-1-1	21-19	220-251	5-of-38	48-of-55	190-138
2006-07	4-1-3	1-1-2	3-0-1	29-19	211-211	9-of-37	38-of-45	127-127
2007-08	3-5-0	3-1-0	0-4-0	17-25	218-213	4-of-31	26-of-34	165-153
2008-09	1-4-1	1-2-0	0-2-1	14-23	150-153	3-of-20	27-of-35	105-80
2009-10	3-2-1	2-1-0	1-1-1	15-17	156-181	4-of-31	17-of-25	95-94
2010-11	2-2-2	1-1-1	1-1-1	22-21	167-170	4-of-26	8-of-15	128-166
2011-12	2-4-0	1-2-0	1-2-0	14-17	178-186	4-of-32	19-of-22	104-146
2012-13	1-3-0	1-1-0	0-2-0	7-10	91-99	1-of-11	13-of-16	82-74
2013-14	0-1-1	0-0-1	0-1-0	5-10	57-68	1-of-8	3-of-4	22-30
2014-15	2-0-0	1-0-0	1-0-0	11-3	50-64	1-of-2	8-of-10	21-9
2015-16	1-1-0	1-0-0	0-1-0	4-4	62-52	0-of-5	4-of-5	10-8
2016-17	1-0-1	1-0-0	0-0-1	9-6	51-67	1-of-5	5-of-9	33-25
2017-18	0-2-0	0-1-0	0-1-0	2-6	71-70	0-of-5	5-of-5	12-10
TOTAL	30-38-3-12	20-14-2-5	10-24-1-7	215-251	2,189-2,467	54-of-355	293-of-373	1,382-1,372

Current Streak: Last 10 Games: **Last Win:**

Last Regulation Loss: Most Lopsided Win: Most Lopsided Loss: Last Tie:

Last OT Game: OT Record (W-L-T): **Most Goals Scored:**

Most Goals Allowed: Most Goals, Both Teams: Longest Win Streak: Longest Pts. Streak:

Longest Pointless Streak: Longest Winless Streak:

OVERALL 0-2-0 since 10/28/17

4-4-2 11/12/16, 8-4 at CBJ 3/24/18, 1-2 at CBJ 7, 11/10/10 (8-1 at CBJ) 6, 10/17/02 (1-7 at STL) 10/4/01, 3-3 at CBJ 11/5/16, 1-2 OTL at STL

3-12-3 8, 2x (11/12/16 most recent, 8-1 W at CBJ) 8, 2x, (11/12/16 most recent, 8-4 W) 7, 10/17/02 (1-7 L at STL)

12, 11/12/16 (8-4 W at CBJ) 4, 3/25/07 - 11/4/07 8, 1/20/06 - 1/9/07 (5-0-0-3) 5, 2/17/08 - 2/3/09 6, 12/28/02 - 1/15/04 (0-4-0-2) 0-1-0 since 3/24/18 5-4-1

AT CBJ

11/12/16, 8-4 3/24/18, 1-2 7, 11/10/10 (8-1)

5, 2x (4/3/11 most recent, 1-6) 10/4/01, 3-3

12/14/13, 3-4 OTL 2-5-2

6, 2x (4/3/11 most recent, 1-6 L) 12, 11/12/16 (8-4 W)

4, 3/25/07 - 1/11/08 5, 4/12/13 - 11/12/16, (4-0-0-1) 2, 3x, 3/11/12 - 1/31/13 most recent 3, 3x, 3/9/11 - 11/27/11 most recent (0-2-0-1) AT STL

0-2-1 since 11/28/15 2-7-1 3/28/15, 4-2 10/28/17, 1-4 4, 12/9/06 (5-1) 6, 10/17/02 (1-7) 2/1/01, 2-2 11/5/16, 1-2 OTL

1-7-1

5, 4x (3/31/12 most recent, 5-2 W)

7, 10/17/02 (1-7 L) 10, 12/18/11 (4-6 L) 3, 3/31/06 - 12/9/06 6, 3/13/06 - 3/27/07 (4-0-0-2)

5, 11/16/07 - 1/3/09 8, 11/16/07 - 1/12/10 (0-7-0-1)

ALL-TIME RESULTS

2000-0	1 (1-2-2-0)	2001-0)2 (1-3-1-0)	2002-0	3 (2-3-0-0)	2003-	04 (1-3-0-2)	2005-0	6 (5-2-1)	2006-	07 (4-1-3)
12/26	at STL 5, CBJ 0	10/4	at CBJ 3, STL 3 OT	10/17	at STL 7, CBJ 1	12/12	STL 3, at CBJ 2 OT	11/9	at CBJ 3, STL 1	11/9	CBJ 4, at STL 2
2/1	CBJ 2, at STL 2 OT	11/13	at CBJ 3, STL 2 OT	11/7	CBJ 5, at STL 2	12/16	at STL 2, CBJ 1 OT	11/16	STL 2, at CBJ 0	11/22	STL 4, at CBJ 3 SO
2/6	at CBJ 2, STL 2 OT	11/29	STL 3, at CBJ 1	11/20	at CBJ 3, STL 2	12/29	STL 3, at CBJ 2	11/26	CBJ 4, at STL 3	12/9	CBJ 5, at STL 1
4/1	at CBJ 2, STL 1	12/1	at STL 4, CBJ 3	12/28	STL 6, at CBJ 1	1/15	at STL 5, CBJ 3	12/1	at STL 4, CBJ 1	1/9	STL 4, at CBJ 3 SO
4/5	at STL 4, CBJ 1	1/3	at STL 4, CBJ 2	12/29	at STL 5, CBJ 2	1/21	at CBJ 3, STL 1	1/20	at CBJ 4, STL 3 SO	2/14	STL 4, at CBJ 2
						3/13	at STL 5, CBJ 3	3/13	at STL 3, CBJ 2 OT	2/20	at STL 5, CBJ 4 SO
								3/31	CBJ 4, at STL 2	3/25	at CBJ 4, STL 1
								4/13	at CBJ 4, STL 1	3/27	CBJ 4, at STL 1
2007-0	8 (3-5-0)	2008-0)9 (1-4-1)	2009-1	0 (3-2-1)	2010-	11 (2-2-2)	2011-1	2 (2-4-0)	2012-1	3 (1-3-0)
10/25	at CBJ 3, STL 0	1/3	at STL 5, CBJ 2	11/30	at CBJ 5, STL 2	11/10	at CBJ 8, STL 1	11/27	STL 2, at CBJ 1	1/31	STL 4, at CBJ 1
11/4	at CBJ 3, STL 0	2/3	STL 4, at CBJ 2	1/12	at STL 4, CBJ 1	12/9	at STL 4, CBJ 1	12/18	at STL 6, CBJ 4	2/23	at STL 2, CBJ 1
11/16	at STL 3, CBJ 2	2/18	at CBJ 4, STL 3	1/18	at CBJ 4, STL 2	1/22	CBJ 5, at STL 2	2/14	at CBJ 2, STL 1	4/5	at STL 3, CBJ 1
1/8	at STL 6, CBJ 1	3/28	at STL 4, CBJ 3 SO	1/30	CBJ 3, at STL 2 OT	3/7	at STL 5, CBJ 4 SO	3/10	at STL 4, CBJ 1	4/12	at CBJ 4, STL 1
1/11	at CBJ 6, STL 4	3/29	STL 5, at CBJ 2	3/13	STL 5, at CBJ 1	3/9	STL 4, at CBJ 3 OT	3/11	STL 2, at CBJ 1		
2/17	at STL 5, CBJ 1	4/10	at STL 3, CBJ 1	4/5	at STL 2, CBJ 1 OT	4/3	STL 6, at CBJ 1	3/31	CBJ 5, at STL 2		
4/5	at STL 3, CBJ 0										
4/6	STL 4, at CBJ 1										
2013-1	4 (0-1-1)	2014-1	5 (2-0-0)	2015-1	6 (1-1-0)	2016-	17 (1-0-1)	2017-1	8 (0-2-0)		
12/14	STL 4, at CBJ 3 OT	2/6	at CBJ 7, STL 1	11/17	at CBJ 3, STL 1	11/5	at STL 2, CBJ 1 OT	10/28	at STL 4, CBJ 1		
1/4	at STL 6, CBJ 2	3/28	CBJ 4, at STL 2	11/28	at STL 3, CBJ 1	11/12	at CBJ 8, STL 4	3/24	STL 2, at CBJ 1		

SHUTOUTS

10/25/07, Leclaire 36 saves (3-0 at CBJ); 11/4/07, Leclaire 21 saves (3-0 at CBJ) CBJ 2

12/26/00, Johnson 24 saves (0-5 at STL); 11/16/05, Sanford 36 saves (0-2 at CBJ); 4/5/08, Legace 25 saves (0-3 at STL) STL 3

HAT TRICKS

CBJ 11/30/09, Umberger against Mason (2) and 1 EN (5-2 W at CBJ)

STL 0 None

PENALTY SHOTS

CBJ 0

STL 12/16/03, Demitra unsuccessful against Denis (1-2 OTL at STL)



SAN JOSE SHARKS

SAP Center at San Jose / 525 W. Santa Clara St. / San Jose, CA 95113 sanjosesharks.com / p: 408.287.7070 / @SanJoseSharks



BRENT BURNS

DIRECTORY

First Season: 1991-92

Home Ice: SAP Center at San Jose **Capacity:** 17,562 (opened in 1993)

Playoff Appearances: 20 (most recent, 2017-18)

Stanley Cup Titles: None **General Manager:** Doug Wilson **Head Coach:** Peter DeBoer

Assistant Coaches: Dave Barr, Johan Hedberg,

Steve Spott, Rob Zettler

Public Relations Contact: Scott Emmert

TV Play-By-Play: Randy Hahn TV Color Analyst: Jamie Baker

Radio Play-By-Play: Dan Rusanowsky

Radio Color Analyst: Bret Hedican / David Maley

2018-19 SCHEDULE

 DATE
 HOME/AWAY
 START (ET)

 Nov. 1, 2018
 at SJS
 10:30 PM

 Feb. 23, 2019
 at CBJ
 5:00 PM

2017-18 SEASON

Record: 45-27-10, 100 pts. **Home:** 25-13-3, 53 pts. **Away:** 20-14-7, 47 pts.

Playoffs: Lost 4-2 (VGK) in West Semifinals

LEADERS

Points: Brent Burns, 67 **Goals:** Logan Couture, 34 **Assists:** Brent Burns, 55

+/-: Joakim Ryan, 13

Def. Points: Brent Burns, 67

CWCON

Goaltending: Martin Jones 30-22-6, 2.55 GAA

SV%

1.000

.905

14

2017-18 RESULTS (1-1-0)

DATE Feb. 2, 2018 Mar. 4, 2018			JLT , at C I, at S			1	6,867 7,211			Mar	tin.	Jones /	NDERS Sergei Bobrovsky sky / Martin Jones				in La	AL abanc Panar							
GOALS BY PERIOD	15	т	2ND)	3RD)	ОТ	то	TAL				SHOTS BY PERIOD		1ST	2ND)	3RD)	ОТ	TOTA	AL			
Columbus		2	2	2	1		-		5				Columbus		17	14	1	26	,	-		57			
San Jose		1	2	2	2	!	-		5				San Jose		24	15	5	24		-	(63			
POWER PLAY	GO	ALS		P	TTE	иртѕ			РСТ				PENALTY KILLING	K	ILLS		A	TTE	иртѕ		PC	т			
Columbus		0			3				0.0				Columbus		5			7			71	.4			
San Jose		2			7			2	28.6				San Jose		3			3			100	0.0			
SKATERS																									
COLUMBUS	GΡ	G	Α	Р	+/-	PIM	PP	SH	GW	EN	S	%	SAN JOSE	GP	G	Α	P	+/-	PIM	PP	SH	GW	EN	S	%
Artemi Panarin	2	2	0	2	1	0	0	0	1	1	6	33.3	Logan Couture	2	1	1	2	-2	0	1	0	0	0	3	33.3
Boone Jenner	2	1	1	2	1	0	0	0	0	0	4	25.0	Kevin Labanc	2	1	1	2	-1	2	1	0	1	0	4	25.0
Cam Atkinson	2	0	2	2	3	0	0	0	0	0	5	0.0	Evander Kane	1	1	1	2	1	0	0	0	0	0	5	20.0
Nick Foligno	2	1	0	1	0	4	0	0	0	0	8	12.5	Joe Pavelski	2	0	2	2	2	0	0	0	0	0	5	0.0
Sonny Milano	1	1	0	1	0	0	0	0	0	0	4	25.0	Joonas Donskoi	2	1	0	1	1	0	0	0	0	0	4	25.0
GOALTEND	IN	G																							

COLUMBUS

Sergei Bobrovsky 2 118

GP MIN

GA GAA

2.54

0

SV%

.921

63

SAN JOSE

Aaron Dell

Martin Jones

GP MIN

1 33

2 86

0.00

2.81

0

OLUMBUS VS. SAN JOSE ALL-TIME

SEASON	W-L-T/O	HOME	AWAY	GF-GA	SF-SA	PP	PK	PIM
2000-01	1-2-0-1	1-1-0-0	0-1-0-1	9-10	110-125	2-of-23	17-of-20	54-58
2001-02	1-3-0-0	1-1-0-0	0-2-0-0	11-19	109-107	6-of-22	9-of-16	67-69
2002-03	1-3-0-0	1-1-0-0	0-2-0-0	7-14	111-136	3-of-21	16-of-20	105-86
2003-04	1-2-0-1	0-1-0-1	1-1-0-0	6-9	101-153	2-of-17	14-of-15	50-52
2005-06	2-2-0	2-0-0	0-2-0	12-12	106-130	4-of-19	22-of-25	54-46
2006-07	1-3-0	1-1-0	0-2-0	5-11	96-118	3-of-22	20-of-27	72-62
2007-08	1-2-1	1-1-0	0-1-1	7-10	92-90	2-of-14	12-of-15	46-44
2008-09	2-2-0	2-0-0	0-2-0	9-11	116-125	2-of-12	14-of-18	58-46
2009-10	1-2-1	1-0-1	0-2-0	9-10	98-150	2-of-12	15-of-17	61-61
2010-11	2-2-0	0-2-0	2-0-0	10-8	128-130	5-of-19	18-of-22	63-57
2011-12	1-3-0	1-1-0	0-2-0	8-13	115-156	3-of-10	13-of-17	91-91
2012-13	3-0-0	2-0-0	1-0-0	14-5	88-92	3-of-8	4-of-6	26-28
2013-14	0-1-1	0-0-1	0-1-0	5-6	59-74	0-of-7	7-of-8	16-14
2014-15	2-0-0	1-0-0	1-0-0	7-5	56-74	2-of-8	7-of-8	21-21
2015-16	1-1-0	0-1-0	1-0-0	8-7	55-72	1-of-5	8-of-9	41-25
2016-17	0-2-0	0-1-0	0-1-0	3-6	53-67	1-of-5	4-of-7	14-10
2017-18	1-1-0	0-1-0	1-0-0	5-5	57-63	0-of-3	5-of-7	16-8
TOTAL	21-31-0-5	14-12-0-3	7-19-0-2	135-161	1,550-1,862	41-of-227	205-of-257	855-778

Current Streak:

Last 10 Games:

Last Win:

Last Regulation Loss: Most Lopsided Win:

Most Lopsided Loss:

Last Tie:

Last OT Game: OT Record (W-L-T):

Most Goals Scored: Most Goals Allowed:

Most Goals, Both Teams: Longest Win Streak: Longest Pts. Streak:

Longest Pointless Streak: Longest Winless Streak:

OVERALL 1-0-0 since 3/4/18

4-5-1

3/4/18, 4-2 at SJS 2/2/18, 1-3 at CBJ

4, 3x (4/9/13 most recent, 4-0 at CBJ)

8, 3/30/02 (2-10 at SJS)

None

3/13/14, 3-4 SOL at CBJ

4-5-0

6, 3x (2/11/13 most recent, 6-2 W at CBJ)

10, 3/30/02 (2-10 L at SJS) 12, 3/30/02 (2-10 L at SJS) 4, 2/21/12 - 4/21/13

4, 2x, 3/13/14 - 11/3/15 (3-0-0-1) 4, 3x, 11/22/15 - 2/2/18, most recent

5, 1/5/08 - 12/4/08 (0-4-0-1)

AT CBJ

0-3-0 since 11/22/15

4-5-1 11/15/14, 2-1 2/2/18, 1-3

4, 3x (4/9/13 most recent, 4-0)

3, 10/23/06 (0-3)

None

3/13/14, 3-4 SOL

2-3-0

6, 3x (2/11/13 most recent, 6-2 W) 5, 3x (11/22/15 most recent, 3-5 L)

9, 2x (2/21/12 most recent, 6-3 W)

3, 2/21/12 - 4/9/13

5, 2/21/12 - 11/15/14 (4-0-0-1)

3, 2x, 11/22/15 - current, most recent

3, 2x (11/22/15 - current most recent, 0-3-0-0) 11, 2/23/04 - 3/6/10 (0-10-0-1)

AT SJS

1-0-0 since 3/4/18

6-4-0 3/4/18, 4-2 10/27/16, 1-3

3, 2x (11/3/15 most recent, 5-2)

8, 3/30/02 (2-10)

None

10/9/10, 3-2 OTW

2-2-0

5, 2x (11/3/15 most recent, 5-2 W)

10, 3/30/02 (2-10 L)

12, 3/30/02 (2-10 L) 2, 2x, 10/23-14 - 11/3/15 most recent

2, 2x, 10/23-14 - 11/3/15 most recent (2-0-0-0)

6, 2/23/04 - 1/5/08

ALL-TIME RESULTS

2000-0	1 (1-2-0-1)	2001-0	2 (1-3-0-0)	2002-0	3 (1-3-0-0)	2003-0	4 (1-2-0-1)	2005-06	(2-2-0)	2006-07	(1-3-0)
10/25	SJS 3, at CBJ 1	10/27	at SJS 2, CBJ 0	10/25	SJS 5, at CBJ 4	12/31	SJS 1, at CBJ 0	10/12	at SJS 4, CBJ 1	10/23	SJS 3, at CBJ 0
11/9	at CBJ 5, SJS 2	1/24	at CBJ 6, SJS 2	12/6	at SJS 3, CBJ 2	1/8	CBJ 3, at SJS 2 OT	10/21	at CBJ 4, SJS 1	1/6	at SJS 5, CBJ 2
12/14	at SJS 2, CBJ 1	3/30	at SJS 10, CBJ 2	2/12	at CBJ 1, SJS 0	2/14	SJS 2, at CBJ 1 OT	1/5	at SJS 6, CBJ 3	2/16	at CBJ 3, SJS 0
2/20	at SJS 3, CBJ 2 OT	4/10	SJS 5, at CBJ 3	2/21	at SJS 6, CBJ 0	2/23	at SJS 4, CBJ 2	3/28	at CBJ 4, SJS 1	3/16	at SJS 3, CBJ 0
2007-0	8 (1-2-1)	2008-0	9 (2-2-0)	2009-10	0 (1-2-1)	2010-11	1 (2-2-0)	2011-12	(1-3-0)	2012-13	(3-0-0)
10/27	at CBJ 2, SJS 1	10/14	at SJS 5, CBJ 2	10/8	at SJS 6, CBJ 3	*10/8	SJS 3, at CBJ 2	1/5	at SJS 2, CBJ 1	2/11	at CBJ 6, SJS 2
1/5	at SJS 3, CBJ 2	12/4	at SJS 3, CBJ 2	11/4	SJS 3, at CBJ 2 SO	*10/9	CBJ 3, at SJS 2 OT	1/14	SJS 2, at CBJ 1	4/9	at CBJ 4, SJS 0
2/8	at SJS 2, CBJ 1 OT	12/17	at CBJ 2, SJS 1 OT	2/10	at CBJ 3, SJS 0	11/20	CBJ 3, at SJS 0	1/31	at SJS 6, CBJ 0	4/21	CBJ 4, at SJS 3
2/27	SJS 4, at CBJ 2	2/7	at CBJ 3, SJS 2 OT	3/6	at SJS 2, CBJ 1	2/9	SJS 3, at CBJ 2	2/21	at CBJ 6, SJS 3		
2013-14	1 (0-1-1)	2014-15	5 (2-0-0)	2015-16	5 (1-1-0)	2016-17	7 (0-2-0)	2017-18	(1-1-0)		
2/7	at SJS 3, CBJ 2	10/23	CBJ 5, at SJS 4	11/3	CBJ 5, at SJS 2	10/15	SJS 3, at CBJ 2	2/2	SJS 3, at CBJ 1		
3/13	SJS 4 at CBJ 3 SO	11/15	at CBJ 2, SJS 1	11/22	SJS 5, at CBJ 3	10/27	at SJS 3, CBJ 1	3/4	CBJ 4, at SJS 2		

SHUTOUTS

CBJ	5	2/12/03, Denis 38 saves (1-0 at CBJ); 2/16/07, Norrena 29 saves (3-0 at CBJ); 2/10/10, Mason 40 saves (3-0 at CBJ);	
-----	---	---	--

11/20/10, Garon 35 saves (3-0 at SJS); 4/9/13, Bobrovsky 30 saves (4-0 at CBJ)

10/27/01, Nabokov 16 saves (0-2 at SJS); 2/21/03, Nabokov 29 saves (0-6 at SJS); 12/31/03, Nabokov 26 saves (0-1 at CBJ); SJ 6 10/23/06, Toskala 23 saves (0-3 at CBJ); 3/16/07, Toskala 35 saves (0-3 at SJS); 1/31/12, Niemi 30 saves (0-6 at SJS)

HAT TRICKS

CBJ	3	1/24/02, Knutsen against Nabokov (2) and Kiprusoff (1) (6-2 W at CBJ); 11/20/10, Nash against Nittymaki (2) and 1 EN (3-0 W at SJS);

2/21/12, Carter against Niemi (2) and Greiss (1) (6-3 W at CBJ) SJ 3 1/5/06, Cheechoo against Denis (3) (3-6 L at SJS); 1/6/07, Clowe against Norrena (3) (2-5 L at SJS); 10/8/09, Heatley against Mason (2) and Garon (1) (3-6 L at SJS)

PENALTY SHOTS

11/9/00, Kron unsuccessful against Shields (5-2 W at CBJ); 2/8/08, Nash unsuccessful against Nabokov (1-2 OTL at SJS) CBJ 2

SJ 2 2/23/04, Cheechoo goal against Leclaire (2-4 L at SJS); 10/8/09, Heatley goal against Garon (3-6 L at SJS)



TAMPA BAY LIGHTNING

Amalie Arena / 401 Channelside Dr. / Tampa, FL 33602 tampabaylightning.com/p:813.301.6500/@TBLightning



DIRECTORY

First Season: 1992-93 Home Ice: Amalie Arena

Capacity: 19,092 (opened in 1995)

Playoff Appearances: 10 (most recent, 2017-18)

Stanley Cup Titles: 1 (2004)

Chairman and Governor: Jeff Vinik

VP and General Manager: Julien Brisebois

Head Coach: Jon Cooper **Assistant Coaches:**

Todd Richards, Jeff Halpern, Derek Lalonde **Public Relations Contact:** Brian Breseman

TV Play-By-Play: Rick Peckham TV Color Analyst: Brian Engblom Radio Play-By-Play: Dave Mishkin Radio Color Analyst: Phil Esposito

2018-19 SCHEDULE

DATE HOME/AWAY START (ET) Oct. 13, 2018 at TBL 7:00 PM 7:30 PM Jan. 8, 2019 at TBL Feb. 18, 2019 at CBJ 7:00 PM

2017-18 SEASON

Record: 54-23-5, 113 pts. Home: 29-10-2, 60 pts. Away: 25-13-3, 53 pts.

Playoffs: Lost 4-3 (WSH) in East Finals

LEADERS

Points: Nikita Kucherov, 100 Goals: Nikita Kucherov, 39 Assists: Nikita Kucherov, 61 +/-: Yanni Gourde, 34

Def. Points: Victor Hedman, 63

Goaltending: Andrei Vasilevskiy, 44-17-3, 2.62 GAA

2017-18 RESULTS (0-2-1)

60

Sergei Bobrovsky 2 124

Joonas Korpisalo 1

6

2.91

5.00

0 0

0 0 1

DATE Oct. 19, 2017 Nov. 4, 2017 Dec. 31, 2017	at TE	ULT 2, at C 3L 5, C 5, at C	BJ 4	(SO)	1	3,155 9,092 8,878			And And	drei \ drei \	/asilev /asilev	NDERS skiy / Sergei Bobrovsky skiy / Sergei Bobrovsky skiy / Joonas Korpisalo	,		M St	W GO ikhail : even S ler Joh	Serga Stamk	os						
GOALS BY PERIOD	1ST	2ND)	3RD	ı	ОТ	TO	ΓAL				SHOTS BY PERIOD)	1ST	2N	ID	3RD		ОТ	TOTA	۸L			
Columbus	2	()	2		0		4				Columbus		37	:	30	29		2	9	98			
Tampa Bay	3	7	7	1		0		11				Tampa Bay		35	:	38	15		4	9	92			
POWER PLAY	GOALS		Α	TTEN	ИРTS		P	ст				PENALTY KILLING	ŀ	(ILLS		Α	TTEN	NPTS		PC	т			
Columbus	0			11	l			0.0				Columbus		8			10)		80	.0			
Tampa Bay	2			10)		2	20.0				Tampa Bay		11			11			100	.0			
SKATERS																								
COLUMBUS G	P G	Α	Р	+/-	PIM	PP	SH	GW	EN	S	%	TAMPA BAY	GP	G	Α	Р	+/-	PIM	PP	SH	GW	EN	S	%
Seth Jones 3	3 1	1	2	1	0	0	0	0	0	11	9.1	Nikita Kucherov	3	2	3	5	2	0	0	0	0	0	11	18.2
Markus Hannikainen 2	2 1	1	2	1	0	0	0	0	0	1 1	0.00	Mikhail Sergachev	3	2	2	4	6	4	0	0	1	0	6	33.3
Zach Werenski 3	3 1	0	1	2	0	0	0	0	0	8	12.5	Steven Stamkos	3	2	2	4	2	2	2	0	0	0	7	28.6
Brandon Dubinsky 2	2 1	0	1	0	0	0	0	0	0	1 1	0.00	Victor Hedman	3	0	4	4	-1	4	0	0	0	0	4	0.0
Oliver Bjorkstrand 3	3 0	1	1	0	0	0	0	0	0	1	0.0	Brayden Point	3	1	2	3	4	0	0	0	0	0	10	10.0
GOALTENDI	NG																							
COLUMBUS GP		GA	GA	A S	o v	/ L	. o	TL	SA	:	SV%	TAMPA BAY	SP M	IIN	GA	GAA	SC	w	L	. 01	L	SA	S	V %

Andrei Vasilevskiy 3 185

4 1.30

2

.959

1 1 57

35

.895

.857

COLUMBUS VS. TAMPA BAY ALL-TIME

2001-02 0-1-0-0 0-0-0-0 0-1-0-0 0-1 27-24 0-of-1 3-of-3 1 2002-03 0-0-1-0 0-0-1-0 0-0-0-0 2-2 26-27 1-of-8 5-of-6 17 2003-04 1-1-0-0 0-1-0-0 1-0-0-0 2-1 35-65 0-of-5 3-of-3 8 2005-06 0-1-0 0-0-0 0-1-0 2-4 24-39 1-of-3 6-of-6 1 2006-07 DID NOT PLAY 2007-08 1-0-0 1-0-0 0-0-0 5-3 25-27 1-of-4 7-of-7 2-0 2008-09 0-0-1 0-0-0 0-0-1 1-2 34-17 0-of-3 0-of-1 2 2009-10 1-0-0 1-0-0 0-0-0 3-2 25-18 1-of-6 3-of-4 18 2010-11 0-0-0 0-1-0 4-7 52-59 1-of-7 6-of-7 1- 2011-12 0-2-0 0-1-0 0-1-0 4-7 52-59 1-of-7 6-of-7	SEASON	W-L-T/O	HOME	AWAY	GF-GA	SF-SA	PP	PK	PIM
2002-03 0-0-1-0 0-0-1-0 0-0-0-0 2-2 26-27 1-of-8 5-of-6 12 2003-04 1-1-0-0 0-1-0-0 1-0-0-0 2-1 35-65 0-of-5 3-of-3 8 2005-06 0-1-0 0-0-0 0-1-0 2-4 24-39 1-of-3 6-of-6 1 2006-07 DID NOT PLAY 7-07 2-2 2008-09 1-of-0 1-o-0 5-3 25-27 1-of-4 7-of-7 2-2 2008-09 0-0-1 0-0-0 0-0-1 1-2 34-17 0-of-3 0-of-1 2-2 2009-10 1-0-0 1-0-0 0-0-0 3-2 25-18 1-of-6 3-of-4 18 2010-11 0-0-0 1-0-0 0-0-1 2-2 30-22 0-of-4 3-of-4 18 2011-12 0-2-0 0-1-0 0-1-0 4-7 52-59 1-of-7 6-of-7 1-0 2012-13 DID NOT PLAY 2-0 0-1-0 6-5 87-76	2000-01	1-1-0-0	1-0-0-0	0-1-0-0	4-5	52-60	1-of-12	9-of-12	28-24
2003-04 1-1-0-0 0-1-0-0 1-0-0-0 2-1 35-65 0-of-5 3-of-3 8 2005-06 0-1-0 0-0-0 0-1-0 2-4 24-39 1-of-3 6-of-6 1 2006-07 DID NOT PLAY 2007-08 1-0-0 1-0-0 0-0-0 5-3 25-27 1-of-4 7-of-7 2-0 2008-09 0-0-1 0-0-0 0-0-1 1-2 34-17 0-of-3 0-of-1 2 2009-10 1-0-0 1-0-0 0-0-0 3-2 25-18 1-of-6 3-of-4 18 2010-11 0-0-0 1-0-0 0-0-1 2-2 30-22 0-of-4 3-of-4 8 2011-12 0-2-0 0-1-0 0-1-0 4-7 52-59 1-of-7 6-of-7 1-0 2012-13 DID NOT PLAY	2001-02	0-1-0-0	0-0-0-0	0-1-0-0	0-1	27-24	0-of-1	3-of-3	16-2
2005-06 0-1-0 0-0-0 0-1-0 2-4 24-39 1-of-3 6-of-6 1 2006-07 DID NOT PLAY 2 2008-09 1-of-4 7-of-7 2 2008-09 0-0-1 0-0-0 0-0-1 1-2 34-17 0-of-3 0-of-1 2 2009-10 1-0-0 1-0-0 0-0-0 3-2 25-18 1-of-6 3-of-4 18 2010-11 0-0-1 0-0-0 0-0-1 2-2 30-22 0-of-4 3-of-4 8 2011-12 0-2-0 0-1-0 0-1-0 4-7 52-59 1-of-7 6-of-7 1- 2012-13 DID NOT PLAY 2 20-0 3-of-10 7-of-9 20 2013-14 2-1-0 2-0-0 0-1-0 8-11 87-106 4-of-12 7-of-9 20 2015-16 0-3-0 0-2-0 0-1-0 3-11 95-91 0-of-10 10-of-13 7 2016-17 3-0-0 1-0-0 2-0-0	2002-03	0-0-1-0	0-0-1-0	0-0-0-0	2-2	26-27	1-of-8	5-of-6	12-16
2006-07 DID NOT PLAY 2007-08 1-0-0 1-0-0 0-0-0 5-3 25-27 1-of-4 7-of-7 22-008-09 0-0-1 0-0-0 0-0-1 1-2 34-17 0-of-3 0-of-1 2009-10 1-0-0 1-0-0 0-0-0 3-2 25-18 1-of-6 3-of-4 18-2010-11 0-0-1 0-0-0 0-0-1 2-2 30-22 0-of-4 3-of-4 8-2011-12 0-2-0 0-1-0 0-1-0 4-7 52-59 1-of-7 6-of-7 14-2012-13 DID NOT PLAY 2013-14 2-1-0 2-0-0 0-1-0 6-5 87-76 3-of-10 7-of-9 2012-13 2011-15 1-2-0 0-1-0 1-1-0 8-11 87-106 4-of-12 7-of-9 30-2015-16 0-3-0 0-2-0 0-1-0 3-11 95-91 0-of-10 10-of-13 7-2016-17 3-0-0 1-0-0 2-0-0 13-5 107-87 2-of-7 5-of-5 19-0-0-1-0 11-0-0-1-0 1-0-0-1-0 1-0-0-1-0 1-0-0-1-0-1	2003-04	1-1-0-0	0-1-0-0	1-0-0-0	2-1	35-65	0-of-5	3-of-3	8-12
2007-08 1-0-0 1-0-0 0-0-0 5-3 25-27 1-of-4 7-of-7 22 2008-09 0-0-1 0-0-0 0-0-1 1-2 34-17 0-of-3 0-of-1 2 2009-10 1-0-0 1-0-0 0-0-0 3-2 25-18 1-of-6 3-of-4 18 2010-11 0-0-1 0-0-0 0-0-1 2-2 30-22 0-of-4 3-of-4 8 2011-12 0-2-0 0-1-0 0-1-0 4-7 52-59 1-of-7 6-of-7 1-of-7 2012-13 DID NOT PLAY 2013-14 2-1-0 2-0-0 0-1-0 6-5 87-76 3-of-10 7-of-9 20 2014-15 1-2-0 0-1-0 1-1-0 8-11 87-106 4-of-12 7-of-9 30 2015-16 0-3-0 0-2-0 0-1-0 3-11 95-91 0-of-10 10-of-13 7 2016-17 3-0-0 1-0-0 2-0-0 13-5 107-87 2-of-7	2005-06	0-1-0	0-0-0	0-1-0	2-4	24-39	1-of-3	6-of-6	12-6
2008-09 0-0-1 0-0-0 0-0-1 1-2 34-17 0-of-3 0-of-1 2 2009-10 1-0-0 1-0-0 0-0-0 3-2 25-18 1-of-6 3-of-4 18 2010-11 0-0-1 0-0-0 0-0-1 2-2 30-22 0-of-4 3-of-4 8 2011-12 0-2-0 0-1-0 0-1-0 4-7 52-59 1-of-7 6-of-7 1 2012-13 DID NOT PLAY 2013-14 2-1-0 2-0-0 0-1-0 6-5 87-76 3-of-10 7-of-9 20 2014-15 1-2-0 0-1-0 1-1-0 8-11 87-106 4-of-12 7-of-9 3 2015-16 0-3-0 0-2-0 0-1-0 3-11 95-91 0-of-10 10-of-13 7 2016-17 3-0-0 1-0-0 2-0-0 13-5 107-87 2-of-7 5-of-5 19	2006-07	DID NOT PLAY	•						
2009-10 1-0-0 1-0-0 0-0-0 3-2 25-18 1-of-6 3-of-4 18 2010-11 0-0-1 0-0-0 0-0-1 2-2 30-22 0-of-4 3-of-4 8 2011-12 0-2-0 0-1-0 0-1-0 4-7 52-59 1-of-7 6-of-7 1-of-7 2012-13 DID NOT PLAY 50 50 87-76 3-of-10 7-of-9 20 2013-14 2-1-0 2-0-0 0-1-0 6-5 87-76 3-of-10 7-of-9 20 2014-15 1-2-0 0-1-0 1-1-0 8-11 87-106 4-of-12 7-of-9 30 2015-16 0-3-0 0-2-0 0-1-0 3-11 95-91 0-of-10 10-of-13 7' 2016-17 3-0-0 1-0-0 2-0-0 13-5 107-87 2-of-7 5-of-5 15	2007-08	1-0-0	1-0-0	0-0-0	5-3	25-27	1-of-4	7-of-7	24-18
2010-11 0-0-1 0-0-0 0-0-1 2-2 30-22 0-of-4 3-of-4 8 2011-12 0-2-0 0-1-0 0-1-0 4-7 52-59 1-of-7 6-of-7 14 2012-13 DID NOT PLAY 2 2013-14 2-1-0 2-0-0 0-1-0 6-5 87-76 3-of-10 7-of-9 20 2014-15 1-2-0 0-1-0 1-1-0 8-11 87-106 4-of-12 7-of-9 30 2015-16 0-3-0 0-2-0 0-1-0 3-11 95-91 0-of-10 10-of-13 7' 2016-17 3-0-0 1-0-0 2-0-0 13-5 107-87 2-of-7 5-of-5 15	2008-09	0-0-1	0-0-0	0-0-1	1-2	34-17	0-of-3	0-of-1	2-6
2011-12 0-2-0 0-1-0 0-1-0 4-7 52-59 1-of-7 6-of-7 14-0 2012-13 DID NOT PLAY 2013-14 2-1-0 2-0-0 0-1-0 6-5 87-76 3-of-10 7-of-9 2014-15 1-2-0 0-1-0 1-1-0 8-11 87-106 4-of-12 7-of-9 3015-16 3-0-0 0-2-0 0-1-0 3-11 95-91 0-of-10 10-of-13 7-01-01 7-01-01 10-of-13 7-01-01 10-of-13 7-01-01 10-of-10 11-of-7 10-of-10 10-of-10 </td <td>2009-10</td> <td>1-0-0</td> <td>1-0-0</td> <td>0-0-0</td> <td>3-2</td> <td>25-18</td> <td>1-of-6</td> <td>3-of-4</td> <td>18-22</td>	2009-10	1-0-0	1-0-0	0-0-0	3-2	25-18	1-of-6	3-of-4	18-22
2012-13 DID NOT PLAY 2013-14 2-1-0 2-0-0 0-1-0 6-5 87-76 3-of-10 7-of-9 20 2014-15 1-2-0 0-1-0 1-1-0 8-11 87-106 4-of-12 7-of-9 30 2015-16 0-3-0 0-2-0 0-1-0 3-11 95-91 0-of-10 10-of-13 7' 2016-17 3-0-0 1-0-0 2-0-0 13-5 107-87 2-of-7 5-of-5 15	2010-11	0-0-1	0-0-0	0-0-1	2-2	30-22	0-of-4	3-of-4	8-6
2013-14 2-1-0 2-0-0 0-1-0 6-5 87-76 3-of-10 7-of-9 20 2014-15 1-2-0 0-1-0 1-1-0 8-11 87-106 4-of-12 7-of-9 30 2015-16 0-3-0 0-2-0 0-1-0 3-11 95-91 0-of-10 10-of-13 7' 2016-17 3-0-0 1-0-0 2-0-0 13-5 107-87 2-of-7 5-of-5 15	2011-12	0-2-0	0-1-0	0-1-0	4-7	52-59	1-of-7	6-of-7	14-14
2014-15 1-2-0 0-1-0 1-1-0 8-11 87-106 4-of-12 7-of-9 36 2015-16 0-3-0 0-2-0 0-1-0 3-11 95-91 0-of-10 10-of-13 7' 2016-17 3-0-0 1-0-0 2-0-0 13-5 107-87 2-of-7 5-of-5 19	2012-13	DID NOT PLAY	•						
2015-16 0-3-0 0-2-0 0-1-0 3-11 95-91 0-of-10 10-of-13 7' 2016-17 3-0-0 1-0-0 2-0-0 13-5 107-87 2-of-7 5-of-5 19	2013-14	2-1-0	2-0-0	0-1-0	6-5	87-76	3-of-10	7-of-9	20-22
2016-17 3-0-0 1-0-0 2-0-0 13-5 107-87 2-of-7 5-of-5 19	2014-15	1-2-0	0-1-0	1-1-0	8-11	87-106	4-of-12	7-of-9	30-32
	2015-16	0-3-0	0-2-0	0-1-0	3-11	95-91	0-of-10	10-of-13	71-36
2017-18 0-2-1 0-2-0 0-0-1 4-11 98-92 0-of-11 8-of-10 20	2016-17	3-0-0	1-0-0	2-0-0	13-5	107-87	2-of-7	5-of-5	19-23
	2017-18	0-2-1	0-2-0	0-0-1	4-11	98-92	0-of-11	8-of-10	20-22
TOTAL 10-14-1-3 6-7-1-0 4-7-0-3 59-72 804-810 15-of-103 82-of-99 302	TOTAL	10-14-1-3	6-7-1-0	4-7-0-3	59-72	804-810	15-of-103	82-of-99	302-261

OVERALL Current Streak: 0-2-1 since 10/19/17 Last 10 Games: 3-6-1

Last Win: 1/13/17, 3-1 at TBL **Last Regulation Loss:** 12/31/17, 0-5 at CBJ **Most Lopsided Win:** 4, 11/29/16 (5-1 at CBJ) Most Lopsided Loss: 5, 12/31/17 (0-5 at CBJ) Last Tie: 10/23/02, 2-2 at CBJ **Last OT Game:** 11/4/17, 4-5 SOL at TBL

OT Record (W-L-T): 0-3-1

Most Goals Scored:

Most Goals Allowed: Most Goals, Both Teams: Longest Win Streak:

Longest Pts. Streak:

Longest Pointless Streak:

Longest Winless Streak: 4, 2x, 1/31/15 - 3/13/16 (0-4-0-0)

4, 1/31/15- 3/13/16

7, 11/8/14 (4-7 L at CBJ)

3, 11/25/16 - 1/13/17

11, 11/8/14 (4-7 L at CBJ)

4, 3/9/08 - 1/18/11 (2-0-0-2)

AT CBJ

0-2-0 since 10/19/17 4-6-0 11/29/16, 5-1 12/31/17, 0-5

4, 11/29/16 (5-1) 5, 12/31/17 (0-5) 10/23/02, 2-2 10/23/02, 2-2 T

0-0-1

5, 3x (11/29/16 most recent, 5-1 W at CBJ) 5, 2x (11/29/16 most recent, 5-1 W)

7, 11/8/14 (4-7 L) 11, 11/8/14 (4-7 L)

2, 2x, 12/3/13 - 1/13/14, most recent

2, 3x, 12/3/13 - 1/13/14, most recent (2-0-0-0)

3, 11/8/14 - 3/13/16

3, 11/8/14 - 3/13/16 (0-3-0-0)

AT TBL

2-0-1 since 11/25/16 3-4-3

1/13/17, 3-1 12/26/15, 2-5

2, 4x (1/13/17 most recent, 3-1) 3, 2x (12/26/15, most recent, 2-5)

None 11/4/17, 4-5 SOL 0-3-0

5, 11/25/16 (5-3 W)

5, 2x, 11/4/17 most recent (4-5 SOL)

9, 11/4/17 (4-5 SOL) 2, 11/25/16 - 1/13/17

3, 11/25/16 - current (2-0-0-1) 2, 3x, 1/31/15 - 12/26/15 most recent

5, 1/13/06 - 4/11/14 (0-3-0-2)

ALL-TIME RESULTS

2000-01 1/21 3/10	(1-1-0-0) at CBJ 3, TBL 1 at TBL 4, TBL 1	2001-02 12/6	(0-1-0-0) at TBL 1, CBJ 0	2002-03 10/23 at	(0-0-1-0) : CBJ 2, TBL 2 OT	2003-04 10/23 1/2	(1-1-0-0) TBL 1, at CBJ 0 CBJ 2, at TBL 0	2005-06 1/13	(0-1-0) at TBL 4, CBJ 2	2006-07 DID NOT PLAY	(0-0-0)
2007-08 3/9	(1-0-0) at CBJ 5, TBL 3	2008-09 3/24 at	(0-0-1) t TBL 2, CBJ 1 OT	2009-10 3/30	(1-0-0) at CBJ 3, TBL 2	2010-11 1/18 a	(0-0-1) at TBL 3, CBJ 2 SO	2011-12 12/17 1/24	(0-2-0) TBL 3, at CBJ 2 at TBL 4, CBJ 2	2012-13 DID NOT PLAY	(0-0-0)
2013-14 12/3 1/13 4/11	(2-1-0) at CBJ 1, TBL 0 at CBJ 3, TBL 2 at TBL 3, CBJ 2	2014-15 11/8 12/6 1/31	(1-2-0) TBL 7, at CBJ 4 CBJ 3, at TBL 1 at TBL 3, CBJ 1	2015-16 12/14 12/26 3/13	(0-3-0) TBL 2, at CBJ 1 at TBL 5, CBJ 2 TBL 4, at CBJ 0	2016-17 11/25 11/29 1/13	(3-0-0) CBJ 5, at TBL 3 at CBJ 5, TBL 1 CBJ 3, at TBL 1	2017-18 10/19 11/4 a 12/31	(0-2-1) TBL 2, at CBJ 0 t TBL 5, CBJ 4 SO TBL 5, at CBJ 0		

SHUTOUTS

CBJ 1/2/04, Denis 37 saves (2-0 at TBL); 12/3/13, Bobrovsky/McElhinney 26 saves (1-0 at CBJ)

TBL 5 12/6/01, Khabibulin 27 saves (0-1 at TBL); 10/23/03, Grahame 20 saves (0-1 at CBJ); 3/13/16, Bishop 37 saves (0-4 at CBJ);

10/19/17, Vasilevskiy 43 saves (0-2 at CBJ); 12/31/17, Vasilevskiy 21 saves (0-5 at CBJ)

HAT TRICKS

CBJ None **TBL** None

PENALTY SHOTS

CBJ 0 None

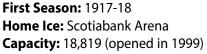
TBL 3/9/08, Lecavalier goal against Leclaire (5-3 W at CBJ); 11/8/14, Kucherov unsuccessful against Forsberg (4-7 L at CBJ)



TORONTO MAPLE LEAFS

Scotiabank Arena / 40 Bay St. / Toronto, ON M5J 2X2 torontomapleleafs.com / p: 416.815.5700 / @MapleLeafs

DIRECTORY



Playoff Appearances: 67 (most recent, 2017-18)

Stanley Cup Titles: 13 (most recent, 1967)

President: Brendan Shanahan **General Manager:** Kyle Dubas **Head Coach:** Mike Babcock

Assistant Coaches:

Jim Hiller, D.J. Smith, Andrew Brewer **Public Relations Contact:** Steve Keogh

TV Play-By-Play:

Chris Cuthbert / Gord Miller /

Dave Randorf

TV Color Analyst: Ray Ferraro / Jamie McLennan / Greg Millen Radio Play-By-Play: Joe Bowen

Radio Color Analyst: Jim Ralph

2018-19 SCHEDULE

DATE	HOME/AWAY	START (ET)
Nov. 19, 2018	at TOR	7:00 PM
Nov. 23, 2018	at CBJ	7:00 PM
Dec. 28, 2018	at CBJ	7:00 PM

2017-18 SEASON

Record: 49-26-7, 105 pts. **Home:** 29-10-2, 60 pts. **Away:** 20-16-5, 45 pts.

Playoffs: Lost 4-3 (BOS) in First Round

LEADERS

Points: Mitchell Marner, 69 **Goals:** James van Riemsdyk, 36

Assists: Mitchell Marner & Jake Gardiner, 47

+/-: Auston Matthews, 25

Def. Points: Jake Gardiner & Morgan Rielly, 52 **Goaltending:** Frederik Andersen, 38-21-5, 2.81 GAA

2017-18 RESULTS (2-1-0)

AUSTON MATTHEWS

COLUMBUS GP MIN

Sergei Bobrovsky 1 63

Joonas Korpisalo 2 119

GA GAA

2 1.90

7 3.54

0

DATE Dec. 20, 2017 Jan. 8, 2018 Feb. 14, 2018 RESULT at CBJ 4, TOR 2 CBJ 3, at TOR 2 (OT) at TOR 6, CBJ 3				(OT)	1 1	7,708 8,933 8,890			Joo Ser	nas gei l	Korpis Bobrov	NDERS alo / Curtis McElhinney sky / Frederik Andersen rsen / Joonas Korpisalo			Pie Art	emi	AL uc Du Panar I Marr	in							
GOALS BY PERIOD Columbus Toronto	15	3 2) 3	3RD 3		OT 1 0	то	TAL 10 10				SHOTS BY PERIOD Columbus Toronto		1ST 41 32		D 5	3RD 27 38		OT 4 2		AL 27 06			
POWER PLAY Columbus Toronto	GC	DALS 1 1		A	TTE 7 6			1	PCT 14.3 16.7				PENALTY KILLING Columbus Toronto	K	5 6		P	ATTEN 6 7			PC 83 85	.3			
SKATERS COLUMBUS Nick Foligno Seth Jones Alexander Wennberg Pierre-Luc Dubois Markus Nutivaara	GP 3 3 2 3 3	G 3 1 1 2 0	A 1 3 2 0 2	P 4 4 3 2 2	+/- 3 1 3 1 0	PIM 4 0 0 0 0 0 0	PP 0 0 0 1 0 0	SH 0 0 0 0 0 0 0	GW 0 0 1 0	EN 0 0 0 0 0 0	\$ 7 10 3 7 5	% 42.9 10.0 33.3 28.6 0.0	TORONTO Nazem Kadri Mitchell Marner Jake Gardiner Patrick Marleau William Nylander	GP 3 3 3 3 3	G 3 2 1 1	A 2 1 2 1	P 5 3 3 3 2	+/- 2 3 -2 1 -4	PIM 6 0 0 0 0 0	PP 0 0 0 0 1	SH 0 0 0 0 0 0 0	GW 0 1 0 0 0	EN 0 0 0 1 0	\$ 11 12 4 7 7	% 27.3 16.7 25.0 14.3 14.3
GOALTEND	IN	G																							

SV%

.946

.897

37

68

0

TORONTO

Frederik Andersen 2 123

Curtis McElhinney 1 57

GP MIN

GA GAA

4 4.19

6 2.92

SV%

.933

.892

90

COLUMBUS VS. TORONTO ALL-TIME

SEASON	W-L-T/O	HOME	AWAY	GF-GA	SF-SA	PP	PK	PIM
2000-01	0-0-1-0	0-0-0-0	0-0-1-0	2-2	24-29	0-of-4	5-of-6	19-15
2001-02	0-1-0-0	0-0-0-0	0-1-0-0	1-4	30-34	0-of-3	5-of-5	22-18
2002-03	1-0-0-0	1-0-0-0	0-0-0-0	4-3	32-32	2-of-9	4-of-5	22-40
2003-04	0-1-0-0	0-0-0-0	0-1-0-0	1-4	19-28	0-of-3	3-of-5	12-8
2005-06	DID NOT PLAY	•						
2006-07	0-1-0	0-1-0	0-0-0	2-4	25-27	0-of-7	3-of-4	10-16
2007-08	0-1-0	0-0-0	0-1-0	1-3	27-25	0-of-4	4-of-5	10-8
2008-09	1-0-0	0-0-0	1-0-0	3-3	34-35	0-of-2	4-of-5	15-9
2009-10	0-1-0	0-1-0	0-0-0	3-6	36-25	2-of-5	3-of-3	13-17
2010-11	1-0-0	0-0-0	1-0-0	3-2	32-22	1-of-2	0-of-1	2-4
2011-12	0-1-0	0-1-0	0-0-0	1-4	39-18	0-of-4	2-of-2	4-8
2012-13	DID NOT PLAY	•						
2013-14	3-0-0	1-0-0	2-0-0	13-3	91-72	3-of-11	6-of-6	26-36
2014-15	1-2-0	1-1-0	0-1-0	8-9	82-94	3-of-8	7-of-10	16-16
2015-16	2-1-0	0-1-0	2-0-0	11-8	81-103	2-of-8	6-of-6	14-18
2016-17	2-1-0	1-1-0	1-0-0	10-9	101-97	1-of-7	8-of-9	20-29
2017-18	2-1-0	1-0-0	1-1-0	10-10	127-106	1-of-7	5-of-6	14-16
TOTAL	13-11-1-0	5-6-0-0	8-5-1-0	73-74	780-747	15-of-84	65-of-78	219-258

OVERALL

Current Streak: 0-1-0 since 2/14/18 Last 10 Games: 7-3-0 **Last Win:** 1/8/18, 3-2 OT at TOR **Last Regulation Loss:** 2/14/18, 3-6 at TOR **Most Lopsided Win:** 6, 11/25/13 (6-0 at TOR)

Most Lopsided Loss: 3, 9x (2/14/18, most recent, 3-6 at TOR)

Last Tie: 2/14/01, 2-2 at TOR Last OT Game: 1/8/18, 3-2 OTW at TOR OT Record (W-L-T): Most Goals Scored: 6, 11/25/13, 6-0 W at TOR

Most Goals Allowed: 6, 3x (2/14/18 most recent, 3-6 L at TOR) Most Goals, Both Teams: 9, 3x (2/14/18, most recent, 3-6 L at TOR)

Longest Win Streak: 3, 3x, 4/9/17 - 1/8/18 most recent 3, 3x, 4/9/17 - 1/8/18 most recent (3-0-0-0) Longest Pts. Streak:

Longest Pointless Streak: 3, 2/12/04 - 2/19/08

Longest Winless Streak: 3, 2/12/04 - 2/19/08 (0-3-0-0) AT CBJ

1-0-0 since 12/20/17 4-6-0 12/20/17, 4-2 3/22/17, 2-5 5, 4/8/15 (5-0)

3, 5x (3/22/17 most recent, 2-5)

None

3/20/03, 4-3 OTW

1-0-0

5, 3x (2/15/17 most recent, 5-2 W) 6, 2x (10/16/15 most recent, 3-6 L) 9. 2x (10/16/15 most recent, 3-6 L)

1, 5x, 12/20/17 - current, most recent

3, 10/20/06 - 11/3/11

3, 10/20/06 - 11/3/11 (0-3-0-0)

AT TOR

0-1-0 since 2/14/18 8-2-0 1/8/18, 3-2 OT 2/14/18, 3-6 6, 11/25/13 (6-0)

3, 4x (2/14/18 most recent, 3-6)

2/14/01, 2-2 1/8/18, 3-2 OTW 2-0-1

6, 11/25/13 (6-0 W) 6, 2/14/18 (3-6 L) 9, 2/14/18 (3-6 L)

4, 2x, 1/13/16 - 1/8/18, most recent 1, 5x, 12/20/17 - current, most recent (1-0-0-0) 4, 2x, 1/13/16 - 1/8/18, most recent (4-0-0-0)

3, 4/8/02 - 2/19/08

4, 2/14/01 - 2/19/08 (0-3-1-0)

ALL-TIME RESULTS

2000-01	(0-0-1-0)	2001-02	(0-1-0-0)	2002-03	(1-0-0-0)	2003-04	(0-1-0-0)	2005-06	(0-0-0)	2006-07	(0-1-0)
2/14 CE	BJ 2, at TOR 2 OT	4/8	at TOR 4, CBJ 1	3/20 at	t CBJ 4, TOR 3 OT	2/12	at TOR 4, CBJ 1	DID NOT PL	_AY	10/20	TOR 4, at CBJ 2
2007-08	(0-1-0)	2008-09	(1-0-0)	2009-10	(0-1-0)	2010-11	(1-0-0)	2011-12	(0-1-0)	2012-13	(0-0-0)
2/19	at TOR 3, CBJ 1	2/19 C	BJ 4, at TOR 3 SO	12/3	TOR 6, at CBJ 3	12/30	CBJ 3, at TOR 2	11/3	TOR 4, at CBJ 1	DID NOT P	PLAY
2013-14	(3-0-0)	2014-15	(1-2-0)	2015-16	(2-1-0)	2016-17	(2-1-0)	2017-18	(2-1-0)		
10/25	at CBJ 5, TOR 2	10/31	TOR 4, at CBJ 1	10/16	TOR 6, at CBJ 3	2/15	at CBJ 5, TOR 2	12/20	at CBJ 4, TOR 2		
11/25	CBJ 6, at TOR 0	1/9	at TOR 5, CBJ 2	1/13	CBJ 3, at TOR 1	3/22	TOR 5, at CBJ 2	1/8 CBJ	3, at TOR 2 OT		
3/3	CBJ 2, at TOR 1	4/8	at CBJ 5, TOR 0	4/6	CBJ 5, at TOR 1	4/9	CBJ 3, at TOR 2	2/14	at TOR 6, CBJ 3		

SHUTOUTS

CBJ 11/25/13, Bobrovsky 18 saves (6-0 at TOR); 4/8/15, Bobrovsky 35 Saves (5-0 at CBJ) 2

TOR 0 None

HAT TRICKS

CBJ 10/27/02, Wright against Kidd (3) (4-3 OTW at CBJ) 2/14/18, Kadri against Korpisalo (3) (3-6 L at TOR) TOR

PENALTY SHOTS

CBJ None **TOR** None



VANCOUVER CANUCKS

Rogers Arena / 800 Griffiths Way / Vancouver, BC V6B 6G1 vancouvercanucks.com / p: 604.899.4600 / @Canucks



DIRECTORY

First Season: 1970-71 **Home Ice:** Rogers Arena

Capacity: 18,910 (opened in 1995)

Playoff Appearances: 27 (most recent, 2014-15)

Stanley Cup Titles: None **General Manager:** Jim Benning Head Coach: Travis Green

Assistant Coaches: Nolan Baumgartner,

Newell Brown, Manny Malhotra **Public Relations Contact:** Ben Brown

TV Play-By-Play: John Shorthouse TV Color Analyst: John Garrett

ATTN

0

4.15

4.97

Radio Play-By-Play: Brendan Batchelort Radio Color Analyst: Corey Hirsch

2018-19 SCHEDULE

DATE HOME/AWAY START (ET) Dec. 11, 2018 at CBJ 7:00 PM Mar. 24, 2019 10:00 PM at VAN

2017-18 SEASON

Record: 31-40-11, 73 pts. Home: 16-18-7, 39 pts. **Away:** 15-22-4, 34 pts. Playoffs: Did not qualify

LEADERS

Points: Brock Boeser & Daniel Sedin, 55

Goals: Brock Boeser, 29 Assists: Henrik Sedin, 47 +/-: Brandon Sutter, 8

2 2.01

3.91

Jacob Markstrom 1 60

Thatcher Demko 1

> 0 1 0 0

29

30

.931

.867

Def. Points: Alexander Edler, 34

GWG GOAL

Goaltending: Jacob Markstrom, 23-26-7, 2.71 GAA

2017-18 RESULTS (0-1-1)

RESULT

DATE

Jan. 12, 2018 VAN 5, at CBJ 2 Mar. 31, 2018 at VAN 5, CBJ 4 (OT)			1	6,705	;		Jaco	ob N	∕larkstro	om / Sergei Bobrovsky	/		Bre	endar	า Gau	nce									
Mar. 31, 2018		at VA	N 5,	CBJ 4	(OT)	1	8,865	;		Tha	tch	er Dem	ko / Joonas Korpisalo			Ale	exanc	ler Ed	ler						
GOALS BY PERIO	D 1	ST	2ND)	3RD)	ОТ	TO	ΓAL				SHOTS BY PERIOR)	1ST	2N	D	3RD)	ОТ	TOTA	AL.			
Columbus		2	()	4		0		6				Columbus		18	2	22	18	;	1		59			
Vancouver		0	6	5	3		1		10				Vancouver		20	2	23	14		1		58			
POWER PLAY	G	OALS		Α	TTE	MPTS		P	ст				PENALTY KILLING	5 K	ILLS		A	TTE	ИРТS		PC	T.			
Columbus		3			5			6	0.0				Columbus		2			4	·		50	0.0			
Vancouver		2			4			5	0.0				Vancouver		2			5			40	0.0			
SKATERS																									
COLUMBUS	GP	G	Α	Р	+/-	PIM	PP	SH	GW	EN	S	%	VANCOUVER	GP	G	Α	Р	+/-	PIM	PP	SH	GW	EN	S	%
Seth Jones	2	2	3	5	1	0	2	0	0	0	7	28.6	Jussi Jokinen	1	1	2	3	3	0	0	0	0	0	1 1	0.00
Artemi Panarin	2	0	5	5	0	0	0	0	0	0	3	0.0	Alexander Edler	2	2	0	2	1	0	0	0	1	0	6	33.3
Cam Atkinson	1	1	1	2	2	0	0	0	0	0	2	50.0	Jake Virtanen	2	1	1	2	2	2	0	0	0	1	5	20.0
Nick Foligno	1	0	2	2	-1	2	0	0	0	0	1	0.0	Bo Horvat	1	1	1	2	3	0	0	0	0	0	4	25.0
Matt Calvert	2	1	0	1	-1	0	0	0	0	0	3	33.3	Henrik Sedin	2	0	2	2	2	2	0	0	0	0	3	0.0
GOALTEN	DIN	G																							
COLUMBUS	GP N	ΛIN	GΑ	GA/	A S	O W	/ L	. 0	TL	SA		SV%	VANCOUVER	GP N	IN	GΑ	GAA	SC) W	L	. 01	TL	SA	S١	/ %

W/L GOALTENDERS

Sergei Bobrovsky 1

Joonas Korpisalo 1

58

.857

.828

28

29

0

COLUMBUS VS. VANCOUVER ALL-TIME

SEASON	W-L-T/O	HOME	AWAY	GF-GA	SF-SA	PP	PK	PIM
2000-01	0-3-1-0	0-1-1-0	0-2-0-0	8-15	114-116	1-of-19	8-of-12	45-47
2001-02	0-3-0-1	0-2-0-0	0-1-0-1	7-15	98-136	1-of-19	13-of-17	70-64
2002-03	2-1-1-0	1-0-1-0	1-1-0-0	14-17	114-133	7-of-26	17-of-22	89-98
2003-04	2-2-0-0	1-1-0-0	1-1-0-0	11-16	100-112	2-of-18	13-of-14	61-71
2005-06	1-3-0	1-1-0	0-2-0	15-20	124-130	8-of-30	17-of-28	84-80
2006-07	2-1-1	1-0-1	1-1-0	7-8	94-147	4-of-21	14-of-18	49-53
2007-08	2-2-0	1-1-0	1-1-0	7-10	116-90	3-of-25	15-of-17	70-86
2008-09	3-1-0	2-0-0	1-1-0	13-12	109-117	3-of-19	12-of-17	90-84
2009-10	1-2-1	0-1-1	1-1-0	14-18	121-133	1-of-16	12-of-15	34-38
2010-11	0-2-2	0-2-0	0-0-2	7-15	128-110	1-of-13	13-of-17	40-32
2011-12	1-3-0	1-1-0	0-2-0	7-12	139-129	1-of-13	10-of-13	30-30
2012-13	1-0-2	1-0-1	0-0-1	3-2	71-107	0-of-7	6-of-6	12-14
2013-14	1-1-0	1-0-0	0-1-0	5-7	45-73	0-of-10	6-of-7	23-29
2014-15	1-1-0	0-1-0	1-0-0	6-7	64-70	1-of-4	4-of-4	13-13
2015-16	1-1-0	0-1-0	1-0-0	4-6	73-68	3-of-6	5-of-6	12-10
2016-17	1-1-0	0-1-0	1-0-0	4-6	58-41	2-of-4	4-of-6	16-12
2017-18	0-1-1	0-1-0	0-0-1	6-10	59-58	3-of-5	2-of-4	8-10
TOTAL	19-28-2-8	10-14-2-3	9-14-0-5	138-196	1,627-1,770	41-of-255	171-of-223	746-771

Current Streak: Last 10 Games: Last Win: **Last Regulation Loss:** Most Lopsided Win: **Most Lopsided Loss: Last Tie: Last OT Game:** OT Record (W-L-T):

Most Goals Scored: **Most Goals Allowed:** Most Goals, Both Teams: **Longest Win Streak:** Longest Pts. Streak: **Longest Pointless Streak:** Longest Winless Streak:

OVERALL 0-2-1 since 2/9/17 4-5-1 12/18/16, 4-3 OT at VAN

1/12/18, 2-5 at CBJ 4, 3/19/15 (6-2 at VAN)

5, 3x (11/28/14 most recent, 0-5 at CBJ)

2/5/03, 4-4 at CBJ 3/31/18, 4-5 OTL at VAN 8-8-2

6, 3x (3/19/15 most recent, 6-2 W at VAN) 6, 1/24/06 (6-5 W) 7, 4x (12/23/10 most recent, 3-7 L at CBJ)

5, 1/15/08 - 1/18/09 5, 1/15/08 - 1/18/09 (5-0-0-0)

3, 3x, 3/27/11 - 11/29/11, most recent 9, 1/5/10 - 11/29/11 (0-6-0-3)

AT CBJ

0-4-0 since 11/28/14 3-6-1 10/20/13, 3-1 1/12/18, 2-5

2, 2x (10/20/13 most recent, 3-1) 5, 2x (11/28/14 most recent, 0-5)

2/5/03, 4-4 3/12/13, 1-2 SOL 3-3-2

7, 12/23/10 (3-7 L) 11, 3x (1/18/09 most recent, 6-5 SOW at VAN) 11, 1/24/06 (6-5 W) 3, 1/15/08 - 12/1/08

4, 12/13/11 - 10/20/13 (3-0-0-1) 4, 11/28/14 - current

5, 2x, 2/12/10 - 10/10/11 most recent (0-4-0-1)

12/18 CBJ 4, at VAN 3 OT

VAN 3, at CBJ 0

AT VAN

3-0-1 since 3/19/15 3-3-4 12/18/16, 4-3 OT 11/22/13, 2-6 4, 3/19/15 (6-2)

5, 2/23/03 (2-7) None 3/31/18, 4-5 OTL

VAN 5, at CBJ 2

at VAN 5, CBJ 4 OT

1/12

3/31

5-5-0 6, 2x (3/19/15 most recent, 6-2 W) 7, 3x (1/5/10 most recent, 3-7 L)

11, 2x (1/18/09 most recent, 6-5 SOW) 3, 3/19/15 - 12/18/16 4, 3/19/15 - current (3-0-0-1) 3, 2x, 11/4/05 - 11/28/06, most recent

7, 1/5/10 - 11/22/13 (0-4-0-3)

ALL-TIME RESULTS

2000-0	01 (0-3-1-0)	2001-02 (0-3-0-1)	2002-03 (2-1-1-0)	2003-04 (2-2-0-0)	2005-06 (1-3-0)	2006-07 (2-1-1)
11/19	VAN 6, at CBJ 1	10/30 at VAN 3, CBJ 1	1/10 CBJ 3, at VAN 2	10/13 at CBJ 3, VAN 2	11/4 at VAN 5, CBJ 3	10/6 VAN 3, at CBJ 2 OT
12/16	at VAN 4, CBJ 3	11/6 VAN 3, at CBJ 2	2/5 at CBJ 4, VAN 4 OT	10/28 at VAN 6, CBJ 3	1/24 at CBJ 6, VAN 5	11/28 at VAN 1, CBJ 0
1/6	at VAN 4, CBJ 3	3/14 VAN 5, at CBJ 1	2/23 at VAN 7, CBJ 2	3/6 VAN 4, at CBJ 0	2/6 at VAN 7, CBJ 4	12/22 at CBJ 3, VAN 2
3/21	at CBJ 1, VAN 1 OT	3/28 at VAN 4, CBJ 3 OT	3/6 at CBJ 5, VAN 4 OT	3/21 CBJ 5, at VAN 4	3/17 VAN 3, at CBJ 2	1/30 CBJ 3, at VAN 2 SO
2007-0	8 (2-2-0)	2008-09 (3-1-0)	2009-10 (1-2-1)	2010-11 (0-2-2)	2011-12 (1-3-0)	2012-13 (1-0-2)
10/21	VAN 4, at CBJ 1	10/21 at CBJ 4, VAN 2	10/5 CBJ 5, at VAN 3	12/15 at VAN 3, CBJ 2 OT	10/10 VAN 3, at CBJ 2	3/7 at CBJ 2, VAN 1 OT
11/29	at VAN 2, CBJ 0	12/1 at CBJ 3, VAN 2	1/5 at VAN 7, CBJ 3	12/23 VAN 7, at CBJ 3	11/29 at VAN 4, CBJ 1	3/12 VAN 2, at CBJ 1 SO
1/15	at CBJ 3, VAN 2	1/18 CBJ 6, at VAN 5 SO	2/12 VAN 4, at CBJ 3	3/1 at VAN 2, CBJ 1 SO	12/13 at CBJ 2, VAN 1 SO	3/26 at VAN 1, CBJ 0 SO
2/29	CBJ 3, at VAN 2 OT	3/1 at VAN 3, CBJ 1	3/2 VAN 4, at CBJ 3 OT	3/27 VAN 4, at CBJ 1	3/17 at VAN 4, CBJ 3	
2013-1	4 (1-1-0)	2014-15 (1-1-0)	2015-16 (1-1-0)	2016-17 (1-1-0)	2017-18 (0-1-1)	

2/9

SHUTOUTS

10/20

11/22

CBJ 3/26/13, Bobrovsky 34 saves (0-1 SO at VAN)

11/28

3/19

VAN 3/6/04, Hedberg 32 saves (0-4 at CBJ); 11/28/06, Luongo 24 saves (0-1 at VAN); 11/29/07, Luongo 26 saves (0-2 at VAN); 6 3/26/13, Schneider 17 saves (0-1 SO at VAN); 11/28/14, Miller 31 saves (0-5 at CBJ); 2/9/17, Miller 33 saves (0-3 at CBJ)

VAN 5, at CBJ 3

CBJ 2, at VAN 1 SO

HAT TRICKS

CBJ 0

at CBJ 3, VAN 1

at VAN 6, CBJ 2

VAN 1/5/10, Burrows against Mason (2) and Garon (1) (3-7 L at VAN); 12/15/10, Kesler against Garon (3) (2-3 L at VAN) 2

11/10

PENALTY SHOTS

CBJ 3/14/02, Sillinger unsuccessful against Cloutier (1-5 L at CBJ); 2/6/06, Nash unsuccessful against Auld (4-7 L at VAN); 10/10/11, Mayorov unsuccessful against Schneider (2-3 L at CBJ)

VAN 1 11/22/13, Hansen unsuccessful against Bobrovsky (2-6 L at VAN)

VAN 5, at CBJ 0

CBJ 6, at VAN 2



VEGAS GOLDEN KNIGHTS

T-Mobile Arena / 3780 Las Vegas Blvd. / Las Vegas, NV 89158 vegasgoldenknights.com / p: 4702.692.1600 / @GoldenKnights



MARC-ANDRE FLEURY

DATE

DIRECTORY

First Season: 2017-18 Home Ice: T-Mobile Arena

Capacity: 17,368 (opened in 2016)

Playoff Appearances: 1 (most recent, 2017-18)

Stanley Cup Titles: None

Pres. of Hockey Ops & GM: George McPhee

Head Coach: Gerard Gallant

Assistant Coaches:

Mike Kelly, Ryan Craig, Ryan McGill **Public Relations Contact:** Eric Tosi

TV Play-By-Play: Dave Goucher TV Color Analyst: Shane Hnidy Radio Play-By-Play: Dan D'Uva

ATTN

OTL

SA

38

2018-19 SCHEDULE

 DATE
 HOME/AWAY
 START (ET)

 Dec. 17, 2018
 at CBJ
 7:00 PM

 Feb. 9, 2019
 at VGK
 10:00 PM

2017-18 SEASON

Record: 51-25-7, 109 pts. **Home:** 29-10-2, 60 pts. **Away:** 22-14-5, 49 pts.

Playoffs: Lost 4-1 (WSH) in Stanley Cup Final

LEADERS

Points: William Karlsson, 78 Goals: William Karlsson, 43 Assists: David Perron, 50 +/-: William Karlsson, 49 Def. Points: Colin Miller, 41

GW GOAL

Goaltending: Marc-Andre Fleury, 29-13-4, 2.24 GAA

SV%

.885

SA

2017-18 RESULTS (1-1-0)

RESULT

Jan. 23, 2018	i	at VG	K 6, C	:BJ 3		1	8,231			Mar	c-A	ndre Fle	eury / Sergei Bobrovsky	/		Jar	nes I	Neal							
Mar. 6, 2018	i	at CB	J 4, V	GK 1		1	7,402	<u>)</u>		Joo	nas	Korpisa	alo / Marc-Andre Fleury	,		Zad	ch W	erens'	ki						
GOALS BY PERIOD	151	г	2ND		3RD)	ОТ	то	TAL				SHOTS BY PERIOD		1ST	2N	D	3RD)	ОТ	TOT	ΑL			
Columbus	:	2	3		2		-		7				Columbus		23	1	2	18	3	-		53			
Vegas		1	4		2		-		7				Vegas		32	3	2	12	2	-	,	76			
POWER PLAY	GO	ALS		Α	TTEN	MPTS			РСТ				PENALTY KILLING	K	ILLS		1	ATTE	MPTS		P	CT T			
Columbus	(0			5				0.0				Columbus		3			5	;		60	0.0			
Vegas	:	2			5			4	40.0				Vegas		5			5	;		100	0.0			
SKATERS																									
COLUMBUS	GP	G	Α	Р	+/-	PIM	PP	SH	GW	EN	S	%	VEGAS	GP	G	Α	P	+/-	PIM	PP	SH	GW	EN	S	%
Artemi Panarin	2	1	3	4	4	0	0	0	0	0	8	12.5	Erik Haula	2	2	1	3	0	0	1	0	0	1	12	16.7
Pierre-Luc Dubois	2	1	2	3	4	2	0	0	0	1	6	16.7	Brad Hunt	2	1	2	3	-2	2	1	0	0	0	4	25.0
Nick Foligno	2	0	2	2	-1	0	0	0	0	0	0	0.0	David Perron	2	0	3	3	0	6	0	0	0	0	4	0.0
Alexander Wennberg	2	0	2	2	-1	2	0	0	0	0	2	0.0	William Karlsson	2	2	0	2	0	0	0	0	0	0	4	50.0
Matt Calvert	2	1	0	1	1	0	0	0	0	0	2	50.0	James Neal	1	1	1	2	-1	0	0	0	1	0	2	50.0
GOALTEND	INC	G																							

W/L GOALTENDERS

COLUMBUS

Joonas Korpisalo 1 60

Sergei Bobrovsky 1

GP MIN

GA GAA

5.11

1 1.00

SO

0

1 0 0

SV%

.974

.865

VEGAS

GP MIN

Marc-Andre Fleury 2 119

GA GAA

3.03

COLUMBUS VS. VEGAS ALL-TIME

W-L-T/O HOME **SEASON AWAY** GF-GA SF-SA PP PIM PΚ 2017-18 1-1-0 1-0-0 0-1-0 7-7 53-76 0-of-5 3-of-5 14-14 **TOTAL** 0-1-0 7-7 53-76 14-14 1-1-0 1-0-0 0-of-5 3-of-5

 Current Streak:
 1-0-0 since 3/6/18

 Last 10 Games:
 1-1-0

 Last Win:
 3/6/18, 4-1 at CBJ

 Last Regulation Loss:
 1/23/18, 3-6 at VGK

 Most Lopsided Win:
 3, 3/6/18 (4-1 at CBJ)

 Most Lopsided Loss:
 3, 1/23/18 (3-6 at VGK)

1, 1/23/18 (0-1-0-0)

| Most Lopsided Loss: 3, 1/2:
| Last Tie: None |
| Last OT Game: None |
| OT Record (W-L-T): 0-0-0

 Most Goals Scored:
 4, 3/6/18 (4-1 W at CBJ)

 Most Goals Allowed:
 6, 1/23/18 (3-6 L at VGK)

 Most Goals, Both Teams:
 9, 1/23/18 (3-6 at VGK)

 Longest Win Streak:
 1, 3/6/18 - current

 Longest Pts. Streak:
 1, 3/6/18 - current (1-0-0-0)

 Longest Pointless Streak:
 1, 1/23/18

Longest Pointless Streak: Longest Winless Streak: **AT CBJ** 1-0-0 since 3/6/18

1-0-0 3/6/18, 4-1 None 3, 3/6/18 (4-1) None None None 0-0-0 4, 3/6/18 (4-1 V

4, 3/6/18 (4-1 W) 1, 3/6/18 (4-1 W) 5, 3/6/18 (4-1 W) 1, 3/6/18 - current 1, 3/6/18 - current (1-0-0-0)

None None **AT VGK**

0-1-0 since 1/23/18

0-1-0 None 1/23/18, 3-6 None 3, 1/23/18 (3-6) None None 0-0-0

3, 1/23/18 (3-6 L) 6, 1/23/18 (3-6 L) 9, 1/23/18 (3-6 L)

None None

1, 1/23/18 (0-1-0-0) 1, 1/23/18 (0-1-0-0)

ALL-TIME RESULTS

2017-18 (1-1-0) 1/23 at VGK 6, CBJ 3 3/6 at CBJ 4, VGK 1

SHUTOUTS


CBJ 0 None VGK 0 None

HAT TRICKS

CBJ 0 None VGK 0 None

PENALTY SHOTS

CBJ 0 None VGK 0 None





WASHINGTON CAPITALS

Capital One Arena / 601 F Street NW / Washington, DC 20004 washingtoncapitals.com / p: 202.266.2200 / @Capitals



DIRECTORY

First Season: 1974-75 Home Ice: Capital One Arena

Capacity: 18,506 (opened in 1997)

Playoff Appearances: 28 (most recent, 2017-18)

Stanley Cup Titles: 1 (2018)

Majority Owner, Chairman and CEO: Ted

Leonsis

Sr. VP and General Manager: Brian MacLellan

Head Coach: Todd Reirden

Assistant Coaches:

Scott Arniel, Reid Cashman, Blaine Forsythe **Public Relations Contact:** Sergey Kocharov

TV Play-By-Play: Joe Beninati TV Color Analyst: Craig Laughlin Radio Play-By-Play: John Walton Radio Color Analyst: Ken Sabourin

ATTN

2018-19 SCHEDULE

DATE	HOME/AWAY	START (ET)
Nov. 9, 2018	at WSH	7:00 PM
Dec. 8, 2018	at CBJ	7:00 PM
Jan. 12, 2019	at WSH	7:00 PM
Feb. 12, 2019	at CBJ	7:00 PM

2017-18 SEASON

Record: 49-26-7, 105 pts. **Home:** 28-11-2, 58 pts. **Away:** 21-15-5, 47 pts.

Playoffs: Won 4-1 (VGK) in Stanley Cup Final

LEADERS

Points: Alex Ovechkin, 87 **Goals:** Alex Ovechkin, 49 **Assists:** Evgeny Kuznetsov, 56

+/-: Matt Niskanen, 24

Def. Points: John Carlson, 68

GW GOAL

Goaltending: Braden Holtby, 34-16-4, 2.99 GAA

SV%

1.000

.913

SA

18

127

2017-18 RESULTS (1-3-0)

DATE

RESULT

Dec. 2, 2017 Feb. 6, 2018 Feb. 9, 2018 Feb. 26, 2018	\ ā	WSH at WS	SH 4, 0 3, at 0 SH 4, 0 J 5, W	CBJ 2 CBJ 2	<u>2</u>	1 1	8,506 6,419 8,506 7,386			Braden Holtby / Sergei Bobrovsky Braden Holtby / Sergei Bobrovsky Braden Holtby / Sergei Bobrovsky Sergei Bobrovsky / Braden Holtby				Nic Jay	klas Bea	Backs									
			,				,				,		,,				,								
GOALS BY PERIOD	151	Γ	2ND		3RD		OT	TO	TAL				SHOTS BY PERIOD		1ST	2N	D	3RD)	OT	TOT	AL			
Columbus	6	5	3		3		-		12				Columbus		44	4	9	53	3	-	1-	46			
Washington	6	5	4		2		-		12				Washington		31	3	4	26	5	-	1	91			
POWER PLAY	GO	ALS		A	TTEN	NPTS		F	СТ				PENALTY KILLING	ı	(ILLS		1	ATTE	MPTS		P	СТ			
Columbus	2	2			10)		2	20.0				Columbus		6			1	0		60	0.0			
Washington	2	1			10)		2	10.0				Washington		8			1	0		80	0.0			
SKATERS																									
COLUMBUS	GP	G	Α	Ρ	+/-	PIM	PP	SH	GW	EN	S	%	WASHINGTON	GP	G	Α	P	+/-	PIM	PP	SH	GW	EN	S	%
Seth Jones	4	1	4	5	3	0	1	0	0	0	22	4.5	John Carlson	4	2	3	5	0	0	1	0	0	0	8	25.0
Artemi Panarin	4	3	1	4	3	2	1	0	0	0	11	27.3	Evgeny Kuznetsov	4	2	2	4	0	2	0	0	1	0	9	22.2
Cam Atkinson	4	1	2	3	1	0	0	1	0	1	14	7.1	Alex Ovechkin	4	2	2	4	-4	0	2	0	0	0	20	10.0
Matt Calvert	4	1	2	3	-1	10	0	1	0	0	4	25.0	T.J. Oshie	4	0	4	4	0	0	0	0	0	0	3	0.0
Pierre-Luc Dubois	4	1	2	3	1	0	0	0	0	0	11	9.1	Nicklas Backstrom	4	1	2	3	-4	4	0	0	1	0	3	33.3
GOALTEND	INC	G																							

W/L GOALTENDERS

COLUMBUS

Sergei Bobrovsky 4 237

GP MIN

GA GAA

WASHINGTON GP MIN

Philipp Grubauer 1 39

Braden Holtby

GA GAA

11 3.32

4 199

0.00

COLUMBUS VS. WASHINGTON ALL-TIME

SEASON	W-L-T/O	HOME	AWAY	GF-GA	SF-SA	PP	PK	PIM
2000-01	1-0-0-0	1-0-0-0	0-0-0-0	3-1	19-33	1-of-9	6-of-7	34-36
2001-02	0-2-0-0	0-1-0-0	0-1-0-0	5-11	51-66	1-of-9	4-of-5	10-16
2002-03	0-0-1-1	0-0-0-1	0-0-1-0	5-6	57-69	3-of-14	5-of-7	27-39
2003-04	0-1-0-0	0-1-0-0	0-0-0-0	3-5	28-24	1-of-4	1-of-2	4-8
2005-06	0-1-0	0-0-0	0-1-0	2-3	37-19	0-of-9	6-of-8	18-18
2006-07	DID NOT PLAY	,						
2007-08	0-0-1	0-0-1	0-0-0	3-4	31-37	0-of-4	3-of-3	6-8
2008-09	2-0-0	1-0-0	1-0-0	6-0	54-71	2-of-10	11-of-11	20-20
2009-10	1-1-0	0-1-0	1-0-0	7-7	68-63	2-of-9	9-of-11	34-20
2010-11	0-0-1	0-0-0	0-0-1	3-4	23-33	0-of-2	1-of-1	7-9
2011-12	0-1-0	0-1-0	0-0-0	2-4	37-26	0-of-1	0-of-1	6-6
2012-13	DID NOT PLAY	•						
2013-14	2-1-1	2-0-0	0-1-1	14-11	130-132	2-of-17	16-of-18	68-56
2014-15	2-2-1	1-1-1	1-1-0	16-19	135-170	4-of-18	16-of-19	93-93
2015-16	1-3-0	1-1-0	0-2-0	9-16	116-129	3-of-12	10-of-15	37-31
2016-17	2-2-1	1-1-0	1-1-1	8-12	146-145	2-of-15	11-of-12	38-44
2017-18	1-3-0	1-1-0	0-2-0	12-12	146-91	2-of-10	6-of-10	33-27
TOTAL	12-17-1-6	8-8-0-3	4-9-1-3	98-115	1,078-1,108	23-of-143	105-of-130	435-431

OVERALL

Current Streak: 1-0-0 since 2/26/18 Last 10 Games: 3-6-1 **Last Win:** 2/26/18, 5-1 at CBJ **Last Regulation Loss:**

2/9/18, 2-4 at WSH **Most Lopsided Win:** 4, 2x (2/26/18 most recent, 5-1 at CBJ)

Most Lopsided Loss: 5, 1/5/17 (0-5 at WSH) **Last Tie:** 1/3/03, 2-2 at WSH **Last OT Game:** 3/23/17, 1-2 SOL at WSH

OT Record (W-L-T): 4-6-1

Most Goals Scored: 5, 5x (2/26/18 most recent, 5-1 W at CBJ) **Most Goals Allowed:** 6, 2x (1/19/16 most recent, 3-6 L at CBJ)

Most Goals, Both Teams: 9, 5x (1/19/16 most recent, 3-6 L at CBJ) **Longest Win Streak:** 3, 11/29/08 - 11/1/09 4, 2/5/08 - 11/1/09 (3-0-0-1)

Longest Pts. Streak: 4, 4/2/17 - 2/9/18 **Longest Pointless Streak:**

Longest Winless Streak: 7, 1/9/02 - 2/5/08 (0-4-1-2)

1-0-0 since 2/26/18 5-4-1 2/26/18, 5-1 2/6/18, 2-3

AT CBJ

4, 2x (2/26/18 most recent, 5-1) 3, 2x (1/19/16 most recent, 3-6)

None

11/15/16, 2-1 OTW

2-3-0

5, 4x (2/26/18 most recent, 5-1 W)

6, 1/19/16 (3-6)

9, 3x, (1/19/16 most recent, 3-6 L)

2, 1/17/14 - 1/30/14

4, 1/17/14 - 1/27/15 (3-0-0-1) 2, 2x, 4/2/17 - 2/6/18 most recent

4, 3/23/02 - 2/5/08 (0-2-0-2)

AT WSH

0-3-1 since 1/5/17

2-6-2 11/20/16, 3-2 2/9/18, 2-4 3, 1/9/09 (3-0) 5, 1/5/17 (0-5) 1/3/03, 2-2 3/23/17, 1-2 SOL

2-3-1 5, 11/1/09 (5-4 OTW)

6, 1/9/02 (3-6 L) 9, 2x (11/1/09 most recent, 5-4 OTW)

2, 1/9/09 - 11/1/09

3, 1/9/09 - 3/31/11 (2-0-0-1)

2, 2x, 12/2/17 - current, most recent 4, 2x, 1/5/17 - current, most recent (0-3-1-0)

ALL-TIME RESULTS

2000-0)1 (1-0-0-0)	2001-02	(0-2-0-0)	2002-	-03 (0-0-1-1)	2003-0	4 (0-1-0-0)	2005-06	(0-1-0)	2006-07	(0-0-0)
10/27	at CBJ 3, WSH 1	1/9	at WSH 6, CBJ 3	11/5	WSH 4, at CBJ 3 OT	11/29	WSH 5, at CBJ 3	10/5	at WSH 3, CBJ 2	DID NOT PLAY	
		3/23	WSH 5, at CBJ 2	1/3	CBJ 2, at WSH 2 OT						
2007-0	0-0-1)	2008-09	(2-0-0)	2009	-10 (1-1-0)	2010-11	(0-0-1)	2011-12	(0-1-0)	2012-13	(0-0-0)
2/5	WSH 4, at CBJ 3 OT	11/29	at CBJ 3, WSH 0	11/1	CBJ 5, at WSH 4 OT	3/31 a	nt WSH 4, CBJ 3 OT	12/31	WSH 4, at CBJ 2	DID NOT PLAY	
		1/9	CBJ 3, at WSH 0	4/3	WSH 3, at CBJ 2						
2013-1	4 (2-1-1)	2014-15	(2-2-1)	2015-	16 (1-3-0)	2016-17	(2-2-1)	2017-18	(1-3-0)		
10/19	at WSH 4, CBJ 1	11/11	at WSH 4, CBJ 2	10/30	at WSH 2, CBJ 1	11/15 a	nt CBJ 2, WSH 1 OT	12/2	at WSH 4, CBJ 3		
11/12	at WSH 4, CBJ 3 OT	12/11 CI	BJ 3, at WSH 2 OT	1/2	at CBJ 5, WSH 4 SO	11/20	CBJ 3, at WSH 2	2/6	WSH 3, at CBJ 2		
1/17	at CBJ 5, WSH 1	12/18 W	SH 5, at CBJ 4 OT	1/19	WSH 6, at CBJ 3	1/5	at WSH 5, CBJ 0	2/9	at WSH 4, CBJ 2		
1/30	at CBJ 5, WSH 2	1/27	at CBJ 4, WSH 3	3/28	at WSH 4, CBJ 1	3/23 a	nt WSH 2, CBJ 1 SO	2/26	at CBJ 5, WSH 1		
		3/3	WSH 5, at CBJ 3			4/2	WSH 3, at CBJ 2				

SHUTOUTS

11/29/08, Mason 26 saves (3-0 at CBJ); 1/9/09, Mason 45 saves (3-0 at WSH) CBJ 2

WSH 1/5/17, Holtby 29 saves (0-5 at WSH)

HAT TRICKS

CBJ 0 None

WSH 11/29/03, Bondra against Denis (2) and Brathwaite (1) (3-5 L at CBJ)

PENALTY SHOTS

CBJ 3/3/15, Hartnell unsuccessful against Holtby (3-5 L at CBJ) WSH 1/20/16, Ovechkin unsuccessful against Bobrovsky (3-6 L at CBJ)



WINNIPEG JETS

Bell MTS Place / 300 Portage Ave. / Winnipeg, MB R3C 5S4 winnipegjets.com / p: 204.987.7825 / @NHLJets



DIRECTORY

First Season: 1999-2000 (Relocated from Atlanta in 2011) **Home Ice:** Bell MTS Place

Capacity: 15,321 (opened in 2004)

Playoff Appearances: 3 (most recent 2017-18)

Stanley Cup Titles: None

Executive VP & General Manager: Kevin Cheveldayoff

Head Coach: Paul Maurice **Associate Coach:** Jamie Kompon

Assistant Coaches:

Charlie Huddy, Wade Flaherty, Todd Woodcroft

Public Relations Contact: Scott Brown

TV Play-By-Play: Dennis Beyak

TV Color Analyst: Ray Ferraro / Jamie McLennan

OTL

SA

30

SV%

.967

.923

WINNIPEG

Steve Mason

GP MIN

2 122

GA GAA

3.43

SO W

0

OTL

SA

76

SV%

.908

Radio Play-By-Play:

Dennis Beyak / Paul Edmonds
Radio Color Analyst: Brian Munz

2018-19 SCHEDULE

 DATE
 HOME/AWAY
 START (ET)

 Jan. 31, 2018
 at WPG
 8:00 PM

 Mar. 3, 2019
 at CBJ
 7:00 PM

2017-18 SEASON

Record: 52-20-10, 114 pts. **Home:** 32-7-2, 66 pts. **Away:** 20-13-8, 48 pts.

Playoffs: Lost 4-2 (VGK) in West Finals

LEADERS

Points: Blake Wheeler, 91
Goals: Patrik Laine, 44
Assists: Blake Wheeler, 68
+/-: Mark Scheifele, 19

Def. Points: Dustin Byfuglien, 45

CWC COAL

Goaltending: Connor Hellebuyck, 44-11-9, 2.36 GAA

2017-18 RESULTS (2-0-0)

GP MIN

63

60

GA GAA

1

0.96

2.00

0 1 0 0

DECLUT

Oct. 17, 2017 Oct. 27, 2017			, at W		2 I (OT)	1	5,321 4,224			Joonas Korpisalo / Steve Mason Sergei Bobrovsky / Steve Mason				Jack	(Jo	hnson nderso									
GOALS BY PERIOD	15	т	2ND		3RD)	ОТ	TO	TAL				SHOTS BY PERIOD		1ST	2ND)	3RD)	ОТ	TOTA	۱L			
Columbus		0	4		2		1		7				Columbus		21	29)	24		2	-	76			
Winnipeg		1	1		1		0		3				Winnipeg		20	18	3	16	,	2	!	56			
POWER PLAY	GO	ALS		A	TTEN	иртs		F	ст				PENALTY KILLING	K	ILLS			ATTE	ИРТS		PC	т			
Columbus		0			7				0.0				Columbus		7			7			100	.0			
Winnipeg		0			7				0.0				Winnipeg		7			7			100	.0			
SKATERS																									
COLUMBUS	GP	G	Α	P	+/-	PIM	PP	SH	GW	EN	S	%	WINNIPEG	GP	G	Α	P	+/-	PIM	PP	SH	GW	EN	S	%
Cam Atkinson	2	2	0	2	1	0	0	0	0	0	9	22.2	Kyle Connor	2	1	0	1	0	0	0	0	0	0	2	50.0
Josh Anderson	2	1	1	2	2	0	0	0	1	0	5	20.0	Brandon Tanev	2	1	0	1	2	0	0	0	0	0	7	14.3
Seth Jones	2	0	2	2	3	0	0	0	0	0	5	0.0	Joel Armia	1	1	0	1	1	0	0	1	0	0	3	33.3
Nick Foligno	2	1	0	1	2	0	0	0	0	0	7	14.3	Dustin Byfuglien	2	0	1	1	-2	0	0	0	0	0	7	0.0
Jack Johnson	2	1	0	1	0	0	0	0	1	0	2	50.0	Mark Scheifele	2	0	1	1	-2	0	0	0	0	0	4	0.0
GOALTEND	IN	G																							

W/I COALTENDEDS

COLUMBUS

Sergei Bobrovsky 1

Joonas Korpisalo 1

COLUMBUS VS. WINNIPEG ALL-TIME

SEASON	W-L-T/O	HOME	AWAY	GF-GA	SF-SA	PP	PK	PIM
2000-01	1-1-0-0	0-1-0-0	1-0-0-0	4-2	56-60	1-of-8	10-of-10	32-41
2001-02	1-0-0-0	1-0-0-0	0-0-0-0	5-4	31-31	3-of-4	3-of-3	11-13
2002-03	0-2-0-0	0-1-0-0	0-1-0-0	4-6	67-57	1-of-10	10-of-11	32-40
2003-04	1-1-0-0	1-0-0-0	0-1-0-0	5-4	50-41	0-of-12	11-of-13	52-50
2005-06	0-1-0	0-0-0	0-1-0	2-5	28-31	1-of-5	5-of-6	31-19
2006-07	DID NOT PLAY	•						
2007-08	1-0-0	1-0-0	0-0-0	2-0	28-21	1-of-4	2-of-2	9-13
2008-09	1-0-0	0-0-0	1-0-0	2-0	31-15	0-of-3	2-of-2	11-13
2009-10	2-0-0	1-0-0	1-0-0	6-4	42-64	1-of-6	8-of-10	22-14
2010-11	1-0-0	0-0-0	1-0-0	3-0	42-25	0-of-1	2-of-2	4-2
2011-12	1-0-0	1-0-0	0-0-0	2-1	27-36	0-of-4	5-of-5	15-13
2012-13	DID NOT PLAY	•						
2013-14	1-1-0	0-1-0	1-0-0	8-6	50-63	0-of-6	7-of-9	50-4
2014-15	0-2-0	0-1-0	0-1-0	2-8	63-61	1-of-9	5-of-7	21-40
2015-16	0-2-0	0-1-0	0-1-0	6-9	50-62	1-of-9	4-of-6	34-30
2016-17	1-1-0	0-1-0	1-0-0	9-8	74-66	2-of-4	3-of-7	18-12
2017-18	2-0-0	1-0-0	1-0-0	7-3	76-56	0-of-7	7-of-7	14-14
TOTAL	13-11-0-0	6-6-0-0	7-5-0-0	67-60	715-689	12-of-92	84-of-100	356-318

OVERALL

Current Streak: 2-0-0 since 10/17/17 Last 10 Games: 4-6-0 Last Win: 10/27/17, 2-1 OT at CBJ **Last Regulation Loss:** 4/6/17, 4-5 at CBJ

3, 4x (10/17/17 most recent, 5-2 at WPG) **Most Lopsided Win:**

Most Lopsided Loss: 4, 1/21/15 (0-4 at WPG)

Last Tie: None

Last OT Game: 10/27/17, 2-1 OTW at CBJ OT Record (W-L-T): 2-0-0

6, 1/11/14 (6-3 W at WPG) Most Goals Scored: **Most Goals Allowed:** 6, 12/10/15 (4-6 L at WPG)

Most Goals, Both Teams: 10, 12/10/15 (4-6 L) **Longest Win Streak:** 6, 12/26/07 - 11/12/11 6, 12/26/07 - 11/12/11 (6-0-0-0) Longest Pts. Streak:

4, 11/25/14 - 12/10/15 **Longest Pointless Streak:**

Longest Winless Streak: 4, 11/25/14 - 12/10/15 (0-4-0-0) AT CBJ

1-0-0 since 10/27/17 5-5-0 10/27/17, 2-1 OT 4/6/17, 4-5

2, 2x (12/26/07 most recent, 2-0)

2, 11/25/14 (2-4)

None

10/27/17, 2-1 OTW

2-0-0

5, 4/12/02 (5-4 OTW)

5, 4/6/17 (4-5 L) 9, 2x (4/6/17 most recent, 4-5 L)

4, 11/7/03 - 11/12/11

4, 11/7/03 - 11/12/11 (4-0-0-0)

4, 12/16/13 - 4/6/17

4, 12/16/13 - 4/6/17 (0-4-0-0)

AT WPG/ATL

2-0-0 since 12/29/16

6-4-0 10/17/17, 5-2 12/10/15, 4-6

3, 4x (10/17/17 most recent, 5-2)

4, 1/21/15 (0-4)

None None 0-0-0

6, 1/11/14 (6-3 W) 6, 12/10/15 (4-6 L) 10, 12/10/15 (4-6 L) 4, 11/22/08 - 1/11/14

4, 11/22/08 - 1/11/14 (4-0-0-0)

3, 3/17/03 - 12/9/05

3, 3/17/03 - 12/9/05 (0-3-0-0)

ALL-TIME RESULTS

2000-01 12/2 3/16	(1-1-0-0) ATL 2, at CBJ 1 CBJ 3, at ATL 0	2001-02 4/12 at CBJ 5	(1-0-0-0) 5, ATL 4 OT	2002-03 3/17 3/22	(0-2-0-0) at ATL 3, CBJ 2 ATL 3, at CBJ 2	2003-04 10/9 11/7	(1-1-0-0) at ATL 2, CBJ 1 at CBJ 4, ATL 2	2005-06 12/9	(0-1-0) at ATL 5, CBJ 2	2006-07 DID NOT PLAY	(0-0-0)
2007-08 12/26	(1-0-0) at CBJ 2, ATL 0	2008-09 11/22 CBJ	(1-0-0) 2, at ATL 0	2009-10 11/5 3/11	(2-0-0) CBJ 4, at ATL 3 at CBJ 2, ATL 1	2010-11 11/4	(1-0-0) CBJ 3, at ATL 0	2011-12 11/12	(1-0-0) at CBJ 2, WPG 1	2012-13 DID NOT PLAY	(0-0-0)
2013-14 12/16 1/11	(1-1-0) WPG 3, at CBJ 2 CBJ 6, at WPG 3		(0-2-0) 4, at CBJ 2 PG 4, CBJ 0	2015-16 10/31 12/10	(0-2-0) WPG 3, at CBJ 2 at WPG 6, CBJ 4	2016-17 12/29 4/6	(1-1-0) CBJ 5, at WPG 3 WPG 5, at CBJ 4	2017-18 10/17 10/27 at	(2-0-0) CBJ 5, at WPG 2 CBJ 2, WPG 1 OT		

SHUTOUTS

3/16/01, Tugnutt 34 saves (3-0 at ATL); 12/26/07, Leclaire 21 saves (2-0 at CBJ); 11/22/08, Mason 15 saves (2-0 at ATL); CBJ 4

11/4/10, Garon 25 saves (3-0 at ATL)

WPG 1/21/15, Hutchinson 29 saves (0-4 at WPG) 1

HAT TRICKS

3/16/01, Wright against Maracle (2) and 1 EN (3-0 W at ATL); 11/7/03, Vyborny against Dafoe (2) and 1 EN (4-2 W at CBJ) CBJ

WPG 12/9/05, Petrovicky against Leclaire (2) and 1 EN (2-5 L at ATL)

PENALTY SHOTS

1/11/14, Jenner goal against Pavelec (6-3 W at WPG) CBJ **WPG** 4/12/02, Hrkac goal against Denis (5-4 OTW at CBJ)

RECORD BOOK



TEAM TOTALS

Games Played:	1,360	Goals:	3,451	Overtime Wins:	141	Shootout Losses:	64
Wins:	580	Goals, Home:	1,715	Overtime Wins, Home:	76	Shootout Losses, Home:	30
Wins, Home:	337	Goals, Road:	1,623	Overtime Wins, Road:	65	Shootout Losses, Road:	34
Wins, Road:	243	Goals Against:	3,942	Overtime Losses:	64	Shutouts For:	87
Losses:	619	Goals Against, Home:	1,840	Overtime Losses, Home:	33	Shutouts Against:	114
Losses, Home:	262	Goals Against, Road:	2,102	Overtime Losses, Road:	31	-	
Losses, Road:	357	Penalty Minutes:	18,474	Shootout Games:	130		
Ties:	33	Power Play Goals:	858	Shootout Wins:	66		
Ties, Home:	18	Shorthanded Goals:	108	Shootout Wins, Home:	34		
Ties, Road:	15	Overtime Games:	302	Shootout Wins, Road:	32		

TEAM TOTALS BY SEASON

GOALS SC	ORED			SHOTS				SHUTOUT	S
Year	G	AVG.	Rank	Year	SF	AVG.	Rank	Year	SO
2000-01	190	2.32 avg.	26th	2000-01	2,082	25.4 avg.	27th	2000-01	4
2001-02	164	2.00 avg.	30th	2001-02	2,046	25.0 avg.	27th	2001-02	3
2002-03	213	2.60 avg.	16th	2002-03	2,143	26.1 avg.	27th	2002-03	5
2003-04	177	2.16 avg.	29th	2003-04	2,280	27.8 avg.	18th	2003-04	5
2005-06	215	2.62 avg.	28th	2005-06	2,250	27.4 avg.	29th	2005-06	1
2006-07	196	2.39 avg.	28th	2006-07	2,273	27.7 avg.	25th	2006-07	4
2007-08	190	2.32 avg.	29th	2007-08	2,378	29.0 avg.	14th	2007-08	11
2008-09	220	2.68 avg.	21st	2008-09	2,370	28.9 avg.	20th-T	2008-09	11
2009-10	214	2.61 avg.	20th-T	2009-10	2,338	28.5 avg.	26th	2009-10	6
2010-11	210	2.56 avg.	24th	2010-11	2,506	30.6 avg.	14th	2010-11	6
2011-12	198	2.42 avg.	26th	2011-12	2,454	29.9 avg.	14th	2011-12	2
2012-13	115	2.40 avg.	25th	2012-13	1,283	26.7 avg.	27th	2012-13	4
2013-14	226	2.76 avg.	12th	2013-14	2,431	29.6 avg.	19th	2013-14	8
2014-15	227	2.77 avg.	12th	2014-15	2,366	28.9 avg.	24th	2014-15	2
2015-16	213	2.60 avg.	18th-T	2015-16	2,387	29.1 avg.	21st-T	2015-16	1
2016-17	247	3.01 avg.	6th	2016-17	2,540	31.0 avg	9th	2016-17	8
2017-18	236	2.88 avg.	17th	2017-18	2,761	33.7 avg.	5th	2017-18	5

GOALS AGAINST	SHOTS AGAINST	SHUTOUTS AGAINST
---------------	---------------	------------------

Year	GA	AVG.	Kank	Year	SA	AVG.	Kank	Year	50
2000-01	233	2.84 avg.	19th	2000-01	2,475	30.2 avg.	26th	2000-01	7
2001-02	255	3.11 avg.	28th	2001-02	2,469	30.1 avg.	25th	2001-02	11
2002-03	263	3.21 avg.	29th	2002-03	2,641	32.2 avg.	28th	2002-03	9
2003-04	238	2.90 avg.	24th	2003-04	2,623	32.0 avg.	28th	2003-04	11
2005-06	276	3.37 avg.	26th	2005-06	2,762	33.7 avg.	28th	2005-06	5
2006-07	244	2.98 avg.	16th	2006-07	2,345	28.6 avg.	10th	2006-07	16
2007-08	210	2.56 avg.	8th	2007-08	2,247	27.4 avg.	6th-T	2007-08	6
2008-09	223	2.72 avg.	9th-T	2008-09	2,281	27.8 avg.	3rd	2008-09	6
2009-10	249	3.04 avg.	24th	2009-10	2,514	30.7 avg.	17th	2009-10	4
2010-11	250	3.05 avg.	26th	2010-11	2,447	29.8 avg.	11th	2010-11	6
2011-12	257	3.13 avg.	28th	2011-12	2,537	30.9 avg.	25th	2011-12	5
2012-13	115	2.40 avg.	9th-T	2012-13	1,436	26.7 avg.	19th	2012-13	5
2013-14	214	2.61 avg.	13th	2013-14	2,524	30.8 avg.	20th	2013-14	4
2014-15	248	3.02 avg.	25th	2014-15	2,742	33.4 avg.	28th	2014-15	6
2015-16	248	3.02 avg.	29th	2015-16	2,550	31.1 avg.	26th-T	2015-16	5
2016-17	193	2.35 avg.	2nd	2016-17	2,489	30.4 avg.	17th-T	2016-17	5
2017-18	226	2.76 avg.	9th-T	2017-18	2,567	31.3 avg.	11th-T	2017-18	3
	2000-01 2001-02 2002-03 2003-04 2005-06 2006-07 2007-08 2008-09 2009-10 2010-11 2011-12 2012-13 2013-14 2014-15 2015-16 2016-17	2000-01 233 2001-02 255 2002-03 263 2003-04 238 2005-06 276 2006-07 244 2007-08 210 2008-09 223 2009-10 249 2010-11 250 2011-12 257 2012-13 115 2013-14 214 2014-15 248 2015-16 248 2016-17 193	2000-01 233 2.84 avg. 2001-02 255 3.11 avg. 2002-03 263 3.21 avg. 2003-04 238 2.90 avg. 2005-06 276 3.37 avg. 2006-07 244 2.98 avg. 2007-08 210 2.56 avg. 2008-09 223 2.72 avg. 2009-10 249 3.04 avg. 2010-11 250 3.05 avg. 2011-12 257 3.13 avg. 2012-13 115 2.40 avg. 2013-14 214 2.61 avg. 2014-15 248 3.02 avg. 2015-16 248 3.02 avg. 2016-17 193 2.35 avg.	2000-01 233 2.84 avg. 19th 2001-02 255 3.11 avg. 28th 2002-03 263 3.21 avg. 29th 2003-04 238 2.90 avg. 24th 2005-06 276 3.37 avg. 26th 2006-07 244 2.98 avg. 16th 2007-08 210 2.56 avg. 8th 2008-09 223 2.72 avg. 9th-T 2009-10 249 3.04 avg. 24th 2010-11 250 3.05 avg. 26th 2011-12 257 3.13 avg. 28th 2012-13 115 2.40 avg. 9th-T 2013-14 214 2.61 avg. 13th 2014-15 248 3.02 avg. 25th 2015-16 248 3.02 avg. 29th 2016-17 193 2.35 avg. 2nd	2000-01 233 2.84 avg. 19th 2000-01 2001-02 255 3.11 avg. 28th 2001-02 2002-03 263 3.21 avg. 29th 2002-03 2003-04 238 2.90 avg. 24th 2003-04 2005-06 276 3.37 avg. 26th 2005-06 2006-07 244 2.98 avg. 16th 2006-07 2007-08 210 2.56 avg. 8th 2007-08 2008-09 223 2.72 avg. 9th-T 2008-09 2009-10 249 3.04 avg. 24th 2009-10 2010-11 250 3.05 avg. 26th 2010-11 2011-12 257 3.13 avg. 28th 2011-12 2012-13 115 2.40 avg. 9th-T 2012-13 2013-14 214 2.61 avg. 13th 2013-14 2014-15 248 3.02 avg. 25th 2014-15 2015-16 248 3.02 avg. 29t	2000-01 233 2.84 avg. 19th 2000-01 2,475 2001-02 255 3.11 avg. 28th 2001-02 2,469 2002-03 263 3.21 avg. 29th 2002-03 2,641 2003-04 238 2.90 avg. 24th 2003-04 2,623 2005-06 276 237 26th 2005-06 2,762 2006-07 244 2.98 avg. 16th 2006-07 2,345 2007-08 210 2.56 avg. 8th 2007-08 2,247 2008-09 223 2.72 avg. 9th-T 2008-09 2,281 2009-10 249 3.04 avg. 24th 2009-10 2,514 2010-11 250 3.05 avg. 26th 2010-11 2,447 2011-12 257 3.13 avg. 28th 2011-12 2,537 2012-13 115 2.40 avg. 9th-T 2012-13 1,436 2013-14 214 2.61 avg. 13th	2000-01 233 2.84 avg. 19th 2000-01 2,475 30.2 avg. 2001-02 255 3.11 avg. 28th 2001-02 2,469 30.1 avg. 2002-03 263 3.21 avg. 29th 2002-03 2,641 32.2 avg. 2003-04 238 2.90 avg. 24th 2003-04 2,623 32.0 avg. 2005-06 276 33.7 avg. 26th 2005-06 2,762 33.7 avg. 2006-07 244 2.98 avg. 16th 2006-07 2,345 28.6 avg. 2007-08 210 2.56 avg. 8th 2007-08 2,247 27.4 avg. 2008-09 223 2.72 avg. 9th-T 2008-09 2,281 27.8 avg. 2009-10 249 3.04 avg. 24th 2009-10 2,514 30.7 avg. 2010-11 250 3.05 avg. 26th 2010-11 2,447 29.8 avg. 2011-12 257 3.13 avg. 28th 2011-12 2,537	2000-01 233 2.84 avg. 19th 2000-01 2,475 30.2 avg. 26th 2001-02 255 3.11 avg. 28th 2001-02 2,469 30.1 avg. 25th 2002-03 263 3.21 avg. 29th 2002-03 2,641 32.2 avg. 28th 2003-04 238 2.90 avg. 24th 2003-04 2,623 32.0 avg. 28th 2005-06 276 3.37 avg. 26th 2005-06 2,762 33.7 avg. 28th 2006-07 244 2.98 avg. 16th 2006-07 2,345 28.6 avg. 10th 2007-08 210 2.56 avg. 8th 2007-08 2,247 27.4 avg. 6th-T 2008-09 223 2.72 avg. 9th-T 2008-09 2,281 27.8 avg. 3rd 2009-10 249 3.04 avg. 24th 2009-10 2,514 30.7 avg. 17th 2010-11 250 3.05 avg. 26th 2010-11 2,44	2000-01 233 2.84 avg. 19th 2000-01 2,475 30.2 avg. 26th 2000-01 2001-02 255 3.11 avg. 28th 2001-02 2,469 30.1 avg. 25th 2001-02 2002-03 263 3.21 avg. 29th 2002-03 2,641 32.2 avg. 28th 2002-03 2003-04 238 2.90 avg. 24th 2003-04 2,623 32.0 avg. 28th 2003-04 2005-06 276 33.7 avg. 26th 2005-06 2,762 33.7 avg. 28th 2005-06 2006-07 244 2.98 avg. 16th 2006-07 2,345 28.6 avg. 10th 2006-07 2007-08 210 2.56 avg. 8th 2007-08 2,247 27.4 avg. 6th-T 2007-08 2008-09 223 2.72 avg. 9th-T 2008-09 2,281 27.8 avg. 3rd 2008-09 2009-10 249 3.04 avg. 24th 2009-10 2,514

FACE-OFF PERCENTAGE PENALTY MINUTES

FACE-OFF F	ENCEIV	IAGE	PENALITIM	INDIES		
Year	PCT.	Rank	Year	PIM	AVG.	Rank
2000-01	51.2	9th	2000-01	1,234	15.0 avg.	15th
2001-02	50.1	15th-T	2001-02	1,198	14.6 avg.	20th
2002-03	48.6	23rd	2002-03	1,505	18.4 avg.	2nd
2003-04	47.8	25th	2003-04	1,209	14.7 avg.	17th-T
2005-06	49.4	20th	2005-06	1,396	17.0 avg.	12th
2006-07	50.2	14th	2006-07	1,357	16.5 avg.	28th
2007-08	52.3	4th	2007-08	1,301	16.2 avg.	25th
2008-09	51.2	11th-T	2008-09	1,207	15.0 avg.	21st
2009-10	51.0	9th	2009-10	1,070	13.2 avg.	18th
2010-11	51.2	8th-T	2010-11	1,127	13.6 avg	22nd-T
2011-12	50.9	9th	2011-12	1,053	12.6 avg.	23rd-T
2012-13	52.0	4th-T	2012-13	605	12.6 avg.	23rd
2013-14	51.6	8th-T	2013-14	910	11.1 avg.	10th
2014-15	49.3	17th	2014-15	978	11.9 avg.	28th
2015-16	49.0	24th	2015-16	995	12.1 avg.	28th
2016-17	48.6	20th	2016-17	714	8.7 avg.	9th
2017-18	48.4	26th	2017-18	565	6.9 avg.	3rd

RECORD BOOM

DECO	DD	DV CEAC	ON											
KECO	Kυ	BY SEAS	ON							OVERALL				
Year 2000-01 2001-02 2002-03 2003-04 2005-06	GP 41 41 41 41 41	W L T 19 15 4 14 18 5 20 14 5 17 18 4 23 18	OTL PTS 3 45 4 37 2 47 2 40 0 46	GP 41 41 41 41 41	W L 9 24 8 29 9 28 8 27 12 25	T OTL 5 3 3 1 3 1 4 2 4	PTS 26 20 22 22 28	82 82 82 82 82	28 22 29 25	OVERALL L T OTI 39 9 6 47 8 5 42 8 3 45 8 4 43 4	PTS 71 57 69 62 74	5th Ce 5th Ce 4th Ce	Central/13th W ntral/15th Wo ntral/15th Wo ntral/14th Wo ntral/13th Wo	estern estern estern
2006-07 2007-08 2008-09 2009-10	41 41 41 41	18 19 20 14 25 13 20 12	7 47 3 53 9 49	41 41 41 41	15 23 14 22 16 18 12 23	3 5 7 ,,, 6	33 33 39 30	82 82 82 82	34 41 32	42 7 36 12 31 10 35 15 35 13	73 80 92 79	4th Ce 4th Ce 5th Ce	ntral/11th We ntral/13th We ntral/7th We ntral/14th We	estern stern estern
2010-11 2011-12 2012-13 2013-14 2014-15	41 41 24 41 41	17 19 17 21 14 5 22 15 19 20	3 37 5 33 4 48	41 41 24 41 41	17 16 12 25 10 12 21 17 23 15	8 4 2 3 3	42 28 22 45 49	82 82 48 82 82	29 24 43	35 13 46 7 17 7 32 7 35 5	81 65 55 93 89	5th Ce 4th Ce 4th Me	ntral/13th Wo ntral/15th Wo ntral/9th We etropolitan/7 etropolitan/1	estern stern 'th Eastern
2015-16 2016-17 2017-18	41 41 41	18 17 28 12 26 12	6 42 1 57 3 55	41 41 41	16 23 22 12 19 18	2 7 4	34 51 42	82 82 82	50	40 8 24 8 30 7	76 108 97	3rd Me	etropolitan/1 etropolitan/3 etropolitan/7	rd Eastern
ATTE	NDA	NCE												
Year	GP	Total	Average	Capacity	% CAP.	Sellou	ts	Year	GP	Total	Average	Capacity		Sellouts
2000-01 2001-02	41 41	715,513 743,576	17,452 18,136	18,136 18,136	96.2 pct. 100 pct.	26 41		2010-11 2011-12	40 41	546,350 601,071	13,659 14,660	18,144 18,144	75.3 pct. 80.8 pct.	
2002-03	41	727,522	17,744	18,136	97.8 pct.	23		2012-13	24	349,558	14,564	18,144	80.3 pct.	. 3
2003-04 2005-06	41 41	712,415 688,655	17,376 16,796	18,136 18,136	95.8 pct. 92.6 pct.	16 9		2013-14 2014-15	41 41	602,619 635,973	14,698 15,512	18,144 18,144	81.0 pct. 85.5 pct.	
2006-07	41	672,443	16,401	18,136	90.4 pct.	5		2015-16	41	601,293	14,666	18,144	80.8 pct.	4
2007-08 2008-09	41 41	592,824 637,334	14,459 15,545	18,144 18,144	79.7 pct. 85.7 pct.	2 7		2016-17 2017-18	41 41	650,157 683,004	15,857 16,659	18,144 18,144	87.4 pct. 91.8 pct.	
2009-10	41	632,086	15,417	18,144	85.0 pct.	7		TOTALS	679	10,806,998	15,916	18,144	87.7 pct.	
		TEAMS												
POWER P Year	LAY	G	HOM ATT F	IE PCT Rank			G	RO. ATT I	AD PCT	Rank		G	OVERALI ATT PCT	
2000-01		37	219 1	6.9 20th	`		19		11.7	26th		56	381 14.7	22nd
2001-02 2002-03		29 41		5.4 20th 9.0 7th			21 30		12.5 15.5	26th 15th		50 71	356 14.0 410 17.3	25th 12th
2003-04		38		6.7 17th			20	174	11.5	27th			401 14.5	
2005-06 2006-07		34 41		4.4 30th 8.3 16th			30 24		14.0 11.2	27th 29th			451 14.2 438 14.8	
2007-08		29	176 1	6.5 19th			24	180	13.3	27th-T		53	356 14.9	26th
2008-09		23 27		2.2 30th6.5 25th			18 29		13.4	30th		41 56	322 12.7 308 18.2	30th
2009-10 2010-11		21		6.5 25th 2.6 30th			29		20.1 15.6	7th 18th			300 16.2	14th 29th
2011-12		28		7.2 16th-	Γ		21		13.6	23rd		49	317 15.5	
2012-13 2013-14		14 32		6.3 23rd 2.5 4th			8 22		11.6 15.9	27th 20th			155 14.2 280 19.3	
2014-15		27	123 2	2.0 9th			26	121	21.5	6th		53	244 21.7	5th
2015-16 2016-17		21 22		6.0 28th 9.8 13th			22 20		18.8 20.0	15th 11th		43 42	248 17.3211 19.9	21st 12th
2017-18		25		21.0 17th-	Γ		14		13.0	30th			227 17.2	
PENALTY	KILL		HOM					RO					OVERALI	
Year 2000-01		GA 30		PCT Rank 3.2 21st	(GA 40		PCT 78.3	Rank 27th			ATT PCT 363 80.7	
2000-01		26		31.8 27th			26		76.3 84.0	16th			305 60.7 306 83.0	
2002-03		26		6.5 4th			34		84.3	9th			409 85.3	
2003-04 2005-06		18 41		8.2 4th 3.2 17th			32 54		82.7 80.6	17th 18th-T			337 85.2 523 81.8	
2006-07		37	207 8	32.1 20th			48	246 8	80.5	18th		85	453 81.2	21st
2007-08 2008-09		31 27		31.8 22nd 4.5 8th			32 35		84.6 79.6	5th 21st		63 62	378 83.3 346 82.1	9th 13th
2009-10		25	153 8	3.7 11th-	Γ		36	181	80.1	20th		61	334 81.7	17th
2010-11 2011-12		25 25		3.8 12th 0.5 26th			37 39		76.9 73.3	26th 30th		62 64	314 81.7 274 76.6	
2011-12		8		88.1 6th			39 17		73.3 77.9	21st			144 82.6	
2013-14		21		5.3 4th			29		78.8	25th-T			280 82.1	14th-T
2014-15 2015-16		30 22		'8.9 27th 32.5 16th			30 31		81.4 79.7	12th 19th			303 80.2 279 81.0	
2016-17		17	102 8	3.3 10th			22	121	81.8	13th		39	223 82.5	9th-T
2017-18		19		31.9 14th 19 COLUM	RIJS RI I	IF IACKE	32 TS N		70.6 JIDF	30th / BLUEJACI	KETS COM	51 1	214 76.2	26th-T
			2010	. J COLUIVI	DOJ DEC		!\	LDIA G	JIDE	, DECEDACI	I J.CUIV			

SPECIAL TEAMS BY SEASON continued

SHORTHANDED		НС	ME			R	OAD			OVI	RALL	
Year	GF	Rank	GA	Rank	GF	Rank	GA	Rank	GF	Rank	GA	Rank
2000-01	1	28th-T	5	20th-T	2	25th-T	3	5th-T	3	28th-T	8	14th-T
2001-02	2	22nd-T	3	9th-T	1	22nd-T	5	19th-T	3	26th-T	8	17th-T
2002-03	4	9th-T	3	7th-T	8	1st-T	6	26th	12	2nd-T	9	20th-T
2003-04	2	20th-T	7	27th-T	3	22nd-T	7	27th-T	5	24th-T	14	27th-T
2005-06	6	10th-T	6	19th-T	4	16th-T	2	2nd	10	14th-T	8	8th-T
2006-07	2	22nd-T	3	7th-T	4	15th-T	7	23rd-T	6	21st-T	10	17th-T
2007-08	2	23rd-T	4	13th-T	6	5th-T	1	1st	8	12th-T	5	4th-T
2008-09	4	12th-T	6	26th-T	4	12th-T	6	24th-T	8	11th-T	12	27th
2009-10	3	18th-T	3	16th-T	3	10th-T	6	23rd-T	6	16th-T	9	26th-T
2010-11	1	26th-T	8	28th-T	5	8th-T	3	11th-T	6	15th-T	11	26th-T
2011-12	3	14th-T	5	23rd-T	4	6th-T	3	14th-T	7	9th-T	8	21st-T
2012-13	1	13th-T	1	5th-T	2	7th-T	1	6th-T	3	8th-T	2	7th-T
2013-14	5	6th-T	3	13th-T	4	6th-T	5	20th-T	9	6th-T	8	20th-T
2014-15	1	22nd-T	4	20th-T	4	7th-T	1	1st-T	5	17th	5	11th-T
2015-16	3	12th-T	5	26th-T	0	28th-T	3	13th-T	3	24th-T	8	22nd-T
2016-17	2	15th-T	1	2nd-T	8	1st-T	1	1st-T	10	2nd-T	2	1st-T
2017-18	2	23rd-T	1	1st-T	2	20th-T	6	26th-T	4	25th-T	7	18th-T

SITUATIONAL SCORING BY SEASON

Year	5-ON-5	5-ON-4	5-ON-3	4-ON-4	4-ON-3	3-ON-3	3-ON-4	3-ON-5	4-ON-5	Empty Net	Pen. Shot
2000-01	116-139	47-8	7-0	6-9	1-0	0-0	1-0	0-2	1-68	9-7	2-0
2001-02	100-173	43-7	4-0	7-13	3-0	0-0	0-1	0-3	3-48	4-9	0-1
2002-03	117-182	63-8	4-0	5-9	4-0	0-0	0-1	0-5	11-54	9-4	0-0
2003-04	103-158	48-11	8-0	8-8	2-0	0-0	0-0	0-3	3-47	4-10	1-1
2005-06	131-160	53-8	8-0	7-6	3-0	0-0	1-1	0-10	8-83	3-8	1-0
2006-07	113-133	52-7	11-0	10-13	2-0	0-0	0-3	0-12	6-70	2-5	0-1
2007-08	113-126	45-1	6-0	10-10	1-0	0-0	0-2	1-7	5-53	9-9	0-2
2008-09	155-134	39-9	1-0	9-8	1-0	0-1	0-1	0-6	7-55	7-9	1-0
2009-10	137-168	48-8	5-0	5-9	1-0	0-0	0-1	1-4	5-55	11-3	1-1
2010-11	143-163	37-10	4-0	10-9	1-0	0-0	0-1	0-4	6-56	9-7	0-0
2011-12	132-166	42-6	6-0	2-9	0-0	0-0	0-0	0-1	6-63	9-12	1-0
2012-13	84-81	19-1	1-0	4-4	2-0	0-0	0-1	0-3	3-19	2-6	0-0
2013-14	149-141	46-7	5-0	4-8	3-0	0-0	1-1	0-2	8-47	8-8	1-0
2014-15	149-170	50-4	1-0	7-3	2-0	0-0	0-1	0-6	5-52	11-12	2-0
2015-16	150-161	38-9	4-0	1-2	1-0	1-4	0-1	0-4	2-44	11-18	1-0
2016-17	168-133	39-2	0-0	7-2	1-0	9-4	0-2	0-2	8-33	9-9	2-0
2017-18	169-149	36-7	1-0	2-5	1-0	8-3	0-1	0-1	3-48	10-10	0-0
TOTAL	2,458-2,670	745-113	76-0	104-127	29-0	18-12	3-18	2-75	90-895	127-146	13-6

20-PLUS GOAL SEASONS

2009-10

Kristian Huselius

Player	Season	Date/Opponent	TGm	PGM	Tot	Player	Season	Date/Opponent	TGm	PGM	Tot
Geoff Sanderson	2000-01	Jan. 21 vs. Tampa Bay	48	48	30	Rick Nash	2010-11	Jan. 8 at Los Angeles	42	41	32
Steve Heinze*	2000-01	Feb. 28 vs. Phoenix	64	61	22*	R.J. Umberger	2010-11	Feb. 25 vs. Phoenix	60	60	25
Ray Whitney	2001-02	Mar. 21 vs. Detroit	70	57	21	Rick Nash	2011-12	Feb. 21 vs. San Jose	60	60	30
Mike Sillinger	2001-02	Apr. 6 at Montreal	78	76	20	R.J. Umberger	2011-12	Apr. 7 at NY Islanders	82	77	20
Geoff Sanderson	2002-03	Dec. 31 vs. Pittsburgh	37	37	34	Ryan Johansen	2013-14	Jan. 30 vs. Washington	54	54	33
Ray Whitney	2002-03	Mar. 6 vs. Vancouver	66	65	24	Artem Anisimov	2013-14	Mar. 29 at Carolina	74	73	22
Andrew Cassels	2002-03	Apr. 4 vs. Detroit	81	78	20	Cam Atkinson	2013-14	Apr. 1 vs. Colorado	75	72	21
David Vyborny	2002-03	Apr. 6 at Minnesota	79	82	20	Ryan Johansen	2014-15	Feb. 6 vs. St. Louis	50	50	26
Rick Nash	2003-04	Dec. 19 vs. Calgary	31	31	41	Nick Foligno	2014-15	Feb. 6 vs. St. Louis	50	49	31
David Vyborny	2003-04	Mar. 14 at Minnesota	72	72	22	Scott Hartnell	2014-15	Mar. 13 vs. Edmonton	68	63	28
Nikolai Zherdev	2005-06	Mar. 4 at Los Angeles	60	59	27	Cam Atkinson	2014-15	Mar. 28 at St. Louis	75	71	22
Rick Nash	2005-06	Mar. 15 at Chicago	66	38	31	Brandon Saad	2015-16	Feb. 11 vs. Anaheim	56	55	31
David Vyborny	2005-06	Apr. 15 vs. Chicago	80	78	22	Boone Jenner	2015-16	Feb. 22 at Boston	60	60	30
Rick Nash	2006-07	Mar. 3 at Phoenix	66	59	27	Scott Hartnell	2015-16	Feb. 27 vs. Florida	63	61	23
Fredrik Modin	2006-07	Mar. 25 at St. Louis	75	72	22	Cam Atkinson	2015-16	Feb. 29 at NY Rangers	64	63	27
Rick Nash	2007-08	Dec. 31 vs. Edmonton	39	37	38	Cam Atkinson	2016-17	Jan. 10 at Carolina	40	40	35
Nikolai Zherdev	2007-08	Jan. 19 at Dallas	48	48	26	Nick Foligno	2016-17	Feb. 15 vs. Toronto	56	54	26
Rick Nash	2008-09	Jan. 27 vs. Detroit	48	44	40	Brandon Saad	2016-17	Mar. 4 at Ottawa	63	63	24
R.J. Umberger	2008-09	Feb. 19 at Toronto	59	59	26	Artemi Panarin	2017-18	Mar. 4 at San Jose	66	66	27
Kristian Huselius	2008-09	Mar. 13 at Chicago	66	65	21	Cam Atkinson	2017-18	Mar. 27 at Edmonton	77	61	24
Rick Nash	2009-10	Jan. 16 vs. Chicago	50	50	33	Pierre-Luc Dubois	2017-18	Apr. 3 vs. Detroit	80	80	20
Antoine Vermette	2009-10	Mar. 2 vs. Vancouver	64	64	27						
R.J. Umberger	2009-10	Mar. 11 vs. Atlanta	68	68	23						

*Had 22 goals in 65 games with Columbus before being traded to Buffalo. Finished the season with 27 goals in 79 games.
TGM - Team Game Played... PGM - Player Game Played... TOT - Season Total

Mar. 19 vs. Minnesota

63 23

HAT TRICKS

HAT TRICKS FOR - 34

Goals	Player	Date	Opponent	Goaltender	Result
3	Geoff Sanderson	Feb. 10, 2001	Nashville	Mike Dunham	W, 3-2
3	Deron Quint	Mar. 9, 2001	at Florida	Trevor Kidd	W, 7-6
3	Tyler Wright *	Mar. 16, 2001	at Atlanta	Norm Maracle (2, EN)	W, 3-0
3	Espen Knutsen	Jan. 24, 2002	San Jose	Evgeni Nabokov (2), Miikka Kiprusoff	W, 6-2
3	Tyler Wright	Oct. 27, 2002	Los Angeles	Jamie Storr	W, 5-1
3	Ray Whitney	Feb. 27, 2003	Los Angeles	Jamie Storr (2, EN)	W, 3-1
3	Tyler Wright	Mar. 20, 2003	Toronto	Trevor Kidd	W, 4-3 OT
4	Geoff Sanderson *	Mar. 29, 2003	at Calgary	Roman Turek (3, EN)	W, 6-4
3	David Vyborny	Nov. 7, 2003	Atlanta	Byron Dafoe (2, EN)	W, 4-2
3	Bryan Berard	Jan. 8, 2006	at Phoenix	Curtis Joseph	W, 5-2
3	Rick Nash	Apr. 7, 2006	at Detroit	Manny Legace	L, 6-5 SO
3	Rick Nash	Dec. 31, 2007	Edmonton	Dwayne Roloson (2, EN)	W, 4-2
3	Nikita Filatov	Jan. 10, 2009	Minnesota	Josh Harding	W, 4-2
3	Rick Nash	Jan. 27, 2009	Detroit	Chris Osgood	W, 3-2 OT
3	Rick Nash	Mar. 7, 2009	at Detroit	Chris Osgood	W, 8-2
3	R.J. Umberger	Nov. 30, 2009	St. Louis	Chris Mason (2, EN)	W, 5-2
3	Rick Nash *	Nov. 20, 2010	at San Jose	Antero Nittymaki	W, 3-0
3	Kristian Huselius	Dec. 16, 2010	at Edmonton	Nikolai Khabibulin	L, 3-6
3	Matt Calvert *	Feb. 25, 2011	Phoenix	Ilya Bryzgalov	W, 5-3
3	Jeff Carter	Dec. 22, 2011	at Nashville	Pekka Rinne	L, 5-6
3	Jeff Carter	Feb. 21, 2012	San Jose	Antti Niemi (2), Thomas Greiss	W, 6-3
3	R.J. Umberger	Mar. 23, 2012	Carolina	Cam Ward	W, 5-1
3	Cam Atkinson	Apr. 5, 2012	at Colorado	Semyon Varlamov	W, 5-2
3	Scott Hartnell	Mar. 24, 2015	Anaheim	John Gibson (2, EN)	W, 5-3
3	Cam Atkinson	Mar. 27, 2015	at Chicago	Corey Crawford (2, EN)	W, 5-2
3	Nick Foligno	Apr. 4, 2015	Pittsburgh	Marc-Andre Fleury (2, EN)	W, 5-3
3	Cam Atkinson	Jan. 25, 2016	Montreal	Mike Condon	W, 5-2
3	Nick Foligno	Feb. 25, 2016	New Jersey	Cory Schneider (2), Keith Kinkaid	W, 6-1
3	Brandon Saad *	Apr. 2, 2016	at Carolina	Eddie Lack	W, 5-1
3	Scott Hartnell	Dec. 22, 2016	Pittsburgh	Matt Murray (2), Marc-Andre Fleury	W, 7-1
3	Cam Atkinson	Mar. 15, 2018	at Philadelphia	Petr Mrazek (2, EN)	W, 5-3
3	Artemi Panarin	Mar. 20, 2018	at NY Rangers	Henrik Lundqvist (2, EN)	W, 5-3
3	Thomas Vanek	Mar. 27, 2018	at Edmonton	Cam Talbot (2), Laurent Brossoit	W, 7-3
3	Pierre-Luc Dubois	Mar. 29, 2018	at Calgary	Jon Gillies	W, 5-1

HAT TRICKS	AGAINST - 36				
Goals	Player	Date	Opponent	Goaltender	Result
3	Bill Guerin	Feb. 4, 2002	Boston	Marc Denis	L, 0-8
3	Marian Gaborik	Mar. 10, 2002	at Minnesota	Ron Tugnutt	L, 0-5
3	Marian Hossa	Nov. 23, 2002	at Ottawa	J.F. Labbe	L, 2-5
3	Pavel Bure	Dec. 3, 2002	at NY Rangers	Marc Denis	L, 3-5
3	Joe Sakic *	Mar. 13, 2003	Colorado	Marc Denis	L, 1-5
3	Peter Bondra	Nov. 29, 2003	Washington	Marc Denis (2), Fred Brathwaite	L, 3-5
3	Bill Guerin	Mar. 3, 2004	at Dallas	Marc Denis	L, 2-4
3	Jason Williams	Oct. 22, 2005	Detroit	Marc Denis	L, 0-6
3	Alexander Frolov *	Nov. 13, 2005	Los Angeles	Martin Prusek (2), Marc Denis	L, 2-8
3	Craig Conroy	Nov. 13, 2005	Los Angeles	Martin Prusek, Marc Denis (2)	L, 2-8
3	Ronald Petrovicky	Dec. 9, 2005	at Atlanta	Pascal Leclaire (2, EN)	L, 2-5
3	Jonathan Cheechoo	Jan. 5, 2006	at San Jose	Marc Denis	L, 3-6
3	Dan Cleary	Dec. 28, 2006	Detroit	Fredrik Norrena	L, 4-7
3	Ryane Clowe	Jan. 6, 2007	at San Jose	Fredrik Norrena	L, 2-5
3	Joe Sakic	Oct. 13, 2007	at Colorado	Pascal Leclaire	L, 1-5
3	Henrik Zetterberg *	Mar. 19, 2008	at Detroit	Fredrik Norrena	L, 1-3
3	Loui Eriksson	Dec. 18, 2008	at Dallas	Pascal Leclaire	L, 5-6 SO
3	Dany Heatley	Oct. 8, 2009	at San Jose	Steve Mason (2), Mathieu Garon	L, 3-6
3	Steve Sullivan	Dec. 14, 2009	Nashville	Steve Mason	L, 3-5
3	Alexandre Burrows	Jan. 5, 2010	at Vancouver	Steve Mason (2), Mathieu Garon	L, 3-7
3	Rene Bourque	Oct. 22, 2010	Calgary	Steve Mason	L, 2-6
3	Ryan Kesler	Dec. 15, 2010	at Vancouver	Mathieu Garon	L, 2-3
3	Anze Kopitar	Mar. 11, 2011	Los Angeles	Steve Mason	L, 2-4
3	Ryan Jones	Dec. 2, 2011	at Edmonton	Curtis Sanford	L, 3-6
3	Corey Perry	Jan. 8, 2012	at Anaheim	Curtis Sanford	L, 4-7
3	Viktor Stalberg	Jan. 10, 2012	at Chicago	Curtis Sanford	L, 2-5
3	Corey Perry	Feb. 12, 2012	Anaheim	Steve Mason	L, 3-5
3	Steve Sullivan	Jan. 23, 2013	at Phoenix	Steve Mason	L, 1-5
3	James Neal	Dec. 29, 2013	Pittsburgh	Curtis McElhinney	L, 3-5
3	Tyler Seguin	Oct. 14, 2014	Dallas	Sergei Bobrovsky (2, EN)	L, 2-4
3	Zach Parise	Jan. 5, 2016	Minnesota	Anton Forsberg (2, EN)	L, 2-4
3	Brock Nelson	Jan. 12, 2016	at NY Islanders	Anton Forsberg (2, EN)	L, 2-5
3	Michael Grabner	Jan. 7, 2017	NY Rangers	Curtis McElhinney	L, 4-5
3	Josh Bailey	Dec. 14, 2017	NY Islanders	Sergei Bobrovsky	W, 6-4
3	Nazem Kadri	Feb. 14, 2018	at Toronto	Joonas Korpisalo	L, 3-6
3	Filip Forsberg	Apr. 7, 2018	at Nashville	Joonas Korpisalo (2, EN)	L, 2-4

EXTRA ATTACKER GOALS

GOALS FOR - 69

Date	Onnonent	Goal Scorer	Time	Daviod	Docult
Date	Opponent		Time	Period	Result
Oct. 22, 2000	Detroit	Steve Heinze	19:00	3rd	L, 1-2 OT
Jan. 6, 2001	at Vancouver	Chris Nielsen	19:17	3rd	L, 3-4
Feb. 12, 2001	NY Rangers	Steve Heinze	17:43	3rd	L, 3-4
Feb. 16, 2001	at Detroit	Steve Heinze	18:25	3rd	L, 2-4
Oct. 14, 2001	at Chicago	Grant Marshall	16:18	1st	T, 2-2
Nov. 13, 2001	St. Louis	David Vyborny	18:45	3rd	W, 3-2 OT
Jan. 14, 2002	at NY Rangers	Tyler Wright	18:51	3rd	T, 2-2
Dec. 14, 2002	at Detroit	Jody Shelley	1:40	3rd	L, 4-6
Dec. 4, 2003	Nashville	Rick Nash	19:39	3rd	L, 2-4
Jan. 8, 2004	at San Jose	Mark Hartigan	14:11	2nd	W, 3-2 OT
Feb. 21, 2004	at Los Angeles	Rick Nash	18:32	3rd	L, 3-4
Oct. 9, 2005	at Chicago	Jason Chimera	4:31	1st	W, 3-2
Oct. 28, 2005	Minnesota	Adam Foote	19:18	3rd	W, 2-1 SO
Nov. 26, 2005	at St. Louis	Luke Richardson	13:52	2nd	W, 4-3
Dec. 9, 2005	at Atlanta	Nikolai Zherdev	5:16	3rd	L, 2-5
Dec. 26, 2005	Chicago	Nikolai Zherdev	19:36	3rd	W, 4-3 OT
Mar. 4, 2006	at Los Angeles	Nikolai Zherdev	4:35	3rd	L, 2-3
Apr. 7, 2006	at Detroit	Rick Nash	19:27	3rd	L, 5-6 SO
Apr. 11, 2006	at Dallas	Sergei Fedorov	18:26	3rd	L, 2-3
Apr. 18, 2006	Dallas	Mark Hartigan	19:03	3rd	W, 5-4 OT
Oct. 21, 2006	at Pittsburgh	Nikolai Zherdev	15:25	3rd	L, 3-5
Nov. 25, 2006	Minnesota	Sergei Fedorov	14:46	3rd	W, 5-3
Dec. 26, 2006	Boston	Sergei Fedorov	19:37	3rd	W, 5-4 OT
Feb. 20, 2007	at St. Louis	Rick Nash	19:46	3rd	L, 4-5 SO
Feb. 27, 2007	at Colorado	Rick Nash	19:31	3rd	L, 4-3 30 L, 2-3
Mar. 7, 2007	Los Angeles	Geoff Platt	16:34	1st	L, 2-3 W, 3-2
•	•	Jason Chimera	11:56	2nd	
Mar. 30, 2007	at Chicago				L, 1-3
Nov. 4, 2007	St. Louis	Manny Malhotra	15:41	1st	W, 3-0
Mar. 7, 2008	Edmonton	Dan Fritsche	19:59	3rd	L, 1-2 OT
Dec. 7, 2008	at Anaheim	Fredrik Modin	19:14	3rd	L, 3-5
Dec. 18, 2008	at Dallas	Rick Nash	1:34	1st	L, 5-6 OT
Oct. 8, 2009	at San Jose	Raffi Torres	3:35	3rd	L, 3-6
Nov. 1, 2009	at Washington	Raffi Torres	19:37	3rd	W, 5-4 OT
Mar. 9, 2010	at Anaheim	Derek Dorsett	8:55	1st	W, 5-2
Apr. 1, 2010	at Detroit	R.J. Umberger	18:47	3rd	L. 2-3
Nov. 28, 2010	at Detroit	R.J. Umberger	18:29	3rd	L, 2-4
Dec. 6, 2010	Dallas	Rick Nash	19:13	3rd	W, 3-2
Jan. 15, 2011	at Detroit	Rick Nash	18:56	3rd	L, 5-6
Jan. 19, 2011	at Florida	Antoine Vermette	19:07	3rd	W, 3-2
Feb. 8, 2011	at Pittsburgh	Samuel Pahlsson	8:08	2nd	W, 4-1
Feb. 16, 2011	Los Angeles	Kris Russell	18:37	3rd	L, 3-4
Mar. 12, 2011	at Carolina	Derek MacKenzie	18:59	3rd	W, 3-2
Apr. 9, 2011	Buffalo	Kristian Huselius	19:37	3rd	L, 4-5
Dec. 1, 2011	at Calgary	Rick Nash	19:02	3rd	W, 4-3 SO
Feb. 7, 2012	Minnesota	David Savard	8:59	1st	W, 3-1
Feb. 19, 2012	NY Rangers	Rick Nash	18:27	3rd	L, 2-3 OT
Jan. 26, 2013	Chicago	Artem Anisimov	17:41	3rd	L, 2-3
Dec. 9, 2013	at Pittsburgh	Matt Calvert	19:04	3rd	L, 1-2
Mar. 18, 2014	Carolina	Boone Jenner	19:10	3rd	L, 1-3
Jan. 31, 2015	at Tampa Bay	Ryan Johansen	16:34	3rd	L, 1-3
Feb. 9, 2015	Los Angeles	David Savard	18:07	3rd	L, 3-4
Apr. 11, 2015	at NY Islanders	Alexander Wennberg	11:11	3rd	W, 5-4 SO
Apr. 11, 2015	at NY Islanders	Scott Hartnell	18:25	3rd	W, 5-4 SO
Nov. 6, 2015	at Anaheim	Scott Hartnell	19:00	3rd	L, 2-4
Dec. 10, 2015	at Winnipeg	Cam Atkinson	18:16	3rd	L, 4-6
Jan. 2, 2016	Washington	Brandon Saad	18:52	3rd	W, 5-4 SO
Jan. 5, 2016	Minnesota	Nick Foligno	19:44	3rd	L, 2-4
Mar. 22, 2016	Philadelphia	Boone Jenner	18:56	3rd	W, 3-2 SO
Mar. 22, 2016	Philadelphia Philadelphia	Cam Atkinson	19:52	3rd	W, 3-2 SO
Nov. 1, 2016	Dallas	Sam Gagner (PP)	19:44	3rd	W, 3-2 OT
Nov. 21, 2016	Colorado	Cam Atkinson	19:53	3rd	L, 2-3 OT
Nov. 29, 2016	Tampa Bay	Josh Anderson	16:00	2nd	W, 5-1
Mar. 4, 2017	at Ottawa	Sam Gagner (PP)	17:38	3rd	L, 2-3
Oct. 6, 2017	NY Islanders	Ryan Murray	6:57	2nd	W, 5-0
Dec. 14, 2017	NY Islanders	Nick Foligno	17:52	2nd	W, 6-4
Dec. 14, 2017 Dec. 29, 2017	at Ottawa	Zach Werenski (PP)	19:28	3rd	L, 4-5
Mar. 20, 2018	at NY Rangers	Artemi Panarin	9:28	2nd	W, 5-3
Mar. 31, 2018	at Vancouver	Zach Werenski	18:23	3rd	L, 4-5 OT
Mar. 31, 2018	at Vancouver	Cam Atkinson	18:39	3rd	L, 4-5 OT
mai. 31, 2010	at valicouvel	Carif Addition	10.07	J. U	L, 7 J U I

EXTRA ATTACKER GOALS

GOALS AGAINST - 74

GOALS AGAINST - 74					
Date	Opponent	Goal Scorer	Time	Period	Result
Dec. 27, 2000	at New Jersey	Jason Arnott	18:51	3rd	T, 2-2 OT
Feb. 6, 2001	St. Louis	Scott Young	19:51	3rd	T, 2-2 OT
		3	19:10	3rd	L, 2-3 OT
Feb. 17, 2001	Pittsburgh	Robert Lang			
Dec. 31, 2001	Anaheim	Oleg Tverdovsky	18:26	3rd	W, 3-1
Jan. 6, 2002	Nashville	Greg Johnson	19:15	3rd	W, 4-3
Jan. 12, 2002	Chicago	Eric Daze	18:48	3rd	W, 5-4
Feb. 28, 2002	Pittsburgh	Alexei Morozov	19:28	3rd	L, 3-4 OT
Mar. 28, 2002	at Vancouver	Henrik Sedin	8:14	1st	L, 3-4 OT
Nov. 17, 2002	at Dallas	Scott Young	18:56	3rd	L, 2-3 OT
Nov. 22, 2002	at Buffalo	Taylor Pyatt	2:35	2nd	L, 4-5
Feb. 21, 2003	at San Jose	Jonathan Cheechoo	16:30	1st	L, 0-6
	Detroit		19:48	3rd	T, 5-5 OT
Apr. 4, 2003		Pavel Datsyuk			•
Nov. 22, 2003	NY Islanders	Oleg Kvasha	19:19	3rd	W, 2-1
Dec. 2, 2003	Anaheim	Vinny Prospal	19:28	3rd	W, 2-1
Jan. 8, 2004	at San Jose	Scott Thornton	19:03	3rd	W, 3-2 OT
Jan. 24, 2004	Chicago	Steve Sullivan	19:19	3rd	W, 4-3
Oct. 26, 2005	Nashville	Adam Hall	19:40	3rd	W, 3-2 OT
Dec. 8, 2005	NY Islanders	Mark Parrish	19:23	3rd	W, 4-3 SO
Jan. 14, 2006	at Florida	Nathan Horton	19:13	3rd	W, 5-4 OT
Mar. 9, 2006	Phoenix	Dave Scatchard	18:13	3rd	W, 5-4
					,
Oct. 7, 2006	at Chicago	Patrick Sharp	15:41	3rd	W, 5-4
Nov. 20, 2006	Nashville	Martin Erat	18:28	2nd	L, 1-3
Dec. 22, 2006	Vancouver	Daniel Sedin	18:45	3rd	W, 3-2
Jan. 6, 2007	at San Jose	Ryane Clowe	5:24	3rd	L, 2-5
Feb. 24, 2007	at NY Rangers	Blair Betts	2:46	1st	W, 3-2
Oct. 17, 2007	Dallas	Brenden Morrow	18:49	3rd	L, 2-3 SO
Jan. 17, 2008	at Phoenix	Martin Hanzal	18:22	3rd	Ŵ, 4-3
Nov. 3, 2008	at NY Islanders	Chris Campoli	14:15	2nd	L, 3-4 OT
Nov. 7, 2008	Montreal	Sergei Kostitsyn	19:19	3rd	W, 4-3 SO
	at San Jose	Joe Thornton	7:41	3rd	
Dec. 4, 2008					L, 2-3
Feb. 24, 2009	at Calgary	Mike Cammalleri	15:12	2nd	L, 1-4
Nov. 5, 2009	at Atlanta	Pavel Kubina	2:06	3rd	W, 4-3
Nov. 26, 2009	at Ottawa	Jason Spezza	18:34	1st	L, 1-2
Jan. 23, 2010	at Minnesota	Robbie Earl	18:52	3rd	L, 2-4
Feb. 4, 2010	Dallas	Brad Richards	19:13	3rd	W, 2-1
Oct. 28, 2010	Edmonton	Taylor Hall	9:57	3rd	W, 3-2 SO
Dec. 31, 2010	Ottawa	Daniel Alfredsson	18:49	3rd	W, 4-3
Mar. 9, 2011	St. Louis	Chris Stewart	6:23	3rd	L, 3-4
	at Carolina		19:25	3rd	
Mar. 12, 2011		Tuomo Ruutu			W, 3-2
Mar. 22, 2011	at Colorado	Daniel Winnik	19:56	3rd	L, 4-5 SO
Oct. 12, 2011	Colorado	Gabriel Landeskog	19:19	3rd	L, 2-3 SO
Oct. 22, 2011	at Ottawa	Jason Spezza	19:24	3rd	L, 3-4
Dec. 8, 2011	Nashville	Patric Hornqvist	18:24	3rd	L, 3-4 OT
Dec. 8, 2011	Nashville	Sergei Kostitsyn	19:47	3rd	L, 3-4 OT
Jan. 10, 2012	at Chicago	Viktor Stalberg	6:32	3rd	L, 2-5
Mar. 26, 2012	at Detroit	Nicklas Lidstrom	6:17	2nd	L, 2-7
Mar. 19, 2013	Nashville	Mike Fisher	18:46	3rd	W, 4-3
	Philadelphia	Wayne Simmons		3rd	
Dec. 21, 2013	•	. •	18:19		W, 6-3
Jan. 18, 2014	at Buffalo	Tyler Myers	19:35	3rd	W, 4-3 SO
Jan. 21, 2014	Los Angeles	Robyn Regehr	16:30	3rd	W, 5-3
Apr. 9, 2014	at Dallas	Trevor Daley	8:39	3rd	W, 3-1
Dec. 6, 2014	at Tampa Bay	Ondrej Palat	18:47	3rd	W, 3-1
Dec. 9, 2014	Philadelphia	Brayden Schenn	19:04	3rd	W, 3-2 OT
Dec. 13, 2014	Pittsburgh	Kris Letang	19:49	3rd	W, 4-3 SO
Apr. 6, 2015	at NY Rangers	Derek Stepan	19:32	3rd	L, 3-4 OT
Oct. 27	at New Jersey	Kyle Palmieri (PP)	17:32	3rd	W, 3-1
Nov. 5, 2015	at Los Angeles	Jeff Carter	19:00	3rd	W, 3-2
	3				
Dec. 8, 2015	Los Angeles	Jeff Carter	18:33	3rd	L, 2-3 OT
Jan. 5, 2016	Minnesota	Zach Parise	17:22	1st	L, 2-4
Jan. 13, 2016	at Toronto	Brad Boyes	17:33	3rd	W, 3-1
Feb. 22, 2016	at Boston	Loui Eriksson	17:03	3rd	W, 6-4
Mar. 8, 2016	Detroit	Tomas Tatar	15:44	3rd	W, 5-3
Mar. 8, 2016	Detroit	Andreas Athanasiou	16:30	3rd	W, 5-3
Nov. 25, 2016	at Tampa Bay	Ondrej Palat	3:37	3rd	W, 5-3
Dec. 18, 2016				3rd	W, 4-3 OT
		lannik Hansen	18'51		
	at Vancouver	Jannik Hansen Mathieu Perregult (PP)	18:51 18:27		
Dec. 29, 2016	at Vancouver at Winnipeg	Mathieu Perreault (PP)	18:27	3rd	W, 5-3
Dec. 29, 2016 Jan. 8, 2017	at Vancouver at Winnipeg Philadelphia	Mathieu Perreault (PP) Brayden Schenn	18:27 19:43	3rd 3rd	W, 5-3 W, 2-1 OT
Dec. 29, 2016 Jan. 8, 2017 Jan. 10, 2017	at Vancouver at Winnipeg Philadelphia at Carolina	Mathieu Perreault (PP) Brayden Schenn Brock McGinn	18:27 19:43 13:58	3rd 3rd 2nd	W, 5-3 W, 2-1 OT L, 3-5
Dec. 29, 2016 Jan. 8, 2017 Jan. 10, 2017 Jan. 31, 2017	at Vancouver at Winnipeg Philadelphia at Carolina at NY Rangers	Mathieu Perreault (PP) Brayden Schenn Brock McGinn Kevin Klein	18:27 19:43 13:58 18:53	3rd 3rd 2nd 3rd	W, 5-3 W, 2-1 OT L, 3-5 W, 6-4
Dec. 29, 2016 Jan. 8, 2017 Jan. 10, 2017	at Vancouver at Winnipeg Philadelphia at Carolina	Mathieu Perreault (PP) Brayden Schenn Brock McGinn	18:27 19:43 13:58	3rd 3rd 2nd	W, 5-3 W, 2-1 OT L, 3-5
Dec. 29, 2016 Jan. 8, 2017 Jan. 10, 2017 Jan. 31, 2017	at Vancouver at Winnipeg Philadelphia at Carolina at NY Rangers	Mathieu Perreault (PP) Brayden Schenn Brock McGinn Kevin Klein	18:27 19:43 13:58 18:53	3rd 3rd 2nd 3rd	W, 5-3 W, 2-1 OT L, 3-5 W, 6-4
Dec. 29, 2016 Jan. 8, 2017 Jan. 10, 2017 Jan. 31, 2017 Mar. 13, 2017 Oct. 10, 2017	at Vancouver at Winnipeg Philadelphia at Carolina at NY Rangers at Philadelphia at Carolina	Mathieu Perreault (PP) Brayden Schenn Brock McGinn Kevin Klein Travis Konecny Jeff Skinner	18:27 19:43 13:58 18:53 14:10 18:35	3rd 3rd 2nd 3rd 1st 3rd	W, 5-3 W, 2-1 OT L, 3-5 W, 6-4 W, 5-3 W, 2-1 OT
Dec. 29, 2016 Jan. 8, 2017 Jan. 10, 2017 Jan. 31, 2017 Mar. 13, 2017 Oct. 10, 2017 Jan. 7, 2018	at Vancouver at Winnipeg Philadelphia at Carolina at NY Rangers at Philadelphia at Carolina Florida	Mathieu Perreault (PP) Brayden Schenn Brock McGinn Kevin Klein Travis Konecny Jeff Skinner Aleksander Barkov	18:27 19:43 13:58 18:53 14:10 18:35 18:26	3rd 3rd 2nd 3rd 1st 3rd 3rd	W, 5-3 W, 2-1 OT L, 3-5 W, 6-4 W, 5-3 W, 2-1 OT W, 3-2 SO
Dec. 29, 2016 Jan. 8, 2017 Jan. 10, 2017 Jan. 31, 2017 Mar. 13, 2017 Oct. 10, 2017	at Vancouver at Winnipeg Philadelphia at Carolina at NY Rangers at Philadelphia at Carolina	Mathieu Perreault (PP) Brayden Schenn Brock McGinn Kevin Klein Travis Konecny Jeff Skinner	18:27 19:43 13:58 18:53 14:10 18:35	3rd 3rd 2nd 3rd 1st 3rd	W, 5-3 W, 2-1 OT L, 3-5 W, 6-4 W, 5-3 W, 2-1 OT

PENALTY SHOTS

PENALTY SHOTS FOR - 35 (13 GOALS)

Date	Opponent	Player	Goaltender	Result	Time	Per.	Score
Oct. 15, 2000	at Chicago	David Vyborny	Robbie Tallas	Goal	7:16	2nd	L, 1-2
Nov. 9, 2000	San Jose	Robert Kron	Steve Shields	Unsuccessful	5:34	1st	W, 5-2
Mar. 19, 2001	Nashville	David Vyborny	Tomas Vokoun	Goal	18:01	3rd	L, 1-2
Mar. 14, 2002	Vancouver	Mike Sillinger	Dan Cloutier	Unsuccessful	11:38	3rd	L, 1-5
Mar. 25, 2003	at Los Angeles	Andrej Nedorost	Cristobal Huet	Unsuccessful	16:09	2nd	W, 2-1 OT
Feb. 2, 2004	at Phoenix	David Vyborny	Brian Boucher	Goal	1:23	2nd	T, 3-3
Dec. 17, 2005	at Nashville	David Vyborny	Tomas Vokoun	Goal	14:50	3rd	L, 7-3
Jan. 21, 2006	at Nashville	Trevor Letowski	Tomas Vokoun	Unsuccessful	0:28	3rd	L, 7-2
Feb. 6, 2006	at Vancouver	Rick Nash	Alex Auld	Unsuccessful	13:09	2nd	L, 4-7
Mar. 15, 2006	at Chicago	Dan Fritsche	Nikolai Khabibulin	Unsuccessful	6:06	2nd	L, 2-3
Dec. 31, 2006	Chicago	Rick Nash	Nikolai Khabibulin	Unsuccessful	19:54	2nd	W, 3-1
Oct. 19, 2007	at Buffalo	Rick Nash	Ryan Miller	Unsuccessful	12:08	2nd	W, 3-0
Nov. 26, 2007	at Edmonton	Rick Nash	Dwayne Roloson	Unsuccessful	14:04	1st	L, 1-3
Feb. 8, 2008	at San Jose	Rick Nash	Evgeni Nabokov	Unsuccessful	13:03	2nd	L, 2-1 OT
Jan. 2, 2009	at Colorado	Rick Nash	Peter Budaj	Goal	12:33	2nd	W, 6-1
Apr. 8, 2009	at Chicago	Rick Nash	Nikolai Khabibulin	Unsuccessful	8:59	1st	W, 4-3 SO
Oct. 25, 2009	at Los Angeles	Rick Nash	Jonathan Quick	Unsuccessful	13:15	1st	L, 2-6
Mar. 25, 2010	Chicago	Jakub Voracek	Cristobal Huet	Goal	11:02	2nd	W, 8-3
Nov. 26, 2010	Detroit	Jared Boll	Jimmy Howard	Unsuccessful	8:53	2nd	L, 1-2
Feb. 25, 2011	Phoenix	R.J. Umberger	Ilya Bryzgalov	Unsuccessful	3:19	1st	W, 5-3
Mar. 3, 2011	at Edmonton	R.J. Umberger	Devan Dubnyk	Unsuccessful	10:15	1st	L, 2-4
Mar. 4, 2011	at Calgary	Matt Calvert	Miikka Kiprusoff	Unsuccessful	12:02	2nd	L, 3-4
Mar. 4, 2011	at Calgary	Antoine Vermette	Miikka Kiprusoff	Unsuccessful	9:25	3rd	L, 3-4
Oct. 10, 2011	Vancouver	Maksim Mayorov	Cory Schneider	Unsuccessful	19:09	3rd	L, 2-3
Mar. 25, 2012	Edmonton	Rick Nash	Devan Dubnyk	Goal	7:42	2nd	L, 3-6
Jan. 11, 2014	at Winnipeg	Boone Jenner	Ondrej Pavelec	Goal	9:07	2nd	W, 6-3
Dec. 13, 2014	Pittsburgh	Boone Jenner	Thomas Greiss	Goal	12:05	3rd	W, 4-3 SO
Mar. 3, 2015	Washington	Scott Hartnell	Braden Holtby	Unsuccessful	8:47	2nd	L, 3-5
Mar. 31, 2015	New Jersey	Brandon Dubinsky	Cory Schneider	Goal	4:40	2nd	W, 3-2 OT
Feb. 16, 2016	Boston	Alexander Wennberg	Tuukka Rask	Goal	9:54	1st	L, 2-1 OT
Oct. 22, 2016	at Dallas	Cam Atkinson	Kari Lehtonen	Unsuccessful	9:39	3rd	W, 3-0
Feb. 26, 2017	at NY Rangers	Brandon Saad	Henrik Lundqvist	Unsuccessful	19:07	1st	W, 5-2
Mar. 19, 2017	at New Jersey	Lukas Sedlak	Cory Schneider	Goal	6:32	1st	W, 4-1
Mar. 19, 2017	at New Jersey	Brandon Dubinsky	Cory Schneider	Goal	6:28	2nd	W, 4-1
Nov. 11, 2017	at Detroit	Josh Anderson	Jimmy Howard	Unsuccessful	19:17	1st	W, 2-1 SO

PENALTY SHOTS AGAINST - 31 (25 SAVES)

PENALTY SHOTS	AGAINST - 31 (25 SAVES)						
Date	Opponent	Player	Goaltender	Result	Time	Per.	Score
Feb. 28, 2001	Phoenix	Jeremy Roenick	Marc Denis	Unsuccessful	17:06	2nd	W, 5-2
Dec. 12, 2001	at Colorado	Shjon Podein	Marc Denis	Unsuccessful	13:42	2nd	L, 1-5
Jan. 14, 2002	at NY Rangers	Manny Malhotra	Marc Denis	Unsuccessful	3:07	2nd	T, 2-2
Apr. 12, 2002	Atlanta	Tony Hrkac	Marc Denis	Goal	16:23	3rd	W, 5-4 OT
Jan. 23, 2003	at Colorado	Dean McAmmond	Marc Denis	Unsuccessful	7:52	1st	L, 0-5
Dec. 16, 2003	at St. Louis	Pavol Demitra	Marc Denis	Unsuccessful	18:12	2nd	L, 1-2 OT
Feb. 23, 2004	at San Jose	Jonathan Cheechoo	Pascal Leclaire	Goal	0:32	3rd	L, 2-4
Feb. 28, 2004	Colorado	Paul Kariya	Marc Denis	Unsuccessful	10:27	2nd	W, 5-4 OT
Dec. 23, 2005	Nashville	Steve Sullivan	Marc Denis	Unsuccessful	9:07	2nd	L, 4-5
Mar. 5, 2006	at Anaheim	Scott Niedermayer	Pascal Leclaire	Unsuccessful	12:14	3rd	W, 3-2 SO
Oct. 21, 2006	at Pittsburgh	Jordan Staal	Fredrik Norrena	Goal	7:49	3rd	L, 3-5
Dec. 10, 2006	Ottawa	Peter Schaefer	Pascal Leclaire	Unsuccessful	3:55	2nd	W, 6-2
Jan. 5, 2007	at Anaheim	Teemu Selanne	Fredrik Norrena	Unsuccessful	19:39	3rd	W, 4-3
Jan. 26, 2007	Buffalo	Daniel Paille	Fredrik Norrena	Unsuccessful	19:42	2nd	W, 3-2
Dec. 10, 2007	Anaheim	Samuel Pahlsson	Pascal Leclaire	Goal	18:44	2nd	L, 3-4 OT
Mar. 9, 2008	Tampa Bay	Vincent Lecavalier	Pascal Leclaire	Goal	17:37	2nd	W, 5-3
Mar. 30, 2007	at Chicago	Duncan Keith	Brian Boucher	Unsuccessful	9:39	3rd	L, 1-3
Dec. 6, 2008	at Los Angeles	Patrick O'Sullivan	Steve Mason	Unsuccessful	6:43	2nd	L, 0-3
Oct. 8, 2009	at San Jose	Dany Heatley	Mathieu Garon	Goal	7:08	3rd	L, 3-6
Apr. 9, 2010	Detroit	Darren Helm	Steve Mason	Unsuccessful	7:26	3rd	L, 0-1 SO
Dec. 26, 2010	at Chicago	Jack Skille	Mathieu Garon	Unsuccessful	16:44	2nd	L, 1-4
Jan. 29, 2013	at Minnesota	Pierre-Marc Bouchard	Steve Mason	Unsuccessful	15:49	3rd	L, 2-3
Nov. 22, 2013	at Vancouver	Jannik Hansen	Sergei Bobrovsky	Unsuccessful	16:33	3rd	L, 2-6
Mar. 20, 2014	at Montreal	Lars Eller	Sergei Bobrovsky	Unsuccessful	3:21	3rd	W, 3-2
Oct. 18, 2014	at Ottawa	Mike Hoffman	Curtis McElhinney	Unsuccessful	11:56	1st	L, 2-3
Nov. 8, 2014	Tampa Bay	Nikita Kucherov	Anton Forsberg	Unsuccessful	16:10	1st	L, 4-7
Jan. 19, 2015	at Minnesota	Zach Parise	Sergei Bobrovsky	Unsuccessful	9:02	2nd	W, 3-1
Oct. 10, 2015	at NY Rangers	Rick Nash	Sergei Bobrovsky	Unsuccessful	17:09	1st	L, 5-2
Nov. 19, 2015	at Ottawa	Mike Hoffman	Curtis McElhinney	Unsuccessful	14:09	1st	L, 1-4
Jan. 20, 2016	Washington	Alex Ovechkin	Sergei Bobrovsky	Unsuccessful	10:40	3rd	L, 3-6
Dec. 18, 2017	at Boston	Tim Schaller	Sergei Bobrovsky	Unsuccessful	13:06	3rd	L, 2-7

SHUTOUTS FOR - 87

300100	112 LOV - 0								
Date	Opponent	Goaltender	Saves	Score	Date	Opponent	Goaltender	Saves	Score
Dec. 18, 2000	at Montreal	Ron Tugnutt	27	2-0	Mar. 26, 2009	Calgary	Steve Mason	33	5-0
Jan. 15, 2001	Minnesota	Ron Tugnutt	31	3-0	Oct. 10, 2009	at Phoenix	Mathieu Garon	36	2-0
Mar. 14, 2001	Calgary	Ron Tugnutt	30	3-0	Dec. 9, 2009	Florida	Steve Mason	32	3-0
Mar. 16, 2001	at Atlanta	Ron Tugnutt	34	3-0	Dec. 28, 2009	Detroit	Steve Mason	34	1-0 OT
Nov. 27, 2001	Phoenix	Ron Tugnutt	26	3-0	Jan. 10, 2010	Dallas	Mathieu Garon	26	2-0
Jan. 16, 2002	NY Rangers	Marc Denis	31	2-0	Feb. 6, 2010	Buffalo	Steve Mason	28	4-0
Mar. 2, 2002	at Los Angeles	Ron Tugnutt	30	2-0	Feb. 10, 2010	San Jose	Steve Mason	40	3-0
Dec. 19, 2002	Calgary	Marc Denis	29	3-0	Apr. 9, 2010	Detroit	Steve Mason	45	0-1 SO
Jan. 4, 2003	Phoenix	Marc Denis	23	2-0	Nov. 2, 2010	Montreal	Mathieu Garon	29	3-0
Feb. 12, 2003	San Jose	Marc Denis	38	1-0	Nov. 4, 2010	at Atlanta	Mathieu Garon	25	3-0
Mar. 15, 2003	Minnesota	Marc Denis	24	5-0	Nov. 20, 2010	at San Jose	Mathieu Garon	35	3-0
Apr. 2, 2003	Minnesota	Marc Denis	27	3-0	Nov. 22, 2010	Nashville	Steve Mason	27	2-0
Oct. 11, 2003	NY Rangers	Marc Denis	25	5-0	Feb. 4, 2011	at Detroit	Steve Mason	34	3-0
Nov. 20, 2003	Detroit	Marc Denis	25	3-0	Feb. 22, 2011	Nashville	Steve Mason	20	4-0
Jan. 2, 2004	at Tampa Bay	Marc Denis	37	2-0	Jan. 7, 2012	at Los Angeles	Curtis Sanford	31	1-0
Mar. 2, 2004	at Carolina	Marc Denis	25	3-0	Mar. 1, 2012	at Colorado	Steve Mason	33	2-0
Mar. 24, 2004	Minnesota	Marc Denis	20	2-0	Mar. 9, 2013	Detroit	Sergei Bobrovsky	30	3-0
Dec. 28, 2005	Anaheim	Marc Denis	40	1-0	Mar. 16, 2013	Phoenix	Sergei Bobrovsky	39	1-0 SO
Oct. 27, 2006	Los Angeles	Pascal Leclaire	38	2-0	Mar. 26, 2013	at Vancouver	Sergei Bobrovsky	34	0-1 SO
Dec. 2, 2006	at Edmonton	Fredrik Norrena	21	4-0	Apr. 9, 2013	San Jose	Sergei Bobrovsky	30	4-0
Dec. 5, 2006	at Colorado	Fredrik Norrena	42	3-0	Nov. 25, 2013	at Toronto	Sergei Bobrovsky	18	6-0
Feb. 16, 2007	San Jose	Fredrik Norrena	29	3-0	Dec. 3, 2013	Tampa Bay	Bobrovsky/McElhini	ney	26 1-0
Oct. 5, 2007	Anaheim	Pascal Leclaire	28	4-0	Dec. 6, 2013	Minnesota	Curtis McElhinney	20	4-0
Oct. 10, 2007	Phoenix	Pascal Leclaire	32	3-0	Jan. 2, 2014	at Phoenix	Curtis McElhinney	34	2-0
Oct. 19, 2007	at Buffalo	Pascal Leclaire	21	3-0	Jan. 10, 2014	Carolina	Sergei Bobrovsky	36	3-0
Oct. 25, 2007	St. Louis	Pascal Leclaire	36	3-0	Mar. 8, 2014	at Nashville	Sergei Bobrovsky	28	1-0
Nov. 4, 2007	St. Louis	Pascal Leclaire	21	3-0	Apr. 3, 2014	at Philadelphia	Sergei Bobrovsky	37	2-0
Nov. 23, 2007	at Minnesota	Pascal Leclaire	32	4-0	Apr. 6, 2014	NY Islanders	Sergei Bobrovsky	31	4-0
Dec. 26, 2007	Atlanta	Pascal Leclaire	21	2-0	Dec. 16, 2014	at Detroit	Sergei Bobrovsky	30	1-0 SO
Jan. 24, 2008	at Chicago	Pascal Leclaire	30	1-0	Apr. 8, 2015	Toronto	Sergei Bobrovsky	35	5-0
Feb. 23, 2008	at Montreal	Pascal Leclaire	31	3-0	Nov. 20, 2015	Nashville	Sergei Bobrovsky	39	4-0
Mar. 18, 2008	Calgary	Fredrik Norrena	18	3-0	Oct. 22, 2016	at Dallas	Sergei Bobrovsky	32	3-0
Mar. 26, 2008	Chicago	Fredrik Norrena	17	4-0	Oct. 28, 2016	at Anaheim	Sergei Bobrovsky	35	4-0
Nov. 22, 2008	at Atlanta	Steve Mason	15	2-0	Nov. 4, 2016	Montreal	Sergei Bobrovsky	30	10-0
Nov. 29, 2008	Washington	Steve Mason	26	3-0	Feb. 25, 2017	NY Islanders	Joonas Korpisalo	24	7-0
Dec. 27, 2008	Philadelphia	Steve Mason	20	3-0	Mar. 2, 2017	Minnesota	Sergei Bobrovsky	38	1-0
Dec. 29, 2008	at Los Angeles	Steve Mason	24	2-0	Mar. 5, 2017	at New Jersey	Sergei Bobrovsky	20	3-0
Dec. 31, 2008	at Anaheim	Steve Mason	27	2-0	Mar. 7, 2017	New Jersey	Sergei Bobrovsky	33	2-0
Jan. 9, 2009	at Washington	Steve Mason	45	3-0	Mar. 25, 2017	Philadelphia	Sergei Bobrovsky	36	1-0
Jan. 30, 2009	Ottawa	Steve Mason	17	1-0	Oct. 6, 2017	NY Islanders	Sergei Bobrovsky	29	5-0
Feb. 10, 2009	Colorado	Daniel LaCosta	31	3-0	Nov. 17, 2017	NY Rangers	Sergei Bobrovsky	36	2-0
Feb. 26, 2009	at Edmonton	Steve Mason	19	1-0	Nov. 22, 2017	Calgary	Sergei Bobrovsky	22	1-0 OT
Mar. 10, 2009	Boston	Steve Mason	35	2-0	Dec. 9, 2017	Arizona	Sergei Bobrovsky	35	1-0
					Mar. 22, 2018	Florida	Sergei Bobrovsky	33	4-0







SERGEI BOBROVSKY

SHUTOUTS AGAINST - 114

300100	13 AGAINS	1 - 114							
Date	Opponent	Goaltender	Saves	Score	Date	Opponent	Goaltender	Saves	Score
Nov. 1, 2000	at Dallas	Ed Belfour	14	0-4	Mar. 16, 2007	at San Jose	Vesa Toskala	35	0-3
Nov. 17, 2000	Florida	Trevor Kidd	30	0-3	Apr. 3, 2007	at Detroit	Dominik Hasek	35	0-3
Nov. 24, 2000	at Dallas	Ed Belfour	23	0-3	Nov. 29, 2007	at Vancouver	Roberto Luongo	26	0-2
Dec. 3, 2000	at Chicago	Jocelyn Thibault	29	0-5	Dec. 15, 2007	at Boston	Alexander Auld	32	0-2
Dec. 26, 2000	at St. Louis	Brent Johnson	24	0-5	Mar. 4, 2008	at Calgary	Miikka Kiprusoff	39	0-1
Mar. 27, 2001	at Calgary	Fred Brathwaite	19	0-3	Mar. 25, 2008	at Nashville	Dan Ellis	36	0-3
Mar. 29, 2001	at Los Angeles	Felix Potvin	27	0-3	Mar. 28, 2008	Nashville	Dan Ellis	43	0-2
Oct. 20, 2001	Colorado	Patrick Roy	24	0-5	Apr. 5, 2008	at St. Louis	Manny Legace	25	0-3
Oct. 27, 2001	at San Jose	Evgeni Nabokov	16	0-3	Dec. 6, 2008	at Los Angeles	Jason LaBarbera	23	0-3
		Tommy Salo	23	0-2	Dec. 20, 2008			33	0-3
Nov. 9, 2001	Edmonton	,			•	at Phoenix	Ilya Bryzgalov		
Nov. 21, 2001	Detroit	Manny Legace	38	0-1 OT	Dec. 23, 2008	Los Angeles	Jonathan Quick	24	0-3
Dec. 5, 2001	at Florida	Roberto Luongo	23	0-2	Jan. 6, 2009	at Detroit	Ty Conklin	23	0-3
Dec. 6, 2001	at Tampa Bay	Nikolai Khabibulin	27	0-1	Mar. 15, 2009	Detroit	Chris Osgood	23	0-4
Dec. 8, 2001	Colorado	Patrick Roy	26	0-2	Apr. 5, 2009	Chicago	Nikolai Khabibulin	20	0-1 OT
Feb. 4, 2002	Boston	John Grahame	30	0-8	Jan. 14, 2010	at Chicago	Cristobal Huet	24	0-3
Feb. 9, 2002	Nashville	Tomas Vokoun	25	0-1 OT	Mar. 8, 2010	at Los Angeles	Jonathan Quick	11	0-6
Mar. 10, 2002	at Minnesota	Dwayne Roloson	14	0-5	Mar. 20, 2010	at Nashville	Pekka Rinne	33	0-1 OT
Apr. 14, 2002	at Chicago	Jocelyn Thibault	28	0-2	Apr. 9, 2010	Detroit	Jimmy Howard	22	0-1 SO
Dec. 23, 2002	Detroit	Curtis Joseph	33	0-1	Dec. 3, 2010	at Buffalo	Ryan Miller	19	0-5
Jan. 23, 2003	at Colorado	Patrick Roy	18	0-5	Jan. 7, 2011	at Anaheim	Jonas Hiller	27	0-6
Feb. 19, 2003	at Anaheim	J-S Giguere	26	0-2	Mar. 17, 2011	Detroit	Joey MacDonald	37	0-2
Feb. 21, 2003	at San Jose	Evgeni Nabokov	29	0-6	Mar. 20, 2011	New Jersey	Martin Brodeur	13	0-3
Feb. 25, 2003	at Nashville	Tomas Vokoun	19	0-5	Mar. 24, 2011	at Phoenix	Ilya Bryzgalov	28	0-3
Mar. 11, 2003	Dallas	Ron Tugnutt	25	0-2	Apr. 5, 2011	at Dallas	Kari Lehtonen	23	0-3
Mar. 24, 2003	at Anaheim	J-S Giguere	29	0-5	Jan. 19, 2012	Nashville	Pekka Rinne	38	0-3
Mar. 28, 2003	at Edmonton	Jussi Markkanen	26	0-4	Jan. 31, 2012	at San Jose	Antti Niemi	30	0-6
Apr. 1, 2003	at Philadelphia	Roman Cechmanek	10	0-4	Feb. 24, 2012	Colorado	Semyon Varlamov	28	0-5
Oct. 23, 2003	Tampa Bay	John Grahame	20	0-1	Mar. 14, 2012	at Edmonton	Devan Dubnyk	22	0-3
Nov. 1, 2003	at Calgary	Jamie McLennan	15	0-3	Apr. 3, 2012	at Phoenix	Mike Smith	54	0-2
,	Boston	Felix Potvin	24	0-3		at Colorado			0-2
Nov. 14, 2003					Jan. 24, 2013		Semyon Varlamov	33	0- 4 0-1
Dec. 31, 2003	San Jose	Evgeni Nabokov	26	0-1	Feb. 24, 2013	at Chicago	Corey Crawford	28	
Jan. 3, 2004	at Florida	Roberto Luongo	42	0-1	Mar. 16, 2013	Phoenix	Mike Smith	23	1-0 SO
Jan. 6, 2004	at Colorado	David Aebischer	35	0-6	Mar. 26, 2013	at Vancouver	Cory Schneider	17	0-1 SO
Jan. 22, 2004	at Chicago	Craig Anderson	30	0-7	Apr. 7, 2013	Minnesota	Niklas Backstrom	24	0-3
Feb. 4, 2004	at Dallas	Marty Turco	18	0-1	Nov. 2, 2013	Pittsburgh	Jeff Zatkoff	19	0-3
Mar. 6, 2004	Vancouver	Johan Hedberg	32	0-4	Nov. 19, 2013	at Edmonton	Devan Dubynk	14	0-7
Mar. 18, 2004	at Calgary	Miikka Kiprusoff	23	0-2	Nov. 27, 2013	Nashville	Marek Mazanec	19	0-4
Mar. 29, 2004	at Buffalo	Martin Biron	23	0-6	Mar. 23, 2014	at NY Islanders	Evgeni Nabokov	41	0-2
Oct. 22, 2005	Detroit	Manny Legace	17	0-6	Nov. 18, 2014	Detroit	Jimmy Howard	28	0-5
Nov. 16, 2005	St. Louis	Curtis Sanford	36	0-2	Nov. 28, 2014	Vancouver	Ryan Miller	31	0-5
Nov. 25, 2005	Colorado	David Aebischer	35	0-5	Dec. 16, 2014	at Detroit	Jimmy Howard	29	1-0 SO
Jan. 18, 2006	Detroit	Chris Osgood	26	0-4	Jan. 21, 2015	at Winnipeg	Michael Hutchinson	29	0-4
Mar. 2, 2006	at Colorado	David Aebischer	24	0-1	Feb. 28, 2015	New Jersey	Cory Schneider	33	0-2
Oct. 14, 2006	at Minnesota	Manny Fernandez	24	0-5	Mar. 7, 2015	Colorado	Semyon Varlamov	44	0-4
Oct. 23, 2006	San Jose	Vesa Ťoskala	23	0-3	Oct. 22, 2015	NY Islanders	Jaroslav Halak	37	0-4
Oct. 28, 2006	at New Jersey	Martin Brodeur	22	0-1	Nov. 19, 2015	at Ottawa	Craig Anderson	25	0-3
Nov. 12, 2006	at Chicago	Brian Boucher	28	0-1	Feb. 19, 2016	Buffalo	Robin Lehner	38	0-4
Nov. 17, 2006	Colorado	Peter Budaj	25	0-3	Mar. 5, 2016	at Philadelphia	Steve Mason	19	0-6
Nov. 28, 2006	at Vancouver	Roberto Luongo	24	0-1	Mar. 13, 2016	Tampa Bay	Ben Bishop	37	0-4
Dec. 20, 2006	at Detroit	Dominik Hasek	27	0-5	Nov. 23, 2016	Calgary	Chad Johnson	34	0-2
Dec. 23, 2006	at NY Islanders	Rick DiPietro	26	0-4	Jan. 5, 2017	at Washington	Braden Holtby	29	0-5
Jan. 3, 2007	at Los Angeles	Mathieu Garon	26	0-4	Jan. 19, 2017	Ottawa	Mike Condon	42	0-3 0-2
	at Nashville	Tomas Vokoun							0-2 0-3
Jan. 12, 2007		Chris Mason	22	0-2	Feb. 9, 2017	Vancouver	Ryan Miller	33	
Jan. 18, 2007	at Nashville		33	0-4	Feb. 28, 2017	at Montreal	Carey Price	26	0-1 OT
Feb. 6, 2007	Phoenix	Curtis Joseph	28	0-3	Oct. 19, 2017	Tampa Bay	Andrei Vasilevskiy	43	0-2
Feb. 22, 2007	Edmonton	Dwayne Roloson	28	0-4	Dec. 31, 2017	Tampa Bay	Andrei Vasilevskiy	21	0-5
Mar. 9, 2007	Dallas	Marty Turco	30	0-3	Jan. 4, 2018	at Colorado	Jonathan Bernier	34	0-2

OVERTIME RECORD BY SEASON

HOME							ROAD					OVERALL					
YEAR	GP	W	L	Т	PTS	GP	W	L	Т	PTS	GP	W	L	Т	PTS		
2000-01	9	2	3	4	11	9	1	3	5	10	18	3	6	9	21		
2001-02	11	2	4	5	13	4	0	1	3	4	15	2	5	8	17		
2002-03	9	2	2	5	11	6	2	1	3	8	15	4	3	8	19		
2003-04	10	4	2	4	14	8	2	2	4	10	18	6	4	8	24		
	GP	W	L	SO	PTS	GP	W	L	SO	PTS	GP	W	L	SO	PTS		
2005-06	8	8	0	0	16	10	6	1	3	16	18	14	1	3	32		
2006-07	8	4	1	3	12	8	5	1	2	13	16	9	2	5	25		
2007-08	9	2	3	4	11	8	3	1	4	11	17	5	4	8	22		
2008-09	10	7	1	2	17	11	4	2	5	15	21	11	3	7	32		
2009-10	12	3	3	6	15	8	2	2	4	10	20	5	5	10	25		
2010-11	11	6	1	4	17	12	4	4	4	16	23	10	5	8	33		
2011-12	4	1	1	2	5	9	5	1	3	14	13	6	2	5	19		
2012-13	10	5	2	3	15	7	5	1	1	12	17	10	3	4	27		
2013-14	5	1	2	2	6	10	7	3	0	17	15	8	5	2	23		
2014-15	9	7	1	1	16	10	7	2	1	17	19	14	3	2	33		
2015-16	13	7	4	2	20	3	1	0	2	4	16	8	4	4	24		
2016-17	7	6	1	0	13	12	5	5	2	17	19	11	6	2	30		
2017-18	12	9	2	1	21	10	6	1	3	16	22	15	3	4	37		
TOTALS	157	76	33	48	233	145	65	31	49	210	302	141	64	97	443		

OVERTIME RECORD BY TEAM

HOME						RO					OVERALL							
Team	GP	W	L	Т	SO	PTS	GP	W	L	Т	SO	PTS	GP	W	L	Т	SO	PTS
ANA	5	4	1	0	0	9	7	4	1	1	1	11	12	8	2	1	1	20
ARI	4	2	0	1	1	6	5	1	0	3	1	6	9	3	0	4	2	12
BOS	6	3	1	0	2	9	4	1	1	0	2	5	10	4	2	0	4	14
BUF	1	0	0	1	0	1	1	1	0	0	0	2	2	1	0	1	0	3
CGY	6	2	2	0	2	8	8	6	1	0	1	14	14	8	3	0	3	22
CAR	2	1	1	0	0	3	5	3	2	0	0	8	7	4	3	0	0	11
CHI	11	5	1	1	4	16	6	2	1	1	2	8	17	7	2	2	6	24
COL	7	3	2	1	1	10	3	1	0	0	2	4	10	4	2	1	3	14
DAL	9	5	1	0	3	14	4	2	1	0	1	6	13	7	2	0	4	20
DET	13	5	4	1	3	18	11	6	1	0	4	17	24	11	5	1	7	35
EDM	9	5	1	3	0	14	4	2	1	0	1	6	13	7	2	3	1	20
FLA	4	3	0	0	1	7	5	4	0	0	1	9	9	7	0	0	2	16
LAK	7	4	1	0	2	11	4	1	2	1	0	5	11	5	3	1	2	16
MIN	5	3	0	1	1	8	8	5	2	0	1	13	13	8	2	1	2	21
MTL	2	1	0	0	1	3	5	3	1	1	0	8	7	4	1	1	1	11
NSH	8	3	3	0	2	11	9	3	1	1	4	12	17	6	4	1	6	23
NJD	2	2	0	0	0	4	3	1	0	1	1	4	5	3	0	1	1	8
NYI	6	2	2	1	1	8	6	4	1	0	1	10	12	6	3	1	2	18
NYR	0	0	0	0	0	0	5	1	2	1	1	6	5	1	2	1	1	6
OTT	2	1	0	1	0	3	3	2	0	1	0	5	5	3	0	2	0	8
PHI	9	6	1	2	0	15	1	0	0	1	0	1	10	6	1	3	0	16
PIT	8	4	3	0	1	12	3	0	1	0	2	3	11	4	4	0	3	15
STL	9	2	3	2	2	11	9	1	4	1	3	10	18	3	7	3	5	21
SJS	5	2	1	0	2	7	4	2	2	0	0	6	9	4	3	0	2	13
TBL	1	0	0	1	0	1	3	0	1	0	2	3	4	0	1	1	2	4
TOR	1	1	0	0	0	2	3	2	0	1	0	5	4	3	0	1	0	7
VAN	8	3	2	2	1	11	10	5	3	0	2	15	18	8	5	2	3	26
VGK	0	0	0	0	0	0	0	0	0	0	0	0	0	0	0	0	0	0
WSH	5	2	3	0	0	7	6	2	2	1	1	8	11	4	5	1	1	15
WPG	2	2	0	0	0	4	0	0	0	0	0	0	2	2	0	0	0	4
TOT	157	76	33	18	30	233	145	65	31	15	34	210	302	141	64	33	64	443

OVERTIME WINS - 75

OVERTIN
Date
Dec. 8, 2000
Mar. 9, 2001
Apr. 8, 2001
Nov. 13, 2001
Apr. 12, 2002
Feb. 13, 2003
Mar. 6, 2003
Iviai. 20, 2003
Mar. 25, 2003
Jan. 8, 2004
Jan. 16, 2004
Jan. 31, 2004 Feb. 11, 2004
Feb. 11, 2004 Feb. 28, 2004
Mar. 27, 2004
Oct. 26, 2005
Dec 11 2005
Dec. 11, 2005 Dec. 26, 2005
Jan. 14, 2006
Mar. 11, 2006
Apr. 18, 2006
Dec. 26, 2006
Jan. 16, 2007
Mar. 7, 2007
Apr. 5, 2007
Dec. 1, 2007
Feb. 29, 2008
Oct. 10, 2008
Dec. 17, 2008
Jan. 27, 2009
Feb. 7, 2009
Mar. 18, 2009
Nov. 1, 2009

Dec. 28, 2009

Jan. 30, 2010

Oct. 9, 2010

Opponent **Boston** at Florida Chicago St. Louis Atlanta at Montreal Vancouver Toronto at Los Angeles at San Jose Los Angeles Minnesota Los Angeles Colorado at Nashville Nashville **New Jersey** Chicago at Florida Edmonton Dallas **Boston** at Chicago Los Angeles Dallas at Calgary at Vancouver at Dallas San Jose Detroit San Jose

Chicago at Washington

Detroit

at St. Louis

at San Jose

Game-Winning Goal Geoff Sanderson Robert Kron (SH) Tyler Wright Ray Whitney (PP) Jaroslav Spacek (PP) Jaroslav Spacek (PP) Rick Nash Tyler Wright **Andrew Cassels** Rick Nash (PP) Rick Nash Anders Eriksson David Vyborny Jaroslav Spacek (PP) Tyler Wright Adam Foote (SH) **Bryan Berard** Jaroslav Balastik David Vyborny (PP) Rostislav Klesla Sergei Fedorov (PP) David Vyborny Jason Chimera David Vyborny (PP) Rick Nash Curtis Glencross Jason Chimera Rick Nash R.J. Umberger

Rick Nash

Christian Backman

Antoine Vermette

R.J. Umberger (PP)

Fredrik Modin

Fthan Moreau

Kris Russell

Assist(s) Frantisek Kucera, Lyle Odelein Jamie Pushor Deron Quint Robert Kron, Marc Denis Mike Sillinger, Ray Whitney Andrew Cassels, Ray Whitney Jaroslav Spacek Ray Whitney Unassisted David Vyborny, Anders Eriksson Darryl Sydor Manny Malhotra, Jaroslav Spacek Unassisted Andrew Cassels, David Vyborny Trevor Letowski, Jaroslav Spacek Radoslav Suchy, Todd Marchant Sergei Fedorov, Ron Hainsey Radoslav Suchy, Jan Hrdina Jan Hrdina, Duvie Westcott Nikolai Zherdev, Sergei Fedorov David Vyborny, Mark Hartigan Ron Hainsey, Alexander Svitov Manny Malhotra Ron Hainsey, Rick Nash Geoff Platt, Sergei Fedorov Kris Beech, Kris Russell Nikolai Zherdev, Dick Tarnstrom Jason Chimera, Christian Backman Kristian Huselius, Fedor Tyutin Mike Commodore, Fedor Tyutin R.J. Umberger, Jan Hejda R.J. Umberger, Rostislav Klesla Rick Nash, Jakub Voracek Fedor Tyutin, Samuel Pahlsson Derick Brassard, Marc Methot

Goaltender **Time** Result Peter Skudra 4:51 3-2 Trevor Kidd 7-6 0:43 Steve Passmore 2:41 4-3 Brent Johnson 4:55 3-2 Milan Hnilicka 0:29 5-4 Jose Theodore 0:28 2-1 Alexander Auld 2:02 5-4 Trevor Kidd 4:16 4-3 empty net 4:12 2-1 Evgeni Nabokov 4:57 3-2 Roman Cechmanek 2:58 3-2 Dwayne Roloson 2:59 2-1 Roman Cechmanek 1:58 3-2 Philippe Sauve 3:24 5-4 Tomas Vokoun 2:03 3-2 Tomas Vokoun 0:35 3-2 Martin Brodeur 4:46 3-2 Nikolai Khabibulin 2:35 4-3 5-4 Roberto Luongo 4:48 Dwayne Roloson 4:06 4-3 Johan Hedberg 0:35 5-4 **Tim Thomas** 3:06 5-4 Nikolai Khabibulin 2:31 5-4 Mathieu Garon 4:38 3-2 Mike Smith 1:04 2-1 Miikka Kiprusoff 2:03 4-3 Roberto Luongo 1:07 3-2 Marty Turco 4:39 5-4 Evgeni Nabokov 2:55 2-1 Chris Osgood 3-2 3:27 Evgeni Nabokov 1:33 3-2 Cristobal Huet 2:38 4-3 Jose Theodore 1:45 5-4 Jimmy Howard 3:12 1-0 Chris Mason 1:32 3-2 Antero Nittymaki 1:56 3-2

Fedor Tyutin

OVERTIME WINS continued

Date	Opponent	Game-Winning Goal	Assist(s)	Goaltender	Time	Result
Nov. 24, 2010	at NY Islanders	Jakub Voracek	Kris Russell	Rick DiPietro	2:31	4-3
Dec. 31, 2010	Ottawa	Jakub Voracek	Unassisted	Brian Elliott	2:06	4-3
Jan. 19, 2011	at Florida	R.J. Umberger (PP)	Grant Clitsome, Rick Nash	Tomas Vokoun	4:06	3-2
Mar. 19, 2011	at Minnesota	Antoine Vermette	Unassisted	Niklas Backstrom	4:26	5-4
Nov. 19, 2011	at Nashville	James Wisniewski	Antoine Vermette	Pekka Rinne	2:43	4-3
Feb. 3, 2012	at Anaheim	Derick Brassard	Unassisted	Jonas Hiller	3:55	3-2
Mar. 3, 2013	Colorado	Artem Anisimov (PP)	Tim Erixon, Mark Letestu	Semyon Varlamov	2:26	2-1
Mar. 7, 2013	Vancouver	Matt Calvert	Fedor Tyutin, Jack Johnson	Cory Schneider	4:03	2-1
Mar. 31, 2013	Anaheim	Mark Letestu	Nikita Nikitin, Dalton Prout	Jonas Hiller	4:00	2-1
Apr. 15, 2013	at Colorado	Nick Foligno	Fedor Tyutin	Jean-Sebastien Giguere	4:31	4-3
Apr. 17, 2013	at Anaheim	Fedor Tyutin	Nick Foligno, Marian Gaborik	Viktor Fasth	2:19	3-2
Nov. 20, 2013	at Calgary	Nikita Nikitin	David Savard, Cam Atkinson	Reto Berra	2:25	2-1
Mar. 29, 2014	at Carolina	Ryan Johansen (PP)	Artem Anisimov, James Wisniewski	Anton Khubodin	2:40	3-2
Apr. 8, 2014	Phoenix	Ryan Johansen	James Wisniewski	Thomas Greiss	3:33	4-3
Dec. 9, 2014	Philadelphia	Kevin Connauton	Ryan Johansen	Steve Mason	1:58	3-2
Dec. 11, 2014	at Washington	Nick Foligno (PP)	Jack Johnson, Ryan Johansen	Braden Holtby	4:41	3-2
Feb. 13, 2015	Philadelphia	Artem Anisimov	James Wisniewski, Nick Foligno	Ray Emery	2:17	4-3
Mar. 21, 2015	at Calgary	Rene Bourque	Kevin Connauton, Fedor Tyutin	Karri Ramo	4:01	3-2
Mar. 31, 2015	New Jersey	Jack Johnson	David Savard, Ryan Johansen	Cory Schneider	0:56	3-2
Nov. 27, 2015	Pittsburgh	Cam Atkinson	Brandon Dubinsky, Jack Johnson	Marc-Andre Fleury	2:42	2-1
Apr. 9, 2016	Chicago	Scott Hartnell (PP)	Cam Atkinson, Seth Jones	Corey Crawford	2:28	5-4
Nov. 1, 2016	Dallas	Seth Jones	Brandon Saad, Alexander Wennberg	Antti Niemi	0:46	3-2
Nov. 9, 2016	Anaheim	Zach Werenski	Alexander Wennberg, Brandon Saad	John Gibson	1:21	3-2
Nov. 15, 2016	Washington	Cam Atkinson	Brandon Dubinsky	Philipp Grubauer	0:37	2-1
Dec. 18, 2016	at Vancouver	Seth Jones	Cam Atkinson	Ryan Miller	0:46	4-3
Jan. 8, 2017	Philadelphia	Nick Foligno	Seth Jones	Steve Mason	2:33	2-1
Jan. 22, 2017	at Ottawa	Cam Atkinson	Unassisted	Mike Condon	1:09	7-6
Feb. 7, 2017	at Detroit	Seth Jones	Brandon Dubinsky	Petr Mrazek	3:22	3-2
Feb. 17, 2017	Pittsburgh	Brandon Dubinsky	Cam Atkinson, Seth Jones	Matt Murray	1:04	2-1
Mar. 18, 2017	at NY Islanders	Cam Atkinson	Brandon Dubinsky, Zach Werenski	Thomas Greiss	1:19	3-2
Oct. 10, 2017	at Carolina	Sonny Milano	Unassisted	Scott Darling	4:29	2-1
Oct. 14, 2017	at Minnesota	Alexander Wennberg	Artemi Panarin, Seth Jones	Devan Dubnyk	0:47	5-4
Oct. 27, 2017	Winnipeg	Josh Anderson	Unassisted	Steve Mason	2:38	2-1
Nov. 14, 2017	at Montreal	Zach Werenski	Cam Atkinson, Brandon Dubinsky	Charlie Lindgren	1:09	2-1
Nov. 22, 2017	Calgary	Josh Anderson	Nick Foligno	Mike Smith	2:02	1-0
Jan. 8, 2018	at Toronto	Artemi Panarin	Zach Werenski, Seth Jones	Frederik Andersen	3:11	3-2
Mar. 8, 2018	Colorado	Seth Jones	Pierre-Luc Dubois, Artemi Panarin	Semyon Varlamov	0:59	5-4
Mar. 19, 2018	at Boston	Cam Atkinson	Ryan Murray, Alexander Wennberg	Tuukka Rask	2:55	5-4
Apr. 3, 2018	Detroit	Pierre-Luc Dubois	Ryan Murray, Oliver Bjorkstrand	Jimmy Howard	2:55	5-4

OVERTIME LOSSES - 64

LU33E3 - 04	•				
Opponent	Game-Winning Goal	Assist(s)	Goaltender	Time	Result
Detroit	Kirk Maltby	Sergei Fedorov, Jiri Fischer	Ron Tugnutt	2:01	1-2
at Anaheim	Niclas Havelid	Marty McInnis, Anthony Hrkac	Marc Denis	2:13	4-5
at Minnesota	Sean O'Donnell	Scott Pellerin, Brad Bombardir	Ron Tugnutt	3:53	2-3
Detroit	Steve Yzerman	Igor Larionov	Ron Tugnutt	1:00	2-3
Pittsburgh	Alexei Kovalev	Martin Straka	Ron Tugnutt	1:19	2-3
at San Jose	Marco Sturm	Bryan Marchment, Jeff Friesen	Ron Tugnutt	4:18	2-3
Detroit	Luc Robitaille (PP)	Nicklas Lidstrom, Igor Larionov	Ron Tugnutt	4:17	0-1
Nashville	Denis Arkhipov	Vladimir Orszagh, Andy Delmore	Marc Denis	2:45	0-1
Pittsburgh	Michal Rozsival	Jan Hrdina, Kris Beech	Ron Tugnutt	1:42	3-4
Detroit	Sergei Fedorov	Brendan Shanahan, Nicklas Lidstrom	Marc Denis	0:25	2-3
at Vancouver	Andrew Cassels	Todd Bertuzzi, Mattias Ohlund	Marc Denis	4:20	3-4
Washington	Peter Bondra	Michael Nylander, Kip Miller	Marc Denis	4:56	3-4
at Dallas	Pierre Turgeon	Scott Young, Sergei Zubov	Marc Denis	3:19	2-3
Calgary	Jarome Iginla	Craig Conroy	Marc Denis	4:52	2-3
at Edmonton	Brad Isbister	Mike York, Marc-Andre Bergeron	Marc Denis	2:29	3-4
St. Louis	Doug Weight		Fred Brathwaite	4:51	2-3
at St. Louis	Keith Tkachuk	Chris Pronger, Pavol Demitra	Marc Denis	4:17	1-2
San Jose	Marco Sturm	Patrick Marleau, Brad Stuart	Marc Denis	4:43	1-2
at St. Louis	Christian Backman	Keith Tkachuk, Jay McClement		3:49	2-3
Vancouver					2-3
	Wes Walz	Martin Skoula, Pavol Demitra	Ty Conklin	1:29	3-4
					3-4
		· · · · · · · · · · · · · · · · · · ·			3-4
		· · · · · · · · · · · · · · · · · · ·			1-2
					1-2
at NY Islanders	•	Mike Comrie	Fredrik Norrena	3:13	3-4
at Tampa Bay	Martin St. Louis	Steven Stamkos, Richard Petiot	Steve Mason	3:04	1-2
	Opponent Detroit at Anaheim at Minnesota Detroit Pittsburgh at San Jose Detroit Nashville Pittsburgh Detroit at Vancouver Washington at Dallas Calgary at Edmonton St. Louis San Jose at St. Louis Vancouver at Minnesota Anaheim Washington at San Jose Edmonton at Ny Islanders	OpponentGame-Winning GoalDetroitKirk Maltbyat AnaheimNiclas Havelidat MinnesotaSean O'DonnellDetroitSteve YzermanPittsburghAlexei Kovalevat San JoseMarco SturmDetroitLuc Robitaille (PP)NashvilleDenis ArkhipovPittsburghMichal RozsivalDetroitSergei Fedorovat VancouverAndrew CasselsWashingtonPeter Bondraat DallasPierre TurgeonCalgaryJarome Iginlaat EdmontonBrad IsbisterSt. LouisDoug Weightat St. LouisKeith TkachukSan JoseMarco Sturmat St. LouisChristian BackmanVancouverDaniel Sedinat MinnesotaWes WalzAnaheimChris Pronger (PP)WashingtonAlex Ovechkinat San JoseJoe Thornton (PP)EdmontonAndrew Coglianoat NY IslandersChris Campoli	OpponentGame-Winning GoalAssist(s)DetroitKirk MaltbySergei Fedorov, Jiri Fischerat AnaheimNiclas HavelidMarty McInnis, Anthony Hrkacat MinnesotaSean O'DonnellScott Pellerin, Brad BombardirDetroitSteve YzermanIgor LarionovPittsburghAlexei KovalevMartin Strakaat San JoseMarco SturmBryan Marchment, Jeff FriesenDetroitLuc Robitaille (PP)Nicklas Lidstrom, Igor LarionovNashvilleDenis ArkhipovVladimir Orszagh, Andy DelmorePittsburghMichal RozsivalJan Hrdina, Kris BeechDetroitSergei FedorovBrendan Shanahan, Nicklas Lidstromat VancouverAndrew CasselsTodd Bertuzzi, Mattias OhlundWashingtonPeter BondraMichael Nylander, Kip Millerat DallasPierre TurgeonScott Young, Sergei ZubovCalgaryJarome IginlaCraig Conroyat EdmontonBrad IsbisterMike York, Marc-Andre BergeronSt. LouisDoug WeightPavol Demitra, Keith TkachukSan JoseMarco SturmPatrick Marleau, Brad Stuartat St. LouisChristian BackmanKeith Tkachuk, Jay McClementVancouverDaniel SedinHenrik Sedinat MinnesotaWes WalzMartin Skoula, Pavol DemitraAnaheimChris Pronger (PP)Ryan Getzlaf, Mathieu SchneiderWashingtonAlex OvechkinTom Poti, Shaone Morrisonnat San JoseJoe Thornton (PP)Sandis Ozolinsh, Patrick MarleauEdmonton	OpponentGame-Winning GoalAssist(s)GoaltenderDetroitKirk MaltbySergei Fedorov, Jiri FischerRon Tugnuttat AnaheimNiclas HavelidMarty McInnis, Anthony HrkacMarc Denisat MinnesotaSean O'DonnellScott Pellerin, Brad BombardirRon TugnuttDetroitSteve YzermanIgor LarionovRon TugnuttPittsburghAlexei KovalevMartin StrakaRon TugnuttAlsan JoseMarco SturmBryan Marchment, Jeff FriesenRon TugnuttDetroitLuc Robitaille (PP)Nicklas Lidstrom, Igor LarionovRon TugnuttDetroitLuc Robitaille (PP)Nicklas Lidstrom, Igor LarionovRon TugnuttNashvilleDenis ArkhipovVladimir Orszagh, Andy DelmoreMarc DenisPittsburghMichal RozsivalJan Hrdina, Kris BeechRon TugnuttDetroitSergei FedorovBrendan Shanahan, Nicklas LidstromMarc Denisat VancouverAndrew CasselsTodd Bertuzzi, Mattias OhlundMarc DeniswashingtonPeter BondraMichael Nylander, Kip MillerMarc DenisAt DallasPierre TurgeonScott Young, Sergei ZubovMarc DenisCalgaryJarome IginlaCraig ConroyMarc DenisX1. LouisDoug WeightPavol Demitra, Keith TkachukFred BrathwaiteAt St. LouisKeith TkachukChris Pronger, Pavol DemitraMarc DenisSan JoseMarco SturmPatrick Marleau, Brad StuartMarc DenisSan JoseMarco SturmPascal Leclaire	OpponentGame-Winning GoalAssist(s)GoaltenderTimeDetroitKirk MaltbySergei Fedorov, Jiri FischerRon Tugnutt2.01at AnaheimNiclas HavelidMarty McInnis, Anthony HrkacMarc Denis2.13at MinnesotaSean O'DonnellScott Pellerin, Brad BombardirRon Tugnutt3:53DetroitSteve YzermanIgor LarionovRon Tugnutt1:00PittsburghAlexei KovalevMartin StrakaRon Tugnutt1:19at San JoseMarco SturmBryan Marchment, Jeff FriesenRon Tugnutt4:18DetroitLuc Robitaille (PP)Nicklas Lidstrom, Igor LarionovRon Tugnutt4:17NashvilleDenis ArkhipovVladimir Orszagh, Andy DelmoreMarc Denis2:45PittsburghMichal RozsivalJan Hrdina, Kris BeechRon Tugnutt1:42DetroitSergei FedorovBrendan Shanahan, Nicklas LidstromMarc Denis0:25at VancouverAndrew CasselsTodd Bertuzzi, Mattias OhlundMarc Denis0:25WashingtonPeter BondraMichael Nylander, Kip MillerMarc Denis4:56at DallasPierre TurgeonScott Young, Sergei ZubovMarc Denis3:19CalgaryJarome IginlaCraig ConroyMarc Denis4:52at EdmontonBrad IsbisterMike York, Marc-Andre BergeronMarc Denis4:52st. LouisDoug WeightPavol Demitra, Keith TkachukFred Brathwaite4:51at St. LouisChristian BackmanKeith T

OVERTIME LOSSES continued

OVERTIM		iiiiiaca				
Date	Opponent	Game-Winning Goal	Assist(s)	Goaltender	Time	Result
Apr. 5, 2009	Chicago	Kris Versteeg	Andrew Ladd	Steve Mason	3:10	0-1
Dec. 31, 2009	Nashville	David Legwand	Joel Ward	Mathieu Garon	0:28	1-2
Mar. 2, 2010	Vancouver	Christian Ehrhoff	Ryan Kesler, Alexandre Burrows	Steve Mason	1:33	3-4
Mar. 20, 2010	at Nashville	Cody Franson	Martin Erat, Colin Wilson	Steve Mason	1:54	0-1
Mar. 27, 2010	NY Islanders	Josh Bailey	John Tavares, Mark Streit	Mathieu Garon	2:58	3-4
Apr. 5, 2010	at St. Louis	Erik Johnson (PP)	Andy McDonald, David Perron	Mathieu Garon	3:59	1-2
Dec. 13, 2010	at Calgary	Jarome Iginla	Alex Tanguay, Cory Sarich	Mathieu Garon	3:49	2-3
Dec. 15, 2010	at Vancouver	Ryan Kesler (PP)	Daniel Sedin, Henrik Sedin	Mathieu Garon	3:30	2-3
Jan. 15, 2011	at Detroit	Johan Franzen	Henrik Zetterberg, Niklas Kronwall	Steve Mason	0:45	5-6
Mar. 9, 2011	St. Louis	Chris Stewart	Carlo Colaiacovo, Kevin Shattenkirk	Mathieu Garon	0:54	3-4
Mar. 31, 2011	at Washington	Jason Chimera	Brooks Laich, John Carlson	Steve Mason	2:30	3-4
Dec. 8, 2011	Nashville	Colin Wilson	Martin Erat	Curtis Sanford	1:45	3-4
Feb. 19, 2012	at NY Rangers	Derek Stepan	Michael Del Zotto, Marian Gaborik	Steve Mason	0:22	2-3
Feb. 7, 2013	Calgary	Alex Tanguay	Jarome Iginla, T.J. Brodie	Sergei Bobrovsky	1:07	3-4
Feb. 26, 2013	Dallas	Loui Eriksson	Derek Roy, Brenden Dillon	Sergei Bobrovsky	3:03	4-5
Mar. 1, 2013	at Chicago	Brent Seabrook	Jonathan Toews, Viktor Stalberg	Steve Mason	3:23	3-4
Nov. 12, 2013	at Washington	Alex Ovechkin	Marcus Johansson, John Carlson	Sergei Bobrovsky	1:34	3-4
Nov. 14, 2013	at Boston	Milan Lucic	Unassisted	Sergei Bobrovsky	4:11	2-3
Dec. 14, 2013	St. Louis	David Backes	Unassisted	Mike McKenna	0:22	3-4
Feb. 6, 2014	at Los Angeles	Robyn Regehr	Mike Richards, Jeff Carter	Sergei Bobrovsky	2:33	1-2
Apr. 1, 2014	Colorado	Gabriel Landeskog (PP)	Tyson Barrie, Nathan MacKinnon	Sergei Bobrovsky	4:27	2-3
Nov. 7, 2014	at Carolina	Elias Lindholm (PP)	Eric Staal, Victor Rask	Curtis McElhinney	4:22	2-3
Dec. 18, 2014	Washington	Eric Fehr	Mike Green	Sergei Bobrovsky	0:42	4-5
Apr. 6, 2015	at NY Rangers	Derek Stepan	Keith Yandle	Sergei Bobrovsky	4:10	3-4
Dec. 8, 2015	Los Angeles	Alec Martinez	Nick Shore, Dustin Brown	Curtis McElhinney	4:33	2-3
Dec. 12, 2015	NY Islanders	Kyle Okposo	Josh Bailey	Curtis McElhinney	2:16	2-3
Jan. 9, 2016	Carolina	Jordan Staal	Jaccob Slavin	Joonas Korpisalo	2:45	3-4
Feb. 16, 2016	at Boston	Loui Eriksson	Torey Krug, David Krejci	Joonas Korpisalo	0:33	1-2
Oct. 25, 2016	at Los Angeles	Alec Martinez	Tanner Pearson, Tyler Toffoli	Sergei Bobrovsky	1:14	2-3
Nov. 5, 2016	at St. Louis	Vladimir Tarasenko	Alexander Steen, Kevin Shattenkirk	Curtis McElhinney	4:17	1-2
Nov. 21, 2016	Colorado	Matt Duchene	Erik Johnson	Curtis McElhinney	1:49	2-3
Feb. 3, 2017	at Pittsburgh	Phil Kessel (PP)	Kris Letang, Justin Schultz	Sergei Bobrovsky	3:15	3-4
Feb. 28, 2017	at Montreal	Alex Galchenyuk (PP)	Shea Weber, Max Pacioretty	Sergei Bobrovsky	3:53	0-1
Mar. 30, 2017	at Carolina	Noah Hanifin	Jeff Skinner, Teuvo Teravainen	Joonas Korpisalo	2:16	1-2
Feb. 16, 2018	Philadelphia	Sean Couturier	Travis Konecny	Sergei Bobrovsky	1:52	1-2
Mar. 31, 2018	at Vancouver	Alexander Edler	Brandon Sutter	Joonas Korpisalo	1:21	4-5
Apr. 5, 2018	Pittsburgh	Phil Kessel	Unassisted	Sergei Bobrovsky	1:06	4-5

SHOOTOUT RECORD BY SEASON

HOME					ROA	D			OVE	RALI	_	
Season	GP	W	L	PTS	GP	W	L	PTS	GP	W	L	PTS
2005-06	3	3	0	6	8	5	3	13	11	8	3	19
2006-07	4	1	3	5	6	4	2	10	10	5	5	15
2007-08	6	2	4	8	5	1	4	6	11	3	8	14
2008-09	5	3	2	8	8	3	5	11	13	6	7	19
2009-10	8	2	6	10	4	0	4	4	12	2	10	14
2010-11	9	5	4	14	4	0	4	4	13	5	8	18
2011-12	3	1	2	4	6	3	3	9	9	4	5	13
2012-13	5	2	3	7	4	3	1	7	9	5	4	14
2013-14	2	0	2	2	5	5	0	10	7	5	2	12
2014-15	5	4	1	9	6	5	1	11	11	9	2	20
2015-16	7	5	2	12	3	1	2	4	10	6	4	16
2016-17	1	1	0	2	3	1	2	4	4	2	2	6
2017-18	6	5	1	11	4	1	3	5	10	6	4	16
TOTALS	64	34	30	98	66	32	34	98	130	66	64	196

^{*}Shootout began in 2005-06

SHOOTOUT RECORD BY TEAM

	HOI	ΜE		ROAD			OVERALL					
Team	GP	W	L	PTS	GP	W	L	PTS	GP	W	L	PTS
Anaheim	2	2	0	4	3	2	1	5	5	4	1	9
Arizona	2	1	1	3	2	1	1	3	4	2	2	6
Boston	3	1	2	4	2	0	2	2	5	1	4	6
Buffalo	0	0	0	0	1	1	0	2	1	1	0	2
Calgary	3	1	2	4	4	3	1	7	7	4	3	11
Carolina	1	1	0	2	1	1	0	2	2	2	0	4
Chicago	5	1	4	6	3	1	2	4	8	2	6	10
Colorado	1	0	1	1	2	0	2	2	3	0	3	3
Dallas	5	2	3	7	2	1	1	3	7	3	4	10
Detroit	5	2	3	7	9	5	4	14	14	7	7	21
Edmonton	4	4	0	8	3	2	1	5	7	6	1	13
Florida	4	3	1	7	2	1	1	3	6	4	2	10
Los Angeles	3	1	2	4	0	0	0	0	3	1	2	4
Minnesota	3	2	1	5	4	3	1	7	7	5	2	12
Montreal	2	1	1	3	1	1	0	2	3	2	1	5
Nashville	4	2	2	6	5	1	4	6	9	3	6	12
New Jersey	0	0	0	0	2	1	1	3	2	1	1	3
NY Islanders	3	2	1	5	3	2	1	5	6	4	2	10
NY Rangers	0	0	0	0	2	1	1	3	2	1	1	3
Ottawa	0	0	0	0	1	1	0	2	1	1	0	2
Philadelphia	3	3	0	6	0	0	0	0	3	3	0	6
Pittsburgh	3	2	1	5	2	0	2	2	5	2	3	7
St. Louis	3	1	2	4	3	0	3	3	6	1	5	7
San Jose	2	0	2	2	0	0	0	0	2	0	2	2
Tampa Bay	0	0	0	0	2	0	2	2	2	0	2	2
Toronto	0	0	0	0	1	1	0	2	1	1	0	2
Vancouver	2	1	1	3	5	3	2	8	7	4	3	11
Vegas	0	0	0	0	0	0	0	0	0	0	0	0
Washington	1	1	0	2	1	0	1	1	2	1	1	3
Winnipeg	0	0	0	0	0	0	0	0	0	0	0	0
TOTALS	64	34	30	98	66	32	34	98	130	66	64	196

SHOOTOUT WINS - 66

3110010						
Date	Opponent	Shootout Deciding Goal	Goaltender	Round	Shootout Score	Game Score
Oct. 28, 2005	Minnesota	Trevor Letowski	Dwayne Roloson	8th	2-1	2-1
Nov. 30, 2005	at Minnesota	Jaroslav Balastik	Manny Fernandez	3rd	1-0	3-2
Dec. 8, 2005	NY Islanders	David Vyborny	Rick DiPietro	1st	1-0	4-3
Jan. 20, 2006	St. Louis	Rick Nash	Curtis Sanford	2nd	1-0	4-3
Feb. 1, 2006	at Calgary	Jaroslav Balastik	Miikka Kiprusoff	1st	2-0	2-1
Feb. 2, 2006	at Edmonton	Jason Chimera	Jussi Markkanen	8th	4-3	2-1
Mar. 5, 2006	at Anaheim	Rick Nash	Jean-Sebastien Giguere	3rd	1-0	3-2
Mar. 25, 2006	at Detroit	Jaroslav Balastik	Chris Osgood	1st	1-0	5-4
Nov. 3, 2006	Calgary	Manny Malholtra	Jamie McLennan	11th	4-3	5-4
Jan. 30, 2007	at Vancouver	Nikolai Zherdev	Roberto Luongo	3rd	2-1	3-2
Mar. 2, 2007	at Dallas	Jason Chimera	Marty Turco	1st	1-0	3-2
Mar. 14, 2007	at Anaheim	David Vyborny	Jean-Sebastien Giguere	5th	1-0	5-4
Mar. 22, 2007	at Detroit	Sergei Fedorov	Chris Osgood	6th	3-2	2-1
Nov. 24, 2007	Detroit	Rick Nash	Chris Osgood	2nd	3-1	3-2
Jan. 12, 2008	Nashville	Nikolai Zherdev	Chris Mason	1st	1-0	2-1
Feb. 21, 2008	at Ottawa	Rick Nash	Ray Emery	1st	2-0	3-2
Nov. 7, 2008	Montreal	Kristian Huselius	Jaroslav Halak	1st	2-0	4-3
Dec. 11, 2008	Nashville	Jakub Voracek	Dan Ellis	3rd	2-1	2-1
Jan. 18, 2009	at Vancouver	Jason Williams	Roberto Luongo	1st	2-0	6-5
Feb. 19, 2009	at Toronto	Rick Nash	Justin Pogge	2nd	2-1	4-3
Mar. 12, 2009	Pittsburgh	Kristian Huselius	Marc-Andre Fleury	3rd	1-0	4-3
Apr. 8, 2009	at Chicago	Fedor Tyutin	Nikolai Khabibulin	2nd	1-0	4-3
Nov. 13, 2009	Anaheim	Kristian Huselius	Jean-Sebastien Giguere	1st	2-0	3-2
Nov. 16, 2009	Edmonton	Jakub Voracek	Nikolai Khabibulin	4th	2-1	3-2
Oct. 28, 2010	Edmonton	Rick Nash	Devan Dubnyk	1st	2-0	3-2
Dec. 6, 2010	Dallas	Kyle Wilson	Kari Lehtonen	3rd	2-1	3-2
Dec. 27, 2010	Minnesota	Kyle Wilson	Jose Theodore	2nd	3-1	4-3
Jan. 14, 2011	Detroit	Antoine Vermette	Joey MacDonald	4th	1-0	3-2
Mar. 29, 2011	Florida	Maksim Mayorov	Scott Clemmensen	2nd	1-0	3-2
Dec. 1, 2011	at Calgary	Rick Nash	Miikka Kiprusoff	3rd	1-0	4-3
Dec. 6, 2011	at Montreal	Rick Nash	Carey Price	2nd	1-0	3-2
Dec. 13, 2011	Vancouver	Rick Nash	Roberto Luongo	2nd	3-1	2-1
Mar. 18, 2012	at Calgary	Cam Atkinson	Miikka Kiprusoff	4th	1-0	2-1
Jan. 19, 2013	at Nashville	Derek Brassard	Pekka Rinne	6th	2-1	3-2
Mar. 5, 2013	Edmonton	Artem Anisimov	Devan Dubnyk	1st	2-0	4-3
Mar. 10, 2013	at Detroit	Matt Calvert	Jimmy Howard	2nd	2-1	3-2
Mar. 16, 2013	Phoenix	Artem Anisimov	Mike Smith	1st	2-0	1-0
	201	10 10 COLUMBUS BLUE I	ACKETS MEDIA CHIDE	/ DILLETACI	ITTC COM	

2018-19 COLUMBUS BLUE JACKETS MEDIA GUIDE / BLUEJACKETS.COM

SHOOTOUT WINS continued

Date	Opponent	Shootout Deciding Goal	Goaltender	Round	Shootout Score	Game Score
Apr. 13, 2013	at Minnesota	Mark Letestu	Niklas Backstrom	1st	2-0	3-2
Oct. 5, 2013	at NY Islanders	Cam Atkinson	Evgeni Nabokov	4th	2-1	3-2
Dec. 27, 2013	at New Jersey	Cam Atkinson	Martin Brodeur	3rd	1-0	2-1
Jan. 6, 2014	at NY Rangers	Mark Letestu	Henrik Lundqvist	1st	2-0	4-3
Jan. 18, 2014	at Buffalo	Ryan Johansen	Ryan Miller	3rd	1-0	4-3
Mar. 15, 2014	at Minnesota	Ryan Johansen	Darcy Kuemper	4th	3-2	2-1
Dec. 4, 2014	at Florida	Ryan Johansen	Roberto Luongo	4th	1-0	4-3
Dec. 13, 2014	Pittsburgh	Ryan Johansen	Thomas Greiss	2nd	2-1	4-3
Dec. 16, 2014	at Detroit	Boone Jenner	Jimmy Howard	3rd	2-1	1-0
Dec. 20, 2014	Chicago	Jack Johnson	Corey Crawford	9th	2-1	3-2
Mar. 10, 2015	at Carolina	Ryan Johansen	Cam Ward	3rd	1-0	4-3
Mar. 13, 2015	Edmonton	Alexander Wennberg	Ben Scrivens	5th	1-0	5-4
Mar. 18, 2015	at Edmonton	Alexander Wennberg	Ben Scrivens	3rd	2-1	4-3
Apr. 2, 2015	NY Islanders	Mark Letestu	Jaroslav Halak	1st	2-0	4-3
Apr. 11, 2015	at NY Islanders	Cam Atkinson	Jaroslav Halak	4th	2-1	5-4
Dec. 19, 2015	Philadelphia	Brandon Dubinsky	Steve Mason	6th	2-1	3-2
Jan. 2, 2016	Washington	Ryan Johansen	Braden Holtby	3rd	2-1	5-4
Feb. 4, 2016	at Vancouver	Alexander Wennberg	Ryan Miller	3rd	1-0	2-1
Feb. 11, 2016	Anaheim	Cam Atkinson	Frederik Andersen	1st	2-0	4-3
Feb. 27, 2016	Florida	Brandon Dubinsky	Roberto Luongo	3rd	1-0	4-3
Mar. 22, 2016	Philadelphia	Boone Jenner	Steve Mason	5th	1-0	3-2
Dec. 3, 2016	at Arizona	Cam Atkinson	Mike Smith	1st	2-0	3-2
Dec. 20, 2016	Los Angeles	Sam Gagner	Peter Budaj	2nd	2-1	3-2
Oct. 30, 2017	Boston	Artemi Panarin	Tuukka Rask	2nd	2-0	4-3
Nov. 11, 2017	at Detroit	Jack Johnson	Jimmy Howard	9th	2-1	2-1
Nov. 28, 2017	Carolina	Cam Atkinson	Scott Darling	1st	2-0	3-2
Dec. 23, 2017	Philadelphia	Pierre-Luc Dubois	Brian Elliott	3rd	1-0	2-1
Jan. 7, 2018	Florida	Josh Anderson	James Reimer	7th	3-2	3-2
Jan. 18, 2018	Dallas	Artemi Panarin	Ben Bishop	2nd	1-0	2-1

SHOOTOUT LOSSES - 64

300010	O I FO22E2 -	04				
Date	Opponent	Shootout Deciding Goal	Goaltender	Round	Shootout Score	Game Score
Dec. 20, 2005	at Detroit	Jason Williams	Pascal Leclaire	2nd	1-2	3-4
Jan. 7, 2006	at Colorado	Alex Tanguay	Pascal Leclaire	4th	1-2	2-3
Apr. 7, 2006	at Detroit	Tomas Holmstrom	Marc Denis	5th	0-1	5-6
Nov. 22, 2006	St. Louis	Bill Guerin	Pascal Leclaire	4th	0-1	3-4
Dec. 14, 2006	at Phoenix	Mike Comrie	Fredrik Norrena	3rd	0-1	4-5
Jan. 9, 2007	St. Louis	Lee Stempniak	Fredrik Norrena	3rd	2-3	3-4
Feb. 20, 2007	at St. Louis	Lee Stempniak	Fredrik Norrena	1st	0-2	4-5
Feb. 25, 2007	Nashville	Alexander Radulov	Ty Conklin	1st	0-1	3-4
Oct. 17, 2007	Dallas	Jussi Jokinen	Fredrik Norrena	2nd	0-1	2-3
Nov. 1, 2007	at Anaheim	Mathieu Schneider	Fredrik Norrena	2nd	0-1	1-2
Nov. 10, 2007	at Nashville	Martin Erat	Fredrik Norrena	2nd	0-1	3-4
Nov. 18, 2007	Detroit	Johan Franzen	Pascal Leclaire	5th	2-3	4-5
Dec. 3, 2007	Dallas	Niklas Hagman	Pascal Leclaire	5th	2-3	1-2
Feb. 10, 2008	Los Angeles	Patrick O'Sullivan	Pascal Leclaire	4th	1-2	2-3
Mar. 2, 2008	at Edmonton	Ales Hemsky	Pascal Leclaire	2nd	0-1	3-4
Mar. 30, 2008	at Chicago	Patrick Kane	Fredrik Norrena	1st	0-1	4-5
Nov. 1, 2008	Chicago	Jonathan Toews	Fredrik Norrena	1st	0-1	3-4
Nov. 15, 2008	at Minnesota	Marek Zidlicky	Steve Mason	2nd	0-2	2-3
Dec. 18, 2008	at Dallas	Brad Richards	Pascal Leclaire	1st	0-2	5-6
Jan. 21, 2009	at Calgary	Todd Bertuzzi	Steve Mason	3rd	0-1	4-5
Feb. 16, 2009	Dallas	James Neal	Steve Mason	2nd	0-1	2-3
Mar. 28, 2009	at St. Louis	David Perron	Steve Mason	4th	1-2	3-4
Apr. 4, 2009	at Nashville	Ville Koistinen	Steve Mason	3rd	0-1	4-5
Oct. 30, 2009	Pittsburgh	Sidney Crosby	Steve Mason	2nd	0-1	3-4
Nov. 4, 2009	San Jose	Dan Boyle	Steve Mason	2nd	0-1	2-3
Nov. 21, 2009	at Nashville	David Legwand	Steve Mason	2nd	1-2	3-4
Nov. 28, 2009	Calgary	Jamie Lundmark	Steve Mason	4th	2-3	3-4
Dec. 1, 2009	at Chicago	Brent Seabrook	Steve Mason	11th	1-2	3-4
Dec. 10, 2009	at Nashville	Steve Sullivan	Mathieu Garon	5th	2-3	3-4
Dec. 17, 2009	Phoenix	Robert Lang	Mathieu Garon	3rd	1-2	1-2
Dec. 29, 2009	at NY Islanders	Rob Schremp	Steve Mason	3rd	0-1	1-2
Feb. 14, 2010	Chicago	Troy Brouwer	Mathieu Garon	4th	1-2	4-5
Apr. 9, 2010	Detroit	Todd Bertuzzi	Steve Mason	4th	1-2	0-1
Dec. 1, 2010	Nashville	Steve Sullivan	Steve Mason	2nd	0-1	3-4
Jan. 18, 2011	at Tampa Bay	Ryan Malone	Mathieu Garon	4th	0-1	2-3
Feb. 16, 2011	Los Angeles	Jarrett Stoll	Mathieu Garon	2nd	0-1	3-4
Mar. 1, 2011	at Vancouver	Raffi Torres	Steve Mason	8th	2-3	1-2

SHOOTOUT LOSSES continued

Date	Opponent	Shootout Deciding Goal	Goaltender	Round	Shootout Score	Game Score
Mar. 7, 2011	at St. Louis	Alexander Steen	Steve Mason	4th	2-3	4-5
Mar. 15, 2011	Boston	Tyler Seguin	Steve Mason	1st	0-1	2-3
Mar. 22, 2011	at Colorado	Milan Hejduk	Steve Mason	1st	0-1	4-5
Apr. 1, 2011	Chicago	Viktor Stalberg	Mathieu Garon	3rd	0-1	3-4
Oct. 12, 2011	Colorado	Matt Duchene	Steve Mason	2nd	1-2	2-3
Nov. 17, 2011	at Boston	David Krejci	Curtis Sanford	3rd	1-2	1-2
Nov. 23, 2011	at New Jersey	Ilya Kovalchuk	Curtis Sanford	1st	0-2	1-2
Dec. 27, 2011	Calgary	Jarome Iginla	Steve Mason	1st	0-1	1-2
Jan. 21, 2012	at Detroit	Valtteri Filppula	Curtis Sanford	4th	0-1	2-3
Jan. 21, 2013	Detroit	Damien Brunner	Sergei Bobrovsky	4th	0-1	3-4
Mar. 12, 2013	Vancouver	Mason Raymond	Sergei Bobrovsky	3rd	0-1	1-2
Mar. 14, 2013	Chicago	Patrick Kane	Sergei Bobrovsky	2nd	1-2	1-2
Mar. 26, 2013	at Vancouver	Maxim Lapierre	Sergei Bobrovsky	3rd	0-1	0-1
Nov. 15, 2013	Montreal	David Desharnais	Curtis McElhinney	2nd	0-1	2-3
Mar. 13, 2014	San Jose	Joe Pavelski	Sergei Bobrovsky	2nd	0-1	3-4
Nov. 21, 2014	Boston	Alex Khokhlachev	Sergei Bobrovsky	7th	0-1	3-4
Feb. 22, 2015	at NY Rangers	Rick Nash	Curtis McElhinney	3rd	1-2	3-4
Dec. 4, 2015	Florida	Aleksander Barkov	Sergei Bobrovsky	4th	1-2	1-2
Jan. 23, 2016	at Boston	Ryan Spooner	Joonas Korpisalo	1st	0-2	2-3
Feb. 9, 2016	NY Islanders	Cal Clutterbuck	Joonas Korpisalo	4th	1-2	2-3
Feb. 23, 2016	at Detroit	Riley Sheahan	Curtis McElhinney	2nd	0-2	1-2
Nov. 26, 2016	at Florida	Aleksander Barkov	Sergei Bobrovsky	2nd	0-1	1-2
Mar. 23, 2017	at Washington	T.J. Oshie	Sergei Bobrovsky	1st	0-1	1-2
Nov. 4, 2017	at Tampa Bay	Steven Stamkos	Sergei Bobrovsky	3rd	0-1	4-5
Dec. 21, 2017	at Pittsburgh	Kris Letang	Sergei Bobrovsky	4th	1-2	2-3
Dec. 27, 2017	at Pittsburgh	Evgeni Malkin	Sergei Bobrovsky	1st	0-2	4-5
Jan. 30, 2018	Minnesota	Zach Parise	Sergei Bobrovsky	4th	1-2	2-3

ALL-TIME INDIVIDUAL SHOOTOUT STATISTICS

Player	Rd. 1	Rd. 2	Rd. 3	Rd. 4	Rd. 5	Rd. 6	Rd. 7	Rd. 8	Rd. 9	Rd. 10	Rd. 11	Total	S Pct.	GWG
J. Anderson	•••	•••				•••		1-1		•••		1-of-1	1.000	1
A. Anisimov	3-5	2-5	0-2		•••							5-of-12	.417	2
C. Atkinson	7-25	2-5	1-3	3-3	•••							13-of-36	.361	7
J. Balastik	5-8	•••	1-1	•••								6-of-9	.667	3
B. Berard	•••	•••		•••			0-1					0-of-1	.000	0
O. Bjorkstrand	0-1	0-1	1-2	0-2	•••							1-of-6	.167	0
D. Brassard		1-2	0-3	0-1		1-1						2-of-7	.286	1
G. Brule		0-1	0-1		0-1	0-1						0-of-4	.000	0
M. Calvert		1-4	0-2	0-3			0-1					1-of-10	.100	1
A. Carter							1-1					1-of-1	1.000	0
J. Carter	0-1		0-1									0-of-2	.000	0
J. Chimera	1-1	0-2		0-1	0-1			1-2			0-1	2-of-8	.250	2
K. Connauton						0-1						0-of-1	.000	0
D. Dorsett		0-1										0-of-1	.000	0
B. Dubinsky	•••	1-4	1-2		0-1	1-1	0-1					3-of-9	.333	2
P. Dubois	0-1		1-1	0-1								1-of-3	.333	1
A. Eriksson										0-1		0-of-1	.000	0
S. Fedorov	0-1	0-2	0-2	0-1	1-2	1-1						2-of-9	.222	1
N. Filatov	0-1	1-3										1-of-4	.250	0
N. Foligno			0-3	0-1	0-1			0-1				0-of-6	.000	0
A. Foote			0-1									0-of-1	.000	0
D. Fritsche						0-1						0-of-1	.000	0
S. Gagner	0-1	2-3										2-of-4	.500	1
C. Glencross				1-1								1-of-1	1.000	0
R. Hainsey	0-1											0-of-1	.000	0
M. Hannikainen							0-1					0-of-1	.000	0
M. Hartigan			1-2									1-of-2	.500	0
J. Hrdina				0-1		0-1						0-of-2	.000	0
K. Huselius	4-14	0-1	3-8									7-of-23	.304	3
B. Jenner			1-2	0-3	1-1		0-1	•••				2-of-7	.286	2
R. Johansen	1-5	5-14	3-6	2-3	0-1							11-of-29	.379	6
J. Johnson			0-3	0-1		1-1			2-2			3-of-7	.429	2
J. Jokinen	0-1		0-1									0-of-2	.000	0
Z. Konopka		0-1										0-of-1	.000	0
T. Kubalik		0-1		•••	•••	•••	•••	•••	•••	•••		0-of-1	.000	0
M. Letestu	 5-13	3-6	 2-3	•••	•••	•••	•••		•••	•••	•••	10-of-22	.455	3
T. Letowski	0-13			0-1	•••	•••	 1-1	 1-1	•••	•••	•••	2-of-4	.500	1
J. Lindstrom	0-1	•••	•••		•••	•••			•••	•••	•••	0-of-1	.000	0
J. LIHUSHOIH	0-1	•••	•••	•••	•••	•••	•••	•••	•••	•••	•••	0-01-1	.000	U

ALL-TIME INDIVIDUAL SHOOTOUT STATISTICS continued Player Rd. 1 Rd. 2 Rd. 3 Rd. 4 Rd. 5 Rd. 6 Rd. 7 Rd. 8 Rd. 9 Rd. 10 Rd. 11 D. MacKenzie .	Total 0-of-1	S Pct.	
Player Rd. 1 Rd. 2 Rd. 3 Rd. 4 Rd. 5 Rd. 6 Rd. 7 Rd. 8 Rd. 9 Rd. 10 Rd. 11 D. MacKenzie 0-1		C Det	
D. MacKenzie 0-1			CINIC
M M II .			GWG
M. Mainotra U-I I-I		.000	0
	1-of-2	.500	1
a will	1-of-2	.500	1
	0-of-2	.000	0
	0-of-3	.000	0
	1-of-1	1.000	0
	26-of-67	.388	9
,	0-of-3	.000	0
	0-of-1	.000	0
	6-of-10	.600	2
	1-of-4	.250	0
A. Picard 0-1	0-of-1	.000	0
G. Platt 0-1	0-of-1	.000	0
V. Prospal 0-1	0-of-1	.000	0
K. Russell	0-of-1	.000	0
	0-of-1	.000	0
	0-of-2	.000	0
	0-of-1	.000	0
	0-of-1	.000	0
	4-of-11	.364	1
	0-of-4	.000	0
	0-of-2	.000	0
	2-of-11	.182	1
	3-of-12	.250	2
D.V. I	6-of-19	.316	2
			3
7 W 1.	6-of-20	.300	
	0-of-1	.000	0
W Mill	2-of-7	.286	1
K. Wilson 1-4 1-1	2-of-5	.400	2
	1-of-3	.333	0
	0-of-1	.000	0
	8-of-19	.421	2
Total 44-130 43-130 30-104 12-41 6-19 4-11 2-9 3-8 2-4 0-2 1-2 14	8-of-461	.321	66
Goaltender Rd. 1 Rd. 2 Rd. 3 Rd. 4 Rd. 5 Rd. 6 Rd. 7 Rd. 8 Rd. 9 Rd. 10 Rd. 11	Total	SV Pct.	RECORD
S. Bobrovsky 25-34 26-34 18-23 10-14 6-7 4-5 3-4 3-3 2-2 9	97-of-126	.770	21-13
	3-of-5	.600	1-1
M. Denis 3-4 4-4 3-3 1-2 1-2 1-1 0-1 1-1 1	14-of-18	.778	3-1
	2-of-3	.667	1-0
J	18-of-30	.600	3-6
	21-of-26	.808	6-2
· ·	39-of-59	.661	8-8
	55-of-100	.650	12-19
	15-of-23	.652	5-3
-	13-01-23 21-of-34	.618	3-3
M.D.,,,, 11 01 11 11 11 11 11	7-01-34 7-0f-8	.618 .875	3-8 1-0
C Comford 4.5 2.5 2.4 0.1			
	10-of-15 2-of-447	.667 .698	2-3 66-64

RI	FC	OR	SD	RY	DI	/ISI	ON
	_	\mathbf{v}	1	$\boldsymbol{\nu}$	$\boldsymbol{\nu}$,,,,,,,,,,,,,,,,,,,,,,,,,,,,,,,,,,,,,,,	\mathbf{v}

Year	Central	Pacific	Northwest	Vs. West	Northeast	Atlantic	Southeast / METRO*	Vs. East
2000-01	6-10-2-2	8-9-1-2	5-12-1-1	19-31-4-5	3-0-3-0	1-4-2-1	5-4-0-0	9-8-5-1
2001-02	5-9-3-3	6-14-0-0	4-14-1-1	15-37-4-4	2-5-1-0	4-0-3-1	1-5-0-0	7-10-4-1
2002-03	5-13-2-0	7-11-1-1	8-8-3-1	20-32-6-2	3-3-0-0	5-3-0-0	1-4-2-1	9-10-2-1
2003-04	9-13-0-2	5-10-4-1	6-11-2-1	20-34-6-4	0-4-1-0	2-2-1-0	3-5-0-0	5-11-2-0
2005-06	14-15-3	8-12-0	8-11-1	30-38-4	0-0-0	4-1-0	1-4-0	5-5-0
2006-07	11-17-4	10-9-1	8-10-2	29-36-7	3-2-0	1-4-0	0-0-0	4-6-0
2007-08	11-18-3	9-5-6	8-10-2	28-33-11	3-2-0	0-0-0	3-1-1	6-3-1
2008-09	10-10-4	6-12-2	12-6-2	28-28-8	5-0-0	3-3-1	5-0-1	13-3-2
2009-10	7-9-8	9-9-2	8-10-2	24-28-12	2-3-0	0-3-3	6-1-0	8-7-3
2010-11	8-11-5	8-11-1	7-9-4	23-31-10	3-2-1	4-2-0	4-0-2	11-4-3
2011-12	5-17-2	9-11-0	9-9-2	23-37-4	2-4-1	1-2-2	3-3-0	6-9-3
2012-13	9-6-3	8-6-1	7-5-3	24-17-7	•••	•••	•••	
2013-14	6-6-2	7-5-2		13-11-4	•••	14-8-2	16-13-1*	30-21-3
2014-15	8-6-0	8-6-0		16-12-0	•••	11-12-1	15-11-4*	26-23-5
2015-16	6-8-0	8-5-1		14-13-1	•••	9-11-4	11-16-3*	20-27-7
2016-17	8-4-2	9-4-1		17-8-3	•••	15-7-2	18-9-3*	33-16-5
2017-18	7-6-1	8-7-1		15-13-2	•••	16-7-1	14-10-4*	30-17-5
Total	135-178-51	133-146-28	90-115-29	358-439-108	26-25-7	90-69-24	106-86-22	222-180-53

RECORD BY MONTH

Year	October	November	December	January	February	March	April
2000-01	3-8-0-1	4-8-1-0	5-6-3-1	5-4-0-2	3-5-3-2	5-6-2-0	3-2-0-0
2001-02	1-7-4-0	6-6-1-1	3-9-1-0	4-9-1-0	1-3-1-2	5-8-0-2	2-5-0-0
2002-03	3-5-1-0	6-6-1-2	4-8-1-0	7-6-2-0	3-7-1-0	5-8-1-1	1-2-1-0
2003-04	3-6-0-1	4-6-3-0	2-9-1-2	6-6-3-0	4-7-1-1	5-10-0-0	1-1-0-0
2005-06	4-8-0	3-10-0	5-8-1	8-4-1	3-3-0	7-7-1	5-3-1
2006-07	3-5-1	3-10-1	9-5-2	6-6-1	3-7-2	8-6-0	1-3-0
2007-08	7-3-1	4-7-3	7-5-2	7-7-0	5-5-3	4-6-3	0-3-0
2008-09	4-6-0	6-4-3	7-6-1	7-5-1	7-4-1	9-4-2	1-2-2
2009-10	6-5-1	7-4-3	2-9-5	7-8-0	3-2-1	7-4-3	0-3-2
2010-11	6-4-0	8-4-0	6-7-3	3-6-2	8-3-1	3-7-6	0-4-1
2011-12	2-9-1	4-6-2	4-8-2	3-8-1	5-7-1	9-7-0	2-1-0
2012-13	0-0-0	0-0-0	0-0-0	2-5-1	3-7-2	10-2-4	9-3-0
2013-14	5-6-0	5-8-3	7-5-1	10-4-0	2-2-1	9-5-1	5-2-1
2014-15	4-6-0	2-9-2	10-1-1	5-8-0	5-7-1	11-4-0	5-0-1
2015-16	2-10-0	8-5-0	4-7-3	5-5-2	7-3-3	4-9-0	4-1-0
2016-17	3-3-1	9-2-3	14-0-0	7-7-0	6-4-2	10-4-2	1-4-0
2017-18	8-4-0	8-4-1	6-7-2	5-4-1	5-7-1	12-3-1	1-1-1
Total	64-95-12	87-99-30	95-100-32	97-102-18	73-83-30	123-100-29	41-40-10

RECORD BY DAY OF THE WEEK

Year	Monday	Tuesday	Wednesday	Thursday	Friday	Saturday	Sunday
2000-01	2-4-0-0	4-2-1-1	4-8-3-3	4-4-2-0	5-5-0-0	5-10-2-1	4-6-1-1
2001-02	3-8-2-0	2-6-1-0	2-7-0-1	2-8-1-3	7-3-1-0	4-12-2-1	2-3-1-0
2002-03	1-8-1-0	2-7-1-1	4-4-2-0	9-5-0-0	3-6-2-0	8-9-2-1	2-3-0-1
2003-04	2-4-1-0	2-5-2-1	3-9-1-0	3-10-0-1	6-4-0-1	7-12-1-1	2-1-3-0
2005-06	3-2-1	3-5-1	7-7-0	4-5-0	7-11-1	7-8-1	4-5-0
2006-07	2-2-0	7-4-2	2-6-1	4-4-1	8-10-2	7-12-0	3-4-1
2007-08	1-2-2	4-6-1	7-6-1	6-4-1	7-4-2	6-9-1	3-5-4
2008-09	2-1-2	7-7-1	6-2-1	6-2-1	9-5-0	10-9-4	1-5-1
2009-10	6-4-1	4-8-3	2-4-1	7-7-3	3-1-2	7-10-4	3-1-1
2010-11	4-0-2	5-5-4	5-1-4	3-6-1	7-10-1	9-6-1	1-7-0
2011-12	1-4-0	8-9-1	1-2-2	5-8-2	5-4-0	7-12-1	2-7-1
2012-13	3-1-1	3-2-3	1-1-0	4-4-2	3-2-1	6-4-0	4-3-0
2013-14	6-3-0	8-6-2	2-1-0	7-5-3	6-8-1	11-6-1	3-3-0
2014-15	2-2-1	8-9-0	3-2-0	8-2-1	8-5-2	12-12-0	1-3-1
2015-16	2-6-0	7-8-4	3-1-0	5-7-0	6-7-1	11-7-3	0-4-0
2016-17	2-1-1	12-3-2	2-2-0	5-8-2	11-1-1	10-7-2	8-2-0
2017-18	6-3-0	11-5-1	3-1-1	8-5-2	8-6-1	7-8-2	2-2-0
TOTAL	48-55-15	97-97-33	57-64-21	90-94-26	109-92-19	134-153-31	45-64-16

HOME Total Tota	RECO	RD IN I	BACK-TO	D-BACK G	AMES							* Includes SO Goals								
2000-01 3-1-04		HOME			RO	AD			OVER#	NLL										
2001-02 1-2-0-0 0-1-0-2 1-3-0-2 0-1-0-2 1-3-0-2 0-1-0-2 1-3-0-2 0-1-0-2 1-3-0-2 0-1-0-2 1-3-0-2 0-1-0-2 1-3-	Year	1st Game	2nd Game	Total	1s	t Game	2nd Game	Total	1st Ga	me 2nd	l Game	Total								
2000-30 2-1-00 2-2-00 6-5-1-1 4-6-10 2-9-10 6-15-20 7-8-2-1 3-1-10 1-16-2-1	2000-01	3-1-0-1	0-3-1-2	3-4-1-3	3	-9-1-2	2-10-2-0	5-19-3-2	6-10-1	-3 2-	13-3-2	8-23-4-5								
2003-09 32-14 33-0-0 65-1-1 46-1-0 29-1-0 615-20 79-1-2 512-1-0 12-20-31 2005-09 7-20 23-0 95-0 43-3 68-0 10-11-3 2005-09 45-1 42-1 87-2 65-0 310-1 915-1 2005-09 45-1 42-1 87-2 65-0 310-1 2005-09 45-1 42-1 87-2 65-0 2005-09 45-1 42-1 87-2 72-2 2005-09 81-1 42-1 42-1 87-2 2005-09 81-1 42-1 42-1 42-1 43-2 2005-09 81-1 42-1 42-1 43-2 2005-09 81-1 42-1 42-1 43-2 2005-09 81-1 42-1 43-1 2005-10 43-1 32-1 43-2 2005-10 43-1 32-1 32-1 2005-10 43-1 32-1 32-1 2005-10 43-1 32-1 32-1 2005-10 43-1 32-1 32-1 2005-10 43-1 32-1 32-1 2005-10 43-1 32-1 32-1 2005-10 43-1 32-1 32-1 2005-10 43-1 32-1 32-1 2005-10 43-1 32-1 32-1 2005-10 43-1 32-1 32-1 2005-10 43-1 32-1 32-1 2005-10 43-1 32-1 32-1 2005-10 43-1 32-1 32-1 2005-10 43-1 32-1 32-1 2005-10 43-1 32-1 32-1 2007-10 79-38-8 36-36-12 108-74-20 2005-10 68-10 68-10 23-1 2005-10 68-10 68-10 68-2 2005-10 68-11 68-1 68-2 2005-10 68-11 68-2 20-2	2001-02		0-1-0-2		5	-5-0-0	3-7-0-0	8-12-0-0	6-7-0	-0 3-	8-0-2	9-15-0-2								
2005-00	2002-03	2-1-0-0	2-2-0-0	4-3-0-0	2	-8-2-0	5-5-0-1	7-13-2-1	4-9-2	-0 7-	-7-0-1	11-16-2-1								
2006-07	2003-04	3-2-1-1	3-3-0-0	6-5-1-1	4	-6-1-0	2-9-1-0	6-15-2-0	7-8-2	-1 5-	12-1-0	12-20-3-1								
2007:08	2005-06	7-2-0	2-3-0	9-5-0		4-3-3	6-8-0	10-11-3	11-5-	3 8	-11-0	19-16-3								
2008-09 81-0 4-3-1 124-1 4-5-2 3-6-3 7.11-5 12-6-2 7-9-4 191-5-6 12009-10 5-1-2 0-0-0 5-1-2 2-2-0 4-4-4 6-6-4 7-3-2 4-4-4 17-7-6 191-11 14-0 3-4-1 4-8-1 5-5-3 6-3-1 118-4 6-9-3 9-7-2 15-16-5 191-12 14-0 13-1-1 3-7-1 3-7-2 2-8-1 5-15-1 5-11-0 3-11-2 8-2-2 191-12 14-0 13-1-1 3-7-1 3-5-2 7-2-0 197-2 7-8-2 10-6-1 3-11-2 8-2-2 101-13 4-1-0 1-0-0 5-1-0 2-4-0 3-7-0 5-11-0 6-5-0 4-7-0 10-12-0 1	2006-07	4-5-1	4-2-1	8-7-2		6-5-0	3-10-1	9-15-1	10-10	-1 7	-12-2	17-22-3								
2009-10 5-1-2 0-0-0 5-1-2 0-0-0 5-1-2 22-0 4-4-4 6-6-4 7-32 4-4-4 117-6 12010-11 1-4-0 3-4-1 4-8-1 5-5-3 6-3-1 118-4 6-9-3 9-7-2 15-16-5 2011-12 24-0 1-3-1 37-1 37-0 28-1 51-15-1 5-11-0 3-11-2 8:22-2 2012-12 24-0 1-3-1 37-1 37-0 28-1 51-15-1 5-11-0 3-11-2 8:22-2 2012-12 14-0 1-0-0 5-1-0 24-0 37-0 5-11-0 6-5-0 4-7-0 10-12-0 10-12-2 2013-14 4-3-0 3-4-1 7-7-1 3-5-2 7-2-0 10-7-2 7-8-2 10-6-1 17-14-3 2015-16 4-3-1 3-1-1 7-4-2 5-5-0 4-8-1 91-1 9-8-1 7-9-2 10-6-1 17-14-3 2015-16 4-3-1 3-1-1 7-4-2 5-5-0 4-8-1 91-1 9-8-1 7-9-2 10-6-1 17-14-3 2015-16 4-3-1 3-1-1 10-3-1 5-3-2 7-4-3 12-15- 12-10-2 10-7-2 8-10-1 18-7-3 2017-18 7-2-0 3-1-1 10-3-1 5-3-2 7-4-3 12-15- 12-10-2 10-7-2 8-10-1 18-7-3 2017-18 7-2-0 4-2-0 110-3-0 5-8-5-19 8-10-8-23 133-193-42 135-123-27 10-44-35 241-267-62 2017-18 7-2-0 4-2-0 11-6-0 3-5-0 4-61 8-23 133-193-42 135-123-27 10-44-35 241-267-62 2017-18 7-2-0 8-10-1 10-3-1 5-3-2 7-4-3 13-193-42 135-123-27 10-44-35 241-267-62 2010-10-1 10-1-0 10-1 10-1 10-1 10-1 1	2007-08	4-0-0	3-1-0	7-1-0		3-5-0	1-4-3	4-9-3	7-5-0	0 4	1-5-3	11-10-3								
2010-11 1-4-0 3-4-1 4-8-1 5-5-3 6-3-1 118-4 6-9-3 9-7-2 15-16-5	2008-09	8-1-0	4-3-1	12-4-1		4-5-2	3-6-3	7-11-5	12-6-	-2 7	7-9-4	19-15-6								
2011-12 2-4-0 1-3-1 37-1 37-0 2-8-1 5-15-1 5-15-0 3-11-2 8-22-2 2013-14 4-10 1-0-0 5-1-0 2-4-0 37-0 5-11-0 6-5-0 47-0 101-20 2013-14 4-3-0 3-4-1 77-1 3-5-2 72-0 10-7-2 10-7-2 8-10-1 17-14-3 2015-16 4-3-1 3-1-1 77-1 3-5-2 72-0 10-7-2 10-7-2 8-10-1 18-17-3 2015-16 4-3-1 3-1-1 7-4-2 5-5-0 4-8-1 19-13-1 19-3-1 19-3-1 79-2 10-6-1 18-17-3 2015-16 4-3-1 3-1-1 7-4-2 5-5-0 4-8-1 19-13-1 19-3-1 19-3-1 19-3-1 19-3-1 19-3-1 19-3-1 10-3-1 5-3-2 7-4-3 12-7-5 12-5-2 10-5-4 12-10-6 17-3 2017-16 72-0 3-1-1 10-3-1 5-3-2 7-4-3 12-7-5 12-5-2 10-5-4 12-10-6 17-3 10-7-0 8-1 18-15-1 10-7-0 18-15-1 10-7-0 18-	2009-10	5-1-2	0-0-0	5-1-2		2-2-0	4-4-4	6-6-4	7-3-2	2 4	1-4-4	11-7-6								
2013-14 4-1-0 1-0-0 5-1-0 2-4-0 3-7-0 5-11-0 6-5-0 4-7-0 1012-0 2013-14 4-2-0 3-4-1 77-1 3-5-2 7-2-0 10-7-2 7-8-2 10-6-1 1714-13 2014-15 4-4-1 23-0 6-7-1 6-3-1 6-7-1 12-10-2 10-7-2 8-10-1 18-17-3 2016-15 4-3-1 3-1-1 7-4-2 5-5-0 4-8-1 9-13-1 9-8-1 7-9-2 16-17-3 2016-17 7-2-0 3-1-1 10-3-1 5-3-2 7-4-3 12-7-5 10-5-0 8-10-1 18-17-3 2016-17 7-2-0 3-1-1 10-3-1 5-3-2 7-4-3 12-7-5 10-5-0 8-1 18-17-3 12-17-5 10-7-2 8-10-1 18-17-3 2016-17 7-2-0 3-1-1 10-3-1 10-3-1 5-3-2 7-4-3 12-7-5 10-7-0 8-1 18-15-1 10-7-0 18-1 18-15-1 10-7-0 18-1 18-15-1 10-7-0 18-1 18-15-1 10-7-0 18-1 18-15-1 10-7-0 18-1 18-15-1 10-7-0 18-1 18-15-1 10-7-0 18-1 18-15-1 10-7-0 18-1 18-15-1 10-7-0 18-1 18-15-1 10-7-0 18-1 18-15-1 10-7-0 18-1 18-15-1 10-7-0 18-1-1 10-7-0 18-1 18-15-1 10-7-0 18-15-1 18-15-1 10-7-0 18-15-1 18-15-1 10-7-0 18-15-1 18-15-1 10-7-0 18-15-1 18-15-1 10-7-0 18-15-1 18-15-1 10-7-0 18-15-1 18-15-1 10-7-0 18-15-1 1	2010-11	1-4-0	3-4-1	4-8-1		5-5-3	6-3-1	11-8-4	6-9-	3 9	9-7-2	15-16-5								
2013+13	2011-12	2-4-0	1-3-1	3-7-1		3-7-0	2-8-1	5-15-1	5-11-	0 3	-11-2	8-22-2								
2014-15 4-4-1 23-0 65-71 63-71 63-71 72-10 19-72 81-01 18-17-3 1016-17 72-0 31-11 103-1 53-2 74-3 12-75 12-52 105-4 22-10-6 107-3 1016-17 72-0 31-11 103-1 53-2 74-3 12-75 12-52 105-4 22-10-6 103-17-1 11-01-01 35-0 4-6 1 71-11 103-1 1	2012-13	4-1-0	1-0-0	5-1-0		2-4-0	3-7-0	5-11-0	6-5-	0 4	1-7-0	10-12-0								
2015-16 4-3-1 3-1-1 7-42 5-5-0 4-8-1 913-1 9-8-1 7-9-2 16-17-3	2013-14	4-3-0	3-4-1	7-7-1		3-5-2	7-2-0	10-7-2	7-8-2	2 1	0-6-1	17-14-3								
2016-17 7-2-0 3-1-1 10-3-1 5-3-2 7-4-3 12-7-5 12-5-2 10-7-0 10-	2014-15	4-4-1	2-3-0	6-7-1		6-3-1	6-7-1	12-10-2	10-7-	2 8	-10-1	18-17-3								
Part	2015-16	4-3-1	3-1-1	7-4-2		5-5-0	4-8-1	9-13-1	9-8-	1 7	7-9-2	16-17-3								
Total Mone	2016-17	7-2-0	3-1-1	10-3-1		5-3-2	7-4-3	12-7-5	12-5-	2 1	0-5-4	22-10-6								
Page	2017-18	7-2-0	4-2-0	11-6-0		3-5-0	4-6-1	7-11-1	10-7-	0	3-8-1	18-15-1								
	Total	70-38-8	38-36-12	108-74-20	65	-85-19	68-108-23	133-193-42	135-12	3-27 106·	-144-35	241-267-62								
	RECO	RD WH	EN																	
	SCORING	1 GOAL OR	LESS		SCORING	3 GOALS			ALLOWIN	G 1 GOAL O	R LESS									
2000-00 0.8-1-1 0.15-1-0 0.23.2-1 2000-01 8.4-2-0 2.2-0-0 10-62-0 2000-01 10-01-0 4-0-1-0 14-02-0				Total			Road	Total				Total								
2001-02 0-10-02 0-20-0-0 0-30-0-2 2001-02 6-2-2-1 4-3-1-1 10-5-3-2 2001-02 6-0-0-2 5-10-0 11-10-02																				
2002-03 1-70-0 0-91-0 1-16-1-0 2002-03 5-1-1 1-2-1-0 6-3-2-1 2002-03 12-10-0 3-0-1-0 13-4-2-0																				
2003-04 07-1-1 0-13-1-1 0-13-1-1 0-20-22 2003-04 6-4-1-0 3-5-1-1 9-9-2-1 2003-04 9-2-1-0 4-2-1-0 13-4-2-0																				
2006-07 0-9-0 0-9-0 0-1-18-0 2006-07 7-2-3 5-2-1 12-4-4 2006-07 8-0-0 3-1-0 10-1-0 2006-07 8-0-0 6-3-0 143-0 2006-07 8-0-0 6-3-0 143-0 2006-07 8-0-0 6-3-0 143-0 2008-09 1-4-1 1-10-1 2-14-2 2008-09 9-2-1 2-4-2 116-3 2008-09 11-0-1 9-0-0 20-0-1 2008-09 11-0-1 1-10-1 2-14-2 2008-09 9-2-1 2-4-2 116-3 2008-09 11-0-1 9-0-0 20-0-1 2009-10 1-5-3 0-9-3 11-4-6 2009-10 7-3-4 37-3 10-10-7 2009-10 10-1-1 2-0-1 12-0-2 2010-11 0-7-0 0-9-1 10-16-1 2010-11 9-2-4 92-1 18-4-5 2010-11 9-0-0 5-0-0 14-0-0 2011-12 0-9-1 18-2 11-7-3 2011-12 4-4-1 33-0 7-7-1 2011-12 11-0-0 5-0-0 16-0-0 2011-13 1-3-2 0-9-1 11-0-3 2011-12 4-4-1 33-0 7-7-1 2011-12 11-0-0 5-0-0 16-0-0 2011-13 1-3-2 0-7-1 11-0-3 2011-13 2-0-2 7-1-1 9-1-3 2012-13 10-0-0 2-1-1 12-1-1 2013-14 17-0 17-0 1-13-0 2014-15 5-2-1 8-5-3 2013-14 9-0-0 11-0-0 20-0-0 2014-15 0-8-0 1-5-0 11-3-0 2014-15 5-2-1 8-5-3 2013-14 9-0-0 11-0-0 20-0-0 2015-16 0-5-2 0-13-1 0-18-3 2015-16 3-5-1 3-1-0 6-6-1 2015-16 5-0-0 10-0-0 15-0-0 2016-17 2-4-0 0-4-5 2-8-5 2016-17 7-2-0 10-4-1 17-6-1 2016-17 17-0-0 8-0-1 25-0-1 2017-18 2-7-1 0-7-0 2-14-1 2017-18 5-0-0 2-5-0 7-7-0 2017-18 14-0-0 8-0-0 22-0-0 22-0-0 2013-18 2-7-1 20-18-18 5-175-21 15-293-39 10-13 5-0-0 25-0-0 17-0-0 10-1 16-5-3 10-9-6 265-12-12 2000-00 4-11-2-3 2-2-2-2 6-33-7-5 2000-10 7-0-0-0 5-0-0-1 12-0-0-1 2007-18 14-0-0 8-0-0 22-0-0 20-0-0 20-0-0 20-0-0 4-11-2-3 2-2-2-2 6-33-7-5 2000-10 7-0-0-0 5-0-0-1 12-0-0-1 2000-10 17-2-2-1 7-35-0 24-5-7-1 2001-0 4-11-2-3 2-2-2-2 6-33-7-5 2000-10 7-0-0-0 5-0-0-1 12-0-0-1 2000-10 17-2-2-1 7-35-0 24-5-7-1 2001-0 2-15-0 4-13-2 2005-0 17-0-0 5-0-0-1 12-0-0-1 2000-0 17-2-2-1 8-8-2-0 18-9-5-2 2002-0 3 11-12-0 4-3-1 2005-0 11-13-0 4-3-1 2005-0 11-13-0 2005-0 11-13-0 4-3-1 2005-0 11-13-0 2005-0 11-13-0 4-3-1 2005-0 11-13-0 4-3-1 2005-0 11-13-0 4-3-1 2005-0 11-13-0 4-3-1 2005-0 11-13-0 4-3-1 2005-0 11-13-0 4-3-1 2005-0 11-13-0 4-3-1 2005-0 11-13-0 4-3-1 2005-0 11-13-0 4-3-1 2005-0 11-13-0 4-3-1 2005-0 11-13-0 4-3-1 2005-0 11-13-0 4-3-1 2005-0 11-13-0 4-3-1 2005-0 11-13-0 4-3-1 2005-0 11-13-0 4-3-1 2005-0 11-13-0 4-																				
2006-07 0-9-0 0-15-0 0-24-0 2006-07 72-3 52-1 12-4-4 2006-07 8-0-0 6-3-0 14-3-0																				
2007-08 0-9-2 1-15-2 1-24-4 2007-08 6-1-2 4-1-2 10-2-4 2007-08 12-0-0 7-1-0 19-1-0 2008-09 1-4-1 1-10-1 2-14-2 2008-09 9-2-1 2-4-2 11-6-3 2008-09 11-0-1 9-0-0 20-0-1 2009-10 1-5-3 0-9-3 1-14-6 2009-10 7-3-4 3-7-3 10-10-7 2009-10 10-0-1 2-0-1 2010-11 0-7-0 0-9-1 0-16-1 2010-11 9-2-4 9-2-1 18-4-5 2010-11 9-0-0 5-0-0 14-0-0 2011-12 0-9-1 1-8-2 1-17-3 2011-12 4-4-1 3-3-0 7-7-1 2011-12 11-0-0 5-0-0 14-0-0 2012-13 1-3-2 0-7-1 1-10-3 2012-13 2-0-2 7-1-1 9-1-3 2012-13 10-0-0 2-1-1 12-1-1 2013-14 1-7-0 1-7-1 2-14-1 2013-14 3-4-2 5-2-1 8-3-2 3-2-3 2012-13 10-0-0 2-1-1 12-1-1 2013-14 1-7-0 1-7-1 2-14-1 2013-14 3-4-2 5-2-1 8-3-2 3-5-3 2014-15 5-0-0 8-0-0 13-0-0 2015-16 0-5-2 0-13-1 0-18-3 2015-16 3-5-1 3-1-0 6-6-1 2015-16 5-0-0 8-0-0 15-0-0 2016-17 2-4-0 0-4-5 2-8-5 2016-17 7-2-0 10-4-1 17-6-1 2016-17 17-0-0 8-0-1 25-0-1 2017-18 2-7-1 0-7-0 2-14-1 2017-18 5-0-0 2-5-0 7-7-0 2017-18 14-0-0 8-0-0 22-0-0 2018-15 2-7-1 15-293-39 Total 96-40-29 76-53-20 172-93-49 Total 165-3-6 100-9-6 265-12-12 2009-00 4-112-23 2-22-5-2 6-33-7-5 2000-01 7-0-0 5-0-0 12-0-01 12-0-01 2000-01 17-2-1 7-3-5-0 24-5-71 2001-02 2-15-3-3 2-26-2-0 4-41-5-3 2001-02 6-10-0 2-0-0-0 8-1-0 2000-02 3-12-1 6-3-5-3 2005-06 6-17-10 5-1-1 2-2-1 2000-09 3-13-1 121-0 4-34-1 2006-07 8-4-0 9-0-2 17-4-2 2006-07 14-0-1 10-3-2 8-8-2 2005-06 17-1-0 5-1-1 2-2-1 2005-06 17-1-0 2007-09 17-1-1 11-2-1 28-3-2 2007-08 11-1-1 11-2-1 28-3-2 2009-09 17-1-1 11-2-1 25-3-1 2009-09 17-1-1 11-2-1 25-3-1 2009-09 17-1-1 11-2-1 25-3-1 2009-09 17-1-1 11-2-1 28-3-2 2009-09 17-1-1 11-2-1 28-3-2 2009-09 17-1-1 11-2-1 28-3-2 2009-09 17-1-1 11-2-1 28-3-																				
2008-09 1.4-1 1.10-1 2.14-2 2008-09 9.2-1 2.4-2 11-6-3 2008-09 11-0-1 9.0-0 20-0-1 2009-10 1.5-3 0.9-3 1.14-6 2009-10 7.3-4 3.7-3 10-10-7 2009-10 10-0-1 2.0-1 12-0-2 2010-11 0.7-0 0.9-1 0.16-1 2010-11 9.2-4 9.2-1 18.4-5 2010-11 9.0-0 5.0-0 14-0-0 2011-12 0.9-1 1.8-2 1.17-3 2011-12 4.4-1 3.3-0 7.7-1 2011-12 11-0-0 5.0-0 16.0-0 2011-12 1.3-2 0.7-1 1.10-3 2012-13 2.0-2 7.1-1 91-3 2012-13 10-0-0 2.1-1 12-1-1 2013-14 1.7-0 1.7-1 2.14-1 2013-14 3.4-2 5.2-1 8.6-3 2013-14 9.0-0 11-0-0 20-0-0 2014-15 0.8-0 1.5-0 1.13-0 2014-15 5.2-1 8.3-2 13.5-3 2014-15 5.0-0 8.0-0 13.0-0 2015-16 0.5-2 0.13-1 0.18-3 2015-16 3.5-1 3.1-0 6.6-1 2015-16 5.0-0 10-0-0 15.0-0 2015-16 0.5-2 0.13-1 0.18-3 2015-16 3.5-1 3.1-0 6.6-1 2015-16 5.0-0 10-0-0 15.0-0 2017-18 2.7-1 0.7-0 2.14-1 2017-18 5.0-0 2.5-0 7.7-0 2017-18 14-0-0 8.0-1 25.0-1 2017-18 2.7-1 0.7-0 2.14-1 2017-18 5.0-0 2.5-0 7.7-0 2017-18 14-0-0 8.0-0 22-0-0 2017-18 14-0-0 200-0																				
2009-10 1-5-3 0-9-3 1-14-6 2009-10 7-3-4 3-7-3 10-10-7 2009-10 10-0-1 2-0-1 12-0-2																				
2010-11 0.7-0 0.9-1 0.16-1 2010-11 9.2-4 9.2-1 18.4-5 2010-11 9.0-0 5-0-0 14-0-0																				
2011-12 0-9-1 1-8-2 1-17-3 2011-12 4-4-1 3-3-0 7-7-1 2011-12 11-0-0 5-0-0 16-0-0																				
2012-13 1-3-2 0-7-1 1-10-3 2012-13 2-0-2 7-1-1 9-1-3 2012-13 10-0-0 2-1-1 12-1-1																				
2013-14 1-7-0 1-7-1 2-14-1 2013-14 3-4-2 5-2-1 8-6-3 2013-14 9-0-0 11-0-0 20-0-0 2014-15 5-0-0 1-13-0 2014-15 5-2-1 8-3-2 31-5-3 2014-15 5-0-0 8-0-0 13-0-0 2015-16 0-5-2 0-13-1 0-18-3 2015-16 3-5-1 3-1-0 6-6-1 2015-16 5-0-0 10-0-0 15-0-0 2016-17 2-4-0 0-4-5 2-8-5 2016-17 7-2-0 10-4-1 17-6-1 2016-17 17-0-0 8-0-1 25-0-1 2017-18 2-7-1 0-7-0 2-14-1 2017-18 5-0-0 2-5-0 7-7-0 2017-18 14-0-0 8-0-0 22-0-0 2-14-1 2017-18 5-0-0 2-5-0 7-7-0 2017-18 165-3-6 100-9-6 265-12-12 2017-18 2-7-1 0-7-0 2-14-1 2017-18 5-0-0 2-5-0 7-7-0 2017-18 165-3-6 100-9-6 265-12-12 2017-18 2-7-1 2-1-12-12 2-2-1 2-2																				
2014-15 0-8-0 1-5-0 1-13-0 2014-15 5-2-1 8-3-2 13-5-3 2014-15 5-0-0 8-0-0 13-0-0 2015-16 0-5-2 0-13-1 0-18-3 2015-16 3-5-1 3-1-0 6-6-1 2015-16 5-0-0 10-0-0 2016-17 2-4-0 0-4-5 2-8-5 2016-17 7-2-0 10-4-1 17-6-1 2016-17 17-0-0 8-0-1 25-0-1 2017-18 2-7-1 0-7-0 2-14-1 2017-18 5-0-0 2-5-0 7-7-0 2017-18 14-0-0 8-0-0 22-0-0 Total 10-118-18 5-175-21 15-293-39 Total 96-40-29 76-53-20 172-93-49 Total 165-3-6 100-9-6 265-12-12 SCORING 2 GOALS OR LESS SCORING 4 GOALS OR MORE ALLOWING 2 GOALS OR LESS Far Home Road Total Year Home Year Home Year Home Year																				
2015-16 0.5-2 0.13-1 0.18-3 2015-16 3.5-1 3.1-0 6.6-1 2015-16 5.0-0 10.0-0 15.0-0 2016-17 2.4-0 0.4-5 2.8-5 2016-17 7.2-0 10.4-1 17.6-1 2016-17 17.0-0 8.0-1 25.0-1 25.0-1 2017-18 2.7-1 0.7-0 2.14-1 2017-18 5.0-0 22.0-0 2.5-0 7.7-0 2017-18 14.0-0 8.0-0 22.0-0 2017-18 14.0-0 8.0-0 22.0-0 2017-18 14.0-0 8.0-0 22.0-0 2017-18 14.0-0 8.0-0 22.0-0 2017-18 14.0-0 8.0-0 22.0-0 2017-18 14.0-0 8.0-0 22.0-0 2017-18 14.0-0 8.0-0 22.0-0 2017-18 14.0-0 8.0-0 22.0-0 2017-18 14.0-0 8.0-0 22.0-0 2017-18 14.0-0 8.0-0 22.0-0 2017-18 14.0-0 8.0-0 22.0-0 2017-18 14.0-0 8.0-0 22.0-0 2017-18 14.0-0 8.0-0 2017-18 14.0-0 8.0-0 22.0-0 2017-18 14.0-0 8.0-0 2017-18 14.0-0 8.0-0 2017-18 14.0-0 8.0-0 2017-18 14.0-0 8.0-0 2017-18 14.0-0 8.0-0 2017-18 14.0-0 8.0-0 2017-18 14.0-0 8.0-0 2017-18 14.0-0 8.0-0 2017-18 14.0-0 2007-18 12.0-0 2007-18 2007-1																				
2016-17 2-4-0 0-4-5 2-8-5 2016-17 7-2-0 10-4-1 17-6-1 2017-18 17-0-0 8-0-1 25-0-1 2017-18 2-7-1 0-7-0 214-1 2017-18 5-0-0 2-5-0 7-7-0 2017-18 14-0-0 8-0-0 22-0-0																				
2017-18 2-7-1 0-7-0 2-14-1 2017-18 5-0-0 2-5-0 7-7-0 2017-18 14-0-0 8-0-0 22-0-0 Total 10-118-18 5-175-21 15-293-39 Total 96-40-29 76-53-20 172-93-49 Total 165-3-6 100-9-6 265-12-12 SCORING 2 GOALS OR LESS SCORING 4 GOALS OR MORE AlLOWING 2 GOALS OR LESS Year																				
Total 5-175-21 15-293-39 Total 96-40-29 76-53-20 172-93-49 Total 165-3-6 100-9-6 265-12-12 SCORING 2 GOALS OR LESS SCORING 4 GOALS OR MORE ALLOWING 2 GOALS OR LESS Year Home Road Total Pear Home Road Total Year <th <="" colspan="8" td=""><td></td><td></td><td></td><td></td><td></td><td></td><td></td><td></td><td></td><td></td><td></td><td></td></th>	<td></td>																			
Year Home Road Total Year Home Road Total 2000-01 4-11-2-3 2-22-5-2 6-33-7-5 2000-01 7-0-0-0 5-0-0-1 12-0-0-1 2000-01 17-2-2-1 7-35-0 24-5-7-1 2001-02 2-15-3-3 2-26-2-0 4-41-5-3 2001-02 6-1-0-0 2-0-0-0 8-10-0 2001-02 10-1-3-2 8-8-2-0 18-9-5-2 2002-03 4-12-21 3-21-2-1 7-33-4-2 2002-03 11-1-2-0 5-5-0-0 16-6-2-0 2002-03 17-2-2-0 8-12-0 25-3-4-0 2003-04 5-13-2-2 1-22-31 6-35-5-3 2003-04 6-1-1-0 4-0-0 10-1-1-0 2003-04 14-4-21 6-4-3-1 20-8-5-2 2005-06 2-15-0 2-18-2 4-33-2 2005-06 17-1-0 5-1-1 22-2-1 2005-06 12-1-0 9-3-0 21-4-0 2006-07 3-13-1 1-21-0 4-34-1 2006-07 8-4-0 9-0-2 17-4-2 2006-07 14-0-0 <td></td>																				
2000-01 4-11-2-3 2-22-5-2 6-33-7-5 2000-01 7-0-0-0 5-0-0-1 12-0-0-1 2000-01 17-2-2-1 7-3-5-0 24-5-7-1 2001-02 2-15-3-3 2-26-2-0 4-41-5-3 2001-02 6-1-0-0 2-0-0-0 8-1-0-0 2001-02 10-1-3-2 8-8-2-0 18-9-5-2 2002-03 4-12-21 3-21-2-1 7-33-4-2 2002-03 11-1-2-0 5-5-0-0 16-6-2-0 2002-03 17-2-2-0 8-1-2-0 25-3-4-0 2003-04 5-13-2-2 1-22-3-1 6-35-5-3 2003-04 6-1-1-0 4-0-0-0 10-1-1-0 2003-04 14-4-2-1 6-4-3-1 20-8-5-2 2005-06 2-15-0 2-18-2 4-33-2 2005-06 17-1-0 5-1-1 222-1 2005-06 12-1-0 9-3-0 21-4-0 2006-07 3-13-1 1-21-0 4-34-1 2006-07 8-4-0 9-0-2 17-4-2 2006-07 14-0-0 10-6-0 24-6-0 2007-08 4-13-4 2-21-2 6-34-6 2007-08																				
2001-02 2-15-3-3 2-26-2-0 4-41-5-3 2001-02 6-1-0-0 2-0-0-0 8-1-0-0 2001-02 10-1-3-2 8-8-2-0 18-9-5-2 2002-03 4-12-2-1 3-21-2-1 7-33-4-2 2002-03 11-1-2-0 5-5-0-0 16-6-2-0 2002-03 17-2-2-0 8-1-2-0 25-3-4-0 2003-04 5-13-2-2 1-22-3-1 6-35-5-3 2003-04 6-11-0 4-0-0-0 10-1-1-0 2003-04 14-4-2-1 6-4-3-1 20-8-5-2 2005-06 2-15-0 2-18-2 4-33-2 2005-06 17-1-0 5-1-1 22-2-1 2005-06 12-1-0 9-3-0 21-4-0 2006-07 3-13-1 1-21-0 4-34-1 2006-07 8-4-0 9-0-2 17-4-2 2006-07 14-0-0 10-6-0 24-6-0 2007-08 4-13-4 2-21-2 6-34-6 2007-08 10-0-1 8-0-1 18-0-2 2007-08 16-2-2 10-4-2 26-6-4 2008-09 5-11-2 4-14-2 9-25-4 2008-09 11																				
2002-03 4-12-2-1 3-21-2-1 7-33-4-2 2002-03 11-12-0 5-5-0-0 16-6-2-0 2002-03 17-2-2-0 8-1-2-0 25-3-4-0 2003-04 5-13-2-2 1-22-3-1 6-35-5-3 2003-04 6-11-0 4-0-0-0 10-11-0 2003-04 14-4-2-1 6-4-3-1 20-8-5-2 2005-06 2-15-0 2-18-2 4-33-2 2005-06 17-1-0 5-1-1 22-2-1 2005-06 12-1-0 9-3-0 21-4-0 2006-07 3-13-1 1-21-0 4-34-1 2006-07 8-4-0 9-0-2 17-4-2 2006-07 14-0-0 10-6-0 24-6-0 2007-08 4-13-4 2-21-2 6-34-6 2007-08 10-0-1 8-0-1 18-0-2 2007-08 16-2-2 10-4-2 26-6-6 2008-09 5-11-2 4-14-2 9-25-4 2008-09 11-0-0 10-0-3 21-0-3 2008-09 17-1-1 11-2-1 28-3-2 2009-10 6-8-4 1-14-3 7-22-7 2009-10 7-1-1																				
2003-04 5-13-2-2 1-22-3-1 6-35-5-3 2003-04 6-1-1-0 4-0-0-0 10-1-1-0 2003-04 14-4-2-1 6-4-3-1 20-8-5-2 2005-06 2-15-0 2-18-2 4-33-2 2005-06 17-1-0 5-1-1 22-2-1 2005-06 12-1-0 9-3-0 21-4-0 2006-07 3-13-1 1-21-0 4-34-1 2006-07 8-4-0 9-0-2 17-4-2 2006-07 14-0-0 10-6-0 24-6-0 2007-08 4-13-4 2-21-2 6-34-6 2007-08 10-0-1 8-0-1 18-0-2 2007-08 16-2-2 10-4-2 26-6-4 2008-09 5-11-2 4-14-2 9-25-4 2008-09 11-0-0 10-0-3 21-0-3 2008-09 17-1-1 11-2-1 28-3-2 2009-10 6-8-4 1-14-3 7-22-7 2009-10 7-1-1 8-2-0 15-3-1 2009-10 18-0-3 8-4-3 26-4-6 2011-12 13-4 3-28-5 2010-11 6-2-0 7-1-3 13-3-3																				
2005-06 2-15-0 2-18-2 4-33-2 2005-06 17-1-0 5-1-1 22-2-1 2005-06 12-1-0 9-3-0 21-4-0 2006-07 3-13-1 1-21-0 4-34-1 2006-07 8-4-0 9-0-2 17-4-2 2006-07 14-0-0 10-6-0 24-6-0 2007-08 4-13-4 2-21-2 6-34-6 2007-08 10-0-1 8-0-1 18-0-2 2007-08 16-2-2 10-4-2 26-6-4 2008-09 5-11-2 4-14-2 9-25-4 2008-09 11-0-0 10-0-3 21-0-3 2008-09 17-1-1 11-2-1 28-3-2 2009-10 6-8-4 1-14-3 7-22-7 2009-10 7-1-1 8-2-0 15-3-1 2009-10 18-0-3 8-4-3 26-4-6 2010-11 2-15-1 1-13-4 3-28-5 2010-11 6-2-0 7-1-3 13-3-3 2010-11 13-3-0 12-0-1 25-3-1 2011-12 3-17-2 3-19-4 6-36-6 2011-12 10-0-0 6-3-0 16-3-																				
2006-07 3-13-1 1-21-0 4-34-1 2006-07 8-4-0 9-0-2 17-4-2 2006-07 14-0-0 10-6-0 24-6-0 2007-08 4-13-4 2-21-2 6-34-6 2007-08 10-0-1 8-0-1 18-0-2 2007-08 16-2-2 10-4-2 26-6-4 2008-09 5-11-2 4-14-2 9-25-4 2008-09 11-0-0 10-0-3 21-0-3 2008-09 17-1-1 11-2-1 28-3-2 2009-10 6-8-4 1-14-3 7-22-7 2009-10 7-1-1 8-2-0 15-3-1 2009-10 18-0-3 8-4-3 26-4-6 2010-11 2-15-1 1-13-4 3-28-5 2010-11 6-2-0 7-1-3 13-3-3 2010-11 13-3-0 12-0-1 25-3-1 2011-12 3-17-2 3-19-4 6-36-6 2011-12 10-0-0 6-3-0 16-3-0 2011-12 14-4-1 10-2-2 24-6-3 2012-13 5-5-2 0-10-1 5-15-3 2012-13 7-0-1 3-1-0 10-1-1																				
2007-08 4-13-4 2-21-2 6-34-6 2007-08 10-0-1 8-0-1 18-0-2 2007-08 16-2-2 10-4-2 26-6-4 2008-09 5-11-2 4-14-2 9-25-4 2008-09 11-0-0 10-0-3 21-0-3 2008-09 17-1-1 11-2-1 28-3-2 2009-10 6-8-4 1-14-3 7-22-7 2009-10 7-1-1 8-2-0 15-3-1 2009-10 18-0-3 8-4-3 26-4-6 2010-11 2-15-1 1-13-4 3-28-5 2010-11 6-2-0 7-1-3 13-3-3 2010-11 13-3-0 12-0-1 25-3-1 2011-12 3-17-2 3-19-4 6-36-6 2011-12 10-0-0 6-3-0 16-3-0 2011-12 14-4-1 10-2-2 24-6-3 2012-13 5-5-2 0-10-1 5-15-3 2012-13 7-0-1 3-1-0 10-1-1 2012-13 12-0-2 7-4-1 19-4-3 2013-14 1-11-2 7-14-2 8-25-4 2013-14 18-0-0 9-1-0 27-1-0																				
2008-09 5-11-2 4-14-2 9-25-4 2008-09 11-0-0 10-0-3 21-0-3 2008-09 17-1-1 11-2-1 28-3-2 2009-10 6-8-4 1-14-3 7-22-7 2009-10 7-1-1 8-2-0 15-3-1 2009-10 18-0-3 8-4-3 26-4-6 2010-11 2-15-1 1-13-4 3-28-5 2010-11 6-2-0 7-1-3 13-3-3 2010-11 13-3-0 12-0-1 25-3-1 2011-12 3-17-2 3-19-4 6-36-6 2011-12 10-0-0 6-3-0 16-3-0 2011-12 14-4-1 10-2-2 24-6-3 2012-13 5-5-2 0-10-1 5-15-3 2012-13 7-0-1 3-1-0 10-1-1 2012-13 12-0-2 7-4-1 19-4-3 2013-14 1-11-2 7-14-2 8-25-4 2013-14 18-0-0 9-1-0 27-1-0 2013-14 17-1-0 17-3-1 34-4-1 2014-15 2-17-0 2-12-1 4-29-1 2014-15 12-1-1 13-0-0 25-1-																				
2009-10 6-8-4 1-14-3 7-22-7 2009-10 7-1-1 8-2-0 15-3-1 2009-10 18-0-3 8-4-3 26-4-6 2010-11 2-15-1 1-13-4 3-28-5 2010-11 6-2-0 7-1-3 13-3-3 2010-11 13-3-0 12-0-1 25-3-1 2011-12 3-17-2 3-19-4 6-36-6 2011-12 10-0-0 6-3-0 16-3-0 2011-12 14-4-1 10-2-2 24-6-3 2012-13 5-5-2 0-10-1 5-15-3 2012-13 7-0-1 3-1-0 10-1-1 2012-13 12-0-2 7-4-1 19-4-3 2013-14 1-11-2 7-14-2 8-25-4 2013-14 18-0-0 9-1-0 27-1-0 2013-14 17-1-0 17-3-1 34-4-1 2014-15 2-17-0 2-12-1 4-29-1 2014-15 12-1-1 13-0-0 25-1-1 2014-15 12-2-0 16-1-0 28-3-0 2015-16 2-12-5 4-21-2 6-33-7 2015-16 13-0-0 9-1-0 22-1-0																				
2010-11 2-15-1 1-13-4 3-28-5 2010-11 6-2-0 7-1-3 13-3-3 2010-11 13-3-0 12-0-1 25-3-1 2011-12 3-17-2 3-19-4 6-36-6 2011-12 10-0-0 6-3-0 16-3-0 2011-12 14-4-1 10-2-2 24-6-3 2012-13 5-5-2 0-10-1 5-15-3 2012-13 7-0-1 3-1-0 10-1-1 2012-13 12-0-2 7-4-1 19-4-3 2013-14 1-11-2 7-14-2 8-25-4 2013-14 18-0-0 9-1-0 27-1-0 2013-14 17-1-0 17-3-1 34-4-1 2014-15 2-17-0 2-12-1 4-29-1 2014-15 12-1-1 13-0-0 25-1-1 2014-15 12-2-0 16-1-0 28-3-0 2015-16 2-12-5 4-21-2 6-33-7 2015-16 13-0-0 9-1-0 22-1-0 2015-16 10-1-2 13-4-1 23-5-3 2016-17 9-8-1 0-8-6 9-16-7 2016-17 12-2-0 12-0-0 24-2																				
2011-12 3-17-2 3-19-4 6-36-6 2011-12 10-0-0 6-3-0 16-3-0 2011-12 14-4-1 10-2-2 24-6-3 2012-13 5-5-2 0-10-1 5-15-3 2012-13 7-0-1 3-1-0 10-1-1 2012-13 12-0-2 7-4-1 19-4-3 2013-14 1-11-2 7-14-2 8-25-4 2013-14 18-0-0 9-1-0 27-1-0 2013-14 17-1-0 17-3-1 34-4-1 2014-15 2-17-0 2-12-1 4-29-1 2014-15 12-1-1 13-0-0 25-1-1 2014-15 12-2-0 16-1-0 28-3-0 2015-16 2-12-5 4-21-2 6-33-7 2015-16 13-0-0 9-1-0 22-1-0 2015-16 10-1-2 13-4-1 23-5-3 2016-17 9-8-1 0-8-6 9-16-7 2016-17 12-2-0 12-0-0 24-2-0 2016-17 25-2-0 16-0-5 41-2-5 2017-18 7-11-2 6-12-1 13-23-3 2017-18 14-1-1 11-1-3 25-2-4 2017-18 22-2-1 12-3-0 34-5-1																				
2012-13 5-5-2 0-10-1 5-15-3 2012-13 7-0-1 3-1-0 10-1-1 2012-13 12-0-2 7-4-1 19-4-3 2013-14 1-11-2 7-14-2 8-25-4 2013-14 18-0-0 9-1-0 27-1-0 2013-14 17-1-0 17-3-1 34-4-1 2014-15 2-17-0 2-12-1 4-29-1 2014-15 12-1-1 13-0-0 25-1-1 2014-15 12-2-0 16-1-0 28-3-0 2015-16 2-12-5 4-21-2 6-33-7 2015-16 13-0-0 9-1-0 22-1-0 2015-16 10-1-2 13-4-1 23-5-3 2016-17 9-8-1 0-8-6 9-16-7 2016-17 12-2-0 12-0-0 24-2-0 2016-17 25-2-0 16-0-5 41-2-5 2017-18 7-11-2 6-12-1 13-23-3 2017-18 14-1-1 11-1-3 25-2-4 2017-18 22-2-1 12-3-0 34-5-1																				
2013-14 1-11-2 7-14-2 8-25-4 2013-14 18-0-0 9-1-0 27-1-0 2013-14 17-1-0 17-3-1 34-4-1 2014-15 2-17-0 2-12-1 4-29-1 2014-15 12-1-1 13-0-0 25-1-1 2014-15 12-2-0 16-1-0 28-3-0 2015-16 2-12-5 4-21-2 6-33-7 2015-16 13-0-0 9-1-0 22-1-0 2015-16 10-1-2 13-4-1 23-5-3 2016-17 9-8-1 0-8-6 9-16-7 2016-17 12-2-0 12-0-0 24-2-0 2016-17 25-2-0 16-0-5 41-2-5 2017-18 7-11-2 6-12-1 13-23-3 2017-18 14-1-1 11-1-3 25-2-4 2017-18 22-2-1 12-3-0 34-5-1																				
2014-15 2-17-0 2-12-1 4-29-1 2014-15 12-1-1 13-0-0 25-1-1 2014-15 12-2-0 16-1-0 28-3-0 2015-16 2-12-5 4-21-2 6-33-7 2015-16 13-0-0 9-1-0 22-1-0 2015-16 10-1-2 13-4-1 23-5-3 2016-17 9-8-1 0-8-6 9-16-7 2016-17 12-2-0 12-0-0 24-2-0 2016-17 25-2-0 16-0-5 41-2-5 2017-18 7-11-2 6-12-1 13-23-3 2017-18 14-1-1 11-1-3 25-2-4 2017-18 22-2-1 12-3-0 34-5-1																				
2015-16 2-12-5 4-21-2 6-33-7 2015-16 13-0-0 9-1-0 22-1-0 2015-16 10-1-2 13-4-1 23-5-3 2016-17 9-8-1 0-8-6 9-16-7 2016-17 12-2-0 12-0-0 24-2-0 2016-17 25-2-0 16-0-5 41-2-5 2017-18 7-11-2 6-12-1 13-23-3 2017-18 14-1-1 11-1-3 25-2-4 2017-18 22-2-1 12-3-0 34-5-1																				
2016-17 9-8-1 0-8-6 9-16-7 2016-17 12-2-0 12-0-0 24-2-0 2016-17 25-2-0 16-0-5 41-2-5 2017-18 7-11-2 6-12-1 13-23-3 2017-18 14-1-1 11-1-3 25-2-4 2017-18 22-2-1 12-3-0 34-5-1																				
2017-18 7-11-2 6-12-1 13-23-3 2017-18 14-1-1 11-1-3 25-2-4 2017-18 22-2-1 12-3-0 34-5-1																				

Total

66-207-44 41-288-46 107-495-90

175-15-8 126-16-14 301-31-22

260-28-25 180-52-30 440-80-55

Total

Total

RECO	RD WH	EN									
ALLOWIN	IG 3 GOALS			ALLOWIN	NG 1ST GOAL			TRAILIN	G AFTER 1ST	PERIOD	
Year	Home	Road	Total	Year	Home	Road	Total	Year	Home	Road	Total
2000-01	1-3-2-2	0-8-0-2	1-11-2-4	2000-01	6-8-3-1	3-17-1-0	9-25-4-1	2000-01	2-7-3-0	2-14-0-1	4-21-3-1
2001-02	2-6-2-1	0-6-1-0	2-12-3-1	2001-02	5-12-0-2	0-24-1-1	5-36-1-3	2001-02	2-13-0-0	0-17-1-0	2-30-1-0
2002-03	2-4-1-1	0-6-1-1	2-10-2-2	2002-03	8-11-3-2	4-19-1-0	12-30-4-2	2002-03	4-9-2-2	0-17-0-0	4-26-2-2
2003-04	2-3-1-1	1-6-1-0	3-9-2-1	2003-04	5-11-1-1	5-18-3-1	10-29-4-2	2003-04	3-8-1-1	4-12-1-0	7-20-2-1
2005-06	7-5-0	1-6-2	8-11-2	2005-06	10-12-0	6-17-3	16-29-3	2005-06	5-7-0	4-11-2	9-18-2
2006-07 2007-08	2-6-1 2-2-2	2-6-0 3-11-0	4-12-1 5-13-3	2006-07	4-16-2	6-21-0 4-19-4	10-37-2	2006-07	2-11-1	1-17-0 3-12-1	3-28-1 4-20-2
2007-08	2-2-2 6-4-1	3-11-0 3-7-1	5-13-2 9-11-2	2007-08 2008-09	5-11-2 8-8-3	5-14-3	9-30-6 13-22-6	2007-08 2008-09	1-8-1 2-7-1	3-12-1 3-6-1	5-13-2
2008-09	2-4-1	2-3-0	4-7-1	2009-10	7-9-4	5-14-3 5-14-4	12-23-8	2008-09	3-6-2	2-12-3	5-13-2 5-18-5
2009-10	4-5-1	4-3-3	8-8-4	2010-11	7-9-4 5-14-3	7-12-5	12-23-8	2010-11	3-0-2 3-11-2	5-11-4	8-22-6
2010-11	3-5-1	2-2-2	5-7-3	2011-12	3-13-1	3-20-2	6-33-3	2011-12	1-8-1	2-14-1	3-22-2
2012-13	2-3-0	2-3-0	4-6-0	2012-13	6-3-4	5-8-1	11-11-5	2012-13	0-2-1	4-7-0	4-9-1
2013-14	4-6-2	4-4-1	8-10-3	2013-14	4-10-1	5-12-0	9-22-1	2013-14	2-5-0	1-9-0	3-14-0
2014-15	6-2-0	5-5-1	11-7-1	2014-15	6-16-1	9-10-3	15-26-4	2014-15	5-12-1	2-9-1	7-21-2
2015-16	6-4-3	1-4-1	7-8-4	2015-16	7-11-4	5-19-1	12-30-5	2015-16	4-10-2	2-12-0	6-22-2
2016-17	2-4-1	4-3-1	6-7-2	2016-17	7-8-0	8-6-3	15-14-3	2016-17	1-6-0	4-6-2	5-12-2
2017-18	1-4-1	5-2-1	6-6-2	2017-18	8-8-1	7-12-0	15-20-1	2017-18	4-5-0	2-9-0	6-14-0
Total	54-70-25	39-85-19	93-155-44	Total	205-182-39	87-273-37	192-443-77	Total	44-135-21	41-195-18	85-330-39
ALLOWIN	IG 4 GOALS C	OR MORE		LEADING	AFTER 1ST P	ERIOD			AFTER 2ND		
Year	Home	Road	Total	Year	Home	Road	Total	Year	Home	Road	Total
2000-01	1-10-0-0	2-13-0-1	3-23-0-1	2000-01	11-1-0-2	6-3-2-2	17-4-2-4	2000-01	15-2-1-0	7-0-2-1	22-2-3-1
2001-02	2-11-0-1	0-15-0-1	2-26-0-2	2001-02	6-3-3-0	5-0-0-1	11-3-3-1	2001-02	10-0-1-2	7-0-2-0	17-0-3-2
2002-03	1-8-2-1	1-21-0-0	2-29-2-1	2002-03	11-1-2-0	3-6-1-1	14-7-3-1	2002-03	16-1-3-1	7-1-2-1	23-2-5-2
2003-04	1-11-1-0	1-17-0-1	2-28-1-1	2003-04	8-1-2-0	1-1-0-0	9-2-2-0	2003-04	15-2-2-0	4-1-0-1	19-3-2-1
2005-06	4-12-0	2-16-2	6-28-2	2005-06	8-3-0	4-4-1	12-7-1	2005-06	8-1-0	7-1-0	15-2-0
2006-07	2-13-3	3-11-3	5-24-6	2006-07	10-0-1	6-1-2	16-1-3	2006-07	13-0-2	8-1-2 10-2-0	21-1-4 24-3-1
2007-08	2-10-3	1-7-3	3-17-6	2007-08	13-2-3	8-0-1	21-2-4	2007-08 2008-09	14-1-1 12-2-0	9-1-0	24-3-1
2008-09 2009-10	2-8-1	2-9-5	4-17-6 2-24-8	2008-09 2009-10	12-3-0 9-3-4	8-3-2 4-5-2	20-6-2 13-8-6	2008-09	13-3-4	11-4-0	24-7-4
2009-10	0-8-5 0-11-4	2-16-3 1-13-4	2-24-6 1-24-8	2010-11	9-3-4 10-2-1	4-3-2 7-2-0	13-6-6 17-4-1	2010-11	11-1-1	8-1-1	19-2-2
2010-11	0-11-4	0-21-0	0-33-1	2011-12	13-2-1	5-1-0	18-3-1	2011-12	15-3-2	8-3-0	23-6-2
2011-12	0-12-1	1-5-1	1-7-4	2012-13	5-1-1	3-1-0	8-2-1	2012-13	9-0-0	4-0-0	13-0-0
2012-13	1-8-2	0-10-1	1-18-3	2013-14	14-2-2	8-3-1	22-5-3	2013-14	13-0-3	16-2-1	29-2-4
2014-15	1-16-2	2-9-2	3-25-4	2014-15	10-2-1	12-2-0	22-4-1	2014-15	10-1-1	10-1-1	20-2-2
2015-16	2-12-1	2-15-0	4-27-1	2015-16	9-2-1	8-4-1	17-6-2	2015-16	10-2-2	12-0-0	22-2-2
2016-17	1-6-0	2-9-1	3-15-1	2016-17	15-3-1	13-5-0	28-8-1	2016-17	19-1-0	14-0-3	33-1-3
2017-18	3-6-1	2-13-3	5-19-4	2017-18	13-3-1	9-1-2	22-4-3	2017-18	18-0-1	12-3-2	30-3-3
Total	23-164-31	24-220-31	47-384-62	Total	177-34-26	110-42-19	287-76-45	Total	221-20-27	154-21-19	375-41-46
	1ST GOAL				ER 1ST PERIC				ER 2ND PERI		
Year	Home	Road	Total	Year	Home	Road	Total	Year	Home	Road	Total
2000-01	13-7-1-2	6-7-4-3	19-14-5-5	2000-01	6-7-1-1	1-7-3-0	7-14-4-1	2000-01	3-1-1-2	2-6-3-1	5-7-4-3
2001-02	9-6-5-2	8-5-2-0	17-11-7-2	2001-02	6-2-2-4	3-12-2-0	9-14-4-4	2001-02	4-2-3-2	1-3-0-1	5-5-3-3
2002-03	12-3-2-0	5-9-2-1	17-12-4-1	2002-03	5-4-1-0	6-5-2-0	11-9-3-0	2002-03	3-4-0-1	1-4-1-0	4-8-1-1
2003-04 2005-06	12-7-3-1 13-6-0	3-9-1-1 6-8-1	15-16-4-2 19-14-1	2003-04 2005-06	6-9-1-1 10-8-0	3-14-3-2	9-23-4-3	2003-04 2005-06	2-4-1-1 9-6-0	1-7-4-1	3-11-5-2 11-7-1
2005-06	14-3-2	9-2-3	23-5-5	2006-07	6-8-2	4-10-1 8-5-1	14-18-1 14-13-3	2005-06	9-6-0 0-3-1	2-1-1 6-2-1	6-5-2
2000-07	15-3-5	10-3-1	25-6-6	2007-08	6-4-3	3-10-3	9-14-6	2007-08	4-2-4	1-4-3	5-6-7
2007-00	17-5-0	11-4-4	28-9-4	2008-09	11-3-2	5-9-4	16-12-6	2008-09	13-0-2	3-3-4	16-3-6
2009-10	13-3-5	7-9-2	20-12-7	2009-10	8-3-3	6-6-1	14-9-4	2009-10	4-0-2	0-3-4	4-3-6
2010-11	12-5-2	10-4-3	22-9-5	2010-11	4-6-2	5-3-4	9-9-6	2010-11	5-4-3	7-0-3	12-4-6
2011-12	14-8-2	9-5-2	23-13-4	2011-12	3-11-1	5-10-3	8-21-4	2011-12	2-5-1	2-4-2	4-9-3
2012-13	8-2-1	5-4-1	13-6-2	2012-13	9-2-3	3-4-2	12-6-5	2012-13	3-0-3	5-3-1	8-3-4
2013-14	18-5-3	16-5-3	34-10-6	2013-14	6-8-2	12-5-2	18-13-4	2013-14	8-7-1	4-0-2	12-7-3
2014-15	13-4-1	14-5-0	27-9-1	2014-15	4-6-0	9-4-2	13-10-2	2014-15	7-2-1	11-3-1	18-5-2
2015-16	11-6-2	11-4-1	22-10-3	2015-16	5-5-3	6-7-1	11-12-4	2015-16	4-4-2	2-4-2	6-8-4
2016-17	21-4-1	14-6-4	35-10-5	2016-17	12-3-0	5-1-5	17-4-5	2016-17	8-3-0	5-2-2	13-5-2
2017-18	18-4-2	12-6-4	30-10-6	2017-18	9-4-2	8-8-2	17-12-4	2017-18	6-2-1	4-1-0	10-3-1
Total	233-81-42	156-95-43	389-176-85	Total	116-93-34	92-120-43	208-213-87	Total	85-49-32	57-50-37	142-99-69

RECC	RD WH	EN									
	G AFTER 2ND			KILLING	ALL SHORTH	ANDED ATTE	MPTS	SHOTS C	ON GOAL ARE	ΓIED	
Year	Home	Road	Total	Year	Home	Road	Total	Year	Home	Road	Total
2000-01	1-12-2-1	0-18-0-1	1-30-2-2	2000-01	12-6-1-2	5-5-3-0	17-11-4-2	2000-01	1-0-0-0	0-1-0-0	1-1-0-0
2001-02	0-16-1-0	0-26-1-0	0-42-2-0	2001-02	10-9-3-3	6-16-1-1	16-25-4-4	2001-02 2002-03	1-0-0-0	0-1-0-0	1-1-0-0
2002-03 2003-04	1-9-2-0 0-12-1-1	1-23-0-0 3-19-0-0	2-32-2-0 3-31-1-1	2002-03 2003-04	14-4-1-0 13-9-2-1	5-13-1-1 7-10-3-1	19-17-2-1 20-19-5-2	2002-03	1-1-2-0 0-1-1-0	0-1-0-0 0-2-0-0	1-2-2-0 0-3-1-0
2005-04	6-11-0	3-13-0-0	9-34-3	2005-04	10-6-0	4-4-1	14-10-1	2005-06	1-0-0	0-0-0	1-0-0
2006-07	5-16-1	1-20-0	6-36-1	2006-07	7-4-1	6-10-0	13-14-1	2006-07	1-2-0	1-1-0	2-3-0
2007-08	2-11-2	3-16-2	5-27-4	2007-08	13-4-3	8-9-1	21-13-4	2007-08	1-0-0	0-2-0	1-2-0
2008-09	0-11-1	4-14-3	4-25-4	2008-09	12-4-2	9-6-2	21-10-4	2008-09	1-1-0	0-0-0	1-1-0
2009-10	3-9-3	1-16-2	4-25-5	2009-10	14-3-5	8-8-3	22-11-8	2009-10	2-1-2	1-1-0	3-2-2
2010-11	1-14-1	2-15-4	3-29-5	2010-11	13-6-4	8-3-4	21-9-8	2010-11	1-1-0	0-0-1	1-1-1
2011-12	0-13-0	2-18-2	2-31-2	2011-12	14-8-1	8-5-3	22-13-4	2011-12	1-2-0	0-0-0	1-2-0
2012-13	2-5-2	1-9-1	3-14-3	2012-13	12-2-4	2-5-2	14-7-6	2012-13	1-2-0	1-0-0	2-2-0
2013-14	1-8-0	1-15-0	2-23-0	2013-14	16-7-0	12-6-3	28-13-3	2013-14	1-1-0	0-0-0	1-1-0
2014-15	2-17-0	2-11-1	4-28-1	2014-15	10-9-2	12-6-2	22-15-4	2014-15	1-2-0	2-1-0	3-3-0
2015-16	4-11-2	2-19-0	6-30-2	2015-16	8-11-3	9-6-2 10-7-5	17-17-5 32-12-6	2015-16	0-1-0	1-0-0	1-1-0
2016-17 2017-18	1-8-1 2-10-1	3-10-2 3-14-2	4-18-3 5-24-3	2016-17 2017-18	22-5-1 20-7-1	10-7-5 11-6-1	32-12-6 31-13-2	2016-17 2017-18	2-0-0 1-1-0	1-1-0 0-1-0	3-1-0 1-2-0
				Total			350-229-80				
Total	31-193-22	32-286-24	63-4/9-46	iotai	220-104-40	130-125-40	350-229-80	Total	17-16-5	7-12-1	24-28-6
SCORING	A POWER PI	LAY GOAL		ALLOWI	NG A POWER I	PLAY GOAL		TRAILIN	G IN SHOTS O	N GOAL	
Year	Home	Road	Total	Year	Home	Road	Total	Year	Home	Road	Total
2000-01	18-5-2-1	4-7-2-2	22-12-4-3	2000-01	7-9-3-1	4-19-2-3	11-28-5-4	2000-01	12-10-2-1	5-18-5-3	17-28-7-4
2001-02	11-6-2-0	2-12-3-0	13-18-5-0	2001-02	4-9-2-1	2-13-2-0	6-22-4-1	2001-02	7-10-5-1	8-23-2-1	15-33-7-2
2002-03	16-5-2-1	7-14-0-0	23-19-2-1	2002-03	6-10-4-2	4-15-2-0	10-25-6-2	2002-03	13-10-3-2	7-22-3-1	20-32-6-3
2003-04	12-8-3-1	6-7-2-2	18-15-5-3	2003-04	4-9-2-1	1-17-1-1	5-26-3-2	2003-04	6-9-2-2	7-23-2-2	13-32-4-4
2005-06	17-8-0	7-14-2	24-22-2	2005-06	13-12-0	8-21-3	21-33-3	2005-06 2006-07	13-12-0	12-23-4	25-35-4
2006-07 2007-08	15-6-4 11-5-4	8-8-2 8-9-3	23-14-6 19-14-7	2006-07 2007-08	11-15-3 7-10-4	9-13-3 6-13-4	20-28-6 13-23-8	2006-07	8-7-3 6-6-3	10-10-2 9-9-1	18-17-5 15-15-4
2007-08	12-6-2	7-4-4	19-14-7	2007-08	13-9-1	7-12-5	20-21-6	2008-09	11-4-1	10-8-3	21-12-4
2009-10	11-4-6	7-10-3	18-14-9	2009-10	6-9-4	4-15-3	10-24-7	2009-10	10-5-4	8-14-4	18-19-8
2010-11	7-7-2	9-6-4	16-13-6	2010-11	4-13-1	9-13-4	13-26-5	2010-11	6-6-2	9-9-4	15-15-6
2011-12	12-9-0	6-7-3	18-16-3	2011-12	3-13-2	4-20-1	7-33-3	2011-12	8-8-0	11-16-2	19-24-2
2012-13	7-1-3	5-2-0	12-3-3	2012-13	2-3-1	8-7-0	10-10-1	2012-13	7-1-5	8-8-2	15-9-7
2013-14	15-6-1	10-4-1	25-10-2	2013-14	6-8-4	9-11-0	15-19-4	2013-14	12-8-2	12-11-1	24-19-3
2014-15	10-12-1	14-8-0	24-20-1	2014-15	9-11-0	11-9-1	20-20-1	2014-15	11-9-2	18-9-3	29-18-5
2015-16	10-6-1	11-8-0	21-14-1	2015-16	10-6-3	7-17-0	17-23-3	2015-16	11-6-5	11-13-1	22-19-6
2016-17	12-3-0	11-3-1	23-6-1	2016-17	6-7-0	12-5-2	18-12-2	2016-17	13-2-0	9-5-6	22-7-6
2017-18	16-2-2	5-4-2	21-6-4	2017-18	6-5-2	8-12-3	14-17-5	2017-18	6-3-2	12-6-3	18-9-5
Total	212-99-38	127-127-36	339-226-74	Total	117-158-41	113-232-40	230-390-81	Total	160-116-47	166-227-5	55 326-343-102
SHUT OL	JT ON POWER	R PLAY		LEADING	IN SHOTS OF	N GOAL		RECORD	IN GAMES DE	CIDED BY	•
Year	Home	Road	Total	Year	Home	Road	Total	Year	1-Goal	2-Goals	3-Goals 4+
2000-01	1-10-2-2	5-17-3-1	6-27-5-3	2000-01	6-5-2-2	4-5-0-0	10-10-2-2	2000-01	11-11-0-6	6-12	10-10 1-6
2001-02	3-12-3-4	6-17-0-1	9-29-3-5	2001-02	6-8-0-3	0-5-1-0	6-13-1-3	2001-02	10-11-0-5	9-17	1-9 2-10
2002-03	4-9-3-1	2-14-3-1	6-23-6-2	2002-03	6-3-0-0	2-5-0-0	8-8-0-0	2002-03	11-15-0-3	7-10	7-4 4-13
2003-04	5-10-1-1	2-20-2-0	7-30-3-1	2003-04	11-8-1-0	1-2-2-0	12-10-3-0	2003-04	14-18-0-4	6-13	4-7 1-7
2005-06	6-10-0	5-11-2	11-21-2	2005-06	9-6-0	0-2-0	9-8-0	2005-06	24-12-4	3-12	7-10 1-9
2006-07	3-13-0	7-15-1	10-28-1	2006-07 2007-08	9-10-1	4-12-1	13-22-2 18-19-8	2006-07 2007-08	18-11-7	6-10	5-15 4-6
2007-08 2008-09	9-9-3 13-7-1	6-13-2 9-14-3	15-22-5 22-21-4	2007-08	13-8-4 13-8-2	5-11-4 6-10-4	18-19-8 19-18-6	2007-08	14-8-12 20-6-10	6-13 12-10	10-11 4-4 4-12 5-3
2008-09	9-8-3	5-13-3	14-21-6	2008-09	8-6-3	3-8-2	11-14-5	2008-09	15-11-15	9-7	6-11 2-6
2009-10	10-12-3	8-10-4	18-22-7	2010-11	10-12-3	8-7-3	18-19-6	2010-11	19-10-13	7-6	6-11 2-8
2011-12	5-12-3	6-18-1	11-30-4	2011-12	8-11-3	1-9-2	9-20-5	2011-12	11-13-7	7-12	8-15 3-6
2012-13	7-4-2	5-10-2	12-14-4	2012-13	6-2-0	1-4-0	7-6-0	2012-13	14-7-7	5-5	2-3 3-2
2013-14	7-9-3	11-13-2	18-22-5	2013-14	9-6-2	9-6-2	18-12-4	2013-14	16-12-7	10-10	13-5 4-5
2014-15	9-8-1	9-7-3	18-15-4	2014-15	7-9-0	3-5-0	10-14-0	2014-15	23-8-5	11-11	4-11 4-5
2015-16	8-11-5	5-15-2	13-26-7	2015-16	7-10-1	4-10-1	11-20-2	2015-16	14-11-8	7-11	9-10 4-8
2016-17	16-9-1	11-9-6	27-18-7	2016-17	13-10-1	12-6-1	25-16-2	2016-17	23-9-8	11-8	9-5 7-2
2017-18	10-10-1	14-14-2	24-24-3	2017-18	19-8-1	7-11-1	26-19-2	2017-18	23-7-7	9-12	5-7 8-4
Total	125-163-43	116-230-44	241-393-87	Total	160-130-29	70-118-24	230-248-53	Total	280-180-128	131-179	110-156 59-104

								_
GAMES PL			ASSISTS			POWER PLA		
2000-01	Serge Aubin, Lyle Odelein	81	2000-01	Espen Knutsen	42	2000-01	Steve Heinze	14
2001-02	Grant Marshall	81	2001-02	Ray Whitney	40	2001-02	Mike Sillinger	8
	Jean-Luc Grand-Pierre		2002-03	Ray Whitney	52	2002-03	Geoff Sanderson	15
2002-03	Geoff Sanderson, Luke Richardson		2003-04	David Vyborny	31	2003-04	Rick Nash	19
2003-04	David Vyborny	82	2005-06	David Vyborny	43	2005-06	Rick Nash	11
2005-06	Trevor Letowski	81	2006-07	David Vyborny	48	2006 07	Bryan Berard	11
2006-07	David Vyborny, Jason Chimera,	82	2007-08	Nikolai Zherdev	35	2006-07	Rick Nash	9
2007.00	Manny Malhotra Nikolai Zherdev, Rostislav Klesla	82 82	2008-09	Rick Nash	39	2007-08	Rick Nash	10
2007-08	•		2009-10 2010-11	Kristian Huselius	40 34	2008-09	R.J. Umberger	9
2008-09	R.J. Umberger, Fedor Tyutin, Jan Hejda	82	2010-11	Rick Nash	3 4 39	2009-10 2010-11	Rick Nash	10
2009-10	R.J. Umberger, Antoinne Vermette	02	2011-12	Vinny Prospal Vinny Prospal, Brandon Dubinsky		2010-11	R.J. Umberger Jeff Carter	8 8
2010-11	Sammy Pahlsson, R.J. Umberger,	82	2012-13	Fedor Tyutin	10	2011-12	Vinny Prospal	4
2010-11	Antoine Vermette	02	2013-14	James Wisniewski	44	2012-13	James Wisniewski	4
2011-12	Rick Nash, Vinny Prospal	82	2014-15	Ryan Johansen	45	2013-14	R.J. Umberger	8
2012-13	Vinny Prospal, R.J. Umberger	48	2015-16	Alexander Wennberg	32	2014-15	Nick Foligno	11
20.2 .0	Fedor Tyutin		2016-17	Alexander Wennberg	46	2015-16	Scott Hartnell	10
2013-14	Ryan Johansen, Mark Letestu	82	2017-18	Artemi Panarin	55	2016-17	Nick Foligno	11
	Jack Johnson					2017-18	Artemi Panarin, Seth Jones	7
2014-15	Ryan Johansen, David Savard	82	PLUS/MINU	JS RATING (min. 40 games)			,,,,,,,,,,,,,,,,,,,,,,,,,,,,,,,,,,,,,,,	
2015-16	Gregory Campbell, Boone Jenner,	82	2000-01	Jamie Pushor	7	SHORTHAN	IDED GOALS	
	Ryan Murray		2001-02	Jody Shelley	1	2000-01	Tyler Wright, Robert Kron,	1
2016-17	Brandon Saad, Jack Johnson,	82	2002-03	David Vyborny	12		Jamie Pushor	
	Boone Jenner, Cam Atkinson		2003-04	David Ling	-3	2001-02	Espen Knutsen	2
2017-18	Oliver Bjorkstrand, Pierre-Luc Dubois	82	2005-06	Ron Hainsey	13	2002-03	Mike Sillinger	3
			2006-07	Anders Eriksson	12	2003-04	David Vyborny	4
POINTS			2007-08	Jan Hejda	20	2005-06	David Vyborny, Adam Foote	2
2000-01	Geoff Sanderson	56	2008-09	Jan Hejda	23	2006-07	Sergei Fedorov, Jason Chimera	2
2001-02	Ray Whitney	61	2009-10	Derek Dorsett	6	2007-08	Rick Nash	4
2002-03	Ray Whitney	76	2010-11	Derek MacKenzie	14	2008-09	Rick Nash	5
2003-04	Rick Nash	57	2011-12	Derek MacKenzie	4	2009-10	Rick Nash, Antoine Vermette	2
2005-06	David Vyborny	65	2012-13	Dalton Prout	15	2010-11	R.J. Umberger	3
2006-07	David Vyborny	64	2013-14	Corey Tropp	11	2011-12	Derek MacKenzie, Rick Nash	2
2007-08	Rick Nash	69	2014-15	Nick Foligno	16	2012-13	Mark Letestu	2
2008-09	Rick Nash	79	2015-16	Matt Calvert, Brandon Saad	1	2013-14	Artem Anisimov, Derek McKenzie,	2
2009-10	Rick Nash	67	2016-17	David Savard	33	2014 15	Brandon Dubinsky	2
2010-11	Rick Nash	66	2017-18	Artemi Panarin	23	2014-15	Ryan Johansen	2
2011-12 2012-13	Rick Nash Vinny Prospal	59 30	PENALTY N	UNUTES		2015-16 2016-17	Cam Atkinson Matt Calvert	2 3
2012-13	Ryan Johansen	63	2000-01		140	2010-17	Cam Atkinson	3
2013-14	Nick Foligno	73	2000-01	, 3	206	2017-18	Matt Calvert	2
2015-16	Brandon Saad, Cam Atkinson	53	2001-02		249	2017-10	Matt Calvert	2
2016-17	Cam Atkinson	62	2002-03	, ,	228	GAME-WIN	NING GOALS	
2017-18	Artemi Panarin	82	2005-06	, ,	163	2000-01	Geoff Sanderson	7
2017 10	, ii te t aa	02	2006-07		145	2001-02	Mike Sillinger	5
GOALS			2007-08		226	2002-03	Andrew Cassels	5
2000-01	Geoff Sanderson	30	2008-09		180	2003-04	Rick Nash	7
2001-02	Ray Whitney	21	2009-10		149	2005-06	David Vyborny	6
2002-03	Geoff Sanderson	34	2010-11	Derek Dorsett	184	2006-07	Rick Nash	5
2003-04	Rick Nash	41	2011-12	Derek Dorsett	235	2007-08	Rick Nash	6
2005-06	Rick Nash	31	2012-13	Jared Boll	100	2008-09	Raffi Torres	6
2006-07	Rick Nash	27	2013-14	Brandon Dubinsky	98	2009-10	Rick Nash	6
2007-08	Rick Nash	38	2014-15	Jared Boll	109	2010-11	Rick Nash	7
2008-09	Rick Nash	40	2015-16		112	2011-12	Derick Brassard, Ryan Johansen,	3
2009-10	Rick Nash	33	2016-17	Brandon Dubinsky	91		Nikita Nikitin, R.J. Umberger,	
2010-11	Rick Nash	32	2017-18	lan Cole +	76		Antoine Vermette	
2011-12	Rick Nash	30				2012-13	Artem Anisimov	3
2012-13	Mark Letestu	13				2013-14	Boone Jenner, Ryan Johansen,	5
2013-14	Ryan Johansen	33					Cam Atkinson, Nick Foligno	
2014-15	Nick Foligno	31				2014 17	Artem Anisimov	_
2015-16	Brandon Saad	31				2014-15	Cam Atkinson	7
2016-17	Cam Atkinson	35				2015-16	Brandon Saad	7
2017-18	Artemi Panarin	27				2016-17	Cam Atkinson	9
						2017-18	Josh Anderson, Cam Atkinson, Artemi Panarin	5

CORD BOO

INDIVIDUAL LEADERS BY SEASON

SHOTS ON	CONI		DOINTS DV	DEFENCEMAN		MUUTI DOI	NT CAMES	
SHOTS ON		100		DEFENSEMAN	27	MULTI-POI		
2000-01	Geoff Sanderson	199	2000-01	Jamie Heward	27	2000-01	Geoff Sanderson	11
2001-02	Ray Whitney	210	2001-02	Deron Quint	25	2001-02	Ray Whitney	18
2002-03	Geoff Sanderson	286	2002-03	Jaroslav Spacek	45	2002-03	Ray Whitney	19
2003-04	Rick Nash	269	2003-04	Anders Eriksson	27	2003-04	Rick Nash	14
2005-06	Nikolai Zherdev	194	2005-06	Bryan Berard	32	2005-06	David Vyborny	19
2006-07	Rick Nash	228	2006-07	Ron Hainsey	34	2006-07	David Vyborny	19
2007-08	Rick Nash	329	2007-08	Ron Hainsey	32	2007-08	Rick Nash	16
2008-09	Rick Nash	263	2008-09	Fedor Tyutin	34	2008-09	Rick Nash	24
2009-10	Rick Nash	254	2009-10	Anton Stralman	34	2009-10	Kristian Huselius	18
2010-11	Rick Nash	305	2010-11	Fedor Tyutin	27	2010-11	Rick Nash	16
2011-12	Rick Nash	306	2011-12	Nikita Nikitin	32	2011-12	Rick Nash	14
2012-13	Jack Johnson, R.J. Umberger	96	2012-13	Fedor Tyutin	22	2012-13	Vinny Prospal, Mark Letestu	6
2013-14	Ryan Johansen	237	2013-14	James Wisniewski	51	2013-14	Ryan Johansen	16
2014-15	Ćam Atkinson	212	2014-15	Jack Johnson	40	2014-15	Nick Foligno	17
2015-16	Brandon Saad	233	2015-16	Seth Jones	31*	2015-16	Boone Jenner	12
2016-17	Cam Atkinson	240	2016-17	Zach Werenski	47	2016-17	Cam Atkinson, Alex Wennberg	14
2017-18	Seth Jones	249	2017-18	Seth Jones	57	2017-18	Artemi Panarin	19
			20.7 .0	Jean Jones	.	2017 10	,	
SHOOTING	PERCENTAGE		GOALS BY	DEFENSEMAN		MULTI-GO	AL GAMES	
2000-01	Espen Knutsen	17.7	2000-01	Jamie Heward	11	2000-01	Geoff Sanderson	5
2001-02	Mike Sillinger	13.3	2001-02	Rostislav Klesla	8	2001-02	Mike Sillinger	3
2002-03	Espen Knutsen	17.9	2002-03	Jaroslav Spacek	9	2002-03	Geoff Sanderson	6
2003-04	Rick Nash	15.2	2002-03	Anders Eriksson	7	2002-03	Rick Nash	6
2005-06	Rick Nash	18.2	2005-04	Bryan Berard	12	2005-04	Rick Nash	5
2005-00	Rick Nash	11.8	2005-00	Ron Hainsey, Rostislav Klesla	9	2005-00	Rick Nash	5
2000-07	Rick Nash	11.6	2000-07	Ron Hainsey	8	2000-07	Rick Nash	
2007-08	Rick Nash	15.2	2007-08	Fedor Tyutin	9	2007-08	Rick Nash	6 6
				Kris Russell	9 7			
2009-10	Antoine Vermette	17.3	2009-10			2009-10	Rick Nash	5
2010-11	Kristian Huselius	14.9	2010-11	Fedor Tyutin	7	2010-11	Rick Nash	7
2011-12	Derick Brassard	11.2	2011-12	Nikita Nikitin	7	2011-12	Rick Nash	4
2012-13	Artem Anisimov	16.2	2012-13	Jack Johnson, James Wisniewski	5	2012-13	Cam Atkinson	2
2013-14	Nick Foligno	16.2	2013-14	James Wisniewski	7	2013-14	Ryan Johansen	4
2014-15	Nick Foligno	17.0	2014-15	David Savard	11	2014-15	Scott Hartnell, Nick Foligno	6
2015-16	Scott Hartnell	15.3	2015-16	Jack Johnson	6	2015-16	Brandon Saad	4
2016-17	Cam Atkinson	14.6	2016-17	Seth Jones	12	2016-17	Cam Atkinson	7
2017-18	Sonny Milano	20.3	2017-18	Seth Jones, Zach Werenski	16	2017-18	Cam Atkinson, Artemi Panarin	3
FACE OFF	WINDLING DEDCENTAGE			_			ALL DI AVEDS	
	WINNING PERCENTAGE	57.4	HAT TRICK		4		ALL PLAYERS	24.05
2000-01	Kevyn Adams	57.4	2000-01	Geoff Sanderson, Tyler Wright,	1	2000-01	Deron Quint	24:05
2001-02	Mike Sillinger	57.0		Deron Quint		2001-02	Lyle Odelein	22:11
2002-03	Mike Sillinger	56.5	2001-02	Espen Knutsen	1	2002-03	Jaroslav Spacek	24:47
2003-04	Manny Malhotra	53.9	2002-03	Tyler Wright	2	2003-04	Jaroslav Spacek	23:26
2005-06	Manny Malhotra	56.3	2003-04	David Vyborny	1	2005-06	Adam Foote	24:33
2006-07	Manny Malhotra	55.1	2005-06	Rick Nash, Bryan Berard	1	2006-07	Adam Foote	24:44
2007-08	Manny Malhotra	59.0	2006-07		0	2007-08	Adam Foote	24:01
2008-09	Manny Malhotra	58.0	2007-08	Rick Nash	1	2008-09	Fedor Tyutin	23:30
2009-10	Antoine Vermette	54.2	2008-09	Rick Nash	2	2009-10	Fedor Tyutin	23:31
2010-11	Antoine Vermette	55.6	2009-10	R.J. Umberger	1	2010-11	Fedor Tyutin	22:41
2011-12	Mark Letestu	51.9	2010-11	Matt Calvert, Kristian Huselius,	1	2011-12	James Wisniewski	24:47
2012-13	Derek MacKenzie	59.4		Rick Nash		2012-13	Jack Johnson	25:58
2013-14	Brandon Dubinsky	52.9	2011-12	Jeff Carter	2	2013-14	Jack Johnson	24:40
2014-15	Mark Letestu	52.9	2012-13		0	2014-15	Jack Johnson	24:09
2015-16	Boone Jenner	53.1	2013-14		0	2015-16	Jack Johnson	24:10
2016-17	Brandon Dubinsky	51.7	2014-15	Scott Hartnell, Cam Atkinson,	1	2016-17	Seth Jones	23:24
2017-18	Boone Jenner	55.5		Nick Foligno .		2017-18	Seth Jones	24:36
			2015-16	Cam Atkinson, Nick Foligno,	1			
				Brandon Saad				
			2016-17	Scott Hartnell	1			
			2017-18	Cam Atkinson, Pierre-Luc Dubois				
				Artemi Panarin, Thomas Vanek				
				,				

	FORWARDS			GAINST AVERAGE		OTL/SOL		
2000-01	Steve Heinze	18:49	2000-01	Ron Tugnutt	2.44	2005-06	Pascal Leclaire	3
2001-02	Mike Sillinger	20:51	2001-02	Ron Tugnutt	2.85	2006-07	Fredrik Norrena	3
2002-03	Ray Whitney	21:00	2002-03	Marc Denis	3.09	2007-08	Pascal Leclaire, Fredrik Norrena	6
2003-04	Todd Marchant	20:38	2003-04	Marc Denis	2.56	2008-09	Steve Mason	7
2005-06	Sergei Fedorov	21:05	2005-06	Pascal Leclaire	3.23	2009-10	Steve Mason	9
2006-07	David Vyborny	20:20	2006-07	Fredrik Norrena	2.78	2010-11	Steve Mason	7
2007-08	Rick Nash	20:29	2007-08	Pascal Leclaire	2.25	2011-12	Curtis Sanford	4
2008-09	Rick Nash	21:09	2008-09	Steve Mason	2.29	2012-13	Sergei Bobrovsky	6
2009-10	Rick Nash	20:56	2009-10	Mathieu Garon	2.81	2013-14	Sergei Bobrovsky	5
2010-11	R.J. Umberger	19:12	2010-11	Mathieu Garon	2.72	2014-15	Sergei Bobrovsky	3
2011-12	Rick Nash	19:05	2011-12	Curtis Sanford	2.60	2015-16	Joonas Korpisalo	4
2012-13	R.J. Umberger	18:29	2012-13	Sergei Bobrovsky	2.00	2016-17	Sergei Bobrovsky	5
2013-14	Brandon Dubinsky	18:46	2013-14	Sergei Bobrovsky	2.38	2017-18	Sergei Bobrovsky	6
2014-15	Ryan Johansen	19:30	2014-15	Sergei Bobrovsky	2.69			
2015-16	Brandon Dubinsky	18:45	2015-16	Joonas Korpisalo	2.60	LOSSES		
2016-17	Nick Foligno	18:25	2016-17	Sergei Bobrovsky	2.06	2000-01	Ron Tugnutt	25
2017-18	Artemi Panarin	20:07	2017-18	Sergei Bobrovsky	2.42	2001-02	Ron Tugnutt	27
				,		2002-03	Marc Denis	41
			SAVE PER	CENTAGE		2003-04	Marc Denis	36
COALT	FENDEDC		2000-01	Ron Tugnutt	.917	2005-06	Marc Denis	25
GOALI	ΓENDERS		2001-02	Ron Tugnutt	.900	2006-07	Fredrik Norrena	23
GAMES PL	AYED		2002-03	Marc Denis	.903	2007-08	Fredrik Norrena	19
2000-01	Ron Tugnutt	53	2003-04	Marc Denis	.918	2008-09	Steve Mason	20
2001-02	Ron Tugnutt	44	2005-06	Pascal Leclaire	.911	2009-10	Steve Mason	26
2002-03	Marc Denis	77	2006-07	Fredrik Norrena	.904	2010-11	Steve Mason	21
2003-04	Marc Denis	66	2007-08	Pascal Leclaire	.919	2011-12	Steve Mason	26
2005-06	Marc Denis	49	2008-09	Steve Mason	.916	2012-13	Sergei Bobrovsky	11
2006-07	Fredrik Norrena	55	2009-10	Mathieu Garon	.903	2012-13	Sergei Bobrovsky	20
2007-08	Pascal Leclaire	54	2010-11	Mathieu Garon, Steve Mason	.901	2014-15	Sergei Bobrovsky	17
2008-09	Steve Mason	61	2011-12	Curtis Sanford	.911	2015-16	Sergei Bobrovsky	19
2009-10	Steve Mason	58	2012-13	Sergei Bobrovsky	.932	2015-10	Sergei Bobrovsky	17
2010-11	Steve Mason	54	2012-13	Sergei Bobrovsky	.923	2017-18	Sergei Bobrovsky	22
2010-11	Steve Mason	46	2013-14	Sergei Bobrovksy	.923	2017-10	Serger Bobiovsky	22
2011-12	Sergei Bobrovsky	38	2014-13	Joonas Korpisalo	.920	DECISIONS	•	
2012-13	Sergei Bobrovsky	58	2015-10	Sergei Bobrovsky	.931	2000-01	Ron Tugnutt	52
2013-14	Sergei Bobrovsky	50 51	2010-17	Sergei Bobrovsky	.921			
2014-13	Sergei Bobrovsky	37	2017-10	Serger Bobrovsky	.921	2001-02	Ron Tugnutt	42 76
			WING			2002-03	Marc Denis	
2016-17	Sergei Bobrovsky	63	WINS	Dan Turnutt	22	2003-04	Marc Denis	64
2017-18	Sergei Bobrovsky	65	2000-01	Ron Tugnutt	22	2005-06	Marc Denis	47
MANNITECE	NI AVED		2001-02	Ron Tugnutt	12	2006-07	Fredrik Norrena	50
MINUTES F		2.120	2002-03	Marc Denis	27	2007-08	Pascal Leclaire	47
2000-01	Ron Tugnutt	3,129	2003-04	Marc Denis	21	2008-09	Steve Mason	60
2001-02	Ron Tugnutt	2,502	2005-06	Marc Denis	21	2009-10	Steve Mason	55
2002-03	Marc Denis	4,511	2006-07	Fredrik Norrena	24	2010-11	Steve Mason	52
2003-04	Marc Denis	3,796	2007-08	Pascal Leclaire	24	2011-12	Steve Mason	45
2005-06	Marc Denis	2,786	2008-09	Steve Mason	33	2012-13	Sergei Bobrovsky	38
2006-07	Fredrik Norrena	2,952	2009-10	Steve Mason	20	2013-14	Sergei Bobrovsky	57
2007-08	Pascal Leclaire	2,986	2010-11	Steve Mason	24	2014-15	Sergei Bobrovsky	50
2008-09	Steve Mason	3,664	2011-12	Steve Mason	16	2015-16	Sergei Bobrovsky	35
2009-10	Steve Mason	3,201	2012-13	Sergei Bobrovsky	21	2016-17	Sergei Bobrovsky	63
2010-11	Steve Mason	3,027	2013-14	Sergei Bobrovsky	32	2017-18	Sergei Bobrovsky	65
2011-12	Steve Mason	2,534	2014-15	Sergei Bobrovsky	30			
2012-13	Sergei Bobrovsky	2,219	2015-16	Joonas Korpisalo	16	SHUTOUTS		
2013-14	Sergei Bobrovsky	3,229	2016-17	Sergei Bobrovsky	41	2000-01	Ron Tugnutt	4
2014-15	Sergei Bobrovsky	2,994	2017-18	Sergei Bobrovsky	37	2001-02	Ron Tugnutt	2
2015-16	Sergei Bobrovsky	2,116				2002-03	Marc Denis	5
2016-17	Sergei Bobrovsky	3,704	TIES*			2003-04	Marc Denis	5
2017-18	Sergei Bobrovsky	3,912	2000-01	Ron Tugnutt	5	2005-06	Marc Denis	1
			2001-02	Marc Denis	5	2006-07	Fredrik Norrena	3
			2002-03	Marc Denis	8	2007-08	Pascal Leclaire	9
			2003-04	Marc Denis	7	2008-09	Steve Mason	10
			*Not kept	since 2003-04		2009-10	Steve Mason	5
			•			2010-11	Mathieu Garon, Steve Mason	3
						2011-12	Steve Mason, Curtis Sanford	1
						2012-13	Sergei Bobrovsky	4
						2013-14	Sergei Bobrovský	5
						2014-15	Sergei Bobrovsky	2
						2015-16	Sergei Bobrovský	1
						2016-17	Sergei Bobrovsky	7
						2017-18	Sergei Bobrovsky	5
							- ,	

DIVIDUAL LEADERS BY SEASON & TOP SINGLE SEASONS

GOALTENDERS

ASSISTS			PENALTY	MINUTES	
2000-01	Ron Tugnutt	1	2000-01	Ron Tugnutt	2
2001-02	Ron Tugnutt, Marc Denis	1		Marc Denis	2
2002-03		0	2001-02	Marc Denis	2
2003-04	Marc Denis	2	2002-03	Marc Denis	6
2005-06	Marc Denis, Pascal Leclaire	1	2003-04	Marc Denis	10
2006-07		0	2005-06	Marc Denis, Pascal Leclaire	2
2007-08	Pascal Leclaire	2	2006-07	Fredrik Norrena	6
2008-09	Pascal Leclaire	1	2007-08	Pascal Leclaire	2
2009-10	Steve Mason	2	2008-09	Steve Mason	2
2010-11	Mathieu Garon, Steve Mason	1	2009-10	Steve Mason, Mathieu Garon	2
2011-12	Steve Mason	2	2010-11	Mathieu Garon, Steve Mason	2
2012-13		0	2011-12	Steve Mason	2
2013-14	Sergei Bobrovsky	1	2012-13		0
	Curtis McElhinney	1	2013-14	Sergei Bobrovsky	2
2014-15	Sergei Bobrovsky	2	2014-15	Sergei Bobrovsky	4
2015-16	Sergei Bobrovsky	2	2015-16	Sergei Bobrovsky, Joonas Korpisalo	2
2016-17		0	2016-17	Sergei Bobrovsky	8
2017-18	Sergei Bobrovsky	3	2017-18		0

TOP SINGLE SEASONS

C A	BAEC	DI.	AVED	

GA	MES PLAYED		
1.	Oliver Bjorkstrand	82	2017-18
	Pierre-Luc Dubois	82	2017-18
	Cam Atkinson	82	2016-17
	Boone Jenner	82	2016-17
	Jack Johnson	82	2016-17
	Brandon Saad	82	2016-17
	Gregory Campbell	82	2015-16
	Boone Jenner	82	2015-16
	Ryan Murray	82	2015-16
	Ryan Johansen	82	2014-15
	David Savard	82	2014-15
	Mark Letestu	82	2013-14
	Jack Johnson	82	2013-14
	Ryan Johansen	82	2013-14
	Rick Nash	82	2011-12
	Vinny Prospal	82	2011-12
	Samuel Pahlsson	82	2010-11
	R.J. Umberger	82	2010-11
	Antoine Vermette	82	2010-11
	R.J. Umberger	82	2009-10
	Antoine Vermette	82	2009-10
	R.J. Umberger	82	2008-09
	Fedor Tyutin	82	2008-09
	Jan Hejda	82	2008-09
	Nikolai Zherdev	82	2007-08
	Rostislav Klesla	82	2007-08
	David Vyborny	82	2006-07
	Jason Chimera	82	2006-07
	Manny Malhotra	82	2006-07
	David Vyborny	82	2003-04
	Geoff Sanderson	82	2002-03
	Luke Richardson	82	2002-03

POI	NTS		
1.	Artemi Panarin	82	2017-18
2.	Rick Nash	79	2008-09
3.	Ray Whitney	76	2002-03
4.	Nick Foligno	73	2014-15
5.	Ryan Johansen	71	2014-15
6.	Rick Nash	69	2007-08
7.	Andrew Cassels	68	2002-03
8.	Rick Nash	67	2009-10
	Geoff Sanderson	67	2002-03
10.	Rick Nash	66	2010-11

1.	Rick Nash	41	2003-04
2.	Rick Nash	40	2008-09
3.	Rick Nash	38	2007-08
4.	Cam Atkinson	35	2016-17
5.	Geoff Sanderson	34	2002-03
6.	Ryan Johansen	33	2013-14
	Rick Nash	33	2009-10
8.	Rick Nash	32	2010-11
9.	Brandon Saad	31	2015-16
	Nick Foligno	31	2014-15
	Rick Nash	31	2005-06

ASS	SISTS		
1.	Artemi Panarin	55	2017-18
2.	Ray Whitney	52	2002-03
3.	David Vyborny	48	2006-0
	Andrew Cassels	48	2002-03
5.	Alexander Wennberg	46	2016-17
6.	Ryan Johansen	45	2014-15
7.	James Wisniewski	44	2013-14
8.	David Vyborny	43	2005-0
9.	Nick Foligno	42	2014-15
	Espen Knutsen	42	2000-0

PLUS/MINUS RATING (min. 50 games)

1.	David Savard	+33	2016-1/
2.	Artemi Panarin	+23	2017-18
	Brandon Saad	+23	2016-17
	Jack Johnson	+23	2016-17
	Jan Hejda	+23	2008-09
6.	Alexander Wennberg	+22	2017-18
7.	Jan Hejda	+20	2007-08
8.	Cam Atkinson	+19	2017-18
9.	Zach Werenski	+17	2016-17
10.	Brandon Dubinsky	+16	2016-17
	Nick Foligno	+16	2014-15

PENALTY MINUTES

	/ LEI 111111101E5		
1.	Jody Shelley	249	2002-03
2.	Derek Dorsett	235	2011-12
3.	Jody Shelley	228	2003-04
4.	Jared Boll	226	2007-08
5.	Jody Shelley	206	2001-02
6.	Derek Dorsett	184	2010-11
7.	Jared Boll	182	2010-11
8.	Jared Boll	180	2008-09
9.	Jody Shelley	163	2005-06
10.	Derek Dorsett	150	2008-09

POWER PLAY GOALS

1.	Rick Nash	19	2003-04
2.	Geoff Sanderson	15	2002-03
3.	Steve Heinze	14	2000-01
4.	Nick Foligno	11	2016-17
	Nick Foligno	11	2014-15
	Rick Nash	11	2005-06
	Bryan Berard	11	2005-06
8.	Cam Atkinson	10	2016-17
	Scott Hartnell	10	2015-16
	Rick Nash	10	2009-10
	Rick Nash	10	2007-08
	Nikolai Zherdev	10	2005-06

David Vyborny

Geoff Sanderson

Adam Foote

Ray Whitney

Éspen Knutsen

Tyler Wright

SH	ORTHANDED GOALS		
1.	Rick Nash	5	2008-09
2.	Rick Nash	4	2007-08
	David Vyborny	4	2003-04
4.	Cam Atkinson	3	2016-17
	Matt Calvert	3	2016-17
	R.J. Umberger	3	2010-11
	Mike Sillinger	3	2002-03
8.	Matt Calvert	2	2017-18
	Boone Jenner	2	2016-17
	Cam Atkinson	2	2016-17
	Cam Atkinson	2	2015-16
	Ryan Johansen	2	2014-15
	Brandon Dubinsky	2	2013-14
	Derek MacKenzie	2	2013-14
	Artem Anisimov	2	2013-14
	Mark Letestu	2	2012-13
	Derek MacKenzie	2	2011-12
	Rick Nash	2	2011-12
	Rick Nash	2	2009-10
	Antoine Vermette	2	2009-10
	Sergei Fedorov	2	2006-07
	Jason Chimera	2	2006-07

2

2

2

2

2005-06

2005-06

2002-03

2002-03

2002-03

2001-02

GA	ME-WINNING GOALS			GO	ALS BY DEFENSEMAN			MU	LTI-GOAL GAMES		
1.	Cam Atkinson	9	2016-17	1.	Seth Jones	16	2017-18	1.	Cam Atkinson	7	2016-17
2.	Brandon Saad	7	2015-16	••	Zach Werenski	16	2017-18	••	Rick Nash	, 7	2010-11
	Cam Atkinson	7	2014-15	3.	Seth Jones	12	2016-17	3.	Nick Foligno	6	2014-15
	Rick Nash	7	2010-11		Bryan Berard	12	2005-06	-	Scott Hartnell	6	2014-15
	Rick Nash	7	2003-04	5.	Zach Werenski	11	2016-17		Rick Nash	6	2008-09
	Geoff Sanderson	7	2000-01	٠.	David Savard	11	2014-15		Rick Nash	6	2007-08
7.	Rick Nash	6	2009-10		Jamie Heward	11	2000-01		Rick Nash	6	2003-04
	Raffi Torres	6	2008-09	8.	Kevin Connauton	9	2014-15		Geoff Sanderson	6	2002-03
	Rick Nash	6	2007-08	0.	Fedor Tyutin	9	2008-09	9.	Rick Nash	5	2009-10
	David Vyborny	6	2005-06		Ron Hainsey	9	2006-07		R.J. Umberger	5	2008-09
	David Tybolliy	Ū	2003 00		Rostislav Klesla	9	2006-07		Rick Nash	5	2006-07
SHO	OTS ON GOAL				Jaroslav Spacek	9	2002-03		Rick Nash	5	2005-06
1.	Rick Nash	329	2007-08		Jarosiav Spacek		2002 03		Geoff Sanderson	5	2000-01
2.	Rick Nash	306	2011-12	НА	T TRICKS				Geon Sanderson	,	2000 01
3.	Rick Nash	305	2010-11	1.	Jeff Carter	2	2011-12	ICF	TIME - ALL PLAYERS	(min. 50 ga	mes)
4.	Geoff Sanderson	286	2002-03	•	Rick Nash	2	2008-09	1.	Jack Johnson	25:58	2012-13
5.	Rick Nash	269	2003-04		Tyler Wright	2	2002-03	2.	James Wisniewski	24:47	2012-13
6.	Rick Nash	263	2008-09		R.J. Umberger	2	2002-03	۷.	Jaroslav Spacek	24:47	2002-03
7.	Rick Nash	254	2009-10	5.	Cam Atkinson	1	2017-18	4.	Adam Foote	24:44	2002-03
7.	Nikolai Zherdev	254	2007-08	J.	Pierre-Luc Dubois	1	2017-18	4 . 5.	Jack Johnson	24:44	2000-07
0	Seth Jones	249	2017-18			1	2017-18	5. 6.	Seth Jones		2013-14
9.					Artemi Panarin					24:36	
10.	Cam Atkinson	240	2016-17		Thomas Vanek	1	2017-18	7.	Adam Foote	24:33	2005-06
CITA	OCTING DEDGENTAGE				Scott Hartnell	1	2016-17	8.	Jack Johnson	24:10	2015-16
	OOTING PERCENTAGE				Cam Atkinson	1	2015-16	9.	Jack Johnson	24:09	2014-15
1.	Sonny Milano	20.3	2017-18		Nick Foligno	1	2015-16	10.	Fedor Tyutin	24:08	2011-12
2.	Raffi Torres	19.2	2009-10		Brandon Saad	1	2015-16				
3.	Rick Nash	18.2	2005-06		Nick Foligno	1	2014-15		TIME - FORWARDS (n		
4.	Espen Knutsen	17.7	2000-01		Cam Atkinson	1	2014-15	1.	Rick Nash	21:09	2008-09
	Andrew Cassels	17.7	2002-03		Scott Hartnell	1	2014-15	2.	Sergei Fedorov	21:01	2005-06
6.	Steve Heinze	17.6	2000-01		Cam Atkinson	1	2011-12	3.	Ray Whitney	21:00	2002-03
	Tyler Wright	17.6	2002-03		R.J. Umberger	1	2011-12	4.	Rick Nash	20:56	2009-10
8.	Antoine Vermette	17.3	2009-10		Matt Calvert	1	2010-11	5.	Mike Sillinger	20:51	2001-02
9.	Nick Foligno	17.0	2014-15		Kristian Huselius	1	2010-11	6.	David Vyborny	20:41	2005-06
10.	Nick Foligno	16.2	2013-14		Rick Nash	1	2010-11	7.	Todd Marchant	20:38	2003-04
					Nikita Filatov	1	2008-09	8.	Rick Nash	20:29	2007-08
	E-OFF WINNING PER	CENTAGE			Rick Nash	1	2007-08	9.	David Vyborny	20:22	2003-04
(mi	n. 100 attempts)				Rick Nash	1	2005-06	10.	David Vyborny	20:20	2006-07
1.	Derek MacKenzie	59.4	2012-13		Bryan Berard	1	2005-06				
2.	Manny Malhotra	59.0	2007-08		David Vyborny	1	2003-04				
3.	Brandon Dubinsky	58.3	2012-13		Geoff Sanderson	1	2002-03	RO	DOKIE SKATI	RS	
4.	Manny Malhotra	58.0	2008-09		Ray Whitney	1	2002-03		MES PLAYED	-113	
5.	Antoine Vermette	57.7	2008-09		Espen Knutsen	1	2001-02	1.	Pierre-Luc Dubois	82	2017-18
6.	Kevyn Adams	57.4	2000-01		Geoff Sanderson	1	2000-01		William Karlsson	81	2017-16
7.	Mike Sillinger	57.0	2001-02		Tyler Wright	1	2000-01	2.		81	
8.	Geoff Platt	56.5	2006-07		Deron Quint	1	2000-01	4	Serge Aubin		2000-01
	Mike Sillinger	56.5	2002-03					4.	Jakub Voracek	80 70	2008-09
10.	Antoine Vermette	56.3	2011-12	M	JLTI-POINT GAMES			5.	David Vyborny	79 70	2000-01
	Manny Malhotra	56.3	2005-06	1.	Rick Nash	24	2008-09	6.	Zach Werenski	78 70	2016-17
				2.	Artemi Panarin	19	2017-18	0	Gilbert Brule	78 75	2006-07
POI	NTS BY DEFENSEMAN	V			David Vyborny	19	2006-07	8.	Jared Boll	75 75	2007-08
1.	Seth Jones	57	2017-18		David Vyborny	19	2005-06	10	Rostislav Klesla	75 74	2001-02
2.	James Wisniewski	51	2013-14		Ray Whitney	19	2002-03	10.	Rick Nash	74	2002-03
3.	Zach Werenski	47	2016-17	6.	Kristian Huselius	18	2009-10		NTC		
4.	Jaroslav Spacek	45	2002-03		Andrew Cassels	18	2002-03		NTS	4.5	204= 42
5.	Seth Jones	42	2016-17		Ray Whitney	18	2001-02	1.	Pierre-Luc Dubois	48	2017-18
6.	Jack Johnson	40	2014-15	9.	Nick Foligno	17	2014-15	2.	Zach Werenski	47	2016-17
7.	Zach Werenski	37	2017-18		Rick Nash	17	2005-06	3.	Rick Nash	39	2002-03
8.	David Savard	36	2014-15		#::::##::			4.	Jakub Voracek	38	2008-09
9.	Anton Stralman	34	2009-10					5.	Nikolai Zherdev	34	2003-04
٠.	Fedor Tyutin	34	2008-09					6.	David Vybborny	32	2000-01
	Ron Hainsey	34	2006-07					7.	Serge Aubin	30	2000-01
		J7	2000 07					8.	Boone Jenner	29	2013-14
								9.	Derick Brassard	25	2008-09
								10.	Sonny Milano	22	2017-18
									Jaroslav Balastik	22	2005-06

GO .	ALS Pierre-Luc Dubois	20	2017-18	SH 0	OOTING PERCENTAGE (Matt Calvert	(min. 40 g a 22.0	ames) 2010-11		OALTENDER!	5	
	Rick Nash	20 17	2002-03						MES PLAYED		
2.				2.	Sonny Milano	20.3	2017-18	1.	Marc Denis	77	2002-03
3.	Boone Jenner	16	2013-14	3.	Boone Jenner	12.6	2013-14	2.	Marc Denis	66	2003-04
4.	Sonny Milano	14	2017-18	4.	Lukas Sedlak	12.3	2016-17	3.	Sergei Bobrovsky	65	2017-18
5.	Nikolai Zherdev	13	2003-04	5.	Pierre-Luc Dubois	12.1	2017-18	4.	Sergei Bobrovsky	63	2016-17
	Serge Aubin	13	2000-01					5.	Steve Mason	61	2008-09
	David Vyborny	13	2000-01		E-OFF WINNING PERC	ENTAGE		6.	Steve Mason	58	2009-10
8.	Jaroslav Balastik	12	2005-06	(mi	n. 100 attempts)				Sergei Bobrovsky	58	2013-14
9.	Zach Werenski	11	2016-17	1.	Geoff Platt	56.5	2006-07	8.	Fredrik Norrena	55	2006-07
	Matt Calvert	11	2010-11	2.	Lukas Sedlak	52.4	2016-17	9.	Steve Mason	54	2010-11
				3.	Serge Aubin	51.3	2000-01	٠.	Pascal Leclaire	54	2007-08
ASS	SISTS			4.	Dan Fritsche	48.9	2005-06		r ascar Eccianc	31	2007 00
1.	Zach Werenski	36	2016-17	5.	Michael Chaput	48.6	2014-15	MIN	NUTES PLAYED		
2.	Jakub Voracek	29	2008-09					1.	Marc Denis	4,511	2002-03
3.	Pierre-Luc Dubois	28	2017-18	PO	INTS BY DEFENSEMAN			2.	Sergei Bobrovsky	3,912	2017-18
4.	Rick Nash	22	2002-03	1.	Zach Werenski	47	2016-17	3.	Marc Denis	3,796	2003-04
5.	Nikolai Zherdev	21	2003-04	2.	Ryan Murray	21	2013-14	3. 4.	Sergei Bobrovsky	3,707	2016-17
6.	David Vyborny	19	2000-01	3.	Grant Clitsome	19	2010-11	4 . 5.	Steve Mason	3,767	2008-09
7.	Ryan Murray	17	2013-14	4.	Derrick Walser	17	2002-03	5. 6.	Sergei Bobrovsky	3,004	2008-09
	Serge Aubin	17	2000-01	5.	Rostislav Klesla	16	2001-02		Steve Mason		2013-14
9.	Alexander Wennberg	16	2014-15					7.		3,201	
10.		15	2010-11	GO	ALS BY DEFENSEMAN			8.	Ron Tugnutt Steve Mason	3,129	2000-01
	Derick Brassard	15	2008-09	1.	Zach Werenski	11	2016-17	9.		3,027	2010-11
	Derick brassara	.5	2000 07	2.	Rostislav Klesla	8	2001-02	10.	Sergei Bobrovsky	2,994	2014-15
PH	JS/MINUS RATING (MIN	40 GAN	MES)	3.	Ryan Murray	4	2013-14				
1.	Zach Werenski	17	2016-17	٦.	Grant Clitsome	4	2010-11		ALS-AGAINST AVERA	GE	
2.	Jakub Voracek	11	2008-09		Derrick Walser	4	2002-03	-	n. 20 games played)		
3.	Lukas Sedlak	10	2016-17		Derrick Walser	7	2002 03	1.	Sergei Bobrovsky	2.00	2012-13
3. 4.	Pierre-Luc Dubois	8	2017-18	ПΛ	TTRICKS			2.	Sergei Bobrovsky	2.06	2016-17
4 . 5.	Markus Nutivaara	7	2016-17	1.	Pierre-Luc Dubois	1	2017-18	3.	Pascal Leclaire	2.25	2007-08
٦.	iviai kus ivutivaaia	,	2010-17	1.	Cam Atkinson	1	2017-18	4.	Steve Mason	2.29	2008-09
DEN	NALTY MINUTES					1		5.	Sergei Bobrovsky	2.38	2013-14
	Jared Boll	226	2007-08		Matt Calvert Nikita Filatov	1	2010-11	6.	Sergei Bobrovsky	2.42	2017-18
1.		226	2007-08		NIKILA FIIALOV	ı	2008-09	7.	Ron Tugnutt	2.44	2000-01
2.	Jody Shelley			8411	ITI DOINT CAMEC			8.	Marc Denis	2.56	2003-04
3.	Derek Dorsett	150	2008-09		LTI-POINT GAMES	12	2017.10	9.	Joonas Korpisalo	2.60	2015-16
4.	Ole-Kristian Tollefsen	123	2006-07	1.	Pierre-Luc Dubois	12	2017-18		Curtis Sanford	2.60	2011-12
5.	Serge Aubin	107	2000-01	2	Zach Werenski	12	2016-17				
6.	Rick Nash	78	2002-03	3.	Nikolai Zherdev	7	2003-04	SAV	/E PERCENTAGE		
7.	Duvie Westcott	77	2002-03	4.	Jakub Voracek	6	2008-09	(mi	n. 20 games played)		
8.	Rostislav Klesla	74	2001-02		Serge Aubin	6	2000-01	1.	Sergei Bobrovsky	.932	2012-13
9.	Mike Blunden	59	2009-10					2.	Sergei Bobrovsky	.931	2016-17
10.	Nikolai Zherdev	54	2003-04		LTI-GOAL GAMES	_		3.	Sergei Bobrovsky	.923	2013-14
_				1.	Serge Aubin	3	2000-01	4.	Sergei Bobrovsky	.921	2017-18
PO	WER PLAY GOALS			2.	Sonny Milanao	2	2017-18	5.	Joonas Korpisalo	.919	2015-16
1.	Jaroslav Balastik	7	2005-06		William Karlsson	2	2015-16		Pascal Leclaire	.919	2007-08
2.	Pierre-Luc Dubois	6	2017-18		Boone Jenner	2	2013-14	7.	Sergei Bobrovsky	.918	2014-15
	Rick Nash	6	2002-03		Cam Atkinson	2	2011-12		Marc Denis	.918	2003-04
4.	Nikolai Zherdev	5	2003-04		Ryan Johansen	2	2011-12	9.	Ron Tugnutt	.917	2000-01
	David Vybborny	5	2000-01		Jaroslav Balastik	2	2005-06	10.	Steve Mason	.915	2008-09
									otere mason.	., .,	2000 07
SHO	ORTHANDED GOALS			ICE	TIME - ALL PLAYERS (I	MIN. 40 G	AMES)	WIN	NS.		
1.	Lukas Sedlak	1	2016-17	1.	Zach Werenski	20:54	2016-17	1.	Sergei Bobrovsky	41	2016-17
				2.	Ryan Murray	19:52	2013-14	2.	Sergei Bobrovsky	37	2017-18
GA	ME-WINNING GOALS			3.	Rostislav Klesla	18:52	2001-02	3.	Steve Mason	33	2008-09
1.	Boone Jenner	5	2013-14	4.	Pierre-Luc Dubois	16:38	2017-18	3. 4.	Sergei Bobrovsky	33 32	2008-09
2.	Pierre-Luc Dubois	4	2017-18	5.	Serge Aubin	16:20	2000-01		,		
3.	Sonny Milano	3	2017-18		3	· · ·		5.	Sergei Bobrovsky	30 27	2014-15
	Ryan Johansen	3	2011-12	ICF	TIME - FORWARDS (MI	N. 40 GA	MES)	6. 7	Marc Denis	27	2002-03
	Jared Boll	3	2007-08	1.	Pierre-Luc Dubois	16:38	2017-18	7.	Steve Mason	24	2010-11
	Jai Ca Doil	5	2007 00	2.	Serge Aubin	16:20	2000-01		Pascal Leclaire	24	2007-08
SHO	OTS ON GOAL			2. 3.	Nikolai Zherdev	16:10	2003-04		Fredrik Norrena	24	2006-07
1.	Zach Werenski	188	2016-17	3. 4.	Alexander Wennberg	15:37	2014-15	10.	Ron Tugnutt	22	2000-01
1. 2.	Pierre-Luc Dubois	165	2016-17	4. 5.	David Vyborny	15:37	2014-15				
2. 3.	Jaroslav Balastik	158	2017-18	э.	David vybolily	13.23	2000-01				
3. 4	Jarosiav Baiastik Rick Nash	158 154	2005-06								
4	DICK DASH	134	/111/-115								

4. 5. Rick Nash Nikolai Zherdev 2002-03 2003-04

154 137

TOP SINGLE SEASONS - GOALTENDERS continued

SES		
Marc Denis	41	2002-03
Marc Denis	36	2003-04
Ron Tugnutt	27	2001-02
Steve Mason	26	2011-12
Steve Mason	26	2009-10
Marc Denis	25	2005-06
Ron Tugnutt	25	2000-01
Marc Denis	24	2001-02
Fredrik Norrena	23	2006-07
Sergei Bobrovsky	22	2017-18
	Marc Denis Ron Tugnutt Steve Mason Steve Mason Marc Denis Ron Tugnutt Marc Denis Fredrik Norrena	Marc Denis 41 Marc Denis 36 Ron Tugnutt 27 Steve Mason 26 Steve Mason 26 Marc Denis 25 Ron Tugnutt 25 Marc Denis 24 Fredrik Norrena 23

TIES	5		
1.	Marc Denis	8	2002-03
2.	Marc Denis	7	2003-04
3.	Marc Denis	5	2001-02
	Ron Tugnutt	5	2000-01
5.	Marc Denis	4	2000-01
6.	Ron Tugnutt	3	2001-02
7.	Fred Brathwaite	1	2003-04

SH	UTOUTS		
1.	Steve Mason	10	2008-09
2.	Pascal Leclaire	9	2007-08
3.	Sergei Bobrovsky	7	2016-17
4.	Sergei Bobrovsky	5	2017-18
	Sergei Bobrovsky	5	2013-14
	Steve Mason	5	2009-10
	Marc Denis	5	2003-04
	Marc Denis	5	2002-03

CAREER LEADERS

GAMES PLAYED			
1.	Rick Nash	674	
2.	Fedor Tyutin	553	
3.	David Vyborny	543	
4.	Jared Boll	518	
5.	Rostislav Klesla	515	
6.	Cam Atkinson	447	
7.	R.J. Umberger	445	
	Jack Johnson	445	
9.	Nick Foligno	417	
10.	Matt Calvert	416	

)	
Rick Nash	547
David Vyborny	317
Cam Atkinson	273
Nick Foligno	252
R.J. Umberger	250
Brandon Dubinsky	211
Ryan Johansen	193
Fedor Tyutin	185
Nikolai Zherdev	181
Derick Brassard	169
	Rick Nash David Vyborny Cam Atkinson Nick Foligno R.J. Umberger Brandon Dubinsky Ryan Johansen Fedor Tyutin Nikolai Zherdev

GOALS		
1.	Rick Nash	289
2.	Cam Atkinson	145
3.	R.J. Umberger	120
4.	David Vyborny	113
5.	Nick Foligno	108
6.	Geoff Sanderson	88
7.	Boone Jenner	86
8.	Ryan Johansen	79
8.	Nikolai Zherdev	76
10.	Matt Calvert	72

10.	Matt Calvert	/2
ASSIS	TS	
1.	Rick Nash	258
2.	David Vyborny	204
3.	Fedor Tyutin	146
4.	Brandon Dubinsky	145
5.	Nick Foligno	144
6.	R.J. Umberger	130
7.	Cam Atkinson	128
8.	Alexander Wennberg	121
9.	Jack Johnson	118
10.	Ryan Johansen	114

PLUS	/MINUS RATING (MIN. 10	0 GP)
1.	Cam Atkinson	28
2.	David Savard	27
3.	Zach Werenski	25
4.	Brandon Saad	24
5.	Jan Hejda	23
6	Markus Nutivaara	20
7.	Derek MacKenzie	19
8.	Brandon Dubinsky	16
9.	Oliver Bjorkstrand	14
10.	Alexander Wennberg	11

PENALTY MINUTES			
1.	Jared Boll	1,195	
2.	Jody Shelley	1,025	
3.	Derek Dorsett	727	
4.	Rick Nash	568	
5.	Rostislav Klesla	508	
6.	Tyler Wright	436	
7.	Brandon Dubinsky	412	
8.	Jason Chimera	372	
9.	Fedor Tyutin	351	
10.	Nick Foligno	332	

POWER PLAY GOALS		
1.	Rick Nash	83
2.	R.J. Umberger	40
3.	David Vyborny	36
3.	Geoff Sanderson	34
5.	Cam Atkinson	30
SHORTHANDED GOALS		

311011	IIIANDED GOALS	
1.	Rick Nash	14
2.	Cam Atkinson	8
3.	David Vyborny	7
4.	Matt Calvert	6
5.	R.J. Umberger	5
	Antoine Vermette	5
	Derek MacKenzie	5
	Brandon Dubinsky	5

GAME-WINNING GOALS			
1.	Rick Nash	44	
2.	Cam Atkinson	30	
3.	Nick Foligno	18	
4.	David Vyborny	17	
5.	Boone Jenner	16	

SHOTS ON GOAL

1.	Rick Nash	2,278
2.	Cam Atkinson	1,282
3.	R.J. Umberger	1,107
4.	David Vyborny	920
5.	Nick Foligno	833
	Boone Jenner	833

SHOOTING PERCENTAGE (MIN. 200 SHOTS)

1.	Scott Hartnell	14.0
2.	Mike Sillinger	13.7
3.	Espen Knutsen	13.3
4.	Nick Foligno	13.0
5.	Antoine Vermette	12.8

HAT TRICKS

	Ittidito	
1.	Rick Nash	5
2.	Cam Atkinson	4
3.	Tyler Wright	3
4.	Scott Hartnell	2
	Nick Foligno	2
	Jeff Carter	2
	Geoff Sanderson	2
	R.J. Umberger	2
9.	Pierre-Luc Dubois	1
	Artemi Panarin	1
	Thomas Vanek	1
	Brandon Saad	1
	Bryan Berard	1
	Matt Calvert	1
	Nikita Filatov	1
	Kristian Huselius	1
	Espen Knutsen	1
	Deron Quint	1
	David Vyborny	1
	Ray Whitney	1

CONSECUTIVE GAMES PLAYED

1.	R.J. Umberger	288
	10/10/08-1/10/12	
2.	Jason Chimera	243
	10/9/05-4/5/08	
3.	Antoine Vermette	241
	3/7/09-2/21/12	
4.	Ryan Johansen	202
	2/24/13-10/22/15	
5.	David Vyborny	194
	10/17/02-12/20/05	

	FENSEMEN ES PLAYED	
1.	Fedor Tyutin	553
2.	Rostislav Klesla	515
3.	Jack Johnson	445
4.	David Savard	407
5.	Jan Hejda	302
POIN	ITS	
1.	Fedor Tyutin	185
2	Jack Johnson	154
3.	Rostislav Klesla	133
4.	David Savard	125
5.	James Wisniewski	121
GOA	LS	
1.	Rostislav Klesla	41
2.	Fedor Tyutin	39
3.	Jack Johnson	36
4.	David Savard	32
5.	Seth Jones	30
ASSI	STS	
1.	Fedor Tyutin	146
2.	Jack Johnson	118
3.	James Wisniewski	95
4.	David Savard	93
5.	Rostislav Klesla	92
PEN	ALTY MINUTES	
1.	Rostislav Klesla	508
2.	Fedor Tyutin	351
3.	Duvie Westcott	299

Ole-Kristian Tollefsen

Dalton Prout

273

263

GOALTENDERSGAMES DI AVED

GAN	IES PLAYED	
1.	Sergei Bobrovsky	312
2.	Marc Denis	266
3.	Steve Mason	232
4.	Pascal Leclaire	125
5.	Fredrik Norrena	100

MINUTES PLAYED

IVIIIA	MINOTESTERIED		
1.	Sergei Bobrovsky	18,248	
2.	Marc Denis	15,259	
3.	Steve Mason	13,137	
4.	Pascal Leclaire	6,898	
5	Ron Tuanutt	5 631	

WINS

Sergei Bobrovsky	176
Steve Mason	96
Marc Denis	84
Pascal Leclaire	45
Fredrik Norrena	35
	Steve Mason Marc Denis Pascal Leclaire

LOSSES

1.	Marc Denis	146
2.	Sergei Bobrovsky	106
3.	Steve Mason	99
4.	Pascal Leclaire	55
5.	Ron Tuanutt	52

TIES

1.	Marc Denis	24
2.	Ron Tugnutt	8
3.	Fred Brathwaite	1

OVERTIME/SHOOTOUT LOSSES

1.	Steve Mason	27 (8/19)
2.	Sergei Bobrovsky	26 (13/13
3.	Pascal Leclaire	12 (4/8)
4.	Mathieu Garon	12 (6/6)
5.	Fredrik Norrena	11 (3/8)

SHUTOUTS

1.	Sergei Bobrovsky	24
	Steve Mason	19
3.	Marc Denis	12
4.	Pascal Leclaire	10
5.	Ron Tugnutt	6

GOALS-AGAINST AVERAGE (MIN. 70 GAMES)

1.	Sergei Bobrovsky	2.37
2.	Ron Tugnutt	2.62
3.	Mathieu Garon	2.77
4.	Fredrik Norrena	2.79
5.	Pascal Leclaire	2.82

SAVE PERCENTAGE (MIN. 70 GAMES)

1.	Sergei Bobrovsky	.922
2.	Ron Tugnutt	.910
3.	Curtis McElhinney	.909
4.	Pascal Leclaire	.907
5.	Marc Denis	.904

SAVES

1.	Sergei Bobrovsky	8,590
2.	Marc Denis	7,251
3.	Steve Mason	5,919
4.	Pascal Leclaire	3,161
5.	Ron Tugnutt	2,477

SHOTS AGAINST

1.	Sergei Bobrovsky	9,311
2.	Marc Denis	8,016
3.	Steve Mason	6,553
4.	Pascal Leclaire	3,485
5.	Ron Tugnutt	2,723

ASSISTS

1.	Sergei Bobrovsky	8
2.	Steve Mason	5
3.	Marc Denis	4
	Pascal Leclaire	4
5.	Curtis McElhinney	2
	Ron Tugnutt	2

PENALTY MINUTES

1.	Marc Denis	22
2.	Sergei Bobrovsky	16
	Steve Mason	8
4.	Fredrik Norrena	6
	Pascal Leclaire	6



STREAKS

LONGEST WINNING STREAK

1.	11/29/16-1/3/17	16
2.	3/4-3/22/18	10
3.	3/18-4/4/15	9
4.	1/6-1/23/14	8
5.	12/1-12/16/14	7

LONGEST POINT STREAK

1.	11/25/16-1/3/17 (17-0-1)	18
2.	3/18-4/11/15 (12-0-1)	13
3.	2/26-3/22/13 (8-0-4)	12
4.	3/4-3/22/18 (10-0-0)	10
5.	12/1-12/20/14 (8-0-1)	9

LONGEST WINLESS STREAK

1.	10/24-11/11/14 (0-8-1)	9
	12/10-12/26/09 (0-7-2)	9
	12/4-12/23/03 (0-6-1-2)	9
4.	10/9-10/22/15 (0-8-0)	8
	10/7-10/22/11 (0-7-1)	8
	11/10-11/24/06 (0-7-1)	8
	3/3-3/18/04 (0-8-0-0)	8
	11/17-12/3/00 (0-8-0-0)	8

LONGEST LOSING STREAK

1.	10/9-10/22/15	8
	3/3-3/18/04	8
	11/17-12/3/00	8
3.	11/11-11/25/05	7
4.	10/24-11/4/14	6
	11/10-11/20/06	6
	2/15-2/25/03	6
	10/20-11/1/01	6

LONGEST SHUTOUT STREAK

Overall	199:19	12/23/08-1/2/09
Home	193:41	2/19-3/10/17
Road	166:06	12/1-1/9/06

LONGEST SCORELESS STREAK

Overall	219:46	12/1-12/10/01
Home	178:48	3/15-3/27/11
Road	207:07	3/26-4/5/01

MOST CONSECUTIVE OVERTIME GAMES

Overall	6 12/9-12/20/14 (2OTW, 3SOW, 1OTL)
Home	4 11/27-12/12/15 (1OTW, 2OTL, 1SOL)
	4 12/9-12/20/14 (1OTW, 2SOW, 1OTL)
	4 2/26-3/7/13 (2OTW, 1SOW, 1OTL)
Road	4 3/24-4/8/09 (1SOW, 1OTL, 2SOL)

LONGEST HOME WINNING STREAK

1.	2/24-3/22/18	8
	11/29/16-1/3/17	8
3.	10/21-11/18/16	7
4.	3/24-4/10/15	6
	12/26/07-1/15/08	6

LONGEST HOME POINT STREAK

1.	2/11-3/31/13 (9-0-3)	12
2.	2/24-3/22/18 (8-0-0)	8
	11/29/16-1/3/17 (8-0-0)	8
	10/21-11/21/16 (7-0-1)	8
5.	3/24-4/10/15 (6-0-0)	6
	1/30-3/13/14 (5-0-1)	6
	12/26/07-1/15/08 (6-0-0)	6
	1/20-2/12/03 (4-0-2-0)	6
	11/13-11/27/01 (4-0-1-1)	6
	1/15-2/10/01 (4-0-1-1)	6

LONGEST HOME WINLESS STREAK

1.	12/4-12/31/03 (0-6-1-1)	8
	10/4-11/9/01 (0-6-2-0)	8
3.	1/29-3/7/08 (0-4-3)	7
	1/26-2/28/02 (0-4-1-2)	7
5.	10/9-11/10/15 (0-6-0)	6
	3/9-3/27/11 (0-4-2)	6

LONGEST HOME LOSING STREAK

-01	toest frome Eositto.	J 1 11 E / 111
1.	10/9-11/10/15	6
	10/12-11/9/01	6
3.	2/24-3/7/15	5
	11/11-11/25/05	5
	12/19-12/31/03	5
	11/17-12/2/00	5

MOST CONSECUTIVE GAMES WITHOUT BEING SHUT OUT

Overall	51	4/8/09-1/12/10
Home	45	3/20/07-3/26/08
Road	45	1/9/09-1/12/10

MOST CONSECUTIVE GAMES **SCORING A POWER PLAY GOAL**

Overall	8	10/10-10/27/02 (10 goals)
Home	14	11/22/06-1/27/07 (22 goals)
Road	5	4x, most recent,

3/29-4/12/14 (6 goals)

MOST CONSECUTIVE GAMES

ALLOWI	NG A P	OWER PLAY GOAL
Overall	10	2/18-3/9/07 (16 go

0.0.0	. •	=, 10 5, 2, 07 (10 gouls,
Home	9	2/18-4/1/07 (14 goals allowed)

Road	9	3x, most recent,
		1/18-3/3/07 (17 goals)

LONGEST ROAD WINNING STREAK

1.	12/1-12/31/16	8
	3/6-3/28/15	8
3.	3/4-3/29/18	6
	1/19-2/18/11	6
5.	11/4-11/24/10	5

LONGEST ROAD POINT STREAK

1.	11/20-12/31/16 (10-0-1)	11
2.	3/6-4/11/15 (9-0-1)	10
3.	1/15-2/18/11 (6-0-2)	8
4.	3/4-/4\\\-3/31/18 (6-0-1)	7
	3/7-4/8/09 (4-0-3)	7

LONGEST ROAD WINLESS STREAK

1.	10/9-12/20/03 (0-11-1-2)	14
2.	11/21-1/5/10 (0-9-4)	13
3.	1/10-2/23/04 (0-8-3-0)	11
4.	12/15-1/30/02 (0-9-1-0)	10
5.	10/12-11/20/05 (0-9-0)	9

LONGEST ROAD LOSING STREAK

1.	10/12-11/20/05	9
2.	2/18-3/24/03	8
3.	10/8-11/5/11	7
4.	1/23-2/18/13	6
	2/4-2/23/04	6

MOST CONSECUTIVE GAMES **SCORING A SHORTHANDED GOAL**

Overall	3	11/7/02-11/12/02 (3 goals)
Home	2	2x, most recent,
		10/25-10/27/13 (2 goals)
Road	3	12/26/02-1/3/03 (3 goals)


MOST CONSECUTIVE GAMES **ALLOWING A SHORTHANDED GOAL**

Overall	4	1/7-1/14/11 (4 goals)
Home	2	4x, most recent,
		1/11-1/14/11 (2 goals)
Road	2	9x, most recent, 3/20-3/27/18

(2 goals)

BEST RECORD (BY POINTS) AT EACH GAME

		()		,,,,,,,,,,,,,,,,,,,,,,,,,,,,,,,,,,,					
GAME	MOST PTS	# TIMES	LAST TIME	RECORD	GAME	MOST PTS	# TIMES	LAST TIME	RECORD
1	2	7x	2017-18	1-0-0	42	62	1x	2016-17	29-9-4
2	4	2x	2014-15	2-0-0	43	64	1x	2016-17	30-9-4
3	5	1x	2006-07	2-0-1	44	64	1x	2016-17	30-10-4
4	6	4x	2017-18	3-1-0	45	66	1x	2016-17	31-10-4
5	8	2x	2017-18	4-1-0	46	68	1x	2016-17	32-10-4
6	10	2x	2017-18	5-1-0	47	68	1x	2016-17	32-11-4
7	10	2x	2017-18	5-2-0	48	68	1x	2016-17	32-12-4
8	10	3x	2017-18	5-3-0	49	70	1x	2016-17	33-12-4
9	12	3x	2017-18	6-3-0	50	71	1x	2016-17	33-12-5
10	14	1x	2017-18	7-3-0	51	71	1x	2016-17	33-13-5
11	15	1x	2007-08	7-3-1	52	73	1x	2016-17	34-13-5
12	16	3x	2017-18	8-4-0	53	73	1x	2016-17	34-14-5
13	18	2x	2017-18	9-4-0	54	75	1x	2016-17	35-14-5
14	19	1x	2017-18	9-4-1	55	75	1x	2016-17	35-15-5
15	20	1x	2016-17	9-4-2	56	77	1x	2016-17	36-15-5
16	22	1x	2016-17	10-4-2	57	79	1x	2016-17	37-15-5
17	23	1x	2016-17	10-4-3	58	79	1x	2016-17	37-16-5
18	24	1x	2010-11	12-6-0	59	81	1x	2016-17	38-16-5
19	26	1x	2010-11	13-6-0	60	83	1x	2016-17	39-16-5
20	28	1x	2010-11	14-6-0	61	84	1x	2016-17	39-16-6
21	28	2x	2016-17	12-5-4	62	86	1x	2016-17	40-16-6
22	30	1x	2016-17	13-5-4	63	86	1x	2016-17	40-17-6
23	32	1x	2016-17	14-5-4	64	88	1x	2016-17	41-17-6
24	34	1x	2016-17	15-5-4	65	90	1x	2016-17	42-17-6
25	36	1x	2016-17	16-5-4	66	92	1x	2016-17	43-17-6
26	38	1x	2016-17	17-5-4	67	92	1x	2016-17	43-18-6
27	40	1x	2016-17	18-5-4	68	94	1x	2016-17	44-18-6
28	42	1x	2016-17	19-5-4	69	96	1x	2016-17	45-18-6
29	44	1x	2016-17	20-5-4	70	98	1x	2016-17	46-18-6
30	46	1x	2016-17	21-5-4	71	100	1x	2016-17	47-18-6
31	48	1x	2016-17	22-5-4	72	100	1x	2016-17	47-19-6
32	50	1x	2016-17	23-5-4	73	101	1x	2016-17	47-19-7
33	52	1x	2016-17	24-5-4	74	103	1x	2016-17	48-19-7
34	54	1x	2016-17	25-5-4	75	105	1x	2016-17	49-19-7
35	56	1x	2016-17	26-5-4	76	106	1x	2016-17	49-19-8
36	58	1x	2016-17	27-5-4	77	106	1x	2016-17	49-20-8
37	58	1x	2016-17	27-6-4	78	106	1x	2016-17	49-21-8
38	58	1x	2016-17	27-7-4	79	106	1x	2016-17	49-22-8
39	60	1x	2016-17	28-7-4	80	106	1x	2016-17	49-23-8
40	60	1x	2016-17	28-8-4	81	106	1x	2016-17	49-24-8
41	62	1x	2016-17	29-8-4	82	108	1x	2016-17	50-24-8



BEST HOME RECORD (BY POINTS) AT EACH GAME

GAME	MOST PTS	#TIMES	LAST TIME	RECORD	GAME	MOST PTS	# TIMES	LAST TIME	RECORD
1	2	7x	2017-18	1-0-0	22	35	1x	2016-17	17-4-1
2	4	5x	2017-18	2-0-0	23	35	1x	2016-17	17-5-1
3	6	2x	2009-10	3-0-0	24	37	1x	2016-17	18-5-1
4	6	2x	2009-10	3-1-0	25	37	1x	2016-17	18-6-1
5	7	2x	2009-10	3-1-1	26	37	1x	2016-17	18-7-1
6	9	1x	2007-08	4-1-1	27	39	1x	2016-17	19-7-1
7	11	1x	2007-08	5-1-1	28	39	1x	2016-17	19-8-1
8	12	1x	2016-17	6-2-0	29	41	1x	2016-17	20-8-1
9	14	1x	2016-17	7-2-0	30	43	1x	2016-17	21-8-1
10	15	1x	2016-17	7-2-1	31	43	1x	2016-17	21-9-1
11	15	3x	2016-17	7-3-1	32	45	1x	2016-17	22-9-1
12	17	2x	2016-17	8-3-1	33	47	1x	2016-17	23-9-1
13	19	1x	2016-17	9-3-1	34	49	1x	2016-17	24-9-1
14	21	1x	2016-17	10-3-1	35	51	1x	2016-17	25-9-1
15	23	1x	2016-17	11-3-1	36	53	1x	2016-17	26-9-1
16	25	1x	2016-17	12-3-1	37	53	1x	2016-17	26-10-1
17	27	1x	2016-17	13-3-1	38	55	1x	2016-17	27-10-1
18	29	1x	2016-17	14-3-1	39	57	1x	2016-17	28-10-1
19	31	1x	2016-17	15-3-1	40	57	1x	2016-17	28-11-1
20	31	1x	2016-17	15-4-1	41	57	1x	2016-17	28-12-1
21	33	1x	2016-17	16-4-1					

BEST ROAD RECORD (BY POINTS) AT EACH GAME

GAME	MOST PTS	#TIMES	LAST TIME	RECORD	GAME	MOST PTS	# TIMES	LAST TIME	RECORD
1	2	9x	2016-17	1-0-0	22	31	1x	2016-17	14-5-3
2	4	2x	2013-14	2-0-0	23	31	1x	2016-17	14-6-3
3	6	1x	2010-11	3-0-0	24	31	1x	2016-17	14-7-3
4	6	2x	2017-18	3-1-0	25	33	1x	2016-17	15-7-3
5	8	1x	2010-11	4-1-0	26	34	1x	2016-17	15-7-4
6	10	1x	2010-11	5-1-0	27	36	1x	2016-17	16-7-4
7	12	1x	2010-11	6-1-0	28	38	1x	2016-17	17-7-4
8	14	1x	2010-11	7-1-0	29	39	1x	2016-17	17-7-5
9	16	1x	2010-11	8-1-0	30	39	1x	2016-17	17-8-5
10	16	1x	2010-11	8-2-0	31	41	1x	2016-17	18-8-5
11	16	1x	2010-11	8-3-0	32	41	1x	2016-17	18-9-5
12	17	1x	2016-17	7-2-3	33	43	1x	2016-17	19-9-5
13	19	1x	2016-17	8-2-3	34	45	1x	2016-17	20-9-5
14	21	1x	2016-17	9-2-3	35	47	1x	2016-17	21-9-5
15	23	1x	2016-17	10-2-3	36	48	1x	2016-17	21-9-6
16	25	1x	2016-17	11-2-3	37	49	1x	2016-17	21-9-7
17	27	1x	2016-17	12-2-3	38	49	1x	2016-17	21-10-7
18	27	1x	2016-17	12-3-3	39	49	1x	2016-17	21-11-7
19	27	1x	2016-17	12-4-3	40	49	1x	2016-17	21-12-7
20	29	1x	2016-17	13-4-3	41	51	1x	2016-17	22-12-7
21	20	1v	2016-17	13-5-3					

ATTENDANCE AT NATIONWIDE ARENA

LARGEST AT	LARGEST ATTENDANCE (No. of Games over 19,000 - 1			MOST SELLO	OUTS VS. TEAMS		
Date	Attn.	Opponent	Score	Number	Opponent	M.R. Date	Score
1/21/13	19,206	vs. Detroit	3-4 SOL	24	Detroit	4/3/18	5-4 OTW
2/17/17	19,188	vs. Pittsburgh	2-1 OTW	18	Pittsburgh	4/5/18	4-5 OTL
4/9/16	19,177	vs. Chicago	5-4 OTW	17	Chicago	2/24/18	3-2 W
3/12/09	19,167	vs. Pittsburgh	4-3 SOW	9	Nashville	4/27/13	3-1 W
4/5/18	19,157	vs. Pittsburgh	4-5 OTL	9	Minnesota	10/3/09	2-1 W
2/11/17	19,143	vs. Detroit	2-1 W	8	St. Louis	3/24/18	1-2 L
12/4/10	19,143	vs. Pittsburgh	2-7 L	8	NY Rangers	1/7/17	4-5 L
10/30/09	19,136	vs. Pittsburgh	3-4 SOL	8	Colorado	2/10/06	1-4 L
12/22/16	19,115	vs. Pittsburgh	7-1 W	7	Calgary	10/4/13	3-4 L
2/18/18	19,100	vs. Pittsburgh	2-5 L	7	Edmonton	2/5/11	4-3 W

LARGEST MARGIN OF VICTORY/DEFFAT

LARGEST	MARGIN C	OF VICTORY			LARGEST	MARGIN	OF DEFEAT		
Date	Margin	Opponent		CBJ/OPP Goaltenders	Date	Margin	Opponent	Score	CBJ/OPP Goaltenders
11/4/16	10	vs. Montreal	10-0 l	Bobrovsky/Montoya	11/11/09	8	vs. Detroit	1-9	Mason, Garon/Howard
2/25/17	7	vs. NY Islanders	7-0 l	Korpisalo/Greiss, Berube	3/30/02	8	at San Jose	2-10	Denis, Tugnutt/Kiprusoff
1/10/10	7	vs. St. Louis		Mason/Conklin, Halak	2/4/02	8	vs. Boston	0-8	Denis/Grahame
2/22/16	6	vs. Pittsburgh	7-1 l	Bobrovsky/Murray, Fleury	11/19/13	7	at Edmonton	0-7	McElhinney, Bobrovsky/Dubny
2/6/15	6	vs. St. Louis	7-1 l	McElhinney/Elliott, Allen	11/5/11	7	at Philadelphia	2-9	Mason, York/Bryzgalov
11/25/13	6	at Toronto	6-0 I	Bobrovsky/Reimer, Bernier	1/22/04	7	at Chicago	0-7	Brathwaite/Anderson
3/7/09	6	at Detroit	8-2 I	Mason/Conklin, Osgood					
SHOT	rs & si	HOT DIFFI	ERENC	ES IN VICTORY/D	EFEAT				
.ARGEST	SHOT DIF	FERENCE FOR IN	WIN		LARGEST	SHOT DI	FFERENCE FOR I	N LOSS	
Date	Sho	t Diff. Or	ponent	Score	Date	Sho	ot Diff. O	pponent	Score
1/27/13			. Nashville	3-1 W	4/3/12			Phoenix	0-2 L
2/3/16	,	•	Arizona	3-2 SOW	2/14/18		, ,	Toronto	3-6 L
0/28/05		*	. Minnesota	2-1 SOW	3/18/14		• •	. Carolina	1-3 L
2/13/18			NY Islander		11/1/08		• •	. Chicago	3-4 SOL
2/25/17			. NY Islande		2/10/13			. Edmontoi	
12/6/13			. Minnesota	4-0 W	_, ,		(,		
.ARGEST	SHOT DIF	FERENCE AGAINS	ST IN WIN		LARGEST	SHOT DII	FFERENCE AGAI	NST IN LO	SS
Date	Sho	ot Diff. Op	ponent	Score	Date			pponent	Score
2/4/14		,	Florida	4-3 SOW	3/26/16			: Nashville	1-5 L
3/16/08	-29 ((17-46) vs.	. Detroit	4-3 W	12/31/05	-28	(15-43) at	Detroit	2-5 L
1/14/06	-29 ((23-52) at	Florida	5-4 OTW	12/18/17	-27	(18-45) at	Boston	2-7 L
3/18/15	-27 ((20-47) at	Edmonton	4-3 SOW	1/7/06	-27	(21-48) at	: Colorado	2-3 SOL
10/27/06	-24 ((14-38) vs.	. Los Angele	s 2-0 W	11/17/02	-27	(15-42) at	Dallas	2-3 OTL
3/8/02	-24 ((17-41) vs.	. NY Islande	rs 4-2 W					
MOST SH	IOTS IN WII	N			MOST SH	IOTS IN LO	oss		
Date			ponent	Score	Date			pponent	Score
2/3/16			Arizona	3-2 SOW	2/14/18			Toronto	3-6 L
3/22/16			. Philadelph		4/3/12			Phoenix	0-2 L
0/28/05			. Minnesota	2-1 SOW	11/1/08			. Chicago	3-4 SOL
2/13/18			NY Islander		2/3/18			: NY Islande	
2/10/18			. New Jersey		11/29/11			: Vancouve	
		WED IN WIN					OWED IN LOSS	_	
Date			ponent	Score	Date	S		pponent	Score
12/4/14			Florida	4-3 SOW	11/12/02		51 at	Colorado	4-5 L

MOST SHOTS	S ALLOWED IN V	VIN		MOST SHOTS ALLOWED IN LOSS				
Date	Shots	Opponent	Score	Date	Shots	Opponent		
12/4/14	55	at Florida	4-3 SOW	11/12/02	51	at Colorado		
4/11/15	52	at NY Islanders	5-4 SOW	2/14/04	50	vs. San Jos		
1/14/06	52	at Florida	5-4 OTW	3/26/16	48	at Nashville		
11/19/10	50	at Anaheim	4-3 W	11/21/09	48	at Nashville		
12/17/08	48	vs. San Jose	2-1 OTW	1/21/06	48	at Nashville		
				1/7/06	48	at Colorado		

FEWEST SHO	TS IN WIN			FEWEST SH	OTS IN LOSS		
Date	Shots	Opponent	Score	DATE	SHOTS	OPPONENT	SCORE
3/2/02	13	at Los Angeles	2-0 W	4/1/03	10	at Philadelphia	0-4 L
10/27/15	14	at New Jersey	3-1 W	3/8/10	11	at Los Angeles	0-6 L
10/27/06	14	vs. Los Angeles	2-0 W	1/3/02	11	at St. Louis	2-4 L
1/8/06	15	at Phoenix	5-2 W	3/22/08	12	vs. Detroit	1-4 L
1/2/04	15	at Tampa Bay	2-0 W	2/15/13	13	at Los Angeles	1-2 L
				3/20/11	13	vs. New Jersey	0-3 L

1-2 OTL

1-5 L

3-4 SOL

2-7 L 2-3 SOL

FEWEST SHOTS ALLOWED IN WIN			FEWEST SHOTS ALLOWED IN LOSS				
Date	Shots	Opponent	Score	Date	Shots	Opponent	Score
11/7/03	14	vs. Atlanta	4-2 W	2/21/09	13	vs. Anaheim	2-5 L
11/22/08	15	at Atlanta	2-0 W	2/10/13	14	vs. Edmonton	1-3 L
12/12/07	16	vs. Colorado	4-1 W	1/19/08	14	at Dallas	1-3 L
12/18/16	17 (5x)	at Vancouver	4-3 OTW	1/10/01	14	vs. Colorado	2-4 L
				11/16/05	16	vs. St. Louis	0-2 L

MAC	CT COALS OVE	D CT	DETCH (No. 1, 11, 10)	
		:K 2 I	RETCH (Not Including SO)	
	ME STRETCH		3-GAME STRETCH 4-GAME STRETCH	
1.	11/1-11/4/16	13	1. 10/28-11/4/16 17 1. 3/27-4/3/18 21	
2.	3/27-3/29/18	12	2. 3/27-3/31/18 16 2. 3/19-3/27/15 19	
	2/25-2/26/17	12	3. 2/25-3/1/01 15 3. (19x) MR: 3/29-4/5/18 18	
	4/5-4/7/12	12	11/7-11/12/02 15	
	1/11-1/13/03	12	1/10-1/13/03 15	
6.	11/2-11/4/17	11	1/11-1/15/03 15	
	11/4-11/5/16	11	3/3-3/7/09 15	
	2/6-2/7/15	11	3/25-3/28/10 15	
	3/25-3/27/10	11	2/19-2/26/17 15	
	3/23-3/25/10	11	9. (20x), MR: 3/29-4/3/18 14	
	12/9-12/10/06	11	(
	2/6-2/8/06	11		
	1/8-1/11/06	11		
	11/7-11/9/02	11		
	11/7 11/5/02	•••		
5-GAN	ME STRETCH		6-GAME STRETCH 7-GAME STRETCH	
1.	3/27-4/5/18	25	1. 3/27-4/7/18 27 1. 3/20-4/3/18 31	
2.	11/4-11/12/16	24	3/19-3/29/18 27 3/19-3/31/18 31	
3.	3/19-3/28/15	23	11/1-11/12/16 27 10/28-11/12/16 31	
٥.	2/25-3/9/01	23	1/11-1/23/14 27 4. 3/22-4/5/18 30	
5.	(12x), MR: 3/24-4/3/18	22	5. (11x), MR: 3/24-4/5/18 26 3/8-3/20/18 30	
٦.	(141), IVIN. 3/47-4/3/10	22	, "	
			1/10-1/23/14 30	
			9. 10x, MR: 3/17-3/29/18 29	
8-GAN	ME STRETCH		9-GAME STRETCH 10-GAME STRETCH	
1.	3/19-4/3/18	36	1. 3/19-4/5/18 40 1. 3/15-4/3/18 43	
2.	3/20-4/5/18	35		
2. 3.		33 34		
٥.	3/15-3/29/18			
	3/12-3/27/18	34	3/15-3/31/18 38 3/17-4/5/18 42	
	3/8-3/22/18	34	3/6-3/22/18 38 3/9-3/29/18 42	
	3/6-3/20/18	34	3/4-3/20/18 38 3/8-3/27/18 42	
	12/5-12/22/16	34	7. 7x, MR: 3/20-4/7/18 37 3/4-3/22/18 42	
	3/19-4/4/15	34	3/19-4/8/15 42	
9.	8x, MR: 3/17-3/31/18	33	8. 12/10-12/31/16 41	
			12/9-12/29/16 41	
			3/24-4/11/15 41	
RFS	T HOMESTANI	D/RO	AD TRIPS	
		J, 110		
	ME HOMESTAND	_		0
1.	11/12-11/18/16 (3-0-0)	6	1. 3/6-3/12/18 (4-0-0) 8 1. 3/12-3/22/13 (3-0-2) 8 1. 2/4-3/2/10 (3-1-2)	8
	3/31-4/4/15 (3-0-0)	6	12/20-12/29/16 (4-0-0) 8 2. 12/18-12/31/14 (3-1-1) 7 2. 1/31-2/13/13 (2-3-1)	5
	2/7-13/09 (3-0-0)	6	3/3-3/9/13 (4-0-0) 8 3/7-3/18/08 (3-1-1) 7 3. 2/6-2/18/07 (2-4-0)	4
	1/11-15/08 (3-0-0)	6	4. 10/20-10/27/13 (3-1-0) 6 4. 2/9-2/19/16 (2-1-2) 6	
	1/19-27/07 (3-0-0)	6	3/11-3/19/10 (3-1-0) 6 12/3-12/12/07 (2-1-2) 6 7-GAME HOMESTAND	
	1/24-28/06 (3-0-0)	6	11/07-11/16/09 (3-1-0) 6 10/21-10/28/05 (3-2-0) 6 1. 2/9-2/25/17 (4-3-0)	8
	10/11-16/03 (3-0-0)	6	11/5-111/2/08 (3-1-0) 6 11/21-11/29/01 (2-1-1-1) 6	
8.	3x, 1/16-21/04 (2-0-0-1)	5	1/25-1/2/5/03 (2-0-0-2) 6	
			11/5-11/14/00 (3-1-0-0) 6	
	ME ROAD TRIP	_	4-GAME ROAD TRIP 5-GAME ROAD TRIP 6-GAME ROAD TRIP	
1.	12/13-12/18/16 (3-0-0)	6	1. 1/26-2/5/16 (3-1-0) 6 1. 11/17-11/25/13 (3-2-0) 6 1. 4/13-4/25/13 (5-1-0)	10
	3/18-3/21/15 (3-0-0)	6	1/15-1/22/11 (2-0-2) 6 2/15-2/23/08 (3-2-0) 6 2. 12/29/08-1/9/09 (4-2-	0) 8
	11/17-11/20/10 (3-0-0)	6	1/8-1/13/03 (3-1-0-0) 6 1/17-1/24/08 (3-2-0) 6	
4.	3/27-3/31/18 (2-0-1)	5	4. 10/22-10/28/16 (2-1-1) 5 11/28-12/9/06 (3-2-0) 6	
5.	9x, 11/3-11/6/15 (2-1-0)	4	5. 10/22-10/30/15 (2-2-0) 4 5. 1/22-2/3/17 (2-2-1) 5	
			1/3-1/9/15 (2-2-0) 4 2/14-2/22/15 (2-2-1) 5	
			12/31-1/6/14 (2-2-0) 4	
			11/29-12/6/11 (2-2-0) 4	
			3/1-3/10/01 (2-2-0-0) 4	
3-GAN	ME CALIFORNIA ROAD TR	IP	3-GAME WESTERN CANADA	
1.	11/17-11/20/10 (3-0-0)	6	ROAD TRIP	
2.	11/3-11/6/15 (2-1-0)	4	1. 12/13-12/18/16 (3-0-0) 6	
	4/17-4/21/13 (2-1-0)	4	3/18-3/21/15 (3-0-0) 6	
	1/8-1/11/04 (1-0-0-2)	4	3. 3/27-3/31/18 (2-0-1) 5	
5.	10/25-10/28/16 (1-1-1)	3	4. 2/2-2/5/16 (2-1-0) 4	
	2/3-2/7/14 (1-1-1)	3	1/5-1/8/10 (2-1-0) 4	
		-	2/1-2/6/06 (2-1-0) 4	
			1/10-1/13/03 (2-1-0) 4	

	N OPENE	RS					
OVERALL (7	•	0	Carrie	We are	D. L.	0	
Year	Date	Opponent	Score	Year	Date	Opponent	Score
2000	10/7 10/4	vs. Chicago vs. St. Louis	L, 3-5	2010	10/8	vs. San Jose vs. Nashville	L, 2-3
2001 2002	10/4	vs. St. Louis vs. Chicago	T, 3-3 W, 2-1	2011 2012	10/7 1/19	at Nashville	L, 2-3 SOW, 3-2
2002	10/10	at Atlanta	vv, 2-1 L, 1-2	2012	10/4	vs. Calgary	50vv, 5-2 L, 3-4
2005	10/5	at Washington	L, 1-2 L, 2-3	2013	10/4	at Buffalo	L, 3-4 W, 3-1
2006	10/5	vs. Vancouver	OTL, 2-3	2015	10/9	vs. NY Rangers	L, 2-4
2007	10/5	vs. Anaheim	W, 4-0	2015	10/9	vs. Boston	L, 2-4 L, 3-6
2008	10/10	at Dallas	OTW, 5-4	2017	10/13	vs. NY Islanders	L, 5-0 W, 5-0
2009	10/3	vs. Minnesota	W, 2-1	2017	10/0	V3. IVI ISIGIIGCIS	W, 3 0
		vs. Willingsola	VV, Z 1				
HOME (7-7-	•						_
fear	Date	Opponent	Score	Year	Date	Opponent	Score
2000	10/7	vs. Chicago	L, 3-5	2010	10/8	vs. San Jose	L, 2-3
2001 2002	10/4 10/10	vs. St. Louis vs. Chicago	T, 3-3 W, 2-1	2011 2012	10/7 1/21	vs. Nashville vs. Detroit	L, 2-3 SOL, 3-4
2002	10/10	vs. Chicago vs. NY Rangers	W, 5-0	2012	10/4	vs. Calgary	L, 3-4
2005 2005	10/11	vs. NT hangers vs. Calgary	vv, 5-0 L, 1-3	2013	10/4	vs. Calgary vs. NY Rangers	L, 3-4 W, 5-2
2005	10/6	vs. Caigary vs. Vancouver	OTL, 2-3	2014	10/11	vs. NY Rangers	vv, 3-2 L, 2-4
2006	10/5	vs. Vancouver	W, 4-0	2015	10/9	vs. Nr hangers vs. Boston	L, 2-4 L, 3-6
2007	10/17	vs. Nashville	W, 5-3	2017	10/13	vs. NY Islanders	U, 5-0
2008 2009	10/17	vs. Nasriville vs. Minnesota	w, 3-3 W, 2-1	2017	10/0	vo. IVI ISIAIIUEIS	vv, J-U
		vs. willinesold	VV, ∠-I				
ROAD (9-7-	•						
Year	Date	Opponent	Score	Year	Date	Opponent	Score
2000	10/12	at Calgary	W, 3-2	2010	10/9	at San Jose	OTW, 3-2
2001	10/6	at Philadelphia	T, 3-3	2011	10/8	at Minnesota	L, 2-4
2002	10/12	at New Jersey	L, 2-3	2012	1/19	at Nashville	SOW, 3-2
2003	10/9	at Atlanta	L, 1-2	2013	10/5	at NY Islanders	SOW, 3-2
2005	10/5	at Washington	L, 2-3	2014	10/9	at Buffalo	W, 3-1
2006	10/7	at Chicago	W, 5-4	2015	10/10	at NY Rangers	L, 2-5
2007	10/6	at Minnesota	L, 2-3	2016	10/22	at Dallas	W, 3-0
2008 2009	10/10 10/5	at Dallas at Vancouver	OTW, 5-4 W, 5-3	2017	10/7	at Chicago	L, 1-5
SEASO OVERALL (9	N FINALE 3-7-0-1)	S					
Year	Date	Opponent	Score	Year	Date	Opponent	Score
2001	4/8	vs. Chicago	OTW, 4-3	2011	4/9	vs. Buffalo	L, 4-5
2002	4/14	at Chicago	L, 0-2	2012	4/7	vs. NY Islanders	W, 7-3
2003	4/6	at Minnesota	L, 3-4	2013	4/27	vs. Nashville	W, 3-1
2004	4/3	at Detroit	W, 4-1	2014	4/12	at Florida	W, 3-2
2006	4/18	vs. Dallas	OTW, 5-4	2015	4/11	at NY Islanders	SOW, 5-4
2007	4/7	vs. Anaheim	L, 3-4	2016	4/9	vs. Chicago	OTW, 5-4
2008	4/6	vs. St. Louis	L, 1-4	2017	4/9	at Toronto	W, 3-2
2009	4/11	vs. Minnesota	L, 3-6	2018	4/7	at Nashville	L, 2-4
2010	4/9	vs. Detroit	SOL, 0-1				_,
HOME (8-6-	1-2)		•				
Year	Date	Opponent	Score	Year	Date	Opponent	Score
2001	4/8	vs. Chicago	OTW, 4-3	2011	4/9	vs. Buffalo	L, 4-5
2002	4/12	vs. Atlanta	OTW, 5-4	2012	4/7	vs. NY Islanders	W, 7-3
2003	4/4	vs. Detroit	T, 5-5	2013	4/27	vs. Nashville	W, 3-1
2004	4/2	vs. Colorado	L, 2-4	2014	4/8	vs. Phoenix	OTW, 4-3
2006	4/18	vs. Dallas	OTW, 5-4	2015	4/10	vs. Buffalo	W, 4-2
2007	4/7	vs. Anaheim	L, 3-4	2016	4/9	vs. Chicago	OTW, 5-4
2008	4/6	vs. St. Louis	L, 1-4	2017	4/6	vs. Winnipeg	L, 4-5
2009	4/11	vs. Minnesota	L, 3-6	2018	4/5	vs. Pittsburgh	OTL, 4-5
2010	4/9	vs. Detroit	SOL, 0-1				
ROAD (7-10							
Year	Date	Opponent	Score	Year	Date	Opponent	Score
2001	4/6	at Minnesota	L, 2-3	2011	4/8	at Nashville	L, 1-4
2002	4/14	at Chicago	L, 0-2	2012	4/5	at Colorado	W, 5-2
2003	4/6	at Minnesota	L, 3-4	2013	4/25	at Dallas	W, 3-1
2004	4/3	at Detroit	W, 4-1	2014	4/12	at Florida	W, 3-2
2006	4/16	at Chicago	L, 3-4	2015	4/11	at NY Islanders	SOW, 5-4
2007	4/3	at Detroit	L, 0-3	2016	4/8	at Buffalo	W, 4-1
2008	4/5	at St. Louis	L, 0-3	2017	4/9	at Toronto	W, 3-2
2009	4/10 4/7	at St. Louis	L, 1-3	2018	4/7	at Nashville	L, 2-4
2010	4/7	at Detroit	L, 3-4				

RECORD BOOK

HOLIDAY GAMES

	CAMES						
COLUMBUS DA					THER KING DAY (
Year	Date	Opponent	Score	Year	Date	Opponent	Score
2000	10/9	vs. Los Angeles	L, 1-7	2001	1/15	vs Minnesota	W, 3-0
2001	10/8	vs. Philadelphia	T, 2-2	2002	1/21	vs. Dallas	L, 3-5
2002	10/14	vs. Phoenix	L, 2-4	2003	1/20	vs. Chicago	Ŵ, 5-1
2003	10/13	vs. Vancouver	W, 3-2	2006	1/16	vs. NY Rangers	W, 4-3
2006	10/13	vs. Phoenix	W, 5-1	2010	1/18	vs. St. Louis	W, 4-3 W, 4-2
2011	10/10	vs. Vancouver	L, 2-3	2013	1/21	vs. Detroit	SOL, 3-4
2015	10/12	at Buffalo	L, 2-4	2015	1/19	at Minnesota	W, 3-1
HALLOWEEN (2-2-0-0)			GROUNDH	OG DAY (2-5-1-0)		
Year	Date	Opponent	Score	Year	Date	Opponent	Score
2000	10/31	vs. Los Angeles	W, 4-1	2004	2/2	at Phoenix	T, 3-3
2007	10/31	at Los Angeles	W, 4-1	2006	2/2	at Edmonton	SOW, 2-1
		vs. Toronto					
2014	10/31		L, 1-4	2007	2/2	at Calgary	L, 2-6
2015	10/31	vs. Winnipeg	L, 2-3	2008	2/2	vs. Minnesota	L, 1-4
				2010	2/2	at Colorado	L, 1-5
THANKSGIVIN	G (0-1-0-0)			2013	2/2	vs. Detroit	W, 4-2
Year	Date	Opponent	Score	2016	2/2	at Edmonton	L, 1-5
2009	11/26	at Ottawa	L, 1-2	2015	2/2	at NY Islanders	L, 3-6
2007	, 20	at o ttarra	-, · -	2018	2/2	vs. San Jose	L, 1-3
BLACK FRIDAY	/ (7-6-1-0)			2010	2/2	V3. 3011 703C	2, . 3
		Onnonent	Score	VALENTINI	E'S DAY (2-3-1-2)		
Year	Date	Opponent				0	C
2000	11/24	at Dallas	L, 0-3	Year	Date	Opponent	Score
2001	11/23	vs. Chicago	T, 2-2	2001	2/14	at Toronto	T, 2-2
2002	11/29	at NY Islanders	W, 4-2	2004	2/14	vs. San Jose	OTL, 1-2
2005	11/25	vs. Colorado	L, 0-5	2007	2/14	vs. St. Louis	L, 2-4
2006	11/24	at Philadelphia	L, 2-3	2009	2/14	at Carolina	W, 5-1
2007	11/23	at Minnesota	W, 4-0	2010	2/14	vs. Chicago	SOL, 4-5
2008	11/28	at Detroit	L, 3-5	2012	2/14	vs. St. Louis	W, 2-1
2010	11/26	vs. Detroit	L, 1-2	2015	2/14	at NY Islanders	L, 3-6
2011	11/25	vs. Buffalo	W, 5-1	2018	2/14	at Toronto	L, 3-6
2013	11/29	vs. Edmonton	W, 4-2				
2014	11/28	vs. Vancouver	L, 0-5	PRESIDEN [*]	TS DAY (1-1-0-1)		
2015	11/27	vs. Pittsburgh	OTW, 2-1	Year	Date	Opponent	Score
2016	11/27			2004			
		at Tampa Bay	W, 5-3		2/16	vs. Nashville	W, 4-2
2017	11/24	vs. Ottawa	W, 5-2	2009	2/16	vs. Dallas	SOL, 2-3
				2013	2/18	at Anaheim	L, 2-3
BOXING DAY (4	1-6-0-0)						
Year	Date	Opponent	Score	ST. PATRICI	('S DAY (1-6-1-0)		
2000	12/26	at St. Louis	L, 0-5	Year	Date	Opponent	Score
2002	12/26	at Detroit	L, 2-4	2001	3/17	vs. NY Islanders	T, 3-3
2003	12/26	at Chicago	W, 4-1	2003	3/17	at Atlanta	L, 2-3
	12/26				3/17		,
2005		vs. Chicago	OTW, 4-3	2006		vs. Vancouver	L, 2-3
2006	12/26	vs. Boston	OTW, 5-4	2007	3/17	at Los Angeles	L, 3-5
2007	12/26	vs. Atlanta	W, 2-0	2011	3/17	vs. Detroit	L, 0-2
2009	12/26	at Detroit	L, 1-2	2012	3/17	at Vancouver	L, 3-4
2010	12/26	at Chicago	L, 1-4	2016	3/17	vs. Detroit	L, 1-3
2011	12/26	at Chicago	, L, 1-4	2018	3/17	vs. Ottawa	W, 2-1
2015	12/26	at Tampa Bay	L, 2-5	20.0	5, .,	151 5 114114	,
2013	12/20	at fampa bay	L, Z 3	APRIL FOO	LS' DAY (2-4-0-2)		
NEW YEAR'S E	VE (0-6-0-1)			Year	Date	Opponent	Score
		0	Carre				
Year	Date	Opponent	Score	2001	4/1	vs. St. Louis	W, 2-1
2000	12/31	vs. New Jersey	L, 3-6	2002	4/1	at Dallas	L, 1-3
2001	12/31	vs. Anaheim	W, 3-1	2003	4/1	at Philadelphia	L, 0-4
2002	12/31	vs. Pittsburgh	W, 5-2	2006	4/1	vs. Chicago	W, 5-2
2003	12/31	vs. San Jose	L, 0-1	2007	4/1	vs. Detroit	L, 1-4
2005	12/31	at Detroit	L, 2-5	2010	4/1	at Detroit	L, 2-3
2005		vs. Chicago	L, 2-3 W, 3-1	2010	4/1		SOL, 3-4
	12/31					vs. Chicago	
2007	12/31	vs. Edmonton	W, 4-2	2014	4/1	vs. Colorado	OTL, 2-3
2008	12/31	at Anaheim	W, 2-0				
2009	12/31	vs. Nashville	OTL, 1-2				
2010	12/31	vs. Ottawa	OTW, 4-3				
2011	12/31	vs. Washington	L, 2-4				
2013	12/31	at Colorado	L, 3-5				
2014	12/31	vs. Minnesota	W, 3-1				
2016	12/31	at Minnesota	W, 4-2				
2017	12/31	vs. Tampa Bay	L, 0-5				

SINGLE GAME **GOALS**

MOST GOALS SCORED

11/4/16 vs. Montreal (10-0 W) Overall 10 Home 11/4/16 vs. Montreal (10-0 W) Road 8 3/7/09 at Detroit (8-2 W)

MOST GOALS AGAINST

Overall 10 3/30/02 at San Jose (2-10 L) Home 11/11/09 vs Detroit (1-9 L) 10 Road 3/30/02 at San Jose (2-10 L)

MOST GOALS, BOTH TEAMS

1/22/17 at Ottawa (7-6 OTW) Overall 13 1/13/03 at Edmonton (5-8 L) 3/9/01 at Florida (7-6 W) 11/12/16 vs. St. Louis (8-4 W) 12 Home

Road 1/22/17 at Ottawa (7-6 OTW) 1/13/03 at Edmonton (5-8 L)

3/9/01 at Florida (7-6 W)

LARGEST MARGIN OF VICTORY

11/4/16 vs. Montreal (10-0 W) Overall 10 Home 11/4/16 vs. Montreal (10-0 W) Road 6 11/25/13 at Toronto (6-0 W) 3/7/09 at Detroit (8-2 W)

LARGEST MARGIN OF DEFEAT

11/11/09 vs Detroit (1-9 L) Overall 3/30/02 at San Jose (2-10 L) 2/4/02 vs. Boston (0-8 L) Home 8 11/11/09 vs Detroit (1-9 L)

2/4/02 vs. Boston (0-8 L) Road 3/30/02 at San Jose (2-10 L)

MOST CONSECUTIVE GOALS

11/4/16 vs. Montreal (10-0 W) Overall 10 Home 11/4/16 vs. Montreal (10-0 W) Road 7 3/27/18 at Edmonton (7-3 W)

MOST CONSECUTIVE GOALS AGAINST

11/5/11 at Philadelphia (2-9 L) Overall 8 2/4/02 vs. Boston (0-8 L) 2/4/02 vs. Boston (0-8 L) Home 8 Road 8 11/5/11 at Philadelphia (2-9 L)

SHOTS

MOST SHOTS

Overall 60 12/3/16 at Arizona (3-2 SOW) 10/28/05 vs. Minnesota (2-1 SOW) Home 53 49 shots in regulation 3/22/16 vs. Philadelphia (3-2 SOW) 45 shots in regulation

Road 60 12/3/16 at Arizona (3-2 SOW) 50 in regulation

MOST SHOTS AGAINST

12/4/14 at Florida (4-3 SOW) Overall 55 2/14/04 vs. San Jose (1-2 OTL) Home 45 in regulation 12/4/14 at Florida (4-3 SOW) Road 51 in regulation

MOST SHOTS, BOTH TEAMS

Overall 94 12/3/16 at Arizona (3-2 SOW), CBJ-60, ARI-34 1/7/18 vs. Florida (3-2 SOW), Home CBJ-48, FLA-44

12/3/16 at Arizona (3-2 SOW), 94 Road CBJ-60, ARI-34

FEWEST SHOTS

10 4/1/03 at Philadelphia (0-4 L) Overall Home 12 3/22/08 vs. Detroit (1-4 L) 10 4/1/03 at Philadelphia (0-4 L) Road

FEWEST SHOTS AGAINST

Overall 13 2/21/09 vs. Anaheim (2-5 L) 2/21/09 vs. Anaheim (2-5 L) Home 13 1/19/08 at Dallas (1-3 L) Road

FEWEST SHOTS, BOTH TEAMS

Overall 32 12/12/07 vs. Colorado (4-1 W), CBJ-16, COL-16

Home 12/12/07 vs. Colorado (4-1 W), CBJ-16, COL-16

Road 2/15/13 at Los Angeles (1-2 L), CBJ-13, LA-22

PENALTIES

MOST PENALTY MINUTES

Overall 70 2/21/03 at San Jose (0-6 L). 16 pen.

1/11/06 vs. Pittsburgh (6-1 W), Home 21 pen.

2/21/03 at San Jose (0-6 L), Road 16 pen.

MOST PENALTY MINUTES AGAINST

11/9/02 vs. NY Rangers (6-3 W), Overall 17 pen.

Home 11/9/02 vs. NY Rangers (6-3 W), 17 pen.

4/14/02 at Chicago (0-2 L), Road 48 8 pen.

MOST PENALTY MINUTES, BOTH TEAMS

Overall 152 1/11/06 vs. Pittsburgh (6-1 W), CBJ-68, PIT-84 11/9/02 vs. NY Rangers (6-3 W),

> CBJ-66, NYR-86 1/11/06 vs. Pittsburgh (6-1 W),

Home CBJ-68, PIT-84 11/9/02 vs. NY Rangers (6-3 W),

CBJ-66, NYR-86

108 2/21/03 at San Jose (0-6 L), Road

CBJ-70, SJS-38

MOST PENALTIES

Overall 21 1/11/06 vs. Pittsburgh (6-1 W), 68 PIM 1/11/06 vs. Pittsburgh (6-1 W), Home 21 **68 PIM** 2/21/03 at San Jose (0-6 L), Road

16 70 PIM

MOST PENALTIES AGAINST

Overall 1/11/06 vs. Pittsburgh (6-1 W), **84 PIM** 21 1/11/06 vs. Pittsburgh (6-1 W), Home 68 PIM 10/21/06 at Pittsburgh (3-5 L), Road

41 PIM 2/23/03 at Vancouver (2-7), 47 PIM

MOST PENALTIES, BOTH TEAMS

1/11/06 vs. Pittsburgh (6-1 W), Overall CBJ-21, PIT-21 1/11/06 vs. Pittsburgh (6-1 W), Home CBJ-21, PIT-21

2/6/06 at Vancouver (4-7 L), Road CBJ-19, VAN-14

FEWEST PENALTY MINUTES

Overall 0 (7x) 2/18/18 vs. Pittsburgh (5-2 L) – most recent 0(4x)2/18/18 vs. Pittsburgh Home (5-2 L), 0 pen. - most recent 1/2/18 at Dallas Road 0(3x)(2-1 W), 0. pen. - most recent

FEWEST PENALTY MINUTES AGAINST

12/2/17 at Washington (4-3 L), Overall 0 (6x) 0 pen. - most recent 0(3x)4/6/17 vs. Winnipeg (5-4 L), Home 0 pen. - most recent Road 0(3x)12/2/17 at Washington (4-3 L), 0 pen. – most recent

FEWEST PENALTY MINUTES, BOTH TEAMS

Overall 2 (2x) 1/2/18 at Dallas (2-1 W) CBJ-0, DAL-2 4 (6x) 2/18/18 vs. Pittsburgh (5-2 L) Home CBJ-0, PIT-4 - most recent 1/2/18 at Dallas (2-1 W) 2 (2x) Road CBJ-0, DAL-2

SINGLE GAME continued SPECIAL TEAMS

MOST POWER PLAY GOALS

Overall 5 12/10/06 vs. Ottawa (6-2 W), 11 att. 12/10/06 vs. Ottawa 5 Home (6-2 W), 11 att.

12/22/11 at Nashville Road 4 (5-6 L), 6 att.

MOST POWER PLAY ATTEMPTS

Overall 13 1/24/04 vs. Chicago (4-3 W), 2 PPG 12/19/03 vs. Calgary (1-2 L), 0 PPG

1/24/04 vs. Chicago Home 13 (4-3 W), 2 PPG 12/19/03 vs. Calgary (1-2 L), 0 PPG

10/21/06 at Pittsburgh Road (3-5 L), 2 PPG

MOST POWER PLAY GOALS AGAINST

Overall 5 1/6/07 at San Jose (2-5 L), 9 att. 2/6/06 at Vancouver (2-5 L), 11 att. 11/13/03 at Ottawa (3-6 L), 12 att.

11/12/16 vs. St. Louis Home (8-4 W), 5 att.

10/23/01 vs. Los Angeles (1-7 L), 4 att.

Road 1/6/07 at San Jose (2-5 L), 9 att. 2/6/06 at Vancouver (4-7 L), 11 att. 11/13/03 at Ottawa (3-6 L), 12 att.

MOST POWER PLAY ATTEMPTS AGAINST

10/26/05 vs. Nashville Overall (3-2 OTW), 2 PPG 11/13/03 at Ottawa (2-5 L), 5 PPG 10/26/05 vs. Nashville Home (3-2 OTW), 2 PPG

11/13/03 at Ottawa Road 12 (2-5 L), 5 PPG

HIGHEST POWER PLAY EFFICIENCY (multiple attempts)

Overall 2-of-2 12/18/16 at Vancouver (4-3 OTW)

10/21/16 vs. Chicago

(3-2 W)

1/17/12 vs. Edmonton

(4-2 W) 3/14/04 at Minnesota

(2-3 L)10/6/01 at Philadelphia

(3-3 T)

2-of-2 10/21/16 vs. Chicago Home

(3-2 W)

1/17/12 vs. Edmonton

(4-2 W)

Road 2-of-2 12/18/16 at Vancouver

(4-3 OTW)

3/14/04 at Minnesota

(2-3 L)10/6/01 at Philadelphia (3-3 T)

LOWEST POWER PLAY EFFICIENCY

Overall 0-of-13 12/19/03 vs. Calgary (1-2 L) 0-of-13 12/19/03 vs. Calgary (1-2 L) Home Road 0-of-9 12/23/06 at NY Islanders

(0-4 L)

10/5/05 at Washington

(2-3 L)

HIGHEST PENALTY KILLING EFFICIENCY

Overall 9-of-9 3/12/11 at Carolina

(3-2 W)

11/23/07 at Minnesota

(4-0 W)

10/9/06 vs. Phoenix

(5-1 W)

10/12/02 at New Jersey

(2-3 L)

9-of-9 10/9/06 vs. Phoenix Home

(5-1 W)

3/12/11 at Carolina Road 9-of-9

(3-2 W)

11/23/07 at Minnesota

(4-0 W)

10/12/02 at New Jersey

(2-3 L)

LOWEST PENALTY KILLING EFFICIENCY

Overall 0-of-4 10/23/01 vs. Los Angeles

(1-7 L)

0-of-4 10/23/01 vs. Los Angeles Home

(1-7 L)

12/31/13 at Colorado (3-5 L) Road 0-of-3

12/9/10 at St. Louis (1-4 L)3/30/02 at San Jose

(2-10 L)

MOST SHORTHANDED GOALS SCORED

3/19/17 at New Jersey (4-1 W) Overall 3/22/11 at Colorado (4-5 SOL) 2/24/07 at NY Rangers (3-2 W)

44x, most recent -

Home 3/9/18 vs. Detroit (3-2 W)

Road 3/19/17 at New Jersey (4-1 W) 3/22/11 at Colorado (4-5 SOL) 2/24/07 at NY Rangers (3-2 W)

MOST SHORTHANDED GOALS AGAINST

Overall 11x, most recent -

3/13/16 vs. Tampa Bay (0-4 L)

Home 7x, most recent -

3/13/16 vs. Tampa Bay (0-4 L)

2 4x, most recent -Road

10/17/13 at Montreal (3-5 L)

COMEBACK WINS/LOSSES

LARGEST DEFICIT OVERCOME IN A WIN

3 5x, most recent -4/3/18 vs. Detroit (5-4 OTW)

LARGEST DEFICIT OVERCOME IN A TIE

2x, most recent -3/1/03 vs. Edmonton (3-3)

LARGEST DEFICIT OVERCOME IN AN OT/SO LOSS

5x, most recent -3 3/31/18 at Vancouver (5-4 OTL)

LARGEST LEAD LOST IN A LOSS

3 5x, most recent -1/7/17 vs. NY Rangers (4-5)

LARGEST LEAD LOST IN AN OT/SO LOSS

3/9/11 vs. St. Louis (3-4 OTL)

SINGLE PERIOD **GOALS**

MOST GOALS SCORED

Overall 5 11/4/16 vs. Montreal in 1st per. (10-0 W) 3/15/03 vs. Minnesota in 1st per. (5-0 W)

5 11/4/16 vs. Montreal Home in 1st per. (10-0 W) 3/15/03 vs. Minnesota

in 1st per. (5-0 W) 14x, most recent -

Road 10/17/17 at Winnipeg in 1st per. (5-2 W)

MOST GOALS AGAINST

Overall 6 12/17/05 at Nashville in 2nd per. (3-7 L)

3/25/12 vs. Edmonton 5 Home in 2nd per. (3-6 L) 12/16/06 vs. Chicago

in 1st per. (4-6 L) 10/23/01 vs. Los Angeles in 1st per. (1-7 L)

12/17/05 at Nashville Road in 2nd per. (3-7 L)

MOST GOALS, BOTH TEAMS

Overall 7 3/29/13 at Calgary in 2nd per. (6-4 W); CBJ, 4-3 12/17/05 at Nashville

in 2nd per. (3-7 L); NSH, 6-1 1/13/03 at Edmonton in 2nd per. (5-8 L); EDM, 4-3

12/14/02 at Detroit in 1st per. (4-6 L); DET, 4-3

12/28/06 vs. Detroit Home 6

in 3rd per. (4-7 L); DET, 4-2 12/16/06 vs. Chicago in 1st per. (4-6 L); CHI, 5-1 12/23/05 vs. Nashville in 1st per. (4-5 L); NSH, 4-2 11/29/03 vs. Washington in 2nd per. (3-5 L); WSH, 4-2

11/9/02 vs. NY Rangers in 2nd per. (6-3 W); Tied 3-3 4/10/02 vs. San Jose

in 2nd per. (3-5 L); SJ, 4-2 3/29/13 at Calgary Road

in 2nd per. (6-4 W); CBJ, 4-3 12/17/05 at Nashville in 2nd per. (3-7 L); NSH, 6-1 1/13/03 at Edmonton in 2nd per. (5-8 L); EDM, 4-3 12/14/02 at Detroit in 1st per. (4-6 L); DET, 4-3

FASTEST GOAL START OF GAME

Overall :10 2x, most recent - Cam Atkinson 3/28/13 at Edmonton (4-6 L)

Home :10 Rick Nash - 1/11/06

vs. Pittsburgh (6-1 W)

:10 Cam Atkinson - 3/28/13 Road at Edmonton (4-6 L)

FASTEST GOAL AGAINST START OF GAME

Overall :08 2x, most recent - Antti Laaksonen 2/10/06 vs. Colorado (1-4 L)

:08 2x, most recent - Antti Laaksonen Home 2/10/06 vs. Colorado (1-4 L)

:21 Chris Stewart Road

12/19/09 at Colorado (2-5 L)

FASTEST GOAL START OF PERIOD

Overall :10 2x, most recent - Cam Atkinson 2/28/13 at Edmonton, 1st per. (4-6 L)

:10 Rick Nash - 1/11/06 Home vs. Pittsburgh, 1st per. (6-1 W)

Road :10 Cam Atkinson - 2/28/13 at Edmonton, 1st per. (4-6 L)

FASTEST GOAL AGAINST START OF PERIOD

Overall :08 2x, most recent - Antti Laaksonen 2/10/06 vs. Colorado, 1st per. (1-4 L)

Home :08 2x, most recent - Antti Laaksonen 2/10/06 vs. Colorado, 1st per. (1-4 L)

:11 J.P. Dumont - 11/18/06 at Nashville, 2nd per. (2-4 L) Peter Schaefer - 1/6/01 at Vancouver, 3rd per. (3-4 L)

FASTEST GOAL START OF OVERTIME

Overall :28 Jaroslav Spacek -2/13/03 at Montreal (2-1 OTW)

:29 Jaroslav Spacek -Home

Road

4/12/02 vs. Atlanta (5-4 OTW) :28 Jaroslav Spacek -Road

2/13/03 at Montreal (2-1 OTW)

FASTEST GOAL AGAINST START OF OVERTIME

Overall :22 2x, most recent - David Backes 12/14/13 vs. St. Louis (3-4 OTL)

:22 David Backes -Home 12/14/13 vs. St. Louis (3-4 OTL)

:22 Derek Stepan -Road 2/19/12 at NY Rangers (2-3 OTL)

FASTEST 2 GOALS - CBJ PLAYER

:51 Nick Foligno (13:05 & 13:56 of 2nd per.), 3/22/13 vs. Calgary (5-1 W)

FASTEST 3 GOALS - CBJ PLAYER

Jeff Carter (12:56, 14:35 & 16:14 of 1st per.), 12/22/11 at Nashville (5-6 L)

FASTEST 2 GOALS - CBJ TEAM

Vinny Prospal & Mark Letestu (5:37 & 5:45 of 2nd per.), 2/11/13 vs. San Jose (6-2 W) Nikita Filatov & Jakub Voracek (14:18 & 14:26 of 1st per.), 10/17/08 vs. Nashville (5-3 W)

FASTEST 3 GOALS - CBJ TEAM

Scott Hartnell, Brandon Saad & Boone Jenner (2:44, 3:01 & 3:35 of 3rd per), 12/22/16 vs. Pittsburgh (8-1 W)

FASTEST 2 GOALS - OPPOSING PLAYER

Ryan Smyth (2:33 & 2:52 of 1st per.), 11/27/02 at Edmonton (1-3 L)

FASTEST 3 GOALS - OPPOSING PLAYER

Joe Sakic (6:04, 11:24 & 16:21 of 1st per.), 3/13/03 vs. Colorado (1-5 L)

FASTEST 2 GOALS - OPPOSING TEAM

Tomas Holmstrom & Pavel Datsyuk (10:44 & 10:49 of 2nd per.), 11/24/07 vs. Detroit (3-2 SOW)

FASTEST 3 GOALS - OPPOSING TEAM

Tomas Holmstrom, Tomas Holmstrom & Dan Cleary (8:05, 8:45 & 9:21 of 3rd per.), 4/7/10 at Detroit (3-4 L)

FASTEST 2 GOALS - BOTH TEAMS

Nick Foligno-CBJ & Mikael Granlund-MIN (19:44 & 19:46 of 3rd per.), 1/5/16 vs. Minnesota (2-4 L)

FASTEST 3 GOALS - BOTH TEAMS

Ray Whitney-CBJ, Jaroslav Spacek-CBJ & Brendan Morrison - VAN (4:51, 5:15 & 5:28 of 2nd per.), 3/6/03 vs. Vancouver (5-4 W)

FASTEST 4 GOALS - BOTH TEAMS

R.J. Umberger-CBJ, Kristian Huselius-CBJ, Rick Rypien-VAN & Alexandre Burrows-VAN (6:07, 7:08, 7:47 & 8:11 of 1st per.), 1/5/10 at Vancouver (3-7 L)

SINGLE PERIOD continued PENALTY MINUTES

MOST PENALTY MINUTES

Overall 52 3/26/09 vs. Calgary in 2nd per. (5-0 W); 11 pen.

Home 52 3/26/09 vs. Calgary in 2nd per. (5-0 W); 11 pen.

Road 45 2/21/03 at San Jose in 3rd per. (0-6 L); 9 pen.

MOST PENALTY MINUTES AGAINST

Overall 74 11/9/02 vs. NY Rangers in 3rd per. (6-3 W); 14 pen. Home 74 11/9/02 vs. NY Rangers

Home 74 11/9/02 vs. NY Rangers in 3rd per. (6-3 W); 14 pen.

Road 44 4/14/02 at Chicago in 2nd per. (0-2 L); 6 pen.

MOST PENALTY MINUTES, BOTH TEAMS

Overall 122 11/9/02 vs. NY Rangers in 3rd per. (6-3 W); CBJ-48, NYR-74

Home 122 11/9/02 vs. NY Rangers in 3rd per. (6-3 W); CBJ-48, NYR-74

Road 88 4/14/02 at Chicago in 2nd per. (0-2 L); CBJ-44, CHI-44

MOST PENALTIES

Overall 13 2/6/06 at Vancouver in 3rd per. (7-4 L): 40 PIM

Home 11 3/26/09 vs. Calgary in 2nd per. (5-0 W); 52 PIM

Road 13 2/6/06 at Vancouver in 3rd per. (7-4 L); 40 PIM

MOST PENALTIES AGAINST

Overall 14 11/9/02 vs. NY Rangers in 3rd per. (6-3 W); 74 PIM

Home 14 11/9/02 vs. NY Rangers in 3rd per. (6-3 W); 74 PIM

Road 10 2/6/06 at Vancouver in 3rd per. (4-7 L); 26 PIM

MOST PENALTIES, BOTH TEAMS

Overall 24 3/26/09 vs. Calgary in 2nd per. (5-0 W); CBJ-11, CGY-13

Home 24 3/26/09 vs. Calgary in 2nd per. (5-0 W); CBJ-11, CGY-13

Road 23 2/6/06 at Vancouver in 3rd per. (4-7 L); CBJ-13, VAN-10

SHOTS

MOST SHOTS

Overall 26 2/13/18 at NY Islanders in 1st per. (4-1 W) 2/3/18 at NY Islanders in 1st per. (3-4 L)

Home 25 4/27/13 vs. Nashville in 3rd per. (3-1 W) Road 26 2/13/18 at NY Islanders

> in 1st per. (4-1 W) 2/3/18 at NY Islanders in 1st per. (3-4 L)

MOST SHOTS AGAINST

Overall 27 3/26/16 at Nashville in 1st per. (1-5 L)

Home 23 11/1/02 vs. Dallas in 1st per. (4-2 W)

Road 27 3/26/16 at Nashville in 1st per. (1-5 L)

MOST SHOTS, BOTH TEAMS

Overall 38 2/3/18 at NY Islanders in 1st per. (3-4 L); CBJ-26, NYI-12

Home 36 4/7/12 vs. NY Islanders in 2nd per. (7-3 W); CBJ-15, NYI-21

Road 38 2/3/18 at NY Islanders in 1st per. (3-4 L); CBJ-26, NYI-12

FEWEST SHOTS

Overall 0 11/5/15 at Los Angeles in 2nd per. (3-2 W)

Home 1 3/31/13 vs. Anaheim in 3rd per. (2-1 W) 10/12/11 vs. Colorado in 3rd per. (2-3 L) 12/12/07 vs. Colorado in 2nd per. (4-1 W) 11/25/01 vs. Calgary

Road 0 11/5/15 at Los Angeles in 2nd per. (3-2 W)

in 3rd per. (4-3 W)

FEWEST SHOTS AGAINST

Overall 0 3/18/14 vs. Carolina, in 3rd per. (1-3 L) 10/21/07 vs. Vancouver in 2nd per. (1-4 L) 12/27/03 vs. Dallas

in 3rd per. (3-4 L)

Home 0 3/18/14 vs. Carolina,
in 3rd per. (1-3 L)
10/21/07 vs. Vancouver
in 2nd per. (1-4 L)
12/27/03 vs. Dallas

in 3rd per. (3-4 L)
Road 1 2/22/15 at NY Rangers

in 3rd per. (3-4 SOL) 2/2/08 at Minnesota in 3rd per. (1-4 L)

FEWEST SHOTS, BOTH TEAMS

Overall 4 12/27/03 vs. Dallas in 3rd per. (3-4 L); CBJ, 4-0

Home 4 12/27/03 vs. Dallas in 3rd per. (3-4 L); CBJ, 4-0

Road 5 12/6/08 at Los Angeles in 1st per. (0-3 L); LA, 3-2

MOST SHOTS IN OVERTIME

10 12/3/16 at Arizona (3-2 SOW)

MOST SHOTS AGAINST IN OVERTIME

11 1/11/04 at Anaheim (2-2 T)

MOST SHOTS IN OVERTIME, BOTH TEAMS

17 12/3/16 at Arizona (3-2 SOW); CBJ-10, ARI-7

SINGLE GAME

MOST GOALS

4 Geoff Sanderson – 3/29/03 at Calgary (6-4 W)

MOST GOALS - DEFENSEMAN

3 Bryan Berard – 1/8/06 at Phoenix (5-2 W) Deron Quint – 3/9/01 at Florida (7-6 W)

MOST GOALS - ROOKIE

3 Pierre-Luc Dubois – 3/29/18 at Calgary (5-1 W) Cam Atkinson – 4/5/12 at Colorado (5-2 W) Matt Calvert – 2/25/11 vs. Phoenix (5-3 W) Nikita Filatov – 1/10/09 vs. Minnesota (4-2 W)

MOST POWER PLAY GOALS

Bryan Berard – 1/8/06 at Phoenix (5-2 W)

MOST ASSISTS

Artemi Panarin – 12/8/18 at New Jersey (5-3 W) Espen Knutsen – 3/24/01 vs. Calgary (6-4 W)

MOST ASSISTS - DEFENSEMAN

Seth Jones - 4/3/18 vs. Detroit (5-4 OTW) Seth Jones - 3/31/18 at Vancouver (4-5 OTL) Zach Werenski - 2/13/18 at NY Islanders (4-1 W) Jack Johnson - 3/1/14 vs. Florida (6-3 W) James Wisniewski - 3/25/14 vs. Detroit (4-2 W) Fedor Tyutin - 12/18/11 at St. Louis (4-6 L) Grant Clitsome -10/25/11 vs. Detroit (4-1 W) Adam Foote - 1/11/08 vs. St. Louis (6-4 W) Rostislav Klesla - 1/28/06 vs. Nashville (4-3 W) Jaroslav Spacek -3/10/03 at Carolina (6-5 L) Derrick Walser – 1/11/03 at Calgary (7-2 W)

MOST ASSISTS - ROOKIE

William Karlsson - 2/25/16
vs. New Jersey (6-1 W)
Jakub Voracek – 1/10/09
vs. Minnesota (4-2 W)
Derrick Walser – 1/11/03
at Calgary (7-2 W)

MOST POINTS

5 Artemi Panarin – 12/8/8 at New Jersey (5-4 W); 0g, 5a David Vyborny – 2/28/04 vs. Colorado (5-4 W); 1g, 4a Geoff Sanderson – 3/29/03 at Calgary (6-4 W); 4g, 1a Andrew Cassels – 3/29/03 at Calgary (6-4 W); 1g, 4a Espen Knutsen – 3/24/01 vs. Calgary (6-4 W); 5a

MOST POINTS - DEFENSEMAN

4 Seth Jones – 3/31/18 at Vancouver (4-5 OTL); 1g, 3a Deron Quint – 3/9/01 at Florida (7-6 W); 3g, 1a

MOST POINTS - ROOKIE

4 Matt Calvert – 2/25/11 vs. Phoenix (5-3 W): 3g, 1a Nikolai Zherdev – 3/21/04 at Vancouver (5-4 W); 2g, 2a

MOST SHOTS

Zach Werenski - 12/5/17 vs. New Jersey (1-4 L); 0g Brandon Dubinsky - 2/19/16 vs. Buffalo (4-0 L); 0g Rick Nash - 1/17/08 at Phoenix (4-3 W); 2g Rick Nash - 10/31/07 at Los Angeles (4-1 W); 1g Jason Chimera - 4/7/07 at Anaheim (4-3 L); 1g Sergei Fedorov – 11/25/06 vs. Minnesota (5-3 W); 2g Fredrik Modin - 11/24/06 at Philadelphia (3-2 L); 0g Rick Nash - 4/7/06 at Detroit (6-5 SOL); 3g Ray Whitney - 11/12/02 at Colorado (5-4 L); 0g Ray Whitney - 1/14/02 at NY Rangers (2-2 T); 1g

MOST SHOTS - DEFENSEMAN

10 Zach Werenski – 12/5/17 vs. New Jersey (1-4 L); 0g

MOST SHOTS - ROOKIE

9 Rick Nash – 3/22/03 vs. Atlanta (3-2 L); 1g

MOST PENALTY MINUTES

31 Duvie Westcott – 4/13/06 vs. St. Louis (4-1 W)

MOST PENALTY MINUTES - DEFENSEMAN

31 Duvie Westcott – 4/13/06 vs. St. Louis (4-1 W)

MOST PENALTY MINUTES - ROOKIE

25 Jody Shelley – 1/10/02 at Chicago (2-1 L)

HIGHEST PLUS/MINUS

+6 Alexander Wennberg – 3/27/18 at Edmonton (7-3 W)

HIGHEST PLUS/MINUS - DEFENSEMAN

+5 Jack Johnson & David Savard - 2/25/17 vs. NY Islanders (7-0 W) Fedor Tyutin – 10/11/14 vs. NY Rangers (5-2 W)

HIGHEST PLUS/MINUS - ROOKIE

+4 Dean Kukan - 4/6/16 at Toronto (5-1 W) Dean Kukan - 4/2/16 at Carolina (5-1 W) Dalton Prout - 3/29/13 at Calgary (6-4 W)

LOWEST PLUS/MINUS

-5 Espen Knutsen – 2/23/03 at Vancouver (7-2 L) Lyle Odelein – 2/4/02 vs. Boston (8-0 L) Deron Quint – 2/4/02 vs. Boston (8-0 L)

MOST ICE TIME - FORWARD (regulation game)

27:19 Ray Whitney – 10/14/02 vs. Phoenix (3-2 L)

MOST ICE TIME – DEFENSEMAN (regulation game)

34:59 Jack Johnson – 2/2/13

vs. Detroit (4-2 W)

MOST ICE TIME – FORWARD (overtime game)

27:43 David Vyborny – 12/8/05 vs. NY Islanders (4-3 SOW)

MOST ICE TIME – DEFENSEMAN (overtime game)

33:18 Deron Quint – 11/21/01 vs. Detroit (1-0 OTL)

MOST FACE-OFFS WON

24 Jeff Carter – 10/7/11 vs. Nashville (2-3 L)

MOST SAVES BY A GOALTENDER

Sergei Bobrovsky – 12/4/14 at Florida (4-3 SOW); 55 shots



GEOFF SANDERSON

SINGLE PERIOD

MOST GOALS

3 Jeff Carter – 12/22/11 at Nashville, 1st per. (5-6 L) Geoff Sanderson – 3/29/03 at Calgary, 2nd per. (6-4 W) Deron Quint – 3/9/01 at Florida, 2nd per. (7-6 W)

MOST ASSISTS

3 12x, most recent - Artemi Panarin & Seth Jones, 3/31/18 at Vancouver, 3rd per. (5-4 OTL)

MOST POINTS

3 32x, most recent – Artemi Panarin & Seth Jones, 3/31/18 at Vancouver, 3rd per. (5-4 OTL)

MOST SHOTS

7 Cam Atkinson – 11/8/14 vs. Tampa Bay, 3rd per. (4-7 L); 0g Ray Whitney – 11/12/02 at Colorado, 3rd per. (5-4 L); 0g

MOST PENALTY MINUTES

31 Duvie Westcott – 4/13/06 vs. St. Louis, 2nd per. (4-1 W)

MOST SAVES BY A GOALTENDER

Joonas Korpisalo – 3/26/16 at Nashville 1st per. (1-5 L); 27 shots



DUVIE WESTCOTT

HIGHEST PLUS/MINUS RATING

+2 Artemi Panarin, 10/6/17 vs. NY Islanders Christian Backman, 10/10/08 at Dallas Jakub Voracek*, 10/10/08 at Dallas Jeremy Reich*, 1/21/04 vs. St. Louis

MOST SHOTS AGAINST - GOALTENDER

39 Marc Denis, 10/9/00
 vs. Los Angeles (1-7 L)

MOST SAVES - GOALTENDER

37 Curtis McElhinney, 10/20/13 vs. Vancouver (3-1 W)

EARNED WIN - GOALTENDER

4x Curtis McElhinney, 10/20/13 vs. Vancouver (37 Saves, 3-1 W) Sergei Bobrovsky, 1/19/13 at Nashville (32 Saves, W) Steve Mason*, 11/5/08 vs. Edmonton (22 Saves, 5-4 W) Brian Boucher, 3/3/07 at Phoenix (32 Saves, W)

PLAYER MAKING CBJ DEBUT

MOST POINTS

3 Artemi Panarin, 10/6/17 vs. NY Islanders, (0-3-3)

MOST GOALS

1 20x, Pierre-Luc Dubois, 10/6/17 vs. NY Islanders (1-0-1), most recent

MOST POWER PLAY GOALS

1 Brandon Saad, 10/9/15
vs. NY Rangers (1-0-1)
Nathan Horton, 1/2/14
at Phoenix (1-0-1)
Nick Foligno, 1/19/13
at Nashville (1-0-1)
Mark Letestu, 11/10/11
vs. Chicago (1-0-1)

SCORED GAME-WINNING GOAL

Nathan Horton, 1/2/14
at Phoenix (1-0-1)
Marian Gaborik, 4/4/13
at Nashville (1-1-2)
Craig MacDonald, 12/31/08
at Anaheim (1-0-1)

MOST ASSISTS

3 Artemi Panarin, 10/6/17
 vs. NY Islanders, (0-3-3)

MOST SHOTS ON GOAL

6 Jeff Carter, 10/7/11 vs. Nashville Scottie Upshall, 3/1/11 at Vancouver

MOST PENALTY MINUTES

17 Tom Sestito*, 4/6/08 vs. St. Louis

MOST ICE TIME - FWD (regulation game)

22:25 Sergei Fedorov, 11/16/05 vs. St. Louis

MOST ICE TIME - DEF (regulation game)

27:21 James Wisniewski, 10/25/11 vs. Detroit

MOST ICE TIME - FORWARD

(overtime game)

24:01 R.J. Umberger, 10/10/08 at Dallas

MOST ICE TIME - DEFENSEMAN

(overtime game)

27:21 Mike Commodore, 10/10/08 at Dallas

CBJ PLAYER MAKING NHL DEBUT

MOST POINTS

2 Tomas Kubalik, 3/31/11 at Washington (0-2-2) Grant Clitsome, 3/2/10 vs. Vancouver (0-2-2) Jakub Voracek, 10/10/08 at Dallas (1-1-2)

MOST GOALS

1 Pierre-Luc Dubois, 10/6/17 vs. NY Islanders (1-0-1) Nikita Filatov, 10/17/08 vs. Nashville (1-0-1) Jakub Voracek, 10/10/08 at Dallas (1-1-2) Rick Nash, 10/10/02 vs. Chicago (1-0-1) David Vyborny, 10/7/00 vs. Chicago (1-0-1)

MOST ASSISTS

2 Tomas Kubalik, 3/31/11 at Washington (0-2-2) Grant Clitsome, 3/2/10 vs. Vancouver (0-2-2)

MOST SHOTS ON GOAL

5 Zach Werenski, 10/13/16 vs. Boston Kris Russell, 10/5/07 vs. Anaheim

MOST PENALTY MINUTES

17 Tom Sestito, 4/6/08 vs. St. Louis

MOST ICE TIME - FORWARD

18:52 David Vyborny, 10/7/00 vs. Chicago

MOST ICE TIME - DEFENSEMAN

20:57 Zach Werenski, 10/13/16 vs. Boston

HIGHEST PLUS/MINUS RATING

+2 Jakub Voracek, 10/10/08 at Dallas Jeremy Reich, 1/21/04 vs. St. Louis

MOST SHOTS – GOALTENDER

Pascal Leclaire, 2/20/04 at Phoenix (2-3 L)

MOST SAVES - GOALTENDER

28 Pascal Leclaire, 2/20/04 at Phoenix (2-3 L)

EARNED WIN - GOALTENDER

1x Steve Mason, 11/5/08 vs. Edmonton (22 Saves, 5-4 W)

TEENAGERS TO MAKE NHL DEBUT WITH CBJ

				Age During CDJ/							
	Player	DOB	First NHL Game	NHL Debut	G	Α	PTS	+/-	PIM	SH	TOI
1.	Dan Fritsche	7/13/85	10/9/03 at Atlanta	18 yrs., 88 days	0	0	0	1	2	1	5:53
2.	Rick Nash	6/16/84	10/10/02 vs. Chicago	18 yrs., 116 days	1	0	1	1	0	2	11:20
3.	Nikita Filatov	5/25/90	10/17/08 vs. Nashville	18 yrs., 145 days	1	0	1	0	0	1	9:10
4.	Rostislav Klesla	3/21/82	10/7/00 vs. Chicago	18 yrs., 200 days	0	0	0	-1	2	3	15:59
5.	Gilbert Brule	1/1/87	10/5/05 at Washington	18 yrs., 277 days	0	1	1	1	0	1	12:42
6.	Nikolai Zherdev	11/5/84	12/2/03 vs. Anaheim	19 yrs., 27 days	0	0	0	0	0	1	10:59
7.	Jakub Voracek	8/15/89	10/10/08 at Dallas	19 yrs., 56 days	1	1	2	2	0	1	9:09
8.	Ryan Johansen	7/31/92	10/7/11 vs. Nashville	19 yrs., 68 days	0	0	0	0	0	0	8:46
9.	Zach Werenski	7/19/97	10/13/16 vs. Boston	19 yrs., 87 days	0	1	1	-1	0	5	20:57
10.	Pierre-Luc Dubois	6/24/98	10/6/17 vs. NY Islanders	19 yrs., 104 days	1	0	1	+1	0	3	14:07
11.	Maksim Mayorov	3/26/89	1/3/09 at St. Louis	19 yrs., 283 days	0	0	0	0	0	0	3:38
12.	Marko Dano	11/30/94	10/9/14 at Buffalo	19 yrs., 313 days	0	0	0	0	0	4	14:33
13.	Sonny Milano	5/12/96	3/31/16 at NY Islanders	19 yrs., 324 days	0	0	0	0	0	1	13:26

STREAKS

CONSECUTIVE GAMES PLAYED	CONSEC	UTIVE	GAMES	PLAYED
--------------------------	--------	-------	-------	--------

Rank	Games	Player	Date
1.	288	R.J. Umberger	10/10/08-1/10/02
2.	243	Jason Chimera	10/9/05-4/5/08
3.	241	Antoine Vermette	3/7/09-2/21/12
4.	202	Ryan Johansen	2/24/13-10/22/15
5.	194	David Vyborny	10/17/02-12/20/05
6.	175	Boone Jenner	3/21/15-4/9/17
7.	173	Samuel Pahlsson	11/21/09-12/10/11
8.	161	Jan Hejda	10/25/07-10/13/09
9.	155	David Vyborny	12/26/05-12/1/07
10.	151	R.J. Umberger	1/23/12-3/18/14

CONSECUTIVE GAMES WITH A GOAL

CONSE	COLIVE	AMES WITH A GOAL	
Rank	Games	Player	Date
1.	7	Geoff Sanderson	11/5-11/17/02
2.	6	Rick Nash	12/30/05-1/11/06
3.	5	Ryan Johansen	12/31/14-1/9/15
	5	Rick Nash	11/12-11/22/08
	5	Nikolai Zherdev	12/1-12/10/07
	5	Rick Nash	11/14-11/23/07
	5	Rick Nash	10/17-10/25/07
	5	Rick Nash	11/26-12/6/03
	5	Ray Whitney	11/10-11/19/01
10.	4	Numerous Players	

CONSECUTIVE GAMES WITH A POINT

Rank	Games	Player	Date
1.	13	Ryan Johansen	12/18/14-1/17/15
2.	10	Ryan Johansen	10/9-10/31/14
	10	R.J. Umberger	11/10-12/1/10
4.	9	Cam Atkinson	3/17-4/5/18
	9	Cam Atkinson	12/5-12/23/16
	9	Ryan Johansen	3/15-4/2/15
	9	Ryan Johansen	11/29-12/16/13
	9	Rick Nash	1/8-2/1/11
	9	Rick Nash	12/30/05- 1/16/06
	9	Andrew Cassels	11/1-11/17/02
11.	8	Scott Hartnell	2/3-2/19/15
	8	Nick Foligno	12/27-1/14/15
	8	Derick Brassard	10/23-11/10/10
	8	Rick Nash	11/20-12/6/03
	8	Ray Whitney	12/31/2002- 1/13/03
	8	Geoff Sanderson	11/3-11/17/02

CONSECUTIVE GAMES WITH AN ASSIST

Rank	Games	Player	Date
1.	8	R.J. Umberger	11/10-11/26/10
2.	6	Ryan Johansen	3/19-3/31/15
	6	Nick Foligno	10/9-10/23/14
	6	Sergei Fedorov	10/31-11/10/07
	6	Bryan Berard	10/26-11/4/05
	6	Ray Whitney	1/4-1/13/03
7.	5	Numerous Players	

CONSECUTIVE GAMES PENALIZED

8 Scott Lachance 10/10-10/27/02 (16 PIM)

MOST POINTS IN TWO CONSECUTIVE GAMES

7 Artemi Panarin
3/31/18 at Vancouver (4a),
4/3/18 vs. Detroit (1g, 2a)
Seth Jones
3/31/18 at Vancouver (1g, 3a),
4/3/18 vs. Detroit (3a)
David Vyborny
2/27/04 at Chicago (1g, 1a),

2/28/04 vs. Colorado (1g, 4a)

MOST POINTS OVER THREE CONSECUTIVE GAMES

9 Artemi Panarin 3/31-4/5/18 (1-8-9) Artemi Panarin 3/29-4/3/18 (1-8-9) David Vyborny 2/25-2/28/04 (3-6-9)

MOST CONSECUTIVE GAMES WITH EVEN OR PLUS RATING

27 Jody Shelley – 10/14-12/19/02 (+4)

MOST CONSECUTIVE GAMES WITH A SHOT ON GOAL

56 Rick Nash – 10/24/09-3/2/10 (191 shots)

CONSECUTIVE GAMES PLAYED - GOALTENDER

21 Marc Denis – 11/27/02-1/10/03

CONSECUTIVE GAMES STARTED - GOALTENDER

21 Marc Denis – 11/27/02-1/10/03

CONSECUTIVE WINS - GOALTENDER

16 Sergei Bobrovsky, 11/29/16-1/3/17

CONSECUTIVE POINT STREAK - GOALTENDER

17 Sergei Bobrovsky – 11/25/16-1/3/17 (16-0-1)

LONGEST SHUTOUT STREAK

199:28 Steve Mason – 12/23/08-1/2/09

MOST CONSECUTIVE GAMES WITH SV% ABOVE .900

O Sergei Bobrovsky – 3/3-3/22/13 Steve Mason – 12/11/08-1/2/09

MOST CONSECUTIVE GAMES WITH 30 OR MORE SAVES

Sergei Bobrovsky - 3/16-3/28/17 (189 saves)
 Sergei Bobrovsky - 12/11-12/20/14 (172 saves)
 Marc Denis - 1/5-1/20/06 (174 saves)
 Marc Denis - 11/9-11/17/02 (190 saves)

MOST CONSECUTIVE STARTS ALLOWING THREE GOALS OR LESS

20 Sergei Bobrovsky – 11/15/16-1/3/17

	SCORING LEA													
os	Player	GP	TOI/GP	G	Α	Р	+/-	PIM	PP	SH	GWG	OT	S	S %
}														12.7
														1 2.3
														11.3 13.0
	_													10.8
														9.4
-	•													11.1
)	,													4.9
?	,													10.1
-		309	15:34			169		184	19	0	8	1	568	10.2
_	Geoff Sanderson	261	17:12	88	80	168	-25	126	34	2	12	1	795	11.1
	Boone Jenner	342	16:01	86	75	161	1	225	17	3	16	0	833	10.3
)	Jack Johnson	445	23:22	36	118	154	-19	198	14	0	7	1	730	4.9
-	Alexander Wennberg	283	17:03	33	121	154	11	57	7	0	8	1	365	9.0
-	Antoine Vermette	241	18:55	61	91	152	-10	112	12	5	8	2	478	12.8
	Matt Calvert	416	14:07	72	77	149	-24	273	7	6	9	1	614	11.7
	Scott Hartnell	234	14:58	64		146	4		20	0	4	1	458	14.0
-	Manny Malhotra	344					-6		6	1	10	0	542	9.8
-	Kristian Huselius	189	18:24	58	84	142	-22	92	19	1	8	0	470	12.3
-	, ,	151											448	10.0
-														9.1
}											•			8.9
)														5.5
)														5.2
)												-		5.7
)														6.2
														9.8
	, ,													11.3
-												-		13.3
-														1 2.4
											•			11.1
														12.7
	3													13.7 9.5
														9.5 11.2
	, .													
											-			6.8 12.6
														5.0
														11.8
														4.6
														4.9
											-			5.3
_									1					11.3
)						67			1	0	1	0		3.9
?									•	1	•	•		6.7
` }														11.3
:												0		9.6
?	Jared Boll	518	7:48	27	35	62	-49	1,195	1	0	5	0	363	7.4
}	Oliver Bjorkstrand	120	14:25	21	40	61	14	15	3	Ō	5	0	243	8.6
}	Grant Marshall	147	14:47	23	38	61	-28	157	9	0	6	0	248	9.3
		Rick Nash David Vyborny Cam Atkinson Nick Foligno R.J. Umberger Brandon Dubinsky Ryan Johansen Fedor Tyutin Nikolai Zherdev Derick Brassard Geoff Sanderson Boone Jenner Jack Johnson Alexander Wennberg Antoine Vermette Matt Calvert Scott Hartnell Manny Malhotra Kristian Huselius Ray Whitney Jason Chimera Jakub Voracek Rostislav Klesla David Savard James Wisniewski Seth Jones Sergei Fedorov Tyler Wright Espen Knutsen Brandon Saad Mark Letestu Andrew Cassels Mike Sillinger Fredrik Modin Vinny Prospal Zach Werenski Artem Anisimov Ron Hainsey Artemi Panarin Kris Russell Ryan Murray Jaroslav Spacek Derek MacKenzie Jan Hejda Derek Dorsett Josh Anderson Dan Fritsche Jared Boll	Rick Nash 674 David Vyborny 543 Cam Atkinson 447 Nick Foligno 417 R.J. Umberger 445 Brandon Dubinsky 369 Ryan Johansen 309 Fedor Tyutin 553 Nikolai Zherdev 283 Derick Brassard 309 Geoff Sanderson 261 Boone Jenner 342 Jack Johnson 445 Alexander Wennberg 283 Antoine Vermette 241 Matt Calvert 416 Scott Hartnell 234 Manny Malhotra 344 Kristian Huselius 189 Ray Whitney 151 Jason Chimera 331 Jakub Voracek 241 Rostislav Klesla 515 David Savard 407 James Wisniewski 209 Seth Jones 194 Sergei Fedorov 185 Tyler Wright 309 Espen Knutsen	Rick Nash David Vyborny 543 17:50 Cam Atkinson 447 17:12 Nick Foligno 417 17:37 R.J. Umberger 445 18:22 Brandon Dubinsky 369 17:53 Ryan Johansen 309 16:50 Fedor Tyutin 553 22:10 Nikolai Zherdev 283 17:29 Derick Brassard 309 15:34 Geoff Sanderson 261 17:12 Boone Jenner 342 16:01 Jack Johnson 445 23:22 Alexander Wennberg 283 17:03 Antoine Vermette 241 18:55 Matt Calvert 416 14:07 Scott Hartnell 234 14:58 Manny Malhotra 344 16:07 Kristian Huselius 189 18:24 Ray Whitney 151 20:38 Jason Chimera 331 15:18 Jakub Voracek 241 15:05 Rostislav Klesla 515 20:34 David Savard 407 20:37 James Wisniewski 209 22:50 Seth Jones 194 24:06 Sergei Fedorov 185 19:39 Tyler Wright 309 16:23 Espen Knutsen 188 17:49 Brandon Saad 160 17:07 Mark Letestu 253 14:51 Andrew Cassels 137 19:37 Mike Sillinger 155 20:01 Fredrik Modin 176 17:35 Vinny Prospal 130 17:23 Zach Werenski 155 21:44 Artem Anisimov 168 16:29 Ryan Murray 264 20:10 Jaroslav Spacek 153 24:10 Derek MacKenzie 279 10:27 Jan Hejda 302 21:22 Dan Fritsche 206 11:53 Jared Boll 518 7:48	Rick Nash	Rick Nash 674 18:54 289 258 David Vyborny 543 17:50 113 204	Rick Nash	Rick Nash	Rick Nash 674 18:54 289 258 547 7-71 568 David Vyborny 543 17:50 113 204 317 7-48 228 228 228 2273 28 116 Nick Foligno 417 17:37 108 144 252 110 332 200 250 -33 250 250 -33 200 250 2	Rick Nash 674 18:54 289 258 547 7-71 568 83 50-84 Nick Foligno 417 17:50 113 204 317 -48 228 36 Cam Atkinson 447 17:12 145 128 273 28 116 30 Nick Foligno 417 17:37 108 144 252 10 332 28 116 30 Nick Foligno 417 17:37 108 144 252 10 332 28 136 28 28 273 28 116 30 30 30 30 40 250 -33 200 40 40 40 40 40 40 4	Rick Nash 674 18:54 289 258 547 -71 568 83 14	Rick Nash 674 18-54 289 258 547 -71 5-68 83 14 44	Rick Nash	Rick Nash 674 18:54 289 258 547 7-1 568 83 14 44 6 2.278

11

2,409

243

2.79

2,166

.899

5

5,234:51

5

Fredrik Norrena

100

35

45

0

General Manager: Ja	armo K	ekalainen	Head	Coach: J	ohn Tor	torella	Captain: N	lick Foligr	10							
PLAYER	POS		GP	TOI	G	Α	PTS	+/	- Р	IM P	P	SH	GW	ОТ	S	S %
Cam Atkinson	R		82	18:05	35	27	62	13	3	22 1	0	3	9	3	240	14.6
Alexander Wennberg	C		80	18:22	13	46	59	9		21 2	2	0	5	0	109	11.9
Brandon Saad	L		82	17:01	24	29	53	23	3	8	l	0	4	0	210	11.4
Nick Foligno	L		79	18:25	26	25	51	-4	. !	55 1	1	0	5	1	185	14.1
Sam Gagner	C		81	13:42	18	32	50	10) 2	22 8	3	0	1	0	178	10.1
Zach Werenski *	D		78	20:54	11	36	47	17	,	14 4	1	0	1	1	188	5.9
Seth Jones	D		75	23:24	12	30	42	6	_	24 ′	l	0	3	3	152	7.9
Brandon Dubinsky	C		80	17:53	12	29	41	16	5 9	91 ·		1	5	1	115	10.4
Scott Hartnell	L		78	12:03	13	24	37	14	1 (63 2	2	0	1	0	104	12.5
Boone Jenner	C		82	16:03	18	16	34	14	!	52 ()	2	4	0	211	8.5
Josh Anderson	R		78	12:01	17	12	29	12	2 8	39 ()	0	3	0	119	14.3
William Karlsson	C		81	13:23	6	19	25	10) .	10 ′	l	0	3	0	96	6.3
David Savard	D		74	21:50	6	17	23	33	} 4	44 ()	0	0	0	135	4.4
Jack Johnson	D		82	21:49	5	18	23	23	3	32 ′	l	0	1	0	116	4.3
Lauri Korpikoski	L	DAL	60	13:01	8	12	20	5		10 ()	0	0	0	104	7.7
		CBJ	9	8:14	0	0	0	0		-)	0	0	0	4	0
		TOT	69	12:24	8	12	20	5		10 ()	0	0	0	108	7.4
Matt Calvert	LW		65	13:20	10	5	15	-4)	3	1	0	92	10.9
Kyle Quincey	D	NJD	53	18:38	4	8	12	4)	0	0	0	61	6.6
		CBJ	20	15:55	2	1	3	0		12 (0	0	0	18	11.1
		TOT	73	17:53	6	9	15	4		51 (0	0	0	79	7.6
Lukas Sedlak *	C		62	9:43	7	6	13	10		25 (1	0	0	57	12.3
Oliver Bjorkstrand *	RW		26	14:05	6	7	13	4		6 (•	0	2	0	55	10.9
Ryan Murray	D		60	18:19	2	9	11	3		24 (0	0	0	52	3.8
Markus Nutivaara *	D		66	13:12	2	5	7	7		6 (0	0	0	66	3
Scott Harrington	D		22	13:00	1	2	3	3		10 (0	0	0	16	6.3
Dalton Prout +	D		15	13:03	0	3	3	4		14 (-	0	0	0	6	0
Markus Hannikainen			10	9:07	1	1	2	0		6 (0	0	0	8	12.5
Gabriel Carlsson *	D		2	17:07	0	1	1	-2		0 (-	0	0	0	3	0
Sonny Milano *	L		4	11:41	0	0	0	-3		0 (0	0	0	2	0
TJ Tynan *	C		3	7:29	0	0	0	-1		-)	0	0	0	3	0
TOTALS			82		247	400	647	21	7 6	98 4	2	10	48	9	2,540	9.7
GOALTENDERS		GP	MIN	W	L	ОТ	so	GA	SA	SV	GAA	SV%	P	١	PTS	PIM
Sergei Bobrovsky		63	3,707	41	17	5	7	127	1,854	1,727	2.06	.931	C)	0	8
Joonas Korpisalo		14	791	7	5	1	1	38	401	363	2.88	.905	C)	0	0
Curtis McElhinney +		7	376	2	1	2	0	15	198	183	2.39	.924	C)	0	0
Anton Forsberg *		1	59	0	1	0	0	4	27	23	4.10	.852	C)	0	0
TOTALS		82	4,932	50	24	8	8	184	2,480	2,296	2.24	.926	C)	0	8

+Traded Player * Rookie

2016-17 SEASON NOTES

- Completed their 16th season in the National Hockey League with a 50-24-8 record (108 pts.), finishing third in the Metropolitan Division, third in the Eastern Conference and fourth in the NHL. Columbus established franchise records in both wins and points, surpassing the previous record of 43-32-7 (93 points) in 2013-14.
- The Jackets posted a 28-12-1 record (57 pts.) at Nationwide Arena, scoring 129 goals (3.15 per game) and allowing 87 (2.12 per game) in 41 games. They set club records for wins and points at home, surpassing the previous best of 25-13-3 (53 points) in 2008-09.
- The Blue Jackets posted a 22-12-7 record (51 pts.) on the road, scoring 118 goals (2.88 per game) and allowing 106 (2.59 per game) in 41 contests. The 51 points set a new franchise record for a single season (2014-15; 23-15-3).
- Columbus scored 247 goals in 82 games to average 3.01 goals per game this season (sixth in NHL) and allowed 193 goals in 82 games to average 2.35 goals-against per game (second in NHL). The 247 goals set a new club record, surpassing the 227 goals scored in 2014-15.
- The team converted 42-of-211 power play opportunities (19.9 percent), which ranked 12th in the NHL. The Blue Jackets successfully killed off 184-of-223 opponent power plays (82.5 percent), which ranked ninth-T in the league.
- The Jackets set franchise records for the longest overall win and point streaks, home win streak and road win (tied) and point streaks during the campaign. The club posted the second-longest win streak in NHL history (Pittsburgh, 17-straight wins from Mar. 9-Apr. 10, 1993) with 16-straight victories from Nov. 29-Jan. 3 and earned points in 18-straight games from Nov. 25-Jan. 3 (17-0-1).
- The Blue Jackets were well represented at the NHL end-of-year awards show in Vegas. Head Coach John Tortorella captured his second career Jack Adams Trophy (best coach), goaltender Sergei Bobrovsky earned his second career Vezina Trophy (best goaltender) and was a finalist for the Hart Trophy (MVP) and captain Nick Foligno became the first player in NHL history to win the Mark Messier Leadership Award and King Clancy Memorial Trophy in the same season. Defenseman Zach Werenski was also a finalist for the Calder Trophy (best first year player).
- Bobrovsky led the NHL in goals-against average (2.06) and save percentage (.931) and finshed third in wins (41) and shutouts (tied, seven) while finishing with a 41-18-5 record on the campaign.
- Werenski finished third in the Calder Memorial Trophy voting after setting club rookie records in assists and points with 11-36-47 and 12 multi-point outings in 78 games.
- Right wing Cam Atkinson led the team in goals and points and ranked eighth-T in the NHL in goals with 35-27-62 in 82 games. He set the franchise record with nine game-winning goals.
- Center Alexander Wennberg set career highs and finished 15th-T in the NHL in the assists with 13-46-59 in 80 contests.

GM	DATE	OPPONENT	RESULT	RECORD	SCORE	CBJ GOAL SCORERS	GWG	PP	PK	SF-SA	W/L GOALIE	ATTN
1	10/13	BOS	L	00-01-00	3-6	10,13p,3	Marchand	1-3	2-2	31-37	Rask/Bobrovsky	18,144+
2	10/15	SJS	L	00-02-00	2-3	8p,34	Marleau	1-2	4-5	28-38	Jones/Bobrovsky	16,546
3 4	10/21 10/22	CHI at DAL	W W	01-02-00 02-02-00	3-2 3-0	8p,71p,25 34,43,11	Karlsson Anderson	2-2 0-2	4-4 5-5	28-34 26-32	Bobrovsky/Crawford Bobrovsky/Lehtonen	15,789 18,532
5	10/22	at LAK	OTL	02-02-00	2-3	20,13p	Martinez	1-1	1-1	21-30	Budaj/Bobrovsky	18,230
6	10/27	at SJS	L	02-03-01	1-3	43	Hertl	0-3	0-2	25-29	Jones/Bobrovsky	17,229
7	10/28	at ANA	W	03-03-01	4-0	89,20,20,89p	Gagner	1-5	4-4	37-35	Bobrovsky/Gibson	15,841
8	11/1	DAL	OTW	04-03-01	3-2	71,89p,3	Jones	1-2	4-4	28-38	Bobrovsky/Niemi	10,141
9 10	11/4 11/5	MTL at STL	W OTL	05-03-01 05-03-02	10-0 1-2	13p,3,58,13p,71p,43p,71,34,43,34 34	Atkinson Tarasenko	4-5 0-3	1-1 4-4	40-30 21-30	Bobrovsky/Montoya Hutton/McElhinney	14,436 18,245
11	11/9	ANA	OTW	06-03-02	3-2	38,20,8	Werenski	0-3	3-3	18-32	Bobrovsky/Gibson	10,250
12	11/10	at BOS	L	06-04-02	2-5	71,89	Czarnik	0-3	2-2	17-32	Rask/Bobrovsky	17,565
13	11/12	STL	W	07-04-02	8-4	89,71,10,89,17,65,25,8p	Dubinsky	1-2	1-5	30-37	Bobrovsky/Hutton	15,788
14	11/15	WSH	OTW	08-04-02	2-1	8,13	Atkinson	0-3	2-2	27-22	Bobrovsky/Grubauer	11,738
15 16	11/18 11/20	NYR at WSH	W W	09-04-02 10-04-02	4-2 3-2	25,89,11s,38	Calvert Wennberg	0-2 2-3	2-2 0-1	24-27 23-21	Bobrovsky/Lundqvist	14,541 18,506
17	11/20	COL	OTL	10-04-02	3-2 2-3	71p,17,10p 13,13	Duchene	2-3 0-1	1-1	42-27	Bobrovsky/Holtby Varlamov/McElhinney	10,063
18	11/23	CGY	L	10-05-03	0-2	-	Brouwer	0-4	2-3	34-20	Johnson/Bobrovsky	13,140
19	11/25	at TBL	W	11-05-03	5-3	10,71p,34,20,13s	Saad	1-2	1-1	38-28	Bobrovsky/Bishop ´	19,092
20	11/26	at FLA	SOL	11-05-04	1-2	20	Barkov	0-2	2-2	37-23	Luongo/Bobrovsky	13,573
21	11/29	TBL	W	12-05-04	5-1	25,10,34,43,89	Wennberg	0-1	1-1	38-27	Bobrovsky/Vasilevskiy	10,366
22 23	12/1 12/3	at COL at ARI	W SOW	13-05-04 14-05-04	3-2 3-2	20,71,38 38,10	Jenner Atkinson	0-4 0-5	2-3 4-5	37-20 60-34	Bobrovsky/Varlamov McElhinney/Smith	12,141 11,287
24	12/5	ARI	W	15-05-04	3-2 4-1	89p,71p,89,8	Foligno	2-6	0-1	34-18	Bobrovsky/Domingue	11,207
25	12/9	at DET	W	16-05-04	4-1	13s,17,45,89	Dubinsky	0-0	2-3	25-33	Bobrovsky/Mrazek	20,027
26	12/10	NYI	W	17-05-04	6-2	7p,13,34,20,45,3	Anderson	1-4	3-3	39-30	Bobrovský/Halak	16,928
27	12/13	at EDM	W	18-05-04	3-1	89p,13p,11	Atkinson	2-5	4-4	31-34	Bobrovsky/Talbot	18,347
28	12/16	at CGY	W	19-05-04	4-1	38,20,89p,11s	Saad	1-3	4-5	29-23	Bobrovsky/Johnson	18,045
29 30	12/18 12/20	at VAN LAK	OTW SOW	20-05-04 21-05-04	4-3 3-2	13p,20p,20,3 13,13	Jones Gagner	2-2 0-2	3-4 1-2	25-17 27-46	Bobrovsky/Miller McElhinney/Budaj	18,113 16,568
31	12/20	PIT	W	22-05-04	7-1	13p,25,43,43,20,38,43	Karlsson	1-4	3-3	28-26	Bobrovsky/Murray	19,115+
32	12/23	MTL	W	23-05-04	2-1	89p,20	Saad	1-4	2-2	24-37	Bobrovsky/Montoya	18,147+
33	12/27	BOS	W	24-05-04	4-3	43,3,11,71p	Foligno	1-3	3-3	22-40	Bobrovský/Rask	19,005+
34	12/29	at WPG	W	25-05-04	5-3	20,71p,10,10p,45	Wennberg	2-4	2-4	35-34	Bobrovsky/Hutchinson	
35	12/31	at MIN	W	26-05-04	4-2	13,7,13,3	Atkinson	0-2	2-3	25-31	Bobrovsky/Dubnyk	19,307
36 37	1/3 1/5	EDM at WSH	W L	27-05-04 27-06-04	3-1 0-5	13p,25p,71	Karlsson Winnik	2-4 0-5	3-3 4-4	35-22 29-27	Bobrovsky/Talbot Holtby/Bobrovsky	17,169 18,506
38	1/7	NYR	Ĺ	27-00-04	4-5	65,13p,43,45	Grabner	1-3	1-2	37-34	Lundqvist/McElhinney	
39	1/8	PHI	oTw	28-07-04	2-1	58,71	Foligno	0-2	1-1	25-26	Bobrovsky/Mason	17,962
40	1/10	at CAR	L	28-08-04	3-5	13,34,20	Staal	0-4	2-2	27-28	Ward/Forsberg	9,351
41	1/13	at TBL	W	29-08-04	3-1	34,71p,38s	Foligno	1-4	3-3	31-32	Korpisalo/Vasilevskiy	19,092
42	1/14	at FLA	L	29-09-04	3-4	43p,13,38	Jagr	1-3	3-3	33-32	Reimer/Korpisalo	14,795
43 44	1/17 1/19	CAR OTT	W L	30-09-04 30-10-04	4-1 0-2	38,17,17,45	Dubinsky Turris	0-4 0-3	2-2 4-4	36-25 42-28	Bobrovsky/Ward Condon/Bobrovsky	14,724 15,823
45	1/19	CAR	W	31-10-04	3-2	33,43,43	Hartnell	0-3	5-6	20-37	Bobrovsky/Leighton	19,033+
46	1/22	at OTT	OTW	32-10-04	7-6	71p,54,8p,45,11,13,13	Atkinson	2-4	2-3	29-34	Korpisalo/Condon	16,702
47	1/24	at NYI	L	32-11-04	2-4	71,13	Nelson	0-0	1-1	23-29	Greiss/Bobrovsky	11,419
48	1/26	at NSH	L	32-12-04	3-4	20,8,27	Smith	0-2	2-3	33-32	Rinne/Bobrovsky	17,113
49 50	1/31	at NYR	W OTL	33-12-04	6-4	3,20,10,3,71,11	Foligno	0-0 0-0	1-1 0-1	26-37	Korpisalo/Raanta	18,006
51	2/3 2/4	at PIT NJD	L	33-12-05 33-13-05	3-4 1-5	17,10,13 11s	Kessel Josefson	0-0 0-2	0-1 1-2	31-33 32-30	Murray/Bobrovsky Schneider/Bobrovsky	18,649 18,566+
52	2/7	at DET	oTw	34-13-05	3-2	17,13,3	Jones	0-2	1-2	27-26	Bobrovsky/Mrazek	20,027
53	2/9	VAN	L	34-14-05	0-3	-	D. Sedin	0-2	1-2	33-24	Miller/Bobrovsky	13,979
54	2/11	DET	W	35-14-05	2-1	38,13	Atkinson	0-2	3-4	39-36	Bobrovsky/Mrazek	19,143+
55	2/13	NYR	L	35-15-05	2-3	17,71	Vesey	0-4	5-5	32-23	Raanta/Bobrovsky	14,378
56 57	2/15	TOR PIT	W OTW	36-15-05 37-15-05	5-2 2.1	34,38,28,71p,11	Bjorkstrand Dubinsky	1-4	2-2 1-1	35-33	Korpisalo/McElhinney	14,548
58	2/17 2/19	NSH	L	37-13-03 37-16-05	2-1 3-4	27,17 20,28,8	Ekholm	0-3 0-1	0-0	39-39 38-32	Bobrovsky/Murray Saros/Bobrovsky	19,188+ 17,894
59	2/25	NYI	w	38-16-05	7-0	7,38,71,34,34,71,58	Johnson	0-2	0-0	45-24	Korpisalo/Greiss	18,183+
60	2/26	at NYR	W	39-16-05	5-2	10,13p,10,13,34	Wennberg	1-2	2-2	26-30	Bobrovsky/Lundqvist	18,006
61	2/28	at MTL	OTL	39-16-06	0-1		Galchenyk	0-2	3-4	26-30	Price/Bobrovsky	21,288
62	3/2	MIN	W	40-16-06	1-0	20	Saad	0-4	4-4	40-38	Bobrovsky/Dubnyk	15,987
63 64	3/4 3/5	at OTT at NJD	L W	40-17-06 41-17-06	2-3 3-0	20,89p 38,28,89	Smith Jenner	1-4 0-1	1-1 3-3	27-27 22-20	Anderson/Korpisalo Bobrovsky/Schneider	17,516 14,054
65	3/3	NJD	W	42-17-06	2-0	28,13	Bjorkstrand	0-1	3-3 1-1	25-33	Bobrovsky/Kinkaid	15,947
66	3/10	BUF	w	43-17-06	4-3	58,71p,89p,38	Jenner	2-3	1-1	39-32	Bobrovsky/Lehner	17,530
67	3/11	at BUF	L	43-18-06	3-5	58,71,28	Kane	0-3	3-5	36-31	Lehner/Korpisalo	18,744
68	3/13	at PHI	W	44-18-06	5-3	89,13,8,17p,13	Dubinsky	1-2	7-8	29-26	Bobrovsky/Mason	19,447
69	3/16	FLA	W	45-18-06	2-1	8,34	Anderson	0-3	2-2	34-34	Bobrovsky/Reimer	14,921
70 71	3/18 3/19	at NYI at NJD	OTW* W	46-18-06 47-18-06	3-2 4-1	28,34,13 45s,38s,17,38	Atkinson Jenner	0-0 0-1	1-1 2-3	38-22 27-36	Korpisalo/Greiss Bobrovsky/Schneider	14,007
72	3/19	TOR	L VV	47-18-06	2-5	58,20	Nylander	0-1	2-3 2-3	34-32	Andersen/Korpisalo	14,254 16,106
73	3/23	at WSH	SOL	47-19-07	1-2	3	Oshie	0-2	3-3	30-45	Holtby/Bobrovsky	18,506
74	3/25	PHI	W	48-19-07	1-0	10	Wennberg	0-2	3-3	21-36	Bobrovsky/Mason	19,052+
75	3/28	BUF	W	49-19-07	3-1	26,13,20	Atkinson	0-3	1-2	29-42	Bobrovsky/Nilsson	14,533
76 77	3/30	at CAR	OTW	49-19-08	1-2	7	Hanifin	0-1	2-2	24-31	Ward/Korpisalo	11,881
77 78	3/31 4/2	at CHI WSH	L L	49-20-08 49-21-08	1-3 2-3	71 7,26	Hossa Niskanen	0-4 0-2	2-3 2-2	33-24 37-30	Crawford/Bobrovsky Holtby/Bobrovsky	22,112 18,247+
76 79	4/4	at PIT	L	49-21-08	2-3 1-4	7,26 17s	Hornqvist	0-2 0-1	2-2 3-3	37-30 39-27	Murray/Bobrovsky	18,632
80	4/6	WPG	Ĺ	49-23-08	4-5	71,20,20,38	Little	0-0	1-3	39-32	Comrie/Korpisalo	16,447
81	4/8	at PHI	L	49-24-08	2-4	3p,38	Voracek	1-2	2-3	22-24	Mason/Bobrovsky	19,789
82	4/9	at TOR	W	50-24-08	3-2	11, 34, 13s	Atkinson	0-2	4-4	32-32	Korpisalo/McElhinney	19,369

General Manager: Ja	armo K	ekalainer	Head (Coach: To	odd Rich	nards / Joh	nn Tortorel	la Cap	tain: Nick	k Foligno						
PLAYER	POS		GP	TOI	G	Α	PTS	+	/- F	PIM	PP	SH	GW	0	-	S %
Cam Atkinson	R		81	17:47	27	26	53	-	8	22	4	2	3	1		11.9
Brandon Saad	L		78	17:13	31	22	53			14	6	0	7	C	233	13.3
Scott Hartnell	L		79	15:35	23	26	49	-1	1	112	10	0	1	1	150	15.3
Boone Jenner	C		82	16:24	30	19	49	-1	5	77	9	1	3	C	225	13.3
Brandon Dubinsky	C		75	18:45	17	31	48	-1	6	71	5	0	3	C	158	10.8
Alexander Wennberg	C		69	15:51	8	32	40	-	1	2	1	0	1	C	97	8.2
Nick Foligno	L		72	16:53	12	25	37	-1	4	53	0	0	2	(149	8.1
Seth Jones	D	NSH	40	19:38	1	10	11	-	5	10	0	0	0	C	74	1.4
		CBJ	41	24:27	2	18	20	-	9	12	1	0	0	C	83	2.4
		TOT	81	22:04	3	28	31	-1	4	22	1	0	0	C	157	1.9
Ryan Johansen +	C		38	17:20	6	20	26	-	4	25	1	0	0	(88	6.8
David Savard	D		65	23:10	4	21	25	-	7	45	1	0	0	C	122	3.3
Ryan Murray	D		82	22:50	4	21	25	-1	0	40	1	0	0	C	90	4.4
Matt Calvert	L		73	15:07	11	13	24			51	1	0	1	C	114	9.6
William Karlsson *	C		81	14:28	9	11	20	_		6	0	0	1	C		8.3
Jack Johnson	D		60	24:10	6	8	14	_*		25	3	0	2	(7.0
Gregory Campbell	C		82	10:33	3	8	11			78	0	0	2	(5.2
Dalton Prout	D		64	16:10	3	6	9			102	0	0	0	(4.3
Kerby Rychel *	L		32	9:30	2	7	9			15	0	0	0	(6.3
Kevin Connauton +	D		27	15:35	1	7	8			21	0	0	0	(2.3
Oliver Bjorkstrand *	R		12	15:58	4	4	8			0	0	0	1	Ċ		16.0
Rene Bourgue	R		49	10:26	3	5	8			38	0	0	0	Ċ		3.9
Cody Goloubef	D		43	15:07	1	7	8			20	0	0	0	(2.5
David Clarkson	R		23	9:13	2	2	4			23	0	0	1	Ċ		8.3
Justin Falk	D		24	14:13	0	4	4			17	0	0	0	(0.0
Josh Anderson *	R		12	10:41	1	3	4			2	0	0	0	(9.1
Jared Boll	R		30	6:39	1	2	3			61	0	0	0	(9.1
Fedor Tyutin	D		61	17:35	1	2	3			28	0	0	0	(4.0
Andrew Bodnarchuk			16	14:32	0	2	2		5 6	8	0	0	0	(0.0
Michael Chaput	C		8	8:59	1	1	2		3	5	0	0	0	(_	10.0
Sonny Milano *	L		3	13:22	0	1	1			0	0	0	0	(0.0
Michael Paliotta *	D		1	7:32	0	0	0			4	0	0	0	(0.0
John Ramage *	D		1	14:09	0	0	0		2	0	0	0	0	(0.0
Dean Kukan *	D		8	17:21	0	0	0	-		0	0	0	0	(0.0
Markus Hannikainen	_		4	7:08	0	0	0		2	0	0	0	0	(0.0
TOTALS	. Г		4 82	7:08	213	3 54	567	-1		9 59	44	3	2 8	2		8.9
IUIALS			82		213	334	307	-1	33 3	939	44	3	28	4	2,380	6.9
GOALTENDERS		GP	MIN	W	L	ОТ	SO	GA	SA	SV	GAA	SV		Α	PTS	PIM
Joonas Korpisalo *		31	1,803	16	11	4	0	78	969	891	2.60	.92		0	0	2
Sergei Bobrovsky		37	2,116	15	19	1	1	97	1,049	952	2.75	.90	08	2	2	2
Curtis McElhinney		18	835	2	7	3	0	46	417	371	3.30	.89		1	1	0
Anton Forsberg *		4	178	1	3	0	0	9	97	88	3.03	.90		0	0	0
TOTALS		82	4,932	34	40	8	1	230	2,532	2,302	2.80	.90	09	3	3	4

+Traded Player * Rookie

2015-16 SEASON NOTES

- Completed their 15th season in the National Hockey League with a 34-40-8 record (76 pts.), finishing eighth in the Metropolitan Division, 15th in the Eastern Conference, 27th in the NHL.
- The Jackets posted a 18-17-6 record (42 pts.) at Nationwide Arena, scoring 115 goals (2.80 per game) and allowing 126 (3.07 per game) in 41 games.
- The Blue Jackets posted a 16-23-2 record (34 pts.) on the road, scoring 98 goals (2.39 per game) and allowing 122 (2.97 per game) in 41 contests.
- Columbus scored 213 goals in 82 games to average 2.60 goals per game this season (18th-T in NHL) and allowed 248 goals in 82 games to average 3.02 goals-against per game (29th in NHL).
- The team converted 43-of-248 power play opportunities (17.3 percent), which ranked 21st in the NHL. The Blue Jackets successfully killed off 226-of-279 opponent power plays (81.0 percent), which ranked 19th in the league.
- Columbus posted 2,145 hits (26.2 per game) and 1,260 blocked shots (15.4 per game), which were the eighth-highest in the league in each category.
- John Tortorella was named head coach after Todd Richards was relieved of his duties on Oct. 21 and led the club to an 34-33-8 record. He became the 26th coach in league history to reach 1,000 games as a head coach in a 6-3 win over New Jersey on Mar. 19.
- Left wing Brandon Saad led the Blue Jackets in goals, game-winners and points (tied) after recording 31-22-53 and seven game-winners in 78 outings in his first season with the club and made his NHL All-Star Game debut at Bridgestone Arena in Nashville.
- Left wing/center Boone Jenner joined Saad as the first teammates in CBJ history to notch 30 goals in the same campaign after tallying career highs with 30-19-49 in 82 contests.
- Right wing Cam Atkinson netted 20 goals for the third-straight season and tied for the team lead in scoring, finishing with 27-26-53 in 81 games.
- · Defenseman Seth Jones was acquired in a trade from Nashville on Jan. 6 and registered 2-18-20 in 41 games with Columbus.
- Rookie goaltender Joonas Korpisalo led the club in wins, goals-against average (2.60) and save percentage (.920) with a 16-11-4 record in 31 games and finished third among NHL rookie netminders in wins and save percentage (tied) and fourth in games played, shots-against and saves.

GM	DATE	OPPONENT	RESULT	RECORD	SCORE	CBJ GOAL SCORERS	GWG	PP	PK	SF-SA	W/L GOALIE	ATTN
1	10/9	NYR	L	00-01-00	2-4	13,20p	Hayes	1-5	2-2	33-25	. ,	19,027+
2	10/10	at NYR	L	00-02-00	2-5	19,38p	Moore	1-5	1-2	39-29	. ,	18,006
3 4	10/12 10/14	at BUF OTT	L L	00-03-00 00-04-00	2-4 3-7	20p,43p 20p,38,17	Eichel Zibaneiad	2-3 1-4	4-7 2-3	24-33 41-27		18,075 13,803
5	10/14	TOR	L	00-04-00	3-7 3-6	38,71,43p	Lupul	1-4	2-3 1-1	27-34		13,885
6	10/17	at CHI	Ĺ	00-06-00	1-4	7	Teravainen	0-2	3-5	23-30		21,563
7	10/20	NYI	L	00-07-00	0-4	-	Kulemin	0-6	1-1	37-29		14,295
8	10/22	at MIN	L	00-08-00	2-3	41,17p	Vanek	1-2	1-2	29-23		18,650
9	10/24	at COL	W	01-08-00	4-3	38,38p,27,17	Dubinsky	1-5	5-6	36-34		18,007
10 11	10/27 10/30	at NJD at WSH	W L	02-08-00 02-09-00	3-1 1-2	38,13,43 11	Atkinson Oshie	0-3 0-3	3-4 2-2	14-24 30-28		12,847 18,506
12	10/30	WPG	Ĺ	02-09-00	2-3	20,43	Wheeler	0-5	2-2	21-27		12,860
13	11/3	at SJS	w	03-10-00	5-2	20p,43,38,27,11	Jenner	1-2	4-4	24-43		15,491
14	11/5	at LAK	W	04-10-00	3-2	13p,17,9	Campbell	1-4	3-4	25-33		18,230
15	11/6	at ANA	L	04-11-00	2-4	43,43	Manson	0-2	2-3	36-34		17,174
16	11/10	VAN	L	04-12-00	3-5	38p,7p,13s	Sutter	2-3	3-3	45-30	Markstrom/Bobrovsky	
17	11/13	at PIT	W	05-12-00	2-1	43,20p	Saad	1-4	6-6	28-29		18,610
18 19	11/14 11/17	ARI STL	W W	06-12-00 07-12-00	5-2 3-1	25,19p,38p,25,20 29,20,20	Jenner Saad	2-4 0-4	5-5 2-2	21-29 38-20		13,702 12,161
20	11/17	at OTT	L	07-12-00	0-3	29,20,20 -	Karlsson	0-4	4-5	25-29	Anderson/McElhinney	
21	11/20	NSH	w	08-13-00	4-0	9,19,38,43	Campbell	0-1	3-3	18-39		13,584
22	11/22	SJS	Ĺ	08-14-00	3-5	19,38,13	Dillon	0-3	4-5	31-29	Stalock/Bobrovsky	13,397
23	11/25	at NJD	W	09-14-00	2-1	25,11	Calvert	0-2	5-5	25-28		13,567
24	11/27	PIT	OTW	10-14-00	2-1	19,13	Atkinson	0-4	3-4	43-25		18,205+
25	11/28	at STL	L	10-15-00	1-3	19	Upshall	0-1	2-3	24-32		19,227
26	12/1	at MTL	L	10-16-00	1-2	71	Pacioretty	0-1	3-4	23-26		21,288
27 28	12/4 12/5	FLA at PHI	SOL W	10-16-01 11-16-01	1-2 4-1	39 71,7,71,43p	Barkov Johnson	0-4 1-3	2-2 2-2	23-32 34-28		14,062 18,202
29	12/3	LAK	OTL	11-16-01	2-3	43p,11	Martinez	1-3 1-2	2-2 3-3	23-41		15,633
30	12/10	at WPG	L	11-10-02	4-6	38,43p,13,13	Perreault	1-4	2-3	29-35	Hellebuyck/McElhinney	
31	12/12	NYI	OTL	11-17-03	2-3	20,13	Okposo	0-0	2-3	30-19		12,342
32	12/14	TBL	L	11-18-03	1-2	17	Boyle	0-2	2-2	26-29	Bishop/Korpisalo	12,494
33	12/15	at DAL	L	11-19-03	1-5	43p	Goligoski	1-2	3-3	35-34		18,232
34	12/17	at ARI	W	12-19-03	7-5	20,11,41,13,71,23,17	Clarkson	0-1	2-3	21-32	McElhinney/Dominique	
35	12/19	PHI	SOW	13-19-03	3-2	20,27p	Dubinsky	1-6	2-2	37-32		14,030
36 37	12/21 12/26	at PIT at TBL	L L	13-20-03 13-21-03	2-5 2-5	41,38 18,43	Kessel Stamkos	0-3 0-3	2-4 5-8	24-35 32-25		18,602 19,092
38	12/27	at FLA	Ĺ	13-21-03	2-3	20,13p	Barkov	1-4	6-6	17-32		16,902
39	12/29	DAL	w	14-22-03	6-3	38,4,11,20,43,18	Saad	0-2	3-3	33-43		15,836
40	1/2	WSH	SOW	15-22-03	5-4	7p,20,7p,20	Johansen	2-3	4-6	29-33		17,170
41	1/5	MIN	L	15-23-03	2-4	13,71	Parise	0-1	2-2	31-33		12,411
42	1/8	at CAR	L	15-24-03	1-4	17p	Lindholm	1-5	3-4	36-29		14,241
43	1/9	CAR	OTL	15-24-04	3-4	13s,41,34	J. Staal	0-2	3-4	24-30		16,532
44 45	1/12 1/13	at NYI at TOR	L W	15-25-04 16-25-04	2-5 3-1	25,58	Nelson	0-6 1-2	7-8 3-3	20-33 22-42		13,115
45 46	1/15	COL	W	17-25-04	2-1	38,41,17p 17,7	Wennberg Johnson	0-3	3-3	21-30		18,903 17,776
47	1/19	WSH	Ľ	17-26-04	3-6	21,38p,27	Backstrom	1-3	0-2	35-28		12,291
48	1/21	CGY	Ĺ	17-27-04	2-4	43,17	Gaudreau	0-1	0-0	29-27		12,492
49	1/23	at BOS	SOL	17-27-05	2-3	47,21	Spooner	0-4	5-5	33-34	Gustavsson/Korpisalo	17,565
50	1/25	MTL	W	18-27-05	5-2	13,13,20,20,13	Saad	0-2	2-3	25-34		11,927
51	1/26	at MTL	W	19-27-05	5-2	38p,43p,17,13,20	Dubinsky	2-3	5-6	26-30		21,288
52 53	2/2 2/4	at EDM at VAN	L SOW	19-28-05 20-28-05	1-5 2-1	11 43p	McDavid Wennberg	0-5 1-3	1-3 2-3	37-35 28-38		16,839 18,199
54	2/4	at CGY	W	21-28-05	2-1	25,25	Karlsson	0-0	2-3 1-1	18-31		19,289
55	2/9	NYI	SOL	21-28-06	2-3	13,17	Clutterbuck	0-1	1-2	31-46		14,303
56	2/11	ANA	SOW	22-28-06	4-3	25,20,17p	Atkinson	1-4	2-2	34-27		12,117
57	2/13	OTT	W	23-28-06	4-2	38,13,20,38	Saad	0-2	2-3	40-35		16,164
58	2/16	BOS	OTL	23-28-07	1-2	41	Eriksson	0-3	4-4	29-30		13,140
59	2/19	BUF	L	23-29-07	0-4	- 20 25 42- 20 47	McGinn	0-6	4-5	38-35		14,923
60 61	2/22 2/23	at BOS at DET	W SOL	24-29-07 24-29-08	6-4 1-2	38p,38,25,43p,20,47 38	Saad Sheahan	2-3 0-3	2-2 1-1	35-30 29-28		17,565 20,027
62	2/25	NJD	W	25-29-08	6-1	71,71,20,71,17p,18	Foligno	1-2	4-4	24-26		12,590
63	2/27	FLA	SOW	26-29-08	4-3	43,3p,20	Dubinsky	1-4	5-6	25-31		15,400
64	2/29	at NYR	L	26-30-08	1-2	13	Stepan	0-1	1-1	27-23		18,006
65	3/4	EDM	W	27-30-08	6-3	13,58,51,38p,43,58	Jenner	1-3	2-3	27-36		15,010
66	3/5	at PHI	L	27-31-08	0-6	-	Raffl	0-2	4-4	19-36		19,645
67	3/8	DET	W	28-31-08	5-3	58p,23,38,13p,13	Atkinson	2-5	4-5	32-35		14,426
68	3/11	PIT	L	28-32-08	2-3	9,13	Hagelin	0-2	2-3	27-31		18,205+
69 70	3/13 3/17	TBL DET	L L	28-33-08 28-34-08	0-4 1-3	- 41p	Stamkos Zetterberg	0-5 1-3	3-3 3-3	37-37 28-22		14,701 14,415
70 71	3/17	NJD	W	29-34-08	6-3	13p,3,38,28,25,28	Bjorkstrand	1-3	2-4	34-30		14,447
72	3/19	at NJD	L	29-35-08	1-2	40	Smith-Pelly	0-3	3-3	28-22	Wedgewood/Korpisalo	
73	3/22	PHI	sow	30-35-08	3-2	38s,13	Jenner	0-4	4-5	53-33		16,230
74	3/24	CAR	L	30-36-08	2-3	11,38	Lindholm	0-3	1-1	44-24	Lack/Bobrovsky	16,031
75	3/26	at NSH	L	30-37-08	1-5	38	Ekholm	0-1	2-3	19-48		17,113
76	3/28	at WSH	L	30-38-08	1-4	13	Wilson	0-3	4-5	22-40		18,506
77 70	3/31	at NYI	L W	30-39-08	3-4	17,20p,38,27	Lee	1-3	1-2	24-27		13,857
78 79	4/2 4/4	at CAR NYR	W L	31-39-08 31-40-08	5-1 2-4	20,20,20,38p,28 71,71	Saad Zuccarello	1-4 0-4	2-2 1-1	27-27 29-30		11,542 15,951
79 80	4/4 4/6	at TOR	W	32-40-08	2-4 5-1	20,17,28,11,17	Dubinsky	0-4	1-1 2-2	29-30 32-27		18,837
81	4/8	at BUF	W	33-40-08	4-1	11p,71,47,20	Foligno	1-2	3-4	30-35		19,070
82	4/9	CHI	OTW	34-40-08	5-4	43,11,20,41,43p	Hartnell	1-2	4-5	25-26		19,177+

General Manager:	Jarmo K	ekalainer	Head (oach: To	odd Rich	ards Ca _l	otain: None	e							
PLAYER	POS		GP	TOI	G	Α	PTS	+/-	PII	И РР	SH	GW	ОТ	S	S %
Nick Foligno	LW		79	18:49	31	42	73	16	50) 11	0	3	1	182	17.0
Ryan Johansen	C		82	19:30	26	45	71	-6	40) 7	2	0	0	202	12.9
Scott Hartnell	LW		77	17:17	28	32	60	1	10	0 8	0	2	0	204	13.7
Cam Atkinson	RW		78	16:59	22	18	40	-2	22	2 7	1	7	0	212	10.4
Jack Johnson	D		79	24:09	8	32	40	-13	44		0	1	1	141	5.7
Brandon Dubinsky	C		47	18:03	13	23	36	11	43		1	1	0	100	13.0
David Savard	D		82	22:56	11	25	36	0	71		0	3	0	112	9.8
James Wisniewski +	D		56	21:24	8	21	29	-10	34		0	2	0	127	6.3
Artem Anisimov	C		52	16:22	7	20	27	-6	8		0	2	1	88	8.0
Matt Calvert	LW		56 35	15:59	13	10 13	23 21	1	28		0	3 1	0	93 84	14.0
Marko Dano * Kevin Connauton	C D	DAL	33 8	13:15 12:05	8 0	2	2	12 4	14 6		0	0	0	10	9.5 0.0
Kevin Connauton	D	CBJ	6 54	16:49	9	10	19	1	29		0	4	1	86	10.5
		TOT	62	16:12	9	12	21	5	35		0	4	1	96	9.4
Alexander Wennberg	a * C	101	68	15:37	4	16	20	-19	22		0	0	0	85	4.7
Boone Jenner	Č		31	18:16	9	8	17	-5	12		0	2	0	83	10.8
Fedor Tyutin	Ď		67	19:55	3	12	15	8	40		0	0	0	56	5.4
David Clarkson	RW	TOR	58	13:52	10	5	15	-11	92		0	1	0	93	10.8
		CBJ	3	12:18	0	0	0	-1	14	. 0	0	0	0	2	0.0
		TOT	61	13:47	10	5	15	-12	10	6 1	0	1	0	95	10.5
Rene Bourque	RW	MTL	13	12:20	0	2	2	-9	6	0	0	0	0	18	0.0
		ANA	30	12:07	2	6	8	-4	12		0	0	0	44	4.5
		CBJ	8	14:59	4	0	4	-2	4		0	1	1	23	17.4
		TOT	51	12:38	6	8	14	-15	22		0	1	1	85	7.1
Mark Letestu	C		54	13:20	7	6	13	-9	0		1	1	0	63	11.1
Cody Goloubef *	D		36	15:33	0	9	9	12	19		0	0	0	23	0.0
Jack Skille	RW		45	12:31	6	2	8	-18	16		0	0	0	95	6.3
Corey Tropp	RW D		61	8:45	1	7 8	8	-14	76		0	0	0	22 64	4.5
Dalton Prout	LW	CHI	63 15	18:24 7:44	0 0	0	8 0	-14 0	85 15		0	0	0	28	0.0 0.0
Jeremy Morin	LVV	CBJ	28	11:31	2	4	6	1	13		0	0	0	26 45	4.4
		TOT	43	10:11	2	4	6	1	28		0	0	0	73	2.7
Tim Erixon +	D	101	19	16:57	1	5	6	-3	4		0	Ö	0	20	5.0
Jared Boll	RW		72	7:16	1	4	5	-13	10		0	0	0	28	3.6
Michael Chaput *	C		33	10:11	1	4	5	-8	21		0	0	0	23	4.3
Brian Gibbons	C		25	13:49	0	5	5	2	8	0	0	0	0	21	0.0
William Karlsson *	C	ANA	18	12:08	2	1	3	1	2	0	0	1	0	24	8.3
		CBJ	3	12:46	1	1	2	2	0		0	0	0	5	20.0
		TOT	21	12:13	3	2	5	3	2		0	1	0	29	10.3
Jordan Leopold +	D	STL	7	13:04	0	0	0	0	2		0	0	0	1	0.0
		CBJ	18	17:14	1	2	3	-7	9		0	0	0	21	4.8
D M	_	TOT	25	16:04	1	2	3	-7	11		0	0	0	22	4.5
Ryan Murray	D		12 5	18:54	1 0	2 3	3 3	1	8 2		0	0	0	8 4	12.5
Kerby Rychel * Justin Falk	LW D	MIN	5 13	10:41 10:41	0	0	0	3 -6	7		0	0	0	4 10	0.0 0.0
Justin Faik	D	CBJ	5	15:13	1	1	2	-o -3	7		0	0	0	8	12.5
		TOT	18	10:49	1	1	2	-9	14		0	0	0	18	5.6
Sean Collins *	C	101	8	10:49	0	2	2	0	2		0	0	0	4	0.0
Adam Cracknell +	RW		17	9:56	Ö	1	1	-8	2		0	Ö	0	17	0.0
Josh Anderson *	RW		6	13:27	0	1	1	-1	2		0	0	0	10	0.0
Frédéric St-Denis	D		4	13:17	0	1	1	-1	0		0	0	0	2	0.0
Dana Tyrell	C		3	6:56	0	0	0	-1	0	0	0	0	0	1	0.0
Luke Adam	C		3	6:26	0	0	0	0	4		0	0	0	0	0.0
Ryan Craig	C		2	7:16	0	0	0	0	0	0	0	0	0	2	0.0
TOTALS			82		227	395	622	-93	96	2 53	5	33	5	2,366	9.6
GOALTENDERS		GP	MIN	w	L	ОТ	so (GA	SA	sv	GAA	SV%	Α	PTS	PIM
Sergei Bobrovsky		51	2,994	30	17	3		134	1,632	1,498	2.68	.918	2	2	4
Curtis McElhinney		32	1,710	12	14	2		82	949	867	2.88	.913	0	0	0
Anton Forsberg		5	256	0	4	0		20	149	129	4.69	.866	0	0	0
TOTALS		82	4,960	42	35	5	2 2	236	2,730	2,494	2.85	.914	2	2	4

2014-15 SEASON NOTES

- Completed their 14th season in the National Hockey League with a 42-35-5 record (93 pts.), finishing fifth in the Metropolitan Division, 11th in the Eastern Conference, 23rd in the NHL.
- The Blue Jackets posted a 19-20-2 record (40 pts.) at Nationwide Arena, scoring 112 goals (2.73 per game) and allowing 132 (3.22 per game) in 41 games.
- The Blue Jackets posted a 23-15-3 record (49 pts.) on the road, scoring 115 goals (2.80 per game) and allowing 116 (2.83 per game) in 41 games and setting a club record for road wins and points in a season for the second consecutive campaign (21-17-3, 43 pts. in 2013-14).
- The Blue Jackets scored 227 goals in 82 games to average 2.77 goals per game this season (12th-T in NHL) and setting a franchise record (226 in 2013-14) for the second consecutive season.
- Columbus converted 53-of-244 power play opportunities (21.7 percent), which ranked fifth in the NHL and was the best percentage in club history.
- $\bullet\,$ The club led the NHL with a franchise-record 508 man-games lost due to injury.
- The Jackets went 15-1-1 in the final 17 games and set club records with a nine-game win streak from Mar. 18-Apr. 4 and a 13-game regulation unbeaten streak (12-0-1) from Mar. 18 through the end of the campaign.
- The Blue Jackets and the city of Columbus hosted the 2015 NHL All-Star Weekend from Jan. 22-25.
- Left wing Nick Foligno became the fourth player in Blue Jackets history to reach the 30-goal plateau and was one of four players to hit the 70-point mark after posting career-high 31-42-73, 50 penalty minutes and a +16 plus/minus rating in 79 games.
- Center Ryan Johansen joined Foligno as the first teammates in CBJ history to post 70 points in the same season as he collected 26-45-71 in 82 games.

2018-19 COLUMBUS BLUE JÁCKETS MEDIA GUIDE / BLUEJACKETS.COM

GM DATE OPPONENT RESULT RECORD SCORE CBJ GOAL SCORERS GWG PP PK 1 10/9 at BUF W 01-00-00 3-1 10,13p,42 Atkinson 1-4 1-1 2 10/11 NYR W 02-00-00 5-2 42,71,13,56,13 Atkinson 0-4 3-3 3 10/14 DAL L 02-01-00 2-4 19,19p Seguin 1-4 1-1 4 10/17 CGY W 03-01-00 3-2 10,19p,11 Calvert 1-5 4-4 5 10/18 at OTT L 03-02-00 2-3 71,58 Hoffman 0-3 2-2 6 10/23 at SJS W 04-02-00 5-4 19,55s,19,71p,55 Letestu 1-5 4-5 7 10/24 at ANA L 04-03-00 1-4 43p Vatanen 1-4 2-4 8 10/26 at LAK <td< th=""><th>SF-SA W/L GOALIE ATTN 40-22 Bobrovsky/Enroth 18,215 24-26 Bobrovsky/Talbot 18,922+ 35-35 Lehtonen/Bobrovsky 15,995 26-31 Bobrovsky/Ramo 15,987 40-35 Lehner/Bobrovsky 18,994 28-37 Bobrovsky/Niemi 17,562 17-34 Gibson/Bobrovsky 15,778 24-27 Quick/Bobrovsky 18,230 38-34 Lehner/McElhinney 14,479 34-29 Schneider/Forsberg 13,542 19-37 Ward/McElhinney 15,638</th></td<>	SF-SA W/L GOALIE ATTN 40-22 Bobrovsky/Enroth 18,215 24-26 Bobrovsky/Talbot 18,922+ 35-35 Lehtonen/Bobrovsky 15,995 26-31 Bobrovsky/Ramo 15,987 40-35 Lehner/Bobrovsky 18,994 28-37 Bobrovsky/Niemi 17,562 17-34 Gibson/Bobrovsky 15,778 24-27 Quick/Bobrovsky 18,230 38-34 Lehner/McElhinney 14,479 34-29 Schneider/Forsberg 13,542 19-37 Ward/McElhinney 15,638
2 10/11 NYR W 02-00-00 5-2 42,71,13,56,13 Atkinson 0-4 3-3 3 10/14 DAL L 02-01-00 2-4 19,19p Seguin 1-4 1-1 4 10/17 CGY W 03-01-00 3-2 10,19p,11 Calvert 1-5 4-4 5 10/18 at OTT L 03-02-00 2-3 71,58 Hoffman 0-3 2-2 6 10/23 at SJS W 04-02-00 5-4 19,55s,19,71p,55 Letestu 1-5 4-5 7 10/24 at ANA L 04-03-00 1-4 43p Vatanen 1-4 2-4 8 10/26 at LAK L 04-04-00 2-5 20p,55 King 1-3 3-4 9 10/28 OTT L 04-05-00 2-5 58p,13 Karlsson 1-6 2-4	24-26 Bobrovsky/Talbot 18,922+ 35-35 Lehtonen/Bobrovsky 15,995 26-31 Bobrovsky/Ramo 15,987 40-35 Lehner/Bobrovsky 18,994 28-37 Bobrovsky/Niemi 17,562 17-34 Gibson/Bobrovsky 15,778 24-27 Quick/Bobrovsky 18,230 38-34 Lehner/McElhinney 14,749 29-27 Bernier/McElhinney 14,479 34-29 Schneider/Forsberg 13,542 19-37 Ward/McElhinney 15,638
3 10/14 DAL L 02-01-00 2-4 19,19p Seguin 1-4 1-1 4 10/17 CGY W 03-01-00 3-2 10,19p,11 Calvert 1-5 4-4 5 10/18 at OTT L 03-02-00 2-3 71,58 Hoffman 0-3 2-2 6 10/23 at SJS W 04-02-00 5-4 19,55s,19,71p,55 Letestu 1-5 4-5 7 10/24 at ANA L 04-03-00 1-4 43p Vatanen 1-4 2-4 8 10/26 at LAK L 04-04-00 2-5 20p,55 King 1-3 3-4 9 10/28 OTT L 04-05-00 2-5 58p,13 Karlsson 1-6 2-4	35-35 Lehtonen/Bobrovsky 15,995 26-31 Bobrovsky/Ramo 15,987 40-35 Lehner/Bobrovsky 18,994 28-37 Bobrovsky/Niemi 17,562 17-34 Gibson/Bobrovsky 15,778 24-27 Quick/Bobrovsky 18,230 38-34 Lehner/McElhinney 14,749 29-27 Bernier/McElhinney 14,749 34-29 Schneider/Forsberg 13,542 19-37 Ward/McElhinney 15,638
4 10/17 CGY W 03-01-00 3-2 10,19p,11 Calvert 1-5 4-4 5 10/18 at OTT L 03-02-00 2-3 71,58 Hoffman 0-3 2-2 6 10/23 at SJS W 04-02-00 5-4 19,55s,19,71p,55 Letestu 1-5 4-5 7 10/24 at ANA L 04-03-00 1-4 4-9 Vatanen 1-4 2-4 8 10/26 at LAK L 04-04-00 2-5 20p,55 King 1-3 3-4 9 10/28 OTT L 04-05-00 2-5 58p,13 Karlsson 1-6 2-4	26-31 Bobrovsky/Ramo 15,987 40-35 Lehner/Bobrovsky 18,994 28-37 Bobrovsky/Niemi 17,562 17-34 Gibson/Bobrovsky 15,778 24-27 Quick/Bobrovsky 18,230 38-34 Lehner/McElhinney 14,749 29-27 Bernier/McElhinney 14,479 34-29 Schneider/Forsberg 13,542 19-37 Ward/McElhinney 15,638
5 10/18 at OTT L 03-02-00 2-3 71,58 Hoffman 0-3 2-2 6 10/23 at SJS W 04-02-00 5-4 19,55s,19,71p,55 Letestu 1-5 4-5 7 10/24 at ANA L 04-03-00 1-4 43p Vatanen 1-4 2-4 8 10/26 at LAK L 04-04-00 2-5 20p,55 King 1-3 3-4 9 10/28 OTT L 04-05-00 2-5 58p,13 Karlsson 1-6 2-4	40-35 Lehner/Bobrovsky 18,994 28-37 Bobrovsky/Niemi 17,562 17-34 Gibson/Bobrovsky 15,778 24-27 Quick/Bobrovsky 18,230 38-34 Lehner/McElhinney 14,749 29-27 Bernier/McElhinney 14,479 34-29 Schneider/Forsberg 13,542 19-37 Ward/McElhinney 15,638
7 10/24 at ANA L 04-03-00 1-4 43p Vatanen 1-4 2-4 8 10/26 at LAK L 04-04-00 2-5 20p,55 King 1-3 3-4 9 10/28 OTT L 04-05-00 2-5 58p,13 Karlsson 1-6 2-4	17-34 Gibson/Bobrovsky 15,778 24-27 Quick/Bobrovsky 18,230 38-34 Lehner/McElhinney 14,749 29-27 Bernier/McElhinney 14,479 34-29 Schneider/Forsberg 13,542 19-37 Ward/McElhinney 15,638
8 10/26 at LAK L 04-04-00 2-5 20p,55 King 1-3 3-4 9 10/28 OTT L 04-05-00 2-5 58p,13 Karlsson 1-6 2-4	24-27 Quick/Bobrovsky 18,230 38-34 Lehner/McElhinney 14,749 29-27 Bernier/McElhinney 14,479 34-29 Schneider/Forsberg 13,542 19-37 Ward/McElhinney 15,638
9 10/28 OTT L 04-05-00 2-5 58p,13 Karlsson 1-6 2-4	38-34 Lehner/McElhinney 14,749 29-27 Bernier/McElhinney 14,479 34-29 Schneider/Forsberg 13,542 19-37 Ward/McElhinney 15,638
	29-27 Bernier/McElhinney 14,479 34-29 Schneider/Forsberg 13,542 19-37 Ward/McElhinney 15,638
	19-37 Ward/McElhinney 15,638
11 11/1 at NJD L 04-07-00 2-3 10,71p Larsson 1-4 4-6	
12 11/4 CAR L 04-08-00 2-4 71p,71 Faulk 1-3 6-6	
13 11/7 at CAR OTL 04-08-01 2-3 43,43 Lindholm 0-4 6-7 14 11/8 TBL L 04-09-01 4-7 43p,43p,19,71p Callahan 3-5 1-3	31-35 Ward/McElhinney 11,540 32-38 Nabokov/McElhinney 14,892
15 11/11 at WSH L 04-10-01 2-4 13,58 Ovechkin 0-4 4-5	26-32 Holtby/McElhinney 14,892
16 11/14 at PHI W 05-10-01 4-3 21p,71p,71,21p Wisniewski 3-4 1-3	38-27 McElhinney/Mason 19,789
17 11/15 SJS W 06-10-01 2-1 58,13p Atkinson 1-3 3-3	28-37 Bobrovsky/Niemi 15,950
18 11/18 DET L 06-11-01 0-5 - Tatar 0-3 3-5	28-40 Howard/Bobrovsky 15,438
19 11/21 BOS SOL 06-11-02 3-4 19,71,7 Khoklachev 0-2 1-1 20 11/22 at PHI L 06-12-02 2-4 38p,11 Simmonds 1-3 3-4	28-41 Svedberg/Bobrovsky 15,030 22-37 Mason/Bobrovsky 19,846
21 11/25 WPG L 06-13-02 2-4 3p,19 Ladd 1-5 2-4	34-32 Hutchinson/Bobrovsky 13,745
22 11/28 VAN L 06-14-02 0-5 20 Higgins 0-3 2-2	31-30 Miller/Bobrovsky 14,121
23 11/29 at NSH L 06-15-02 1-2 19p Wilson 1-4 4-4	22-42 Rinne/McElhinney 16,548
24 12/1 FLA W 07-15-02 2-1 11,38 Jenner 0-2 2-3	23-25 Bobrovsky/Montoya 12,309
25 12/4 at FLA SOW 08-15-02 4-3 71,13,38 Johansen 0-1 4-5 26 12/6 at TBL W 09-15-02 3-1 38,58p,10 Savard 1-4 2-2	20-55 Bobrovsky/Luongo 7,788 20-34 Bobrovsky/Bishop 17,467
27 12/9 PHI OTW 10-15-02 3-2 38p,43p,4 Connauton 2-4 3-4	24-21 Bobrovsky/Mason 14,196
28 12/11 at WSH OTW 11-15-02 3-2 71,4,71p Foligno 1-3 5-6	23-41 Bobrovsky/Holtby 18,506
29 12/13 PIT SOW 12-15-02 4-3 71p,38,7 Johansen 1-5 4-4	27-36 Bobrovsky/Greiss 18,663+
30 12/16 at DET SOW 13-15-02 1-0 - Jenner 0-3 1-1 31 12/18 WSH OTL 13-15-03 4-5 7p,71p,71,39 Fehr 2-4 3-3	29-30 Bobrovsky/Howard 20,027
31 12/18 WSH OTL 13-15-03 4-5 7p,71p,71,39 Fehr 2-4 3-3 32 12/20 CHI SOW 14-15-03 3-2 10,4 Johnson 0-2 4-4	26-36 Holtby/Bobrovsky 13,722 19-41 Bobrovsky/Crawford 18,164+
33 12/22 NSH L 14-16-03 1-5 41p Smith 1-2 4-4	31-35 Rinne/Bobrovsky 14,573
34 12/27 BOS W 15-16-03 6-2 43,43,4,71p,11,9 Connauton 1-2 3-3	30-28 McElhinney/Svedberg 16,795
35 12/31 MIN W 16-16-03 3-1 4,58p,19 Savard 1-2 3-4	26-29 Bobrovsky/Kuemper 18,040
36 1/3 at ARI L 16-17-03 3-6 51,21p,19 Hanzal 1-3 1-4 37 1/4 at COL W 17-17-03 4-3 17,17,19,58 Savard 0-3 4-4	26-34 Smith/Bobrovsky 13,159 27-29 McElhinney/Varlamov 14,780
38 1/6 at DAL W 18-17-03 4-2 21,19p,4,55 Connauton 1-5 5-5	20-26 Bobrovsky/Lindback 17,123
39 1/9 at TOR L 18-18-03 2-5 19,19p Kessel 1-2 2-4	20-32 Bernier/Bobrovsky 18,965
40 1/10 NYI L 18-19-03 2-5 7p,71 Lee 1-3 6-6	18-40 Johnson/Bobrovsky 16,589
41 1/14 MTL L 18-20-03 2-3 4,19p Pacioretty 1-1 4-7	16-31 Price/Bobrovsky 14,964
42 1/16 NYR L 18-21-03 1-2 43 Kreider 0-3 1-1 43 1/17 at BOS W 19-21-03 3-1 19p,11,11 Calvert 1-3 2-2	36-26 Lundqvist/Bobrovsky 16,104 31-35 McElhinney/Rask 17,565
44 1/19 at MIN W 20-21-03 3-1 17,21p,43 Wisniewski 1-2 3-4	23-26 Bobrovsky/Dubnyk 19,064
45 1/21 at WPG L 20-22-03 0-4 - Wheeler 0-4 3-3	29-29 Hutchinson/Bobrovsky 15,016
46 1/27 WSH W 21-22-03 4-3 55,19,51,13 Atkinson 0-5 3-3	30-28 McElhinney/Holtby 16,514
47 1/29 at FLA L 21-23-03 2-3 7,41 Bergenheim 0-2 3-3 48 1/31 at TBL L 21-24-03 1-3 19 Paquette 0-3 4-4	33-31 Luongo/McElhinney 7,917 35-34 Bishop/McElhinney 18,477
48 1/31 at TBL L 21-24-03 1-3 19 Paquette 0-3 4-4 49 2/3 ARI L 21-25-03 1-4 21p Ekman-Larsson 1-3 1-3	31-29 Smith/Forsberg 14,108
50 2/6 STL W 22-25-03 7-1 71,13,19s,26,71,11,43 Atkinson 0-0 3-4	33-33 McElhinney/Elliott 16,321
51 2/7 at OTT W 23-25-03 4-1 13,71,43,55 Foligno 0-1 3-3	33-35 McElhinney/Lehner 16,891
52 2/9 LAK L 23-26-03 3-4 10,43,58 Brown 0-1 1-1	26-44 Quick/McElhinney 14,703
53 2/13 PHI OTW 24-26-03 4-3 17,40,13,42 Anisimov 0-1 2-3 54 2/14 at NYI L 24-27-03 3-6 17,13,71 Nielsen 0-4 4-4	33-25 McElhinney/Emery 16,403 37-46 Halak/Forsberg 15,678
55 2/17 at PHI W 25-27-03 5-2 21p,19,11,17,11 Calvert 1-1 2-2	25-44 McElhinney/Emery 19,082
56 2/19 at PIT W 26-27-03 2-1 43,17s Dubinsky 0-4 2-2	30-30 McElhinney/Fleury 18,597
57 2/21 at MTL L 26-28-03 1-3 71 Pacioretty 0-4 2-3	32-24 Price/McElhinney 21,286
58	30-37 Talbot/McElhinney 18,006 47-31 Neuvirth/Forsberg 13,671
59 2/24 BUF L 26-29-04 2-4 11,4 Pysyk 0-4 2-3 60 2/26 MTL L 26-30-04 2-5 17,56 Pacioretty 0-2 2-2	27-27 Price/McElhinney 12,357
61 2/28 NJD L 26-31-04 0-2 - Greene 0-3 4-4	33-19 Schneider/McElhinney 17,814
62 3/1 at PIT L 26-32-04 3-5 21p,19s,71 Pouliot 1-3 3-6	25-41 Fleury/McElhinney 18,581
63 3/3 WSH L 26-33-04 3-5 58,43,43p Ovechkin 1-2 1-2	30-33 Holtby/Bobrovsky 12,915
64 3/6 at NJD W 27-33-04 3-2 44,17,56 Dano 0-2 4-5	24-23 Bobrovsky/Schneider 16,213
65 3/7 COL L 27-34-04 0-4 - Iginla 0-2 4-6 66 3/10 at CAR SOW 28-34-04 4-3 32p,43p,43p,19 Johansen 3-5 2-4	44-33 Varlamov/McElhinney 16,599 32-32 Bobrovsky/Ward 10,418
67 3/12 at DET W 29-34-04 3-1 51,43,13p Hartnell 1-3 5-6	26-42 Bobrovsky/Howard 20,027
68 3/13 EDM SOW 30-34-04 5-4 56,13p,42,43 Wennberg 1-4 2-5	31-35 Bobrovsky/Scrivens 14,317
69 3/15 CAR L 30-35-04 2-3 71p,43 Malone 1-4 5-6	24-27 Khudobin/Bobrovsky 15,258
70 3/18 at EDM SOW 31-35-04 4-3 58, 19, 55 Wennberg 0-1 5-6 71 3/19 at VAN W 32-35-04 6-2 32,56,13p,56,43,41 Atkinson 1-1 2-2	20-47 McElhinney/Scrivens 16,839 33-40 Bobrovsky/Lack 18,668
71 3/19 at VAN W 32-35-04 6-2 32,56,13p,56,43,41 Atkinson 1-1 2-2 72 3/21 at CGY OTW 33-35-04 3-2 32,42,32 Bourque 0-0 4-5	26-40 Bobrovsky/Ramo 19,289
73 3/24 ANA W 34-35-04 5-3 43p,19,43,71,43 Foligno 1-3 4-5	27-40 Bobrovsky/Gibson 14,044
74 3/27 at CHI W 35-35-04 5-2 19,13,4,13s,13 Connauton 0-1 5-5	27-33 Bobrovsky/Crawford 22,187
75 3/28 at STL W 36-35-04 4-2 20,7p,38,13 Jenner 1-2 5-6	17-31 Bobrovsky/Elliott 19,431
76 3/31 NJD OTW 37-35-04 3-2 71p,17,7 Johnson 1-4 1-2 77 4/2 NYI SOW 38-35-04 4-3 17,7,19 Letestu 0-2 2-2	31-26 Bobrovsky/Schneider 14,524 39-28 Bobrovsky/Halak 15,361
77 4/2 NTI 30W 36-33-04 4-3 17,7,19 Letestu 0-2 2-2 78 4/4 PIT W 39-35-04 5-3 71,11,71,43,71 Hartnell 0-3 3-3	35-36 Bobrovsky/Fleury 18,513+
79 4/6 at NYR OTL 39-35-05 3-4 11,56,17 Stepan 0-3 3-3	32-42 Lundqvist/Bobrovsky 18,006
80 4/8 TOR W 40-35-05 5-0 42,38,43,27p,9 Anisimov 1-2 4-4	33-35 Bobrovsky/Reimer 15,631
81 4/10 BUF W 41-35-05 4-2 71,11,13,38 Atkinson 0-1 2-3 82 4/11 at NYI SOW 42-35-05 5-4 13p,17,41,43 Atkinson 1-3 3-3	40-25 Bobrovsky/Lindback 17,855 37-52 McElhinney/Halak 16,170
	57 52 MCLIIIIIIEy/Halak 10,170

General Manager:	Jarmo K	ekalainer	Head (oach: To	odd Rich	ards Ca	ptain: No	ne								
PLAYER	POS		GP	TOI	G	Α	PTS	+	/-	PIM	PP	SH	GW	ОТ	S	S %
Ryan Johansen	C		82	17:38	33	30	63	:	3	43	7	0	5	2	237	13.9
James Wisniewski	D		75	22:37	7	44	51	()	61	3	0	1	0	166	4.2
Brandon Dubinsky	C		76	18:46	16	34	50		5	98	4	2	2	0	189	8.5
Cam Atkinson	R		79	15:47	21	19	40	-	4	18	4	1	5	0	216	9.7
Artem Anisimov	C		81	16:35	22	17	39	-	2	20	3	2	5	0	162	13.6
Nick Foligno	L		70	16:03	18	21	39		5	96	3	0	5	0	111	16.2
R.J. Umberger	L		74	16:10	18	16	34	-	3	26	8	1	3	0	136	13.2
Mark Letestu	C		82	14:41	12	22	34		1	20	5	1	1	0	122	9.8
Jack Johnson	D		82	24:40	5	28	33	-	7	48	4	0	0	0	147	3.4
Boone Jenner *	C		72	14:04	16	13	29	(5	45	4	0	5	0	127	12.6
Fedor Tyutin	D		69	21:24	4	22	26	(5	44	1	0	0	0	87	4.6
Matt Calvert	L		56	16:06	9	15	24	-	1	53	2	0	1	0	90	10.0
Ryan Murray *	D		66	19:52	4	17	21	4	4	10	3	0	0	0	62	6.5
Nathan Horton	R		36	15:27	5	14	19	-	3	24	2	0	2	0	48	10.4
Derek MacKenzie	C		71	11:15	9	9	18	()	47	0	2	0	0	70	12.9
Blake Comeau	L		61	12:03	5	11	16	-	2	36	0	0	0	0	107	4.7
David Savard	D		70	17:49	5	10	15		2	28	1	0	1	0	63	7.9
Nikita Nikitin	D		66	17:06	2	13	15	9	9	20	0	0	1	1	95	2.1
Marian Gaborik +	R		22	16:24	6	8	14)	6	0	0	0	0	47	12.8
Corey Tropp	R	BUF	9	10:29	0	1	1	-	8	0	0	0	0	0	7	0.0
		CBJ	44	8:37	2	8	10	1	1	37	0	0	0	0	28	7.1
		TOT	53	8:56	2	9	11	:	3	37	0	0	0	0	35	5.7
Dalton Prout	D		49	17:12	2	4	6	-	7	37	0	0	0	0	56	3.6
Jack Skille	R		16	8:39	4	0	4		2	6	0	0	1	0	23	17.4
Jared Boll	R		28	7:37	1	1	2	-	6	62	0	0	0	0	12	8.3
Nick Schultz	D	EDM	60	16:58	0	4	4	^	11	24	0	0	0	0	27	0.0
		CBJ	9	11:54	0	1	1	-	2	4	0	0	0	0	8	0.0
		TOT	69	16:19	0	5	5	_*	13	28	0	0	0	0	35	0.0
Matt Frattin	R		4	12:21	0	1	1		2	0	0	0	0	0	1	0.0
Michael Chaput *	C		17	8:53	0	1	1)	2	0	0	0	0	6	0.0
Sean Collins *	C		6	8:10	0	1	1		1	0	0	0	0	0	6	0.0
Tim Erixon	D		2	14:20	0	0	0		2	2	0	0	0	0	1	0.0
Cody Goloubef *	D		5	9:49	0	0	0)	2	0	0	0	0	4	0.0
Ryan Craig	C		6	7:01	0	0	0	-	3	0	0	0	0	0	4	0.0
Cody Bass	C		1	2:43	0	0	0)	5	0	0	0	0	0	0.0
TOTALS			82		226	380	606	1	9	900	54	9	38	3	2,341	9.7
GOALTENDERS		GP	MIN	w	L	ОТ	SO	GA	SA	SV	GAA	SI	/ %	Α	PTS	PIM
Sergei Bobrovsky		58	3,299	32	20	5	5	131	1,699	1,568	2.38		23	1	1	2
Curtis McElhinney		28	1,423	10	11	1	2	64	703	639	2.70		09	1	1	0
Mike McKenna		4	219	1	1	1	0	11	114	103	3.01	.9	04	0	0	0
TOTALS		82	4,941	43	32	7	7	206	2,516	2,310	2.50	.9	18	2	2	2

2013-14 SEASON NOTES

- Completed their 13th season in the National Hockey League with a 43-32-7 record (93 pts.), finishing fourth in the Metropolitan Division, seventh in the Eastern Conference, 14th in the NHL and qualifying for the Stanley Cup Playoffs for the second time in franchise history (2008-09).
- The Blue Jackets posted a 22-15-4 record (48 pts.) at Nationwide Arena, scoring 128 goals (3.12 per game) and allowing 103 (2.51 per game) in 41 games.
- The Blue Jackets posted a 21-17-3 record (45 pts.) on the road, scoring 98 goals (2.51 per game) and allowing 111 (2.71 per game) in 41 games and setting a club record for road wins and points in a season (17-16-8, 42 pts. in 2010-11).
- The Blue Jackets scored 226 goals in 82 games to average 2.76 goals per game this season (12th in NHL) and setting a franchise record (220 in 2008-09).
- Columbus converted 54-of-280 power play opportunities (19.3 percent), which ranked 11th in the NHL and was the best percentage in club history (56-of-308/18.2 pct. in 2009-10).
- Goaltender Sergei Bobrovsky went 32-20-5 with a 2.38 goals-against average, .923 save percentage and five shutouts in 58 games in 2013-14, setting career highs in wins and shutouts.
- Center Ryan Johansen became the third player in Blue Jackets history to reach the 30-goal plateau (Rick Nash, Geoff Sanderson) as he collected 33-30-63 with 43 PIM and a +3 plus/minus rating in 82 games this season. He led the club in goals (ranked 11th-T in the NHL and tied for the 5th-highest total in CBJ history), points, shots on goal (237), face-off wins (692), first goals (8), multi-point games (16) and game-winning goals (5, tied) and ranked second with seven power play goals.
- Defenseman James Wisniewski registered 7-44-51 with 61 PIM and an even plus/minus rating in 75 games to set a new franchise record for points and assists by a blueliner.
- Center Boone Jenner tallied 16-13-29, 45 PIM and was +5 in 72 games this season, scoring the second-most goals by a rookie in Blue Jackets history.

GM	DATE	OPPONENT	RESULT	RECORD	SCORE	CBJ GOAL SCORERS	GWG	PP	PK	SF-SA	W/L GOALIE AT	ΓTN
1	10/4	CGY	L	00-01-00	3-4	7p,10,42	Glencross	1-3	3-3	32-30	MacDonald/Bobrovsky 18,	
2	10/5	at NYI	SOW	01-01-00	2-2	55p,71	Atkinson	1-2	1-2	29-30	Bobrovsky/Nabokov 16,	,170
3	10/10	at BUF	W	02-01-00	4-1	13,71,10,17	Foligno	0-4	1-1	33-27		,210
4	10/12	BOS	L	02-02-00	1-3	7p	Eriksson	1-4	4-4	27-36		,092
5	10/15	at DET	L	02-03-00	1-2	13p	Zetterberg	1-3	3-4	37-32	Gustavsson/Bobrovsky 20,	
6 7	10/17	at MTL at WSH	L	02-04-00	3-5 1-4	38p,19,38p	Plekanec	2-6 0-3	3-4 2-4	33-36 38-39		,273
8	10/19 10/20	VAN	L W	02-05-00 03-05-00	3-1	42 10,18,19	Laich Umberger	0-5 0-5	2-4 2-3	38-39 29-38		,506 ,168
9	10/20	NJD	W	03-05-00	4-1	17p,13,21,10	Atkinson	1-3	3-4	24-25		,108
10	10/25	TOR	W	05-05-00	5-2	27p,10,17s,19,71	Dubinsky	1-6	3-3	36-25		,930
11	10/27	ANA	Ë	05-06-00	3-4	14,42s,42	Perry	0-1	4-5	21-32		,542
12	11/1	at PIT	L	05-07-00	2-4	24,19	Letang	0-4	2-4	39-27		,620
13	11/2	PIT	L	05-08-00	0-3	-	Engelland	0-2	3-3	19-27	Zatkoff/McElhinney 18,	,634+
14	11/5	OTT	L	05-09-00	1-4	18p	MacArthur	1-4	4-4	33-24		,122
15	11/7	NYR	L	05-10-00	2-4	51,27	Hagelin	0-2	2-3	34-34		746
16	11/9	NYI	W	06-10-00	5-2	17p,19,18p,13,21	Umberger	2-4	1-1	29-26		,949
17	11/12	at WSH	OTL	06-10-01	3-4	17s,40,13	Ovechkin	0-3	3-3	27-34		,506
18	11/14	at BOS	OTL	06-10-02	2-3	14,71	Lucic	0-4	1-1	34-31		565
19 20	11/15 11/17	MTL at OTT	SOL W	06-10-03 07-10-03	2-2 4-1	18,42 19p,18p,51p,24	Desharnais Umberger	0-3 3-5	3-4 5-6	25-40 22-30		.562 ,535
21	11/17	at EDM	L	07-10-03	0-7	19p,16p,51p,24	Eberle	0-1	1-4	14-32		,839
22	11/20	at CGY	OTW	08-11-03	2-1	71,6	Nikitin	0-3	0-0	18-2		,289
23	11/22	at VAN	L	08-12-03	2-6	11,42	H. Sedin	0-5	4-4	16-35		,910
24	11/25	at TOR	W	09-12-03	6-0	13,18,5,27p,19,19p	Atkinson	2-4	1-1	22-18		,241
25	11/27	NSH	L	09-13-03	0-4		Cullen	0-2	2-3	19-29		893
26	11/29	EDM	W	10-13-03	4-2	19,42p,71p,5	Foligno	2-5	6-7	28-27	Bobrovsky/Bryzgalov 14,3	,360
27	11/30	at BOS	L	10-14-03	1-3	19p	Lucic	1-2	5-6	14-36		565
28	12/3	TBL	W	11-14-03	1-0	71	Foligno	0-1	2-2	21-26		,223
29	12/6	MIN	W	12-14-03	4-0	13,71p,38,18	Atkinson	1-3	4-4	41-20	McElhinney/Backstrom 11,3	
30	12/9	at PIT NJD	L W	12-15-03	1-2 5-4	11	Crosby	0-1 0-1	2-2 2-2	33-30		,520
31 32	12/10 12/12	at NYR	W	13-15-03 14-15-03	3-4 4-2	13,17,13,11,71 11,42,58,19	Foligno Savard	0-1	2-2 3-3	23-34 27-34	McElhinney/Lundqvist 18,	905
33	12/12	STL	OTL	14-15-03	3-4	42,51,19p	Backes	1-7	2-3	33-31		,801
34	12/14	WPG	L	14-16-04	2-3	18,51	Kane	0-2	3-4	24-32		448
35	12/19	at PHI	Ē	14-17-04	4-5	13s,5,71,14	Giroux	0-2	4-4	29-39		852
36	12/21	PHI	w	15-17-04	6-3	19,18p,58,38,19,18	Jenner	1-4	5-5	29-36		,090
37	12/23	at CAR	W	16-17-04	4-3	42,26,19,5	Skille	0-5	4-6	25-33	McKenna/Peters 16,0	,601
38	12/27	at NJD	SOW	17-17-04	2-1	42	Atkinson	0-5	3-3	30-17	McElhinney/Brodeur 16,	,592
39	12/29	PIT	L	17-18-04	3-5	17,26,6	Kunitz	0-3	3-6	28-30		,871+
40	12/31	at COL	L	17-19-04	3-5	19,38,71	Landeskog	0-3	0-3	38-23		,177
41	1/2	at PHX	W	18-19-04	2-0	8p,18p	Horton	2-4	5-5	31-34		,539
42	1/4	at STL	L	18-20-04	2-6	42,55	Lapierre	0-1 0-3	1-1	24-37 39-43		,611
43 44	1/6 1/10	at NYR CAR	SOW W	19-20-04 20-20-04	3-3 3-0	17,13,21 38,17,13p	Letestu Jenner	0-3 1-2	4-6 2-2	39-43 24-36		,006 ,008
45	1/10	at WPG	W	21-20-04	6-3	55s,13,71,38,38,55	Jenner	0-4	4-5	26-31		,008
46	1/13	TBL	W	22-20-04	3-2	19,8p,55p	Letestu	2-6	3-4	28-28		,070
47	1/17	WSH	W	23-20-04	5-1	21p,13,19,55p,13	Atkinson	2-4	4-4	36-27		,121
48	1/18	at BUF	SOW	24-20-04	3-3	58,11,17p	Johansen	1-2	3-4	35-29		070
49	1/21	LAK	W	25-20-04	5-3	18p,19,18,8,42	Horton	1-3	3-3	34-29	Bobrovsky/Jones 13,2	,286
50	1/23	PHI	W	26-20-04	5-2	7,24,11p,17,8	Calvert	1-7	5-6	39-28		,571
51	1/25	BUF	L	26-21-04	2-5	24,55	Foligno	0-4	1-1	38-22		,272
52	1/27	at CAR	L	26-22-04	2-3	24,18	Staal	0-0	2-2	24-35	Khudobin/Bobrovsky 13,6	
53	1/28	OTT WSH	L W	26-23-04 27-23-04	2-3 5-2	13p,21p	Spezza	2-5 0-7	2-4 7-7	36-28 29-32	Anderson/McElhinney 13,3	,3/3 ,047
54 55	1/30 2/1	FLA	W	27-23-04 28-23-04	3-2 4-1	24s,19,17,19,13 38,19,71,55	Dubinsky Johansen	0-7 0-1	7-7 3-3	30-36		,047 ,762
56	2/1	at ANA	W	29-23-04	4-2	19,18p,71,71p	Foligno	2-5	2-2	33-36		,044
57	2/6	at LAK	OTL	29-23-05	1-2	7p	Regehr	1-5	6-6	25-20		,118
58	2/7	at SJS	L	29-24-05	2-3	19,38	Wingels	0-4	0-5	21-47		562
59	2/27	at NJD	L	29-25-05	2-5	42,10	Henrique	0-3	1-3	19-35	Schneider/Bobrovsky 15,1	
60	3/1	FLA	W	30-25-05	6-3	18p,13p,58p,42s,71,11	Anisimov	3-4	4-4	37-20	Bobrovsky/Clemmensen 15,4	,441
61	3/3	at TOR	W	31-25-05	2-1	47,42	Anisimov	0-1	2-2	33-29		,577
62	3/4	DAL	W	32-25-05	4-2	38,18,42p,42	Anisimov	1-2	2-3	20-33		,661
63	3/6	at CHI	L	32-26-05	1-6	19	Shaw	0-4	3-4	23-33		,179
64	3/8	at NSH	W	33-26-05	1-0	42	Anisimov	0-5	0-1	36-28		113
65	3/11	DET	W	34-26-05	4-1	71,38,17,24	Jenner Pavelski	0-3	4-4	37-40		,330
66	3/13 3/15	SJS at MIN	SOL SOW	34-26-06 35-26-06	3-3	19,18s,21	Johansen	0-3 0-0	2-3 1-1	38-27 29-33		,851 ,042
67 68	3/13	CAR	L	35-20-06	1-1 1-3	47 38	Loktionov	0-0	4-5	47-20		,042 ,938
69	3/20	at MTL	W	36-27-06	3-2	24s,17,19	Johansen	0-8	2-3	40-27		,273
70	3/21	NYR	Ë	36-28-06	1-3	71	Brassard	0-3	4-4	26-32		,513+
71	3/23	at NYI	Ĺ	36-29-06	0-2	-	Clutterbuck	0-6	3-4	41-32		,008
72	3/25	DET	W	37-29-06	4-2	19p,17p,13,19	Atkinson	2-4	2-2	28-33		,103
73	3/28	PIT	L	37-30-06	1-2	11p	Bennett	1-4	4-4	36-31	Fleury/McÉlhinney 18,	,908+
74	3/29	at CAR	OTW	38-30-06	3-2	11,42,19p	Johansen	1-1	2-3	32-27	McElhinney/Khudobin 16,	
75	4/1	COL	OTL	38-30-07	2-3	13,14	Landeskog	0-2	0-1	26-28		,550
76	4/3	at PHI	W	39-30-07	2-0	21p,17	Wisniewski	1-4	4-4	27-37		,981
77 70	4/4	CHI	L	39-31-07	3-4	24,19,42p	Smith	1-3	1-2	27-38		,695+
78 70	4/6	NYI	W OTW	40-31-07	4-0	38p,7p,55,27p	Jenner	3-6	2-2	33-31		,667
79 80	4/8 4/9	PHX at DAL	OTW W	41-31-07 42-31-07	4-3 3-1	38,55,14,19 8.42.55p	Johansen Anisimov	0-1 1-3	2-2 3-4	30-32 25-34		,289 ,125
81	4/9 4/11	at TBL	VV L	42-31-07	3-1 2-3	8,42,55p 38p,58	Brewer	1-3 1-3	3-4 2-3	38-22	Gudlevskis/McElhinney 18,	
82	4/11	at FLA	W	42-32-07	2-3 3-2	13,55p,19p	Johansen	2-5	2-3 4-4	38-35		,000 ,241
-						- / - / - -						

2012–13 FINAL STATISTICS

General Manager: So		oui/ Jdi								Dist			e	_	601
PLAYERS	POS		GP	TOI		G	A	P	+/-	PIM	PP	SH	GW	S	S %
Vinny Prospal	LW		48	16:3		12	18	30	+3	32	4	0	2	85	14.1
Mark Letestu	C	NIVO	46	16:30		13	14	27	+7	10	3	2	2	92	14.1
Marian Gaborik	RW	NYR	35	18:40		9	10	19	-8	8	1	0	4	113	8.0
		CBJ TOT	12	18:0		3	5	8	5	6	0 1	0 0	1	38	7.9
Faulan Tonatin	_	101	47	18:3		12 4	15	27 22	-3	14	0	0	5 1	151 56	7.9
Fedor Tyutin	D		48	24:0		-	18		+9	28	•	-	•		7.1
Brandon Dubinsky	C LW		29	18:24		2	18 13	20	+2	76 28	1	0	0	50	4.0 8.7
Nick Foligno	LW D		45	16:3		6		19 10	+6		1	0	2	69	
Jack Johnson	_		44	25:58		5	14	19	-5 -6	12 12	3	0 0	1	96	5.2
Artem Anisimov	C RW		35	16:24 15:3		11	7	18 18			1	0	3	68 91	16.2
Cam Atkinson			35		-	9	9		+9	4	1	-	1		9.9
R.J. Umberger	C		48	18:29		8	10	18	+3	16 16	2	0	0	96	8.3
Derick Brassard +	C LW		34	16:3		7 9	11	18	-2 -9	16	1	0	1	63	11.1
Matt Calvert			42	14:10		5	7 9	16 14	-9 -1	32 15	0 4	1	2 0	63	14.3
James Wisniewski Blake Comeau	D LW	CGY	30 33	22:4		5 4	3	1 4 7	-1 -9	15 14	0	0 1	1	62 44	8.1 9.1
biake Comeau	LVV	CGT	33 9	12:17							0	0	-		
		TOT	-	11:41		2	3	5	+5 -4	6	0	-	0	4	50.0
Ryan Johansen	C	101	42 40	12:09		6 5	6 7	12 12	-4 -7	20 12	0	1 0	1 2	48 84	12.5 6.0
Derek Dorsett +	RW		40 24	16:05 15:5		3	6	12 9	-/ -11	53	0	0	0	84 38	6.0 7.9
Nikita Nikitin	RW D		2 4 38	21:1		3	6	9	-11 +2	55 17	1	0	0	58 60	7.9 5.0
Derek MacKenzie	C		30 43	10:20		3	5	8	+2 +1	36	0	0	0	33	9.1
Dalton Prout *	D		43 28	18:3		3 1	5 6	8 7	+1 +15	36 25	0	0	0	33 16	6.3
Jared Boll	RW		43	8:04		2	4	6	+15	100	0	0	0	19	10.5
Tim Erixon *	D		43 31	15:4		0	5	5	+1 +4	14	0	0	0	21	0.0
Adrian Aucoin	D		36	16:20		0	4	4	-8	16	0	0	0	26	0.0
Colton Gillies	C		27	8:17		1	1	2	-o +1	17	0	0	0	20 17	5.9
Cody Goloubef *	D		11	14:48		1	0	1	-3	0	0	0	1	17	7.1
John Moore +	D		17	14:30		0	1	1	-5 -5	2	0	0	0	14	0.0
Jonathan Marchessaul	_		2	10:50		0	0	0	-5 -1	0	0	0	0	0	0.0
Sean Collins *	C		5	12:29		0	0	0	-1 -2	6	0	0	0	0	0.0
Nick Holden *	D		2	8:34		0	0	0	+1	0	0	0	0	2	0.0
David Savard	D		4	13:12		0	0	0	-3	0	0	0	0	1	0.0
Nick Drazenovic *	C		8	9:55		0	0	0	-3 -2	4	0	0	0	5	0.0
TOTALS			48	7.55		115	201	316	9	595	22	3	19	1,283	8.9
GOALTENDERS		GP	MIN	w	L	ОТ	so	GA	SA	sv	GAA	SV%	Α	PTS	PIM
Sergei Bobrovsky		38	2,219	21	11	6	4	74	1,084	1,010	2.00	.932	0	0	0
Steve Mason +		13	712	3	6	1	0	35	346	311	2.95	.899	0	0	0
Michael Leighton	PHI	1	59	0	1	0	0	5	26	21	5.08	.808	0	0	0
TOTALS	CBJ	- 48	- 2,949	- 24	- 17	- 7	- 4	- 115	- 1,436	- 1,321	- 2.40	- .920	- 0	- 0	- 0

+Traded Player * Rookie

2012-13 SEASON NOTES

- Completed 12th NHL season with a record of 24-17-7 (55 pts.), finishing fourth-T in the Central Division, eighth-T in the Western Conference and 15th-T in the NHL.
- · Club missed out on its second Stanley Cup Playoffs berth on a tie-breaker to Minnesota (22 regulation/OT wins vs. 19).
- After posting a 5-12-2 mark (12 pts.) through their first 19 games, the Jackets went 19-5-5 (43 pts.) in 29 games from Feb. 26 through the end of the season.
- The Blue Jackets went 14-5-5 at home, including a club-record 12 consecutive games without a regulation loss (9-0-3) from Feb. 11-Mar. 31.
- Columbus ranked 25th in the NHL in scoring (2.40 G per game) and ninth-T in goals-against (2.40 GA per game).
- The Jackets ranked fifth-T in the NHL in faceoffs efficiency, winning 52 percent (1,457-of-2,802).
- Goaltender Sergei Bobrovsky posted a 21-11-6 record with a 2.00 goals-against average (club record), .932 save percentage (club record) and four shutouts in 38 games this season en route to winning the Vezina Trophy and earning First Team NHL All-Star honors.
- Left wing Vinny Prospal tallied 12-18-30 with 32 PIM and a +3 plus/minus rating in 48 games to lead the club in scoring in his 16th NHL season.
- Center Mark Letestu tallied 13-14-27 with 10 PIM and was +7 in 46 games, matching his career highs in assists and points.
- Defenseman Fedor Tyutin tallied 4-18-22, 28 PIM and was +9 in 48 games to give him 31-110-141 in 356 games as a Blue Jacket, which are the most points in club history by a defenseman (Rostislav Klesla, 41-92-133 in 515 GP from 2000-11).
- Defenseman Jack Johnson led the club and ranked fifth in the NHL in time on ice, averaging 25:58 per game in 44 outings.
- Center Brandon Dubinsky led the club in points per game (0.69) and assists (tied) after tallying 2-18-20 in 29 games.
- Defenseman Dalton Prout led the club and ranked second among rookie defensemen with a +15 plus/minus rating in 28 games played.

GM	DATE	OPPONENT	RESULT	RECORD	SCORE	CBJ GOAL SCORERS	GWG	PP	PK	SF-SA	W/L GOALIE	ATTN
1	1/19	at NSH	SOW	01-00-00	3-2	71p, 42	Brassard	1-2	0-1	28-34	Bobrovsky/Rinne	17,113
2	1/21	DET	SOL	01-00-01	3-4	13,21p,22p	Brunner	2-7	7-7	33-42	Howard/Bobrovsky	19,206+
3	1/23	at PHX	L	01-01-01	1-5	51	Ekman-Larsson	0-3	4-5	26-42	LaBarbera/Mason	8,355
4	1/24	at COL	L	01-02-01	0-4	-	Parenteau	0-6	3-3	33-28	Varlamov/Bobrovsky	14,325
5	1/26	CHI	L	01-03-01	2-3	10,42	Toews	0-5	3-3	26-24	Crawford/Mason	18,381+
6	1/28	DAL	W	02-03-01	2-1	15,22	Prospal	0-7	3-4	27-25	Bobrovsky/Lehtonen	10,475
7	1/29	at MIN	L	02-04-01	2-3	10,7p	Bouchard	1-4	2-2	19-26	Backstrom/Mason	17,584
8	1/31	STL	L	02-05-01	1-4	16p	Berglund	1-4	3-5	25-25	Elliott/Bobrovsky	11,155
9	2/02	DET	W	03-05-01	4-2	21p,42,42,10s	Anisimov	1-3	5-5	28-34	Mason/Howard	17,612
10	2/05	LAK	L	03-06-01	2-4	24,16	Voynov	0-3	2-3	20-31	Quick/Mason	11,019
11	2/07	CGY	OTL	03-06-02	3-4	11,10p,22	Tanguay	1-4	3-4	29-30	Irving/Bobrovsky	10,484
12	2/10	EDM	L	03-07-02	1-3	18	Paajarvi	0-7	4-4	40-14	Dubnyk/Bobrovsky	14,364
13	2/11	SJS	W	04-07-02	6-2	17,21p,48,6,22p,10	Goloubef	2-4	2-3	36-27	Mason/Mason	10,837
14	2/15	at LAK	L	04-08-02	1-2	71	Richards	0-4	4-5	13-22	Bernier/Bobrovsky	18,118
15	2/16	at PHX	L	04-09-02	3-5	40,11,24	Hanzal	0-3	6-7	20-35	Smith/Mason	15,425
16	2/18	at ANA	L	04-10-02	2-3	22,16	Perry	0-3	1-3	27-29	Hiller/Bobrovsky	14,713
17	2/21	at DET	W	05-10-02	3-2	18p,15,22	Prospal	1-3	4-4	24-30	Bobrovsky/Howard	20,066
18	2/23	at STL	L	05-11-02	1-2	11s	Perron	0-4	2-2	20-23	Halak/Bobrovsky	19,457
19	2/24	at CHI	L	05-12-02	0-1	-	Shaw	0-5	3-3	28-27	Crawford/Mason	21,580
20	2/26	DAL	OTL	05-12-03	4-5	6,15,13,18	Eriksson	0-1	1-1	20-39	Bachman/Bobrovsky	11,523
21	3/01	at CHI	OTL	05-12-04	3-4	22,42,19	Seabrook	0-1	2-2	22-35	Emery/Mason	21,828
22	3/03	COL	OTW	06-12-04	2-1	22p,42p	Anisimov	2-5	2-2	34-19	Bobrovsky/Varlamov	13,778
23	3/05	EDM	SOW	07-12-04	4-3	24,22p,7	Anisimov	1-4	3-3	38-29	Bobrovsky/Dubnyk	14,952
24	3/07	VAN	OTS	08-12-04	2-1	18,11	Calvert	0-3	1-1	27-35	Bobrovsky/Schneider	13,632
25	3/09	DET	W	09-12-04	3-0	13,7p,71	Atkinson	1-6	3-3	24-30	Bobrovsky/Howard	17,957
26	3/10	at DET	SOW	10-12-04	3-2	16,18	Calvert	0-5	5-6	21-23	Bobrovsky/Howard	20,066
27	3/12	VAN	SOL	10-12-05	1-2	10	Raymond	0-2	2-2	27-38	Luongo/Bobrovsky	14,852
28	3/14	CHI	SOL	10-12-06	1-2	7p	Kane	1-2	1-1	30-40	Crawford/Bobrovsky	15,009
29	3/16	PHX	SOW	11-12-06	1-0	<u>-</u>	Anisimov	0-2	2-2	23-39	Bobrovsky/Smith	14,231
30	3/19	NSH	W	12-12-06	4-3	51,10,6p,16	Brassard	1-3	1-1	31-35	Bobrovsky/Rinne	13,364
31	3/22	CGY	W	13-12-06	5-1	40,71,71,42,9	Foligno	0-4	2-2	28-25	Bobrovsky/Kiprusoff	13,853
32	3/23	at NSH	L	13-13-06	2-5	18p,42	Legwand	1-3	0-2	23-24	Rinne/Bobrovsky	17,113
33	3/26	at VAN	SOL	13-13-07	0-1	- 1	Lapierre	0-2	3-3	17-34	Schneider/Bobrovsky	18,910
34	3/28	at EDM	L	13-14-07	4-6	13,11,42,13	Hemsky	0-2	2-2	30-25	Dubnyk/Bobrovsky	16,839
35	3/29	at CGY	W	14-14-07	6-4	10s,22,11,16,19,18	Johansen	0-1	3-4	25-33	Mason/Kiprusoff	19,289
36	3/31	ANA	OTW	15-14-07	2-1	16,10	Letestu	0-1	2-2	18-30	Bobrovsky/Hiller	13,185
37	4/04	at NSH	W	16-14-07	3-1	21p,10,11	Gaborik	1-2	2-2	38-39	Bobrovsky/Rinne	17,113
38	4/05	at STL	L	16-15-07	1-3	42	Backes	0-2	3-4	27-19	Allen/Bobrovsky	19,224
39	4/07	MIN	L	16-16-07	0-3	-	Suter	0-4	1-3	24-24	Backstrom/Bobrovsky	15,909
40	4/09	SJS	W	17-16-07	4-0	11,21,19,10	Calvert	0-2	1-1	30-30	Bobrovsky/Niemi	17,771
41	4/12	STL	W	18-16-07	4-1	13,42,19,10	Anisimov	0-1	5-5	19-32	Bobrovsky/Allen	17,007
42	4/13	at MIN	SOW	19-16-07	3-2	22,51	Letestu	0-2	3-4	22-41	Bobrovsky/Backstrom	19,187
43	4/15	at COL	OTW	20-16-07	4-3	55,14,18,71	Foligno	0-1	2-3	30-32	Bobrovsky/Giguere	13,694
44	4/17	at ANA	OTW	21-16-07	3-2	14,11,51	Tyutin	0-3	2-3	28-28	Bobrovsky/Fasth	15,074
45	4/18	at LAK	L	21-17-07	1-2	47	Ćlifford	0-2	1-2	21-23	Quick/Bobrovsky	18,118
46	4/21	at SJS	W	22-17-07	4-3	55,22,55p,19	Johansen	1-2	1-2	22-35	Bobrovsky/Niemi	17,562
47	4/25	at DAL	W	23-17-07	3-1	13,55p,13p	Letestu	2-4	2-3	35-32	Bobrovsky/Lehtonen	16,918
48	4/27	NSH	W	24-17-07	3-1	17p,7,13	Johnson	1-2	0-0	47-20	Bobrovsky/Mason	19,002+

⁺ Home Sellout

General Manager: So	cott How	son H	ead Coac	h: Scott A	rniel / Todd F	Richards	Captain: F	Rick Nash						
PLAYERS		POS	GP	TOI	G	Α	P	+/-	PIM	PP	SH	GW	S	S %
Rick Nash		RW	82	19:05	30	29	59	-19	40	6	2	2	306	9.8
Vinny Prospal		LW	82	17:53	16	39	55	-11	36	3	0	0	165	9.7
Derick Brassard		C	74	16:20	14	27	41	-20	42	5	0	3	125	11.2
R.J. Umberger		LW	77	18:11	20	20	40	-10	27	5	0	3	200	10.0
Jack Johnson	LA	D	61	22:30	8	16	24	-12	24	5	0	4	120	6.7
	CBJ		21	27:25	4	10	14	5	15	0	0	1	56	7.1
Nikita Nikitin	TOT STL	D	82	23:46 12:21	12	26	38 0	-7	39 4	5 0	0 0	5 0	176 10	6.8 0.0
NIKITA NIKITIN	CBJ	D	7 54	23:34	0 7	0 25	0 32	-5 -5	4 14	3	0	3	93	7.5
	TOT		61	23:34	7	25 25	32 32	-5 -10	18	3	0	3	103	7.3 6.8
James Wisniewski	101	D	48	24:47	6	23	27	-10	37	2	0	2	99	6.1
Antoine Vermette +		C	60	17:14	8	19	27	-13 -17	12	2	1	3	106	7.5
Fedor Tyutin		D	66	24:08	5	21	26	-17 -21	49	1	0	0	124	4.0
Jeff Carter		C	39	19:37	15	10	25	-11	14	8	0	1	130	11.5
Mark Letestu	PIT	Č	11	12:50	0	10	1	-6	2	0	0	Ö	9	0.0
man Ecicota	CBJ	_	51	16:15	11	13	24	-3	6	4	0	0	105	10.5
	TOT		62	15:38	11	14	25	-9	8	4	0	0	114	9.6
Ryan Johansen *	101	C	67	12:44	9	12	21	-2	24	3	Ö	3	99	9.1
Derek Dorsett		RW	77	14:41	12	8	20	-11	235	2	1	1	137	8.8
Aaron Johnson		D	56	16:30	3	13	16	-12	26	1	0	Ó	63	4.8
Cam Atkinson *		RW	27	15:23	7	7	14	1	14	1	0	0	66	10.6
Derek MacKenzie		C	66	10:30	7	7	14	4	40	1	2	2	61	11.5
Grant Clitsome		D	51	17:01	4	10	14	-6	24	1	0	1	74	5.4
Samuel Pahlsson +		C	61	15:02	2	9	11	-6	22	0	1	0	63	3.2
David Savard *		D	31	16:34	2	8	10	0	16	1	0	0	34	5.9
Colton Gillies	MIN	C	37	9:09	0	2	2	-5	10	0	0	0	24	0.0
	CBJ		38	10:59	2	4	6	-4	25	0	0	0	24	8.3
	TOT		75	10:05	2	6	8	-9	35	0	0	0	48	4.2
John Moore *		D	67	15:49	2	5	7	-23	8	0	0	0	64	3.1
Marc Methot		D	46	20:03	1	6	7	-11	24	0	0	0	42	2.4
Darryl Boyce	TOR	C	17	10:03	1	1	2	-3	16	0	0	1	12	8.3
	CBJ		20	9:54	0	3	3	-5	19	0	0	0	13	0.0
	TOT	_	37	9:58	1	4	5	-8	35	0	0	1	25	4.0
Brett Lebda		D	30	16:28	1	3	4	-1	14	0	0	0	36	2.8
Jared Boll		RW	54	8:07	2	1	3	-8	126	0	0	0	35	5.7
Matt Calvert		LW	13	9:07	0	3	3	-5	16	0	0	0	4	0.0
Kris Russell +		D	12	17:34	2	1	3	-1	13	0	0	0	20	10.0
Ryan Russell *		LW	41	11:40	2	0	2	-7	2	0	0	0	39	5.1
Maksim Mayorov *		LW	10	10:39	1	1	2	-3	2	0	0	0	9	11.1
Tomas Kubalik *		RW	8	13:17	1	1	2 1	-3	6	0	0	0	8	12.5
Alexandre Giroux		LW D	9 7	12:11	1 1	0 0	1	-2 -3	8 0	0 0	0 0	0 0	18 10	5.6
Radek Martinek Cody Bass		C	/ 14	19:26 9:05	0	1	1	-3 0	32	0	0	0	13	10.0 0.0
Dalton Prout *		D	1 4 5	9:05 11:47	0	0	0	1	32 0	0	0	0	2	0.0
Andrew Joudrey		C	1	9:16	0	0	0	0	0	0	0	0	1	0.0
Kristian Huselius		LW	2	16:12	0	0	0	-2	2	0	0	0	2	0.0
Dane Byers *		LW	8	8:05	0	0	0	0	29	0	0	0	8	0.0
Cody Goloubef *		D	1	6:00	0	0	0	1	0	0	0	0	0	0.0
TOTALS		D	82	0.00	198	337	535	'	1,035	49	7	25	2,454	8.1
GOALTENDERS		GP	MIN	W	L OT	so	GA	SA	SV	GAA	SV%	A	PTS	PIM
Steve Mason		46	2,534		26 3	1	143	1,355	1,212	3.39	.894	2	2	2
Curtis Sanford		36	1,983		18 4	1	86	971	885	2.60	.911	0	0	0
Allen York *		11	417	3	2 0	0	16	199	183	2.30	.920	0	0	0
Shawn Hunwick *		1	3	0	0 0	0	0	0	0	0.00	.000	0	0	0
TOTALS		82	4,937	29	46 7	2	245	2,525	2,280	2.98	.903	2	2	2

2011-12 SEASON NOTES

- Completed their 11th season in the National Hockey League with a 29-46-7 record (65 pts.), finishing fifth in the Central Division, 15th in the Western Conference and 30th in the NHL.
- After going 13-32-6 over the first 51 games of the season, the club improved to 16-14-1 over the final 31 games.
- Todd Richards was named interim head coach after Scott Arniel was relieved of his duties on Jan. 9 and led the club to an 18-21-2 record, including a 14-0-0 mark when taking a lead into the third period.
- Left wing Rick Nash tallied 30-29-59 in 82 games, leading the club in goals for the eighth-straight season and points for the fifth-straight season. He is one of only four players to record 30 goals in each of the past five seasons (Iginla, Kovalchuk, Ovechkin) and became the first Blue Jacket to play in 600 games with the club on Oct. 22 at Ottawa.
- · Left wing R.J. Umberger registered 20-20-40 in 77 games to rank second on the club in goals and played the 500th game of his NHL career on Dec. 2 at Edmonton. He had his franchise record streak of 288-consecutive games played come to an end when he missed five games from Jan. 13-21 due to injury. The streak began on Oct. 10, 2008.
- Right wing Derek Dorsett collected 12-8-20 and 235 penalty minutes in 77 games to become one of only three players since 1996 to lead the NHL in penalty minutes and score 10 or more goals.

GM	DATE	OPPONENT	RESULT	RECORD		CBJ GOAL SCORERS	GWG	PP	PK	SF-SA	W/L GOALIE	ATTN
1	10/7	NSH	Ŀ	00-01-00	2-3	22,61	Halischuk	0-5	2-3	34-31	Rinne/Mason	18,247+
2	10/8	at MIN	L	00-02-00	2-4	15,8	Heatley	0-6	2-4	31-26	Backstrom/Mason	19,040
3	10/10	VAN	L	00-03-00	2-3	13,22	Burrows	0-5	3-4	25-25	Schneider/Mason	9,187
4	10/12	COL	SOL	00-03-01	2-3	61,2	Duchene	0-4	4-4	33-32	Varlamov/Mason	8,986
5	10/15	at DAL	L	00-04-01	2-4	22p,28	Souray	1-5	3-4	15-33	Lehtonen/Mason	8,305
6	10/18	DAL	L	00-05-01	2-3	16p,10	Ryder	1-5	2-2	40-18	Lehtonen/Mason	9,158
7	10/21	at DET	L	00-06-01	2-5 3-4	16,5p	Datsyuk Michalak	1-4	2-5	34-33	Howard/Mason	20,066
8 9	10/22 10/25	at OTT DET	L W	00-07-01 01-07-01	3- 4 4-1	5,10,61p	Michalek Johansen	1-4 1-7	0-2 3-3	21-27 32-31	Anderson/Mason Mason/Conklin	18,867 15,100
10	10/23	at BUF	L VV	01-07-01	2-4	18,19p,4,24s 22,51	Kaleta	0-6	3-3 1-3	43-26	Enroth/Mason	18,690
11	10/27	at CHI	Ĺ	01-08-01	2-4	22,24	Stalberg	0-5	5-5	29-38	Emery/York	21,114
12	10/29	ANA	W	02-09-01	3-1	61p,19,51	Johansen	1-3	3-3	21-20	Mason/Ellis	16,022
13	11/3	TOR	L	02-03-01	1-4	19	MacArthur	0-4	2-2	39-18	Scrivens/Mason	14,306
14	11/5	at PHI	Ĺ	02-11-01	2-9	15,14	Talbot	0-2	4-5	35-33	Bryzgalov/Mason	19,784
15	11/10	CHI	Ĺ	02-12-01	3-6	14p,17p,14	Montador	2-5	1-3	30-36	Crawford/Mason	15,048
16	11/12	WPG	W	03-12-01	2-1	19,19	Johansen	0-4	5-5	27-36	Mason/Pavelec	15,581
17	11/15	MIN	L	03-13-01	2-4	50s,17p	Clutterbuck	1-3	4-5	45-24	Backstrom/Mason	10,833
18	11/17	at BOS	SOL	03-13-02	1-2	24p	Krejci	1-3	2-2	31-27	Rask/Sanford	17,565
19	11/19	at NSH	OTW	04-13-02	4-3	7,22p,18p,21	Wiśniewski	2-5	1-3	29-30	Sanford/Rinne	16,776
20	11/21	CGY	W	05-13-02	4-1	7,50,7p,61	Vermette	1-3	1-2	30-28	Sanford/Karlsson	11,629
21	11/23	at NJD	SOL	05-13-03	1-2	40	Kovalchuk	0-6	3-3	36-24	Brodeur/Sanford	15,585
22	11/25	BUF	W	06-13-03	5-1	17,61p,3,18,61	Nash	1-5	3-3	34-29	Sanford/Enroth	16,705
23	11/27	STL	L	06-14-03	1-2	15	Backes	0-5	4-5	24-29	Elliott/Sanford	14,151
24	11/29	at VAN	L	06-15-03	1-4	26s	Booth	0-3	2-2	48-34	Schneider/Sanford	18,890
25	12/1	at CGY	SOW	07-15-03	4-3	50,6,61, 61x	Nash	0-4	1-1	33-35	Sanford/Kiprusoff	19,289
26	12/2	at EDM	L	07-16-03	3-6	17p,15s,15	Jones	1-5	1-2	39-34	Dubnyk/Sanford	16,839
27	12/6	at MTL	SOW	08-16-03	3-2	22,18,61x	Nash	0-4	3-3	28-20	Sanford/Price	21,273
28	12/8	NSH	OTL	08-16-04	3-4	7,50,15	Wilson	0-1	0-1	24-22	Rinne/Sanford	13,852
29	12/10	BOS	L	08-17-04	3-5	61,7p,18	Corvo	1-6	3-6	36-29	Rask/Sanford	18,175+
30	12/13	VAN	SOW	09-17-04	2-1	7p,61x	Nash	1-3	4-4	30-32	Mason/Luongo	15,808
31	12/15	LAK	L	09-18-04	1-2	7	Brown	0-3	2-2	25-41	Quick/Sanford	16,090
32	12/17	TBL	L	09-19-04	2-3	18p,61	Stamkos	1-5	3-3	28-28	Garon/Mason	16,108
33	12/18	at STL	L	09-20-04	4-6	24,15,17p,16	Pietrangelo	1-3	1-1	32-34	Halak/Mason	18,611
34	12/22	at NSH	L	09-21-04	5-6	7,7p,19p,7p,19p	Erat	4-6	1-3	31-38	Rinne/Sanford	17,113
35	12/26	at CHI	L	09-22-04	1-4	21	Stalberg	0-2	2-3	38-22	Crawford/Mason	21,645
36	12/27	CGY	SOL	09-22-05	1-2	16	lginla	0-4	2-3 3-3	28-26	Kiprusoff/Mason	16,985
37	12/29	at DAL WSH	W L	10-22-05 10-23-05	4-1 2-4	61,50,61,51	Vermette Wideman	0-2 0-1	3-3 0-1	29-37 37-26	Mason/Lehtonen Vokoun/Mason	16,555 18,199+
38 39	12/31 1/5	at SJS	Ĺ	10-23-03	1-2	4,26 22	Thornton	0-0	4-5	24-39	Greiss/Sanford	17,562
40	1/7	at LAK	W	11-24-05	1-2	14	Clitsome	0-6	8-8	18-31	Sanford/Quick	18,118
41	1/8	at ANA	Ľ	11-25-05	4-7	61,16p,22	Perry	1-3	3-5	18-37	Tarkki/Sanford	13,053
42	1/10	at CHI	Ĺ	11-26-05	2-5	18,50	Stalberg	0-5	4-4	34-25	Crawford/Sanford	21,229
43	1/13	PHX	w	12-26-05	4-3	33,61,25,16	Brassard	0-1	1-1	32-35	Sanford/LaBarbera	14,119
44	1/14	SJS	Ë	12-27-05	1-2	61	Marleau	0-2	4-5	26-33	Greiss/Sanford	16,582
45	1/17	EDM	W	13-27-05	4-2	19,16p,24,15p	MacKenzie	2-2	3-3	25-23	Sanford/Dubnyk	13,814
46	1/19	NSH	L	13-28-05	0-3	-	Erat	0-3	1-2	38-25	Rinne/Mason	17,233
47	1/21	at DET	SOL	13-28-06	2-3	25,6p	Filppula	1-3	3-4	19-31	Howard/Sanford	20,066
48	1/23	at NSH	L	13-29-06	1-4	61	Fisher	0-2	3-5	26-29	Rinne/Mason	14,310
49	1/24	at TBL	L	13-30-06	2-4	23,19	St. Louis	0-2	3-4	24-31	Garon/Sanford	16,859
50	1/31	at SJS	L	13-31-06	0-6	-	Marleau	0-1	2-3	30-43	Niemi/Mason	17,562
51	2/1	at LAK	L	13-32-06	2-3	15,9	Doughty	0-3	1-3	22-33	Quick/Sanford	18,118
52	2/3	at ANA	OTW	14-32-06	3-2	16,7p,16	Brassard	1-4	4-5	21-35	Sanford/Hiller	13,358
53	2/7	MIN	W	15-32-06	3-1	58,50p,7	Vermette	1-7	2-2	37-29	Sanford/Backstrom	11,237
54	2/9	DAL	L	15-33-06	2-4	22p,61p	Robidas	2-3	3-3	28-35	Lehtonen/Sanford	15,943
55	2/11	at MIN	W	16-33-06	3-1	18,18p,21	Umberger	1-4	1-1	19-35	Mason/Backstrom	18,958
56	2/12	ANA	L	16-34-06	3-5	51p,5,50p	Ryan	2-5	1-4	27-35	Hiller/Mason	14,033
57 50	2/14	STL	W	17-34-06	2-1	21p,15	Dorsett	1-4	1-1	33-32	Mason/Halak	12,425
58	2/18	CHI at NVP	L	17-35-06	1-6	16	Stalberg	0-1	2-2	34-28	Crawford/Mason	18,663+
59 60	2/19 2/21	at NYR SJS	OTL	17-35-07 18-35-07	2-3 6-3	16p,61	Stepan Carter	1-4 3-7	2-2 3-4	23-35	Lundqvist/Mason Mason/Greiss	18,200 14,625
60 61	2/21	COL	W L	18-36-07	0-5 0-5	18,7p,61,7p,58p,7	Jones	3-7 0-4	3- 4 1-1	35-41 28-25	Varlamov/Mason	16,925
62	2/24	at PIT	Ĺ	18-37-07	2-4	61s,22	Letang	0-4	3-5	24-40	Thiessen/Sanford	18,602
63	2/28	DET	Ĺ	18-38-07	2-4	61p,24s	Zetterberg	1-5	5-6	30-25	MacDonald/Sanford	14,333
64	3/1	at COL	W	19-38-07	2-0	6p,51	Nikitin	1-2	2-2	28-33	Mason/Varlamov	13,236
65	3/3	at PHX	W	20-38-07	5-2	61s,61,6,16,9	Nikitin	0-4	3-4	26-33	Mason/Smith	13,230
66	3/6	PHX	W	21-38-07	3-2	18,7,24	MacKenzie	0-3	5-5	32-40	Mason/LaBarbera	10,915
67	3/8	LAK	W	22-38-07	3-1	17,7,17	J. Johnson	0-5	1-1	36-30	Mason/Bernier	14,306
68	3/10	at STL	Ë	22-39-07	1-4	13	Stewart	0-4	4-6	22-29	Elliott/Sanford	19,150
69	3/11	STL	Ē	22-40-07	1-2	17	Perron	0-8	4-4	34-26	Halak/Sanford	14,969
70	3/14	at EDM	Ĺ	22-41-07	0-3	-	Nugent-Hopkins		3-4	22-27	Dubnyk/Sanford	16,839
71	3/17	at VAN	Ē	22-42-07	3-4	22,7,21	D. Sedin	0-2	1-3	36-38	Schneider/Mason	18,890
72	3/18	at CGY	SOW	23-42-07	2-1	6,13x	Atkinson	0-2	4-4	18-31	Mason/Kiprusoff	19,289
73	3/20	CHI	L	23-43-07	1-5	61	Sharp	0-2	0-2	25-27	Crawford/Mason	15,311
74	3/23	CAR	W	24-43-07	5-1	22,18p,18,18,17	Umberger	1-3	5-5	26-40	Mason/Ward	15,085
75	3/25	EDM	L	24-44-07	3-6	17,61,16p	Eager	1-6	3-4	32-38	Dubnyk/Mason	12,295
76	3/26	at DET	L	24-45-07	2-7	17,61	Holmstrom	0-4	4-6	26-39	Conklin/Mason	20,066
77	3/28	DET	W	25-45-07	4-2	22,15,16,18	Brassard	0-3	2-4	31-31	York/Conklin	12,432
78	3/30	FLA	W	26-45-07	4-1	18,6p,6,18	Nikitin	1-5	3-3	29-31	York/Theodore	17,994
79	3/31	at STL	W	27-45-07	5-2	40,18,18p,15p,22	Umberger	2-8	5-5	33-36	York/Halak	19,150
80	4/3	at PHX	L	27-46-07	0-2	-	Gordon	0-7	1-1	54-22	Smith/York	13,263
81	4/5	at COL	W	28-46-07	5-2	13,61,61p,13,13	Nash	1-3	2-3	28-37	Mason/Varlamov	15,610
82	4/7	NYI	W	29-46-07	7-3	61,13,18,21p,13p,7,22	Wisniewski	2-3	2-2	37-38	Mason/Montoya	17,652

2010-11 FINAL STATISTICS

General Manager: S	cott Hows	son H	ead Coac	: h: Scott /	Arniel	Capta	in: Rick N	ash							
PLAYERS	POS		GP	TOI		G	Α	P	+/-	PIM	PP	SH	GW	S	S %
Rick Nash	LW		75	18:55		32	34	66	2	34	6	0	7	305	10.5
R.J. Umberger	LW		82	19:12		25	32	57	3	38	8	3	3	220	11.4
Antoine Vermette	C		82	18:48		19	28	47	0	60	3	1	3	183	10.4
Derick Brassard	C		74	17:01		17	30	47	-11	55	6	0	3	183	9.3
Jakub Voracek	RW		80	16:58		14	32	46	-3	26	2	0	2	183	7.7
Fedor Tyutin	D		80	22:41		7	20	27	-12	32	1	0	0	128	5.5
Kristian Huselius	LW		39	16:22		14	9	23	-17	10	6	0	1	94	14.9
Derek MacKenzie	C		63	10:50		9	14	23	14	22	0	1	1	76	11.8
Kris Russell	D		73	17:31		5	18	23	-9	37	1	0	0	88	5.7
Matt Calvert *	LW		42	11:05		11	9	20	3	12	3	0	1	50	22.0
Samuel Pahlsson	C		82	15:20		7	13	20	-13	30	0	1	1	108	6.5
Jan Hejda	D		77	21:07		5	15	20	-6	28	0	0	0	79	6.3
Grant Clitsome *	D		31	21:16		4	15	19	2	16	2	0	0	50	8.0
Anton Stralman	D		51	19:44		1	17	18	-11	22	1	0	1	80	1.3
Derek Dorsett	RW		76	13:12		4	13	17	-15	184	0	0	0	112	3.6
Chris Clark	RW		53	14:38		5	10	15	-3	38	2	0	0	83	6.0
Marc Methot	D		74	19:53		0	15	15	2	58	0	0	0	58	0.0
Jared Boll	RW		73	7:40		7	5	12	-2	182	0	0	2	66	10.6
Kyle Wilson *	C		32	10:38		4	7	11	-3	12	0	0	0	38	10.5
Rostislav Klesla +	D		45	19:18		3	7	10	10	26	0	0	0	45	6.7
Andrew Murray	C		29	11:22		4	4	8	2	4	0	0	1	48	8.3
Scottie Upshall	RW	PHX	61	13:26		16	11	27	5	42	2	0	2	144	11.1
•		CBJ	21	15:45		6	1	7	-12	10	0	0	0	47	12.8
		TOT	82	14:02	2	22	12	34	-7	52	2	0	2	191	11.5
Nikita Filatov	LW		23	12:19		0	7	7	3	8	0	0	0	31	0.0
Mike Commodore	D		20	18:33		2	4	6	-8	44	0	0	2	32	6.3
Ethan Moreau	LW		37	12:28		1	5	6	-9	24	0	0	1	56	1.8
Sami Lepisto	D	PHX	51	16:38		4	7	11	7	37	0	0	0	31	12.9
•		CBJ	19	20:01		0	5	5	3	18	0	0	0	25	0.0
		TOT	70	17:33		4	12	16	10	55	0	0	0	56	7.1
Tom Sestito *+	LW		9	9:31		2	2	4	-4	40	1	0	0	7	28.6
Tomas Kubalik *	RW		4	14:45		0	2	2	-3	0	0	0	0	5	0.0
Maksim Mayorov *	LW		5	8:42		1	0	1	0	0	0	0	0	3	33.3
Craig Rivet	D	BUF	23	13:02		1	2	3	-5	12	0	0	0	20	5.0
•		CBJ	14	17:21		1	0	1	-7	23	0	0	0	13	7.7
	TOT		37	14:40		2	2	4	-12	35	0	0	0	33	6.1
Nick Holden *	D		5	17:11		0	0	0	0	0	0	0	0	6	0.0
Mike Blunden	RW		1	10:31		0	0	0	-1	0	0	0	0	2	0.0
Nate Guenin +	D		3	14:47		0	0	0	-3	2	0	0	0	2	0.0
John Moore *	D		2	11:28		0	0	0	0	0	0	0	0	0	0.0
TOTALS			82		:	210	373	583		1,127	42	6	29	2,506	11.9
GOALTENDERS		GP	MIN	w	L	ОТ	so	GA	SA	sv	GAA	SV%	Α	PTS	PIM
Steve Mason		54	3,027	24	21	7	3	153	1,541	1,388	3.03	.901	1	1	2
Mathieu Garon		36	1,938	10	14	6	3	88	887	799	2.72	.901	1	1	2
David LeNeveu		1	20	0	0	0	0	2	12	10	6.00	.833	0	0	0
TOTALS		82	4,985	34	35	13	6	243	2,440	2,197	2.92	.900	2	2	4

+Traded Player * Rookie

2010-11 SEASON NOTES

- Completed 10th NHL season with a 34-35-13 record (81 pts.), finishing fifth in the Central Division, 13th in the Western Conference and 24th in the NHL.
- Opened the season playing two games against the San Jose Sharks at Ericsson Globe Arena in Stockholm, Sweden as a part of NHL Premiere.
- Columbus had the best start in franchise history, posting a 14-6-0 mark in the first 20 games (previous best was a 12-6-2 record in 2009-10).
- The 14-8-0 record in October and November marked the highest winning percentage (.636) for the first two months of the season in club history (previous best was 13-9-4, .591 winning percentage in 2009-10)
- Left wing Rick Nash collected 32-34-66 in 75 games to lead the club in goals for the seventh-straight season and points for the fourth-straight season. He ranked sixth in the NHL in shots, 12th-T in game-winning goals and 14th-T in goals. He was selected to play in his fifth-consecutive All-Star Game and recorded a goal and an assist for Team Staal in an 11-10 loss.
- Left wing R.J. Umberger, center Samuel Pahlsson and center Antoine Vermette were the only Blue Jackets to play in all 82 games. Umberger set career highs in points, while setting franchise records with assists in eight-straight games from Nov. 10-26 (8a) and points in 10-straight games from Nov. 10-Dec. 1 (3g, 10a).
- Left wing Matt Calvert became the second Blue Jackets rookie to register a hat trick with three goals on Feb. 25 vs. Phoenix.

CM	DATE	OPPONENT	RESULT	RECORD	CCORE	CBJ GOAL SCORERS	GWG	PP	DV	SF-SA	W/L GOALIE	ATTN
GM 1	10/8	SJS	L	00-01-00	2-3	20p,18	Couture	1-7	PK 4-6	32-28	Niemi/Mason	11,324
2	10/8	at SJS	OTW	01-01-00	3-2	61,20p,19	Moreau	1-4	6-8	25-35	Mason/Nittymaki	9,537
3	10/15	CHI	L	01-02-00	2-5	18s,20	Sharp	0-4	2-2	32-40	Turco/Mason	18,305+
4	10/16	at MIN	W	02-02-00	3-2	15,24,18s	Umberger	0-4	4-5	25-23	Garon/Backstrom	17,336
5	10/20	ANA	W	03-02-00	3-1	24,61,61	Nash	0-3	5-5	22-32	Mason/Hiller	9,802
6 7	10/22 10/23	CGY at CHI	L W	03-03-00 04-03-00	2-6 3-2	15,35 16,18p,50	Bourque Vermette	0-4 1-4	6-6 2-3	22-23 40-32	Karlsson/Mason Mason/Crawford	10,784 21,265
8	10/25	PHI	W	05-03-00	2-1	25,16p	Brassard	1-4	2-3	25-29	Garon/Boucher	11,727
9	10/28	EDM	SOW	06-03-00	3-2	26,25,61x	Nash	0-7	4-5	41-27	Mason/Dubnyk	9,128
10	10/30	at COL	L	06-04-00	1-5	16p	Stewart	1-3	5-6	34-31	Budaj/Mason	13,017
11	11/2	MTL	W	07-04-00	3-0	61,16p,25	Nash	1-3	3-3	24-29	Garon/Price	10,466
12 13	11/4 11/6	at ATL MIN	W L	08-04-00 08-05-00	3-0 2-3	16,93,18 61,25	Brassard Clutterbuck	0-1 0-4	2-2 2-4	42-25 37-24	Garon/Pavelec Theodore/Garon	8,461 13,457
14	11/10	STL	W	09-05-00	8-1	93,40,61,93,71,18,71,50	Boll	0-4	3-3	35-30	Mason/Halak	10,265
15	11/12	COL	Ë	09-06-00	1-5	50	Mauldin	0-3	2-2	29-29	Budaj/Mason	13,594
16	11/17	at LAK	W	10-06-00	5-3	17,97,40,61,61	Nash	0-4	2-3	26-36	Mason/Quick	18,118
17	11/19	at ANA	W	11-06-00	4-3	61,71p,93,22	Commodore	1-3	3-4	29-50	Mason/Hiller	13,667
18 19	11/20 11/22	at SJS NSH	W W	12-06-00 13-06-00	3-0 2-0	61p,61,61 22,61	Nash Commodore	1-4 0-5	5-5 4-4	27-35 30-27	Garon/Nittymaki Mason/Rinne	17,562 10,095
20	11/24	at NYI	OTW	14-06-00	4-3	50p,71,18,93	Voracek	1-4	2-2	38-24	Garon/DiPietro	8,652
21	11/26	DET	L	14-07-00	1-2	50	Filppula	0-5	2-3	35-32	Howard/Mason	18,391+
22	11/28	at DET	L	14-08-00	2-4	16,18p	Filppula	1-7	5-5	29-42	Howard/Mason	18,860
23	12/1	NSH	SOL	14-08-01	3-4	50,10,50	Sullivan	0-4	5-5	31-29	Rinne/Mason	9,892
24	12/3	at BUF	L	14-09-01	0-5	- 26 71m	Hecht	0-6	3-6	19-37	Miller/Garon	18,529
25 26	12/4 12/6	PIT DAL	L SOW	14-10-01 15-10-01	2-7 3-2	26,71p 10,61p,25x	Martin Wilson	1-5 1-3	1-4 4-4	23-35 29-18	Fleury/Mason Garon/Lehtonen	19,143+ 10,932
27	12/9	at STL	L	15-10-01	1-4	35	McClement	0-8	0-3	28-24	Halak/Garon	19,150
28	12/11	NYR	W	16-11-01	3-1	50p,61,61	Nash	1-2	4-5	23-33	Mason/Lundqvist	15,780
29	12/13	at CGY	OTL	16-11-02	2-3	50s,61p	Iginla	1-1	3-3	24-25	Kiprusoff/Garon	19,289
30	12/15	at VAN	OTL	16-11-03	2-3	16,23p	Kesler	1-3	4-5	30-30	Luongo/Garon	18,860
31 32	12/16 12/18	at EDM DAL	L L	16-12-03 16-13-03	3-6 1-2	20,20p,20 51	Eberle Richards	1-3 0-5	3-4 5-6	40-36 36-23	Khabibulin/Mason Lehtonen/Garon	16,839 13,973
33	12/18	CGY	W	17-13-03	3-1	93,40,97	Boll	0-3	3-4	37-30	Garon/Karlsson	12,443
34	12/23	VAN	Ĺ	17-14-03	3-7	18,18,23	D. Sedin	0-1	4-5	27-30	Schneider/Garon	12,159
35	12/26	at CHI	L	17-15-03	1-4	16p	Sharp	1-4	3-5	27-25	Turco/Garon	21,492
36	12/27	MIN	SOW	18-15-03	4-3	16,51,17,25x	Wilson	0-0	7-7	22-40	Mason/Theodore	14,454
37 38	12/30 12/31	at TOR OTT	W OTW	19-15-03 20-15-03	3-2 4-3	20,20,18p 18,26,61,93	Umberger Voracek	1-2 0-4	0-1 3-3	32-22 23-38	Mason/Gustavsson Mason/Elliott	19,148 17,652
39	1/2	at NSH	L	20-13-03	1-4	18	Spaling	0-4	2-3	20-26	Rinne/Mason	14,593
40	1/4	at PHX	Ē	20-17-03	2-4	18,93p	Doan	1-2	4-4	28-33	Bryzgalov/Garon	8,222
41	1/7	at ANA	L	20-18-03	0-6	-	Selanne	0-3	1-4	27-29	Hiller/Mason	12,815
42	1/8	at LAK	L	20-19-03	4-6	11,61,51,61	Smyth	0-3	2-4	34-36	Quick/Garon	18,118
43 44	1/11 1/14	PHX DET	L SOW	20-20-03 21-20-03	3-4 3-2	40,97,20p 93,14p,50x	Morris Vermette	1-5 1-5	4-4 3-3	40-28 32-28	Bryzgalov/Garon Mason/MacDonald	11,109 18,684+
45	1/14	at DET	OTL	21-20-03	5-6	16,14,11,18p,61	Franzen	1-2	3-3 1-1	30-34	MacDonald/Mason	20,066
46	1/18	at TBL	SOL	21-20-05	2-3	18,16	Malone	0-4	3-4	30-22	Garon/Roloson	13,291
47	1/19	at FLA	OTW	22-20-05	3-2	51,50,18p	Umberger	1-3	4-4	38-31	Mason/Vokoun	11,629
48	1/22	at STL	W	23-20-05	5-2	50,40,17,61p,51	Murray	1-5	2-3	30-21	Mason/Halak	19,150
49 50	1/25 2/1	ANA CHI	L L	23-21-05 23-22-05	2-3 4-7	61p,16p 15,16,26,11	Blake Toews	2-5 0-5	1-3 3-4	37-22 33-27	Hiller/Mason Turco/Mason	11,700 12,568
51	2/4	at DET	w	24-22-05	3-0	50,40,17	Vermette	0-3	6-6	24-34	Mason/Howard	20,066
52	2/5	EDM	W	25-22-05	4-3	18,20,18,20	Huselius	0-3	5-5	34-26	Mason/Khabibulin	18,370+
53	2/8	at PIT	W	26-22-05	4-1	61,26,93,50	Pahlsson	0-2	1-2	25-33	Mason/Fleury	18,147
54	2/9	SJS	L	26-23-05	2-3	20p,14p	Marleau	2-4	3-3	44-32	Niemi/Mason	11,906
55 56	2/11 2/13	COL at DAL	W W	27-23-05 28-23-05	3-1 2-1	61,16,24 11,61	Brassard Nash	0-2 0-2	1-1 5-6	32-32 39-30	Garon/Budaj Mason/Lehtonen	16,408 16,377
57	2/15	LAK	SOL	28-23-06	3-4	93,61,10	Stoll	0-2	3-3	24-29	Quick/Garon	12,442
58	2/18	at CHI	W	29-23-06	4-3	11,50p,24,6p	Stralman	2-4	3-3	36-40	Mason/Crawford	21,708
59	2/22	NSH	W	30-23-06	4-0	61,11p,50,61p	Nash	2-5	2-2	30-20	Mason/Rinne	12,475
60	2/25	PHX	W	31-23-06	5-3	18p,93p,11p,11,11	Calvert	3-9	5-5	34-28	Mason/Bryzgalov	16,771
61 62	2/27 3/1	at NSH at VAN	L SOL	31-24-06 31-24-07	2-3 1-2	11p,10p 8	Legwand Torres	2-5 0-4	1-2 3-3	27-28 31-26	Rinne/Garon Luongo/Mason	16,340 18,860
63	3/1	at EDM	L	31-24-07	2-4	35,8	Eberle	0-4	4-5	28-38	Dubnyk/Mason	16,839
64	3/4	at CGY	Ĺ	31-26-07	3-4	52,50,35	Glencross	0-3	5-7	40-28	Kiprusoff/Mason	19,289
65	3/7	at STL	SOL	31-26-08	4-5	93,11,51p,24	Steen	1-3	0-2	28-36	Bishop/Mason	19,150
66	3/9	STL	OTL	31-26-09	3-4	93,18p,24	Stewart	1-4	2-2	22-26	Halak/Garon	11,508
67	3/11	LAK	L	31-27-09	2-4	9,16	Kopitar	0-3	4-5	34-22	Bernier/Mason	15,605
68 69	3/12 3/15	at CAR BOS	W SOL	32-27-09 32-27-10	3-2 2-3	26s,24,24 14,9	MacKenzie Seguin	0-5 0-6	9-9 1-1	28-31 36-29	Mason/Ward Rask/Mason	18,680 12,282
70	3/17	DET	L	32-28-10	0-2	-	Miller	0-6	3-4	37-27	MacDonald/Mason	14,444
71	3/19	at MIN	OTW	33-28-10	5-4	61,10,35,61,50	Vermette	0-0	1-1	33-36	Garon/Backstrom	18,305
72	3/20	NJD	L	33-29-10	0-3	-	Clarkson	0-1	4-4	13-31	Brodeur/Mason	13,043
73	3/22	at COL	SOL	33-29-11	4-5	61,24s,18s,18	Hejduk	0-2	3-4	33-32	Elliott/Mason	12,301
74 75	3/24 3/27	at PHX VAN	L L	33-30-11 33-31-11	0-3 1-4	- 18	Rozsival H. Sedin	0-2 0-5	3-4 2-4	28-23 40-24	Bryzgalov/Garon Schneider/Garon	11,172 14,469
75 76	3/27 3/29	FLA	SOW	34-31-11	3-2	9,50,43x	Mayorov	0-3 0-3	2-4 2-3	32-31	Mason/Clemmensen	14,469
77	3/31	at WSH	OTL	34-31-12	3-4	50,51,9	Chimera	0-2	1-1	23-33	Neuvirth/Mason	18,398
78	4/1	CHI	SOL	34-31-13	3-4	43,16p,26	Stalberg	1-7	3-4	34-29	Crawford/Garon	16,217
79	4/3	STL	L	34-32-13	1-6	18p	Porter	1-2	1-2	24-33	Halak/Garon	13,538
80 81	4/5 4/8	at DAL at NSH	L L	34-33-13 34-34-13	0-3 1-4	- 16	Ott Halischuk	0-2 0-1	4-5 3-3	23-30 45-25	Lehtonen/Garon Rinne/Mason	16,012 17,113
82	4/8 4/9	BUF	L	34-34-13 34-35-13	1-4 4-5	15,40,20,20p	Gaustad	0-1 1-4	3-3 2-4	45-25 36-30	Enroth/Mason	17,113 18,717+
-	1/2	501	-	5.5515	. ,	.5, .5,25,20p				50 50	o, mason	, . , .

General Manager: S	Scott How	son H	ead Coad	h. Kan H	itchco	ock / Clau	de Noel I	Cantain:	Rick Nash						
PLAYERS	POS	3011 11	GP	TOI	iterice	G G	A A	P	+/-	PIM	PP	SH	GW	S	S %
Rick Nash	LW		76	20:56		33	34	67	-2	58	10	2	6	254	13.0
Antoine Vermette	C		82	20:08		27	38	65	2	32	6	2	1	156	17.3
Kristian Huselius	LW		74	18:23		23	40	63	-4	36	8	1	5	162	14.2
R.J. Umberger	LW		82	19:10		23	32	55	-16	40	8	1	4	221	10.4
Jakub Voracek	RW		81	15:37		16	34	50	-7	26	4	0	1	154	10.4
Derick Brassard	C		79	14:56		9	27	36	-17	48	4	0	0	125	7.2
Anton Stralman	D		73	20:29		6	28	34	-17	37	4	0	0	121	5.0
Fedor Tyutin	D		80	23:31		6	26	32	-7	49	3	0	2	149	4.0
Raffi Torres +	LW		60	13:34		19	12	31	-8	32	7	0	3	99	19.2
Kris Russell	D		70	18:35		7	15	22	3	32	0	0	1	108	6.5
Jason Chimera +	LW		39	14:46	,	8	9	17	-7	47	1	0	1	92	8.7
Samuel Pahlsson	C		79	16:16		3	13	16	-9	32	0	0	0	93	3.2
Derek Dorsett	RW		51	10:53		4	10	14	6	105	0	0	0	57	7.0
Jan Hejda	D		62	20:38	}	3	10	13	-14	36	1	0	0	63	4.8
Mike Commodore	D		57	19:00		2	9	11	-9	62	0	0	1	54	3.7
Mathieu Roy +	D		31	18:19)	0	10	10	-2	17	0	0	0	32	0.0
Rostislav Klesla	D		26	20:06	,	2	6	8	-7	26	0	0	1	24	8.3
Marc Methot	D		60	19:31		2	6	8	-8	51	0	0	0	42	4.8
Andrew Murray	C		46	10:21		5	2	7	-6	6	0	0	0	73	6.8
Jared Boll	RW		68	7:12		4	3	7	-8	149	0	0	0	56	7.1
Fredrik Modin +	LW		24	14:40)	2	4	6	-6	12	0	0	2	35	5.7
Chris Clark	RW	WSH	38	11:39)	4	11	15	-4	27	0	0	1	59	6.8
		CBJ	36	12:06		3	2	5	-8	21	0	0	0	46	6.5
		TOT	74	11:52		7	13	20	-12	48	0	0	1	105	6.7
Mike Blunden *	RW		40	8:06		2	2	4	3	59	0	0	0	40	5.0
Derek MacKenzie	C		18	8:41		1	3	4	3	0	0	0	0	14	7.1
Grant Clitsome *	D		11	14:44	ļ	1	2	3	0	6	0	0	0	7	14.3
Milan Jurcina +	D	WSH	27	17:26	i	0	4	4	0	14	0	0	0	32	0.0
		CBJ	17	18:01		1	2	3	2	10	0	0	1	17	5.9
		TOT	44	17:40)	1	6	7	2	24	0	0	1	49	2.0
Nikita Filatov *	LW		13	8:06		2	0	2	0	8	0	0	1	11	18.2
Tomas Kana *	C		6	8:40		0	2	2	2	2	0	0	0	4	0.0
Chad Kolarik *	C		2	6:29		0	0	0	-1	0	0	0	0	2	0.0
Alexandre Picard +	LW		9	7:13		0	0	0	-3	10	0	0	0	12	0.0
Tom Sestito *	LW		3	5:33		0	0	0	0	7	0	0	0	0	0.0
Trevor Frischmon	C		3	6:06		0	0	0	0	4	0	0	0	1	0.0
Nathan Paetsch	D	BUF	11	9:39		1	1	2	2	6	0	0	0	9	11.1
		CBJ	10	11:14	ļ	0	0	0	-5	6	0	0	0	8	0.0
		TOT	21	10:24		1	1	2	-3	12	0	0	0	17	5.9
Maksim Mayorov *	LW		4	7:40		0	0	0	-1	0	0	0	0	4	0.0
Greg Moore *	C		4	5:54		0	0	0	0	0	0	0	0	2	0.0
TOTALS			82			214	381	595		1,066	56	6	30	2,338	9.2
GOALTENDERS		GP	MIN	w	L	ОТ	so	GA	SA	sv	GAA	SV%	Α	PTS	PIM
Steve Mason		58	3,201	20	26	9	5	163	1,653	1,490	3.05	.901	2	2	2
Mathieu Garon		35	1,771	12	9	6	2	83	858	775	2.81	.903	0	0	2
TOTALS		82	4,972	32	35	15	7	246	2,511	2,265	2.97	.902	2	2	4

2009-10 SEASON NOTES

- Completed ninth NHL season with a 32-35-15 record (79 pts.), finishing fifth in the Central Division, 14th in the Western Conference and 27th in the NHL.
- Began the season with a 12-6-2 mark but went 2-11-5 from Dec. 1 through Jan. 5 before rebounding to go 17-15-6 over the final 38 games of the campaign.
- Scored 214 goals in 82 games, averaging 2.61 goals per game, which was the third-highest total in franchise history. The club scored a club-record 56 power play goals (on 308 attempts), converting 18.2 percent of its chances with the man advantage.
- The Blue Jackets had a club-record five players record 50 or more points Rick Nash (67), Antoine Vermette (65), Kristian Huselius (63), R.J. Umberger (55) and Jakub Voracek (50).
- Left wing Rick Nash tallied 33-34-67 in 76 games to lead the club in goals for the sixth-straight season and points for the third straight year. He also helped Canada capture the gold medal at the 2010 Olympic Games held in Vancouver, British Columbia.
- Center Antoine Vermette and left wing R.J. Umberger were the only Jackets to play in all 82 games and each set career highs for points in a season. Vermette tallied 27-38-65 to surpass the 24-29-53 he collected in 81 games with Ottawa in 2007-08. Umberger notched 23-32-55, which topped his previous career best of 13-37-50 in 74 games with Philadelphia in 2007-08.
- At 20 years, 8 months at season's end, right wing Jakub Voracek became the second-youngest player in Blue Jackets history to record 50 points in a season as he tallied 16-34-50 in 80 games. The only CBJ player who hit the 50-point mark at a younger age was Rick Nash with 41-16-57 in 80 games in 2003-04 (19 years, 10 months).

GM	DATE	OPPONENT	RESULT	RECORD	SCORE	CRICONI SCORERS	GWG	PP	DIZ	SF-SA	W/L GOALIE	ATTN.
GWI 1	10/3	MIN	W	01-00-00	2-1	CBJ GOAL SCORERS 18s, 97	Klesla	0-3	PK 3-4	39-33	Mason/Backstrom	18,159+
2	10/5	at VAN	W	02-00-00	5-3	50,20,97,28,14p	Filatov	1-3	3-3	24-43	Mason/Luongo	18,810
3	10/8	at SJS	L	02-01-00	3-6	61, 25, 14xp	Heatley	1-3	4-4	27-28	Nabokov/Mason	17,562
4	10/10	at PHX	W	03-01-00	2-0	61,18	Nash	0-2	7-7	19-36	Garon/Bryzgalov	17,532
5	10/13	CGY	W	04-01-00	2-1	6p,20	Huselius	1-4	1-1	33-23	Mason/Kiprusoff	13,280
6 7	10/17	LAK at CGY	W	05-01-00 05-02-00	4-1 3-6	25,14p,61s,93p	Torres Phaneuf	2-6 2-7	5-5 5-5	24-28	Mason/Quick	15,251
8	10/20 10/22	at EDM	L L	05-02-00	3-6 4-6	61s, 16p, 93p 20,14p,20,25	Visnovsky	2-7 1-4	5-5 4-7	30-22 32-32	Kiprusoff/Mason Khabibulin/Garon	19,289 16,839
9	10/24	at ANA	w	06-03-00	6-4	50,61,93,93,51,61	Tyutin	0-2	2-2	37-36	Mason/Giguere	14,468
10	10/25	at LAK	L	06-04-00	2-6	50,20p	Stoll	1-4	2-4	27-25	Quick/Mason	15,820
11	10/28	PHX	L	06-05-00	1-4	16p	Vandermeer	1-6	3-6	32-23	LaBarbera/Mason	13,184
12	10/30	PIT	SOL	06-05-01	3-4	61p,61,15	Crosby	1-7	5-5	32-32	Johnson/Mason	19,136+
13	11/1	at WSH	OTW	07-05-01	5-4	61,18p,14,14,18p	Umberger	2-6	4-5	32-36	Mason/Theodore	18,277
14 15	11/4 11/5	SJS at ATL	SOL W	07-05-02 08-05-02	2-3 4-3	25, 61p 93,16,14,14	Boyle Torres	1-1 0-2	1-2 6-8	28-38 21-35	Nabokov/Mason Garon/Pavelec	13,401 10,878
16	11/7	CAR	W	09-05-02	3-2	28,40,61	Nash	0-2	5-5	26-26	Mason/Leighton	14,850
17	11/11	DET	Ĺ	09-06-02	1-9	61	Datsyuk	0-2	2-4	26-39	Howard/Mason	15,304
18	11/13	ANA	SOW	10-06-02	3-2	61,20,20x	Huselius	1-4	5-5	29-34	Garon/Giguere	15,577
19	11/16	EDM	SOW	11-06-02	3-2	6p,50p,93x	Voracek	2-4	3-5	32-25	Garon/Khabibuli	13,030
20	11/19	at DAL	W	12-06-02	4-1	61p,20s,20p,14p	Huselius	3-7	4-4	28-26	Mason/Turco	16,155
21 22	11/21 11/23	at NSH at NYR	SOL L	12-06-03 12-07-03	3-4 4-7	18,18,6p 24,40,20,93	Legwand	1-3 0-1	6-8 3-4	29-48 30-33	Rinne/Pekka Lundgvist/Garon	13,790 18,200
23	11/23	at MTL	Ĺ	12-07-03	4-7 3-5	50,6p,50p	Avery Bergeron	3-6	3-4 4-8	36-29	Price/Garon	21,273
24	11/26	at OTT	Ĺ	12-09-03	1-2	20p	Foligno	1-6	3-4	33-36	Elliot/Mason	19,244
25	11/28	CGY	SOL	12-09-04	4-3	61p,3,40	Lundmark	1-2	2-3	32-32	McElhinny/Mason	17,772
26	11/30	STL	W	13-09-04	5-2	10,18,18,50,18	Umberger	0-5	3-4	27-29	Mason/Mason	12,391
27	12/1	at CHI	SOL	13-09-05	3-5	50,26,10	Seabrook	0-3	2-4	23-26	Huet/Mason	20,363
28	12/3	TOR	Ļ	13-10-05	3-6	20p,25,8p	Kessel	2-5	3-3	36-25	MacDonald/Mason	13,825
29	12/5	COL	L	13-11-05	2-3	25,93	Stewart	0-3	5-5	31-19	Budaj/Mason	14,909
30 31	12/9 12/10	FLA at NSH	W SOL	14-11-05 14-11-06	3-0 3-4	25,16,26 10,14p,61	Chimera Sullivan	0-2 1-2	3-3 3-3	32-32 31-39	Mason/Vokoun Rinne/Garon	12,800 14,601
32	12/10	ANA	L	14-11-06	1-3	18	Ryan	0-4	1-2	36-25	Hiller/Mason	14,461
33	12/14	NSH	Ĺ	14-13-06	3-5	50p,93p,18	Sullivan	2-8	4-4	31-32	Ellis/Mason	12,856
34	12/15	at MIN	L	14-14-06	1-2	61	Zidlicky	0-1	1-1	22-23	Backstrom/Mason	18,086
35	12/17	PHX	SOL	14-14-07	1-2	61p	Lang	1-6	2-2	39-27	LaBarbera/Garon	13,363
36	12/19	at COL	L	14-15-07	2-5	18p,25p	Wolski	2-3	3-5	30-31	Anderson/Mason	11,782
37	12/21	at PHX	L	14-16-07	2-5	16,50	Doan Neal	0-2 0-4	6-7 4-4	27-23	Bryzgalov/Garon Auld/Mason	9,348
38 39	12/23 12/26	at DAL at DET	L L	14-17-07 14-18-07	1-3 1-2	61 50	Bertuzzi	0-4	4-4 4-5	34-28 29-27	Howard/Garon	16,532 20,066
40	12/28	DET	oTW	15-18-07	1-0	33	Modin	0-3	4-4	40-34	Mason/Howard	18,421+
41	12/29	at NYI	SOL	15-18-08	1-2	18	Schremp	0-3	4-4	42-25	Roloson/Mason	12,192
42	12/31	NSH	OTL	15-18-09	1-2	14	Legwand	0-1	2-2	32-29	Ellis/Garon	18,221+
43	1/2	COL	L	15-19-09	2-3	20p,16	Galiardi	1-3	4-5	28-37	Anderson/Mason	17,371
44	1/5	at VAN	L	15-20-09	3-7	18,20,10	H. Sedin	0-5	2-3	32-24	Luongo/Mason	18,810
45 46	1/7 1/8	at EDM at CGY	W W	16-20-09 17-20-09	4-2 3-2	18,50,20p,8 14,18,50	Huselius Vermette	1-3 0-2	4-4 3-3	29-26 22-22	Garon/Dubnyk Garon/McElhinney	16,839 19,289
47	1/10	DAL	W	18-20-09	2-0	14,50	Torres	1-5	5-5	41-26	Garon/Turco	14,501
48	1/12	at STL	Ĺ	18-21-09	1-4	51p	Steen	1-5	2-3	27-23	Mason/Garon	17.900
49	1/14	at CHI	L	18-22-09	0-3	- '	Campbell	0-2	2-2	24-36	Huet/Garon	21,884
50	1/16	CHI	L	18-23-09	5-6	20,61,10,61,14	Toews	0-4	1-3	26-31	Huet/Garon	18,738+
51	1/18	STL	W	19-23-09	4-2	14,14,61p,11	Nash	1-4	3-4	30-32	Garon/Mason	14,505
52 53	1/19 1/21	at PHI at BOS	L W	19-24-09 20-24-09	3-5 3-2	18p,18,61p 11,50,18p	Pronger Umberger	2-3 1-4	4-5 2-2	28-37 25-34	Emery/Garon Mason/Rask	19,126 17,565
54	1/23	at MIN	Ľ	20-25-09	2-4	61,50	Belanger	0-2	5-5	24-28	Backstrom/Mason	18,173
55	1/26	NSH	W	21-25-09	3-2	16,20p,33	Modin	1-4	4-4	17-31	Mason/Rinne	13,775
56	1/28	LAK	L	21-26-09	1-4	50	Kopitar	0-3	2-3	30-18	Mason/Quick	13,709
57	1/30	at STL	W	22-26-09	3-2	15,51p,10	Russell	1-5	2-4	19-27	Garon/Mason	19,150
58	2/2	at COL	L	22-27-09	1-5	50s	Yip	0-4	1-1	21-26	Garon/Anderson	11,213
59 60	2/4 2/6	DAL BUF	W W	23-27-09 24-27-09	2-1 4-0	6,18 23,61p,6,14p	Umberger Jurcina	0-0 2-6	3-3 5-5	26-23 25-28	Mason/Turco Mason/Lalime	14,028 18,576+
61	2/10	SJS	W	25-27-09	3-0	61,93,50	Nash	0-4	3-3	21-40	Mason/Greiss	15,234
62	2/12	VAN	Ë	25-28-09	3-4	61,40,14	Samuelsson	0-2	4-5	35-35	Raycroft/Mason	16,564
63	2/14	CHI	SOL	25-28-10	4-5	20,14,61p,51	Brouwer	1-6	4-5	26-37	Niemi/Garon	17,673
64	3/2	VAN	OTL	25-28-11	3-4	17,50,15	Ehrhoff	0-6	3-4	30-31	Raycroft/Mason	14,513
65	3/6	at SJS	L	25-29-11	1-2	17	Pavelski	0-4	7-8	22-44	Nabokov/Mason	17,562
66	3/8	at LAK	L	25-30-11	0-6	- 15 02 n 51 50 n 16 n	Simmonds	0-4	3-6	35-11	Mason/Quick	17,524
67 68	3/9 3/11	at ANA ATL	W W	26-30-11 27-30-11	5-2 2-1	15,93p,51,50p,16p 18p,20	Tyutin Huselius	3-6 1-4	7-7 2-2	29-38 21-29	Garon/Hiller Garon/Hedberg	13,700 13,459
69	3/11	STL	Ľ	27-31-11	1-5	93	Backes	0-6	2-4	25-36	Mason/Mason	16,453
70	3/15	EDM	W	28-31-11	5-3	93,11,3,20,50	Huselius	0-2	4-4	29-32	Mason/Dubnyk	13,603
71	3/19	MIN	W	29-31-11	4-2	20,10,61,61	Nash	0-3	5-5	32-20	Garon/Harding	16,419
72	3/20	at NSH	OTL	29-31-12	0-1	-	Franson	0-3	3-3	33-31	Rinne/Mason	16,363
73 74	3/23	at NJD	L	29-32-12	3-6	50,93,20	Zajec	0-3	3-6	22-30	Brodeur/Mason	14,202
74 75	3/25 3/27	CHI NYI	W OTL	30-32-12 30-32-13	8-3 3-4	22,20,20,93ps,50,17,50p,12 18p,61,44	voracek Bailey	1-2 1-4	4-5 0-0	32-41 37-28	Mason/Huet Roloson/Garon	14,573 16,972
75 76	3/27	at CHI	W	31-32-13	4-2	17,93,22,93	Commodore	0-4	4-4	20-35	Mason/Niemi	22,043
77	3/30	TBL	W	32-32-13	3-2	61,51,61p	Nash	1-6	3-4	25-18	Mason/Niittymaki	15,760
78	4/1	at DET	L	32-33-13	2-3	17,18p	Bertuzzi	1-2	2-3	22-32	Howard/Mason	19,259
79	4/3	WSH	L	32-34-13	2-3	50s,50	Green	0-3	5-6	36-27	Theodore/Mason	16,957
80	4/5	at STL	OTL	32-34-14	1-2	16p	Johnson	1-6	5-6	28-34	Mason/Garon	17,601
81 82	4/7 4/9	at DET DET	L SOL	32-35-14 32-35-15	3-4 0-1	18,26,12	Cleary Bertuzzi	0-1 0-4	3-5 4-4	24-35 22-45	Howard/Mason Howard/Mason	20,066 18,512+
U_	11 2	DLI	JUL	JE JJ 1J	J 1		JC1 (ULL1	J -T		-L -J	. 10 ** 41 4/ 1*143011	10,512

General Manager: 9	Scott Ho	owson F				aptain: Ric	k Nash							
Player	POS		GP	TOI	G	Α	Р	+/-	PIM	PP	SH	GW	S	S %
Rick Nash	LW		78	21:09	40	39	79	11	52	6	5	5	263	15.2
Kristian Huselius	LW		74	19:31	21	35	56	1	44	5	0	2	212	9.9
Jason Williams	C	ATL	41	16:04	7	11	18	-9	8	4	0	2	79	8.9
		CBJ	39	15:37	12	17	29	5	16	3	0	2	74	16.2
		TOT	80	15:51	19	28	47	-4	24	7	0	4	153	12.4
R.J. Umberger	C		82	18:46	26	20	46	-10	53	9	0	2	234	11.1
Antoine Vermette	C	OTT	62	18:03	9	19	28	-12	42	2	0	0	141	6.4
		CBJ	17	19:29	7	6	13	5	8	1	1	1	33	21.2
		TOT	79	18:21	16	25	41	-7	50	3	1	1	174	9.2
Jakub Voracek *	RW		80	12:39	9	29	38	11	44	0	0	1	101	8.9
Manny Malhotra	C		77	18:00	11	24	35	9	28	0	0	3	116	9.5
Fedor Tyutin	D		82	23:30	9	25	34	1	81	5	1	0	167	5.4
Derick Brassard *	C		31	14:25	10	15	25	12	17	3	0	1	59	16.9
Fredrik Modin	LW		50	16:52	9	16	25	2	28	2	0	0	113	8.0
Mike Commodore	D		81	22:53	5	19	24	11	100	0	0	0	103	4.9
Jason Chimera	LW		49	16:14	8	14	22	8	41	1	0	1	115	7.0
Michael Peca	C		71	14:06	4	18	22	-6	58	0	0	2	74	5.4
Jan Hejda	D		82	22:22	3	18	21	23	38	0	0	1	66	4.5
Kris Russell	D		66	16:07	2	19	21	-10	28	1	0	1	86	2.3
Raffi Torres	LW		51	12:05	12	8	20	-4	23	2	0	6	74	16.2
Marc Methot	D		66	17:57	4	13	17	7	55	0	0	0	58	6.9
Jared Boll	RW		75	8:53	4	10	14	-6	180	1	0	0	73	5.5
Andrew Murray	C		67	11:16	8	3	11	-6	10	1	0	3	89	9.0
Rostislav Klesla	D		34	20:58	1	8	9	2	38	0	0	0	30	3.3
Jiri Novotny	C		42	13:20	4	3	7	4	14	0	1	0	56	7.1
Christian Backman	D		56	15:39	2	5	7	5	32	1	0	1	54	3.7
Derek Dorsett *	RW		52	8:53	4	1	5	-1	150	0	0	1	59	6.8
Nikita Filatov *	LW		8	8:07	4	0	4	3	0	0	0	1	10	40.0
Chris Gratton	C	ТВ	18	10:47	0	2	2	-3	10	0	0	0	16	0.0
cinis ciuttori	•	CBJ	6	9:45	0	1	1	2	2	0	0	0	4	0.0
		TOT	24	10:32	0	3	3	- -1	12	0	0	0	20	0.0
Craig MacDonald	C		8	10:39	1	1	2	1	0	0	0	1	6	16.7
Ole-Kristian Tollefsen			19	10:20	0	1	1	-4	37	0	0	0	12	0.0
Alexandre Picard	. LW		15	6:53	0	1	1	-1	26	0	0	0	10	0.0
Aaron Rome *	D		8	15:28	0	1	1	1	0	0	0	0	7	0.0
Clay Wilson *+	D		5	9:26	0	1	1	-2	0	0	0	0	9	0.0
Derek MacKenzie	C		1	7:15	0	0	0	-1	2	0	0	0	1	0.0
Maksim Mayorov *	RW		3	5:44	0	0	0	0	0	0	0	0	1	0.0
Michael York	LW		1	13:15	0	0	0	0	0	0	0	0	1	0.0
TOTALS	LVV		82	13.13	220	3 71	591	U	1,205	41	8	35	2,370	9.3
TOTALS			02		220	3/1	291		1,205	41	0	33	2,370	9.3
GOALTENDERS		GP	MIN	w	L 01		GA	SA	sv	GAA	SV%	Α	PTS	PIM
Steve Mason *		61	3,664	33	20 7	10	140	1,658	1,518	2.29	.915	0	0	2
Pascal Leclaire +		12	674	4	6 1	0	43	324	281	3.83	.867	1	1	0
Fredrik Norrena		8	323	1	3 2	0	17	133	116	3.16	.872	0	0	0
Dan LaCosta *		3	156	2	0 0	1	4	80	76	1.54	.950	0	0	0
Wade Dubielewicz		3	169	1	2 0	0	10	77	67	3.56	.870	0	0	0
TOTALS		82	4,986	41	31 10	11	214	2,272	2,058	2.58	.906	1	1	2

2008-09 SEASON NOTES

- Completed their eighth NHL season with a 41-31-10 record (92 pts.), finishing fourth in the Central Division, seventh in the Western Conference and 16th in the NHL, setting franchise records for wins and points in a season.
- After beginning the season 3-6-0 through Oct. 27, went 38-25-10 and posted winning months in five consecutive months Nov.: 6-4-3; Dec.: 7-6-1; Jan.: 7-5-1; Feb.: 7-4-1 and Mar.: 9-4-2.
- Compiled franchise-best records at home (25-13-3, 53 pts.) and on the road (16-18-7, 39 pts.).
- Went 13-3-2 vs. Eastern Conference teams, which was the best record among all Western Conference clubs.
- Left wing Rick Nash tallied 40-39-79 in 78 games, leading the club in goals for the fifth-straight season and points for the second year in a row and setting a club record with 24 multi-point games. He collected two hat tricks Jan. 27 vs. Detroit and Mar. 7 at Detroit in which he became the first player to score three unassisted goals since 1948 (Montreal's Maurice Richard). He notched 1-2-3 at the All-Star Game on Jan. 25 and won the NHL Foundation Player Award for his efforts in the community.
- Goaltender Steve Mason went 33-20-7 with a 2.29 GAA, .916 SV% and 10 SO in 61 games to earn the Calder Memorial Trophy as the NHL's top rookie, Second Team NHL All-Star and All-Rookie Team honors. His 10 shutouts led the NHL, set a franchise record and were the most by a rookie since 1969-70 (Chicago's Tony Esposito, NHL record 15).
- Right wing Jakub Voracek tallied 9-29-38 (one point shy of club rookie points record), +11 in 80 games and ranked second among NHL rookies in assists, eighth-T in plus/ minus and 10th in points, while center Derick Brassard was leading all NHL rookies in scoring with 10-15-25 and was +12 in 31 games when he suffered a season-ending injury at Dallas on Dec. 18.

GM	DATE	OPPONENT	RESULT	RECORD	SCORE	CBJ GOAL SCORERS	GWG	PP	PK	SF-SA	W/L GOALIE	ATTN.
1	10/10	at DAL	OTW	01-00-00	5-4	93,20,17,16,61	Nash	0-3	6-7	27-31	Leclaire/Turco	18,532
2	10/11	at PHX	L	01-01-00	1-3	16p	Mueller	1-4	5-7	29-30	Bryzgalov/Leclaire	17,125
3	10/14	at SJS	L	01-02-00	2-5	20p,5p	Marleau	2-6	1-2	33-25	Nabokov/Leclaire	17,496
4	10/17	NSH	W	02-02-00	5-3	61,28,93,61p,25p	Nash	2-4	5-5	28-30	Leclaire/Ellis	17,930
5	10/18	at NSH	L	02-03-00	3-6	25,3,61	Erat	0-4	4-4	26-30	Ellis/Norrena	13,259
6 7	10/21 10/24	VAN NYR	W L	03-03-00 03-04-00	4-2 1-3	25,20p,15,61 93	Dorsett Dubinsky	1-4 0-6	3-4 6-7	32-25 26-32	Leclaire/Luongo Lundqvist/Leclaire	12,057 14,724
8	10/24	at MIN	Ĺ	03-04-00	1-3	95 97	Nolan	0-0	0-7 4-4	26-32	Backstrom/Norrena	18,568
9	10/27	ANA	Ĺ	03-06-00	2-3	12s,16	Selanne	0-6	4-5	32-24	Giguere/Norrena	10,494
10	10/30	at COL	w	04-06-00	4-2	16,25,17,8	Murray	0-0	2-4	32-17	Norrena/Raycroft	14,945
11	11/1	CHI	SOL	04-06-01	3-4	18p,51s,20	Toews	1-10	2-4	51-24	Huet/Norrena	14,680
12	11/3	at NYI	OTL	04-06-02	3-4	3,18p,18	Campoli	1-7	2-2	34-29	MacDonald/Norrena	10,184
13	11/5	EDM	W	05-06-02	5-4	20p,16,18,33,27	Malhotra	1-6	4-5	38-26	Mason/Roloson	11,228
14	11/7	MTL	W	06-06-02	4-3	18,3,33,20x	Huselius	0-8	5-7	28-37	Mason/Halak	14,603
15	11/8	CGY PHX	W	07-06-02 07-07-02	3-1	25,16,27	Brassard	0-7 1-4	5-6 5-5	28-23 33-30	Mason/McElhinney	14,088
16 17	11/12 11/14	at BUF	L W	07-07-02	2-5 6-1	61p,16 18,19,16,27,18,61	Porter Peca	0-2	5-5 7-8	25-37	Bryzgalov/Mason Leclaire/Lalime	11,350 18,690
18	11/14	at MIN	SOL	08-07-02	2-3	20,61	Zidlicky	0-2	2-3	26-30	Backstrom/Mason	18,568
19	11/18	EDM	L	08-08-03	2-7	20,61p	Pouliot	1-7	1-3	39-19	Roloson/Leclaire	12,689
20	11/22	at ATL	w	09-08-03	2-0	61,18	Nash	0-3	2-2	31-15	Mason/Pavelec	15,561
21	11/26	PHX	L	09-09-03	2-3	20,25	Tikhonov	0-8	5-6	40-25	Tellqvist/Mason	14,569
22	11/28	at DET	L	09-10-03	3-5	91,51,51	Hossa	0-6	3-5	16-35	Osgood/Leclaire	20,066
23	11/29	WSH	W	10-10-03	3-0	14,61,61s	Torres	0-3	5-5	31-26	Mason/Johnson	17,448
24	12/1	VAN	W	11-10-03	3-2	33p,17,20	Huselius	1-8	2-4	29-32	Mason/Schneider	13,299
25	12/4 12/6	at SJS at LAK	L L	11-11-03	2-3 0-3	61,33	Thornton	0-2 0-4	4-6 2-2	31-22 23-18	Nabokov/Mason LaBarbera/Mason	17,496
26 27	12/6	at ANA	L	11-12-03 11-13-03	0-3 3-5	- 16p,10,33	Simmonds Ryan	1-6	2-2 3-3	23-18 32-34	Giguere/Mason	15,235 16,914
28	12/1	NSH	SOW	12-13-03	2-1	22, 93x	Voracek	0-4	3-3	36-26	Mason/Ellis	13,484
29	12/13	NYI	W	13-13-03	3-1	33p,25,17	Chimera	1-2	3-3	35-25	Mason/MacDonald	15,443
30	12/14	at CHI	L	13-14-03	1-3	33	Havlat	0-1	2-3	32-31	Huet/Mason	21,379
31	12/17	SJS	OTW	14-14-03	2-1	19,18	Umberger	0-3	5-5	32-48	Mason/Nabokov	13,884
32	12/18	at DAL	SOL	14-14-04	5-6	61,16p,18,20,61	Richards	1-4	2-4	28-17	Turco/Leclaire	16,281
33	12/20	at PHX	L	14-15-04	0-2	-	Reinprecht	0-2	3-3	33-24	Bryzgalov/Mason	16,125
34	12/23	LAK	L	14-16-04	0-3	- 0.17:- 27	lvanans	0-5	3-3	24-42	Quick/Mason	15,145
35 36	12/27 12/29	PHI at LAK	W W	15-16-04 16-16-04	3-0 2-0	8,17p,27 10p,61	Hejda Russell	1-6 1-3	3-3 4-4	33-20 25-24	Mason/Niittymaki Mason/Quick	18,402+ 18,118
37	12/23	at ANA	W	17-16-04	2-0	11,19	MacDonald	0-4	5-5	29-27	Mason/Giguere	16,758
38	1/2	at COL	W	18-16-04	6-1	20,61ps,20,22,93,18p	Nash	1-4	6-6	30-24	Mason/Budaj	14,482
39	1/3	at STL	Ĺ	18-17-04	2-5	22,33	Tkachuk	0-5	5-9	22-27	Legace/Mason	19,150
40	1/6	at DET	L	18-18-04	0-3	-	Datsyuk	0-3	2-4	23-40	Conklin/Mason	19,717
41	1/9	at WSH	W	19-18-04	3-0	18,51p,40p	Umberger	2-7	6-6	23-45	Mason/Theodore	18,277
42	1/10	MIN	W	20-18-04	4-2	28,15,28,28	Filatov	0-2	2-3	32-23	Mason/Harding	16,605
43	1/13	COL	W L	21-18-04	4-3	93,18p,20,19 27	Peca	1-4	3-4 0-1	27-26	Mason/Raycroft	15,343
44 45	1/16 1/18	NJD at VAN	SOW	21-19-04 22-19-04	1-2 6-5	27,29p,61,22,14,29x	Madden Williams	0-3 1-2	0-1 3-4	27-28 28-30	Weekes/Mason Mason/Luongo	17,738 18,630
46	1/10	at EDM	L	22-19-04	3-4	40,3,29	Hemsky	0-2	1-2	23-22	Roloson/Mason	16,839
47	1/21	at CGY	SOL	22-20-05	4-5	18,18p,93,61s	Bertuzzi	1-5	5-6	33-31	Kiprusoff/Mason	19,289
48	1/27	DET	OTW	23-20-05	3-2	61s,61p,61	Nash	1-3	1-2	23-23	Mason/Osgood	16,348
49	1/30	OTT	W	24-20-05	1-0	93	Voracek	0-6	5-5	25-18	Mason/Auld	17,080
50	1/31	DAL	L	24-21-05	3-7	20,51p,40	Neal	1-4	3-3	38-31	Turco/Dubielewicz	18,049
51	2/3	STL	L	24-22-05	2-4	18p,51	Boyes	1-5	4-4	35-22	Mason/Mason	13,560
52	2/6 2/7	at PIT SJS	OTW	24-23-05	1-4	51p	Sykora	1-5 0-1	0-1	34-25	Fleury/Dubielewicz LaCosta/Nabokov	17,050
53 54	2//	COL	W	25-23-05 26-23-05	2-3 3-0	29,61,5 17,29,33	Backman Murray	0-1	4-5 3-3	20-30 30-31	LaCosta/Nabokov LaCosta/Budaj	18,144+ 14,506
55	2/10	DET	W	27-23-05	3-0	14,25,29	Williams	0-2	3-3 4-4	25-34	Mason/Osgood	18,802+
56	2/14	at CAR	W	28-23-05	5-1	22,20p,18p,27,20	Huselius	2-4	3-3	20-27	Mason/Ward	18,680
57	2/16	DAL	SOL	28-23-06	2-3	18p,18	Neal	1-6	3-3	43-22	Turco/Mason	15,006
58	2/18	STL	W	29-23-06	4-3	51p,27,61,17	Murray	1-3	4-5	21-24	Mason/Mason	14,305
59	2/19	at TOR	SOW	30-23-06	4-3	61,18,20,61x	Nash	0-2	4-5	34-35	Mason/Pogge	19,179
60	2/21	ANA	L	30-24-06	2-5	61p,20p	Perry	2-8	1-2	28-13	Giguere/Mason	18,628+
61	2/24	at CGY	L	30-25-06	1-4	18	Phaneuf	0-4	1-2	29-28	Kiprusoff/Mason	19,289
62	2/26 3/1	at EDM at VAN	W L	31-25-06 31-26-06	1-0 1-3	14 61	Torres Kesler	0-4 0-5	2-2 4-5	32-19 20-30	Mason/Roloson Luongo/Mason	16,839 18,630
63 64	3/1	LAK	W	32-26-06	5-4	93,14p,27,12,27	Malhotra	1-1	2-3	25-26	Mason/Quick	15,049
65	3/5	at NSH	Ľ	32-27-06	2-4	29,61	Sullivan	0-3	2-2	33-23	Rinne/Mason	13,064
66	3/7	at DET	W	33-27-06	8-2	14,18,29,61s,61,18,17,61	Williams	1-2	6-6	28-46	Mason/Osgood	20,066
67	3/10	BOS	W	34-27-06	2-0	14p,61	Torres	1-3	3-3	34-35	Mason/Thomas	16,675
68	3/12	PIT	SOW	35-27-06	4-3	20,29,50,20x	Huselius	0-6	3-4	28-41	Mason/Fleury	19,167+
69	3/13	at CHI	W	36-27-06	5-3	50,20,50p,14,61s	Torres	1-2	4-6	22-30	Dubielewicz/Huet	22,176
70	3/15	DET	L	36-28-06	0-4	-	Hossa	0-4	4-5	23-30	Osgood/Mason	18,685+
71 72	3/18 3/21	CHI at FLA	OTW W	37-28-06 38-28-06	4-3 3-1	18,15,61,50 14 14 50	Vermette Torres	0-5 0-1	6-7 3-3	28-27 27-23	Mason/Huet Mason/Vokoun	15,190 17,032
72 73	3/21 3/24	at FLA at TBL	VV OTL	38-28-06 38-28-07	3-1 1-2	14,14,50 8	St. Louis	0-1 0-3	3-3 0-1	27-23 34-17	McKenna/Mason	17,032
73 74	3/24	CGY	W	39-28-07	5-0	o 27,29p,14,18,29p	Malhotra	0-3 2-5	7-7	36-33	Mason/Kiprusoff	16,327
75	3/28	at STL	SOL	39-28-08	3-4	50s,20,61	Perron	0-3	5-5	27-28	Mason/Mason	19,250
76	3/29	STL	L	39-29-08	2-5	51p,61	Perron	1-4	5-6	28-27	Mason/Mason	17,095
77	3/31	NSH	W	40-29-08	2-1	18,14	Torres	0-2	2-2	33-22	Mason/Rinne	14,495
78	4/4	at NSH	SOL	40-29-09	4-5	61,12,61p,29	Koistinen	1-3	6-7	23-33	Rinne/Mason	16,750
79	4/5	CHI	OTL	40-29-10	0-1	-	Versteeg	0-3	3-3	20-25	Khabibulin/Mason	15,957
80 81	4/8 4/10	at CHI at STL	SOW	41-29-10 41-30-10	4-3 1-3	50,29,61,51x	Tyutin Tkachuk	0-1 0-0	2-3 4-6	22-27 17-25	Mason/Khabibulin Mason/Mason	21,536 19,250
81 82	4/10 4/11	at STL MIN	L L	41-30-10	1-3 3-6	12 61,40,15	Gaborik	0-0 0-3	4-6 5-6	17-25 28-28	Harding/Mason	19,250 19,013+
J2	7/11	IVIIIV	_	-1 JI-10	5.0	01,070,13	JUDUIK	0.5	50	20-20	i laranig/iviasori	17,0137

General Manager:	Scott Ho	wson I	Head Coac	: h: Ken H	itchco	ck Cap	otain: Ada	m Foote /	Rick Nash						
PLAYER	POS		GP	TOI		G	Α	P	+/-	PIM	PP	SH	GW	S	S %
Rick Nash	LW		80	20:29	1	38	31	69	2	95	10	4	6	329	11.6
Nikolai Zherdev	RW		82	19:22		26	35	61	-9	34	7	0	3	254	10.2
Michael Peca	C		65	18:34		8	26	34	-1	64	3	0	3	86	9.3
Ron Hainsey	D		78	22:33		8	24	32	-7	25	8	0	0	161	5.0
Jason Chimera	LW		81	17:29		14	17	31	-5	98	1	1	3	198	7.1
Manny Malhotra	C		71	16:27		11	18	29	-3	34	2	0	2	112	9.8
Sergei Fedorov +	C		50	17:27		9	19	28	-3	30	5	0	1	94	9.6
David Vyborny	RW		66	15:29	1	7	19	26	-8	34	2	0	0	106	6.6
Dan Fritsche	C		69	12:20		10	12	22	2	22	1	1	4	109	9.2
Jiri Novotny	C		65	17:43		8	14	22	-10	24	1	0	0	91	8.8
Rostislav Klesla	D		82	23:12		6	12	18	7	60	3	0	1	130	4.6
Adam Foote +	D		63	24:01		1	14	15	3	95	0	1	0	57	1.8
Dick Tarnstrom	D	EDM	29	19:35		1	4	5	-6	40	0	0	0	22	4.5
		CBJ	19	19:03		2	7	9	-5	12	1	0	0	22	9.1
		TOT	48	19:22		3	11	14	-11	52	1	0	0	44	6.8
Jan Hejda	D		81	21:07	'	0	13	13	20	61	0	0	0	71	0.0
Fredrik Modin	LW		23	16:50		6	6	12	1	20	2	0	1	41	14.6
Curtis Glencross *+	LW		36	12:07		6	6	12	3	25	1	0	1	63	9.5
Andrew Murray *	C		39	11:42		6	4	10	0	12	0	0	0	45	13.3
Jared Boll *	RW		75	8:00		5	5	10	-4	226	0	0	3	63	7.9
Kris Russell *	D		67	14:47	'	2	8	10	-12	14	1	0	1	90	2.2
Gilbert Brule	C		61	9:53		1	8	9	-4	24	0	0	1	74	1.4
Kris Beech	C		16	12:59		5	4	9	3	2	2	0	0	24	20.8
Joakim Lindstrom *	C		25	9:26		3	4	7	0	14	2	0	1	25	12.0
Ole-Kristian Tollefsen	D		51	12:18		2	2	4	-3	111	0	1	0	21	9.5
Duvie Westcott	D		23	16:25		1	3	4	-10	30	1	0	0	27	3.7
Derek MacKenzie	C		17	7:46		2	0	2	-2	8	0	0	0	19	10.5
Aaron Rome *	D		17	18:10		1	1	2	-4	33	0	0	0	15	6.7
Clay Wilson *	D		7	16:55		1	1	2	3	2	0	0	0	12	8.3
Derick Brassard *	C		17	9:03		1	1	2	-4	6	0	0	0	13	7.7
Jody Shelley +	LW		31	4:20		0	0	0	-2	44	0	0	0	10	0.0
Tom Sestito *	LW		1	4:36		0	0	0	0	17	0	0	0	0	0.0
Adam Pineault *	RW		3	11:02		0	0	0	-2	0	0	0	0	5	0.0
Alexandre Picard	LW		3	6:46		0	0	0	0	2	0	0	0	1	0.0
Marc Methot *	D		9	14:13		0	0	0	-1	8	0	0	0	9	0.0
Zenon Konopka	C		3	7:54		0	0	0	0	15	0	0	0	4	0.0
TOTALS			82			190	314	504		1,301	53	8	31	2,381	8.0
GOALTENDERS		GP	MIN	w	L	ОТ	so	GA	SA	sv	GAA	SV%	Α	PTS	PIM
Dan LaCosta *		1	13	0	0	0	0	0	5	5	0.00	1.000	0	0	0
Pascal Leclaire		54	2,986	24	17	6	9	112	1,379	1,267	2.25	.919	2	2	2
Fredrik Norrena +		37	1,960	10	19	6	2	89	856	767	2.73	.896	1	1	0
TOTALS		82	4,959	34	36	12	11	201	2,240	2,039	2.43	.910	3	3	2

2007-08 SEASON NOTES

- Completed their seventh season in the NHL with a 34-36-12 record (80 pts.), finishing fourth in the Central Division, 13th in the Western Conference and 25th in the NHL and hitting the 80-point mark for the first time in franchise history.
- Got off to the best start in franchise history with an 8-3-2 record through its first 11 games and had a winning record every day from Oct. 23 through Apr. 2.
- Ranked eighth in the NHL in goals-against average, allowing 2.56 per game, which was the lowest in franchise history, and had the ninth-ranked penalty killing unit in the league at 83.3 percent.
- Posted a 23-18-9 record in games outside the Central Division, but were just 11-18-3 against divisional opponents.
- Left wing Rick Nash tallied 38-31-69 in 80 games, became the first player in club history to record three 30-goal seasons and led the club in goals for the fourth-straight year. He played in his third All-Star Game at Atlanta's Philips Arena on Jan. 27, set an ASG record when he scored just:12 into the game and became the 15th player to record a hat trick in ASG history.
- Goaltender Pascal Leclaire went 24-17-6 with a 2.25 GAA, .919 SV% and nine SO in 54 games, ranking second in the NHL in shutouts, seventh in goals-against average and 11th in save percentage.
- Left wing Jason Chimera set a franchise record by playing in 243 consecutive games from Oct. 9, 2005 to Apr. 5, 2008 (previous record was 194 by David Vyborny).
- Right wing David Vyborny tallied 7-19-26 in 66 games and concluded his CBJ career with 113-204-317 in 543 games, becoming the first player to appear in 500 games as a Blue Jacket.

GM	DATE	OPPONENT	RESULT	RECORD	SCORE	CBJ GOAL SCORERS	GWG	PP	PK	SF-SA	W/L GOALIE	ATTN.
1	10/5	ANA	W	01-00-00	4-0	61,91p,61p,6p	Nash	3-11	7-7	37-28	Leclaire/Bryzgalov	17,852
2	10/6	at MIN	Ë	01-01-00	2-3	6p,52s	Burns	1-1	4-4	21-31	Backstrom/Norrena	18,568
3	10/10	PHX	W	02-01-00	3-0	27,25,40	Malhotra	0-3	6-6	33-32	Leclaire/Aebischer	11,944
4	10/14	at COL	L	02-02-00	1-5	97	Hejduk	0-5	5-7	25-26	Budaj/Leclaire	16,153
5	10/17	DAL	SOL	02-02-01	2-3	61,12p	Jokinen	1-5	3-3	35-30	Smith/Norrena	11,820
6	10/19	at BUF	W	03-02-01	3-0	19,61p,13	Peca	1-6	5-5	29-21	Leclaire/Miller	18,690
7 8	10/21 10/23	VAN at CHI	L W	03-03-01 04-03-01	1-4 7-4	61p 61,12,12,91p,61,13,55a	Bieksa Nash	1-10 1-4	5-6 6-6	36-19 26-28	Sanford/Leclaire Norrena/Khabibulin	12,667 10,884
9	10/25	STL	W	05-03-01	7- 4 3-0	40,61p,12	Boll	1-4	2-2	28-36	Leclaire/Toivonen	12,786
10	10/27	SJS	W	06-03-01	2-1	49,91p	Fedorov	1-7	5-5	18-17	Leclaire/Nabokov	13,234
11	10/31	at LAK	W	07-03-01	4-1	25,17,25,61s	Brule	0-5	5-6	36-34	Leclaire/LaBarbera	11,491
12	11/1	at ANA	SOL	07-03-02	1-2	13p	Schneider	1-6	6-6	20-34	Giguere/Norrena	17,174
13	11/4	STL	W	08-03-02	3-0	27,61,25	Malhotra	0-4	4-4	25-21	Leclaire/Toivonen	13,254
14	11/7	at CHI	Ļ	08-04-02	2-5	97,13	Seabrook	0-6	2-2	26-35	Lalime/Norrena	9,717
15	11/9	at DET	L	08-05-02	1-4	61p	Holmstrom	1-7	4-6	16-36	Hasek/Leclaire	18,654
16 17	11/10 11/12	at NSH NSH	SOL L	08-05-03 08-06-03	3-4 1-4	11,27p,13 9	Erat Erat	1-7 0-1	7-9 3-3	39-29 30-31	Mason/Norrena Mason/Leclaire	15,947 12,554
18	11/12	CHI	W	09-06-03	4-2	61,91,49,25	Fritsche	0-1	3-3	21-18	Leclaire/Lalime	13,622
19	11/16	at STL	Ľ	09-07-03	2-3	11,61	Mayers	0-6	3-3	30-23	Legace/Norrena	19,150
20	11/18	DET	SOL	09-07-04	4-5	10p,91p,61p,13	Franzen	3-5	2-4	40-35	Osgood/Leclaire	15,503
21	11/21	FLA	L	09-08-04	2-5	11p,61	Olesz	1-6	3-6	36-29	Vokoun/Leclaire	13,326
22	11/23	at MIN	W	10-08-04	4-0	19p,9p,49s,61	Peca	2-5	9-9	29-32	Leclaire/Backstrom	18,568
23	11/24	DET	SOW	11-08-04	3-2	27,12,61x	Nash	0-4	2-3	28-25	Leclaire/Osgood	17,513
24	11/26	at EDM	L	11-09-04	1-3	бр	Cogliano	1-7	3-3	37-20	Roloson/Norrena	16,839
25	11/29	at VAN	L	11-10-04	0-2	- 12 11 24 = 11	Ohlund	0-5	4-4	26-21	Luongo/Norrena	18,630
26 27	12/01 12/03	at CGY DAL	OTW SOL	12-10-04 12-10-05	4-3 1-2	13,11,24p,11 13	Glencross Hagman	1-3 0-5	4-5 5-5	26-36 26-34	Norrena/Kiprusoff Turco/Leclaire	19,289 12,233
28	12/03	COL	W	13-10-05	5-4	61,61,38p,13,49	Fritsche	1-3	2-3	31-36	Norrena/Budaj	12,233
29	12/03	MIN	Ľ	13-11-05	1-2	13	Rolston	0-1	4-4	32-26	Backstrom/Leclaire	15,666
30	12/10	ANA	OTL	13-11-06	3-4	97p,24,13p	Pronger	2-9	3-6	35-28	Giguere/Leclaire	11,984
31	12/12	COL	W	14-11-06	4-1	27,40,24,91	Boll	0-2	3-3	16-16	Norrena/Theodore	13,150
32	12/15	at BOS	L	14-12-06	0-2	-	Reich	0-5	2-3	32-18	Auld/Norrena	14,058
33	12/18	CGY	L	14-13-06	1-3	11	Tanguay	0-6	5-6	37-23	Kiprusoff/Leclaire	13,181
34	12/21	LAK	W	15-13-06	2-1	12,13	Zherdev	0-2	6-7	35-34	Norrena/LaBarbera	14,034
35 36	12/23 12/26	NSH ATL	L W	15-14-06 16-14-06	1-3 2-0	49 49p,40	Dumont Fritsche	0-4 1-4	3-4 2-2	31-32 28-21	Mason/Norrena Leclaire/Lehtonen	15,481 15,726
37	12/20	at NSH	L	16-14-06	3-4	24p,9p,12	Koistinen	2-6	5-6	39-32	Mason/Norrena	14,331
38	12/29	CAR	w	17-15-06	4-1	13,97p,13,24	Klesla	1-6	3-4	23-24	Leclaire/Ward	17,453
39	12/31	EDM	W	18-15-06	4-2	12,61s,61p,61	Nash	1-3	4-4	33-28	Leclaire/Roloson	16,774
40	01/02	at ANA	L	18-16-06	1-2	51	Pronger	0-5	4-5	27-34	Giguere/Leclaire	17,174
41	01/03	at LAK	W	19-16-06	4-3	91,38,19,19	Peca	0-3	5-5	28-33	Norrena/LaBarbera	14,173
42	01/05	at SJS	Ļ	19-17-06	2-3	51,91p	Rissmiller	1-3	1-1	23-19	Nabokov/Norrena	17,496
43	01/08	at STL STL	L W	19-18-06	1-6 6-4	61 61 6p 35 12 40 12p	McDonald Eritocho	0-2 2-5	2-3 5-6	18-31 37-30	Legace/Norrena	14,818
44 45	01/11 01/12	NSH	SOW	20-18-06 21-18-06	0-4 2-1	61,6p,25,13,49,13p 97, 13x	Fritsche Zherdev	2-5 0-1	3-0 3-3	37-30 29-27	Leclaire/Toivonen Leclaire/Mason	15,233 16,230
46	01/12	VAN	W	22-18-06	3-2	6p,13p,25	Chimera	2-7	2-3	21-27	Leclaire/Luongo	13,555
47	01/17	at PHX	W	23-18-06	4-3	61,97p,13,61	Nash	1-2	5-7	32-35	Leclaire/Tellqvist	11,114
48	01/19	at DAL	L	23-19-06	1-3	13p	Barnes	1-3	3-3	30-14	Smith/Norrena	17,811
49	01/20	at COL	L	23-20-06	1-3	33	Guite	0-2	3-3	27-27	Theodore/Leclaire	17,197
50	01/22	at DAL	W	24-20-06	4-2	2,51,2p,61p	Russell	2-6	6-6	30-33	Leclaire/Smith	17,087
51 52	01/24	at CHI	W	25-20-06	1-0 2-4	40	Boll	0-5	6-6 2-3	27-30	Leclaire/Khabibulin	16,094
52 53	01/29 01/31	PHX at NSH	L	25-21-06 25-22-06	2-4 2-4	33,25 13p,49	Mueller Fiddler	0-2 1-3	2-3 6-7	24-28 33-31	Bryzgalov/Leclaire Mason/Leclaire	15,127 13,745
54	02/02	MIN	Ĺ	25-23-06	1-4	16	Rolston	0-4	3-3	34-20	Backstrom/Norrena	18,529+
55	02/05	WSH	OTL	25-23-07	3-4	61s,25,61	Ovechkin	0-4	3-3	31-37	Johnson/Norrena	14,450
56	02/07	at PHX	W	26-23-07	2-1	25s,13p	Zherdev	1-4	6-7	33-27	Norrena/Bryzgalov	13,918
57	02/08	at SJS	OTL	26-23-08	1-2	25	Thornton	0-2	3-4	32-22	Nabokov/Norrena	17,210
58	02/10	LAK	SOL	26-23-09	2-3	6p,61p	O'Sullivan	2-4	2-3	33-34	Cloutier/Leclaire	15,823
59	02/13	CHI	L	26-24-09	2-7	23p,33p	Byfuglien	2-6	3-5	26-31	Khabibulin/Norrena	14,918
60	02/15	at DET	W	27-24-09	5-1	61p,33,13,33,6p	Modin	2-5	3-4	23-21	Leclaire/Osgood	20,066
61 62	02/17 02/19	at STL at TOR	L L	27-25-09 27-26-09	1-5 1-3	61s 13	Perron Antropov	0-4 0-4	4-7 4-5	19-28 27-25	Legace/Leclaire Toskala/Leclaire	19,150 19,347
63	02/13	at OTT	SOW	28-26-09	3-2	61,91,61x	Nash	0-1	3-4	24-29	Leclaire/Emery	19,612
64	02/23	at MTL	W	29-26-09	3-0	61,51,27	Nash	0-3	6-6	22-31	Leclaire/Price	21,273
65	02/27	SJS	L	29-27-09	2-4	9,9	Roenick	0-2	3-5	19-32	Nabokov/Leclaire	16,029
66	02/29	at VAN	OTW	30-27-09	3-2	51,61,25	Chimera	0-3	4-4	33-23	Leclaire/Luongo	18,630
67	03/02	at EDM	SOL	30-27-10	3-4	61,25,23	Hemsky	0-4	5-6	38-29	Garon/Leclaire	16,839
68	03/04	at CGY	L	30-28-10	0-1	-	Conroy	0-6	4-4	39-19	Kiprusoff/Leclaire	19,289
69	03/07	EDM	OTL	30-28-11	1-2	49	Cogliano	0-4	1-2	31-17	Garon/Leclaire	14,933
70 71	03/09 03/14	TBL CHI	W L	31-28-11 31-29-11	5-3 3-6	9,26,19,25p,12 33p,49,61	Chimera Kane	1-4 1-5	7-7 1-3	25-27 32-25	Leclaire/Smith Lalime/Norrena	14,796 15,699
71	03/14	DET	W	32-29-11	4-3	27,55,27,13	Zherdev	0-2	1-3 4-6	32-23 17-46	Norrena/Hasek	18,188+
73	03/18	CGY	W	33-29-11	3-0	61,27,27	Nash	0-3	2-2	38-18	Norrena/Kiprusoff	14,270
74	03/19	at DET	Ĺ	33-30-11	1-3	27p	Zetterberg	1-7	4-5	23-27	Osgood/Norrena	19,061
75	03/22	DET	L	33-31-11	1-4	61	Zetterberg	0-5	3-5	12-21	Hasek/Norrena	17,681
76	03/25	at NSH	L	33-32-11	0-3	-	Hlavac	0-6	3-4	36-24	Ellis/Norrena	16,330
77	03/26	CHI	W	34-32-11	4-0	38p,4,9,19	Lindstrom	1-6	3-3	36-17	Norrena/Khabibulin	14,454
78 70	03/28	NSH at CHI	L	34-33-11	0-2	- E1 10p 12 26	Hlavac	0-2	3-3	43-25	Ellis/Norrena	15,495
79 80	03/30 04/03	at CHI at DET	SOL L	34-33-12 34-34-12	4-5 2-3	51,19p,13,26 6p, 44	Kane Zetterberg	1-5 1-6	4-7 6-7	35-33 22-39	Khabibulin/Norrena Hasek/Leclaire	20,885 19,435
81	04/05	at STL	Ĺ	34-35-12	0-3	-	Boyes	0-2	2-4	25-25	Legace/Leclaire	19,433
82	04/06	STL	Ĺ	34-36-12	1-4	19p	Boyes	1-5	4-5	36-19	Toivonen/Norrena	17,739
	-					•	•					, .

General Manager: D	oug Ma	cLean	Head Coa	ch: Gera	rd Gal	lant / Ga	ry Agnew	/ Ken Hitch	ncock Ca	ptain: Adar	n Foote				
PLAYER	POS		GP	TOI		G	Α	Р	+/-	PIM	PP	SH	GW	S	S %
David Vyborny	RW		82	20:20		16	48	64	6	60	6	0	2	158	10.1
Rick Nash	LW		75	19:11		27	30	57	-8	73	9	1	5	228	11.8
Fredrik Modin	LW		79	19:06		22	20	42	-3	50	6	0	4	220	10.0
Sergei Fedorov	C		73	19:56		18	24	42	-7	56	7	2	2	163	11.0
Jason Chimera	LW		82	15:22		15	21	36	2	91	2	2	2	151	9.9
Ron Hainsey	D		80	22:53		9	25	34	-19	69	7	0	0	136	6.6
Nikolai Zherdev	RW		71	16:13		10	22	32	-19	26	3	0	2	164	6.1
Dan Fritsche	C		59	14:02		12	15	27	3	35	5	1	4	81	14.8
Anson Carter +	RW		54	14:49		10	17	27	-1	16	3	0	1	62	16.1
Manny Malhotra	C		82	14:48		9	16	25	-8	76	2	0	3	109	8.3
Anders Eriksson	D		79	20:12		0	23	23	12	46	0	0	0	78	0.0
Rostislav Klesla	D		75	22:54		9	13	22	-13	105	2	0	0	159	5.7
Gilbert Brule *	C		78	10:38		9	10	19	-21	28	3	0	0	98	9.2
Alexander Svitov	C		76	13:46		7	11	18	-10	145	1	0	2	83	8.4
Adam Foote	D		59	24:44		3	9	12	-17	71	2	0	0	78	3.8
Duvie Westcott	D		23	22:08		4	6	10	-13	18	2	0	1	34	11.8
Aaron Johnson	D		61	12:43		3	7	10	-9	38	0	0	0	52	5.8
Geoff Platt *	C		26	10:03		4	5	9	1	10	0	0	0	40	10.0
Ole-Kristian Tollefsen	* D		70	14:13		2	3	5	2	123	1	0	0	39	5.1
Marc Methot *	D		20	14:37		0	4	4	5	12	0	0	0	11	0.0
Mark Hartigan +	C		6	13:50		1	2	3	2	2	1	0	0	11	9.1
Bryan Berard	D		11	18:57		0	3	3	-4	8	0	0	0	22	0.0
Derrick Walser	D		9	12:13		2	0	2	-1	0	2	0	0	10	20.0
Jody Shelley	LW		72	4:51		1	1	2	-6	125	0	0	0	32	3.1
Jaroslav Balastik	LW		8	8:10		1	1	2	-3	4	1	0	0	6	16.7
Joakim Lindstrom *	C		9	8:27		1	0	1	-3	4	0	0	0	9	11.1
Joe Motzko +	RW		7	6:26		1	0	1	0	0	0	0	0	10	10.0
Curtis Glencross *	LW	ANA	2	10:43		1	0	1	-1	2	0	0	0	5	20.0
		CBJ	7	8:42		0	0	0	-4	0	0	0	0	3	0.0
		TOT	9	9:09		1	0	1	-5	2	0	0	0	8	12.5
Alexandre Picard *	LW		23	7:49		0	1	1	-3	6	0	0	0	20	0.0
Zenon Konopka	C		6	5:00		0	0	0	-2	20	0	0	0	2	0.0
Steven Goertzen	RW		7	5:21		0	0	0	0	10	0	0	0	1	0.0
Filip Novak *	D		6	9:55		0	0	0	1	2	0	0	0	3	0.0
Darcy Campbell *	D		1	5:41		0	0	0	0	0	0	0	0	0	0.0
TOTALS			82			196	337	533		1,337	65	6	28	2,273	8.6
GOALTENDERS		GP	MIN	w	L	ОТ	so	GA	SA	sv	GAA	SV%	Α	PTS	PIM
Tomas Popperle *		2	45	0	0	0	0	1	14	13	1.35	.928	0	0	0
Fredrik Norrena		55	2,952	24	23	3	3	137	1,420	1,283	2.78	.903	0	0	6
Pascal Leclaire		24	1,315	6	15	2	1	65	629	564	2.97	.897	0	0	2
Ty Conklin +		11	491	2	3	2	0	27	210	183	3.30	.871	0	0	0
Brian Boucher	CHI	15	827	1	10	3	1	45	389	344	3.26	.884	0	0	0
	CBJ	3	142	1	1	0	0	9	67	58	3.80	.866	0	0	0
	TOT		969	2	11	3	1	54	456	402	3.34	.882	0	0	0
TOTALS		82	4,945	33	42	7	4	239	2,340	2,101	2.90	.898	0	0	8

2006-07 SEASON NOTES

- Completed their sixth season in the National Hockey League with a 33-42-7 record (73 pts.), finishing fourth in the Central Division, 11th in the Western Conference and 24th in the NHL.
- Posted a 27-26-5 record from Dec. 2 through the end of the season and set franchise records for road wins (15) and road points (33) in a season.
- Accumulated 1,357 penalty minutes in 82 games, averaging 16.5 PIM per game, which was the third-highest total in the NHL and the third-highest in club history (1,505/18.4 PIM in 2002-03; 1,396/17.0 in 2005-06).
- From Jan. 1, 2004 through the end of the 2006-07 season, Columbus was the best team in the NHL in games decided in overtime or a shootout. The Jackets went 29-16 and earned 74 of a possible 90 points (.822) during that time. Tampa Bay ranked second with a 29-18 mark and 76 of a possible 94 points (.809).
- Left wing Rick Nash tallied 27-30-57 with 73 PIM in 75 games to lead the club in goals for the third-straight season and become the franchise's all-time leader in that category with 116 in 283 games. He played in his second-consecutive All-Star Game on Jan. 24 at Dallas and tallied 2-2-4 to lead the Western Conference to a 12-9 win.
- Right wing David Vyborny led the club in scoring for the second-straight season with 16-48-64 in 82 games, setting career highs for assists. He became the second player in franchise history to record back-to-back 40-assist seasons (Ray Whitney, 2001-03) and was the club's all-time leader in points (291), games played (477), assists (185), shorthanded goals (7) and multi-point games (64).
- Goaltender Fredrik Norrena went 24-23-3 with a 2.78 GAA, .904 SV% and three shutouts in 55 games to become the first netminder in franchise history to finish a season with a record over .500. He made 21 saves on Dec. 2 at Edmonton and 41 saves on Dec. 5 at Colorado to post back-to-back shutouts.

GM	DATE	OPPONENT	RESULT	RECORD	SCORE	CBJ GOAL SCORERS	GWG	PP	PK	SF-SA	W/L GOALIE	ATTN.
1	10/6	VAN	OTL	00-00-01	2-3	42p,9p	D. Sedin	2-5	3-4	20-44	Luongo/Leclaire	18,136+
2	10/7	at CHI	W	01-00-01	5-4	61p,40p,27p,61,10	Westcott	3-8	5-7	24-22	Leclaire/Khabibulin	17,133
3	10/9	PHX	W	02-00-01	5-1	13p,61p,13,77,10p	Nash	3-12	9-9	29-24	Leclaire/Morrison	16,298
4	10/14	at MIN	L	02-01-01	0-5	-	Rolston	0-3	5-7	24-30	Fernandez/Leclaire	18,568
5	10/20	TOR	Ļ	02-02-01	2-4	27,16	Peca	0-7	3-4	25-27	Raycroft/Leclaire	17,303
6 7	10/21 10/23	at PIT SJS	L L	02-03-01 02-04-01	3-5 0-3	17p,33,13p	Malkin Bernier	2-11 0-7	6-9 6-8	39-34 23-32	Fleury/Norrena Toskala/Leclaire	14,637 16,067
8	10/27	LAK	w	03-04-01	2-0	13,33	Zherdev	0-5	8-8	14-38	Leclaire/Cloutier	16,087
9	10/28	at NJD	L	03-05-01	0-1	-	Parise	0-4	5-5	22-21	Brodeur/Leclaire	14,015
10	11/1	COL	L	03-06-01	3-5	91,33p,9	Rycroft	1-9	3-4	44-22	Theodore/Leclaire	16,007
11	11/3	CGY	SOW	04-06-01	5-4	91p,10p,9p,9p,27x	Malhotra	4-9	4-5	37-32	Leclaire/McLennan	16,103
12 13	11/4 11/9	at DET at STL	L W	04-07-01 05-07-01	1-4 4-2	6p 61p,97,49s,97	Zetterberg Fritsche	1-9 1-5	7-7 4-5	17-37 29-26	Hasek/Leclaire Leclaire/Legace	20,066 9,631
14	11/10	EDM	VV L	05-07-01	4-2 1-4	77p	Lupul	1-5 1-5	4-3 4-4	29-20	Roloson/Leclaire	16,902
15	11/12	at CHI	Ĺ	05-09-01	0-1	77P -	Kukkonen	0-8	3-3	28-19	Boucher/Norrena	14,078
16	11/15	NSH	L	05-10-01	4-5	25,61,61,33	Nichol	0-5	4-5	33-30	Vokoun/Lelclaire	16,283
17	11/17	COL	Ļ	05-11-01	0-3	-	Stastny	0-4	3-4	25-28	Budaj/Norrena	16,375
18	11/18	at NSH	L	05-12-01	2-4	91p,49	Arnott	1-8	7-10	30-25	Vokoun/Leclaire	16,283
19 20	11/20 11/22	NSH STL	L SOL	05-13-01 05-13-02	1-3 3-4	25 13,97p,33	Nichol Guerin	0-2 1-6	5-6 2-2	24-23 32-38	Vokoun/Norrena Legace/Leclaire	16,174 15,279
21	11/24	at PHI	L	05-13-02	2-3	25,61p	Richards	1-6	4-5	41-22	Niittymaki/Leclaire	19,301
22	11/25	MIN	w	06-14-02	5-3	77,33,91,13,91p	Zherdev	1-5	3-4	33-22	Norrena/Fernandez	15,493
23	11/28	at VAN	L	06-15-02	0-1	-	Naslund	0-8	6-6	24-33	Luongo/Leclaire	18,630
24	12/1	at CGY	L	06-16-02	1-2	6р	Kobasew	1-5	4-4	19-31	Kiprusoff/Leclaire	19,289
25	12/2	at EDM	W	07-16-02	4-0	16,17p,77,49	Svitov	1-3	6-6	23-21	Norrena/Roloson	16,839
26 27	12/5 12/9	at COL at STL	W W	08-16-02 09-16-02	3-0 5-1	25,77,33 33p,91,52,17,91	Chimera Fedorov	0-2 1-4	4-4 7-8	21-42 24-25	Norrena/Budaj Norrena/Bacashihua	17,339 11,831
28	12/9	OTT	W	10-16-02	6-2	61p,61p,49p,6p,49p,27	Fritsche	5-11	7-8 6-7	31-33	Leclaire/Gerber	15,797
29	12/12	at DAL	W	11-16-02	3-1	9,49,25	Fritsche	0-6	7-8	23-26	Norrena/Turco	17,411
30	12/14	at PHX	SOL	11-16-03	4-5	77,61,91s,9	Comrie	0-5	7-9	25-29	Tellqvist/Norrena	11,301
31	12/16	CHI	L	11-17-03	4-6	61p,9,33p,16	Smolinski	2-5	1-2	36-24	Khabibulin/Norrena	17,288
32	12/18	DET	W	12-17-03	4-3	25s,61,91p,91	Fedorov	1-6	4-4	26-36	Norrena/Osgood	17,046
33 34	12/20	at DET	L W	12-18-03 13-18-03	0-5 3-2	- 4477: 61	Cleary	0-6 1-6	4-6 4-5	27-25 22-33	Hasek/Norrena	20,066
34 35	12/22 12/23	VAN at NYI	VV L	13-18-03	3-2 0-4	44,77p,61	Nash Blake	0-9	4-5 9-9	22-33 26-23	Norrena/Luongo DiPietro/Norrena	15,861 11,797
36	12/26	BOS	OTW	14-19-03	5-4	25,91s,9,91p,9	Vyborny	1-6	5-6	42-26	Norrena/Thomas	17,376
37	12/28	DET	L	14-20-03	4-7	6,9,49p,52p	Cleary	2-4	2-3	25-36	Osgood/Norrena	17,408
38	12/29	at MIN	OTL	14-20-04	3-4	25p,38,16	Walz	1-4	8-11	29-24	Fernandez/Conklin	18,568
39	12/31	CHI	W	15-20-04	3-1	91p,27,10	Malhotra	1-4	5-5	24-22	Norrena/Khabibulin	18,136+
40	1/3	at LAK	L	15-21-04	0-3	-	Camalleri	0-4	9-10	26-32	Garon/Norrena	16,451
41 42	1/5 1/6	at ANA at SJS	W L	16-21-04 16-22-04	4-3 2-5	97,97,33,27 17p,13p	Malholtra Ehrhoff	0-7 2-7	6-7 5-10	33-36 19-33	Norrena/Khabibulin Toskala/Norrena	17,405 17,496
43	1/9	STL	SOL	16-22-04	3-4	49,44,27p	Stempniak	1-5	3-10	22-24	Legace/Norrena	15,238
44	1/12	at NSH	L	16-23-05	0-2	-	Arnott	0-2	4-4	22-24	Vokoun/Norrena	14,136
45	1/13	NSH	L	16-24-05	1-4	6p	Smithson	1-8	3-3	40-17	Mason/Norrena	16,825
46	1/16	at CHI	OTW	17-24-05	5-4	91,97,37,33,25	Chimera	0-1	3-3	18-28	Conklin/Khabibulin	10,263
47	1/18	at NSH	L	17-25-05	0-4	40.16 52	Legwand	0-5	3-4	33-26	Mason/Conklin	10,927
48 49	1/19 1/26	DET BUF	W W	18-25-05 19-25-05	3-1 3-2	49,16p,52p 61p,97,49	Svitov Fritsche	2-8 1-6	6-6 4-6	27-42 26-38	Norrena/Hasek Norrena/Miller	18,136+ 18,136+
50	1/27	MIN	W	20-25-05	3-2	97p,49p,77	Carter	2-7	8-9	22-37	Norrena/Fernandez	18,136+
51	1/30	at VAN	SOW	21-25-05	3-2	77,49p,13x	Zherdev	1-2	1-3	22-37	Conklin/Luongo	18,630
52	1/31	at EDM	L	21-26-05	2-5	9p,33	Sykora	1-2	1-3	22-37	Markannen/Conklin	16,839
53	2/2	at CGY	L	21-27-05	2-6	97,25	Giordano	0-6	6-10	22-24	Kiprusoff/Conklin	19,289
54	2/6	PHX	L	21-28-05	0-3	- 0.22	Reinprecht	0-4	5-5 2.4	28-27	Joseph/Norrena	13,825
55 56	2/8 2/11	CGY CHI	W L	22-28-05 22-29-05	2-1 4-5	9,33 6p,77p,16,9	Modin Bondra	0-5 2-4	3-4 3-4	31-25 28-28	Norrena/McLennan Khabibulin/Leclaire	15,739 17,054
57	2/14	STL	Ĺ	22-30-05	2-4	61,16	Backes	0-3	3-3	22-17	Legace/Leclaire	14,295
58	2/16	SJS	W	23-30-05	3-0	33,17,91p	Modin	0-5	3-4	31-25	Norrena/Nabakov	16,045
59	2/18	MTL	L	23-31-05	2-3	13,17	Bouillon	0-4	4-4	33-28	Halak/Leclaire	16,116
60	2/20	at STL	SOL	23-31-06	4-5	9p,25,6p,61	Stempniak	2-4	5-8	31-35	Legace/Norrena	11,104
61	2/22	EDM	L	23-32-06	0-4	01 254 614	Horcoff	0-5	5-7	28-28 25-42	Roloson/Norrena	15,541
62 63	2/24 2/25	at NYR NSH	W SOL	24-32-06 24-32-07	3-2 3-4	91,25s,61s 33p,45,6	Nash Radulov	0-2 1-4	4-5 3-4	19-29	Norrena/Lundqvist Mason/ConkIn	18,200 16,220
64	2/27	at COL	L	24-33-07	2-3	61,61	Rycroft	0-4	1-2	23-23	Budaj/Norrena	17,127
65	3/2	at DAL	sow	25-33-07	3-2	27,91,25x	Chimera	0-1	2-3	24-24	Norrena/Turco	17,147
66	3/3	at PHX	W	26-33-07	4-3	61,25,33p,61	Nash	1-6	5-7	27-35	Boucher/Joseph	16,207
67	3/7	LAK	OTW	27-33-07	3-2	47,9,9p	Vyborny	1-4	4-5	30-29	Norrena/Garon	15,154
68	3/9	DAL	L	27-34-07	0-3	-	Zubov	0-3	3-5	30-31	Turco/Norrena	17,284
69 70	3/10 3/14	at NSH at ANA	L SOW	27-35-07 28-35-07	1-2 5-4	17 33p,13,13,61,9x	Legwand Vyborny	0-4 1-7	4-4 5-5	29-33 27-38	Vokoun/Norrena Norrena/Giguere	17,113 17,174
70 71	3/14	at SJS	L	28-36-07	0-3	-	Thornton	0-4	6-6	35-24	Toskala/Norrena	17,174
72	3/17	at LAK	Ē	28-37-07	3-5	47,61,47	Blake	0-7	8-10	34-20	Garon/Norrena	17,197
73	3/20	CHI	W	29-37-07	5-2	17,33,33,23p,55p	Modin	2-7	4-5	30-24	Norrena/Khabibulin	15,195
74	3/22	at DET	SOW	30-37-07	2-1	55,91x	Fedorov	0-6	5-5	30-36	Norrena/Osgood	20,066
75 76	3/25	STL	W	31-37-07	4-1	23p,27,33,47	Malhotra	1-3	7-8	26-26	Norrena/Bacashihua	16,007
76 77	3/27 3/29	at STL ANA	W L	32-37-07 32-38-07	4-1 2-5	6p,33,33,61p 44,91	Modin Getzlaf	2-7 0-4	4-5 3-6	30-24 25-31	Norrena/Khabibulin Giguere/Norrena	15,195 15,340
77 78	3/29	at CHI	L	32-38-07 32-39-07	2-5 1-3	44,91 25p	Havlat	1-6	3-0 2-2	32-25	Lalime/Boucher	15,340
79 79	4/1	DET	Ĺ	32-40-07	1-4	61	Holmstrom	0-6	2-3	32-25	Hasek/Norrena	17,350
80	4/3	at DET	L	32-41-07	0-3	-	Calder	0-6	6-6	35-23	Hasek/Norrena	20,066
81	4/5	DAL	OTW	33-41-07	2-1	27,61	Nash	0-3	6-6	28-20	Norrena/Smith	15,997
82	4/7	ANA	L	33-42-07	3-4	61,17,25	Getzlaf	0-4	1-3	45-25	Bryzgalov/Norrena	17,391

General Manager:	Doug Ma	acLean	Head Coa	ch: Gera	rd Gallan	t Captair	: Adam Foo	e						
PLAYER	POS		GP	TOI	G	Α	Р	+/-	PIM	PP	SH	GW	S	S %
David Vyborny	RW		80	20:41	22		65	-9	50	5	2	6	145	15.2
Rick Nash	LW		54	18:15	31	23	54	5	51	11	0	4	170	18.2
Nikolai Zherdev	RW		73	17:35	27	27	54	-13	50	10	0	0	194	13.9
Sergei Fedorov	C	CBJ	62	21:05	12	. 31	43	-1	64	3	1	2	142	8.5
,		TOT	67	21:01	12	. 32	44	-2	66	3	1	2	160	7.5
Jan Hrdina	C		75	16:57	10	23	33	-8	78	4	1	0	78	12.8
Bryan Berard	D		44	22:39	12	20	32	-29	32	11	0	2	126	9.5
Manny Malhotra	C		58	16:21	10	21	31	1	41	1	1	0	102	9.8
Jason Chimera	LW		80	12:40	17	' 13	30	-10	95	1	1	5	127	13.4
Trevor Letowski	RW		81	16:32	10	18	28	-2	36	1	1	1	135	7.4
Duvie Westcott	D		78	22:34	6			1	133	1	1	0	113	5.3
Jaroslav Balastik *	LW		66	12:50	12	! 10	22	-1	26	7	0	2	158	7.6
Adam Foote	D		65	24:33	6	16	22	-16	89	2	2	1	67	9.0
Rostislav Klesla	D		51	21:26	6	13	19	-4	75	2	0	1	84	7.1
Ron Hainsey	D		55	17:47	2	15	17	13	43	1	0	0	81	2.5
Dan Fritsche *	C		59	10:16	6	7	13	-14	22	0	0	0	93	6.5
Mark Hartigan	C		33	11:38	9	3	12	-1	22	3	0	1	54	16.7
Jody Shelley	LW		80	5:58	3	7	10	-4	163	0	0	1	39	7.7
Todd Marchant	C		18	20:05	3	6	9	-1	20	0	0	0	42	7.1
Aaron Johnson	D		26	14:11	2	6	8	9	23	1	0	1	28	7.1
Radoslav Suchy	D		79	19:55	1	7	8	-8	30	0	0	0	33	3.0
Luke Richardson	D		44	15:15	1	6	7	-18	30	0	0	0	24	4.2
Michael Rupp	RW	CBJ	39	9:03	4	2	6	-3	58	0	0	0	38	10.5
• •		TOT	40	9:00	4	2	6	-3	58	0	0	0	39	10.3
Geoff Platt *	C		15	11:12	0	5	5	-4	16	0	0	0	29	0.0
Gilbert Brule *	C		7	13:11	2	2	4	-2	0	0	0	0	11	18.2
Tyler Wright +	C		18	15:22	0	4	4	-3	20	0	0	0	26	0.0
Jamie Pushor	D		4	18:12	1	2	3	1	0	0	0	0	2	50.0
Cale Hulse +	D		27	15:04	0	3	3	-9	43	0	0	0	27	0.0
Francois Beauchemir	า *+ D		11	17:16	0	2	2	-6	11	0	0	0	16	0.0
Peter Sarno	C		1	10:42	0	0	0	0	0	0	0	0	0	0.0
Joe Motzko *	RW		2	10:35	0	0	0	-2	0	0	0	0	3	0.0
Geoff Sanderson +	LW		2	10:53	0	0	0	-1	0	0	0	0	7	0.0
Joakim Lindstrom *	C		3	5:11	0	0	0	0	0	0	0	0	4	0.0
Cam Severson	LW		4	3:05	0	0	0	0	5	0	0	0	2	0.0
Ole-Kristian Tollefser	n* D		5	16:18	0	0	0	-2	2	0	0	0	3	0.0
Andy Delmore	D		7	15:23	0	0	0	-1	2	0	0	0	7	0.0
Ben Simon	C		13	5:38	0	0	0	-4	4	0	0	0	7	0.0
Alexandre Picard *	LW		17	9:08	0	0	0	-2	14	0	0	0	10	0.0
Steven Goertzen *	RW		39	8:31	0	0	0	-17	44	0	0	0	23	0.0
TOTALS			82		21	5 357	572		1,392	64	10	27	2,250	9.6
GOALTENDERS		GP	MIN	w	L	OT SO	GA	SA	sv	GAA	SV%	Α	PTS	PIM
Martin Prusek		9	373	3	3	0 0	20	165	145	3.21	.879	0	0	0
Pascal Leclaire *		33	1,804	11	15	3 0	97	1,084	987	3.23	.910	1	1	2
Marc Denis		49	2,786	21	25	1 1	151	1,505	1,354	3.25	.900	1	1	2
TOTALS		82	4,963	35	43	4 1	268	2,754	2,486	3.24	.903	2	2	4

2005-06 SEASON NOTES

- Completed their fifth season in the National Hockey League with a 35-43-4 record (74 pts.), finishing third in the Central Division, 13th in the Western Conference and 25th in the NHL.
- Set franchise records for wins, home wins (23), road wins (12) and points in a season.
- Club won a franchise record six consecutive games from Mar. 24-Apr. 3 (3-2 vs. Calgary on Mar. 24; 5-4 at Detroit on Mar. 25; 4-1 vs. San Jose on Mar. 28; 4-2 at St. Louis on Mar. 31; 5-2 vs. Chicago on Apr. 1; 3-1 at Nashville on Mar. 3).
- Scored 10 shorthanded goals, which ranked 14th-T in the NHL. The club scored six goals at home (10th-T in NHL) and four on the road (16th-T in NHL). The 10 goals are the second-most in club history (12 in 2002-03), while the six scored at home are a new club record (4 in 2002-03).
- Were 14-4 in games decided in overtime (6-1) or a shootout (8-3), leading the NHL in winning percentage (.777) and ranking second in OT/SO wins (Dallas, 15). The club was 8-0 at home, the only team in NHL without a OT/SO loss at home, while the six wins in overtime tied the club record set in 2003-04.
- The Blue Jackets were the best team in the NHL in games decided in overtime or shootouts since Jan. 1, 2004, posting a record of 20-0-9 and a winning percentage of .845.
- Completed the first half of 2005-06 with a record of 12-27-2 (26 pts.) and were 8-11-0 at home and 4-16-2 on the road. Over the second half of the season, the club posted a 23-16-2 mark (48 pts.) and was 15-7-0 at home and 8-9-2 on the road. In the second half, Columbus ranked eighth in the NHL and fifth-T in the Western Conference in wins (Detroit 30) and 14th and eighth, respectively, in points (Detroit 65).
- The Blue Jackets ranked third in the NHL by earning 21 points in games in which they trailed after two periods (9 wins, 3 SO losses), trailing only Dallas (27, 12-3) and Edmonton (22, 9-4). The club won nine games when trailing after two periods this season, which is more than in the club's first four seasons combined (six).
- Left wing Rick Nash tallied 31 goals and led the club in goals for the second-straight season, despite missing 28 games due to injury. He improved his plus/minus rating by 40 from 2003-04 (-35 to 5). He had 1-1-2 vs. Chicago on Apr. 15 to become the first player since 2000-01 (Mario Lemieux, 35 goals in 43 games), and just the fifth in the last 10 years, to record 30 goals in a season when playing in fewer than 60 games. Collected his first career hat trick at Detroit on Apr. 7.

CM	DATE	ODDONENT	DECLUT	DECORD	CCODE	CDI COMI CCOREDO	W/T COAL	20	DI	CE CA	W/I COALIE	ATTN
GM 1	DATE 10/5	OPPONENT at WSH	RESULT L	RECORD 00-01-00	SCORE 2-3	CBJ GOAL SCORERS 49.49	W/T GOAL Zubrus	PP 0-9	PK 6-8	SF-SA 37-19	W/L GOALIE Kolzig/Leclaire	ATTN. 16,325
2	10/3	CGY	L	00-01-00	2-3 1-3	49,49 10p	Langkow	1-5	6-8 8-8	20-38	Kiprusoff/Denis	18,136+
3	10/7	at CHI	W	01-02-00	3-2	25,4p,45	Shelley	1-4	7-8	27-32	Denis/Khabibulin	11,062
4	10/12	at SJS	Ĺ	01-03-00	1-4	21	Primeau	0-6	8-8	27-36	Nabokov/Denis	17,496
5	10/14	at ANA	L	01-04-00	3-4	38,4p,38p	Carney	2-9	5-6	19-36	Giguere/Leclaire	12,930
6	10/16	at LAK	L	01-05-00	1-3	13	Cammalleri	0-7	7-9	20-31	LaBarbera/Denis	17,156
7	10/21	SJS	W	02-05-00	4-1	9,25p,52,25	Chimera	1-7	6-7	25-26	Denis/Toskala	15,388
8 9	10/22 10/24	DET DET	L L	02-06-00 02-07-00	0-6 2-6	- 4 n 10	Williams	0-7 1-8	4-5 6-9	17-36 33-37	Legace/Denis Legace/Denis	18,136+ 16,098
10	10/24	NSH	OTW	03-07-00	3-2	4p,10 10,42p,52s	Datsyuk Foote	1-6	10-12	33-37 34-24	Prusek/Vokoun	15,110
11	10/28	MIN	SOW	04-07-00	2-1	52,10x	Letowski	0-5	3-3	53-28	Prusek/Fernandez	15,669
12	10/29	at MIN	L	04-08-00	1-3	9p	Burns	1-9	7-8	16-24	Fernandez/Prusek	18,568
13	11/1	at EDM	L	04-09-00	1-5	97p	Hemsky	1-4	4-6	24-35	Markkanen/Denis	16,839
14	11/3	at CGY	L	04-10-00	1-2	9	Nilson	0-4	7-7	17-31	Kiprusoff/Denis	19,289
15	11/4	at VAN	L	04-11-00	3-5	13,9p,13	Carter	1-6	4-6	24-26	Auld/Denis	18,630
16	11/9	STL EDM	W	05-11-00 05-12-00	3-1 1-3	9,9,26	Vyborny	0-3 0-5	8-9	23-25 30-21	Denis/Lalime	16,058 18,136+
17 18	11/11 11/13	LAK	L L	05-12-00	2-8	26 26,25	Pisani Frolov	0-3	1-1 6-8	29-28	Markkanen/Denis Garon/Prusek	16,130+
19	11/16	STL	Ĺ	05-13-00	0-2	-	Stempniak	0-5	5-5	36-16	Sanford/Denis	15,802
20	11/18	at DAL	Ĺ	05-15-00	3-6	4p,4p,15	Lehtinen	2-7	5-8	18-29	Turco/Prusek	18,532
21	11/20	at PHX	L	05-16-00	1-5	17	Nagy	0-6	7-9	24-33	Leneveu/Denis	13,953
22	11/23	NSH	L	05-17-00	2-4	13,27p	Legwand	1-6	7-8	37-41	Mason/Leclaire	15,833
23	11/25	COL	L	05-18-00	0-5	-	Svatos	0-1	2-4	35-34	Aebischer/Leclaire	18,136+
24	11/26	at STL	W	06-18-00	4-3	27,22,17,47p	Johnson	1-3	4-5	19-34	Prusek/Sanford	15,002
25	11/30	at MIN	SOW	07-18-00	3-2	10,15,40x	Balastik	0-4	3-4	31-34	Leclaire/Roloson	18,568
26 27	12/1 12/8	at STL NYI	L SOW	07-19-00 08-19-00	1-4 4-3	40p 13p,52p,91p,9x	Wideman Vyborny	1-8 3-7	8-11 8-10	26-44 27-40	Lalime/Leclaire Leclaire/DiPietro	12,307 15,728
28	12/8	at ATL	L	08-19-00	2-5	40p,13	Petrovicky	1-5	5-6	28-31	Garnett/Leclaire	14,260
29	12/11	NJD	oTW	09-20-00	3-2	13,13p,4	Berard	1-5	7-7	39-30	Denis/Brodeur	17,157+
30	12/13	PHI	L	09-21-00	1-3	38p	Forsberg	1-8	5-5	24-31	Esche/Denis	16,263
31	12/15	at CAR	L	09-22-00	1-2	20	Brind'Amour	0-4	6-7	26-32	Gerber/Leclaire	11,069
32	12/17	at NSH	L	09-23-00	3-7	61p,38s,9	Sullivan	1-4	8-9	26-32	Vokoun/Denis	16,020
33	12/20	at DET	SOL	09-23-01	3-4	61,15p,13	Williams	1-5	7-7	33-38	Osgood/Leclaire	20,066
34 35	12/21 12/23	DAL NSH	L L	09-24-01 09-25-01	3-5 4-5	40,61,20 40p,15,40p,25s	Barnes Hall	0-8 2-10	6-7 4-7	26-35 39-22	Hedberg/Leclaire Vokoun/Denis	16,859 16,330
36	12/23	CHI	OTW	10-25-01	4-3 4-3	97p,52s,13,40	Balastik	1-8	7-8	39-22 32-45	Denis/Khabibulin	17,441
37	12/28	ANA	W	11-25-01	1-0	25	Chimera	0-10	4-4	42-40	Denis/Giguere	17,387+
38	12/30	at CHI	W	12-25-01	3-2	49,13,61	Nash	0-3	4-5	21-43	Denis/Anderson	13,229
39	12/31	at DET	L	12-26-01	2-5	61,25	Samuelsson	0-5	4-6	15-43	Osgood/Denis	20,066
40	1/5	at SJS	L	12-27-01	3-6	61p,20,61p	Stevenson	2-4	3-5	31-39	Toskala/Denis	15,275
41	1/7	at COL	SOL	12-27-02	2-3	91,61	Tanguay	0-2	5-7	21-48	Aebischer/Leclaire	18,007
42 43	1/8 1/11	at PHX PIT	W W	13-27-02 14-27-02	5-2	97,61,4p,4p,4p	Berard	3-4 2-6	8-9 8-8	15-34 32-29	Denis/Joseph	14,436
43 44	1/11	at TBL	VV L	14-27-02	6-1 2-4	61,9,13p,40p,40,91 13p,9	Vyborny St. Louis	2-6 1-3	6-6	32-29 24-39	Leclaire/Sabourin Burke/Denis	18,136 20,425
45	1/13	at FLA	OTW	15-28-02	5-4	61,9,91,25,9p	Vyborny	1-8	6-7	23-52	Leclaire/Luongo	17,991
46	1/16	NYR	W	16-28-02	4-3	25,9p,45,61	Nash	1-3	1-1	32-36	Denis/Weekes	16,355
47	1/18	DET	L	16-29-02	0-4	-	Holmstrom	0-7	5-7	26-41	Osgood/Leclaire	17,089
48	1/20	STL	SOW	17-29-02	4-3	13p,9s,38,61x	Nash	1-4	7-7	35-44	Denis/Sanford	17,268
49	1/21	at NSH	L	17-30-02	2-7	10s,4p	Perrault	1-4	4-7	29-48	Vokoun/Leclaire	15,416
50	1/24	VAN	W W	18-30-02	6-5	25,38p,13p,4p,38p,10	Letowski	4-9	4-6	43-33	Denis/Auld	16,192
51 52	1/27 1/28	MIN	W	19-30-02 20-30-02	4-3 4-3	6,4p,61,91	Fedorov Vyborny	1-9 1-3	4-6 6-9	25-28 24-27	Leclaire/Roloson	17,153 18 136
52 53	2/1	NSH at CGY	SOW	21-30-02	2-1	9,61p,15s,9 13p,40x	Balastik	1-5	2-2	20-37	Denis/Vokoun Denis/Kiprusoff	18,136 19,289
54	2/2	at EDM	SOW	22-30-02	2-1	13,25x	Chimera	0-4	6-6	19-28	Denis/Markkanen	16,839
55	2/6	at VAN	L	22-31-02	4-7	61,13p,97,61p	Sedin	2-9	6-11	33-38	Auld/Denis	18,630
56	2/8	LAK	W	23-31-02	7-4	10,10,40p,25,9p,91,25	Vyborny	2-5	3-3	36-27	Denis/Garon	16,162
57	2/10	COL	Ļ	23-32-02	1-4	38	Svatos	0-2	1-3	29-27	Budaj/Denis	18,136+
58	2/11	at NSH	L	23-33-02	2-5	61,13	Upshall	0-4	4-6	25-36	Vokoun/Denis	17,113
59 60	3/2 3/4	at COL at LAK	L L	23-34-02 23-35-02	0-1 2-3	- 13,13	Clark Cammalleri	0-6 0-6	6-7 6-7	24-40 26-35	Aebischer/Leclaire Garon/Denis	18,007 17,238
61	3/4	at ANA	SOW	24-35-02	3-2	40p,13p,61x	Nash	2-9	5-6	34-45	Leclaire/Giguere	16,124
62	3/7	CHI	L	24-36-02	1-3	27	Sharp	0-4	4-4	28-44	Anderson/Denis	16,137
63	3/9	PHX	W	25-36-02	5-4	61p,38,13,20,25	Chimera	1-7	4-5	30-33	Leclaire/Joseph	17,066
64	3/11	EDM	OTW	26-36-02	4-3	10,91,13,97	Klesla	0-6	4-6	31-27	Denis/Roloson	18,136+
65	3/13	at STL	OTL	26-36-03	2-3	61,25	Backman	0-4	5-7	30-31	Lalime/Leclaire	12,130
66	3/15	at CHI	L	26-37-03	2-3	45,61p	Calder	1-5	3-3	35-29	Khabibulin/Denis	10,130
67	3/17	VAN	L	26-38-03	2-3	6p,27	Morrison	1-6	3-5	24-33	Auld/Leclaire	16,163
68 69	3/19 3/21	ANA PHX	L L	26-39-03 26-40-03	3-4 2-5	13p,49,61	Lupul Doan	1-9 1-4	5-6 4-5	28-29 33-36	Giguere/Denis Joseph/Leclaire	16,519 15,581
70	3/21	CGY	W	27-40-03	3-2	52p,91 27,13,25	Chimera	0-7	4-3 7-8	28-28	Denis/Kiprusoff	17,041
71	3/25	at DET	SOW	28-40-03	5-4	97,9,61,27,40x	Balastik	0-7	3-3	27-44	Leclaire/Osgood	20,006
72	3/28	SJS	W	29-40-03	4-1	61,61p,42,27	Nash	1-2	5-5	23-29	Denis/Toskala	16,094
73	3/31	at STL	W	30-40-03	4-2	40,25,61,61p	Nash	1-4	6-6	20-30	Leclaire/Lalime	14,101
74	4/1	CHI	W	31-40-03	5-2	13,42,40,42p,9s	Balastik	1-7	6-7	24-29	Denis/Anderson	17,394
75	4/3	at NSH	W	32-40-03	3-1	27s,25,42	Chimera	0-8	9-10	28-37	Leclaire/Mason	12,073
76	4/7	at DET	SOL	32-40-04	5-6	61p,42,49,61,61	Holmstrom	1-3	2-3	23-36	Legace/Denis	20,066
77 78	4/8 4/11	DET at DAL	L L	32-41-04 32-42-04	2-4 2-3	38,27 15,91	Williams Svoboda	0-2 0-4	4-4 5-7	29-30 17-26	Osgood/Leclaire Turco/Denis	18,136+ 18,543
76 79	4/11	STL	W	33-42-04	2-3 4-1	91p,42,47,27	Hartigan	1-7	5-7 5-5	31-27	Leclaire/Bacashihua	16,262
80	4/15	CHI	W	34-42-04	5-2	49,42,9,9,61	Vyborny	0-4	2-2	29-36	Denis/Khabibulin	16,555
81	4/16	at CHI	L	34-43-04	3-4	9,61p,91s	Calder	1-5	9-11	16-41	Anderson/Leclaire	10,733
82	4/18	DAL	W	35-43-04	5-4	9,10,5,42p,91p	Fedorov	2-5	4-5	31-36	Denis/Hedberg	17,103

General Manager: [Doug Ma	acLean	Head Co	ach: Dou	g MacLe	ean / Gera	d Gallant	Captai	1: Luke Ri	chardson							
PLAYER	POS		GP	TOI	G	Α	PTS	+/	- р	IM I	PP 9	Н	GW	(ŝΤ	S	S %
Rick Nash	LW		80	17:37	41	16	57	-3				0	7		2	269	15.2
David Vyborny	RW		82	20:22	22	31	53	-2				4	2		0	158	13.9
Nikolai Zherdev *	LW		57	16:10	13	21	34	-1				0	1		0	137	9.5
Todd Marchant	C		77	20:38	9	25	34	-1				0	2		0	163	5.5
Trevor Letowski	RW		73	16:19	15	17	32	-1			4	0	1		0	126	11.9
Geoff Sanderson +	LW		67	16:20	13	16	29	_9			5	0	1		0	191	6.8
Anders Eriksson	D		66	20:42	7	20	27	-6		18	2	0	1		1	84	8.3
Andrew Cassels	C		58	19:17	6	20	26	-2				0	0		1	91	6.6
Manny Malhotra	C	CBJ	56	14:47	12	13	25	_5		24	1	0	2		0	103	11.7
,		TOT	65	13:48	12	13	25	-7		28	1	0	2		0	107	11.2
Brian Holzinger	C	CBJ	13	15:17	1	0	1	-4		2	0	0	0		0	14	7.1
J		TOT	74	16:33	7	15	22	-3	1 4	40	1	1	1		0	96	7.3
Jaroslav Spacek	D		58	23:26	5	17	22	-1	3 4	45	2	1	2		0	108	4.6
Tyler Wright	C		68	14:34	9	9	18	-1	9 (53	2	0	3		0	109	8.3
Darryl Sydor	D		49	21:54	2	13	15	-1	9 2	26	1	0	0		0	80	2.5
Rostislav Klesla	D		47	18:19	2	11	13	-1	5 2	27	0	0	1		0	74	2.7
Alexander Svitov	C	CBJ	29	12:39	2	6	8	-8				0	0		0	36	5.6
		TOT	40	11:43	2	9	11	-8				0	0		0	52	3.8
Lasse Pirjeta +	C		57	10:46	2	8	10	-6				0	0		0	78	2.6
Derrick Walser	D		27	18:23	1	8	9	-6	_		•	0	0		0	35	2.9
Aaron Johnson *	D		29	15:01	2	6	8	-2			-	0	1		0	33	6.1
Duvie Westcott	D		34	21:10	0	7	7	-1			-	0	0		0	43	0.0
Jody Shelley	LW		76	7:14	3	3	6	-1		28	-	0	0		0	62	4.8
Luke Richardson	D		64	20:07	1	5	6	-1			-	0	1		0	34	2.9
Mark Hartigan *	C		9	16:18	1	3	4	-2		-	-	0	0		0	15	6.7
Espen Knutsen	C		14	15:27	0	4	4	-5			-	0	0		0	11	0.0
Scott Lachance	D		77	18:58	0	4	4	-2			-	0	0		0	35	0.0
David Ling	RW		50	7:45	1	2	3	-3		-	-	0	0		0	45	2.2
Tim Jackman *	RW		19	9:55	1	2	3	-7			-	0	0		0	18	5.6
Kent McDonell *	RW		29	10:17	1	2 0	3	-7	-			0	0		0	23	4.3
Andrej Nedorost	LW C		9	13:02	2 1		2	0 -1				0 0	0		0	16 4	12.5
Brad Moran * Todd Rohloff +	D		2 24	10:03 19:14	0	1 2	2 2	- I -1			-	0	0		0	4 16	25 0.0
Donald MacLean	C		2 4 4	19:14 11:41	1	0	1	-1 -1	_	-	-	0	0		0	10	10
Dan Fritsche *	C		4 19	8:24	1	0	1	- I		-	-	0	0		0	10	5.3
Jeremy Reich *	C		9	7:38	0	1	1	-3			-	0	0		0	3	0.0
Darrel Scoville	D		8	7.36 19:14	0	1	1	-4			-	0	0		0	5	0.0
Zenith Komarniski *	D		2	14:48	0	0	0	0		-	-	0	0		0	1	0.0
Mike Pandolfo *	LW		3	8:18	0	0	0	-2				0	0		0	3	0.0
Greg Mauldin *	C		6	8:47	0	0	0	-2 -2		-	-	0	0		0	6	0.0
Joe Motzko *	RW		2	7:15	0	0	0	0		•	-	0	0		0	1	0.0
Jamie Pushor +	D		7	13:12	0	0	0	-2		-	-	0	0		0	6	0.0
J-L Grand-Pierre +	RW		16	7:25	Ö	0	0	-3				0	0		0	15	0.0
TOTALS	1100		82	7.23	198	331	529	-				6	28		4	2,535	7.8
GOALTENDERS		GP	MIN	w	L	ОТ	so	GA	SA	SV	GAA	SV	%	Α	1	PTS	PIM
Marc Denis		66	3,796	21	36	7	5	162	1,970	1,808	2.56	.91	8	2		2	10
Fred Brathwaite		21	1,050	4	11	1	0	59	574	515	3.37	.89	7	0		0	2
Pascal Leclaire *		2	119	0	2	0	0	7	69	62	3.52	.89		0		0	0
TOTALS		89	4,965	25	49	8	5	228	2,619	2,385	2.76	.91	1	2		2	12

2003-04 SEASON NOTES

- Posted a 25-45-8-4 record (62 pts.) in their fourth NHL season, finishing fourth in the Central Division, 14th in the Western Conference and 27th in the NHL
- Gerard Gallant took over as interim head coach on Jan. 1 and led the club to a 16-24-4-1 record, including a season-high and club record-tying four consecutive wins from Mar. 21-27.
- The Blue Jackets successfully killed off 287-of-337 opponent power plays for an 85.2 percent penalty killing percentage, which ranked ninth in the NHL and was the second-highest in club history. Columbus killed off 134-of-152 at home (88.2 pct./4th in NHL) and 153-of-185 on the road (82.7 pct./17th in NHL). The club finished the season by killing off 68-of-73 (93.2 pct.) over the final 17 games.
- The Blue Jackets dressed 12 different players who were born in the 1980s with those players accounting for 43.5 percent of the club's goals (77-of-177). Columbus dressed all four of its first round draft picks D Rostislav Klesla (2000), G Pascal Leclaire (2001), LW Rick Nash (2002) and RW Nikolai Zherdev (2003) for the first time vs. San Jose on Dec. 31 and all four played in their first game together at Phoenix on Feb. 20.
- Left wing Rick Nash won the Rocket Richard trophy as the NHL's leading goal scorer (41 tied with Atlanta's Ilya Kovalchuk and Calgary's Jarome Iginla), becoming the youngest player in NHL history to lead the league in goal scoring. The 19-year-old finished the season with 41-16-57 in 80 games and also led the NHL with a team-record 19 power play goals. He was the first teenager to play in the All-Star Game since Quebec's Owen Nolan (19 years, 340 days) and Pittsburgh's Jaromir Jagr (19 years, 337 days) in 1992.
- Right wing Nikolai Zherdev made his Blue Jackets debut on Dec. 2 and went on to tally 13-21-34 and 54 PIM in 57 games. He ranked in the top 10 among NHL rookies in points per game (3rd, 0.60), assists (5th), points (T-6th), power play goals (sixth-T), shots (sixth-T, 137) and goals (ninth-T) and had 1-1-2 in the YoungStars Game as part of the NHL's All-Star Weekend.
- Right wing David Vyborny led the club with four shorthanded goals, which tied for fourth in the NHL and established a new club record (Mike Sillinger 3, 2002-03). He set career marks to finish second on the club in goals and points with 22-31-53 in 82 games. He led the club in assists and was the only player to compete in every game, extending his consecutive games played streak to 162. He notched his first career hat trick on Nov. 7 vs. Atlanta, tied a team record with five points (1-4-5) on Feb. 28 vs. Colorado and was named the NHL Player of Week (Feb. 23-29).

GM	DATE	OPPONENT	RESULT	RECORD	SCORE	CBJ GOAL SCORERS	W/T GOAL	PP	PK	SF-SA	W-L GOALIE	ATTN.
1	10/9	at ATL	L	0-1-0-0	1-2	38	Tamer	0-6	7-8	27-27	Nurminen/Denis	17,918
2	10/11	NYR	W	1-1-0-0	5-0	10,9p,20,61p,5p	Letowski	3-11	3-3	36-25	Denis/Markkanen	18,136+
3	10/13	VAN	W	2-1-0-0	3-2	9p,26,61	Nash	1-4	4-4	26-29	Denis/Cloutier	16,580
4	10/16	CHI	W	3-1-0-0	2-1	61p,26p	Marchant	2-7	3-3	36-31	Denis/Thibault	16,158
5	10/18	at NSH	L	3-2-0-0	2-3	32,9p	G. Johnson	1-5	4-4	28-33	Vokoun/Brathwaite	10,499
6 7	10/22 10/23	at DET TBL	L L	3-3-0-0 3-4-0-0	1-4 0-1	61	Datsyuk Lecavalier	0-5 0-4	1-2 2-2	19-28 20-28	Legace/Denis Grahame/Denis	20,066 16,542
8	10/25	DAL	Ĺ	3-4-0-0	2-3	61p,38	Dimaio	1-8	1-1	27-34	Turco/Denis	18,136+
9	10/28	at VAN	Ĺ	3-6-0-0	3-6	9,5,61	Chubarov	0-5	1-2	19-28	Hedberg/Brathwaite	18,630
10	10/30	at EDM	OTL	3-6-0-1	3-4	61,9s,61p	Isbister	1-4	5-5	22-41	Salo/Denis	15,946
11	11/1	at CGY	L	3-7-0-1	0-3	-	Leopold	0-5	2-3	15-34	McLennan/Denis	14,539
12	11/7	ATL	W	4-7-0-1	4-2	9,8,9,9s	Vyborny	0-6	4-5	23-14	Denis/Dafoe	16,827
13	11/9	CGY	W	5-7-0-1	4-3	45p,45,25p,8p	Sanderson	3-8	5-5	28-45	Denis/Sabourin	17,957
14 15	11/11	at MTL at OTT	T	5-7-1-1 5-8-1-1	1-1 2-5	61p	Nash	1-3 1-9	5-5 7-12	36-31 17-35	Denis/Garon	18,765
16	11/13 11/14	BOS	L L	5-8-1-1 5-9-1-1	2-5 0-4	10p,9s	Hossa McGillis	0-3	7-12 1-2	17-35 24-27	Lalime/Brathwaite Potvin/Denis	15,297 18,136+
17	11/16	PHX	Ť	5-9-2-1	2-2	61p,25	Cassels	1-4	3-4	27-31	Denis/Burke	16,631
18	11/19	at DET	Ĺ	5-10-2-1	1-5	8p	Hull	1-3	4-5	38-42	Legace/Denis	20,066
19	11/20	DET	W	6-10-2-1	3-0	61,25,49	Nash	0-3	3-3	24-25	Denis/Legace	18,136+
20	11/22	NYI	W	7-10-2-1	2-1	61,26	Marchant	0-5	6-6	29-25	Brathwaite/DiPietro	16,578
21	11/25	EDM	Ţ	7-10-3-1	3-3	27,8p,10p	Dvorak	2-5	4-4	34-34	Denis/Conklin	16,465
22	11/26	at NSH	L	7-11-3-1	2-4	61,27	Orszagh	0-3	7-8	28-33	Vokoun/Denis	10,185
23 24	11/29 12/2	WSH ANA	L W	7-12-3-1 8-12-3-1	3-5 2-1	61,28,61p	Bondra Nash	1-4 2-6	1-2 3-3	28-24 32-31	Kolzig/Denis Denis/Gerber	17,158 16,525
25	12/2	NSH	L VV	8-13-3-1	2-1 2-4	9p,61p 13,61	G. Johnson	0-3	3-3 4-4	39-24	Vokoun/Denis	16,323
26	12/4	at COL	Ĺ	8-14-3-1	1-5	61	Sakic	0-6	1-4	36-38	Sauve/Denis	18,007
27	12/10	PHI	Ť	8-14-4-1	1-1	27	Kapanen	0-2	5-5	20-41	Brathwaite/Boucher	17,063
28	12/12	STL	OTL	8-14-4-2	2-3	25,61p	Weight	1-6	1-2	32-33	Johnson/Brathwaite	17,892
29	12/13	at PIT	L	8-15-4-2	3-5	23p,13,10	Holzinger	1-4	3-5	26-25	Caron/Brathwaite	11,989
30	12/16	at STL	OTL	8-15-4-3	1-2	25p	Tkachuk	1-4	3-4	27-37	Osgood/Denis	16,091
31	12/19	CGY	L	8-16-4-3	1-2	61	Lombardi	0-13	6-6	34-21	Kiprusoff/Denis	16,561
32 33	12/20 12/23	at MIN PHX	L L	8-17-4-3 8-18-4-3	2-5 1-2	8,10 61	Zyuzin Tanabe	0-5 0-5	1-1 1-2	29-35 28-26	Roloson/Denis	18,568 16,993
33 34	12/23	at CHI	W	9-18-4-3	4-1	9,27,61,9	Malhotra	0-3	2-2	33-31	Burke/Brathwaite Brathwaite/Leighton	13,517
35	12/27	DAL	Ľ	9-19-4-3	3-4	13,61,20	Matvichuk	0-3	2-3	24-18	Turco/Denis	17,419
36	12/29	STL	Ē	9-20-4-3	2-3	8p,26p	R. Johnson	2-6	4-5	25-34	Johnson/Denis	17,715
37	12/31	SJS	L	9-21-4-3	0-1		McCauley	0-4	3-3	26-29	Nabokov/Denis	18,136+
38	1/2	at TBL	W	10-21-4-3	2-0	44,27	Klesla	0-1	1-1	15-37	Denis/Grahame	13,609
39	1/3	at FLA	L	10-22-4-3	0-1	-	Weiss	0-4	3-3	42-34	Luongo/Denis	15,874
40	1/6	at COL	L	10-23-4-3	0-6	20 42 61	Blake	0-7	1-2	35-36	Aebischer/Brathwaite	18,007
41 42	1/8 1/10	at SJS at LAK	OTW T	11-23-4-3 11-23-5-3	3-2 2-2	28,42p,61p 2p,26	Nash Klatt	2-6 1-3	3-3 0-2	25-36 33-32	Denis/Nabokov Denis/Cechmanek	14,549 18,118
43	1/10	at ANA	Τ̈́	11-23-5-3	2-2	13,61	Nash	0-5	7-7	37-43	Gerber/Denis	15,559
44	1/15	at STL	Ĺ	11-24-6-3	3-5	13p,26,8	Boguniecki	1-5	2-4	26-26	Divis/Denis	17,709
45	1/16	LAK	OTW	12-24-6-3	3-2	8,61p,61	Nash	1-6	1-1	31-24	Denis/Cechmanek	17,238
46	1/18	EDM	T	12-24-7-3	4-4	9,28,13p,61p	Brewer	2-7	3-4	38-30	Denis/Conklin	18,136+
47	1/21	STL	W	13-24-7-3	3-1	26p,27,27	Malhotra	1-6	5-5	30-28	Denis/Osgood	16,242
48	1/22	at CHI	L	13-25-7-3	0-7	-	Moen	0-2	4-5	30-39	Anderson/Brathwaite	11,347
49	1/24	CHI	W	14-25-7-3	4-3	61p,27,61p,28	Wright	2-13	4-5 2-3	34-23 31-39	Denis/Anderson	18,136+
50 51	1/27 1/29	NJD NSH	L L	14-26-7-3 14-27-7-3	3-4 4-6	61p,28,41 8p,10,10p,28p	Gionta Walker	1-5 3-6	2-3 3-6	31-39	Brodeur/Denis Vokoun/Brathwaite	18,136+ 16,335
52	1/31	MIN	OTW	15-27-7-3	2-1	9p,2	Eriksson	1-3	5-5	29-32	Denis/Roloson	18,136+
53	2/2	at PHX	Т	15-27-8-3	3-3	2,9s,2	Eriksson	0-4	6-6	29-32	Denis/Boucher	12,291
54	2/4	at DAL	L	15-28-8-3	0-1	-	Arnott	0-4	4-4	18-29	Turco/Denis	18,012
55	2/11	LAK	OTW	16-28-8-3	3-2	3p,47,9	Vyborny	1-6	1-1	34-32	Denis/Cechmanek	16,221
56	2/12	at TOR	L	16-29-8-3	1-4	26	Roberts	0-3	3-5	19-28	Belfour/Denis	19,356
57 58	2/14 2/16	SJS NSH	OTL W	16-29-8-4 17-29-8-4	1-2 4-2	8 27,27p,3s,17	Sturm Spacek	0-4 1-5	4-4 4-4	24-50 23-34	Nabokov/Denis Denis/Vokoun	18,136+ 17,340
59	2/18	at ANA	L	17-29-8-4	1-3	27,27p,33,17 8	Prospal	0-5	5-5	20-34	Giguere/Denis	12,898
60	2/10	at PHX	Ĺ	17-31-8-4	2-3	10,3	Langkow	0-6	5-6	28-31	Pelletier/Leclaire	14,327
61	2/21	at LAK	Ĺ	17-32-8-4	3-4	45,61,61	Laperriere	0-4	5-6	21-42	Huet/Denis	18,118
62	2/23	at SJS	L	17-33-8-4	2-4	44,2	Cheechoo	0-3	4-5	26-38	Nabokov/Leclaire	14,886
63	2/25	CHI	L	17-34-8-4	3-4	9,2,28p	Calder	1-5	4-4	42-28	Anderson/Denis	17,220
64	2/27	at CHI	W	18-34-8-4	4-3	46,9p,8,22	Richardson	1-5	4-6	29-36	Brathwaite/Leighton	12,477
65	2/28	COL	OTW	19-34-8-4	5-4	9p,8,13p,27,3p	Spacek	3-7	4-5	44-36	Denis/Sauve	18,136+
66 67	3/2 3/3	at CAR at DAL	W L	20-34-8-4 20-35-8-4	3-0 2-4	61p,10,27	Nash Guerin	1-4 2-3	4-4 3-3	17-25 17-36	Denis/Weekes Tugnutt/Denis	9,839 18,008
68	3/3 3/6	VAN	Ĺ	20-33-6-4	0-4	61p,61p	Ohlund	2-3 0-6	3-3 2-2	32-24	Hedberg/Denis	18,136+
69	3/8	CAR	Ĺ	20-37-8-4	1-4	61p	Cole	1-5	3-4	28-38	Irbe/Brathwaite	16,411
70	3/11	DET	Ĺ	20-38-8-4	2-4	10,13	Hull	0-5	4-4	33-35	Joseph/Denis	18,136+
71	3/13	at STL	L	20-39-8-4	3-5	16,10,10	Tkachuk	0-3	3-5	22-32	Osgood/Denis	19,661
72	3/14	at MIN	L	20-40-8-4	2-3	9p,10p	Daigle	2-2	6-6	21-30	Fernandez/Denis	18,568
73	3/16	at EDM	L	20-41-8-4	2-3	16,25	Moreau	0-4	3-3	23-27	Conklin/Denis	16,839
74 75	3/18	at CGY	L	20-42-8-4	0-2	- 10 61 12 26 12	Lombardi	0-7	4-4	23-35	Kiprusof/Denis	17,479
75 76	3/21	at VAN	W	21-42-8-4	5-4	19,61,13,26p,13	Zherdev	1-3	6-6	23-31	Denis/Hedberg	18,630
76 77	3/24 3/26	MIN ANA	W W	22-42-8-4 23-42-8-4	2-0 3-1	47,61 9,28,13	A. Johnson Wright	0-2 0-4	8-8 4-5	23-20 29-44	Denis/Roloson Brathwaite/Gerber	17,732 18,136+
77 78	3/20	at NSH	OTW	24-42-8-4	3-1	61,13p,28	Wright	1-5	7-7	32-37	Denis/Vokoun	17,113
79	3/29	at BUF	L	24-43-8-4	0-6	-	Kalinin	0-5	3-3	23-39	Biron/Brathwaite	15,263
80	3/31	DET	L	24-44-8-4	2-3	10,36	Lang	0-7	1-1	32-30	Legace/Denis	18,136+
81	4/2	COL	L	24-45-8-4	2-4	13p,3	Svatos	1-5	3-4	39-40	Aebischer/Denis	18,136+
82	4/3	at DET	W	25-45-8-4	4-1	2p,61,10,9	Nash	1-2	4-4	17-33	Denis/Legace	20,066

PLAYER	POS		GP	TOI	G	Α	PTS	-	/-	PIM	PP		SH	GW	G.	ΓЅ	S %
Ray Whitney	LW		81	21:00	24	52	76		26	22	8		2	2	1	235	10.2
Andrew Cassels	C		79	19:51	20	48	68		4	30	9		1	5	0	113	17.7
Geoff Sanderson	LW		82	18:43	34	33	67		4	34	15		2	2	0	286	11.9
David Vyborny	RW		79	16:20	20	26	46	1	2	16	4		1	4	0	125	16.0
Jaroslav Spacek	D		81	24:47	9	36	45	-3	23	70	5		0	1	0	166	5.4
Mike Sillinger	C		75	19:08	18	25	43	-)	21	52	9		3	3	0	128	14.1
Rick Nash *	LW		74	13:56	17	22	39	-3	27	78	6		0	2	0	154	11.0
Tyler Wright	C		70	16:07	19	11	30	-3	25	113	3		2	3	0	108	17.6
Grant Marshall +	RW		66	13:56	8	20	28		8	71	3		0	2	0	96	8.3
Lasse Pirjeta	LW		51	11:28	11	10	21	-	4	12	2		0	2	0	80	13.8
Derrick Walser *	D		53	14:51	4	13	17	-	9	34	3		0	2	0	86	4.7
Rostislav Klesla	D		72	18:45	2	14	16	-3	22	71	0		0	0	0	89	2.2
Sean Pronger	C		78	11:31	7	6	13	-3	26	72	1		0	0	0	67	10.4
Luke Richardson	D		82	23:31	0	13	13	_'	16	73	0		0	0	0	56	0.0
Espen Knutsen	C		31	16:44	5	4	9		15	20	3		0	1	0	28	17.9
Matt Davidson *	RW		34	11:48	4	5	9		12	18	0		0	0	0	28	14.3
Hannes Hyvonen	RW		36	10:02	4	5	9		11	22	0		0	0	0	48	8.3
Duvie Westcott *	D		39	18:40	0	7	7	-	3	77	0		0	0	0	27	0.0
David Ling	RW		35	7:56	3	2	5	-	6	86	0		0	0	0	37	8.1
Jody Shelley	LW		68	6:07	1	4	5	-	5	249	0		0	0	0	39	2.6
Tomi Kallio	RW		12	14:52	1	2	3	-	7	8	0		0	0	0	20	5.0
Darren Van Impe	D		14	18:28	1	1	2	-	6	10	0		1	0	1	11	9.1
J-L Grand-Pierre	D		41	13:38	1	0	1	-	6	64	0		0	0	0	32	3.1
Andrej Nedorost *	C		12	9:15	0	1	1	-	6	4	0		0	0	0	10	0.0
Jamie Allison	D		48	11:56	0	1	1	-	15	99	0		0	0	0	23	0.0
Scott Lachance	D		61	20:00	0	1	1	-2	20	46	0		0	0	0	35	0.0
Mathieu Darche	LW		1	6:57	0	0	0	-	1	0	0		0	0	0	0	0.0
Darrel Scoville	D		2	14:30	0	0	0)	4	0		0	0	0	1	0.0
Kent McDonell *	RW		3	8:40	0	0	0	-	1	0	0		0	0	0	4	0.0
Blake Bellefeuille *	C		3	7:00	0	0	0)	0	0		0	0	0	0	0.0
Kevin Dineen	RW		4	10:40	0	0	0)	12	0		0	0	0	7	0.0
Paul Manning *	D		8	13:02	0	0	0)	2	0		0	0	0	4	0.0
TOTALS			82		213	362	575		1	,498	71		12	29	2	2,143	9.9
GOALTENDERS		GP	MIN	w	L	ОТ	so	GA	SA	S	v	GAA	SV%		Α	PTS	PIM
Marc Denis		77	4,511	27	41	8	5	232	2,404	2,1	72	3.09	.903		0	0	6
Jean-Francois Labbe		11	451	2	4	0	0	27	233	20)6	3.59	.884		0	0	2
TOTALS		82	4,984	29	45	8	5	263	2,641	2,3	78	3.17	.900		0	0	8

2002-03 SEASON NOTES

- Posted 29-42-8-3 record (69 pts.) in their third NHL season, finishing fifth in the Central Division, 15th in the Western Conference and 28th in the NHL under head coaches Dave King and Doug MacLean. The club went 14-20-4-2 under King and 15-22-4-1 with MacLean.
- Set franchise record with 29 wins, surpassing inaugural season total of 28, while the club's 69 points represented a 12-point improvement from 2001-02 and fell just two shy of the club record of 71 set in 2000-01.
- Established franchise record for home wins and points in a season after registering 20-14-5-2 record (47 pts.) at Nationwide Arena. The Jackets set a franchise record regulation unbeaten streak at home from Jan. 20-Feb. 12 (4-0-2-0) and also had a five-game streak from Oct. 27-Nov. 9 (4-0-0-1). The club averaged 17,744 fans per game, including 23 sellouts.
- Won three consecutive road games for the first time in franchise history (2-1 at Minnesota on Jan. 8, 3-2 at Vancouver on Jan. 10 and 7-2 at Calgary on Jan. 11).
- Despite being the last team in the NHL to record a overtime win in 2002-03 (2-1 at Montreal on Feb. 13), Columbus finished the campaign with a 5-1-2 record in its last eight overtime contests and 4-3-8 overall.
- Netted a franchise record 71 power play goals and finished fourth in the NHL in penalty killing on home ice with a 86.5% success rate. The club also set a record with 12 shorthanded goals, tying for second best in the League. Mike Sillinger led the club with three shorthanded tallies and finished tied for second in the NHL with six shorthanded points.
- Goaltender Marc Denis set the NHL record for minutes played with 4,511 in 77 games, surpassing the mark of 4,433 set by New Jersey's Martin Brodeur in 1995-96. He also led the NHL in appearances, shots faced (2,404) and saves (2,172). His 77 games are tied for second on the all-time list, trailing only St. Louis' Grant Fuhr who appeared in 79 during the 1995-96 campaign. He had consecutive games started streaks of 21 (Nov. 27-Jan. 10), 20 (Oct. 10-Nov. 22), 16 (Jan. 13-Feb. 19) and 15 (Feb. 23-Mar. 24). He failed to start in consecutive games just once this season (Mar. 25 at Los Angeles and Mar. 28 at Edmonton).
- Left wing Ray Whitney became the second Blue Jacket to appear in the NHL All-Star Game. He tallied 24-52-76 in 81 games to set club records for points, assists and multi-point games (19) in a season. Whitney tied for first in the NHL with 34 power play assists.
- Left wing Geoff Sanderson topped the 30-goal mark for the sixth time in his NHL career and second time with the Blue Jackets. He established a team record with 34 goals.
- Defenseman Jaroslav Spacek shattered the club record for points by a defenseman by collecting 9-36-45 in 81 games.
- Center Tyler Wright became the first Jacket to net multiple hat tricks in a season, notching three-goal games on Oct. 27 vs. Los Angeles and Mar. 20 vs. Toronto.

GM	DATE	OPPONENT	RESULT	RECORD	SCORE	CBJ GOAL SCORERS	W/T GOAL	PP	PK	SF-SA	W-L GOALIE	ATTN.
1	10/10	CHI	W	1-0-0-0	2-1	61,16p	Sillinger	1-6	6-7	33-32	Denis/Thibault	18,136+
2	10/12	at NJD	L	1-1-0-0	2-3	19p,34	Elias	1-6	9-9	20-23	Brodeur/Denis	17,098
3	10/14	PHX	L	1-2-0-0	2-4	21p,3	Wilson	1-11	6-9	32-36	Boucher/Denis	18,136+
4	10/17	at STL	L	1-3-0-0	1-7	3p	Boguniecki	1-5	6-10	23-33	Divis/Denis	14,708
5	10/19	FLA	W	2-3-0-0	4-1	29p,9,25p,8	Vyborny	2-4	6-6	22-27	Denis/Luongo	17,424
6 7	10/23 10/25	TBL SJS	T L	2-3-1-0 2-4-1-0	2-2 4-5	8,8p 29p,14p,14,24	Andreychuk Damphousse	1-8 2-4	5-6 5-6	26-27 24-38	Hodson/Labbe Kiprusoff/Denis	17,306 16,802
8	10/23	LAK	W	3-4-1-0	4-3 5-1	8,28,24,28s,28p	Wright	1-6	3-0 4-4	33-25	Denis/Storr	17,106
9	10/29	at CHI	Ľ	3-5-1-0	2-3	3.21	Arnason	0-3	4-4	22-22	Thibault/Denis	10,203
10	11/1	DAL	W	4-5-1-0	4-2	14,16p,25p,28	Cassels	2-8	7-7	28-40	Denis/Tugnutt	17,203
11	11/3	BUF	W	5-5-1-0	3-2	28,25p,23p	Walser	2-7	5-5	26-32	Denis/Biron	18,136+
12	11/5	WSH	OTL	5-5-1-1	3-4	8p,28p,14p	Bondra	3-7	2-3	29-37	Charpentier/Denis	16,532
13	11/7	at STL	W	6-5-1-1	5-2	8,23p,25p,14,25s	Cassels	2-6	5-5	31-28	Denis/Brathwaite	17,278
14	11/9	NYR	W	7-5-1-1	6-3	61,24,61,8,19,28s	Sanderson	0-4	6-6	25-34	Denis/Blackburn	18,136+
15 16	11/12 11/14	at COL ANA	L L	7-6-1-1 7-7-1-1	4-5 2-3	16s,8p,8p,3	Reinprecht Rucchin	2-4 1-4	6-7 2-3	35-51 28-44	Roy/Denis Giguere/Denis	18,007 17,398
17	11/14	at NSH	T	7-7-1-1 7-7-2-1	2-3 1-1	8p,28 8	Legwand	0-1	3-3	25-34	Denis/Dunham	14,730
18	11/17	at DAL	OTL	7-7-2-2	2-3	8,14	Turgeon	0-1	4-4	15-42	Turco/Denis	18,532
19	11/20	STL	W	8-7-2-2	3-2	16p,29p,9	Vyborny	2-6	6-6	20-28	Denis/Barrasso	18,136
20	11/22	at BUF	L	8-8-2-2	4-5	14s,23,9,20	Pátrick	0-6	6-6	21-33	Miller/Denis	15,711
21	11/23	at OTT	L	8-9-2-2	2-5	9,41	Hossa	0-2	3-3	39-30	Prusek/Labbe	15,684
22	11/27	EDM	L	8-10-2-2	1-3	61	Smyth	0-3	2-3	16-19	Salo/Denis	17,745
23	11/29	at NYI	W	9-10-2-2	4-2	14,25,14,61	Whitney	0-4	5-6	28-31	Denis/Osgood	14,625
24	11/30	CAR	L	9-11-2-2	2-4	41,9p	Cole	1-4	4-5	27-42	Irbe/Denis	18,136
25 26	12/3 12/6	at NYR at SJS	L L	9-12-2-2 9-13-2-2	3-5 2-3	9,41,25p	Lindros Damphousse	1-4 1-7	4-4 3-4	31-35 30-23	Blackburn/Denis Nabokov/Denis	17,802 17,496
27	12/0	at LAK	W	10-13-2-2	2-3 4-2	8s,8p 61p,14,23p,28	Walser	2-7	5- 4 6-6	25-30	Denis/Potvin	18,118
28	12/7	at PHX	T	10-13-2-2	3-3	8,61,3	Radivojevic	0-4	6-7	22-41	Denis/Boucher	9,639
29	12/12	NJD	ŵ	11-13-3-2	4-2	25p,14p,9,28	Vyborny	2-5	3-3	29-42	Denis/Brodeur	18,136+
30	12/14	at DET	L	11-14-3-2	4-6	20,8,28,45	Fedorov	0-5	1-1	22-34	Joseph/Denis	20,058
31	12/19	CGY	W	12-14-3-2	3-0	20,17,20p	Pirjeta	1-4	6-6	27-29	Denis/Turek	17,230
32	12/20	at CHI	L	12-15-3-2	1-3	19	Sullivan	0-6	4-4	29-30	Thibault/Denis	14,389
33	12/23	DET	L	12-16-3-2	0-1	-	Draper	0-5	4-4	33-28	Joseph/Denis	18,136+
34	12/26	at DET	L	12-17-3-2	2-4	16s,16	Woolley	0-6	4-4	26-35	Joseph/Denis	20,058
35 36	12/28 12/29	STL at STL	L L	12-18-3-2 12-19-3-3	1-6 2-5	8 8s,8	Mellanby Rucinsky	0-4 0-5	2-3 2-4	27-32 26-38	Johnson/Denis Johnson/Denis	18,136+ 19,794
37	12/23	PIT	W	13-19-3-3	5-2	16,9p,25p,8p,25	Cassels	3-8	5-6	34-32	Denis/Hedberg	18,136+
38	1/3	at WSH	Ť	13-19-4-2	2-2	14s,9	Gonchar	0-7	3-4	28-32	Denis/Charpentier	14,602
39	1/4	PHX	W	14-19-4-2	2-0	16,19	Sillinger	0-4	3-3	25-23	Denis/Pelletier	18,136+
40	1/6	NSH	L	14-20-4-2	1-5	16	Legwand	0-4	4-6	22-34	Vokoun/Denis	17,082
41	1/8	at MIN	W	15-20-4-2	2-1	8,29	Marshall	0-4	4-4	26-19	Denis/Roloson	18,568
42	1/10	at VAN	W	16-20-4-2	3-2	8,61p,28	Wright	1-4	4-5	24-29	Denis/Cloutier	18,422
43	1/11	at CGY	W	17-20-4-2	7-2	19,25p,29,61p,9,20,20	Marshall	2-6	6-7	25-30	Labbe/Turek	14,827
44 45	1/13 1/15	at EDM ANA	L L	17-21-4-2 17-22-4-2	5-8 3-4	61,16,14p,24,9 29,25,16	Laraque Valicevic	1-2 0-8	1-2 2-2	16-40 30-32	Salo/Denis Giguere/Denis	16,057 17,385
46	1/13	at BOS	Ĺ	17-22-4-2	2-7	25,3p	Girard	1-4	3-6	24-45	Shields/Denis	16,630
47	1/10	CHI	w	18-23-4-2	5-1	19,9,61p,14,29	Vyborny	1-5	3-3	26-38	Denis/Thibault	17,483
48	1/22	at DAL	Ĺ	18-24-4-2	2-4	43,16p	Young	1-4	6-6	19-26	Tugnutt/Denis	18,532
49	1/23	at COL	L	18-25-4-2	0-5	=	Morris	0-4	4-7	18-37	Roy/Denis	18,007
50	1/25	NYI	W	19-25-4-2	4-1	25p,20p,16p,28	Pirjeta	3-4	1-2	26-30	Denis/Snow	18,136+
51	1/28	COL	T	19-25-5-2	2-2	20,29	Tanguay	0-3	4-4	19-36	Denis/Roy	18,136+
52	1/30 2/5	NSH VAN	W	20-25-5-2	2-1	28,21 9,28,16p,27s	Knutsen Jokela	0-3	4-5	19-34	Denis/Vokoun Denis/Skudra	17,256 17,106
53 54	2/3 2/8	at NSH	T L	20-25-6-2 20-26-6-2	4-4 2-3	9,28,16p,27s 21p,9p	Legwand	1-7 2-6	5-6 5-6	28-40 17-39	Vokoun/Denis	15,186
55	2/12	SJS	W	21-26-6-2	1-0	61	Nash	0-4	4-4	28-38	Denis/Kiprusoff	17,822
56	2/13	at MTL	OTW	22-26-6-2	2-1	8p,3p	Spacek	2-4	5-5	26-39	Denis/Theodore	20,123
57	2/15	CHI	L	22-27-6-2	1-7	16s	Dempsey	0-5	4-5	31-31	Passmore/Denis	18,136+
58	2/18	at PHX	L	22-28-6-2	2-5	9p,16p	Amonte	2-7	7-8	16-35	Boucher/Denis	12,667
59	2/19	at ANA	L	22-29-6-2	0-2	-	Kariya	0-4	4-4	26-23	Giguere/Denis	11,641
60	2/21	at SJS	L	22-30-6-2	0-6	-	Cheechoo	0-6	4-6	29-37	Nabokov/Labbe	17,347
61	2/23	at VAN	L	22-31-6-2	2-7	21p,8p	Bertuzzi	2-8	5-7	26-33	Cloutier/Denis Vokoun/Denis	18,514
62 63	2/25 2/27	at NSH LAK	L W	22-32-6-2 23-32-6-2	0-5 3-1	- 14p,14,14	Hulse Whitney	0-3 1-3	1-3 3-3	19-27 29-34	Denis/Storr	10,412 18,136+
64	3/1	EDM	T	23-32-0-2	3-1	61,9,14	Whitney	0-4	0-2	27-27	Denis/Markkanen	18,136+
65	3/3	DET	Ĺ	23-33-7-2	2-3	14p,44	Shanahan	1-8	3-4	31-23	Legace/Denis	18,136+
66	3/6	VAN	OTW	24-33-7-2	5-4	14p,3p,14,8p,61	Nash	3-7	3-4	36-31	Denis/Auld	17,128
67	3/8	CGY	OTL	24-33-7-3	2-3	19,44	Iginla	0-6	4-5	28-29	Turek/Denis	18,136+
68	3/10	at CAR	L	24-34-7-3	5-6	9s,25,14p,9,8	Defauw	1-3	3-5	40-24	Weekes/Labbe	13,066
69	3/11	DAL	L	24-35-7-3	0-2	-	Dahlen	0-3	3-3	25-36	Tugnutt/Denis	17,130
70	3/13	COL	L	24-36-7-3	1-5	43	Sakic	0-4	7-7	21-31	Roy/Denis	17,256
71 72	3/15 3/17	MIN at ATI	W L	25-36-7-3 25-37-7-3	5-0 2-3	25,16p,43,25,14	Cassels	1-3	5-5 8-8	32-24	Denis/Fernandez Nurminen/Denis	18,136+
72 73	3/1/	at ATL TOR	OTW	25-37-7-3 26-37-7-3	2-3 4-3	20,8p 28,61p,28p,28	Heatley Wright	1-7 2-9	8-8 4-5	29-31 32-32	Denis/Kidd	9,212 18,136+
73 74	3/20	ATL	L	26-38-7-3	4-3 2-3	61,20	Bartecko	0-3	4-3 2-3	32-32 38-26	Hnilicka/Denis	18,136+
7 -1 75	3/24	at ANA	Ĺ	26-39-7-3	0-5	-	Leclerc	0-3	4-6	29-26	Giguere/Denis	15,507
76	3/25	at LAK	OTW	27-39-7-3	2-1	3p,25	Cassels	1-9	7-8	23-34	Labbe/Huet	17,493
77	3/28	at EDM	L	27-40-7-3	0-4	-	Isbister	0-6	4-4	26-36	Markkanen/Labbe	16,839
78	3/29	at CGY	W	28-40-7-3	6-4	25,41,8p,8,8p,8	Sanderson	2-5	4-4	26-39	Denis/Turek	16,007
79	4/1	at PHI	L	28-41-7-3	0-4	16 0 61	Johnsson	0-3	7-7	10-29	Cechmanek/Denis	19,544
80	4/2	MIN	W	29-41-7-3	3-0	16p,8p,61p	Sillinger	3-7	8-8	24-27	Denis/Roloson	18,136+
81 82	4/4 4/6	DET at MIN	T L	29-41-8-3 29-42-8-3	5-5 3-4	9,25,28,14,20 8,8p,9	Datsyuk Gaborik	0-4 1-4	5-6 2-3	35-35 20-23	Denis/Legace Roloson/Denis	18,136 18,568
52	7,0	at willy	_	27 -12-0-3	J .4	0,00,0	JUDUIK		2 3	20-23	HOIOSON/ DEINS	10,300

General Manager:	Doug Ma	acLean	Head Co	ach: Dave	e King	Captain	Lyle Odel	lein								
PLAYER	POS		GP	TOI	G	Α	PTS	+/	. Р	IM P	P	SH	GW	G	T S	S %
Ray Whitney	LW		67	20:13	21	40	61	-22	2 1	12	5	0	3	(210	10.0
Mike Sillinger	C		80	20:51	20	23	43	-3	5 5	54	3	0	5	(150	13.3
Espen Knusten	C		77	20:14	11	31	42	-28	3 4	17	5	2	1	(102	10.8
Grant Marshall	RW		81	15:27	15	18	33	-20) (36	5	0	4	1	152	9.9
David Vyborny	RW		75	15:27	13	18	31	-14	1	6	5	0	2	(103	12.6
Deron Quint	D		75	22:00	7	18	25	-34	1 2	26	3	0	1	(169	4.1
Tyler Wright	C		77	17:12	13	11	24	-40) 1	00	1	0	1	1	120	10.8
Jaroslav Spacek	D	CBJ	14	23:35	2	3	5	-9	2	24	l	1	1	(29	6.9
		TOT	74	17:46	5	13	18	-4		53	l	1	2	(93	5.4
Lyle Odelein +	D		65	22:11	2	14	16	-28	3 8	39)	0	0	(76	2.6
Geoff Sanderson	LW		42	16:49	11	5	16	-1:	5 1	12	5	0	2	(112	9.8
Serge Aubin	LW		71	15:29	8	8	16	-20) 3	32	l	0	1	(86	9.3
Rostislav Klesla *	D		75	18:52	8	8	16	-6	7	74	l	0	0	1	102	7.8
Robert Kron	RW		59	15:58	4	11	15	-14	1	4	l	0	0	(92	4.3
Brett Harkins	C		25	12:38	2	12	14	-5		8	2	0	0	(9	22.2
Kevin Dineen	RW		59	10:07	5	8	13	-6	ϵ	52)	0	0	(73	6.8
Mattias Timander	D		78	19:51	4	7	11	-34	1 4	14	l	0	0	(68	5.9
Blake Sloan	RW		60	10:55	2	7	9	-18	} 4	16)	0	0	(49	4.1
J-L Grand-Pierre	D		81	15:20	2	6	8	-28	3 9	90)	0	0	(62	3.2
Jamie Pushor +	D		61	17:07	0	6	6	-10) 5	54)	0	0	(46	0.0
Jody Shelley *	LW		52	6:31	3	3	6	1	2	06)	0	0	(35	8.6
Radim Bicanek	D		60	13:31	1	5	6	-1:	5 3	34)	0	0	(43	2.3
Chris Nielsen	RW		23	10:46	2	3	5	-3		4)	0	1	(28	7.1
Sean Pronger	C		26	11:25	3	1	4	-4)	0	0	(25	12.0
Matt Davidson *	RW		17	14:33	1	2	3	-1	1	10)	0	0	(18	5.6
Jamie Heward	D		28	14:04	1	2	3	-9)	0	0	(2.6
Mathieu Darche *	LW		14	9:49	1	1	2	-5		6)	0	0	(15	6.7
Andrej Nedorost *	C		7	12:55	0	2	2	-3		_)	0	0	(0.0
Jamie Allison	D	CBJ	7	11:23	0	0	0	-4)	0	0	() 2	0.0
		TOT	44	8:19	0	2	2	-7)	0	0	(16	0.0
Derrick Walser *	D		2	16:18	1	0	1	-2		-)	0	0	(_	50.0
Martin Spanhel *	LW		4	11:11	1	0	1	-2)	0	0	(_	16.7
Blake Bellefeuille *	C		2	8:21	0	1	1	1		-)	0	0	(_	0.0
Brad Moran *	C		3	7:38	0	0	0	0		-)	0	0	(_	0.0
Duvie Westcott *	D		4	15:07	0	0	0	-2		_)	0	0	(_	0.0
David Ling	RW		5	9:47	0	0	0	-1)	0	0	(0.0
TOTALS			82		164	274	438		1,:	258 5	0	3	25	3	2,233	7.34
GOALTENDERS		GP	MIN	w	L	ОТ	SO	GA	SA	sv	GAA	SV	%	Α	PTS	PIM
Ron Tugnutt		44	2,502	12	27	3	2	119	1,195	1,076	2.85	.90	0	1	1	0
Jean-Francois Labbe	!	3	117	1	1	0	0	6	68	62	3.07	.91	2	0	0	0
Marc Denis		42	2,335	9	24	5	1	121	1,197	1,076	3.11	.89		1	1	2
TOTALS		82	4,979	22	52	8	9	255	2,460	2,214	3.07	.90	0	1	1	2

2001-02 SEASON NOTES

- Completed second season in the National Hockey League with a 22-47-8-5 record (57 pts.), finishing fifth in the Central Division, 15th in the Western Conference and 29th in the NHL under Head Coach Dave King.
- The Blue Jackets sold out all 41 regular season home games at Nationwide Arena (18,136 capacity) during the 2001-02 season, attracting 743,576 fans and averaging 18,136 per game.
- The Jackets went 7-10-4-1 against Eastern Conference opponents in 2001-02. Columbus was especially hard on the Atlantic Division with a 4-0-3-1 mark, including a 3-0-1-0 record vs. teams in metro New York.
- Center Espen Knutsen collected the Jackets' lone hat trick of the season and fourth in franchise history when he scored three goals in a 6-2 win over San Jose on Jan. 24 at Nationwide Arena.
- Knutsen also became the first player to represent the Blue Jackets at the NHL All-Star Game as he was named a replacement for Dallas' Jere Lehtinen. Knutsen netted a goal and garnered two assists while becoming the first Norwegian-born player to participate in the NHL's mid-season classic.
- Left wing Ray Whitney paced the Jackets offense and set a club record by tallying 61 points. Whitney also set team records in shots on goal (210), multi-point games (18), consecutive games with a goal (5), shots in a game (10) and ice time by a forward in a game (26:43).
- Rookie defenseman Rostislav Klesla had an impressive first season in the NHL. He led all Blue Jackets and ranked fourth in the NHL with 175 blocked shots. Klesla also led all rookie defensemen with eight goals in route to being named to the All-Rookie Team.

GM	DATE	OPPONENT	RESULT	RECORD	SCORE	CBJ GOAL SCORERS	W/T GOAL	PP	PK	SF-SA	W-L GOALIE	ATTN.
1	10/4	STL	T	0-0-1-0	3-3	8,4,44	Klesla	0-5	3-5	31-43	Tugnutt/Johnson	18,136+
2	10/6	at PHI	Ť	0-0-2-0	3-3	29p,28,29p	Williams	2-2	4-5	18-40	Tugnutt/Cechmanek	19,459
3	10/8	PHI	T	0-0-3-0	2-2	7,10	Hlavac	0-6	6-6	30-32	Denis/Boucher	18,136+
4	10/12	MTL	L	0-1-3-0	1-3	34	Simpson	0-7	1-1	29-18	Theodore/Tugnutt	18,136+
5	10/14	at CHI	T	0-1-4-0	2-2	29p,28p	Daze	2-8	5-5	23-30	Denis/Thibault	10,216
6	10/16	at DET	L	0-2-4-0	3-4	44p,28,7	Fedorov	1-3	2-2	22-35	Hasek/Denis	20,058
7	10/19	at BUF	W	1-2-4-0	3-1	10,8,28	Sanderson	0-4	4-4	17-30	Tugnutt/Biron	18,690
8	10/20	COL	Ļ	1-3-4-0	0-5	-	Tanguay	0-7	2-3	24-20	Roy/Tugnutt	18,136+
9 10	10/23 10/25	LAK EDM	L L	1-4-4-0 1-5-4-0	1-7 2-5	20 8,37p	Murray Smith	0-7 1-7	0-4 3-3	31-30 30-31	Potvin/Tugnutt Conklin/Denis	18,136+ 18,136+
10	10/23	at SJS	Ĺ	1-6-4-0	0-2	ο,5/p -	Ragnarsson	0-5	3-3 2-4	16-21	Nabokov/Tugnutt	17,496
12	10/2/	at VAN	Ĺ	1-7-4-0	1-3	16p	Druken	1-7	6-8	23-36	Cloutier/Tugnutt	14,615
13	11/1	at CGY	Ĺ	1-8-4-0	1-2	6	Clark	0-6	4-4	27-25	Turek/Tugnutt	12,501
14	11/2	at EDM	w	2-8-4-0	2-1	41,29	Marshall	0-2	4-4	17-32	Denis/Salo	15,944
15	11/6	VAN	L	2-9-4-0	2-3	21s,12	Morrison	0-7	1-3	28-25	Cloutier/Denis	18,136+
16	11/9	EDM	L	2-10-4-0	0-3	-	Smyth	0-5	3-4	23-22	Salo/Tugnutt	18,136+
17	11/10	at BOS	W	3-10-4-0	5-1	27,16,19,14,11	Sillinger	0-4	6-7	18-37	Denis/Dafoe	14,945
18	11/13	STL	OTW	4-10-4-0	3-2	29,9,14p	Whitney	1-4	2-2	29-27	Denis/Johnson	18,136+
19	11/16	ANA	W	5-10-4-0	3-2	14,10,29p	Marshall	1-4	8-8	34-27	Denis/Giguere	18,136+
20	11/17	at NSH	Ŀ	5-11-4-0	2-3	9p,14	Johnson	1-8	5-5	29-30	Dunham/Tugnutt	14,243
21 22	11/19 11/21	at CAR DET	L OTL	5-12-4-0 5-12-4-1	2-5 0-1	14,18p	Brind'Amour Robitaille	1-4 0-4	6-6 2-3	18-38 38-33	Irbe/Denis Legace/Tugnutt	12,479 18,136+
23	11/21	CHI	T	5-12- 4 -1 5-12-5-1	2-2	16,29	Marshall	0-4	3-3	23-31	Denis/Thibault	18,136+
24	11/25	CGY	w	6-12-5-1	4-3	14,10p,18,16	Sillinger	1-2	3-4	16-32	Tugnutt/Vernon	18,136+
25	11/27	PHX	W	7-12-5-1	3-0	22,16,21p	Nielsen	1-6	3-3	25-26	Tugnutt/Burke	18,136+
26	11/29	STL	Ë	7-13-5-1	1-3	9	Demitra	0-6	1-1	15-24	Johnson/Tugnutt	18,136+
27	12/1	at STL	L	7-14-5-1	3-4	22,10,28p	Mellanby	1-6	3-3	22-37	Johnson/Denis	17,838
28	12/5	at FLA	L	7-15-5-1	0-2	- ' '	Adams	0-4	2-2	23-29	Luongo/Tugnutt	13,419
29	12/6	at TBL	L	7-16-5-1	0-1	-	Modin	0-1	3-3	27-24	Khabibulin/Denis	12,209
30	12/8	COL	L	7-17-5-1	0-2	-	Vrbata	0-1	2-2	26-27	Roy/Tugnutt	18,136+
31	12/10	NJD	W	8-17-5-1	3-1	21,9,44	Vyborny	0-0	1-1	23-30	Denis/Brodeur	18,136+
32	12/12	at COL	L	8-18-5-1	1-5	16	Podein	0-2	2-3	20-43	Roy/Denis	18,007
33	12/14	at ANA	W	9-18-5-1	3-2	28,37,14	Whitney	0-2	4-4	20-37	Denis/Shields	9,629
34 35	12/15 12/17	at LAK at PHX	L L	9-19-5-1 9-20-5-1	2-3 1-4	14,45 9	Deadmarsh Berezin	0-3 0-7	3-5 2-2	20-25 25-28	Potvin/Tugnutt Burke/Denis	16,224 9,945
36	12/17	DAL	Ĺ	9-20-3-1	2-4	10,21	Matvichuk	0-7	3-3	29-30	Belfour/Tugnutt	9,943 18,136+
37	12/27	at DET	Ĺ	9-22-5-1	1-5	16	Robitaille	0-5	1-4	28-33	Legace/Denis	20,058
38	12/29	BUF	Ť	9-22-6-1	2-2	16p,14p	Barnes	2-5	3-3	27-32	Tugnutt/Biron	18,136+
39	12/31	ANA	W	10-22-6-1	3-1	14p,29,11	Marshall	1-4	4-5	35-28	Tugnutt/Giguere	18,136+
40	1/3	at STL	L	10-23-6-1	2-4	14p,29	MacInnis	1-3	4-5	11-30	Johnson/Tugnutt	19,244
41	1/6	NSH	W	11-23-6-1	4-3	10,44,16p,10	Aubin	1-2	2-3	30-22	Tugnutt/Dunham	18,136+
42	1/9	at WSH	L	11-24-6-1	3-6	9,34,28	Gonchar	0-4	2-3	22-39	Kolzig/Denis	15,095
43	1/10	at CHI	L	11-25-6-1	1-2	9p	Dubinsky	1-3	3-3	21-25	Passmore/Tugnutt	11,945
44	1/12	CHI	W	12-25-6-1	5-4	16p,7p,44,16,29p	Marshall	3-9	3-5	29-36	Tugnutt/Thibault	18,136+
45	1/14	at NYR	T	12-25-7-1	2-2	14p,28p	Wright	2-8	2-3	42-30	Denis/Richter	18,200
46 47	1/16	NYR	W	13-25-7-1	2-0	28,29	Wright	0-4 1-5	3-3 5-7	24-31 26-27	Denis/Blackburn	18,136+
47 48	1/18 1/19	MIN at NSH	L L	13-26-7-1 13-27-7-1	1-3 1-2	21p 37	Kuba Skrastins	0-5	2-2	19-36	Fernandez/Tugnutt Dunham/Denis	18,136+ 14,671
49	1/19	DAL	Ĺ	13-27-7-1	3-5	45,27,42p	Morrow	1-5	3-4	31-34	Turco/Denis	18,136+
50	1/24	SJS	w	14-28-7-1	6-2	21p,16p,21p,28,21,16p	Knutsen	4-9	5-5	30-22	Tugnutt/Nabokov	18,136+
51	1/26	PHX	Ë	14-29-7-1	2-3	14,11	Doan	0-4	1-1	33-24	Esche/Tugnutt	18,136+
52	1/28	at DAL	L	14-30-7-1	2-4	7p,29	Dimaio	1-3	4-4	24-31	Belfour/Denis	18,532
53	1/30	at ANA	L	14-31-7-1	1-3	16p	McDonald	1-2	2-2	26-31	Giguere/Tugnutt	9,498
54	2/4	BOS	L	14-32-7-1	0-8	-	Samsonov	0-3	1-1	30-25	Grahame/Denis	18,136+
55	2/6	OTT	L	14-33-7-1	4-6	14,29,21p,4	Hull	1-5	3-4	28-30	Lalime/Tugnutt	18,136+
56	2/8	at DET	W	15-33-7-1	3-2	14,7,9	Vyborny	0-3	3-3	25-35	Denis/Legace	20,058
57	2/9	NSH	OTL	15-33-7-2	0-1	44.0- 7-	Arkhipov	0-5	5-5	25-24	Vokoun/Denis	18,136+
58 50	2/12	MIN	T	15-33-8-2	3-3	44,8p,7p	Zholtok	2-6	3-5	30-34	Denis/Fernandez	18,136+
59 60	2/26 2/28	LAK PIT	L OTL	15-34-8-2 15-34-8-3	1-5 3-4	18 44,18,16	Chartrand Rozsival	0-3 0-4	2-4 1-1	21-34 25-33	Potvin/Denis Aubin/Tugnutt	18,136+ 18,136+
61	3/2	at LAK	W	16-34-8-3	2-0	16,29	Sillinger	0-4	5-5	13-30	Tugnutt/Potvin	18,118
62	3/3	at PHX	L	16-35-8-3	1-2	42p	Briere	1-4	2-2	25-23	Burke/Tugnutt	11,564
63	3/6	at COL	Ĺ	16-36-8-3	1-4	9p	Reinprecht	1-7	2-3	33-23	Aebischer/Tugnutt	18,007
64	3/8	NYI	W	17-36-8-3	4-2	8,28,8p,37	Sanderson	1-3	4-4	17-41	Tugnutt/Osgood	18,136+
65	3/10	at MIN	Ë	17-37-8-3	0-5	-	Gaborik	0-5	7-8	14-25	Roloson/Tugnutt	18,568
66	3/11	at PIT	W	18-37-8-3	4-2	14,14,16p,16	Sillinger	1-3	3-5	19-36	Labbe/Hedberg	13,422
67	3/14	VAN	L	18-38-8-3	1-5	44	Hlavac	0-2	1-1	27-36	Cloutier/Labbe	18,136+
68	3/16	CGY	W	19-38-8-3	3-1	8p,16,14	Sillinger	1-6	2-2	20-43	Tugnutt/Turek	18,136+
69	3/20	at MIN	W	20-38-8-3	3-1	9p,14,8p	Whitney	2-5	5-5	22-25	Tugnutt/Fernandez	18.064
70	3/21	DET	OTL	20-38-8-4	2-3	14,3s	Fedorov	0-4	5-5	22-21	Hasek/Denis	18,136+
71	3/23	WSH	Ļ	20-39-8-4	2-5	8p,45	Dahlen	1-5	2-2	29-27	Kolzig/Tugnutt	18,136+
72 73	3/25	at CGY	L	20-40-8-4 20-41-8-4	1-6 1-3	9 9n	Conroy	0-6 1-4	3-4	33-34	Vernon/Denis Markkanen/Tugnutt	15,211
73 74	3/26 3/28	at EDM at VAN	L OTL	20-41-8-4	1-3 3-4	9p 11,8,21	Cleary Cassels	1-4 0-3	3-3 5-5	28-28 20-39	Markkanen/Tugnutt Cloutier/Denis	16,839 17,849
74 75	3/28 3/30	at SJS	L	20-41-8-5	3-4 2-10	8,32	Damphousse	0-3 0-3	o-s 0-3	20-39 34-31	Kiprusoff/Denis	17,849
75 76	3/30 4/1	at DAL	Ĺ	20-42-8-5	1-3	28	Arnott	0-3	1-3	18-21	Turco/Denis	18,532
77 77	4/4	NSH	W	21-43-8-5	2-1	12,7	Quint	0-4	7-7	23-21	Tugnutt/Vokoun	18,136+
78	4/6	at MTL	Ë	21-44-8-5	1-4	16	Perreault	0-3	3-4	20-24	Theodore/Denis	21,213
79	4/8	at TOR	Ĺ	21-45-8-5	1-4	21s	Lumme	0-3	5-5	30-34	Schwab/Tugnutt	19,307
80	4/10	SJS	L	21-46-8-5	3-5	14p,9p,12	Marleau	2-5	2-4	29-33	Nabokov/Denis	18,136+
81	4/12	ATL	OTW	22-46-8-5	5-4	28p,23,11,29p,3p	Spacek	3-4	3-3	31-31	Denis/Hnilicka	18,136+
82	4/14	at CHI	L	22-47-8-5	0-2	-	Daze	0-3	3-3	28-32	Thibault/Denis	18,099

TOTALS		82	4,988	28	45	9	4	226	2,475	2,249	2.80	.91		1	1	4
Marc Denis		32	1,830	6	20	4	0	99	940	841	3.25	.89	5	0	0	2
Ron Tugnutt		53	3,129	22	25	5	4	127	1,528	1,401	2.44	.91		1	1	2
GOALTENDERS		GP	MIN	w	L	ОТ	so	GA	SA	SV	GAA	SV	%	A	PTS	PIM
TOTALS			82		190	303	493		1,	230	56	3	28	3	2,082	9.1
Mathieu Darche *	LW		9	10:07	0	0	0	-4		0	0	0	0	0		0.0
Matt Davidson *	RW		5	7:14	0	0	0	2		0	0	0	0	0		0.0
Kevin Dahl	D		4	10:33	0	0	0	1		2	0	0	0	0		0.0
Michael Gaul	D		2	13:17	0	0	0	Ċ		4	0	0	0	0		0.0
Sean Selmser *	LW		1	11:03	0	0	0	Č		5	0	0	0	0		0.0
lody Shelley *	LW		1	1:33	0	0	0	Ċ		10	0	0	0	0		0.0
Ted Drury	C		1	14:44	0	0	0	-3		0	0	0	0	0		0.0
Ron Tugnutt	G		53	59:02	0	1	1	C		2	0	0	0	0		0.0
Martin Spanhel *	LW		6	12:29	1	0	1			2	0	0	0	0		12.5
Krzysztof Oliwa +	LW		10	5:17	0	2	2	1		34	0	0	0	0		0.0
Bill Bowler *	C		9	9:44	0	2	2	-3		8	0	0	0	0		0.0
Radim Bicanek	D		9	17:07	0	2	2	1		6	0	0	0	0		0.0
Rostislav Klesla *	D		8	18:24	2	0	2			6	0	0	0	0		20.0
Steve Maltais	LW		26	11:57	0	3	3	_9		12	0	0	0	0		0.0
lan Caloun	RW		11	12:39	0	3	3	-8		2	0	0	0	0		0.0
I-L Grand-Pierre	D		64	12:50	1	4	5	-(-	73	0	0	0	0		3.0
		TOT	47	10:56	3	2	5	-4		17	0	0	1	0		6.7
Blake Sloan	RW	CBJ	14	13:19	1	0	1	-3		13	0	0	0	0		6.3
Mike Maneluk	RW		39	11:44	5	1	6	-1		33	2	0	2	0		16.1
Frantisek Kucera +	D		48	17:42	2	5	7			12	0	0	0	0		3.9
Chris Nielsen *	C		29	10:30	4	5	9	2		4	0	0	1	1		11.1
Mattias Timander	D		76	21:02	2	9	11	-{		24	0	0	1	0		2.9
lamie Pushor	D		75	20:48	3	10	13	7		94	0	1	0	0		4.7
Kevin Dineen	RW		66	10:37	8	7	15	2		26	0	0	3	0		10.8
Petteri Nummelin	D		61	17:13	4	12	16	-1	1	10	2	0	0	0	99	4.0
yle Odelein	D		81	21:31	3	14	17	-1		18	1	0	0	0		2.9
Alexander Selivanov	LW		59	14:05	8	11	19	-1		38	5	0	2	0		7.7
Robert Kron	RW		59	17:07	8	11	19	4		10	0	1	1	0		6.0
Kevyn Adams +	C		66	15:19	8	12	20	-4		52	0	0	1	0		9.5
Bruce Gardiner	RW		73	14:36	7	15	22			78	0	0	1	0		11.7
Deron Quint	D		57	24:05	7	16	23	-1		16	3	0	0	0		4.7
lamie Heward	D		69	14:21	11	16	27	3		33	9	0	1	0		10.2
Serge Aubin *	C		81	16:20	13	17	30	-2		07	0	0	2	1		11.8
David Vyborny *	RW		79	15:25	13	19	32	_9		22	5	0	1	0		10.4
Tyler Wright	C	101	76	17:40	16	16	32	-9		40	4	1	2	1		11.3
tay williney	LVV	TOT	46	17:51	10	24	34	-1		30	5	0	0	0		8.3
Ray Whitney	LW	CBJ	3	20:16	0	3	3	-1	-	2	0	0	0	0		0.0
Steve Heinze +	RW		65	18:49	22	20	42	 -1			14	0	3	0		17.6
Espen Knutsen	C		66	15:58	11	42	53	-:		30	2	0	0	0		17.7
Geoff Sanderson	LW		GP 68	TOI 16:37	G 30	A 26	PTS 56	+,		PIM 46	PP 9	SH 0	GW 7	G 1		S %
PLAYER	POS															

2000-01 SEASON NOTES

- Posted a 28-39-9-6 record (71 pts.), under Head Coach Dave King, to become just the third expansion team to surpass 70 points, excluding the original expansion class of 1967-68 when the league doubled from six to 12 teams.
- The Blue Jackets were a .500 team over the final 55 games, going 21-21-8-5. Beginning with a 3-0 win over Minnesota on Jan. 15, the Blue Jackets earned at least a point in 24 of their last 37 games to post a 15-13-5-4 record (.527 winning percentage).
- With consecutive wins over San Jose (Nov. 9, 5-2), Phoenix (Nov. 11, 2-1), Dallas (Nov. 14, 3-2) and at Nashville (Nov. 16, 5-1), the Blue Jackets tied the NHL record for consecutive wins by an expansion team.
- The Blue Jackets went 4-0-2-2 in a stretch of eight games from Jan. 15 to Feb. 6 to register the second-best point-earned streak in NHL expansion history. Only Florida's nine-game streak was better as the Panthers went 5-0-4 from Jan. 15-30, 1994.
- Goaltender Ron Tugnutt went 22-25-5 with a 2.44 GAA and .917 SV% in 53 games and set an NHL record for the most wins by a goaltender on an expansion team. In addition, his four shutouts ranked fifth all-time among goaltenders on an expansion team and were the most by a netminder on a first-year club since 1967-68.
- Despite missing the season's final 13 games due to a knee injury, left wing Geoff Sanderson became just the third player to score 30 goals with his expansion team since 1991-92. He tallied 30-26-56 in 68 games, including the first hat trick in Blue Jackets history vs. Nashville on Feb.10, 2001.
- Center Espen Knutsen set a club record for points and assists in a game with five assists vs. Calgary on Mar. 24 and set a club record by collecting a point in seven-straight games from Feb. 17 to Mar. 1 (3-7-10).
- Right wing David Vyborny became the first player in NHL history to score on more than one penalty shot as a rookie when he beat Chicago's Rob Tallas on Oct. 15 and Nashville's Tomas Vokoun at home on Mar. 19. He was also the only player in the NHL to score twice on penalty shots during the 2000-01 season.

GM	DATE	OPPONENT	RESULT	RECORD	SCORE	CBJ GOAL SCORERS	W/T GOAL	PP	PK	SF-SA	W-L GOALIE	ATTN.
1	10/7	CHI	L	0-1-0-0	3-5	25,9,57	Von Arx	0-6	3-4	21-25	Thibault/Tugnutt	18,136+
2	10/9	LAK	L	0-2-0-0	1-7	28p	Schneider	1-6	5-7	28-39	Storr/Denis	18,136+
3	10/12	at CGY	W	1-2-0-0	3-2	44,42,42	Adams	0-5	5-6	27-21	Tugnutt/Vernon	15,706
4	10/14	at COL	L	1-3-0-0	1-3	9p	Klemm	1-2	6-8	15-33	Roy/Denis	18,007
5 6	10/15 10/18	at CHI COL	L L	1-4-0-0 1-5-0-0	1-2 1-5	9ps 28	Amonte Forsberg	0-2 0-4	6-7 5-7	16-31 21-41	Tallas/Tugnutt Aebischer/Denis	11,780 16,576
7	10/18	at PIT	Ĺ	1-6-0-0	1-5 2-5	8,9p	Lang	1-8	3-7 4-7	37-36	Aubin/Tugnutt	14,239
8	10/21	DET	OTL	1-6-0-1	1-2	57	Maltby	0-4	3-3	47-36	Osgood/Tugnutt	18,136+
9	10/25	SJS	L	1-7-0-1	1-3	44	Marleau	0-11	5-5	36-22	Nabokov/Tugnutt	15,211
10	10/27	WSH	W	2-7-0-1	3-1	11,6p,57	Heward	1-9	6-7	19-33	Denis/Kolzig	16,128
11	10/28	at DET	L	2-8-0-1	1-4	5	Lapointe	0-4	4-5	15-36	Osgood/Tugnutt	19,995
12	10/31	LAK	W	3-8-0-1	4-1	10,8,6p,10	Sanderson	1-4	5-6	31-46	Tugnutt/Storr	15,025
13	11/1	at DAL	<u>L</u>	3-9-0-1	0-4	1 1	Donato	0-1	2-2	14-29	Belfour/Denis	17,001
14	11/4	at OTT	Ţ	3-9-1-1 3-10-1-1	2-2	8p,42	McEachern	1-2	5-5 5-8	18-27	Tugnutt/Hurme	16,401
15 16	11/5 11/9	EDM SJS	L W	4-10-1-1	2-4 5-2	11,8 8p,10,11,28,34	Smyth Dineen	0-6 1-5	3-8 3-4	29-30 31-31	Salo/Tugnutt Tugnutt/Shields	16,041 15,310
17	11/11	PHX	W	5-10-1-1	2-1	9,57p	Heinze	1-4	2-2	35-25	Tugnutt/Burke	18,136+
18	11/14	DAL	W	6-10-1-1	3-2	3,57p,57p	Heinze	2-4	3-3	30-28	Tugnutt/Belfour	15,732
19	11/16	at NSH	W	7-10-1-1	5-1	8,11,42,21,28	Dineen	0-3	3-3	27-31	Tugnutt/Vokoun	14,143
20	11/17	FLA	L	7-11-1-1	0-3	- ' ' ' '	Barrie	0-4	3-3	30-21	Kidd/Tugnutt	17,615
21	11/19	VAN	L	7-12-1-1	1-6	5s	Naslund	0-4	3-4	29-39	Essensa/Denis	16,362
22	11/22	at COL	L	7-13-1-1	2-5	4,21	Nieminen	0-4	2-2	27-26	Roy/Tugnutt	18,007
23	11/24	at DAL	L	7-14-1-1	0-3	-	Langenbrunner		3-4	23-25	Belfour/Denis	17,001
24	11/25	DAL	L	7-15-1-1	2-4	3,18	Lehtinen	0-3	5-7	21-24	Turco/Tugnutt	18,136+
25 26	11/29 12/2	PHI ATL	L L	7-16-1-1 7-17-1-1	3-4 1-2	28,10,33p 8	Recchi Guolla	1-2 0-2	2-2 3-3	26-31 29-26	Boucher/Tugnutt Hnilicka/Denis	17,011 17,295
27	12/2	at CHI	Ĺ	7-17-1-1 7-18-1-1	0-5	0	Herperger	0-2	2-3	29-20	Thibault/Denis	12,065
28	12/5	ANA	W	8-18-1-1	5-2	8,57p,29p,6p,57p	Selivanov	4-8	3-3	22-38	Denis/Hebert	15,648
29	12/8	BOS	OTW	9-18-1-1	3-2	33,28,8	Sanderson	0-2	3-4	34-28	Denis/Skudra	18,136+
30	12/10	at PHX	T	9-18-2-1	1-1	57p	Lumme	1-6	4-4	30-40	Denis/Burke	12,668
31	12/13	at ANA	OTL	9-18-2-2	4-5	29p,21p,8,28	Havelid	2-3	3-5	22-30	Hebert/Denis	11,630
32	12/14	at SJS	L	9-19-2-2	1-2	8	Matteau	0-5	3-4	21-29	Nabokov/Tugnutt	17,387
33	12/16	at VAN	L	9-20-2-2	3-4	25,22,6p	Bertuzzi	1-6	2-3	27-26	Potvin/Tugnutt	15,297
34	12/18	at MTL	W	10-20-2-2	2-0	22,42	Nielsen	0-4	6-6	16-27	Tugnutt/Hackett	18,449
35 36	12/21 12/23	OTT at NYI	T W	10-20-3-2 11-20-3-2	3-3 7-5	8,6p,10 21p,11,8p,57p,10,8,10	Aubin Sanderson	1-9 3-5	3-6 1-3	34-26 28-27	Tugnutt/Hurme Tugnutt/Vanbiesbrouc	18,136+ k 10.578
37	12/23	at STL	L	11-20-3-2	7-5 0-5	21p,11,0p,57p,10,0,10	Young	0-5	4-6	24-31	Johnson/Tugnutt	18,875
38	12/27	at NJD	Ť	11-21-4-2	2-2	21,42	Arnott	0-2	3-5	21-44	Denis/Brodeur	16,003
39	12/29	CAR	W	12-21-4-2	3-1	4p,15p,15	Maneluk	2-9	4-4	23-32	Denis/Irbe	18,136+
40	12/31	NJD	L	12-22-4-2	3-6	10,29,9	Nemchinov	0-6	2-4	18-31	Brodeur/Denis	18,136+
41	1/3	EDM	W	13-22-4-2	5-2	57,9,11,15p,10	Dineen	1-2	2-2	23-32	Denis/Salo	15,217
42	1/6	at VAN	L	13-23-4-2	3-4	57,8,22	Schaefer	0-3	2-3	25-17	Potvin/Denis	18,011
43	1/7	at EDM	L	13-24-4-2	2-4	21,6	Smyth	0-4	2-3	19-23	Salo/Denis	14,186
44 45	1/10 1/12	COL CHI	L L	13-25-4-2 13-26-4-2	2-4 1-3	8p,25 57	Deadmarsh McAmmond	1-2 0-2	2-4 4-4	21-14 24-26	Roy/Denis Thibault/Tugnutt	18,136+ 18,136+
46	1/12	MIN	W	14-26-4-2	3-0	8p,28,8	Sanderson	1-5	3-3	30-31	Tugnutt/Fernandez	17,154
47	1/17	at MIN	OTL	14-26-4-3	2-3	29,8	O'Donnell	0-4	4-5	26-33	Fernandez/Tugnutt	18,064
48	1/21	TBL	W	15-26-4-3	3-1	8p,9,10	Vyborny	1-5	5-5	30-27	Tugnutt/Weekes	17,652
49	1/23	at BUF	W	16-26-4-3	2-1	10,10	Aubin	0-2	2-2	18-23	Tugnutt/Hasek	17,803
50	1/27	ANA	W	17-26-4-3	2-1	8,8p	Sanderson	1-5	5-5	21-28	Tugnutt/Giguere	18,136+
51	1/31	DET	OTL	17-26-4-4	2-3	21,57p	Yzerman	1-4	6-7	28-30	Osgood/Tugnutt	18,136+
52	2/1	at STL	T	17-26-5-4	2-2	28,8	Turgeon	0-2	4-4	16-30	Denis/Turek Tugnutt/Johnson	19,560
53 54	2/6 2/8	STL at NSH	T L	17-26-6-4 17-27-6-4	2-2 1-3	57p,18 25	Young Johnson	1-6 0-6	3-3 3-5	26-41 29-36	Dunham/Denis	18,136+ 16,411
55	2/10	NSH	W	18-27-6-4	3-2	8p,8,8	Sanderson	1-3	4-4	28-27	Tugnutt/Dunham	18,136+
56	2/12	NYR	Ë	18-28-6-4	3-4	29p,42,57	Hlavac	2-4	5-5	40-24	Richter/Tugnutt	18,136+
57	2/14	at TOR	Т	18-28-7-4	2-2	18,28	Wright	0-4	5-6	24-29	Tugnutt/Healy	19,310
58	2/16	at DET	L	18-29-7-4	2-4	7p,57p	Kozlov	2-4	4-5	18-39	Osgood/Denis	19,995
59	2/17	PIT	OTL	18-29-7-5	2-3	18,11	Kovalev	0-4	4-4	34-27	Aubin/Tugnutt	18,136+
60	2/20	at SJS	OTL	18-29-7-6	2-3	57p,18	Sturm	1-2	6-7	22-43	Nabokov/Tugnutt	17,496
61	2/21	at PHX	L	18-30-7-6	2-3	5,18	Letowski	0-6	1-2	33-33	Burke/Denis	16,210
62 63	2/24 2/25	at LAK at ANA	L W	18-31-7-6 19-31-7-6	1-3 5-2	21 21,8,57p,21,42	Smolinski Heinze	0-5 1-3	2-2 2-3	17-32 19-25	Potvin/Tugnutt Tugnutt/Giguere	18,118 12,308
64	2/23	PHX	W	20-31-7-6	5-2 5-2	57p,9,10,7,37	Aubin	1-9	2-3 4-5	34-27	Denis/Burke	18,136+
65	3/1	at NSH	W	21-31-7-6	5-2	8,57,8,57,33	Sanderson	0-3	5-7	33-29	Tugnutt/Dunham	14,186
66	3/7	at CAR	Ë	21-32-7-6	1-2	29	Brind'Amour	0-2	1-2	17-26	Irbe/Tugnutt	9,067
67	3/9	at FLA	OTW	22-32-7-6	7-6	8p,7,9,7,7,25,18s	Kron	1-9	5-5	34-29	Tugnutt/Kidd	13,358
68	3/10	at TBL	L	22-33-7-6	1-4	21	St. Louis	0-7	4-7	22-33	Weekes/Denis	17,111
69	3/14	CGY	W	23-33-7-6	3-0	37,28p,6p	Timander	2-6	3-3	23-30	Tugnutt/Brathwaite	18,136+
70	3/16	at ATL	W	24-33-7-6	3-0	28,28p,28s	Wright	1-6	7-7	27-34	Tugnutt/Maracle	14,131
71 72	3/17	NYI	T	24-33-8-6	3-3	20,11,18		0-10	4-5 6-7	32-25	Denis/Terreri	18,136+
72 73	3/19 3/21	NSH VAN	L T	24-34-8-6 24-34-9-6	1-2 1-1	9ps 22	Ronning Nielsen	1-5 0-6	6-7 1-2	19-26 33-34	Vokoun/Tugnutt Tugnutt/Cloutier	18,136+ 18,136+
73 74	3/21 3/24	VAN CGY	W	24-34-9-6 25-34-9-6	1-1 6-4	6p,9p,6,7p,29p,25	Selivanov	0-6 4-8	1-2 4-4	33-34 23-29	Tugnutt/Cloutier Tugnutt/Vernon	18,136+ 18,136+
7 4 75	3/24	at EDM	L VV	25-35-9-6	2-4	op,9p,0,7p,29p,23 9p,4	Cleary	4-0 1-1	3-5	23-29	Salo/Denis	16,563
76	3/27	at CGY	Ĺ	25-36-9-6	0-3	- F-1 ·	lginla	0-2	2-3	19-29	Brathwaite/Tugnutt	16,455
77	3/29	at LAK	Ĺ	25-37-9-6	0-3	-	Palffy	0-3	3-3	27-31	Potvin/Denis	15,582
78	4/1	STL	W	26-37-9-6	2-1	33p,25	Gardiner	1-8	3-4	17-30	Tugnutt/Turek	18,136+
79	4/3	DET	W	27-37-9-6	2-1	29p,15	Maneluk	1-5	2-2	25-36	Tugnutt/Osgood	18,136+
80	4/5	at STL	Ļ	27-38-9-6	1-4	6p	Young	1-3	6-7	27-40	Turek/Denis	18,381
81	4/6	at MIN	L	27-39-9-6	2-3	15,28p	Hendrickson	1-6	3-3	19-32	McLennan/Tugnutt	18,568
82	4/8	CHI	OTW	28-39-9-6	4-3	27,6p,7p,28	Wright	2-8	3-5	28-32	Tugnutt/Passmore	18,136+

STANLEY CUP PLAYOFFS



PLAYER STATISTICS													
PLAYERS	Pos	GP	G	Α	P	+/-	PIM	PP	SH	GW	S	S %	TOI/G
Artemi Panarin	LW	6	2	5	7	-4	6	0	0	1	14	14.3	25:59
Seth Jones	D	6	1	4	5	-3	4	1	0	0	13	7.7	30:37
Matt Calvert	LW	6	3	1	4	4	4	0	1	1	15	20.0	17:16
Cam Atkinson	RW	6	2	2	4	-3	2	1	0	0	25	8.0	26:36
Pierre-Luc Dubois *	C	6	2	2	4	0	6	0	0	0	15	13.3	23:09
Nick Foligno	LW	6	2	1	3	-4	4	0	0	0	8	25.0	20:49
Boone Jenner	C	6	1	2	3	-3	4	0	0	0	24	4.2	19:45
Josh Anderson	RW	6	1	2	3	3	21	0	0	0	9	11.1	15:46
Oliver Bjorkstrand	RW	6	1	2	3	0	0	0	0	0	3	33.3	11:03
Zach Werenski	D	6	1	2	3	0	2	1	0	0	18	5.6	24:11
lan Cole	D	6	0	3	3	-1	2	0	0	0	10	0.0	19:23
Alexander Wennberg	C	3	1	1	2	-1	0	0	0	0	4	25.0	17:23
Thomas Vanek	LW	6	1	1	2	-1	2	1	0	0	13	7.7	15:07
Ryan Murray	D	6	0	1	1	3	2	0	0	0	3	0.0	21:32
Sonny Milano *	LW	3	0	0	0	0	0	0	0	0	0	0.0	6:45
Mark Letestu	C	6	0	0	0	-1	0	0	0	0	2	0.0	9:02
David Savard	D	6	0	0	0	0	0	0	0	0	7	0.0	19:48
Markus Nutivaara	D	6	0	0	0	2	0	0	0	0	9	0.0	17:42
Brandon Dubinsky	C	6	0	0	0	1	6	0	0	0	4	0.0	12:23
TOTALS		6	18	29	47	-8	65	4	1	2	196	9.2	
GOALTENDERS		GP	w	L	SA	GA	GAA	SV	SV%	SO	Α	PIM	TOI
Sergei Bobrovsky		6	2	4	221	22	3.18	199	.900	0	0	0	415:27
TOTALS		6	2	4	221	22	3.18	199	.900	0	0	0	415:27

GAME-BY-GAME

Gm	Date	Opponent	Dec	Record	Score	CBJ Goals	GWG	PP	PK	SF-SA	Goaltenders	ATT
1	4/12/18	at Washington	W	1-0	4-3 (OT)	10,26p,3p,9	Panarin	2-4	4-6	27-30	Bobrovsky/Grubauer	18,506
2	4/15/18	at Washington	W	2-0	5-4 (OT)	13,77,13p,8p,11	Calvert	2-4	4-7	30-58	Bobrovsky/Grubauer	18,506
3	4/17/18	Washington	L	2-1	2-3 (2OT)	18,9	Eller	0-4	3-4	35-45	Holtby/Bobrovsky	19,337+
4	4/19/18	Washington	L	2-2	1-4	38	Oshie	0-3	2-3	24-33	Holtby/Bobrovsky	19,395+
5	4/21/18	at Washington	L	2-3	3-4 (OT)	11s,11,28	Backstrom	0-5	3-4	42-29	Holtby/Bobrovsky	18,506
6	4/23/18	Washington	L	2-4	3-6	71,18,71	Smith-Pelly	0-4	2-3	38-28	Holtby/Bobrovsky	18,667+

+Home Sellout

TEAM TOTALS

Scoring by Period	1st	2nd	3rd	ОТ	TOTAL
Washington	7	8	7	2	24
Columbus	2	7	7	2	18
Shots by Period	1st	2nd	3rd	ОТ	TOTAL
Shots by Period Washington	1st 68	2nd 80	3rd 47	OT 28	TOTAL 223

Power Plays		Penalty Killin	g	Penalty Minutes				
Washington	9-of-27	Washington	20-of-24	Washington	26-52			
Columbus	4-of-24	Columbus	18-of-27	Columbus	28-67			

PLAYER STATI	STICS												
PLAYERS	Pos	GP	G	Α	Р	+/-	PIM	PP	SH	GW	S	S %	TOI/G
Boone Jenner	C	5	2	1	3	-2	14	1	0	1	16	12.5	17:48
Cam Atkinson	RW	5	2	1	3	-3	0	0	0	0	14	14.3	19:34
William Karlsson	C	5	2	1	3	4	0	0	0	0	12	16.7	16:05
Brandon Saad	LW	5	1	2	3	-5	0	0	0	0	10	10	15:58
Markus Nutivaara *	D	2	1	1	2	3	0	0	0	0	7	14.3	11:55
Matt Calvert	LW	4	1	1	2	4	4	0	0	0	9	11.1	14:13
Brandon Dubinsky	C	5	1	1	2	-2	6	0	0	0	8	12.5	17:56
Josh Anderson	RW	5	1	1	2	2	2	0	0	0	11	9.1	13:43
Jack Johnson	D	5	1	1	2	-3	0	0	0	0	15	6.7	25:52
Nick Foligno	LW	4	0	2	2	-3	6	0	0	0	12	0	20:24
Seth Jones	D	5	0	2	2	-4	0	0	0	0	12	0	26:03
Sam Gagner	C	5	0	2	2	-3	2	0	0	0	12	0	12:39
Zach Werenski *	D	3	1	0	1	-2	0	1	0	0	14	7.1	23:29
Kyle Quincey	D	2	0	1	1	-1	2	0	0	0	1	0	19:01
Oliver Bjorkstrand *	RW	5	0	1	1	-2	0	0	0	0	10	0	12:51
David Savard	D	5	0	1	1	-4	4	0	0	0	10	0	24:53
Alexander Wennberg	C	5	0	1	1	-3	2	0	0	0	10	0	19:26
Gabriel Carlsson *	D	5	0	0	0	1	0	0	0	0	2	0	10:57
Scott Hartnell	LW	4	0	0	0	-2	0	0	0	0	4	0	10:39
Sonny Milano *	LW	1	0	0	0	0	0	0	0	0	0	0	6:47
Lukas Sedlak *	C	2	0	0	0	-1	0	0	0	0	2	0	8:16
Scott Harrington	D	3	0	0	0	0	10	0	0	0	3	0	12:27
TOTALS		5	13	20	33	-26	52	2	0	1	194	6.7	
GOALTENDERS		GP	w	L	SA	GA	GAA	SV	SV%	SO	Α	PIM	TOI
Sergei Bobrovsky		5	1	4	170	20	3.88	150	.882	0	0	0	309:16
TOTALS		5	1	4	170	20	3.88	150	.882	0	0	0	309:16

GAME-BY-GAME

Gm	Date	Opponent	Dec	Record	Score	CBJ Goals	GWG	PP	PK	SF-SA	Goaltenders	ATT
1	4/12/17	at Pittsburgh	L	0-1	1-3	11	Kessel	0-2	2-3	32-29	Fleury/Bobrovsky	18,563
2	4/14/17	at Pittsburgh	L	0-2	1-4	20	Guentzel	0-2	2-2	40-32	Fleury/Bobrovsky	18,622
3	4/16/17	Pittsburgh	L	0-3	4-5 (OT)	13,13,8p,17	Guentzel	1-2	2-3	37-47	Fleury/Bobrovsky	19,092+
4	4/18/17	Pittsburgh	W	1-3	5-4	7,34,65,25,38	Jenner	0-3	2-3	34-31	Bobrovsky/Fleury	19,093+
5	4/20/17	at Pittsburgh	L	1-4	2-5	25,38p	Rust	1-3	2-4	51-32	Fleury/Bobrovsky	18,585

+Home Sellout

TEAM TOTALS

Scoring by Period	1st	2nd	3rd	OT	TOTAL
Pittsburgh	3	10	7	1	21
Columbus	5	4	4	0	13
Shots by Period	1st	2nd	3rd	ОТ	TOTAL
Pittsburgh	39	70	55	7	171
Columbus	71	58	58	7	194

Power PlaysPenalty KillingPenalty MinutesPittsburgh5-of-15Pittsburgh10-of-12Pittsburgh13-26Columbus2-of-12Columbus10-of-15Columbus19-54

PLAYER STAT	ISTICS												
PLAYERS	Pos	GP	G	Α	P	+/-	PIM	PP	SH	GW	S	S %	TOI/G
Jack Johnson	D	6	3	4	7	-1	4	1	0	0	14	21.4	29:20
Ryan Johansen	C	6	2	4	6	-2	4	2	0	0	18	11.1	19:02
Brandon Dubinsky	C	6	1	5	6	-1	6	0	0	0	23	4.3	20:42
Boone Jenner *	C	6	3	2	5	-4	4	2	0	0	16	18.8	17:14
Matt Calvert	LW	6	2	2	4	2	4	0	1	1	13	15.4	17:35
David Savard	D	6	0	4	4	2	4	0	0	0	8	0.0	23:19
Artem Anisimov	C	6	1	2	3	-2	4	1	0	0	16	6.3	17:28
Cam Atkinson	RW	6	1	2	3	1	0	0	0	0	13	7.7	16:45
Nick Foligno	LW	4	2	0	2	0	4	0	0	1	3	66.7	14:56
Mark Letestu	C	6	1	1	2	-2	0	1	0	0	16	6.3	16:51
Fedor Tyutin	D	4	1	1	2	0	4	0	1	0	1	100	14:55
James Wisniewski	D	6	0	2	2	-7	10	0	0	0	12	0.0	24:45
Derek MacKenzie	C	6	1	0	1	-1	2	0	1	0	6	16.7	13:48
Ryan Murray *	D	5	0	1	1	-1	0	0	0	0	9	0.0	22:43
Jack Skille	RW	6	0	1	1	-2	0	0	0	0	8	0.0	11:00
R.J. Umberger	C	4	0	1	1	-2	2	0	0	0	3	0.0	12:47
Nikita Nikitin	D	5	0	0	0	0	0	0	0	0	8	0.0	16:20
Blake Comeau	LW	6	0	0	0	-2	10	0	0	0	7	0.0	11:50
Dalton Prout	D	2	0	0	0	0	2	0	0	0	1	0.0	13:11
Nick Schultz	D	2	0	0	0	-1	0	0	0	0	0	0.0	9:44
Jared Boll	RW	2	0	0	0	0	0	0	0	0	0	0.0	6:34
Corey Tropp	RW	2	0	0	0	0	0	0	0	0	1	0.0	6:10
TOTALS		6	18	32	50	-23	64	7	3	2	196	10.9	
GOALTENDERS		GP	w	L	SA	GA	GAA	sv	SV%	SO	Α	PIM	TOI
Sergei Bobrovsky		6	2	4	218	20	3.17	198	.908	0	0	0	377:36
TOTALS		6	2	4	218	20	3.17	198	.908	0	0	0	377:36

GAME-BY-GAME

Gm	Date	Opponent	Dec	Record	Score	CBJ Goals	GWG	PP	PK	SF-SA	Goaltenders	ATT
1	4/16/14	at Pittsburgh	L	0-1	3-4	7,55p,24s	Sutter	1-4	1-3	34-32	Fleury/Bobrovsky	18,646
2	4/19/14	at Pittsburgh	W	1-1	4-3 (20T)	19p,11s,7p,11	Calvert	2-6	7-8	45-42	Bobrovsky/Fleury	18,619
3	4/21/14	Pittsburgh	L	1-2	3-4	38,7,13	Jokinen	0-4	6-6	20-41	Fleury/Bobrovsky	19,148+
4	4/23/14	Pittsburgh	W	2-2	4-3 (OT)	38p,19p,17,71	Foligno	2-6	3-4	46-25	Bobrovsky/Fleury	18,970+
5	4/26/14	at Pittsburgh	L	2-3	1-3	38p	Jokinen	1-2	3-4	24-51	Fleury/Bobrovsky	18,618
6	4/28/14	Pittsburgh	L	2-4	3-4	51s,42p,71	Malkin	1-5	3-4	27-28	Fleury/Bobrovsky	19,189+

+Home Sellout

TEAM TOTALS

Scoring by Period	1st	2nd	3rd	OT	TOTAL
Pittsburgh	9	6	6	0	21
Columbus	7	3	6	2	18
Shots by Period	1st	2nd	3rd	ОТ	TOTAL
Pittsburgh	85	62	59	13	219
Columbus	54	71	52	19	196

Power Plays		Penalty Killi	ng	Penalty Min	Penalty Minutes			
Pittsburgh	6-of-29	Pittsburgh	20-of-27	Pittsburgh	28-58			
Columbus	7-of-27	Columbus	23-of-29	Columbus	32-64			

2009 PLAYOFFS STATISTICS

PLAYER STATIS	STICS												
PLAYERS	Pos	GP	G	Α	P	+/-	PIM	PP	SH	GW	S	S %	TOI/G
R.J. Umberger	C	4	3	0	3	0	0	2	0	0	9	33.3	16:21
Rick Nash	LW	4	1	2	3	-4	2	0	0	0	13	7.7	20:51
Kristian Huselius	LW	4	1	1	2	-4	4	1	0	0	11	9.1	17:52
Kris Russell	D	4	1	1	2	0	2	0	0	0	5	20.0	16:40
Raffi Torres	LW	4	0	2	2	-3	2	0	0	0	4	0.0	12:03
Fredrik Modin	LW	4	1	0	1	-2	0	0	0	0	4	25.0	13:06
Aaron Rome *	D	1	0	1	1	2	0	0	0	0	2	0.0	15:24
Jakub Voracek *	R	4	0	1	1	0	8	0	0	0	12	0.0	12:06
Jason Williams	C	4	0	1	1	-2	2	0	0	0	5	0.0	14:11
Rostislav Klesla	D	4	0	1	1	0	0	0	0	0	3	0.0	21:21
Jason Chimera	LW	4	0	1	1	0	2	0	0	0	11	0.0	13:21
Antoine Vermette	C	4	0	0	0	-4	10	0	0	0	6	0.0	16:46
Derek Dorsett *	RW	3	0	0	0	-1	2	0	0	0	7	0.0	9:11
Jared Boll	RW	1	0	0	0	-2	0	0	0	0	1	0.0	5:17
Marc Methot	D	4	0	0	0	-3	2	0	0	0	1	0.0	16:15
Jan Hejda	D	3	0	0	0	-5	2	0	0	0	1	0.0	16:53
Manny Malhotra	C	4	0	0	0	-2	0	0	0	0	4	0.0	17:53
Mike Commodore	D	4	0	0	0	-7	18	0	0	0	4	0.0	21:32
Fedor Tyutin	D	4	0	0	0	0	0	0	0	0	3	0.0	23:15
Michael Peca	C	4	0	0	0	1	2	0	0	0	4	0.0	12:39
TOTALS		4	7	11	18	-36	58	3	0	0	110	6.3	
GOALTENDERS		GP	W	L	SA	GA	GAA	sv	SV%	SO	Α	PIM	TOI
Steve Mason *		4	0	4	139	17	4.27	122	.878	0	1	0	239:20
TOTALS		4	0	4	139	17	4.27	122	.878	0	1	0	239:20

GAME-BY-GAME

Gm	Date	Opponent	Dec	Record	Score	CBJ Goals	GWG	PP	PK	SF-SA	Goaltenders	ATT
1	4/16/09	at Detroit	L	0-1	1-4	18	Ericsson	0-5	3-4	21-34	Osgood/Mason	20,066
2	4/18/09	at Detroit	L	0-2	0-4	-	Rafalski	0-2	7-10	25-39	Osgood/Mason	20,066
3	4/21/09	Detroit	L	0-3	1-4	18	Cleary	1-4	2-2	32-26	Osgood/Mason	19,219+
4	4/23/09	Detroit	L	0-4	5-6	20,61,18,10,33	Franzen	2-2	3-6	32-41	Osgood/Mason	18,889+

+Home Sellout

TEAM TOTALS

Scoring by Period	1st	2nd	3rd	OT	TOTAL
Detroit	6	8	4	-	18
Columbus	1	5	1	-	7
Shots by Period	1st	2nd	3rd	ОТ	TOTAL
Detroit	52	51	37	-	140
Columbus	39	34	37	-	110

Power Plays		Penalty Killi	ng	Penalty Min	utes
Detroit	7-of-22	Detroit	10-of-13	Detroit	15-32
Columbus	3-of-13	Columbus	15-of-22	Columbus	26-60

Games Playe Wins: Wins, Home: Wins, Road: Losses: Losses, Hom Losses, Road	d: 21 Goal 5 Goal 2 Goal 3 Goal 16 Goal e: 8 Goal	s, Hon s, Roa s Agai s Agai s Agai	d:	56 Power Play Goa 31 Shorthanded G 25 Overtime Game 84 Overtime Wins; 43 Overtime Wins, 41 Overtime Wins, 245 Overtime Losse	oals: es: Home: . Road:	16 4 7 4 1 3 3	Overtime Losses, Home: Overtime Losses, Road: Shutouts For: Shutouts Against:	2 1 0 1
ATTENI		·						
Year		tal Att	endance	Average	Capacity	,	% of Capacity	Sellouts
2008-09	2	38,	108	19,054	18,144		105.0 pct.	2
2013-14	3	57,3	307	19,102	18,144		105.3 pct.	3
2016-17	2	38,		19,093	18,144		105.2 pct.	2
2017-18	3	57,3	399	19,133	18,144		105.5 pct	3
INDIVID	DUAL LEADERS BY	SEA	SON					
GAMES PLAY	/ED		SHORTHAN	DED GOALS		HAT TRICKS	5	
2008-09	16 players tied	4	2008-09		0	2008-09		0
2013-14	13 players tied	6	2013-14	Matt Calvert, Fedor Tyutin,	1	2013-14		0
2016-17	14 players tied	5		Derek MacKenzie	1	2016-17		0
2017-18	17 players tied	6	2016-17		0	2017-18		0
			2017-18	Matt Calvert	1		VIT 6444-6	
POINTS	D'al Mark Dilliahaan	2	CARAT WIND	UNG COALS		MULTI-POII		1
2008-09	Rick Nash, R.J. Umberger	3	GAME-WINN	NING GOALS	0	2008-09	Kristian Huselius, Rick Nash	1
2013-14	Jack Johnson	7	2008-09 2013-14	Matt Calvert, Nick Foligno	0 1	2013-14	Kris Russell, Raffi Torres	inala. 2
2016-17	Cam Atkinson, Boone Jenner,	3	2013-14	Boone Jenner		2013-14	Jack Johnson, Brandon Dub	IIISKY, Z
2017 10	William Karlsson, Brandon Saad	7	2016-17	Matt Calvert, Artemi Panarin	1 1	2016-17	Ryan Johansen Seven Players	1
2017-18	Artemi Panarin	/	2017-16	Matt Calvert, Arterni Pananii	ı	2010-17	Artemi Panarin	3
GOALS			SHOTS ON G	OAL		2017 10	Artemiranam	3
2008-09	R.J. Umberger	3	2008-09	Rick Nash	13	MULTI-GOA	I GAMES	
2013-14	Jack Johnson, Boone Jenner	3	2013-14	Brandon Dubinsky	23	2008-09		0
2016-17	Cam Atkinson, Boone Jenner,	2	2016-17	Boone Jenner	16	2013-14	Matt Calvert	1
2010 17	William Karlsson	_	2017-18	Cam Atkinson	25	2016-17	Cam Atkinson	1
2017-18	Matt Calvert	3				2017-18	Cam Atkinson, Matt Calvert,	1
			SHOOTING I	PERCENTAGE			Nick Foligno	
ASSISTS			2008-09	R.J. Umberger	33.3		-	
2008-09	Rick Nash, Raffi Torres	2	2013-14	Jack Johnson	21.4	ICE TIME - A	ALL PLAYERS	
2013-14	Brandon Dubinsky	5	2016-17	William Karlsson	16.7	2008-09	Fedor Tyutin	23:15
2016-17	Nick Foligno, Sam Gagner,	2	2017-18	Oliver Bjorkstrand	33.3	2013-14	Jack Johnson	29:20
	Seth Jones, Brandon Saad					2016-17	Seth Jones	26:03
2017-18	Artemi Panarin	5	FACE-OFF W	INNING PERCENTAGE		2017-18	Seth Jones	30:37
			2008-09	Manny Malhotra	58.1			
PLUS/MINUS			2013-14	Mark Letestu	57.4	ICE TIME - F		
2008-09	Aaron Rome	2	2016-17	William Karlsson	53.5	2008-09	Rick Nash	20:51
2013-14	Matt Calvert, David Savard	2	2017-18	Brandon Dubinsky	63.0	2013-14	Brandon Dubinsky	20:42
2016-17	Matt Calvert, William Karlsson	4				2016-17	Nick Foligno	20:24
2017-18	Matt Calvert	4		DEFENSEMAN	2	2017-18	Cam Atkinson	26:36
DENIALTY MAI	NUTES		2008-09	Kris Russell	2			
PENALTY MI		10	2013-14	Jack Johnson Markus Nutivaara, Jack Johns	7 son 2			
2008-09	Mike Commodore	18	2016-17	Markus Nutivaara, Jack Johns	oli Z			
2013-14	James Wisniewski, Blake Comeau		2017-18	Seth Jones Seth Jones	5			
2017-18	Blake Comeau Josh Anderson	10 21	2017-18	כפווו אווופצ	Э			
2017-10	JUSH AHUCISUH	۷ ۱	GOALS RV D	EFENSEMAN				
POWER PLAY	/ GOALS		2008-09	Kris Russell	1			
2008-09	R.J. Umberger	2	2008-09	Jack Johnson	3			
2008-09	Ryan Johansen, Boone Jenner	2	2015-14	Zach Werenski, Jack Johnson,				
2015-14	Boone Jenner, Zach Werenski	1	2010 17	Markus Nutivaara	, '			
2017-18	Thomas Vanek, Zach Werenski,	1	2017-18	Zach Werenski, Seth Jones	1			

Cam Atkinson, Seth Jones

INDIVIDUAL LEADERS BY SEASON

GAMES PLAYE	D BY GOALTENDER		WINS			ASSISTS		
2008-09	Steve Mason	4	2008-09		0	2008-09	Steve Mason	•
2013-14	Sergei Bobrovsky	6	2013-14	Sergei Bobrovsky	2	2013-14		(
2016-17	Sergei Bobrovsky	5	2016-17	Sergei Bobrovsky	1	2016-17		(
2017-18	Sergei Bobrovsky	6	2017-18	Sergei Bobrovsky	2	2017-18		(
MINUTES PLA	YED BY GOALTENDER		LOSSES			PENALTY M	INUTES	
2008-09	Steve Mason	239	2008-09	Steve Mason	4	2008-09		(
2013-14	Sergei Bobrovsky	378	2013-14	Sergei Bobrovsky	4	2013-14		(
2016-17	Sergei Bobrovsky	309	2016-17	Sergei Bobrovsky	4	2016-17		(
2017-18	Sergei Bobrovsky	415	2017-18	Sergei Bobrovsky	4	2017-18		(
GOALS-AGAIN	NST AVERAGE		DECISIONS					
2008-09	Steve Mason	4.27	2008-09	Steve Mason	4			
2013-14	Sergei Bobrovsky	3.17	2013-14	Sergei Bobrovsky	6			
2016-17	Sergei Bobrovsky	3.88	2016-17	Sergei Bobrovsky	5			
2017-18	Sergei Bobrovsky	3.18	2017-18	Sergei Bobrovsky	6			
SAVE PERCEN	TAGE		SHUTOUTS					
2008-09	Steve Mason	.878	2008-09		0			
2013-14	Sergei Bobrovsky	.908	2013-14		0			
2016-17	Sergei Bobrovsky	.882	2016-17		0			
2017-18	Sergei Bobrovsky	.900	2017-18		0			

STREAKS

LONGEST WINNING

Overall 2 4/12/18-4/15/18 Home 1 4/23/14 & 4/18/17 Road 2 4/12/18-4/15/18

LONGEST LOSING

Overall 5 4/16/09-4/16/14 4/26/14-4/16/14 Home 3 (2x) 4/17/18-current Road 4 4/26/14-4/20/17

LONGEST SHUTOUT STREAK

Overall 103:16 4/16-4/21/09 Home 61:50 4/23-4/28/14 Road 91:40 4/19-4/26/14

LONGEST SCORELESS STREAK

Overall 144:27 4/16-4/21/09 Home 56:07 4/21/09 Road 99:46 4/26/14-4/12/17

MOST CONSECUTIVE GAMES WITHOUT BEING SHUTOUT

Overall: 19 4/21/09-current Home: 10 4/21/09-current Road: 9 4/16/14-current

MOST CONSECUTIVE GAMES SCORING A POWER PLAY GOAL

Overall: 4 4/21/09-4/19/14 (6g) Home: 3 4/23/14-4/16/17 (4g) Road: 3 (2x) 4/20/17-4/15/18 (5g)

MOST CONSECUTIVE GAMES ALLOWING A POWER PLAY GOAL

 Overall:
 9
 4/16/17-current (13g allowed)

 Home:
 7
 4/23/14-current (7g allowed)

 Road:
 6
 4/16/09-4/12/17 (9g allowed)

MOST CONSECUTIVE GAMES SCORING A SHORTHANDED GOAL

Overall: 2 4/16/14-4/19/14 Home: 1 4/28/14 Road: 2 4/16/14-4/19/14

MOST CONSECUTIVE GAMES ALLOWING A SHORTHANDED GOAL

Overall: 1 (4x) 4/18/17 Home: 1 (3x) 4/23/18 Road: 1 4/19/14

SINGLE GAME RECORDS GOALS

MOST GOALS SCORED

Overall	5 (3x)	4/15/18 at Washington (5-4 OTW)
Home	5	4/23/09 vs. Detroit (5-6 L)
		4/18/17 vs. Pittsburgh (5-4 W)
Road	5	4/15/18 at Washington (5-4 OTW)

MOST GOALS AGAINST

Overall	6	4/23/09 vs. Detroit (5-6 L)
		4/23/18 vs. Washington (3-6 L)
Home	6	4/23/09 vs. Detroit (5-6 L)
		4/23/18 vs. Washington (3-6 L)
Road	5	4/20/17 at Pittshurgh (2-5 L)

MOST GOALS BOTH TEAMS

Overall	11	4/23/09 vs. Detroit (5-6 L)
Home	11	4/23/09 vs. Detroit (5-6 L)
Road	9	4/15/18 at Washington (5-4 OTW)

LARGEST MARGIN OF VICTORY

Overall	1 (5x)	4/15/18 at Washington (5-4 OTW)
Home	1	4/18/17 vs. Pittsburgh (5-4 W)
		4/23/14 vs. Pittsburgh (4-3 OTW)
Road	1 (3x)	4/15/18 at Washington (5-4 OTW)

LARGEST MARGIN OF DEFEAT

Overall	4	4/18/09 at Detroit (0-4 L)
Home	3 (3x)	4/23/18 vs. Washington (3-6 L)
Road	4	4/18/09 at Detroit (0-4 L)

MOST CONSECUTIVE GOALS

Overall	4	4/23/14 vs. Pittsburgh (4-3 OTW)
Home	4	4/23/14 vs. Pittsburgh (4-3 OTW)
Road	3	4/19/14 at Pittsburgh (4-3 OTW)
		4/15/18 at Washington (5-4 OTW)

MOST CONSECUTIVE GOALS AGAINST

Overali	4 (2X)	4/28/14 Vs. Pittsburgh (3-4 L)
Home	4	4/28/14 vs. Pittsburgh (3-4 L)
Road	4	4/18/09 at Detroit (0-4 L)
		4/15/18 at Washington (5-4 OTW)

SHOTS

MOST SHOTS

Overall	51	4/20/17 at Pittsburgh (2-5 L)
Home	46	4/23/14 vs. Pittsburgh (4-3 OTW)
Road	51	4/20/17 at Pittsburgh (2-5 L)

MOST SHOTS AGAINST

Overall	58	4/15/18 at Washington (5-4 OTW)
Home	47	4/16/17 vs. Pittsburgh (4-5 OTL)
Road	58	4/15/18 at Washington (5-4 OTW)

MOST SHOTS, BOTH TEAMS

Overall	88	4/15/18 at Washington (5-4 OTW);
		CBJ-30, WSH-58
Home	84	4/16/17 vs. Pittsburgh (4-5 OTL);
		CBJ-37, PIT-47
Road	88	4/15/18 at Washington (5-4 OTW);
		CB J-30, WSH-58

FEWEST SHOTS

Overall

Overall	20	4/21/14 vs. Pittsburgh (3-4 L)
Home	20	4/21/14 vs. Pittsburgh (3-4 L)
Road	21	4/16/09 at Detroit (1-4 L)

FEWEST SHOTS AGAINST

Overall	25	4/23/14 vs. Pittsburgh (4-3 OTW)
Home	25	4/23/14 vs. Pittsburgh (4-3 OTW)
Road	29	4/12/17 at Pittsburgh (1-3 L)
		4/21/18 at Washington (3-4 OTL)

FEWEST SHOTS, BOTH TEAMS

Overali	55 (2X)	4/28/14 Vs. Pittsburgh (3-4 L)
Home	55	4/28/14 vs. Pittsburgh (3-4 L);
		CBJ-27, PIT-28
Road	55	4/16/09 at Detroit (1-4 L);
		CD L C L D ET C L

PENALTIES

MOST PENALTY MINUTES

Overall	34	4/18/09 at Detroit (0-4 L); 13 pen.
Home	14	4/23/09 vs. Detroit (5-6 L); 7 pen.
Road	34	4/18/09 at Detroit (0-4 L); 13 pen

MOST PENALTY MINUTES AGAINST

Overall	14	4/23/14 vs. Pittsburgh
		(4-3 OTW); 6 pen.
Home	14	4/23/14 vs. Pittsburgh
		(4-3 OTW); 6 pen.
Road	12	4/19/14 at Pittsburgh (3-4 L);
		6 pen.

MOST PENALTY MINUTES, BOTH TEAMS

Overall	42	4/18/09 at Detroit (0-4 L);
		CBJ-34, DET-8
Home	24	4/23/14 vs. Pittsburgh (4-3 OTW);
		CBJ-10, PIT-14
Road	42	4/18/09 at Detroit (0-4 L);
		CBJ-34, DET-8

MOST PENALTIES

Overall	13	4/18/09 at Detroit (0-4 L), 34 PIM
Home	7	4/23/09 vs. Detroit (5-6 L), 14 PIM
Road	13	4/18/09 at Detroit (0-4 L), 34 PIM

6 (2x) 4/23/14 vs. Pittsburgh (4-3 OTW)

Home	6	4/23/14 vs. Pittsburgh (4-3 OTW)	
Road	6	4/19/14 at Pittsburgh (4-3 OTW);	
		-	
MOST DENAITIES DOTLITEAMS			

MOST PENALTIES, BOTH TEAMS

Overall	17	4/18/09 at Detroit (0-4 L);
		CBJ-13, DET-4
Home	11	4/23/14 vs. Pittsburgh (4-3 OTW);
		CBJ-5, PIT-6
Road	17	4/18/09 at Detroit (0-4 L);
		CBJ-13, DET-4

FEWEST PENALTY MINUTES

Overall	4	4/21/09 vs. Detroit (1-4 L); 2 pen.
Home	4	4/21/09 vs. Detroit (1-4 L); 2 pen.
Road	6	4/16/14 at Pittsburgh (3-4 L); 3 pen.

FEWEST PENALTY MINUTES AGAINST

Overall	4 (2x)	4/16/17 vs. Pittsburgh (4-5 OTL);
		2 pen
Home	4	4/16/17 vs. Pittsburgh (4-5 OTL);
		2 pen.
Road	4	4/12/17 at Pittsburgh (1-3 L);
		2 pen.

		,, <u></u> , , , , , , , , , , , , , , , , , , ,
Home	25	4/23/14 vs. Pittsburgh (4-3 OTW)
Road	29	4/12/17 at Pittsburgh (1-3 L)
		4/21/18 at Washington (3-4 OTL)

Overall	JJ (ZX)	4/20/14 VS. FILLSDUIGH (3-4 L)
Home	55	4/28/14 vs. Pittsburgh (3-4 L);
		CBJ-27, PIT-28
Road	55	4/16/09 at Detroit (1-4 L);
		CBJ-21, DFT-34

		CBJ-6, PIT-4
Road	10	4/12/17 at Pittsburgh (1-3 L);
		CBJ-6, PIT-4

CBJ-6, PIT-4

4/16/17 vs. Pittsburgh (4-5 OTL);

FEWEST PENALTIES

Home

Overall	2	4/21/09 vs. Detroit (1-4 L); 4 PIM
Home	2	4/21/09 vs. Detroit (1-4 L); 4 PIM
Road	3	4/12/17 at Pittsburgh (1-3 L); 6 PIM
		4/16/14 at Pittsburgh (3-4 L); 6 PIM

FEWEST PENALTIES AGAINST Overall 2 (2x) 4/16/17 vs. Pittsburgh (4-5 OTL);

	•	4 PIM
Home	2	4/16/17 vs. Pittsburgh (4-5 OTL)
		4 PIM
Road	2	4/12/17 at Pittsburgh (1-3 L);
		4 PIM

; FEWEST PENALTIES, BOTH TEAMS

Overall	5 (2x)	4/16/17 vs. Pittsburgh (4-5 OTL);
		CBJ-3, PIT-2
Home	5	4/16/17 vs. Pittsburgh (4-5 OTL);
		CBJ-3, PIT-2
Road	5	4/12/17 at Pittsburgh (1-3 L);
		CRI-3 PIT-2

MOST POWER PLAY GOALS

Overall 2 (5x) 4/15/18 at Washington (5-4 OTW); 4 att.

FEWEST PENALTY MINUTES, BOTH TEAMS

MOST PENALTIES AGAINST Overall 10 (2x) 4/16/17 vs. Pittsburgh (4-5 OTL);

SINGLE GAME RECORDS (CONT.) **POWER PLAY**

Home	2 (2x)	4/23/14 vs. Pittsburgh (4-3 OTW);	
		6 att.	
Road	2 (3x)	4/15/18 at Washington (5-4 OTW)	

MOST POWER PLAY ATTEMPTS

Overall	6 (2x)	4/23/14 vs. Pittsburgh (4-3 OTW);
		2 PPG
Home	6	4/23/14 vs. Pittsburgh (4-3 OTW);
		2 PPG
Road	6	4/19/14 at Pittsburgh (4-3 OTW);
		2 PPG

MOST POWER PLAY GOALS AGAINST

Overall	3 (3x)	4/15/18 at Washington (5-4 OTW)
		7 att.
Home	3	4/23/09 vs. Detroit (5-6 L); 6 att.
Road	3 (2x)	4/15/18 at Washington (5-4 OTW)
		7 att.

MOST POWER PLAY ATTEMPTS AGAINST

Overall	10	4/18/09 at Detroit (0-4 L); 3 PPC
Home	6 (2x)	4/21/14 vs. Pittsburgh (3-4 L);
		0 PPG

10 4/18/09 at Detroit (0-4 L); 3 PPG

HIGHEST POWER PLAY EFFICIENCY (MULTIPLE ATTEMPTS)

Road

Overall	2-of-2	4/23/09 vs. Detroit (5-6 L)
Home	2-of-2	4/23/09 vs. Detroit (5-6 L)
Road	2-of-4 (3	x) 4/15/18 at Washington
		(5-4 OTW)

LOWEST POWER PLAY EFFICIENCY

Overall	0-01-5	4/16/09 at Detroit (1-4 L)
		4/21/18 at Washington (3-4 OTL)
Home	0-of-4 (3x)	4/23/18 vs. Washington (3-6 L)
Road	0-of-5	4/16/09 at Detroit (1-4 L)
		4/21/18 at Washington (3-4 OTL)

HIGHEST PENALTY KILLING EFFICIENCY

Overall	6-of-6	4/21/14 vs. Pittsburgh (3-4 L)
Home	6-of-6	4/21/14 vs. Pittsburgh (3-4 L)
Road	7-of-8	4/19/14 at Pittsburgh (4-3 OTW)

LOWEST PENALTY KILLING EFFICIENCY

Overall	1-of-3	4/16/14 at Pittsburgh (3-4 L)
Home	3-of-6	4/23/09 vs. Detroit (5-6 L)
Road	1-of-3	4/16/14 at Pittsburgh (3-4 L)

MOST SHORTHANDED GOALS SCORED

Overall	1 (4x)	4/28/14 vs. Pittsburgh (3-4 L)
Home	1	4/28/14 vs. Pittsburgh (3-4 L)
Road	1 (3x)	4/21/18 at Washington (3-4 OTL)

MOST SHORTHANDED GOALS AGAINST

Overall	1 (4x)	4/23/18 vs. Washington (3-6 L)
Home	1 (3x)	4/23/18 vs. Washington (3-6 L)
Road	1	4/19/14 at Pittsburgh (4-3 OTW)

SINGLE PERIOD RECORDS GOALS

MOST GOALS SCORED

Overall	4	4/23/09 vs. Detroit,
		2nd per. (5-6 L)
Home	4	4/23/09 vs. Detroit,
		2nd per. (5-6 L)
Road	3	4/15/18 at Washington,
		2nd per. (5-4 OTW)

MOST GOALS AGAINST

Overall	3 (7x)	4/23/18 vs. Washington
		3rd per. (3-6 L)
Home	3 (4x)	4/23/18 vs. Washington
		3rd per. (3-6 L)
Road	3 (3x)	4/12/17 at Pittsburgh
		2nd per. (1-3 L)

MOST GOALS, BOTH TEAMS

Overall	6	4/23/09 vs. Detroit,
		2nd per. (5-6 L); DET, 4-2
Home	6	4/23/09 vs. Detroit,
		2nd per. (5-6 L); DET, 4-2
Road	4 (4x)	4/15/18 at Washington,
		2nd per. (5-4 OTW); CBJ, 3-1

FASTEST GOALS

FASTEST GOAL START OF GAME

Overall	0:11	Cam Atkinson - 4/16/17
		vs. Pittsburgh (4-5 OTL)
Home	0:11	Cam Atkinson - 4/16/17
		vs. Pittsburgh (4-5 OTL)
Road	5:07	Ryan Johansen - 4/19/14
		at Pittsburgh (4-3 OTW)

FASTEST GOAL START OF PERIOD

Overall	0:11	Cam Atkinson - 4/16/17
		vs. Pittsburgh, in 1st per. (4-5 OTL)
Home	0:11	Cam Atkinson - 4/16/17
		vs. Pittsburgh, in 1st per. (4-5 OTL)
Road	0:43	Derek MacKenzie – 4/16/14
		at Pittsburgh, in 2nd per. (3-4 L)

FASTEST GOAL START OF OVERTIME

Overall	2:49	Nick Foligno - 4/23/14
		vs. Pittsburgh (4-3 OTW)
Home	2:49	Nick Foligno - 4/23/14
		vs. Pittsburgh (4-3 OTW)
Road	6:02	Artemi Panarin - 4/12/18
		at Washington (4-3 OTW)

EACTECT COAL ACAINST STADT OF CAME

LW2 E2	GOAL	MUAINST START OF GAME
Overall	1:07	Tomas Holmstrom - 4/21/09
		vs. Detroit (1-4 L)
Home	1:07	Tomas Holmstrom - 4/21/09
		vs. Detroit (1-4 L)
Road	2:12	Jay Beagle - 4/15/18
		at Washington (5-4 OTW)

EACTECT COAL ACAINST START OF REDIOD

LWOIEDI	GOAL A	IGAINST START OF PERIOD
Overall	0:34	Brandon Sutter - 4/28/14
		vs. Pittsburgh, in 2nd per. (3-4 L)
Home	0:34	Brandon Sutter - 4/28/14
		vs. Pittsburgh, in 2nd per. (3-4 L)
Road	1:07	Bryan Rust- 4/20/17
		at Pittsburgh, in 2nd per. (2-5 L)

EACTECT COAL ACAINST STADT OF OVERTIME

IAJILJI	GOAL AG	AINST START OF OVERTIME
Overall	11:53	Nicklas Backstrom - 4/21/18
		at Washington (3-4 OTL)
Home	13:10	Jake Guentzel - 4/16/17
		vs. Pittsburgh (4-5 OTL)
Road	11:53	Nicklas Backstrom - 4/21/18
		at Washington (3-4 OTL)

PENALTIES

MOST PENALTY MINUTES

Overall	26	4/18/09 at Detroit,
		3rd per. (0-4 L); 9 pen.
Home	8	4/23/09 vs. Detroit,
		1st per. (5-6 L); 4 pen.
Road	26	4/18/09 at Detroit,
		3rd per. (0-4 L); 9 pen.

MOST PENALTY MINUTES, BOTH TEAMS

Overall	32	4/18/09 at Detroit, 3rd per.
		(0-4 L); CBJ-26, DET-6
Home	12 (2x)	4/23/14 vs. Pittsburgh,
		1st per. (4-3 W); CBJ-6, PIT-6
Road	32	4/18/09 at Detroit, 3rd per.
		(0-4 L); CBJ-26, DET-6

MOST PENALTIES AGAINST

Overall	4	4/16/09 at Detroit,
		1st per. (1-4 L); 8 PIM
Home	3 (4x)	4/23/18 vs. Washington;
		3rd per 6 PIM (3-6 L)
Road	4	4/16/09 at Detroit,
		1st per. (1-4 L); 8 PIM

MOST PENALTY MINUTES AGAINST

Overall	8 (2x)	4/23/14 vs. Pittsburgh,
		2nd per. (4-3 OTW), 4 pen.
Home	8	4/23/14 vs. Pittsburgh,
		2nd per. (4-3 OTW), 4 pen.
Road	8	4/16/09 at Detroit,
		1st per. (1-4 L): 4 pen.

MOST DENAITIES

MOST FENALTIES			
Overall	9	4/18/09 at Detroit,	
		3rd per. (0-4 L); 26 PIM	
Home	4	4/23/09 vs. Detroit,	
		1st per. (5-6 L); 8 PIM	
Road	9	4/18/09 at Detroit,	
		3rd per. (0-4 L); 26 PIM	

MOST PENALTIES, BOTH TEAMS

Overall	12	4/18/09 at Detroit,
		3rd per. (0-4 L); CBJ-9, DET-3
Home	6 (2x)	4/23/14 vs. Pittsburgh,
		1st per. (4-3 W); CBJ-3, PIT-3
Road	12	4/18/09 at Detroit,
		3rd per. (0-4 L); CBJ-9, DET-3

2018-19 COLUMBUS BLUE JACKETS MEDIA GUIDE / BLUEJACKETS.COM

SINGLE PERIOD RECORDS (CONT.) SHOTS

MOST SHOTS

Overall	19	4/20/17 at Pittsburgh,	
		3rd per. (2-5 L)	
Home	18	4/23/14 vs. Pittsburgh,	
		2nd per. (4-3 OTW)	
Road	19	4/20/17 at Pittsburgh,	
		3rd per. (2-5 L)	

MOST SHOTS AGAINST

Overall	21 (2x)	4/15/18 at Washington,
		3rd per. (5-4 OTW)
Home	19	4/16/17 vs. Pittsburgh,
		2nd per. (4-5 OTL)
Road	21 (2x)	4/15/18 at Washington,
		3rd per. (5-4 OTW)

MOST SHOTS, BOTH TEAMS

Overall	29	4/26/14 at Pittsburgh,
		2nd per. (1-3 L); PIT-21, CBJ-8
Home	27	4/16/17 vs. Pittsburgh,
		2nd per. (4-5 OTL); PIT-19, CBJ-8

MOST SHOTS, BOTH TEAMS (CONT.)

Road	29	4/26/14 at Pittsburgh,
		2nd per. (1-3 L); PIT-21, CBJ-8

FEWEST SHOTS

Overall	2	4/16/09 at Detroit,
		3rd per. (1-4 L)
Home	5	4/21/14 vs. Pittsburgh,
		3rd per. (3-4 L)
Road	2	4/16/09 at Detroit,
		3rd per. (1-4 L)

FEWEST SHOTS AGAINST

Overall 1		4/21/18 at Washington,	
		3rd per. (3-4 L)	
Home	5	4/28/14 vs. Pittsburgh,	
		3rd per. (3-4 L)	
Road	1	4/21/17 at Washington,	
		3rd per. (3-4 L)	

FEWEST SHOTS, BOTH TEAMS

Overall	10	4/16/09 at Detroit,
		3rd per. (1-4 L); DET, 8-2
Home	13	4/17/18 vs. Washington,
		1OT (2-3 2OTL); CBJ 7-6
Road	10	4/16/09 at Detroit,
		3rd per. (1-4 L); DET, 8-2

MOST SHOTS IN OVERTIME

10 4/19/14 at Pittsburgh (2OT)

MOST SHOTS AGAINST IN OVERTIME

1 4/19/14 at Pittsburgh (2OT)

MOST SHOTS IN OVERTIME, BOTH TEAMS

22 4/19/14 at Pittsburgh (2OT)

INDIVIDUAL PLAYER RECORDS SINGLE GAME

MOST GOALS

2 (5x) Nick Foligno - 4/23/18 vs. Washington (3-6 L) Matt Calvert - 4/21/18 at Washington (3-4 OTL) Cam Atkinson - 4/15/18 at Washington (5-4 OTW) Cam Atkinson - 4/16/17 vs. Pittsburgh (4-5 OTL) Matt Calvert - 4/19/14 at Pittsburgh (4-3 OTW)

MOST GOALS - DEFENSEMAN

Multiple Players

MOST GOALS - ROOKIE

1 (7x) Pierre-Luc Dubois 4/23/18 vs. Washington (3-6 W)

MOST POWER PLAY GOALS

Multiple Players

MOST ASSISTS

2 (12x) Zach Werenski, Seth Jones & Artemi Panarin -4/15/18 at Washington (5-4 OTW)

MOST ASSISTS - DEFENSEMAN

2 (5x) Zach Werenski & Seth Jones - 4/15/18 at Washington (5-4 OTW)

MOST ASSISTS - ROOKIE

Pierre-Luc Dubois - 4/12/18 at Washington (4-3 OTW)

MOST POINTS

3 (2x) Zach Werenski (1-2-3), 4/15/18 at Washington (5-4 OTW)
Artemi Panarin (1-2-3), 4/12/18 at Washington (4-3 OTW)

MOST POINTS - DEFENSEMAN

Zach Werenski (1-2-3) 4/15/18 at Washington (5-4 OTW)

MOST POINTS - ROOKIE

Pierre-Luc Dubois - 4/12/18 at Washington (4-3 OTW); 2a Markus Nutivaara - 4/18/17 vs. Pittsburgh (5-4 W); 1g, 1a

MOST SHOTS

9 Brandon Dubinsky – 4/19/14 at Pittsburgh (4-3 OTW); 0g

MOST SHOTS - DEFENSEMAN

 James Wisniewski – 4/23/14 vs. Pittsburgh (4-3 OTW); 0g

MOST SHOTS - ROOKIE

Zach Werenski - 4/12/17 at Pittsburgh (1-3 L); 0g Jakub Voracek - 4/23/09 vs. Detroit (5-6 L); 0g

MOST PENALTY MINUTES

Josh Anderson - 4/12/18 at Washington (5-4 OTW); 2 pen.

MOST PENALTY MINUTES - DEFENSEMAN

12 Mike Commodore - 4/18/09 vs. Detroit (0-4 L); 2 pen.

MOST PENALTY MINUTES – ROOKIE

6 Jakub Voracek - 4/18/09 at Detroit (0-4 L); 3 pen.

HIGHEST PLUS/MINUS

+3 Josh Anderson - 4/18/17 vs. Pittsburgh (5-4 W) William Karlsson - 4/18/17 vs. Pittsburgh (5-4 W)

HIGHEST PLUS/MINUS - DEFENSEMAN

+2 (4x) Zach Werenski - 4/15/18 at Washington (5-4 OTW)

HIGHEST PLUS/MINUS - ROOKIE

+2 Gabriel Carlsson & Markus Nutivaara 4/18/17 vs. Pittsburgh (5-4 W)

LOWEST PLUS/MINUS

-4 Cam Atkinson - 4/23/18 vs. Washington (3-6 L)

MOST ICE TIME – FORWARD (REG. GAME)

 $25:39 \quad \text{Artemi Panarin - 4/23/18 vs. Washington (3-6 L)}$

MOST ICE TIME - DEFENSEMAN (REG. GAME)

30:47 Jack Johnson - 4/28/14 vs. Pittsburgh (3-4 L)

MOST ICE TIME - FORWARD (OT GAME)

31:51 Cam Atkinson - 4/17/18 vs. Washington (2-3 2OTL)

MOST ICE TIME - DEFENSEMAN (OT GAME)

38:21 Jack Johnson - 4/19/14 at Pittsburgh (4-3 2OTW)

MOST FACE-OFFS WON

18 Brandon Dubinsky - 4/17/18 vs. Washington (2-3 2OTL)

MOST SAVES BY A GOALTENDER

54 Sergei Bobrovsky – 4/15/18 at Washington (5-4 OTW)

STREAKS

CONSECUTIVE GAMES PLAYED

17 Cam Atkinson, 4/16/14-current Sergei Bobrovsky, 4/16/14-current Brandon Dubinsky, 4/16/14-current Boone Jenner, 4/16/14-current David Savard, 4/16/14-current

CONSECUTIVE GAMES WITH GOALS

3 Jack Johnson, 4/16 - 4/21/14; 3g Boone Jenner, 4/21 - 4/26/14; 3g

CONSECUTIVE GAMES WITH ASSISTS

4 Ryan Johansen, 4/19 - 4/26/14; 4a Brandon Dubinsky, 4/16 - 4/23/14; 5a

CONSECUTIVE GAMES WITH POINTS

5 Boone Jenner, 4/16 - 4/26/14; 3g, 2a

MOST CONSECUTIVE GAMES WITH SHOT ON GOAL

17 Boone Jenner, 4/16/14 - current: 56 shots

MOST CONSECUTIVE GAMES PLAYED - GOALTENDER

17 Sergei Bobrovsky, 4/16/14 - current

MOST CONSECUTIVE GAMES STARTED - GOALTENDER

17 Sergei Bobrovsky, 4/16/14 - current

CONSECUTIVE WINS - GOALTENDER

2 Sergei Bobrovsky, 4/12 - 4/15/18

CONSECUTIVE GAMES UNBEATEN - GOALTENDER

2 Sergei Bobrovsky, 4/12 - 4/15/18

LONGEST SHUTOUT STREAK

103:16 Sergei Bobrovsky, 4/19 - 4/21/14

MOST CONSECUTIVE GAMES WITH SV% ABOVE

4 Sergei Bobrovsky, 4/12 - 4/19/18

MOST CONSECUTIVE GAMES WITH 30 OR MORE SAVES

2 (3x) Sergei Bobrovsky, 4/15 - 4/17/18 (96 saves)

MOST CONSECUTIVE STARTS ALLOWING THREE GOALS OR LESS

Sergei Bobrovsky, 4/12 - 4/14/17 at Pittsburgh Sergei Bobrovsky, 4/23 - 4/26/14 at Pittsburgh

FIRST GAME

HOME 4/21/09 vs. Detroit (1-4 L) **AWAY** 4/16/09 at Detroit (1-4 L)

FIRST PLAYOFF GAME ROSTER

4/16/09 at Detroit

No.	Player	Position
1	Steve Mason	Goaltender
3	Marc Methot	Defense
8	Jan Hejda	Defense
10	Kris Russell	Defense
14	Raffi Torres	Left Wing
18	R.J. Umberger	Center
19	Micahel Peca	Center
20	Kristian Huselius	Left Wing
22	Mike Commodore	Defense
25	Jason Chimera	Left Wing
27	Manny Malhotra	Center
29	Jason Williams	Center
33	Fredrik Modin	Left Wing
34	Wade Dubielewicz	Goaltender
40	Jared Boll	Right Wing
50	Antoine Vermettte	Center
51	Fedor Tyutin	Defense
61	Rick Nash	Left Wing
93	Jakub Voracek	Right Wing
97	Rotislav Klesla	Defense

FIRST STARTING LINEUP

Center: Manny Malhotra
Left Wing: Kristian Huselius
Right Wing: Rick Nash
Defense: Jan Hejda
Defense: Mike Commodore
Goaltender: Steve Mason

FIRST WIN

Home 4/23/14 vs. Pittsburgh (4-3, OT) **Road** 4/19/14 at Pittsburgh (4-3, 2OT)

FIRST LOSS

Home 4/21/09 vs. Detroit (1-4) **Road** 4/16/09 at Detroit (1-4)

FIRST OVERTIME WIN

Home 4/23/14 vs. Pittsburgh (4-3, OT) **Road** 4/19/14 at Pittsburgh (4-3, 2OT)

FIRST OVERTIME LOSS

Home 4/16/17 vs. Pittsburgh (5-4, OT) **Road** 4/21/18 at Washington (3-4, OT)

FIRST GOAL

Home R.J. Umberger (Rick Nash, Jason Williams), at 16:07 of 3rd period vs. Detroit's Chris Osgood on 4/21/09 (1-4 L)

Road R.J. Umberger (Jakub Voracek) at 11:40 of 2nd period at

Detroit's Chris Osgood on 4/16/09 (1-4 L)

FIRST GOAL AGAINST

Home Thomas Holmstrom (Marian Hossa) at 1:07 of 1st period against Steve Mason vs. Detroit on 4/21/09 (1-4 L)

Road Jiri Hudler (Valterri Filppula, Mikael Samuelsson) at 10:48 of 2nd period against Steve Mason at Detroit on 4/16/09 (3-4 L)

FIRST GOAL BY DEFENSEMAN

Home Kris Russell (Raffi Torres) at 15:45 of 2nd period vs. Detroit's

Chris Osgood on 4/21/09 (1-4 L)

Road Jack Johnson (Brandon Dubinsky) at 6:20 of 1st period at

Pittsburgh's Marc-Andre Fleury on 4/16/14 (3-4 L)

FIRST POWER PLAY GOAL

Road

Home R.J. Umberger (Rick Nash, Jason Williams), at 16:07

of 3rd period vs. Detroit's Chris Osgood on 4/21/09 (1-4 L) Mark Letestu (Jack Johnson, Boone Jenner) at 17:58 of 1st

period at Pittsburgh's Marc-Andre Fleury on 4/16/14 (3-4 L)

FIRST SHORTHANDED GOAL

Home Fedor Tyutin (Matt Calvert, Jack Johnson), at 10:21 of 3rd

period vs. Pittsburgh's Marc-Andre Fleury on 4/28/14 (3-4 L)

Road Derek MacKenzie (unassisted) at 0:43 of the 2nd period at

Pittsburgh's Marc-Andre Fleury on 4/16/14 (3-4 L)

FIRST GAME-WINNING GOAL

Home Nick Foligno at 2:49 of overtime on 4/23/14 vs.

Pittsburgh's Marc-Andre Fleury (4-3 OTW)

Road Matt Calvert at 21:10 of overtime on 4/19/14 at

Pittsburgh's Marc-Andre Fleury (4-3 2OTW)

FIRST EMPTY NET GOAL

Home -Road -

FIRST FACE-OFF

Manny Malhotra vs. Detroit's Henrik Zetterberg on 4/16/09 (won) (1-4 L)

FIRST SHOT ON GOAL

Rotislav Klesla at 0:30 of 1st period at Detroit on 4/16/09 (1-4 L)

FIRST MINOR PENALTY

Antoine Vermette at 4:39 of 1st period at Detroit on 4/16/09 (Goaltender Interference) (1-4 L)

FIRST MAJOR PENALTY

Josh Anderson at 17:23 of 1st period at Washington on 4/12/18 (Boarding) (4-3 OTW)

FIRST MISCONDUCT PENALTY

Mike Commodore at 11:21 of 3rd period at Detroit on 4/16/09 (10-minute) (1-4 L)

FIRST GOALTENDER WIN

Home Sergei Bobrovsky, 22 saves vs. Pittsburgh on 4/23/14 (4-3 OTW) **Road** Sergei Bobrovsky, 39 saves at Pittsburgh on 4/19/14 (4-3 2OTW)

FIRST GOALTENDER LOSS

Home Steve Mason, 22 saves vs. Detroit on 4/21/09 (1-4 L) **Road** Steve Mason, 30 saves at Detroit on 4/16/09 (1-4 L)

FIRST SHUTOUT WIN

Home -Road -

FIRST SHUTOUT AGAINST

Home

Road

Road Chris Osgood, 25 saves at Detroit on 4/18/09 (0-4 L)

FIRST MULTI-POINT GAME

Home Kristian Huselius (1g, 1a), Rick Nash (1g, 1a), Kris Russell

(1g, 1a) & Raffi Torres (2a) vs. Detroit on 4/23/09 (5-6 L) Jack Johnson (1g, 1a) at Pittsburgh on 4/16/14 (3-4 L)

FIRST TWO-GOAL GAME

Home Cam Atkinson vs. Pittsburgh on 4/16/17 (4-5 OTL); 2g Road Matt Calvert at Pittsburgh on 4/19/14 (4-3 2OTW); 2g

FIRST TWO-ASSIST GAME

Home Raffi Torres vs. Detroit on 4/23/09 (5-6 L); 2a **Road** David Savard at Pittsburgh on 4/19/14 (4-3 OTW); 2a

FIRST HAT TRICK

Home -Road -

FIRST HAT TRICK AGAINST

Home Evgeni Malkin vs. Pittsburgh on 4/28/14 (3-4 L); 3g

Road -

FIRST THREE-POINT GAME

Home

Road Artemi Panarin at Washington on 4/12/18 (4-3 OTW); 1g, 2a

FIRST THREE-ASSIST GAME

Home -Road -

FIRST FOUR-POINT GAME

Home -Road -

FIRST FIVE-POINT GAME

Home -Road -

FIRST PENALTY SHOT

Home -Road -


FIRST PENALTY SHOT AGAINST

Home -Road -



HISTORY





JOHN H. McCONNELL FOUNDER

John H. McConnell was the Columbus Blue Jackets' majority owner, chairman and governor. A highly respected business leader, philanthropist and founder of Worthington Industries, he passed away on April 25, 2008 at the age of 84.

Mr. McConnell, who was born on May 10, 1923, in Pughtown, West Virginia, was the son of a steel worker and grew up during the Great Depression. He served aboard the U.S.S. Saratoga during World War II and married his high school sweetheart, Peggy Rardin, upon discharge from the Navy. He then used the GI Bill to enter Michigan State University, where he studied business and played football.

While working for Weirton Steel Corp., Mr. McConnell identified a niche in the industry for custom steel processing services. He used his 1952 Oldsmobile as collateral for a loan and, in 1955, launched Worthington Industries and the steel processing industry. Today, the company he founded in Columbus is traded on the New York Stock Exchange and employs 12,000 people in 84 facilities in 11 countries. It has annual sales of approximately \$3.5 billion.

He served as chairman until 1996 and retired from the board in 2002. Although he stepped down from a formal leadership role in the company, Mr. McConnell's leadership style, which has been included in the business curriculum at Harvard University and praised by management guru Tom Peters, still drives the company's culture. That philosophy, based on the Golden Rule: "We treat our customers, employees, investors and suppliers as we would like to be treated," is the subject of Mr. McConnell's 2004 book, "Our Golden Rule."

Through his humanitarian and community efforts, Mr. McConnell became widely recognized as one of Columbus' most generous citizens. His charitable contributions led to the McConnell Heart Hospital at Riverside Hospital, which provides

treatment and prevention services for heart-related illnesses. The more than \$15 million donation to develop the hospital was the largest gift ever received by Riverside Hospital or its parent company, OhioHealth.

In 1997, Mr. McConnell led a group of investors to bring the National Hockey League to Columbus. The Blue Jackets played their first game in September 2000. The arrival of the team brought an influx of development and community pride to Columbus. Before the team even took the ice, he made sure the Blue Jackets organization would serve its community in other ways, too. The Columbus Blue Jackets Foundation was established in March of 2000 to help improve the quality of life throughout central Ohio.

Mr. McConnell also was one of the early investors in the Columbus Crew Major League Soccer franchise and previously was a minority owner of the Pittsburgh Pirates baseball club and the Columbus Destroyers Arena Football League team.

Through his work ethic, business acumen, philanthropy, sense of community and genuine desire to do the right thing for his customers, employees and community, Mr. McConnell established himself as a leader, not only in Columbus, but also throughout the steel industry and the business world.

In September 2008, Mr. McConnell posthumously received from the United States Navy Memorial the Lone Sailor Award, "which is given to Sea Service veterans who have excelled with distinction in their respective careers while exemplifying the core values of Honor, Courage and Commitment." He had previously been named Chief Executive Officer of the Year by Financial World magazine, while Industry Week magazine recognized him for Excellence in Management. He was the recipient of the Horatio Alger Award and the National Football Foundation Gold Medal Award. He received the 33rd degree Scottish Rite Mason, the Ohio Governor's Award and the Michigan State University Outstanding Alumni Award. He was inducted into the Junior Achievement National Business Hall of Fame, the Central Ohio Business Hall of Fame and the Columbus Hall of Fame.

TEAM QUICK FACTS

National Hockey League Franchise Awarded:	June 25, 1997
	2000-01
	Union Blue, Goal Red, Capital Silver
Home Arena (capacity):	Nationwide Arena (18,144)
	OhioHealth Ice Haus (located at Nationwide Arena); (614) 246-3380
Minor League Affiliate:	Cleveland Monsters (AHL)
Team Digital Properties:	BlueJackets.com; Facebook.com/BlueJacketsNHL; Twitter.com/BlueJacketsNHL
	Blue.com/BlueJacketsNHL; Youtube.com/BlueJacketsNHL
Television Affiliate:	FOX Sports Ohio
Flagship Radio Stations:	Sports Radio 97.1 The Fan and CD102.5 FM

HISTORY BEHIND THE NAME

The Blue Jackets' name pays homage to Ohio's contributions to American history and the great pride and patriotism exhibited by its citizens, especially during the Civil War as both the state of Ohio and the city of Columbus were significantly influential

on the Union Army. Ohio contributed more of its population to the Union Army than any other state, while many of the uniforms worn by the Union soldiers were manufactured in Columbus.

THE COLORS

The Blue Jackets' colors help define the team and tell its story. The colors consist of Union Blue, Goal Red and Capital Silver. Union Blue represents the color worn by the Union Army, while

Goal Red references the most exciting moment in hockey and Capital Silver is reflected in the star on the logo, which signifies Columbus as the capital of Ohio.

THE LOGOS



PRIMARY LOGO

The club's primary logo is inspired by the state flag of Ohio, with its unique pennant shape, red, white & blue colors and white stars, in the shape of the letter C. That image overlays the familiar Blue Jackets' star. The official state flag of

Ohio, called the Ohio burgee, is based upon the pennant used by the Ohio cavalry from 1862-65. Ohio's is the only American state flag that is not shaped in a rectangle.



SECONDARY LOGO

The Blue Jackets new secondary logo was introduced in the summer of 2015. The mark is similar to the club's current third jersey logo as the team name "Columbus Blue Jackets" encircles the cannon in a ribbon inspired by Civil War medals while a single star centered at the bottom of the crest signifies Columbus as Ohio's capital. The difference is the logo is comprised of the

club's primary colors – Union Blue, Goal Red, Capital Silver and White. It replaces the secondary logo that entailed the blue Union Army cap that features two crossed hockey sticks lying on a red with white trim background surrounded by a blue with silver trim oval containing two stars anchoring the words "Columbus Blue Jackets" that was unveiled in 2003.



THIRD JERSEY LOGO

The Blue Jackets introduced their third jersey logo in 2010. The mark reinforces the connection between the team name and its Civil War heritage, depicting the hockey club's signature 1857 Napoleon cannon that fires each time the

Blue Jackets score at Nationwide Arena. The team name "Columbus Blue Jackets" encircles the cannon in a ribbon inspired by Civil War medals, while a single star centered at the bottom of the crest signifies Columbus as Ohio's capital.

Nov. 1, 1996 – Columbus Hockey Limited, a partnership formed by five investors interested in attracting a National Hockey League expansion team to Columbus, Ohio, submits an application and a \$100,000 fee to the NHL office.

Jan. 13, 1997 – Columbus Hockey Limited makes a formal presentation to the NHL in New York.

May 31, 1997 – Nationwide Insurance announces plans to privately finance a \$150 million arena in downtown Columbus.

June 25, 1997 – The NHL awards the city of Columbus an expansion franchise along with Nashville, Tenn., Atlanta, Ga., and St. Paul, Minn.

Nov. 11, 1997 – Team officials announce that the name of the franchise will be the Blue Jackets, celebrating patriotism, pride and the rich Civil War history in the state of Ohio and, more specifically, the city of Columbus.

Feb. 11, 1998 – Doug MacLean, who led Florida to the 1996 Stanley Cup Final as the team's head coach, is named general manager of the Blue Jackets. Shortly after, he would also accept the role as the organization's president.

May 26, 1998 – Ground is broken in downtown Columbus on the site of Nationwide Arena, future home of the Blue Jackets.

July 13, 1998 - Jim Clark is named assistant general manager of the Blue Jackets.

Feb. 9, 1999 – The Columbus Blue Jackets Fan Preview Center opens. The state-of-the-art, interactive marketing facility is aimed at enhancing season ticket sales by simulating the Nationwide Arena experience to fans.

Feb. 25, 1999 - Don Boyd is named the director of amateur scouting for the Jackets.

Sept. 30, 1999 – The Syracuse Crunch of the American Hockey League is named the minor-league affiliate of the Columbus Blue Jackets.

Oct. 14, 1999 – The team unveils its home and road jerseys with Mike Emrick, television voice of the New Jersey Devils, presiding over the event. Over 4,000 enthusiastic fans attend the unveiling at the Easton Town Center.



Mar. 29, 2000 – The team announces the formation of the Columbus Blue Jackets Foundation, a grant-making public charity that will orchestrate the team's community development and fund-raising programs.

May 1, 2000 – Team officials meet with NHL executives in New York and it is determined that the Blue Jackets have met all requirements for admission into the league, including the sale of over 12,000 season tickets. As a recognized franchise, the Blue Jackets may now officially actively participate in all NHL-related matters.

May 4, 2000 – The Blue Jackets sign the first player in the history of the organization, Niagara University goaltender Greg Gardner.

May 11, 2000 – The Blue Jackets negotiate the first trade in the history of the organization, sending their fourth and ninth round picks in the 2000 NHL Entry Draft to the New York Islanders for forward Chris Nielsen.

June 23, 2000 – The Blue Jackets and Minnesota Wild participate in the 2000 Expansion Draft in Calgary, Alberta.

June 24 - 25, 2000 – The Blue Jackets select 11 players in their first Entry Draft at the Saddledome in Calgary, Alberta. With the first pick in team history, the club tabs Brampton Battalion defenseman Rostislav Klesla with the fourth overall pick.

July 3 - 4, 2000 – Columbus makes its first significant splash in the free agent market by signing defenseman Lyle Odelein and goaltender Ron Tugnutt on back-to-back days.

July 5, 2000 – The Blue Jackets name former Calgary Flames and Team Canada bench boss Dave King as the first head coach in team history. Shortly thereafter, Newell Brown is named associate coach, Gerard Gallant assistant coach and Rick Wamsley goaltending coach.

Sept. 8, 2000 – The Blue Jackets open their training camp at the CoreComm Ice Haus, the only practice facility in the NHL housed where the team plays its games.

Sept. 8-9, 2000 – The grand opening of Nationwide Arena takes place and features a pair of sold out concerts by country music superstars Tim McGraw and Faith Hill.

Sept. 15, 2000 – Columbus plays its first preseason game at Mellon Arena in Pittsburgh. The Penguins defeat the Blue Jackets 3-2. Martin Spanhel scores the "unofficial" first goal in team history.

Oct. 7, 2000 – Welcome to the NHL, Columbus! The Blue Jackets jump out to a 3-0 first period lead, but suffer a 5-3 loss to the Chicago Blackhawks before a sellout crowd of 18,136 in their inaugural NHL game. Bruce Gardiner scores the first goal in team history at 7:34 of the first period.



Oct. 12, 2000 – Kevyn Adams scores two goals, including the game-winner at 4:13 of the second period, as the Blue Jackets post the first win in franchise history with a 3-2 victory over the Calgary Flames at the Pengrowth Saddledome.

Oct. 27, 2000 – Marc Denis makes 32 saves to lead the Blue Jackets to a 3-1 win over the Washington Capitals. The win is the first in club history at Nationwide Arena.

Dec. 18, 2000 – Ron Tugnutt makes 27 saves to record the first shutout in team history in a 2-0 win over the Canadiens at the Molson Centre in Montreal.

Feb. 10, 2001 – Geoff Sanderson collects the first hat trick in club history as he scores all three goals in a 3-1 win over Nashville at Nationwide Arena.

Mar. 19, 2001 – David Vyborny becomes the first rookie in NHL history to score a pair of penalty shot goals in one season when he beats Nashville's Tomas Vokoun. He also scored on Chicago's Robbie Tallas on Oct. 15.

Mar. 24, 2001 – Espen Knutsen sets a club record for assists and points in a game with five in a 6-4 win over the Calgary Flames at Nationwide Arena.

Apr. 8, 2001 – Ron Tugnutt makes 29 saves to beat the Chicago Blackhawks 4-3 in overtime and picks up his 22nd win of the season to set a new NHL record for wins by a goaltender on an expansion team.

June 23 - 24, 2001 – The Blue Jackets select 11 players, including Montreal Rocket goaltender Pascal Leclaire with the eighth overall pick, at the 2001 Draft at National Car Rental Center in Sunrise, Fla.

July 6, 2001 – The Blue Jackets name assistant general manager Jim Clark executive vice-president and assistant general manager, Bob Strumm director of pro scouting and Paul Castron assistant director of amateur scouting.

Sept. 16, 2001 – The Blue Jackets hold a "Red, White & Blue" scrimmage at Nationwide Arena to raise money for victims of the 9/11 tragedies. Members of the Columbus Police and Fire Department hockey teams collect nearly \$35,000 at the event.

Oct. 4 - 8, 2001 – The Blue Jackets are fit to be tied as the club opens its second NHL season with three consecutive ties. Columbus battles St. Louis to a 3-3 tie at Nationwide Arena on Oct. 4 and then comes away with 3-3 and 2-2 stalemates in a home-and-home series against Philadelphia.

Nov. 21, 2001 – Columbus plays the first game in team history that ends in a scoreless tie following regulation play. However, Luc Robitaille's goal at 4:17 of overtime gives Detroit a 1-0 win. Columbus would suffer a similar fate vs. Nashville on Feb. 9.

Feb. 2, 2002 – Espen Knutsen becomes the first player to represent the Blue Jackets at the NHL All-Star Game. He tallies a goal and an assist to help the World Team to an 8-5 win over the North American squad at the STAPLES Center in Los Angeles. He is also the first native of Norway to play in the game.

Feb. 8, 2002 – David Vyborny's third period goal lifts the Blue Jackets past league-leading Detroit and gives Columbus its first-ever win at Joe Louis Arena. The loss was one of just seven suffered by the eventual Stanley Cup champions at home.

Mar. 16, 2002 – Brittanie Cecil, 13, is struck by a deflected puck while attending the Blue Jackets game against the Calgary Flames at Nationwide Arena. She dies two days later, becoming the first fan fatality in the NHL's 85-year history. The Blue Jackets honor her memory by wearing a heart shaped decal with her initials "BNC" on their helmets for the remainder of the season.

March 23 - 24, 2002 – The Blue Jackets host the Seventh Annual Willie O'Ree All-Star Weekend, which features kids ages 10-12 who are participants in the NHL Diversity Task Force™ program. The game on Mar. 24 draws a record crowd in excess of 4,000 fans at Nationwide Arena.

Apr. 12, 2002 – The Blue Jackets beat the Atlanta Thrashers 5-4 in overtime in the final home game of the 2001-02 season. The 18,136 fans in attendance mark the club's 56th-consecutive sellout at Nationwide Arena.

June 17, 2002 – Assistant Director of Amateur Scouting Paul Castron is named director of player development for the Blue Jackets.

June 22, 2002 – The Blue Jackets, who are expected to select third overall at the 2002 Draft at Air Canada Centre in Toronto, trade up to get the first overall pick and use it to select London Knights left wing Rick Nash.



June 22 - 23, 2002 – An active draft weekend finds the Blue Jackets making five trades and selecting 13 players at the 2002 Draft at Air Canada Centre in Toronto.

June 27, 2002 – The Blue Jackets' arrival in Columbus is voted the top moment in Columbus sports history by fans, it is announced at "Columbus Celebrates Sports," a fund-raising event hosted by the Greater Columbus Convention and Visitor's Bureau to kick off the newly formed Columbus Sports Commission.

July 17, 2002 - Gord Murphy is named assistant coach of the Blue Jackets.

Sept. 16, 2002 – For the first time, the Blue Jackets conduct a portion of training camp outside Columbus, traveling to Cahill Stadium in Summerside, PEI, Canada for five days of practices and scrimmages.

Oct. 10, 2002 – The Blue Jackets win their season and home-openers for the first time in club history, beating the Chicago Blackhawks 2-1 at Nationwide Arena. Rick Nash becomes the eighth first-overall NHL draft pick, and first since Eric Lindros in 1991, to score a goal in his first NHL game.

Oct. 19, 2002 – Columbus' home sellout streak of 58 consecutive games is snapped as a crowd of 17,424 is on hand to watch the Blue Jackets beat Florida 4-1 at Nationwide Arena. The streak began on Jan. 27, 2001 vs. Anaheim and ended on Oct. 14, 2002 vs. Phoenix.

Jan. 7, 2003 – The Blue Jackets fire Head Coach Dave King. President and General Manager Doug MacLean replaces him as interim head coach for the remainder of the season.

Jan. 8 - 11, 2003 - Columbus posts three-straight road wins for the first time in team history, beating Minnesota (2-1 on Jan. 8), Vancouver (3-2 on Jan. 10) and Calgary (7-2 on Jan. 11) in Doug MacLean's first three games behind the bench.

Feb. 1, 2003 – Rick Nash and Rostislav Klesla play in the Topps/NHL YoungStars Game during NHL All-Star Weekend in Sunrise, Fla. Nash posts 2-1-3 in the game.

Feb. 2, 2003 – Ray Whitney becomes the second Blue Jacket to play in the NHL All-Star Game and tallies 0-1-1 to help the Western Conference to a 6-5 win at the Office Depot Center in Sunrise, Fla.

Mar. 20, 2003 – Tyler Wright scores three goals in a 4-3 OT win vs. Toronto to become the first player in Blue Jackets history to record two hat tricks in a season. He also scored three times in a 5-1 win vs. Los Angeles on Oct. 27, 2002.

Mar. 29, 2003 – Geoff Sanderson becomes the first player in team history to score four goals in a game in a 6-4 win at Calgary. Sanderson adds an assist and Andrew Cassels tallies 1-4-5 as each ties the club record for points in a game.

Apr. 4, 2003 – During the third period vs. Detroit, Marc Denis breaks the NHL single season record for minutes played by a goaltender (4,433 by New Jersey's Martin Brodeur in 1995-96). He finishes the season with a new standard of 4,511.

June 6, 2003 – The Blue Jackets announce that Doug MacLean will remain as the club's head coach.

June 21 - 22, 2003 – Columbus selects 10 players, including right wing Nikolai Zherdev with the fourth overall pick, at the 2003 Draft at the Gaylord Entertainment Center in Nashville, Tenn. Parma native Dan Fritsche becomes the first Ohio-born player drafted by the Blue Jackets when the club selects him in the second round, 46th overall.

Oct. 9, 2003 – The Blue Jackets open on the road for the first time in club history, suffering a 2-1 defeat against the Atlanta Thrashers.

Oct. 11 – 16, 2003 – Marc Denis makes 25 saves as the Blue Jackets post their first shutout in a home opener with a 5-0 win against the New York Rangers. Coupled with wins against Vancouver and Chicago, the Blue Jackets open the season 3-0 at Nationwide Arena.

Oct. 13, 2003 – The Blue Jackets' "Third Jersey" is unveiled during a ceremony outside of Nationwide Arena. Later that night, the Blue Jackets defeat the Vancouver Canucks 3-2 in their first game wearing the "Third Jersey."

Jan. 1, 2004 – Gerard Gallant takes over as interim head coach after Doug MacLean relinquishes the role of head coach. A day later, Gallant wins his debut with a 2-0 victory at Tampa Bay.

Feb. 6, 2004 – Nikolai Zherdev represents the Blue Jackets in the NHL YoungStars Game during the NHL All-Star Game Weekend in St. Paul, MN. Zherdev records a goal and an assist in the game.

Feb. 7, 2004 – Nineteen-year old Rick Nash plays in the NHL All-Star Game for the Western Conference at the Excel Energy Center in St. Paul, MN. Nash is the first teenager to play in the game in 12 years and youngest to play in the game since 1986.

Feb. 20, 2004 – For the first time in franchise history, all four of the Blue Jackets' first round picks play in the same game. Rostislav Klesla, Pascal Leclaire, Rick Nash and Nikolai Zherdev play as the Jackets lose 3-2 at Phoenix in Leclaire's first-ever NHL game.

Mar. 21 – 27, 2004 – The Blue Jackets tie a team record with four consecutive victories culminated by a 3-2 overtime victory at Nashville on Mar. 27. The streak included wins at Vancouver, and home victories against Minnesota and Anaheim.

Apr. 3, 2004 – Rick Nash nets his 41st goal of the season in the Blue Jackets' final game of the season. Nash finishes the season tied with Atlanta's Ilya Kovalchuk and Calgary's Jarome Iginla for the NHL lead in goals, netting him a share of the Maurice "Rocket" Richard Trophy. He becomes the youngest player in NHL history in lead the League in goals. The Jackets defeated the Detroit Red Wings 4-1 at Joe Louis Arena.

June 25, 2004 – The Blue Jackets announce that Gerard Gallant will remain as head coach. Former University of North Dakota Head Coach Dean Blais is named associate coach.

June 26 – 27, 2004 – The Blue Jackets select 11 players, including Lewiston's Alexandre Picard with the eighth overall pick at the 2004 Draft at RBC Center in Raleigh, N.C.

Aug. 20 - 29, 2004 - Team USA holds its training camp for the 2004 World Cup of Hockey at Nationwide Arena, including pre-tournament games against Team Canada and Team Russia.

Sept. 15, 2004 – The Collective Bargaining Agreement between the National Hockey League and the National Hockey League Players' Association expires. NHL Commissioner Gary Bettman announces that the league will not resume play until a new CBA is reached.

Feb. 16, 2005 – NHL Commissioner Gary Bettman announces that due to the lack of a new Collective Bargaining Agreement between the league and its players, the 2004-05 season has been cancelled.

Apr. 30 - May 15, 2005 – Blue Jackets left wing Rick Nash leads Team Canada to a silver medal at the 2005 World Championships. He leads the tournament in goal scoring, ranks second in points and is named to the All-Tournament team as he tallies 9-6-15 with a +7 plus/minus rating in nine games.

July 13, 2005 – The NHL and NHLPA announce an agreement in principle on a new Collective Bargaining Agreement.

July 22, 2005 – NHL Commissioner Gary Bettman announces that a new Collective Bargaining Agreement between the league and its players has been reached and NHL hockey will return in October 2005.

July 30, 2005 – The Blue Jackets select eight players, including Vancouver Giants center Gilbert Brule with the sixth overall pick, at the 2005 Draft held at the Westin Hotel in Ottawa.

Aug. 1 – 10, 2005 – In the opening days of the first free agent signing period under the new CBA, the Blue Jackets agree to terms with several players, including defensemen Adam Foote and Bryan Berard, forward Jan Hrdina and goaltender Martin Prusek.

Aug. 8, 2005 – The Blue Jackets re-sign left wing Rick Nash to a five-year contract.

Aug. 30, 2005 – Director of Amateur Scouting Don Boyd is promoted to director of player personnel.

Oct. 28, 2005 – The Blue Jackets beat Minnesota 2-1 at Nationwide Arena in the first game decided by a shootout in team history. Trevor Letowski beats Wild goaltender Dwayne Roloson in the eighth round to give the Jackets the win.

Nov. 15, 2005 – The Blue Jackets acquire six-time All-Star Sergei Fedorov and a fifth round pick in the 2006 NHL Draft from Anaheim in exchange for Tyler Wright and Francois Beauchemin.



Dec. 6, 2005 – Adam Foote is named the fourth captain in franchise history.

Dec. 21, 2005 – David Vyborny misses his first game since Oct. 17, 2002, snapping his franchise-record streak of 194 consecutive games played. He suffered a rib injury vs. Detroit on Dec. 20.

Jan. 8, 2006 – Bryan Berard scores three goals to collect his first career hat trick in a 5-2 win at Phoenix.

February 14 - 25, 2006 – Four Blue Jackets compete at the Winter Olympics in Turin, Italy. Bronze medalist David Vybrony (Czech Republic) is joined by Rick Nash (Canada), Adam Foote (Canada) and Radoslav Suchy (Slovakia).

Mar. 24 – Apr. 3, 2006 – The Blue Jackets set a franchise record for consecutive wins with six, culminating with a 3-1 win at Nashville. The club also had road wins at St. Louis and Detroit and home wins over Calgary, San Jose and Chicago during the streak that was snapped with a 6-5 shootout loss at Detroit on Apr. 7.

Mar. 25, 2006 – Trailing 3-0 entering the third period, the Blue Jackets rally for four goals in the span of 7:37 to take a 4-3 lead over the Detroit Red Wings at Joe Louis Arena and go on to win 5-4 in a shootout.

Apr. 7, 2006 – Rick Nash scores his third goal, including the game-tying goal at 19:27 of the third period, to record his first career hat trick in a 6-5 shootout loss at Detroit.

Apr. 18, 2006 – Sergei Fedorov scores at 0:35 of overtime to give Columbus a 5-4 win over Dallas in the season finale at Nationwide Arena. The goal is Fedorov's 14th career overtime goal, which is tied with Toronto's Mats Sundin for the all-time lead in NHL history. The Blue Jackets finish the season with the most wins (35) and points (74) in franchise history.

June 24, 2006 – The Blue Jackets select 10 players, including Drummondville Voltigeurs center Derick Brassard with the sixth overall pick, at the 2006 Draft held at General Motors Place in Vancouver.

July 7, 2006 – Syracuse Crunch Head Coach Gary Agnew is named assistant coach of the Blue Jackets.

July 21, 2006 – Paul Castron is promoted to director of amateur scouting of the Blue Jackets.

Aug. 1, 2006 - Clint Malarchuk is named goaltending coach of the Blue Jackets.

Nov. 13, 2006 – The Blue Jackets fire Head Coach Gerard Gallant. Assistant Coach Gary Agnew is named interim head coach the following day.

Nov. 22, 2006 - Ken Hitchcock is named the fourth head coach in Blue Jackets history.

Dec. 2 - 9, 2006 – First-year NHL goaltender Fredrik Norrena plays 155:28 without allowing a goal to set a franchise record for the longest shutout streak. The stretch includes back-to-back shutouts at Edmonton (4-0, 21 saves) and Colorado (3-0, 42 saves).

Jan. 5, 2007 – For just the second time in team history, the Blue Jackets rally from a three-goal third period deficit to beat the Anaheim Ducks 4-3 at Honda Center. Columbus scores three times in a span of 1:54 capped by Manny Malhotra's gamewinner with 1:20 left in the period. Goaltender Fredrik Norrena preserves the win by stopping All-Star Teemu Selanne's penalty shot attempt at the 19:39 mark.

Jan. 24, 2007 – Rick Nash makes his second-straight NHL All-Star Game appearance at American Airlines Center in Dallas. He registers four points on two goals and two assists to lead the Western Conference to a 12-9 win.

Feb. 24, 2007 – Columbus scores two shorthanded goals in a game for the first time in team history to overcome a 2-0 deficit to beat the New York Rangers 3-2 at Madison Square Garden. Jason Chimera's goal at 11:02 of the second period tied the game at 2-2 and Rick Nash's tally just 4:52 later is the game-winner.

Apr. 19, 2007 – Blue Jackets announce that President/General Manager Doug MacLean has been relieved of his duties with the organization. Michael Priest is named president of the organization and Jim Clark will serve as interim general manager.

Apr. 27 - May 13, 2007 – Five Blue Jackets – Rick Nash (Canada), Jason Chimera (Canada), David Vyborny (Czech Republic), Rostislav Klesla (Czech Republic) and Fredrik Norrena (Finland) – and prospects Raffaele Sannitz (Switzerland) and Jaroslav Balastik (Czech Republic) participate in the 2007 World Championships in Russia. Nash, who is named MVP of the tournament, and Chimera win gold medals for Canada, while Norrena helps Finland capture the silver medal.

June 15, 2007 – Scott Howson is named the second general manager in Blue Jackets history.

- **June 22 23, 2007** The Blue Jackets select seven players, including Halifax Mooseheads right wing Jakub Voracek with the seventh overall pick, at the 2007 Draft held at Nationwide Arena.
- June 28, 2007 Claude Noel is named assistant coach of the Blue Jackets.
- **July 26, 2007** Former Blue Jackets player Tyler Wright is named the club's development coach.
- **Nov. 23, 2007** Pascal Leclaire makes 32 saves in a 4-0 win at Minnesota to record his team record sixth shutout in just his 15th start of the season. He would end the season with nine, ranking second in the NHL.
- **Dec. 26, 2007 Jan. 15, 2008 –** The Blue Jackets set a franchise record by winning six consecutive home games. The club beats Atlanta, Carolina, Edmonton, St. Louis, Nashville and Vancouver at Nationwide Arena during that stretch.
- **Dec. 31, 2007** Rick Nash scores three goals to collect the 12th hat trick in Blue Jackets history in a 4-2 win over the Edmonton Oilers at Nationwide Arena. It is Nash's second career hat trick.
- **Jan. 17, 2008** Rick Nash scores one of the most dynamic goals in NHL history as he beats a pair of Phoenix defensemen and goaltender Mikael Tellqvist with 21.5 seconds left in regulation to lift Columbus to a 4-3 win at Jobing.com Arena.
- **Jan. 27, 2008** Rick Nash sets an NHL All-Star Game record by scoring a goal just :12 into the game en route to collecting the 15th hat trick in All-Star Game history at Philips Arena in Atlanta. The game marks Nash's third-straight All-Star Game selection after combining for 5-2-7 in the previous two games.
- **Feb. 23, 2008** Pascal Leclaire records his ninth shutout of the season with 31 saves to beat the Montreal Canadiens 3-0 at Bell Centre. The Jackets improve to 3-1-1 all-time at Montreal, including two shutouts.
- Mar. 12, 2008 Rick Nash is named the fifth captain in franchise history.
- **Apr. 5, 2008** Ken Hitchcock becomes just the 20th head coach in NHL history to reach the 900-game milestone when the Blue Jackets take on the St. Louis Blues at Scottrade Center.
- **Apr. 6, 2008** Jason Chimera misses the season finale due to a groin injury, which ends his franchise record for consecutive games played at 243. The streak began on Oct. 9, 2005 at Chicago in his first game with the club.
- **April 25, 2008** Blue Jackets majority owner and chairman John H. McConnell passes away at the age of 84. His son, John P. McConnell, assumes the duties of majority owner, chairman and governor for the hockey club.
- May 2 18, 2008 Six Blue Jackets compete at the 2008 IIHF World Championships in Canada. Head Coach Ken Hitchcock, Rick Nash, Jason Chimera and Pascal Leclaire represent the host Canadians, while Jiri Novotny and Jan Hejda play for the Czech Republic. Canada wins the silver medal as Nash is named to the All-Tournament Team for the third consecutive year.
- **June 20, 2008** The Blue Jackets acquire center R.J. Umberger and a fourth round pick in the 2008 Draft from the Philadelphia Flyers in exchange for first and third round picks in 2008.
- **June 20 21, 2008** The Blue Jackets select nine players, including CSKA forward Nikita Filatov with the sixth overall pick, at the 2008 Draft held at Scotiabank Place in Ottawa.
- July 3, 2008 Chris MacFarland is promoted to assistant general manager.
- **July 9, 2008** The Blue Jackets sign Head Coach Ken Hitchcock to a three-year contract extension through 2011-12 season.
- **Oct. 17, 2008** Rookies Nikita Filatov and Jakub Voracek set a franchise record for fastest two goals scored vs. Nashville. The duo scores just :08 apart as Filatov lights the lamp at 14:18 of the first period and Voracek follows suit at the 14:26 mark.
- **Dec. 23, 2008 Jan. 2, 2009 -** Rookie Steve Mason sets the franchise record for longest shutout streak at 199:19 and becomes the first Blue Jackets goaltender to record three-straight shutouts Dec. 27 vs. Philadelphia, Dec. 29 at Los Angeles and Dec. 31 at Anaheim.

- **Jan. 9, 2009** Steve Mason sets a franchise record for most saves in a shutout when he stops 45 shots in a 3-0 win at Washington.
- **Jan. 10, 2009** Nikita Filatov scores three goals vs. Minnesota at Nationwide Arena to become the first rookie in Blue Jackets history to record a hat trick.
- **Jan. 25, 2009** Rick Nash tallies 1-2-3 for the Western Conference in his fourth NHL All-Star Game, held at Bell Centre in Montreal.
- **Jan. 27, 2009** Rick Nash collects his third career hat trick, scoring all three goals, including the game-winner in overtime, in a 3-2 win over Detroit at Nationwide Arena.
- **Feb. 19, 2009** Ken Hitchcock becomes the 13th coach in NHL history to record 500 wins when the Blue Jackets beat the Toronto Maple Leafs 4-3 in a shootout at Air Canada Centre.
- **Mar. 7, 2009** Rick Nash becomes the first player since Montreal's Maurice "Rocket" Richard in 1947-48 to record an unassisted hat trick as the Jackets set a franchise record for goals in a game in an 8-2 win at Detroit.
- **Mar. 12, 2009** A regular season record crowd of 19,167 at Nationwide Arena is on hand to see the Blue Jackets defeat the Pittsburgh Penguins 4-3 in a shootout.
- **Apr. 8, 2009** Rick Nash's goal at 14:30 of the third period erases a 3-2 Chicago lead and forces overtime, resulting in the Blue Jackets clinching the first playoff berth in franchise history. Fedor Tyutin's shootout goal is the game-winner as the Jackets beat the Blackhawks 4-3 at United Center.
- **Apr. 16, 2009** The Blue Jackets drop a 4-1 decision at Detroit's Joe Louis Arena in the first Stanley Cup Playoff game in franchise history.
- **Apr. 21, 2009** A Nationwide Arena record crowd of 19,219 is on hand for the first Stanley Cup Playoff game played in the state of Ohio. Detroit earns a 4-1 win in Game Three of the Western Conference Quarterfinals Series.



June 18, 2009 – Steve Mason wins the Calder Trophy as NHL Rookie of the Year and Rick Nash wins the NHL Foundation Player Award at the 2009 NHL Awards in Las Vegas

- **June 26 27, 2009** The Blue Jackets select six players, including Chicago (USHL) defenseman John Moore with the 21st overall pick, at the 2010 Draft held at Bell Centre in Montreal.
- **June 30, 2009 –** The Blue Jackets name Dave Rook goaltending coach.
- **July 3, 2009** The Blue Jackets sign captain Rick Nash to an eight-year contract extension.
- **Oct. 10, 2009** Mathieu Garon becomes the first goaltender in franchise history to record a shutout in his first start with the Blue Jackets as he makes 36 saves in a 2-0 win at Phoenix.
- **Nov. 30, 2009** R.J. Umberger records the 16th hat trick in franchise history with three goals in a 5-2 win over St. Louis at Nationwide Arena.
- **Feb. 3, 2010** The Blue Jackets fire Head Coach Ken Hitchcock. Assistant Coach Claude Noel is named interim head coach for the remainder of the regular season.

Feb. 13 - 28, 2010 - Six Blue Jackets participate in the 2010 Olympic Games in Vancouver, British Columbia. Rick Nash helps lead Canada to the gold medal, while Samuel Pahlsson (Sweden), Fredrik Modin (Sweden), Fedor Tyutin (Russia), Jan Hejda (Czech Republic) and Milan Jurcina (Slovakia) also participate.

Mar. 25, 2010 – The Blue Jackets tie the franchise record for goals in a game in an 8-3 win over Chicago at Nationwide Arena.

Apr. 9, 2010 – Steve Mason ties his franchise record for most saves in a shutout when he stops 45 shots through regulation play and overtime in a 1-0 SOL vs. Detroit.

May 7 - 23, 2010 – Blue Jackets forward Jakub Voracek (Czech Republic) and defenseman Kris Russell (Canada) compete at the 2010 IIHF World Championships in Germany. Voracek helps the Czech Republic win the gold medal.

June 8, 2010 - Scott Arniel is named the fifth head coach in Blue Jackets history.

June 23, 2010 - Brad Berry is named assistant coach of the Blue Jackets.

June 25 - 26, 2010 - The Blue Jackets select eight players, including Portland Winterhawks center Ryan Johansen with the fourth overall pick, at the 2010 Draft held at STAPLES Center in Los Angeles.

June 29, 2010 – Kevin Collins is named strength & conditioning coach of the Blue Jackets.

July 1, 2010 - Dan Hinote is named assistant coach of the Blue Jackets.

July 5, 2010 - Bob Boughner is named assistant coach of the Blue Jackets.

Oct. 8 - 9, 2010 – The Blue Jackets open their 10th NHL season with a pair of games vs. the San Jose Sharks at Ericsson Globe Arena in Stockholm, Sweden in the 2010 Compuware NHL Premiere. The Sharks win the opener 3-2, while the Jackets take the second game 3-2 on an overtime goal by Ethan Moreau.



Nov. 10, 2010 – The Blue Jackets tie the franchise record for goals and record the most lopsided win in club history, beating the St. Louis Blues 8-1 at Nationwide Arena.

Nov. 20, 2010 – Rick Nash records the 17th hat trick in Blue Jackets history with three goals in a 3-0 win at San Jose.

Nov. 10 - Dec. 1, 2010 - R.J. Umberger sets a franchise record with points in 10-consecutive games (3-10-13).

Dec. 16, 2010 – Kristian Huselius collects the 18th hat trick in Blue Jackets history with three goals in a 6-3 loss at Edmonton.

Jan. 15 - 18, 2011 – Columbus sets a franchise record by posting an eight-game regulation unbeaten streak on the road (6-0-2), which includes a club-best six-straight road wins from Jan. 19-Feb. 18.

Jan. 30, 2011 – Rick Nash plays in his fifth-straight NHL All-Star Game, tallying 1-1-2 at RBC Center in Raleigh.

Feb. 25, 2011 – Matt Calvert becomes the second rookie in club history to collect a hat trick – the 19th by a Blue Jacket – when he scores three goals in a 5-3 win over Phoenix at Nationwide Arena.

June 6, 2011 – Ian Clark is named goaltending coach of the Blue Jackets.

June 20, 2011 - Todd Richards is named assistant coach of the Blue Jackets.

June 23, 2011 – Columbus acquires All-Star center Jeff Carter from Philadelphia in exchange for Jakub Voracek and first and third round picks in the 2011 Entry Draft.

June 24 - 25, 2011 – The Blue Jackets select six players in the 2011 Draft held at the Xcel Energy Center in St. Paul, Minn. The club's top pick is Oshawa Generals center Boone Jenner, who is taken in the second round, 37th overall.

July 1, 2011 – Two days after acquiring his rights from Montreal, the Blue Jackets sign defenseman James Wisniewski to a six-year contract.

Aug. 2, 2011 – The Blue Jackets promote Tyler Wright to director of amateur scouting and development coach, add Greg Drechsel as an amateur scout and hire Nolan Pratt as an assistant coach for the Springfield Falcons (AHL).

Nov. 19, 2011 – James Wisniewski scores 2:43 into overtime to give Columbus its first win at Nashville since Apr. 3, 2006, snapping a 17-game winless skid.

Dec. 7, 2011 - Craig Patrick is named senior advisor, hockey operations of the Jackets.

Dec. 22, 2011 – Jeff Carter tallies the 20th hat trick in franchise history with three goals at Nashville's Bridgestone Arena.

Jan. 9, 2012 – The Blue Jackets fire Head Coach Scott Arniel. Assistant Coach Todd Richards is named interim head coach for the remainder of the season.

Jan. 12, 2012 – Ryan Johansen is one of 12 rookies selected to participate in NHL All-Star Weekend Jan. 26-27 at Scotiabank Place in Ottawa, Ontario.

Feb. 21, 2012 – Jeff Carter registers the 21st hat trick in club history with three goals in a 6-3 win over San Jose at Nationwide Arena.

Feb. 23, 2012 – The Blue Jackets acquire defenseman Jack Johnson and a conditional first round pick from Los Angeles in exchange for Jeff Carter.

Mar. 23, 2012 – R.J. Umberger notches the 22nd hat trick in franchise history with three goals in a 5-1 win over Carolina at Nationwide Arena.

Apr. 5, 2012 – Cam Atkinson becomes the third rookie in club history to collect a hat trick – the 23rd by a Blue Jacket – when he scores three goals in a 5-2 win over Colorado at Pepsi Center.

May 4 - 20, 2012 – Five players participate in the 2012 World Championships in Finland and Sweden. Nikita Nikitin helps lead Russia to the gold medal, while Jack Johnson and Cam Atkinson (United States), Marc Methot (Canada) and prospect Thomas Larkin (Italy) also participate.

May 14, 2012 – The Jackets announce that Todd Richards will remain as head coach.

May 21, 2012 – Brad Larsen is named head coach of the Springfield Falcons, Columbus' American Hockey League affiliate.

June 5, 2012 - Chris Clark is named development coach of the Blue Jackets.

June 20, 2012 – Craig Hartsburg is named associate coach, while Keith Acton is named assistant coach.

June 22 - 23, 2012 – The Blue Jackets select six players, including Everett Silvertips defenseman Ryan Murray with the second overall pick, at the 2012 Draft held at CONSOL Energy Center in Pittsburgh, Pennsylvania.

July 23, 2012 – The Blue Jackets acquire Artem Anisimov, Brandon Dubinsky, Tim Erixon and a 2013 first round pick in exchange for Rick Nash, Steven Delisle and a 2013 conditional third round pick.

Sept. 16, 2012 – The Collective Bargaining Agreement between the National Hockey League and the National Hockey League Players Association expires. NHL Commissioner Gary Bettman announces that the league will not resume play until a new CBA is reached.

Oct. 24, 2012 – John Davidson is named president of hockey operations and alternate governor of the Blue Jackets.

Jan. 6, 2013 – NHL Commissioner Gary Bettman announces that the tentative framework of a new Collective Bargaining Agreement between the league and its players has been reached.

FRANCHISE TIMELINE

Jan. 19, 2013 – Columbus opens the 12th season in franchise history with a 3-2 win at Nashville as Nick Foligno and Artem Anisimov each scored goals and Sergei Bobrovsky made 32 saves in their Blue Jackets' debuts.

Feb. 11, 2013 – Vinny Prospal and Mark Letestu tie a team record by scoring goals eight seconds apart during a 6-2 win over San Jose at Nationwide Arena.

Feb. 11 - Mar. 31, 2013 – Columbus sets a team record for most consecutive home games earning at least one point, going 9-0-3 over 12 games.

Feb. 12, 2013 – The Blue Jackets announce that Executive Vice President and General Manager Scott Howson has been relieved of his duties with the club.

Feb. 13, 2013 – The Blue Jackets introduce Jarmo Kekalainen as the third general manager in franchise history. The Tampere, Finland native becomes the first European-born general manager in NHL history.

Feb. 26 - Mar. 22, 2013 – The Blue Jackets set a franchise record by earning at least one point in 12 consecutive games, recording an 8-0-4 record during that span.

Mar. 14, 2013 – The National Hockey League announces a realignment plan that has Columbus playing in the Eastern Conference beginning in 2013-14. The Blue Jackets join a division featuring Carolina, New Jersey, NY Islanders, NY Rangers, Philadelphia, Pittsburgh and Washington.

Mar. 31, 2013 – Mark Letestu scores 4:00 into overtime to give Columbus a 2-1 home win over Anaheim and a 10-2-4 record in March, marking the winningest month in franchise history.

Apr. 3, 2013 – Columbus makes several moves prior to the trade deadling, highlighted by the acquisition of All-Star RW Marian Gaborik, Steven Delisle and Blake Partlett from the NY Rangers in exchange for Derick Brassard, Derek Dorsett, John Moore and a sixth round pick in the 2014 NHL Draft.

Apr. 27, 2013 – The Blue Jackets end the 2012-13 campaign with a 3-1 home win over Nashville, giving them a 24-17-7 record and finishing the season with a winning pct. of .573 – the best mark in franchise history.

June 15, 2013 – Sergei Bobrovsky is named the winner of the Vezina Trophy as the NHL's most outstanding goaltender for 2012-13 prior to Game 2 of the Stanley Cup Final at the United Center in Chicago.

June 30, 2013 – Columbus selects eight players at the 2013 NHL Entry Draft in Newark, New Jersey, including three first round picks: forwards Alexander Wennberg, Kerby Rychel and Marko Dano.

July 5, 2013 – The Jackets sign free agent forward Nathan Horton to a seven-year contract.

Jan. 6 - 23, 2014 – The Jackets win a then franchise-record eight consecutive games, defeating the Rangers, Hurricanes, Jets, Lightning, Capitals, Sabres, Kings and Flyers.

Apr. 9, 2014 – Columbus clinches the second playoff berth in franchise history with a 3-1 road win over the Dallas Stars.

Apr. 19, 2014 – Matt Calvert scores early in the second overtime period to give the Jackets the first postseason victory in franchise history, 4-3 over the Pittsburgh Penguins at CONSOL Energy Center.



Apr. 23, 2014 – Nick Foligno scores 2:49 into overtime to give the Jackets their first-ever home playoff win, 4-3 over Pittsburgh in front of 18,970 fans at Nationwide Arena.

June 16, 2014 – Brad Larsen is named assistant coach of the Blue Jackets after leading the AHL's Springfield Falcons to back-to-back division titles.

June 27 - 28, 2014 – Columbus selects seven players, including USNDP forward Sonny Milano 16th overall, at the 2014 NHL Draft at Wells Fargo Center in Philadelphia.

Dec. 31, 2015 – With a 3-1 win over Minnesota, the Jackets set a club record for best winning percentage in a single month, going 10-1-1 (.875) in December.

Jan. 22 - 25, 2015 – The Blue Jackets and the city of Columbus host the 2015 NHL All-Star Weekend. Nick Foligno captains a team and registers 1-1-2, while Ryan Johansen is voted the game's Most Valuable Player after collecting 2-2-4 in his All-Star Game debut.

Mar. 6 - 28, 2015 – The Jackets set a franchise record with eight-straight road wins, surpassing a six-game win streak set Jan. 15-Feb. 18, 2011.

Mar. 24, 2015 – Scott Hartnell collects the 24th hat trick in franchise history with three goals in a 5-3 win over Anaheim at Nationwide Arena.

Mar. 27, 2015 – Cam Atkinson collects the 25th hat trick in franchise history with three goals in a 5-2 win over Chicago at United Center, marking the first time in club history that the Jackets have scored a hat trick in two straight games.

Apr. 2, 2015 – Columbus earns its sixth multi-goal comeback victory of the season, defeating the NY Islanders 4-3 in a shootout after trailing 1-3 to surpass their previous record of five multi-goal deficit comeback wins in 2005-06, 2006-07 and 2010-11. The Jackets finished with eight multi-goal comeback victories on the season.

Apr. 4, 2015 – Columbus posts its ninth-straight win, beating Pittsburgh 5-3 at home to set a club record for consecutive wins. The streak began on Mar. 18 and eclipsed an eight-game winning streak from Jan. 6-23, 2014.

Apr. 4, 2015 – Nick Foligno collects the 26th hat trick in franchise history with three goals in a 5-3 win over Pittsburgh at Nationwide Arena.

Apr. 11, 2015 – The Blue Jackets earn a 5-4 SO win over the New York Islanders in the final regular season game played at Nassau Coliseum to extend their club record regulation unbeaten streak to 13 games (12-0-1 since Mar. 18). The previous mark was 12 games fom Feb. 26-Mar. 22, 2013 (8-0-4).

Apr. 17, 2015 – The Blue Jackets reach an agreement with the Lake Erie Monsters to have the Cleveland-based team serve as the organization's American Hockey League affiliate.

May 20, 2015 - Nick Foligno is named the sixth captain in franchise history.

June 18, 2015 – Kenny McCudden is named assistant coach.

June 26 - 27, 2015 - The Blue Jackets select nine players, including Michigan defensman Zach Werenski (8) and Linkoping defenseman Gabriel Carlsson (29) in the first round, at the 2015 NHL Draft at the BB&T Center in Sunrise, Florida.

June 30, 2015 – Columbus acquires the rights to LW Brandon Saad along with D Michael Paliotta and C Alex Broadhurst from Chicago in exchange for forwards Artem Anisimov, Marko Dano, Corey Tropp and Jeremy Morin as well as a fourth round pick in the 2016 NHL Draft. The Jackets sign Saad to a six-year contract three days later.

Oct. 21, 2015 – The Blue Jackets replace Head Coach Todd Richards with John Tortorella, the winningest U.S.-born coach in NHL history who led the Tampa Bay Lightning to the 2004 Stanley Cup championship.

Nov. 3 - 28, 2015 – Columbus ties the club record for wins in the month of November (8-5-0,.615 point percentage), originally set in November 2010 (8-4-0).

Dec. 16, 2015 – The Blue Jackets and Nationwide Arena were selected to host Team USA's training camp in advance of the World Cup of Hockey 2016 Tournament. Camp begins Sept. 6, 2016 and concludes with a pre-tournament game against Canada on Friday, Sept. 9.

Jan. 6, 2016 – Columbus acquires D Seth Jones (2013) from Nashville for C Ryan Johansen (2011) in an exchange of former fourth overall selections.

Jan. 25, 2016 – Cam Atkinson registers the 27th hat trick in franchise history with three goals in a 5-2 win over Montreal at Nationwide Arena.

Jan. 29, 2016 – LW Brandon Saad participates in his first NHL All-Star Game held at Bridgestone Arena, recording an assist for the Metropolitan Division in a semifinal meeting against the Atlantic Division.

Feb. 2 - 29, 2016 – The Jackets tied the club record for wins in the month of February (7-3-3, 654 point percentage), originally set in February 2009 (7-4-1).

Feb. 25, 2016 – Nick Foligno tallies the 28th hat trick in franchise history with three goals in a 6-1 win over New Jersey at Nationwide Arena.

Mar. 2, 2016 – Four Blue Jackets are selected to participate in the World Cup of Hockey 2016 in the NHL's initial announcement of rosters. G Sergei Bobrovsky was selected to represent Team Russia while LW Brandon Saad, D Seth Jones and D Ryan Murray were selected to represent Team North America, players from Canada and the United Statess who are 23 or under as of Oct. 1, 2016.

Apr. 2, 2016 – Brandon Saad notches his first career NHL hat trick (natural) and the 29th hat trick in franchise history with three goals in a 5-1 win over Carolina at PNC Arena.

Apr. 13, 2016 – Associate Coach Craig Hartsburg, who joined the organization in 2012, announces his retirement from coaching after a playing and coaching career that spanned nearly four decades.

May 27, 2016 – Blue Jackets forward Brandon Dubinsky and defenseman Jack Johnson are selected to represent Team USA at the World Cup of Hockey 2016.

June 12, 2016 – Oliver Bjorkstrand scores with 1.9 seconds remaining in OT in a 1-0 victory of Game 4 to give Cleveland's Lake Erie Monsters, the Blue Jackets' AHL affiliate, a sweep of the Hershey Bears in the Calder Cup final. The Monsters, which went 15-2 in the postseason, captured the first championship in franchise history and the first by a Columbus affiliate.



June 17, 2016 – Brad Shaw is named assistant coach of the Blue Jackets after spending the previous 10 years with the St. Louis Blues, including as an associate coach from 2012-16.

June 24 - 25, 2016 – The Blue Jackets select five players, including Cape Breton C/LW Pierre-Luc Dubois third overall at the 2016 NHL Draft at the First Niagara Center in Buffalo, New York.

June 29, 2016 – The Jackets sign D Seth Jones to a six-year contract extension.

June 29, 2016 – Columbus buys out the contract of D Fedor Tyutin and two days later, the contract for RW Jared Boll. They had played the second and fourth most games in franchise history.

July 6, 2016 – Former NHL player Basil McRae is named director of player personnel for the Blue Jackets. In addition, Head Amateur Scout Ville Siren is named director of amateur scouting, while Chris Morehouse is promoted to assistant director of amateur scouting and Josef Boumedienne is promoted to director of European scouting.

Aug. 29, 2016 – Three-time Stanley Cup champion John Madden is named the head coach of the Blue Jackets' American Hockey League affiliate, the Cleveland Monsters, replacing Jared Bednar who was hired as head coach of the Colorado Avalanche.

Sept. 5 - 9, 2016 – Team USA holds its training camp for the World Cup of Hockey 2016 at Nationwide Arena, including a pre-tournament game against Team Canada on Sept. 9.

Sept. 17 - Oct. 1, 2016 – Eight teams participate in the World Cup of Hockey 2016 in Toronto, Canada. Head Coach John Tortorella, C Brandon Dubinsky and D Jack Johnson represent Team USA; LW Brandon Saad, D Ryan Murray and D Seth Jones represent Team North America; G Sergei Bobrovsky represents Team Russia and GM Jarmo Kekalaianen serves as assistant general manager for Team Finland.

Oct. 22, 2016 – G Sergei Bobrovsky stops all 32 shots in a 3-0 win at Dallas to become the first netminder in franchise history to record 100 career wins.

Nov. 4, 2016 – Columbus shuts out Montreal 10-0 at Nationwide Arena, setting franchise records for most goals scored, largest victory and largest shutout win. The Jackets scored five goals in the second period, tying the club mark for most goals in a period after first recording the feat in the first period on Mar. 15, 2003 vs. Minnesota in a 5-0 win.

Nov. 20 - Dec. 31, 2016 – The Jackets kick off a franchise-record 11-game road point streak (10-0-1) with a 3-2 win at Washington on Nov. 20. They would outscore their opponents 40-21 during the streak.

Nov. 29, 2016 - Jan. 3, 2017 - The Blue Jackets post the second-longest win streak in NHL history by winning 16-straight games. It was one win short of tying the NHL record set by the 1992-93 Pittsburgh Penguins. Columbus outscored its opponents 62-27 in the 16 wins with three of the wins coming after regulation. The Jackets won all 14 of their December contests, the second-most victories in a perfect single month in league history (Pittsburgh: March 2013). The Blue Jackets also set a franchise record with eight-straight home wins during the stretch (Nov. 29-Jan. 3). G Sergei Bobrovsky, meanwhile, won 14-straight games during the streak, tied for the second longest win streak in NHL history.

Dec. 18, 2016 – Head coach John Tortorella becomes the first American-born coach and 24th overall in NHL history to record 500 career victories after the Blue Jackets win 4-3 in overtime at Vancouver.

Jan. 29, 2017 – Making their NHL All-Star Game debuts, RW Cam Atkinson (3-2-5), D Seth Jones (2-0-2) and G Sergei Bobrovsky (16 saves) help the Metropolitan Division win the 3-on-3 tournament, including a 4-3 victory over the Pacific Division in the final. It's the largest Blue Jackets representation in the All-Star Game in franchise history. Head coach John Tortorella was selected to coach the squad but missed the All-Star Game festivities.

Mar. 10, 2017 – D Zach Werenski set the franchise rookie record with his 40th point of the season with an assist vs. Buffalo, surpassing LW Rick Nash's record set in 2002-03. He would finish with 11-36-47, the second most points by a defenseman in CBJ history and the sixth-most points by a teenage defenseman in his rookie season in NHL history.

Mar. 19, 2017 – Columbus reached the 100-point mark on the season and punched its ticket to the 2017 playoffs with a 4-1 win at New Jersey, becoming the second team in the league to do so (Washington). It was the third time the franchise competed in the postseason.

Apr. 9, 2017 – The Jackets defeat Toronto 3-1 in the final game of the regular season, reaching the 50-win mark for the first time in franchise history.

June 21, 2017 – Three Blue Jackets win awards at the NHL Awards ceremony held in Las Vegas as head coach John Tortorella earns his second career Jack Adams Trophy (best coach), G Sergei Bobrovsky captures his second career Vezina Trophy (best goaltender) and captain Nick Foligno becomes the first player in league history to win the King Clancy Memorial Trophy and Mark Messier Leadership Award in the same campaign. Bobrovsky (First Team NHL All-Star) and D Zach Werenski (All-Rookie Team) were also finalists for the Hart Memorial Trophy (NHL MVP) and Calder Memorial Trophy (Best Rookie), respectively.



June 21, 2017 – In exchange for selecting F William Karlsson in the 2017 NHL Expansion Draft, the Jackets traded their 2017 first round pick, 24th overall, a second round pick in the 2019 NHL Draft and F David Clarkson to the Vegas Golden Knights.

June 23, 2017 – Columbus acquires 2015-16 Calder Trophy winner LW Artemi Panarin along with F Tyler Motte and a sixth rouund selection in the 2017 NHL Draft from Chicago in exchange for LW Brandon Saad and G Anton Forsberg as well as a fifth round pick in the 2018 NHL Draft.

June 23 - 24, 2017 - The Blue Jackets select seven players, including Grenoble (France) center Alexandre Texier (45th overall), at the 2017 NHL Draft at United Center in Chicago. The club also selected Powell, Ohio native and former Ohio AAA Blue Jacket Carson Meyer in the sixth round (179th overall).

July 31, 2017 – Head coach John Tortorella signs a one-year contract extension through the 2018-19 campaign.

Sept. 1, 2017 – C Alexander Wennberg signs a six-year contract with the club through the 2022-23 campaign.

Oct. 19, 2017 – The Columbus Blue Jackets Foundation announces a record setting donation of \$1.2 million granted to local community and youth hockey oranizations, surpassing the \$1,050,000 donated the previous year.

Dec. 8, 2017 – LW Artemi Panarin ties Espen Knutsen's single-game franchise record (Mar. 24, 2001 vs. Calgary) with five assists/points at New Jersey.



Feb. 24 - Mar. 22, 2018 - The Blue Jackets tie the club record with eight-straight home victories, outscoring opponents 31-13 over that span.

Feb. 25 - 26, 2018 – Columbus acquires a trio of veteran players prior to the trade deadline to help with a playoff push. C Mark Letestu becomes the sixth player to play in two different stints with the club after being acquired from Nashville while LW Thomas Vanek (Vancouver) and D Ian Cole (Ottawa) also help the team go 13-3-1 in the final 17 contests of the campaign.

Mar. 4 - 22, 2018 – The Blue Jackets record the second-longest winning streak in club history and tied for the longest in the league in the 2017-18 season with 10-straight wins. Eight of the wins came in regulation and two were acheived in overtime as the Jackets outscored opponents 42-22.

Mar. 15 - 29, 2018 – The Jackets become the first team with four hat tricks in five road games since 1991 (Pittsburgh, four in four from Nov. 18-Dec. 5) as RW Cam Atkinson (Mar. 15 at Philadelphia), LW Artemi Panarin (Mar. 20 at NY Rangers), LW Thomas Vanek (Mar. 27 at Edmonton) and C Pierre-Luc Dubois (Mar. 29 at Calgary) notch the 31st-34th hat tricks in franchise history.

Mar. 29, 2018 – John Tortorella surpasses Todd Richards as the winningest coach in franchise history with his 128th win in a 5-1 Jackets' victory at Calgary.

Mar. 31, 2018 – Trailing 4-1, the Jackets score three times in the final 4:58 to tie the game before falling 5-4 in overtime at Vancouver. The point caps off the second best month in club history in wins and points as the Blue Jackets finish 12-3-1 (25 points), trailing the 14 wins/28 points posted in Dec. 2016. D Seth Jones ties a single-game club record for defensemen with four points (1-3-4) and surpasses James Wisniewski for the most points in a single season by a blueliner with his 52nd point on the equalizer.

Apr. 3, 2018 – LW Artemi Panarin leads the Jackets back from a three-goal deficit (1-4) with 1-2-3 in a 5-4 overtime win over Detroit. He sets the single season franchise record for assists and points, surpassing Ray Whitney (52, 2002-03) and Rick Nash (79, 2008-09) respectively in the process. He finishes his first Blue Jackets' campaign with 27-55-82 in 81 games.

Apr. 3, 2018 – D Zach Werenski notches his 16th goal of the campaign to tie teammate D Seth Jones (reached on Mar. 31 at Vancouver) for the most goals by a defenseman in a single season in franchise history, surpassing the 12 goals recorded by Bryan Berard (2005-06) and Jones (2016-17). The duo finished one goal off the league lead for blueliners.

Apr. 5, 2018 – Columbus collects a point in a 5-4 overtime loss to Pittsburgh, clinching its second-straight playoff berth for the first time in franchise history. It's the third time in five seasons they will compete for the Stanley Cup.

Apr. 5, 2018 – Rookie C Pierre-Luc Dubois registers his 48th point of the campaign on his second assist of the game vs. Pittsburgh to surpass D Zach Werenski's single season rookie record (2016-17). The forward earlier set the single season rookie goal record on Mar. 29 at Calgary on the third goal of his first career hat trick (Nash, 17 in 2002-03). He would become the first rookie in CBJ history to play in all 82 games, finishing with 20-28-48.

Apr. 12 - 15, 2018 – The Jackets jumped out to a 2-0 series advantage in the Eastern Conference Quarterfinals over the eventual Stanley Cup champ Washington Capitals after earning two overtime victories on the road. Four of the six games in the series would be decided after regulation as the Capitals earned a double overtime victory at Nationwide Arena in Game 3 on the way to winnning four-straight and advancing. It's the second-straight year, Columbus has lost to the eventual Stanley Cup champion in the playoffs (Pittsburgh).

May 4-20, 2018 – 12 members of the Blue Jackets' organization participate in the IIHF World Championships. D Dean Kukan helps Switzerland earn a silver medal. CBJ assistant GM Bill Zito serves as the general manager for the bronze-medal winning United States team which includes RW Cam Atkinson and LW Sonny Milano.

June 20, 2018 – D Seth Jones is named to the NHL's Second All-Star Team and finishes fourth in voting for the Norris Memorial Trophy (Best Defenseman). He is the first skater in franchise history to be named to a First or Second All-Star Team.



June 22 - 23, 2018 – The Blue Jackets select six players in the 2018 NHL Draft at the American Airlines Center in Dallas, Texas, including London (OHL) C Liam Foudy in the first round (18th overall).

July 5, 2018 – The Jackets name 2002 Stanley Cup champion and 11-year NHL veteran Manny Legace as the club's goaltending coach.

Sept. 6, 2018 – The Blue Jackets announce multi-year contract extensions for president of hockey operations John Davidson, general manager Jarmo Kekalainen and Bill Zito, who was also promoted to associate general manager.

Sept. 12, 2018 – The club announces a two-year contract extension with head coach John Tortorella.

Sept. 25, 2018 – Columbus and the Buffalo Sabres face off in the Kraft Hockeyville Game at Clinton Arena in Clinton, NY.

2000

- May 4 Signed G Greg Gardner as a free agent. Signed LW Jonathan Schill as a free agent. May 8 May 8 Signed LW Mathieu Darche as a free agent.
- Acquired C Chris Nielsen from NY Islanders for fourth and ninth round May 11 picks in the 2000 Entry Draft.
- May 17 Signed LW Jeremy Reich as a free agent.
- May 25 Acquired C Espen Knutsen from Anaheim for a fourth round pick in the 2001 Draft.
- May 26 Signed C Blake Bellefeuille as a free agent.
- May 26 Claimed D Jamie Heward off waivers from NY Islanders.
- May 29 Signed D Dan Watson as a free agent. May 30 Signed LW Martin Spanhel as a free agent.
- June 2 Signed RW Reggie Savage as a free agent.
- June 5 Signed C Brad Moran as a free agent.
- Acquired G Marc Denis from Colorado for a second round pick in the June 7 2000 Entry Draft.
- Signed RW David Vyborny as a free agent. June 8
- Acquired RW Jan Caloun, a ninth round pick in the 2000 Draft and June 12 future considerations from San Jose for future considerations.
- Acquired LW Krzysztof Oliwa from New Jersey for third round pick in June 12
- June 22 Selected 26 players in the Expansion Draft.



- Acquired D Jean-Luc Grand-Pierre, RW Matt Davidson, a fifth round June 23 pick in the 2000 Entry Draft and a fifth round pick in the 2001 Draft from Buffalo for past considerations.
- June 23 Acquired D Deron Quint from New Jersey for past considerations.
- July 3 Signed D Lyle Odelein as a free agent.
- July 4 Signed G Ron Tugnutt as a free agent.
- July 7 Signed D Frantisek Kucera as a free agent.
- Signed C Serge Aubin as a free agent. July 11
- July 18 Signed D Michael Gaul as a free agent.
- Signed D Petteri Nummelin. July 20
- July 24 Signed RW Jan Caloun.
- Signed C Bill Bowler as a free agent. Aug. 3
- Signed LW Sean Selmser as a free agent. Aug. 3
- Aug. 3 Signed D Andrei Sryubko as a free agent.
- Aug. 7 Signed D Sergei Klimentiev as a free agent.
- Aug. 16 Acquired RW Kent McDonell from Detroit for a sixth round pick in the 2003 Draft.
- Aug. 24 Signed D Kevin Dahl as a free agent.
- Aug. 24 Signed RW Mike Maneluk as a free agent.
- Aug. 31 Signed G Marc Denis, restricted free agent, to a multi-year contract.
- Signed D Tyler Sloan as a free agent. Sept. 24
- Oct. 2 Signed D Rostislav Klesla, a first round draft pick in the 2000 Draft, to a three-year contract.
- Oct. 6 Signed LW Steve Maltais as a free agent, to a one-year contract.
- Nov. 9 Acquired G Jean-Francois Labbe from NY Rangers for D Bert Robertsson.
- Nov. 23 Placed RW Jan Caloun on unconditional waivers.
- Nov. 27 Signed RW Alexander Selivanov as a free agent, to a one-year contract.

2001

- Jan. 14 Acquired a third round pick in the 2001 Draft from Pittsburgh for LW Krzysztof Oliwa.
- Signed LW Jody Shelley as a free agent. Jan. 31

- Mar. 13 Acquired LW Ray Whitney and considerations from Florida for C Kevyn Adams and a fourth round pick in the 2001 Draft.
- Mar. 13 Acquired a third round pick in the 2001 Draft from Buffalo for RW Steve Heinze.
- Mar. 13 Acquired a sixth round pick in the 2001 Draft from Pittsburgh for D Frantisek Kucera.
- Mar. 13 Claimed RW Blake Sloan off waivers from Dallas.
- Mar. 14 Re-signed D Radim Bicanek, to a multi-year contract.
- May 7 Signed G Karl Goehring as a free agent.
- May 10 Signed D Duvie Westcott as a free agent.
- May 18 Claimed C Sean Pronger off waivers from NY Islanders.
- May 29 Signed C Brett Harkins as a free agent.
- May 31 Signed D Jeff Ware as a free agent.
- June 20 Signed C Andrej Nedorost.
- June 20 Signed LW Martin Paroulek.
- June 24 Acquired D Paul Manning from Calgary for a fifth round pick in the 2001 Draft.
- Signed RW David Ling as a free agent. July 7
- Signed C Mike Sillinger as a free agent, to a multi-year contract. July 7
- Re-signed RW Blake Sloan to a multi-year contract. July 9
- July 10 Signed D Darrel Scoville as a free agent.
- July 13 Re-signed C Tyler Wright to a multi-year contract.
- July 31 Re-signed D Mattias Timander.
- Re-signed RW Matt Davidson. July 31
- July 31 Re-signed D Andrei Sryubko.
- July 31 Re-signed G Greg Gardner.
- Aug. 3 Re-signed D Jamie Pushor.
- Re-signed LW Geoff Sanderson to a one-year contract. Aug. 23
- Acquired RW Grant Marshall from Dallas for a second round pick in the Aug. 29 2003 Draft.
- Sept. 17 Signed G Andrew Penner as a free agent.
- Sept. 17 Signed D Derrick Walser as a free agent.
- Re-signed D Deron Quint to a two-year contract. Sept. 24
- Sept. 28 Claimed LW Kirk Muller off waivers from Dallas.
- Sept. 28 Acquired D Evgeny Petrochinin from Dallas for LW Kirk Muller.
- Oct. 19 Signed G Shane Bendera to a multi-year contract.

- Mar. 15 Acquired a fourth round pick in the 2003 Draft from Pittsburgh for D Jamie Pushor.
- Mar. 19 Acquired D Jaroslav Spacek and a second round pick in the 2003 Draft from Chicago for D Lyle Odelein.
- Mar. 19 Acquired D Jamie Allison from Calgary for RW Blake Sloan.
- Re-signed LW Jody Shelley to a multi-year contract. Apr. 22
- Apr. 23 Signed G Pascal Leclaire, first round pick and eighth overall, to a multivear contract.
- May 28 Re-signed RW David Vyborny to a one-year contract.
- Signed C Sean Pronger to a multi-year deal. May 28
- May 28 Signed D Scott Heffernan to a multi-year deal.
- Signed RW Ben Knopp to a multi-year contract. June 2
- June 18 Acquired 20th overall pick in the 2002 Draft from Dallas for G Ron Tugnutt and the 32nd pick in the 2002 Draft.
- Acquired first overall pick in the 2002 Draft from Florida for third June 22 overall pick and future considerations.
- Acquired rights to LW Mike Pandolfo and the 30th overall pick in the June 22 2002 Draft from Buffalo for the 20th overall pick in the 2002 Draft.
- June 22 Acquired the 41st and 96th picks overall in the 2002 Draft from Atlanta for the 30th overall in the 2002 Draft.
- June 22 Acquired a fourth round pick in the 2002 Draft from NY Islanders for D Mattias Timander.
- Acquired sixth and seventh round picks in the 2002 Draft from June 23 Philadelphia for a fifth round pick in the 2003 Draft.
- Acquired ninth round pick in the 2002 Draft from Florida for ninth June 23 round pick in the 2003 Draft.
- Re-signed RW Grant Marshall to a multi-year deal. June 26
- June 26 Signed C/LW Lasse Pirjeta to a one-year deal, with the option for a second season.
- June 27 Re-signed G Marc Denis to a multi-year contract.

July 2	Signed RW Tim Jackman to a multi-year contract.	Mar. 19	S
July 4	Signed D Scott Lachance as a free agent, to a multi-year contract.	Apr. 12	S
July 4	Signed D Luke Richardson as a free agent, to a multi-year contract.	Apr. 15	S
July 8	Signed LW Mike Pandolfo to a multi-year deal.	Apr. 15	S
July 8	Re-signed D Jamie Allison to a one-year contract.	June 1	S
July 17	Signed C Don MacLean as a free agent, to a one-year deal with a club	June 1	S
, uly 17	option for a second season.	June 10	R
July 29	Re-signed C Espen Knutsen to a multi-year deal.	June 16	A
July 29	Re-signed D Jean-Luc Grand-Pierre to a multi-year deal.	June 28	Ċ
July 29	Re-signed LW Geoff Sanderson to a one-year deal.	June 28	R
Aug. 15	Signed C Andrew Cassels as a free agent, to a multi-year contract.	June 30	R
Oct. 4	Claimed D Mathieu Biron from Tampa Bay in the 2002 Waiver Draft.	June 30	S
Oct. 4	Acquired RW Petr Tenkrat from Florida in exchange for D Mathieu Biron.	July 6	Α
Oct. 5	Claimed RW Hannes Hyvonen off waivers from Florida.	July 0	fı
Oct. 7	Signed LW Rick Nash to a three-year contract.	July 7	R
Dec. 2	Traded RW Chris Nielsen and the rights to D Peterri Nummelin to	July 7 July 7	S
Jec. 2	Atlanta for RW Tomi Kallio and D Pauli Levokari.	July 22	R
	Atlanta for NW Torni Namo and D Pauli Levokan.	•	R
2003		Aug. 26 Aug. 31	R
an. 1	Announced LW Tomi Kallio was claimed off waivers by Philadelphia.	Sept. 7	n
lan. 20	Signed D Darren Van Impe as a free agent.	Sept. 7 Sept. 14	R
eb. 10	Acquired D Brandon Buckley from Pittsburgh for D Pauli Levokari.	•	(
-ев. 10 Mar. 10	'	Sept. 14	(
	Traded RW Grant Marshall to New Jersey for a conditional draft pick.	2005	
May 7	Re-signed LW Geoff Sanderson and RW David Vyborny.	July 28	Е
/lay 15	Re-signed D Duvie Westcott.	•	R
/lay 15	Signed LW Joe Motzko as a free agent.	July 28	
une 2	Signed G Fred Brathwaite as a free agent.	July 28	R
une 3	Signed D Aaron Johnson to a multi-year contract.	July 28	S
une 12	Re-signed C Don MacLean to a one-year contract with an option for a	July 30	Α
43	second season.		f
une 12	Re-signed D Pauli Levorkari to a one-year contract with an option for a	Aug. 1	R
	second season.	Aug. 2	S
luly 1	Re-signed C Andrew Cassels to a multi-year contract.	Aug. 3	S
luly 3	Signed C Todd Marchant as a free agent, to a multi-year contract.	Aug. 4	S
July 3	Signed RW Trevor Letowski as a free agent, to a multi-year contract.	Aug. 8	R
July 15	Signed C Mark Hartigan as a free agent, to a one-year contract.	Aug. 10	S
July 15	Signed D Alexander Guskov to a multi-year deal.	Aug. 11	S
July 18	Re-signed D Derrick Walser.	Aug. 12	R
July 18	Re-signed D Darrel Scoville.	Aug. 15	R
July 22	Acquired D Darryl Sydor from Dallas for C Mike Sillinger and a second		R
	round pick in the the 2004 Draft.	Aug. 16	S
July 24	Re-signed D David Ling.	Aug. 19	S
July 24	Re-signed C Brad Moran.	Aug. 22	R
Aug. 14	Re-signed RW Kent McDonell.	Aug. 22	S
Aug. 14	Re-signed LW Jeremy Reich.	Aug. 22	S
Aug. 14	Signed RW Nikolai Zherdev to a multi-year contract.	Aug	

- Aug. 26 Re-signed G Karl Goehring.
- Oct. 3 Claimed C Travis Green from Toronto in Waiver Draft.
- Oct. 3 Acquired a sixth round choice in the 2004 Draft from Boston in exchange for C Travis Green.
- Oct. 3 Announced RW Petr Tenkrat was claimed by Toronto in the Waiver Draft. Oct. 6 Signed C Dan Fritsche to a multi-year contract.
- Oct. 10 Signed D Anders Eriksson to a one-year, two-way NHL/AHL contract.
- Oct. 30 Acquired D Zenith Komarniski from Vancouver for C Sean Pronger.
- Nov. 21 Claimed C Manny Malhotra off waivers from Dallas.
- Dec. 10 Signed D Jamie Pushor as a free agent to a one-year contract. Dec. 16 Announced buy-out agreement had been reached with C Espen Knutsen.
- Dec. 31 Announced D Jean-Luc Grand-Pierre was claimed off waivers by Atlanta.

- Jan. 9 Annouced D Todd Rohloff was claimed off waivers by Washington. Acquired an eighth round pick in the 2004 Draft from NY Rangers for D Jan. 23 Jamie Pushor.
- Acquired C Alexander Svitov and a third round pick in the 2004 Draft Jan. 27 for D Darryl Sydor and a fourth round pick in the 2004 Draft.
- Mar. 9 Acquired a third round pick in the 2004 Draft from Vancouver for LW Geoff Sanderson.
- Mar. 9 Acquired C Brian Holzinger from Pittsburgh for C Lasse Pirjeta.

- Signed RW Steven Goertzen to a multi-year contract.
- Signed D Prestin Ryan as a free agent.
- Signed C Greg Mauldin as a free agent to a multi-year deal.
- Signed RW Brandon Sugden to a one-year, two-way NHL/AHL contract.
- Signed D Ole-Kristian Tollefsen to a multi-year contract.
- Signed RW Tim Konsorada to a multi-year contract. Re-signed D Rostislav Klesla to a one-year contract.
- $Acquired \, G \, Arturs \, Irbe \, from \, Carolina \, in \, exchange \, for \, future \, considerations.$
- Claimed LW Geoff Sanderson off waivers from Vancouver.
- Re-signed G Karl Goehring.
- Re-signed RW Kent McDonell.
- Signed RW Tyler Kolarik and C Raffaele Sannitz to entry level contracts. Acquired D Rostislav Suchy and a sixth round pick in the 2005 Draft from Phoenix in exchange for a fourth round pick in the 2005 Draft.
- Re-signed C Mark Hartigan.
- Signed D Andre Lakos and F Mattias Trattnig as free agents.
- Re-signed D Darrel Scoville Re-signed LW Mike Pandolfo.
- Re-signed C Brad Moran.
- Claimed C Jeff Panzer off waivers from St. Louis.
- Re-signed RW David Vyborny and G Marc Denis to multi-year contracts.
- Claimed D Francois Beauchemin off waivers from Montreal.
- Exercised option on a one-year contract with D Radoslav Suchy.
- Re-signed RW Joe Motzko to a two-year, two-way NHL/AHL contract.
- Re-signed D Duvie Westcott to a two-year contract.
- Signed C Philippe Dupuis and D Marc Methot to three-year, entry level contracts.
- Acquired a fourth round pick in the 2005 Draft from Carolina for a fourth round pick in the 2006 Draft and the rights to D Derrick Walser.
- Re-signed D Francois Beauchemin to a two-year contract.
- Signed D Adam Foote as a free agent, to a three-year contract.
- Signed D Bryan Berard as a free agent, to a two-year contract.
- Signed G Martin Prusek as a free agent, to a one-year contract.
- Re-signed LW Rick Nash to a five-year contract.
- Signed C Jan Hrdina as a free agent, to a one-year contract.
- Signed C Ben Simon as a free agent, to a one-year contract.
- Re-signed D Jeff MacMillan as a free agent, to a one-year contract.
- Re-signed RW Tim Jackman, D Rostislav Klesla, G Pascal Leclaire and RW Brandon Sugden to one-year contracts.
- Signed C Andrew Murray to an entry level contract.
- Signed RW Jaroslav Balastik to a one-year contract.
- Re-signed C Mark Hartigan to a two-year, two-way NHL/AHL contract.
- Signed D Mark Flood as a free agent, to a three-year entry level contract.
- Signed C Peter Sarno to a one-year, two-way NHL/AHL contract.
- Signed RW Alexandre Picard and G Tomas Popperle to three-year contracts.
- Oct. 3 Signed C Gilbert Brule to a three-year contract.
- Oct. 4 Claimed D Andy Delmore off waivers from Detroit.
- Oct. 5 Signed D Jamie Pushor to a one-year contract.
- Oct. 8 Acquired D Cale Hulse, C Mike Rupp, LW Jason Chimera from Phoenix for LW Geoff Sanderson and RW Tim Jackman.
- Nov. 15 Acquired C Sergei Fedorov, a fifth round pick in the 2006 Draft from Anaheim for D Francois Beauchemin and C Tyler Wright.



- Nov. 25 Signed C Geoff Platt as a free agent, to a multi-year contract.
- Nov. 29 Claimed D Ron Hainsey off waivers from Montreal.
- Dec. 30 Signed LW Darcy Verot as a free agent, to a one-year contract.

2006	
Feb. 3	Signed C Joakim Lindstrom to a three-year entry level contract.
Feb. 28	Acquired LW Cam Severson from Calgary for D Cale Hulse.
Mar. 8	Traded D Luke Richardson to Toronto for a conditional draft pick.
Apr. 18	Re-signed D Rostislav Klesla to a four-year contract.
May 5	Re-signed RW David Vyborny to a two-year contract.
June 1	Signed G Dan LaCosta, RW Petr Pohl and D Kyle Wharton to three-year
	entry level contracts.
June 15 June 20	Re-signed LW Jody Shelley to a two-year contract.
June 20 June 30	Re-signed C Manny Malhotra to a three-year contract. Acquired LW Fredrik Modin and G Fredrik Norrena from Tampa Bay for
Julie 30	G Marc Denis.
July 1	Signed D Kris Russell to an entry level contract.
July 1	Signed D Anders Eriksson as a free agent, to a one-year contract.
July 1	Re-signed C Alexander Svitov to a multi-year contract.
July 6	Signed G Ty Conklin as a free agent to a one-year, two-way NHL/AHL contract.
July 6	Signed D Tomas Kloucek to a one-year, two-way NHL/AHL contract.
July 11	Re-signed D Ron Hainsey to a two-year contract.
July 18	Re-signed G Pascal Leclaire to a two-year contract.
July 21 July 21	Signed C Janne Hauhtonen to a one-year, two-way NHL/AHL contract. Signed D Jamie Pushor to a one-year, two-way NHL/AHL contract.
July 21 July 22	Re-signed LW Jason Chimera to a two-year contract.
Aug. 8	Signed D Filip Novak to a two-year, two-way NHL/AHL contract.
Aug. 22	Signed C Eric Boguniecki to a one-year, two-way NHL/AHL contract.
Sept. 13	Signed RW Anson Carter as a free agent to a one-year contract.
Sept. 28	Re-signed RW Nikolai Zherdev to a three-year contract.
Oct. 25	Acquired D Ryan Caldwell from NY Islanders for C Eric Boguniecki.
Nov. 29	Acquired D Derrick Walser from Carolina for D Mark Flood.
2007	
lan. 26	Acquired LW Curtis Glencross, C Zenon Konopka and a conditional
	seventh round pick in either the 2007 or 2008 Draft from Anaheim in
	exchange for RW Joe Motzko, C Mark Hartigan and a fourth round pick
	in the 2007 Draft.
eb. 11	Re-signed G Fredrik Norrena to a multi-year contract.
Feb. 23	Acquired a fifth round pick in the 2008 Draft from Carolina for RW
Feb. 26	Anson Carter.
Feb. 27	Re-signed LW Fredrik Modin to a multi-year contract. Acquired a fifth round pick in the 2007 Draft from Buffalo for G Ty Conklin.
eb. 27	Claimed G Brian Boucher off waivers from Chicago.
Mar. 19	Signed D Jon Landry as a free agent, to a two-year entry level contract.
Mar. 24	Signed D Darcy Campbell as a free agent, to a two-year entry level contract.
Mar. 27	Signed LW Tom Sestito to a three-year entry level contract.
Apr. 7	Signed RW Jared Boll to a three-year entry level contract.
Apr. 7	Signed RW Derek Dorsett to a three-year entry level contract.
May 9	Signed G Steve Mason to a three-year entry level contract.
May 16	Acquired a fifth round pick in the 2007 Draft from Boston in exchange for the rights to D Adam McQuaid.
May 25	Signed LW Kirill Starkov to a three-year entry level contract.
lune 1	Signed D Mikko Maenpaa to a one-year, two-way NHL/AHL contract.
uly 1	Signed D Sheldon Brookbank as a free agent, to a one-year contract.
uly 2	Re-signed D Ole-Kristian Tollefsen to a two-year contract.
luly 2	Re-signed C Alexander Svitov to a two-year contract.
July 3	Signed C Jiri Novotny as a free agent, to a two-year contract.
July 5	Signed D Jan Hejda as a free agent, to a one-year contract.
July 10	Re-signed LW Curtis Glencross, LW Joakim Lindstrom and C Andrew
luly 10	Murray to one-year, two-way NHL/AHL contracts. Re-signed RW Steve Goertzen to a two-year, two-way NHL/AHL contract.
July 10 July 11	Signed C Derek MacKenzie to a one-year, two-way NHL/AHL contract.
July 11 July 11	Signed D Dan Smith as a free agent, to a one-year, two-way NHL/AHL contract.
Aug. 3	Signed C Jakub Voracek to a three-year entry level contract.
Aug. 7	Signed C Kris Beech as a free agent to a one-year, two-way NHL/AHL contract.
Aug. 23	Signed C Michael Peca as a free agent to a one-year contract.
Sept. 13	Suspended C Alexander Svitov.
Nov. 6	Signed RW Stefan Legein to a three-year entry level contract.

Acquired D Aaron Rome and D Clay Wilson from Anaheim in exchange

Nov. 15

for C Geoff Platt.

_		
Jä	an. 29	Acquired a sixth round pick in the 2009 Draft from San Jose in
		exchange for LW Jody Shelley.
F	eb. 1	Acquired D Dick Tarnstrom from Edmonton in exchange for LW Curtis Glencross.
F	eb. 26	Acquired conditional first and fourth round picks from Colorado in
		exchange for D Adam Foote.
F	eb. 26	Acquired D Theo Ruth from Washington in exchange for C Sergei Fedorov.
F	eb. 28	Acquired LW Nate DiCasmirro from Phoenix in exchange for
		RW Steven Goertzen.
N	lar. 7	Re-signed C Andrew Murray to a three-year contract.
N	lar. 28	Signed D Nick Holden to a three-year entry level contract.
Α	pr. 7	Signed D Grant Clitsome to a three-year entry level contract.
Α	pr. 29	Re-signed D Jan Hejda to a three-year contract.
N	lay 27	Acquired D Jonathan Sigalet from Boston for the rights to
		LW Matt Marquardt.
Ju	une 20	Acquired C R.J. Umberger and a fourth round pick in the 2008 Draft
		from Philadelphia for first and third round picks in the 2008 Draft.
Jı	une 21	Acquired a fourth and fifth round pick in the 2008 Draft from Boston
		for a fourth round pick in the 2008 Draft.
Jı	uly 1	Acquired LW Raffi Torres from Edmonton for C Gilbert Brule.
Ju	uly 1	Signed D Mike Commodore as a free agent, to a five-year contract.
Jı	uly 2	Acquired D Fedor Tyutin and D Christian Backman from NY Rangers for
		C Dan Fritsche and RW Nikolai Zherdev.
Ju	uly 2	Signed RW Kristian Huselius as a free agent, to a four-year contract.
Ju	uly 7	Signed C R.J. Umberger to a four-year contract.
lı.	ulv 7	Re-signed D Clay Wilson to a one-year two-way NHI /AHI contract

July 7 Re-signed D Clay Wilson to a one-year, two-way NHL/AHL contract. July 7 Re-signed D Andrey Plekhanov to a two-year, two-way NHL/AHL contract. July 7 Signed LW John Vigilante to a one-year, two-way NHL/AHL contract. July 9 Signed C Nikita Filatov to a three-year entry level contract. July 11 Re-signed C Michael Peca to a one-year contract. July 14 Re-signed C Derek MacKenzie to a two-year, two-way NHL/AHL contract. July 14 Signed LW Craig MacDonald to a one-year, two-way NHL/AHL contract.

July 15 Acquired conditional draft pick from Anaheim for LW Joakim Lindstrom. July 16 Re-signed LW Alexandre Picard a one-year, two-way NHL/AHL contract. July 16 Re-signed D Marc Methot a one-year, two-way NHL/AHL contract. July 16 Signed C Steve Kelly as a free agent to a one-year, two-way NHL/AHL contract.

July 17 Re-signed D Aaron Rome to a one-year, two-way NHL/AHL contract. July 25 Signed LW Mike York as a free agent to a one-year contract.

July 30 Re-signed G Pascal Leclaire to a three-year contract. Aug. 29 Signed RW Maksim Mayorov to a three-year entry level contract.

2009 Jan. 10

2008

Jan. 14	Acquired C Jason Williams from Atlanta for D Clay Wilson and San
	Jose's sixth round pick in the 2009 Draft.
Jan. 17	Claimed G Wade Dubielewicz off waivers from NY Islanders.

Acquired RW Mike Blunden from Chicago for RW Adam Pineault.

Feb. 21 Claimed C Chris Gratton off waivers from Tampa Bay.

Mar. 4

Acquired C Antoine Vermette from Ottawa for G Pascal Leclaire and a second round pick in the 2009 Draft.

Mar. 4 Acquired G Kevin Lalande from Calgary for a fourth round pick in the July 1 Signed D Brent Regner to a three-year entry level contract.

July 1 Signed C Samuel Pahlsson as a free agent to a three-year contract.

July 1 Signed G Mathieu Garon as a free agent to a two-year contract.

July 3 Signed C Trevor Frischmon to a one-year, two-way NHL/AHL contract.

July 3 Signed LW Rick Nash to an eight-year contract extension.



- July 6 Signed C Pascal Pelletier to a one-year, two-way NHL/AHL contract. July 10 Re-signed D Jonathan Sigalet to a two-year, two-way NHL/AHL contract.
- July 14 Signed D Mathieu Roy to a one-year, two-way NHL/AHL contract.
- July 21 Re-signed RW Mike Blunden to a one-year, two-way NHL/AHL contract.
- July 21 Signed D John Moore to a three-year entry level contract.
- July 22 Re-signed D Marc Methot to a two-year contract.
- July 28 Re-signed G Dan LaCosta to a one-year, two-way NHL/AHL contract.
- Sept. 9 Re-signed LW Alexandre Picard to a one-year contract.
- Sept. 12 Re-signed RW Derek Dorsett to a two-year contract extension.
- Sept. 15 Re-signed C Antoine Vermette to a five-year contract extension.
- Sept. 28 Acquired D Anton Stralman from Calgary for a third round pick in the
- Oct. 8 Acquired LW Jordan LaVallee-Smotherman from Atlanta for future considerations.
- Oct. 20 Acquired D Michael Ratchuk from Philadelphia for RW Stefan Legein.
- Dec. 8 Acquired D Brandon Bell and F Tomas Kana from St. Louis for F Pascal Pelletier.
- Dec. 28 Acquired D Milan Jurcina and RW Chris Clark from Washington for LW Jason Chimera.

2010

- Mar. 1 Acquired C Greg Moore from NY Islanders in exchange for D Dylan Reese.
- Mar. 3 Acquired a conditional sixth round pick in the 2010 Draft from Washington for D Milan Jurcina.
- Acquired D Nathan Paetsch and a second round pick in the 2010 Draft Mar. 3 from Buffalo for LW Raffi Torres.
- Acquired a conditional seventh round pick in the 2010 Draft from Los Mar. 3 Angeles for LW Fredrik Modin.
- Mar. 3 Acquired C Chad Kolarik from Phoenix for LW Alexander Picard.
- Mar. 3 Acquired the rights to C Matt Rust from Florida for D Mathieu Roy.
- Mar. 18 Signed LW Matt Calvert to a three-year entry level contract.
- Apr. 12 Signed D Theo Ruth to a three-year entry level contract. Apr. 29 Signed D Cody Goloubef to a three-year entry level contract.
- May 5 Signed G Gustaf Wesslau to a one-year, two-way NHL/AHL contract.
- May 6 Signed D Steven Delisle to a three-year entry level contract.
- May 18 Signed RW Tomas Kubalik to a three-year entry level contract.
- June 3 Signed D David Savard to a three-year entry level contract.
- Re-signed C Tomas Kana to a one-year, two-way, entry level contract. June 9
- Claimed LW Ethan Moreau off waivers from Edmonton. June 30
- July 1 Re-signed C Derek MacKenzie to a two-year, two-way NHL/AHL contract. July 2 Re-signed C Trevor Frischmon to a one-year, two-way contract.
- July 2 Signed D Nate Guenin as a free agent, to a one-year, two-way contract.
- July 2 Signed C Kyle Wilson as a free agent, to a one-year, two-way contract.
- July 7 Signed G David LeNeveu as a free agent, to a one-year, two-way contract.
- July 13 Re-signed RW Jared Boll to a two-year contract.
- July 15 Re-signed LW Tom Sestito to a one-year, two-way NHL/AHL contract.
- July 16 Re-signed C Chad Kolarik to a one-year two-way NHL/AHL contract.
- July 22 Re-signed D Grant Clitsome to a one-year two-way NHL/AHL contract.
- July 28 Re-signed D Anton Stralman to a one-year contract.
- Aug. 10 Re-signed RW Mike Blunden to a one-year two-way NHL/AHL contract.
- Aug. 18 Signed RW Ben Guite as a free agent to a one-year contract.
- Sept. 9 Signed C Ryan Johansen to a three-year entry level contract.
- Sept. 20 Signed G Steve Mason to two-year contract extension.
- Oct.7 Signed F Oliver Gabriel as a free agent to a three-year entry level contract.

2011

- Acquired C Trevor Smith from Anaheim in exchange for D Nate Guenin. Jan. 4
- Feb. 26 Claimed D Craig Rivet off waivers from Buffalo.
- Acquired LW Scottie Upshall and D Sami Lepisto from Phoenix in Feb. 28 exchange for D Rostislav Klesla and C Dane Byers.
- Feb. 28 Acquired RW Greg Moore and the rights to C Michael Chaput from Philadelphia in exchange for LW Tom Sestito.
- Mar. 1 Acquired RW Petr Kalus from Minnesota in exchange for future considerations.
- Signed D Anton Blomgvist to a three-year entry level contract. Mar. 17
- Mar. 27 Signed RW Cam Atkinson to a two-year entry level contract.
- Mar. 29 Signed G Allen York to a two-year entry level contract.
- June 10 Re-signed D Grant Clitsome to a two-year contract.

- June 20 Re-signed D Nick Holden to a one-year, two-way NHL/AHL contract.
- Acquired C Jeff Carter from Philadelphia in exchange for RW Jakub June 23 Voracek and first and third round picks in the 2011 Draft.
- Acquired a third round pick in the 2011 Draft from Ottawa in exchange June 25 for LW Nikita Filatov.
- Acquired rights to D James Wisniewski from Montreal in exchange for June 29 a seventh round pick in the 2012 Draft (became fifth round pick when Wisniewski signed with CBJ).
- Re-signed RW Mike Blunden to a one-year, two-way NHL/AHL contract. June 29
- July 1 Signed D James Wisniewski to a six-year contract.
- July 1 Signed G Mark Dekanich as a free agent to a one-year contract.
- July 1 Signed G Curtis Sanford to a one-year, two-way NHL/AHL contract.
- July 1 Signed D Dalton Prout to a three-year entry level contract.
- July 1 Signed C Andrew Joudrey to a two-year, two-way NHL/AHL contract.
- July 1 Signed C Nick Drazenovic to a one-year, two-way NHL/AHL contract.
- July 4 Signed LW Alexandre Giroux to a one-year, two-way NHL/AHL contract.
- July 5 Signed D Aaron Johnson to a one-year, two-way NHL/AHL contract.
- July 5 Re-signed D Marc Methot to a four-year contract.
- July 6 Signed D Radek Martinek as a free agent, to a one-year contract.
- July 7 Acquired C Ryan Russell from Montreal in exchange for RW Mike Blunden.
- July 7 Signed LW Dane Byers to a one-year, two-way NHL/AHL contract.
- July 7 Signed C Martin St. Pierre to a one-year, two-way NHL/AHL contract. July 13
- Signed C Cody Bass as a free agent to a one-way, NHL/AHL contract. July 23 Signed C/LW Vinny Prospal as a free agent to a one-year contract.



- Aug. 8 Signed LW Dalton Smith to a three-year, entry level contract.
- Aug. 8 Signed RW Ryan Russell to a one-year, two-way NHL/AHL contract.
- Aug. 31 Re-signed D Fedor Tyutin to a six-year contract.
- Acquired C Mark Letestu from Pittsburgh in exchange for a fourth Nov. 8 round pick in the 2012 Draft.
- Nov. 11 Acquired D Nikita Nikitin from St. Louis in exchange for D Kris Russell.

- Jan. 14 Claimed LW Colton Gillies off waivers from Minnesota.
- Jan. 19 Signed D Brett Lebda to a one-year contract.
- Feb. 8 Signed LW Vinny Prospal to one-year contract extension.
- Feb. 22 Acquired a 2012 second round pick, conditional 2013 fifth round pick and G Curtis McElhinney from Phoenix in exchange for C Antoine Vermette.
- Acquired D Jack Johnson and a conditional first round pick from Los Feb. 23 Angeles in exchange for C Jeff Carter.
- Feb. 25 Claimed C Darryl Boyce off waivers from Toronto.
- Feb. 27 Announced D Grant Clitsome was claimed off waivers by Winnipeg.
- Feb. 27 Acquired two fourth round picks in the 2012 Entry Draft and D Taylor Ellington from Vancouver in exchange for C Samuel Pahlsson.
- Mar. 28 Signed G Shawn Hunwick to an amateur tryout contract.
- Mar. 29 Signed C Sean Collins to a two-year entry level contract.
- Mar. 29 Signed G Shawn Hunwick to a one-year contract.
- Apr. 6 Signed D Will Weber to a two-year entry level contract.
- Apr. 12 Signed LW Jake Hansen to a two-year entry level contact.
- Apr. 25 Signed C Nick Drazenovic to a one-year, two-way NHL/AHL contract.
- Apr. 28 Signed C Michael Chaput to a three-year entry level contract.
- May 19 Signed D Austin Madaisky to a three-year entry level contract. May 23 Re-signed RW Derek Dorsett to a three-year contract.
- May 24 Re-signed C Ryan Russell to a one-year, two-way NHL/AHL contract.

May 31 June 20	Re-signed C Derek MacKenzie to a two-year contract. Acquired G Sergei Bobrovsky from Philadelphia in exchange for 2012	Mar. 5	Acquired F Matt Frattin and two conditional draft picks from Los Angeles in exchange for F Marian Gaborik.
June 28	second and fourth round picks and 2013 fourth round pick. Re-signed D Nikita Nikitin to a two-year contract.	Mar. 5	Acquired D Nick Schultz from Edmonton in exchange for a fifth round
June 30	Re-signed BW Jared Boll to a two-year contract.	Mar. 5	pick in the 2014 NHL Draft. Acquired D Matt Taormina and F Dana Tyrell from Tampa Bay in
June 30	Re-signed D Nick Holden to a one-year, two-way NHL/AHL contract.		exchange for F Jonathan Marchessault and F Dalton Smith.
July 1	Re-signed G Curtis McElhinney to a one-year, two-way NHL/AHL contract.	Mar. 14	Signed F Marko Dano to a three-year, entry-level contract.
luly 1	Signed LW Jonathan Audy-Marchessault to a three-year entry level contract.	Mar. 21 Apr. 1	Signed G Joonas Korpisalo to three year, entry-level contract. Signed F T.J. Tynan to a two-year, entry-level contract.
luly 1	Acquired LW Nick Foligno from Ottawa in exchange for D Marc Methot.	May 8	Signed G Oscar Dansk to a three-year, entry-level contract.
uly 1	Signed D Adrian Aucoin as a free agent to a one-year contract.	May 16	Signed F Alexander Wennberg to a three-year, entry-level contract.
uly 6	Re-signed LW Nick Foligno to a three-year contract.	May 30	Signed F Daniel Zaar to a three-year, entry-level contract.
uly 23	Acquired C Artem Anisimov, C Brandon Dubinsky, D Tim Erixon and a 2013 first round pick from NY Rangers in exchange for LW Rick Nash, D	June 4 June 23	Signed F Simon Hjalmarsson to a one-year, two-way NHL/AHL contract Acquired F Scott Hartnell from Philadelphia in exchange for F R.J
uly 24	Steven Delisle and a 2013 conditional third round pick. Signed D Ryan Murray to a three-year entry level contract.	June 23	Umberger and a fourth round pick in the 2015 NHL Draft. Signed G Curtis McElhinney to a one-year contract.
uly 24	Signed D hydrividinay to a tillee-year entry level contract.	June 28	Signed D Dalton Prout to a two-year contract.
2013		July 1	Acquired F Jerry D'Amigo and a conditional draft pick from Toronto in
Mar. 10	Acquired RW Spencer Machacek from Winnipeg in exchange for RW Tomas Kubalik.	July 1	exchange for F Matt Frattin. Signed D Frédéric St-Denis to a one-year, two-way NHL/AHL contract.
Mar. 12	Acquired RW Matt Ford from Philadelphia in exchange for future	July 4	Signed F Brian Gibbons to a one-year, two-way NHL/AHL contract.
viai. 12	considerations.	July 5	Signed D David Savard to a two-year contract.
pr. 2	Re-signed C Mark Letestu to a two-year contract extension.	July 7	Signed F Corey Tropp to a two-year contract.
\pr. 3	Acquired RW Marian Gaborik, D Steven Delisle and D Blake Parlett from	July 7	Signed D Cody Goloubef to a one-year, two-way NHL/AHL contract.
	NY Rangers in exchange for C Derek Dorsett, C Derick Brassard, D John Moore and a sixth round selection at the 2013 NHL Entry Draft.	July 8 July 9	Signed F Sean Collins to a one-year, two-way NHL/AHL contract. Signed D Will Weber to a one-year, two-way NHL/AHL contract.
Apr. 3	Acquired LW Blake Comeau from Calgary in exchange for a fifth round selection at the 2013 NHL Entry Draft.	July 11 July 15	Signed F Brandon Dubinsky to six-year extension. Signed D Tim Erixon to a one-year contract.
Apr. 3	Acquired G Michael Leighton and a fifth round selection at the 2015 NHL Entry Draft from Philadelphia in exchange for G Steve Mason.	July 28 July 29	Signed F Dana Tyrell to a one-year, two-way NHL/AHL contract. Signed F Jerry D'Amigo to a one-year, two-way NHL/AHL contract.
Apr. 3	Acquired G Patrick Killeen from Pittsburgh in exchange for future considerations.	Sept. 11 Oct. 2	Signed F Sonny Milano to a three-year, entry level contract. Claimed RW Jack Skille off waivers from NY Islanders.
Apr. 10	Signed C Lukas Sedlak to a three-year, entry-level contract.	Oct. 6	Signed C Ryan Johansen to a three-year contract.
\pr. 23	Re-signed LW Matt Calvert to a two-year contract extension.	Oct.7	Claimed F Adam Cracknell off waivers from Los Angeles.
Apr. 26	Re-signed RW Cam Atkinson to a two-year contract extension.	Nov. 15	Acquired D Jordan Leopold from St. Louis in exchange for a 2016 fifth
May 24	Signed G Curtis McElhinney to a one-year contract.	New 10	round draft pick. Claimed D Kevin Connauton off waivers from Dallas.
May 24 May 28	Signed D llari Melart to a one-year entry level contract. Signed G Anton Forsberg to a three-year, entry level contract.	Nov. 18 Dec. 14	Acquired LW Jeremy Morin from Chicago in exchange for D Tim Erixon
une 26	Re-signed C Artem Anisimov to a three-year contract extension.	Dec. 14 Dec. 16	Acquired C Luke Adam from Buffalo in exchange for F Jerry D'Amigo.
uly 1	Re-signed G Sergei Bobrovsky to a two-year contract extension.	Dec. 10	Re-signed LW Nick Foligno to a six-year contract.
uly 5	Signed RW Nathan Horton to a seven-year contract.		he signed En their origins to a six year confiden
uly 5	Signed G Jeremy Smith to a one-year, two-way NHL/AHL contract.	2015	
uly 5	Signed RW Cody Bass to a one-year, two-way NHL/AHL contract.	Jan. 9	Re-signed G Sergei Bobrovsky to a four-year contract.
uly 5 uly 5	Signed RW Blake Comeau to a one-year contract extension. Signed C Ryan Craig to a two-year, two-way NHL/AHL contract.	Feb. 26	Acquired RW David Clarkson from Toronto in exchange for RW Nathan Horton.
luly 5	Signed G Mike McKenna to a one-year, two-way NHL/AHL contract.	Feb. 26	Traded F Adam Cracknell to St. Louis in exchange for future considerations
luly 5	Signed D Thomas Larkin to a two-year entry level contract.	Mar. 1	Signed D Dillon Heatherington to a three-year, entry level contract.
uly 6	Signed D Patrick McNeill to a one-year, two-way NHL/AHL contract.	Mar. 2	Acquired C William Karlsson, LW Rene Bourque and a 2015 second
uly 7 uly 7	Signed RW Jack Skille to a one-year, two-way NHL/AHL contract. Signed D Frederic St. Denis to a one-year, two-way NHL/AHL contract.		round pick from Anaheim in exchange for D James Wisniewski and a 2015 third round pick.
uly 15	Re-signed D David Savard to a one-year, two-way NHL/AHL contract extension.	Mar. 2	Acquired D Justin Falk and a 2015 fifth round pick from Minnesota ir exchange for D Jordan Leopold.
uly 19	Re-signed D Blake Parlett to a one-year, two-way NHL/AHL contract extension.	Mar. 2 Mar. 6	Re-signed RW Cam Atkinson to a three-year contract. Signed F Nick Moutrey to a three-year, entry level contract.
uly 19	Re-signed RW Spencer Machacek to a one-year, two-way NHL/AHL contract extension.	Apr. 20 May 28	Signed F Markus Hannikainen to a two-year, entry level contract. Re-signed D Cody Goloubef to a two-year contract.
luly 25	Re-signed D Cody Goloubef to a one-year, two-way NHL/AHL contract extension.	May 29 June 1	Re-signed D Justin Faulk to a one-year, two-way NHL/AHL contract. Signed D Blake Siebenaler to a three-year, entry level contract and D
Nov. 5	Signed RW Josh Anderson to a three-year, entry-level contract.		Dean Kukan to a two-year, entry level contract.
Nov. 28	Claimed RW Corey Tropp off waivers from Buffalo.	June 8	Re-signed D Austin Madaisky to a one-year, two-way NHL/AHL contract
Dec. 26	Signed RW Oliver Bjorkstrand to three-year, entry-level contract.	June 24	Re-signed G Curtis McElhinney to a two-year contract.
Doc 21	Signed I.W. Karby Pychal to three year entry level contract	luna 20	Acquired the rights to LW Brandon Saad along with D Michael Palietta

HISTORY

Dec. 31

2014

Spencer Machacek.

Feb. 6

Feb. 7

Signed LW Kerby Rychel to three-year, entry-level contract.

Acquired F Paul Thompson from Pittsburgh in exchange for F

Acquired F Carter Camper from Boston in exchange for D Blake Parlett.

June 30

July 1

July 2

Acquired the rights to LW Brandon Saad along with D Michael Paliotta and C Alex Broadhurst from Chicago in exchange for C Artem Anisimov,

C Marko Dano, LW Corey Tropp, LW Jeremy Morin and a fourth round

Signed D Andrew Bodnarchuk to a one-year, two-way NHL/AHL contract.

Signed C Gregory Campbell to a two-year contract.

pick in the 2016 NHL Draft.

July 2	Signed D Jaime Sifers to a two-year, two-way NHL/AHL contract.
July 2	Signed LW Brett Gallant to a two-year, two-way NHL/AHL contract.

- July 3 Signed D John Ramage to a one-year, two-way NHL/AHL contract.
- July 3 Signed LW Brandon Saad to a six-year contract.
- **July 7** Signed F Kole Sherwood to a three-year, entry level contract.
- **July 9** Re-signed LW Matt Calvert to a three-year contract.
- **July 23** Re-signed C Michael Chaput to a one-year, two-way NHL/AHL contract.
- **Aug. 20** Signed LW Paul Bittner to a three-year, entry level contract.
- Sept. 8 Signed D David Savard to a five-year contract extension.Oct. 1 Signed D Oleg Yevenko to a one-year, two-way NHL/AHL contract.
- 2016
- Jan. 5 Announced D Andrew Bodnarchuk was claimed off waivers by Colorado.Jan. 6 Acquired D Seth Jones from Nashville in exchange for C Ryan Johansen.



- **Jan. 13** Announced D Kevin Connauton was claimed off waivers by Arizona.
- **Feb. 11** Signed D Ryan Murray to a two-year contract extension.
- Feb. 29 Signed LW Boone Jenner to a two-year contract extension.
- **Mar. 1** Signed D John Ramage to a two-year, two-way NHL/AHL contract extension.
- Mar. 7 Signed D Oleg Yevenko to a one-year, two-way NHL/AHL contract extension.
- Mar. 21 Signed C Jordan Maletta to a three-year, entry level contract.
- Mar. 25 Signed D Dalton Prout to a two-year, contract extension.
- **Mar. 29** Signed D Zach Werenski to a three-year, entry level contract.
- **Apr. 15** Signed C Justin Scott to three-year, entry level contract.
- **Apr. 19** Signed D Gabriel Carlsson to a three-year, entry level contract.
- May 3 Signed D Markus Nutivaara to a two-year, entry level contract.
- May 25 Signed C Lukas Sedlak to a one-year, two-way NHL/AHL contract extension.
- June 17 Signed G Anton Forsberg to a one-year, two-way NHL/AHL contract extension.
- **June 23** Signed C William Karlsson to a two-year contract extension.
- **June 25** Acquired D Scott Harrington from Toronto in exchange for F Kerby Rychel.
- **June 29** Signed D Seth Jones to a six-year contract extension.
- **June 29** Announced the buyout of D Fedor Tyutin.
- July 1 Announced the buyout of RW Jared Boll.
- **July 1** Signed C/LW Pierre-Luc Dubois to a three-year, entry level contract.
- **July 1** Signed C Dante Salituro to a three-year, entry level contract.
- **July 5** Signed D Jacob Graves to a three-year, entry level contract.
- **July 25** Signed C T.J. Tynan, C Alex Broadhurst and D Scott Harrington to oneyear, two-way NHL/AHL contracts.
- **Aug. 1** Signed C Sam Gagner to a one-year contract.
- **Nov. 28** Acquired D Ryan Stanton from Colorado in exchange for D Cody Goloubef.
- **Dec. 23** Signed RW Vitaly Abramov to a three-year, entry level contract.
- **Dec. 30** Signed C Calvin Thurkauf to a three-year, entry level contract.
- 2017
- **Jan. 10** Announced G Curtis McElhinney was claimed off waivers by Toronto.
- **Feb. 27** Claimed C Zac Dalpe off waivers from Minnesota.
- **Feb. 28** Signed D Marc-Andre Bergeron to a one-year, two-way NHL/AHL contract.
- **Mar. 1** Acquired D Kyle Quincey from New Jersey in exchange for D Dalton Prout.
- Mar. 1 Acquired LW Lauri Korpikoski from Dallas in exchange for D Dillon Heatherington.
- **Mar. 16** Signed C Sam Vigneault to a two-year, entry level contract beginning with the 2017-18 season.

- Mar. 21 Signed C Lukas Sedlak to a two-year contract extension.
- Mar. 21 Signed D Scott Harrington to a two-year contract extension.
- Mar. 21 Signed LW Markus Hannikainen to a two-year contract extension.
- Apr. 5 Signed D Ryan Collins to a three-year, entry level contract.
- May 23 Signed C Kevin Stenlund to a three-year, entry level contract.
- **May 25** Signed G Matiss Kivlenieks to a three-year, entry level contract.
- **May 31** Transferred their second round pick in 2017 NHL Draft to Toronto for hiring John Tortorella as head coach in October 2015.
- **June 9** Re-signed C Zac Dalpe to a two-year, two-way NHL/AHL contract.
- **June 9** Re-signed D Dean Kukan to a one-year, two-way NHL/AHL contract.
- **June 9** Re-signed G Joonas Korpisalo to a two-year contract.
- June 21 In exchange for selecting F William Karlsson in the 2017 NHL Expansion Draft, the Jackets traded their 2017 first round pick, 24th overall, a second round pick in the 2019 NHL Draft and F David Clarkson to the Vegas Golden Knights.
- **June 22** Re-signed C Alex Broadhurst to a one-year, two-way NHL/AHL contract.
- June 23 Acquired LW Artemi Panarin, LW Tyler Motte and a 2017 sixth round pick from Chicago in exchange for LW Brandon Saad, G Anton Forsberg and a 2018 fifth round selection.
- June 23 Acquired LW Jordan Schroeder from Minnesota in exchange for C Dante Salituro.
- **June 27** Signed LW Jordan Schroeder to a two-year contract.
- **June 29** Announced the buyout of LW Scott Hartnell.
- **July 1** Signed D Cameron Gaunce to a two-year, two-way NHL/AHL contract.
- **July 1** Signed D Andre Benoit to a one-year, two-way NHL/AHL contract.
- Sept. 1 Signed C Alexander Wennberg to a six-year contract.

 Oct. 3 Signed RW Josh Anderson to a three-year contract.
- **Nov. 5** Signed RW Maxime Fortier to a three-year entry-level contract.
- **Nov. 17** Signed RW Cam Atkinson to a seven-year contract extension.
- 2018
- **Jan. 17** Claimed F Jussi Jokinen off waivers from Los Angeles
- $\textbf{Jan. 22} \qquad \text{Traded D John Ramage to Arizona in exchange for future considerations}.$
- **Jan. 22** Acquired G Jeff Zatkoff from Los Angeles in exchange for future considerations.
- Jan. 24 Signed F Nathan Gerbe to a one-year, two-way NHL/AHL contract for the rest of the 2017-18 campaign.
- **Feb. 21** Claimed D Taylor Chorney off waivers from Washington.
- **Feb. 25** Acquired C Mark Letestu from Nashville in exchange for a 2018 fourth round draft pick.
- **Feb. 26** Acquired D Ian Cole from Ottawa in exchange for F Nick Moutrey and a 2020 third round draft pick.
- **Feb. 26** Acquired C Ryan Kujawinski from Arizona in exchange for C Jordan Maletta and assigned to Cleveland (AHL).
- **Feb. 26** Acquired LW Thomas Vanek from Vancouver in exchange for F Jussi Jokinen and C Tyler Motte.
- **Mar. 14** Signed D Dean Kukan to a two-year contract extension.
- Mar. 15 Signed F Nathan Gerbe to a two-year, two-way NHL/AHL contract extension.
- Mar. 26 Signed LW Eric Robinson to a two-year, entry level contract.Mar. 29 Signed D Markus Nutivaara to a four-year contract extension.
- Mar. 4 Cine ad DW Janathan Davidson to a three year contract extension.
- May 4 Signed RW Jonathan Davidsson to a three-year, entry level contract.
- **May 22** Signed C Alexandre Texier to a three-year, entry level contract.
- **June 18** Signed C Alex Broadhurst to a one-year, two-way NHL/AHL contract extension.
- June 27 Acquired G J-F Berube from Chicago in exchange for C Jordan Schroeder.

 July 1 Signed D Tommy Cross and D Adam Clendening to one-year two-
- July 1 Signed D Tommy Cross and D Adam Clendening to one-year, twoway NHL/AHL contracts.
- **July 1** Signed C Riley Nash to a three-year contract.
- **July 1** Signed D Dillon Simpson to a two-year, two-way NHL/AHL contract.
- **July 5** Signed LW Boone Jenner to a four-year contract extension.
- **July 6** Signed LW Anthony Duclair to a one-year contract.
- **July 14** Signed D Ryan Murray to a one-year, qualifying offer contract extension.
- July 15 Signed RW Oliver Bjorkstrand to a three-year contract extension.

 July 18 Acquired C Ryan MacInnic from Arizona in exchange for D Jacob Gran
- **July 18** Acquired C Ryan MacInnis from Arizona in exchange for D Jacob Graves and a conditional pick in the 2019 NHL Draft.
- **July 30** Signed C Liam Foudy to a three-year, entry level contract.

PIM

0

6

15

+/-

6

4

4

14

LUKE ADAM, (Acquired from	Buffalo for LV	•	_				Acquired with	D Fedor Tyut		NY Range	rs for RW Ni	ikolai Zher	dev and R
Year	GP	G	Α	PTS	+/-	PIM	Dan Fritsche o	n July 2, 2008					
2014-15	3	0	0	0	0	4	Year	GP	G	Α	PTS	+/-	PIM
Total	3	0	0	0	0	4	2008-09	56	2	5	7	5	32
							Total	56	2	5	7	5	32
(EVYN ADAM Selected in the	•	Draft on lu	ne 23 200) Traded to	. Florida w	vith a fourth	JAROSLAV BA	I ASTIK I W					
ound pick in 2	•						Selected 184th		2002 Draft	+			
2001.	2001 Diait 10	LVV Nay VV	intricy and	ruture com	siderations	off Mai. 15,	Year	GP	G	Α	PTS	+/-	PIM
	GP	-	Λ.	DTC		DIM	2005-06						
rear		G	A	PTS	+/-	PIM		66	12	10	22	-1	26
2000-01	66	8	12	20	-4	52	2006-07	8	1	1	2	-3	4
otal	66	8	12	20	-4	52	Total	74	13	11	24	-4	30
AMIE ALLISO	N, D						CODY BASS, C	:					
Acquired from	Calgary for R	W Blake Slo	an on Mar.	19, 2002.			Signed as a fre	e agent on Ju	ly 13, 2011.				
⁄ear	GP	G	Α	PTS	+/-	PIM	Year	GP	G	Α	PTS	+/-	PIM
2001-02	7	0	0	0	-4	28	2011-12	14	0	1	1	0	32
2002-03	48	0	1	1	-15	99	2013-14	1	0	0	0	0	5
Гotal	55	0	1	1	-19	127	Total	15	0	1	1	Ō	37
OCU ANDERG	CON DW						EDANICOIS DE	ALICUEANN					
OSH ANDERS Selected 95th o		2012 Draft					FRANCOIS BE Claimed off wa			ant 14 20	NA Traded to	n Anahaim	with C Tv
rear	GP	G	Α	PTS	+/-	PIM	Wright for C Se						
2014-15	6	0	1		-1		Year		G	•	PTS		OV. 13, 20 PIM
				1		2		GP		A		+/-	
2015-16	12	1	3	4	0	2	2005-06	11	0	2	2	-6	11
2016-17	78	17	12	29	12	89	Total	11	0	2	2	-6	11
2017-18	63	19	11	30	-1	42							
Total	159	37	27	64	10	135	KRIS BEECH, O	2					
							Signed as a fre	e agent on A	ug. 7, 2007.	Claimed of	f waivers by	Vancouve	r on Jan.
ARTEM ANISII							2008.						
Acquired from	the NY Rang	ers with C	Brandon D	ubinsky, D	Tim Erixon	and a 2013	Year	GP	G	Α	PTS	+/-	PIM
first round pick	k on July 23,	2012 in excl	nange for L	W Rick Nash	n, D Steven	Delisle and	2007-08	16	5	4	9	3	2
a conditional t							Total	16	5	4	9	3	2
LW Corey Trop									_	-			_
Brandon Saad,							BLAKE BELLE	EEIIIIIE C					
Year	GP	G	A AIEX DIOAC	PTS	+/-	PIM			24.26.2000				
							Signed as a fre	•			DTC		DIM
2012-13	35	11	7	18	-6	12	Year	GP	G	Α	PTS	+/-	PIM
2013-14	81	22	17	39	-2	20	2001-02	2	0	1	1	1	0
2014-15	52	7	20	27	-6	8	2002-03	3	0	0	0	0	0
Total	168	40	44	84	-14	40	Total	5	0	1	1	1	0
CAM ATKINSO	ON, RW						BRYAN BERAI	RD, D					
Selected 157th		2008 Draft	t.				Signed as a fre	•	ıq. 3. 2005				
Year	GP	G	Α	PTS	+/-	PIM	Year	GP	G	Α	PTS	+/-	PIM
2011-12	27	7	7	14	1	14	2005-06	44	12	20	32	-29	32
2011-12	35	9	9	18	9	4	2005-00	11	0	3	3	-29 -4	8
2013-14	79	21	19	40	-4	18	Total	55	12	23	35	-33	40
2014-15	78	22	18	40	-2	22	THE REAL PROPERTY.	40	1		March S		WATE TO
2015-16	81	27	26	53	-8	22		201	- e			-	
2016-17	82	35	27	62	13	22	The same of the sa	A STATE OF			No. of the last		- 1
2017-18	65	24	22	46	19	14		THE REAL PROPERTY.		10 25	The Land	100	58 6
Гotal	447	145	128	273	28	116				A A	MP.		A
CEDCE AUDIN	CUM												7)
SERGE AUBIN,												Of the little	~ 4
Signed as a free			_		_				A			19 11 3	*
Year	GP	G	Α	PTS	+/-	PIM	1.6					A STREET, SAN	BALL TO
2000-01	81	13	17	30	-20	107	101			4		1 1	
2001-02	71	8	8	16	-20	32	Wat .		T.				100
Total	152	21	25	46	-40	139	45		Les V		1		
							121			1		1	
ADRIAN AUCC									1		500	111	
igned as a free										The state of the s		F-18-38	
⁄ear	GP	G	Α	PTS	+/-	PIM	RADIM BICAN						
2012-13	36	0	4	4	-8	16	Selected in the	Expansion D	raft on June	e 23, 2000.			
otal	36	0	4	4	-8	16	Year	GP	G	Α	PTS	+/-	PIM
		-	-	-	-		2000-01	9	0	2	2	1	6
ONATHAN AU	IDY-MARCH	FSSAIIIT C					2001-02	60	1	5	6	-15	34
	e agent on Ju		•				Total	69	1	7	8	-13 -14	40
	e auemi on Ju	iy i, ZUIZ.					iviai	69		/	0	-14	40

GP

2

2

G

0

0

0

PTS

0

+/-

-1

PIM 0

Year

Total

2012-13

Year

2015-16

2016-17

2017-18

Total

GP

12

26

82

120

G

4

6

11

21

Α

4 7

29

40

PTS

8

13

40

61

Selected 89th overall in the 2013 Draft.

OLIVER BJORKSTRAND, RW

ALL-TIME PLAYER REGISTER

MIKE BLUNDEN, RW/C

Acquired from Chicago for RW Adam Pineault on Jan. 10, 2009. Traded to Montreal for C Ryan Russell on July 7, 2011.

Year	GP	G	Α	PTS	+/-	PIM
2009-10	40	2	2	4	3	59
2010-11	1	0	0	0	-1	0
Total	41	2	2	4	2	59

SERGEI BOBROVSKY, G

Acquired from Philadelphia in exchange for second and fourth round picks in the 2012 Draft and a fourth round pick in the 2013 Draft on June 22, 2012.

Year	GP	G	Α	PTS	+/-	PIM
2012-13	38	0	0	0		0
2013-14	58	0	1	1		2
2014-15	51	0	2	2		4
2015-16	37	0	2	2		2
2016-17	63	0	0	0		8
2017-18	65	0	3	3		0
Total	312	0	8	8	•••	16

ANDREW BODNARCHUK, D

Signed as a free agent on July 2, 2015. Claimed off waivers by Colorado on Jan. 5, 2016.							
Year	GP	G	Α	PTS	+/-	PIM	
2015-16	16	0	2	2	-6	28	
Total	16	0	2	2	-6	28	

JARED BOLL, RW

Selected 101st overall in the 2005 Draft. Bought out on July 1, 2016.

Year	GP	G	Å	PTS	+/-	PIM
2007-08	75	5	5	10	-4	226
2008-09	75	4	10	14	-6	180
2009-10	68	4	3	7	-8	149
2010-11	73	7	5	12	-2	182
2011-12	54	2	1	3	-8	126
2012-13	43	2	4	6	1	100
2013-14	28	1	1	2	-6	62
2014-15	72	1	4	5	-13	109
2015-16	30	1	2	3	-3	61
Total	518	27	35	62	-49	1,195



BRIAN BOUCHER, G

Claimed off wai	vers from Ch	icago on Fe	b. 27, 2007	' .		
Year	GP	G	Α	PTS	+/-	PIM
2006-07	3	0	0	0		0
Total	3	0	0	0	•••	0

RENE BOURQUE, LW

Acquired from Anaheim with C William Karlsson and a second round pick in the 2015 Draft for D James Wisniewski and a 2015 third round pick on Mar. 2, 2015.

Year	GP	G	Α	PTS	+/-	PIM
2014-15	8	4	0	4	-2	4
2015-16	49	3	5	8	-9	38
Total	57	7	5	12	-11	42

BILL BOWLER, C

Signed as a fre	e agent on Au	g. 3, 2000.				
Year	GP	G	Α	PTS	+/-	PIM
2000-01	9	0	2	2	-3	8
Total	9	0	2	2	-3	8

DARRYL BOYCE, C

Claimed off wa	nivers from Tor	onto on Fe	b. 25, 2012			
Year	GP	G	Α	PTS	+/-	PIM
2011-12	20	0	3	3	-5	19
Total	20	0	3	3	-5	19

DERICK BRASSARD, C

Selected sixth overall in the 2006 Draft. Traded to the NY Rangers with RW Derek Dorsett, D John Moore and a sixth round pick in the 2014 Draft for RW Marian Gaborik, D Steve Delisle and D Blake Parlett on Apr. 3, 2013.

Year	GP	G	Α	PTS	+/-	PIM
2007-08	17	1	1	2	-4	6
2008-09	31	10	15	25	12	17
2009-10	79	9	27	36	-17	48
2010-11	74	17	30	47	-11	55
2011-12	74	14	27	41	-20	42
2012-13	34	7	11	18	-2	16
Total	309	58	111	169	-42	184

FRED BRATHWAITE, G

Signed as a fre	e agent on Ju	ne 2, 2003.				
Year	GP	G	Α	PTS	+/-	PIM
2003-04	21	0	0	0		2
Total	21	0	0	0	•••	2

ALEX BROADHURST, C

Acquired from Chicago with LW Brandon Saad and D Michael Paliotta for C Artem Anisimov, RW Corey Tropp, C Marko Dano, LW Jeremy Morin and a 2016 fourth-round draft pick on June 30, 2015.

Year	GP	G	Α	PTS	+/-	PIM
2017-18	2	0	0	0	0	2
Total	2	0	0	0	0	2

GILBERT BRULE, C

Selected sixth overall in the 2005 Draft. Traded to Edmonton for LW Raffi Torres on July 1, 2008.

, .,						
Year	GP	G	Α	PTS	+/-	PIM
2005-06	7	2	2	4	-2	0
2006-07	78	9	10	19	-21	28
2007-08	61	1	8	9	-4	24
Total	146	12	20	32	-27	52

DANE BYERS, LW

Signed as a fre	e agent on Ju	ly 7, 2011.				
Year	GP	G	Α	PTS	+/-	PIM
2011-12	8	0	0	0	0	29
Total	8	0	0	0	0	29

JAN CALOUN, RW

Rights acquired from San Jose for future considerations on June 12, 2000. Signed on July 24, 2000.

Year	GP	G	Α	PTS	+/-	PIM
2000-01	11	0	3	3	-8	2
Total	11	0	3	3	-8	2

DIM

MATT CALVERT, LW

Selected 127th overall in 2008 Draft.

rear	GP	G	A	PIS	+/-	PIW
2010-11	42	11	9	20	3	12
2011-12	13	0	3	3	-5	16
2012-13	42	9	7	16	-9	32
2013-14	56	9	15	24	-1	53
2014-15	56	13	10	23	1	28
2015-16	73	11	13	24	1	51
2016-17	65	10	5	15	-4	48
2017-18	69	9	15	24	-10	33
Total	416	72	77	149	-24	273

DARCY CAMPBELL, D

Signed as a fre	e agent on Ma	ar. 24, 2007.				
Year	GP	G	Α	PTS	+/-	PIM
2006-07	1	0	0	0	0	0
Total	1	0	0	0	0	0

Year	GP	G	Α	PTS	+/-	PIM
2015-16	82	3	8	11	-6	78
Total	82	3	8	11	-6	78
GABRIEL CAR		. Draft				
Selected 29th	overall in 2016					
Selected 29th		Draft. G	A	PTS	+/-	PIM
	overall in 2016		A 1	PTS 1	+/- -2	PIM 0
Selected 29th Year	overall in 2016 GP	G	A 1 2	PTS 1 2		PIM 0 4

ANSON CARTER, RW

Signed as a free agent on Sept. 13, 2006. Traded to Carolina for a fifth round pick in the 2008 Draft on Feb. 23, 2007.

Year	GP	G	Α	PTS	+/-	PIM
2006-07	54	10	17	27	-1	16
Total	54	10	17	27	-1	16

JEFF CARTER, C

Acquired from Philadelphia for RW Jakub Voracek and first and third round picks in the 2011 Draft on June 23, 2011. Traded to Los Angeles for D Jack Johnson and a first round pick in the 2013 Draft on Feb. 23, 2012.

Year	GP	G	Α	PTS	+/-	PIM
2011-12	39	15	10	25	-11	14
Total	39	15	10	25	-11	14

ANDREW CASSELS, C

Signed as a free	e agent on Au	ig. 15, 2002				
Year	GP	G	Α	PTS	+/-	PIM
2002-03	79	20	48	68	-4	30
2003-04	58	6	20	26	-24	26
Total	137	26	68	94	-28	56

MICHAEL CHAPUT, C

Acquired from Philadelphia along with RW Greg Moore in exchange for LW Tom Sestito on Feb. 28, 2011.

Year	GP	G	Α	PTS	+/-	PIM
2013-14	17	0	1	1	0	2
2014-15	33	1	4	5	-8	21
2015-16	8	1	1	2	3	5
Total	58	2	6	8	-5	28

JASON CHIMERA, LW

Acquired from Phoenix with C Mike Rupp and D Cale Hulse for LW Geoff Sanderson and RW Tim Jackman on Oct. 8, 2005. Traded to Washington for LW Chris Clark and D Milan Jurcina on Dec. 28, 2009.

Year	GP	G	Α	PTS	+/-	PIM
2005-06	80	17	13	30	-10	95
2006-07	82	15	21	36	2	91
2007-08	81	14	17	31	-5	98
2008-09	49	8	14	22	8	41
2009-10	39	8	9	17	-7	47
Total	331	62	74	136	-12	372

TAYLOR CHORNEY, D

Claimed off wa	ivers from Wa	shington o	n Feb. 21, 2	2018.		
Year	GP	Ğ	Α	PTS	+/-	PIM
2017-18	1	0	0	0	2	0
Total	1	0	0	0	2	0

CHRIS CLARK, LW

Acquired from Washington with D Milan Jurcina for LW Jason Chimera on Dec. 28, 2009.

2009.						
Year	GP	G	Α	PTS	+/-	PIM
2009-10	36	3	2	5	-8	21
2010-11	53	5	10	15	-3	38
Total	89	8	12	20	-11	59

DAVID CLARKSON, RW

Acquired from Toronto for RW Nathan Horton on Feb. 26, 2015. Traded with a 2017 first round pick and a 2019 second round pick to Vegas for selecting F William Karlsson in the expansion draft on June 21, 2017.

Year	GP	G	Α	PTS	+/-	PIM
2014-15	3	0	0	0	-1	14
2015-16	23	2	2	4	-8	23
Total	26	2	2	4	-9	37

GRANT CLITSOME, D

Selected 271st overall in the 2004 Draft. Claimed off waivers by Winnipeg on Feb. 27, 2012

GP	G	Α	PTS	+/-	PIM
11	1	2	3	0	6
31	4	15	19	2	16
51	4	10	14	-6	24
93	9	27	36	-4	46
	11 31 51	11 1 31 4 51 4	11 1 2 31 4 15 51 4 10	11 1 2 3 31 4 15 19 51 4 10 14	11 1 2 3 0 31 4 15 19 2 51 4 10 14 -6

IAN COLE, D

Acquired from Ottawa in exchange for RW Nick Moutrey and a third-round pick in the 2020 Draft on Feb. 26, 2018.

Year	GP	G	Α	PTS	+/-	PIM
2017-18	20	2	5	7	11	24
Total	20	2	5	7	11	24

SEAN COLLINS, C

Selected 187th	າ overall in 200)8 NHL Draf	t.			
Year	GP	G	Α	PTS	+/-	PIM
2012-13	5	0	0	0	-2	6
2013-14	6	0	1	1	1	0
2014-15	8	0	2	2	0	2
Total	19	0	3	3	-1	8

BLAKE COMEAU, LW

Acquired from Calgary in exchange for a fifth round draft selection on April 3, 2013. Year GP G **PTS** +/-PIM 2012-13 9 5 2 3 5 6 2013-14 61 11 16 -2 36 42 **Total** 70 14 21

MIKE COMMODORE, D

Signed as a fre	e agent on Jul	y 1, 2008.				
Year	GP	G	Α	PTS	+/-	PIM
2008-09	81	5	19	24	11	100
2009-10	57	2	9	11	-9	62
2010-11	20	2	4	6	-8	44
Total	158	9	32	41	-6	206

TY CONKLIN, G

Signed as a free agent on July 6, 2007. Traded to Buffalo for a fifth round pick in the 2007 Draft on Feb. 27, 2007.

Year	GP	G	Α	PTS	+/-	PIM
2006-07	11	0	0	0		0
Total	11	0	0	0	•••	0

KEVIN CONNAUTON, D

Claimed off waivers from Dallas on Nov. 18, 2014. Claimed off waviers by Arizona on Jan. 13, 2016.

Juli. 13, 2010.						
Year	GP	G	Α	PTS	+/-	PIM
2014-15	54	9	10	19	1	29
2015-16	27	1	7	8	10	21
Total	81	10	17	27	11	50

ADAM CRACKNELL, RW

Claimed off waivers from Los Angeles on Oct. 7, 2014. Traded to St. Louis for future considerations on Feb. 26, 2015.

Year	GP	G	Α	PTS	+/-	PIM
2014-15	17	0	1	1	-8	2
Total	17	0	1	1	-8	2

RYAN CRAIG, C

Signed as a fre	ee agent on Jul	y 5, 2013.				
Year	GP	G	Α	PTS	+/-	PIM
2013-14	6	0	0	0	-3	0
2014-15	2	0	0	0	0	0
Total	Q	0	0	0	-3	0

ALL-TIME PLAYER REGISTER

KEVIN DAHL, D		24 2000					NICK DRAZEN						
Signed as a free	-	-					Signed as a fre	•		_			
Year	GP	G	A	PTS	+/-	PIM	Year	GP	G	A	PTS	+/-	PIM
.000-01	4	0	0	0	1	2	2012-13	8	0	0	0	-2	4
otal	4	0	0	0	1	2	Total	8	0	0	0	-2	4
AC DALPE, C							TED DRURY, O	c					
laimed off wai	vers from Mi	nnesota on	Feb. 27, 20	17.			Selected in the	e Expansion D	raft on June	23, 2000.			
ear	GP	G	Α	PTS	+/-	PIM	Year	GP	G	Α	PTS	+/-	PIM
017-18	12	0	0	0	-3	13	2000-01	1	0	0	0	-3	0
otal	12	0	0	0	-3	13	Total	1	0	0	0	-3	0
IARKO DANO	. с						WADE DUBIE	LEWICZ, G					
elected 27th c	verall in the	2013 Draft	t. Traded to	Chicago w	ith C Arter	m Anisimov,	Claimed off wa	aivers from NY	Islanders o	n Jan. 17, 2	009.		
W Corey Tropp				_			Year	GP	G	Α	PTS	+/-	PIM
randon Saad, l							2008-09	3	0	0	0		0
ear	GP	G	Α	PTS	+/-	PIM	Total	3	0	0	0	•••	0
014-15	35	8	13	21	12	14		_		_	-		_
otal	35	8	13	21	12	14	BRANDON DU	IRINSKY C					
otui	33	•	13				Acquired from		rs with C A	rtam Anisir	nov D Tim F	rivon and	a first roi
ATHIEU DAR	CHE IW						pick in the 201						
igned as a free		w 16 2000					pick in the 201			Jacken De	ensie and a c	Offultional	tillulo
igned as a nee ear	GP	iy 16, 2000. G	Α	PTS	+/-	PIM	Year	GP	G	Α	PTS	+/-	PIM
			0										
000-01	9	0		0	-4	0	2012-13	29 76	2	18	20	2	76
001-02	14	1	1	2	-5 1	6	2013-14	76	16	34	50	5	98
002-03	1	0	0	0	-1	0	2014-15	47	13	23	36	11	43
otal	24	1	1	2	-10	6	2015-16	75	17	31	48	-16	71
							2016-17	80	12	29	41	16	91
ATT DAVIDS	ON, RW						2017-18	62	6	10	16	-2	33
cquired from I	Buffalo with) Jean-Luc	Grand-Pier	re, a fifth ro	und pick ir	n 2000 Draft	Total	369	66	145	211	16	412
nd fifth round													
ear	GP GP	G	A	PTS	+/-	PIM	PIERRE-LUC D	DUROIS C					
000-01	5	0	0	0	2	0	Selected third		2016 NULL D	waft			
											DTC		5114
001-02	17	1	2	3	-11	10	Year	GP	G	A	PTS	+/-	PIM
002-03	34	4	5	9	-12	18	2017-18	82	20	28	48	8	49
otal	56	5	7	12	-21	28	Total	82	20	28	48	8	49
NDY DELMOR	RE. D						ANDERS ERIK	(SSON, D					
laimed off wai		troit on Oc	t 4 2005				Signed as a fre		+ 10 2003	Signed as a	a free agent	on July 1	2006
'ear	GP	G	A	PTS	+/-	PIM	Year	GP GP	G G	A	PTS	+/-	PIM
		0			+/- -1		2003-04		7	20			
005-06	7		0	0		2		66			27	-6	18
otal	7	0	0	0	-1	2	2006-07 Total	79 145	0 7	23 43	23 50	12 6	46 64
MARC DENIS, O	3						iotai	143	,	43	30	· ·	04
cquired from (Colorado for	a second ro	ound pick ir	the 2000 D	raft on Jun	ne 7, 2000.	TIM ERIXON,	D					
'ear	GP	G	Α	PTS	+/-	PIM	Acquired from		ers with C	Artem Ani	simov. C Bra	ndon Dub	oinsky an
000-01	32	0	0	0		2	first round pic						
001-02	42	0	1	1		2	third round pi						
002-03	72 77	0	,	0	•••				Diait on 30	ily 23, 2012	. Haded to c	incago io	LVV JCIC
			0		•••	6 10	Morin on Dec.	•	6	Λ	DTC	. 1	DIM
003-04	66	0	2	2	•••	10	Year	GP	G	A	PTS	+/-	PIM
005-06	49	0	1	1	•••	2	2012-13	31	0	5	5	4	14
otal	266	0	4	4	•••	22	2013-14	2	0	0	0	2	2
							2014-15	19	1	5	6	-3	4
EVIN DINEEN	, RW						Total	52	1	10	11	3	20
elected in the	Expansion D	aft on June	e 23, 2000.										
ear	GP	G	Α	PTS	+/-	PIM	JUSTIN FALK,	, D					
000-01	66	8	7	15	2	126	Acquired from		vith a fifth	round nic	k in the 20	15 Draft fo	or D Ior
001-02	59	5	8	13	-6	62	Leopold on Ma			pic	20		
001-02	4	0	0	0	0	12	Year	GP	G	Α	PTS	+/-	PIM
otal	129	13	15	28	-4	200	2014-15	5	1	1	2	-3	7
							2015-16	24	0	4	4	2	17
EREK DORSE							Total	29	1	5	6	-1	24
elected 189th													
John Moore a	nd a sixth ro	and pick in	the 2014 Di	aft for RW N	arian Gabo	orik, D Steve	SERGEI FEDO	ROV, C					
elisle and D Bl							Acquired from		h a fifth ro	und pick in	the 2006 D	raft for C	Tvler Wri
ear	GP	G	A A	PTS	+/-	PIM	and D Francois			•			•
008-09	52	4	1	5	-1	150			JII 140V. 13,	Loos. IIau	Ca to vvasili	ngton for t	> 111CO F
							on Feb. 6, 2008		_		DTC		Bire
009-10	51	4	10	14	6	105	Year	GP	G	A	PTS	+/-	PIM
	76	4	13	17	-15	184	2005-06	62	12	31	43	-1	64
					11	225	2006-07	73	18	24	42	-7	56
	77	12	8	20	-11	235	2006-07	/3		24	42	-/	50
2010-11 2011-12 2012-13	77 24	12 3	8 6	20 9	-11 -11	53	2007-08	50	9	19	28	-7 -3	30

10

10

50

22

22

NIKITA FILATOV, LW

Selected sixth overall in the 2008 Draft. Traded to Ottawa for a third round pick in the 2011 Draft on June 25, 2011.

Year	GP	G	Α	PTS	+/-	PIM
2008-09	8	4	0	4	3	0
2009-10	13	2	0	2	0	8
2010-11	23	0	7	7	3	8
Total	44	6	7	13	6	16

NICK FOLIGNO, LW

Acquired from	Ottawa for D	Marc Meth	ot on July 1	, 2012.		
Year	GP	G	Α	PTS	+/-	PIM
2012-13	45	6	13	19	6	28
2013-14	70	18	21	39	5	96
2014-15	79	31	42	73	16	50
2015-16	72	12	25	37	-14	53
2016-17	79	26	25	51	-4	55
2017-18	72	15	18	33	1	50
Total	417	108	144	252	10	332

ADAM FOOTE, D

Signed as a free agent on Aug. 2, 2005. Traded to Colorado for a first round pick in the 2008 Draft and a fourth round pick in the 2009 Draft on Feb. 26, 2008.

Year	GP	G	Α	PTS	+/-	PIM
2005-06	65	6	16	22	-16	89
2006-07	59	3	9	12	-17	71
2007-08	63	1	14	15	3	95
Total	187	10	39	49	-30	255

ANTON FORSBERG, G

Selected 188th overall in the 2011 Draft. Traded to Chicago with LW Brandon Saad and a 2018 fifth round pick for LW Artemi Panarin, LW Tyler Motte and a 2017 sixth round selection on June 23, 2017.

Year	GP	G	Α	PTS	+/-	PIM
2014-15	5	0	0	0		0
2015-16	4	0	0	0		0
2016-17	1	0	0	0		0
Total	10	0	0	0	•••	0

MATT FRATTIN, LW

Acquired along with a pair of conditional draft picks from Los Angeles in exchange for RW Marian Gaborik on Mar. 5, 2014. Traded to Toronto for LW Jerry D'Amigo and a conditional draft pick on July 1, 2014.

Year	GP	G	Α	PTS	+/-	PIM
2013-14	4	0	1	1	2	0
Total	4	0	1	1	2	0

TREVOR FRISCHMON, C

Signed as a free agent on July 3, 2009.

Year	ĞP	G	Α	PTS	+/-	PIM
2009-10	3	0	0	0	0	4
Total	3	0	0	0	0	4

DAN FRITSCHE, C

Selected 46th overall in the 2003 Draft. Traded to the NY Rangers with RW Nikolai Zherdev for D Fedor Tyutin and D Christian Backman on July 2, 2008.

Year	GP	G	Α	PTS	+/-	PIM
2003-04	19	1	0	1	-5	12
2005-06	59	6	7	13	-14	22
2006-07	59	12	15	27	3	35
2007-08	69	10	12	22	2	22
Total	206	29	34	63	-14	91



MARIAN GABORIK, RW

Acquired from the NY Rangers with D Steven Delisle and D Blake Parlett for C Derick Brassard, RW Derek Dorsett, D John Moore and a sixth round pick on April 3, 2013. Traded to Los Angeles for F Matt Frattin, a conditional second round pick in 2014 or 2015 and a conditional third round pick on Mar. 5, 2014.

Year	GP	G	Α	PTS	+/-	PIM
2012-13	12	3	5	8	5	6
2013-14	22	6	8	14	0	6
Total	34	9	13	22	5	12
SAM GAGNER	R, C/RW					
Signed as a fre	e agent on Au	g. 1, 2016.				
Voar	GD	G	Λ	DTC	⊥ /_	DIM

Total **BRUCE GARDINER, RW**

81

Selected in the	Expansion Di	raft on June	e 23, 2000.			
Year	GP	G	Α	PTS	+/-	PIN
2000-01	73	7	15	22	-1	78
Total	73	7	15	22	-1	78

18

18

MATHIEU GARON, G

2016-17

Signed as a fre	e agent on Jul	y 1, 2009.				
Year	GP	G	Α	PTS	+/-	PIM
2009-10	35	0	0	0		2
2010-11	36	0	1	1		2
Total	71	0	1	1	•••	4

MICHAEL GAUL, D

Signed as a fre	e agent on Jul	y 18, 2000.				
Year	GP	G	Α	PTS	+/-	PIM
2000-01	2	0	0	0	0	4
Total	2	0	0	0	0	4

NATHAN GERBE, C

Signed as a fre	e agent on Jar	ո. 28, 2018.				
Year	GP	G	Α	PTS	+/-	PIM
2017-18	2	0	0	0	-1	0
Total	2	0	0	0	-1	0

BRIAN GIBBONS, C

Signed as a free agent on July 4, 2014.							
Year	GP	G	Α	PTS	+/-	PIM	
2014-15	25	0	5	5	2	8	
Total	25	0	5	5	2	8	

COLTON GILLIES, LW

ivers from Mi	nnesota on	Jan. 14, 20	12.		
GP	G	Α	PTS	+/-	PIM
38	2	4	6	-4	25
27	1	1	2	1	17
65	3	5	8	-3	42
	GP 38 27	aivers from Minnesota on GP G 38 2 27 1	Rivers from Minnesota on Jan. 14, 20	ivers from Minnesota on Jan. 14, 2012. GP G A PTS 38 2 4 6 27 1 1 2	Aivers from Minnesota on Jan. 14, 2012. GP G A PTS +/- 38 2 4 6 -4 27 1 1 2 1

ALEXANDRE GIROUX, LW Signed as a free agent on July 4, 2011

Year	ĞP	G	Α	PTS	+/-	PIM
2011-12	9	1	0	1	-2	8
Total	9	1	0	1	-2	8

CURTIS GLENCROSS, LW

Acquired with C Zenon Konopka and a seventh round pick in the 2007 Draft from Anaheim for RW Joe Motzko, C Mark Hartigan and a fourth round pick in the 2007 Draft on Jan. 26, 2007. Traded to Edmonton for D Dick Tarnstrom on Feb. 1, 2008.

Year	GP	G	Α	PTS	+/-	PIM
2006-07	7	0	0	0	-4	0
2007-08	36	6	6	12	3	25
Total	43	6	6	12	-1	25

STEVEN GOERTZEN, RW

Selected 225th	n overall in the	2002 Entry	Draft.			
Year	GP	G	Α	PTS	+/-	PIM
2005-06	39	0	0	0	-17	44
2006-07	7	0	0	0	0	10
Total	46	0	0	0	-17	54

CODY	$r \sim 1$	\sim	IDEE	
COL	(11)	T JU	IBFF.	

Selected 37th overall in the 2008 Draft. Traded to Colorado for D Ryan Stanton on Nov. 28, 2016.

Year	GP	G	Α	PTS	+/-	PIM
2011-12	1	0	0	0	1	0
2012-13	11	1	0	1	-3	0
2013-14	5	0	0	0	0	2
2014-15	36	0	9	9	12	19
2015-16	43	1	7	8	-3	20
Total	96	2	16	18	7	41

JEAN-LUC GRAND-PIERRE, D

Acquired from Buffalo with RW Matt Davidson, a fifth round pick in the 2000 Draft and fifth round pick in the 2001 Draft for past considerations on June 23, 2000. Claimed off waivers by Atlanta on Dec. 31, 2003.

Year	GP	G	Α	PTS	+/-	PIM
2000-01	64	1	4	5	-6	73
2001-02	81	2	6	8	-29	90
2002-03	41	1	0	1	-6	64
2003-04	16	0	0	0	-3	12
Total	202	4	10	14	-44	239

CHRIS GRATTON, C

Claimed off wa	ivers from Tar	npa Bay on	Feb. 21, 20	009.		
Year	GP	G	Α	PTS	+/-	PIM
2008-09	6	0	1	1	2	2
Total	6	0	1	1	2	2

NATE GUENIN, D

Signed as a free agent on July 2, 2010. Traded to Anaheim for C Trevor Smith on Jan. 4, 2011.

Year	GP	G	Α	PTS	+/-	PIM
2010-11	3	0	0	0	-3	2
Total	3	0	0	0	-3	2

RON HAINSEY, D

Claimed off wa	ivers from Mo	ontreal on N	lov. 29, 200)5.		
Year	GP	G	A	PTS	+/-	PIM
2005-06	55	2	15	17	13	43
2006-07	80	9	25	34	-19	69
2007-08	78	8	24	32	-7	25
Total	213	10	64	83	-13	137

MARKUS HANNIKAINEN, LW

Signed as a fre	e agent on Ap	r. 20, 2015.				
Year	GP	G	Α	PTS	+/-	PIM
2015-16	4	0	0	0	-2	0
2016-17	10	1	1	2	0	6
2017-18	33	3	3	6	-1	6
Total	47	4	4	8	-3	12

BRETT HARKINS, C

signed as a rie	e agent on Ma	iy 29, 2001.				
Year	GP	G	Α	PTS	+/-	PIM
2001-02	25	2	12	14	-5	8
Total	25	2	12	14	-5	8

SCOTT HARRINGTON, D

Acquired from Toronto along with a conditional draft pick in for LW Kerby Rychel on June 25, 2016.

Julic 23, 2010.						
Year	GP	G	Α	PTS	+/-	PIM
2016-17	22	1	2	3	3	10
2017-18	32	2	3	5	0	8
Total	54	3	5	8	3	18

MARK HARTIGAN, C

Signed as a free agent on July 16, 2003. Traded to Anaheim with RW Joe Motzko and a fourth round pick in the 2007 Draft for C Zenon Konopka and a seventh round pick in the 2007 Draft on Jan. 26, 2007.

GP	G	Α	PTS	+/-	PIM		
9	1	3	4	-2	6		
33	9	3	12	-1	22		
6	1	2	3	2	2		
48	11	8	19	-1	30		
	GP 9 33 6	GP G 9 1 33 9 6 1	GP G A 9 1 3 3 3 9 3 6 1 2	GP G A PTS 9 1 3 4 33 9 3 12 6 1 2 3	GP G A PTS +/- 9 1 3 4 -2 33 9 3 12 -1 6 1 2 3 2		

SCOTT HARTNELL, LW

Acquired from Philadelphia for LW R.J Umberger and a fourth round pick in the 2015 Draft on June 23, 2014. Bought out on June 29, 2017.

Year	GP	G	Α	PTS	+/-	PIM
2014-15	77	28	32	60	1	100
2015-16	79	23	26	49	-11	112
2016-17	78	13	24	37	14	63
Total	234	64	82	146	4	275

STEVE HEINZE, RW

Selected in the Expansion Draft on June 23, 2000. Traded to Buffalo for a third round pick in the 2001 Draft on Mar. 13, 2001.

Year	GP	G	Α	PTS	+/-	PIM
2000-01	65	22	20	42	-19	38
Total	65	22	20	42	-19	38

JAN HEJDA, D

Signed as a fre	e agent on Jul	y 5, 2007.				
Year	GP	G	Α	PTS	+/-	PIM
2007-08	81	0	13	13	20	61
2008-09	82	3	18	21	23	38
2009-10	62	3	10	13	-14	36
2010-11	77	5	15	20	-6	28
Total	302	11	56	67	23	163



JAMIE HEWARD, D

	- , -					
Claimed off wa	ivers from NY	' Islanders c	on May 26, I	2000.		
Year	GP	G	A	PTS	+/-	PIM
2000-01	69	11	16	27	3	33
2001-02	28	1	2	3	-9	7
Total	97	12	18	30	-6	40

NICK HOLDEN, D Signed as a free agent on Mar 28, 2008

signed as a ne	e agent on ma	11. 20, 2000	•			
Year	GP	G	Α	PTS	+/-	PIM
2010-11	5	0	0	0	0	0
2012-13	2	0	0	0	1	0
Total	7	0	0	0	1	0

BRIAN HOLZINGER, C

Acquired from	Pittsburgh fo	r C Lasse Pi	rjeta on Ma	ar. 9, 2004.		
Year	GP	G	Α	PTS	+/-	PIM
2003-04	13	1	0	1	-4	2
Total	13	1	0	1	-4	2

NATHAN HORTON, RW

Signed as a free agent on July 5, 2013. Traded to Toronto for RW David Clarkson on Feb. 26, 2015.

Year	GP	G	Α	PTS	+/-	PIM
2013-14	36	5	14	19	-3	24
Total	36	5	14	19	-3	24

JAN HRDINA, C

Signed as a fre	e agent on Au	ıg. 10, 2005				
Year	GP	G	Α	PTS	+/-	PIM
2005-06	75	10	23	33	-8	78
Total	75	10	23	33	-8	78

CALE HULSE, D

Acquired from Phoenix with LW Jason Chimera and C Michael Rupp for LW Geoff Sanderson and RW Tim Jackman on Oct. 8, 2005. Traded to Calgary for LW Cam Severson on Feb. 28, 2006.

Year	GP	G	Α	PTS	+/-	PIM
2005-06	27	0	3	3	-9	43
Total	27	0	3	3	-9	43

2018-19 COLUMBUS BLUE JACKETS MEDIA GUIDE / BLUEJACKETS.COM

								ALL	I I IVI L		AILN	MLU	IJIL
SHAWN HUNW	VICK, G						JUSSI JOKINE						
Signed as a free	e agent on M	ar. 29, 2012					Claimed off wa					d to Vanco	ouver wit
Year	GP	G	Α	PTS	+/-	PIM	Tyler Motte for	LW Thomas \	anek on Fe	b. 26, 2018	i.		
2011-12	1	0	0	0		0	Year	GP	G	Α	PTS	+/-	PIM
Γotal	1	0	0	0	•••	0	2017-18	14	0	1	1	-2	4
							Total	14	0	1	1	-2	4
(RISTIAN HUS	ELIUS, LW												
Signed as a free	e agent on Ju	ly 2, 2008.					SETH JONES, I						
Year	GP	G	Α	PTS	+/-	PIM	Acquired from	Nashville for	C Ryan Joh	ansen on Ja	an. 6, 2016.		
2008-09	74	21	35	56	1	44	Year	GP	G	Α	PTS	+/-	PIN
2009-10	74	23	40	63	-4	36	2015-16	41	2	18	20	-9	12
2010-11	39	14	9	23	-17	10	2016-17	75	12	30	42	6	24
2011-12	2	0	0	0	-2	2	2017-18	78	16	41	57	10	30
Гotal	189	58	84	142	-22	92	Total	194	30	89	119	7	66
HANNES HYVO	ONEN, RW						ANDREW JOU	DREY, C					
Claimed off wai	ivers from Flo	orida on Oc	t. 5, 2002.				Signed as a fre	e agent on Ju	y 1, 2011.				
Year	GP	G	Α	PTS	+/-	PIM	Year	GP	G	Α	PTS	+/-	PIN
2002-03	36	4	5	9	-11	22	2011-12	1	0	0	0	0	0
Total	36	4	5	9	-11	22	Total	1	0	0	0	0	0
TIM JACKMAN	, RW						MILAN JURCIN	NA, D					
Selected 38th o	overall in the	2001 Draft	. Traded to	Phoenix wi	th LW Geoff	Sanderson	Acquired from	Washington	with LW C	hris Clark 1	for LW Jasoi	n Chimera	on Dec
for LW Jason Ch	nimera, C Mic	hael Rupp	and D Cale I	Hulse on O	ct. 8, 2005.		2009. Traded to	o Washingtor	for a cond	litional sixt	th round pic	k in the 20	010 Draf
Year	GP	G	Α	PTS	+/-	PIM	Mar. 3, 2010.	J					
2003-04	19	1	2	3	-7	16	Year	GP	G	Α	PTS	+/-	PIN
Total	19	1	2	3	-7	16	2009-10	17	1	2	3	2	10
							Total	17	1	2	3	2	10
BOONE JENNE	R, LW												
Selected 37th o		2011 Draft.					TOMI KALLIO,	RW					
Year	GP	G	Α	PTS	+/-	PIM	Acquired from	Atlanta with	n D Pauli L	evokari fo	r RW Chris	Nielsen ar	nd D Pe
2013-14	72	16	13	29	6	45	Nummelin on I						
2014-15	31	9	8	17	-5	12	Year	GP	G	Α΄	PTS	+/-	PIN
2015-16	82	30	19	49	-15	77	2002-03	12	1	2	3	-7	8
2016-17	82	18	16	34	14	52	Total	12	1	2	3	-7	8
2017-18	75	13	19	32	1	39			•	_		•	
Total	342	86	75	161	1	225	TOMAS KANA	. С					
					-		Acquired from		D Brandon	Bell for I W	/ Pascal Pelle	etier on De	c. 8. 200
RYAN JOHANS	EN. C						Year	GP	G	A	PTS	+/-	PIM
Selected fourth	•	e 2010 Draf	ft Traded to	Nashville f	or D Seth Io	nes on lan	2009-10	6	0	2	2	2	2
6, 2016.	r overall ill til	C 2010 D101	it. Hudea to	i vasii viii c i	or D Scarse	iles off sail.	Total	6	0	2	2	2	2
Year	GP	G	Α	PTS	+/-	PIM	Total	· ·	•	-	-	-	_
2011-12	67	9	12	21	-2	4	WILLIAM KAR	ISSON C					
2011-12	40	5	7	12	-2 -7	12	Acquired from		h I W Pana	Rourana ar	nd a second	round nick	k in the
2012-13	82	33	30	63	3	43	Draft for D Jam						
2013-1 4 2014-15	82	26	45	71	-6	43 40	Selected in the					3 Diait Oil	iviai. Z, Z
													DIM
2015-16	38	6 70	20	26 103	-4 16	25 144	Year		G 1			+/-	PIN
Total .	309	79	114	193	-16	144	2014-15	3	1	1	2	2	0
A BON IOUR	CON D						2015-16	81	9	11 10	20	-9 10	6
AARON JOHNS		2001 5	Clause I -	£	Inter-5	011	2016-17	81	6	19	25	10	10
Selected 85th o			-	_			Total	165	16	31	47	3	16
Year	GP	G	A	PTS	+/-	PIM	DOCTICE AND TO	ECLA D					
2003-04	29	2	6	8	-2	32	ROSTISLAV KI		2000 5 (a Total 14	- Dl	th CD	D
2005-06	26	2	6	8	9	23	Selected fourth					itn C Dane	byers to
2006-07	61	3	7	10	-9	38	Scottie Upshall		•				
2011-12	56	3	13	16	-12	26	Year	GP	G	A	PTS	+/-	PIN
Total	172	10	32	42	-14	119	2000-01	8	2	0	2	-1	6
							2001-02	75	8	8	16	-6	74
ACK JOHNSO							2002-03	72	2	14	16	-22	71
Acquired from	Los Angeles	with a first	round pick	in the 2013	Draft for Je	ff Carter on	2003-04	47	2	11	13	-16	27
eb. 23, 2012.							2005-06	51	6	13	19	-4	75
⁄ear	GP	G	Α	PTS	+/-	PIM	2006-07	75	9	13	22	-13	105
2011-12	21	4	10	14	5	15	2007-08	82	6	12	18	7	60
2012-13	44	5	14	19	-5	12	2008-09	34	1	8	9	2	38
2013-14	82	5	28	33	-7	48	2009-10	26	2	6	8	-7	26
2014-15	79	8	32	40	-13	44	2010-11	45	3	7	10	10	26
2015-16	60	6	8	14	-16	25	Total	515	41	92	133	-30	508
2016-17	82	5	18	23	23	32							

47	
20	
2	
99	

PIM

PTS

-3

-28

-15 -5 **-51**

Acquired from Anaheim for a fourth round pick in the 2001 Draft on May 25, 2000.

G

-6

-19

Year 2000-01

2001-02

2002-03

2003-04

Total

ESPEN KNUTSEN, C

Bought out on Dec. 16, 2003.

GΡ

2016-17

2017-18

Total

77

ALL-TIME PLAYER REGISTER

CHAD KOLARIK,	,												
		A / A l	D:l	M 2 201/			DAN LACOSTA		2004 D ft				
cquired from Ph 'ear				PTS). +/-	PIM	Selected 93rd Year	overall in the . GP	_	۸	PTS	+/-	PIN
	GP	G	A						G	A		-	
009-10	2	0	0	0	-1	0	2007-08	1	0	0	0	•••	0
otal	2	0	0	0	-1	0	2008-09 Total	3 4	0 0	0 0	0 0	•••	0
NITH KOMARI								•					
quired from Va			onger on O				BRETT LEBDA						
ear	GP	G	Α	PTS	+/-	PIM	Signed as a fre						
003-04	2	0	0	0	0	0	Year	GP	G	Α	PTS	+/-	PIN
otal	2	0	0	0	0	0	2011-12	30	1	3	4	-1	14
ENON KONOPK	(A C						Total	30	1	3	4	-1	14
cquired from Ar 007 Draft for C	naĥeim witł						PASCAL LECL Selected eight	h overall in th				th a second	l round
raft on Jan. 26, 2							in the 2009 Dr			on Mar. 4,			
ear	GP	G	Α	PTS	+/-	PIM	Year	GP	G	Α	PTS	+/-	PIN
006-07	6	0	0	0	-2	20	2003-04	2	0	0	0	•••	0
007-08	3	0	0	0	0	15	2005-06	33	0	1	1		2
otal	9	0	0	0	-2	35	2006-07	24	0	0	0		2
							2007-08	54	0	2	2		2
URI KORPIKOS							2008-09	12	0	1	1		0
quired from Da	allas for D Di	illon Heath	erington or	n Mar. 1, 201	7.		Total	125	0	4	4	•••	6
ar	GP	G	Α	PTS	+/-	PIM			70				
16-17	9	0	0	0	0	0	Miliagram			X	1202		1
otal	9	0	0	0	0	0	MXXXIII	$\mathcal{M}\mathcal{M}$			THIT	HII	
							WWAtt	TT+TT+TT+TT+TT+TT+TT+TT+TT+TT+TT+TT+TT+			and	HII	4
OONAS KORPIS	ALO, G						I WALLET			15/1	TA A		, , , ,
elected 62nd ov		2012 Draft.						110	d w	A TO I	9		
ar	GP	G	Α	PTS	+/-	PIM	177	1	3				
15-16	31	0	0	0		2		E 9			M	. 1	-
16-17	14	0	0	0		0	#					SAD.	1
17-18	18	0	0	0		Ö	W//						THE
tal	63	Ŏ	Ŏ	Ŏ	•••	2	Virtual State of			1			16
	-	•	•	•	•••	_	0/07070						
OBERT KRON, F	RW						11/12/11			1	No. of Lot		-
elected in the Ex		aft on lune	33 3000				1900						
elected in the Ex	KPansion Di	G G	A 23, 2000.	PTS	+/-	PIM	100000000000000000000000000000000000000				13/18		
					-			1/1/0		1/	75		
00-01	59 50	8	11	19 15	4	10	DAVIDITAL	TUC		7.0			/
001-02	59	4	11	15	-14	4	DAVID LENEV		7 2010				
otal	118	12	22	34	-10	14	Signed as a fre			_			
							Year	GP	G	Α	PTS	+/-	PIN
OMAS KUBALIK							2010-11	1	0	0	0	•••	0
elected 135th ov							Total	1	0	0	0	•••	0
ear	GP	G	Α	PTS	+/-	PIM							
010-11	4	0	2	2	-3	0	JORDAN LEOI						
011-12	8	1	1	2	-3	6	Acquired from				0016 Draft a		014 T.
otal	12	1			6	_	to Minnesota f		kanda fifth		2010 Diait 0	n Nov. 15, 2	:014. Ira
			3	4	-0	6		or D Justin Fal	K aliu a ilitii	rouna pic			
		'	3	4	-0	6	Year	or D Justin Fal GP	G	rouna pic			
	ERA, D	'	3	4	-0	6					k in the 2015	5 Draft on I	Mar. 2, 2 Pl l
RANTISEK KUCI		•		7	r a sixth re	ound pick in	Year	GP	G	Α	k in the 2015 PTS	5 Draft on <i>I</i> +/-	Mar. 2, 2 PIN 9
RANTISEK KUCI gned as a free a	agent on Jul	ا اy 7, 2000. ا		7	r a sixth ro	ound pick in	Year 2014-15	GP 18	G 1	A 2	k in the 2015 PTS 3	5 Draft on <i>I</i> +/- -7	Mar. 2, 2 PIN 9
RANTISEK KUC gned as a free a e 2001 Draft on	agent on Jul	ly 7, 2000. ī 01.	Traded to P	rittsburgh fo		•	Year 2014-15 Total	GP 18 18	G 1	A 2	k in the 2015 PTS 3	5 Draft on <i>I</i> +/- -7	Mar. 2, 2 PII 9
RANTISEK KUC gned as a free a e 2001 Draft on ear	agent on Jul Mar. 13, 200 GP	y 7, 2000. 1 01. G	Traded to P	ittsburgh fo	+/-	PIM	Year 2014-15 Total SAMI LEPISTO	GP 18 18	G 1 1	A 2 2	k in the 2015 PTS 3 3	5 Draft on <i>I</i> +/- -7 - 7	Mar. 2, 2 PII 9 9
ANTISEK KUC gned as a free a e 2001 Draft on ear 00-01	agent on Jul 1 Mar. 13, 200 GP 48	ly 7, 2000. 1 01. G 2	Traded to P A 5	rittsburgh fo PTS 7	+/- -5	PIM 12	Year 2014-15 Total SAMI LEPISTO Acquired with	GP 18 18 0, D LW Scottie U	G 1 1	A 2 2	k in the 2015 PTS 3 3	5 Draft on <i>I</i> +/- -7 - 7	Mar. 2, 2 PII 9 9
ANTISEK KUC gned as a free a e 2001 Draft on ear 00-01	agent on Jul Mar. 13, 200 GP	y 7, 2000. 1 01. G	Traded to P	ittsburgh fo	+/-	PIM	Year 2014-15 Total SAMI LEPISTO Acquired with Byers on Feb. 2	GP 18 18 1, D LW Scottie U 28, 2011.	G 1 1	A 2 2 Phoenix f	k in the 2019 PTS 3 3 Tor D Rostis	5 Draft on <i>I</i> +/- -7 - 7 lav Klesla a	Mar. 2, 2 PII 9 9 and C I
ANTISEK KUC gned as a free a e 2001 Draft on ar 00-01 tal	agent on Jul n Mar. 13, 200 GP 48 48	ly 7, 2000. 1 01. G 2	Traded to P A 5	rittsburgh fo PTS 7	+/- -5	PIM 12	Year 2014-15 Total SAMI LEPISTO Acquired with Byers on Feb. 2 Year	GP 18 18 0, D LW Scottie U 28, 2011. GP	G 1 1 pshall from	A 2 2 Phoenix f	k in the 2019 PTS 3 3 Tor D Rostis	5 Draft on <i>I</i> +/- -7 - 7 lav Klesla a +/-	Mar. 2, 2 PII 9 9 and C I
ANTISEK KUCI gned as a free a e 2001 Draft on ar 00-01 tal	agent on Jul n Mar. 13, 200 GP 48 48	ly 7, 2000. 1 01. G 2 2	Traded to P A 5	rittsburgh fo PTS 7	+/- -5	PIM 12	Year 2014-15 Total SAMI LEPISTO Acquired with Byers on Feb. 2 Year 2010-11	GP 18 18 0, D LW Scottie U 28, 2011. GP 19	G 1 1 pshall from G 0	A 2 2 2 Phoenix f	PTS 3 3 3 For D Rostis PTS 5	5 Draft on I +/- -7 -7 -7 lav Klesla a +/- 3	Mar. 2, 2 PIN 9 9 and C I PIN
RANTISEK KUCI gned as a free a e 2001 Draft on ear 100-01 otal EAN KUKAN, D gned as a free a	agent on Jul n Mar. 13, 200 GP 48 48 48 ogent on Jun	y 7, 2000. 1 01. G 2 2	Fraded to P	PTS 7 7	+/- -5 - 5	PIM 12 12	Year 2014-15 Total SAMI LEPISTO Acquired with Byers on Feb. 2 Year	GP 18 18 0, D LW Scottie U 28, 2011. GP	G 1 1 pshall from	A 2 2 Phoenix f	k in the 2019 PTS 3 3 Tor D Rostis	5 Draft on <i>I</i> +/- -7 - 7 lav Klesla a +/-	Mar. 2, 2 PIN 9 9 and C I PIN
RANTISEK KUCI gned as a free a e 2001 Draft on ear 00-01 tal EAN KUKAN, D gned as a free a	agent on Jul Mar. 13, 200 GP 48 48 48 agent on Jun GP	y 7, 2000. 1 01. G 2 2 2 ne 1, 2015.	Traded to P	Pittsburgh fo PTS 7 7 PTS	+/- -5 - 5 +/-	PIM 12 12	Year 2014-15 Total SAMI LEPISTO Acquired with Byers on Feb. 2 Year 2010-11 Total	GP 18 18 19 19 19 19	G 1 1 pshall from G 0	A 2 2 2 Phoenix f	PTS 3 3 3 For D Rostis PTS 5	5 Draft on I +/- -7 -7 -7 lav Klesla a +/- 3	Mar. 2, 2 PIN 9 9 and C I PIN
ANTISEK KUCI gned as a free a e 2001 Draft on ar 00-01 tal EAN KUKAN, D gned as a free a ar	agent on Jul Mar. 13, 200 GP 48 48 48 Orgent on Jun GP 8	y 7, 2000. 1 01. G 2 2 ne 1, 2015. G 0	Fraded to P	Pittsburgh fo PTS 7 7 PTS 0	+/- -5 - 5 +/- 9	PIM 12 12 12	Year 2014-15 Total SAMI LEPISTO Acquired with Byers on Feb. 2 Year 2010-11 Total MARK LETES1	GP 18 18 19 19 19 19 19	G 1 1 pshall from G 0	A 2 2 2 Phoenix f A 5 5 5	k in the 2019 PTS 3 3 3 For D Rostis PTS 5 5	5 Draft on I +/- -7 -7 lav Klesla a +/- 3 3	Mar. 2, 2 PIN 9 9 and C I PIN 18
RANTISEK KUCI gned as a free a e 2001 Draft on lar 00-01 tal EAN KUKAN, D gned as a free a lar 15-16	agent on Jul 1 Mar. 13, 200 GP 48 48 48 digent on Jun GP 8 11	y 7, 2000. 1 01. G 2 2 ne 1, 2015. G 0	A 5 5 5	Pittsburgh fo PTS 7 7 PTS 0 4	+/- -5 - 5 +/- 9	PIM 12 12 PIM 0 2	Year 2014-15 Total SAMI LEPISTO Acquired with Byers on Feb. 2 Year 2010-11 Total MARK LETEST Acquired from	GP 18 18 18 D, D LW Scottie U 28, 2011. GP 19 19	G 1 1 pshall from G 0 0	A 2 2 Phoenix f A 5 5	k in the 2019 PTS 3 3 3 For D Rostis PTS 5 5 in the 2012	5 Draft on N +/7 -7 lav Klesla a +/- 3 3	Mar. 2, 2 PIN 9 9 and C [PIN 18 18
ANTISEK KUCI ined as a free a e 2001 Draft on ar 00-01 tal EAN KUKAN, D ined as a free a ar 15-16	agent on Jul Mar. 13, 200 GP 48 48 48 Orgent on Jun GP 8	y 7, 2000. 1 01. G 2 2 ne 1, 2015. G 0	Fraded to P	Pittsburgh fo PTS 7 7 PTS 0	+/- -5 - 5 +/- 9	PIM 12 12 12	Year 2014-15 Total SAMI LEPISTO Acquired with Byers on Feb. 2 Year 2010-11 Total MARK LETEST Acquired from Acquired from	GP 18 18 18 D, D LW Scottie U 28, 2011. GP 19 19 19 CU, C	G 1 1 pshall from G 0 or a fourth rou	A 2 2 Phoenix f A 5 5 bund pick	k in the 2019 PTS 3 3 3 For D Rostis PTS 5 5 in the 2012 the 2018 Dra	5 Draft on N +/7 -7 lav Klesla a +/- 3 3 Draft on N aft on Feb.	Mar. 2, 2 PIN 9 9 and C I PIN 18 18 Nov. 8, 25, 201
ANTISEK KUCI ined as a free a e 2001 Draft on ar 00-01 tal AN KUKAN, D ined as a free a ar 15-16 17-18 tal	agent on Jul 1 Mar. 13, 200 GP 48 48 48 Ingent on Jun GP 8 11 19	y 7, 2000. 1 01. G 2 2 ne 1, 2015. G 0	A 5 5 5	Pittsburgh fo PTS 7 7 PTS 0 4	+/- -5 - 5 +/- 9	PIM 12 12 PIM 0 2	Year 2014-15 Total SAMI LEPISTO Acquired with Byers on Feb. 2 Year 2010-11 Total MARK LETEST Acquired from Acquired from Year	GP 18 18 18 D, D LW Scottie U 28, 2011. GP 19 19	G 1 1 pshall from G 0 or a fourth rou	A 2 2 Phoenix f A 5 5 cound pick and pick in t A	k in the 2015 PTS 3 3 3 For D Rostis PTS 5 5 in the 2012 the 2018 Dra PTS	5 Draft on N +/- -7 -7 lav Klesla a +/- 3 3 Draft on N aft on Feb. +/-	Mar. 2, 2 PIN 9 9 and C I PIN 18 18 Nov. 8, 25, 201 PIN
ANTISEK KUCI gned as a free a e 2001 Draft on ar 00-01 tal EAN KUKAN, D gned as a free a ar 15-16 17-18 tal AN-FRANCOIS	agent on Jul Mar. 13, 200 GP 48 48 48 Origent on Jun GP 8 11 19	y 7, 2000. To 1. G 2 2 2 2 See 1, 2015. G 0 0	Fraded to P A 5 5 A 0 4 4	Pittsburgh fo PTS 7 7 PTS 0 4 4	+/- -5 -5 +/- 9 2	PIM 12 12 PIM 0 2	Year 2014-15 Total SAMI LEPISTO Acquired with Byers on Feb. 2 Year 2010-11 Total MARK LETEST Acquired from Acquired from Year 2011-12	GP 18 18 18 D, D LW Scottie U 28, 2011. GP 19 19 TU, C I Pittsburgh for Nashville for GP 51	G 1 1 pshall from G 0 or a fourth rou	A 2 2 Phoenix f A 5 5 ound pick and pick in t A 13	ror D Rostis PTS 3 3 3 For D Rostis PTS 5 5 in the 2012 the 2018 Dra PTS 24	5 Draft on N +/- -7 -7 lav Klesla a +/- 3 3 Draft on N aft on Feb. +/- -3	Mar. 2, ; Pli 9 9 9 9 18 18 18 18 18 18 19 19 19 19 19 19 19 19 19 19 19 19 19
ANTISEK KUCI gned as a free a e 2001 Draft on ar 00-01 tal EAN KUKAN, D gned as a free a ar 15-16 17-18 tal AN-FRANCOIS quired from the	agent on Jul Mar. 13, 200 GP 48 48 48 Orgent on Jun GP 8 11 19 5 LABBE, G e NY Ranger	y 7, 2000. To 1. G 2 2 2 2 2 4 6 6 1, 2015. G 0 0 0 6 9 6 9 6 9 6 9 6 9 6 9 6 9 6 9 6	Fraded to P A 5 5 A 0 4 4 TROBERTSSO	Pittsburgh fo PTS 7 7 PTS 0 4 4	+/- -5 -5 +/- 9 2 11	PIM 12 12 PIM 0 2 2 2	Year 2014-15 Total SAMI LEPISTC Acquired with Byers on Feb. 2 Year 2010-11 Total MARK LETEST Acquired from Acquired from Year 2011-12 2012-13	GP 18 18 18 0, D LW Scottie U 28, 2011. GP 19 19 TU, C Pittsburgh for Nashville for GP 51 46	G 1 1 pshall from G 0 or a fourth rou	A 2 2 Phoenix f A 5 5 bund pick in t A 13 14	ror D Rostis PTS 3 3 3 For D Rostis PTS 5 5 in the 2012 the 2018 Dra PTS 24 27	5 Draft on N +/- -7 -7 lav Klesla a +/- 3 3 Draft on N aft on Feb. +/- -3 7	Mar. 2, 2 PIN 9 9 and C I PIN 18 18 Nov. 8, 25, 201 PIN 6
RANTISEK KUCI gned as a free a e 2001 Draft on ear i00-01 stal EAN KUKAN, D gned as a free a ear i15-16 i17-18 stal AN-FRANCOIS	agent on Jul Mar. 13, 200 GP 48 48 48 Agent on Jun GP 8 11 19 G LABBE, G e NY Ranger	ly 7, 2000. 1 01. G 2 2 ne 1, 2015. G 0 0	Fraded to P A 5 5 A 0 4 4 4 TROBERTSSO	Pittsburgh fo PTS 7 7 PTS 0 4 4 4 on on Nov. 9, PTS	+/- -5 -5 +/- 9 2	PIM 12 12 PIM 0 2 2 PIM	Year 2014-15 Total SAMI LEPISTC Acquired with Byers on Feb. 2 Year 2010-11 Total MARK LETEST Acquired from Acquired from Year 2011-12 2012-13 2013-14	GP 18 18 18 0, D LW Scottie U 28, 2011. GP 19 19 CU, C Pittsburgh for Nashville for GP 51 46 82	G 1 1 pshall from G 0 or a fourth rou a fourth rou G 11 13 12	A 2 2 Phoenix f A 5 5 ound pick in t A 13 14 22	PTS 3 3 3 For D Rostis PTS 5 5 in the 2012 the 2018 Dra PTS 24 27 34	5 Draft on N +/- -7 -7 lav Klesla a +/- 3 3 Draft on N aft on Feb. +/- -3 7 +1	Mar. 2, 2 PIII 9 9 and C I 18 18 Nov. 8, 25, 201 PIII 6
ANTISEK KUCI gned as a free a e 2001 Draft on ear 00-01 ttal EAN KUKAN, D gned as a free a ear 15-16 17-18 ttal AN-FRANCOIS	agent on Jul Mar. 13, 200 GP 48 48 48 Orgent on Jun GP 8 11 19 5 LABBE, G e NY Ranger	y 7, 2000. To 1. G 2 2 2 2 2 4 6 6 1, 2015. G 0 0 0 6 9 6 9 6 9 6 9 6 9 6 9 6 9 6 9 6	Fraded to P A 5 5 A 0 4 4 TROBERTSSO	Pittsburgh fo PTS 7 7 PTS 0 4 4	+/- -5 -5 +/- 9 2 11	PIM 12 12 PIM 0 2 2 2	Year 2014-15 Total SAMI LEPISTC Acquired with Byers on Feb. 2 Year 2010-11 Total MARK LETEST Acquired from Acquired from Year 2011-12 2012-13	GP 18 18 18 0, D LW Scottie U 28, 2011. GP 19 19 TU, C Pittsburgh for Nashville for GP 51 46	G 1 1 pshall from G 0 or a fourth rou	A 2 2 Phoenix f A 5 5 bund pick in t A 13 14	ror D Rostis PTS 3 3 3 For D Rostis PTS 5 5 in the 2012 the 2018 Dra PTS 24 27	5 Draft on N +/- -7 -7 lav Klesla a +/- 3 3 Draft on N aft on Feb. +/- -3 7	Mar. 2, 2 PIII 9 9 and C I 18 18 Nov. 8, 25, 201 PIII 6
ANTISEK KUCI gned as a free a e 2001 Draft on ar 00-01 tal EAN KUKAN, D gned as a free a ar 15-16 17-18 tal AN-FRANCOIS quired from the ar 01-02	agent on Jul Mar. 13, 200 GP 48 48 48 Agent on Jun GP 8 11 19 G LABBE, G e NY Ranger	ly 7, 2000. 1 01. G 2 2 ne 1, 2015. G 0 0	Fraded to P A 5 5 A 0 4 4 4 TROBERTSSO	Pittsburgh fo PTS 7 7 PTS 0 4 4 4 on on Nov. 9, PTS	+/- -5 -5 +/- 9 2 11	PIM 12 12 PIM 0 2 2 PIM	Year 2014-15 Total SAMI LEPISTC Acquired with Byers on Feb. 2 Year 2010-11 Total MARK LETEST Acquired from Acquired from Year 2011-12 2012-13 2013-14	GP 18 18 18 0, D LW Scottie U 28, 2011. GP 19 19 CU, C Pittsburgh for Nashville for GP 51 46 82	G 1 1 pshall from G 0 or a fourth rou a fourth rou G 11 13 12	A 2 2 Phoenix f A 5 5 ound pick in t A 13 14 22	PTS 3 3 3 For D Rostis PTS 5 5 in the 2012 the 2018 Dra PTS 24 27 34	5 Draft on N +/- -7 -7 lav Klesla a +/- 3 3 Draft on N aft on Feb. +/- -3 7 +1	Mar. 2, Pii 9 9 9 18 18 18 18 18 19 19 19 19 19 19 19 19 19 19 19 19 19
ANTISEK KUCI Ined as a free a 2001 Draft on ar 00-01 tal EAN KUKAN, D Ined as a free a ar 15-16 17-18 tal AN-FRANCOIS quired from the ar 01-02 02-03	agent on Jul Mar. 13, 200 GP 48 48 48 Ingent on Jun GP 8 11 19 S LABBE, G e NY Ranger GP 3	ly 7, 2000. 1 01. G 2 2 ne 1, 2015. G 0 0 o	Fraded to P A 5 5 A 0 4 4 t Robertsso	Pittsburgh fo PTS 7 7 PTS 0 4 4 4 on on Nov. 9 PTS 0	+/5 -5 -1	PIM 12 12 PIM 0 2 2 PIM 0	Year 2014-15 Total SAMI LEPISTO Acquired with Byers on Feb. 2 Year 2010-11 Total MARK LETES1 Acquired from Acquired from Year 2011-12 2012-13 2013-14 2014-15	GP 18 18 18 0, D LW Scottie U 28, 2011. GP 19 19 CU, C Pittsburgh for Nashville for GP 51 46 82 54	g 1 1 1 1 1 1 1 1 1 1 1 1 1 1 1 1 1 1 1	A 2 2 Phoenix f A 5 5 S ound pick in t A 13 14 22 6	PTS 3 3 3 For D Rostis PTS 5 5 in the 2012 the 2018 Dra PTS 24 27 34 13	5 Draft on N +/- -7 -7 lav Klesla a +/- 3 3 Draft on N aft on Feb. +/- -3 7 +1 -9	Mar. 2, PII 9 9 9 11 11 11 11 11 11 11 11 11 11 11
RANTISEK KUCI gned as a free a e 2001 Draft on ear 1000-01 total EAN KUKAN, D gned as a free a ear 1015-16 1017-18 total EAN-FRANCOIS Equired from the ear 1001-02 1002-03 total	agent on Jul Mar. 13, 200 GP 48 48 48 Ingent on Jun GP 8 11 19 GLABBE, G e NY Ranger GP 3 11 14 CE, D	y 7, 2000. Tool. G 2 2 ne 1, 2015. G 0 0 rs for D Ber G 0 0	A 5 5 6 A 0 4 4 Ct Robertsso	Pittsburgh fo PTS 7 7 PTS 0 4 4 On on Nov. 9 PTS 0 0	+/5 -5 -1	PIM 12 12 PIM 0 2 2 PIM 0 2 2	Year 2014-15 Total SAMI LEPISTO Acquired with Byers on Feb. 2 Year 2010-11 Total MARK LETEST Acquired from Acquired from Year 2011-12 2012-13 2013-14 2014-15 2017-18 Total TREVOR LETC	GP 18 18 18 0, D LW Scottie U 28, 2011. GP 19 19 19 CU, C I Pittsburgh for Nashville for GP 51 46 82 54 20 253	G 1 1 1 pshall from G 0 or a fourth rour G 11 13 12 7 1 44	A 2 2 2 Phoenix f A 5 5 5 Dund pick and pick in t A 13 14 22 6 3	Frs 3 3 3 3 3 3 3 3 3 3 5 5 5 5 5 5 5 5 5	5 Draft on N +/- -7 -7 lav Klesla a +/- 3 3 Draft on N aft on Feb. +/- -3 7 +1 -9 0	Mar. 2, 2 PIN 9 9 and C I 18 18 Nov. 8, 25, 201 PIN 6 10 20 0
ANTISEK KUCI gned as a free a e 2001 Draft on ar 00-01 tal EAN KUKAN, D gned as a free a ar 15-16 17-18 tal AN-FRANCOIS quired from the ar 01-02 02-03 tal COTT LACHANG	agent on July Mar. 13, 200 GP 48 48 48 Ingent on Jun GP 8 11 19 GLABBE, G e NY Ranger GP 3 11 14 CEE, D Igent on July	y 7, 2000. Tool. G 2 2 ne 1, 2015. G 0 0 rs for D Ber G 0 0 y 4, 2002.	A 5 5 A 0 4 4 4 TROBERTSSO A 0 0 0	PTS 7 7 PTS 0 4 4 On on Nov. 9 PTS 0 0 0	+/5 -5 -1	PIM 12 12 PIM 0 2 2 PIM 0 2 2 2	Year 2014-15 Total SAMI LEPISTO Acquired with Byers on Feb. 2 Year 2010-11 Total MARK LETEST Acquired from Acquired from Year 2011-12 2012-13 2013-14 2014-15 2017-18 Total TREVOR LETC Signed as a free	GP 18 18 18 0, D LW Scottie U 28, 2011. GP 19 19 19 50, C Pittsburgh for Nashville for GP 51 46 82 54 20 253 PWSKI, RW e agent on Ju	G 1 1 1 pshall from G 0 or a fourth rous G 11 13 12 7 1 44 y 3, 2003.	A 2 2 2 Phoenix f A 5 5 5 Phoenix f A 13 14 22 6 3 58	From the 2015 PTS 3 3 For D Rostis PTS 5 5 in the 2012 the 2018 Dra PTS 24 27 34 13 4 102	5 Draft on N +/- -7 -7 -7 lav Klesla a +/- 3 3 Draft on N aft on Feb. +/- -3 7 +1 -9 0 -4	Mar. 2, ; PII 9 9 9 9 9 18 18 18 18 18 19 10 10 10 10 10 10 10 10 10 10 10 10 10
ANTISEK KUCI gned as a free a e 2001 Draft on ar 00-01 tal EAN KUKAN, D gned as a free a ar 15-16 17-18 tal AN-FRANCOIS quired from the ar 01-02 02-03 tal COTT LACHANG gned as a free a	agent on July Mar. 13, 200 GP 48 48 48 Agent on Jun GP 8 11 19 S LABBE, G e NY Ranger GP 3 11 14 CE, D ggent on July GP	ly 7, 2000. 1 01. G 2 2 ne 1, 2015. G 0 0 o rs for D Ber G 0 0	Fraded to Pi A 5 5 5 A 0 4 4 4 Tt Robertsso A 0 0 0	Pittsburgh fo PTS 7 7 PTS 0 4 4 4 on on Nov. 9, PTS 0 0 0	+/5 -5 -1	PIM 12 12 PIM 0 2 2 PIM 0 2 2 PIM	Year 2014-15 Total SAMI LEPISTO Acquired with Byers on Feb. 2 Year 2010-11 Total MARK LETEST Acquired from Acquired from Year 2011-12 2012-13 2013-14 2014-15 2017-18 Total TREVOR LETC Signed as a free Year	GP 18 18 18 0, D LW Scottie U 28, 2011. GP 19 19 19 CU, C Pittsburgh for Nashville for GP 51 46 82 54 20 253 WSKI, RW e agent on Ju	G 1 1 1 pshall from G 0 or a fourth rouse G 11 13 12 7 1 44 y 3, 2003. G	A 2 2 2 Phoenix f A 5 5 5 Phoenix f A 13 14 22 6 3 58 A	k in the 2015 PTS 3 3 3 for D Rostis PTS 5 5 in the 2012 the 2018 Dra PTS 24 27 34 13 4 102	5 Draft on N +/- -7 -7 -7 lav Klesla a +/- 3 3 Draft on N aft on Feb. +/- -3 7 +1 -9 0 -4	Mar. 2, 2 PIII 9 9 and C I 18 18 18 18 19 10 20 0 0 36
RANTISEK KUCI gned as a free a e 2001 Draft on ear)000-01 otal EAN KUKAN, D gned as a free a ear)15-16 017-18 otal EAN-FRANCOIS cquired from the ear)01-02)02-03 otal COTT LACHANG gned as a free a ear)02-03	agent on July Mar. 13, 200 GP 48 48 48 Ingent on Jun GP 8 11 19 G LABBE, G e NY Ranger GP 3 11 14 CEE, D Igent on July GP 61	ly 7, 2000. 1 01. G 2 2 ne 1, 2015. G 0 0 o rs for D Ber G 0 0	A 5 5 A 0 4 4 Ct Robertsso A 0 0 A 1	Pittsburgh fo PTS 7 7 PTS 0 4 4 4 on on Nov. 9 PTS 0 0 0 PTS 1	+/5 -5 -1	PIM 12 12 PIM 0 2 2 PIM 0 2 2 PIM 46	Year 2014-15 Total SAMI LEPISTO Acquired with Byers on Feb. 2 Year 2010-11 Total MARK LETEST Acquired from Acquired from Year 2011-12 2012-13 2013-14 2014-15 2017-18 Total TREVOR LETC Signed as a free Year 2003-04	GP 18 18 18 0, D LW Scottie U 28, 2011. GP 19 19 19 TU, C Pittsburgh for GP 51 46 82 54 20 253 PWSKI, RW e agent on Ju GP 73	G 1 1 1 pshall from G 0 0 or a fourth roun G 11 13 12 7 1 44 44 y 3, 2003. G 15	A 2 2 2 Phoenix f A 5 5 5 Phoenix f A 13 14 22 6 3 58 A 17	k in the 2015 PTS 3 3 3 for D Rostis PTS 5 5 in the 2012 the 2018 Dra PTS 24 27 34 13 4 102 PTS 32	5 Draft on N +/- -7 -7 -7 lav Klesla a +/- 3 3 Draft on N aft on Feb. +/- -3 7 +1 -9 0 -4	Mar. 2, 2 PIII 9 9 9 and C I 18 18 18 Nov. 8, 25, 201 10 0 0 0 36
RANTISEK KUCI igned as a free a ne 2001 Draft on ear 000-01 otal EAN KUKAN, D igned as a free a ear 015-16 017-18 otal EAN-FRANCOIS cquired from the ear 001-02 002-03 otal COTT LACHANG igned as a free a ear 002-03 otal	agent on July Mar. 13, 200 GP 48 48 48 Agent on Jun GP 8 11 19 S LABBE, G e NY Ranger GP 3 11 14 CE, D ggent on July GP	ly 7, 2000. 1 01. G 2 2 ne 1, 2015. G 0 0 o rs for D Ber G 0 0	Fraded to Pi A 5 5 5 A 0 4 4 4 Tt Robertsso A 0 0 0	Pittsburgh fo PTS 7 7 PTS 0 4 4 4 on on Nov. 9, PTS 0 0 0	+/5 -5 -1	PIM 12 12 PIM 0 2 2 PIM 0 2 2 PIM	Year 2014-15 Total SAMI LEPISTO Acquired with Byers on Feb. 2 Year 2010-11 Total MARK LETEST Acquired from Acquired from Year 2011-12 2012-13 2013-14 2014-15 2017-18 Total TREVOR LETC Signed as a free Year	GP 18 18 18 0, D LW Scottie U 28, 2011. GP 19 19 19 CU, C Pittsburgh for Nashville for GP 51 46 82 54 20 253 WSKI, RW e agent on Ju	G 1 1 1 pshall from G 0 or a fourth rouse G 11 13 12 7 1 44 y 3, 2003. G	A 2 2 2 Phoenix f A 5 5 5 Phoenix f A 13 14 22 6 3 58 A	k in the 2015 PTS 3 3 3 for D Rostis PTS 5 5 in the 2012 the 2018 Dra PTS 24 27 34 13 4 102	5 Draft on N +/- -7 -7 -7 lav Klesla a +/- 3 3 Draft on N aft on Feb. +/- -3 7 +1 -9 0 -4	Mar. 2, 2 PIN 9 9 and C [PIN 18 18

JOAKIM LINDSTI	POM C						PAUL MANNIN	IG D					
Selected 41st ove		102 Draft T	raded to Ar	aheim for	a condition	al draft nick	Acquired from		fifth round	nick in the	2001 Draft (on lune 24	2001
on July 15, 2008.	raii iii tiie 20	JUZ DIAIL. I	raueu to Ai	ianemi ion	a condition	ar draft pick	Year	GP	G	A	PTS	+/-	PIM
Year	GP	G	Α	PTS	+/-	PIM	2002-03	8	0	0	0	0	2
2005-06	3	0	0	0	0	0	Total	8	0	0	0	0	2
2006-07	9	1	0	1	-3	4	iotai	•	v	· ·	Ū	U	-
2007-08	25	3	4	7	0	14	TODD MARCH	ANT C					
Total	37	4	4	8	-3	18	Signed as a fre		ılv 3 2003	Claimed o	ff waivers b	v Anaheim	on Nov. 21
Total	3,	7	-	·	-5	10	2005.	e agent on se	ily 3, 2003.	Ciairrieu o	ii waiveis b	y Anancini	011 NOV. 21,
DAVID LING, RW	,						Year	GP	G	Α	PTS	+/-	PIM
Signed as a free a		v 7 2001					2003-04	77	9	25	34	-17	34
Year	GP GP	G 7, 2001.	Α	PTS	+/-	PIM	2005-06	18	3	6	9	-1	20
2001-02	5	0	0	0	-1	7	Total	95	12	31	43	-18	54
2001-02	35	3	2	5	-6	86	iotai	93	12	31	43	-10	34
2002-03	50	1	2	3	-0 -3	98	GRANT MARS	HALL DW					
Total	90	4	4	8	-5 -10	191	Acquired from		ocond rou	nd nick in	the 2002 D	raft on Au	a 20 2001
iotai	90	4	4	0	-10	191	Traded to New						ig. 29, 2001.
CRAIG MACDON	ALD C						Year	GP	G	A	PTS		PIM
		14 2000						81	15			+/-	
Signed as a free a	-			DTC		DIM	2001-02			18	33	-20	86
Year	GP	G	A	PTS	+/-	PIM	2002-03	66	8	20	28	-8	71
2008-09	8	1	1	2	1	0	Total	147	23	38	61	-28	157
Total	8	1	1	2	1	0							
							RADEK MARTI						
DEREK MACKEN							Signed as a free	•	•				
Signed as a free a	-						Year	GP	G	Α	PTS	+/-	PIM
Year	GP	G	Α	PTS	+/-	PIM	2011-12	7	1	0	1	-3	0
2007-08	17	2	0	2	-2	8	Total	7	1	0	1	-3	0
2008-09	1	0	0	0	-1	2							
2009-10	18	1	3	4	3	0	STEVE MASON	l, G					
2010-11	63	9	14	23	14	22	Selected 69th o	overall in the 2	.006 Draft.	Traded to F	hiladelphia	for G Micha	ael Leighton
2011-12	66	7	7	14	4	40	and a third rou	nd pick in the	2015 Draft	on Apr. 3,	2013.		
2012-13	43	3	5	8	1	36	Year	GP	G	Α	PTS	+/-	PIM
2013-14	71	9	9	18	0	47	2008-09	61	0	0	0		2
Total	279	31	38	69	19	155	2009-10	58	0	2	2		2
							2010-11	54	0	1	1		2
DON MACLEAN,	c						2011-12	46	0	2	2		2
Signed as a free a		v 17. 2002.					2012-13	13	0	0	0	•••	0
Year	GP	G G	Α	PTS	+/-	PIM	Total	232	Ö	5	5	•••	8
2003-04	4	1	0	1	-1	0	10141			•	_	•••	•
Total	4	1	0	1	-1	Ŏ	GREG MAULD	IN C					
iotai	-	•	U	•	-1	· ·	Selected 199th		2002 Draft				
MANNY MALHO	TDA C						Year	GP	G	. А	PTS	+/-	PIM
Claimed off waive		lac on Nov	21 2002				2003-04	6	0	Ô	0	-2	4
Year	GP	G G	A A	PTS	+/-	PIM	Total	6	0	0	0	-2 - 2	4
2003-04	56	12	13	25	+/- -5	24	iotai	0	U	U	U	-2	*
		10	21			24 41	MANCINA MAN	ODOV DW					
2005-06	58	9		31	1		MAKSIM MAY Selected 94th		007 Dft				
2006-07	82	-	16	25	-8	76 24					DTC		DIM
2007-08	71	11	18	29	-3	34	Year	GP	G	A	PTS	+/-	PIM
2008-09	77	11	24	35	9	28	2008-09	3	0	0	0	0	0
Total	344	53	92	145	-6	203	2009-10	4	0	0	0	-1	0
		1	A CONTRACTOR	4	T 1 6	100	2010-11	5	1	0	1	0	0
W			No. of Concession, Name of Street, or other Persons, Name of Street, or ot	-	1		2011-12	10	1	1	2	-3	2
A STATE OF THE PERSON NAMED IN		DI.		1 460			Total	22	2	1	3	-4	2
				ALC:	100 A								
	4		1980	14	Same.		KENT MCDON						
3.6					200		Acquired from	Detroit for a s	ixth round	pick in the	2003 Draft	on Aug. 16,	2000.
			e e		Dane	1000000A	Year	GP	G	Α	PTS	+/-	PIM
A A SHOWING	(F)				1	N S M	2002-03	3	0	0	0	-1	0
STATE OF THE PERSONS ASSESSED.		THE WE				-	2003-04	29	1	2	3	-7	36
.com	1	The same	1	-	-	T	Total	32	1	2	3	-8	36
			Je .										
			1				CURTIS McELI	IINNEY, G					
						The state of the s	Acquired with	,	d pick in th	e 2012 Dra	ft and a fifth	round pick	c in the 2013
					1000	m1101	Draft from Pho						
		- d	= = 3		H		Toronto on Jan			tte on red	, _0 12. 0		
STEVE MALTAIS,	ıw						Year	GP	G	Α	PTS	+/-	PIM
Signed as a free a		+ 6 2000					2013-14	28	0	1	1		0
Year	GP	G G	Α	PTS	+/-	PIM	2013-14	32	0	0	0		0
2000-01	26	0	3		+ /- -9	12	2014-15	32 18	0	1	1	•••	0
Total		0	3 3	3 3	-9 - 9			18 7		0	0	•••	-
iotai	26	U	3	3	-9	12	2016-17		0			•••	0
							Total	85	0	2	2	•••	0

PIM

33

33

+/-

-11

MIKE MANELUK, RW

Year

Total

2000-01

Signed as a free agent on Aug. 24, 2000.

GP

39

39

G 5 **5**

PTS

MIKE McKENNA, G

Signed as a free	e agent on Jul	y 5, 2014.				
Year	GP	G	Α	PTS	+/-	PIM
2013-14	4	0	0	0		0
Total	4	0	0	0	•••	0

MARC METHOT, D

Selected 200th overall in the 2003 Draft. Traded to Ottawa for LW Nick Foligno on July 1, 2012.

Year	GP	G	Α	PTS	+/-	PIM
2006-07	20	0	4	4	5	12
2007-08	9	0	0	0	-1	8
2008-09	66	4	13	17	7	55
2009-10	60	2	6	8	-8	51
2010-11	74	0	15	15	2	58
2011-12	46	1	6	7	-11	24
Total	275	7	44	51	-6	208

SONNY MILANO, LW

Selected 16th	overall in the	2014 Draft.				
Year	GP	G	Α	PTS	+/-	PIM
2015-16	3	0	1	1	1	0
2016-17	4	0	0	0	-3	0
2017-18	55	14	8	22	-8	10
Total	62	14	9	23	-10	10

FREDRIK MODIN, LW

Acquired from Tampa Bay with G Fredrik Norrena for G Marc Denis on June 30, 2006. Traded to Los Angeles for a conditional seventh round pick in the 2010 Draft on Mar. 3, 2010.

Year	GP	G	Α	PTS	+/-	PIM
2006-07	79	22	20	42	-3	50
2007-08	23	6	6	12	1	20
2008-09	50	9	16	25	2	28
2009-10	24	2	4	6	-6	12
Total	176	39	46	85	-6	110

GREG MOORE, C

Acquired from the NY Islanders for D Dylan Reece on Mar. 1, 2010.

Year	GP	G	Α	PTS	+/-	PIM
2009-10	4	0	0	0	0	0
Total	4	0	0	0	0	0

JOHN MOORE, D

Selected 21st overall in the 2009 Draft. Traded to the NY Rangers with C Derick Brassard, RW Derek Dorsett and a sixth round pick in the 2014 Draft for RW Marian Gaborik, D Steve Delisle and D Blake Parlett on Apr. 3, 2013.

Year	GP	G	Α	PTS	+/-	PIM
2010-11	2	0	0	0	0	0
2011-12	67	2	5	7	-23	8
2012-13	17	0	1	1	-5	2
Total	86	2	6	8	-28	10

BRAD MORAN, C

signed as a fre	e agent on Jul	ne 5, 2000.				
Year	GP	G	Α	PTS	+/-	PIM
2001-02	3	0	0	0	0	0
2003-04	2	1	1	2	-1	2
Total	5	1	1	2	-1	2

ETHAN MOREAU, LW

Claimed off wa	iivers from Edi	monton on	June 30, 2	010.		
Year	GP	G	Α	PTS	+/-	PIM
2010-11	37	1	5	6	-9	24
Total	37	1	5	6	-9	24

JEREMY MORIN, LW

Acquired from Chicago for D Tim Erixon on Dec. 14, 2014. Traded to Chicago with C Artem Anisimov, C Marko Dano, LW Corey Tropp and a fourth round pick in the 2016 Draft for LW Brandon Saad, D Michael Paliotta and C Alex Broadhurst on June 30, 2015.

Year	GP	G	Α	PTS	+/-	PIM
2014-15	28	2	4	6	1	13
Total	28	2	4	6	1	13

TYLER MOTTE, C

Acquired from Chicago with LW Artemi Panarin and NY Islanders' sixth round pick in 2017 Draft for RW Brandon Saad, G Anton Forsberg and Columbus' fifth round pick in the 2018 Draft on June 23, 2017. Traded to Vancouver with LW Jussi Jokinen for LW Thomas Vanek on Feb. 26, 2018.

Year	GP	G	Α	PTS	+/-	PIM
2017-18	31	3	2	5	-3	2
Total	31	3	2	5	-3	2

JOE MOTZKO, RW

Signed as a free agent on May 15, 2003. Traded to Anaheim with C Mark Hartigan and a fourth round pick in the 2007 Draft for C Zenon Konopka and a conditional seventh round pick in the 2007 Draft on Jan. 26, 2007.

Tourid pick in t	iic 2007 Diait	011 Julii. 20,	2007.			
Year	GP	G	Α	PTS	+/-	PIM
2003-04	2	0	0	0	0	0
2005-06	2	0	0	0	-2	0
2006-07	7	1	0	1	0	0
Total	11	1	0	1	-2	0

ANDREW MURRAY, C

Selected 242nd overall in the 2001 Draft.

Year	GP	G	Α	PTS	+/-	PIM
2007-08	39	6	4	10	0	12
2008-09	67	8	3	11	-6	10
2009-10	46	5	2	7	-6	6
2010-11	29	4	4	8	2	4
Total	181	23	13	36	-10	32

RYAN MURRAY, D

Selected second overall in the 2012 Draft.

Year	GP	G	Α	PTS	+/-	PIM
2013-14	66	4	17	21	4	10
2014-15	12	1	2	3	1	8
2015-16	82	4	21	25	-10	40
2016-17	60	2	9	11	3	24
2017-18	44	1	11	12	4	8
Total	264	12	60	72	2	90

RICK NASH, LW

Selected first overall in the 2002 Draft. Traded to the NY Rangers with D Steve Delisle and a conditional third round pick for C Brandon Dubinsky, C Artem Anisimov, D Tim Erixon and a first round pick in the 2013 draft on July 23, 2012.

LIIXOII alla a III.	at rourid pick	111 (116 2013	arart orrac	11y 23, 2012.		
Year	GP	G	Α	PTS	+/-	PIM
2002-03	74	17	22	39	-27	78
2003-04	80	41	16	57	-35	87
2005-06	54	31	23	54	5	51
2006-07	75	27	30	57	-8	73
2007-08	80	38	31	69	2	95
2008-09	78	40	39	79	11	52
2009-10	76	33	34	67	-2	58
2010-11	75	32	34	66	2	34
2011-12	82	30	29	59	-19	40
Total	674	289	258	547	-71	568



ANDREJ NEDOROST, C

Selected 286th overall in the 2000 Draft.

Year	GP	G	Α	PTS	+/-	PIM
2001-02	7	0	2	2	-3	2
2002-03	12	0	1	1	-6	4
2003-04	9	2	0	2	0	6
Total	28	2	3	5	-9	12

CHRIS NIELSEN, RW

Acquired from the NY Islanders for fourth and ninth round picks in the 2000 Draft on May 11, 2000. Traded to Atlanta with the rights of D Petteri Nummelin for RW Tomi Kallio and D Pauli Levokari on Dec. 2, 2002.

Year	GP	G	Α	PTS	+/-	PIM
2000-01	29	4	5	9	4	4
2001-02	23	2	3	5	-3	4
Total	52	6	8	14	1	8

NIKITA NIKITIN, D

Acquired from St. Louis for D Kris Russell on Nov. 11, 2011. Traded to Edmonton for a fifth round pick in the 2014 Draft on June 25, 2014.

Year	GP	G	Α	PTS	+/-	PIM
2011-12	54	7	25	32	-5	14
2012-13	38	3	6	9	2	17
2013-14	66	2	13	15	9	20
Total	158	12	44	56	6	51

FREDRIK NORRENA, G

Acquired from Tampa Bay with LW Fredrik Modin for G Marc Denis on June 20, 2006.

Year	GP	G	Α	PTS	+/-	PIM
2006-07	55	0	0	0		6
2007-08	37	0	1	1		0
2008-09	8	0	0	0		0
Total	100	0	1	1	•••	6

FILIP NOVAK, D

Signed as a free agent on Aug. 8, 2006.

Year	GP	Ğ	Α	PTS	+/-	PIM
2006-07	6	0	0	0	1	2
Total	6	0	0	0	1	2

JIRI NOVOTNY, C

Signed as a free agent on July 3, 2007.

Year	GP	G	Α	PTS	+/-	PIM
2007-08	65	8	14	22	-10	24
2008-09	42	4	3	7	4	14
Total	107	12	17	29	-6	38

PETTERI NUMMELIN, D

Selected 133rd overall in the 2000 Draft. Traded to Atlanta with RW Chris Nielsen for RW Tomi Kallio and D Pauli Levokari on Dec. 2, 2002.

Year	GP	G	A	PTS	+/-	PIM
2000-01	61	4	12	16	-11	10
Total	61	4	12	16	-11	10

MARKUS NUTIVAARA, D

Selected 189th overall in the 2015 Draft.

Year	GP	G	Α	PTS	+/-	PIM
2016-17	66	2	5	7	7	6
2017-18	61	7	16	23	13	14
Total	127	9	21	30	20	20

LYLE ODELEIN, D

Selected in the Expansion Draft on June 23, 2000. Signed on June 29, 2000. Traded to Chicago for D Jaroslav Spacek and a second round pick in the 2003 Draft on Mar. 19, 2002.

Year	GP	G	Α	PTS	+/-	PIM
2000-01	81	3	14	17	-16	118
2001-02	65	2	14	16	-28	89
Total	146	5	28	33	-44	207

KRZYSZTOF OLIWA, LW

Acquired from New Jersey for third round pick in the 2001 Draft and future considerations on June 12, 2000. Traded to Pittsburgh for third round pick in the 2001 Draft on Jan. 14, 2001.

Year	GP	G	Α	PTS	+/-	PIM
2000-01	10	0	2	2	1	34
Total	10	0	2	2	1	34

NATHAN PAETSCH, D

Acquired from Buffalo with a second round pick in 2010 Draft for LW Raffi Torres on Mar. 3, 2010.

Mai. 3, 2010.						
Year	GP	G	Α	PTS	+/-	PIM
2009-10	10	0	0	0	-5	6
Total	10	0	0	0	-5	6

SAMUEL PAHLSSON, C

Signed as a free agent on July 1, 2009. Traded to Vancouver for D Taylor Ellington and two fourth round picks in the 2012 Draft on Feb. 27, 2012.

Year	GP	G	Α	PTS	+/-	PIM
2009-10	79	3	13	16	-9	32
2010-11	82	7	13	20	-13	30
2011-12	61	2	9	11	-6	22
Total	222	12	35	47	-28	84

MICHAEL PALIOTTA, D

Acquired from Chicago with LW Brandon Saad and C Alex Broadhurst for C Artem Anisimov, C Marko Dano, LW Corey Tropp, LW Jeremy Morin and a fourth round pick in the 2016 NHL Draft on June 30, 2015.

Year	GP	G	Α	PTS	+/-	PIM
2015-16	1	0	0	0	0	4
Total	1	0	0	0	0	4

ARTEMI PANARIN, LW

Acquired from Chicago with C Tyler Motte and NY Islanders' sixth round pick in 2017 Draft for RW Brandon Saad, G Anton Forsberg and Columbus' fifth round pick in the 2018 Draft on June 23, 2017.

Year	GP	G	Α	PTS	+/-	PIM
2017-18	81	27	55	82	23	26
Total	81	27	55	82	23	26

MIKE PANDOLFO, LW

Rights acquired from Buffalo along with the 30th overall pick in the 2002 Draft for the 20th overall pick in the 2002 Draft on June 22, 2002. Signed on July 8, 2002.

Year	GP	G	Α	PTS	+/-	PIM2003-
04	3	0	0	0	-2	0
Total	3	0	0	0	-2	0

MICHAEL PECA, C

Signed as a fre	e agent on Au	g. 23, 2007				
Year	GP	G	Α	PTS	+/-	PIM
2007-08	65	8	26	34	-1	64
2008-09	71	4	18	22	-6	58
Total	136	12	44	56	-7	122

ALEXANDRE PICARD, LW

Selected eighth overall in the 2004 Draft. Traded to Phoenix for C Chad Kolarik on Mar. 3, 2010.

5, 20.01						
Year	GP	G	Α	PTS	+/-	PIM
2005-06	17	0	0	0	-2	14
2006-07	23	0	1	1	-3	6
2007-08	3	0	0	0	0	2
2008-09	15	0	1	1	-1	26
2009-10	9	0	0	0	-3	10
Total	67	0	2	2	-9	58

ADAM PINEAULT, RW

Selected 46th overall in the 2004 Draft. Traded to Chicago for RW Michael Blunden on Jan. 10, 2009.

Year	GP	G	Α	PTS	+/-	PIM
2007-08	3	0	0	0	-2	0
Total	3	0	0	0	-2	0

LASSE PIRJETA, LW

Selected 133rd overall in the 2002 Draft. Traded to Pittsburgh for C Brian Holzinger on Mar. 9, 2004.

Year	GP	G	Α	PTS	+/-	PIM
2002-03	51	11	10	21	-4	12
2003-04	57	2	8	10	-6	20
Total	108	13	18	31	-10	32

GEOFF PLATT, C

Signed as a free agent on Nov. 25, 2005. Traded to Anaheim for D Clay Wilson and D Aaron Rome on Nov. 15, 2007.

Year	GP	G	Α	PTS	+/-	PIM
2005-06	15	0	5	5	-4	16
2006-07	26	4	5	9	1	10
Total	41	4	10	14	-3	26

TOMAS POPPI							LUKE RICHARI	, .					
Selected 131st							Signed as a fre	e agent on J	uly 4, 2002	. Traded to	Toronto for	a condition	onal pick
Year	GP	G	A	PTS	+/-	PIM	March 8, 2006.		_	_			
2006-07	2	0	0	0	•••	0	Year	GP	G	Α	PTS	+/-	PIM
Total	2	0	0	0	•••	0	2002-03	82	0	13	13	-16	73
							2003-04	64	1	5	6	-11	48
SEAN PRONGE	ER, C						2005-06	44	1	6	7	-18	30
Claimed off wa	ivers from the	NY Islande	rs on May 1	8, 2001. Trad	ded to Vand	couver for D	Total	190	2	24	26	-45	151
Zenith Komarn			,	•			100000000000000000000000000000000000000	Wall To Table	T 40 TRA / 400	100	100	1000	100000
Year	GP	G	Α	PTS	+/-	PIM	MID-ART C	0.00	100	- 5		- 6	4
2001-02	26	3	1	4	-4	4	61	AL DO				1	Coll L
2002-03	78	7	6	13	-26	72	A	Section 1	G GELL		- Balling		
Total	104	10	7	17	-30	7 <u>2</u> 76		(A) (B)		-	300	CONTRACT.	
iotai	104	10	,	17	-30	70		ES 505	4				
WINDY BROCE								THE RESERVE			6	100	
VINNY PROSP								222		- 4		-	
Signed as a free		•	_				6		1	1	2		
Year	GP	G	Α	PTS	+/-	PIM					5		
2011-12	82	16	39	55	-11	36	- /		EF				
2012-13	38	12	18	30	3	32			0				
Total	130	28	57	85	-8	68	1						
										0			
DALTON PROU	JT, D						CRAIG RIVET, I	D					
Selected 154th		2010 Draft	. Traded to	New Jersey	for D Kvle	Ouincev on	Claimed off wa		ffalo on Fel	. 26. 2011			
Mar. 1, 2017.		5 5 1416			1910		Year	GP	G	A	PTS	+/-	PIN
Year	GP	G	Α	PTS	+/-	PIM	2010-11	14	1	0	1	-7	23
2011-12	5	0	0	0	1	0	Total	14	1	0	1	-/ - 7	23 23
2011-12 2012-13	28	1	6	7	1 15	25	iviai	14		U		-/	23
		-					EDIC DODING	NI 1347					
2013-14	49	2	4	6	-7	37	ERIC ROBINSO						
2014-15	63	0	8	8	-14	85	Signed an entry			-			
2015-16	64	3	6	9	-6	102	Year	GP	G	Α	PTS	+/-	PIN
2016-17	15	0	3	3	4	14	2017-18	1	0	0	0	1	0
Total	224	6	27	33	-7	263	Total	1	0	0	0	1	0
MARTIN PRUS	EK, G						TODD ROHLO	FF, D					
Signed as a free	e agent on Au	a. 4. 2005.					Signed as a fre	e agent on S	ept. 5, 2003	. Claimed	off waivers b	ov Washing	aton on
Year	GP	G	Α	PTS	+/-	PIM	9, 2004.		-,			-,	
2005-06	9	0	0	0	-	0	Year	GP	G	Α	PTS	+/-	PIN
Total	9	0	0	0	•••	0	2003-04	24	0	2	2	-12	8
iotai	9	U	U	U	•••	U	Total	2 4 24	0	2	2	-12 - 12	8
IAMIE DUCUO							iotai	24	U	2	2	-12	0
JAMIE PUSHO			- 22 2000	Total and April	D:44 - l l-	C	A A DON DOME						
Selected in the							AARON ROME				(CDI	N 45 0	
round pick in th							Acquired with I						
Traded to the N			ound pick	in the 2004	Draft on Ja	an. 23, 2004.	Year	GP	G	Α	PTS	+/-	PIN
Signed as a free	3	t. 5, 2005.					2007-08	17	1	1	2	-4	33
Year	GP	G	Α	PTS	+/-	PIM	2008-09	8	0	1	1	1	0
2000-01	75	3	10	13	7	94	Total	25	1	2	3	-3	33
2001-02	61	0	6	6	-10	54							
2003-04	7	0	0	0	-2	2	MATHIEU ROY	. D					
2005-06	4	1	2	3	1	0	Signed as a free	•	lv 14 2009				
Total	147	4	18	22	-4	150	Year	GP	G 14, 2009.	Α	PTS	+/-	PIN
. Juli	17/	7	10	22		130	2009-10	31	0	10	10	+/- -2	17
KAI E OTTINGE	V D								0			-2 - 2	
KYLE QUINCE		" D D-1:	Dun	1 2017			Total	31	U	10	10	-2	17
Acquired from	,												
Year	GP	G	Α	PTS	+/-	PIM	MICHAEL RUP	•					
2016-17	20	2	1	3	0	12	Acquired from				and D Cal	e Hulse fo	or LW G
Total	20	2	1	3	0	12	Sanderson and	RW Tim Jack	man on Oc	t. 8, 2005.			
							Year	GP	G	Α	PTS	+/-	PIN
DERON QUINT	Γ, D						2005-06	39	4	2	6	-3	58
Acquired from		r past cons	iderations	on June 23	2000.		Total	39	4	2	6	-3	58
Year	GP	G	A	PTS	+/-	PIM	 -		•	_	-	-	
2000-01	57	7	16	23	- /- -19	16	KRIS RUSSELL	D					
									200E DEr	Tradad±- C	t Louis fact	Nikita Nii	kitin az
2001-02	75 133	7	18	25	-34	26	Selected 67th o	veran in the .	zoos prait.	maued to S	ot. Louis for I	ואואו ע inikita inii	kiun on
Total	132	14	34	48	-53	42	11, 2012.		_	_			
							Year	GP	G	Α	PTS	+/-	PIN
JOHN RAMAG							2007-08	67	2	8	10	-12	14
Signed as a free	e agent on Jul	y 3, 2015.					2008-09	66	2	19	21	-10	28
Year	ĞP	G	Α	PTS	+/-	PIM	2009-10	70	7	15	22	3	32
2015-16	1	0	0	0	-2	0	2010-11	73	5	18	23	-9	37
Total	1	Ö	Ŏ	Ŏ	-2	Ŏ	2011-12	12	2	1	3	-1	13
- Ctur	•	•	•	•	_	•	Total	288	18	61	79	-29	12
IEREMY REICH	J 11W						iviai	200	10	O1	17	-27	124
		17 2022					DVAN DUGGE	1307					
Signed as a free		•					RYAN RUSSELI		B				
	GP	G	Α	PTS	+/-	PIM	Acquired from						
			_		_	20	V	CD	-		DEC		D11
	9	0	1	1	-3	20	Year	GP	G	Α	PTS	+/-	PII
Year 2003-04 Total	9 9	0 0	1 1	1	-3 -3	20 20	Year 2011-12	41	2	0	2	+/- -7	PIN 2

Year	GP	G	A	PTS	+/-	PIM
2002-03 2003-04	82 64	0 1	13 5	13 6	-16 -11	73 48
2005-06	44	1	6	7	-18	30
Total	190	2	24	26	-45	151
	MIL	aug.		2		HI
9						
CRAIG RIVET, D	1					
Claimed off waiv	ers from But	ffalo on Fel	o. 26, 2011.			
Year	GP	G	Α	PTS	+/-	PIM
2010-11	14	1	0	1	-7 -	23
Total	14	1	0	1	-7	23
ERIC ROBINSON	N IW					
Signed an entry		rt as a free	agent on M	arch 26, 201	8	
Year	GP	G	A	PTS	+/-	PIM
2017-18	1	0	0	0	1	0
Total	1	0	0	0	1	0
TODD ROHLOF						
Signed as a free	agent on Se	ept. 5, 2003	3. Claimed o	off waivers b	y Washing	ton on Jan.
9, 2004.	CD			DTC		D.114
Year	GP 24	G	A	PTS	+/-	PIM
2003-04 Total	24 24	0 0	2 2	2 2	-12 -12	8 8
iotai	24	U	2	2	-12	0
AARON ROME,	D					
Acquired with D		from Anah	eim for C G	eoff Platt or	Nov. 15, 20	007.
Year	GP	G	Α	PTS	+/-	PIM
2007-08	17	1	1	2	-4	33
2008-09	8	0	1	1	1	0
Total	25	1	2	3	-3	33
************	_					
MATHIEU ROY, Signed as a free		14 2000				
Year	agent on Jui	y 14, 2009. G	Α	PTS	+/-	PIM
2009-10	31	0	10	10	-2	17
Total	31	Ŏ	10	10	-2	17
MICHAEL RUPP	, C					
Acquired from	Phoenix wit	h LW Jaso	n Chimera	and D Cal	e Hulse fo	r LW Geoff
Sanderson and I				DEC		D.1.4
Year	GP	G 4	A 2	PTS	+/-	PIM
2005-06 Total	39 39	4	2	6 6	-3 -3	58 58
Total	37	7	-	· ·	-5	30
KRIS RUSSELL, Selected 67th ov		2005 Draft.	Traded to S	t. Louis for [) Nikita Nik	itin on Nov.
11, 2012.						
Year	GP	G	Α	PTS	+/-	PIM
2007-08	67	2	8	10	-12	14
2008-09	66	2	19	21	-10	28
2009-10	70 72	7	15 10	22	3	32
2010-11	73	5	18	23	-9 1	37
2011-12 Total	12	2 18	1 61	3 79	-1 -29	13 124
Total	288	10	01	/9	-29	124
RYAN RUSSELL	. LW					
Acquired from N		RW Mike Bl	unden on J	uly 7, 2011.		
Year	GP	G	Α	PTS	+/-	PIM
2011-12	41	2	0	2	-7	2
Total	41	2	0	2	-7	2

KERBY RYCHEL, LW

Selected 19th overall in the 2013 Draft. Traded to Toronto for D Scott Harrington on June 25, 2016.

Year	GP	G	Α	PTS	+/-	PIM
2014-15	5	0	3	3	3	2
2015-16	32	2	7	9	5	15
Total	37	2	10	12	8	17

BRANDON SAAD, LW

Acquired from Chicago with D Michael Paliotta and C Alex Broadhurst for C Artem Anisimov, C Marko Dano, LW Corey Tropp, LW Jeremy Morin and a fourth round pick in the 2016 Draft on June 30, 2015. Traded to Chicago with G Anton Forsberg and a fifth round selection in the 2018 NHL Draft for LW Artemi Panarin, LW Tyler Motte and a sixth round pick in the 2017Draft on June 23, 2017.

Year	GP	G	Α	PTS	+/-	PIM
2015-16	78	31	22	53	1	14
2016-17	82	24	29	53	23	8
Total	160	55	51	106	24	22

GEOFF SANDERSON, LW

Selected in the Expansion Draft on June 23, 2000. Traded to Vancouver for a third round pick in the 2004 Draft on Mar. 9, 2004. Claimed off waivers from Vancouver on June 28, 2004. Traded to Phoenix with RW Tim Jackman for LW Jason Chimera, C Michael Rupp and D Cale Hulse on Oct. 8, 2005.

Year	GP	G	Α	PTS	+/-	PIM
2000-01	68	30	26	56	4	46
2001-02	42	11	5	16	-15	12
2002-03	82	34	33	67	-4	34
2003-04	67	13	16	29	-9	34
2005-06	2	0	0	0	-1	0
Total	261	88	80	168	-25	126

CURTIS SANFORD, G

Signed as a fre	ee agent on Ju	ly 1, 2011.				
Year	GP	G	Α	PTS	+/-	PIM
2011-12	36	0	0	0		0
Total	36	0	0	0	•••	0

PETER SARNO, C

Signed as a fre	e agent on Au	ig. 22, 2005				
Year	GP	G	Α	PTS	+/-	PIM
2005-06	1	0	0	0	0	0
Total	1	0	0	0	0	0

DAVID SAVARD, D

Selected 94th o	overall in the 2	2009 Draft.				
Year	GP	G	Α	PTS	+/-	PIM
2011-12	31	2	8	10	0	16
2012-13	4	0	0	0	-3	0
2013-14	70	5	10	15	+2	28
2014-15	82	11	25	36	0	71
2015-16	65	4	21	25	-7	45
2016-17	74	6	17	23	33	44
2017-18	81	4	12	16	2	32
Total	407	32	93	125	27	236

JORDAN SCHROEDER, LW

Acquired from Minnesota for C Dante Salituro on June 23, 2017. Traded to Chicago in exchange for G J.F. Berube on June 27, 2018.

Year	GP	G	Α	PTS	+/-	PIM
2017-18	21	1	1	2	-4	4
Total	21	1	1	2	-4	4

NICK SCHULTZ, D

Acquired from Edmonton in exchange for a fifth round pick in the 2014 NHL Draft on Mar. 5, 2014.

Year	GP	G	Α	PTS	+/-	PIM
2013-14	9	0	1	1	-2	4
Total	9	0	1	1	-2	4

DARREL SCOVILLE, D

Signed as a fre	e agent on Jul	ly 10, 2001.				
Year	GP	G	Α	PTS	+/-	PIM
2002-03	2	0	0	0	0	4
2003-04	8	0	1	1	-4	6
Total	10	0	1	1	-4	10

LUKAS SEDLAK, C

Selected 158tl	n overall in the	2011 Draft				
Year	GP	G	Α	PTS	+/-	PIM
2016-17	62	7	6	13	10	25
2017-18	53	4	4	8	-3	21
Total	115	11	10	21	7	46

ALEXANDER SELIVANOV, RW

59

Signed as a free agent on Nov. 27, 2000. **Year GP G A PTS**+/-**PIM**2000-01

59

8

11

19

-11

38

11

19

38

SEAN SELMSER, LW

Total

Signed as a free agent on Aug. 3, 2000.							
Year	GP	G	Α	PTS	+/-	PIM	
2000-01	1	0	0	0	0	5	
Total	1	0	0	0	0	5	

TOM SESTITO, LW

Selected 85th overall in the 2006 Draft. Traded to Philadelphia for RW Greg Moore and C Michael Chaput on Feb. 28, 2011.

Year	GP	G	Α	PTS	+/-	PIM
2007-08	1	0	0	0	0	17
2009-10	3	0	0	0	0	7
2010-11	9	2	2	4	-4	40
Total	13	2	2	4	-4	64

CAM SEVERSON, LW

Acquired from	Calgary for D	Cale Hulse	on Feb. 28	, 2006.		
Year	GP	G	Α	PTS	+/-	PIM
2005-06	4	0	0	0	0	5
Total	4	0	0	0	0	5

JODY SHELLEY, LW

Signed as a free agent on Jan. 31, 2001. Traded to San Jose for a sixth round pick in the 2009 Draft on Jan. 29, 2008.

Year	GP	G	Α	PTS	+/-	PIM
2000-01	1	0	0	0	0	10
2001-02	52	3	3	6	1	206
2002-03	68	1	4	5	-5	249
2003-04	76	3	3	6	-10	228
2005-06	80	3	7	10	-4	163
2006-07	72	1	1	2	-6	125
2007-08	31	0	0	0	-2	44
Total	380	11	18	29	-26	1,025



MIKE SILLINGER, C

Signed as a free agent on July 7, 2001. Traded to Dallas with a second round draft pick in the 2004 Draft for D Darryl Sydor on July 22, 2003.

Year	GP	G	Α	PTS	+/-	PIM
2001-02	80	20	23	43	-35	54
2002-03	75	18	25	43	-21	52
Total	155	38	48	86	-56	106

BEN SIMON, C

Signed as a fre	e agent on Au	ig. 11, 2005.				
Year	GP	G	Α	PTS	+/-	PIM
2005-06	13	0	0	0	-4	4
Total	13	0	0	0	-4	4

JACK SKILLE, RW

Signed as a free agent on July 7, 2013. Claimed off waivers from NY Islanders on Oct. 5, 2014

Year	GP	G	Α	PTS	+/-	PIM
2013-14	16	4	0	4	2	6
2014-15	45	6	2	8	-18	16
Total	61	10	2	12	-16	22

BLAKE SLOAN, RW

Claimed off waivers from Dallas on Mar. 13, 2001. Traded to Calgary for D Jamie Allison on Mar. 19, 2002.

Year	GP	G	Α	PTS	+/-	PIM
2000-01	14	1	0	1	-2	13
2001-02	60	2	7	9	-18	46
Total	74	3	7	10	-20	59

JAROSLAV SPACEK, D

Acquired from Chicago with a second round pick in the 2003 Draft for D Lyle Odelein on Mar. 19, 2002.

Year	GP	G	Α	PTS	+/-	PIM
2001-02	14	2	3	5	-9	24
2002-03	81	9	36	45	-23	70
2003-04	58	5	17	22	-13	45
Total	153	16	56	72	-45	139



MARTIN SPANHEL, LW

Signed as a free agent on May 30, 2000.

Year	GP	G	Α	PTS	+/-	PIM
2000-01	6	1	0	1	-1	2
2001-02	4	1	0	1	-2	2
Total	10	2	0	2	-3	4

ANTON STRALMAN, D

Acquired from Calgary for a third round pick in the 2010 Draft on Sept. 28, 2009.

Year	ĞP	G	Α	PTS	+/-	PIM
2009-10	73	6	28	34	-17	37
2010-11	51	1	17	18	-11	22
Total	124	7	45	52	-28	59

FREDERIC ST-DENIS, D

Signed as a free agent on July 7, 2013. **Year GP G A PTS**+/-

rear	GP .	u	A	FIS	T/-	FIIVI
2014-15	4	0	1	1	-1	0
Total	4	0	1	1	-1	0

RADOSLAV SUCHY, D

Acquired from Phoenix with a sixth round pick in the 2005 Draft for a fourth round pick in the 2005 Draft.

Year	GP	G	Α	PTS	+/-	PIM
2005-06	79	1	7	8	-8	30
Total	79	1	7	8	-8	30

ALEXANDER SVITOV, C

Acquired from Tampa Bay along with a third round pick in the 2004 Draft for D Darryl Sydor and a fourth round pick in the 2004 Draft on Jan. 27, 2004.

Year	GP	G	Α	PTS	+/-	PIM
2003-04	29	2	6	8	-8	16
2006-07	76	7	11	18	-10	145
Total	105	9	17	26	-18	161

DARRYL SYDOR, D

Acquired from Dallas for Mike Sillinger and a second round pick in the 2004 Draft on July 22, 2003. Traded to Tampa Bay along with a fourth round pick in the 2004 Draft for C Alexander Svitov and a third round pick in the 2004 Draft on Jan. 27, 2004.

Year	GP	G	Α	PTS	+/-	PIM
2003-04	49	2	13	15	-19	26
Total	49	2	13	15	-19	26

DICK TARNSTROM, D

Acquired from Edmonton for LW Curtis Glencross on Feb. 1, 2008.

Year	GP	G	Α	PTS	+/-	PIM
2007-08	19	2	7	9	-5	12
Total	9	2	7	9	-5	12

MATTIAS TIMANDER, D

Selected in the Expansion Draft on June 23, 2000. Traded to NY Islanders for a fourth round pick in 2002 Draft on June 22, 2002.

Year	GP	G	Α	PTS	+/-	PIM
2000-01	76	2	9	11	-8	24
2001-02	78	4	7	11	-33	44
Total	154	6	16	22	-41	68

OLE-KRISTIAN TOLLEFSEN, D

Selected 65th overall in the 2002 Draft.

Year	GP	G	Α	PTS	+/-	PIM
2005-06	5	0	0	0	-2	2
2006-07	70	2	3	5	2	123
2007-08	51	2	2	4	-3	111
2008-09	19	0	1	1	-4	37
Total	145	4	6	10	-7	273

RAFFI TORRES, LW

Acquired from Edmonton for C Gilbert Brule on July 1, 2008. Traded to Buffalo for D Nathan Paetsch and a second round pick in the 2010 Draft on Mar. 3, 2010.

Year	GP	G	Α	PTS	+/-	PIM
2008-09	51	12	8	20	-4	23
2009-10	60	19	12	31	-8	32
Total	111	31	20	51	-12	55

COREY TROPP, RW

Claimed off waivers from Buffalo on Nov. 28, 2013. Traded to Chicago with C Artem Anisimov, C Marko Dano, LW Jeremy Morin and a fourth round pick in the 2016 Draft for LW Brandon Saad, D Michael Paliotta and C Alex Broadhurst on June 30, 2015.

Year	GP	G	Α	PTS	+/-	PIM
2013-14	44	2	8	10	11	37
2014-15	61	1	7	8	-14	76
Total	105	3	15	18	-3	113

RON TUGNUTT, G

Signed as a free agent on July 4, 2000. Traded to Dallas with a second round pick in the 2002 Draft for a first round pick in the 2002 Draft on June 17, 2002.

Year	GP	G	Α	PTS	+/-	PIM
2000-01	53	0	1	1		2
2001-02	44	0	1	1		0
Total	97	0	2	2	•••	2

T.J. TYNAN, C

Selected 66th overall in the 2011 NHL Draft.

Year	GP	G	Α	PTS	+/-	PIM
2016-17	3	0	0	0	-1	0
Total	3	0	0	0	-1	0

DANA TYRELL, C

Acquired from Tampa Bay with D Matt Taormina for LW Jonathan Marchessault and LW Dalton Smith on Mar. 3, 2014.

Year	GP	G	Δ	PTS	⊥/_	PIM
2014-15	3	0	0	0	-1	0
Total	3	0	0	0	-1	0

FEDOR TYUTIN, D

Acquired with D Christian Backman from the NY Rangers for RW Nikolai Zherdev and RW Dan Fritsche on July 2, 2008. Bought out on June 29, 2016.

Year	GP	G	A	PTS	+/-	PIM
2008-09	82	9	25	34	1	81
2009-10	80	6	26	32	-7	49
2010-11	80	7	20	27	-12	32
2011-12	66	5	21	26	-21	49
2012-13	48	4	18	22	9	28
2013-14	69	4	22	26	6	44
2014-15	67	3	12	15	8	40
2015-16	61	1	2	3	-6	28
Total	553	39	146	185	-22	351

R.J. UMBERGER, C

Acquired with a fourth round pick in the 2008 Draft from Philadelphia for a first round pick and a third round pick in the 2008 Draft on June 20, 2008. Traded with a fourth round pick in the 2015 Draft to Philadelphia for LW Scott Hartnell on June 23, 2014.

Year	GP	G	Α	PTS	+/-	PIM
2008-09	82	26	20	46	-10	53
2009-10	82	23	32	55	-16	40
2010-11	82	25	32	57	3	38
2011-12	77	20	20	40	-10	27
2012-13	48	8	10	18	3	16
2013-14	74	18	16	34	-3	26
Total	445	120	130	250	-33	200

SCOTTIE UPSHALL, RW

Acquired with D Sami Lepisto from Phoenix for D Rostislav Klesla and C Dane Byers on Feb. 28, 2011.

Year	GP	G	Α	PTS	+/-	PIM
2010-11	21	6	1	7	-12	10
Total	21	6	1	7	-12	10

DARREN VAN IMPE, D

Signed as a fre	e agent on Jar	n. 20, 2003.				
Year	GP	G	Α	PTS	+/-	PIM
2002-03	14	1	1	2	-6	10
Total	14	1	1	2	-6	10

THOMAS VANEK, LW

Acquired from	Vancouver for	LW Jussi J	okinen and	l C Tyler Mot	te on Feb. I	26, 2018.
Year	GP	G	Α	PTS	+/-	PIM
2017-18	19	7	8	15	9	8
Total	19	7	8	15	9	8

ANTOINE VERMETTE, C

Acquired from Ottawa for G Pascal Leclaire and a second round pick in the 2009 Draft on Mar. 4, 2009. Traded to Phoenix for G Curtis McElhinney, a second round pick in 2012 and a conditional fifth round pick in 2013 on Feb. 22, 2012

ina a conditional intil round pick in 2015 on r cb. 22, 2012.								
Year	GP	G	Α	PTS	+/-	PIM		
2008-09	17	7	6	13	5	8		
2009-10	82	27	38	65	2	32		
2010-11	82	19	28	47	0	60		
2011-12	60	8	19	27	-17	12		
Total	241	61	91	152	-10	112		

JAKUB VORACEK, RW

Selected seventh overall in the 2006 Draft. Traded to Philadelphia with a first round pick and a third round pick in the 2011 Draft for C Jeff Carter on June 22, 2007.

Year	GP	G	Α	PTS	+/-	PIM			
2008-09	80	9	29	38	11	44			
2009-10	81	16	34	50	-7	26			
2010-11	80	14	32	46	-3	26			
Total	241	39	95	134	1	96			

DAVID VYBORNY, RW

Signed as a free agent on June 8, 2000.

Year	GP	G	Α	PTS	+/-	PIM			
2000-01	79	13	19	32	-9	22			
2001-02	75	13	18	31	-14	6			
2002-03	79	20	26	46	12	16			
2003-04	82	22	31	53	-26	40			
2005-06	80	22	43	65	-9	50			
2006-07	82	16	48	64	6	60			
2007-08	66	7	19	26	-8	34			
Total	543	113	204	317	-48	228			

Signed as a free agent on Sept. 17, 2001. Traded to Carolina with a fourth round pick in the 2006 Draft for a fourth round pick in the 2005 Draft on July 30, 2005. Acquired from Carolina for D Mark Flood on Nov. 29, 2006.

Year	GP	G	Α	PTS	+/-	PIM
2001-02	2	1	0	1	-2	0
2002-03	53	4	13	17	-9	34
2003-04	27	1	8	9	-6	22
2006-07	9	2	0	2	-1	0
Total	91	8	21	29	-18	56

ALEXANDER WENNBERG, C

Selected 14th o	overall in the 2	2013 Draft.				
Year	GP	G	Α	PTS	+/-	PIM
2014-15	68	4	16	20	-19	22
2015-16	69	8	32	40	-1	2
2016-17	80	13	46	59	9	21
2017-18	66	8	27	35	22	12
Total	283	33	121	154	11	57

ZACH WERENSKI, D

Year	GP	e 2013 Diai	۱.	PTS	+/-	PIM
rear	GP	G	A	P13	+/-	PIIVI
2016-17	78	11	36	47	17	14
2017-18	77	16	21	37	8	16
Total	155	27	57	84	25	30

DUVIE WESTCOTT, D

Signed as a free	e agent on Ma	ay 10, 2001.				
Year	GP	G	Α	PTS	+/-	PIM
2001-02	4	0	0	0	-2	2
2002-03	39	0	7	7	-3	77
2003-04	34	0	7	7	-15	39
2005-06	78	6	22	28	1	133
2006-07	23	4	6	10	-13	18
2007-08	23	1	3	4	-10	30
Total	201	11	45	56	-42	299

RAY WHITNEY, LW

Acquired from Florida with future considerations for C Kevyn Adams and a fourth round pick in the 2001 Draft on Mar. 13, 2001.

Year	GP	G	Α	PTS	+/-	PIM
2000-01	3	0	3	3	-1	2
2001-02	67	21	40	61	-22	12
2002-03	81	24	52	76	-26	22
Total	151	45	95	140	-49	36



JASON WILLIAMS, C

Acquired from Atlanta for D Clay Wilson and a sixth round pick in the 2009 Draft on Jan. 14, 2009.

Year	GP	G	Α	PTS	+/-	PIM
2008-09	39	12	17	29	5	16
Total	39	12	17	29	5	16

CLAY WILSON, D

Acquired with D Aaron Rome from Anaheim for C Geoff Platt on Nov. 15, 2007. Traded to Atlanta with a sixth round pick in the 2009 Draft in exchange for C Jason Williams on Jan. 14, 2009.

Year	GP	G	Α	PTS	+/-	PIM
2007-08	7	1	1	2	3	2
2008-09	5	0	1	1	-2	0
Total	12	1	2	3	1	2

KYLE WILSON, C

Signed as a free	e agent on Jul	y 2, 2010.				
Year	GP	G	Α	PTS	+/-	PIM
2010-11	32	4	7	11	-3	12
Total	32	4	7	11	-3	12

JAMES WISNIEWSKI, D

Rights acquired from Montreal for a fifth round pick in the 2012 Draft on June 29, 2011. Signed on July 1, 2011. Traded to Anaheim with a third round pick in the 2015 Draft for LW Rene Bourque, C William Karlsson and a second round pick in the 2015 Draft on Mar. 2, 2015.

Year	GP	G	Α	PTS	+/-	PIM
2011-12	48	6	21	27	-13	37
2012-13	30	5	9	14	-1	15
2013-14	75	7	44	51	0	61
2014-15	56	8	21	29	-10	34
Total	209	26	95	121	-24	147

TYLER WRIGHT, C

Selected in the Expansion Draft on June 23, 2000. Traded to Anaheim with D Francois Beauchemin for C Sergei Fedorov and a fifth round pick in the 2006 Draft on Nov. 15, 2005.

Year	GP	G	Α	PTS	+/-	PIM
2000-01	76	16	16	32	-9	140
2001-02	77	13	11	24	-40	100
2002-03	70	19	11	30	-25	113
2003-04	68	9	9	18	-19	63
2005-06	18	0	4	4	-3	20
Total	309	57	51	108	-96	436

ALLEN YORK, G

Selected 158th	overall in the	2007 Draft				
Year	GP	G	Α	PTS	+/-	PIM
2011-12	11	0	0	0		0
Total	11	0	0	0		0

MIKE YORK, C

Signed as a fre	e agent on Jul	y 25, 2008.				
Year	GP	G	Α	PTS	+/-	PIM
2008-09	1	0	0	0	0	0
Total	1	0	0	0	0	0

NIKOLAI ZHERDEV, RW

Selected fourth overall in the 2003 Draft. Traded to the NY Rangers with RW Dan Fritsche for D Fedor Tyutin and D Christian Backman on July 2, 2008.

Year	GP	G	Α	PTS	+/-	PIM
2003-04	57	13	21	34	-11	54
2005-06	73	27	27	54	-13	50
2006-07	71	10	22	32	-19	26
2007-08	82	26	35	61	-9	34
Total	283	76	105	181	-52	164

GOALTENDERS

SERGEI BOBROVSKY

Acquired from Philadelphia in exchange for second and fourth round picks in the 2012 Draft and a fourth round pick in the 2013 Draft on June 22, 2012.

Diart and a round round pick in the 2013 Diart of Saine 22, 2012.										
Year	GP	MIN	W	L	OT	SO	GA	SV	GAA	SV%
2012-13	38	2,219	21	11	6	4	74	1,010	2.00	.932
2013-14	58	3,299	32	20	5	5	131	1,568	2.38	.923
2014-15	51	2,994	30	17	3	2	134	1,498	2.68	.918
2015-16	37	2,116	15	19	1	1	97	952	2.75	.907
2016-17	63	3,708	41	17	5	7	127	1,727	2.06	.931
2017-18	65	3,912	37	22	6	5	158	1,835	2.42	.921
Total	312	18,248	176	106	26	24	721	8,590	2.37	.922

BRIAN BOUCHER

Claimed of	i waiver:	s from Chi	cago	nı rei	U. Z/, Z	2007.				
Year	GP	MIN	W	L	OT	SO	GA	SV	GAA	SV%
2006-07	3	142	1	1	0	0	9	58	3.79	.866
Total	3	142	1	1	0	0	9	58	3.79	.866

FRED BRATHWAITE

Signed as a	i free ag	ent on Jur	ne 2, 20	003.						
Year	GP	MIN	W	L	OT	SO	GA	SV	GAA	SV%
2003-04	21	1,050	4	11	1	0	59	515	3.37	.897
Total	21	1.050	4	11	1	0	59	515	3 37	897

TY CONKLIN

Signed as a free agent on July 6, 2007. Traded to Buffalo for a fifth round pick in the 2007 Draft on Feb. 27.

Year	GP	MIN	W	L	OT	SO	GA	SV	GAA	SV%
2006-07	11	491	2	3	2	0	27	183	3.30	.871
Total	11	491	2	3	2	0	27	183	3.30	.871

MARC DENIS

Acquired from Colorado for a second round pick in the 2000 Draft on June 7, 2000. Traded to Tampa Bay for LW Fredrik Modin and G Fredrik Norrena on June 30, 2006.

Year	GP	MIN	W	L	OT	SO	GA	SV	GAA	SV%
2000-01	32	1,830	6	20	4	0	99	841	3.25	.895
2001-02	42	2,335	9	24	5	1	121	1,076	3.11	.899
2002-03	77	4,511	27	41	8	5	232	2,172	3.09	.903
2003-04	66	3,796	21	36	7	5	162	1,808	2.56	.918
2005-06	49	2,786	21	25	1	1	151	1,354	3.25	.900
Total	266	15,259	84	146	25	12	765	7,251	3.01	.904



WADE DUBIELEWICZ

Claimed off waivers from the NY Islanders on Jan. 17, 2009.

Year	GP	MIN	W	L	OT	SO	GA	SV	GAA	SV%
2008-09	3	169	1	2	0	0	10	67	3.56	.870
Total	3	169	1	2	0	0	10	67	3.56	.870

ANTON FORSBERG

Selected 188th overall in the 2011 Draft. Traded with LW Brandon Saad and a 2018 fifth round pick to Chicago for LW Artemi Panarin, LW Tyler Motte and a 2017 fifth round selection on June 23, 2017

selection o	iii Julie 2	3, 2017.								
Year	GP	MIN	W	L	OT	SO	GA	SV	GAA	SV%
2014-15	5	256	0	4	0	0	20	129	4.69	.866
2015-16	4	178	1	3	0	0	9	88	3.03	.907
2016-17	1	59	0	1	0	0	4	23	4.07	.852
Total	10	492	1	8	0	0	33	240	4.02	.879

MATHIEU GARON

Signed as a free agent on July 1, 2009. Year **GP** MIN w OT SO GA SV GAA SV% 2009-10 9 35 1,771 12 6 2 83 775 2.81 .903 2010-11 36 1,938 10 14 6 3 88 799 2.72 .901 Total 3,709 22 23 1,574 .902

SHAWN HUNWICK

Signed as a	Signed as a free agent on Mar. 29, 2012.									
Year	GP	MIN	W	L	OT	SO	GA	SV	GAA	SV%
2011-12	1	3	0	0	0	0	0	0	0.00	.000
Total	1	3	0	0	0	0	0	0	0.00	.000

JOONAS KORPISALO

Selected 62	2nd ove	rall in the 2	2012 D	raft.						
Year	GP	MIN	W	L	OT	SO	GA	SV	GAA	SV%
2015-16	31	1,803	16	11	4	0	78	891	2.60	.919
2016-17	14	791	7	5	1	1	38	363	2.88	.905
2017-18	18	1,049	8	8	1	0	58	506	3.32	.897
Total	63	3,642	31	24	6	1	174	1,760	2.87	.910

JEAN-FRANCOIS LABBE

Acquired from the NY Rangers for D Bert Robertsson on Nov. 9, 2000.										
Year	GP	MIN	W	L	OT	SO	GA	SV	GAA	SV%
2001-02	3	117	1	1	0	0	6	62	3.08	.912
2002-03	11	451	2	4	0	0	27	206	3.59	.884
Total	14	568	3	5	0	0	33	268	3.48	.890

2018-19 COLUMBUS BLUE JACKETS MEDIA GUIDE / BLUEJACKETS.COM

DAN LaCOS			0045	۲.						
Selected 93					ОТ		C A	CV	C A A	CMO
Year 2007-08	GP 1	MIN 13	W 0	L 0	OT	SO 0	GA 0	SV 5	GAA 0.00	SV% 1.000
2007-08	3	156	2	0	0	1	4	5 76	1.54	.950
Total	4	169	2	0	0	1	4	81	1.42	.953
Total		105	_	•	•	•		٠.		.,,,,
PASCAL LE	CLAIRE									
Selected eig	ghth ov	erall in the	2001	Draft	. Trad	ed to C	Ottawa v	with a sec	ond rou	nd pick
in the 2009	Draft fo	or C Antoir	ne Verr	nette	on M	ar. 4, 2	009.			
Year	GP	MIN	W	L	OT	SO	GA	SV	GAA	SV%
2003-04	2	119	0	2	0	0	7	62	3.52	.898
2005-06	33	1,804	11	15	3	0	97	987	3.23	.910
2006-07	24 54	1,315	6 24	15 17	2 6	1 9	65 112	564 1 267	2.97 2.25	.897 .919
2007-08 2008-09	12	2,986 674	4	6	1	0	43	1,267 281	3.83	.867
Total	125	6,898	45	55	12	10	324	3,161	2.82	.907
Total	.23	0,000	43	33			324	3,101	2.02	.507
DAVID LEN	EVEU									
Signed as a	free ag	ent on July	y 7, 20°	10.						
Year	GP	MIN	W	L	OT	SO	GA	SV	GAA	SV%
2010-11	1	20	0	0	0	0	2	10	6.00	.833
Total	1	20	0	0	0	0	2	10	6.00	.833
STEVE MAS				c		. 51.				
Selected 69								ia for G M	ichael Le	eighton
and a third	rouna p GP	MIN	2015 L W	raft c L	n Apı OT	. 3, 20 SO	GA	sv	GAA	SV%
2008-09	GP 61	3,664	33	20	7	10	140	1,518	2.29	.915
2009-10	58	3,201	20	26	9	5	163	1,490	3.05	.901
2010-11	54	3,027	24	21	7	3	153	1,388	3.03	.901
2011-12	46	2,534	16	26	3	1	143	1,212	3.39	.894
2012-13	13	712	3	6	1	0	35	311	2,95	.899
Total	232	13,137	96	99	26	27	634	5,919	2.90	.903
CURTIS Mc							F 1 2	2012:		
Acquired fro	om Pho	enix along	with	two d	Iraft p	ICKS OI	n Feb. 2.	2, 2012 in	exchan	ge for C
Antoine Ver	mette. GP	MIN Claimed o	π wai\ W	ers b L	y iord OT	nto or SO	n Jan. I, GA	2017. SV	GAA	SV%
2013-14	28	1,423	10	11	1	2	64	639	2.70	.909
2014-15	32	1,710	12	14	2	0	82	867	2.88	.913
2015-16	18	835	2	7	3	0	46	371	3.31	.890
2016-17	7	836	2	1	2	0	15	183	2.39	.924
Total	85	4,345	26	33	8	2	207	2,060	2.86	.909
MIKE McKE										
Signed as a				14.				614		C) (O)
Year				L	OT	SO	GA	SV	GAA	SV%
2013-14 Total	4 4	219 219	1 1	1 1	1 1	0 0	11 11	103 103	3.01 3.01	.903 .903
iotai	4	219		'		U		103	3.01	.903
FREDRIK N	ORREN	IA								
Acquired fro			th LW	Fredri	ik Mod	din for	G Marc	Denis on	June 20	, 2006.
Year	GP	MIN	W	L	ОТ	SO	GA	SV	GAA	SV%
2006-07	55	2,952	24	23	3	3	137	1,283	2.78	.903
2007-08	37	1,960	10	19	6	2	89	767	2.73	.896
2008-09	8	323	1	3	2	0	17	116	3.16	.872
Total	100	5,235	35	45	11	5	243	2,166	2.79	.899
		_								
TOMAS PO			2005 D							
Selected 13	GP		2005 D W		ОТ		CA	CV	C A A	CMO
Year 2006-07	GP 2	MIN 44	0	L 0	OT	SO 0	GA 1	SV 13	GAA 1.35	SV% .928
Total	2	44	0	0	0	0	1	13	1.35	.928
iotai	_	77	·	•	·	·		13	1.55	.520
MARTIN PR	RUSEK									
Signed as a	free ag	ent on Au	g. 4, 20	005.						
Year	GP	MIN	W	L	OT	SO	GA	SV	GAA	SV%
2005-06	9	373	3	3	0	0	20	145	3.21	.879
Total	9	373	3	3	0	0	20	145	3.21	.879
CURTIS SAI										
Signed as a					0.7		C	CV	CAA	CMO
Year	GP	MIN 1 023	W	L 1Ω	OT	SO	GA	SV 885	GAA	SV%
2011-12 Total	36 36	1,983 1,983	10 10	18 18	4 4	1 1	86 86	885 885	2.60 2.60	.911 .911
iviai	20	1,703	10	10	*		00	003	2.00	.511

RON TUGNUTT

Signed as a free agent on July 4, 2000. Traded to Dallas with a second round pick in the 2002 Draft for a first round pick in the 2002 Draft on June 17, 2002.

Year	GP	MIN	W	L	OT	SO	GA	SV	GAA	SV%
2000-01	53	3,129	22	25	5	4	127	1,401	2.44	.917
2001-02	44	2,502	12	27	3	2	119	1,076	2.85	.900
Total	97	5,631	34	52	8	6	246	2,477	2.62	.910

ALLEN YORK

Selected 158th overall in the 2007 Draft

Jeicetea I	ciected isoth overall in the 2007 Brait.									
Year	GP	MIN	W	L	OT	SO	GA	SV	GAA	SV%
2011-12	11	417	3	2	0	0	16	183	2.30	.919
Total	11	417	3	2	0	0	16	183	2.30	.919

PLAYERS WHO'VE PLAYED FOR THE JACKETS ON MULTIPLE OCCASIONS

ANDERS ERIKSSON, D									
ACQUIRED	YR(S) PLAYED	TOTALS							
Signed Oct. 10, 2003	2003-04	7-20-27 in 66 GP							
Signed July 1, 2006	2006-07	0-23-23 in 79 GP							

AARON JOHNSON, D	
------------------	--

ACQUIRED	YR(S) PLAYED	TOTALS
2001 NHL Draft	2003-07	7-19-26 in 116 GP
Signed July 5, 2011	2011-12	3-13-16 in 56 GP

MARK LETESTU, C

ACQUIRED	YK(S) PLAYED	IOIALS
Trade (PIT) Nov. 8, 2011	2011-15	43-55-98 in 233 GP
Trade (NSH) Feb. 25, 2018	2017-18	1-3-4 in 20 GP

JAMIE PUSHOR, D

YK(S) PLAYED	IOIALS
2000-02	3-16-19 in 136 GP
2003-04	0-0-0 in 7 GP
2005-06	1-2-3 in 4 GP
	2000-02 2003-04

GEOFF SANDERSON, LW

ACQUIRED	YK(S) PLAYED	IOIALS
2000 Expansion Draft	2000-04	88-80-168 in 259 GP
Waivers (VAN) June 28, 2004	4 2005-06	0-0-0 in 2 GP

DERRICK WALSER, D

ACQUIRED	YR(S) PLAYED	TOTALS
Signed Sept. 17, 2001	2001-04	6-21-27 in 82 GP
Trade (CAR) Nov. 29, 2006	2006-07	2-0-2 in 9 GP



DERRICK WALSER

ALL-TIME NUMERICAL ROSTER

1

J.F. Labbe, 2001-02 Tomas Popperle, 2006-07 Steve Mason, 2008-13

2

Anders Eriksson, 2003-04; 2006-07 Kris Russell, 2007-08 Nate Guenin, 2010-11 Andrew Bodnarchuk, 2015-16

3

Frantisek Kucera, 2000-01 Jaroslav Spacek, 2001-04 Marc Methot, 2008-12 Jordan Leopold, 2014-15 Seth Jones, 2015-

4

Lyle Odelein, 2000-02 Bryan Berard, 2005-07 Clay Wilson, 2007-09 Nathan Paetsch, 2009-10 Sami Lepisto, 2010-11 John Moore, 2011-13 Kevin Connauton, 2014-16 Scott Harrington, 2017-

5

Jamie Pushor, 2000-02; 2005-06 Darryl Sydor, 2003-04 Christian Backman, 2008-09 Aaron Johnson, 2011-12 Jack Skille, 2013-14

6

Jamie Heward, 2000-02 Jamie Pushor, 2003-04 Ron Hainsey, 2005-08 Anton Stralman, 2009-11 Nikita Nikitin, 2011-14

7

Deron Quint, 2000-02 Scott Lachance, 2002-04 John Moore, 2010-11 Jeff Carter, 2011-12 Jack Johnson, 2011-18

8

Geoff Sanderson, 2000-06 Jan Hejda, 2007-10 Maksim Mayorov, 2011-12 Nathan Horton, 2013-15 Zach Werenski, 2016-

9

David Vyborny, 2000-08 Scottie Upshall, 2010-11 Colton Gillies, 2011-13 Jeremy Morin, 2014-15 Gregory Campbell, 2015-16 Artemi Panarin, 2017-

10

Serge Aubin, 2000-02 Trevor Letowski, 2003-06 Duvie Westcott, 2006-08 Kris Russell, 2008-11 Mark Letestu, 2012-13 Marian Gaborik, 2013-14 Jack Skille, 2014-15 Alexander Wennberg, 2016-

11

Kevin Dineen, 2000-03 Curtis Glencross, 2007-08 Craig MacDonald, 2008-09 Chris Clark, 2009-11 Matt Calvert, 2010-18

12

Ted Drury, 2000-01 Sean Pronger, 2001-02 Mathieu Darche, 2002-03 Jiri Novotny, 2007-09 Mike Blunden, 2009-11 Ryan Craig, 2013-15

13

Nikolai Zherdev, 2003-08 Cam Atkinson, 2011-

14

Ray Whitney, 2000-03 Greg Mauldin, 2003-04 Raffi Torres, 2008-10 Grant Clitsome, 2010-12 Blake Comeau, 2013-14 Jordan Schroeder, 2017-18

15

Mike Maneluk, 2000-01 Kent McDonell, 2002-03 Duvie Westcott, 2003-06 Derek Dorsett, 2008-13 Nick Schultz, 2013-14

16

Mike Sillinger, 2001-03 Alexander Svitov, 2003-04; 2006-07 Derick Brassard, 2007-13

17

Steve Maltais, 2000-01 Paul Manning, 2002-03 Tomi Kallio, 2002-03 David Ling, 2003-04 Gilbert Brule, 2005-08 Andrew Murray, 2008-11 Mark Letestu, 2011-12 Brandon Dubinsky, 2012-

18

Robert Kron, 2000-02 Zenith Komarniski, 2003-04 Geoff Platt, 2005-06 R.J. Umberger, 2008-14 David Clarkson, 2014-15 Rene Bourque, 2015-16 Pierre-Luc Dubois, 2017-

19

Mathieu Darche, 2000-02 Sean Pronger, 2002-03 Joe Motzko, 2003-04 Brian Holzinger, 2003-04 Alexandre Picard, 2005-07 Michael Peca, 2007-09 Ethan Moreau, 2010-11 Ryan Johansen, 2011-16



20

Martin Spanhel, 2000-02 Lasse Pirjeta, 2002-04 Michael Rupp, 2005-06 Curtis Glencross, 2006-07 Kristian Huselius, 2008-12 Tim Erixon, 2013-2014 William Karlsson, 2014-15 Brandon Saad, 2015-17

21

Espen Knutsen, 2000-04 Radoslav Suchy, 2005-06 Alexandre Picard, 2007-10 James Wisniewski, 2011-15 Kerby Rychel, 2015-16

22

Chris Nielsen, 2000-02 Luke Richardson, 2002-06 Mike Commodore, 2008-11 Vinny Prospal, 2011-13 Sonny Milano, 2015-

23

Kevin Dahl, 2000-01 Alex Selivanov, 2000-01 Derrick Walser, 2001-04; 2006-07 Dick Tarnstrom, 2007-08 Milan Jurcina, 2009-10 Tom Sestito, 2009-11 Andrew Joudrey, 2011-12 Brett Lebda, 2011-12 Matt Frattin, 2013-14 Brian Gibbons, 2014-15 David Clarkson, 2015-17 Ian Cole, 2017-18

24

Michael Gaul, 2000-01 Hannes Hyvonen, 2002-03 Todd Rohloff, 2003-04 Francois Beauchemin, 2005-06 Cam Severson, 2005-06 Kris Beech, 2007-08 Aaron Rome, 2008-09 Derek MacKenzie, 2009-14 Nathan Gerbe, 2017-

25

Bruce Gardiner, 2000-01 Andrew Cassels, 2002-04 Jason Chimera, 2005-10 Kyle Wilson, 2010-11 Ryan Russell, 2011-12 Luke Adam, 2014-15 William Karlsson, 2015-17

26

Andrej Nedorost, 2001-03 Todd Marchant, 2003-06 Derek MacKenzie, 2007-09 Samuel Pahlsson, 2009-12 Corey Tropp, 2013-15 Kyle Quincey, 2016-17 Thomas Vanek, 2017-18

27

Blake Sloan, 2000-02 Darren Van Impe, 2002-03 Manny Malhotra, 2003-09 Ryan Murray, 2013-

28

Tyler Wright, 2000-06 Zenon Konopka, 2006-08 Nikita Filatov, 2008-11 Frédéric St-Denis, 2014-15 Oliver Bjorkstrand, 2015-

29

Krzysztof Oliwa, 2000-01 Cody Goloubef, 2014-16 Lauri Korpikoski, 2016-17 Zac Dalpe, 2017-

30

Marc Denis, 2000-06 Fredrik Norrena, 2006-08 Curtis Sanford, 2011-12 Mike McKenna, 2013-14 Curtis McElhinney, 2014-17

31

Ron Tugnutt, 2000-02 Pascal Leclaire, 2003-08 David LeNeveu, 2010-11 Shawn Hunwick, 2011-12 Curtis McElhinney, 2013-2014 Anton Forsberg, 2014-17

32

Radim Bicanek, 2000-02 Kent McDonell, 2003-04 Cale Hulse, 2005-06 Mathieu Garon, 2009-11 Cody Bass, 2011-14 Adam Cracknell, 2014-15 Rene Bourgue, 2014-15

33

Petteri Nummelin, 2000-01 Jamie Allison, 2001-03 Jeremy Reich, 2003-04 Fredrik Modin, 2006-10 Tomas Kubalik, 2010-12 Adrian Aucoin, 2012-13 Markus Hannikainen, 2015-17

34

J.L. Grand-Pierre, 2000-04 Dan LaCosta, 2007-08 Dane Byers, 2011-12 Nick Drazenovic, 2012-13 Dana Tyrell, 2014-15 Josh Anderson, 2015-17

35

J.F. Labbe, 2002-03 Martin Prusek, 2005-06 Ty Conklin, 2006-07 Brian Boucher, 2006-07 Jan Hejda, 2010-11 Jeremy Smith, 2013-14

36

Sean Selmser, 2000-01 Don MacLean, 2003-04 Mathieu Roy, 2009-10 Jonathan Audy-Marchessault, 2012-14 Michael Paliotta, 2015-16 Zac Dalpe, 2017-18 Jussi Jokinen, 2017-18

37

Mattias Timander, 2000-02 Darrel Scoville, 2002-04 Joe Motzko, 2005-07 Darcy Campbell, 2006-07 Sean Collins, 2014-15 Markus Hannikainen, 2017-

38

Blake Bellefeuille, 2001-03 Jan Hrdina, 2005-06 Andrej Nedorost, 2003-04 Joakim Lindstrom, 2006-08 Trevor Frischmon, 2009-10 Boone Jenner, 2013-

39

Mike Pandolfo, 2003-04 Steven Goertzen, 2005-07 Greg Moore, 2009-10 Michael Chaput, 2013-16

40

Bill Bowler, 2000-01 Brad Moran, 2001-02 Duvie Westcott, 2001-02 Fred Brathwaite, 2003-04 Jaroslav Balastik, 2005-07 Jared Boll, 2007-16

41

Matt Davidson, 2000-03 Brad Moran, 2003-04 Ben Simon, 2005-06 Adam Pineault, 2007-08 Allen York, 2011-12 Alexander Wennberg, 2014-16

ALL-TIME NUMERICAL ROSTER

42

Kevyn Adams, 2000-01 Brett Harkins, 2001-02 Duvie Westcott, 2002-03 Mark Hartigan, 2003-06 Chad Kolarik, 2009-11 Artem Anisimov, 2012-15

43

Jan Caloun, 2000-01 David Ling, 2001-03 Tom Sestito, 2007-08 Maksim Mayorov, 2008-11 Darryl Boyce, 2011-12 Sean Collins, 2012-2014 Scott Hartnell, 2014-17

44

Rostislav Klesla, 2000-04 Peter Sarno, 2005-06 Aaron Johnson, 2006-07 Aaron Rome, 2007-08 Grant Clitsome, 2009-10 Justin Falk, 2014-16 Taylor Chorney, 2017-18

45

Jody Shelley, 2000-08 Lukas Sedlak, 2016-

46

Tim Jackman, 2003-04 Filip Novak, 2006-07 Tomas Kana, 2009-10 Dean Kukan, 2015-18

47

Aaron Johnson, 2003-07 Geoff Platt, 2006-07 Dalton Prout, 2011-17

48

Cody Goloubef, 2011-14

49

Dan Fritsche, 2003-08 Michael Leighton, 2013 T.J. Tynan, 2016-17

50

Joakim Lindstrom, 2005-06 Antoine Vermette, 2008-12 Eric Robinson, 2017-

51

Andy Delmore, 2005-06 Andrew Murray, 2007-08 Fedpr Tyutin, 2008-16

52

Adam Foote, 2005-08 Craig Rivet, 2010-11 Kerby Rychel, 2014-15

53

Josh Anderson, 2014-15 Gabriel Carlsson, 2016-

54

Scott Harrington, 2016-17

55

Ole-Kristian Tollefsen, 2005-09 Mark Letestu, 2013-15; 2017-18 John Ramage, 2015-17

56

Marko Dano, 2014-15

57

Steve Heinze, 2000-01

58

David Savard, 2011-

61

Rick Nash, 2002-12

62

Alex Broadhurst, 2017-

64

Tyler Motte, 2017-18

65

Markus Nutivaara, 2016-

70

Joonas Korpisalo, 2015-

71

Chris Clark, 2010-11 Nick Foligno, 2012-

72

Sergei Bobrovsky, 2012-

77

Anson Carter, 2006-07 Chris Gratton, 2008-09 Josh Anderson, 2017-

78

Mike York, 2008-09

89

Sam Gagner, 2016-17

91

Sergei Fedorov, 2005-08

93

Jakub Voracek, 2008-11

97

Rostislav Klesla, 2005-11

PLAYERS WHO'VE WORN MULTIPLE NUMBERS

Josh Anderson	53, 34, 77
Rene Bourque	32, 18
David Clarkson	18, 23
Chris Clark	11, 71
Grant Clitsome	44, 14
Sean Collins	43, 37
Mathieu Darche	19, 12
Curtis Glencross	20, 11
Cody Goloubef	48, 29
Markus Hannikainen	33, 37
Jan Hejda	8, 35
Aaron Johnson	47, 44, 5
William Karlsson	20, 25
Rostislav Klesla	44, 97
Mark Letestu	17, 10, 55
Joakim Lindstrom	50, 38
David Ling	43, 17
Derek MacKenzie	26, 24
Maksim Mayorov	43, 8
Kent McDonell	32, 15
Curtis McElhinney	31, 30
John Moore	7, 4
Joe Motzko	19, 37
Andrew Murray	51, 17
Andrej Nedorost	26, 38
Alexandre Picard	19, 21
Sean Pronger	12, 19
Jamie Pushor	5, 6
Aaron Rome	44, 24
Kris Russell	2, 10
Kerby Rychl	52, 21
Tom Sestito	43, 23
Jack Skille	5, 10
Alexander Wennberg	41, 10
Duvie Westcott	40, 42, 15, 10

2018 DRAFT

June 22-23, Dallas, Texas (American Airlines Center)

Player	Position	Round	Overall	Team
Liam Foudy	C	1	18	London (OHL)
Kirill Marchenko	RW	2	49	Khanty-Mansiysk (Russia Jr.)
Marcus Karlberg	LW	3	80	Leksand (SuperElit)
Tim Berni	D	6	159*	Zurich (NLA)
Veini Vehvilainen	G	6	173	Karpat (SHL)
Trey Fix-Wolansky	RW	7	204	Edmonton (WHL)

^{*} Acquired from DET

2017 DRAFT

June 23-24, Chicago, Illinois (United Center)

Player	Position	Round	Overall	Team
Alexandre Texier	C	2	45*	Grenoble (France)
Daniil Tarasov	G	3	86	Ufa (Russia Jr.)
Emil Bemstrom	C	4	117	Leksand (SuperElit)
Kale Howarth	LW	5	148	Trail (BCHL)
Jonathan Davidsson	RW	6	170@	Djurgardens IF (SHL)
Carson Meyer	RW	6	179	Miami-Ohio (NCHC)
Robbie Stucker	D	7	210	St. Thomas (Minn-HS)

^{*} Acquired from TBL via VGK @ Acquired from NYI via CHI

2016 DRAFT

June 24-25, Buffalo, New York (First Niagara Center)

Player	Position	Round	Overall	Team	
Pierre Luc-Dubois	LW/C	1	3	Cape Breton (QMJHL)	
Andrew Peeke	D	2	34	Green Bay (USHL)	
Vitaly Abramov	RW	3	65	Gatineau (QMJHL)	
Peter Thome	G	6	155	Aberdeen (NAHL)	
Calvin Thurkauf	C	7	185	Kelowna (WHL)	

2015 DRAFT

June 26-27, Sunrise, Florida (BB&T Center)

Julic 20 27, Julilisc, Horida (DDAT Certici)					
Player	Position	Round	Overall	Team	
Zach Werenski	D	1	8	Michigan (Big Ten)	
Gabriel Carlsson	D	1	29*	Linkoping Jr. (SuperElit	
Paul Bittner	LW	2	38	Portland (WHL)	
Kevin Stenlund	C	2	58@	HV71 Jr. (SuperElit)	
Keegan Kolesar	RW	3	69	Seattle (WHL)	
Sam Ruopp	D	5	129	Prince George (WHL)	
Veeti Vainio	D	5	141^	Blues Jr. (Finland Jr.)	
Vladislav Gavrikov	D	6	159	Yaroslavl (KHL)	
Markus Nutivaara	D	7	189	Karpat (Finland)	

^{*} Acquired from TOR @ Acquired from ANA ^ Acquired from MIN

2014 DRAFT

June 27-28, Philadelphia, Pennsylvania (Wells Fargo Center)

Player	Position	Round	Overall	Team		
Sonny Milano	LW	1	16	USNDP USHL)		
Ryan Collins	D	2	47	USNDP (USHL)		
Elvis Merzlikins	G	3	76*	Lugano (Swiss-1)		
Blake Siebenaler	D	3	77	Niagara (OHL)		
Julien Pelletier	LW	4	107	Cape Breton (QMJHL)		
Tyler Bird	RW	5	137	Kimball Union (USHS)		
Olivier LeBlanc	D	7	197	Saint John (QMJHL)		

^{*} Acquired from DET

2013 DRAFT

June 30, Newark, New Jersey (Prudential Center)

Player	Position	Round	Overall	Team
Alexander Wennberg	C	1	14	Djurgarden (SWE-1)
Kerby Rychel	LW	1	19*	Windsor (OHL)
Marko Dano	C	1	27@	Bratislava (KHL)
Dillon Heatherington	D	2	50^	Swift Current (WHL)
Oliver Bjorkstrand	RW	3	89^	Portland (WHL)
Nick Moutrey	C	4	105	Saginaw (OHL)
Marcus Soberg	LW	6	165	Frolunda (SWE Jr.)
Peter Quenneville	C	7	195	Dubuque (USHL)

^{*} Acquired from NYR @ Acquired from LAK ^ Acquired from PIT

2012 DRAFT

June 22-23, Pittsburgh, Pennsylvania (CONSOL Energy Center)				
Player	Position	Round	Overall	Team
Ryan Murray	D	1	2	Everett (WHL)
Oscar Dansk	G	2	31	Brynas Jr. (SuperElit)
Joonas Korpisalo	G	3	62	Jokerit Jr. (Finland Jr.)
Josh Anderson	LW	4	95*	London (OHL)
Daniel Zaar	RW	6	152	Rogle Jr. (Sweden Jr.)
Gianluca Curcuruto	D	7	182	Sault Ste. Marie (OHL)

^{*} Acquired from VAN

2011 DRAFT

June 24-25, St. Paul, Minnesota (Xcel Energy Center)

Player	Position	Round	Overall	Team
Boone Jenner	C	2	37	Oshawa (OHL)
T.J. Tynan	C	3	66*	Notre Dame (CCHA)
Mike Reilly	D	4	98	St. Mary's (High-MN)
Seth Ambroz	RW	5	128	Omaha (USHL)
Lukas Sedlak	C	6	158	Ceske (Czech U-20)
Anton Forsberg	G	7	188	MODO Jr. (SuperElit)

^{*} Acquired from OTT

2010 DRAFT

June 25-26, Los Angeles, California (STAPLES Center)

Player	Position	Round	Overall	Team
Ryan Johansen	C	1	4	Portland (WHL)
Dalton Smith	LW	2	34	Ottawa (OHL)
Petr Straka	RW	2	55*	Rimouski (QMJHL)
Brandon Archibald	D	4	94	Sault Ste. Marie (OHL)
Mathieu Corbeil	G	4	102@	Halifax (QMJHL)
Austin Madaisky	D	5	124	Kamloops (WHL)
Dalton Prout	D	6	154	Barrie (OHL)
Martin Ouellette	G	7	184	Kimball Union (High-NH)

^{*} Acquired from BUF @ Acquired from ANA

2009 DRAFT

June 26-27, Montreal, Quebec (Bell Centre)

Player	Position	Round	Overall	Team	
John Moore	D	1	21*	Chicago (USHL)	
Kevin Lynch	C	2	56@	USA U-18 (USDP)	
David Savard	D	4	94#	Moncton (QMJHL)	
Thomas Larkin	D	5	137	Exeter (USHS-NH)	
Anton Blomqvist	D	6	167	Malmo Jr. (Sweden Jr.)	
Kvle Neuber	RW	7	197	Mississauga (OHL)	

^{*} Acquired from ANA @ Acquired from NYI # Acquired from COL

2008 DRAFT

June 20-21, Ottawa, Ontario (Scotiabank Place)

Player	Position	Round	Overall	Team
Nikita Filatov	LW	1	6	CSKA (RUS)
Cody Goloubef	D	2	37	Wisconsin (WCHA)
Steven Delisle	D	4	107*	Gatineau (QMJHL)
Drew Olson	D	4	118@	Brainerd (USHS)
Matt Calvert	LW	5	127	Brandon (WHL)
Tomas Kubalik	C/RW	5	135#	Plzen (CZE)
Brent Regner	D	5	137*	Vancouver (WHL)
Cam Atkinson	RW	6	157	Avon Old Farms (USHS)
Sean Collins	LW	7	187	Waywayseecappo (MJHL)

^{*} Acquired from BOS @ Acquired from PHI # Acquired from CAR

2007 DRAFT

June 22-23, Columbus, Ohio (Nationwide Arena)

Player	Position	Round	Overall	Team
Jakub Voracek	RW	1	7	Halifax (QMJHL)
Stefan Legein	RW	2	37	Niagara (OHL)
Will Weber	D	2	53*	Gaylord, MI (USHS)
Jake Hansen	RW/LW	3	68	Sioux Falls (USHL)
Maksim Mayorov	RW/LW	4	94@	Leninogorsk (Russia)
Allen York	G	6	158	Camrose (AJHL)
Trent Vogelhuber	RW	7	211#	St. Louis (NAHL)

^{*} Acquired from SJS @ Acquired from DAL # Acquired from ANA (conditional)

2006 DRAFT

June 24, Vancouver, British Columbia (General Motors Place)

June 24, vancouver, British Columbia (General Motors Place)					
Player	Position	Round	Overall	Team	
Derick Brassard	C	1	6	Drummondville (QMJHL)	
Steve Mason	G	3	69	London (OHL)	
Tom Sestito	LW	3	85	Plymouth (OHL)	
Ben Wright	D	4	113*	Lethbridge (WHL)	
Robert Nyholm	D	5	129	IFK Jr. (Finland)	
Nick Sucharski	LW	5	136@	Michigan State (CCHA)	
Maxime Frechette	D	5	142#	Drummondville (QMJHL)	
Jesse Dudas	D	6	159	Prince George (WHL)	
Derek Dorsett	RW	7	189	Medicine Hat (WHL)	
Matt Marquardt	LW	7	194^	Moncton (QMJHL)	

^{*} Acquired from SJS @ Acquired from LAK # Acquired from ANA ^ Acquired from TOR

2005 DRAFT

June 30, Ottawa, Ontario (Westin Hotel)

Player	Position	Round	Overall	Team
Gilbert Brule	C	1	6	Vancouver (WHL)
Adam McQuaid	D	2	55	Sudbury (OHL)
Kris Russell	D	3	67	Medicine Hat (WHL)
Jared Boll	RW	4	101*	Lincoln (USHL)
Tomas Popperle	G	5	131	Sparta (Czech)
Derek Reinhart	D	6	177+	Regina (WHL)
Kirill Starkov	C	6	189	Frolunda Jr. (Sweden)
Trevor Hendrikx	D	7	201	Peterborough (OHL)

^{*} Acquired from CAR + Acquired from PHX

2004 DRAFT

June 26-27, Raleigh, North Carolina (RBC Center)

Position	Round	Overall	Team
LW	1	8*	Lewiston (QMJHL)
RW	2	46+	Boston College (HEA)
D	2	59*	Ottawa (OHL)
G	3	93#	Owen Sound (OHL)
D	3	96	Nizhnekamsk 2 (Russia)
RW	5	133	Gatineau (QMJHL)
D	6	167	Blake School (USHS)
C	6	190@	IFK Jr. (Finland)
D	7	198	Shawinigan (WMJHL)
LW	8	231	Gov. Drummer Aca. (USHS)
LW	8	233-	White Bear Lake (USHS)
D	9	271^	Nepean (CJHL)
	LW RW D G D RW D C	LW 1 RW 2 D 2 G 3 D 3 RW 5 D 6 C 6 D 7 LW 8 LW 8	LW 1 8* RW 2 46+ D 2 59* G 3 93# D 3 96 RW 5 133 D 6 167 C 6 190@ D 7 198 LW 8 231 LW 8 233-

^{*} Acquired from CAR + Acquired from CGY @ Acquired from BOS # Acquired from VAN - Acquired from NYR ^ Acquired from LAK

2003 DRAFT

June 21-22, Nashville, Tennessee (Gaylord Entertainment Center)

Player	Position	Round	Overall	Team
Nikolai Zherdev	RW	1	4	CSKA (Russia)
Dan Fritsche	C	2	46*	Sarnia (OHL)
Dmitry Kosmachev	D	3	71	CSKA (Russia)
Kevin Jarman	LW	4	103#	Stouffville (Ont. Jr. A)
Philippe Dupuis	C	4	104	Hull (QMJHL)
Arsi Piispanen	RW	5	138+	Jokerit (Finland)
Marc Methot	D	6	168+	London (OHL)
Alexander Guskov	D	7	200	Yaroslavl (Russia)
Mathieu Gravel	LW	8	233	Shawinigan (QMJHL)
Trevor Hendrikx	D	9	283^	Peterborough (OHL)

^{*} Acquired from CHI # Acquired from PIT + Acquired from CAR

2002 DRAFT

June 22-23, Toronto, Ontario (Air Canada Centre)

Player	Position	Round	Overall	Team
Rick Nash	LW	1	1*	London (OHL)
Joakim Lindstrom	LW/RW	2	41#	MODO (Sweden)
Ole-Kristian Tollefsen	D	3	65	Lillehammer (Norway)
Jeff Genovy	LW	3	96#	Des Moines (USHL)
Ivan Tkachenko	LW	4	98	Yaroslavl (Russia)
Jekabs Redlihs	D	4	119+	Apple Core, N.Y. (EJHL)
Lasse Pirjeta	LW/C	5	133	Karpat (Finland)
Tim Konsorada	RW	6	168	Brandon (WHL)
Jaroslav Balastik	RW	6	184^	Zlin (Czech)
Greg Mauldin	C	7	199	UMass-Amherst (HEA)
Steven Goertzen	RW	7	225^	Seattle (WHL)
Jaroslav Kracik	RW	8	231	Plzen Jr. (Czech)
Sergei Mozyakin	LW	9	263*	CSKA (Russia)

^{*} Acquired from FLA # Acquired from ATL + Acquired from NYI

[^] Acquired from LAK

2001 DRAFT

Player	Position	Round	Overall	Team
Pascal Leclaire	G	1	8	Montreal (QMJHL)
Tim Jackman	RW	2	38	Minn-Mankato (WCHA)
Kiel McLeod	C	2	53*	Kelowna (WHL)
Aaron Johnson	D	3	85*	Rimouski (QMJHL)
Per Mars	C	3	87#	Brynas (Sweden)
Cole Jarrett	D	5	141	Plymouth (OHL)
Justin Aikins	C	6	173	Langley (BCJHL)
Artem Vostrikov	C	6	187+	Togliatti (Russia Jr.)
Raffaele Sannitz	C	7	204	Lugano (Switz.)
Ryan Bowness	RW	8	236	Brampton (OHL)
Andrew Murray	C	8	242	Selkirk (MJHL)

^{*} Acquired from SJS via MTL # Acquired from BUF + Acquired from PIT

2000 ENTRY DRAFT

June 24-25, Calgary, Alberta (Saddledome)

Player	Position	Round	Overall	Team
Rostislav Klesla	D	1	4	Brampton (OHL)
Ben Knopp	RW	3	69	Moose Jaw (WHL)
Petteri Nummelin	D	5	133	HC Davos (Switz.)
Scott Heffernan	D	5	138*	Sarnia (OHL)
Tyler Kolarik	C	5	150	Deerfield Academy (USHSE)
Shane Bendera	G	6	169	Red Deer (WHL)
Janne Jokila	LW	7	200	TPS (Finland)
Peter Zingoni	C	8	231	New England (EJHL)
Martin Paroulek	LW	9	278#	Vsetin HC (Czech)
Andrej Nedorost	C	9	286+	ESC Essen (Germany)
Louis Mandeville	D	9	292^	Rouyn-Noranda (QMJHL)

^{*} Acquired from BOS # Acquired from SJS + Acquired from FLA

2000 EXPANSION DRAFT

June 23, 2000	(Caigary, Alberta)	
Goaltenders	F	,

Additional Players Sergei Luchinkin

Ted Drury


Goaltenders	Pick	Overall	Team
Rick Tabaracci	1	1	Colorado
Frederic Chabot	2	4	Montreal
Dwayne Roloson	3	5	Buffalo

Defensemen	Pick	Overall	Team
Mattias Timander	1	2	Boston
Bert Robertsson	2	3	Edmonton
Tommi Rajamaki	3	5	Toronto
Jamie Pushor	4	8	Dallas
Lyle Odelein	5	10	Phoenix
Radim Bicanek	6	11	Chicago
Mathieu Schneider	7	13	NY Rangers
Jonas Andersson-Junkka	8	16	Pittsburgh

Forwards	Pick	Overall	Team
Geoff Sanderson	1	1	Buffalo
Turner Stevenson	2	4	Montreal
Robert Kron	3	6	Carolina
Steve Heinze	4	7	Boston
Tyler Wright	5	9	Pittsburgh
Kevyn Adams	6	12	Toronto
Dmitri Subbotin	7	14	NY Rangers
Dallas Drake	8	16	Phoenix
Bruce Gardiner	9	17	Tampa Bay
Barrie Moore	10	20	Washington
Martin Streit	11	22	Philadelphia
Kevin Dineen	12	23	Ottawa
Jeff Williams	13	25	New Jersey

Dallas

NY Islanders



ROSTISLAV KLESLA, JOHN H. McCONNELL

[^] Acquired from DET

GENERAL MANAGERS

 Doug MacLean
 Feb. 11, 1998-April 19, 2007

 Scott Howson
 June 15, 2007-Feb. 12, 2013

 Jarmo Kekalainen
 Feb. 13, 2013

HEAD COACHES

Coach	Tenure	Games	W	L	T	OTL	Pts	PCTG.
Dave King	July 5, 2000-Jan. 7, 2003	204	64	106	21	13	162	.397
Doug MacLean	Jan. 7, 2003-Jan. 1, 2004	79	24	43	8	4	60	.380
Gerard Gallant	Jan. 1, 2004-Nov. 13, 2006	142	56	76	4	6	122	.430
Gary Agnew (Interim)	Nov. 14, 2006-Nov. 22, 2006	5	0	4	0	1	1	.100
Ken Hitchcock	Nov. 22, 2006-Feb. 3, 2010	284	125	123	0	36	286	.504
Claude Noel (Interim)	Feb. 3, 2010-Apr. 9, 2010	24	10	8	0	6	26	.542
Scott Arniel	June 8, 2010-Jan. 9, 2012	123	45	60	0	18	108	.439
Todd Richards	Jan. 9, 2012-Oct. 21, 2015	260	127	112	0	21	275	.529
John Tortorella	Oct. 21, 2015-	239	129	87	0	23	281	.588

ASSISTANT COACHES

Newell Brown	2000-Jan. 6, 2004	Brad Berry	2010-12
Gerard Gallant	2000-Jan. 1, 2004	Todd Richards	2011-12
Rick Wamsley (goaltenders)	2000-06	Dan Hinote	2010-14
Dean Blais	2004-06	lan Clark (goaltenders)	2011-18
Gord Murphy	2002-10	Craig Hartsburg (associate)	2012-16
Gary Agnew	2006-10	Keith Acton	2012-13
Clint Malarchuk (goaltenders)	2006-09	Brad Larsen	2014-
Claude Noel	2007-10	Kenny McCudden	2015-
Dave Rook (goaltenders)	2009-11	Brad Shaw	2016-
Bob Boughner	2010-11	Manny Legace (goaltenders)	2018-


TEAM CAPTAINS

Lyle Odelein	2000-02
Ray Whitney	2002-03
Luke Richardson	2003-05
Adam Foote	2005-08
Rick Nash	2008-12
Nick Foligno	2015-

AITERNATE CAPTAINS

ALI LINIAL CALLANIS			
Geoff Sanderson	2000-04	R.J. Umberger	2009-12
Tyler Wright	2000-02, 2003-04	Antoine Vermette	2009-12
Luke Richardson	2002-03	Ethan Moreau	2010-11
Andrew Cassels	2003-04	Jeff Carter	2011-12
Todd Marchant	2003-04	Derek Dorsett	2011-12
Darryl Sydor	2003-04	Vinny Prospal	2011-12
Adam Foote	2005-06	James Wisniewski	2011-12
Rick Nash	2005-08	Adrian Aucoin	2012-13
David Vyborny	2005-08	Brandon Dubinsky	2012-17
Sergei Fedorov	2005-08	Jared Boll	2012-15
Manny Malhotra	2008-09	Jack Johnson	2012-15, 2017-18
Michael Peca	2008-09	Mark Letestu	2013-15
Rostislav Klesla	2008-10	Boone Jenner	2015-
Fredrik Modin	2008-10	Seth Jones	2018-







FIRST GAME

Home - Oct. 7, 2000 vs. Chicago **Road -** Oct. 12, 2000 at Calgary

OPENING NIGHT ROSTER

No. **Player Position** 3 Frantisek Kucera Defense 4 Lyle OdeleinDefense 5 Jamie PushorDefense Jamie HewardDefense 6 Geoff Sanderson Left Wing 8 q David VybornyRight Wing 10 Serge Aubin Center Kevin DineenRight Wing 11 12 Ted Drury Center 17 Steve MaltaisLeft Wing 18 Robert Kron Center Espen Knutsen (Injured) 21 Center 25 Bruce GardinerRight Wing 28 Tyler Wright Center 29 Krzysztof OliwaLeft Wing 30 Marc DenisGoaltender 31 Ron TugnuttGoaltender Radim BicanekDefense 32 33 Petteri Nummelin Defense 34 Jean-Luc Grand-Pierre Defense 37 Defense **Mattias Timander** 42 Kevvn AdamsCenter 43 Jan CalounRight Wing 44 Rostislav KleslaDefense Steve HeinzeRight Wing 57

FIRST STARTING LINEUP

Center: Robert Kron

Left Wing/Right Wing: Geoff Sanderson / Steve Heinze **Defense:** Lyle Odelein / Mattias Timander

Goaltender: Ron Tugnutt

FIRST WIN

Home - Oct. 27, 2000 vs. Washington (3-1) **Road -** Oct. 12, 2000 at Calgary (3-2)

FIRST LOSS

Home - Oct. 7, 2000 vs. Chicago (3-5) **Road -** Oct. 14, 2000 at Colorado (1-3)

FIRST TIE

Home - Dec. 21, 2000 vs. Ottawa (3-3) **Road -** Nov. 4, 2000 at Ottawa (2-2)

FIRST OVERTIME WIN

Home - Dec. 8, 2000 vs. Boston (3-2) **Road -** Mar. 9, 2001 at Florida (7-6)

FIRST OVERTIME LOSS

Home - Oct. 22, 2000 vs. Detroit (1-2) **Road -** Dec. 13, 2000 at Anaheim (4-5)

FIRST SHOOTOUT WIN

Home - Oct. 28, 2005 vs. Minnesota (2-1)

G - Martin Prusek, 7 saves, 8 attempts

Road - Nov. 30, 2005 at Minnesota (1-0)

G - Pascal Leclaire, 3 saves, 3 attempts

FIRST SHOOTOUT LOSS

Home - Nov. 22, 2006 vs. St. Louis (0-1)

G - Pascal Leclaire, 3 saves, 4 attempts

Road - Dec. 20, 2005 at Detroit (1-2)

G - Pascal Leclaire, 0 saves, 2 attempts

FIRST GOAL

Home - Bruce Gardiner (Krzysztof Oliwa, Kevyn Adams) at 7:34 of 1st

period vs. Chicago's Jocelyn Thibault on Oct. 7, 2000

Road - Rostislav Klesla (Serge Aubin, Kevin Dineen) at 2:25 of 1st period

at Calgary's Mike Vernon on Oct. 12, 2000

FIRST GOAL AGAINST

Home - Reto Von Arx at 6:10 of 2nd period against Ron Tugnutt vs. Chica-

go on Oct. 7, 2000

Road - Jarome Iginla at 10:10 of 1st period against Ron Tugnutt at Cal-

gary on Oct. 12, 2000

FIRST GOAL BY DEFENSEMAN

Home - Rostislav Klesla (Robert Kron, Mattias Timander) at 14:33 of 3rd

period vs. San Jose's Evgeni Nabokov on Oct. 25, 2000

Road - Rostislav Klesla (Serge Aubin, Kevin Dineen) at 2:25 of 1st period

at Calgary's Mike Vernon on Oct. 12, 2000

FIRST POWER PLAY GOAL

Home - Tyler Wright (Petteri Nummelin, Mattias Timander) at 2:19 of 3rd

period vs. Los Angeles on Oct. 9, 2000

Road - David Vyborny (Jamie Heward, Tyler Wright) at 17:43 of 1st period

at Colorado on Oct. 14, 2000

FIRST SHORTHANDED GOAL

Home - Jamie Pushor (Serge Aubin, Kevyn Adams) at 7:32 of 2nd period

vs. Vancouver on Nov. 19, 2000

Road - Robert Kron (Jamie Pushor) at 0:43 of OT at Florida on Mar. 9, 2001

FIRST GAME-WINNING GOAL

Home - Jamie Heward (Petteri Nummelin, Tyler Wright) at 6:37 of 1st

period vs. Washington on Oct. 27, 2000

Road - Kevyn Adams (David Vyborny) at 4:13 of 3rd period at Calgary on

Oct. 12, 2000

FIRST GAME-TYING GOAL

Home - Serge Aubin (Kevin Dineen, Bruce Gardiner) at 5:12 of 3rd period

vs. Ottawa on Dec. 21, 2000

Road - Tyler Wright (Jamie Pushor, Steve Heinze) at 10:22 of 3rd period at

Toronto on Feb. 14, 2001

FIRST EMPTY NET GOAL

Home - Serge Aubin (Kevyn Adams, Steve Heinze) at 19:40 of 3rd period

vs. Los Angeles on Oct. 31, 2000

Road - Serge Aubin (Steve Heinze, Bruce Gardiner) at 19:52 of 3rd period

at NY Islanders on Dec. 23, 2000

FIRST OVERTIME GOAL

Home - Geoff Sanderson (Frantisek Kucera, Lyle Odelein) at 4:51 of OT vs.

Boston on Dec. 8, 2000

Road - Robert Kron (Jamie Pushor) at 0:43 of OT at Florida on Mar. 9, 2001

FIRST SHOOTOUT GOAL

Home - Mark Hartigan (against Dwayne Roloson, 3rd round) vs. Minneso-

ta on Oct. 28, 2005

Road - Jaroslav Balastik (against Manny Fernandez, 3rd round) at Minne-

sota on Nov. 30, 2005

2018-19 COLUMBUS BLUE JACKETS MEDIA GUIDE / BLUEJACKETS.COM

FIRST SHOOTOUT GAME-WINNING GOAL

Home - Trevor Letowski (against Dwayne Roloson, 3rd round) vs. Minne-

sota on Oct. 28, 2005

Road - Jaroslav Balastik (against Manny Fernandez, 3rd round) at Minne-

sota on Nov. 30, 2005

FIRST FACE-OFF

Robert Kron vs. Chicago's Alexei Zhamnov on Oct. 7, 2000 (won)

FIRST SHOT ON GOAL

Kevyn Adams at 1:41 of 1st period vs. Chicago on Oct. 7, 2000

FIRST MINOR PENALTY

Serge Aubin at 10:59 of 1st period vs. Chicago on Oct. 7, 2000 (Boarding)

FIRST MAJOR PENALTY

Jamie Pushor at 17:14 of 2nd period vs. Chicago on Oct. 7, 2000 (Fighting Vandenbussche)

FIRST MISCONDUCT PENALTY

Kevin Dineen at 20:00 of 3rd period at Colorado on Oct. 14, 2000 (Game)

FIRST GOALTENDER WIN

Home - Marc Denis, 32 saves vs. Washington on Oct. 27, 2000 (3-1) **Road** - Ron Tugnutt, 19 saves at Calgary on Oct. 12, 2000 (3-2)

FIRST GOALTENDER LOSS

Home - Ron Tugnutt, 20 saves vs. Chicago on Oct. 7, 2000 (3-5) **Road** - Marc Denis, 30 saves at Colorado on Oct. 14, 2000 (1-3)

FIRST SHUTOUT WIN

Home - Ron Tugnutt, 31 saves vs. Minnesota on Jan. 15, 2001 (3-0) **Road** - Ron Tugnutt, 27 saves at Montreal on Dec. 18, 2000 (2-0)

FIRST SHUTOUT AGAINST

Home - Trevor Kidd, 30 saves vs. Florida on Nov. 17, 2000 (0-3) **Road -** Ed Belfour, 14 saves at Dallas on Nov. 1, 2000 (0-4)

FIRST MULTI-POINT GAME

Home - Serge Aubin (2g) vs. Los Angeles on Oct. 31, 2000 **Road** - Kevyn Adams (2g) at Calgary on Oct. 12, 2000

FIRST TWO-GOAL GAME

Home - Serge Aubin vs. Los Angeles on Oct. 31, 2000 **Road** - Kevyn Adams at Calgary on Oct. 12, 2000

FIRST TWO-ASSIST GAME

Home - Steve Heinze (2a) vs. San Jose on Nov. 9, 2000 **Road** - Jan Caloun (2a) at Pittsburgh on Oct. 21, 2000

FIRST HAT TRICK

Home - Geoff Sanderson (3g) vs. Nashville on Feb. 10, 2001 **Road** - Deron Quint (3g) at Florida on Mar. 9, 2001

FIRST HAT TRICK AGAINST

Home - Bill Guerin (3g) vs. Boston on Feb. 4, 2002 **Road -** Marian Gaborik (3g) at Minnesota on Mar. 10, 2002

FIRST THREE-POINT GAME

Home - Geoff Sanderson (3g) vs. Nashville on Feb. 10, 2001

Road - Espen Knutsen (1g, 3a), Geoff Sanderson (2g, 1a), Serge Aubin (2g, 1a) and Steve Heinze (1g, 2a) at NY Islanders on Dec. 23, 2000

FIRST THREE-ASSIST GAME

Home - Robert Kron (3a) vs. Phoenix on Feb. 28, 2001 **Road** - Espen Knutsen (3a) at NY Islanders on Dec. 23, 2000

FIRST FOUR-GOAL GAME

Home - none

Road - Geoff Sanderson (4g) at Calgary on Mar. 29, 2003

FIRST FOUR-POINT GAME

Home - Espen Knutsen (5a) vs. Calgary on Mar. 24, 2001 Road - Espen Knutsen (1g, 3a) at NY Islanders on Dec. 23, 2000

FIRST FOUR-ASSIST GAME

Home - Espen Knutsen (5a) vs. Calgary on Mar. 24, 2001 **Road** - Andrew Cassels (4a) at Calgary on Mar. 29, 2003

FIRST FIVE-POINT GAME

Home - Espen Knutsen (5a) vs. Calgary on Mar. 24, 2001

Road - Andrew Cassels (1g, 4a) and Geoff Sanderson (4g, 1a) at Calgary on Mar. 29, 2003

FIRST FIVE-ASSIST GAME

Home - Espen Knutsen (5a) vs. Calgary on Mar. 24, 2001 **Road** - Artemi Panarin (5a) at New Jersey on Dec. 8, 2017

FIRST PENALTY SHOT

Home - Robert Kron (against Steve Shields at 5:34 of 1st period) vs. San

Jose on Nov. 9, 2000 (No Goal)

David Vyborny (against Tomas Vokoun at 18:01 of 3rd period) vs.

Nashville on Mar. 19, 2001 (Goal)

Road - David Vyborny (against Robbie Tallas at 7:16 of 2nd period) at

Chicago on Oct. 15, 2000 (Goal)

Andrej Nedorost (against Cristobal Huet at 16:09 of 2nd period)

at Los Angeles on Mar. 25, 2003 (No Goal)

FIRST PENALTY SHOT AGAINST

Home - Jeremy Roenick (against Marc Denis at 17:06 of 2nd period) vs.

Phoenix on Feb. 28, 2001 (No Goal)

Tony Hrkac (against Marc Denis at 16:23 of 3rd period) vs. Atlanta

on Apr. 12, 2002 (Goal)

Road - Shjon Podein (against Marc Denis at 13:42 of 2nd period) at Colo

rado on Dec. 12, 2001 (No Goal)

Jonathan Cheechoo (against Pascal Leclaire at 0:32 of 3rd period)

at San Jose, Feb. 23, 2004 (Goal)



GEOFF SANDERSON

NHL ALL-STAR GAME PARTICIPANTS

Year	Site	Player	Team	Statistics	Results	
2002	Los Angeles, CA – STAPLES Center	Espen Knutsen	World	1g-2a=3pts	Won, 8-5	
2003	Sunrise, FL – Office Depot Center	Ray Whitney	West	0g-1a=1pt	Won, 6-5 SO	
2004	St. Paul, MN – Xcel Energy Center	Rick Nash	West	0g-0a=0pts	Lost, 6-4	
2007	Dallas, TX – American Airlines Center	Rick Nash	West	2g-2a=4pts	Won, 12-9	
2008	Atlanta GA – Philips Arena	Rick Nash	West	3g-0a=3pts	Lost, 8-7	
2009	Montreal, PQ – Bell Centre	Rick Nash	West	1g-2a=3pts	Lost, 12-11 SO	
2011	Raleigh, NC – RBC Center	Rick Nash	Team Staal	1g-1a=3pts	Lost, 11-10	
2015	COLUMBUS, OH - NATIONWIDE ARENA	Nick Foligno	Team Foligno	1g-1a=2pts	Lost, 12-17	
		Ryan Johansen	Team Foligno	2g-2a=4pts	Lost, 12-17	All-Star Game MVP
		Sergei Bobrovsky	unable to play due	to injury		
2016	Nashville, TN - Bridgestone Arena	Brandon Saad	Metropolitan	0g-1a=1pts	Lost, 6-9 in Semifinal	S
2017	Los Angeles, CA - STAPLES Center	Cam Atkinson	Metropolitan	3g-2a=5pts (2 gm)	Won, 4-3 in Finals	
		Sergei Bobrovsky	Metropolitan	16 saves	Won, 4-3 in Finals	
		Seth Jones	Metropolitan	2g-0a=2pts (2 gm)	Won, 4-3 in Finals	
2018	Tampa Bay, FL - Amalie Arena	Seth Jones	unable to play due	to illness		
		Zach Werenski	Metropolitan	0g-1a=1pt (1 gm)	Lost, 4-7 in Semifinal	S

NHL YOUNGSTARS GAME PARTICIPANTS

Year	Site	Player	Team	Statistics	Results
2002	Los Angeles, CA – STAPLES Center	Rostislav Klesla	West	unable to play du	ue to injury
2003	Sunrise, FL – Office Depot Center	Rostislav Klesla	West	0g-0a=0pts	Lost, 8-3
		Rick Nash	West	2g-1a=3pts	Lost, 8-3
2004	St. Paul, MN – Xcel Energy Center	Nikolai Zherdev	West	1g-1a=2pts	Won, 7-3
2009	Montreal, PQ – Bell Centre	Steve Mason	West	unable to play du	ue to injury

NHL ALL-STAR WEEKEND ROOKIE PARTICIPANTS

Year	Site	Player	Team
2012	Ottawa, ON – Scotiabank Place	Ryan Johansen	Team Chara

NHL ALL-STAR TEAM

Year	Player	Position	Team
2008-09	Steve Mason	Goaltender	Second Team
2012-13	Sergei Bobrovsky	Goaltender	First Team
2016-17	Sergei Bobrovsky	Goaltender	First Team
2017-18	Seth Jones	Defense	Second Team

NHL ALL-ROOKIE TEAM

Year	Player	Position
2001-02	Rostislav Klesla	Defense
2002-03	Rick Nash	Forward
2008-09	Steve Mason	Goaltender
2016-17	Zach Werenski	Defense

JACK ADAMS TROPHY

The Jack Adams Trophy is presented annually "to the NHL coach adjudged to have contributed the most to his team's success" as voted on by the National Hockey League Broadcasters Association.

2016-17 John Tortorella Finalists – Mike Babcock, Toronto; Todd McLellan, Edmonton

MAURICE "ROCKET" RICHARD TROPHY

The Maurice "Rocket" Richard Trophy is presented annually "to the player finishing the regular season as the League's goal-scoring leader."

2003-04 Rick Nash (41 goals) Shared with Atlanta's Ilya Kovalchuk and Calgary's Jarome Iginla

CALDER MEMORIAL TROPHY

The Calder Memorial Trophy is presented annually "to the player selected as the most proficient in his first year of competition in the National Hockey League." Winner selected in a poll by the Professional Hockey Writers' Association at the end of the regular schedule.

2002-03 Rick Nash (Finalist) Winner – Barret Jackman, St. Louis; Other Finalist – Henrik Zetterberg, Detroit

2008-09 Steve Mason Finalists – Bobby Ryan, Anaheim; Kris Versteeg, Chicago

2016-17 Zach Werenski (Finalist) Winner – Auston Matthews, Toronto; Other Finalist – Patrik Laine, Winnipeg

NHL FOUNDATION PLAYER AWARD

The NHL Foundation Player Award is presented annually to a player "in recognition of his commitment and service to charities in his community."

2008-09 Rick Nash Finalists – Dustin Brown, Los Angeles; Alex Kovalev, Montreal

VEZINA TROPHY

The Vezina Trophy is presented to the "goalkeeper adjudged to be the best at his position" as voted by the general managers of each of the 30 clubs.

2008-09 Steve Mason (Runner-Up) Winner – Tim Thomas, Boston; Other Finalist – Niklas Backstrom, Minnesota

2012-13 Sergei Bobrovsky
 Finalists – Henrik Lundqvist, NY Rangers; Antti Niemi, San Jose
 Sergei Bobrovsky
 Finalists – Braden Holtby, Washington; Carey Price, Montreal

BILL MASTERTON TROPHY

2000-01 Kevin Dineen (Finalist) Winner – Adam Graves, NY Rangers; Other Finalist – Ray Ferraro, Atlanta 2001-02 Kevin Dineen (Finalist) Winner – Saku Koivu, Montreal; Other Finalist – Ron Francis, Carolina

BILL MASTERTON TROPHY NOMINEES

The Columbus chapter of the Professional Hockey Writers' Association nominates players for the award, which is given annually to the player who best exemplifies the qualities of perseverance, sportsmanship and dedication to hockey.

				,			
2000-01	Kevin Dineen	2006-07	Fredrik Norrena	2011-12	Curtis Sanford	2016-17	Sergei Bobrovsky
2001-02	Kevin Dineen	2007-08	Pascal Leclaire	2012-13	Vinny Prospal	2017-18	Zach Werenski
2002-03	Luke Richardson	2008-09	Raffi Torres	2013-14	Nick Foligno		
2003-04	Manny Malhotra	2009-10	Jared Boll	2014-15	Nick Foligno		
2005-06	Duvie Westcott	2010-11	Derek MacKenzie	2015-16	Fedor Tvutin		

MARK MESSIER LEADERSHIP AWARD

The Mark Messier Leadership Award is presented annually to a player "in recognition of his commitment and service to charities in his community" as voted on by NHL HHOF forward Mark Messier.

2016-17 Nick Foligno Finalists – Ryan Getzlaf, Anaheim; Mark Giordano, Calgary

KING CLANCY MEMORIAL TROPHY

2016-17 Nick Foligno

KING CLANCY MEMORIAL TROPHY NOMINEES

The King Clancy Memorial Trophy is presented to "the player who best exemplifies leadership qualities on and off the ice and has made a noteworthy contribution in his community." Team members nominate a player to represent each club in league-wide voting.

2000-01	Ron Tugnutt	2007-08	Manny Malhotra	2013-14	Derek MacKenzie
2001-02	Tyler Wright	2008-09	Rick Nash	2014-15	Nick Foligno
2002-03	Tyler Wright	2009-10	Rick Nash	2015-16	Boone Jenner
2003-04	Tyler Wright	2010-11	Rick Nash	2016-17	Nick Foligno
2005-06	Manny Malhotra	2011-12	Derek Dorsett	2017-18	Sergei Bobrovsky
2006-07	Manny Malhotra	2012-13	Adrian Aucoin		



NHL THREE STARS OF THE MONTH

Month	Player	Note

March 2009 Rick Nash 3rd Star – Tallied 10-7-17 in 15 games, including unassisted hat trick at Detroit on Mar. 7. March 2013 Sergei Bobrovsky 3rd Star - Went 9-2-3 with a 1.49 GAA, .950 SV% and three shutouts in 14 games. December 2014 Sergei Bobrovsky 3rd Star - Went 9-1-1 with a 2.13 GAA, .937 SV% and one shutouts in 10 games.

1st Star - Went 12-0-0 with a 1.75 GAA and .939 SV% in 12 games. Sergei Bobrovsky December 2016

Sergei Bobrovsky March 2017 2nd Star - Went 9-1-1 with a 1.09 GAA, .967 SV% and four shutouts in 11 games.

NHL ROOKIE OF THE MONTH

Week

Notes

November 2002 Tallied 4-5-9 in 14 games and had first career two-goal game vs. NY Rangers on Nov. 9. October 2008 **Derick Brassard** Collected 4-5-9 in 10 games to lead all rookies in scoring during the month. November 2008 Steve Mason Went 5-2-1 with a 2.09 GAA, .919 SV% and two shutouts in eight games. Went 7-5-0 with a 1.41 GAA, .950 SV% and three shutouts in 12 games. December 2008 Steve Mason

November 2016 Zach Werenski Posted 3-7-10 in 14 games to lead all rookie defensemen and fifth-T among all NHL blueliners in scoring.

NHL PLAYER/THREE STARS OF THE WEEK **Plaver**

Rick Nash

Dec. 4-10, 2000	Marc Denis	2-0-1, 1.58 GAA, .953 SV% in three games
Mar. 12-18, 2001	Ron Tugnutt	2-0-0, 0.00 GAA, 1.000 SV% in two games

Feb. 23-29, 2004 David Vyborny 3-6-9 in four games David Vyborny Jan. 23-29, 2006 3-6-9 in four games

Jan. 22-28, 2007 Fredrik Norrena 2nd Star - 2-0-0, 1.88 GAA, .949 SV% in two games Jan. 21-27, 2008 Pascal Leclaire 3rd Star - 2-0-0, .1.00 GAA, .968 SV% in two games Nov. 3-9, 2008 Steve Mason 2nd Star - 3-0-0, 2.61 GAA, .907 SV% in three games

Notes

Dec. 29-Jan. 4, 2009 Rick Nash 1st Star - 2-7-9 in four games Mar. 2-8, 2009 Rick Nash 3rd Star - 4-2-6 in three games

Jan. 4-10, 2010 Mathieu Garon 3rd Star - 3-0-0, 1.46 GAA, .940 SV% in three games Nov. 1-7, 2010 Mathieu Garon 2nd Star - 2-1-0, 1.01 GAA, .962 SV% in three games

Nov. 15-21, 2010 Rick Nash 1st Star - 6-0-6 in three games Dec. 6-12, 2010 Rick Nash 3rd Star - 3-3-6 in three games Feb. 21-27, 2011 Matt Calvert 3rd Star - 5-1-6 in three games

Sergei Bobrovsky 1st Star - 4-0-0, 0.77 GAA, .972 SV% in four games Mar. 4-10, 2013 3rd Star - 1-0-2, 0.62 GAA, .982 SV% in three games Mar. 11-17, 2013 Sergei Bobrovsky Apr. 8-14, 2013 Sergei Bobrovsky 1st Star - 3-0-0, 0.97 GAA, .971 SV% in three games Mar. 3-9, 2014 Artem Anisimov 2nd Star -4-0-4 (incl. 3 GWG) in four games 1st Star - 2-0-1, 1.58 GAA, .950 SV% in three games Mar. 10-16, 2014 Sergei Bobrovsky

Apr. 7-13, 2014 Ryan Johansen 3rd Star - 2-4-6 in four games

Dec. 1-7, 2014 Sergei Bobrovsky 2nd Star - 3-0-0, 1.62 GAA, .956 SV% in three games

Jan. 19-25, 2015 Ryan Johansen 1st Star - Tallied 2-2-4 in ASG debut and named MVP of 2015 All-Star Game

Scott Hartnell Mar. 9-15, 2015 1st Star - 5-0-5 in four games Mar. 23-29, 2015 Cam Atkinson 2nd Star - 4-3-7, +6 in three games Mar. 30-Apr. 5, 2015 Nick Foligno 3rd Star - 4-1-5 in three games Cam Atkinson 2nd Star - 4-1-5 in two games Jan. 25-31, 2016 Sam Gagner 3rd Star - 3-3-6, +4 in three games Dec. 5-11, 2016 Feb. 27-Mar. 5, 2017 Sergei Bobrovsky

2nd Star - 2-0-1, 0.33 GAA, .989 SV%, two shutouts in three games Nov. 27-Dec. 3 2017 Sergei Bobrovsky 2nd Star - 3-0-0, 1.32 GAA, .950 SV%, one shutout in three games

OLYMPIC GAMES PARTICIPANTS

Year	Player	Team	Statistics (medal)	Year	Player	Team	Statistics (medal)
2006	Adam Foote	Canada	0g-1a=1pt	2010	Samuel Pahlsson	Sweden	0g-1a-1pt
2006	Rick Nash	Canada	0g-1a=1pt	2010	Fedor Tyutin	Russia	0g-2a=2pts
2006	Radoslav Suchy	Slovakia	1g-1a=2pts	2014	Fedor Tyutin	Russia	0g-0a=0pts
2006	David Vyborny	Czech Republic	1g-3a=4pts (bronze)	2014	Artem Anisimov	Russia	0g-0a=0pts
2010	Jan Hejda	Czech Republic	0g-0a=0pts	2014	Sergei Bobrovsky	Russia	1-0-1, 1.15 GAA, .952 SV%
2010	Milan Jurcina	Slovakia	0g-0a=0pts	2014	Nikita Nikitin	Russia	0g-1a=1pt
2010	Fredrik Modin	Sweden	0g-1a=1pt	2014	Marian Gaborik	Slovakia	DNP (Injured)
2010	Rick Nash	Canada	2g-3a=5pts (gold)				

"JACKETS FANS" MOST VALUABLE PLAYER AWARD

Awarded to the player deemed "most valuable" to the team as voted by fans via on-line voting since 2006-07.

2006-07: Fredrik Norrena 2007-08: Rick Nash 2008-09: Steve Mason 2009-10: Rick Nash 2010-11: R.J. Umberger 2011-12: Derek Dorsett 2012-13: Sergei Bobrovsky 2013-14: Ryan Johansen 2014-15: Nick Foligno 2015-16: Boone Jenner 2016-17: Sergei Bobrovsky 2017-18: Artemi Panarin

"JOHN H. MCCONNELL" MOST COURAGEOUS PLAYER AWARD

Awarded to the player who "day in and day out exhibited hard work, dedication and a willingness to overcome obstacles in his commitment to the team," as voted by Blue Jackets players since 2006-07.

2006-07: Fredrik Modin

2007-08: Rick Nash 2008-09: Andrew Murray 2009-10: Jared Boll 2010-11: R.J. Umberger 2011-12: Derek Dorsett 2012-13: Sergei Bobrovsky 2013-14: Derek MacKenzie 2014-15: Sergei Bobrovsky 2015-16: Boone Jenner 2016-17: Sergei Bobrovsky 2017-18: Seth Jones

OUTSTANDING DEFENSEMAN AWARD

Awarded to the team's top defenseman, as voted on by members of the local media since 2006-07.

2006-07: Rostislav Klesla 2007-08: Jan Hejda 2008-09: Jan Hejda 2009-10: Kris Russell 2010-11: Fedor Tyutin 2011-12: Nikita Nikitin 2012-13: Fedor Tyutin 2013-14: James Wisniewski 2014-15: David Savard 2015-16: Ryan Murray 2016-17: Seth Jones 2017-18: Seth Jones

MOST IMPROVED PLAYER AWARD

Awarded to the player deemed to have improved the most during the course of the regular season, as voted by the team's television and radio broadcasters since 2006-07.

2006-07: Ole-Kristian Tollefsen 2007-08: Pascal Leclaire 2008-09: Marc Methot 2009-10: Kris Russell 2010-11: Derek MacKenzie 2011-12: Derek Dorsett 2012-13: Matt Calvert 2013-14: Ryan Johansen 2014-15: Nick Foligno 2015-16: Boone Jenner 2016-17: Alexander Wennberg 2017-18: Seth Jones

THREE STARS AWARD

Awarded to the player who accumulated the most points in voting for the Three Stars of the Game throughout the course of the regular season (1st Star – 5 pts., 2nd Star – 3 pts., 3rd Star – 1 pt.) since 2000-01.


2000-01: Ron Tuanutt 2001-02: Ray Whitney 2002-03: Marc Denis 2003-04: Rick Nash 2005-06: Rick Nash 2006-07: Rick Nash 2007-08: Rick Nash 2008-09: Steve Mason 2009-10: Steve Mason 2010-11: Rick Nash 2011-12: Steve Mason 2012-13: Sergei Bobrovsky 2013-14: Sergei Bobrovsky 2014-15: Sergei Bobrovsky 2015-16: Boone Jenner 2016-17: Sergei Bobrovsky 2017-18 Sergei Bobrovksy

COLUMBUS BLUE JACKETS PLAYER COMMUNITY SERVICE AWARD

Awarded to the player who went above and beyond off the ice in support of charitable initiatives benefiting those in need throughout the community, as selected by the Blue Jackets Foundation and community development staff since 2002-03.

2002-03: Tyler Wright
2003-04: Luke Richardson
2005-06: Manny Malhotra
2006-07: Jody Shelley
2007-08: Dan Fritsche
2008-09: Rick Nash
2009-10: R.J. Umberger
2010-11: Jared Boll
2011-12: Marc Methot
2012-13: Derek MacKenzie
2013-14: Derek MacKenzie
2014-15: Nick Foligno
2015-16: David Clarkson
2016-17: Nick Foligno
2017-18: Sergei Bobrovsky

MEDIA INFORMATION





KAREN DAVIS, DIRECTOR OF COMMUNICATIONS

Karen Davis is the director of communications for the Columbus Blue Jackets and has spent the last 18 years leading and supporting publicity efforts of the club and Nationwide Arena. In her current role, she is responsible for non-hockey media relations and publicity efforts. She also supports the club's team services initiatives, including the management of player appearance requests.

Davis originally joined Nationwide Arena as public relations manager in June 2000, three months prior to the facility's grand opening. During her first ten years with the organization, she

orchestrated public relations campaigns and served as the venue's primary media contact for the arena's numerous concerts, family shows and sporting events.

Before moving to Columbus, Davis spent six years with the Detroit Red Wings and two years at Detroit's Joe Louis Arena. She served in a variety of capacities with the club during her tenure that included back-to-back Stanley Cup championship seasons in 1996-97 and 1997-98.

A native of suburban Detroit, Davis is a graduate of Michigan State University.



GLENN ODEBRALSKI, MANAGER OF COMMUNICATIONS

Glenn Odebralski joined the Columbus Blue Jackets as manager of communications in August 2014 after spending the previous seven seasons with the Florida Panthers. In his current role, he assists in the creation of all hockey related media content including game notes and releases as well as the management of interview requests and other initatives.

Prior to joining the Blue Jackets organization, Odebralski served as the senior manager of communications and digital media for Sunrise Sports & Entertainment, the Florida Panthers and BB&T Center, overseeing various SS&E websites; creating and updating

with written, video, photo and other content. He also helped direct media relations activities at home and on the road while providing daily hockey information.

A native of Corfu, N.Y., Odebralski, graduated from the State University of New York at Cortland with Bachelor's Degrees in sport management and business economics. He has also spent time in various grad assistant programs and internships, working for the Buffalo Sabres, Buffalo Bills, Batavia Muckdogs and the SUNY Cortland football team.

MEDIA CREDENTIALS

Press box seating at Nationwide Arena is assigned for each game. Requests for individual game passes will be issued on a priority basis to media on specific assignments only. Such requests should be submitted via email to Karen Davis at kdavis@BlueJackets.com no later than 5 p.m. the day before a home game. Photo ID will be required when picking up credentials. Media must visibly wear credentials at all times.

MEDIA ENTRANCE/CREDENTIAL PICKUP

Credentials can be picked up at the Tower Entrance, located on the south side of Nationwide Arena (corner of Nationwide and Marconi Blvds.) starting three hours prior to game time. After the game begins, credentials will be available at the Big Lots Box Office Will Call Window located at the southwest corner of the arena.

MEDIA PARKING

Media parking is available in the Arena District's Cinema Garage (245 Marconi Blvd., Columbus, OH 43215) for reduced charge of \$4 per vehicle. This garage will require pre-paid parking using an online reservation system. Media members will receive a code upon confirmation of their requested credential from the Blue Jackets Communications Department. Media members can then visit www.arenadistrictparking.com and enter the code to receive the discounted rate. Purchasers may either print their parking pass or receive it on their mobile phone to present to the attendant upon arrival and exit. Additional media parking is available for \$5 at Lot H, located on Brodbelt Lane, just west of Express Live! and across the street from Huntington Park.

DINING FACILITIES

The Media Dining Room is located on the event level of Nationwide Arena. Admittance to this area is restricted to Blue Jackets game night staff, working media, visiting team and League officials. Please show your credential to the attendant for entrance. Meals will be served prior to all home games. The cost is \$10 per person.

GAME DAY INTERVIEWS

If the team has a morning skate, players and Head Coach John Tortorella will be available at its conclusion. When the team does not hold a morning skate, requested players will be available 2 1/2 hours prior to game time outside the team dressing room and John Tortorella will meet the media 1 1/4 hours before the contest.

NO AUTOGRAPHS DURING MEDIA ACCESS PERIODS.

BROADCAST & LIVE SHOTS

Blue Jackets player and coach requests for that night's broadcast or live shots should be arranged prior to the end of the team's morning skate on game day if at all possible. If an intermission request is to be made during the course of the game, please notify a member of the Communications Department staff as soon as possible prior to the end of the period.

POST-GAME INTERVIEWS

Both team dressing rooms will be open to the media no later than five minutes after the game. Head Coach John Tortorella will meet with the media in the press conference room, located down the hall from team dressing rooms, as soon as all player interviews have concluded.

PRESS BOX

The press box is located above sections 213-219 on the south/southeast side of Nationwide Arena. An elevator is located near the ticket office. Private booths are assigned for NHL off-ice officials (PL023), video replay officials (PL027), home TV (PL019) and radio (PL018), visiting TV (PL020) and radio (PL021), as well as visiting team management (PL022). On most nights, two booths (PL014 and PL015) will be designated for print media.

PHOTOGRAPHY

Requests for photo credentials will be handled the same way as media passes. Photo positions are limited and will be assigned by the Blue Jackets Communications Department. Photographers must comply with space assignments and shooting regulations established by the club and the NHL and shoot from designated areas only. Photographers requiring additional information, including equipment and strobe rental, should contact Team Photographer Jamie Sabau at (614) 284-2205.

PRACTICES

The Blue Jackets conduct practices either at Nationwide Arena or the OhioHealth Ice Haus, the club's practice facility. Unless a team meeting is called, head coach John Tortorella will hold his media availability followed by an open dressing room. Requests for interviews to be conducted at a location other than Nationwide Arena or outside regularly scheduled accessibility periods must be arranged through the Blue Jackets Communications Department.

STATISTICIANS

Television and radio rightsholders who need statisticians to assist with their broadcasts must contact the Blue Jackets Communications Department at least 24 hours in

advance of the game. Statisticians will be available and require compensation for their services.

PRESS BOX MICROSITE ON BLUEJACKETS.COM

The Blue Jackets "Press Box" microsite on Blue Jackets.com provides media and fans the latest comprehensive information on the team in one place. The "Press Box" contains links to club press releases, recent news articles, daily clips, game notes, post-game notes, Jackets TV video features, post-game audio, weekly reports, media guide, season in review guide, as well as apply for single game credentials. Visit the site at Blue Jackets.com/PressBox. Media can also get the latest updates via the PR twitter account @Blue Jackets PR.

GAME NOTES

Complete sets of NHL game notes will be available in the Press Room and Press Box on game days. NHL game notes, along with League statistics, will also be available online at BlueJackets.com/PressBox and NHLmedia.com. A weekly report will also be distributed and available online each Monday during the season by 5 p.m. ET. If members of the media are not currently receiving team news via e-mail and would like to be added to the club's distribution list, please contact Glenn Odebralski at godebralski@ BlueJackets.com.

STAFF CONTACT INFORMATION

The Blue Jackets office number is (614) 246-4625. To reach members of the Communications Department:

Todd Sharrock

Vice President of Communications & Team Services (614) 246-4157 / tsharrock@BlueJackets.com Twitter: @ToddSharrock

Karen Davis

Director of Communications (614) 246-4310 / kdavis@BlueJackets.com Twitter: @KarenDavisCBJ

Glenn Odebralski

Manager of Communications (614) 246-0288 / godebralski@BlueJackets.com Twitter: @GlennOdebralski

Kaylea Konoval Communications Assistant kkonoval@BlueJackets.com Twitter: @KayleaKonoval



NHL COMMISSIONER GARY B. BETTMAN



DEPUTY COMMISSIONER BILL DALY

NHL NEW YORK OFFICE & NHL ENTERPRISES, L.P.

1185 Avenue of the Americas, 15th Floor New York, NY 10036 Phone: 212-789-2000 Fax: 212-789-2020

NHL MONTREAL OFFICE

1800 McGill College Avenue Suite 2600 Montreal, Que. H3A 3J6 Phone: 514-841-9220

NHL TORONTO OFFICE

50 Bay Street, 11th Floor Toronto, Ont. M5J 2X8 Phone: 416-359-7900 Fax: 416-981-2779

EXECUTIVE

Commissioner:	Gary B. Bettman
Deputy Commissioner:	William Daly
Senior Executive Vice President of Hockey Operations:	Colin Campbell
COMMUNICATIONS	
Executive Vice President:	Gary Meagher
Executive Vice President:	John Dellapina
Vice President, Corporate Communications:	Jennifer Neziol
Senior Director:	Grea Inalis
Senior Director, Corporate Communications:	Nirva Milord
Directors:	Jennifer Moad, Julie Young
Senior Manager:	Jasmine Ghafour
Senior Manager: Manager:	Josh Bernstein
STATISTICS & INFORMATION	

STATISTICS & INFORMATION

Vice Presidents:	Benny Ercolani, Russ Levine
Senior Manager:	Trevor Bjergso
Managers:	Brendon Crossman, Stuart McComish, Scott Rodgers

EVENT COMMUNICATIONS & PLAYER DEVELOPMENT

Se	nior Vice President:	Jamey Horan
	ector:	
Se	nior Manager:	David Keon
	nager:	
Co	ordinators:	Megan Cooper, Jeff Day, Sam Gilbert, Gina Morra
	sistant:	

NHL SOCIAL

Senior Manager, Social Media Platforms:	David Klatt
Manager, In-Game Social Media:	Chris Ackroyd
Manager, Social Content & Community Management:	Kevin Baumer
Coordinators, In-Game Social Media:	
Coordinator Social Media Programs	Rebecca Friedman

RFFFRFFS

NEFEREES					
Name		Lambert, Pierre		Pochmara, Brian	
Anderson, Reid*		L'Ecuyer, Frederick	17	Pollock, Kevin	33
Blandina, Brandon*		Lee, Chris		Rank, Garrett	7
Brenk, Jacob	26	Luxmore, Thomas John	21	Rehman, Kyle	
Charron, Francis	6	MacDougall, Peter*	45	Rooney, Chris	5
Chmielewski, Tom		Markovic, Michael*	47	Schlenker, Chris	3
Dunning, Mitch*	43	McCauley, Wes	4	Skilliter, Graham	
Dwyer, Gord	19	McIsaac, Jon	2	South, Furman*	44
Furlatt, Eric	27	Meier, Brad	34	Schrader, Brandon*	46
Halkidis, Beaudry*	48	Morton, Dean		St-Laurent, Francois	
Hanson, Trevor	14	Nicholson, Kendrick	30	St. Pierre, Justin	12
Hebert, Ghislain	22	O'Donnell, Conor*	39	Sutherland, Kelly	11
Hebert, Jean	15	O'Halloran, Dan	13	Syvret, Corey*	42
Joannette, Marc	25	O'Rourke, Dan	9	Walsh, lan	29
Kozari, Steve	40	Peel, Tim	20	Watson, Brad	23
LINESMEN					
Name	Number	Galloway, Ryan	82	Murphy, Brian	93
Alphonso, Shandor	52	Gawryletz, Brandon		Murray, Jonny	
Amell, Derek		Gawryletz, Travis	67	Nagy, Kory	
Baker, Tyson*	88	Gibbons, Ryan		Nansen, Derek	
Barton, Steve		Gibbs, Darren	66	Nowak, Tim	
Berg, Devin	87	Knorr, Trent		Pancich, Bryan	
Brisebois, David		Kovachik, Brad	71	Racicot, Pierre	
Cameron, Lonnie	74	Mach, Brian		Rody, Vaughan	
Cherrey, Scott	50	MacPherson, Matt	83	Sericolo, Anthony	84

^{*} indicates minor league official

Daisy, Ryan

Driscoll, Scott.....

Cormier, Michel76

Devorski, Greg54

.....68

Marquis, Jesse*.....86

Miller, Steve......89

Mills, Bevan*.....53

Smith, Andrew.....51

Shewchyk, Mark......92

Suchanek, Libor......60

Tobias, James*

SEPTEMBER

19 2018 O.R.G. NHL China Games™: Calgary Flames at Boston Bruins

(Cadillac Arena, Beijing, China)

19 Annual USA Hockey All-American Prospects Game (Xcel Energy

Center, Saint Paul, Minn.)

25 2018 Kraft Hockeyville™ USA: Columbus Blue Jackets vs. Buffalo

Sabres (Clinton Arena, Clinton, NY)

OCTOBER

3

1 NHL Global Series Challenge: Devils vs. SC Bern (PostFinance

Arena, Bern, Switzerland)

2 Opening day playing rosters set (5 p.m. ET)

2 NHL Board of Governors Meeting (New York, NY)

3 Opening night of 2018-19 NHL regular season (4 games)

3 Washington Capitals raise Stanley Cup banner (vs. Boston Bruins)

NHL Global Series Challenge: Oilers vs. Kolner Haie (Lanxess

Arena, Cologne, Germany)

6 2018 NHL Global Series™: Edmonton Oilers vs. New Jersey Devils

(Scandinavium, Gothenburg, Sweden)

22 NHL Alumni Awards Gala – Honorees: Borje Salming, Mats Sundin,

Nicklas Lidstrom (Keith Magnuson Man of the Year); Bob Cole (Keith McCreary 7th Man); Eddie Olczyk (Ace Bailey Award of Courage); Chris Hadfield (Honorary Alumni) (Toronto, Ont.)

NOVEMBER

1-30 Hockey Fights Cancer Awareness Month

1-2 2018 NHL Global Series™: Florida Panthers vs. Winnipeg Jets

(Hartwall Arena, Helsinki, Finland)

9 Hockey Hall of Fame Game: New Jersey Devils at Toronto Maple

Leafs

12 Hockey Hall of Fame Induction Ceremony (Toronto, Ont.):

Inductees: Martin Brodeur, Jayna Hefford, Martin St. Louis, Alexander Yakushev (Player category); Gary Bettman, Willie O'Ree

(Builder category); Larry Brooks, Joe Bowen (Media honorees).

13 NHL General Managers' Meeting (Toronto, Ont.)

23 2018 Discover NHL Thanksgiving Showdown™: New York Rangers

at Philadelphia Flyers

26 NHL Founders Day (1917)

DECEMBER

1 Signing deadline for Group 2 free agents (5 p.m. ET)

12 U.S. Hockey Hall of Fame Induction (Inductees: Red Berenson,

Natalie Darwitz, Hago Harrington, David Poile, Paul Stewart) and

Celebration of Lester Patrick (Recipient: Jim Johannson,

posthumous) (Nashville, Tenn.)

19 101st Anniversary of League's first games played

19-27 Holiday roster freeze in effect: For all players on an NHL active

roster, injured reserve, or with non-roster and injured non-roster status as of midnight (local time) Dec. 19, a roster freeze shall apply through midnight (local time) Dec. 27, with respect to waivers, trades and loans, subject to the exceptions provided for

in CBA Article 16.5 (d).

24-26 Holiday break (no scheduled practices – dressing rooms closed)
26-Jan. 5 IIHF World Junior Championship (Vancouver/Victoria, B.C.)

JANUARY

1 2019 Bridgestone NHL Winter Classic®: Boston Bruins at Chicago

Blackhawks (Notre Dame Stadium, South Bend, Ind.) USHL/NHL Top Prospects Game (Ice Box, Lincoln, Neb.)

Week of 21st NHL Central Scouting Mid-Season Rankings release

23 CHL/NHL Top Prospects Game (ENMAX Centrium, Red Deer, AB)

24-27 NHL All-Star Break (no games played)

24-26 No scheduled practices – dressing rooms closed

25 2019 NHL All-Star Skills Competition™ (SAP Center at San Jose,

San Jose, Calif.)

JANUARY (cont.)

26 2019 NHL All-Star Game (SAP Center at San Jose, San Jose, Calif.)
 27-28 2019 AHL All-Star Classic (MassMutual Center, Springfield, Mass.)
 NHL regular season resumes Rangers (Citi Field, New York, NY)

FEBRUARY

9 Hockey Day in Canada (Hockey Canada)

9 19th Annual Scotiabank Hockey Day in Canada (Host: Swift

Current, SK)

17-24 Hockey Week Across America (USA Hockey)

23 2019 Coors Light NHL Stadium Series™: Pittsburgh Penguins at Philadelphia Flyers (Lincoln Financial Field, Philadelphia, Pa.)

25 2019 NHL Trade Deadline (3 p.m. ET)

MARCH

4-6 NHL General Managers' Meeting (Boca Raton, Fla.)

29-31 NCAA Regionals

APRIL

6 Last day of 2018-19 regular season (15 games)

10 Stanley Cup Playoffs begin

11-13 NCAA Frozen Four (KeyBank Center, Buffalo, NY) Week of 15th NHL Central Scouting Final Rankings release

18-28 IIHF Under-18 World Championship (Örnsköldsvik/Umeå, Sweden)

TBA 2019 NHL Draft Lottery

MAY

10-26 IIHF World Championship (Bratislava/Košice, Slovakia)17-26 2019 CHL Memorial Cup (Scotiabank Centre, Halifax, N.S.)

27-June 1 2019 NHL Scouting Combine (Buffalo, N.Y.)

JUNE

15 Last possible day for 2019 Stanley Cup Final TBA 2019 NHL Awards™ (Las Vegas, Nev.)

NHL General Managers' Meeting (Vancouver, B.C.)
 21-22 2019 NHL Draft™ (Rogers Arena, Vancouver, B.C.)

JULY

1 Free agency begins (12 p.m. ET)

5 Deadline for player-elected salary arbitration notification (5 p.m.

ET)

6 Deadline for club-elected salary arbitration notification (5 p.m. ET)

20-Aug. 4 Salary arbitration hearings held

AUGUST

Deadline for salary arbitration decisions to be rendered

2018-19 **UMBUS** BLUE

SUN MON TUE WED THU FRI SAT SUN MON TUE WED THU FRI SAT 22★ PIT 18 ★ CHI 21★ STL 4 CAR BUF FLA 7:00 7:00 8:00 3:00 7:30 7:00 23 ★ STL 3:00 25 ★ BUF 29* 12 28★ 8 10 PIT CHI WSH NSH TB 7:00* 7:00 8:00 7:30 7:00 7:00 13 15 18 19 MTL 7:00 **NYR** ИJ MIN **OPENING NIGHT** 6:00 7:00 9:00 5 CAR 7:00 DET 7:30 11 13 31 BUF 7:00 COL 7:00 FLA TB **WPG** 7:00 7:00 8:00 18 20 2 STL 7:00 PHI CHI 7:00 7:00 23 ARI 7:00 27 BUF 25 5 STL COL VGK ARI 8:00 7:00 9:00 9:00 10:00 30 12 14 16 **WSH** DET NYI CHI 7:00 7:00 7:00 8:30 23 SJ 5:00 19 22 3 18 SJ ТВ OTT LA MTL 10:30 10:30 7:30 7:30 7:00 10 NYR 7:00 28 PHI 7:00 26 PIT ANA DAL **WSH** 7:00 7:00 7:00 9:00 15 FLA 12 17 **EDM** DAL CAR 7:00 7:00 1:00 8:30 23 TOR 19 24 5 WPG PIT PIT TOR NJ PIT 7:00 7:00 7:00 7:00 7:00 7:00 7:00 29 MIN 7:00 26 11 12 16 CAR 7:00 BOS DET NYI **BOS** 7:00 7:30 7:00 7:00 19 21 NYI CGY **EDM** 7:00 9:00 9:00 4 CGY 26 24 28 30 MTL PHI WSH VAN NYI NSH 7:00 7:00 10:00 7:00 7:00 7:00 8:00 15 ANA 11 13 31 VAN LA **BUF** 7:00 7:00 7:00 6:00 17 VGK 19 20 22 2 BOS NJ PHI NYR **OTT** 7:00 7:00 7:00 7:00 1:00 7:00 28 TOR 23 27 NJ NYR HOME **★** PRESEASON 7:00 12:30 7:00 31 0TT * KRAFT HOCKEYVILLE GAME FOX) OHIO (1021) ALL TIMES EASTERN & SUBJECT TO CHANGE







