City Cooking Creativity Culture Decoding Design Environment Food product Food safety Health Intelligent labels Method Packaging Process Products Project Proteins Refuse Senses Society Sociocultural Strategy Urban agriculture Urban design Urbanism

Waste

Waste of resources

Bioprinting Food Food designing Printed food Technology

Davide Sher Xavier Tutó

"A company called Modern Meadow applies the latest advances in tissue engineering to the development of novel biomaterials to address some of these pressing global challenges"

Davide Sher is a freelance journalist since 2005 He began his career in 2002 as editor for TIM, and over the years he has worked as a freelance contributor to many newspapers and magazines, focusing on science and technology. Since 2013 he is senior writer at 3dprintingindustry.com.

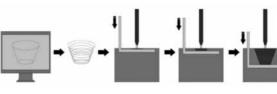
Xavier Tutó is a multidisciplinary designer, in 2004 Tutó co-founded KXdesigners Studio with Katia R. Glossmann. In 2009, together with Jordi Bayer, he created Growthobjects, a group that develops design and engineering solutions through additive manufacturing.

Review of 3D Food Printing

This article will discuss how the sci-fi vision of the Star Trek series, in which a food replicator aboard a Federation spaceship materialises elements such as tomato soup, tea or coffee (as well as alien foods) out of thin air, as if by magic, may become a real machine in the not too distant future. On the one hand, the 3D printing industrial revolution, which is currently changing how new products are designed, developed, produced, marketed and consumed, has also reached the world of cooking.

Introduction

an object's shape by removing excess raw materials, While the crew on board the science-fictional spacethey only take the necessary matter in the form of ship Enterprise had access to a replicator, a machine liquid, powder or filament, which the machine then capable of assembling atoms of matter to create any melts or solidifies to create the object's final shape. object that could possibly exist in the universe, for This process holds great promise for manufacturing some unknown reason they used it primarily to preas it drastically alters all supply chain dynamics, pare hot tea or other alien beverages. From its initial removing the need for economies of scale and poconception in Star Trek it was thus obvious that if tentially reducing time, cost, energy consumption humanity had access to a machine that could creand transportation requirements. With 3D printate anything, it would chiefly be used to make food. ing, even highly complex objects are assembled by Since 3D printers can be considered the descendants a machine following the instructions contained in of the Star Trek replicator, it seems simply and 'Vula digital 3D model, designed using CAD software. canly' logical that 3D food printers are a hot topic. Much like a replicator, 3D printers shape matter in 3D printers are robotic machines that create order to make objects. objects through a process also known as additive There are many different technologies and varimanufacturing. This means that instead of defining ants to 3D printing. Among the first to be invented



Schematic diagram of additive layer manufacturing Growthobiects

were stereo-lithography, where objects are created thanks to the solidification of photoactive liquid resin, and binder jetting, where powdered materials are glued together layer by layer. Today, the most common and affordable process is called fused deposition modelling (FDM) or fused filament fabrication (FFF), in which a spool of thermoplastic polymeric material is heated and extruded through a nozzle, in order to 'draw' the 3D layers that form the object. An alternative process derived from FDM uses a syringe to extrude paste-like materials, which do not need to be heated and are dense enough to form layers and 3D structures once deposited. Both this FDM variant and binder jetting technologies have already been used for 3D printing with food.

As in all other fields, before food was ever 3D printed, it was 2D printed. In 2005 Homaru Cantu, a chef at Chicago's Moto Restaurant,¹ made the headlines by being the first to use regular ink-jet 2D printing to design images on sushi rolls wrapped in edible paper made of soybeans and cornflour. He used organic, food-based inks of his own concoc-



▲ Sushi roll and edible menu made with a 2D ink-jet printer. Chef Homaro Cantu, Moto Restaurant

tion to draw the colourful images and photos, while the technique he adopted was similar to other multi-material and multicolour 2D printing processes, also defined as ink-jet processes.

The next step towards the third dimension (that of height, or Z-axis) was taken by Windell Oskay and Lenore Edman at Evil Mad Scientist Laboratories with their CandyFab Project. In 2007 they introduced the CandyFab 4000, an early DIY 3D printer based on a modified version of another 3D printing process commonly used today at industrial

David Bernstein. When the Sous-Chef Is an Inkiet [online]. The New York Times, New York. 2005. [Accessed: 8 January 2015] Available at: http://www.nytimes. com/2005/02/03/technology/circuits/03chef.html

levels known as laser-or heat-sintering. In laser sintering, the powdered materials (polymers or even metals) are bound together after being partially melted by a laser beam, while heat sintering uses either infrared radiation or a heated surface. The CandyFab version of laser sintering, which would be followed by the 5000 and 6000 version in 2008 and 2009, was referred to as SHASAM, an acronym that stands for selective hot air sintering and melting. It used a focused heat source moving over a bed of sugar, fusing its particles together to create large 3D sugar sculptures.

Some of the most forward-looking projects, considered advanced even to this day, were those introduced when Marcelo Coelho and Jamie Zigelbaum presented the prototypes and concept designs for the



Manufacturing process with an experimental machine where the raw material is sugar. CandyFab 4000 by Evil Mad Scientist Laboratories.

Cornucopia Project, a complete digital gastronomy solution, in 2010. The project included a family of four food printer prototypes: the Digital Chocolatier, the Digital Fabricator, the Robotic Chef and the Virtuoso Mixer,² which ranged from a machine capable of assembling different ingredients to make chocolate-based sweets, to an actual multi-food 3D printer (the Digital Fabricator), and a multi-arm robotic system designed to transform foodstuffs physically and chemically thanks to a range of tools.

The very first developments in industrial 3D printing technologies, binder jetting and stereolithography took place at the Massachusetts Institute of Technol- Fab@Home Model 2 3D printer and printed parts. ogy (MIT) and at 3D Systems, which in 1987 became Hod Lipson the very first company to produce a commercially available 3D printer. During the nineties, MIT developed a procedure it patented and trademarked with trusion printer to work with food. For this project the name 3D Printing, later officially abbreviated to they partnered with the French Culinary Institute 3DP. In February 2011 MIT began to grant licenses in Manhattan to print personalised chocolate and to six companies to use and promote the 3DP procheese, biscuits, cubes of puréed turkey and celery cess in their products. The best known among them paste, and even tiny spaceships made of deep-fried is Zcorporation or Zcorp, which was acquired by its scallops. For the scallops the team went so far as to competitor 3D Systems in 2011.³ Its 3DP technology, blend the seafood and add transglutaminase (often now also known as jet printing or colour jet printing called meat glue) so that the mixture would solid-(CJP), is still among the most commonly used today ify again after having been extruded. For the celfor non-functional full-colour objects. ery, they added agar and created a celery gel. The

Many new advances in 3D printing technology food-printing craze is catching on in other research are still produced at universities before becoming settings as well, and chocolate has been one of the commercial projects or companies. Food 3D printmain areas for experimentation. ing is no different, for it is a highly relevant sector Three years later, in 2010, scientists at the Unithat welcomes studies from both academic and corporative communities.

versity of Exeter built their own 3D printer with a heated extruder for printing gourmet chocolate. In 2007 Hod Lipson and Evan Malone at the They developed a new fabrication method known Cornell University Computational Synthesis Labas chocolate additive layer manufacture (Chocoratory adapted the Fab@Home4 open-source ex-ALM).⁵ Led by Dr Liang Hao, the study explored

- 3 Stephanie Crawford, 'How 3-D Printing Works' [online], HowStuffWorks.com, 2011 [Accessed: 8 January 2015]. Available at: http://computer.howstuffworks.com/3-dprinting.htm
- 4 Lauren K. Wolf, 'Personal Manufacturing' [online]. Chemical & Engineering News, American Chemical Society 2011 [Accessed: 8 January 2015] Available at: http://cen.acs.org/articles/89/i46/Personal-Manufacturing htm



² Hod Lipson, Melba Kurman, 'Digital Cuisine,' in Fabricated. The New World of 3D Printing, Wiley, Indianapolis, 2013, pp 129-133

⁵ Liang Hao, Stephen Mellor, O. Seaman, J. Henderson, Neil Sewell and M. Sloan, 'Material characterisation and process development for chocolate additive layer manufacturing,' Virtual and Physical Prototyping, 1745-2767, volume 5, issue 2 (2010), pp. 57-64. http://www. tandfonline.com/doi/abs/10.1080/17452751003753212#. VK0nICuG98F



▲ Edible Growth project. Chloé Rutzerfeld.

the material properties and behaviour of commercial chocolate. Deposition experiments were carried out using the newly developed ChocALM system to illustrate the effects of the deposition parameters on the geometrical accuracy and dimension of the deposited chocolates. The results revealed that process parameters such as extrusion rate, nozzle velocity and nozzle height are critical for the successful deposition of chocolate, and the optimisation of these parameters enables the ChocALM system to create 3D chocolates with appropriate quality. The commercial consequence of this study was the founding by Dr Hao of the ChocEdge company to manufacture and distribute the Choc Creator, the first commercial chocolate 3D printer ever to hit the market, at a price of about £3.000. After the initial success, both from commercial and media perspectives, in 2014 ChocEdge launched the 2.0 version of its 3D printer.

Dutch University TNO has been playing a major role in university-led research projects pertaining to technology and 3D printing since 2006, when the TNO Research Center began to develop various innovative food processing technologies, including a particular food printer. Their research was embraced by Barilla, one of the world's leading pasta companies, which in 2013 announced that for over two years it has been working with TNO Eindhoven

on a prototype for the perfect pasta printer, to be used in restaurants and even in the home to create customised pasta shapes.⁶ The various possibilities were later illustrated in the PrintEat contest, where Barilla asked designers worldwide to come up with innovative pasta design, such as a hollow moon shape or a complex flower shape that opens up during cooking.

TNO has also worked with industrial designer Chloé Rutzerfeld to develop the Edible Growth project,⁷ based on a food 3D printer that has the ability to produce mini 3D printed appetisers made from nutritional ingredients like sprouts and fungi. Multiple layers containing seeds, spores and yeast are 3D printed and within five days the plants and fungi mature and the yeast ferments the solid inside into a liquid. The product's intensifying structure, scent and taste are reflected in its changing appearance; users then decide when to 'harvest' and enjoy the fresh and nutrient-rich edible products depending on the preferred flavour intensity.

Food Printing

We do not as yet have a clear definition of what a food 3D printer is-whether it is simply a cooking machine with augmented capabilities, a tool for devising new food combinations or even something

6 Melanie Ehrenkranz. '3D Printing Food May Come To Restaurants Soon If Pasta Leader Barilla Has Its Way' [online], iDigitalTimes.com [Accessed: 8 January 2015]. Available at: http://www.idigitaltimes.com/3d-printingfood-may-come-restaurants-soon-if-pasta-leader-barillahas-its-way-368075

that one day will be able to create foodstuffs that implemented and offered by MakerBot in 2010 as the do not yet exist. Broadly speaking, a food printer is MK5 version, which featured an all stainless-steel a machine that can turn digital recipes into edible hot end which was precision machined to fit tightly and possibly delicious morsels. The vast majority of together and prevent leaks. The UNFOLD version of 3D food printers currently available implement the the Plastruder was used in 2012 by designer Ralf Hol-FDM variant with a syringe-based paste extrusion leis to 3D print Christmas biscuits based on original system, which works a bit like an oversimplified ink-CAD designs. They were extruded on to wax paper jet printer with a single, large nozzle that releases and then easily transported to the oven for 'post-prodense paste material instead of many tiny nozzles duction'. releasing picoliter droplets of liquid ink. The paste Following up on these DIY solutions, some newer material can be stacked layer upon layer to form the 3D printers such as the Zmorph, FABtotum and by-3D dimensional food structures. Much like the case Flow, have introduced easily interchangeable print of 3D ceramic printers, the food has to be 'sintered' heads which enable the same 3D printer to be rapidly adapted to the use of thermoplastics such as ABS, or 'cooked' in a separate post-process which may or PLA or nylon and to paste materials such as chocomay not take place within the 3D printer itself.

Inspired by the University of Exeter's experilate and other edible products. The manufacturers of ments with chocolate 3D printing, in 2012 Richard these 3D printers generally make the technical data Horne presented his Universal Paste Extruder at the pertaining to their machine available to all, so that popular Richrap.com website. His goal was to enthe community of users can develop and use alterable any open-source 3D printer to experiment with native extruders that fit their own specific needs, a number of different pastes, including food and including that of using the machine to create edible ceramic materials. The UPE is driven by gears and products. Other commercial projects focus primaruses a driven belt to press down on the standard 10 ily on the food printing aspect. These include the ml syringe, thus keeping the height to a minimum previously mentioned Choc Creator by Choc Edge⁸ in order to allow maximum build height. and the Imagine 3D Printer by Essential Dynam-Structur3d 3D printing, a company based in ics, which has been built to use paste based materi-

Ontario, has made its own Discov3ry 3D printing paste extruder available for pre-order, promising it can be used to 3D print with any paste materialfrom Nutella chocolate paste to silicon and wood filler. The system has been designed to work with almost any FDM based 3D printer, replacing the molten plastic extruder. It works by forcing material out of reusable, affordable and easily available syringes, through a feed tube, and finally an extruder tip mounted to the printer head carriage.

Another paste extruder, the Plastruder, dates back several years. In its many different versions, it was

als such as silicone, epoxies, organics, cheese and chocolate.

▼ 3D Printed Christmas Cookies. Ralf Holleis - Unfold.



⁷ Alec. «The Edible Growth Project: a study into sustainable, healthy 3D printed food» [en línia]. 3ders.org, 2014. [Consulta: 8 gener 2015]. Disponible a: http://www.3ders. org/articles/20141006-the-edible-growth-project-astudy-into-sustainable-healthy-3d-printed-food.html

^{8 &#}x27;3D Printer that Prints in Chocolate Now Available! [online], 3Dprintplan.com, 2012 [Accessed: 8 January 2015]. Available at: http://www.3dprintplan. com/2012/01/26/3d-printer-that-prints-in-chocolatenow-available/

While it is by far the most common, extrusion-based fabrication is not the only process used to3D print with food. Along with sintering and binder jetting experiments, Laser Cooking⁹ is novel cooking technology that uses a laser cutter as a dry-heating device. In general, dry-heat cooking heats the whole surface of an ingredient, while a laser cutter heats a small spot of the surface in a very short time.

Alternatively, another 'subtractive' digital fabrication technology such as CNC milling has been implemented in the Icepop Generator, a concept machine created by Melt Icepop, based in the Netherlands. Placed in a freezer, it works as a mechanical ice sculptor, using a drill that travels back and forth across three axes. The design is thus carved out of a block of ice, with a fourth axis used to rotate the ice in order to create more complex figures.

The US Army in particular is very interested in the possible applications of food 3D printing on the battlefield. As the army website reveals, as head of a research team within the Combat Feeding Directorate (CFD,) food technologist Lauren Oleksyk is investigating 3D printing applications for food processing and development. One possible application is ultrasonic agglomeration, which binds particles together by shooting ultrasonic waves at them. This approach affords great flexibility when it comes to printing a wider variety of meals, adding several supplementary options to a soldier's menu.

Edible Materials

In 2013 designer Janne Kyttanen, one of the very first visionaries of consumer 3D printing applications over a decade ago, produced plastic prototypes of 3D printed pasta, cereal and even hamburgers to prove the point that 3D printing technologies are capable of transforming the way we eat. Kyttanen is convinced that once we are able to easily assemble the elements that compose our foods we shall use



▲ Food is the next frontier of 3D printing. Janne Kyttanen

the capabilities of 3D printers to make food into the most amazing and customised shapes imaginable. He goes so far as to predict that the future of food 3D printing really is the Star Trek replicator, where a machine will assemble molecules in combinations that can yield tasty and nutritional meals.

Even before moving on to molecules, though, pasta has been offering researchers plenty of possibilities with which to experiment. This includes Barilla's previously mentioned PrintEat contest and TNO's pasta 3D printer, as well as a further development of the Fab@home project developed at Cornell University. In this new iteration, Hod Lipton's team used the 3D printer to assemble ramen noodles in a variety of artistic shapes.¹⁰

Perhaps the most common use for pasta, albeit a different type of pasta known as dough, is for pizza. Pizza itself is an additively made product: the first layer being the pasta, the second being the tomato sauce, third the mozzarella cheese, then toppings and so on. Built by four mechanical engineering students at the Imperial College of London, the F3D printer is capable of manufacturing and cooking a regular Margherita pizza in just about twenty minutes. Using three different syringes it extrudes dough flour, tomato purée and cream cheese.

The US Space Administration NASA knows that 3D printing is the key to long term space missions as it would allow astronauts to carry along just the raw

9 Kentaro Fukuchi, Jo Kazuhiro, Akifumi Tomiyama Shunsuke Takao, 'Laser Cooking: A novel culinary technique for dry heating using a laser cutter and vision technology,' in CEA'12. Proceedings of the ACM Multimedia 2012 Workshop on Multimedia for Cooking and Eating Activities, ACM, New York, 2012, pp. 55-58

materials and the CAD designs for every replacesign Week in 2014. Titled Till You Stop, the project's ment part they could possibly need (instead of carunderlying goal is the exploration of a new kind of rying every single one of the actual parts that might personalised food manufacturing, where the conbreak). For this reason a 3D printer was recently sumer's decision to say 'stop' defines the outcome delivered to the International Space Station and in of the design. future it may be used to prepare astronaut meals as well as tools. NASA awarded the Systems and Materials Research Consultancy of Austin, Texas, **Digital Gastronomy (Food Printers)** While all the previously mentioned projects are ama \$125.000 contract to develop a 3D printed food bitious and hold an incredible long term potential, system for long-duration space missions. NASA's Advanced Food Technology programme is inter-2015 is likely to be remembered as the year when ested in developing methods that will provide food the very first truly commercially available food 3D to meet safety, acceptability, variety, and nutritional printers will hit the market. Three different systems stability requirements for long exploration missions, will contend for the sceptre of most kitchen-ready while using the least amount of spacecraft resources food 3D printers: two of them are manufactured and crew time.11 by 3D Systems and have sugar and chocolate as the Chocolate and sweets still remain at once the main printing materials; the third is the Foodini, an ultimate and closest objective of food 3D printing. equally ambitious multi-food 3D printer designed While chocolate can be extruded through a heated and built by a Barcelona based start-up company syringe system, new technology implementations called Natural Machines. Others are already followare already looking at laser as a way to melt 3D ing in their footsteps.

printed chocolate powder and form three-dimen-Announced early in 2014, the Chefjet originates sional geometries, as was done by four mechatronic from a project carried out by The Sugar Lab design engineering students at the University of Waterloo, studio based in Los Angeles. The two-person studio developed a machine that implemented a technology 3D Chocolateering. Much like the previously mentioned CandyFab project, their machine consists of very similar to Zcorp's, except that it used water ina sintering system that uses laser to selectively melt stead of glue as a binder for the sugary powder. The powdered chocolate. Since laser sintering does not patents owner, 3D Systems, found it more convenient require the presence of supporting structures, this to purchase the studio rather than to sue them, and allowed for the creation of highly complex geometthe Chefjet was the result of this alliance. It is meant rical figures. For the students it was also an exercise to be the first in an entirely new, kitchen-ready catein creating a low-cost sintering system, given that gory of 3D printers for food. The first two printers in current laser sintering machines cost over €200.000. the series are the monochrome, countertop ChefJet While creating the 3D printed sweets is a big 3D printer and the full-colour, larger format ChefJet part of the process, much like in industrial and Pro 3D printer. Destined to the professional baker, consumer 3D printing, the finish is just as imporpastry chef, mixologist and restaurateur, these printtant as the proverbial icing on the cake. The Vieners allow the creation of custom edible geometries na-based design studio mischer'traxler presented a and will be made available with ChefJet printable digital, automatic cake decorator at the Vienna Dematerials for a variety of recipes, including sugar, different flavoured sweets and milk chocolate.

Focusing specifically on chocolate manufacturing, the Cocojet is the result of 3D Systems' partner-

¹⁰ A. J. Jacobs, 'Dinner is Printed' [online], The New York Times, New York, 2013. [Accessed: 8 January 2015]. Available at: http://www.nytimes.com/2013/09/22/ opinion/sunday/dinner-is-printed.html?pagewanted=all


^{11 &#}x27;3D Printing: Food in Space' [online], NASA.gov, 2013 [Accessed: 8 January 2015]. Available at: http://www nasa.gov/directorates/spacetech/home/feature_3d_ food.html#.VK55fiuG98E



▲ Food Form 3D by Robots in Gastronomy. Robots in Gastronomy.

WHAT IS NEEDED TO PRINT FOOD?		
Babe		Ċ.
TRUSH POOD	CUSULS	FOODINI
	HOW DOES FOODINI WORK?	JL.
BOOD	long	Ū
Choose fresh ingredients	Prepare food for capsules (cook ingredients if necessary)	Put prepared food inside capsules
N.	(con agreement a more any)	mate expense
(Ē)		[Ţ]
	wait	
Load capusules	Start printing	Printing
2		101
• Does the printed food need to be cooked	No	Eat and
prior to eating?	Yes Cook	enjoy!

▲ 3D Printer Foodini: how it works. Natural Machines.





Foodini by Natural Machines. Natural Machines.

ship with Hershey, a global leader in chocolate and confectionery. This is a standard machine based on 3D Systems' own version of FDM technology, which the company refers to as Plastic Jet Printing (PJP). In fact, the Cocojet is a modified version of 3D Systems' Cube Pro 3D printer for plastic filament.

The Foodini 3D printer is perhaps the most revolutionary and promising of all the commercial 3D printers. It uses a syringe-based system to extrude a series different paste materials (anything from dough to chopped meat) and the reason why it is so revolutionary is the company's approach. The underlying idea is that, by mixing healthy base ingredients, the Foodini will be able to robotically prepare healthy home-cooked meals for those whose lives are so full that they have no time left for cooking anything. Developed in collaboration with Elisava Barcelona School of Design and Engineering, the Natural Machines device can use six capsules of different materials, allowing much more complicated foodstuffs to be made. It also has a built-in heater to keep the food warm during the printing process. The current projected retail price will be around \$1,000.

Robots in Gastronomy (RIB), also based in Barcelona, is a global hub for culinary experimentation. Its research and design group focuses on the intersection of technology and gastronomy. Led by Luis Fraguada, the team includes Michelin star chefs, industrial designers, interaction designers and highend kitchen equipment distributors. The group's research has culminated in the creation of the Food Form 3D, a computer numerically controlled deposition robot capable of 3D printing edible materials. The aim of the group is not to industrialise the kitchen as much as to provide tools of invention and innovation.

On the subject of fusing technology and cooking, als. The aim of the group is not to industrialise the especially in Catalonia, one cannot but mention kitchen as much as to provide tools of invention and molecular gastronomy techniques. Some of the elements that characterise molecular gastronomy pro-Together with 3D Systems, one company that is cesses, such as the use of sodium alginate to induce very keen on conquering the consumer public with the jellification and solidification of liquids, can be its 3D printers is XYZ Printing. The firm's newest used in extrusion-based digital fabrication processes sub-\$2,000 printer, introduced at the Consumer and even have applications in the field of bio-print-Electronics Show in Las Vegas in January 2015, is ing (3D printing of human tissues). The evolving expected to come on the market in the second half combination of molecular gastronomy technologies



▲ Full-colour 3d printed sugar confection made with ChefJet pro. 3D Systems.

"Developed in collaboration with ELISAVA, the Natural Machines device can use six capsules of different materials, allowing much more complicated foodstuffs to be made"

of the year. It is capable of 3D printing dough-based foods that, once cooked, can turn into pastries, cakes and more.

Molecular Gastronomy

and processes is likely to drive us closer to the Star Trek replicator.

Based in Cambridge, Dovetailed got ahead by developing a 3D fruit printer by combining a digital print head and the spherification process of molecular gastronomy. It uses sodium alginate to create caviar-like gelatinous 'bubbles' with a liquid interior from fruit juice. The first experiment carried out by Dovetailed consisted in using strawberry-flavoured juice to create a series of caviar-like bubbles, which were then assembled to form a strawberry-flavoured 3D printed fruit that looked just like a raspberry.

As curious as the Dovetailed process may be (the flavour is still not quite entirely satisfactory, but that may be an issue pertaining to molecular gastronomy rather than to 3D printing), the final frontier in molecular food assembly is meat manufacturing. Intensive animal farming is not only increasingly perceived as an extremely cruel practice but is also a major cause of global warming and depletion of the world's hydric resources. A company called Modern Meadow¹² applies the latest advances in tissue engineering to the development of novel biomaterials to address some of these pressing global challenges. It has thus developed cultured leather and meat products which require no animal slaughter and much lower inputs of land, water, energy and chemicals.

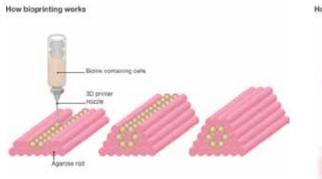


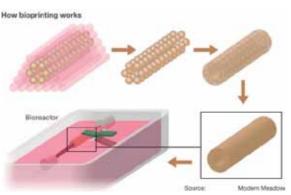
▲ 3D fruit printer. Dovetailed

Set up by father-son team Gabor and Andras Forgacs, this start-up company is making artificial raw meat using a 3D bio-printer. In order to bio-engineer meat, scientists first harvest stem cells, i.e. cells capable of turning into any type of the animal's cells, through the common procedure of the biopsy. As scientists feed and nurture them, these cells are also able to replicate themselves many times and grow into strands. They are then inserted into a bio-cartridge to be 3D-printed into the desired shape to form living tissue, which has the exact same biological composition of meat from a live cow. Roughly 20,000 of these strands are required to make the normal sized hamburger created by Dutch scientist Mark Post from the University of Maastricht to show that meat grown in a Petri dish might one day become a true alternative to meat from livestock.

Another group working along the same lines is Future Food, an Internet initiative based in Austria

▼ Modern Meadow. How bio-printing works. Left: Bio-ink containing various types of cell is printed into moulds made from agarose gel. Right: After several days the bio-ink fuses and the agarose support is removed. The tissue is put into a bioreactor and given low frequency stimulation to mature the muscle fibres.





that seeks to build a global awareness regarding real alternatives to animal derived products. They explain that these products can be divided into two groups. The first is described as including vegetarian meat, non-dairy milk drinks and egg replacements, all of which are products that simulate or copy animal derived products.

The second is in-vitro meat or cultured meat, foodstuffs that are made of actual meat produced without the use of animals. While the possibility of a synthesised in-vitro grown burger may not be tempting to many, much of its real appeal to consumers will be determined by the appearance of the artificial meat. Future 3D printers will be able to assemble easily digestible foods, not only maintaining the shape and taste of the real thing, but also able to be strengthened with specific nutrients and shaped to be visually appealing. In nursing homes it is estimated that up to 60% of patients suffer from a condition called dysphagia, which makes it difficult and even dangerous for them to swallow their food. As a result they are often fed porridge-like food that has been puréed and blended from a variety of ingredients. Scientists at Biozoon Food Innovations in Germany participating in the PERFORMANCE project funded by the European Union are working on reconstructing food servings into a more digestible form that is also appetising to the eye, such as a chicken fillet that may be cooked, puréed and strained and its liquid then used to produce a jellified portion of chicken that can be safely digested. The three-year PERFOR-MANCE¹³ project hopes to develop food 3D printer technology and specialised texturing systems to produce safe and appetising meals.

The 3D printer will work in the same way as an ink-jet printer, using capsules filled with liquefied food: one for vegetables, one for meat and one for carbohydrates. It will create the first layer of the



A burger made from Cultured Beef. David Parry / PA Wire

food, for example, the two-dimensional form of a chicken wing, with liquid from the meat cartridge, shaped by the 48 nozzles in the printer head. A jellification agent, currently under development, will be added to the liquid in the cartridges. Layer after layer, the desired shape will be applied to the food, which may be that of a chicken wing and yet have any desired flavour.

"In order to bio-engineer meat, scientists first harvest stem cells, i.e. cells capable of turning into any type of the animals cells, through the common procedure of the biopsy"

¹² Francoise Marga, Modern Meadow, 'Engineered Comestible Meat' [online], United States Department of Agriculture 2012 [Accessed: 8. January 2015] Available at: http://www.reeis.usda.gov/web/ crisprojectpages/0228895-engineered-comestible-meat html

¹³ Damien Pearse, 'Transforming Mealtimes with 3D-Printed Food' [online], Horizon. The EU Research & Innovation Magazine 2014 [Accessed: 8 January 2015] Available at: http://horizon-magazine.eu/article/transformingmealtimes-3d-printed-food_en.html

Conclusions

The aim of Future Food organisation, shared by other similar initiatives, is to bring animal suffering, environmental pollution, starvation and health risks to an end by ceasing to use billions of domestic animals as meat, milk and egg machines, replacing these products with other healthier products obtained thanks to more environmentally-friendly and ethical means.

Traditional production of meat, milk and eggs from animals puts far more strain on the environment than any other kind of food production. As a result of the increasing world population and the steadily decreasing amount of agricultural land, mankind needs to find viable solutions to satisfy its alimentary demands. Around 55 billion chickens, turkeys, pigs, cows, sheep and ducks are killed and slaughtered yearly throughout the world. There is a discrepancy between science and awareness of animal welfare in society on one hand, and the practice of industrialised livestock farming on the other.

Eating animals means that the food chain starting with plants and ending with human beings—is extended, as a result of which a lot of food that could be used to feed people is wasted. Paradoxically, the over-consumption of meat is increasingly regarded as one of the major causes of many typical complaints, including cancer and heart disease.

The Food and Agriculture Organization of the United Nations (FAO) estimates that the demand for meat will increase by over two-thirds in the next forty years and that current production methods will cease to be sustainable. In the near future, meat and other staple foods are likely to become expensive luxury items thanks to the increased demand on crops for meat production. That is, unless we find a sustainable alternative.

Livestock contributes to global warming through unchecked releases of methane, a greenhouse gas twenty times more potent than carbon dioxide. The increase in demand will significantly increase levels of methane, carbon dioxide and nitrous oxide and cause a loss of biodiversity.

Along with appearance, taste is likely to be an important key for the success of future foods and, at the same time, one of the biggest challenges. Will we stomach it? Our eyes are typically bigger than our bellies and, as we have seen, printed meat could be manufactured in familiar shapes and textures, so therefore our palate will be a dominant factor.

Future Food believes that artificial or 'bioficial' food products will necessarily be cheaper than conventional meat, milk and eggs derived from animals. They will also be potentially healthier than animal products, with a number of additional benefits directly related to the possibility of tailoring meals.

Restaurants might be able to tap information about their diners' medical history, dining habits and exercise regimens, then whip up meals to precisely suit their health needs, even before they're ordered. 'In five years 3D printed food will be served in nursing homes,' says researcher Kjeld van Bommel of TNO. TNO is also working on a 3D printer that makes puréed food attractive for patients with chewing and swallowing problems. 'These people can now get real food on their plate. With a knife and fork they feel enabled. They could eat better and enjoy an improvement in their quality of life,' says van Bommel. 'It should also be possible that the 3D printers customize meals to meet their specific needs, for example by integrating calcium for patients who suffer from bone deficiencies.'

As has been the case in every application of 3D printing, one of its greatest promises is the customisation of production. In the food sector, this entails the virtually new concept of truly personalised nutrition. The elderly, the youngest and those who suffer from disabilities and health deficiencies will be the first to benefit from tailor-made foods, and in a second phase these benefits may be extended to humanity as a whole. This will, of course, entail a carefully balance of the requirements for a more healthy and sustainable way of life with the human need for a more traditional culinary culture, which coincides with TNO's vision of future 3D-printed meals made up of alternative food ingredients including algae, duckweed, grass, lupine seeds, sugar-beet leaves and insects. cannibal snacks, steaks knitted like scarves and seethrough sushi grown under perfectly controlled conditions, for example. The race is on, especially if you see the announcement that could materialise the Nestlé Iron

nouncement that could materialise the Nestlé Iron Man project, with which the food giant intends to While there is little doubt that it will produce benefits for the world as a whole, it remains debatdevelop its own version of the replicator within five able whether 3D-printed food can actually be inteto ten years. Described as 'the next microwave', the grated in the global supply chain. The question is machine in development at the Nestlé Institute of whether 3D-printed meat can actually become an Health Sciences is a system that can test people's economically viable solution and whether consumhealth requirements and work out the nutrients that are missing from their diets; eventually it will lead ers will accept it. The public will want to know whether printed to a machine capable of producing tailored supplefoods are safe for human consumption. As is often ments or even food. If in doubt, just keep an eye on the case, many practices that seem remote or even the near future.

The public will want to know whether printed foods are safe for human consumption. As is often the case, many practices that seem remote or even alien to current generations may turn out to be quite natural for future generations, particularly if their benefits are proven. Multinational interests and conflicts of interest may raise doubts on the benefits of such new practices in the field of food printing, however it remains undeniable that the current state of industrial animal farming is no longer sustainable.

Consumers will quite likely demand appropriate protection to ensure that the development of printed food neither limits their access to organic produce nor contaminates it. It is reasonable to assume that most of them will want to decide whether they eat 'real' meat or try printed meats, therefore labelling regulations will be important.

To further understand the possibilities that lie ahead, Next Nature published the *In Vitro Meat Cookbook*.¹⁴ Using the cookbook format as a storytelling medium, the publication visually explores the new food cultures that laboratory-grown meat might create, approaching the subject from the points of view of design and engineering, but also from societal and ethical perspectives, and suggests we think of revived dodo wings, meat paint or meat ice cream,

117

¹⁴ Koert Van Mensvoort, Hendrik-Jan Grievink, *The In Vitro Meat Cookbook*, Next Nature Network / BIS Publishers, 2014.