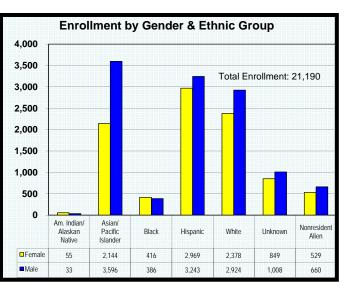
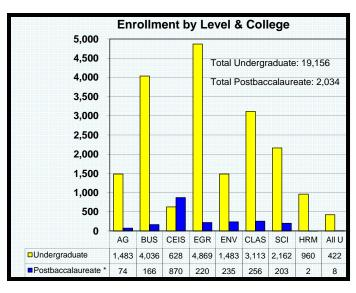
California State Polytechnic University, Pomona

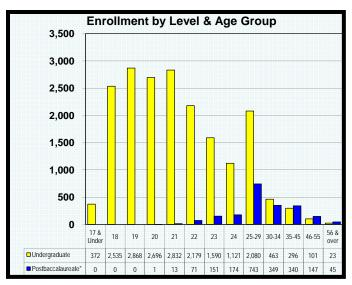
Fall 2008

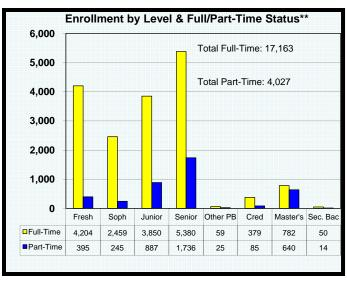
http://www.csupomona.edu/~irap

University Enrollments









^{* &}quot;Postbaccalaureate" includes Master's and credential students, students seeking a second bachelor's degree, and other postbaccalaureates.

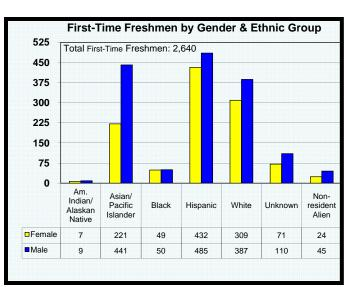
^{**} Full-time status for undergraduates is 12 or more units; for all other students, full-time is 8 or more units. SOURCE: IRAP Enrollment Census File (ERSS), Fall 2008; 12/11/2008.

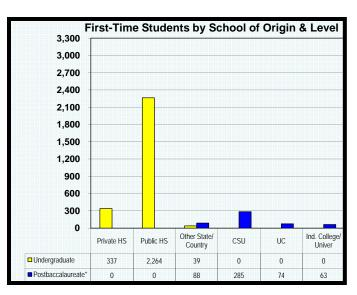
California State Polytechnic University, Pomona

Fall 2008

http://www.csupomona.edu/~irap

First-Time Student Characteristics





First-Time Freshmen Average GPA/SAT Profile

COLLEGE	Number of Students	Avg. HS GPA	Avg. SAT
Agriculture	222	3.38	1017
Business Administration	330	3.19	1015
Collins School of Hospitality Mgt.	98	3.24	1044
Education and Integrative Studies	49	3.25	896
Engineering	779	3.37	1092
Environmental Design	159	3.57	1109
Letters, Arts & Social Sciences	352	3.21	1006
Science	317	3.32	1075
All University	334	3.17	1002
Total	2,640	3.30	1047

^{* &}quot;Postbaccalaureate" includes Master's and credential students, students seeking a second bachelor's degree, and other postbaccalaureates.

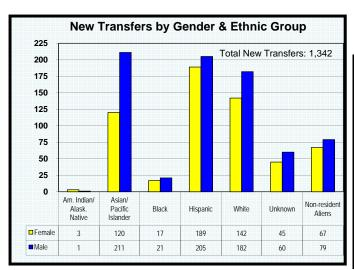
SOURCE: IRAP Enrollment Census File (ERSS), Fall 2008; 12/11/2008.

California State Polytechnic University, Pomona

Fall 2008

http://www.csupomona.edu/~irap

New Transfer Characteristics



New Transfers by Type of Source Institution

TYPE OF SOURCE INSTITUTION	Number of Students
ccc	1,217
CSU	35
UC	18
Independent College/University	21
Other state/country	51
Total	1,342

New Transfers by College & Average Transfer Units Earned

COLLEGE	Number of Students	Avg. Transfer Units Earned	Avg. Transfer GPA Earned
Agriculture	103	117	3.05
Business Administration	337	113	3.01
Collins Hospitality Management	88	115	2.91
Education and Integrative Studies	44	104	2.85
Engineering	311	124	3.01
Environmental Design	122	118	3.20
Letters, Arts & Social Sciences	209	106	2.92
Science	128	119	2.98
Total	1,342	115	3.00

California State Polytechnic University, Pomona

Fall 2008

http://www.csupomona.edu/~irap

Average Class Size by College & Level

COLLEGE	Undergraduate	Graduate
Agriculture	31	8
All University	17	
Business Administration	38	16
Collins School of Hospitality Mgt.	43	
Education and Integrative Studies	31	22
Engineering	27	15
Environmental Design	37	18
Letters, Arts & Social Sciences	37	13
Science	37	13
Overall University Average	35	16

NOTE: "Class" is based on the definition of "class section" used in the Common Data Set. SOURCE: Class Schedule (Extracted on 12/11/2008), Fall 2008; *IRAP*,12/11/2008.

California State Polytechnic University, Pomona

Fall 2008

http://www.csupomona.edu/~irap

Credential Type by Gender & Ethnic Group

		CREDENTIAL TYPE				
ETHNIC GROUP	GENDER	Administrative	Multiple Subject	Single Subject	Specialist	Ethnic Group Total
	F	0	1	0	0	1
American Indian/Alaskan	М	0	1	0	0	1
Native	Total	0	2	0	0	2
	F	5	15	14	6	40
Asian/ Pacific	М	2	1	14	0	17
Islander	Total	7	16	28	6	57
	F	5	5	6	2	18
	М	1	0	2	3	6
Black	Total	6	5	8	5	24
	F	31	55	28	20	134
	М	9	3	25	7	44
Hispanic	Total	40	58	53	27	178
	F	23	39	35	21	118
	М	7	9	20	9	45
White	Total	30	48	55	30	163
	F	7	11	6	1	25
	М	3	0	6	1	10
Unknown	Total	10	11	12	2	35
	F	0	2	1	1	4
	М	0	0	0	0	0
Non-resident Alien	Total	0	2	1	1	4
Credential Type Total	F	71	128	90	51	340
	М	22	14	67	20	123
	Total	93	142	157	71	463

SOURCE: IRAP Enrollment Census File (ERSS), Fall 2008; 12/11/2008.