NASA/CR-2003-208933



# To Create Space on Earth: The Space Environment Simulation Laboratory and Project Apollo

Lori C. Walters, Ph.D. University of Central Florida

### The NASA STI Program Office . . . in Profile

Since its founding, NASA has been dedicated to the advancement of aeronautics and space science. The NASA Scientific and Technical Information (STI) Program Office plays a key part in helping NASA maintain this important role.

The NASA STI Program Office is operated by Langley Research Center, the lead center for NASA's scientific and technical information. The NASA STI Program Office provides access to the NASA STI Database, the largest collection of aeronautical and space science STI in the world. The Program Office is also NASA's institutional mechanism for disseminating the results of its research and development activities. These results are published by NASA in the NASA STI Report Series, which includes the following report types:

- TECHNICAL PUBLICATION. Reports of completed research or a major significant phase of research that present the results of NASA programs and include extensive data or theoretical analysis. Includes compilations of significant scientific and technical data and information deemed to be of continuing reference value. NASA's counterpart of peer-reviewed formal professional papers but has less stringent limitations on manuscript length and extent of graphic presentations.
- TECHNICAL MEMORANDUM. Scientific and technical findings that are preliminary or of specialized interest, e.g., quick release reports, working papers, and bibliographies that contain minimal annotation. Does not contain extensive analysis.
- CONTRACTOR REPORT. Scientific and technical findings by NASA-sponsored contractors and grantees.

- CONFERENCE PUBLICATION. Collected papers from scientific and technical conferences, symposia, seminars, or other meetings sponsored or cosponsored by NASA.
- SPECIAL PUBLICATION. Scientific, technical, or historical information from NASA programs, projects, and mission, often concerned with subjects having substantial public interest.
- TECHNICAL TRANSLATION. Englishlanguage translations of foreign scientific and technical material pertinent to NASA's mission.

Specialized services that complement the STI Program Office's diverse offerings include creating custom thesauri, building customized databases, organizing and publishing research results . . . even providing videos.

For more information about the NASA STI Program Office, see the following:

- Access the NASA STI Program Home Page at *http://www.sti.nasa.gov*
- E-mail your question via the Internet to help@sti.nasa.gov
- Fax your question to the NASA Access Help Desk at (301) 621-0134
- Telephone the NASA Access Help Desk at (301) 621-0390
- Write to: NASA Access Help Desk NASA Center for AeroSpace Information 7121 Standard Hanover, MD 21076-1320

NASA/CR-2003-208933



# To Create Space on Earth: The Space Environment Simulation Laboratory and Project Apollo

Lori C. Walters, Ph.D. University of Central Florida

National Aeronautics and Space Administration

Johnson Space Center Houston, Texas 77058-3696

February 2003

### ACKNOWLEDGMENTS

Many individuals assisted during the research phase of this project: I would like to thank Michael Clark, Robert Emeigh, Pete Gist, James McLane, Joe Pouzar, Reagan Redmond, Raymond Sanders, and Donald Thorson for their wealth of knowledge and materials regarding SESL. A special note of gratitude to Mary Halligan of CTSD for her never-ending patience with a researcher. Finally, I thank the ASEE and William A. Larsen and Glen Swanson of the JSC History office for the opportunity to document the contribution of SESL to Project Apollo.

Available from:

NASA Center for AeroSpace InformationNational Technical Information Service7121 Standard5285 Port Royal RoadHanover, MD 21076-1320Springfield, VA 22161This report is also available in electronic form at http://techreports.larc.nasa.gov/cgi-bin/NTRS

	Page
Introduction	1
Sputnik and the Origins of NASA	2
The Road to Apollo	3
Creation of the Manned Spacecraft Center	6
Vacuum Chambers Before SESL	8
Design and Construction	11
Chamber B – Gemini Testing Begins	24
Chamber A – Apollo Block I – S/C 008 Testing	26
Apollo 204	32
Chamber A – Apollo Block II – 2TV-1 Testing	33
Chamber B – Lunar Module LTA-8 Testing	38
Lunar Support Testing	42
Skylab Support	46
Post-Apollo Problems	48
Epilogue	52

### Contents

### To Create Space on Earth: The Space Environment Simulation Laboratory and Project Apollo

#### Introduction

Few undertakings in the history of humanity can compare to the great technological achievement known as Project Apollo. It is estimated that five hundred million persons sat transfixed in front of television sets as Neil Armstrong ventured onto the lunar surface in July 1969.<sup>1</sup> Apollo 11 achieved President John F. Kennedy's May 1961 pledge of landing men on the Moon by the close of the decade. Among those who witnessed Armstrong's flickering television image were thousands of people who had directly contributed to this historic moment. Amongst those in this vast anonymous cadre were the personnel of the Space Environment Simulation Laboratory (SESL) at the Manned Spacecraft Center (MSC) in Houston, Texas.

SESL houses two large thermal-vacuum chambers with solar simulation capabilities.<sup>2</sup> At a time when NASA engineers had a limited understanding of the effects of extremes of space on hardware and crews, SESL was designed to literally create the conditions of space on Earth. With interior dimensions of 90 feet in height and a 55-foot diameter, Chamber A dwarfed the Apollo command/service module (CSM) it was constructed to test.<sup>3</sup> The chamber's vacuum pumping capacity of 1 x  $10^{-6}$  torr can simulate an altitude greater than 130 miles above the Earth.<sup>4</sup> A "lunar plane" capable of rotating a 150,000-pound test vehicle 180 deg replicates the revolution of a craft in space.<sup>5</sup> To reproduce the temperature extremes of space, interior chamber walls cool to -280°F as two banks of carbon arc modules simulate the unfiltered solar light/heat of the Sun.<sup>6</sup>

<sup>&</sup>lt;sup>1</sup> "Thirtieth Anniversary of Apollo 11: 1969-1999" [http://nssdc.gsfc.nasa.gov/planetary//lunar/apollo\_11\_30<sup>th</sup>.html]; Shepard, Alan and Deke Slayton, *Moonshot* (Atlanta: Turner Publishing, Inc., 1994), 244. The U.S. Census Bureau International Data Base estimates the mid year 1969 world population at 3.6 billion, suggesting 14% of the world's population witnessed the event live.

<sup>&</sup>lt;sup>2</sup> SESL is pronounced "Cecil."

<sup>&</sup>lt;sup>3</sup> "Thermal Vacuum Laboratories: User Guide," NASA JSC, March 23, 1981, 7; see http://www.cr.nps.gov/history/ online\_books/butowsky4/space18.htm

<sup>&</sup>lt;sup>4</sup> James C McLane, <u>Apollo Experience Report: Manned Thermal-Vacuum Testing of Spacecraft</u>, NASA JSC, March 1974, NASA Technical Note, NASA TN D-7610, March 1974, 7, see http://www.lib.rpi.edu/dept/library/html/ Archives/access/inventories/87-12/87-12\_Appendix\_D1.html; Aleck C. Bond <u>Lecture on Space Environment</u> <u>Simulation</u>, University of Tennessee Space Institute, November 10, 1970, pg. 23.

<sup>&</sup>lt;sup>5</sup> McLane, <u>Apollo Experience</u>, 7. Currently, lunar plane rotation capabilities are inactive.

<sup>&</sup>lt;sup>6</sup> Ibid. Solar simulation banks for Apollo tests were located on the top and side of the chamber.

While significantly smaller in size, 26 feet in height with a 25-foot diameter, one cannot underestimate the contribution of Chamber B to the human space effort.<sup>7</sup> With capabilities similar to that of Chamber A, save a non-rotating lunar plane, early Chamber B tests included the Gemini modular maneuvering unit (MMU), Apollo extravehicular activity (EVA) mobility unit (EMU) and the lunar module (LM). Since Gemini astronaut Charles Bassett first ventured into the chamber in 1966, Chamber B has assisted astronauts in testing hardware and preparing them for work in the harsh extremes of space.

#### Sputnik and the Origins of NASA

A thin plume of orange rising into the Soviet sky on 4 October 1957 carried aloft humankind's first artificial satellite. The 22-inch sphere called "Sputnik," in its purest form, was an incredible technological achievement that all of humanity should have taken pride in. Instead, it marked the beginning of a new phase in the Soviet-American Cold War power struggle—national prestige now included the heavens. The faint, constant beeps of Sputnik I bewildered an American public who had firmly believed their technological superiority could never be surpassed. Public bewilderment gave way to instances of panic in the wake of Sputnik II, launched one month later on November 3. With Sputnik II, not only had the Soviets successfully placed a living creature into Earth orbit, the payload weight of 1,121 pounds was staggering. Public concerns regarding the threat of atomic annihilation had existed since Soviet detonation of an atomic bomb in 1949. However, U.S. defense officials assured civilians that the threat from Soviet bombs was survivable, given the time frame from bomber detection to payload delivery. The payload capacity of the Sputnik II booster intensified public fears of Soviet warhead delivery from within hours to within minutes.

In Washington, D.C., critics charged that the U.S. educational system failed to stress the same fundamentals in science and mathematics as the Soviet system. Without a solid core of new scientists and engineers, the American way of life was in danger of being overrun by the ambitious "Reds." The National Defense Education Act of 1958 allocated nearly \$1 billion to increase emphasis on science, mathematics, and foreign language in elementary, secondary, and collegiate education. American school children needed to be as versed in algebraic formulas as they were in baseball batting averages, if the United States hoped to surpass Sputnik. For the

<sup>&</sup>lt;sup>7</sup> "Thermal Vacuum Guide," 9.

nation's future space endeavors, the National Defense Education Act provisions would assist in the education of many who were involved in Project Apollo and subsequent programs.

Education in the sciences was only a portion of the federal response to the Soviet technological coup. President Dwight D. Eisenhower faced criticism that his policy of "fiscal responsibility" had hindered the military's ability to develop intercontinental ballistic missiles (ICBMs). Senate Majority Leader Lyndon Baines Johnson (D-Tex) opened a subcommittee of the Senate Armed Services Committee to review the nation's missile and space programs. Eisenhower partially succumbed to mounting political pressures by loosening budgetary purse strings to permit an increase in dollars allocated for missiles. However, Eisenhower was steadfast in his desire for the peaceful, non-military exploration of space. Under the guidance of the Eisenhower Administration and Congress, the National Aeronautics and Space Act of 1958 formally established the National Aeronautics and Space Administration (NASA), setting forth "the policy of the United States that activities in space should be devoted to peaceful purposes for the benefit of all mankind." <sup>8</sup> The President appointed Dr. T. Keith Glennan as the first Administrator of NASA. Through this infant civilian agency, the nation placed its hopes of regaining its tarnished technological leadership role and simultaneously limiting the expansion of blatant Cold War militarization into the new frontier of space.

#### The Road to Apollo

The creation of a civilian space agency did not instantly squash the U.S. military's desire to control or, at the very least, directly participate in crewed spaceflight. The United States Air Force (USAF) coveted the Man in Space Program, as it believed the program to be a natural extension of its mission. The USAF had been working toward placing a human in space with its X-series of winged rocket planes. Thus, when it became apparent the fastest way to surpass the Soviets and put a human in space was through the placement of a human payload on a ballistic missile, the USAF lobbied for this assignment as well. President Eisenhower, the former military hero of World War II, now had to decide whether human space travel should continue as a natural extension of the USAF, become a prime directive of the newly created NASA, or be shared. From a propaganda standpoint, as the leader of the Free World, United States entry into

<sup>&</sup>lt;sup>8</sup> National Aeronautics and Space Act of 1958, Public Law No. 85-568, as Amended. Section 102 (a). Available on line at http://www.hq.nasa.gov/ogc/spaceact.html#POLICY.

crewed spaceflight would have to be a civilian effort. While the new astronaut corps comprised military test pilots, the overall program would be under the control of NASA.<sup>9</sup>

The human spaceflight effort had been set forth and created as an entity within NASA. Under the direction of Dr. Robert R. Gilruth, the newly formed Space Task Group (STG) was charged with placing humans into orbit. STG set the parameters and goals for America's first civilian crewed foray into space with Project Mercury. The creation of STG had implications far beyond its autonomy within the NASA contingent at Langley Research Center. Those activities that comprised the group's organizational nucleus at Langley essentially became the MSC in Houston, Texas—with Robert R. Gilruth serving at its first director.<sup>10</sup>

While STG designed the human payload capsule of Project Mercury, the development of new and wholly civilian boosters was an impossible task, as NASA sought the most expedient route in placing an American into space. It was necessary for this civilian agency to rely on the military—specifically the Redstone surface-to-surface intermediate range ballistic missile technology under the control of the Army Ballistic Missile Agency and the still yet-to-beperfected USAF Atlas ICBM. Together, Redstone and Atlas served as the launch vehicles for all six crewed Mercury missions. The Air Force Missile Test Center at Cape Canaveral, Florida, supported all crewed launches.

By 1959, when NASA/STG established a liaison office at Cape Canaveral, the Cape served as the nation's premier launch test facility. Subsequently, support and administrative space at the Cape became scarce and use of actual launch facilities highly competitive among the various military branches and NASA. The USAF assigned Hangar S for STG Mercury preflight use and complexes 5/6 and 14 for Mercury Redstone and Mercury Atlas launches, respectively. Cape Canaveral also served as the Mission Control Center for all crewed missions before Gemini 4.

Despite the political pressures, President Eisenhower steadfastly refused to engage in an outright "race" with the Soviet Union in both the development and stockpiling of ICBMs or in human spaceflight. Although NASA announced the selection of the seven Mercury astronauts on 9 April 1959 with tremendous media fanfare, the Eisenhower Administration did not harbor serious designs to implement a long-range crewed lunar landing program once Project Mercury

<sup>&</sup>lt;sup>9</sup> Walter A. McDougall, *The Heavens and the Earth: A Political History of the Space Age* (Baltimore: Johns Hopkins University Press, 1985), 200.

<sup>&</sup>lt;sup>10</sup> Henry C. Dethloff, *Suddenly Tomorrow Came ... A History of the Johnson Space Center*, SP-4307 (Houston: NASA Johnson Space Center, 1993), 19; Robert B. Merrifield, *Men and Spacecraft: A History of Manned Spacecraft Center*, 1958-1969, SP-4203, 2-2.

ended.<sup>11</sup> The presidential election of 1960 marked the ascendance of the Democratic Party to the presidency and, with this shift, a heightened drive toward ICBM development and the propaganda value of space. Throughout the 1960 campaign, candidate John Kennedy propagated a belief that the United States lagged behind the Soviets in the development and deployment of ICBMs. A belligerent tone toward the Communist nations continued to resonate in Kennedy's voice during his Inaugural Address—"We dare not tempt them [the Soviets] with weakness. For only when our arms are sufficient beyond doubt can we be certain beyond doubt that they will never be employed." <sup>12</sup>

His initial dealings with the Communist world presented Kennedy with a faltering political image at home and abroad. Within four months of his inauguration, the new President encountered a dogmatic Soviet Premier Nikita Khrushchev at their first meeting in Vienna, became embroiled in the ill-advised Cuban Bay of Pigs invasion, and faced a growing Communist threat in Laos. When the Soviet news agency TASS announced the Earth orbital flight of Yuri Gagarin on 12 April 1961, the Soviets technologically upstaged the United States just as they had done in 1957 with Sputnik. For STG and the Mercury Astronauts, Gagarin's flight brought disappointment and the realization that their reply to the Soviet orbital feat would be nothing more than a 300-mile suborbital hop from the Cape. *5 MAY 1961*—Lt. Commander Alan B. Shepard ascended for a 15-minute 32-second glimpse into the heavens. Although the U.S. had not achieved Earth orbit, an American could now claim space travel. In return, the American public, who had been enamored with the Mercury Seven since their introduction some two years earlier, transformed the brash Shepard into a national hero akin to the days of Charles Lindbergh.

The Kennedy Administration now sensed the opportunity to transform human spaceflight into the ultimate in Cold War braggadocio. *25 MAY 1961*—During a special address to Congress, President Kennedy publicly acknowledged a space "race" with the Soviets. He went on to assure the American people that space was an arena the Free World could not permit Soviet domination of and set forth his pledge for an American lunar landing by decade's end.<sup>13</sup> Project Apollo had been unveiled to the world. A bitterly disappointed Eisenhower declared Kennedy's lunar race was an unfortunate "stunt." As President, Eisenhower had gone to great pains to

<sup>&</sup>lt;sup>11</sup> Robert A. Devine, *Sputnik Challenge: Eisenhower's Response to the Soviet Satellite* (New York: Oxford University Press, 1993), 107.

<sup>&</sup>lt;sup>12</sup> John F. Kennedy, "Let the Word go Forth": The Speeches, Statements and Writings of John F. Kennedy, 1947-1963 (New York: Delacorte Press, 1988), 13.

<sup>&</sup>lt;sup>13</sup> Ibid, 173-174.

reduce the Cold War politicization of space and now, he believed Kennedy was attempting to shift public attention from his recent Cold War setbacks to the playing field of space.<sup>14</sup> Although Eisenhower's observations regarding Kennedy's motivations may have been highly accurate, the positive ramifications for human spaceflight were immediate.

#### **Creation of the Manned Spacecraft Center**

Since its inception, STG was an organization in search of an operational center—STG members were stationed at a variety of NASA centers and facilities. If human spaceflight were to become a long-range component of the nation's space plan, logic dictated the creation of a central hub for crewed affairs. In 1961, Congress provided \$60 million for the establishment of a human spaceflight laboratory in the 1962 NASA appropriations bill. The primary question in 1961 was where to locate this new NASA facility. Official criteria for site selection included: temperate climate, accessibility to barge traffic, reasonable proximity to a metropolitan area for labor and cultural support, nearby academic institution(s), a minimum 1,000-acre plot of land, and the existence of basic supporting infrastructure. With the resignation of Glennan in January 1961, the new NASA Administrator James E. Webb established a four-member committee to visit 23 candidate sites during late summer 1961.

The Houston, Texas, area fulfilled the requirements; in addition, land acquisition costs could be defrayed as Rice University offered use of 1,000 acres of pastureland near Clear Lake for the facility.<sup>15</sup> Public announcement of the Houston site selection was made 19 September 1961 with the understanding the facility would be "the command center for the manned lunar landing mission and all follow-on manned spaceflight missions." <sup>16</sup> Interim offices were set up throughout southeast Houston on a lease basis. Plans called to open the permanent facility by the close of 1963.

The task of transforming the cattle-trodden land near Clear Lake into the new training center for America's astronauts must have seemed almost as daunting as sending men to the

<sup>&</sup>lt;sup>14</sup> Michael R. Beschloss, The *Crisis Years: Kennedy and Khrushchev, 1960-1963* (New York: Edward Burlingame Books, 1991), 166.

<sup>&</sup>lt;sup>15</sup> In addition to fulfilling the technical criteria, Houston possessed political advantages for NASA. Congressman Albert Thomas (D-Tex) was Chairman of the House Appropriations Subcommittee responsible for NASA funding. As early as October 1958, Thomas supported the placement of a NASA facility in his home district of Houston; Vice-President Johnson hailed from Texas and was head of the Space Council; Speaker of the House Sam Rayburn (D-Tex) was also from Texas. The placement of a NASA facility in the home state of these influential political figures was politically savvy for NASA.

<sup>&</sup>lt;sup>16</sup> Dethloff, 40.

Moon by 1969. It would fall upon the shoulders of the U.S. Army Corps of Engineers to orchestrate the metamorphosis. NASA Administrator Webb officially informed the Chief of the Engineers, Lt. General W.K. Wilson, Jr., via a letter dated 22 September 1961.<sup>17</sup> It should be noted a 1960 cooperative agreement between NASA and the Corps established that it was "the policy of the Chief of Engineers to make available the services of his construction forces to perform design or construction services at such places desired by NASA." <sup>18</sup> Webb elected to use the Corps primarily due to its prior experience in projects of this nature—in both a political and physical sense. A young agency such as NASA simply did not possess the necessary internal construction organization to accomplish a project as wide in scope as MSC, nor the political experience to weather any potential storms stemming from the award of large construction contracts. During its tenure overseeing the development of MSC, the Corps had to draw upon every ounce of knowledge gained from constructing USAF missile sites and Army Ballistic Missile Agency facilities. The Corps was responsible for design administration, construction contracting, and inspection of facilities to ensure compliance with design specifications; NASA retained direct control of payments.

Chief Engineer Wilson tasked the MSC project to the Fort Worth Division, under the direction of District Engineer Colonel R. Paul West and Deputy District Engineer Lt. Colonel Wayne A. Blair. NASA representatives I. Edward Campagna, James M. Bayne, and Martin A. Byrnes promptly informed West of NASA's two-year MSC construction plan—6 months of planning and 18 months of construction. Even without a detailed understanding as to the scope of cutting-edge facilities under consideration for MSC, the Corps considered completion within the NASA timetable a challenging prospect.<sup>19</sup> All parties understood each advancement toward the completion of MSC directly impacted the viability of reaching the Moon by 1970.

As the center for human spaceflight, MSC would contain facilities to both assist in astronaut training and conduct shake-down testing on Apollo hardware. But exactly what facilities should MSC house? The new Center Director, Robert Gilruth, was determined that there would be no "white elephants" at MSC, there had to be an immediate need, with long-term usefulness, before approval of any facility.<sup>20</sup> A primary concern was to prevent the unnecessary

<sup>&</sup>lt;sup>17</sup> D. Clayton Brown, *Rivers, Rockets and Readiness: Army Engineers in the Sunbelt* (Washington, D.C.: U.S. GPO, 1979), 56.

<sup>&</sup>lt;sup>18</sup> "Cooperative Agreement Between the National Aeronautics and Space Administration and the Corps of Engineers Department of the Army on Construction," EM 1-1-7, December 7, 1960, 1.

<sup>&</sup>lt;sup>19</sup> Dethloff, 46.

<sup>&</sup>lt;sup>20</sup> Merrifield, 4-29; Aleck C. Bond interview, August 25, 1998, 12-31, JSC Oral History Project, see http://www.jsc.nasa.gov/info/jschistory/tomorrow/Reference.pdf.

duplication of facilities in existence or under construction at other NASA facilities. Thought was also given to having some test facilities at MSC rather than erecting costly facilities at the prime contractor plants.<sup>21</sup> Among the list of candidate facilities were the Flight Acceleration Facility, conceived as the world's largest human-rated centrifuge to support NASA's astronaut corps. To simulate the rigors of liftoff and space travel on the Apollo spacecraft, a vibration and acoustic laboratory was desired. The most ambitious of all undertakings would be the facility to recreate the vacuum and temperature extremes of space here on Earth—the SESL. A major challenge to the Corps was the cutting-edge technology implicit in such facilities. Because these facilities had never been designed on such a scale—NASA made numerous design modifications before erection of these state-of-the-art facilities-it was necessary to select an architecture-engineering firm to oversee the MSC master plan and participate in the design of the facilities. The Brown and Root Construction Company, in association with Charles Luckman and Associates of Los Angeles, were awarded the \$1.5 million contract.<sup>22</sup>

#### Vacuum Chambers Before SESL

From the 1962 aerospace engineering perspective, creating SESL was essential to the success of Project Apollo. When facility planning began, humankind had but a handful of actual hours in space. Engineers and scientists could only theorize as to how Apollo hardware would react in the vacuum and thermal extremes of a lunar voyage. SESL offered realistic training in the relative safety of a controlled environment. Without the benefit of years of actual spaceflight data and engineering experience, this facility would be crucial to safeguarding the operational integrity of the Apollo spacecraft and, with it, the lives of its human cargo.

Project Mercury made the value of a thermal-vacuum chamber in spacecraft development and checkout apparent. By the summer of 1960, many quality issues with the Mercury capsule during preflight checkout at the Cape had frustrated the McDonnell personnel responsible for the capsule's development and checkout and their Program Manager, John F. Yardley. Such problems led McDonnell to establish a space environment laboratory at their manufacturing plant in St. Louis to do a more thorough screening before sending the Mercury capsules to the Cape for checkout before launch. This activity, known as "Project Orbit," subjected the Mercury

 <sup>&</sup>lt;sup>21</sup> Aleck Bond, Interview by Robert Merrifield, Written Transcript, October 10, 1967, 6.
 <sup>22</sup> Ibid, 4-16.

capsules to the extremities of space travel in relation to vacuum, heat, and cold.<sup>23</sup> While the 30ft (diameter) by 36-ft chamber was too small for Apollo testing, in December 1962 members of the Apollo Spacecraft Program Office observed the 100-hour project orbit test at McDonnell in order to make recommendations for the proposed SESL facility at MSC.<sup>24</sup>

In 1962, it was becoming clear that thermal-vacuum facilities available or under construction were "inadequate to most of the needs of Apollo-class spacecraft, either from considerations of size; weight-handling capacity, the man-rating of equipment, or work loads." <sup>25</sup> Those chambers in existence included those at:

Lockheed	18 ft (diameter) by 20 ft
RCA	26 ft (diameter) by 20 ft
Republic Aviation	14 ft (diameter) by 30 ft
Jet Propulsion Laboratory	27 ft (diameter) by 64 ft
NASA-Goddard	27 ft diameter
Chance Vought, Dallas	12 ft (diameter) by 16 ft

Of the chambers listed, only the Republic facility was human-rated. At its Valley Forge plant, General Electric was in the process of upgrading its large 54-ft by 32-ft chamber. As MSC representatives toured the facility in November 1962, General Electric officials urged NASA to consider using this chamber for Apollo spacecraft testing. While not human-rated, GE officials assured NASA the facility could achieve human-rated status in approximately five months. Even with the proposed human-rating upgrade, however, the General Electric chamber still lacked the dimensions necessary for the breadth of testing MSC envisioned.<sup>26</sup>

 <sup>&</sup>lt;sup>23</sup> Loyd S. Swenson, Jr., James M. Grimwood, and Charles C. Alexander, *This New Ocean: A History of Project Mercury* (Washington, D.C.: NASA, 1989), 269-270, see http://www.hq.nasa.gov/office/pao/History/SP-4201/toc.htm
 <sup>24</sup> Memo, W.C. Fischer, AST-Flight Projects to Distribution, "Memorandum for the Manager, ASPO," January 16, 1963. Internal memo, located at JSC's History Collection at the University of Houston Clear Lake, Houston, Texas (specific data related to this report and saved as one collection hereafter cited as JSC-SESL Archives).

<sup>&</sup>lt;sup>25</sup> *Manned Space Flight Laboratory Fiscal Year 1962 Estimates*, JSC – SESL Archives; This determination is also verified in Memo, Maxime A. Faget to A. Bond, Assistant Director for Administration, "Proposed acceleration of construction schedule for Space Environment Simulation Facility," November 12, 1962, JSC-SESL Archives.

<sup>&</sup>lt;sup>26</sup> Memo, Aleck C. Bond to H. Kurt Strass, "Memorandum for Files, Subject: Visit to General Electric and Goddard regarding Environmental Test Facilities," December 10, 1962, JSC–SESL Archives.



Gemini spacecraft testing at the McDonnell Aircraft Corporation 30-foot chamber.

There was only one vacuum chamber in the United States or in the countries of its allies that could possibly rival the planned SESL at MSC—the Mark I chamber planned for the USAF's Arnold Engineering Development Center near Tullahoma, Tennessee. The USAF sought an environmental chamber to support the "timely development of reliable military weapon systems." <sup>27</sup> The proposed 42-ft (diameter) by 82-ft chamber would simulate thermal-vacuum conditions to an altitude of 300 miles. Planning for the chamber began in June 1959, with Congress appropriating \$17.5 million for construction on 20 September 1961. The Army Corps of Engineers – Mobile, Alabama, District – was tasked with construction of facility. Site clearance began 9 April 1962, with an anticipated completion of the facility 1 August 1963. Like SESL, the complex Mark I chamber faced delays and the Air Force did not assume beneficial occupancy until 20 September 1965.<sup>28</sup>

In the spring of 1962, SESL planners believed that the pace of Mark I indicated that the USAF facility could prove useful for preliminary uncrewed Apollo hardware testing. Early SESL studies indicated "first environmental test configurations will probably be tested in the Mark I facility at Arnold Engineering Development Center in unmanned configurations." <sup>29</sup> MSC considered incorporating Apollo test capabilities to the Arnold Engineering Development Center chamber as late as October 1962. However, the plan was aborted when the Air Force indicated that needed modifications would take 13 additional months at a cost of \$6 million.<sup>30</sup> The inability to use Mark I for early Apollo tests resulted in the decision to accelerate the SESL construction schedule.

#### **Design and Construction**

On 12 February 1962, a "Working Group on Requirements for Space Environment Simulation Facilities" became operational to develop a set of detailed technical requirements for SESL. The group comprised the following eight members:

A.H. Hinners	Chairman, Systems Evaluation and Development Division
R.W. Helsem	Facilities Design and Construction Division

<sup>&</sup>lt;sup>27</sup> Morton Alperin, Large Space Environments Facility Study, AEDC-TN-6021, January 1960, v.

<sup>&</sup>lt;sup>28</sup> All dates concerning the Mark I facility provided by AEDC historian David M. Hiebert; H. D. Moore and R. B. Williams, "Initial Pumpdown and Leak Check of the Aerospace Environmental Chamber (Mark I)," AEDC-

TR-66-142, August 1966, 1.

<sup>&</sup>lt;sup>29</sup> Working Group on Requirements for Space Environment Simulation Facilities, "Requirements for Space Environment Simulation Chambers for the Manned Spacecraft Center, Clear Lake, Harris County, Texas," Revised March 30, 1962, JSC-SESL Archives.

<sup>&</sup>lt;sup>30</sup> "Space Environment Facility Study," October 26, 1962, 2, JSC-SESL Archives.

E. L. Hays	Life Systems Division
J. E. Pavolosky	Spacecraft Research Division
J. L. James, Jr.	Technical Services Division
C. Klaybosh	Flight Operations Division
A. B. Olsen	Systems Evaluation and Development Division
R. H. Rollins	Apollo Spacecraft Project Office

The group's duties included coordinating SESL's technical requirements, documenting requirements for the facility, and coordinating with and reviewing detailed designs created by the architecture-engineer firm, when selected.<sup>31</sup> Richard Piotrowski of Systems Evaluation and Development Division joined the working group 27 February 1962.<sup>32</sup> Additionally, W. Kincaide eventually replaced Hayes as the Life Systems Division representative.

On 20 February 1962, while the rest of the nation focused on the shores of Cape Canaveral, the SESL working group met for the first time to discuss design specifications and Project Apollo requirements.<sup>33</sup> The initial laboratory configuration reflected four chambers: Chamber A, human-rated space and lunar surface environment simulation; Chamber B, astronaut training and environment control system studies; Chamber C, spacecraft module evaluation tests; and Chamber D, systems tests under extreme vacuum. Work began on assembling a formal facility requirements study with a target completion date of 15 March 1962.<sup>34</sup> Specifically, this report would provide basic information for the use by the selected architect-engineer firm to initiate that firm's own engineering study for the four chambers.

A draft of the design requirements was submitted 16 March 1962. As precise data concerning the Apollo vehicles and detailed project test objectives were not yet defined, the report contained very broad criteria in regard to chamber size and configuration. The committee made assumptions to provide a "reasonable starting basis for a design study." It included requirements for the areas of vacuum, cryogenics, solar thermal radiation, albedo, and human-

<sup>&</sup>lt;sup>31</sup> MSC Circular, Robert R. Gilruth to Distribution, "Working Group For Space Environmental Simulation Facilities," February 9, 1962, JSC-SESL Archives.

<sup>&</sup>lt;sup>32</sup> Memorandum for Record, Arthur H. Hinners, "Minutes of February 27, 1962, and March 1, 1962, Meeting of Working Committee for establishment of requirements for Space Environment Simulation Laboratories," 2 March 1962, JSC-SESL Archives.

<sup>&</sup>lt;sup>33</sup> A. H. Hinners, "Activity Report, Test Facilities Branch, Space Environment Facilities Branch," 2 March 1962, JSC-SESL Archives.

<sup>&</sup>lt;sup>34</sup> Memo, Arthur H. Hinners to Distribution, "Responsibilities of Working Committee for Establishment of Requirements for Space Environment Simulation Chambers for MSC, Houston, Texas," February 16, 1962, JSC-SESL Archives; Memo, Arthur Hinners to Aleck Bond, "Proposed Schedule Space Environment Simulation Chambers, Manned Spacecraft Center, Houston, Texas," No Date Provided, JSC-SESL Archives.

rating, with a notation of the desirability for future vibration and shock capabilities. Meteorite impact simulation, nuclear radiation, lunar soil simulation, and—most notably—zero gravity were considered beyond the current technical capabilities.<sup>35</sup>

Human-rating a thermal-vacuum chamber on the scale of the proposed Chamber A presented numerous challenges. A human-rated chamber is defined as one permitting a simultaneous testing of human and equipment in a controlled, simulated space environment without exposing the test subject to unnecessary risks.<sup>36</sup> To protect the human occupant, manlocks to serve as holding areas for rescue personnel, emergency repressurization systems, and bio-monitoring and surveillance systems needed to be incorporated into the design of the chambers. The incorporation of these safeguards added to the overall complexity and cost of the facility design.

Brown & Root served as the architect-engineer for the overall site development, but not for SESL. The Bechtel Corporation of San Francisco, California, and MSC negotiated an architect-engineer contract between 20-24 March 1962. Bechtel was well known for its ability to coordinate large projects—most notably their Six Companies' joint venture, the Hoover Dam. As the architect-engineer, Bechtel was required to perform a 60-day engineering/cost study for SESL based on the guidelines established by the Hinners working group. MSC contract NAS 9-419 provided for a \$281,335.00 fee with report delivery no later than 1 June 1962.<sup>37</sup> Supporting contractors for the Bechtel study included: Chicago Bridge and Iron for the chamber vessel; Air Products and Chemicals for cryogenics; Bausch and Lomb for radiation simulation; General Electric for data and human-rating; Rucker Company for lunar plane drive; and National Research for vacuum.<sup>38</sup> Bechtel chose to use these supporting contractors based on their previous experience with environment vacuum chambers. Throughout the report preparation period, there was an intense and concentrated coordination between the architect-engineer and the Hinners group. Again, the importance of SESL to Apollo and the necessity of completing the

<sup>&</sup>lt;sup>35</sup> "Requirements for Space Environment Simulation Chambers for the Manned Spacecraft Center, Clear Lake, Harris County, Texas," JSC-SESL Archives.

<sup>&</sup>lt;sup>36</sup> James W. Anderson and Oliver L. Pearson, "Concepts for the Man-Rating of a Space Environment Simulation Chamber," 1963, 2, JSC-SESL Archives.

<sup>&</sup>lt;sup>37</sup> W. Kenneth Davis, Bechtel VP, to E.A. Gillam, NASA/MSC, June 7,1962, JSC-SESL Archives; E. A. Gillam to USAF Auditors General Branch Office, Oakland, CA, April 18, 1962, JSC-SESL Archives.

<sup>&</sup>lt;sup>38</sup> Davis to Gillam; Bechtel Corporation, "Progress Meeting Notes, MSC Chamber Studies, Contract NAS-9-419," April 13, 1962, JSC-SESL Archives.

facility as soon as possible resulted in members of the Hinners group being freed of all other tasks during the design study.<sup>39</sup>

Together, the architect-engineer and MSC representatives transformed the basic requirements of the space environment simulation complex into a conceptual engineering project. Early during this design phase, NASA budgetary constraints led to the elimination of the planned Chamber C.<sup>40</sup> A primary question yet to be resolved was the vacuum vessels' shape and material composition. For Chamber A, the designers evaluated both cylindrical with hemispherical heads and multispherical vessels with consideration to cost, reliability, and future adaptability. Construction materials considered included carbon steel, austenitic stainless steel, stainless steel, clad carbon steel, and aluminum-magnesium alloys with analyses of thermal expansion, the costs of material, and its fabrication. The study concluded that Chamber A should be a vertical cylindrical shell 75 ft in diameter with 97-ft straight sides, a hemispherical top head, ellipsoidal bottom head, and a 45-ft diameter side opening door constructed of stainless steel clad carbon steel with carbon steel stiffeners. Chamber B should be a vertical cylindrical shell with an overall height of 60 ft, 35 ft in diameter with a removable D/3 ellipsoidal top head and matching non-removable bottom head constructed of stainless steel with carbon steel stiffeners.<sup>41</sup> The two chambers would be housed together in a multistory high-bay structure with an adjacent administrative building. Chamber D, the smaller ultra-high-vacuum chamber, would not be housed in the proposed SESL facility. The following tables reflect the architect-engineer estimated costs for Chambers A and B overall costs, including the high-bay structure and administrative wing.

Land Acquisition	None
Site Development and Utilities	\$800,000
Facilities ("Brick & Mortar")	\$3,000,000
Equipment, Instrumentation and Support Systems	\$14,500,000
Abnormal Design Costs	\$1,250,000
Total	\$19,300,000

Source: Bechtel Cost Estimate, Space Environment Simulation Chambers, II-4.

<sup>&</sup>lt;sup>39</sup> Memo, A. R. Hinners to Distribution, "Engineering Study of Space Environmental Simulation Chambers for Manned Spacecraft Center, Houston, Texas; Work Schedule," March 30, 1962, JSC-SESL Archives.

<sup>&</sup>lt;sup>40</sup> Aleck Bond, interview by Robert Merrifield, written transcript, October 10, 1967, 5; Joseph N. Kotanchik, interview by Robert Merrifield, written transcript, April 3, 1968, 2, JSC-SESL Archives.

<sup>&</sup>lt;sup>41</sup> "Progress Meeting Notes," April 13, 1962. JSC-SESL Archives.

	Chamber A	Chamber B
Vacuum Vessel	\$3,123,000	\$950,000
Solar & Albedo Simulation	\$1,805,000	\$60,000
Cryogenic System & Lunar Plane	\$2,600,000	\$435,000
Instruments & Controls	\$1,207,000	\$586,000
Data Handling (does not include leased equipment)	\$317,000	\$270,000
Biomedical Facilities	\$60,000	\$35,000
Special Handling Systems	\$178,000	\$48,000
Pumping Systems – Vacuum, Water & Air	\$1,100,000	\$383,000
Chamber Repressurization (Normal & Emergency)	\$290,000	\$153,000
Electrical Power	\$190,000	\$60,000
Acceptance Tests	\$300,000	\$100,000
Total	\$11,170,000	\$3,080,000

#### **Detailed Chamber A and B Cost Estimates for SESL Chambers**

Source: Bechtel Cost Estimate, Space Environment Simulation Chambers, II-6.

Based on the architect-engineer design study produced from the Bechtel contract, the NASA Headquarters Director of Manned Space Flight, D. Brainerd Holmes, directed that MSC proceed with the detailed design activity. Phase II called for awarding another architect-engineer contract to create the comprehensive design drawings, calculations, and specifications based on the Bechtel Study. Throughout this period, it was clear that schedule was a critical element. Holmes said that the proposed facility was "a critical item required to support our program and should be designed and constructed as expeditiously as possible." <sup>42</sup> Assuming the design and construction responsibilities, the Corps negotiated with Bechtel for SESL design Phase II as Bechtel's previous design work provided the company with a decided time-saving advantage over other architect-engineer firms. "Conservative" NASA estimates believed negotiations with other firms would delay SESL "not less than two months" and that "serious consideration must be given to the impact of any delay in completion of the facility upon the Apollo testing and indoctrination program." <sup>43</sup> Bechtel was awarded the sum of \$1,790,000 for the design of Chambers A and B to be completed in ten months.<sup>44</sup>

<sup>&</sup>lt;sup>42</sup> Letter, D. Brainerd Holmes to Robert R. Gilruth, June 26, 1962, JSC-SESL Archives.

<sup>&</sup>lt;sup>43</sup> Letter, E. A. Gillam to Col. R. P. West, August 30, 1962, Office of Aleck C. Bond, 1952-1971; Chemical and Mechanical Systems Division, Records of the Engineering and Development Directorate; General Records of

As Bechtel commenced work on the detail designs, MSC made inquiries regarding possible acceleration of Chamber A from the mid-1965 target completion date to 15 December 1964.<sup>45</sup> Maxime Faget, Director for Engineering and Development, supported the accelerated schedule. Without it, costly arrangements with other testing facilities would have to be made.<sup>46</sup> The Corps informed Wesley Hjornevik, Director of Administration, that any schedule acceleration of the larger Chamber A might significantly delay the completion of Chamber B. Additionally, to achieve an advancement of six months in schedule, a three-shift construction workday would be required at the cost of an additional \$3 million.<sup>47</sup> Since the MSC budget would not fund implementation of the 15 December 1964 completion date, the Corps provided MSC with alternative accelerated schedules and costs: January 15, 1965, \$1.3 million; February 15, 1965, \$640,000; April 15, 1965, \$525,000.<sup>48</sup> Based upon compatibility with the Apollo test schedule, MSC accepted the 15 February 1965 alternative. This date would provide a fourmonth schedule acceleration.<sup>49</sup> Formal MSC acceptance and notification was made on 30 November 1962 with increased costs not to exceed \$600,000.<sup>50</sup> The Chief of MSC Facilities Design, Construction, and Operations Division, Leo T. Zbanek, advised the Corps that total funds for a complete "turnkey" facility could not exceed \$31,042,000 with specific notations that "additional funds above this amount will not be available." <sup>51</sup>

Based on the complex nature of the simulation chambers, the Corps of Engineers elected to award four separate contacts.<sup>52</sup> Chicago Bridge and Iron was awarded the contract for Chambers A and B. In the early 1960s, Chicago Bridge and Iron was considered a leader in tank and vessel construction due to its work on nuclear containment vessels for the Atomic Energy Commission and on the large chambers for both McDonnell and North American Aviation. Chicago Bridge and Iron began building the vacuum vessels on 7 May 1963. The facility

Johnson Space Center, Record Group 225; National Archives Building, Ft. Worth, Texas. Note: The letter has no formal signature; "Gillam?" is printed in the signature area.

<sup>&</sup>lt;sup>44</sup> Letter, Col. R. P. West to Bechtel Corporation, September 10, 1962, JSC-SESL Archives.

<sup>&</sup>lt;sup>45</sup> Telephone call memo, Col. West to Aleck Bond, October 19, 1962, JSC-SESL Archives.

<sup>&</sup>lt;sup>46</sup> Memo, Maxime A. Faget, MSC, to Wesley Hjornevik, November 12, 1962, JSC-SESL Archives.

<sup>&</sup>lt;sup>47</sup> Letter, R. P. West to Wesley Hjornevik, October 26, 1962, JSC-SESL Archives.

<sup>&</sup>lt;sup>48</sup> Letter, Lt. Col. A. J. Hall, Fort Worth Division Deputy District Engineer, to Wesley Hjornevik, November 8, 1962, JSC-SESL Archives.

<sup>&</sup>lt;sup>49</sup> Memo, Faget to Hjornevik, November 12, 1962, JSC-SESL Archives.

<sup>&</sup>lt;sup>50</sup> Letter, Leo T. Zbanek, Chief, Facilities Design, Construction and Operations Division, to Lt. Col. Wayne A. Blair, Fort Worth Division, November 30, 1962, JSC-SESL Archives.

<sup>&</sup>lt;sup>51</sup> Letter, Leo T. Zbanek to Lt. Col. Wayne A. Blair, December 26, 1962, JSC-SESL Archives.

<sup>&</sup>lt;sup>52</sup> Joe Pouzar, interview by Lori C. Walters, tape recording, Houston, Texas, July 19, 2001, JSC-SESL Archives.

foundation and the high-bay superstructure contract was awarded to Ets-Hokin and Galvan, Inc., with work beginning 5 July 1963. Industrial, Fisher, and Diversified was responsible for cryogenic, mechanical, and electrical systems, and began contract work on 25 September 1963. The contract for the large lunar plane designed to rotate the Apollo vehicle was awarded to Paul Hardeman, Inc. Off-site fabrication of the lunar plane commenced 18 September 1963.<sup>53</sup>

*20 MAY 1964*—one year after beginning chamber fabrication—the first trial pumpdown of Chamber A to inspect for vacuum leaks was under way. Unfortunately, during this routine pre-acceptance test, the structural integrity of the vessel was compromised. The resulting damage required that a major redesign of the larger chamber be made, which led to significant delays in testing the Apollo vehicles.<sup>54</sup> Industrial, Fischer and Diversified staff, under the direction of Chicago Bridge and Iron, and with NASA, Corps of Engineers, and Chicago Bridge and Iron personnel present, initiated the trial pumpdown at 2:00 p.m. As the massive pumps began to evacuate the vessel, crackling noises were reported at approximately 3:45 p.m. and were interpreted as a seating of the 40-ft chamber door seal.<sup>55</sup> At 10:00 p.m., with the absolute gauge reading 30 mm HG, a 2½-inch misalignment at the bottom of the door flange was noted. Chicago Bridge and Iron representative Charles Stoffer contacted the Chicago office to report the misalignment findings, but no action was advised, and the pumpdown continued.<sup>56</sup>

By midnight, the Corps representatives changed shifts as R. L. Wood replaced Roy Eklund; Wood was informed of "sharp popping noises" earlier during the pumpdown. At this time, Stoffer conferred with Wood and expressed concern about the degree of door skin deformity. As the misalignment of the door increased, Stoffer and Wood advised Industrial, Fisher, and Diversified at 12:35 a.m., 21 May, not to activate additional blowers required to reduce the vacuum below the current absolute gauge reading of 10 mm HG.<sup>57</sup> In his report of events, Wood indicated he and Stoffer proceeded to inspect the door region and noted the door was "terrifically distorted," but the full extent of possible damage was undeterminable due to poor night

<sup>&</sup>lt;sup>53</sup> JSC Real Property Records, 1962-1978. Microfiche #27, not available; contact author for information.

<sup>&</sup>lt;sup>54</sup> Joe Pouzar, "Test Report of the Structural Integrity and Vacuum Tests 1 Thru 5 on Chamber A, Bldg. 32," 1, JSC-SESL Archives.

<sup>&</sup>lt;sup>55</sup> "Record of Pumpdown Chamber A," there is no date or author attributed to this document located in the JSC-SESL archives. The document lists engineers present during some portion of the May 20, 1964, pumpdown: NASA – Frank A. Knox and Wayne Potter; Corps of Engineers – Bill Metcalfe, [Roy] Ecklund and [R. L.] Wood; Chicago Bridge and Iron – [Charles] Stof[f]er and Triplet. Note the document did not did not include full names of all involved.

 <sup>&</sup>lt;sup>56</sup> U.S. Army Corps of Engineers, Spacecraft Center Area Office, "History of Events for Vacuum Test on 20 and 21 May 1964 of Chamber 'A', Space Environment Simulation Chambers," 3-5.
 <sup>57</sup> Ibid.

lighting.<sup>58</sup> Stoffer ordered a repressurization of the vessel to begin at 1 a.m., achieving atmospheric pressure at 6 a.m. The extent of damage became apparent by morning. Deformities were found in the door, doorframe, and actual vessel surfaces flanking and below the doorframe.<sup>59</sup>



Construction March 1964 – Chamber A is visible to the left, administrative wing is in front of high bay.

As the government agency responsible for the construction of SESL, the Corps initiated an investigation into the failure of Chamber A. Simultaneously, Joseph V. Piland, Chief of the Office of Technical and Engineering Services, appointed a parallel MSC structural investigation panel on 21 May 1964 to determine the scope of damage and cause of the failure. The three-

<sup>&</sup>lt;sup>58</sup> Memorandum for Files, R.L. Wood, "Vacuum Testing of Chamber A," May 22, 1964, JSC-SESL Archives.

<sup>&</sup>lt;sup>59</sup> U.S. Army Corps of Engineers, "History of Events," 5-6.

member panel consisted of Arthur D. Crabtree, Facilities Division; Thomas C. Snedecor, Engineering Division; and George E. Griffith, Structures and Mechanics Division. Indicative of the importance of Chamber A to the Apollo Program, the investigation was to be conducted on an "emergency basis." <sup>60</sup>

Both the Corps and MSC analyses revealed damage well beyond what was reported during the days immediately after the failure. During the pumpdown to 10 mm HG, the doorframe buckled inward and became permanently distorted out of round. Subsequently, this distortion led to local buckling of doorframe and vessel stiffeners, vessel panels and the o-ring. This movement brought damage to three of the chamber's supporting columns. The Corps report concluded that the failure occurred due to the inability of the octagonal frame structure surrounding the doorframe to provide adequate support during the stress of vacuum pumpdown.<sup>61</sup>

With the probable cause of the deformation determined, attention now turned toward redesigning and repairing the vessel with minimal delay to the Apollo Program. Bechtel Headquarters in San Francisco dispatched a proposal to the Corps outlining two general approaches for repairs. The first called for replacing the distorted materials while the second method proposed minimal replacement of damaged materials, opting for straightening of the distorted regions when possible. Bechtel recommended the latter proposal, as it required the least amount of time "in view of the critical schedule" of the facility.<sup>62</sup> Corps and NASA officials, considering both options, proceeded to create a board of independent consultants to analyze the proposed repair methods.<sup>63</sup>

While discussions continued to determine the most viable course of action to repair Chamber A, Chamber B was in the midst of a series of acceptance pumpdown tests. On 1 April 1964, Industrial, Fisher, and Diversified initiated the initial vacuum test for Chamber B, which proceeded without incident. Between 2 April and 9 June 1964, Chamber B successfully completed ten pumpdown tests. A week after the Chamber A failure, the Corps suggested that

<sup>&</sup>lt;sup>60</sup> Memo, Joseph V. Piland to Distribution, "Appointment of a structural investigation panel, Chamber "A," Space Environment Laboratory," May 22, 1964, JSC-SESL Archives.

<sup>&</sup>lt;sup>61</sup> Robert H. Hectman, "First Progress Report on Study of Chamber A Deformation," June 10, 1964, 1-2, JSC-SESL Archives.

<sup>&</sup>lt;sup>62</sup> Telegram, D. Furlong, Bechtel SESL Project Manager, to Lt. Col. Wayne A. Blair, Deputy District Engineer Spacecraft Area Office, Corps of Engineers, June 4, 1964, JSC-SESL Archives.

<sup>&</sup>lt;sup>63</sup> Letter, E. E. Wilmoyt, Acting Director of Military Construction to Southwestern Corps of Engineers Division Engineer, "Board of Consultants for Review Chamber A Repair Design," June 17, 1964, JSC-SESL Archives. The Board of Consultants consisted of E. P. Zackrison, Chief of the Engineering Division; Dr. Howard Simpson, Simpson supervised the digital computer analysis of the Vehicle Assembly Building's structural frame; Dr. M. Henteyl of Stanford University; and Dr. Charles Norris, University of Washington.

Bechtel develop a deflection measuring program for Chamber B. Bechtel felt, however, that since there was an absence of problems with test series to date, it preferred to focus all of the firm's efforts on the Chamber A redesign. The Corps accepted Chamber B on 10 June 1964.<sup>64</sup>

On 24 June 1964, the Corps/MSC contingent—now under the direction of District Engineer Colonel F.P. Koisch—implemented the repair scheme as recommended by the independent consultants: alternative number two with minimal removal of materials and straighten damaged areas and reinforce where needed. As an insurance against possible failure of this option, the Corps also ordered material for a major restoration. Bechtel was instructed to finalize repair and restructure plans.<sup>65</sup> Documents suggest a lack of confidence in Bechtel/ Chicago Bridge and Iron during the redesign process by MSC and Corps officials.<sup>66</sup>

Although originally considered, a structural model program was not used to verify Bechtel's original design of Chamber A. Aleck Bond and other MSC officials had urged the Corps to construct scale models to assist in the design. Viewing models as an unnecessary and costly delay, the Corps had failed to provide a process that might have detected the inadequate door support before construction.<sup>67</sup> MSC officials ordered the construction of two 1/20-scale structural models of the chamber to simulate the structural properties of the vessel as originally designed in an attempt to duplicate the failure. The second model incorporated the approved modifications. The latter model successfully confirmed Bechtel's redesign.<sup>68</sup> To further investigate and verify Chamber A's remedial design, MSC acquired the engineering consulting firm of Simpson, Gumpertz, and Heger.<sup>69</sup> The firm's computer analyses of the chamber, as redesigned by Bechtel, revealed no large deflections. While the Simpson data concluded Bechtel's modifications were adequate, the firm recommended several minor additional strengthening measures—including stiffeners around viewports and beneath the lunar plane.<sup>70</sup>

<sup>&</sup>lt;sup>64</sup> Bechtel Corporation, "Preliminary Engineering Analysis for Space Environment Simulation Chamber "B" Redesign," November 20, 1964, I-7, JSC-SESL Archives.


<sup>&</sup>lt;sup>65</sup> Report, A.D. Crabtree to Distribution, "Report on Matters Related to Chamber A," June 25, 1964, JSC-SESL Archives.
<sup>66</sup> Comments such as "the contractor's proposed redesign ... does not greatly improve on what we feel are the major shortcomings in the present design," Memo, H. G. McComb and M. M. Mikulus, "Reinforcement of Vehicle Access Door on Space Environment Simulation Chamber A," June 12, 1962; "The report lacks details and depth regarding design concepts," Crabtree, June 25, 1964, JSC-SESL Archives.

<sup>&</sup>lt;sup>67</sup> Aleck C. Bond, interview by Summer Chick Bergen, written transcript, Houston, Texas, September 3, 1998, 13-5, JSC-SESL Archives.

<sup>&</sup>lt;sup>68</sup> P. C. Glynn and J. T. Milton, "A Report of Chamber A Structural Integrity Test," April 1965, 1, JSC-SESL Archives.

<sup>&</sup>lt;sup>69</sup> Memo, Philip Glynn to Aleck Bond, "Report on trip to firm of Simpson, Gumpertz, and Heger," December 1, 1964, JSC-SESL Archives.

<sup>&</sup>lt;sup>70</sup> Simpson, Gumpertz, and Heger, Inc., "Verification of Remedial Design for Chamber A," March 25, 1965, 62, JSC-SESL Archives.



Repairs to Chamber A door frame following May 1964 failure.

The solar simulation capabilities of chambers A and B proved equally challenging during this chamber redesign period. Previous attempts to recreate the full spectral capacity of the Sun in large vacuum facilities had been unsuccessful. Bausch and Lomb was the Bechtel subcontractor to provide a preliminary solar simulation design. The system needed to fulfill several criteria, including uniformity of intensity of the irradiant beam, decollimation angle, close solar spectral match, number of chamber penetrations, and guarantee of performance.<sup>71</sup> MSC officials interpreted the reluctance of Bausch and Lomb to both guarantee the performance of their design and submit a fixed price quotation as a "lack of confidence in the ability of their design" to meet budgetary limitations.<sup>72</sup> A request for proposals based on the Bausch and Lomb design was let on 20 October 1962. The respondents indicated they had "grave doubts" as to the merits of the Bausch and Lomb design and reserved the right to significantly modify or develop alternate approaches for the simulation system.<sup>73</sup> A six-member committee from the Systems Evaluation and Development Division was selected to technically evaluate proposals received from Minneapolis-Honeywell, Radio Corporation of America (RCA), and Space Technology Laboratories.<sup>74</sup>

In December 1962, MSC awarded a contract to RCA for design, fabrication, and installation of a carbon-arc based solar simulation system.<sup>75</sup> As envisioned, the system called for modular units set in an aligned pattern to provide total coverage of the Apollo command and service module (CSM) during testing. Although markedly cleaner than carbon arc units, early 1960s xenon bulb technology was inferior in its ability to match the full spectrum of the Sun and was deemed unsuitable for Apollo testing.<sup>76</sup> The nature of carbon arc simulation provided for a difficult working environment for SESL solar technicians. Often the Gatling gun-like carbon rod feeding mechanism into the unit's electric arc failed, creating a blackout of the unit, resulting in an uneven solar grid during testing. Like firefighters combatting a blaze—carbon dust-covered

<sup>&</sup>lt;sup>71</sup> J. P. Vincent, A. W. Johnson, and W. E. Freeborne, "Solar Simulation Systems of the Space Environment Simulation Laboratory at the Manned Spacecraft Center," 3, JSC-SESL Archives. While no exact date is provided, the document notes tests no later than 1966.

<sup>&</sup>lt;sup>72</sup> Memo, Aleck C. Bond to Ernie Gillam, "Procurement of Solar Simulator Modules for Manned Spacecraft Center Space Environment Facility," October 16, 1962, JSC-SESL Archives.

<sup>&</sup>lt;sup>73</sup> Ibid.

<sup>&</sup>lt;sup>74</sup> Memo, Aleck C. Bond to K. H. Espy, "Technical evaluation of proposals for a Solar Simulation System, NASA, Manned Spacecraft Center, FRP 328P, dated October 20, 1962," November 13, 1962, JSC-SESL Archives. The sixmember panel included H. Kurt Strass, A. H. Hinners, J. A. Muller, R. J. Piotrowski, L. D. Allen, and J. P. Vincent. <sup>75</sup> Vincent, Johnson, and Freeborne, 4.

<sup>&</sup>lt;sup>76</sup> Aleck C. Bond, interview by Summer Chick Bergen, written transcript, Houston, Texas, September 3, 1998, 13-4, JSC-SESL Archives.

solar technicians scurried up and down the side solar grid elevator in a vain attempt to maintain an acceptable grid level throughout the solar portion of a test.

In the midst of the Chamber A failure, other problems arose with the solar simulator bank as a result of the redesigned chamber. Strengthening modifications to the chamber created interference with the side solar bank chamber penetration nozzles.<sup>77</sup> Acting as the conduit to permit solar unit access to the vessel's interior, the redesigned chamber forced the repositioning and strengthening of several of the nozzles. The top sun and side sun units were installed in March and June of 1966, respectively.<sup>78</sup> Portions of the RCA system would continue to be problematic during the trial vacuum runs of the side sun. Two sections comprised the solar simulation unit—the carbon arc unit that remains outside the thermal-vacuum chamber and an electroformed mirror unit within the vessel. The mirror unit, manufactured by Electro-Optical systems of Pasadena, California, had a reflective nickel coating applied to an aluminum casting. During vacuum testing, the water circulation system required to dissipate the intense heat generated by the carbon arc units experienced blockage problems. The impediment resulted in the deformation of approximately half of the mirrore discovers.<sup>79</sup>

Design modifications to the Chamber B top sun bank required strengthening the vessel. The requirement for additional solar units, resulting in a 90,000-lb load increase, reached Bechtel 7 July 1964. Recognizing that installing the modified top sun bank might induce a structural failure in the Chamber B top head, the Corps directed Bechtel to reinforce the vessel. Mathematical models and other analysis revealed that the top head required stiffening at each solar module intrusion point and additional stiffening to the basic structure of the top head.<sup>80</sup> With the first human flights of Project Gemini less than a year away, use of Chamber B for crew preparation was now in jeopardy. Corps and MSC officials instructed Bechtel to expedite their redesign and repairs of Chamber B to accommodate scheduled Gemini testing.<sup>81</sup>

Eleven months after the initial pumpdown failure, the heavily reinforced Chamber A stood ready for its qualifying structural integrity test. Supervised by the Corps, a series of five tests (performed from 13 April to 2 May 1965) were designed to ascertain the chamber's ability to

<sup>&</sup>lt;sup>77</sup> Kurt Strass, Unpublished SESL Repair Diary, October 22, 1964, JSC-SESL Archives.

<sup>&</sup>lt;sup>78</sup> Vincent, Johnson, and Freeborne, "Solar Simulation," 8-10.

<sup>&</sup>lt;sup>79</sup> Merrifield, 6-9.

<sup>&</sup>lt;sup>80</sup> Strass Diary, September 14, 1964.

<sup>&</sup>lt;sup>81</sup> "Preliminary Engineering Analysis for Space Environment Simulation Laboratory Chamber B Redesign," Bechtel Corporation, November 20, 1964.

withstand a vacuum pumpdown.<sup>82</sup> While the first test revealed numerous leaks, primarily from Industrial, Fisher, and Diversified failing to have flange covers on instrumentation ports, MSC officials noted the "structural integrity appears good." <sup>83</sup> The chamber successfully passed the structural integrity and vacuum shakedown with vacuum and leakage rates within accepted specifications.<sup>84</sup>

The successful 1965 test of the modified Chamber A did not bring complete closure to the failure. The redesign represented a sizable increase in the overall cost of project construction. The Corps and MSC subsequently brought suit against Bechtel and Chicago Bridge and Iron to recover these additional costs. The Bechtel defense argued the facility represented the "state of the art" and, as such, they could not be held responsible for design shortcomings. Without previous work on this scale, there was no guiding model available. Eventually an out-of-court settlement was reached.<sup>85</sup>

Test operation and support services for SESL were the responsibility of Brown & Root/Northrup (BRN) as a component of an overall contract awarded to BRN in September 1964 for the operation and support of various MSC test facilities/laboratories. These included SESL, vibration and acoustic facility, flight acceleration facility, crew systems lab, and the thermochemical test area.<sup>86</sup> BRN was an entrepreneurial joint venture between the Houston-based Brown & Root engineering company (MSC master plan designers) and Northrup Aerospace of California.<sup>87</sup> During the height of Apollo testing, over 200 Northrop technicians and engineers—under the direction of C.E. 'Pete' Gist—staffed the giant thermal-vacuum facility.<sup>88</sup>

#### **Chamber B – Gemini Testing Begins**

While SESL testing of the Gemini spacecraft was never intended, the Gemini Project Office anticipated using Chamber B for Gemini spacesuit and EMU evaluation and training. The failure of Chamber A, with the subsequent modifications to both Chamber A and Chamber B, led to an abbreviated use of the facility for Project Gemini. By the time uncrewed shakedown tests

<sup>&</sup>lt;sup>82</sup> Pouzar, "Test Report on the Structural Integrity," 1.

<sup>&</sup>lt;sup>83</sup> Strass Diary, April 13, 1965.

<sup>&</sup>lt;sup>84</sup> Strass Diary, May 3, 1965; Pouzar, "Test Report," 3.

<sup>&</sup>lt;sup>85</sup> McLane Interview, July 18, 2001.

<sup>&</sup>lt;sup>86</sup> MSC Press Release, September 17, 1964.

<sup>&</sup>lt;sup>87</sup> Although test operation was outside the specialization of Brown and Root, the company possessed superior political connections, and being a local firm was equally beneficial. Northrup brought its extensive aerospace knowledge to the partnership.

<sup>&</sup>lt;sup>88</sup> "The BRN Story," Houston, Texas, 9, JSC-SESL Archives. No date is attributed to this BRN brochure.

to qualify Chamber B for operation began on 14 September 1965, three crewed Gemini missions had already been completed. Therefore, only five uncrewed qualification tests took place in Chamber B between 14 September and 20 October 1965.<sup>89</sup> Crewed altitude tests began on 10 December 1965 when BRN employee Robert Piljay became the first human to enter Chamber B under high-altitude conditions of 300,000 feet. Piljay, who had previous experience in high-altitude chambers, remained in the chamber for 11 minutes. The test verified both the altitude and solar capabilities of Chamber B.<sup>90</sup>

Gemini hardware testing in Chamber B officially began in January 1966. MSC and the USAF began testing the MMU in support of the forthcoming Gemini 9 and 12 missions.<sup>91</sup> The USAF was particularly interested in the MMU for the development of the propulsion and communication unit for its own human-in-space effort. In 1963, when given the opportunity to include an experiment during a Gemini flight, the USAF selected the MMU backpack device.<sup>92</sup> Gemini 9 pilot Charles A. Bassett became the first astronaut to undergo thermal-vacuum testing in February. Astronauts Bassett, Eugene Cernan and Edward Givens also participated in similar MMU tests in January and February 1966.<sup>93</sup> The USAF announced that all of the MMU test objectives had been met during the SESL vacuum tests.<sup>94</sup>

In June 1966, the Crew Systems Division requested use of Chamber B in support of Gemini 10 and 11. These tests were intended to demonstrate the flight readiness of Gemini 10 and 11 EVA hardware, and to subject the crews to the scheduled spaceflight workloads. The Crew Systems Division also wished to determine if there would be visor fogging or icing stemming from the emergency life support system inlet. Cernan had experienced this during his EVA on Gemini 9 earlier in June. Astronauts C.C. Williams, Michael Collins, and Dick Gordon observed that the Chamber B experience had provided them with confidence in the equipment

<sup>&</sup>lt;sup>89</sup> "Final test Report for Chamber B Shakedown," Manned Spacecraft Center, October 25, 1966, 2-1, JSC-SESL Archives.

<sup>&</sup>lt;sup>90</sup> <u>Space News Roundup</u>, December 23, 1965, 3, see http://www.hq.nasa.gov/office/pao/History/; C. E. Gist interview by Lori C. Walters, tape recording, Seabrook, Texas, July 11, 2001, JSC-SESL Archives.

<sup>&</sup>lt;sup>91</sup> In regard to using Modular Mobility Unit (MMU), both MMU and Astronaut Mobility Unit (AMU) terms were found in research. For the purpose of this paper, MMU will be used exclusively.

<sup>&</sup>lt;sup>92</sup> Barton C. Hacker and James M. Grimwood, <u>On the Shoulders of Titans: A History of Project Gemini</u>, SP-4203 (Washington, D.C.: NASA, 1977), 326.

<sup>&</sup>lt;sup>93</sup> Givens was appointed to the astronaut corps in April 1966. During these tests, he was assigned as Project Officer with the USAF at MSC. Consequently, although Givens predates Bassett in Chamber B testing, Bassett is actually the first astronaut to test in Chamber B.

<sup>&</sup>lt;sup>94</sup> "Major Test Accomplishments of the Engineering and Development Directorate, 1966," (Houston: Manned Spacecraft Center, 1967), 7-13, JSC-SESL Archives.

used and was "the best simulated utilization of the flight equipment experienced to date." <sup>95</sup> With the final Gemini mission scheduled for November 1966, Gemini testing in Chamber B drew to a close.



Astronaut Charles Bassett tests MMU, February 1966. Two facility rescue workers are visible in early model rescue suits.

The SESL technicians began converting Chamber B in preparation for Apollo suit evaluations. Tests were designed to assess lunar space suit mobility and the portable life support system in a simulated one-sixth gravity thermal-vacuum environment.<sup>96</sup> Metabolic profiles of test participants were of equal significance, as they provided valuable information for calculating life support requirements on the lunar surface. Although hardware qualification tests began on 12 September 1966, facility and Apollo hardware failures led to the premature termination of the first five test runs. While the test subject during the sixth test remained in the chamber for 180 minutes, the participant completed only 25 minutes of scheduled exercise. The subject

<sup>&</sup>lt;sup>95</sup> Ibid, 7-16.

<sup>&</sup>lt;sup>96</sup> The one-sixth simulated gravity was achieved through using an overheard trolley with a constant force spring to relieve the test participant of the portable life support system weight.

indicated the suit was "painful" and experienced visor fogging. The unforeseen testing delays led to scheduling conflicts in Chamber B and to the transfer of these activities to Chamber A in January 1967.<sup>97</sup>

#### Chamber A – Apollo Block I – S/C 008 Testing


With the successful pumpdown of Chamber A, attention could now be turned toward compatibility tests of the Apollo CSM. Initially, small-scale models provided BRN workers with an overview of the task, who then used a CSM boilerplate for insertion procedure familiarization. As the entire CSM could not be inserted into the chamber in one piece, workers had to transfer each module into the chamber and stack the vehicle on a test stand. To accomplish this, the modules were hoisted onto a small trolley platform, the "Hooterville Trolley," and rolled into the chamber, where another hoist would stack the module onto the test stand, which rested on the lunar plane.<sup>98</sup>

Early Apollo spacecraft design and testing plans called for the thermal-vacuum testing of each flight-ready spacecraft in SESL before delivery to the Florida launch site. This rather costly and cumbersome plan was quickly deemed impractical. Program managers devised an alternative approach using an altitude chamber at the launch facility that would subject every CSM to a flight-readiness vacuum. The more rigorous thermal-vacuum tests would be conducted on a single test configuration. With this resolved, discussion moved toward the selection of the test hardware. Initially, the team considered using a production spacecraft. Under this approach, after completion of thermal-vacuum testing, the vehicle would be refurbished and flown on a later Apollo mission. This was abandoned as being too costly.<sup>99</sup> A second approach called for constructing a simplified test vehicle, but this was considered unrealistic, as one of the primary purposes of SESL was to provide astronaut with near identical spaceflight experiences. The accepted approach was the construction of a production command module (CM) dedicated to thermal-vacuum testing in Chamber A. Any subsequent hardware modifications to flight hardware would also be reflected in the test configuration for additional testing. This testing philosophy was also used for the lunar module hardware.

<sup>&</sup>lt;sup>97</sup> "1966 Accomplishments," 7-16.

<sup>&</sup>lt;sup>98</sup> Michael Clark, interview by Lori C. Walters, tape recording, Houston, Texas, August 1, 2001, JSC-SESL Archives; the name "Hooterville" trolley was obtained from the popular 1960s television program *Petticoat Junction*.

<sup>&</sup>lt;sup>99</sup> McLane, <u>Apollo Experience</u>, 4.



Apollo CSM boilerplate facility capacity test, April 1966. Note the circular crew access ring surrounding the command module.

Apollo CM number FRM-008 was assigned as the vehicle for Apollo Block I thermalvacuum testing at SESL and was routinely referred to as S/C 008.<sup>100</sup> (The initial S/C 008 tests at SESL were in support of the planned launch of the AS-204 mission, in which three astronauts perished during an unrelated ground test.) The testing of S/C 008 temporarily stopped after the AS-204 fire with three full thermal-vacuum testing blocks completed.

S/C 008 arrived at MSC between 5 May and 9 May 1966.<sup>101</sup> Like the boilerplate tests that predated it, S/C 008 was stacked by the Westheimer Riggers and inserted into Chamber A on

 $<sup>^{100}</sup>$  S/C 008 refers to the mated command and service modules.

<sup>&</sup>lt;sup>101</sup> <u>Space News Roundup</u>, July 22, 1966, 3, see Space News Roundup issues at the JSC History Collection at University of Houston Clear Lake.

17 May 1966.<sup>102</sup> The elaborate test stand and utility pole obscured much of the service module portion of the vehicle. To provide crew access, a circular walkway from the 31-foot level manlock surrounded the CM. Once crew ingress occurred, the walkway split and the two sections retracted against the chamber wall during testing.

Testing began on 26 July 1966 with a planned 94-hour duration to demonstrate the capability of the CSM and its compatibility with the ground support equipment. The ground support equipment for the test was virtually identical to that at Kennedy Space Center—the only differences being the additional equipment necessary for SESL testing. The July test results revealed several anomalies with S/C 008. The CM hatch failed to seal properly, but the problem was resolved by slightly pressurizing the cabin before chamber pumpdown. Other issues included excessive cabin moisture, inadequate cabin odor removal, and ice buildup in the heat shield. The largest problem involved freezing of potable water transfer lines.<sup>103</sup>

The prime and backup crews were engineers from the Flight Crew Support Division and not astronauts. Donald R. Garrett, Joel M. Rosenweig, and Neil B. Anderson served as the prime crew with Joseph A. Gagliano, William M. Anderson, and Michael K. Lake were the backup crew.<sup>104 105</sup> The volunteer test subjects entered S/C 008 on 1 August 1966 at 10:15 p.m. for their eight-day thermal-vacuum odyssey.<sup>106</sup> They encountered a range of problems from the outset. The scheduled 19-hour chamber pumpdown period was doubled due to difficulties with the emergency repressurization and the chromatograph cabin-atmosphere sampling systems. The temperamental solar simulators proved particularly troublesome, generating several holds in their inaugural test.<sup>107</sup> Problems began for the three-man crew when the urine dump line froze, forcing the collection and storage of urine within the crew cabin. While SESL replicates near space conditions, the one item it cannot simulate is weightlessness. Although the cabin sleeping quarters were slightly modified from the flight-configured spacecraft for crew comfort in a gravity environment, the crew discovered their near-perpetual state of being on their backs led to

<sup>&</sup>lt;sup>102</sup> Robert C. Emeigh, interview by Lori C. Walters, tape recording, Houston, Texas, July 24, 2001, JSC-SESL Archives; insertion date attributed to "1966 Accomplishments," 7-19.

<sup>&</sup>lt;sup>103</sup> "1966 Accomplishments," 7-20.

<sup>&</sup>lt;sup>104</sup> "Historical Record of Spacecraft 008 Thermovacuum Test," (Houston: Manned Spacecraft Center, 1966), 4-37; <u>Space News Round Up</u>, August 5, 1966, 8.

<sup>&</sup>lt;sup>105</sup> Memo, Donald K. Slayton, Astronaut Office to Joseph F. Shea, Apollo Spacecraft Program Office Manager, "Management improvement of follow-on thermal-vacuum testing," August 31, 1966, JSC-SESL Archives.

<sup>&</sup>lt;sup>106</sup> "Pilots' Report, Apollo Spacecraft 008, Manned Thermal Vacuum Test," Folder September 26, 1966, Box:067-34/35, Apollo Program Chronological Files, Apollo Collection, Johnson Space Center.

<sup>&</sup>lt;sup>107</sup> McLane, <u>Apollo Experience</u>, 43.

sinus and lung congestion.<sup>108</sup> As the 175-hour test progressed, frustration with S/C 008 performance became apparent, as the crew monitor log noted "the crew is losing confidence with the environment." <sup>109</sup>

Even with these difficulties, the facility performed its designated task—uncovering potential problems with the Apollo vehicle under controlled Earth-bound conditions. Of primary concern was the fogging of spacecraft windows. The crew noted all windows fogged up "badly" and condensation appeared in the dead air space between the panes of both the center hatch and left-hand docking windows. Anderson reported the instrument panel was "dripping water" with condensation covering the walls and floor. The test also revealed another potential mission problem: the crew was forced to remove their underwear, as the fabric outgassed poisonous lithium flourine gas.<sup>110</sup> Based on this test experience, several recommendations were made to alter S/C 012, including insulating the water glycol lines to prevent cabin condensation, adding charcoal in the lithium hydroxide cartridges to reduce cabin odor, and adding heaters on the hydrogen vent line.<sup>111</sup>

In continued support of S/C 012 and portions of the S/C 014 flight, a second crewed test of S/C 008 was conducted between 26 October and 1 November 1966. Astronauts Joseph P. Kerwin and Edward G. Givens and MSC engineer Joseph A. Gagliano served as crew.<sup>112</sup> As with the August trials, the spacecraft experienced urine dump line problems. While this naturally proved uncomfortable for the crew, a fuel cell failure generated the greatest concerns. During test-readiness procedures, two fuel cells failed, but the test continued. The remaining third fuel cell and ground power were used to support the testing. The problem was eventually traced to a procedural sequence error. The Kennedy Space Center launch team was notified to include proper caution notes to prevent a reoccurrence.<sup>113</sup> Overall, the combined S/C 008 human testing resulted in 14 design and an additional 14 procedural changes to the Block I spacecraft.<sup>114</sup>

<sup>&</sup>lt;sup>108</sup> "Historical Record S/C008," 5-11.

<sup>&</sup>lt;sup>109</sup> Ibid, 5-14.

<sup>&</sup>lt;sup>110</sup> Idid, 5-19 to 5-20.

<sup>&</sup>lt;sup>111</sup> "Quick Look Summary Report of CSM 008 SESL Test Results," August 12, 1966, 2, JSC-SESL Archives.

<sup>&</sup>lt;sup>112</sup> Space News Roundup, November 11, 1966, 8.

<sup>&</sup>lt;sup>113</sup> Memo, Joseph F. Shea to Major General S. C. Phillips, October 26, 1966, JSC-SESL Archives.

<sup>&</sup>lt;sup>114</sup> James C. McLane, Jr., "Apollo Testing in the Space Environment Simulation Laboratory," Presented to the 1969 International Vacuum Metallurgy Conference, Pittsburgh, PA, June 16-19, 1969, 12.



S/C 008 in Chamber A with full side-sun simulation.

# Apollo 204

By January 1967, S/C 008 had been removed from Chamber A so that thermal qualification tests on the Apollo EMU could be conducted. They were designed to simulate the effects of maximum Sun elevation anticipated during a lunar stay. The tests, from 23 January to 25 January, revealed several shortcomings in the Apollo EMU. Test subject, Ed Kuykendall, reported deficiencies in the EVA gloves' cooling capabilities. On 27 January, Richard Hermling began the first of what was to be a series of cold soak operation tests to simulate deep shadow and night Earth orbit. The test subject reported that, when touching the test equipment, his fingers were "noticeably" cold.<sup>115</sup> EMU testing at SESL ended abruptly on the evening of January 27 when news of the tragic Apollo 204 fire reached the facility.<sup>116</sup>

While SESL did not play a direct role in the 204 fire investigation, the latter led to numerous changes to facility operations. MSC promptly began a major review of its crewed ground test facilities.<sup>117</sup> A fire in another oxygen-rich environment in a vacuum chamber at the USAF School of Aviation Medicine in San Antonio, Texas, in 1967 initiated additional concerns for SESL above the general MSC crewed test facility review. Before 1967, no universally accepted criteria governing human-rated vacuum chambers existed. Without appropriate procedures and standards, many safety decisions during tests were based on the judgement and experience of the test conductors.<sup>118</sup> A special task force was formed to develop minimum safety standards and these were subsequently issued as requirements in a special section of the MSC safety manual.<sup>119</sup>

The Apollo 204 fire investigation generated several significant physical alterations to the SESL facility. As the vacuum environment during testing was itself a fire suppressant, attention was focused on the pre-test checkout phase prior to vacuum pumpdown and repressurization. The team developed a high-volume water deluge system. While a vital component in crew survivability, damage to the chamber cryopanels and solar simulators by an accidental release of

 <sup>&</sup>lt;sup>115</sup> Memo, Richard S. Johnston to distribution, 16 March 1967, with attached "Quick Look Test Report."
 <sup>116</sup> Robert C. Emeigh, interview by Lori C. Walters, Tape Recording, Houston, Texas, July 24, 2001, JSC-SESL Archives; "Quick Look Test Report, March 16, 1967," Manned Spacecraft General File, 1 January 1967-30
 September 1967; Record of the Office of the Director; General Records of Johnson Space Center, Record Group 225; National Archives Building, Ft. Worth, Texas.

<sup>&</sup>lt;sup>117</sup> Memo, John W. Conlon, Chairman Safety Procedures Review Group, to Deputy Director, March 8, 1967, Manned Spacecraft General File, 1 January 1967-30 September 1967; Record of the Office of the Director; General Records of Johnson Space Center, Record Group 225; National Archives Building, Ft. Worth, Texas; "Major Test Accomplishments of the Engineering and Development Directorate, 1968," 8-5.

<sup>&</sup>lt;sup>118</sup> McLane, <u>Apollo Experience</u>, 32.

<sup>&</sup>lt;sup>119</sup> Ibid, 33.

water was a primary concern. As a result, an automatic trigger device was not installed. Rather, a member of the test crew had to initiate it.<sup>120</sup> A subsequent problem of a water-based suppression system developed during subfreezing chamber temperatures. Tests revealed that the resulting "cold fog" hampered rescue operations, as rescuers literally would not be able to see 'victims' in the chamber.<sup>121</sup>

Also in the wake of the Apollo 204 investigation, limited access to the CM hatch during chamber testing emerged as a point of concern for MSC officials. As originally configured, Chamber A possessed a single man-lock at the 31-foot level where crew ingress/egress into the CM occurred. To provide permanent medical personnel presence during testing, MSC safety studies recommended expansion to a double man-lock at this access level. Budgetary constraints for 1967 delayed man-lock modifications until April 1968 with the awarding of a contract to Kaiser Engineering.<sup>122</sup>

# Chamber A – Apollo Block II – 2TV-1 Testing

The Apollo 204 fire contributed to marked delays in Apollo Block II testing originally scheduled to begin June 1967.<sup>123</sup> As 1968 unfolded, the newly modified SESL was readied to continue its integral contribution to fulfilling the lunar landing goal by decade's end. The Apollo 2TV-1 (Apollo Block II thermal-vacuum) test articles arrived at MSC in April and personnel finished stacking the modules in Chamber A on 23 April.<sup>124</sup> Initial testing of the 2TV-1 vehicle simulated the SC-101 configuration for Apollo 7. The uncrewed testing, designed to verify the pressure integrity of the test vehicle, oxygen compatibility of the powered spacecraft, and an emergency dump of onboard cryogenic oxygen, was conducted from 8 June to 11 June 1968.

Overall, this test was satisfactory, paving the way for the reintroduction of human test subjects. One anomaly of interest centered on the emergency liquid oxygen dump. The detanking procedure resulted in a significant increase over the anticipated completion time of three minutes or less. During testing, tank one experienced a 21-minute detank time and tank two required 11 minutes. This did not generate immediate concern.<sup>125</sup> However, interest in this

<sup>&</sup>lt;sup>120</sup> Ibid, 35.

<sup>&</sup>lt;sup>121</sup> H. R. Hansen, "Chamber A Emergency Repressurization Unpgrading Functional Test, June 26-30, 1967," Brown & Root-Northrup, Report Number 40-09-21, 49, JSC-SESL Archives.

<sup>&</sup>lt;sup>122</sup> File Memo, D.J. Pearse, Kaiser Engineers Project Manager, April 15, 1968. JSC-SESL Archives.

<sup>&</sup>lt;sup>123</sup> "A Description of the Space Environment Simulation Laboratory – January 16, 1967" (Houston: Manned Spacecraft Center, 1967), 35.

<sup>&</sup>lt;sup>124</sup> "Major Test Accomplishments of the Engineering and Development Directorate, 1968," 8-11. <sup>125</sup> Ibid, 8-12.

anomaly returned with the Apollo 13 flight incident. The Apollo 13 service module had experienced a slow liquid oxygen detank at Kennedy Space Center, similar to that of 2TV-1. The Apollo 13 postflight investigation revealed problems with the fill-line standpipe delaying the discharge of the liquid oxygen and it was postulated that this contributed to the failure of the Apollo 13 tank. This conclusion would lead to an emphasis within the SESL test organization to "completely explain all anomalies that occur during the test and that even remotely involve the spacecraft." <sup>126</sup>

With Apollo uncrewed testing complete, preparation began on a rapid chamber turnaround for the first crewed vehicle test since S/C 008. Work was on a 24-hour-a-day basis, until the chamber and spacecraft configuration were completed at 0300, 15 June 1968.<sup>127</sup> SESL had become a hive of activity, as its vacuum chambers were considered vital in training astronauts and for performing hardware evaluations. The SESL test team for 2TV-1 consisted of more than 400 people, including 85 facility and data system operations personnel, 35 in engineering data evaluation, 20 in support of medical, safety, and quality assurance, and 65 North American technical liaison representatives. Shifts averaged 12 hours except for the eight shifts for those in critical safety stations. Test conductors—monitoring the activities from within the chambers using television monitors and a myriad of system control panels—staffed the Chamber Control Room, located on the second floor of the administrative wing. Other duty stations were far less demanding. When George Low, the Apollo Program Manager, visited the facility, he noticed a technician perusing a copy of *Playboy* magazine. Low questioned the facility manager, who responded that the individual staffed a non-critical duty station and may need a stimulus to stay awake. An amused Low just smiled.<sup>128</sup>

The primary objective of this test was to demonstrate the flight worthiness of the Apollo Block II spacecraft as configured for Apollo 7 mission. Unlike the Apollo Block I test of S/C 008, in which military and contractor personnel acted as the participants, astronauts Vance Brand, Joseph Engle, and Joseph Kerwin served as the crew. The crew entered the CM on 16 June 1968 to begin their 188-hour 31-minute mission simulation.<sup>129</sup>


The comprehensive testing of the Block II spacecraft displayed the full range of SESL capabilities. An initial "hot soak" with the top sun modules began on 17 June with the heat

<sup>&</sup>lt;sup>126</sup> McLane, <u>Apollo Experience</u>, 53.

<sup>&</sup>lt;sup>127</sup> "S/C 2TV-1 Test Project Engineering Report, Thermal Vacuum Test, June 24, 1968," 3-1.

<sup>&</sup>lt;sup>128</sup> James C. McLane, Jr., Interview by Lori C. Walters, tape recording, Houston, Texas, July 18, 2001, JSC-SESL Archives.

<sup>&</sup>lt;sup>129</sup> "Test Accomplishments, 1968," 8-13.



Preparations for service module entry into Chamber A. Note the "Hooterville" platform beneath the module.

focused on the top of the CM. SESL workers noted that the intensity of the solar simulation charred the once bright blue CM outer skin.<sup>130</sup> To replicate the cold extremes of the Earth's shadow while in orbit, testing next included a cold soak on 18 June. The 54 side sun modules were fired up on 19 June to provide the entire CSM with a hot soak and simulate craft rotation in orbit with the lunar plane. On June 20, a facility water line burst, shorting out a large section of the side sun, forcing a complete side sun shutdown.<sup>131</sup> The side sun failure led to a 28-hour loss of test time and the implementation of revised test procedures that included cabin depressurization and repressurization. Astronaut egress occurred on 24 June with no major spacecraft anomalies. Structures and Mechanics Division Chief Joseph Kotanchik declared, "the measure of this success is that no retest of 2TV-1 in support of the next manned Apollo mission is required, and therefore there are no constraints on proceeding with that manned mission." <sup>132</sup> This Apollo 7 simulation resulted in 12 hardware design and 13 crew procedure changes with the Apollo Block II spacecraft.<sup>133</sup>

With the successful completion of these tests, Chamber A and the test spacecraft were modified to simulate a lunar flight configuration, including the first installation of the steerable high-gain antenna. An uncrewed thermal-vacuum test conducted between 24 August and 27 August 1968 verified the chamber's compatibility with the spacecraft. Of particular interest in this uncrewed test was a new lightweight side crew-access hatch.<sup>134</sup> Military personnel attached to the Flight Crew Support Division served as the prime crew for the second and final crewed evaluation of 2TV-1. Air Force Majors Alfred H. Davidson, Turnage R. Lindsey, and Lloyd Reeder entered the CM on 4 September 1968. The test called for a 54-hour side sun hot soak, followed by 15 hours of cold soak, and a final 15-hour top sun hot soak. The crew successfully performed a simulated EVA under vacuum conditions requiring depressurizing the compartment, opening the hatch, and subsequently repressurizing the cabin. With the flight of Apollo 7 scheduled for October, testing of the new crew access hatch was of paramount importance. Crew egress occurred on 9 September with the completion of 125 hours' simulated space conditions. Again, testing in SESL resulted in numerous changes to the CSM, including seven in hardware design and three in crew procedures.<sup>135</sup>

<sup>131</sup> "S/C 2TV-1 Report, June, 24, 1968," 3-3.


<sup>&</sup>lt;sup>130</sup> Clark Interview, Texas, August 1, 2001.

<sup>&</sup>lt;sup>132</sup> <u>Roundup</u>, July 5, 1968, 1.

<sup>&</sup>lt;sup>133</sup> McLane, "Apollo Testing," 12.

<sup>&</sup>lt;sup>134</sup> "Test Accomplishments, 1968," 8-14.

<sup>&</sup>lt;sup>135</sup> McLane, "Apollo Testing," 12.



Crew ingress for 2TV-1 testing. Note solar simulators in background and crew ingress/egress platform surrounding command module.

Together, the 2TV-1 crew recommendations led to a redesign of biomedical cables, food stowage procedures, water chlorination, and refitting of the window shades. The crew also reported eye and skin irritation in the "constant wear" garment, leading to a change in material. As with S/C 008, window fogging occurred and was originally attributed to moisture condensation between the panes. Once removed, the 2TV-1 CM windows revealed that the condensation resulted from the silicone sealant outgassing. The value of the thermal-vacuum testing extremes in SESL far exceeded the 33 design and 30 procedural changes directly attributed to this testing. The combined tests of 2TV-1 demonstrated the integrity and safety redesigned post-Apollo 204 fire CSM.

## Chamber B – Lunar Module LTA-8 Testing

Activity in SESL proceeded at a near-frenzied pace throughout 1968. With the successful completion of 2TV-1 testing, the large chamber was reconfigured for lunar surface simulations. Chamber B was in the midst of testing the lunar module, LTA-8. This was one of six test articles constructed by Grumman specifically for ground testing.

Initial test plans called for mating the LM to the CM in Chamber A. However, by January 1966, the Apollo Spacecraft Program Office had elected to conduct separate tests on the LM. Solar testing of a mated 2TV-1 and LTA-8 in Chamber A would have required an additional \$3 million in carbon arc lamps to bathe both vehicles to achieve the heat of a solar environment. Questions were also raised about the viability of inserting LTA-8 into the chamber for mating with the CM, and whether Grumman could deliver the test article in time. Finally, there were concerns about having the crew trying to access an inverted LM in a non-weightless environment.<sup>136</sup> These issues led to the final decision to use Chamber B for the LTA-8 testing.

Grumman delivered LTA-8 on 18 September 1967 in support of LM-2 and LM-3 Earth orbit configurations.<sup>137</sup> Whereas a massive door provides vehicle entry into Chamber A, test articles had to be lowered into Chamber B removing the top of the chamber head. SESL's 50-ton-capacity overhead crane would lower LTA-8 into the 35-ft-diameter chamber. Riggers questioned whether the unconventional-looking vehicle would even fit into the chamber.<sup>138</sup> The diameter restrictions of Chamber B would not permit full extension of the LM's spider-like legs

<sup>&</sup>lt;sup>136</sup> Memo for records, C. H. Perrine, January 17, 1967, SESL Papers 1963-64, Box 7, Section 115, STI History Collection, JSC-SESL Archives.

<sup>&</sup>lt;sup>137</sup> McLane, <u>Apollo Experience</u>, 53.

<sup>&</sup>lt;sup>138</sup> Clark Interview, August, 1, 2001.

and forced the use of a support stand for the test vehicle. Buildup and chamber/vehicle preparation occurred through the first three months of 1968.

Two late configuration changes to the LM had not been incorporated into LTA-8. However, these two changes—modified propellant fluid distribution fittings and electrical wire size increase from 22 to 18 gage—created problems during chamber/vehicle test preparations. Fitting leakage and wire breakage delayed the initiation of shakedown testing until 1 April 1968 with a duration of 193 hours 32 minutes.<sup>139</sup>

With the shakedown test completed, attention turned to conducting a human-rated test, which began on 6 May 1968 with LTA-8 configured to simulate the LM-3 mission. Of the 84-hour 25-minute test period, 13 hours were crewed.<sup>140</sup> Astronauts James Irwin and John Bull had been slated as the prime crew. With Bull's sudden resignation from the astronaut corps for medical reasons, Grumman test pilot Gerald P. Gibbons joined Irwin. Both men reported satisfaction with the vehicle and noted no major vehicle/crew interface issues. Upon leaving the vehicle, however, Irwin exhibited symptoms characteristic of hypoxia. The man-lock staff assisted Irwin out of Chamber B. A medical examination concluded Irwin had suffered no ill effects; it was subsequently determined that a "poorly fitting mask" led to Irwin's state of hypoxia.<sup>141</sup>

With the successful conclusion of the facility/spacecraft integration tests, attention turned toward achieving a crewed rating of the LM for the scheduled December 1968 flight of James McDivitt, Russell Schweickart, and David Scott. Thermal-vacuum tests were performed from 24 May to 2 June 1968. Irwin and Gibbons, who again served as the crew, entered Chamber B on 27 May for the first in a series of two "cold soak" tests. LM cabin checkout and system operations were conducted in this 10.5-hour test. The crew returned on 29 May to complete 12 hours of cold soak testing. Irwin and Gibbons also simulated CSM/LM separation, LM maneuvering, and docking procedures.<sup>142</sup>

Since neither the LM nor SESL experienced "disabling anomalies" during the cold soak phase, it was decided to abandon the scheduled 11-day turnaround period between the cold and hot soak testing.<sup>143</sup> The chamber was maintained at a partial vacuum so "hot soak" testing could begin as soon as possible. On 31 May, Grumman test pilot Glennon Kingsley and USAF Major

<sup>&</sup>lt;sup>139</sup> McLane, <u>Apollo Experience</u>, 53.

<sup>&</sup>lt;sup>140</sup> "LTA-8 Test Report, Man-Rating," (Houston: MSC, 1968), 1, JSC-SESL Archives.

<sup>&</sup>lt;sup>141</sup> Ibid, 6.

<sup>&</sup>lt;sup>142</sup> McLane, <u>Apollo Experience</u>, 54.

<sup>&</sup>lt;sup>143</sup> "Testing Accomplishments, 1968," 8-9.

Joseph A. Gagliano began 9 hours of hot soak testing. While leaving the LM, a shear pin on the LM's side hatch was damaged. On 1 June, Irwin and Gibbons began the fourth and final of the scheduled LM tests. During their 14 hours in the LM, the crew repaired the shear pin damaged during the previous test. The repair demonstrated the viability of limited LM repairs in a hard vacuum should actual crews experience similar difficulties on the lunar surface.

Contemporary news coverage revealed a high public interest in the SESL testing. Moreover, the tests represented the first human "space" activity since the Apollo 204 fire. For their efforts in supporting testing the LM, Irwin, Gagliano, Gibbons, and Kingsley received the first 'Silver Snoopy' awards at MSC.<sup>144</sup> With over 48 hours of crewed "flight" in SESL, these Earth orbit tests of LTA-8 cleared the way for McDivitt's Apollo 9 flight. Perhaps the words of Space Environment Test Division Chief, James McLane, best exemplified the euphoria surrounding the tests of LTA-8: "The craft passed its final preflight tests with flying colors. We have removed the last uncertainty. We're home free!" <sup>145</sup>

Lunar mission LM-5 configuration tests began in October 1968. Grumman test pilots Glennon Kingsley and Gerald Gibbons served as the crew for the initial crewed cold-soak testing commencing on 23 October.<sup>146</sup> Kingsley and Jim Irwin repeated a 12-hour cold soak test on 25 October. These tests were designed to simulate descent from lunar orbit, lunar landing, and stay, and the launch and ascent back to lunar orbit. Evaluation of the LM under hot soak conditions began on 10 November with Gibbons and Kingsley, followed by similar hot soak testing with Gibbons and Kingsley on 12 November, and concluding on 14 November with Irwin and Gibbons. Major anomalies from 59 hours of crewed testing included erroneous ranges in the rendezvous radar, failure of the S-band antenna, and "unanticipated master alarm" occurrences.<sup>147</sup>

These constituted the final tests for LTA-8 in SESL. LTA-8 had played an important role in finding anomalies in the LM design. As the crew of Apollo 8 neared lunar orbit on Christmas Eve 1968, Donald K. Slayton wrote a memo on the future of LTA-8, indicating that "no additional test requirements are foreseen at this time." <sup>148</sup> In March 1971, the LTA-8 module—a veteran of 9 simulated missions—was placed on public display and can be viewed at Space Center Houston.<sup>149</sup>

<sup>&</sup>lt;sup>144</sup> Houston Chronicle, June 9, 1968.


<sup>&</sup>lt;sup>145</sup> UPI Wire Service Press Release Sheet, June 3, 1968.

<sup>&</sup>lt;sup>146</sup> "LTA-8/LM-5 Flight Crew Support Team Summary Report, December 10, 1968," 3, SESL-JSC Archives.

<sup>&</sup>lt;sup>147</sup> Ibid, 3-4.

<sup>&</sup>lt;sup>148</sup> Memo, Donald K. Slayton to Manager Apollo Spacecraft Program, December 24, 1968, JSC-SESL Archives.

<sup>&</sup>lt;sup>149</sup> Space News Roundup, March 12, 1971.



LM M-3 mockup facility compatibility check-out – Chamber B.

## Lunar Support Testing

With the completion of CSM and LM vehicle crewed rating tests, SESL's test conductors' primary task now became to familiarize the astronauts with the hostile environment of space using their space suits. Typically, astronauts would arrive at the first floor of SESL's administrative wing for showering and a physical examination. After the medical exam, there would be three hours of denitrification with the crew breathing pure oxygen to prevent the "bends" during vacuum tests. Astronauts had biomedical instrumentation and sensors applied and then suited up. Astronauts were then escorted to the entrance of the man-lock, where communication umbilicals were attached and the portable life support system was donned. After final checks, the man-lock pumpdown proceeded to simulate 35,000 feet above the Earth's surface. The crew would then enter the man-lock to achieve the vacuum equalization existing in the test chamber. Five hours after their arrival at the SESL administrative wing, crewmen would enter the chamber for three to five hours. The chamber egress required 30 minutes.<sup>150</sup>

For various reasons, including operational costs and longer pumpdown time, Chamber A did not support the majority of crew EVA training. However, with Chamber B being used for the LTA-8 testing through November 1968, it became necessary to use Chamber A for the Apollo 9 crew training. Apollo 9 prime crew members Russell Schweickart, David Scott, and Alan Bean experienced "space" in the confines of Chamber A for their series of tests between 16 December and 22 December 1968. Goals included pressurized EVA suit orientation in vacuum environment, validation of Apollo 9 EVA procedures, and an intravehicular suit test. Although the CM pilot did not participate in EVAs, familiarization with open-hatch procedures was desired.<sup>151 152</sup>

With the completion of the Apollo 9 tests, Chamber A was readied for evaluation of the Apollo Mobile Quarantine Facility (MQF). The MQF was a modified Airstream travel trailer designed to transport and isolate lunar astronauts from the recovery site to the Lunar Receiving Laboratory in Houston. In response to scientific concerns about possible contamination while on the lunar surface, astronauts returning from the lunar surface were initially required to spend three weeks in isolation to protect Earth from possible lunar microbe contamination. Since a C-141 aircraft would transport the MQF isolation trailer to Houston, the MQF's emergency

<sup>&</sup>lt;sup>150</sup> Orvis E. Pigg, "Manned Testing of Extravehicular Activity Equipment in a Simulated Space Environment," in *ASTM,IES, AIAA Space Simulation Conference Proceedings*, held in Philadelphia, Pennsylvania, 11-13 September 1967, 198-199.

<sup>&</sup>lt;sup>151</sup> "Testing Accomplishments, 1968," 8-18.

<sup>&</sup>lt;sup>152</sup> McLane, "Apollo Testing," 16.

oxygen system needed to operate at flight altitudes in excess of 35,000 feet. The large 65-ftdiameter of Chamber A could easily accommodate the MQF and determine the capabilities of its emergency oxygen system. On 6 February 1969, four crew support technicians and two members of the Landing Recovery Division entered the MQF to determine whether the emergency system could support six occupants for 20 minutes at an altitude of 35,000 feet.<sup>153</sup> The test was successful and the MQF achieved human-rating.

The February 1969 availability of Chamber B marked the resumption of crew testing in the smaller chamber. Apollo 13 LM pilot Kenneth Mattingly and Jack Mays, a Crew Systems Division test subject, participated in the Chamber B tests during 17-28 February and 6-7 March. The crew was subjected to a variety of anticipated lunar surface conditions.<sup>154</sup> A lunar surface thermal simulator simulated both temperature and the directional and spectral radiation deflection from the lunar surface.

Subsequent testing in Chamber B moved beyond the simple goal of providing the astronaut exposure to the "feel" of a vacuum environment. During lunar missions, astronauts would be expected to deploy scientific packages and interact with these experiments. Having enough chamber space for the necessary mobility to support familiarization with scientific equipment became a concern. Other types of lunar simulations to reflect the one-sixth gravity of the lunar surface had used a simple, single-track weight relief system. The one-dimensional aspect of this rigging greatly limited astronaut movement in the vacuum chamber. To enhance crew mobility, the NASA team developed a traversing beam supported on parallel rails, which permitted an astronaut to have an 8-ft by 9-ft simulated lunar surface.

With the scheduled July flight of Apollo 11 rapidly approaching, prime and backup crewmembers Neil Armstrong, Edwin Aldrin, James Lovell, and Fred Haise began lunar surface training in SESL. Between 5 May and 9 May 1969, the astronauts gained their first exposure using the Apollo EMU in the thermal-vacuum environment. Beyond simple physical movements, they practiced deploying several scheduled lunar experiments—the Early Apollo Scientific Experiment Package, Apollo Lunar Surface Experiment Package, and the Modularized Stowage Assembly.<sup>155</sup> During testing, the crew reported numerous failures in the test packages

<sup>&</sup>lt;sup>153</sup> "Mobile Quarantine Facility Altitude Test, February 6, 1969" (Houston: Brown and Root-Northrup, 1969), 6, JSC-SESL Archives.

<sup>&</sup>lt;sup>154</sup> "Space Environment Simulation Laboratory Technical Report: EMU Lunar Surface Qualification Test. February 19, 1969, Report No. 122-10-22," (Houston: Brown and Root – Northrup, 1969), 1, JSC-SESL Archives.

<sup>&</sup>lt;sup>155</sup> "Space Environment Simulation Laboratory Technical Report: EMU LM-5 Crew Training Test. May 5-9, 1969, Report No. 134-10-22" (Houston: Brown and Root – Northrup, 1969), 1, JSC-SESL Archives.

and with the Hasselblad camera, but it was noted many components were used in training exercises outside of SESL and these failures were attributed to excessive use.<sup>156</sup> Apollo 12 crewmembers Pete Conrad and Alan Bean participated in similar tests from 25 May to 26 May. The astronauts deployed the Apollo Lunar Surface Experiment Package, collected geologic specimens from the lunar plane, and successfully used the Hasselblad camera under thermal-vacuum conditions.<sup>157</sup>

Training for the Apollo 13 crew represented the first lunar surface simulation tests in Chamber B since the success of Apollo 11 mission. As there were no significant changes in SESL test procedures between Apollo 11 and 13, this should be interpreted as an indication of the quality of SESL training. Apollo 13 crewmembers Fred Haise and James Lovell participated in SESL testing on 5 October and 6 October 1969, respectively—with backup crew Charles Duke and John Young on 10 December and 11 December 1969. The astronauts reported only minor problems with the scientific test packages. The crews observed that they considered the SESL training "very valuable," and recommended that it continue for future Apollo missions.<sup>158</sup>

Apollo 14 astronauts Edgar Mitchell and Alan Shepard, along with the backup crew of Eugene Cernan and Joseph Engle, participated in the thermal-vacuum testing in Chamber B on 13 January, 14 January, 16 January, and 19 January 1970, respectively. As with previous simulated lunar surface testing, they reported no major anomalies. One incident worthy of note stems from Engle experiencing a "mild" case of the bends during a preliminary altitude run in Chamber B on 22 December 1969.<sup>159</sup> Such altitude tests were conducted before all thermalvacuum testing to provide participants a familiarization with the facility. Center Director Gilruth appointed a five-member safety investigation committee—James H. Chappee, Safety Office; Dr. Charles LaPinta, Medical Operations Division; William Bush, Crew Systems Division; Richard Piotrowski, Space Environment Test Division; and James Ellis, Flight Crew Support Division to review the incident.<sup>160</sup> The committee concluded that neither improper test procedures nor

<sup>&</sup>lt;sup>156</sup> "Test Report, Mission G (LM-5), Crew Thermal Vacuum Training Tests" (Houston: Manned Spacecraft Center, 1970), 29, JSC-SESL Archives.

<sup>&</sup>lt;sup>157</sup> "Space Environment Simulation Laboratory Technical Report: EMU LM-6 (Prime Crew) Mission H Training, May 27, 1969, Report No. 141-10-22," (Houston: Brown and Root – Northrup, 1969), 3, JSC-SESL Archives.

<sup>&</sup>lt;sup>158</sup> "Test Report Apollo 13 (LM-7) Crew, Altitude and Thermal Vacuum Training Tests," (Houston: Manned Spacecraft Center, 1970), 17-19, JSC-SESL Archives.

<sup>&</sup>lt;sup>159</sup> "Test Report Apollo 14 (LM-8) Crew, Altitude and Thermal Vacuum Training Tests" (Houston: Manned Spacecraft Center, 1970), 1, JSC-SESL Archives.

<sup>&</sup>lt;sup>160</sup> Memo, Robert Gilruth to list, "Investigating Committee - Termination of Altitude Test with Astronaut Joe Engle on December 22, 1969," December 23, 1969, JSC-SESL Archives.

equipment caused the incident.<sup>161</sup> The committee findings did result in new guidelines for astronaut pre-breathing and flying aircraft before and after altitude chamber testing. It was believed that the Engle incident was a result of being on an aircraft shortly before his participation in the Chamber B altitude test run.<sup>162</sup>

The three remaining lunar missions, Apollo 15, 16, and 17, called for extended lunar stays and increased scientific exploration. A redesigned EMU, to accommodate longer-duration lunar EVAs, began Chamber B qualification testing in March 1971. Incorporating previous mission experience into testing protocols, the EMU suits were covered with paint designed to simulate lunar dust. Mission data suggested that lunar dust increased the space suit's absorbency of solar energy, thereby decreasing the thermal insulation properties of the EMU. The redesigned suit performed except during the hot and cold soaks, when the test subject noted an uncomfortable thermal sensation in the fingertips.<sup>163</sup> A second series of tests from 2 June to 4 June 1971 explored the potential of fatigue and dehydration that the crews could experience with their 7-hour EVA schedule. Test results indicated that the planned 7-hour lunar surface activity period should not overly fatigue or dehydrate crews and were feasible as planned.<sup>164</sup>

In 1969, SESL test conductors evaluated the use of Chamber A for testing the lunar roving vehicle (LRV). The proposed testing would have verified the hardware, provided the Apollo 15 crew with an opportunity to operate the LRV under simulated lunar conditions, and created baseline data for comparison during actual mission use. However, limitations on the availability for contractor support staffing in 1970 led to a suspension of planning for testing of the LRV in SESL.<sup>165</sup> During a LRV review meeting at Kennedy Space Center in March 1971, questions arose regarding crew ability to use the LRV on the lunar surface. Specifically, concerns were expressed about the LRV fenders' performance during their lunar surface deployment. As a result, Chamber B was readied to validate the mechanics of the fenders during deployment with a series of hot and cold case tests on the LRV fender units. Conducted between 25-31 March 1971, the cold case test revealed that the fender slide mechanism was inoperable in cold

<sup>&</sup>lt;sup>161</sup> Ibid, 12.

<sup>&</sup>lt;sup>162</sup> Memo, Christopher Kraft to list, "Review of Apollo 14 Crew Familiarization Test Incident," January 20, 1969. Folder: January 25-26, 1970, Box 72-23/24, Apollo Program Chronological Files, Apollo Collection, JSC-SESL Archives.

<sup>&</sup>lt;sup>163</sup> Identity of test participants is believed to be the Apollo 15 prime crew. This cannot be confirmed from test technical reports.

<sup>&</sup>lt;sup>164</sup> "Major Test Accomplishments of the Engineering and Development Directorate, 1970-1971," (Houston: Manned Spacecraft Center, 1972), 4-21, JSC-SESL Archives.

<sup>&</sup>lt;sup>165</sup> "LRV," 1969, 16, JSC-SESL Archives. No author is attributed to this document that details a potential testing of the LRV in Chamber A.

extremes and that the LRV should be placed in full sun on the lunar surface to keep the slide mechanism from freezing.<sup>166</sup>

### **Skylab Support**

After completing most of its Apollo Program support, SESL continued to play an important role in human spaceflight for the Skylab Program. To conserve costs, the 2TV-1 vehicle (CSM 098) was configured and designated as 2TV-2. Five uncrewed tests were conducted between 10 February and 22 March 1971 on the 2TV-2 in Chamber A.<sup>167</sup>

For the final Apollo missions, a new scientific instrument module designed to conduct scientific experiments while in lunar orbit occupied two service bays of the service module. While in lunar orbit, the panel covering bay I would eject, exposing the scientific instrument module. The thermal-vacuum tests in SESL revealed the CSM could make the return portion of the flight without experiencing thermal problems due to the added exposure from the ejected bay I covering.<sup>168</sup> Four remaining 2TV-2 service module bays were configured for Skylab operations. The value of SESL testing was again confirmed with the discovery of five major anomalies in the Skylab thermal/control systems.<sup>169</sup> Most significantly, these problems were discovered two years before the first Skylab CSM launch, resulting in minimal delay to the Skylab Program. Moreover, program officials indicated that, without these thermal-vacuum tests, the first Skylab mission would probably have had to have been "prematurely terminated." <sup>170</sup>

The Apollo telescope mount (ATM) to be used on Skylab represented a significant percentage of SESL operational usage from 1970 to 1972. SESL officials had actively sought out the testing for this Marshall Space Flight Center project. As the ATM testing involved the actual flight hardware rather than non-flight test articles, Marshall officials required a contaminant-free chamber environment. A contamination cleaning and control program was initiated to create class 10,000-cfm white room conditions in Chamber A.<sup>171</sup> Using oil diffusion pumps in the operation of Chamber A created a special challenge in obtaining the necessary

<sup>&</sup>lt;sup>166</sup> "Test Accomplishments, 1970-1971," 4-18.

<sup>&</sup>lt;sup>167</sup> "Test Report Command Service Module 2TV-2 Thermal-Vacuum Tests" (Houston: Manned Spacecraft Center, 1972), 1.

<sup>&</sup>lt;sup>168</sup> "Test Accomplishments, 1970-1971," 4-9.

<sup>&</sup>lt;sup>169</sup> Ibid, 4-8.

<sup>&</sup>lt;sup>170</sup> Space News Roundup, April 9, 1971.

<sup>&</sup>lt;sup>171</sup> McLane Interview, July 18, 2001.

clean room standard. Ultimately, Marshall achieved the contaminant-free environment through the installation of air flow traps and filters and new ventilation measures.<sup>172</sup> Tests designed to certify the cleanliness of the chamber were conducted in May 1970.<sup>173</sup>

Three components comprised the ATM testing activity: the ATM thermal subsystems unit, the ATM prototype unit, and the actual ATM flight hardware. The thermal subsystems unit was a full-scale test article designed to verify the thermal control components of the ATM. The thermal subsystems unit, used to develop the shipping, handling, and testing procedures for the ATM, was successfully subjected to hot and cold thermal-vacuum tests on 22-26 July 1970 and 3-16 August 1970.<sup>174</sup> Testing revealed no major design problems.<sup>175</sup>

As 2TV-2 occupied Chamber A between the TSU and ATM prototype tests, chamber contamination cleaning and certification were again required. The ATM prototype arrived at MSC in early September 1971. During preparation for the scheduled October thermal-vacuum test, a crewed subsystem evaluation was conducted. Test crews were located in the A-4 manlock with the ATM control and display panel under simulated orbital pressure. The crews performed three separate successful operations of the ATM panel. Thermal-vacuum testing of the prototype unit in October and November revealed no major unit anomalies. Testing of the ATM flight hardware in July and August 1972 was less eventful than the arrival of the unit at MSC. Procedure called for MSC's rigging contractor, Westheimer Riggers, to install the unit in Chamber A. However, as the transfer got under way, Marshall Space Flight Center representatives felt that sufficient care for handling the hardware was not being taken and halted the operation. Union representatives for the riggers protested the MSFC actions. After some additional negotiations, the riggers finished inserting the hardware.

Naturally, the Earth-orbiting operating environment of Skylab required an alteration of the Apollo lunar suits. The redesigned Skylab EMU underwent a series of crewed evaluation tests beginning on 3 April 1972.<sup>177</sup> John Samouce of the Crew Procedures Division and astronaut Story Musgrave participated in both hot and cold case tests over a 4-day period in Chamber B.

<sup>&</sup>lt;sup>172</sup> Space News Roundup, March 13, 1970.

<sup>&</sup>lt;sup>173</sup> "Test Accomplishments, 1970-1971," 4-10.

<sup>&</sup>lt;sup>174</sup> "Skylab Program Payload Integration: Apollo Telescope Mount (ATM) Thermal Systems Unit (TSU) Test Thermal Evaluation," October 16, 1970, 6, JSC-SESL Archives.

<sup>&</sup>lt;sup>175</sup> "Test Accomplishments, 1970-1971," 4-11.

<sup>&</sup>lt;sup>176</sup> McLane Inteview, July 18 2001; Clark Interview, August 1, 2001.

<sup>&</sup>lt;sup>177</sup> "Test Report Skylab EMU Low Temperature Evaluation Test" (Houston: Manned Spacecraft Center, 1972), 3.

The test revealed the redesigned Skylab suit successfully protected crewmen under "worst case" hot and cold extremes.<sup>178</sup>

Perhaps the most significant contribution of SESL to the Skylab Program came shortly after the launch of the laboratory in May 1973. Upon reaching Earth orbit, it became clear that the vehicle was in serious trouble as one of the main solar panels and a micrometeoroid/thermal shield were damaged during launch. Without the meteoroid shield/thermal shield, rising temperatures inside the laboratory would damage the delicate electronic equipment and make it uninhabitable. The fate of Skylab rested on the ability to repair the facility in an expeditious fashion. The solution—a lightweight parasol that was deployed to shade the surface of the vehicle. Before the first Skylab crew was launched on their repair mission, it was necessary to test the mechanics of the parasol deployment in a thermal-vacuum environment.<sup>179</sup> Testing of the parasol confirmed its integrity for use in space, and the Skylab 2 crew was able to save the ailing scientific space platform and permit the Skylab Program to complete all objectives.

#### **Post-Apollo Problems**

For the American public, the afterglow of Neil Armstrong's historic 'giant leap' dimmed with each successive lunar mission. The financial and psychological toll of the conflict in Vietnam combined with an increased desire to spend federal monies on numerous earthbound problems produced public apathy on the subject of space exploration. NASA had achieved Kennedy's goal and humanity had broken its earthly bonds and surveyed another celestial body on six voyages to the lunar surface. From the Congressional perspective, the Cold War-induced space race had been won—America had regained its technological leadership—the Soviet Union had been vanquished. In the wake of this changing climate of interest, budgetary constraints followed for NASA.

SESL had been constructed specifically to test the hardware of Apollo. What role would the massive chamber play after the Apollo Program? In 1973, as part of a cost-reduction effort, NASA Headquarters initiated a review of the Agency's large thermal-vacuum facilities. A delegation reviewed Chamber A and B at MSC (now the Lyndon B. Johnson Space Center), the 27-ft by 85-ft chamber at Jet Propulsion Laboratory, and the 33.5-ft by 60-ft chamber at Goddard Space Flight Center. The study revealed the operating costs of SESL to be "disproportionately

<sup>&</sup>lt;sup>178</sup> Ibid, 38.

<sup>&</sup>lt;sup>179</sup> McLane Interview, July 18, 2001; Emeigh Interview, July 24, 2001.

larger than those of the other somewhat similar facilities." <sup>180</sup> Task team recommendations included a need for an immediate reduction of operating costs at all locations with a guarantee of their continued use through 1974.<sup>181</sup> With the increased pressure to reduce the cost of operations for SESL, Chief of the Space Environment Test Division James McLane set forth an internal study to "identify radical changes in our approach to laboratory operations which will result in significant cost savings." McLane noted that "the importance of this activity [the operating study] to the future of this laboratory can not be overstressed" as the task team would reconvene in late 1974 to again review potential facility closures.<sup>182</sup>

Chamber B would accommodate the tests for the Apollo Soyuz Test Program. Manufactured by Rockwell International, the Program's docking module and docking system underwent a series of thermal-vacuum tests from 23 June to 2 August 1974.<sup>183</sup> The backup flight docking module was used in combination with Apollo command module and Soyuz thermal simulators to obtain docking module operational data under near-space conditions. Crewed testing confirmed the validity of the unit's ability to protect crews from extreme heat and cold during crew transfers. The conclusion of the Apollo-Soyuz tests brought the official end of the requirements for which SESL had been originally designed.<sup>184</sup>

The prospect of continued large-scale testing in Chamber A looked bleak. Although preparations for the Space Shuttle Orbiter were under way within NASA, the configuration of the Shuttle permitted limited testing in SESL. Designed to accommodate the cylindrical Apollo CSM, a full-scale winged Shuttle could not be tested in Chamber A. As a human-rated facility, Chamber A costs were significantly higher than traditional non-human-rated thermal-vacuum chambers.<sup>185</sup> Unless there was a unique Chamber A size requirement, Shuttle components would be tested in the most cost-competitive facility—often not SESL. The Orbiter heat rejection system was the largest Shuttle testing program conducted in Chamber A. Prototype testing of the

<sup>&</sup>lt;sup>180</sup> Memo, James C. McLane to Chief Engineering Operations Branch, "Operations Study," September 21, 1973, JSC-SESL Archives.

<sup>&</sup>lt;sup>181</sup> Memo, Milton W. Rosen, "Review of Large Thermal Vacuum Facilities in NASA," October 17, 1973, JSC-SESL Archives.

<sup>&</sup>lt;sup>182</sup> McLane Memo, September 21, 1973.

<sup>&</sup>lt;sup>183</sup> "Test Report Apollo Soyuz Test Program Docking Module/Docking System Thermal Vacuum Test in Chamber B," (Houston: Lyndon B. Johnson Space Center, 1975), 3.

 <sup>&</sup>lt;sup>184</sup> Memo, Maxime A. Faget to Assistant Director for Administration, "Proposed acceleration of construction schedule for Space Environment Simulation Facility," November 12, 1962 (NARA #3).
 <sup>185</sup> Ibid.

heat rejection system began in 1974 with full-scale testing of the system mounted on cargo bay doors continuing through 1978.

Fiscal years 1974 and 1975 marked the beginning of significantly decreased test loads for SESL.<sup>186</sup> SESL officials aggressively pursued outside reimbursable test projects. If current NASA programs failed to fill SESL's operating schedule, perhaps universities or non-aerospace corporations could use the chambers. A few years earlier, James McLane and Aleck Bond had initiated a campaign to attract aerospace contractors, other federal agencies, the Department of Defense, and academic institutions. McLane and staff members again toured the country attempting to sell the unique capabilities of SESL. As attempts to secure outside testing grew, the brochures used earlier evolved into slick brochures more reminiscent of those used in automotive sales. With the deactivation of NASA's Plum Brook Station vacuum chamber in 1975, the academic community turned to SESL to continue studies of the ionospheric plasma environment.<sup>187</sup> Unfortunately, the nature of thermal-vacuum testing poses a time problem for attracting users. Preparations for and actual thermal-vacuum testing requires a significant investment of time and many organizations do not wish to leave their home areas for protracted periods. Instead, they tend to use smaller and closer chambers and adapt to their lesser capabilities.<sup>188</sup>

Hollywood became one of the more unusual users of SESL during this period. Looking for a futuristic setting for their science fiction thriller *Futureworld*, American International Pictures negotiated with Johnson Space Center for an extensive 30-day shoot. Throughout April 1976, the crew filmed scenes in the myriad of Johnson Space Center facilities, including a 50-foot leap from Chamber A.<sup>189</sup> In 1977, Hollywood returned to SESL during the filming of *Red Alert*. Chamber A took center stage with daring stunts using the massive 40-foot vessel door as a backdrop.<sup>190</sup>

Located on a low-lying coastal plain, the Houston area is susceptible to periodic flooding during tropical storms. In June 1976, such floodwaters damaged Texas Medical Center records and a variety of materials from the Contemporary Art Museum. SESL officials were contacted

<sup>&</sup>lt;sup>186</sup> Bernard J McGee, <u>FY 74 Cost and Operations Study: Facilities of the Space Environment Test Division</u> (Houston: Lyndon B. Johnson Space Center, 1974), 1, JSC-SESL Archives; Bernard J. McGee, <u>FY 75 Cost and</u> <u>Operations Study: Facilities of the Space Environment Test Division</u> (Houston: Lyndon B. Johnson Space Center, 1975), 1, JSC-SESL Archives.

<sup>&</sup>lt;sup>187</sup> Bjorn Grandal, ed., Artificial Particle Beams in Space Plasma Studies (New York: Plenum Press, 1982), 331.

<sup>&</sup>lt;sup>188</sup> McLane Interview, July 18, 2001.

<sup>&</sup>lt;sup>189</sup> Space News Roundup, April 9, 1976.

<sup>&</sup>lt;sup>190</sup> Space News Roundup, March 4, 1977.

to use Chamber B for removing moisture from the materials and records. All materials were placed on 120°F heated shelves within the chamber. While many of the records retained the fine silt left by the floodwaters, the 72-hour pumpdown period in SESL assisted in drying the records.<sup>191</sup> Chamber B would be pressed into document-drying service again in 1987 with assistance to the University of Houston library. Most recently, in the summer of 2002, after Tropical Storm Allison flooded area hospital storage facilities, this process was employed again to save many research and medical records.

Within the federal arena, the Defense Nuclear Agency (DNA) sought to secure the use of a large thermal-vacuum chamber to conduct tests on Department of Defense satellites in 1979. The tests were designed to investigate the resistance of satellites to X-radiation from exoatmospheric nuclear blasts and were intended to be long duration.<sup>192</sup> A DNA site selection committee narrowed the choices to Chamber A and the USAF Mark I facility at Tullahoma. While the DNA testing opportunity would have provided SESL with a steady client, significant structural modifications and integration of additional equipment would have been required which would have greatly restricted chamber use by any future NASA projects during the DNA occupancy period of October 1980 – October 1984. Without a major test program for SESL, JSC Director Christopher Kraft and NASA Deputy Administrator Alan Lovelace initially supported the DNA proposal, as it would defray NASA's operating costs for the nearly idle facility.<sup>193</sup> However, the \$80 million in DNA modifications to SESL would significantly alter the solar simulation capabilities of chamber A, and NASA withdrew support for this reconfiguration.<sup>194</sup>

Faced with "a lack of funds" for SESL test operation,<sup>195</sup> JSC officials elected to temporarily deactivate the facility.<sup>196</sup> Richard Piotrowski served as the SESL Phasedown Manager for deactivation slated to begin August 1981. During the deactivation period, a Northrup caretaker crew conducted periodic safety inspections and maintained the basic support systems. Although reactivation was scheduled for 1 October 1982, budget restrictions and a lack

<sup>&</sup>lt;sup>191</sup> Space News Roundup, July 2, 1976; Press Release, Johnson Space Center, Release Number 76-42, 18 June 1976.

<sup>&</sup>lt;sup>192</sup> Letter, Christopher C. Kraft to Alan M. Lovelace, May 15, 1980, JSC-SESL Archives.

<sup>&</sup>lt;sup>193</sup> Letter, Christopher Kraft to Alan Lovelace, July 18, 1980, JSC-SESL Archives; Letter, Alan Lovelace to Christopher Kraft, September 5, 1980, JSC-SESL Archives.

<sup>&</sup>lt;sup>194</sup> Record, James C. McLane, "DNA Proposal to Modify SESL, Briefing for the NASA Deputy Administrator," October 7, 1980, JSC-SESL Archives.

<sup>&</sup>lt;sup>195</sup> Memo, James C. McLane, "SESL Phasedown," March 5, 1981, JSC-SESL Archives.

<sup>&</sup>lt;sup>196</sup> Harry W. Hart, "Deactivation Plan Space Environment Simulation Laboratory Building 32," July 1981, JSC-SESL Archives.

of scheduled tests led to more permanent deactivation of SESL.<sup>197</sup> Unlike the deactivation of 1981-1982, the new plan discontinued the maintenance activity and the formal closure of SESL commenced 30 November 1982.<sup>198</sup>

# Epilogue

In 1985, three years after closure, SESL was added to the National Register of Historic Places. The facility was deemed a National Historic Landmark for its significant contribution to the success of crewed and uncrewed spaceflight. Such recognition would have been a fitting concluding chapter in the facility's history that had been "designed for a useful life of twenty years." <sup>199</sup> The opportunity for SESL to once again contribute to the U.S. space program came with its reactivation in 1988. The Space Shuttle's return to flight after the STS-51L explosion made reactivation an important prospect. An updated Chamber B could once again provide astronauts their first exposure to the rigors of the space environment. However, although a human-rating for Chamber A would not be pursued due to the costs involved, it is still an active contributor in testing large pieces of hardware such as the International Space Station TransHab component in December 1998.

What, then, is the legacy of the giant thermal-vacuum chambers in SESL? Perhaps the recollections of Richard Hermling, a former Apollo-era SESL engineer, best expresses the spirit of the facility's cadre about its greatest endeavor: "We did it first—before the flight—and it was risky, even though we were all on the ground." <sup>200</sup> SESL had accomplished what it had been designed to do—create some of the rigors of space on Earth. In doing this, SESL launched humankind's first mission to the Moon from the coastal plains of Texas.

<sup>&</sup>lt;sup>197</sup> Memo, James Moore to Distribution, "SESL Closing Plans," September 21, 1982, JSC-SESL Archives.

<sup>&</sup>lt;sup>198</sup> Memo, Albert L. Branscomb, Jr. to Distribution, "Implementing TPS's for SESL Deactivation," October 13, 1982, JSC-SESL Archives.

<sup>&</sup>lt;sup>199</sup> "Design Criteria: Chamber A and B Complex," 3, JSC-SESL Archives.

<sup>&</sup>lt;sup>200</sup> Space News Roundup, October 7, 1994.

REPORT DOCUMENTATION PAGE				Form Approved OMB No. 0704-0188		
Public reporting burden for this collection of information is estimated to average 1 hour per response, including the time for reviewing instructions, searching existing data sources, gathering and maintaining the data needed, and completing and reviewing the collection of information. Send comments regarding this burden estimate or any other aspect of this collection of information, including suggestions for reducing this burden, to Washington Headquarters Services, Directorate for Information Operations and Reports, 1215 Jefferson Davis Highway, Suite 1204, Arlington, VA 22202-4302, and to the Office of Management and Budget, Paperwork Reduction Project (0704-0188), Washington, DC 20503.						
1. AGENCY USE ONLY (Leave Blank)	2. REPORT DATE February 2003		REPORT TYPE AND DATES COVERED			
4. TITLE AND SUBTITLE To Create Space on Earth: The Space Environment Simulation Laboratory and Project Apollo			5. FU	5. FUNDING NUMBERS		
6. AUTHOR(S) Lori C. Walters, Ph.D. University of Central Florida						
7. PERFORMING ORGANIZATION NAME(S) AND ADDRESS(ES)				8. PERFORMING ORGANIZATION REPORT NUMBERS		
Lyndon B. Johnson Space Center Houston, Texas 77058						
9. SPONSORING/MONITORING AGENCY NAME(S) AND ADDRESS(ES)				10. SPONSORING/MONITORING AGENCY REPORT NUMBER CR-2003-208933		
National Aeronautics and Space Administration Washington, DC 20546-0001						
11. SUPPLEMENTARY NOTES						
12a. DISTRIBUTION/AVAILABILITY STATEMENT Available from the NASA Center for AeroSpace Information (CASI)			12b. [	12b. DISTRIBUTION CODE		
7121 Standard Hanover, MD 21076-1320 subject category: 14						
13. ABSTRACT (Maximum 200 words)						
Few undertakings in the history of humanity can compare to the great technological achievement known as Project Apollo. Among those who witnessed Armstrong's flickering television image were thousands of people who had directly contributed to this historic						
moment. Amongst those in this vast anonymous cadre were the personnel of the Space Environment Simulation Laboratory (SESL) at the Manned Spacecraft Center (MSC) in Houston, Texas.						
SESL houses two large thermal-vacuum chambers with solar simulation capabilities. At a time when NASA engineers had a limited						
understanding of the effects of extremes of space on hardware and crews, SESL was designed to literally create the conditions of space on Earth. With interior dimensions of 90 feet in height and a 55-foot diameter, Chamber A dwarfed the Apollo command/service						
module (CSM) it was constructed to test. The chamber's vacuum pumping capacity of 1 x 10-6 torr can simulate an altitude greater						
than 130 miles above the Earth. A "lunar plane" capable of rotating a 150,000-pound test vehicle 180 deg replicates the revolution of a craft in space. To reproduce the temperature extremes of space, interior chamber walls cool to -280°F as two banks of carbon arc						
modules simulate the unfiltered solar light/heat of the Sun. With capabilities similar to that of Chamber A, early Chamber B tests included the Gemini modular maneuvering unit, Apollo EVA						
mobility unit and the lunar module. Since Gemini astronaut Charles Bassett first ventured into the chamber in 1966, Chamber B has						
assisted astronauts in testing hardw 14. SUBJECT TERMS	are and preparing them for wo		space.	SER OF	16. PRICE CODE	
histories; documentation; records; simulator; simulation; thermal-vacuum; vacuum;			PAGE			
rotation; temperature; mobility; lunar; environment; laboratory			6	0		
17. SECURITY CLASSIFICATION OF REPORT	18. SECURITY CLASSIFICATIO OF THIS PAGE	N 19. SECURITY CLASSII OF ABSTRACT	FICATION	20. LIMITA	ATION OF ABSTRACT	
Unclassified	Unclassified	Unclassified		Unlimited		
Standard Form 298 (Rev Feb 89) (MS Word Mar 97)         NSN 7540-01-280-5500           Prescribed by ANSI Std. 239-18         298-102						