_____ 210 ______ 200 ______ 190 ______ 180 ______ 170 ______ 160 ______ 150

140

- 130

— 120

— 110

- 100

90

230

220

Cambridge English Preliminary

Handbook for teachers

for exams from 2016





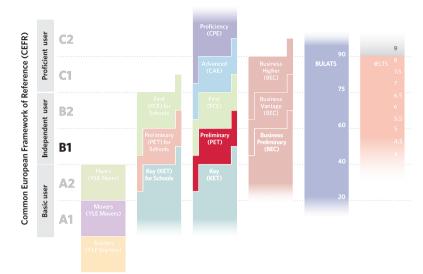
Quick overview

What level is the exam?

Cambridge English: Preliminary is targeted at Level B1, which is intermediate on the CEFR scale At this level users can:

understand factual information and show awareness of opinions, attitudes and mood in both spoken and written English.

It can be used as proof of a candidate's ability to use English to communicate with native speakers for everyday purposes.





PAPER 1: Reading and Writing

1 hour 30 mins O



Reading:

- FIVE PARTS, each with one or more texts and a set of questions
- Texts range from very short notices to longer adapted-authentic texts
- Covers a range of reading skills, from word up to whole-text level

Writing:

THREE PARTS, including:

- One task focusing on vocabulary and grammar
- One communicative task of 35-45 words
- One longer piece (choice between an informal letter or a story) of about 100 words



PAPER 2: Listening

about 36 mins



PAPER 3: Speaking

10-12 mins



- FOUR PARTS, each with one or more recordings and a set of questions
- Texts may be monologues or dialogues based on authentic situations
- Covers a range of listening skills, including identifying key information and identifying attitude and opinion
- FOUR PARTS, covering different interaction patterns
- Tests are taken in pairs, or sometimes a group
- Includes answering short questions, speaking at length about a picture, discussing, expressing opinions and responding

Make the most of your handbook

The best way to get the most from your handbook is to use the digital version. The digital version is updated more regularly and includes an extra set of sample papers.

The digital version contains links which take you straight to related pages if you want to find out more. For example, you can read about Part 1 of the Reading and Writing paper in the Tasks section, then click on the link to take you straight to a sample Part 1 task. There are also links which take you to useful websites and resources.

Tasks

The Tasks pages give information about the exam format and what is tested in each part of the paper.

Preparing learners

The Preparing learners pages give information and advice about what teachers can do to prepare their learners for the exam. There are also links to useful websites to find additional materials. You'll find suggested exam strategies to help learners perform to the best of their ability on the day.

Sample paper and assessment

The Sample paper and assessment section includes a sample paper for each of the four components as well as an answer key for the Reading and Listening components. For the Writing and Speaking papers there is information about the assessment criteria, and for Writing there are example answers for you to refer to or use with your learners.

We want to hear from you

We are keen to make this handbook as useful as possible so please complete our online survey.

Contents

About the exam	2
PAPER 1: Reading and Writing Tasks Preparing learners Sample paper and assessment	7 8 18
PAPER 2:	
Listening Tasks Preparing learners Sample paper and assessment	37 38 44
PAPER 3:	
Speaking Tasks Preparing learners Sample paper and assessment	52 53 58
Language specifications Glossary Additional sample papers (digital version only)	66 69 70

About Cambridge English Language Assessment

Cambridge English: Preliminary is developed by Cambridge English Language Assessment, part of the University of Cambridge.

We are one of three major exam boards which form the Cambridge Assessment Group (Cambridge Assessment). More than 8 million Cambridge Assessment exams are taken in over 170 countries around the world every year.



One of the oldest universities in the world and one of the largest in the United Kingdom

Departments of the University



CAMBRIDGE ASSESSMENT

Cambridge Assessment: the trading name for the University of Cambridge Local Examinations Syndicate (UCLES)

Departments (exam boards)



Cambridge English Language Assessment

Provider of the world's most valuable range of qualifications for learners and teachers of English



Cambridge International Examinations

Prepares school students for life, helping them develop an informed curiosity and a lasting passion for learning



OCR: Oxford Cambridge and RSA Examinations

One of the UK's leading providers of qualifications

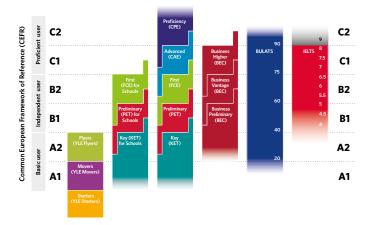
The world's most valuable range of English qualifications

Cambridge English Language Assessment offers the world's leading range of qualifications for learners and teachers of English. Over 5 million Cambridge English exams are taken each year in more than 130 countries.

We offer assessments across the full spectrum of language ability – for general communication, for professional and academic purposes, and also for specific business English qualifications. All of our exams are aligned to the principles and approach of the Common European Framework of Reference for Languages (CEFR).

To find out more about Cambridge English exams and the CEFR, go to

www.cambridgeenglish.org/exams/cefr



Key features of Cambridge English exams

Cambridge English exams:

- are based on realistic tasks and situations preparing for their exam gives learners real-life language skills
- accurately and consistently test all four language skills reading, writing, listening and speaking
- encourage positive learning experiences, and seek to achieve a positive impact on teaching wherever possible
- are as fair as possible to all candidates, whatever their national, ethnic and linguistic background, gender or disability.

Proven quality

Our commitment to providing exams of the highest possible quality is underpinned by an extensive programme of research and evaluation. Question papers are produced and pretested using rigorous procedures to ensure accuracy and fairness, and the marking and grading of our exams is continuously monitored for consistency. More details can be found in our publication Principles of Good Practice, which can be downloaded free from

www.cambridgeenglish.org/principles

Cambridge English: Preliminary an overview

Cambridge English: Preliminary is an intermediate level qualification in practical everyday English language skills. It follows on as a progression from Cambridge English: Key and gives learners confidence to study for taking higher level Cambridge English exams such as Cambridge English: First.

Exam formats

Cambridge English: Preliminary can be taken as either a paper-based or computer-based exam.

Who is the exam for?

Cambridge English: Preliminary is aimed at learners who want to show they can:

- read simple textbooks and articles in English
- write letters and emails on everyday subjects
- understand factual information
- show awareness of opinions and mood in spoken and written English.

Who recognises the exam?

The Cambridge English: Preliminary certificate is recognised around the world as proof of intermediate level English skills for industrial, administrative and service-based employment. It is also accepted by a wide range of educational institutions for study purposes. The Cambridge English range of exams is recognised by more than 20,000 institutions and employers. For more information about recognition go to

www.cambridgeenglish.org/recognition

What level is the exam?

Cambridge English: Preliminary is targeted at Level B1 on the CEFR.

Achieving a certificate at this intermediate level proves that a candidate has mastered the basics in English and now has practical language skills for everyday use.

What can candidates do at Level B1?

The Association of Language Testers in Europe (ALTE) has researched what language learners can typically do at each CEFR level. They have described each level of ability using Can Do statements, with examples taken from everyday life. Cambridge English Language Assessment, as one of the founding members of ALTE, uses this framework to ensure its exams reflect real-life language skills.

Typical abilities	Reading and Writing	Listening and Speaking
Overall general ability	CAN understand routine information and articles. CAN write letters or make notes on familiar or predictable matters.	CAN understand straightforward instructions or public announcements. CAN express simple opinions on abstract/cultural matters in a limited way.
Social & Tourist	CAN understand factual articles in newspapers, routine letters from hotels and letters expressing personal opinions. CAN write letters on a limited range of predictable topics related to personal experience.	CAN identify the main topic of a news broadcast on TV if there is a strong visual element. CAN ask for information about accommodation and travel.
Work	CAN understand the general meaning of non-routine letters and theoretical articles within own work area. CAN make reasonably accurate notes at a meeting or seminar where the subject matter is familiar and predictable.	CAN follow a simple presentation/demonstration. CAN offer advice to clients within own job area on simple matters.
Study	CAN understand most information of a factual nature in his/her study area. CAN take basic notes in a lecture.	CAN understand instructions on classes and assignments given by a teacher or lecturer. CAN take part in a seminar or tutorial using simple language.

About the exam

Cambridge English: Preliminary is a rigorous and thorough test of English at Level B1. It covers all four language skills – reading, writing, listening and speaking.

A thorough test of all areas of language ability

There are three papers: detailed information on each test paper is provided later in this handbook, but the overall focus of each test is as follows:

Reading and Writing: 1 hour 30 minutes

Candidates need to be able to understand the main points from signs, newspapers and magazines and use vocabulary and structure correctly.

Listening: 30 minutes - approximately

Candidates need to show they can follow and understand a range of spoken materials including announcements and discussions about everyday life.

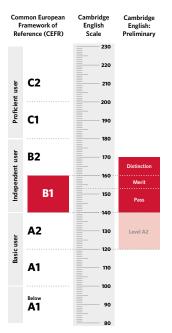
Speaking: 10-12 minutes

Candidates take the Speaking test with another candidate or in a group of three. They are tested on their ability to take part in different types of interaction: with the examiner, with the other candidate and by themselves.

Each of the three test components contributes to a profile which defines the candidates' overall communicative language ability at this level.

Marks and results

Cambridge English: Preliminary gives detailed, meaningful results.



All candidates receive a **Statement of Results**. Candidates whose performance ranges between CEFR Levels A2 and B2 (Cambridge English Scale scores of 140-170) also receive a certificate.

Distinction: Cambridge English Scale scores of 160-170 Candidates sometimes show ability beyond Level B1. If a candidate achieves a Distinction in their exam, they will receive the Preliminary English Test certificate stating that they demonstrated ability at Level B2.

Pass and Pass with Merit: Cambridge English Scale scores of 140-159

If a candidate achieves a Pass or Pass with Merit in their exam, they will receive the Preliminary English Test certificate at Level B1.

CEFR Level A2: Cambridge English Scale scores of 120-139

If a candidate's performance is below Level B1, but falls within Level A2, they will receive a Cambridge English certificate stating that they demonstrated ability at Level A2.

Statements of Results

The Statement of Results shows the candidate's:

- Score on the Cambridge English Scale for their performance in each of the four language skills (reading, writing, listening and speaking).
- Score on the Cambridge English Scale for their overall performance in the exam. This overall score is the average of their scores for the four skills.
- Grade. This is based on the candidate's overall score.
- Level on the CEFR. This is also based on the overall score.

Certificates

The certificate shows the candidate's:

- score on the Cambridge English Scale for each of the four skills
- overall score on the Cambridge English Scale
- grade
- level on the CEFR
- level on the UK National Qualifications Framework (NOF).



Special circumstances

Cambridge English exams are designed to be fair to all test takers. For more information about special circumstances,

www.cambridgeenglish.org/help

Exam support

Official Cambridge English exam preparation materials

To support teachers and help learners prepare for their exams, Cambridge English Language Assessment and Cambridge University Press have developed a range of official support materials including coursebooks and practice tests. These official materials are available in both print and digital formats.

www.cambridgeenglish.org/exam-preparation

Support for teachers

The Teaching English section of our website provides userfriendly, free resources for all teachers preparing for our exams. It includes:

General information – handbooks for teachers, sample papers.

Detailed exam information – format, timing, number of questions, task types, mark scheme of each paper.

Advice for teachers – developing students' skills and preparing them for the exam.

Downloadable lessons – a lesson for every part of every paper.

Teaching qualifications – a comprehensive range of qualifications for new teachers and career development for more experienced teachers.

Seminars and webinars – a wide range of exam-specific seminars and live and recorded webinars for both new and experienced teachers.

Teacher development – resources to support teachers in their Continuing Professional Development.

www.cambridgeenglish.org/teaching-english

Support for candidates

We provide learners with a wealth of exam resources and preparation materials throughout our website, including exam advice, sample papers, candidate guides, games and online learning resources.

www.cambridgeenglish.org/learning-english

Facebook

Learners joining our lively Facebook community can get tips, take part in quizzes and talk to other English language learners.

www.facebook.com/CambridgeEnglish

Registering candidates for an exam

Exam entries must be made through an authorised Cambridge English examination centre.

Centre staff have all the latest information about our exams, and can provide you with:

- details of entry procedures
- copies of the exam regulations
- exam dates
- current fees
- more information about *Cambridge English: Preliminary* and other Cambridge English exams.

We have more than 2,800 centres in over 130 countries – all are required to meet our high standards of exam administration, integrity, security and customer service. Find your nearest centre at

www.cambridgeenglish.org/centresearch

Further information

If your local authorised exam centre is unable to answer your question, please contact our helpdesk:

www.cambridgeenglish.org/help



PAPER 1:

Reading and Writing

Tasks



	Part	Number of questions	Number of marks	Task type	What do candidates have to do?
	1	5	5	3-option multiple choice	Read five real-world notices, messages and other short texts for the main message.
	2	5	5	Matching	Match five descriptions of people to eight short texts on a particular topic, showing detailed comprehension.
ing	3	10	10	True/false	Scan a longer factual text for specific information.
Reading	4	5	5	4-option multiple choice	Read a longer text for detailed comprehension, gist, inference and global meaning; as well as writer's attitude, opinion and purpose.
	5	10	10	4-option multiple- choice cloze	Read a factual or narrative text and choose the correct vocabulary and grammatical items to complete gaps.
	Total	35	35 (weighted to 25)		
	1	5	5	Sentence transformations	Complete sentences to rewrite five original sentences so that the meaning is the same, but a different structural pattern is used. They must use no more than three words to complete their sentences.
Writing	2	1	5	Short communicative message, e.g. postcard, email, note etc.	Write between 35 and 45 words, communicating three content points given in the task.
	3	1	20 (weighted to 15)	Choice between an informal letter or a story	Write about 100 words, answering the question of their choosing. Candidates are assessed using four subscales: Content, Communicative Achievement, Organisation and Language.
	Total	7	25		

Preparing learners

Advice for teachers

Writers use the **grammatical syllabus** and the **vocabulary list** when preparing tasks so they are suitable for learners at B1 level, the level of *Cambridge English: Preliminary.*

Whenever possible, the texts used in the Reading paper are adapted from authentic reading texts. They may include:

- notices and signs (Part 1)
- packaging information (Part 1)
- notes, emails, cards, text messages, postcards (all Reading and Writing tasks)
- newspapers and magazines (Parts 2, 3, 4)
- simplified encyclopaedias and other non-fiction books (Parts 3, 5)
- brochures and leaflets (Parts 2, 3)
- websites (Parts 1, 2, 3, 4, 5).

Teachers may need to adapt texts to make them suitable for B1-level learners. The **vocabulary list** and the **language specifications** can help teachers to identify suitable language areas. The vocabulary list is updated annually.

Reading
Part 1

Cuestions 1 - 6
Look at the text in each question.
What does it any?

A Do not leave your bicycle touching the window.

B Broken glass miny damage your bicycle tyres.

C Your bicycle may not be safe here.

What should George do?

A reserve the last concent ticket before anyone studying concert of all the main regular in Cereman, with your obscingers with the first work of all the main regular in Cereman, with the first work of all the main regular in Cereman, with the first work of all the main regular in Cereman, with the first work of all the main regular in Cereman, with the first work of all the main regular in Cereman, with the first work of all the main regular in Cereman, with the first work of all the main regular in Cereman, with the first work to students which to be four the students which to the first work to be greater than the concent student before anyone steep for the main regular in Cereman, with the first work to students which the first work of all the main regular in Cereman, with the first work of all the main regular in Cereman, with the first work of all the main regular in Cereman, with the first work of all the main regular in Cereman, with the first work of all the main regular in Cereman, with the first work of all the main regular in Cereman, with the first work of all the main regular in Cereman, with the first work of all the main regular in Cereman, with the first work of all the main regular in Cereman, with the first work of all the main regular in Cereman, with the first work of all the main regular in Cereman, with the first work of all the main regular in Cereman, with the first work of all the main regular in Cereman, with the first work of all the main regular in Cereman, with the first work of all the main regular in Cereman, with the cereman regular in the cereman regular in Cereman, with the cereman regular in

Learners can get more information from the Information for candidates guide.

Teachers can find lesson plans and sample papers on the Cambridge English website.

text message

Tips for preparing learners for the Reading component

- ✓ Give learners a wide range of text types to read, both authentic and adapted. For example, notes and messages on social media websites, information leaflets, graded readers and articles.
- ✓ Help learners practise skimming and scanning both shorter and longer texts. Encourage learners to develop a habit of always skimming a text first to get a general understanding.
- ✓ Give learners practice reading texts with unfamiliar vocabulary, learning to ignore words which are not important for the task.
- ✓ Encourage your learners to read instructions carefully. Ask them to highlight key words, and use examples to help them understand what to do.
- ✓ Give learners practice doing timed exercises and exam tasks where they need to manage their own time in the Reading and Writing paper. Suggest that they spend about 50 minutes on the Reading component (leaving about 40 minutes for the Writing component).
- ✓ Help learners think about the different ways they read texts. For example, if they are reading an information leaflet then ask them to find some specific information. If they are reading a message, ask them to think how they would reply to it.
- ✓ Help your learners to work out the meaning of new words by using the rest of the text. Encourage them not to use a dictionary for every new word.

Completing the answer sheet (paper-based test only)

- All answers must go on an answer sheet.
- Candidates should use a pencil to complete the answer sheet.
- There is no additional time allowed for completing the answer sheet: candidates must do this within the 1 hour 30 minutes allowed for the test.
- For the Reading component, candidates shade a lozenge on the answer sheet to show their answer.
- For the Writing component, candidates write their answers on the correct part of the answer sheet.

Completing the computer-based test (computer-based test only)

- All answers are typed directly onto the computer.
- Candidates may take pens and pencils and a bottle of water into the exam room, but nothing else (including bags and anything electronic).
- Candidates should listen carefully to the instructions which the invigilator gives and follow the instructions on the computer screen.
- There are no examples in the Reading component, but candidates watch a short tutorial before the test.
- There is a timer on the screen which tells candidates how much time they have left.
- Candidates may make notes on paper during the exam, for example if they want to plan an answer for the Writing component. They must leave these notes on their desk at the end of the exam.

Quick links to resources

Learners

cambridgeenglish.org/exams/preliminary/preparation

Information for candidates guide

Teachers

cambridgeenglish.org/exams/preliminary/preparation

cambridgeenglish.org/teaching-english/resources-forteachers

Language specifications: Page 66

Topics list: Page 68

- Vocabulary list
- Free teaching resources
- Lesson plans

Advice by task

Candidates should practise these exam strategies regularly in class.

See these tasks in full from page 18.

Reading Part 1

Questions 1 - 5

Look at the text in each question.
What does it say?
Mark the correct letter **A**, **B** or **C** on your answer sheet.



- B Broken glass may damage your bicycle tyres.
- C Your bicycle may not be safe here.

Answer: 0 A B C



What should George do?

- A reserve the last concert ticket before anyone
- B tell Luke how many people are going to the



- Students wishing to keep books for the holiday should borrow them this week.
- Students borrowing books now have to br them back before the holiday.

THE TASK

▶ In this part, candidates have five short texts. With each text is one multiple-choice question with three options A, B and C.

HOW TO APPROACH THE TASK

- > Candidates should read the text and decide what situation it would appear in.
- > They can use the visual information (layout, location etc.) to help identify the context.
- Next they should read the three options.
- Candidates then need to compare each option with the text before choosing an answer.
- Explain that it is important to read the chosen option again to check that the meanings match.

ASSESSMENT

This part tests the candidate's understanding of various kinds of short texts.

Reading Part 2

The people below all want to get some information from an internet website On the opposite page there are descriptions of eight websites.

Decide which website would be the most suitable for the following people.

For questions 6 – 10, mark the correct letter (A – H) on your answer sheet.



Rosie is 20 and studies Spanish and German. She's planning to spend six months at a German university and, before going, she wants to find out what life there is like for people of her age.



Eric is keen on teaching himself languages. He's going on holiday to Spain next year and would like to be able to say some simple things in the language when he gets there.



Claudia is learning about life among the ancient Romans. Her teacher has asked her to choose a famous Roman and find out as much as she can about him or her.



Ivan teaches history. He wants some information about the changes that have taken place since earliest times in the ways in which people exchange ideas.



Miriam wants to encourage her children to find out something about classical music. They need basic information but she also wants them to have some fun while they're learning.

THE TASK

 Candidates have five short descriptions of people and have to match this content to five of eight short texts on a particular topic.

HOW TO APPROACH THE TASK

- > Candidates should begin by reading the five descriptions of the people.
- Next, they need to read all eight texts carefully, underlining any matches between these and anything in the descriptions of the people.
- Candidates should then compare the description again with any possible matches. They need to check that the text meets all the requirements of the description.
- They should avoid using one or two identical words in the description and the text to choose an answer ('word-spotting'). Instead they need to focus on the meaning of the whole text.

ASSESSMENT

This part tests the candidate's detailed comprehension of factual material.

Reading Part 3

Questions 11 - 20

Look at the sentences below about walking tours in London. Read the text on the opposite page to decide if each sentence is correct or incorrect. If it is correct, mark A on your answer sheet. If it is not correct, mark B on your answer sheet.

- 11 It is essential to book a place before you join a London Walk
- 12 The guide can be recognised because of the papers he is carrying.
- 13 You can tour the Houses of Parliament free following the 1000 Years of History walk.
- 14 There is an opportunity to go on a boat after visiting Camden Town.
- 15 You will have to walk from Tower Bridge to Greenwich.
- 16 The Historic Greenwich walk includes a visit to a museum.
- 17 There is an extra charge of £3.50 on the Historic Greenwich walk.
- 18 You have to take a train on the Unexpected London walk
- 19 If it is raining, you should check whether your walk is going ahead.
- 20 Teenagers who are with their parents can join a walk without paying.

THE TASK

▶ There are 10 questions, which are single-sentence statements about a longer factual text.

HOW TO APPROACH THE TASK

- Candidates should first read the questions, which are singlesentence statements.
- Next, they need to scan the text to find the answer to the first statement. The answers in the text are in the same order as the questions.
- > They should repeat this for the remaining statements.
- ➤ Tell candidates not to worry about unfamiliar words, which are likely to appear in this part. These words are not required to answer the questions. Instead they should focus on finding the specific information to decide if the statements are true or false.

ASSESSMENT

Candidates should concentrate on obtaining the specific information required from the text, and not worry if they meet an unfamiliar word or phrase.

Reading Part 4

Questions 21 – 25

Read the text and questions below. For each question, mark the correct letter ${\bf A}, {\bf B}, {\bf C}$ or ${\bf D}$ on your answer sheet.

Charlotte Uhlenbroek

Dr Charlotte Uhlenbroek recently returned to London after filming her second series, Jungle. It was a difficult, 19-week trip, during which she explored the rainforests of Borneo, the Amazon and the Congo, travelling around using a variety of means of transport, including hot-air halloons and canos: 1'm interested in the way animals communicate with each other. It was sometimes dangerous making the programme – I even went swimming with piranha fish. But the worst thing was the insects. On no occasion I had 70 sandfly bites on my arm. Luckly I didn't get sick. I prefer not to take tablets every day, but if I get a fever I take some medicine imm



Filming the series was exciting, but also frightening at times. Her most challenging experience was climbing a 100-metre tree in Borneo, as she has a great fear of heights. 'I had to keep pulling myself further and further upwards. All I wanted to do was get down again. Suddenly the safety equipment didn't look very strong and I thought that my ropes would break and I would crash to the ground.'

What did she enjoy most about returning to London? 'When I've been away in hot unconfortable conditions for a long time I dream about an ice-cold drink and my bed at home! But the thing I look forward to the most is nice long showers. There wasn't much water in some of the places we visited and I worried that I was using it all up and not leaving any for my colleagues on the camera team!'

- 21 What is the writer doing in this text?
 - A giving information for visitors to the rainforest
 - B describing how animals in the rainforest communicate
 - C reporting an interview with a television presenter
 - D giving advice about travel health
- 22 When does Charlotte take medicine on her travels?
 - A whenever she goes into water
 - C every day to prevent illness
 D if she is bitten by insects

THE TASK

In this part, candidates have a text which expresses an opinion or attitude. There are five multiple-choice questions with four options, A, B, C and D.

HOW TO APPROACH THE TASK

- Candidates should begin by skimming the text to find out the topic and general meaning.
- They need to decide on the writer's purpose and the meaning of the text as a whole.
- Candidates should then read the text again, much more carefully.
- ▷ It's important to deal with the questions one by one, comparing each option with the text before choosing one.
- ▶ Candidates should carefully re-check their choice of answer with the text.
- Suggest that they could deal with Questions 21 and 25 together: Question 21 focuses on writer purpose and Question 25 focuses on global meaning.
- Deliver Questions 22, 23 and 24 follow the order of information in the text.

ASSESSMENT

Candidates need to demonstrate they have understood the writer's purpose, the writer's attitude or opinion, or an opinion quoted by the writer, and both the detailed and global meaning of the text.

Reading Part 5

Questions 26 - 35

Read the text below and choose the correct word for each space. For each question, mark the correct letter $\bf A, B, C$ or $\bf D$ on your answer sheet.

Example:

Answer: 0 A B C D

Postcards

Many people receive picture postcards nowadays of places their friends and family (0) visited. They (26) became popular in the 1890s. Until then



holidays but at that time, because of the opening of the railways, ordinary people (27) to go to the seaside too. Photographers (28) that people wanted to take home a picture of their holiday (29) they started to offer photographs for sale in seaside towns. And they sold millions (30) them.

Today those old photographs give us a very (31)idea of what holidays were like (32)a hundred years ago. People did not actually post the photographs but brought them home to (33) and show their friends. This was, however, (34) beginning of today's picture postcard (35) which is important to tourists everywhere.

THE TASK

▶ In this part, candidates read a short text with 10 numbered spaces and an example.

HOW TO APPROACH THE TASK

- > First candidates should skim the text to find out the topic and general meaning.
- Advise them to consider the example at the beginning of the text and identify why it is correct.
- Candidates should work through the 10 questions, reading the whole sentence to choose the correct word to complete the gap.
- After choosing an answer, they need to check the other three options and decide why they are wrong.
- Once all the gaps are completed, they should read the whole text again to make sure it makes sense.

ASSESSMENT

> The spaces are designed to test mainly vocabulary but also grammatical points such as pronouns, modal verbs, connectives and prepositions.

Tips for preparing learners for the Writing component

- Learners need to leave themselves enough time to complete Writing Part 3, which carries 15 marks out of the total of 25 for the Writing component.
- Learners must use clear handwriting so that examiners can read their answers easily. The most important thing is that their handwriting is clear; they can write in upper or lower case, and it does not matter if their writing is joined up or not.
- ✓ In Parts 2 and 3, learners should aim to write roughly the required number of words. This will ensure that they don't leave out important information (for example, a content point in Part 2), nor that their message becomes unclear by including irrelevant information.
- Learners should be very familiar with the three writing tasks and their requirements before they take the exam.

FOR LETTER-WRITING:

- Learners should write to penfriends or 'e-pals' regularly.
- Learners should read and notice the organisation of letters, including typical language and phrases used for opening and closing a letter.

FOR STORY-WRITING:

- Learners should plan and write short stories regularly, both at home and in class.
- Learners should also read short stories, for example simplified readers in English. They can use these to identify how stories start, develop and end.
- ✓ The word length is a guide which learners should aim for.
- ✓ Learners shouldn't spend too long on the Reading or Writing paper. Suggest that they spend about 40 minutes on the Writing component (leaving about 50 minutes for the Reading component).

Advice by task

See these tasks in full from page 23.

Writing Part 1

Here are some sentences about some new neighbours. For each question, complete the scond sentence so that it means the same as the first. Use no more than three words. Write only the missing words on your answer sheet. You may use this page for any rough work. It is three days since my new neighbours moved into their house My new neighbours moved into their house ... Answer: 0 three days ago

They said their old house was quite near London. They said their old house wasn't very ...

I asked my new neighbours, 'Where did

- This house is larger than their old house. Their old house wasn't as .. this house. The kitchen needs painting. They must get someone to
- We are very lucky that our neighbours are so nice.

THE TASK

before?

- > The five sentences have a common theme or topic.
- For each question, there is one complete sentence, followed by a gapped sentence below.
- Candidates must complete the gapped sentence so it has the same meaning as the complete sentence. They must use between one and three words to complete the gap.
- > The focus is on grammatical precision.

HOW TO APPROACH THE TASK

- > Candidates should begin by reading the first sentence and thinking about its meaning.
- > Then they can read the second sentence, looking at which words are repeated from the first sentence and which words are different.
- Next they should look at the second sentence again and think about which phrases and structures could be used to complete it.
- Candidates need to complete the second sentence using one, two or three words and write them on the answer sheet.
- Explain that it is important to read both sentences again, checking their meaning is the same.

ASSESSMENT

- Candidates must not use more than three words to complete the gap. They will lose the mark, even if the meaning is correct.
- Candidates must spell all the words correctly, or they will lose the mark.
- > There may be more than one possible answer for each question; all correct answers will be accepted.
- > The language structures tested in this part are all taken from the language specifications and the vocabulary list.
- > Teachers and candidates should make sure they're familiar with all the language on these lists.
- > You could use sample tasks and past papers to identify the areas of language that are typically tested in this part. This may include, among others, prepositions, collocations, passive and active voices, direct and indirect speech, verb patterns and opposites.

Writing Part 2

Question 6

You have lost some sunglasses which you borrowed from your English friend, Pat. Write a note to Pat. In your note, you should

- apologise to Pat
- say how you lost the sunglasses
- offer to buy Pat some new ones.

Write 35-45 words on your answer sheet.

THE TASK

- Candidates need to write a short message which communicates key points given in the task.
- ➤ The task gives candidates the context, whom they are writing to, why they are writing, and three key content points.
- Candidates must include the three content points by writing between 35 and 45 words.

HOW TO APPROACH THE TASK

- Candidates should read the questions carefully and ensure they answer the question set. They should not learn a pre-prepared answer, which may not fit the question in the exam.
- After writing, candidates should read through their answer to ensure that the meaning is clear and that they have included all the content points.

ASSESSMENT

- Candidates must include all three content points in their answer. If they leave out one content point, they cannot gain full marks.
- Answers must be linked to the context given in the question.
- Answers must fulfil all parts of the task, or they will not receive top marks.
- Candidates are assessed on the clarity of their message. Minor errors which do not impede communication are not penalised (including minor spelling mistakes).

Writing Part 3

Write an answer to **one** of the questions (**7** or **8**) in this part.
Write your answer in about **100 words** on your answer sheet.
Mark the question number in the box at the top of your answer sheet.

Question 7

This is part of a letter you receive from an English friend.

My grandmother has given me some money. There's enough to buy a really good camera or go on holiday with my friends. My parents want me to save the money. What do you think I should do?

- Now write a letter, giving your friend some advice
- Write your letter in about 100 words on your answer sheet

Question 8

- · Your teacher has asked you to write a story.
- This is the title for your story:

A lucky escape

Write your story in about 100 words on your answer sheet

THE TASK

- Candidates choose either an informal letter or a story. They must write around 100 words.
- For the informal letter, candidates read an extract of a letter from a friend. This gives the topic that they must write about. For example, there may be a couple of questions that they should respond to.
- ➤ For the story, candidates are given either a short title or the first sentence of the story. Candidates must either write a story linked to the title, or continue the story with clear links to the opening sentence.

HOW TO APPROACH THE TASK

- Candidates should practise planning their answers carefully before writing, to ensure answers are well organised and contain relevant content.
- > They should also practise writing timed answers within the recommended word length.
- ▷ It's a good idea for them to practise evaluating their own and others' answers, with close reference to the question. For example, they can look at sample answers or at each other's answers, identifying what the writer did well, and what they could improve.
- Candidates should choose the task which best suits them and their interests. They should consider the topic as well as the language demands, e.g. vocabulary, in the two questions before choosing.
- When writing the story, candidates should pay close attention to any names or pronouns used in the title or opening sentence, and ensure their stories follow the same pattern. For example, if the story begins in the third person, it should continue that way.

ASSESSMENT

- Answers are assessed using the assessment scales, which consist of four subscales: Content, Communicative Achievement, Organisation and Language.
- Candidates should aim to use a range of tenses, expressions and vocabulary, even if these contain some minor mistakes. It's important for candidates to show the full range of their language ability and to be ambitious in their use of language.
- Non-impeding errors, which do not affect communication, will not necessarily be penalised. These include spelling, grammar or punctuation errors. However, errors which interfere with or cause a breakdown in communication will be treated more severely.

Reading

Part 1

က

Questions 1 - 5

Look at the text in each question. What does it say?

Mark the correct letter A, B or C on your answer sheet.

Example:



0 B B C

Answer:

- A Do not leave your bicycle touching the window.
- B Broken glass may damage your bicycle tyres
- C Your bicycle may not be safe here.

breaking down in tunne must turn on their warnin

What should George do?

- reserve the last concert ticket before anyone
- tell Luke how many people are going to the concert m

George,
Luke texted me to say
there's just one ticket left
for Saturday's concert.
Still interested? If so,

buy several concert tickets because many people want to go ပ

other people may want it. Mike

know because several hurry up and let him



sports bag before you go to bed. I've tomorrow. Put everything in your Chris phoned – there's a football match sometime after school washed everything for you. Dan

Chris will ring Dan back about the time of the match.

ш

A Dan should get his football things ready this evening.

C Mum will wash Dan's football clothes for him.

A Use warning lights at all times when driving through the tunnel.

B Tunnel warning lights will be turned on if a car has broken down.

C Switch on warning lights if your car breaks down in the tunnel.

B if the new appointment is inconvenient.

C to change the day of her appointment.

A in order to make another appointment.

Emily should ring the doctor

က

7

Students borrowing books now can only keep

them for one week.

Part 2

Questions 6 - 10

The people below all want to get some information from an internet website. For questions 6 - 10, mark the correct letter (A - H) on your answer sheet. On the opposite page there are descriptions of eight websites. Decide which website would be the most suitable for the following people.



9

spend six months at a German university and, before going, she wants to find out what life there is like for people of her age. She's planning to Rosie is 20 and studies Spanish and German.

Eric is keen on teaching himself languages. He's going on holiday to Spain next year and would like to be able to say some simple things in the language when he gets there. Claudia is learning about life among the ancient Romans. Her teacher has asked her to choose a famous Roman and find out as much as she can about him or her.

œ

changes that have taken place since earliest times in the ways in which people exchange ideas. Ivan teaches history. He wants some information about the

6

about classical music. They need basic information but she also Miriam wants to encourage her children to find out something wants them to have some fun while they're learning.

9

on the web Educational sites

Let's Communicate!

⋖

Latin language or who is interested

This is for anyone studying the

Sights and Sounds

ω

trees, the words of popular songs,

and maps of battles.

amazing facts about the rulers of ancient Rome, interactive family in the ancient world. There are

thousand years ago with the writings of If you're interested in how people share this website useful. It begins over five covered, and so is the development of information and thoughts, you'll find the ancient world. The inventions of printing and of sound recording are the internet.

Mouth Piece

ပ

language learners with the pronunciation This small but complete site aims to help

Speak Up

۵

of all the main sounds in German, with additional advice on spelling. This will

be of use to students trying to teach

themselves the language from the

beginning, teachers preparing classes for beginners or parents looking for ways to

encourage their children to develop

basic language skills.

vocabulary games will help you revise information, including sites in Latin Irregular verbs' to 'Cook in Spanish' language from the beginning. The Clear explanations, exercises and and 'Public speaking'. There are providing historical and cultural your Spanish or even learn the pages cover a wide range, from useful links to other websites,

Roman Games

ш

In the Air

ш

site have developed some interesting ideas history of the period, the designers of this Rome. However, by exploring the social playground or as board games or singing for games which can be played in the games which were popular in ancient Nobody understands all the rules of

In Touch

G

music, art and literature, history and kinds of information about Spanish use this multilingual site to get all sites for those travelling to Spain. If you need to check on the facts politics, as well as useful lists of

of sounds, and gives a brief history of the instrument. It also explains how to make This is a young person's online guide to instrument, with a recording of its range some amusing instruments at home the orchestra. It describes each using everyday objects.

Oskar's Magazine

German. There are interesting articles by This amusing and colourful magazine is accommodation in Berlin to reviews of current dance music CDs and classical music concerts, and student-exchange young German writers on a range of subjects, from where to find cheap designed for university students of experiences. I

Turn over ▶

ß

Part 3

Questions 11 - 20

Look at the sentences below about walking tours in London.
Read the text on the opposite page to decide if each sentence is correct or incorrect. If it is correct, mark **A** on your answer sheet.
If it is not correct, mark **B** on your answer sheet.

- 11 It is essential to book a place before you join a London Walk.
- 12 The guide can be recognised because of the papers he is carrying
- 13 You can tour the Houses of Parliament free following the 1000 Years of History walk
- 14 There is an opportunity to go on a boat after visiting Camden Town.
- 15 You will have to walk from Tower Bridge to Greenwich.
- **16** The *Historic Greenwich* walk includes a visit to a museum.
- 17 There is an extra charge of £3.50 on the Historic Greenwich walk
- 18 You have to take a train on the Unexpected London walk.
- 19 If it is raining, you should check whether your walk is going ahead.
- 20 Teenagers who are with their parents can join a walk without paying

London Weekend Walks

We are the oldest walking tour company in London and offer a wide variety of routes with the best tour guides in London.

To go on one of our walks, simply meet your guide and fellow walkers in the street outside the underground stations and at the times given below. Your guide will have copies of this information sheet in his hand.

Below is our range of walks for this Saturday.

1000 Years of History

11.00 am Westminster Underground

This walk is essential for the first-time visitor. We'll show you the place where kings and queens are crowned, where they lived and often where they are buried. You will see where politicians have shaped the course of history over the years. This walk finishes at the Houses of Parliament, which you can visit afterwards at a good discount.

Naval College in Greenwich. From there you'll walk through

kilometres down the river from Tower Bridge to the Royal

The walk begins with the best boat ride in London, five

Historic Greenwich 2.00 pm Tower Hill Underground Greenwich Park past the Naval Museum and other historic

buildings to the village itself. We'll take you down narrow streets with busy antique shops and markets, back to the

<u>Canals and Cafés</u> 11 00 am Camden Town Undergr

11.00 am Camden Town Underground Camden Town, with its canals, cafe's and studios, is the home of many artists, musicians and writers. The high point of the walk is a visit to Camden Lock, London's brightest and most exciting street market. You may like to take a canal trip to London Zoo after

Unexpected London

The boat trip costs £3.50 on top of the normal price (see below).

riverside where this walk ends.

3.00 pm Tower Hill Underground This walk begins with a ride on Europe's most modern city railway giving you fine views across the Thames and the riverside area. We will get on and off the train for mini-walks to explore the hidden corners of the former port of London. You should buy a two-zone underground ticket at the beginning of your lourney.

All these walks last about two hours and end near underground stations. The walks take place in all weathers.

Large groups are requested to phone and let us know they are coming.

A walk costs £4.50 (£3.50 for senior citizens and full-time students under 26 with an identity card). Children under 12 go free but they must be with a responsible adult. If you plan to go on several walks, ask your guide about a discount card.

LONDON WEEKEND WALKS PO Box 1526, LONDON NW8 6SW

6

Part 4

Charlotte found climbing the tree in Borneo so frightening because

33

she hates being in high places.

Questions 21 - 25

Read the text and questions below. For each question, mark the correct letter A, B, C or D on your answer sheet.

Charlotte Uhlenbroek

prefer not to take tablets every day, but if I get a fever I take some medicine immediately. around using a variety of means of transport, including hot-air balloons and swimming with piranha fish. But the worst thing was the insects. On one explored the rainforests of Borneo, the Amazon and the Congo, travelling canoes. I'm interested in the way animals communicate with each other. second series, Jungle. It was a difficult, 19-week trip, during which she occasion I had 70 sandfly bites on my arm. Luckily I didn't get sick. I It was sometimes dangerous making the programme - I even went



experience was climbing a 100-metre tree in Bomeo, as she has a great fear of heights. 'I had to keep pulling myself further and further upwards. All I wanted to do was get down again. Suddenly the safety equipment didn't look very strong and I thought that my ropes would Filming the series was exciting, but also frightening at times. Her most challenging break and I would crash to the ground.

uncomfortable conditions for a long time I dream about an ice-cold drink and my bed at home! But the thing I look forward to the most is nice long showers. There wasn't much water in some of the places we visited and I worried that I was using it all up and not leaving any for What did she enjoy most about returning to London? 'When I've been away in hot my colleagues on the camera team!?

- What is the writer doing in this text? 7
- giving advice about travel health
- whenever she goes into water

⋖

- if she has a high temperature
- if she is bitten by insects

What does Charlotte miss most when she is away filming?

an unlimited water supply

air-conditioning

⋖

2

a comfortable bed

ပ ш

iced drinks

she slipped and fell to the ground.

her equipment suddenly broke. she was unable to get down.

ပ

Dr Charlotte Uhlenbroek recently returned to London after filming her

work for Charlotte Uhlenbroek Insects, piranha fish, hot-air balloons – it's all in a day's

in her latest series

Making her first television Uhlenbroek explores some of the wildest places on appearance, Charlotte

ш

Which best describes the TV series Jungle?

22

⋖

earth.

Uhlenbroek be your guide to these The forest floor has thousands of

fascinating creatures.

different insects - let Charlotte

۵

ways in which the animals of the

Charlotte Uhlenbroek looks at

ပ

rainforest manage to live beside

their human neighbours.

- giving information for visitors to the rainforest
- describing how animals in the rainforest communicate
- reporting an interview with a television presenter
- When does Charlotte take medicine on her travels? 22
- every day to prevent illness

£

Part 5

Questions 26 - 35

Read the text below and choose the correct word for each space. For each question, mark the correct letter ${\bf A}, {\bf B}, {\bf C}$ or ${\bf D}$ on your answer sheet.


Example:

0 V	have	e)				Ф	had	ပ	were
Answer:	0	∢	m []	B C] B C				

are ۵

Postcards

Many people receive picture postcards nowadays of places their became popular in the 1890s. Until then it was only the rich who took (0) and family visited. They (26) friends



holidays but at that time, because of the opening of the railways, ordinary they started to offer photographs for sale in seaside towns. And they sold people (27) to go to the seaside too. Photographers (28) that people wanted to take home a picture of their holiday (29) millions (30) them.

Today those old photographs give us a very (31) idea of what actually post the photographs but brought them home to (33) and show their friends. This was, however, (34) beginning of holidays were like (32) a hundred years ago. People did not which is important to tourists today's picture postcard (35) everywhere.

	26	⋖	once	ш	first	ပ	just	Ω	already
	27	∢	imagined	Ф	pesoddns	ပ	dream	Ω	decided
	78	∢	realised	Ф	remembered	ပ	persuaded	Ω	wondered
	53	∢	but	Ф	os	ပ	although	Ω	since
	93	∢	<u>.</u> ⊆	ш	from	ပ	of	Ω	with
	33	∢	main	Ф	open	ပ	clear	Ω	deep
	32	∢	more	ш	over	ပ	greater	Ω	longer
	33	⋖	stay	Ф	remain	ပ	reserve	Ω	keep
	8	∢	that	ш	the	ပ	one	Ω	Ø
	32	∢	industry	В	doį	ပ	work	Ω	D factory

9

	Writing	Part 2	
) Line	Question 6	
Questions 1 – 5		You have lost some sunglasses which you borrowed from your English friend, Pat.	
Here are some sentences about some new neighbours. For each question, complete the second sentence so th	Here are some sentences about some new neighbours. For each question, complete the second sentence so that it means the same as the first.	Write a note to Pat. In your note, you should	
Use no more than three words. Write only the missing words on your answer sheet.	wer sheet.	 apologise to Pat 	
You may use this page for any rough worl	ند	 say how you lost the sunglasses 	
хатр		 offer to buy Pat some new ones. 	
It is three days since my new neighbours moved into their house.	hbours moved into their house.		
My new neighbours moved into their house	their house	Write 35–45 words on your answer sheet.	
Answer: 0 three days ago			
1 I asked my new neighbours where they had lived before.	they had lived before.		
l asked my new neighbours, 'Where did	nere didbefore?		
2 They said their old house was quite near London.	te near London.		
They said their old house wasn't very	t verytondon.		
3 This house is larger than their old house.	house.		
Their old house wasn't as	this house.		
4 The kitchen needs painting.			
They must get someone to	the kitchen.		
5 We are very lucky that our neighbours are so nice.	ours are so nice.		
We are very lucky to have	nice neighbours.		
	12	13 Turn over ▶	Ţ

Part

Write an answer to **one** of the questions (7 or 8) in this part. Write your answer in about 100 words on your answer sheet. Mark the question number in the box at the top of your answer sheet.

Question 7

This is part of a letter you receive from an English friend.

My grandmother has given me some money.

There's enough to buy a really good camera or go on holiday with my friends. My parents want me to save the money. What do you think I should do?

- Now write a letter, giving your friend some advice.
- Write your letter in about 100 words on your answer sheet.

Question 8

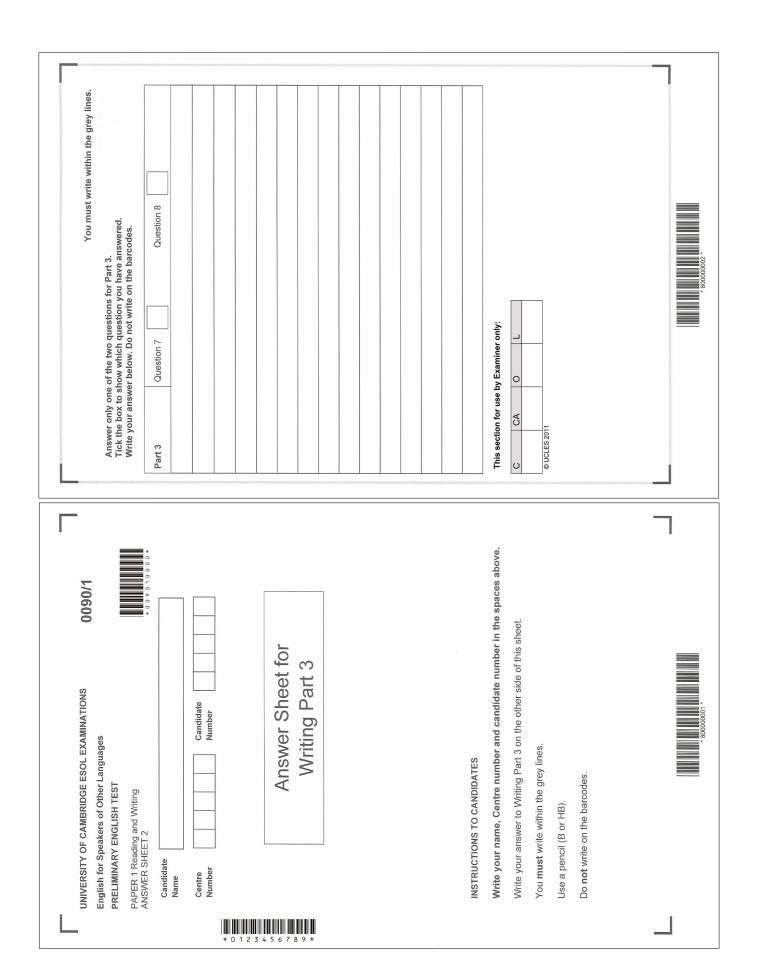
- Your teacher has asked you to write a story.
- This is the title for your story:

A lucky escape

Write your story in about 100 words on your answer sheet.

4

For Writing (Parts 1 and 2): Write your answers clearly in the spaces provided.	Part 1: Write your answers below. 1		Put your answer to Writing Part 3 on Answer Sheet 2 — Do not write below (Examiner use only)
CAMBRIDGE ENGLISH Fart of the University of Cambridge Cambridge the Tambridge the Tamb	110et 1		e other side of this sheet of



Assessment

Answer key

READING

Q	Part 1
1	А
2	С
3	A
4	С
5	В

Q	Part 2
6	Н
7	С
8	В
9	А
10	F

Q	Part 3
11	В
12	А
13	В
14	А
15	В
16	В
17	А
18	А
19	В
20	В

Q	Part 4
21	С
22	В
23	А
24	В
25	D

Q	Part 5
26	В
27	D
28	А
29	В
30	С
31	С
32	В
33	D
34	В
35	А

WRITING

Q	Part 1	
1	you live	
2	far (away) from	
3	large/big as	
4	paint	
5	such	

Assessment of Writing Part 2

Mark scheme for Writing Part 2

Band

- Very good attempt at the task.
 - No effort is required of the reader.
 - All elements of the message are fully communicated.
- Good attempt at the task.
 - Minimal effort is required of the reader.
 - All elements of the message are communicated.
- 3 Satisfactory attempt at the task.
 - Some effort is required of the reader.
 - All elements of the message are communicated.

$\bigcirc R$

- One content element omitted but others clearly communicated.
- Inadequate attempt at the task.
 - Significant effort may be required of the reader.
 - Content elements omitted, or unsuccessfully dealt with, so the message is only partly communicated.
- Poor attempt at the task.
 - Excessive effort is required of the reader.
 - Very little of the message is communicated.
- O Content is totally irrelevant or incomprehensible.

OR

• Too little language to assess.

Sample answers

Candidate A

Pat, I have a bad news for you. I have lost sunglasses that you borrowed me. Yesterday I went to the swimming-pool and when I was swimming someone took your sunglasses from my bag. Sorry but I will buy you a new ones. What is your favorite model?

Mark and commentary

5 marks

A very good attempt at the task. All elements of the task are fully communicated and no effort is required of the reader.

Candidate B

Hi Pat, how are you. I'm writting for sorry I lost the your sunglasses when swim in the beach but I can to buy news for you if like. Sorry bye

Mark and commentary

3 marks

Satisfactory attempt at the task. All elements of the message are communicated but some effort is required by the reader.

Candidate C

Hello, how do you feel? I right you to say that I lost my favorite sunglasses in the bedroom on the small tabe and I'd like have some new ones. thiks a lot.

Mark and commentary

2 marks

An inadequate attempt. The first content element has been omitted, the second is unclear and the third has been unsuccessfully dealt with. The message is only partly communicated. Significant effort is required of the reader.

Assessment of Writing Part 3

Examiners and marking

Writing Examiners (WEs) undergo a rigorous process of training and certification before they are invited to mark. Once accepted, they are supervised by Team Leaders (TLs) who are in turn led by a Principal Examiner (PE), who guides and monitors the marking process.

WEs mark candidate responses in a secure online marking environment. The software randomly allocates candidate responses to ensure that individual examiners do not receive a concentration of good or weak responses, or of any one language group. The software also allows for examiners' marking to be monitored for quality and consistency. During the marking period, the PE and TLs are able to view their team's progress and to offer support and advice, as required.

Assessment scales

Examiners mark tasks using assessment scales that were developed with explicit reference to the Common European Framework of Reference for Languages (CEFR). The scales, which are used across the spectrum of the Cambridge English General and Business English Writing tests, consist of four subscales: Content, Communicative Achievement, Organisation, and Language:

- Content focuses on how well the candidate has fulfilled the task, in other words if they have done what they were asked to do.
- Communicative Achievement focuses on how appropriate the writing is for the task and whether the candidate has used the appropriate register.
- **Organisation** focuses on the way the candidate puts together the piece of writing, in other words if it is logical and ordered.
- Language focuses on vocabulary and grammar. This includes the range of language as well as how accurate

Responses are marked on each subscale from 0 to 5.

When marking the tasks, examiners take into account length of responses and varieties of English:

- Guidelines on length are provided for each task; responses which are too short may not have an adequate range of language and may not provide all the information that is required, while responses which are too long may contain irrelevant content and have a negative effect on the reader. These may affect candidates' marks on the relevant subscales.
- Candidates are expected to use a particular variety of English with some degree of consistency in areas such as spelling, and not for example switch from using a British spelling of a word to an American spelling of the same word.

The subscale **Content** is common to all levels:

	Content
5	All content is relevant to the task. Target reader is fully informed.
3	Minor irrelevances and/or omissions may be present. Target reader is on the whole informed.
1	Irrelevances and misinterpretation of task may be present. Target reader is minimally informed.
0	Content is totally irrelevant. Target reader is not informed.

The remaining three subscales (Communicative Achievement, Organisation, and Language) have descriptors specific to each CEFR level (see next page). Cambridge English: Preliminary Writing Examiners use the following assessment scale, extracted from the one on the next page:

B1	Content	Communicative Achievement	Organisation	Language		
5	All content is relevant to the task. Target reader is fully informed.	Uses the conventions of the communicative task to hold the target reader's attention and communicate straightforward ideas.	Text is generally well organised and coherent, using a variety of linking words and cohesive devices.	Uses a range of everyday vocabulary appropriately, with occasional inappropriate use of less common lexis.		
				Uses a range of simple and some complex grammatical forms with a good degree of control.		
				Errors do not impede communication.		
4	Performance shares features of Bands 3 and 5.					
3	Minor irrelevances and/or omissions may be present. Target reader is on the whole informed.	Uses the conventions of the communicative task in generally appropriate ways to communicate straightforward ideas.	Text is connected and coherent, using basic linking words and a limited number of cohesive devices.	Uses everyday vocabulary generally appropriately, while occasionally overusing certain lexis. Uses simple grammatical forms with a good degree of control. While errors are noticeable, meaning can still		
				be determined.		
2	Performance shares features of Bands 1 and 3.					
1	Irrelevances and misinterpretation of task may be present. Target reader is minimally informed.	Produces text that communicates simple ideas in simple ways.	Text is connected using basic, high-frequency linking words.	Uses basic vocabulary reasonably appropriately. Uses simple grammatical forms with some degree of control.		
				Errors may impede meaning at times.		
0	Content is totally irrelevant. Target reader is not informed.	Performance below Band 1.				

CEFR level	Communicative Achievement	Organisation	Language
	Demonstrates complete command of the conventions of the communicative task. Communicates complex ideas in an effective and convincing way, holding the target reader's attention with ease, fulfilling all communicative purposes.	Text is organised impressively and coherently using a wide range of cohesive devices and organisational patterns with complete flexibility.	Uses a wide range of vocabulary, including less common lexis, with fluency, precision, sophistication and style. Use of grammar is sophisticated, fully controlled and completely natural. Any inaccuracies occur only as slips.
C2	Uses the conventions of the communicative task with sufficient flexibility to communicate complex ideas in an effective way, holding the target reader's attention with ease, fulfilling all communicative purposes.	Text is a well-organised, coherent whole, using a variety of cohesive devices and organisational patterns with flexibility.	Uses a range of vocabulary, including less common lexis, effectively and precisely. Uses a wide range of simple and complex grammatical forms with full control, flexibility and sophistication. Errors, if present, are related to less common words and structures, or occur as slips.
C1	Uses the conventions of the communicative task effectively to hold the target reader's attention and communicate straightforward and complex ideas, as appropriate.	Text is well organised and coherent, using a variety of cohesive devices and organisational patterns to generally good effect.	Uses a range of vocabulary, including less common lexis, appropriately. Uses a range of simple and complex grammatical forms with control and flexibility. Occasional errors may be present but do not impede communication.
B2	Uses the conventions of the communicative task to hold the target reader's attention and communicate straightforward ideas.	Text is generally well organised and coherent, using a variety of linking words and cohesive devices.	Uses a range of everyday vocabulary appropriately, with occasional inappropriate use of less common lexis. Uses a range of simple and some complex grammatical forms with a good degree of control. Errors do not impede communication.
B1	Uses the conventions of the communicative task in generally appropriate ways to communicate straightforward ideas.	Text is connected and coherent, using basic linking words and a limited number of cohesive devices.	Uses everyday vocabulary generally appropriately, while occasionally overusing certain lexis. Uses simple grammatical forms with a good degree of control. While errors are noticeable, meaning can still be determined.
A2	Produces text that communicates simple ideas in simple ways.	Text is connected using basic, high-frequency linking words.	Uses basic vocabulary reasonably appropriately. Uses simple grammatical forms with some degree of control. Errors may impede meaning at times.

Writing mark scheme glossary of terms

1. GENERAL

GENERALLY

Generally is a qualifier meaning not in every way or instance. Thus, *generally appropriately* refers to performance that is not as good as *appropriately*.

FLEXIBILITY

Flexible and flexibly refer to the ability to adapt – whether language, organisational devices, or task conventions – rather than using the same form over and over, thus evidencing better control and a wider repertoire of the resource. Flexibility allows a candidate to better achieve communicative goals.

2. CONTENT

RELEVANT

Relevant means related or relatable to required content points and/or task requirements.

TARGET READER

The **target reader** is the hypothetical reader set up in the task, e.g. a magazine's readership, the candidate's English teacher.

INFORMED

The target reader is **informed** if content points and/or task requirements are addressed and appropriately developed. Some content points do not require much development (e.g. *state what is x*) while others require it (*describe, explain*).

3. COMMUNICATIVE ACHIEVEMENT

CONVENTIONS OF THE COMMUNICATIVE TASK

 $Conventions \ of \ the \ communicative \ task$

include such things as genre, format, register and function. For example, a personal letter should not be written as a formal report, should be laid out accordingly, and use the right tone for the communicative purpose.

HOLDING TARGET READER'S ATTENTION

Holding the target reader's attention is used in the positive sense and refers to the quality of a text that allows a reader to derive meaning and not be distracted. It does not refer to texts that force a reader to read closely because they are difficult to follow or make sense of.

COMMUNICATIVE PURPOSE

Communicative purpose refers to the communicative requirements as set out in the task, e.g. make a complaint, suggest alternatives.

STRAIGHTFORWARD AND COMPLEX IDEAS

Straightforward ideas are those which relate to relatively limited subject matter, usually concrete in nature, and which require simpler rhetorical devices to communicate. Complex ideas are those which are of a more abstract nature, or which cover a wider subject area, requiring more rhetorical resources to bring together and express.

4. ORGANISATION

LINKING WORDS, COHESIVE DEVICES AND ORGANISATIONAL PATTERNS

Linking words are cohesive devices, but are separated here to refer to higher-frequency vocabulary which provides explicit linkage. They can range from basic high-frequency items (such as *and*, *but*) to basic and phrasal items (such as *because*, *first of all*, *finally*).

Cohesive devices refers to more sophisticated linking words and phrases (e.g. moreover, it may appear, as a result), as well as grammatical devices such as the use of reference pronouns, substitution (e.g. There are two women in the picture. The one on the right . . .), ellipsis (e.g. The first car he owned was a convertible, the second a family car), or repetition.

Organisational patterns refers to less explicit ways of achieving connection at the between-sentence level and beyond, e.g. arranging sentences in climactic order, the use of parallelism, using a rhetorical question to set up a new paragraph.

5. LANGUAGE

VOCABULARY

Basic vocabulary refers to vocabulary used for survival purposes, for simple transactions, and the like.

Everyday vocabulary refers to vocabulary that comes up in common situations of a non-technical nature in the relevant domain.

Less common lexis refers to vocabulary items that appear less often in the relevant domain. These items often help to express ideas more succinctly and precisely.

APPROPRIACY OF VOCABULARY

Appropriacy of vocabulary: the use of words and phrases that fit the context of the given task. For example, in I'm very sensible to noise, the word sensible is inappropriate as the word should be sensitive. Another example would be Today's big snow makes getting around the city difficult. The phrase getting around is well suited to this situation. However, big snow is inappropriate as big and snow are not used together. Heavy snow would be appropriate.

GRAMMATICAL FORMS

Simple grammatical forms: words, phrases, basic tenses and simple clauses.

Complex grammatical forms: longer and more complex items, e.g. noun clauses, relative and adverb clauses, subordination, passive forms, infinitives, verb patterns, modal forms and tense contrasts.

GRAMMATICAL CONTROL

Grammatical control: the ability to consistently use grammar accurately and appropriately to convey intended meaning.

Where language specifications are provided at lower levels (as in *Cambridge English: Key (KET)* and *Cambridge English: Preliminary (PET)*), candidates may have control of only the simplest exponents of the listed forms.

RANGE

Range: the variety of words and grammatical forms a candidate uses. At higher levels, candidates will make increasing use of a greater variety of words, fixed phrases, collocations and grammatical forms.

OVERUSE

Overuse refers to those cases where candidates repeatedly use the same word because they do not have the resources to use another term or phrase the same idea in another way. Some words may unavoidably appear often as a result of being the topic of the task; that is not covered by the term overuse here.

ERRORS AND SLIPS

Errors are systematic mistakes. **Slips** are mistakes that are non-systematic, i.e. the candidate has learned the vocabulary item or grammatical structure, but just happened to make a mistake in this instance. In a candidate's response, where most other examples of a lexical/ grammatical point are accurate, a mistake on that point would most likely be a slip.

IMPEDE COMMUNICATION

Impede communication means getting in the way of meaning. Meaning can **still be determined** indicates that some effort is required from the reader to determine meaning.

Sample answers with examiner comments

Part 3 - Letter

Candidate A

Dear Martin,

That's great! Your grandmother is very kind and nice.

However, I can see you have a difficult decision to make. If I were you I would try to use some of the money for the holiday and save the rest (although I don't know how much you have or how much the holiday costs). What do you think? The camera could be a good idea, but how often do you use a camera? And you can ask your friends to take photos on the holiday so you still have some!

Anyway, write to me and tell me what you do.

Love Martina.

Examiner comments

Subscale	Mark	Commentary	
Content	5	All content is relevant to the task with appropriate expansion. The target reader is fully informed.	
Communicative Achievement	5	The target reader's attention is held throughout. The format is consistently appropriate to the task.	
Organisation	5	The text is well organised and coherent, with a variety of linking words (but; And; so) and cohesive devices (However; save the rest; although; Anyway).	
Language	5	A good range of everyday and some less common lexis (a difficult decision to make; save the rest; take photos) is used appropriately. A range of simple and more complex grammatical forms is used with a good degree of control (If I were you I would try to use some of the money; The camera could be a good idea). There are no errors.	

Candidate B

Hellow Cris.

That good new! Your grandmother is good. With the money you can to buy a camera or may be go holidays. May be you can visit me! You can to save money to, good idea! What your parents think? I think yes camera good idea you can make fotos and send me.

Have nice time and tell me your decide what you do.

I wait your answer.

Kiss Ana

Examiner comments

Subscale	Mark	Commentary
Content	4	Although there is some irrelevance at the start when the candidate repeats the situation rather than offering advice, the task has been addressed. The target reader is informed.
Communicative Achievement	3	Straightforward ideas are communicated in generally appropriate ways. The letter format is attempted.
Organisation	2	The letter is connected and coherent. Sentences tend to be short and are connected with a limited number of basic linking words (or; and) and cohesive devices (<u>That good new</u> ; With <u>the money</u>).
Language	3	Everyday vocabulary is used appropriately. Simple grammatical forms are used with reasonable control. Several errors are present, but meaning can still be determined (<i>That good new; you can to buy; make fotos; tell me your decide</i>).

Part 3 - Story

Candidate C

A Lucky Escape

When I was young, I saw a lucky escape. I was playing in the garden with some friends who lived in the same street, when a police car are also as the property of the properarrived. We were a bit scared and didn't know why the car had come to my house. Maybe they were checking something or looking

The policeman got out and started speaking to one of my friends.

While the policeman was asking questions, I suddenly saw a strange person going out at the back of my neighbour's house. My neighbour was on holiday, so the house was empty. I had never seen this person before. Suddenly he started to run. I didn't know what to do, so I shouted to the police, but the man could run very fast and he got away. That was a lucky escape!

Examiner comments

Subscale	Mark	Commentary
Content	5	The story is clearly connected to the title given. The target reader would be able to follow the story easily. There is a clear beginning, middle and end.
Communicative Achievement	5	The story holds the target reader's attention and follows the conventions of storytelling.
Organisation	5	The text is well organised and coherent with a range of appropriate linking words (when; and; suddenly; so) and cohesive devices (some friends who lived in the same street; this person; he got away; That was a lucky escape!).
Language	5	A range of everyday and some less common lexis (a bit scared; got away) is used appropriately. A range of simple and complex grammatical forms is used with a good degree of control. There is effective use of a good range of narrative tenses (I was playing in the garden when a police car arrived; didn't know why the car had come to my house). Errors are minimal and do not impede communication.

Candidate D

A Lucky Escape

I had a lucky escape yesterday. I was at school in the class and the teacher nearly catched me. We had a English test and i'm not good in English the test was very difficult for me, too bad. Lots of questions for gramma and writting and spelling. What can I do? I need good grade. I see a boy near me and he is writting lotta answers. Good! I think OK I can just see maybe what is he writting and do same. Good idea! So this I did but teacher sudenly looked and nearly catched me but I had lucky escape becos she didn't see me looking at boy near me, just I writting.

Lucky escape!

Examiner comments

Subscale	Mark	Commentary
Content	5	The story is clearly related to the title. The target reader would be able to follow the story, which has a clear beginning, middle and end, easily.
Communicative Achievement	4	The format is appropriate for the task. The target reader can follow the story with reasonable ease although some effort is required due to the shift in tenses.
Organisation	3	The story is coherent and connected with basic linking words (and; So; sudenly; but) and a limited number of cohesive devices (he is writting; this I did; she didn't see me).
Language	3	There are some punctuation errors but they do not affect comprehension. Everyday vocabulary is used appropriately. There are some errors with spelling (gramma; writting; sudenly; becos), but these do not impede the meaning.
		Simple grammatical forms are used with reasonable control. There are some errors with using and forming the simple past tense (catched; What can I do?; I see a boy) although there is evidence of success with this grammar point.
		A number of minor errors are present but they do not impede communication.

Candidate E

Lucky escape

I never no had lucky escape all time but my Mum do every day. She very lucky. She go work evry day on bus and alway luky. She work nurse in hospital. Usually she loss bus so big problem. What you think? Evry day her friend pass so go and work with friend and no problem again. My Mum very luky and big excape. Good friend. Boss always happy and no problem. Evry day same.

Examiner comments

Subscale	Mark	Commentary
Content	1	The task has been misinterpreted and the candidate has not written a story. The target reader would not be able to follow the storyline.
Communicative Achievement	2	Ideas are relatively simple, but an attempt has been made to communicate using a range of structures.
Organisation	2	The text is connected and largely coherent using a range of basic linking words (but; and; Usually; so). Sentences tend to be short, but referencing pronouns (she) are used to improve coherence.
Language	1	Basic vocabulary is used reasonably appropriately although there are frequent slips with spelling (evry; luky; excape).
		Simple grammatical forms are used but there is a lack of control, particularly with verb forms (my Mum do every day; She very lucky; Boss always happy).
		Errors impede meaning at times (I never no had lucky escape all time; Evry day her friend pass so go and work with friend and no problem again).

PAPER 2: d b Listening Tasks

About 30 mins (plus 6 minutes to transfer answers)

Pa	art	Number of questions	Number of marks	Task type	What do candidates have to do?
	1	7	7	3-option multiple choice	Identify key information in seven short monologues or dialogues and choose the correct visual.
2	2	6	6	3-option multiple choice	Listen to a monologue or interview for specific information and detailed meaning.
3	3	6	6	Gap-fill	Listen to a monologue and complete gaps in a page of notes.
4	4	6	6	Correct/ incorrect	Listen to an informal dialogue for detailed meaning and to identify attitudes and opinions.
	Total	25	25		

Preparing learners

Advice for teachers

The texts and tasks in the Listening paper reflect the variety of listening situations which learners at B1 level are expected to deal with. Teachers should ensure that learners are exposed to a range of listening situations and interactions.

The texts may include:

- conversations at home or between friends (Parts 1, 4)
- radio announcements (Parts 1, 3)
- parts of talks (Part 1)
- exchanges in shops (Part 1)
- informational talks or radio programmes (Parts 2, 3)
- interviews with questions from a radio presenter (Part 2)
- recorded messages (Parts 1, 3).

Also note the following:

- The recordings will contain a range of standard native-speaker accents. Learners should practise listening to a variety of accents.
- When selecting listening material, teachers can use the topics list to help them identify suitable topics to use with learners.
- Teachers may find that the Inventory of functions, notions and communicative tasks in the language specifications helps them to identify different listening situations for learners to work with.
- Free teaching resources and lesson plans are available on the Cambridge English website.

 Learners can get more information from the Information for candidates guide.

Teachers can find lesson plans and sample papers on the Cambridge English website.

interview with questions

conversations at home or between friends

Tips for preparing learners for the Listening paper

- Help learners identify and understand the type of text they are listening to. They should also identify the purpose of the task that they have to do. Together, these activities will help them to choose the most appropriate listening strategies for the tasks in the exam.
- ✓ Use classroom discussion activities and listening to the teacher to help to develop listening skills. However, learners must also listen to a range of recordings to prepare for the content of the exam.
- ✓ Make sure learners read the instructions on the question paper, and listen to them on the recording so they are completely clear about what they have to do.
- All the texts in the exam are heard twice. Remind learners to use both listenings to refine their answers.
- Use the transcript of the recording once learners have completed a task. It can be useful to look at it to identify key phrases, cues, distraction, etc.
- Encourage learners not to leave blank spaces. They won't lose marks for a wrong answer. Ask learners to check they have an answer, as they might have understood more than they think.
- Practise different types of listening to develop your learners' listening skills. Testing should not be the only focus.

Completing the answer sheet (paper-based test only)

- Candidates doing the paper-based test should practise transferring their answers to the answer sheet.
- All answers must go on an answer sheet.
- Candidates should write their answers on the question paper as they listen.
- They then have 6 minutes at the end of the test to copy these answers onto the answer sheet.
- Candidates should use a pencil to complete the answer sheet.
- For Parts 1, 2 and 4, candidates shade a lozenge on the answer sheet to show their answer.
- For Part 3, candidates write their answers on the answer sheet.

Completing the computer-based test (computer-based test only)

- Candidates mark or type all their answers directly onto the computer.
- Candidates may take pens and pencils and a bottle of water into the exam room, but nothing else (including bags and anything electronic).
- They should listen carefully to the instructions which the invigilator gives and follow the instructions on the computer screen.
- Candidates should check that they can hear the test properly. If they cannot hear the recording, they should raise their hand and inform the invigilator immediately.
- There are no examples in the Listening component, but candidates watch a short tutorial before the test.
- There is a timer on the screen which tells candidates how much time they have left.
- Candidates may make notes on paper during the exam, for example if they want to write down two alternative answers where they are unsure. They must leave these notes on their desk at the end of the exam.

\swarrow Quick links to resources

Learners

cambridgeenglish.org/exams/preliminary/preparation

Information for candidates guide

Teachers

cambridgeenglish.org/exams/preliminary/preparation

cambridgeenglish.org/teaching-english/resources-forteachers

- Vocabulary list (including topics list)
- Free teaching resources
- Lesson plans

Advice by task

See these tasks in full from page 44.

Listening Part 1

There are seven questions in this part. For each question there are three pictures and a short recording Choose the correct picture and put a tick (\checkmark) in the box below it.

Example: How did the woman hear about the wedding?







A **✓**

В

С

What has the girl bought today?





в



Α ___ What have they forgotten?







С

Α

В С

THE TASK

- ▶ In Part 1 there are seven short listenings, each with a question and three visual images.
- Candidates listen to the text, then choose the visual image which best answers the question in the context of what they heard.
- Candidates tick the box under the correct visual to show the correct answer.

HOW TO APPROACH THE TASK

- > Candidates should read and listen to the example text and task to check how to record the answers.
- During the first listening they need to listen for gist, choosing the best option.
- > Candidates should use the second listening to check the answer is correct, focusing on the key information in the text.
- They should repeat this process for the remaining questions.

ASSESSMENT

The task requires candidates to listen for specific information in the text.

Listening Part 2

Questions 8 - 13

You will hear a radio interview with Darren Hubbard, a runner who takes part in athletics competitions For each question, put a tick (\checkmark) in the correct box.

- At the February competition, Darren ran in a new event. hurt himself came last.
- started a job with fewer hours was offered a place on the British team signed a contract with a sportswear company. Darren got fit again quickly because he started to work with a new trainer reased the time he spends trainin 11 Darren wants to win his next athletics competition so that he can pay for his wedding show people that he is fit the second day the third day

THE TASK

- ▶ In Part 2, candidates listen to a longer text, which may be a monologue or an interview with questions from a radio presenter.
- Candidates have to answer six multiple-choice questions as they listen to the text, choosing the correct answer from a choice of three options.
- The texts are from a range of contexts, and are largely informational.

HOW TO APPROACH THE TASK

- Candidates should first read and listen to the instructions, then use the pause to read the questions and think about the context. This may be information about places and events or people's lives, interests and experiences.
- They need to focus on understanding the detailed meaning of the text.

- During the first listening, they should listen for gist and choose the best option for each question.
- During the second listening, they need to check all the answers carefully, focusing on specific information and stated attitudes or opinions.

ASSESSMENT

To arrive at the correct answer, candidates will need to understand the detailed meaning of the text.

Listening Part 3

Questions 14 - 19

You will hear a radio announcer giving details about a photography competition. For each question, fill in the missing information in the numbered space.

Photo	grapher of the Year Competition
First prize:	£2,000 and a painting of (14) by John Stevens
Second prize:	£1,000 and camera equipment worth £200
Competition of	closing date: (15)
Subjects:	1 - British Nature
	2 - Wild Places
	3 - Animals at (16)
Exhibition:	Victoria Museum
Countries whi	ch the exhibition will tour:
	UK, USA, (17) and Japan
To enter, writ	63 (18) Road London 6TY 9JN
	Tel: (19)

THE TASK

- Candidates have a page of notes or sentences, summarising the content of the text, from which six pieces of information have been removed. As they listen, they fill in the numbered gaps with words from the text which complete the missing information.
- Most keys are single words, numbers or very short noun phrases.

HOW TO APPROACH THE TASK

- Candidates should begin by reading and listening to the instructions, then use the pause to read the gaps, thinking about the context and predicting the sort of language and information they are going to hear. This may be information about places and events, or people talking about courses, trips or holiday activities.
- They can use the order of the information on the page to help them follow the recording.
- During the first listening, candidates should note down single words, numbers or very short noun phrases to complete each gap. They need to keep the answers short.
- The words they need to complete the gaps are heard on the recording. They shouldn't try to manipulate the language or write in note form.
- During the second listening, candidates should check the answers make sense in the whole sentence and that each answer contains a concrete piece of information.
- ▷ It's important for them to check the spelling of words. Words which are spelled out must be correct.

ASSESSMENT

> The task requires candidates to locate and record specific information from the text.

Listening Part 4

Questions 20 - 25


Look at the six sentences for this part. You will hear a boy called Jack, and a girl called Helen, talking about a rock festival. You will near a boy called Jack, and a gin called Helen, talking about a rock restival. Decidle if each sentence is correct or incorrect. If it is correct, put a tick (*) in the box under A for YES. If it is not correct, put a tick (*) in the box under B for NO. YES The festival was better than Jack expected it to be П Helen bought her ticket for the festival in advance Candidates listen to the text twice. Jack was disappointed that he had to change his plans. HOW TO APPROACH THE TASK П П 23 Helen complains about having to wait a long time for food They both say that it was the sunshine that made the afternoon enjoyable. П П the context. 25 Jack prefers listening to loud bands. П

THE TASK

- ▶ In Part 4 candidates listen to a longer text, which is an informal dialogue, usually between two people of similar age and status.
- As candidates listen to the text they look at a series of six statements which report the attitudes and opinions of the speakers.
- Candidates decide whether these statements are correct or incorrect in the context of what they hear, and tick the appropriate box.
- > First candidates need to read and listen to the instructions, then use the pause to read the statements about the speakers' opinions and attitudes about everyday concerns. They should think about
- During the first listening, candidates should listen for gist and to locate where the answer to each statement appears in the text. They need to decide if the statement is correct or incorrect.
- During the second listening, they should focus on detailed meaning and identifying attitudes, opinions and agreement, to check their answers are correct.


ASSESSMENT

> The task calls for an understanding of the gist of a conversation containing less formal language and the correct identification of attitudes, opinions and agreement. Candidates will need to locate and understand detailed meaning in order to make the correct choice for each question.



itions.							▼
2 a runner who takes part in athletics compet	ran in a new event. hurt himself. came last.	started a job with fewer hours. was offered a place on the British team. signed a contract with a sportswear company.	changed the way he trained. started to work with a new trainer. increased the time he spends training.	retire early. pay for his wedding. show people that he is fit.	the first day. the second day. the third day.	hopes to write about his career. wants to change the distance he runs. would like more people to recognise him.	Turn over ▶
Part 2 ubbard, a	∢ m ∪	∢ m ∪	∢ m ∪	∢ m ∪	∢ m ∪	∢ m ∪	ည
Part 2 Questions 8 – 13 You will hear a radio interview with Darren Hubbard, a runner who takes part in athletics competitions. For each question, put a tick (*/) in the correct box.	8 At the February competition, Darren	9 Darren's situation began to improve when he	10 Darren got fit again quickly because he	11 Darren wants to win his next athletics competition so that he can	12 In the next competition, Darren will run the 400-metre race on	13 In the future, Darren	
C:	o	11 12 1,	8 8 2 4 3 9 5 4 5 5 4 5 5 6 5 4 5 5 6 5 6 5 6 5 6 5	 >			
نخ	a	ight leave?	6 6 8	a			4
Which is the woman's suitcase?	4	7 What time does the woman's flight leave?	8 2 6 5 4 3	<u> </u>			

Part 3				
Questions 14 – 19	Oues	Ouestions 20 – 25		
You will hear a radio announcer giving details about a photography competition. For each question, fill in the missing information in the numbered space.	Look You V	Look at the six sentences for this part. You will hear a boy called Jack, and a girl called Helen, talking about a rock festival.		
	Decid If it is under	Decide if each sentence is correct of incorrect. If it is correct, put a tick () in the box under <b A for YES . If it is not correct, put a tick under B for NO .) E	the box
Photographer of the Year Competition				۵
First prize: £2,000 and a painting of (14) by John Stevens		YES		a Q
Second prize: £1,000 and camera equipment worth £200	20	The festival was better than Jack expected it to be.		
Competition closing date: (15)				
Subjects: 1 - British Nature	2	Helen bought her ticket for the festival in advance.		
2 - Wild Places				
3 - Animais at (16)	22	Jack was disappointed that he had to change his plans.		
Exhibition: Victoria Museum				
	23	Helen complains about having to wait a long time for food.		
UK, USA, (17) and Japan	24	They both say that it was the sunshine that made the afternoon enjoyable.		
To enter, write to: Radio TYL 63 (18)		P	-	
Tel: (19)	67	Jack prefers listerling to roug barras.	_]
y.		7		



Transcript

This is the Cambridge Preliminary English Test sample paper. There are four parts to the test. You will hear each part twice. For each part of the test there will be time for you to look through the questions and time for you to check your answers. Write your answers on the question paper. You will have 6 minutes at the end of the test to copy your answers onto the answer sheet.

The recording will now be stopped.

Please ask any questions now, because you must not speak during the test.

Now open your question paper and look at Part 1.

There are seven questions in this part. For each question there are three pictures and a short recording. Choose the correct picture and put a tick in the box below it.

Before we start, here is an example.

How did the woman hear about the wedding?

Woman: Have you heard the news? Bettina and Simon are getting married next month.

Man: Really? How do you know? Have you seen them recently?

Woman: Not for ages. Bettina phoned me this afternoon. She wanted me to be the first to know.

Man: That's great. I expect we'll get invitations to the wedding soon.

The first picture is correct so there is a tick in box A.

Look at the three pictures for Question 1 now.

Now we are ready to start. Listen carefully. You will hear each recording twice.

1: What has the girl bought today?

Man: Oh ... you've been to the duty-free shop, what

did you get? Perfume?

Girl: You must be joking. It costs much less at the

supermarket at home. There was some nice jewellery, but what was really good value was

this T-shirt ... look.

Man: Oh ... $\pounds 4.50$, well that's cheaper than the box of

chocolates you bought last year anyway.

Now listen again.

2: What have they forgotten?

Man: Now we've put the tent up, let's make something

to drink. I'll get the cups. They're in the plastic bag in the back of the car, aren't they?

Woman: No, that's got the new frying pan in it. You

packed the cups in the box with the plates.

Man: Ah yes, that's right. Here they are. But I can't see

the plastic bag anywhere.

Woman: Oh dear, we've left it behind, so we can't cook

anything. Well, we can still have a cup of tea.

Now listen again.

3: How will the girl get home?

Girl: ... Hi Mum, it's me ... it's all right, I'm not

phoning for a lift ... I am going to be late though ... Mmm ... when I got to the railway station I found the 7 o'clock was cancelled, so I'll just wait for the next one – there aren't any buses at this time of night. See you soon, I hope ... Next

time I'll go by bike!

Now listen again.

4: Which room are the flowers in?

Woman 1: Hi! I'm home. Oh, where have you put the

flowers that Robin bought me? I left them on the table here in the hall with some letters I need to

post.

Woman 2: Well, they were in the way there, so I've put

them in a jug in the bedroom.

Woman 1: Okay thanks, but I think I'll put them in the

kitchen. They'll look nicer there. Would you like

a cup of coffee?

Woman 2: Umm. That sounds good!

Now listen again.

5: What is at the art gallery this week?

Man: Thank you for calling the Central Art Gallery.

This week, and next, there is a special exhibition of paintings by a local artist, John Temple, on the subject of 'Growing Old'. He is now quite well known and we hope this exhibition will be even more popular than his last one on 'Animals in the Wild'. Next week we will also have a small exhibition of children's paintings of the seaside.

Now listen again.

6: Which is the woman's suitcase?

Man: Good afternoon Madam, I understand you've

lost a piece of luggage. Could you describe it to

me please?

Woman: Yes, it's a small black suitcase, with a set of

wheels at one end and a metal handle which pulls out of the other end, so you can pull it

along.

Now listen again.



7: What time does the woman's flight leave?

Excuse me, I've come to the airport rather early.

I'm booked on flight number 645 to London which leaves at 8.45. I've got these two heavy bags, and the check-in time isn't until 7.35. Would it be possible to check them in a little

earlier?

Man: I'm sorry Madam, but there's nobody here from

that company yet. They usually come in at about

7.15. Perhaps you can come back then?

Now listen again.

That is the end of Part 1.

Now turn to Part 2, Questions 8 to 13. You will hear a radio interview with Darren Hubbard, a runner who takes part in athletics competitions. For each question, put a tick in the correct box.

You now have 45 seconds to look at the questions for Part 2.

Now we are ready to start. Listen carefully. You will hear the recording twice.

Woman: Our next guest is the runner Darren Hubbard.

Darren, the year started badly for you.

Man: It did. In the February competition I was

running in my normal events, the 200, 400 and 800-metre races. I'd done quite badly in the first race - though I wasn't last - but the problems really began with the 800 metres. During the race I was injured, and it took me quite a while

to recover.

Woman: When did things start to get better?

Man: In the summer, really. I was disappointed

> because I hadn't got into the British team but then I was offered a contract with a Japanese company that makes running shoes. The money meant I could stop work. I'd only been working part-time in a shop but, as you know, this can make things quite difficult for athletes. I

accepted the contract immediately.

Woman: Has it taken long to get fit again?

Man: No - not long because I now do some

> different exercises as part of my training. For example, we've introduced swimming and weight-training into my programme. I've had the same trainer since I started running, and I still train for 5 hours a day as before but, of course, I don't have to fit that in around work any

more.

So you're confident about the next competition, Woman:

then?

Man: Yes. I don't have any plans to retire! I've been

> in other races since February and I've already proved that I'm fit. But the next competition is important to me. I'm hoping to get married soon and the prize money would be very useful to pay for the celebrations. In fact, it will be very

difficult without it.

Woman: Which races are you in?

Man: On day one, I start with the 800 metres and the

> following day there's the 400 metres. That's the race I'm most confident about. I'll finish with the

200 metres on day three.

Woman: And what are you hoping the future will bring?

Man: I'm aiming to get faster at the distances I run.

> That's one thing. And, although I don't want to be really famous, I mean, I don't want the newspapers writing about me all the time, I would like to get to the point where I walk down the street and everybody says 'There's Darren!'

Yes, I'd quite like that.

Well, good luck with that Darren, and thank you Woman:

for joining us ... [fade].

Now listen again.

That is the end of Part 2.

Now turn to Part 3, Questions 14 to 19. You will hear a radio announcer giving details about a photography competition. For each question, fill in the missing information in the numbered space.

You now have 20 seconds to look at Part 3.

Now we are ready to start. Listen carefully. You will hear the recording twice.

Man: Now, this morning I'd like to tell you about this

> year's competition for the best photograph of animals, birds or plants. We have some great prizes for you - first prize for the most original photo is a cheque for £2,000 and a picture of elephants painted by the artist John Stevens. The second prize is £1,000 and camera equipment worth £200. The lucky winner will receive his or her prize in London on 16th October this year. So, all you photographers, get your cameras and start taking some great photographs, as you must send them to us by

14th May.

Now for the details. You can enter up to three colour photographs in each of the following areas. First of all, British Nature. For this your photos must only include plants or animals which are found living in Britain. Secondly, Wild Places. Your photos should be of lonely places. And finally, our third subject is Animals at Night. Pictures must be taken between sunset and sunrise and must include animals.

All the winning photographs can be seen in a special exhibition at the Victoria Museum in London, from the end of November until January next year. The exhibition will tour the UK and the USA in the spring, followed by France and Japan during the summer.

Remember, the judges want to see some original ideas – they don't want photos of pets or animals in zoos. Now, to enter, the first thing you should do is contact us to get an application form. Our address is Radio TYL, 63 Beechwood Road, that's spelled B E E C H W O O D, Road, London 6TY 9JN.

Of course, if you have any questions about the competition we'll be glad to hear from you. You can either telephone us on 0163 55934 or fax us on 0163 33298.

Now listen again.

That is the end of Part 3.

__ *** _

Now turn to Part 4, Questions 20 to 25. Look at the six sentences for this part. You will hear a boy called Jack and a girl called Helen, talking about a rock festival. Decide if each sentence is correct or incorrect. If it is correct, put a tick in the box under A for YES. If it is not correct, put a tick in the box under B for NO.

You now have 20 seconds to look at the questions for Part 4.

Now we are ready to start. Listen carefully. You will hear the recording twice.

Girl: Hi Jack, how are you?

Boy: Fine, Helen. Did you go to the rock festival last Saturday? I didn't see you there.

Girl: Well, there were lots of people! It was great, wasn't it?

Boy: Well, one or two bands were brilliant, yes, but I have to say it wasn't as good as I thought it would be.

Girl: Oh, why's that?

Boy: Well, perhaps I expected too much ... It did cost a lot of money to get in – £20.

Girl: Didn't you book early? My ticket was much less.

Boy: But you had to buy that so long ago!

Girl: So?

Boy: Well, I mean until last Wednesday I thought I wasn't even going to the festival.

Girl: Oh that's right. You were supposed to go to Canada, weren't you? I'm sorry that didn't happen.

Boy: Don't remind me about it! ... I doubt if I'll ever get the same chance again.

Girl: I'm sure you will, Jack. Anyway ... talking about the festival, what did you think of the food there?

Boy: It wasn't bad.

Girl: So much choice, especially for vegetarians like me ... and there never seemed to be many queues.

Boy: Mmm. You know, I did enjoy the afternoon ...

Girl: Yes, that was the best thing, wasn't it, when it got really sunny?

Boy: Did it? I didn't notice! That's when my favourite band were playing.

Girl: Flashbang? They had a problem with their sound system, didn't they? I had to cover my ears at one point.

Boy: Helen, it's supposed to be like that! That's what's so good about them ... the drums were like thunder. It's my favourite kind of music.

Girl: Well, that wouldn't be my choice, Jack.

Boy: So what did you like best then?

Girl: Oh, Maria Crevel - definitely - she sang so beautifully ... [fade].

Now listen again.

That is the end of Part 4.

You now have 6 minutes to check and copy your answers onto the answer sheet.

You have one more minute.

That is the end of the test.

Assessment

Answer key

Q	Part 1
1	В
2	С
3	В
4	С
5	В
6	Α
7	С

Q	Part 2	
8	В	
9	С	
10	А	
11	В	
12	В	
13	С	

Q	Part 3
14	elephant(s)
15	14(th) May
16	night
17	France
18	Beechwood
19	0163 55934

Brackets () indicate optional words or letters

Q	Part 4
20	В
21	Α
22	A
23	В
24	В
25	A

PAPER 3: **Speaking** Tasks

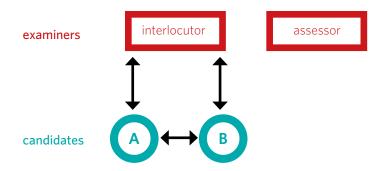


	Part	Timing	Interaction	Task type	What do candidates have to do?
Speaking	1	2-3 minutes	Interlocutor Uniterlocutor Candidate	Interlocutor asks questions to each candidate in turn	Respond to questions , giving factual or personal information.
	2	2-3 minutes	Candidate Candidate	Discussion task with visual stimulus	Make and respond to suggestions, discuss alternatives and negotiate agreement.
	3	3 minutes	Candidate extended turn	Extended turn	Describe one colour photograph , talking for about 1 minute.
	4	3 minutes	Candidate Candidate	General conversation	Discuss likes, dislikes, experiences, opinions, habits, etc.
Total			25 marks		

Preparing learners

Advice for teachers

- The standard format for the Speaking test is two candidates and two examiners.
- One examiner is the interlocutor, who manages the interaction and speaks directly with the candidates. The interlocutor sets up the tasks and gives the candidates their instructions.
- The other examiner is the assessor, who does not join in the conversation, but assesses the candidates' performances.



- Candidates are usually assessed in pairs, unless there is an uneven number of candidates at a centre. In this case, the last test of the session will be a group of three. This is the only circumstance in which candidates can be assessed as a group of three.
- There are a number of packs of materials from which examiners can choose tasks in any one session.
- When selecting topics and resources for speaking practice, teachers can use the topics list to help them identify suitable topics to use with learners.
- Free teaching resources and lesson plans are available on the Cambridge English website.

Learners can get more information from the **Information** for candidates guide.

Teachers can find lesson plans and sample papers on the Cambridge English website.

Tips for preparing learners for the Speaking paper

- ✓ Give your learners practice speaking English in a range of contexts and, as much as possible, with a range of different people. These can be simulated through classroom activities, e.g. role plays.
- ✓ Use classroom activities which focus on listening and responding to questions, expanding answers and helping to keep a conversation going.
- ✓ Watch videos of sample candidates, and do 'mock tests' to help your learners become very familiar with the format of the Speaking test.
- ✓ If learners have any difficulty in understanding an instruction or response, they should ask the interlocutor or their partner to repeat what they said. This will not normally result in any loss of marks.
- ✓ Give your learners practice talking about a picture for a minute - they can record and listen to themselves to see how well they are doing and what they need to improve. Make sure they know how to describe things well.
- ✓ Encourage learners not to learn set pieces for the exam. These will sound unnatural and probably won't answer the specific questions asked.

Quick links to resources

Learners

cambridgeenglish.org/exams/preliminary/preparation

Information for candidates guide

Teachers

cambridgeenglish.org/exams/preliminary/preparation

cambridgeenglish.org/teaching-english/resources-forteachers

- Vocabulary list
- Free teaching resources
- Lesson plans

Advice by task

See these tasks in full from page 58.

Speaking Part 1

Preliminary English Test Speaking Test

Part 1 (2-3 minutes)

Good morning / afternoon / evening. Can I have your mark sheets, please? (Hand over the mark sheets to the Assessor.) Now, what's your name? Thank you And what's your name? Thank you. Back-up prompts Candidate B, what's your surname? How do you spell it? low do you write your family Thank you. And, Candidate A, what's your surname? How do you spell it? How do you write your family / second name? Thank you. (Ask the following questions. Use candidates names throughout. Ask Candidate A first.) Where do you live / come from? Do you live in ...? Adult students Do you work or are you a student in ...? What do you do / study? School-age students Do you study English at school? Do you like it? Do you have English lessons?

THE TASK

- > The interlocutor leads a general conversation with each of the candidates.
- > The interlocutor asks questions about their personal details (including spelling their name), daily routines, likes, dislikes, etc.
- The interlocutor speaks to the candidates in turn.
- Candidates respond directly to the interlocutor they do not talk to each other in this task.

HOW TO APPROACH THE TASK

- ▷ It's normal to feel nervous at the beginning of the Speaking test. This conversation uses everyday, simple language and so is designed to help to settle candidates into the test.
- > Candidates should listen carefully to the questions and give relevant answers.
- Candidates should avoid giving one-word answers, but try to extend their answers with reasons and examples wherever possible. However, they are not expected to give very long answers at this stage.

ASSESSMENT

> This part of the test assesses the candidates' ability to take part in spontaneous communication in an everyday setting.

Speaking Part 2

Thank you.

(Repeat for Candidate B.)


THE TASK

- The interlocutor sets up the task, but does not take part in the interaction.
- > The interlocutor reads the instructions twice, setting up the situation, while the candidates look at the prompt material. The prompt material is a set of images which is designed to generate the candidates' own ideas about an imaginary situation.
- > The candidates discuss their ideas together, making and responding to suggestions, discussing alternatives, making recommendations and negotiating agreement.
- Candidates may bring in their own ideas, and should negotiate turns and elicit each other's ideas.

Speaking Test 1 (Holiday present)

Part 2 (2-3 minutes)

Say to both



About 2-3 minutes (including time to assimilate the information)

- The interlocutor will allow candidates time to discuss the task. The whole task takes 2−3 minutes.
- If the interaction breaks down, the interlocutor will help to redirect the candidates but will not take part in the task itself.


HOW TO APPROACH THE TASK

- Candidates should concentrate on taking part fully in the task, rather than completing it. They are assessed on their use of appropriate language and interactive strategies, not their ideas.
- Candidates should respond to each other's ideas and move the discussion forward by, for example, giving their opinion on their partner's idea or asking a question.
- They should discuss all the visual prompts, and not try to come to a conclusion too quickly. If they do this, they will not give themselves the opportunity to show their full range of language ability.
- Candidates should not worry if the interlocutor stops them before they have reached a conclusion. This is because they have filled the allocated time. They are not assessed on whether they complete the task.

ASSESSMENT

Candidates are assessed on their use of appropriate language and interactive strategies, not on their ideas.

Speaking Part 3



THE TASK

- > The interlocutor instructs each candidate in turn.
- ▶ The candidates take turns to speak for about 1 minute each.
- Each candidate is given one colour photograph to describe. The photographs show everyday situations which are relevant to the age group. The photographs have a common theme.
- > The candidates describe what they can see in their photograph.
- When they have finished, they give their photograph back to the interlocutor.

HOW TO APPROACH THE TASK


- Candidates should keep their descriptions simple, and should not speculate about the context or talk about any wider issues raised by the photographs.
- They should use this part of the test to show their range of vocabulary.
- Candidates should describe the people and activities in the photographs as fully as possible. They should imagine they are

- describing the photograph to someone who can't see it. This may include naming all the objects, describing colours, clothing, time of day, weather, etc.
- Candidates can also show their ability to organise their language using simple connectives.
- If candidates can't recall a certain word, they will be given credit if they can use paraphrase or other strategies to deal with items of vocabulary that they don't know or can't remember.

ASSESSMENT

All criteria are assessed in this part of the test.

Speaking Part 4



THE TASK

- > The interlocutor sets up the task, using the theme from the photographs in Part 3 as a starting point.
- > The candidates speak to each other, responding to the task by discussing their likes and dislikes, experiences, etc. They do not have to discuss the photographs again.
- > The interlocutor does not participate in the discussion. Candidates should maintain the conversation, negotiating turns and eliciting each other's opinions.
- the candidates with further prompts but will not take part in the task itself.
- This part lasts for about 3 minutes in total.

HOW TO APPROACH THE TASK

- Candidates are given credit for using appropriate interactive strategies, such as eliciting the views of their partner, picking up on their partner's points and showing interest in what their partner is saying.
- While candidates should give their opinions and express their own preferences, they should try to avoid talking only about themselves.
- Candidates should respond to each other's ideas and move the discussion forward by, for example, giving their opinion on their partner's idea or asking a question.

ASSESSMENT

- Credit will be given for the use of appropriate interactive strategies and candidates should be encouraged to elicit the views of their partner(s), pick up on their partner's points and show interest in what their partner(s) is/are saying, as well as talking about themselves.
- All criteria are assessed in this part of the test.

Preliminary English Test Speaking Test

Part 1 (2-3 minutes)

Phase 1 Interlocutor

Good morning / afternoon / evening. Can I have your mark sheets, please? ΑB

(Hand over the mark sheets to the Assessor.)

ΑB

Now, what's your name? Fhank you.

⋖

And what's your name? Thank you. m

Back-up prompts

How do you write your family / second name?

Candidate B, what's your surname? How do you spell it?

ш

Thank you.

How do you write your family / second name?

And, Candidate A, what's your surname? How do you spell it?

⋖

Thank you.

(Introduction to Part 2)
In the next part, you are going to talk to each other.

Phase 2 Interlocutor

(Select one or more questions from the list to ask each candidate. Use candidates' names throughout. Ask Candidate B first.)

Back-up prompts

Do you like studying English? Do you enjoy studying English? Why (not)? Will you use English in the future? Do you think that English will be useful for you in

Did you do anything yesterday evening / last weekend? What? What did you do yesterday evening / last the future?

What do you like to do in your free time? What do you enjoy doing in your free time?

Thank you.

Do you live in ...? (Ask the following questions. Use candidates' names throughout. Ask Candidate A first.)

Adult students
Do you work or are you a student in ...?
What do you do / study?

Where do you live / come from?

School-age students
Do you study English at school?
Do you like it?

(Repeat for Candidate B.)

Thank you.

Do you have English lessons?

Have you got a job? What job do you do? / What subject(s) do you study?



Speaking Test 1 (Holiday present)

Part 2 (2-3 minutes)

Interlocutor Say to both candidates:

I'm going to describe a situation to you.

A young man on holiday in **North America** wants to buy a **present** to take home to his **parents**. Talk together about the different presents he could **buy**, and say which would be **best**.

Here is a picture with some ideas to help you.

Place Part 2 booklet, open at Task 1, in front of candidates.

Pause

I'll say that again.

A young man on holiday in **North America** wants to buy a **present** to take home to his **parents**. Talk together about the different presents he could **buy**, and say which would be **best**.

All right? Talk together.

Allow the candidates enough time to complete the task without intervention. Prompt only if necessary.

Thank you. (Can I have the booklet please?)

Retrieve Part 2 booklet.

About 2-3 minutes (including time to assimilate the information)

Speaking Test 1 (People reading and writing)

Part 3 (3 minutes)

Interlocutor Say to both candidates:

S: Now, I'd like

Now, I'd like each of you to talk on your own about something. I'm going to give each of you a photograph of people reading and writing.

Candidate A, here is your photograph. (Place Part 3 boowlet, open at Task 1A, in front of Candidate A, Please show it to Candidate B, but I'd like you to talk about it.

Candidate B, you just listen. I'll give you your photograph in a moment.

Candidate A, please tell us what you can see in the photograph.

Approximately one minute

(Candidate A)

If there is a need to intervene, prompts rather than direct questions should be used.

Thank you. (Can I have the booklet please?)

Retrieve Part 3 booklet from Candidate A.

Now, Candidate B, here is your photograph. It also shows people **reading** and **writing**. (Place **Part 3 booklet**, open at **Task 1B**, in front of Candidate B.) Please show it to Candidate A and tell us what you can see in the photograph.

Approximately one minute

(Candidate B)

Interlocutor

Thank you. (Can I have the booklet please?)

Retrieve Part 3 booklet from Candidate B.

Part 4 (3 minutes)

Interlocutor Say to both candidates:

Your photographs showed people **reading** and **writing**. Now, I'd like you to talk together about the different kinds of reading and writing **you** did when you were **younger**, and the kinds you do **now**.

Allow the candidates enough time to complete the task without intervention. Prompt only if necessary.

Thank you. That's the end of the test.

Parts 3 & 4 should take about 6 minutes together

0



Assessment

Examiners and marking

The quality assurance of Speaking Examiners (SEs) is managed by Team Leaders (TLs). TLs ensure all examiners successfully complete examiner training and regular certification of procedure and assessment before they examine. TLs are in turn responsible to a Professional Support Leader (PSL) who is the professional representative of Cambridge English Language Assessment for the Speaking tests in a given country or region.

Annual examiner certification involves attendance at a face-to-face meeting to focus on and discuss assessment and procedure, followed by the marking of sample Speaking tests in an online environment. Examiners must complete standardisation of assessment for all relevant levels each year and are regularly monitored during live testing sessions.

Assessment scales

Throughout the test candidates are assessed on their own individual performance and not in relation to each other. They are awarded marks by two examiners: the assessor and the interlocutor. The assessor awards marks by applying performance descriptors from the analytical assessment scales for the following criteria:

- Grammar and Vocabulary
- Discourse Management
- Pronunciation
- Interactive Communication.

The interlocutor awards a mark for global achievement using the global achievement scale.

B1	Global achievement			
5	Handles communication on familiar topics, despite some hesitation.			
	Organises extended discourse but occasionally produces utterances that lack coherence, and some inaccuracies and inappropriate usage occur.			
4	Performance shares features of Bands 3 and 5.			
3	Handles communication in everyday situations despite hesitation.			
	Constructs longer utterances but is not able to use complex language except in well-rehearsed utterances.			
2	Performance shares features of Bands 1 and 3.			
1	Conveys basic meaning in very familiar everyday situations.			
	Produces utterances which tend to be very short – words or phrases – with frequent hesitation and pauses.			
0	Performance below Band 1.			

Assessment for Cambridge English: Preliminary is based on performance across all parts of the test, and is achieved by applying the relevant descriptors in the assessment scales. The assessment scales for Cambridge English: Preliminary (shown on page 62) are extracted from the overall Speaking scales on page 63.

Cambridge English: Preliminary Speaking Examiners use a more detailed version of the following assessment scales, extracted from the overall Speaking scales on page 63.

B1	Grammar and Vocabulary	Discourse Management	Pronunciation	Interactive Communication		
5	Shows a good degree of control of simple grammatical forms, and attempts some complex grammatical forms. Uses a range of appropriate vocabulary to give and exchange views on familiar topics.	Produces extended stretches of language despite some hesitation. Contributions are relevant despite some repetition. Uses a range of cohesive devices.	Is intelligible. Intonation is generally appropriate. Sentence and word stress is generally accurately placed. Individual sounds are generally articulated clearly.	Initiates and responds appropriately. Maintains and develops the interaction and negotiates towards an outcome with very little support.		
4	Performance shares features of Ba	ands 3 and 5.				
3	Shows a good degree of control of simple grammatical forms. Uses a range of appropriate vocabulary when talking about familiar topics.	Produces responses which are extended beyond short phrases, despite hesitation. Contributions are mostly relevant, but there may be some repetition. Uses basic cohesive devices.	Is mostly intelligible, and has some control of phonological features at both utterance and word levels.	Initiates and responds appropriately. Keeps the interaction going with very little prompting and support.		
2	Performance shares features of Bands 1 and 3.					
1	Shows sufficient control of simple grammatical forms. Uses a limited range of appropriate vocabulary to talk about familiar topics.	Produces responses which are characterised by short phrases and frequent hesitation. Repeats information or digresses from the topic.	Is mostly intelligible, despite limited control of phonological features.	Maintains simple exchanges, despite some difficulty. Requires prompting and support.		
0	Performance below Band 1.					

Overall Speaking scales

Over	Overall Speaking scales							
Interactive Communication	 Interacts with ease by skilfully interweaving his/her contributions into the conversation. Widens the scope of the interaction and develops it fully and effectively towards a negotiated outcome. 	 Interacts with ease, linking contributions to those of other speakers. Widens the scope of the interaction and negotiates towards an outcome. 	 Initiates and responds appropriately, linking contributions to those of other speakers. Maintains and develops the interaction and negotiates towards an outcome. 	Initiates and responds appropriately. Maintains and develops the interaction and negotiates towards an outcome with very little support.	 Initiates and responds appropriately. Keeps the interaction going with very little prompting and support. 	 Maintains simple exchanges, despite some difficulty. Requires prompting and support. 	 Has considerable difficulty maintaining simple exchanges. Requires additional prompting and support. 	
Pronunciation	• Is intelligible. • Phonological features are used effectively to convey and enhance meaning.	Is intelligible. Intonation is appropriate. Sentence and word stress is accurately placed. Individual sounds are articulated clearly.	Is intelligible. Intonation is appropriate. Sentence and word stress is accurately placed. Individual sounds are articulated clearly.	Is intelligible. Intonation is generally appropriate. Sentence and word stress is generally accurately placed. Individual sounds are generally articulated clearly.	• Is mostly intelligible, and has some control of phonological features at both utterance and word levels.	 Is mostly intelligible, despite limited control of phonological features. 	• Has very limited control of phonological features and is often unintelligible.	
Discourse Management	Produces extended stretches of language with flexibility and ease and very little hesitation. Contributions are relevant, coherent, varied and detailed. Makes full and effective use of a wide range of cohesive devices and discourse markers.	Produces extended stretches of language with ease and with very little hesitation. Contributions are relevant, coherent and varied. Uses a wide range of cohesive devices and discourse markers.	Produces extended stretches of language with very little hesitation. Contributions are relevant and there is a clear organisation of ideas. Uses a range of cohesive devices and discourse markers.	Produces extended stretches of language despite some hesitation. Contributions are relevant and there is very little repetition. Uses a range of cohesive devices.	 Produces responses which are extended beyond short phrases, despite hesitation. Contributions are mostly relevant, but there may be some repetition. Uses basic cohesive devices. 			
Lexical Resource	• Uses a wide range of appropriate vocabulary with flexibility to give and exchange views on unfamiliar and abstract topics.	Uses a wide range of appropriate vocabulary to give and exchange views on unfamiliar and abstract topics.	 Uses a range of appropriate vocabulary to give and exchange views on familiar and unfamiliar topics. 	d Vocabulary nntrol of simple tempts some complex iry to give and exchange ar topics.	ontrol of simple e vocabulary when talking	simple grammatical forms. iry to talk about	of a few ted words and phrases.	
Grammatical Resource	Maintains control of a wide range of grammatical forms and uses them with flexibility.	Maintains control of a wide range of grammatical forms.	Shows a good degree of control of a range of simple and some complex grammatical forms.	Shows a good degree of control of simple grammatical forms, and attempts some complex grammatical forms. Uses appropriate vocabulary to give and exchange views, on a range of familiar topics.	 Shows a good degree of control of simple grammatical forms. Uses a range of appropriate vocabulary when talking about familiar topics. 	 Shows sufficient control of simple grammatical forms. Uses appropriate vocabulary to talk about everyday situations. 	 Shows only limited control of a few grammatical forms. Uses a vocabulary of isolated words and phrases. 	
CEFR		C2	บ	B2	18	A2	F4	

Speaking assessment glossary of terms

1. GENERAL

CONVEYING BASIC MEANING

Conveying basic meaning: the ability of candidates to get their message across to their listeners, despite possible inaccuracies in the structure and/or delivery of the message.

SITUATIONS AND TOPICS

Everyday situations: situations that candidates come across in their everyday lives, e.g. having a meal, asking for information, shopping, going out with friends or family, travelling to school or work, taking part in leisure activities. A Cambridge English: Key (KET) task that requires candidates to exchange details about a store's opening hours exemplifies an everyday situation.

Familiar topics: topics about which candidates can be expected to have some knowledge or personal experience. Cambridge English: First (FCE) tasks that require candidates to talk about what people like to do on holiday, or what it is like to do different jobs, exemplify familiar topics.

Unfamiliar topics: topics which candidates would not be expected to have much personal experience of. *Cambridge English: Advanced (CAE)* tasks that require candidates to speculate about whether people in the world today only care about themselves, or the kinds of problems that having a lot of money can cause, exemplify unfamiliar topics.

Abstract topics: topics which include ideas rather than concrete situations or events. Cambridge English: Proficiency (CPE) tasks that require candidates to discuss how far the development of our civilisation has been affected by chance discoveries or events, or the impact of writing on society, exemplify abstract topics.

UTTERANCE

Utterance: people generally write in sentences and they speak in utterances. An utterance may be as short as a word or phrase, or a longer stretch of language.

2. GRAMMAR AND VOCABULARY

APPROPRIACY OF VOCABULARY

Appropriacy of vocabulary: the use of words and phrases that fit the context of the given task. For example, in the utterance I'm very sensible to noise, the word sensible is inappropriate as the word should be sensitive. Another example would be Today's big snow makes getting around the city difficult. The phrase getting around is well suited to this situation. However, big snow is inappropriate as big and snow are not used together. Heavy snow would be appropriate.

FLEXIBILITY

Flexibility: the ability of candidates to adapt the language they use in order to give emphasis, to differentiate according to the context, and to eliminate ambiguity. Examples of this would be reformulating and paraphrasing ideas.

GRAMMATICAL CONTROL

Grammatical control: the ability to consistently use grammar accurately and appropriately to convey intended meaning.

Where language specifications are provided at lower levels (as in *Cambridge English: Key (KET)* and *Cambridge English: Preliminary (PET)*), candidates may have control of only the simplest exponents of the listed forms.

Attempts at control: sporadic and inconsistent use of accurate and appropriate grammatical forms. For example, the inconsistent use of one form in terms of structure or meaning, the production of one part of a complex form incorrectly or the use of some complex forms correctly and some incorrectly.

Spoken language often involves false starts, incomplete utterances, ellipsis and reformulation. Where communication is achieved, such features are not penalised.

GRAMMATICAL FORMS

Simple grammatical forms: words, phrases, basic tenses and simple clauses.

Complex grammatical forms: longer and more complex utterances, e.g. noun clauses, relative and adverb clauses, subordination, passive forms, infinitives, verb patterns, modal forms and tense contrasts.

RANGE

Range: the variety of words and grammatical forms a candidate uses. At higher levels, candidates will make increasing use of a greater variety of words, fixed phrases, collocations and grammatical forms.

3. DISCOURSE MANAGEMENT

COHERENCE AND COHESION

Coherence and cohesion are difficult to separate in discourse. Broadly speaking, coherence refers to a clear and logical stretch of speech which can be easily followed by a listener. Cohesion refers to a stretch of speech which is unified and structurally organised.

Coherence and cohesion can be achieved in a variety of ways, including with the use of cohesive devices, related vocabulary, grammar and discourse markers.

Cohesive devices: words or phrases which indicate relationships between utterances, e.g. addition (and, in addition, moreover); consequence (so, therefore, as a result); order of information (first, second, next, finally).

At higher levels, candidates should be able to provide cohesion not just with basic cohesive devices (e.g. and, but, or, then, finally) but also with more sophisticated devices (e.g. therefore, moreover, as a result, in addition, however, on the other hand).

Related vocabulary: the use of several items from the same lexical set, e.g. train, station, platform, carriage; or study, learn, revise.

Grammatical devices: essentially the use of reference pronouns (e.g. *it, this, one*) and articles (e.g. *There are two women in the picture. The one on the right . . .*).

Discourse markers: words or phrases which are primarily used in spoken language to add meaning to the interaction, e.g. you know, you see, actually, basically, I mean, well, anyway, like.

EXTENT/EXTENDED STRETCHES OF LANGUAGE

Extent/extended stretches of language:

the amount of language produced by a candidate which should be appropriate to the task. Long turn tasks require longer stretches of language, whereas tasks which involve discussion or answering questions could require shorter and extended responses.

RELEVANCE

Relevance: a contribution that is related to the task and not about something completely different.

REPETITION

Repetition: repeating the same idea instead of introducing new ideas to develop the topic.

4. PRONUNCIATION

INTELLIGIBLE

Intelligible: a contribution which can generally be understood by a non-EFL/ ESOL specialist, even if the speaker has a strong or unfamiliar accent.

PHONOLOGICAL FEATURES

Phonological features include the pronunciation of individual sounds, word and sentence stress and intonation.

Individual sounds are:

pronounced vowels, e.g. the /æ/ in cat or the /e/ in bed

diphthongs, when two vowels are rolled together to produce one sound, e.g. the /əu/ in host or the /eɪ/ in hate

consonants, e.g. the /k/ in $\it cut$ or the /f/in fish.

Stress: the emphasis laid on a syllable or word. Words of two or more syllables have one syllable which stands out from the rest because it is pronounced more loudly and clearly, and is longer than the others, e.g. imPORtant. Word stress can also distinguish between words, e.g. proTEST vs PROtest. In sentences, stress can be used to indicate important meaning, e.g. WHY is that one important? versus Why is THAT one important?

Intonation: the way the voice rises and falls, e.g. to convey the speaker's mood, to support meaning or to indicate new information

5. INTERACTIVE COMMUNICATION

DEVELOPMENT OF THE INTERACTION

Development of the interaction: actively developing the conversation, e.g. by saying more than the minimum in response to the written or visual stimulus, or to something the other candidate/interlocutor has said, or by proactively involving the other candidate with a suggestion or question about further developing the topic (e.g. What about bringing a camera for the holiday? or Why's that?).

INITIATING AND RESPONDING

Initiating: starting a new turn by introducing a new idea or a new development of the current topic.

Responding: replying or reacting to what the other candidate or the interlocutor has said.

PROMPTING AND SUPPORTING

Prompting: instances when the interlocutor repeats, or uses a backup prompt or gesture in order to get the candidate to respond or make a further contribution.

Supporting: instances when one candidate helps another candidate, e.g. by providing a word they are looking for during a discussion activity, or helping them develop an idea.

TURN AND SIMPLE EXCHANGE

Turn: everything a person says before someone else speaks.

Simple exchange: a brief interaction which typically involves two turns in the form of an initiation and a response, e.g. questionanswer, suggestion-agreement.

Language specifications

Candidates who are successful in Cambridge English: Preliminary should be able to communicate satisfactorily in most everyday situations with both native and non-native speakers of English.

The following is a list of the language specifications that the *Cambridge English: Preliminary* examination is based on.

INVENTORY OF FUNCTIONS, NOTIONS AND COMMUNICATIVE TASKS

Note that 'talking' is used below to refer to BOTH speaking and writing.

greeting people and responding to greetings (in person and on the phone)

introducing oneself and other people

asking for and giving personal details: (full) name, age, address, names of relatives and friends, etc.

understanding and completing forms giving personal details

understanding and writing letters, giving personal details

describing education, qualifications and skills

describing people (personal appearance, qualities)

asking and answering questions about personal possessions

asking for repetition and clarification

re-stating what has been said

checking on meaning and intention

helping others to express their ideas

interrupting a conversation

starting a new topic

changing the topic

resuming or continuing the topic

asking for and giving the spelling and meaning of words

counting and using numbers

asking and telling people the time, day and/or date

asking for and giving information about routines and habits

understanding and writing diaries and letters giving information about everyday activities

talking about what people are doing at the moment

talking about past events and states in the past, recent activities and completed actions

understanding and producing simple narratives

reporting what people say

talking about future or imaginary situations talking about future plans or intentions making predictions

identifying and describing accommodation (houses, flats, rooms, furniture, etc.)

buying and selling things (costs, measurements and amounts)

talking about food and meals

talking about the weather

talking about one's health

following and giving simple instructions understanding simple signs and notices

asking the way and giving directions

asking for and giving travel information

asking for and giving simple information about places

identifying and describing simple objects (shape, size, weight, colour, purpose or use, etc.)

making comparisons and expressing degrees of difference

talking about how to operate things

describing simple processes

expressing purpose, cause and result, and giving reasons

drawing simple conclusions and making recommendations

making and granting/refusing simple requests

making and responding to offers and suggestions

expressing and responding to thanks giving and responding to invitations giving advice giving warnings and prohibitions

persuading and asking/telling people to do something

expressing obligation and lack of obligation

asking and giving/refusing permission to do something

making and responding to apologies and excuses

expressing agreement and disagreement, and contradicting people

paying compliments

criticising and complaining

sympathising

expressing preferences, likes and dislikes (especially about hobbies and leisure activities)

talking about physical and emotional feelings

expressing opinions and making choices

expressing needs and wants

expressing (in)ability in the present and in the past

talking about (im)probability and (im)possibility

expressing degrees of certainty and doubt

INVENTORY OF GRAMMATICAL AREAS

VERBS

Regular and irregular forms

MODALS

can (ability; requests; permission)

could (ability; possibility; polite requests)

would (polite requests)

will (offer)

shall (suggestion; offer)

should (advice)

may (possibility)

might (possibility)

have (got) to (obligation)

ought to (obligation)

must (obligation)

mustn't (prohibition)

need (necessity)

needn't (lack of necessity)

used to + infinitive (past habits)

TENSES

Present simple: states, habits, systems and processes (and verbs not used in the continuous form)

Present continuous: future plans and activities, present actions

Present perfect simple: recent past with just, indefinite past with yet, already, never, ever; unfinished past with for and since

Past simple: past events

Past continuous: parallel past actions, continuous actions interrupted by the past simple tense

Past perfect simple: narrative, reported speech

Future with going to

Future with present continuous and present simple

Future with will and shall: offers, promises, predictions, etc.

VERB FORMS

Affirmative, interrogative, negative

Imperatives

Infinitives (with and without to) after verbs and adjectives

Gerunds (-ing form) after verbs and prepositions

Gerunds as subjects and objects

Passive forms: present and past simple

Verb + object + infinitive give/take/send/ bring/show + direct/indirect object

Causative have/get

So/nor with auxiliaries

COMPOUND VERB PATTERNS

Phrasal verbs/verbs with prepositions

CONDITIONAL SENTENCES

Type O: An iron bar expands if/when you

Type 1: If you do that again, I'll leave.

Type 2: I would tell you the answer if I knew it.

If I were you, I wouldn't do that again.

SIMPLE REPORTED SPEECH

Statements, questions and commands: say, ask, tell

He said that he felt ill.

I asked her if I could leave.

No one told me what to do.

Indirect and embedded questions:

know, wonder

Do you know what he said?

I wondered what he would do next.

INTERROGATIVES

What, What (+ noun)

Where; When

Who; Whose; Which

How; How much; How many; How often; How

long; etc.

Why

(including the interrogative forms of all

tenses and modals listed)

NOUNS

Singular and plural (regular and irregular

Countable and uncountable nouns with some and any

Abstract nouns

Compound nouns

Complex noun phrases

Genitive: 's and s'

Double genitive: a friend of theirs

PRONOUNS

Personal (subject, object, possessive)

Reflexive and emphatic: myself, etc.

Impersonal: it, there

Demonstrative: this, that, these, those

Quantitative: one, something, everybody, etc.

Indefinite: some, any, something, one, etc.

Relative: who, which, that, whom, whose

DETERMINERS

a + countable nouns

the + countable/uncountable nouns

ADJECTIVES

Colour, size, shape, quality, nationality

Predicative and attributive

Cardinal and ordinal numbers

Possessive: my, your, his, her, etc.

Demonstrative: this, that, these, those

Quantitative: some, any, many, much, a few,

a lot of, all, other, every, etc.

Comparative and superlative forms

(regular and irregular):

(not) as . . . as, not . . . enough to, too . . . to

Order of adjectives

Participles as adjectives

Compound adjectives

ADVERBS

Regular and irregular forms

Manner: quickly, carefully, etc.

Frequency: often, never, twice a day, etc.

Definite time: now, last week, etc.

Indefinite time: already, just, yet, etc.

Degree: very, too, rather, etc.

Place: here, there, etc.

Direction: left, right, along, etc.

Sequence: first, next, etc.

Sentence adverbs: too, either, etc.

Pre-verbal, post-verbal and end-

position adverbs

Comparative and superlative forms

(regular and irregular)

PREPOSITIONS

Location: to, on, inside, next to, at (home). etc.

Time: at, on, in, during, etc.

Direction: to, into, out of, from, etc.

Instrument: by, with

Miscellaneous: like, as, due to, owing to, etc.

Prepositional phrases: at the beginning of, by means of, etc.

Prepositions preceding nouns and adjectives: by car, for sale, at last, etc.

Prepositions following (i) nouns and adjectives: advice on, afraid of, etc. (ii) verbs: laugh at, ask for, etc.

CONNECTIVES

and, but, or, either . . . or

when, while, until, before, after, as soon as

because, since, as, for so that, (in order) to

so, so . . . that, such . . . that

if, unless

although, while, whereas

Note that students will meet forms other than those listed above in *Cambridge English: Preliminary*, on which they will not be directly tested.

TOPICS

Clothes

Daily life

Education

Entertainment and media

Environment

Food and drink

Free time

Health, medicine and exercise

Hobbies and leisure

House and home

Language

People

Personal feelings, experiences and opinions

Personal identification

Places and buildings

Relations with other people

Services

Shopping

Social interaction

Sport

The natural world

Transport

Travel and holidays

Weather

LEXIS

The Cambridge English: Preliminary and Cambridge English: Preliminary for Schools examinations include items which normally occur in the everyday vocabulary of native speakers using English today.

Candidates should know the lexis appropriate to their personal requirements, for example, nationalities, hobbies, likes and dislikes.

Note that the consistent use of American pronunciation, spelling and lexis is acceptable in *Cambridge English: Preliminary* and *Cambridge English: Preliminary for Schools*

A list of vocabulary that could appear in the *Cambridge English: Preliminary* and *Cambridge English: Preliminary for Schools* examinations is available on our website:

www.cambridgeenglish.org/exams/ preliminary/preparation

The list does not provide an exhaustive list of all the words which appear in *Cambridge English: Preliminary* and *Cambridge English: Preliminary for Schools* question papers and candidates should not confine their study of vocabulary to the list alone.

INTERNATIONAL ENGLISH

English is used in a wide range of international contexts. To reflect this, candidates' responses to tasks in Cambridge English exams are acceptable in all varieties and accents of English, provided they do not interfere with communication. Materials used feature a range of accents and texts from English-speaking countries, including the UK, North America and Australia. US and other versions of spelling are accepted if used consistently.

Cambridge English: **Preliminary Glossary**

ANSWER SHEET

the form on which candidates record their responses.

ASSESSOR

the Speaking test examiner who assigns a score to a candidate's performance, using analytical criteria to do so.

CLOZE TEST

a type of gap-filling task in which whole words have been removed from a text and which candidates must replace.

COHERENCE

language which is coherent is well planned and clear, and all the parts or ideas fit well so that they form a united whole.

COLLABORATIVE TASK

the opportunity in the Speaking test for the candidates to engage in a discussion and work together towards a negotiated outcome of the task set.

DISCOURSE

written or spoken communication.

GAP-FILLING ITEM

any type of item which requires the candidate to insert some written material - letters, numbers, single words, phrases, sentences or paragraphs - into spaces in the text. The response may be supplied by the candidate or selected from a set of options.

GIST

the central theme or meaning of the text.

IMPEDING ERROR

an error which prevents the reader from understanding the word or phrase.

INTERLOCUTOR

the Speaking test examiner who conducts the test and makes a global assessment of each candidate's performance.

ITEM

each testing point in a test which is given a separate mark or marks.

KEY

the correct answer to an item.

LEXICAL

adjective from lexis, meaning to do with vocabulary.

LONG TURN

the opportunity in the Speaking test for a candidate to talk uninterrupted for a period of time, enabling them to produce an extended piece of discourse.

LOZENGE

the space on the mark sheet which candidates must fill in to indicate their answer to a multiple-choice question.

MULTIPLE CHOICE

a task where candidates are given a set of several possible answers of which only one is correct.

MULTIPLE MATCHING

a task in which a number of questions or sentence-completion items, generally based on a reading text, are set. The responses are provided in the form of a bank of words or phrases, each of which can be used an unlimited number of times.

OPENING AND CLOSING FORMULAE

the expressions, either formal or informal, that are usually used to open and close letters, e.g. Dear Maria . . . With best wishes from . . ., or Dear Mr Dakari . . . Yours sincerely

OPTIONS

the individual words in the set of possible answers for a multiple-choice item.

PARAPHRASE

to give the meaning of something using different words.

PRETESTING

a stage in the development of test materials at which items are tried out with representative samples from the target population in order to determine their difficulty.

PROMPT SENTENCE

the complete sentence given as the opening or closing line of a story in Cambridge English: Preliminary Writing Part 3

REFERENCING

the technique of using 'referents'.

REFERENT

a word or term that refers to another person, place, etc.

REGISTER

the tone of a piece of writing. The register should be appropriate for the task and target reader, e.g. a letter of application is written in a formal register.

RUBRIC

the instructions to an examination question which tell the candidate what to do when answering the question.

TARGET READER

the intended recipient of a piece of writing. It is important to ensure that the effect of a written task on a target reader is a positive one.

Acronyms

ALTE

The Association of Language Testers in Europe.

CEFR

Common European Framework of Reference for Languages.

EFL

English as a Foreign Language.

English for Speakers of Other Languages.

University of Cambridge Local Examinations Syndicate.

Additional sample papers

(digital version only)

Click below to skip to the paper you need.

PAPER 1:	
Reading and Writing	
Sample paper	
Answer key	84
For full details of the Reading and Writing paper see page 7	
PAPER 2:	
Listening	
Sample paper	85
Transcript	91
Answer key	95
For full details of the Listening paper see page 37	
PAPER 3:	
Speaking	
Sample paper	96
For full details of the Speaking paper see page 52	

Reading

Part 1

Questions 1 - 5

Look at the text in each question. What does it say? Mark the correct letter **A**, **B** or **C** on your answer sheet.

Example:

n



- **A** Andy would prefer to go sailing with Julia on Saturday rather than on Sunday.
- **B** Andy can go sailing with Julia on Friday if she's not free on Saturday.
- **C** Andy wants to go sailing with Julia on both Saturday and Sunday if possible.

Answer:



1

Sarah,
There's an offer at the computer game-store. If you hand in old games, you'll get cash now or a special ticket for money off next month's new ones.
Tom

The note tells Sarah she

- **A** can buy new games now at a special price.
- B can get new and used games in the current
- **C** can sell her used games to the shop.

2

Wanted:

babysitter for regular work, two evenings per week -generally Monday and Wednesday, but this could change in future. Own transport essential; call Sue to discuss duties and pay details. The advertisement says

- **A** the babysitter should call Sue about weekly transport to her house.
- **B** the jobs the babysitter is responsible for will change each week.
- **C** the babysitter might work on different days each week.

3

Due to staff holidays, shop closes early on weekdays during August; Saturdays as normal.

- **A** The shop is closed during some weekdays in August due to holidays.
- **B** The shop's opening hours are different on Monday to Friday in August.
- **C** The shop is closing at different times at weekends in August.

Gym changing rooms
Place personal items
in lockers.
Staff will remove
anything on floor.

- A If staff find items on the floor, they will put them away in a locker.
- **B** You must only leave belongings in the areas provided.
- C Lockers are regularly checked by staff.

5

Museum Café
These tables are for
customers only.
Follow signs for picnic
areas.

- A You should take all food to the special picnic area
- **B** You can eat picnics in this section of the café.
- **C** You may sit here if you buy something from the café.

Turn over ▶

3

Questions 6 - 10

The people below all enjoy music.

On the opposite page there are descriptions of eight places where people can have different musical experiences.

Decide which place would be the most suitable for the following people.

For questions 6 – 10, mark the correct letter (A – H) on your answer sheet.





Joe's interested in classical music and wants to talk to professional musicians about their work. He'd like to find out more about classical instruments, and actually play some music.





Will wants to learn to play some of his favourite band's songs, and to know how his favourite singers create their own special sound. He'd like to try out some different instruments.

8



Jess loves watching spectacular concerts with fantastic dancers, and wants to feel some of the atmosphere of a big musical event. She'd like to see performances by famous people she's heard about.



James likes exploring the personal backgrounds of his favourite bands, and also the stories behind their well-known songs. He has his own band, and wants some advice about performing live on stage.

10



Zoe likes listening to all sorts of pop music, and wants a fun way to learn various dance styles. She'd like to bring something home to show her friends what she's learnt during her visit.

4

Musical experiences

A The Core

This is the place for musical history. You'll learn where your favourite singers and musicians grew up and discover the processes involved in writing famous songs and producing the videos. Find out about their journey to fame, and get some tips on what makes a good concert! There's all you ever wanted to know about famous musicians!

C WorldScene

For one month only, experience the amazing sights and sounds of the WorldScene band, a large international group of traditional musicians and dancers. You'll experience music and dance styles never heard or seen before in this country. Book a ticket to meet the musicians, talk about their experiences and get some new ideas!

E ArchivedImages

Want to find out about a new band, or just want more information about an old favourite? Visit our collection to find out facts and figures, or see the actual possessions of famous bands and musicians you are interested in. You can actually get to touch things worn on stage at major rock and pop events, and there are plenty of other concert souvenirs.

G Rave-on!

How about learning new skills on the guitar, drums and keyboard by video? Follow the touch-screen instructions to find lessons on each instrument, or search for a song to practise playing along to. Try our Professional Selection, with video clips of band members who will explain the techniques that make their recordings so individual.

B Rhythm-Studio

Get your body moving in the studio and learn to move to rhythms and sounds from the past to now, including Soul and Disco. Learn your steps from our professional onscreen dance instructor, then watch your performance and become the star in your own video recording which you can take away!

D Universe of Sound

Create your own musical experience - record yourself making music with a huge orchestra as they play on the video background screen – you can even download it to disc to take home! You can also learn about violins, flutes, trumpets and many more with our computer demonstrations, and meet real musicians who are present every day.

F Finale

Imagine being in the crowd for amazing performances from the past. Enjoy 3D life-size videos from the stars of yesterday and today. You can experience the excitement of a massive rock stadium, and the sounds, movement and rhythms that created some of the most exciting music ever known.

H Show-in-a-day!

Be a star singer or dancer for the day in a one-time-only special performance! Experts in international music and dance styles will train you, and costumes provided for the performance help create a really special, individual show. Get your friends and family to come and see you perform, as no videoing or photography is allowed.

Questions 11 - 20

Look at the sentences below about two wildlife filmmakers. Read the text on the opposite page to decide if each sentence is correct or incorrect. If it is correct, mark A on your answer sheet. If it is not correct, mark **B** on your answer sheet.

- Richard and Sonia's most recent film compared lions' behaviour in different parts of Africa.
- It was Richard and Sonia's idea to set up a special project to research the lions in Africa. 12
- Meeting each other as students was the start of Sonia developing a new interest. 13
- 14 Sonia's parents encouraged her to discover the natural environment around her childhood home.
- They agree that an uncomfortable working environment is the worst part of their job. 15
- They have different ideas about what is the most enjoyable part of their job. 16
- 17 They found people with fewer opportunities to use technology have a better understanding of geography.
- 18 Richard advises students of wildlife to keep up to date with the most recent filmmaking techniques.
- Sonia suggests that some modern technology can make the type of work they do harder. 19
- 20 The couple believe that people must act quickly to prevent wildlife from disappearing.

Wildlife Filmmakers

Richard and Sonia Muller make documentaries about wildlife, particularly dangerous animals, like the big cats found in Africa. Film-making for them is a way to bring the message of the importance of understanding wildlife to international audiences, with their last film, Staying Alive, exploring relationships between lions and other wildlife in one African region. When Richard and Sonia were invited to help with a special project run by a wildlife organisation that was providing information about the falling numbers of big cats, especially lions, they immediately agreed to take part.

Richard grew up near a wildlife park and as a child was keen on filming what he saw. The couple were introduced at university in Cape Town, and quickly realised how much they had in common. They were both curious about the natural world and Sonia soon discovered a similar talent for filmmaking. As a child in South Africa Sonia often ran off alone to explore the wild areas surrounding her home, despite her parents' fears.

When asked what they found hardest about their work, Sonia and Richard have the same answer - leaving an area and finishing a project. Sonia adds that the hours required can be hard, and things like the heat, dust, and bugs make it very tiring. The excitement of her work comes from not knowing what will happen, perhaps even discovering something new for science, while Richard takes most interest in spending time with individual animals, getting to know their character.

The pair visit schools around the world, and notice that students with access to lots of information don't always have as much understanding about geography as students in countries where access is limited. "Students without the internet constantly available actually look at maps, they want to find out where they are and often end up with a better idea of place," Richard says. A major part of their work is explaining to students the importance of a fuller understanding of various environments by studying the climate, animals and culture of a specific location.

If you'd like a similar career, Richard suggests studying various different areas of biology, rather than learning about the latest filmmaking technology, as an understanding of the natural world will last forever. The couple also give general advice for those wanting to help protect the environment. Sonia explains that it's important to allow yourself to concentrate. "Turning off personal electronic items gets you closer to the natural world," she says. "You can watch nature, instead of listening for your mobile phone." Most importantly they agree that if urgent action isn't taken, more animals might be lost. However, the fact that more teenagers are getting involved offers some hope for the future.

Questions 21-25

Read the text and questions below. For each question, mark the letter next to the correct answer A, B, C or D on your answer sheet.

My Job at a Summer Camp, by Charlie Rose

Every year I work at a summer camp for kids and I really enjoy seeing the children do things they never thought they could do. Nearly all the kids know how to swim and play table-tennis before they come, but things like rock climbing are new experiences for most. Some of them are very nervous, but after a bit of encouragement, they agree to try and they all get to the top in the end, which makes them feel great.

The kids stay several weeks and some do miss home. You might expect it to be the really young ones who feel like that the most but it's actually the ten- to thirteen-year-olds. We don't let them use their mobile phones all the time. First we tell them they can phone home after lunch. Then when they ask again, usually after dinner, we say it's a bit too late to phone and suggest doing it the next day. Most children are fine in a couple of days and at the end of their stay, it's amazing how many come and thanks us because they have had a great time.

It's not just the children who get lonely. We get parents who are on the phone the whole time, asking how their child is getting on, which is quite unnecessary. Often their son or daughter will be busy, playing games or doing something else, so we have to tell parents to ring back another time.

Some kids arrive dressed in smart, designer, new clothes and they sometimes argue when we tell them to change into something they won't mind getting dirty, but before long they realise what we mean.

- 21 What is the writer trying to do in this text?
 - A describe how children make friends at a summer camp
 - suggest how parents should choose a summer camp for children
 - explain what it is like for children at a summer camp
 - advise children how to behave at a summer camp
- What does the writer say about rock climbing at the camp?
 - A Some children already know how to do it.
 - **B** Some children prefer to swim or play table-tennis.
 - Some children refuse to take part.
 - **D** Some children find it more enjoyable than they expected to.

A The youngest ones find it hard to be away from home. B They complain if they cannot phone their parents. C They miss meal times with their parents. D They seem grateful for their experience here. 24 What does the writer think about some parents? A They should visit their children instead of phoning them. B They don't need to keep on phoning the camp. C They shouldn't allow their children to bring phones to camp. D They need to be reminded to phone their children. 25 Which postcard might a child at the camp send home? A I was annoyed when they suggested I put on old jeans, but I guess they were right. B It's so unfair that everyone else can use their mobile phone, but they won't let me use mine. C I've made some good friends but we're all bored because there isn't much to do here. D I was really frightened every time we went rock climbing, so they let me do something else instead.		hat surprises the writer about the children who stay at the camp?
C They miss meal times with their parents. D They seem grateful for their experience here. 24 What does the writer think about some parents? A They should visit their children instead of phoning them. B They don't need to keep on phoning the camp. C They shouldn't allow their children to bring phones to camp. D They need to be reminded to phone their children. 25 Which postcard might a child at the camp send home? A I was annoyed when they suggested I put on old jeans, but I guess they were right. B It's so unfair that everyone else can use their mobile phone, but they won't let me use mine. C I was really frightened every time we went rock climbing, so they let me	Α	The youngest ones find it hard to be away from home.
D They seem grateful for their experience here. 24 What does the writer think about some parents? A They should visit their children instead of phoning them. B They don't need to keep on phoning the camp. C They shouldn't allow their children to bring phones to camp. D They need to be reminded to phone their children. 25 Which postcard might a child at the camp send home? A I was annoyed when they suggested I put on old jeans, but I guess they were right. B It's so unfair that everyone else can use their mobile phone, but they won't let me use mine. C I was really frightened every time we went rock climbing, so they let me	В	They complain if they cannot phone their parents.
24 What does the writer think about some parents? A They should visit their children instead of phoning them. B They don't need to keep on phoning the camp. C They shouldn't allow their children to bring phones to camp. D They need to be reminded to phone their children. 25 Which postcard might a child at the camp send home? A	С	They miss meal times with their parents.
A They should visit their children instead of phoning them. B They don't need to keep on phoning the camp. C They shouldn't allow their children to bring phones to camp. D They need to be reminded to phone their children. 25 Which postcard might a child at the camp send home? A I was annoyed when they suggested I put on old jeans, but I guess they were right. B It's so unfair that everyone else can use their mobile phone, but they won't let me use mine. C I've made some good friends but we're all bored because there	D	They seem grateful for their experience here.
B They don't need to keep on phoning the camp. C They shouldn't allow their children to bring phones to camp. D They need to be reminded to phone their children. 25 Which postcard might a child at the camp send home? A	24 W	hat does the writer think about some parents?
C They shouldn't allow their children to bring phones to camp. D They need to be reminded to phone their children. 25 Which postcard might a child at the camp send home? A I was annoyed when they suggested I put on old jeans, but I guess they were right. B It's so unfair that everyone else can use their mobile phone, but they won't let me use mine. C I was really frightened every time we went rock climbing, so they let me	Α	They should visit their children instead of phoning them.
D They need to be reminded to phone their children. 25 Which postcard might a child at the camp send home? A I was annoyed when they suggested I put on old jeans, but I guess they were right. B It's so unfair that everyone else can use their mobile phone, but they won't let me use mine. C I was really frightened every time we went rock climbing, so they let me	В	They don't need to keep on phoning the camp.
A I was annoyed when they suggested I put on old jeans, but I guess they were right. B I 've made some good friends but we're all bored because there into the post of the	С	They shouldn't allow their children to bring phones to camp.
I was annoyed when they suggested I put on old jeans, but I guess they were right. D I've made some good friends but we're all bored because there is not because there is not because the me is not	D	They need to be reminded to phone their children.
I've made some good friends but we're all bored because there ire() much be all beautiful bored. I was really frightened every time we went rock climbing, so they let me		suggested I put on old else can use their

Questions 26 - 35

Read the text below and choose the correct word for each space. For each question, mark the correct letter A, B, C or D on your answer sheet.

Example:

0	Α	hope	В	decide	С	want	D	expect
Ansu	ver:	0 A B C D						

San Francisco

Whatever you (0) for from a visit to San Francisco in the USA, you won't be disappointed. The hills are just as steep as you imagined they would be, and the Golden Gate Bridge is just as spectacular. It's no (26) then that the city is among the world's (27) tourist destinations. (28) many people live there, San Francisco (29) more like a small town than a city of more than 4 million people. Its (30) on the water, its parks, and its hills all (31) that you can never see further than a few blocks. One of the most (32) trips is a drive across the Golden Gate Bridge. This is a journey (33) should be saved for a sunny day so that you can (34) the fantastic view, and Golden Gate Park has wonderful gardens, (35) addition to being great for a picnic.

26	A	guess	В	excuse	С	question	D	surprise
27	A	complete	В	top	С	proper	D	full
28	A	Although	В	Besides	С	Unless	D	Despite
29	A	shows	В	fits	С	seems	D	makes
30	A	location	В	point	С	landscape	D	scene
31	A	allow	В	mean	С	let	D	intend
32	A	amazed	В	popular	С	interested	D	positive
33	A	who	В	where	С	which	D	what
34	A	admire	В	approve	С	accept	D	attract
35	Α	in	В	as	С	on	D	by

Writing

Part 1

Questions 1 - 5

Here are some sentences about a popular restaurant. For each question, complete the second sentence so that it means the same as the first.

Use no more than three words.

Write only the missing words on your answer sheet.

You may use this page for any rough work.

Examp	ple:
0	Restaurant Nicole is popular because of its central location.
	Restaurant Nicole is popular because it is situated in of town.
Answe	or: 0 the centre
1	Restaurant Nicole opened five years ago.
	Restaurant Nicole has open for five years.
2	Restaurant Nicole can take groups of a maximum of thirty people.
	Restaurant Nicole can take groups of up thirty people.
3	The chef creates special menus at certain times of year.
	Special menus by the chef at certain times of year.
4	Some guests like to listen to live music during their meal.
	Some guests enjoy to live music during their meal.
5	Customers often ask if the restaurant has any vegetarian dishes.
	Customers often want to know if are any vegetarian dishes at the restaurant.

Question 6

Your friend, Chris, has invited you to a special party which he is organising for your college teacher.

Write an email to Chris. In your email, you should


- accept the invitation
- suggest how you could help Chris prepare for the party
- ask Chris for some ideas for a present for your teacher.

Write 35 - 45 words on your answer sheet.

Write an answer to one of the questions (7 or 8) in this part. Write your answer in about 100 words on your answer sheet. Tick the box (Question 7 or Question 8) on your answer sheet to show which question you have answered.

Question 7

This is part of a letter you receive from your penfriend.



I have to give a presentation to my English class about either a successful sportsperson or a musician from your country. Who should I choose? What information could I include?

- Now write a letter answering your friend's questions.
- Write your letter in about 100 words on your answer sheet.

Question 8

- Your English teacher has asked you to write a story.
- Your story must begin with this sentence:

Tim felt angry as he got off the train.

Write your story in about 100 words on your answer sheet.

Answer key

READING

Q	Part 1
1	С
2	С
3	В
4	В
5	С

Q	Part 2
6	D
7	G
8	F
9	А
10	В

Q	Part 3
11	В
12	В
13	А
14	В
15	В
16	А
17	А
18	В
19	А
20	А

Q	Part 4
21	С
22	D
23	D
24	В
25	А

Q	Part 5
26	D
27	В
28	А
29	С
30	А
31	В
32	В
33	С
34	А
35	А

WRITING PART 1

Q	Part 1 ACCEPT
1	has been
2	to
3	are created
4	listening
5	there

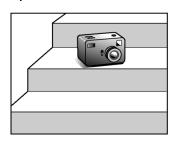
Questions 1 - 7


There are seven questions in this part.

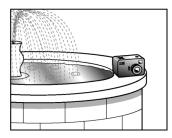
For each question there are three pictures and a short recording.

Choose the correct picture and put a tick (\checkmark) in the box below it.

Example: Where did the man leave his camera?









A **✓**

В

Where will the women meet tomorrow?







В

С

When will the man go to see the dentist?








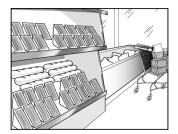
В

С

Where are they at the moment?








В

С

Where did the man stay on holiday?








В

С

Who is the man going to work with?








В


3

С

6 Where is the boy at the moment?







В

С

Which goods are reduced in price in the store now?







В

С

В	In Peter's first book, the story takes place in	Α	a country which he's recently been to.	
	place III	B C	a country where he lived as a child. the country where he was born.	
	When Peter first went to England, he	A	grandfather.	
	visited his	В	uncle and aunt.	
		С	cousins.	
0	Peter spends most of his year	A	near the beach.	
		В	in a city.	
		С	at his farm.	
1	What problem did Peter have in the	A	His vehicle broke down.	
	desert?	В	He didn't have enough water.	
		С	He was frightened by an animal.	
2	In his spare time, Peter usually	Α	goes to the cinema.	
		В	gets together with friends.	
		С	does photography.	
3	What does Peter want to do in the future?	A	publish another novel	
	iuture!	В	write a history book	
		С	spend more time travelling	
		5	Tue	n over ▶

Questions 14-19

You will hear a radio announcement about weekend activities in Fishport. For each question, fill in the missing information in the numbered space.

WEEKEND ACTIVITIES IN FISHPORT

YOUR CHOICE OF ACTIVITIES

• BIRD ISLAND WALK – 10.00 a.m.

Don't forget to take your (14) with you

GUITAR DAY

Will be held in the (15) Centre

● PLAZA CINEMA – 2.30 p.m.

A programme of (16) films for all the family

• CYCLE RACE

This year's route is through the (17)

● GREEN STREET THEATRE – 3.00 p.m.

`The Long **(18)**' – a play for children

• CAMFORD CASTLE – open all day

Display of (19) used in medicine

Questions 20-25

Look at the six sentences for this part. You will hear a boy, lan, and a girl, Sally, talking about cooking. Decide if each sentence is correct or incorrect.

Decide if each sentence is correct or incorrect. If it is correct, put a tick (\checkmark) in the box under **A** for **YES**. If it is not correct, put a tick (\checkmark) in the box under **B** for **NO**.

		A YES	B NO
20	Sally knows that lan is an excellent cook.		
21	Sally is happy to eat less meat than she used to.		
22	lan learned about cooking by watching other people.		
23	lan and Sally agree that schools should offer more cooking classes.		
24	Sally is willing to pay more for dishes that are already prepared.		
25	Ian suggests that simple recipes are best.		

Transcript

There are four parts to the test. You will hear each part twice. For each part of the test there will be time for you to look through the questions and time for you to check your answers.

Write your answers on the question paper. You will have 6 minutes at the end of the test to copy your answers onto the answer sheet.

The recording will now be stopped.

Please ask any questions now, because you must not speak during the test.

__ *** __

Now open your question paper and look at Part 1.

There are seven questions in this part. For each question there are three pictures and a short recording. Choose the correct picture and put a tick in the box below it.

Before we start, here is an example.

Where did the man leave his camera?

Oh no! I haven't got my camera! Man:

Woman: But you used it just now to take a photograph of

the fountain.

Man: Oh I remember, I put it down on the steps while

I put my coat on.

Woman: Well, let's drive back quickly - it might still

be there.

The first picture is correct so there is a tick in box A.

Look at the three pictures for Question 1 now.

Now we are ready to start. Listen carefully. You will hear each recording twice.

1: Where will the women meet tomorrow?

Man: Hi, Fran. Would you like to help me choose

something to wear to my sister's wedding? We could meet at the dress shop by the bridge

tomorrow.

Didn't you know? It closed last month. What Woman:

> about the department store? They have lovely clothes. You could get some shoes there as well. And when you've got everything, we can have a

cup of coffee together in the café.

Man: Great idea. I'll see you at the main entrance

at 11.

Woman: OK, see you then.

Now listen again.

2: When will the man go to see the dentist?

Man: Oh hello, is that the dentist's? It's Jim Goldsmith

calling. Could I change my appointment, please? I can't come on November 11th, I'm afraid.

Woman: OK, Mr Goldsmith. How about the 18th at 10.30

in the morning?

Well, I'd prefer an afternoon appointment, Man:

please. Have you got anything on the 21st?

Woman: I'm sorry - we're fully booked that day. The

morning appointment is the only one free.

Oh, okay then. I'll take that. Man:

Now listen again.

3: Where are they at the moment?

Woman: So what shall we do when we're finished here?

Man: Oh, let's have a swim. After that walk in the park

I really need to cool down.

Woman: Well, it's quite a long way to the swimming pool,

and anyway, we've still got some more shopping

to do.

Man: All right, let's get something for lunch

> while we're in here, then. How about these sandwiches? We'd better eat before we go

swimming ...

Now listen again.

4: Where did the man stay on holiday?

Woman: How was your camping holiday this year, Joe?

Did you get washed away in all that rain?

Man: When we got there the campsite was

> closed because of flooding, which was a disappointment. But we were really lucky - the holiday company offered us a cottage instead

for the same price.

Woman: So what was that like?

Man: It was great. There was a five star hotel nearby

> and they let us use the swimming pool if we wanted to. It was much more comfortable than

camping.

Now listen again.

5: Who is the man going to work with?

Man: As part of my course in social management, I

need to get some social-work experience. Can

you help?

Woman: Sure, let me see ... There's a youth centre,

> they're looking for someone to teach tabletennis on Thursday evenings. That's indoors. Then there's the day centre for pre-school

kids. They're looking for an afternoon helper on Wednesdays. Or there's a riding school for the disabled, where they're always looking for people to accompany them at the weekend.

Man:

Well, the best time for me is weekday afternoons, I have no classes then.

Now listen again.

6: Where is the boy at the moment?

Hi, it's Joe here. I'm just calling to say I'm afraid I'm going to be a bit late. I've been at college all afternoon working on my history project. It's really hard, and I still haven't finished it! Anyway, I'm on my way, but my bus is taking ages to get here. All the other buses have gone past, but there's no sign of mine! Hope to see you soon, anyway. Bye!

Now listen again.

7: Which goods are reduced in price in the store now?

Good morning customers. We have some great bargains in the store for you today, so don't miss out! Have a look in our electrical goods department. We've got the latest TVs at what we believe are the lowest prices in town – as always! And in menswear we've taken 25% off all our suits until the end of the week, while in the kitchen department you'll find the latest designs in frying pans – just in for the new season, at our usual low prices!

Now listen again.

That is the end of Part 1.

Now turn to Part 2, Questions 8 to 13.

You will hear an interview with a writer called Peter Taylor.

For each question put a tick in the correct box.

You now have 45 seconds to look at the questions for Part 2.

Now we are ready to start. Listen carefully. You will hear the recording twice.

Int: Tonight I'm delighted to welcome the writer, Peter

Taylor ...

Peter: Good evening.

Int: Peter. Your books are all set in different countries,

aren't they?

Peter: Yes. Well, I was born in South Africa and I still live there. Everything in my novels happens in countries

I know. I began by writing a novel about a family living in Kenya – I spent a couple of years there when I was growing up. My most recent book was about Morocco; I spent several months there last year

Int: I see ... so when did you first visit England?

Peter: My grandfather was English; he died when I was a baby, and my father always wanted to take me to his home town. So when I was 15, we flew to England. We stayed with some cousins I'd never met before, and then we went sightseeing. The next time we went to Europe, we visited an aunt and uncle in France.

Int: So where do you live exactly?

Peter: For about nine months of the year, I live on my farm which is about 50 kilometres from the city of Cape Town. The rest of the time I'm travelling, which I do enjoy, or relaxing at our holiday house on the beach, which is great.

Int: Your books are all adventure stories, Peter. Has anything really dangerous ever happened to you?

Peter: Well, I've had a few interesting experiences with animals! But the worst thing was definitely when I was driving along a desert road and my car suddenly stopped and wouldn't start again. Fortunately I had plenty of water with me because it was two days before someone came past and rescued me.

Int: Sounds very frightening ... What about relaxing, Peter? What do you do apart from writing all day?

Peter: Well, I actually find it hard to relax, so you'll rarely find me sitting down looking at films on TV or something. I'm pretty sociable, and I know lots of people, so I usually arrange to do something with them. One of them's a photographer, and he's tried to get me interested too – it's not really for me though.

Int: Great. And what about the future? Do you have any special plans?

Peter: Well, I'm lucky to have had such an interesting life. I've travelled all over the world, and there aren't many places I still want to visit. My main aim is in fact to write the history of my local area. I've decided to stop writing novels because I want to do something different.

Int: Good luck with that. Thanks very much Peter.

Now listen again.

That is the end of Part 2.

__ *** __

Now turn to Part 3, Questions 14 to 19.

You will hear a radio announcement about weekend activities in Fishport.

For each question, fill in the missing information in the numbered space.

You now have 20 seconds to look at Part 3.

Now we are ready to start. Listen carefully. You will hear the recording twice.

Announcer: This is Radio Wessex, bringing you the best in fun and entertainment on Saturday. We've got a whole programme of events for you in and around Fishport.

> Do you like walking? Why not join a walk round Bird Island with a guide, starting at 10 o'clock. It's important to bring boots because the sea-shore's too wet for trainers.

Then there's the Guitar Day in Fishport. This was going to be held at the Music Centre, but it will now take place in the Arts Centre which is much bigger. It's a chance you shouldn't miss if you play the guitar.

What about a film? Or in fact, several? At 2.30 the Plaza Cinema is showing a programme of your favourite cartoon films. This is sure to be a great afternoon for the whole family. Then, later in the evening, there's a weekend festival of French films - the first starts at 8.00 p.m.

Are you keen on cycling? If so, you'll probably remember the exciting race round the lake last year when 500 cyclists took part. This year, the route takes you through the forest - more information from the Fishport Town Hall.

Or perhaps you prefer the theatre. Well, at the Green Street Theatre there's a performance of a modern play for children. It's called 'The Long Journey', and it's about a young boy's adventures as he travels across the world with his family. That's at 3.00 p.m.

For a real adventure, Camford Castle's open today and you can climb its six towers, each with amazing views. On the ground floor you can visit the old kitchens and see an exhibition of plants which were used to make medicine - you'll find that really interesting! Refreshments are also available.

So, no reason to stay at home today!

Now listen again.

That is the end of Part 3.

Now turn to Part 4, Questions 20 to 25.

Look at the six sentences for this part.

You will hear a boy, lan, and a girl, Sally, talking about cooking.

Decide if each sentence is correct or incorrect. If it is correct, put a tick in the box under A for YES. If it is not correct, put a tick in the box under B for NO.

You now have 20 seconds to look at the questions for Part 4.

Now we are ready to start. Listen carefully. You will hear the recording twice.

lan: Hi Sally. I'm just going to the supermarket to buy something to cook tonight. Would you like to come round for a meal?

Sally: Great! I've always wanted to find out whether you're as good a cook as everyone says! What's on the menu for tonight then?

lan: Well, two of the people in my house are vegetarian, so it'll be meat-free. Is that OK?

Sally: Yeah, sure. I've never actually stopped eating meat but I prefer to eat other things, and at college it's much easier to do that. When I was at home, I always ate everything my Mum or Dad had cooked, but we had so much meat.

lan: My parents were the same, though I didn't mind because I like eating meat, especially dishes with lamb.

Sally: Did your parents teach you how to cook?

lan: Not really, my Mum was never very keen on letting me work in the kitchen! What made the difference for me was when I had a Saturday job in a restaurant kitchen - looking at what the chefs did there was amazing. I hardly did any cooking at school and I really think more time should be spent on it.

Sally: But there just aren't enough hours in the school week, lan, and I think other subjects are more important. Anyway, you don't need to know much about cooking. I just get pasta meals or buy something else that can go straight in the oven.

lan: But that's really expensive!

Yeah, but it's convenient, isn't it, so you should Sally: expect higher prices.

The thing is, Sally, you don't need expensive lan: ingredients or detailed instructions to make something really special. It's more important to really care about what you're preparing. I'll show you how tonight!

Sally: [Laughs] I'm feeling hungry already!

Now listen again.

That is the end of Part 4.

You now have 6 minutes to check and copy your answers onto the answer sheet.

You have one more minute.

That is the end of the test.

Answer key

LISTENING

Q	Part 1
1	В
2	В
3	С
4	В
5	В
6	В
7	А

Q	Part 2
8	В
9	С
10	С
11	A
12	В
13	В

Q	Part 3
14	BOOTS
15	ART(S)
16	CARTOONS
17	FOREST
18	JOURNEY
19	PLANTS

Q	Part 4
20	В
21	А
22	А
23	В
24	А
25	A

Preliminary English Test Speaking Test

Part 1 (2-3 minutes)

Phase 1 Interlocutor Good morning / afternoon / evening. A/B Can I have your mark sheets, please? (Hand over the mark sheets to the Assessor.) A/B I'm and this is He / she is just going to listen to us. Now, what's your name? Α Thank you. В And what's your name? Thank you. Back-up prompts В Candidate B, what's your surname? How do you write your family How do you spell it? / second name? Thank you. Α And, Candidate A, what's your surname? How do you write your family How do you spell it? / second name? Thank you. (Ask the following questions. Use candidates' names throughout. Ask Candidate A first.) Where do you live / come from? Do you live in ...? Adult students

Do you work or are you a student in ...?

What do you do / study?

(Repeat for Candidate B.)

Do you study English at school?

School-age students

Do you like it?

Thank you.

Have you got a job? What job do you do? / What subject(s) do you study?

Do you have English lessons?

Phase 2 Interlocutor

(Select one or more questions from the list to ask each candidate. Use candidates' names throughout. Ask Candidate B first.)

Back-up prompts

Do you enjoy studying English? Why (not)? Do you like studying English?

Do you think that English will be useful for you in Will you use English in the future?

the future?

What did you do yesterday evening / last Did you do anything yesterday evening /

weekend? last weekend? What?

What do you enjoy doing in your free time? What do you like to do in your free time?

Thank you.

(Introduction to Part 2)

In the next part, you are going to talk to each other.

Speaking Test (City visit)

Part 2 (2-3 minutes)

Examiner Say to both candidates:

I'm going to describe a situation to you.

A young man is going to visit a **city** for the **weekend**, but he **doesn't** enjoy **sightseeing**. Talk together about the different things he could do in the city and say which would be most **fun** for him.

Here is a picture with some ideas to help you.

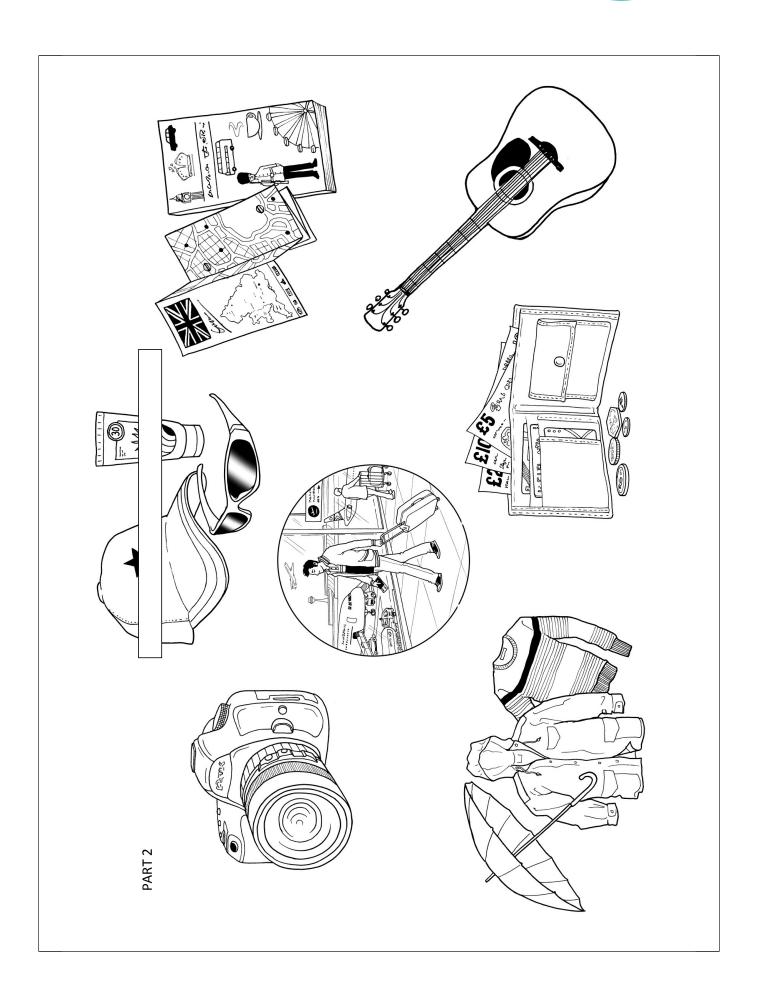
Ask both candidates to look at picture * on page * of the Student's Book and repeat the frame.

I'll say that again.

A young man is going to visit a **city** for the **weekend**, but he **doesn't** enjoy **sightseeing**. Talk together about the different things he could do in the city and say which would be most **fun** for him.

All right? Talk together.

Allow the candidates enough time to complete the task without intervention. Prompt only if necessary.



Speaking Test (Doing things at home)

Part 3 (3 minutes)

Examiner

Say to both candidates:

Now, I'd like each of you to talk on your own about something. I'm going to give each of you a photograph of people doing things at home.

Candidate A, here is your photograph. (Ask Candidate A to look at photo *B on page * of the Student's Book.) Please show it to Candidate B, but I'd like you to talk about it. Candidate B, you just listen. I'll give you your photograph in a moment.

Candidate A, please tell us what you can see in the photograph.

(Candidate A)

Approximately one minute

If there is a need to intervene, prompts rather than direct questions should be used.

Ask Candidate A to close his / her book.

Thank you. (Can I have the booklet please?)

Retrieve Part 3 booklet from Candidate A.

Examiner

Now, Candidate B, here is your photograph. It also shows people doing things at home. (Ask Candidate B to look at photo *C on page * of the Student's Book.) Please show it to Candidate A and tell us what you can see in the photograph.

(Candidate B)

Approximately one minute

Ask the candidates to close their books before moving to Part 4.

Part 4 (3 minutes)

Examiner

Say to both candidates:

Your photographs showed people doing things at home. Now I'd like you to talk together about the things you have to do at home and the things you like doing at


Allow the candidates enough time to complete the task without intervention. Prompt only if necessary.

Thank you. That's the end of the test.

Back-up Prompts

- Talk about the things you have to do at home.
- Talk about the things you like doing at home
- Talk about your favourite room in your home.
- Talk about inviting friends to your home .





PARTS 3 & 4 **A**

Independent user

Basic user

Cambridge English: Preliminary, also known as Preliminary English Test (PET), is at Level B1 of the Common European Framework of Reference for Languages (CEFR) published by the Council of Europe.

Cambridge English: Preliminary is regulated by Ofqual, the statutory regulatory authority for external qualifications in England and its counterparts in Wales and Northern Ireland; for more information, see www.ofqual.gov.uk



Cambridge English Language Assessment 1 Hills Road Cambridge CB1 2EU United Kingdom

cambridgeenglish.org/helpdesk



cambridgeenglish.org/ preliminary



/CambridgeEnglish



/CambridgeEnglishTV



/CambridgeEng

Cambridge English Language Assessment is part of the University of Cambridge. We develop and produce the most valuable range of qualifications for learners and teachers of English in the world. Over 5 million people in 130 countries take our exams every year. Around the world over 20,000 universities, employers, government ministries and other organisations rely on our exams and qualifications as proof of English language ability. Cambridge English exams are backed by the work of the largest dedicated research team of any English language test provider.

Cambridge English Language Assessment - a not-for-profit organisation.

All details are correct at the time of going to print in December 2016.







