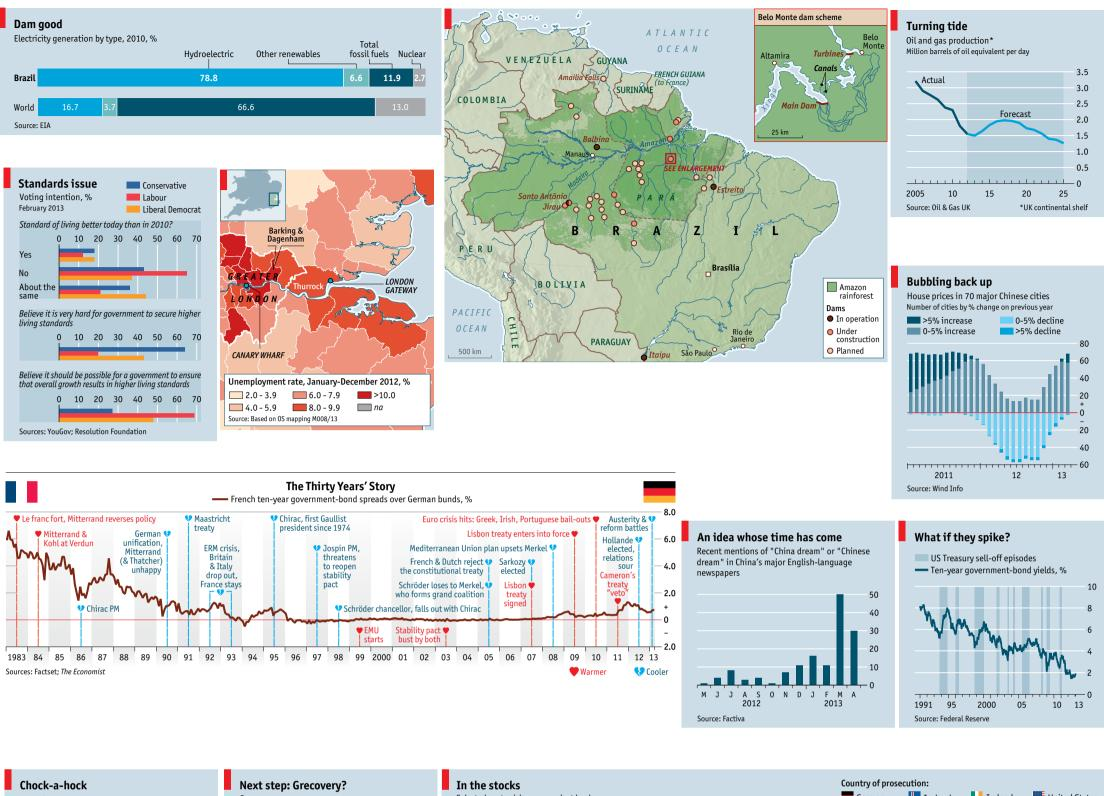
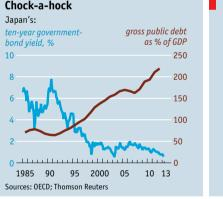


INFOGRAPHIC CONTACT SHEET Issue date: May 4th-May 9th 2013 1/2





Uncecc	
<i>GDP</i> % change on a year earlier	Economic sentiment Jan 2007=100
10	140
5	120
	100
5	80
10 2007 08 09 10	11 12 13 60
Sources: Hellenic Statistical Auth European Commission	hority;

40

Selected post-crisis cases against bankers		Germa	nany 🕂 Iceland 📕 Ireland 💻 United States
Name	Company: former position	Charge(s)	Outcome
Thomas Fischer (+4 others)	WestLB: CEO	Breach of trust	Settled. Fischer paid €150,000, others €295,000
Gerhard Gribkowsky	BayernLB: Chief risk officer & board member	Taking bribes, tax evasion & breach of trust	8.5 years in jail
Stefan Ortseifen	IKB Deutsche Industriebank: CEO	Share-price manipulation	10 months suspended jail sentence, €100,000 fine
Werner Schmidt (+7 others)	BayernLB: CEO	Breach of trust	Trial date not set
Sigurjon Arnason (+5 others)	Landsbanki: <i>CEO</i>	Share-price manipulation	Not guilty plea, trial ongoing
Hreidar Mar Sigurdsson (+8 others)	Kaupthing: CEO	Share-price manipulation	Not guilty plea, trial ongoing
Larus Welding; Gudmundur Hjaltason	Glitnir Bank: CEO; director	Fraud	9 months in jail, with 6 months suspended for 2 years
Sean FitzPatrick	Anglo Irish Bank: chairman	Financial irregularities	Trial likely to start in 2014
Ralph Cioffi; Matthew Tannin	Bear Stearns: Fund managers	Conspiracy, securities fraud & wire fraud	Settled: Cioffi paid \$800,000, Tannin \$250,000; both acquitted of criminal charges
Angelo Mozilo (+2 others)	Countrywide Financial: Chairman & CEO	Securities fraud*	Settled: Mozilo paid \$67.5m, others \$5.65m
Kareem Serageldin (+2 others)	Credit Suisse: Global head of structured-credit trading	Conspiracy to falsify books and records	Pleaded guilty; sentencing due in August†

130

120

110

100

90

80

- 70

12

20 25

0

*Or latest available

France

10 15

-0-

Germany

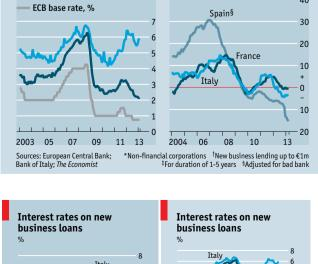
10

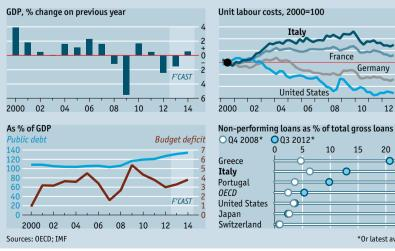
Choked

NFCs'* borrowing rate[†], %: — Italy‡ — France

NFCs'* loans outstanding % change on a year earlier

Italy







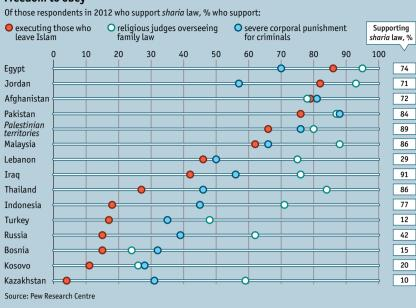
ECB rate 2003 05 07 09 11 13

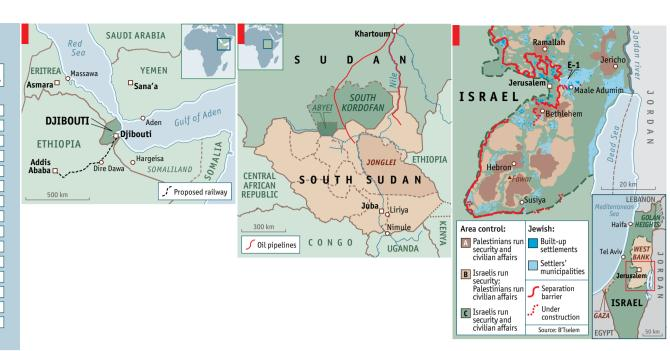


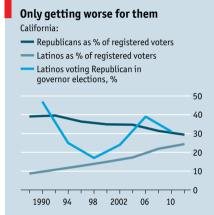


INFOGRAPHIC CONTACT SHEET Issue date: May 4th-May 9th 2013 2/2





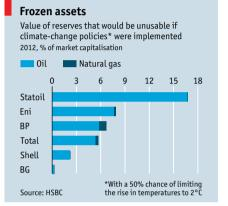




Checking them Change in employm	ent, '					
	20 largest metro-area gains Dec 2007-Dec 2011 Dec 2011-Mar 2013					
	12 9 6 3 - 0 + 3 6					
Houston (TX)						
San Jose (CA)						
Dallas (TX)						
Phoenix (AZ)						
Denver (CO)						
San Francisco (CA)						
San Diego (CA)						
Seattle (WA)						
Baltimore (MD)						
Atlanta (GA)						
Los Angeles (CA)						
Boston (MA-NH)						
Minneapolis (MN-WI)						
New York (NY-NJ-PA)						
Miami <i>(FL)</i>						
Portland (OR-WA)						
Chicago (IL-IN-WI) Washington (DC-VA-MD-WV) Philadelphia (PA-NJ-DE-MD) Detroit (MI)		3				
Source: Bureau of Labo	ur Sta	atistics				

_	
	-





Money, money, mo	ney		
High-grossing musicals, worldwide			
Name (opening date)	Gross reve	evenue, \$bn	
The Phantom of the Opera	* (1986)	5.6	
The Lion King* <i>(1997)</i>		5.0	
Wicked* <i>(2003)</i>		3.0	
Cats <i>(1981)</i>		2.8	
Les Misérables [†] (1985)		2.6	
Mama Mia!* <i>(1999)</i>		2.0	
Miss Saigon† (1991)		1.6	
Beauty and the Beast (19	94)	1.6	
Jersey Boys* <i>(2006)</i>		1.5	
Starlight Express (1984)		1.2	

US newspape Average daily cir Six months ending	culat		3, m	
Print	Dig	ital		
	0	1	2	3
Wall Street Journal				
New York Times				
USA Today				
Los Angeles Times				
New York Daily New	's			
Source: Alliance for A	udited	Media		

TExcludes taxes and commission in some places Source: The Economist

*Still running on Broadway