

FLORIDA BASEBALL 2018 MEDIA SUPPLEMENT

CENERAL INFORMATION

FLORIDA BASEBALL 2018 MEDIA SUPPLEMENT **TABLE OF CONTENTS**

GENERAL INFURMATION	
Quick Facts	
Covering the Gators	2
2018 SEASON PREVIEW	
2018 Florida Roster/Squad Analysis	
Radio/TV Spotting Chart	4
2018 Squad Breakdown	
2018 Schedule	6
Gator Baseball on the Air	7
ALC TA MARK AT COLUMN TO SELECT	8-10
Alfred A. McKethan Stadium at Perry Field \ldots .	
Alfred A. McKethan Stadium at Perry Field Florida Baseball Complex	
Florida Baseball Complex	11
Florida Baseball Complex COACHES AND STAFF	11
COACHES AND STAFF Head Coach Kevin O'Sullivan	11
COACHES AND STAFF Head Coach Kevin O'Sullivan	
Florida Baseball Complex COACHES AND STAFF Head Coach Kevin O'Sullivan. Assistant Coach Craig Bell. Assistant Coach Brad Weitzel	
COACHES AND STAFF Head Coach Kevin O'Sullivan	
COACHES AND STAFF Head Coach Kevin O'Sullivan	
COACHES AND STAFF Head Coach Kevin O'Sullivan. Assistant Coach Craig Bell. Assistant Coach Brad Weitzel Volunteer Assistant Coach Lars Davis. Florida Baseball Support Staff PLAYER PROFILES	

2018 OPPONENTS	
Opponents	1-53
Opponent Contact Directory	. 54
University of Florida Communications Office	. 54
THE SOUTHEASTERN CONFERENCE	
This Is the SEC	. 57
2018 SEC Composite Schedule	-60
2018 SEC & NCAA Tournament Information	61
2017 SEC Standings/Tournament Results	. 62
2017 All-SEC Honors & Awards	. 62
Overall Team Statistics/Batting & Pitching Leaders 63	-64
2017 SEASON IN REVIEW	
Review67	-68
Individual Honors	. 69
Game-by-Game Results	. 70
Final Overall/SEC Statistics7	1-72
Florida's Superlatives/Miscellaneous Statistics/	
Home Run Summary73	3-76

HISTORY	
All-America Honors	79-80
Honors & Awards	81-84
Gators in the SEC Tournament	85
Florida's SEC Tournament Records	86
Gators in the NCAA Tournament	87-88
Florida's NCAA Tournament Records	89
College World Series Teams	90-98
Gators on Draft Day	99-101
Gators in the Major Leagues	102-103
All-Time Letterwinners	
Year-by-Year Records/All-Time Coaching Records	107
Remembering Coach Fuller	108
All-Time Series Records	109
Series History vs. 2018 Opponents	110-118
Year-by-Year Results & Scores/Final Polls	119-133
RECORDS	
Individual & Team Records	135-136
Individual Season Batting, Fielding & Pitching Records	137-138
Single-Season Records by Position	139
Individual Career Records	
Team Season Records	142

FLORIDA BASEBALL OUICK FACTS

GENERAL INFORMATION

Gainesville, Fla. (pop. 124,491) Location: Founded:

Enrollment 53 744 Nickname: Gators Colors:

Orange (PMS 172) & Blue (PMS 287) Affiliation: NCAA Division I

Conference: Southeastern (SEC), Eastern Division

Dr. W. Kent Fuchs (Duke '77) President. Scott Stricklin (Mississippi State '92) Athletics Director: Steve McClain (Syracuse '88) Senior Associate AD:

Baseball Administrator Faculty Representative: Dr. Michael Sagas (Utah '92) Athletics Department Phone: (352) 375-4683 Ticket Office Phone: (352) 375-GoUF, ext. 6800

Athletics Department Website: FloridaGators.com

Gator Baseball on Social Media: Twitter/Instagram/Facebook GatorsBB

BASEBALL STAFF INFORMATION

Kevin O'Sullivan (Virginia '91) O'Sullivan's Career Record/Record at UF: 448-208 (.682)/10 Years Best Time to Contact O'Sullivan: Contact SID Rasphall Office Phone (352) 375-4683, ext. 4457 Assistant Coaches: Craig Bell (UNF '89)

Brad Weitzel (Georgia '83) Volunteer Assistant Coach: Lars Davis (Illinois '15) Athletic Trainer: Ion Michelini (Florida '01) Strength & Conditioning Coordinator: Paul Chandler (Harding '03) Assistant Director of Athletic Equipment: Edmund Boyd (Arkansas '89)

Director of Baseball Operations: Buddy Munroe (Florida '13) Assistant Director of Student Services: Ann Hughes (Washington '78)

Zach Cronin (Florida '17)

Player Development/Data Analysis:

STADIUM INFORMATION

Alfred A. McKethan Stadium at Perry Field Home Field:

Capacity:

Field Dimensions: LF-326, CF-400, RF-321 Alleys: LC-365, RC-375 Surface: Natural Grass

2018 TEAM INFORMATION

2017 Overall Record:

2017 SEC Record (Finish): 21-9 (.700) (SEC Champion) Home Record: 31-10 (.756) (10-5 SEC) 13-7 (.650) (11-4 SEC) Away Record: Neutral Site Record: 8-2 (.800) 2017 Postseason: 2-1 at SEC Tourney

3-1 at NCAA Gainesville Regional 2-1 at NCAA Gainesville Super Regional 5-1 at College World Series (NCAA Champions)

Letterwinners Returning/Lost: Position Starters Returning/Lost: 5/3 Position Players Returning/Lost: 11/6 Pitchers Returning/Lost: 11/5 16 (12 freshmen)





PROGRAM HISTORY

1912 (2018 is 104th season) First Year of Baseball: 2,502-1,556-24 (.616) All-Time Record:

All-Time SEC Record: 994-652-2 (.604, 81 seasons since 1933)

SEC Championships: 14 (last: 2017) SEC Eastern Division Championships: 23 (last: 2017) SEC Tournament Championships: 7 (last: 2015)

SEC Tournament Record: 67-62 (.519) (37 appearances)

NCAA Tournament Record: 108-72 (.600) College World Series Appearances: 11 (last: 2017) College World Series Record: 19-22 (.463) NCAA Super Regional Appearances: 9 (last: 2017) NCAA Super Regional Titles: 7 (last: 2017) NCAA Super Regional Record: 14-7 (.667) NCAA Regional Appearances: 33 (last: 2017) NCAA Regional Titles: 13 (last: 2017) NCAA Regional Record: 75-43 (.636)

MEDIA SUPPLEMENT CREDITS

The 2018 Gator Baseball Media Supplement was written and compiled by the University of Florida Athletics Communications Department.



NIKE is the authentic apparel and footwe of the University of Florida Baseball Progra





COVERING THE GATORS



Dan AppleUF Baseball Contact

The University of Florida Communications Department looks forward to serving the members of the media during the 2018 Gator Baseball season. If you will be attending a game at Alfred A. McKethan Stadium at Perry Field, please take a few moments to review the items of interest appearing below.

Requests for working press space and photographic privileges should be made through the Communications Department. If this publication does not answer your questions or you need further assistance, please contact Dan Apple in the Florida Communications Department via email (DanielA@gators.ufl.edu) or phone (352) 692-6008.

COMMUNICATIONS DEPARTMENT

The Florida Communications Department is located on the third floor of Ben Hill Griffin Stadium, across Gale Lemerand Drive from the Stephen C. O'Connell Center. Enter the stairwell to the left of Gate 1 at Florida Field.

Mailing Address:

University Athletic Association P.O. Box 14485 Gainesville, FL 32604-2485

Communications Overnight Address:

Ben Hill Griffin Stadium/Central Receiving 121 Gale Lemerand Drive Gainesville, FL 32611

General Phone: (352) 375-4683, ext. 6100 **Baseball Office:** (352) 375-4683, ext. 4457 **Baseball Press Box:** (352) 375-4683, ext. 4355, 4356

Fax Machine: (352) 375-4809 **E-Mail:** DanielA@gators.ufl.edu

MEDIA SERVICES

The 2018 Florida Baseball Media Supplement was compiled and written for the benefit of all readers interested in learning detailed information regarding the University, coaches, staff and student-athletes of the Gator Baseball program. Any additional media information, special requests or needs should be directed to the UF Communications Department, specifically Dan Apple. Members of the media will also be supplied with weekend release packages that contain updated statistics and preview information.

CREDENTIALS AND PRESS GATE

All media attending Florida baseball home games must present a media pass for admission to McKethan Stadium. Credentials for home games are issued for working media only and should be requested as early as possible, or at least 24 hours in advance, to Dan Apple. The press entrance is also the main entrance to McKethan Stadium directly next to the football practice facility. Credentials not mailed or picked up will be left at the ticket booth at this entrance and may be picked up by showing proper identification. Florida reserves the right to refuse any credential request deemed not to be in the best interest of the University.

PARKING

Parking is available in the Stephen C. O'Connell Center lot and parking garage located directly across Gale Lemerand Drive from the football stadium and off of SW 2nd Avenue. Parking restrictions are lifted after 3:30 p.m. on weekdays and all day Saturday/Sunday.

If a schedule change warrants it, the Florida Communications Department reserves the right to issue parking credentials with priority given to regular beat writers.

McKETHAN STADIUM GROUND RULES

- The ball is in play from dugout to dugout. A ball entering the dugout, including railings, is considered dead (Book rule).
- If a catch is made (possession established) and a player then falls into the dugout, the hitter is out and runners advance one base. If the player does not fall into the dugout, the ball is in play.
- If a ball enters the tarp area and a player loses sight of it, it is dead (Book rule). If the ball bounces out, it is in play.
- A ball that wedges in-between the outfield fence and billboard is a ground-rule double (Book rule).
- A ball that bounces off the front of any television camera stand is in play. However, if the ball crosses the plane of the TV stand, it is considered dead.
- All balls that enter still photography areas are live.

INTERVIEW POLICY

Player interviews are arranged through the Communications Department. We will do our best to coordinate an interview time that is convenient to both the student-athlete and the media member. The best time to interview an athlete or head coach Kevin O'Sullivan is during the afternoon before practice. Following each game, O'Sullivan will do a brief interview with the Gators IMG Sports Network (official radio partner) and then meet with the media near home plate. Following individual games, players will be available upon request. They will be brought into the area behind home plate for those interviews. All interview requests should be provided to Dan Apple or another Florida Communications Department representative in the press box prior to the conclusion of the game. The UF clubhouse and dugout are closed to the media.

Due to new NCAA policys, no player media interviews may be granted on official days off. During the season, the team is typically off on Mondays.

PHOTOGRAPHERS

In accordance with NCAA rules and regulations, all photographers are required to shoot from inside the photo boxes marked on the playing field. These designated areas are located down the first and third-base lines beyond each dugout. There are to be no cameras allowed behind the center field fence other than the originating TV network. Photographers are also not permitted in or between the dugouts. Please stay within these parameters.

PRACTICE INFORMATION

Gator Baseball practices are open and both the media and public are welcome to attend. Practice is generally held from 2:30-6 p.m. at McKethan Stadium. To verify practice days and times, contact Dan Apple.

PRESS BOX SERVICES

Updated cumulative statistics, game notes and scorecards, along with team rosters and media guides, will be available in the press box at each home game. A final NCAA box score and play-by-play will be furnished to the media at the completion of each game. An official scorer is assigned to all home games, and Dan Apple will keep the media informed of all scoring decisions, notable facts and records. McKethan Stadium's press box will be available for writers to work from after each game.

GATORS ON THE WORLD WIDE WEB

The official website of UF athletics, **FloridaGators.com**, features news, scores and statistics for all Gator sports, as well as video coverage, photo galleries, gear from the Online Gator SportShop and more. It is the number one source for Gator sports news and information. Television and radio broadcast information is regularly updated on the "Composite Schedule" page, found under the "Fan Info" tab of FloridaGators.com's main menu.

FLORIDAGATORS.COM

FloridaGators.com also offers FREE live streaming audio of every Gator game. Fans can also follow the Gator Baseball program at **Twitter.com/GatorsBB.**

SOUTHEASTERN CONFERENCE

Ben Beaty will handle all information requests related to baseball at the Southeastern Conference. The SEC's address is 2201 Richard Arrington Blvd. North, Birmingham, AL 35203-1103. The SEC's telephone number is (205) 458-3010, and the Web site address is **www.secsports.com.**

2018 FLORIDA GATORS

NUMERICAL ROSTER

No.	Name	Pos.	Ht.	Wt.	B/T	CI.	Hometown/High School (Previous School)
1	Connor Churchill	RHP	6-2	192	R/R	Fr.	Palm Harbor, Fla./East Lake
2	Cal Greenfield	С	6-0	213	R/R	Fr.	Chicago, III./Jensen Beach (Fla.)
3	Garrett Milchin	INF/RHP	6-5	211	L/R	So.	Windermere, Fla./The First Academy
4	Brady McConnell	INF	6-1	177	R/R	Fr.	Merritt Island, Fla./Merritt Island
5	Shane Shifflett	INF/OF	5-10	162	R/R	Fr.	Venice, Fla./Venice Senior
6	Jonathan India	INF	6-0	195	R/R	Jr.	Coral Springs, Fla./American Heritage
8	Deacon Liput	INF	5-9	190	L/R	Jr.	Oviedo, Fla./Oviedo
9	Brady Smith	С	5-11	188	R/R	Fr.	Niceville, Fla./TNXL Academy
10	Colton Gordon	LHP	6-3	200	L/L	Fr.	Lakewood Ranch, Fla./Lakewood Ranch
11	Jonah Girand	C	6-0	203	R/R	Jr.	Winter Park, Fla./Edgewater (Seminole State)
12	Blake Reese	INF/OF	5-11	178	S/R	Jr.	Tallahassee, Fla./Lincoln
14	Jose Ciccarello	INF	5-8	176	R/R	Fr.	Tampa, Fla./Alonso
15	Jordan Butler	1B/LHP	6-0	173	L/L	Fr.	Tampa, Fla./Alonso
16	Wil Dalton	OF	6-0	187	R/R	So.	Spring Hill, Tenn./Summit (Columbia State CC)
17	Michael Byrne	RHP	6-3	220	R/R	Jr.	Orlando, Fla./Olympia
18	Tyler Dyson	RHP	6-3	230	R/R	So.	Bradenton, Fla./Braden River
21	Nick Blasucci	RHP	6-2	197	R/R	Jr.	Fort Myers, Fla./Riverdale (Tallahassee CC)
22	JJ Schwarz	C	6-2	207	R/R	Sr.	Palm Beach Gardens, Fla./Palm Beach Gardens
23	Jack Leftwich	RHP	6-2	203	R/R	Fr.	Orlando, Fla./TNXL Academy
25	Hunter McMullen	RHP	6-2	194	R/R	Fr.	Ocala, Fla./Forest
26	Nick Horvath	OF/LHP	5-10	201	R/L	Sr.	Jupiter, Fla./Palm Beach Gardens (Santa Fe)
27	Nelson Maldonado	OF	5-10	195	R/R	Jr.	Tampa, Fla./Jefferson
28	Hunter Ruth	RHP	6-2	189	R/R	Fr.	Gainesville, Fla./Buchholz
30	Felix Garcia	RHP	5-10	184	R/R	Jr.	Miami, Fla./Miami Palmetto Senior (FSCJ CC)
32	Keenan Bell	INF/0F	6-1	235	L/L	So.	Jacksonville, Fla./Episcopal
34	Nick Long	RHP	6-0	195	R/R	So.	Sarasota, Fla./Sarasota
35	Andrew Baker	OF/LHP	5-10	190	L/L	So.	Haines City, Fla./Ridge Community
36	Cole Maye	LHP	6-7	227	L/L	So.	Huntersville, N.C./William A. Hough
37	Jackson Kowar	RHP	6-5	180	R/R	Jr.	Charlotte, N.C./Charlotte Christian
44	Austin Langworthy	OF/LHP	5-10	194	L/L	So.	Williston, Fla./Williston
47	Tommy Mace	RHP	6-6	189	R/R	Fr.	Tampa, Fla./Sunlake
51	Brady Singer	RHP	6-5	200	R/R	Jr.	Eustis, Fla./Eustis
52	Kirby McMullen	OF/RHP	5-11	196	R/R	So.	Ocala, Fla./Forest

COACHING STAFF

Head Coach: 7-Kevin O'Sullivan (Virginia '91, 10th year at UF)
Assistant Coach: 33-Craig Bell (North Florida '89, 10th year at UF)
Assistant Coach: 42-Brad Weitzel (Georgia '83, 10th year at UF)
Volunteer Asst. Coach: 31-Lars Davis (Illinois '15, 3rd year at UF)
Athletic Trainer: Jon Michelini (Florida '01, 4th year at UF)
Strength & Conditioning Coordinator: Paul Chandler

(Harding '03, 8th year at UF)

SUPPORT STAFF

Director of Baseball Operations: Buddy Munroe
Assistant Director of Athletic Equipment: Edmund Boyd
Assistant Director of Student Services: Ann Hughes
Baseball Program Assistant: Anthony Mele
Player Development/Data Analysis: Zach Cronin
Assistant Turf Coordinator: Todd Campbell
Athletic Training Intern: Tom Cameron
Athletic Training Student: Kristina Porzenheim
Baseball Communications Contact: Dan Apple

Nutritionist: Hillary Ake

Strength & Conditioning Intern: Jared Rosenthal

Student Managers: Mitchell Wydetic, Mike Swanick, Trace Arena, Zach Bayless,

John Reed, Greg Barone

SQUAD ANALYSIS

Position Starters Returning/Lost: 5/3 Letterwinners Returning/Lost: 17/9 Total Players/Newcomers: 33/16 Total Pitchers Returning/Lost: 11/5 Class Breakdown: 33 (Seniors-2; Juniors-10; Sophomores-9: Freshmen-12)

Newcomer Breakdown: 16 (Freshmen-12; Junior-3; Sophomore-1) **States:** (Florida-29, North Carolina-2, Illinois-1, Tennessee-1)

How they hit: Right-24; Left-8; Switch-1 How they throw: Right-26; Left-7 How they pitch: Right-14; Left-6

ucala, Fla./Forest

Brad Weitzel: White-SELL

Michael Byrne: burn Jose Ciccarello: sick-uh-RELL-oh Jonah Girand: jerr-AND Nick Horvath: whore-vath Jackson Kowar: KO-are

Nick Blasucci: bluh-SUE-chee

Deacon Liput: LIP-it **Nelson Maldonado:** mall-dah-NAH-doe

PRONUNCIATION GUIDE

Garrett Milchin: MILL-chin
JJ Schwarz: schwartz

	JILK	
No.	Name	Pos.
35	Baker, Andrew	OF/LHP
32	Bell, Keenan	INF/OF
21	Blasucci, Nick	RHP
15	Butler, Jordan	1B/LHP
17	Byrne, Michael	RHP
1	Churchill, Connor	RHP
14	Ciccarello, Jose	INF
16	Dalton, Wil	OF
18	Dyson, Tyler	RHP
30	Garcia, Felix	RHP
11	Girand, Jonah	C
10	Gordon, Colton	LHP
2	Greenfield, Cal	C
26	Horvath, Nick	OF/LHP
6	India, Jonathan	INF
37	Kowar, Jackson	RHP
44	Langworthy, Austin	OF/LHP
23	Leftwich, Jack	RHP
8	Liput, Deacon	INF
34	Long, Nick	RHP
47	Mace, Tommy	RHP
27	Maldonado, Nelson	OF
36	Maye, Cole	LHP
4	McConnell, Brady	INF
25	McMullen, Hunter	RHP
52	McMullen, Kirby	OF/RHP
3	Milchin, Garrett	INF/RHP
12	Reese, Blake	INF/OF
28	Ruth, Hunter	RHP
22	Schwarz, JJ	C
5	Shifflett, Shane	INF/OF
51	Singer, Brady	RHP

9 Smith, Brady

ALPHABETICAL

ROSTER



32 KEENAN **BELL**

RHP

1B/0F

TOMMY MACE

34 NICK LONG RHP

RHP

BRADY 51 SINGER



35 ANDREW

KIRBY McMULLEN



OF/LHP

36 COLE



LHP





RHP





JONATHAN INDIA



14 JOSE CICCARELLO



22 || SCHWARZ



30 FELIX GARCIA



44 AUSTIN **LANGWORTHY**



33 CRAIG **BELL**

2018 SQUAD BREAKDOWN

RETURNING PLAYERS (17)POSITION PLAYERS (11)

Player	CI.	Pos.	Ht.	Wt.	AVG	GP-GS	AB	R	Н	2B	3B	HR	RBI	SLG%	BB	SO	OB%	SB-ATT
Nelson Maldonado	JR	OF	5-10	195	.299	68-63	201	40	60	9	0	6	32	.433	53	25	.449	4-6
Jonathan India	JR	INF	6-0	195	.274	59-57	212	38	58	15	0	6	34	.429	23	42	.354	13-13
JJ Schwarz	SR	С	6-2	207	.259	69-69	259	43	67	12	0	12	56	.444	36	60	.351	6-7
Austin Langworthy	SO	OF	5-10	194	.238	54-53	193	37	46	10	0	4	26	.352	35	39	.352	7-9
Deacon Liput	JR	INF	5-9	190	.227	70-68	255	32	58	9	2	3	37	.314	32	67	.313	12-19
Keenan Bell	SO	0F/1B	6-1	235	.283	34-24	92	15	26	4	0	2	12	.391	4	29	.327	3-4
Blake Reese	JR	INF	5-11	178	.233	40-18	73	12	17	2	0	0	11	.260	12	22	.378	4-4
Nick Horvath	SR	OF	5-10	201	.186	48-22	70	12	13	2	0	0	6	.214	12	21	.341	6-8
Garrett Milchin	SO	INF	6-5	211	.182	13-5	22	1	4	0	0	1	7	.318	3	9	.269	0-0
Andrew Baker	SO	OF	5-10	190	.154	18-5	26	4	4	1	0	0	0	.192	1	9	.290	0-2
Kirby McMullen	SO	OF	5-11	196	.000	2-0	1	1	0	0	0	0	0	.000	1	0	.500	0-0

PITCHERS (11)

Player	CI.	Pos.	Ht.	Wt.	ERA	W-L	APP-GS	CG	SV	IP	Н	R	ER	BB	SO	B/Avg	WP	HBP
Michael Byrne	JR	RHP	6-3	220	1.67	4-5	38-3	0	19	75.2	64	20	14	15	93	.229	2	0
Brady Singer	JR	RHP	6-5	200	3.21	9-5	20-19	3	0	126.0	120	49	45	32	129	.249	5	11
Jackson Kowar	JR	RHP	6-5	180	4.08	12-1	19-18	0	1	108.0	116	59	49	44	84	.278	10	13
Tyler Dyson	SO	RHP	6-3	230	3.23	4-0	24-2	0	2	39.0	30	15	14	10	47	.213	3	4
Garrett Milchin	SO	RHP	6-5	211	3.29	4-2	19-2	0	1	27.1	21	10	10	12	18	.214	3	2
Nick Horvath	SR	LHP	5-10	201	3.68	3-0	27-0	0	1	29.1	35	15	12	8	23	.302	1	1
Austin Langworthy	SO	LHP	5-10	194	3.71	1-1	7-1	0	0	17.0	17	7	7	4	11	.270	1	1
Kirby McMullen	SO	RHP	5-11	196	5.32	3-0	16-1	0	0	22.0	19	13	13	13	22	.232	1	4
Andrew Baker	SO	LHP	5-10	190	8.03	1-2	18-1	0	0	12.1	23	11	11	7	16	.397	2	1
Nick Long	SO	RHP	6-0	195	11.25	0-0	5-1	0	0	8.0	14	10	10	7	7	.368	1	1
Cole Maye	SO	LHP	6-7	227	12.27	0-0	5-0	0	0	3.2	8	5	5	3	4	.421	1	1

NEWCOMERS (16)

No.	Name	Pos.	Ht.	Wt.	B/T	CI.	Exp. Hometown/High School (Previous School)
1	Connor Churchill	RHP	6-2	192	R/R	Fr.	Palm Harbor, Fla./East Lake
2	Cal Greenfield	C	6-0	213	R/R	Fr.	Jensen Beach, Fla./Jensen Beach
4	Brady McConnell	INF	6-1	177	R/R	Fr.	Merritt Island, Fla./Merritt Island
5	Shane Shifflett	INF/OF	5-10	162	S/R	Fr.	Venice, Fla./Venice Senior
9	Brady Smith	C	5-11	188	R/R	Fr.	Niceville, Fla./TNXL Academy
11	Jonah Girand	С	6-0	203	R/R	Jr.	Maitland, Fla./Edgewater (Seminole State)
10	Colton Gordon	LHP	6-3	200	L/L	Fr.	St. Pete Beach, Fla./Lakewood Ranch
14	Jose Ciccarello	INF	5-8	176	R/R	Fr.	Tampa, Fla./Alonso
15	Jordan Butler	LHP	6-0	173	L/L	Fr.	Odessa, Fla./Alonso
16	Wil Dalton	OF	6-0	187	R/R	So.	Spring Hill, Tenn./Summit (Columbia State CC)
21	Nick Blasucci	RHP	6-2	197	R/R	Jr.	Fort Myers, Fla./Riverdale (Tallahassee CC)
23	Jack Leftwich	RHP	6-2	203	R/R	Fr.	Maitland, Fla./TNXL Academy
25	Hunter McMullen	RHP	6-2	194	R/R	Fr.	Ocala, Fla./Forest
28	Hunter Ruth	RHP	6-2	189	R/R	Fr.	Gainesville, Fla./Buchholz
30	Felix Garcia	RHP	5-10	184	R/R	Jr.	Palmetto Bay, Fla./Miami Palmetto Senior (FSC) CC)
47	Tommy Mace	RHP	6-6	189	R/R	Fr.	Tampa, Fla./Sunlake

KEY LOSSES (8) POSITION PLAYERS (5)

Player	AVG	GP-GS	AB	R	Н	2B	3B	HR	RBI	SLG%	BB	SO	OB%	SB-ATT	
INF Christian Hicks	.282	64-57	216	30	61	11	1	4	27	.398	14	31	.328	6-9	
OF Ryan Larson	.279	61-50	190	31	53	9	1	5	24	.416	19	49	.369	7-10	
C Mark Kolozsvary	.276	46-35	116	20	32	8	1	3	26	.440	18	30	.381	2-2	
SS Dalton Guthrie	.273	65-65	253	39	69	9	0	4	23	.356	27	41	.349	11-18	
C MIke Rivera	238	47-46	151	23	36	7	1	3	28	358	20	19	.346	1-1	

PITCHERS (3)

Player	ERA	W-L	APP-GS	CG	SV	IP	Н	R	ER	BB	SO	B/Avg	WP	HBP	
RHP Alex Faedo	2.26	9-2	20-19	0	1	123.2	95	39	31	42	157	.210	1	7	
RHP Frank Rubio	4.15	1-1	24-0	0	2	30.1	35	16	14	7	20	.289	0	1	
RHP Nate Brown	4 74	1-0	10-4	N	Π	19 N	24	10	10	11	15	316	N	2	

2018 FLORIDA BASEBALL SCHEDULE

eek	Game	Date	Day	Opponent	Location	Time (ET)	TV
	1	2/16	Friday	SIENA	Gainesville, FL	6:30 PM	SEC+
	2	2/17	Saturday	SIENA	Gainesville, FL	4:00 PM	SEC+
	3	2/18	Sunday	SIENA	Gainesville, FL	1:00 PM	SEC+
	4	2/20	Tuesday	FLORIDA ATLANTIC	Gainesville, FL	6:00 PM	SEC+
	5	2/21	Wednesday	BETHUNE-COOKMAN	Gainesville, FL	6:00 PM	SEC+
	6	2/23	Friday	Miami	Coral Gables, FL	7:00 PM	ACC Network Extra
	7	2/24	Saturday	Miami	Coral Gables, FL	7:00 PM	ACC Network Extra
	8	2/25	Sunday	Miami	Coral Gables, FL	12:00 PM	ACC Network Extr
	9	2/27	Tuesday	North Florida	Jacksonville, FL	6:00 PM	
	10	2/28	Wednesday	NORTH FLORIDA	Gainesville, FL	6:00 PM	SEC+
	11	3/2	Friday	STONY BROOK	Gainesville, FL	6:30 PM	SEC+
	12	3/3	Saturday	STONY BROOK	Gainesville, FL	4:00 PM	SEC+
	13	3/4	Sunday	STONY BROOK	Gainesville, FL	1:00 PM	SEC+
	14	3/6	Tuesday	Central Florida	Orlando, FL	6:30 PM	
	15	3/7	Wednesday	CENTRAL FLORIDA	Gainesville, FL	6:00 PM	SEC+
	16	3/9	Friday	RHODE ISLAND	Gainesville, FL	6:30 PM	SEC+
	17	3/10	Saturday	RHODE ISLAND	Gainesville, FL	4:00 PM	SEC+
	18	3/10	Sunday	RHODE ISLAND	Gainesville, FL	1:00 PM	SEC+
	19	3/13	Tuesday	FLORIDA STATE	Gainesville, FL	6:00 PM	SEC+
)	20	3/15 3/16	Friday	South Carolina*	Columbia, SC	7:00 PM	SEC+
	21	3/10 3/17	Saturday	South Carolina*	Columbia, SC	4:00 PM	SEC+
	22	3/17	Sunday			1:00 PM	ESPNU
				South Carolina*	Columbia, SC		SEC+
	23	3/20	Tuesday	JACKSONVILLE ARKANSAS*	Gainesville, FL	6:00 PM	
	24	3/23	Friday	ARKANSAS*	Gainesville, FL	6:30 PM	SEC+
	25	3/24	Saturday	ARKANSAS*	Gainesville, FL	12:00 PM	ESPN2
	26	3/25	Sunday	ARKANSAS*	Gainesville, FL	12:00 PM	SECNetwork
'	27	3/27	Tuesday	Florida State (Jacksonville)	Jacksonville, FL	6:00 PM	SEC Network
	28	3/30	Friday	VANDERBILT*	Gainesville, FL	6:30 PM	SEC+
	29	3/31	Saturday	VANDERBILT*	Gainesville, FL	12:00 PM	ESPNU
	30	4/1	Sunday	VANDERBILT*	Gainesville, FL	12:00 PM	SEC Network
}	31	4/3	Tuesday	FLORIDA GULF COAST	Gainesville, FL	6:00 PM	SEC+
)	32	4/6	Friday	Tennessee*	Knoxville, TN	6:30 AM	SEC+
	33	4/7	Saturday	Tennessee*	Knoxville, TN	6:00 PM	SEC+
	34	4/8	Sunday	Tennessee*	Knoxville, TN	12:00 PM	SEC Network
	35	4/10	Tuesday	Florida State	Tallahassee, FL	6:00 PM	WatchESPN
)	36	4/13	Friday	MISSOURI*	Gainesville, FL	6:30 PM	SEC+
	37	4/14	Saturday	MISSOURI*	Gainesville, FL	5:00 PM	SEC+
	38	4/15	Sunday	MISSOURI*	Gainesville, FL	1:00 PM	SEC+
n	39	4/17	Tuesday	JACKSONVILLE	Gainesville, FL	6:00 PM	SEC+
0	40	4/19	Thursday	Kentucky*	Lexington, KY	7:00 PM	SEC Network
	41	4/20	Friday	Kentucky*	Lexington, KY	7:30 PM	SEC Network
	42	4/21	Saturday	Kentucky*	Lexington, KY	1:00 PM	SEC+
4	43	4/24	Tuesday	MERCER	Gainesville, FL	6:00 PM	SEC+
1	44	4/26	Thursday	AUBURN*	Gainesville, FL	7:00 PM	ESPNU
	45	4/27	Friday	AUBURN*	Gainesville, FL	6:30 PM	SEC+
	46	4/28	Saturday	AUBURN*	Gainesville, FL	6:30 PM	SEC+
~	47	5/4	Friday	Texas A&M	College Station, TX	7:30 PM	SEC+
2	48	5/5	Saturday	Texas A6M	College Station, TX	5:00 PM	SEC Network
	49	5/6	Sunday	Texas AGM	College Station, TX	1:00 PM	ESPN2
_	50	5/8	Tuesday	SOUTH FLORIDA	Gainesville, FL	6:00 PM	SEC+
3			•		·		
	51 52	5/11	Friday	GEORGIA*	Gainesville, FL	6:30 PM	SEC+
	52	5/12	Saturday	GEORGIA*	Gainesville, FL	1:00 PM	SEC Network
	53	5/13	Sunday	GEORGIA*	Gainesville, FL	1:00 PM	SEC+
1	54	5/17	Thursday	Mississippi State*	Starkville, MS	7:30 PM	SEC+
4	55	5/18	Friday	Mississippi State*	Starkville, MS	7:30 PM	SEC+
	56	5/19	Saturday	Mississippi State*	Starkville, MS	3:00 PM	SEC+

2018 POSTSEASON

May 22-27 SEC Tournament June 1-4 NCAA Regionals

June 8-11 NCAA Super Regionals
June 16-27 NCAA College World Series

Metropolitan Stadium; Hoover, AL

Campus Sites Campus Sites

TD Ameritrade Park; Omaha, Neb.

All Times Eastern; **BOLD CAPS** indicate home games; *SEC game

GATOR BASEBALL ON THE AIR



GATOR IMG SPORTS NETWORK

The complete 56-game regular-season schedule will be carried on the Gator IMG Sports Network and made available to all statewide affiliates. The entire schedule airs locally on either ESPN Gainesville 98.1 FM / 850 AM or Country 103.7 The Gator. The matchups with Sunshine State rivals Florida State and Miami along with a select number of SEC games will also air on Sports Radio 930 WFXJ-AM in Jacksonville.

Former Gators pitcher Jeff Cardozo and ESPN Gainesville Sports Director Steve Russell will anchor the game-day coverage for nearly every contest.

2017 GATOR BASEBALL NETWORK AFFILIATES

Gainesville – ESPN Gainesville 98.1 FM / 850 AM Gainesville – Country 103.7 The Gator Jacksonville – Sports Radio 930 WFXJ-AM

GATORZONE ON TV





FF CARDOZO MEGAN PARLER

Now in its 16th season, GatorZone features all of the latest news and information on Gator athletics. Join hosts Jeff Cardozo and Megan Parler every other Wednesday at 5:30

p.m. on FOX Sports Sun as they keep you up-to-date on all things Orange and Blue. Plus, enjoy in-depth coverage of your favorite Gator student-athletes from UF's GatorVision Staff, as we highlight their accomplishments both on and off the field. GatorZone - the award-winning show for The Gator Nation.



WHAT IS THE SEC NETWORK?

A channel developed by ESPN and the Southeastern Conference to serve fans of one of the nation's most elite conferences - the SEC.

WHERE CAN I FIND THE SEC NETWORK CHANNEL?

To locate which station the SEC Network is on in your area, visit **www.GetSECNetwork.com** and input your zip code and TV service provider (e.g. Cox, Brighthouse, DIRECTV, etc.).

HOW IS THIS DIFFERENT THAN OTHER CONFERENCE OR SINGLE-SCHOOL NETWORKS?

This collaboration between the SEC and ESPN combines unparalleled content from one of the most competitive conferences in the country with the industry-leading production quality fans expect from ESPN. This is a national sports network.





SEC NETWORK +

WHAT IT IS:

Also referred to as SEC Network Plus, this is the digital platform for the SEC Network showcasing live SEC athletic events, inclusive of:

- 550+ digital-only events not available on TV
- SEC Network overflow events

HOW TO WATCH IT:

- SEC Network + is only available through WatchESPN (accessible through the WatchESPN app and on SECNetwork.com)
- To access SEC Network + on WatchESPN, fans must sign in with their credentials from a participating TV provider

THE SEC NETWORK AND GATORVISION ONLINE:

- GatorVision.tv will continue to showcase Gator features, weekly updates and postgame highlights and interviews
- GatorVision.tv will no longer broadcast live games or replays of games – all of those events will now air through SEC Network +
- Almost every Gator baseball game at home not on television will be available for viewing via SEC Network +

THE GATORS ON TELEVISION (1988-PRESENT)

- 793 appearances since the 1988 campaign
- Florida is averaging 40 games on television each season during Kevin O'Sullivan's 10-year tenure
- Few schools can boast the Gators' extensive television coverage
- UF's total of 67 games on television in 2017 was a school record, including 27 games on national networks (ESPN, ESPN2, ESPNU, ESPNNews, SEC Network)
- UF appeared on seven different networks last year

Season	TV Games
2017	67
2016	61
2015	58
2014	34
2013	26
2012	35
2011	42
2010	38
2009	25
2008	21
2007	24
2006	20
2005	30
2004	21
2003	16
2002	18

Season	TV Games
2001	18
2000	18
1999	12
1998	19
1997	15
1996	23
1995	17
1994	21
1993	19
1992	16
1991	23
1990	20
1989	17
1988	19
Total:	793

The chart represents regular-season and postseason games combined.



JEFF CARDOZO UF BASEBALL 1998-2000 *Gator IMG Sports Network*



STEVE RUSSELL
Gator IMG Sports Network



MICK HUBERT "VOICE OF THE GATORS" SEC Network+ Broadcasts



NICK BELMONTE UF BASEBALL 1976-77 SEC Network+ Broadcasts

ALFRED A. McKETHAN STADIUM AT PERRY FIELD (CAPACITY: 5,500)



The University of Florida is home to Alfred A. McKethan Stadium at Perry Field. The friendly confines of McKethan Stadium have been an important ingredient to the success of Gator baseball for over two decades. Since its opening in 1988, the Orange and Blue has been one of the toughest teams in the nation to defeat at home in posting a 842-280 (.750) record during the span.

Head coach Kevin O'Sullivan boasts a 294-83 (.780) record at McKethan Stadium in his eight-year tenure and Florida is an eye-popping 73-15 (.830) in three-game series on his watch -- including a 9-1 mark last year.

The Gators put together a school-record 29-game home winning streak between May of 2015 and April 8, 2016, have swept six Regionals and claimed six Super Regional titles on their own turf under O'Sullivan.

NCAA REGIONALS

Hosted/Won (15/11) 1989 1991 (won) 1992 1996 (won) 1998 (won) 2002 2005 (won) 2009 (wnn) 2010 (won) 2011 (wnn) 2012 (won) 2014 2015 (won) 2016 (wnn) 2017 (won)

NCAA SUPER REGIONALS Hosted (8/7)

2005 (won) 2009 2010 (won) 2011 (won) 2012 (won) 2015 (won) 2016 (won) 2017 (won) Over the past decade, over one million fans have enjoyed watching the Gators take the field against elite programs from across the nation each season.

Florida's success on the diamond has led to unparalleled accomplishments for the school at the gates over the past decade, recording the top-10 single-game crowds and the five biggest three-game series totals. During that time frame, UF has drawn 51 crowds in excess of 5,000 fans and established a single-game record with 6,244 fans for a Saturday night game agaisnt No. 10 Mississippi State in 2016.

In 2017, the Gators established a school record for total attendance (156,768). In 2016, Florida had an average of 3,967 fans per game, the highest in school history.

As a result of its top attendance marks, Florida has been selected to host an NCAA Regional, one of the true tests for a collegiate baseball facility, 15 times. UF also hosted the 1989 Southeastern Conference Tournament

McKETHAN STADIUM ATTENDANCE NOTES

 $Florida \ broke \ its \ attendance \ record \ in \ 2017, \ hosting \ 156,768 \ fans - a \ school \ record - over \ 41 \ home \ games.$

In 2016, the Gators recorded the highest single game (6,244 vs. Mississippi State, 4/9) and average attendance (3,967) figures in school history.

Florida baseball has...

- Attracted nearly 800,000 fans during the 1990's and drawn over 2 million fans in the 2000's
- Averaged over 3,000+ fans per game in 11 of the last 12 years
- Welcomed over 100,000+ fans per season in 11 of the last 12 years
- Totaled over 50,000+ fans per season for 24-straight seasons
- Registered 51 crowds over 5,000 fans
- Ranked among the nation's top-15 schools in college baseball attendance in 18 of the last 20 seasons
- Rated among the nation's top-25 schools in attendance for 22-consecutive seasons
- Hosted 14 NCAA Regionals and seven Super Regionals in Gainesville since the introduction of McKethan Stadium

The Gators have certainly benefited from their home crowd, having advanced to the CWS from Gainesville on nine occasions: 1991, 1996, 1998, 2005, 2010, 2011, 2012, 2015 and 2016.

In addition to the entertaining brand of college baseball, fans enjoy spacious seating close to the field in the beautiful Florida sun. They are treated to theatre-like field-level seating, quality concession areas, an outstanding scoreboard featuring up-to-date player statistics, clean restrooms and abundant parking, along with a first-class press box for media covering the Gator program.

McKethan Stadium underwent a \$350,000 plaza development project in 1996 that produced a new main entrance and created a plaza/courtyard atmosphere for fans surrounding the main grandstand. Construction over the previous summer had added 1,000 seats to the main grandstand to replace seating lost through prior construction and press box expansion.

The press box was rebuilt during the fall of 1996 with the aid of an additional gift of \$300,000 from Mr. McKethan. The actual playing field, one of the best in the SEC, underwent an upgrade during the summer of 1997, with the field leveled and new grass planted. Capacity was also increased to 5,000 at that time, with seats added along the left-field line and beyond the left-field fence. During the 2003 off-season, a brand-new Gator skin outfield fence and a padded backstop were attached. The infield and pitching mound were also graded and leveled and more outfield drainage was added.

Lights were first installed at the stadium in 1977 thanks to a generous contribution from New York Yankees' owner George Steinbrenner, a Bull Gator booster.

McKethan Stadium is complemented by the Lemerand Athletic Center located on Stadium Road cornering up to James G. Pressly Stadium at Percy Beard Track and McKethan Stadium at Perry Field. It is a multistory 46,000-square-foot building that provides locker rooms, equipment storage, training and sports medicine, along with coaches' offices for the Gator softball, track & field and volleyball programs.

A \$13-million dollar expansion to McKethan Stadium and the Lemerand Athletic Center that was completed in September of 2006 enhances Florida's complex even more. The construction project resulted in additional stadium seating and a baseball-specific building that includes a training facility, video room, offices and locker rooms, as well as a new bullpen/batting cage building with concessions and an upper deck overlooking the playing field. A high-resolution Daktronics video board was introduced beyond the right-field fence during the 2012 campaign that provides fans with even more statistical information about the game and spotlights other Gator events on campus.

The Don and Irene Dizney Plaza overlooks left field and is a spectacular vantage point for all of the action. Other major donors for the project included Gary and Nancy Condron, Rob Gidel, Tommy Oakley, the late George Sanders and W. Kelly Smith.

ALFRED A. McKETHAN STADIUM AT PERRY FIELD

DIMENSIONS (IN FEET)

Left: 326 Left Center: 365 Center: 400 Right Center: 375 Right: 321 Surface: Natural Grass

YEAR-BY-YEAR RECORD AT ALFRED A. McKETHAN STADIUM PERRY FIELD

Year	GP/Dates	Att.	Avg.	Record	Pct.
1988	33/27	26,020	964		
1989	43/37	72,600	1,962	32-11	.818
1990	36/28	43,950	1,570	22-14	.611
1991	38/29	58,634	2,002	32-6	.840
1992	41/36	88,312	2,453	30-11	.732
1993	35/31	45,685	1,474	23-12	.657
1994	37/35	58,883	1,682	29-8	.783
1995	33/32	57,151	1,786	26-7	.788
1996	39/38	91,123	2,398	32-7	.821
1997	36/36	88,539	2,459	29-7	.806
1998	40/40	105,262	2,631	35-5	.875
1999	36/36	82,236	2,284	22-14	.611
2000	36/35	63,385	1,811	25-11	.694
2001	36/36	53,312	1,480	26-10	.722
2002	41/41	86,251	2,103	32-9	.780
2003	37/36	67,033	1,862	31-6	.839
2004	36/36	80,686	2,241	27-9	.750
2005	43/43	112,110	2,607	32-11	.744
2006	35/35	123,022	3,514	19-16	.543
2007	34/33	106,956	3,241	17-17	.500
2008	33/31	96,235	3,104	27-6	.818
2009	40/40	119,252	2,981	30-10	.750
2010	36/36	126,195	3,505	33-3	.917
2011	41/41	153,904	3,753	34-7	.829
2012	39/39	153,484	3,935	31-8	.795
2013	36/36	126,421	3,511	20-16	.556
2014	36/36	115,059	3,196	23-13	.639
2015	39/39	138,441	3,549	33-6	.846
2016	39/38	154,743	3,967	34-5	.872
2017	41/40	156,768	3,824	29-9	.763
201/	,				

TOP CROWDS AT McKETHAN STADIUM-PERRY FIELD

Rank	Att.	Opponent	Date
1	6,244	Mississippi State	4/9/2016
2	6,160	Miami (FL)	2/25/2017
3	6,108	LSU	4/7/2012
4	6,081	Miami (FL)	2/21/2015
5	6,005	Florida State	3/13/2012
6	5,930	Florida State	3/15/2011
7	5,917	Florida State	3/15/2016
8	5,827	Florida State	3/17/2015
9	5,806	Florida State	3/14/2017
10	5,793	LSU	4/6/2012
11	5,783	Miami (FL)	6/12/2010
12	5,778	Florida Gulf Coast	2/19/2016
13	5,776	Tennessee	4/8/2017
14	5,772	Florida State	6/6/2015
15	5,771	Duke	2/15/2013
16	5,768	Florida State	6/11/2016
17	5,719	Florida State	3/18/2008
18	5,709	Florida State	6/5/2015
19	5,698	Florida State	6/11/2005
20	5,663	Florida State	3/31/2004

TOP TWO-GAME SERIES

Rank	Att.	Opponent	Dates
1.	11,481	Florida State	6/5-6/6/15
2.	11,212	Miami (FL)	6/11-6/12/10
3.	10,948	Florida State	6/10-6/11/05
4.	10,860	Florida State 2/27-2/28	
5.	10,422	Florida State 2/19-2/20/	

TOP THREE-GAME SERIES

Rank	Att.	Opponent	Dates
1.	16,807	Miami (FL)	2/24-2/26/17
2.	16,388	LSU	4/5-4/7/12
3.	15,569	Florida State	6/11-6/13/16
4.	15,360	Texas A&M	4/1-4/3/16
5.	14,838	South Carolina	3/25-3/27/11

TOP MID-WEEK ATTENDANCE

Rank	Att.	Opponent	Date
1.	6,005	Florida State	3/13/12
2.	5,930	Florida State	3/15/11
3.	5,917	Florida State	3/15/16
4.	5,827	Florida State	3/17/15
5.	5,806	Florida State	3/11/17

TOP THREE-GAME OPENING SERIES

Rank	Att.	Opponent	Dates
1.	14,570	Florida Gulf Coast	2/19-2/21/16
2.	14,389	Cal State Fullerton	2/17-2/19/12
3.	14,003	USF	2/18-2/20/11
4.	13,627	William & Mary	2/17-2/19/17
5.	13,242	Duke	2/15-2/17/13

TOP OPENING NIGHT CROWDS

Rank	Att.	Opponent	Date
1.	5,778	Florida Gulf Coast	2/19/16
2.	5,771	Duke	2/15/13
3.	5,402	William & Mary	2/17/17
4.	5,356	Cal State Fullerton	2/17/12
5.	5,169	Miami (FL)	2/6/99

ALFRED A. McKETHAN (1908-2002)

A native Floridian, Mr.
Alfred A. McKethan
distinguished himself in
his profession and service
to the state of Florida. He
served as President and
Chief Executive Officer of
the Sun Bank and Trust



Company (formerly Hernando State Bank) from 1942-94, at which time he retired. At the age of 38, McKethan became the youngest president of the Florida Bankers Association. Along with his brother, John W. McKethan, he established the Brooksville Rock Company, which later became known as the Florida Mining and Materials Corporation.

McKethan was also a citrus grower, serving as the Director and Chairman of the Brooksville Citrus Growers Association for 40 years, and as Director of the Florida Citrus Exchange for 15 years. He was a board member and Chairman for the Florida State Road Department and was the first Chairman of the Southwest Florida Water Management District. In addition, the Sunshine Skyway Bridge across Tampa Bay was due in part from the works of McKethan, as well as the initial planning of the Florida Turnpike.

He received his Bachelor of Science degree in Business Administration from the University of Florida as an honors graduate in 1931, and maintained close ties as an alumnus. In 1981, it was McKethan who became the first eminent scholar under a new law that provided matching funds from the state to create chairs at Florida universities if the private sector donated \$600,000. He later made his donation to UF's College of Business Administration. Also active on campus, McKethan was a member of the President's Council, a long-time Bull Gator and had been an instrumental and active member of Gator Boosters.

A Distinguished Director of Gator Boosters, he was a major benefactor to the University of Florida in many ways over the years. An avid baseball fan, McKethan attended games whenever possible each Gator season. The original 1988 stadium construction and refurbishment was made possible through his generous \$2.4-million contribution. In 1996, college baseball's fanciest and most luxurious press box was rebuilt with the aid of an additional gift of \$300,000 from McKethan.

"When you talk of Gator spirit and love for the University," said former Florida football coach Steve Spurrier, "Alfred McKethan embodies what that is all about."

McKethan passed away in April of 2002 at the age of 93 and the Gator players and coaching staff honored him by wearing black A.A.M. patches on their hats. His initials were also put above the scoreboard at the stadium bearing his name.

ALFRED A. McKETHAN STADIUM AT PERRY FIELD

GATOR FANS' CODE OF CONDUCT

Gator fans are widely known for their enthusiasm, team support, hospitality and sportsmanship. Our image is shaped not only by our student-athletes, coaches, students and faculty, but by our fans as well. Our goal is to create a first-class environment to lend support to our team while maintaining a safe and fun atmosphere for visiting fans as well.

PROHIBITED BEHAVIOR

Rowdy, threatening, or inconsiderate behavior, such as standing in the aisles, portals or concourses, profane and abusive language, smoking in public areas, fighting, and drunkenness will not be tolerated and can result in ejection, arrest, and/or loss of season-ticket privileges. Throwing of any objects in the stands, including paper and plastic cups will also be prohibited. Should you observe any of this disruptive behavior, please notify your nearest law enforcement officer.

NCAA policy prevents fans from entering the dugout area or field of play unless they are properly credentialed or accompanied by an authorized staff member. Violators are subject to arrest.

ENFORCEMENT

Individuals found violating any policies can be removed from the stadium. Non-students, while not affected by the Student Conduct Code, are subject to arrest and prosecution under applicable laws and state statutes. Students involved in such activities or other disruptive behavior will also be subject to disciplinary action through the office of Student Services and University of Florida's Code of Student Conduct. Students enjoy the rights and privileges that accrue to membership in a university community and are subject to the responsibilities which accompany that membership. The University Athletic Association reserves the right to remove the ticket holder from the premises if in the sole opinion of the security personnel his or her conduct endangers or disrupts the players, coaches, officials or fans. Gator Athletics thanks you for your support.

ORIGIN OF PERRY FIELD

Perry Field is named for Carl E. "Tootie" Perry, a lineman for the Gator football team in 1916 and from 1919-21. A Gainesville product, his family owned the land where the current baseball stadium and track are located. They donated to the University with the stipulation that the field be named for their son.

DRIVING DIRECTIONS TO McKETHAN STADIUM

From the Gainesville Regional Airport

Take a right turn out of Airport onto NE 39th Avenue. Turn left onto Waldo Road at the first traffic light. Turn right onto University Avenue and follow the road until Ben Hill Griffin Stadium is on the left. Take a left onto Lemerand Drive, the road between the football stadium and the O'Connell Center (white dome). Take a right onto Stadium Road at the traffic light. McKethan Stadium will be on the right.

FROM THE NORTH

(lacksonville)

Take I-95 South to 295 South. Follow I-10 West to 301 South and 301 South to State Road 24. Take State Road 24 to University Avenue and take a right onto University Avenue. Follow the road until Ben Hill Griffin Stadium is on the left. Take a left onto Lemerand Drive, the road between the football stadium and the O'Connell Center (white dome). Take a right onto Stadium Road at the traffic light. McKethan Stadium will be on the right.

(Atlanta)

Take I-75 South to Exit 287 (Gainesville - Newberry Road, formerly exit 76). Turn right onto Newberry Road and go past the Oaks Mall. This will become University Avenue. Stay in the right lane and veer right onto Route 26A, which becomes SW 2nd Avenue. Go through the intersection at SW 34th Street, where the golf course will be on the right. Turn right onto Woodlawn Drive, just past the Ring Tennis Complex. Turn left at the stop sign onto Stadium Road and McKethan Stadium will be on the left.

(Tallahassee)

I-10 East to I-75 South; please see route from Atlanta to complete the trin

FROM THE SOUTH

(complete directions from Orlando; disregard Turnpike info from Tampa/St. Petersburg)

Take the Florida Turnpike to I-75 North. Follow I-75 to Exit 387 (Gaines-ville - Newberry Road, formerly exit 76). Turn right onto Newberry Road and go past the Oaks Mall. This will become University Avenue. Stay in right lane and veer right onto Route 26A, which becomes SW 2nd Avenue. Go through the intersection at SW 34th Street, where the golf course will be on the right. Turn right onto Woodlawn Drive, just past the Ring Tennis Complex. Turn left at the stop sign onto Stadium Road and McKethan Stadium will be on the left.

FLORIDA BASEBALL COMPLEX





2018 GATOR BASEBALL

COACHES AND STAFF



KEVIN O'SULLIVAN

HEAD COACH 11TH SEASON AT FLORIDA RECORD AT FLORIDA ENTERING 2018: 448-208 (.682)

2017 NATIONAL CHAMPIONS

NCAA College World Series Appearances: 6 (2010, '11, '12, '15, '16, '17)

SEC Championships: 4 (2010, '11, '14, '17)

SEC Tournament Titles: 2 (2011, '15)

SEC Eastern Division Titles: 5 (2009, '10, '11, '14, '17)

School-Record 10-Consecutive NCAA Tournament Appearances

2017 Skip Bertman Award Winner

2017 National Coach of the Year (ABCA/Diamond, Collegiate Baseball, D1Baseball.com)

2011 Baseball America College Coach of the Year

2010 and 2014 SEC Coach of the Year

2016 Skip Bertman Award Finalist

2016 ABCA/Diamond South Region Coach of the Year

Ten years into his tenure at the University of Florida, Kevin O'Sullivan reached the pinnacle.

The 2017 Florida Gators swept through LSU in the College World Series Finals to win the program's first national title in its 11th trip to Omaha.

O'Sullivan and his staff have transformed the Gators into one of the marquee programs in college baseball, earning national seeds for the NCAA tournament eight times in 10 seasons – the most in the country since O'Sullivan was hired. UF and North Carolina (2006-13) are the only schools to make six CWS appearances in an eight-year span since the NCAA tournament expanded in 1999.

During a tenure which has been marked by tireless recruiting and fundamental coaching, he has overseen a progression up the national ladder by the Orange and Blue that has been punctuated by six trips to the NCAA College World Series in the past eight years. The Gators have won four Southeastern Conference titles in the past seven years (2010-11-14-17) and currently have a program-

best streak of 10 straight NCAA Tournament berths.

Prior to O'Sullivan's arrival, people often pointed to the stretch of 1996-98 as the best run in Gator history since those teams were a combined 136-60 (.694) with CWS appearances in 1996 and 1998, a pair of SEC titles ('96 and '98) and three SEC East trophies.

Florida has outdone that twice under O'Sullivan.

The past three seasons (2015-17) have perhaps been the best in program history, as the Gators totaled a 156-53 (.761) record and advanced to the CWS three years in a row for the second time in school history. For the first time ever, Florida won more than 50 games for three-consecutive years, notching 52 wins in each of the past three seasons.

From 2010-12, the Gators were 147-56 (.724) with three-straight CWS appearances for the first time in school history, three-straight NCAA Regional and Super Regional crowns, consecutive SEC Championships and a pair of SEC Eastern Division titles in '10 and '11 and the league's tournament championship in 2011.

O'Sullivan has had 77 players taken in the Major League Baseball Draft since his arrival at UF and the Gators' total of 64 selections in the last eight drafts leads the nation. In addition, 11 players have reached the big leagues since being drafted under O'Sullivan.

Florida boasts seven first-round selections in the last six years: Mike Zunino at No. 3 to the Seattle Mariners and Brian Johnson at No. 31 to the Boston Red Sox in 2012, right-hander Jonathon Crawford at No. 20 to the Detroit Tigers in 2013, shortstop Richie Martin at No. 20 to the Oakland A's in 2015, pitchers A.J. Puk at No. 6 to the A's and Dane Dunning at No. 29 to the Washington Nationals in 2016 and right-hander Alex Faedo at No. 18 overall to the Detroit Tigers in 2017.

An incredible 10 members of the 2010 club have already reached the Major Leagues: left-hander Kevin Chapman (Astros), out-fielder Matt den Dekker (Mets), right-hander Anthony DeSclafani (Marlins), shortstop Nolan Fontana (Angels) left-hander Brian Johnson (Red Sox), right-hander Austin Maddox (Red Sox), left-

THE KEVIN O'SULLIVAN FILE

Full Name: Kevin Michael O'Sullivan

Birthdate: December 27, 1968 in Goshen, N.Y.

Hometown: Jupiter, Fla.

Education: Associate of Arts – Florida Community College, 1989

Bachelor of Science – Education/Sports Medicine, University of Virginia, 1991

Master of Science – Exercise Science & Wellness, Florida Atlantic University, 1995

Date announced as UF head coach: June 14, 2007

COACHING CAREER:

Assistant Coach, Florida Community College, 1992-93

Assistant Coach, Florida Atlantic University, 1994-95

Assistant Coach, University of Virginia, 1996-97

Assistant Coach, Minnesota Twins Rookie League, 1998

Assistant Coach, Clemson University, 1999-2001

Assistant Head Coach, Clemson University, 2002

Associate Head Coach, Clemson University, 2002-07

Head Coach, University of Florida, 2007-present

PLAYING CAREER:

Florida Community College, 1988-89

University of Virginia, 1990-91

hander Nick Maronde (Angels), left-hander Paco Rodriguez (Dodgers), outfielder Preston Tucker (Astros) and catcher Mike Zunino (Mariners).

Rodriguez was the first player from the 2012 MLB Draft to reach the Majors, while Zunino became the first position player from the 2012 Draft to reach baseball's highest level.

In addition, outfielder Harrison Bader was called up to the St. Louis Cardinals in July of 2017, just two years after being taken in the third round of the 2017 MLB Draft.

History was made in 2017 as Florida won its first national championship in school history, sweeping LSU in the CWS Finals by 4-3 and 6-1 scores to bring home the trophy. With the title, the Florida Gators became one of six schools to win a national championship in baseball, basketball and football, joining Cal, Michigan, Ohio State, Stanford and UCLA. The Gators are the only program to win a title in each sport in the last 50 years. UF won football titles in 1996, 2006 and 2008 and back-to-back basketball titles in 2006

O'SULLIVAN YEAR-BY-YEAR HEAD COACHING RECORD

Year	School	Record	Pct.	SEC	Pct.	Highlights
2008	Florida	34-24	.586	17-13	.567	First NCAA Regional trip since 2005
2009	Florida	42-22	.656	19-11	.633	NCAA Super Regional, SEC East Champion
2010	Florida	47-17	.734	22-8	.733	NCAA College World Series, SEC Champion
2011	Florida	53-19	.736	22-8	.733	NCAA CWS Runner-Up, SEC Champion
2012	Florida	47-20	.701	18-12	.600	NCAA College World Series
2013	Florida	29-30	.492	14-16	.467	Sixth-straight NCAA Regional berth
2014	Florida	40-23	.635	21-9	.700	SEC Champion, No. 2 national seed
2015	Florida	52-18	.743	19-11	.633	NCAA College World Series, No. 4 national seed
2016	Florida	52-16	.765	19-10	.655	NCAA College World Series, No. 1 national seed
2017	Florida	52-19	.732	21-9	.700	NCAA CHAMPION, SEC Champion
Totals:	10 years	448-208	.682	192-107	.642	10 NCAA Berths, 6 CWS Trips, 4 SEC Titles
						1 National Championship

SEC REGULAR-SEASON RECORDS DURING O'SULLIVAN'S TENURE

School	W	L	T	Pct.
FLORIDA	192	107	0	.642
LSU	183	112	2	.620
Vanderbilt	177	116	1	.604
South Carolina	174	123	0	.586
Texas A&M	79	66	0	.545
Ole Miss	156	142	0	.523
Arkansas	154	141	0	.522
Kentucky	140	159	0	.468
Mississippi State	134	164	0	.450
Auburn	133	167	0	.443
Alabama	131	165	1	.443
Georgia	120	171	2	.413
Missouri	54	96	0	.360
Tennessee	97	198	0	.329

and 2007.

The Gators finished 52-19 in 2017 against the nation's toughest schedule and claimed a SEC Championship trophy in addition to the national title. Florida won 50+ games for the sixth time in school history—four of which have come under Kevin O'Sullivan (2011, 2015, 2016, 2017). The Gators finished in the top 10 in the final polls for the sixth time under O'Sullivan.

The titles did not come easy, as UF led the nation with 19 one-run wins. The Gators set a school record with 27 saves in 2017, led by Michael Byrne who set a UF record with 19 saves on the year. UF's pitching staff totaled 10 shutouts on the season, most in the SEC and fourth-most in the country. The 10 shutouts are the secondmost by Florida in a single season, one shy of the 2011 staff's 11 shutouts.

The pitching staff was led junior All-American Alex Faedo, who anchored the weekend rotation and led the nation with 157 strikeouts on the year – a new school record. A setting the school record for strikeouts in a season in 2016, the Gators notched the second-most strikeouts ever with 649 in 2017.

In addition to Faedo, Byrne earned All-America honors and joined catcher JJ Schwarz and right-hander Brady Singer as All-SEC selections. At the conclusion of the season, eight Gators were taken in the 2017 MLB Draft: Faedo (1st round), shortstop Dalton Guthrie (6th round), catcher Mike Rivera (6th round), catcher Mark Kolozsvary (7th round), right-hander David Lee (27th round), right-hander Frank Rubio (29th round), second baseman Deacon Liput (29th round) and Schwarz (38th round).

Off the field, the Gators had 12 student-athletes named to the 2017 Spring Academic Honor Roll, giving Florida 106 Academic All-SEC recipients under O'Sullivan. Six newcomers were named to the 2016-17 First Year Academic Honor Roll, bringing O'Sullivan's total of honorees to 47.

The Gators turned in the best regular season (44-11) in program history in 2016 and finished with a 52-16 final record. After earning yet another national seed, Florida advanced to the College World Series for the second year in a row.

On the season, UF had a 16-9 record against ranked opponents and finished the year undefeated in midweek contests (14-0). Florida was 19-2 against in-state competition, including a 2-1 series win at No. 6 Miami and a 5-1 record against Florida State – who the Gators eliminated in the Gainesville Super Regional.

The Gators racked up the individual honors as well, with five players earning All-America recognition. Right-handed pitcher Logan Shore was a unanimous First Team selection while first baseman Peter Alonso and righty Shaun Anderson also earned First Team honors. Faedo and Schwarz also earned All-America honors. In

addition, Jonathan India and Liput were named Freshman All-America selections.

Shore was also named the SEC Pitcher of the Year, just the second player in school history to earn the honor (Justin Hoyman, 2004). Anderson and Shore were First Team All-SEC selections while Alonso. Guthrie and Rivera earned Second Team honors.

Following the year, the Gators had another stellar draft class enter the professional ranks. Florida had an amazing six players drafted in the first three rounds, including a pair of first round picks in Puk and Dunning. Alonso, Shore and Buddy Reed were selected in the second round while Anderson went in the third round. Lefties Scott Moss (fourth round) and Kirby Snead (10th round) were also drafted.

The Gators enjoyed a tremendous season in 2015, claiming the SEC Tournament and sweeping both the Regional and Super Regionals held at McKethan Stadium in making a triumphant return to Omaha and finishing one win shy of the CWS Championship Finals.

O'Sullivan directed the squad to a 52-18 record, the second-most victories in school history, Florida placed third in the final polls and ousted Sunshine State rivals Florida State and Miami from the postseason in the same year for the first time in school history. UF boasted a trio of All-Americans: outfielder Harrison Bader, catcher/designated hitter JJ Schwarz and third baseman Josh Tobias, while second baseman Dalton Guthrie, catcher/designated hitter Mike Rivera and Schwarz were recognized as Freshman All-Americans.

Schwarz was the National Collegiate Baseball Writers Association (NCBWA) National Freshman Hitter of the Year and was Louisville Slugger's Co-Freshman of the Year and the rookie joined lefthander A.J. Puk, outfielder Buddy Reed and right-hander Logan Shore on the USA Collegiate National Team last summer.

Florida set a school record with a .984 fielding percentage, the second-best clip in NCAA history, and was 12-3 (.800) during the postseason – 8-2 (.800) in the NCAA Tournament and 4-1 (.800) at the SEC Tournament. Continuing the pipeline to the professional ranks, UF had nine players chosen in the MLB Draft. After Martin was a first-round selection, Bader went in the third round to St. Louis and was followed by right-hander Eric Hanhold (sixth round, Milwaukee), left-hander Danny Young (eighth round, Toronto), right-hander Taylor Lewis (ninth round, Atlanta), Tobias (10th round, Philadelphia), left-hander Bobby Poyner (14th round, Boston), right-hander Mike Vinson (24th round, Detroit) and right-hander Aaron Rhodes (28th round, Los Angeles Angels of Anaheim). Nine student-athletes were named to the 2015 Spring SEC Academic Honor Roll and Guthrie was chosen to the 2014-15 SEC First-Year Academic Honor Roll.

2014 proved to be another strong campaign for the Orange and Blue, as O'Sullivan guided Florida to its third SEC crown in the past five seasons and was honored by his peers as the SEC Coach of the Year for the second time. He became the fourth skipper from Florida to earn the award multiple times, joining Dave Fuller (1952-56-62), Jack Rhine (1982-83) and Joe Arnold (1984-88). The Gators claimed a school-record 12 league outings in a row from April 12-May 9 and finished with a 21-9 conference mark, including sweeps of No. 4 LSU, Georgia, Missouri and No. 20 Alabama.

At 40-23, UF reached the 40-win plateau for the fifth time in O'Sullivan's tenure. The Gators were 8-1 (.889) against top-five teams, highlighted by a season sweep of No. 1 Florida State for the second time in three years, and went 10-4 (.714) versus top-10 foes. The squad was an impressive 16-7 (.696) in contests decided by one run and notched 23 victories over teams ranked in the top 50 of the Ratings Percentage Index (RPI).

Shore was chosen as Perfect Game's National Freshman of the Year and as the SEC Freshman of the Year, becoming the third Gator in O'Sullivan's tenure to receive the league honor following Preston Tucker (2009) and Austin Maddox (2010). Shore was a consensus

Freshman All-American and earned third-team All-America status from Louisville Slugger, while catcher Taylor Gushue was a second-team All-American from Louisville Slugger.

Shore became just the third starting pitcher from Florida to earn first-team All-SEC in the past 11 years, joining Justin Hoyman (2004) and Patrick Keating (2008). Gushue led the SEC in conference games with a .389 clip and was the third catcher from UF since 1991 to earn first-team accolades, along with Mario Linares (1991) and Zunino (2011-12). Bader was a second-team All-SEC honoree and the Gators led the conference with three All-SEC Freshman Team recipients: first baseman Peter Alonso, Shore and third baseman John Sternagel. Alonso also earned second-team Freshman All-America from the NCBWA.

In 2013, the Gators advanced to the NCAA Tournament for the sixth-consecutive season, matching the longest run in school history, accomplished from 2000-05. It also marked the first time that the same coaching staff had directed the Orange and Blue into NCAA action six-straight times.

Florida completed a weekend sweep of No. 8 South Carolina (3-2, 4-3, 14-5) from April 11-13, marking only the fourth time in school history that the Gators had swept the Gamecocks in a regular-season series, the first time since 2009. Tobias snapped a 3-3 tie with a sacrifice fly in the ninth inning to drive in Bader with the decisive run in a 4-3 victory at No. 7 Florida State, the second year in a row that UF had emerged victorious in Tallahassee. With a team-leading .312 batting average, Bader earned a berth on the SEC All-Freshman Team. A Gator freshman has made the team every year of O'Sullivan's tenure.

Florida had seven players chosen in the 2013 MLB Draft, led by Crawford at No. 20 to the Detroit Tigers, becoming the highest selection for a Gator pitcher since John Burke was taken by the Houston Astros at No. 6 overall in 1991. An additional 11 signees were picked and a school-record eight individuals chose to attend the University of Florida instead. Twelve Gators were named to the Spring SEC Academic Honor Roll, the most for the program since 2008, when 17 individuals were recognized. Five other players were chosen to the 2012-13 SEC First-Year Academic Honor Roll.

The Gators entered 2012 as the consensus No. 1 team and occupied the top spot for a total of 42 times in the four major polls (12 in NCBWA, 11 in Baseball America, 11 in USA Today/ESPN, eight in Collegiate Baseball). Florida was awarded the top national seed in the NCAA Tournament, its fourth-straight year within the Top-8 seeds, and became one of two programs to advance to the CWS in the last three campaigns. O'Sullivan's club swept the NCAA Gainesville Regional with victories over Bethune-Cookman (4-0) and Georgia Tech (6-2, 15-3) and then defeated NC State twice (7-1, 9-8) in the Gainesville Super Regional to advance to the College World Series.

With a 47-20 (.701) record, Florida reached the 40-win plateau for the fourth-straight year under 0'Sullivan, and the team won 100 games over the past two seasons (53-19 in 2011 and 47-20 in 2012). The 2012 season marked the 11th time that McKethan Stadium had hosted NCAA Regional action and the fourth-straight year for the first time in school history. 0'Sullivan passed Arnold (1988, 1991) and Andy Lopez (1996, 1998) as the Gator head coaches with the most trips to Omaha.

Facing the nation's most difficult schedule according to Warren Nolan and rated No. 2 in the NCAA's final RPI, the Gators established a school record with an 18-game winning streak from February 21-March 22 and raced out of the gates with a 23-2 record. Florida led the nation in home runs (75) and strikeout-to-walk ratio (3.65), was second in fewest walks allowed per 9 innings (2.07) and was fourth in WHIP (1.15) during the 2012 campaign. In addition, the pitching staff's earned run average of 2.92 was the lowest for the Orange and Blue since 1983 and ranked eighth in the country.

Trailing 5-3 in the ninth inning and down to its final two outs, UF

erupted for five runs to hand No. 8 Miami an 8-5 setback to sweep the weekend series in Coral Gables and increase its winning streak over the Hurricanes to 11 games. Florida rallied from a 3-0 deficit with six unanswered runs to defeat top-ranked Florida State in Tallahassee, 6-3, to complete a three-game sweep of the regular-season series between the Sunshine State rivals for the first time since 1958. The Gators had previously emerged victorious against the Seminoles in Gainesville (9-2) and in Jacksonville (4-1). The Gators posted an unblemished 10-0 record against schools from the Atlantic Coast Conference: 3-0 over Florida State and Miami in the regular season and 2-0 over Georgia Tech and NC State during NCAA play.

Zunino was Florida's first-ever winner of the 2012 USA Baseball Golden Spikes Award, the 26th recipient of the Dick Howser Trophy as College Baseball's Player of the Year and collected the school's inaugural Johnny Bench Award. Baseball America's College Player of the Year became the first UF player to win the Howser Trophy.

The highest Draft pick in school history after being chosen third overall by the Seattle Mariners, Zunino finished as the Gators' "Triple Crown" winner, leading the team in batting average (.322), RBI (67) and homers (19), and paced the squad in total bases (164), doubles (28), sacrifice flies (11) and slugging percentage (.669). According to the final NCAA statistics, he was first nationally in sacrifice flies, third in doubles, fourth in round-trippers, fifth in total bases, ninth in doubles per game, 10th in RBI and 11th in slugging percentage.

Johnson, taken in the first round by the Boston Red Sox at No. 31 overall, became Florida's first winner of the John Olerud Two-Way Player of the Year Award. A first-team All-American by the NCBWA and Perfect Game, Johnson was a second-team All-American by Baseball America and Louisville Slugger. Chosen first-team All-SEC twice, the southpaw tossed his first career complete game to oust fourth-ranked South Carolina from the SEC Tourney and matched his career high with four hits in the semifinal round the following day against Vanderbilt. He was named to the 2012 SEC All-Tournament Team at both pitcher and designated hitter.

Tucker earned All-America acclaim from the American Baseball Coaches Association (ABCA) for the second-straight year, All-SEC honors for the third year in a row and made the NCAA Gainesville Regional All-Tournament team for the fourth time. He departed Gainesville as the school's all-time leader in games played (265), games started (259), total bases (596), at bats (1,035), hits (341), RBI (258) and doubles (70).

Tucker was a first-team All-SEC selection in 2012 after being a first-team choice during his junior season and a second-team pick in 2010. He powered UF's offense with a .393 (11-for-28) performance in NCAA play and became the first Gator to achieve Regional All-Tournament status all four years of his career. He is the lone UF player to earn Most Outstanding Player recognition twice (2009 & 2011). In 30 career NCAA Tourney games, Tucker batted .368 (46-for-125) and holds school records in career at bats (125),

hits (46), RBI (31), runs (29), homers (11) and doubles (10). He was one of 10 NCAA baseball student-athletes named as a finalist for the 2012 Lowe's Senior CLASS Award.

Austin Maddox, Hudson Randall, Tucker and Zunino were named All-South Region by the ABCA/Rawlings. The four selections matched the highest total in school history (1978, 1979, 1991, 1996, 2005, 2011). Tucker and Zunino were voted onto the first team for the second-straight year and joined a select group of Gators who earned first-team recognition multiple times: Jim Watkins (1978-79), Scott Ruskin (1984-85) and Matt LaPorta (2005 & 2007). Randall was a second-team pick for the second year in a row and Maddox was on the second team as well.

Florida boasted four first-team All-SEC selections for the first time since 1991. O'Sullivan's club had a total of five All-SEC picks, the third-straight year that it had placed five or more recipients on the list. Fontana and Tucker joined an elite group of Gators on the diamond who has achieved All-SEC status three times, a fraternity that includes Josh Adams (2008-09-11), Mike Stanley (1982-84-85), Marc Valdes (1991-92-93) and Brad Wilkerson (1996-97-98). Johnson, Rodriguez, Tucker and Zunino were chosen first-team All-SEC, Nolan Fontana earned second-team recognition, while was named to the SEC All-Defensive Team for the third year in a row, matching den Dekker (2008-10) for the most appearances on the list by a Gator, and Zunino was a repeat honoree.

Crawford became the first Gator hurler to register a complete-game no-hitter since Burke accomplished the feat in a 2-0 shutout of Furman on May 23, 1991, by overpowering Bethune-Cookman on June 1 in the NCAA Gainesville Regional opener. A member of the 2012 USA Collegiate National Team, Crawford turned in a 3-0 record over the summer with a 2.10 ERA, highlighted by a pair of victories over powerhouse Cuba in Havana. He earned a bronze medal at the Haarlem Honkbal Week in the Netherlands, starting the semifinal contest against Cuba and carrying a shutout into the eighth innine.

Florida continued its dominance at McKethan Stadium in 2012, compiling a 31-8 (.795) mark, highlighted by sweeps of the NCAA Gainesville Regional and Super Regionals and a 7-2 series record. UF's total attendance of 153,484 was just shy of 2011's record total of 153,904, the average attendance of 3,935 per game established a new standard and the 6,108 fans on hand for the third game of the LSU series on April 7 was a single-game record. The Orange and Blue registered a school-record 24-game winning streak from April 24, 2010-March 8, 2011.

O'Sullivan earned 2011 College Coach of the Year honors from Baseball America, becoming the first coach from UF to collect the publication's yearly accolade. On its way to a school-record 53 victories, Florida earned a trip to Omaha in consecutive seasons for the first time. Although the Gators fell in the CWS Championship Finals to South Carolina, they notched a second-place showing for the second time in school history (2005).

GATOR BASEBALL ACCOMPLISHMENTS UNDER O'SULLIVAN

All-Americans: 18 with 63 honors

Freshman All-Americans: 17 with 44 honors

All-South Region: 21 – 12 first-team and nine second-team selections

All-SEC: 38 – 17 first-team and 21 second-team selections

SEC All-Freshman Team: 19 players with 20 honors

SEC Academic Honor Roll: 106 selections

SEC Freshman Academic Honor Roll: 47 selections

Major League Baseball Draftees: 77 selections 2008 (3), 2009 (10), 2010 (6), 2011 (school-record 11), 2012 (9), 2013 (7), 2014 (6), 2015 (9), 2016 (8), 2017 (8)

Major League Baseball Free Agent Signees: 3

USA Baseball National Team Members: 11 players, 14

times

Lowe's Senior CLASS Award Winners: 1

Lowe's Senior CLASS Award Finalists: 3

O'Sullivan's team secured the All-SEC final round by downing Texas (8-4) and then knocking off league rival Vanderbilt twice (3-1, 6-4). The No. 2 national seed in the NCAA Tournament, the Gators swept the NCAA Gainesville Regional with victories over Manhattan (17-3) and Miami (FL) (5-4, 11-4) and then defeated Mississippi State twice (11-1, 3-4, 8-6) in a classic Gainesville Super Regional to advance to the College World Series.

The 53 wins marked the third of the four times that the program exceeded 50 wins. UF stayed in the top five all season long in the USA Today/ESPN rankings, spent nine weeks at No. 1 in Baseball America and eight weeks in the top spot according to Collegiate Baseball. The Gators blanked Vanderbilt, 5-0, to capture the 2011 SEC Tournament in Hoover. Ala. It was the first time in 20 years that Florida won the league's tourney and the triumph also represented the first time since 1988 that the Orange and Blue had taken the SEC and SEC Tourney in the same season. With a 22-8 performance in the SEC that matched South Carolina and Vanderbilt, Florida became the East winner for the third year in a row, matching its feat from 1996-98. The Gators claimed eight of their 10 SEC series and the team's 22 victories in league play matched the school record set in 2010. The pitching staff twirled 11 shutouts in 72 games, breaking the previous school record for shutouts (10 in 1970).

Zunino was named the SEC Player of the Year, joining LaPorta (2005, '07) as Gators who have earned the league's top accolade and Whitson was tabbed as the National Freshman Pitcher of the Year by Perfect Game. Tucker and Zunino were named All-Americans and were joined on the All-South Region squad by Adams and Randall, while Whitson was honored as a Freshman All-American by four different organizations.

A school-record 11 players were chosen in the 2011 MLB Draft: Maronde (3rd round, Los Angeles Angels of Anaheim), DeSclafani (6th round, Toronto), Panteliodis (9th round, New York Mets), right-hander Tommy Toledo (11th round, Milwaukee), Adams (13th round, Florida), Tucker (16th round, Colorado), catcher Ben McMahan (23rd round, Milwaukee), right-hander Matt Campbell (24th round, Philadelphia), right-hander Greg Larson (29th round, Los Angeles Angels of Anaheim), outfielder Bryson Smith (34th round, Cincinnati) and outfielder Tyler Thompson (46th round, Washington). An additional eight signees were picked, four of whom turned down the professional opportunity, and the trio of

ACADEMICS

	F.	ALL	SP	RING
Year	Term GPA	Cumulative GPA	Term GPA	Cumulative GPA
2007-08	3.01	2.98	3.16	3.05
2008-09	2.88	2.96	3.06	3.02
2009-10	2.88	3.10	3.01	3.07
2010-11	2.82	2.99	2.84	2.95
2011-12	2.89	2.90	3.05	2.95
2012-13	3.01	2.98	2.82	2.89
2013-14	2.67	2.75	2.59	2.71
2014-15	2.78	2.84	2.80	2.78
2015-16	3.05	3.03	3.21	3.09
2016-17	3.25	3.19	3.10	3.16
Totals:	2.92	2.97	2.96	2.97

Larson, Thompson and Tucker elected to remain in school. Before O'Sullivan's arrival, the Gators' previous high number of picks was eight in both 1999 and 2002.

The Gators compiled a 34-7 (.829) mark and a 9-1 series record at McKethan Stadium in '11, featuring weekend sweeps of Alabama, Boston College, Miami (FL), Ole Miss, Rhode Island, USF and Tennessee. UF's total attendance of 153,904 became the high-water mark, the average attendance of 3,753 per game eclipsed the previous high of 3,514 in 2006 and the Gators drew a then-record 5,930 fans for Florida State's visit.

Returning a talented nucleus and welcoming a recruiting class hailed as the nation's best by both Baseball America and Collegiate Baseball, O'Sullivan directed the Gators to a 47-17 overall record in 2010 that featured a program-best 22-8 league mark and the school's first SEC title in five years. Voted the SEC Coach of the Year, he molded a lineup that featured five All-SEC recipients and a record five Freshman All-Americans from Baseball America into a cohesive unit that made it to Omaha for the first time since '05.

FLORIDA BASEBALL HEAD COACHING SUCCESS

Coach	Victories	SEC Titles	SEC Division Titles	NCAA Trips	CWS Berths
Dave Fuller	556	3	4	3	0
Kevin O'Sullivan	448	4	5	10	6
Joe Arnold	434	2	3	7	2
Andy Lopez	278	2	3	5	2
Pat McMahon	231	1	1	4	1
Jay Bergman	217	1	5	3	0
Jack Rhine	72	1	2	1	0
Totals:		14	23	33	11

Facing a schedule ranked second in the country, the Gators captured nine of their 10 league series, including a run of eight-straight, and defeated South Carolina on the final weekend of the regular season to claim the SEC Championship. Seeded third in the NCAA Tournament, O'Sullivan's club overpowered Bethune-

Cookman (7-3), Oregon State (10-2) and Florida Atlantic (15-0) in the NCAA Gainesville Regional to join the 2004 and 2005 Gator teams as the only ones in school history at that time to collect Regional titles in consecutive seasons. The following weekend, UF claimed the first two Super Regional meetings with Miami (FL) to secure a CWS berth in the event's final goround at Rosenblatt Stadium.

Noted for his pitching acumen, O'Sullivan oversaw a Florida pitching staff that lowered its team earned run average for the third year in a row (4.13) and finished second in the nation in fewest walks allowed per nine innings (2.15). UF's starting pitchers were 30-15 with a 3.94 ERA and its bullpen was 17-2 and tied the school record of 18 saves. Chapman was chosen as a third-team All-American by the NCBWA, becoming the first Gator pitcher to earn All-America status since Hoyman in 2004. He also garnered second-team All-South Region accolades and was the lone UF representative to collect first-team All-SEC

The quintet of Fontana, Johnson, Maddox, Randall and Zunino thrived in their debut seasons under O'Sullivan and all achieved both Freshman All-America and Freshman All-SEC status. The SEC's Freshman of the Year, Maddox was named a third-team All-American by the NCBWA. The slugger was the first rookie from Florida to earn All-America recognition since Wilkerson accomplished the feat in 1996 and earned second-team All-SEC recognition.

Fontana became the first player in school history to be named to the Rawlings NCAA Division I Gold Glove Team and was the lone freshman selected to the nine-player positional squad. He and Johnson each brought home a silver medal from the V FISU World University Championships in

Tokyo, Japan, while playing for the 2010 USA Baseball Collegiate National Team as the only freshmen on the roster.

The Gators compiled a 33-3 (.917) mark at McKethan Stadium that established a team record for winning percentage. The win total was the second-highest since the facility opened in 1988, trailing just a 35-5 (.875) record in 1998. Since broken, UF's total attendance of 126,195 eclipsed the school's previous standard set in 2006 (123,022) and the average attendance was 3,505 per game.

Under O'Sullivan's tutelage in 2009, the Gators produced a 42-22 mark, captured the SEC East, rolled through the NCAA Gainesville Regional and earned the squad's first trip to Super Regionals in four years. Florida finished one game back in the race for the SEC Championship and 27 of the club's 42 victories were come-frombehind efforts, including 13 against league foes. After capping its season with the program's third NCAA Super Regional appearance, UF was listed in the top 15 within all four of the collegiate baseball nolls

Evidence of the increased player development under O'Sullivan was shown by a then-school-record 10 Gators and 12 signees being chosen during the 2009 MLB Draft. The previous high of eight UF players was set in 1999 and equaled in 2002, and the total tied for second nationally behind league rival Georgia (11).

In his first year as a head coach, he directed the Gators to their first NCAA Regional appearance since 2005 and a second-place finish in the East after being picked 11th in the 12-team league. O'Sullivan was just the fourth Florida skipper to lead the team into NCAA play in his debut season and guided the squad to series triumphs over both of the SEC's division winners and College World Series representatives, Georgia and LSU.

Three of his players, Adams, den Dekker and Keating, achieved first-team All-SEC status, Florida's most on the first squad since four honorees in 1991. Adams was also a unanimous pick on the SEC All-Freshman Team and collected Freshman All-America acclaim from three different organizations. Keating became the first Gator pitcher to garner first-team All-South Region from the ABCA since Hoyman in 2004, while second-team honoree Adams was the first rookie on the squad since Wilkerson in 1996. Meanwhile, den Dekker earned a berth on the league's first-ever All-Defensive Team and represented the 2008 USA Baseball Collegiate National Team that was a perfect 24-0 on its summer tour.

When O'Sullivan took over the Gator program, one of his top priorities was turning around the team's pitching staff, which had registered a 5.27 ERA and was the highest in the SEC during the 2007 campaign. Not only did the '08 squad lower its ERA to 4.39 overall, Florida led the league in conference play with a 4.00 ERA. Offensively, UF's team batting average went from .290 to .304, and the club's .305 showing in the 30 conference games was at the top of the chart. The Gators also increased their fielding percentage and turned a league-leading 72 double plays, the fourth-most in school history.

Seventeen members of O'Sullivan's inaugural team were named to the SEC Academic Honor Roll. The total matched the highest number of Academic All-SEC recipients for Florida baseball in school history, equaling the 17 in 2003, and marked the sixth-consecutive

GAMES COACHED WHEN REACHED 200TH WIN AT FLORIDA

Coach	Games	Total Record at Florida	Winning Pct.
Kevin O'Sullivan	285	448-208 in 10 years	.683
Joe Arnold	305	434-244-2 in 11 years	.640
Jay Bergman	309	216-113 in 6 years	.656
Andy Lopez	309	278-159-1 in 7 years	.636
Pat McMahon	311	231-143-1 in 6 years	.617
Dave Fuller	324	556-356-6 in 28 years	.609

GAMES COACHED WHEN REACHED 250TH WIN AT FLORIDA

Coach	Games	Total Record at Florida	Winning Pct.
Kevin O'Sullivan	375	448-208 in 10 years	.683
Joe Arnold	388	434-244-2 in 11 years	.640
Andy Lopez	390	278-159-1 in 7 years	.636
Dave Fuller	397	556-356-6 in 28 years	.609

GAMES COACHED WHEN REACHED 300TH WIN AT FLORIDA

Coach Kevin O'Sullivan	Games 456	Total Record at Florida 448-208 in 10 years	Winning Pct. .683
Dave Fuller	467	556-356-6 in 28 years	.609
Joe Arnold	483	434-244-2 in 11 years	.640

GAMES COACHED WHEN REACHED 350TH WIN AT FLORIDA

Coach	Games	Total Record at Florida	Winning Pct.
Kevin O'Sullivan	523	448-208 in 10 years	.683
Joe Arnold	540	434-244-2 in 11 years	.640
Dave Fuller	545	556-356-6 in 28 years	.609

GAMES COACHED WHEN REACHED 400TH WIN AT FLORIDA

Coach	Games	Total Record at Florida	Winning Pct.
Kevin O'Sullivan	590	448-208 in 10 years	.683
Dave Fuller	621	556-356-6 in 28 years	.609
Joe Arnold	623	434-244-2 in 11 years	.640

year that the team reached double-digit honorees. An additional five student-athletes earned a spot on the league's Freshman Academic Honor Roll, tying the Gators' best performance.

The University of Florida and Athletics Director Jeremy Foley announced O'Sullivan as its new baseball coach on June 14, 2007. O'Sullivan arrived in Gator Country after serving nine seasons as the pitching coach and recruiting coordinator at Clemson, where he helped the Tigers to nine-straight NCAA Tournament appearances and College World Series berths in 2000, 2002 and 2006. A native of Jupiter, Fla., O'Sullivan became the 21st head coach in school history.

Clemson's associate head coach since 2002, O'Sullivan and the Tigers advanced to NCAA Super Regionals in 2007 for the seventh time since the format was introduced in 1999 before succumbing to Mississippi State. At the time, the total represented the secondmost in the nation. A week earlier, the Tigers claimed the Myrtle Beach Regional with an unblemished 3-0 record and ousted top-seeded Coastal Carolina.

Under his tutelage, 29 Tiger hurlers were chosen in the Major League Baseball Draft, including five in 2007. A school-record 11 Clemson players were taken, highlighted by left-hander Daniel Moskos going fourth overall to the Pittsburgh Pirates. During O'Sullivan's tenure, 11 pitchers were picked in the top-five rounds, including a trio of first-rounders: Mike Paradis (1999), Tyler Lumsden (2004) and Moskos.

He spent the 1998 season with the Twins' Rookie League team in Fort Myers, Fla., that reached the playoffs for the first time. He was also responsible for the development of the pitchers.

O'Sullivan was the pitching coach at Virginia in 1996 and 1997, where he coached All-America and first-rounder Seth Greisenger. In '96, the Cavaliers won their first-ever ACC Tournament title and were 44-21 overall. He coached a total of three pitchers in the two years who were drafted in the top-five rounds, including a first, second, and fifth-round pick, to go along with a 14th-rounder in 1997. O'Sullivan, who helped in the recruitment of student-athletes at Virginia, coached players picked in the third and 44th rounds in 1997 as well.

O'Sullivan coached at Florida Atlantic during the 1994 and 1995 seasons, where he was responsible for the hitters, catchers, infielders and outfielders. From 1992-93, he was an assistant at Florida Community College as the hitting and catching instructor.

In two years at Virginia, nine at Clemson and eight at Florida, he has coached 74 pitchers who have been drafted or signed pro contracts. This list includes six first-rounders, 20 top-five-rounders, 35 top-10-rounders and 10 All-Americans.

O'Sullivan graduated with honors from Virginia with a bachelor's degree in education/sports medicine in 1991. In Charlottesville, he was a member of UVa's Captain Council and Student-Athlete Mentor Program. He later earned a master's degree in exercise science & wellness from Florida Atlantic.

O'Sullivan starred at Virginia as a catcher in 1990 and 1991, where he hit a combined .351. He was a first-team All-ACC and All-ACC Tourney recipient both years and earned a berth on the ACC Academic Honor Roll in 1990. He also played for Florida Community College in 1988 and 1989.

O'Sullivan has two children, a daughter named Payton Tyler O'Sullivan and a son named Finn Thomas O'Sullivan.

SEC Championships Since 2008

FLORIDA	4
LSU	4
Vanderbilt	2
Georgia	1
Ole Miss	1
Mississippi State	1
South Carolina	1

SEC Division Titles Since 2008

LSU	6
FLORIDA	5
South Carolina	3
Vanderbilt	3
Ole Miss	2
Arkansas	1
Auburn	1
Georgia	1
Mississippi State	1

National Seeds In NCAA Tournament Since 2009

FLORIDA	8
LSU	7
South Carolina	2
Vanderbilt	2
Mississippi State	1
Texas A&M	1

NCAA Regionals Hosted Since 2009

3	
FLORIDA	8
LSU	7
South Carolina	6
Vanderbilt	5
Ole Miss	3
Mississippi State	3
Texas A&M	2
Arkansas	1
Auburn	1

NCAA Super Regionals Hosted Since 2009

FLORIDA	7
LSU	6
South Carolina	3
Vanderbilt	3
Texas A&M	2
Arkansas	1
Ole Miss	1
Mississippi State	1

College World Series Appearances Since 2010

FLORIDA	6
LSU	3
South Carolina	3
Vanderbilt	3
Arkansas	2
Ole Miss	1
Mississippi State	1

ASSISTANT COACH CRAIG BELL



CRAIG BELL ASSISTANT COACH 11TH SEASON AT FLORIDA

Craig Bell is in his 11th season with the Gator baseball program after serving as the Seattle Mariners' Supervising Area Scout for Georgia, North Carolina and South Carolina in the years spanning 2000-07. At Florida, he is involved in all facets of the team and has played an integral role in Florida's rise to become one of the nation's premier programs.

Bell has been part of a talented staff that has supervised the Orange and Blue's resurgence over the past 10 seasons, highlighted by UF's first national title in 2017 and a runner-up finish at the 2011 NCAA College World Series. The Gators have made six CWS appearances (2010, '11, '12, '15, '16, '17), 10-consecutive NCAA Regional berths, Southeastern Conference Championships in 2010, 2011, 2014 and 2017 and SEC Tournament titles in 2011 and 2015.

Evidence of the Gators' increased player development under Bell is shown by 10 members of the 2010 team that have already reached the Major Leagues and Florida's total of 64 MLB Draft picks since 2010 leads the nation. UF also has a league-best 192-107 (.636) conference record over the past 10 years.

History was made in 2017 as Florida won its first national championship in school history, sweeping LSU in the CWS Finals by 4-3 and 6-1 scores to bring home the trophy. The Gators finished 52-19 against the nation's toughest schedule and claimed a SEC Championship trophy in addition to the national title. Florida won 50+ games for the sixth time in school history—four of which have come under Kevin O'Sullivan (2011, 2015, 2016, 2017) and the current staff.

A pair of All-Americans led the pitching staff, as junior Alex Faedo led the rotation with a 2.26 ERA and 9-2 record while Michael Byrne led the nation with 19 saves on the season, a new school record. At the conclusion of the season, eight Gators were taken in the 2017 MLB Draft: Faedo (1st round), shortstop Dalton Guthrie (6th round), catcher Mike Rivera (6th round), catcher Mark Kolozsvary (7th round), right-hander David Lee (27th round), right-hander Frank Rubio (29th round), second baseman Deacon Liput (29th round) and Schwarz (38th round).

The 2016 season was another record breaking year for Florida, as the Gators turned in the best regular season (44-11) in program history and equaled the second-most wins in school history with a 52-16 final record and advanced to the College World Series for the fifth time in seven years. Right-handed pitcher Logan Shore was a unanimous First Team selection while first baseman Peter Alonso and righty Shaun Anderson also earned First Team honors. Sophomores Alex Faedo and JJ Schwarz also earned All-America honors. In addition, Jonathan India and Deacon Liput were named Freshman All-America selections. Following the year, the Gators had another stellar draft class enter the professional ranks with an amazing six players drafted in the first three rounds, including a pair of first round picks in A.J. Puk and Dane Dunning.

In 2015, Florida advanced to the Omaha again and finished ranked third with an overall mark of 52-18, the second-most wins for the program. In a season filled with success, the Orange and Blue claimed the SEC Tourney with four straight victories, including triumphs over No. 1 LSU and No. 9 Vanderbilt, and swept through the Regionals and Super Regionals held at McKethan Stadium. The trio of outfielder Harrison Bader, catcher/designated hitter

JJ Schwarz and third baseman Josh Tobias achieved All-American status and second baseman Dalton Guthrie, catcher/designated hitter Mike Rivera and Schwarz picked up Freshman All-American honors. Schwarz was the National Freshman Hitter of the Year by the National Collegiate Baseball Writers Association (NCBWA) and Louisville Slugger's Co-Freshman of the Year, while nine more Gators were taken in the Major League Baseball Draft, highlighted by first-rounder Richie Martin.

In 2014, Florida captured the SEC Championship for the third time in five years and reached the 40-win plateau for the fifth time in Bell's tenure. Voted third in the Eastern Division in the SEC Coaches' Preseason Poll, the Gators went 21-9 in league play to secure the program's 13th conference title and collected its fourth East crown since 2009. The club boasted a pair of All-Americans, catcher Taylor Gushue and right-hander Logan Shore, who was Perfect Game's National Freshman of the Year and the SEC Freshman of the Year. In addition, Bader, Gushue and Shore earned All-SEC recognition, first baseman Peter Alonso, Shore and third baseman John Sternagel were Freshman All-SEC and six players were selected in the MLB Draft.

The No. 1 team in the nation for the majority of 2012, the Gators were the top national seed for the NCAA Tournament and claimed all three of their outings during the Gainesville Regional for the fourth year in a row and then swept No. 11 NC State in the Gainesville Super Regional to secure the program's unprecedented thirdconsecutive College World Series berth en route a final record of 47-20. In a wild SEC race that came down to the final day, UF tied for second in the Eastern Division and third overall, just one game shy of a third-consecutive championship. Nine Gators were drafted, including five players in the first three rounds (Mike Zunino and Brian Johnson in the first round, second-rounders Nolan Fontana and Steven Rodriguez and Austin Maddox in the third round). Rodriguez became the first player from the 2012 Draft to reach the Major Leagues with the Los Angeles Dodgers, while starting Seattle Mariners' catcher Zunino was the first position player from that class to advance to the Majors.

Under Bell's tutelage in 2011, Florida turned in a remarkable season that culminated in a school-record 53 victories and a second-place performance in Omaha, Neb. Rated first in Baseball America's preseason rankings for the first time in school history, the Gators went 22-8 in league play for the second-straight campaign and shared the SEC Championship with South Carolina and Vanderbilt. UF blanked the Commodores, 5-0, to capture their first SEC Tournament title since 1991. After being rewarded with the second national seed for the NCAA Tournament, Florida swept through the NCAA Gainesville Regional and defeated Mississippi State in the Super Regional to reach the CWS. At TD Ameritrade Park Omaha, the Gators downed Texas (8-4) and Vanderbilt twice (3-1, 6-4) to reach the final round for the second time in school history.

In '10, the Gators captured nine of their 10 SEC series, including the final eight in a row, and brought home the 11th league title in school history by taking the final regular-season series at South Carolina. Florida finished with a school-best conference mark of 22-8, secured its second-straight SEC Eastern Division crown and its 47 victories was the second-highest total since the '05 club went 48-23. In NCAA action, UF knocked off Bethune-Cookman,

THE CRAIG BELL FILE

Birthdate: January 14, 1966

Hometown: West Palm Beach, Fla.

Education: Associate of Arts - Palm Beach Community

College, 1987

Bachelor of Science - Physical Education, University of North Florida, 1989

COACHING CAREER:

Head Coach, Palm Beach Post 12 in American Legion, 1990-95

Head Coach, Palm Lakes High School, 1990-98

Assistant Coach, Wellington High School, 1999-2000

Assistant Coach, University of Florida, 2007-present

PROFESSIONAL BASEBALL EXPERIENCE:

Associate Professional Scout, Cincinnati Reds, 1993-2000 Supervising Area Scout, Seattle Mariners, 2000-07

PLAYING CAREER:

Palm Beach Community College, 1986-87

University of North Florida, 1988-89

Oregon State and Florida Atlantic to emerge victorious in the Gainesville Regional for the second year in a row and then defeated Sunshine State rival Miami twice in the Super Regional to punch the school's sixth ticket to Omaha.

Building upon the momentum generated from 2008, when the Gators earned their first NCAA berth in three years and were the runner-up in the SEC East, Bell's coaching efforts were rewarded with Florida advancing to NCAA Super Regionals in 2009 for the first time in four years. In addition, the Gainesville crew brought home the East title and finished one game in the league standings behind co-champions LSU and Ole Miss en route to a 42-22 overall mark. Not only did the Gators sweep through their own Regional with a dramatic win over Bethune-Cookman and a pair of victories over Miami, they edged closer to reaching the College World Series in just the coaching staff's second year.

In his initial season at Florida, Bell worked with a team that had limited expectations that developed into a group that earned the second seed at the NCAA Tallahassee Regional and posted a third-place finish in the SEC. He had previously been an Associate Professional Scout in the Sunshine State for the Cincinnati Reds from 1993-2000. Bell also has experience scouting in Canada, the Dominican Republic and within the Cape Cod Baseball League each summer.

Bell was an assistant coach at Wellington High School in Palm Beach County, Fla., in 1999-2000 and helped the Wolverines to the Class 6A state championship. He was the head coach of the Palm Beach Lakes High School baseball team between 1990-98 and also coached Palm Beach Post 12 in American Legion from 1990-95. Bell earned Coach of the Year accolades from The Palm Beach Post and The Sun Sentinel in both 1994 and 1995 and collected the Palm Beach County Coaches' Association's Class 6A top coaching honor in 1994 and 1997.

During his coaching career, he has had 102 players chosen in the Major League Baseball Amateur Draft, including 11 first-rounders.

Bell earned his bachelor's degree in physical education from the University of North Florida in 1989, and was a member of the Ospreys' baseball team during the 1988 and 1989 seasons while fellow Florida staff member Brad Weitzel was an assistant coach at UNF. In addition, he was a two-year letterwinner on the diamond at Palm Beach Community College, where he earned his associate of arts degree in 1987.

Bell, a native of West Palm Beach, Fla., is married to the former Karri Roy of Pontiac, Mich. The couple has two sons, Ryan and Kyle.

ASSISTANT COACH BRAD WEITZEL



BRAD WEITZEL ASSISTANT COACH

11TH SEASON AT FLORIDA

Brad Weitzel is in his 11th season at Florida and has helped the Gators reach the NCAA Tournament all 10 years that he has been a member of Kevin O'Sullivan's staff and helped the program win its first national title in 2017.

During his tenure, the Orange and Blue have advanced to the NCAA College World Series six times in the past eight seasons, captured seven NCAA Regionals, seized five Southeastern Conference Eastern Division crowns, brought home four SEC titles and won the 2011 and 2015 SEC Tournaments. While with the Gators, he has overseen the development of 18 All-Americans, 17 Freshman All-Americans and 38 All-SEC recipients.

Involved in all facets of the program, Weitzel's efforts have been critical to the team's resurgence over the past 10 years to become a national powerhouse. His work with the Gator defense in 2015 resulted in a school-record fielding percentage of .984 that led the nation and was the second-best performance in NCAA history. Under his watch, UF has registered its top-eight fielding teams in school history (.984 in 2015, .982 in 2016, .981 in 2017, .978 in 2010, .977 in 2012, .975 in both 2013 and 2014 and .974 in 2011).

History was made in 2017 as Florida won its first national championship in school history, sweeping LSU in the CWS Finals by 4-3 and 6-1 scores to bring home the trophy. The Gators finished 52-19 against the nation's toughest schedule and claimed a SEC Championship trophy in addition to the national title. Florida won 50+ games for the sixth time in school history—four of which have come under Kevin O'Sullivan (2011, 2015, 2016, 2017) and the current staff

A pair of All-Americans led the pitching staff, as junior Alex Faedo led the rotation with a 2.26 ERA and 9-2 record while Michael Byrne led the nation with 19 saves on the season, a new school record. At the conclusion of the season, eight Gators were taken in the 2017 MLB Draft: Faedo (1st round), shortstop Dalton Guthrie (6th round), catcher Mike Rivera (6th round), catcher Mark Kolozsvary (7th round), right-hander David Lee (27th round), right-hander Frank Rubio (29th round), second baseman Deacon Liput (29th round) and Schwarz (38th round).

Off the field, the Gators had 12 student-athletes named to the 2017 Spring Academic Honor Roll. Six newcomers were named to the 2016-17 First Year Academic Honor Roll.

The 2016 season was another record breaking year for Florida, as the Gators turned in the best regular season (44-11) in program history and equaled the second-most wins in school history with a 52-16 final record and advanced to the College World Series for the fifth time in seven years. Right-handed pitcher Logan Shore was a unanimous First Team selection while first baseman Peter Alonso and righty Shaun Anderson also earned First Team honors. Sophomores Alex Faedo and JJ Schwarz also earned All-America honors. In addition, Jonathan India and Deacon Liput were name Freshman All-America selections. Following the year, the Gators had another stellar draft class enter the professional ranks with an amazing six players drafted in the first three rounds, including a pair of first round picks in A.J. Puk and Dane Dunning.

In 2015, the Gators used four straight victories in Hoover, Ala., to bring home the SEC Tourney crown and were rewarded with a national seed in the NCAA Tournament for the sixth time in the past seven years, the only school in the country which can make that claim. After taking the NCAA Gainesville Regional, UF knocked off No. 10 Florida State twice in the NCAA Gainesville Super Regional to produce the program's ninth trip to the NCAA College World Series. The squad overpowered No. 8 Miami twice during the event, marking the first time in school history it had ousted both UM and FSU from the same postseason, and finished ranked third in the final rankings with an overall mark of 52-18.

Picked third in the East in the preseason coaches' poll in 2014, the Gators secured their third SEC Championship in five years, hosted a Regional and reached the finals of the SEC Tournament on its way to a 40-23 record.

In 2012, Florida boasted five All-Americans and a pair of first-round picks and advanced to Omaha for the third-straight time for the first time in school history after sweeping through the Gainesville Regionals and Super Regionals at McKethan Stadium.

During a memorable 2011 campaign, the Gators established a school record for wins, advanced to the NCAA College World Series Championship Finals, captured their second-straight SEC title and collected their first SEC Tournament trophy since 1991. UF finished with an overall mark of 53-19 and returned to Omaha, Neb., in consecutive seasons for the first time after claiming the Regionals and Super Regionals held on its own turf.

In 2010, the Gators earned their first SEC Championship in five years and advanced to the final College World Series held at historic Rosenblatt Stadium. Along the way to an impressive 47-17 performance and a top-10 national ranking, UF also seized its second-consecutive SEC Eastern Division crown, swept through the NCAA Gainesville Regional for the second year in a row and defeated Miami twice in the Gainesville Super Regional to reach the CWS

In '09, the Gators claimed the SEC East, won the NCAA Gainesville Regional with three-straight wins, appeared in Super Regionals for the first time in four years and enjoyed their highest finish in the national rankings since 2005 with a consensus top-15 showing. Florida enjoyed an increase in batting average (.309) and fielding percentage (.966), as well as a drop in the staff's earned run average (4.27), for the second-consecutive year.

During Weitzel's first season at UF in 2008, the Gators returned to the NCAA Tournament for the first time since the program was the runner-up at the 2005 NCAA College World Series. His efforts were instrumental in helping UF improve across the board in hitting, pitching and fielding on its way to a third-place showing in the SEC after preseason projections had the club expected to finish near the bottom of the league. In 30 league games, the Gators boasted an SEC-best .305 batting average and also registered the lowest team FRA (4 00)

Named the Florida Diamond Club Scout of the Year in 1998, 1999 $\,$

THE BRAD WEITZEL FILE

Birthdate: November 16, 1957 **Hometown:** Salamanca, N.Y.

Education: Associate of Arts - Palm Beach Community College, 1980

Bachelor of Science - Health and Physical Education, University of Georgia, 1983

Master of Science - Health Education, Nova Southeastern University, 1987

COACHING CAREER:

Assistant Coach, Palm Beach Community College, 1984-87

Pitching Coach, Erie (Pa.) Sailors, New York-Penn League, 1990

Assistant Coach, University of North Florida, 1987-91

Coach, Minnesota Twins, Instructional League, 1996-2001

Coach, Gulf Coast League Twins, 1996 & 2000

Assistant Coach, University of Florida, 2007-present

PROFESSIONAL BASEBALL EXPERIENCE:

Florida Area Scout, Minnesota Twins, 1991-2007

PLAYING CAREER:

Palm Beach Community College, 1979-80

University of Georgia, 1981-82

and 2004, Weitzel became a member of the Gator staff in June 2007 after serving as the Florida Area Scout for the Minnesota Twins since 1991. Nineteen of his signees have reached the Major Leagues, including A.J. Pierzynski of the Atlanta Braves and Denard Span of the Washington Nationals. Weitzel was a coach for Minnesota's organization in the Instructional League between 1996 and 2001, coached with the Gulf Coast League Twins in 1996 and was the team's pitching coach in 2000.

An assistant coach at the University of North Florida from 1987-91, Weitzel served on the staff of the Ospreys' teams which placed third in both the 1989 and 1991 National Association of Intercollegiate Athletics (NAIA) World Series in Lewiston, Idaho.

Weitzel served as pitching coach for the Erie (Pa.) Sailors of the New York-Penn League in 1990 and guided the squad to a runner-up performance in the best-of-three championship series versus the Oneonta (N.Y.) Yankees. He was also an assistant at Palm Beach (Fla.) Community College from 1984-87. Weitzel coached current Gator assistant Craig Bell all four years of his collegiate career, in 1986-87 at Palm Beach and in 1988-89 at UNF, and coached O'Sullivan when the UF skipper was a member of the 1987 Jupiter (Fla.) American Legion team.

Weitzel earned his master's degree in health education from Nova Southeastern University (1987) and his bachelor's degree in health and physical education (1983) from the University of Georgia, where he was an infielder for the Bulldogs under head coach Steve Webber in 1981-82. He received an associate of arts degree from Palm Beach in 1980 and was a two-year letterwinner on the baseball team for head coach Dusty Rhodes during the 1979 and 1980 seasons.

Weitzel and his wife, Lori, have been married for over 33 years and are the parents of 22-year-old twins, Layne and Lucas. Lucas, who holds the national career prep record for hit-by-pitches (71), and Layne both graduated from UF.

VOLUNTEER ASSISTANT COACH LARS DAVIS



LARS DAVIS VOLUNTEER ASSISTANT COACH FOURTH SEASON AT FLORIDA

Lars Davis is in his fourth season as a volunteer assistant coach with the University of Florida baseball program. His efforts the past three seasons played a key role in the Gators winning their first national title and three-straight NCAA College World Series appearances. In addition, Florida has compiled 156 wins in the past three seasons, the most in program history over a three-year span.

History was made in 2017 as Florida won its first national championship in school history, sweeping LSU in the CWS Finals by 4-3 and 6-1 scores to bring home the trophy. The Gators finished 52-19 against the nation's toughest schedule and claimed a SEC Championship trophy in addition to the national title. Florida won 50+ games for the sixth time in school history—four of which have come under Kevin O'Sullivan (2011, 2015, 2016, 2017) and the current staff.

A pair of All-Americans led the pitching staff, as junior Alex Faedo led the rotation with a 2.26 ERA and 9-2 record while Michael Byrne led the nation with 19 saves on the season, a new school record. At the conclusion of the season, eight Gators were taken in the 2017 MLB Draft: Faedo (1st round), shortstop Dalton Guthrie (6th round), catcher Mike Rivera (6th round), catcher Mark Kolozsvary (7th round), right-hander David Lee (27th round), right-hander Frank Rubio (29th round), second baseman Deacon Liput (29th round) and Schwarz (38th round).

Off the field, the Gators had 12 student-athletes named to the 2017 Spring Academic Honor Roll. Six newcomers were named to the 2016-17 First Year Academic Honor Roll.

The 2016 season was a record breaking year for Florida, as the Gators turned in the best regular season (44-11) in program history and equaled the second-most wins in school history with a 52-16 final record and advanced to the College World Series for the fifth time in seven years. Five players earned All-America honors and the team produced eight MLB draft picks, including a pair of first rounders.

In 2015, the Gators swept through the Regionals and Super Regionals held at McKethan Stadium and finished the season with a 52-18 record. In addition, the Orange and Blue claimed the Southeastern Conference Tournament by notching four straight victories in Hoover, Ala., and finished with an overall record of 52-18 and a No. 3 ranking in the final polls.

Davis arrived in Gainesville after completing the 2014 season with the Lehigh Valley IronPigs, the Triple-A affiliate of the Philadelphia Phillies. A third-round selection of the Colorado Rockies in the 2007 Major League Baseball Draft, the Grande Prairie, Alberta, native enjoyed an eight-year professional career with three organizations: the Rockies, Arizona Diamondbacks and the Phillies.

A two-year starting catcher at the University of Illinois in 2006-07, Davis was the second-highest drafted position player in school history and was an All-American during his junior campaign, when he was named the 2007 Big Ten Player of the Year. With a .400 batting average, he became the first Fighting Illini player to hit

.400 in a season since 1996 and he put together a 19-game hitting streak. Davis paced the Big Ten that year in total bases (145), hits (90) and homers (13) and also led his squad in runs (55), slugging percentage (.644) and on-base percentage (.461).

His wife, Katie, is a member of the University Athletic Association as well, serving as the head athletic trainer for the two-time defending national champion Gator softball team.

PLAYING HONORS:

Post-Season All-Star with the Double-A Tulsa (Okla.) Drillers, 2012

Mid-Season All-Star with the Double-A Tulsa (Okla.) Drillers, 2012

Player of the Week with the Class-A Short-Season Tri-City (Wash.) Dust Devils, 2007

Chosen by the Colorado Rockies in the 3rd round of the MLB Draft (No. 102 overall), 2007

Second-highest drafted position player in University of Illinois baseball history, 2007

Second-team All-American by Louisville Slugger/Collegiate Baseball, 2007

Third-team All-American by the American Baseball Coaches
Association 2007

Big Ten Player of the Year, 2007

First-team All-Big Ten, 2007

Illinois Team Most Valuable Player, 2007

First Illinois player to hit .400 in a season in 11 years, 2007

Led the Big Ten in total bases (145), hits (90) and homers (13), 2007

Led the Fighting Illini in batting average (.400), hits (90), RBI (56), runs (55), homers (13), slugging percentage (.644) and on-base percentage (.461), 2007

Big Ten Player of the Week, 2007 (March 27)

Dawg of the Year at Prairie Baseball Academy, 2005

Ranks second all-time in single-season homers (7) at Prairie Baseball Academy, 2005

Listed as the ninth-best Canadian prospect for the MLB Draft,

Top Male Athlete in the Grande Prairie Composite graduating class, 2003

Chosen by the Tampa Bay Rays in 49th round of the MLB Draft (No. 1,429 overall), 2003

THE LARS DAVIS FILE

Birthdate: November 7, 1985

Hometown: Grande Prairie, Alberta, Canada

Education: Diploma in General Studies – Lethbridge College. 2005

Pursuing Bachelor of Science – Molecular & Cellular Biology, University of Illinois at Urbana-Champaign

COACHING CAREER:

Volunteer Assistant Coach, University of Florida, 2014-present

PROFESSIONAL BASEBALL EXPERIENCE:

Colorado Rockies' Organization

Tri-City (Wash.) Dust Devils – (Class A Short-Season – Northwest League), 2007

Asheville (N.C.) Tourists – (Class A – South Atlantic League), 2008

Modesto (Calif.) Nuts (Class A Advanced – California League), 2009

Tulsa (Okla.) Drillers (Double A – Texas League), 2010-12

Salt River Rafters (Arizona Fall League), 2012

Big League Spring Training (Colorado Rockies), 2012-13

Colorado Springs (Colo.) Sky Sox (Triple A – Pacific Coast League), 2013

Arizona Diamondbacks' Organization

Mobile (Ala.) BayBears – (Double A – Southern League),

Philadelphia Phillies' Organization

Reading (Pa.) Fightin Phils – (Double A – Eastern League), 2014

Lehigh Valley (Pa.) IronPigs – (Triple A – International League), 2014

COLLEGIATE PLAYING CAREER:

Canadian Prairie Baseball Academy, 2005

University of Illinois, 2006-07

FLORIDA BASEBALL SUPPORT STAFF



BUDDY MUNROE

DIRECTOR OF BASEBALL OPERATIONS SEVENTH SEASON AT FLORIDA

Former Gator catcher Buddy Munroe is in his fourth season as the Director of Baseball Operations for the University of Florida baseball program following a season as the team's volunteer assistant coach. After being taken in the 22nd round of the 2009 Major League Baseball Draft by Minnesota with the 672nd choice, Munroe played two seasons with the Twins' minor league affiliates in Elizabethton (Tenn.) and Beloit (Wis.).

He manages UF's team travel arrangements by organizing flights, bus trips and hotel accommodations, oversees the budget and assists all members of the coaching staff in their day-to-day tasks and recruiting paperwork. Munroe's other responsibilities include serving as a game manager, coordinating maintenance within the \$13-million-dollar facility, as well as hiring and managing the ushers for home games at McKethan Stadium. In addition, he is involved with everything related to the Gator baseball camps which are held several times per year.

His work in 2017 helped the Gators win the program's first national title in the team's third-straight College World Series trip.

UF reached Regionals every year that he was on the coaching staff as a volunteer assistant and as a student assistant.

In helping Florida reach the 2009 NCAA Gainesville Super Regional as a junior, Munroe played in 51 games, starting 40 games behind the plate and four as the designated hitter. He hit .270 with 26 RBI, 23 runs, 11 walks, seven doubles and five homers and was 3-for-4 on the basepaths. In SEC play, Munroe batted .275 with 14 runs, 14 RBI and five doubles. Eight of his 25 hits in league play went for extra bases, as he had five doubles and three round-trippers. He started two of the three games at catcher during the NCAA Gainesville Regional and was 2-for-5 in the finale against Miami (FL), with an RBI grounder in the five-run first inning and he later doubled and scored in the third stanza. Munroe delivered the game-winning hit, a walk-off single with a one-out and the bases loaded in the bottom of the ninth, to down Florida State on St. Patrick's Day, when he was 3-for-5 with two RBI.

During his sophomore season in 2008, Munroe started at catcher 32 times in 38 games played and batted .237 with 17 RBI. He scored 15 runs, with four doubles, three homers and three sacrifice flies. Munroe started every game of the series at Ole Miss and was second on the squad with a .400 (4-for-10) effort. He set a season high with three RBI and belted his first homer in the finale, when he was 2-for-3 and scored twice to help UF secure its first series victory in Oxford since 1997. Munroe joined the Gators after seeing action in five games as a rookie at Clemson.

Munroe earned his bachelor's degree in anthropology from Florida in 2013 and his master's degree in sport management with a minor in entrepreneurship in 2017.

THE BUDDY MUNROE FILE

COACHING CAREER:

Student Assistant Coach, University of Florida, 2012-13
Volunteer Assistant Coach, University of Florida, 2013-14
Director of Baseball Operations, University of Florida,
2014-present

COLLEGIATE PLAYING CAREER:

Clemson University, 2007

University of Florida, 2008-09

PROFESSIONAL BASEBALL EXPERIENCE:

Elizabethton (Tenn.) Twins (Rookie - Appalachian League), 2009-10

Beloit (Wis.) Snappers, (Class A – Midwest League), 2009

FLORIDA BASEBALL SUPPORT STAFF



PAUL CHANDLER BASEBALL STRENGTH & CONDITIONING COORDINATOR NINTH SEASON AT FLORIDA

Paul Chandler is in his ninth season as the Strength and Conditioning Coordinator for the baseball program and in his seventh season working with the Gator softball program at the University of Florida. His responsibilities include designing and implementing year-round strength, speed and conditioning workouts for the Gators in the Griffin/Oakley Strength and Conditioning Center. Chandler guides each student-athlete through an individual training program designed to enhance strength, as well as explosive power, speed, agility, endurance, coordination, balance, flexibility and mental toughness.

Chandler previously assisted in the design, organization and execution of strength and conditioning program for the Gator football team. He was part of the staff for the 2006 squad that brought home the school's second national championship and seventh SEC title.

He is officially certified through the National Strength and Conditioning Association (NSCA) as a Strength and Conditioning Specialist. Chandler is a member of the Collegiate Strength and Conditioning Coaches association (CSCCa) and has passed the Strength and Conditioning Coach Certified (SCCC) certification examination.

The SCCC is the most comprehensive certification of its kind and tests the candidates' scientific knowledge, as well as their ability to apply this knowledge in a live working, practical environment. Those candidates preparing to take this certification examination must undergo an eight-to-nine month internship under the supervision of a CSCCa approved mentor. This mentor's responsibility is to guide the candidate and help him develop the skills necessary to become a successful strength and conditioning coach. In addition, Chandler has completed American Red Cross CPR training and earned his Automated External Defibrillator (AED) certification.

At Florida, Chandler manages and organizes student-athletes' data, organizes and administers weight room scheduling, purchasing and maintenance and assists in the planning of the strength and conditioning all-sports clinics and camps. He also helps with the mentoring of the strength and conditioning interns.

Prior to his return to Gainesville in January 2010, Chandler was a strength and conditioning coordinator at West Virginia for two years, working primarily with the Mountaineer football and baseball teams. Chandler went to Morgantown after a three-year stint at Florida as a strength and conditioning assistant coach for two years and as an intern for one. In that capacity, he worked with Gator football, throwers for the women's track team and oversaw the strength and conditioning program for members of UF's men's and women's swimming programs.

In addition, he served as a graduate assistant football and strength coach at Harding University between January and July 2005. During this time frame, Chandler assisted with the development of the Bison defensive line and led strength and conditioning workouts and pool workouts.

A 2003 graduate of Harding with a bachelor's degree in kinesiology, he earned a master's degree in education with emphasis on

kinesiology from Harding in 2005. Chandler and his wife, Veronica, live in the Gainesville area with their son, Jack, and daughter, Vivian

BASEBALL ACCOLADES

- 2010 College World Series
- 2011 College World Series
- 2012 College World Series
- 2015 College World Series
- 2016 College World Series
- 2017 National Champions
- 2010 SEC Champions
- 2011 SEC Champions
- 2014 SEC Champions
- 2017 SEC Champions
- 13 MLB Big League Players (WVU and UF since 2010)
- 67 Total MLB Draft picks
- 20 All-America Selections
- 31 All-SEC Selections
- C Mike Zunino (UF, 2010-12): 2011 SEC Player of the Year, 2012 Dick Howser Trophy winner, 2012 USA Baseball Golden Spikes Award winner, 2012 Johnny Bench Award winner
- P/1B Brian Johnson (UF, 2010-12): 2012 John Olerud Two-Way Player of the Year winner

MLB FIRST ROUND DRAFT PICKS

C Mike Zunino, Florida 2012, Seattle Mariners LHP/DH Brian Johnson, Florida 2012, Boston Red Sox RHP Jonathon Crawford, Florida 2013, Detorit Tigers SS Richie Martin, Florida, 2015, Oakland A's LHP A.J. Puk, Florida, 2016, Oakland A's RHP Dane Dunning, Florida 2016, Washington Nationals RHP Alex Faedo, Florida 20107, Detroit Tigers

SOFTBALL ACCOLADES

- 2014 National Champions
- 2015 National Champions
- 2013 Women's College World Series
- 2014 Women's College World Series
- 2015 Women's College World Series
- 2017 Women's College World Series
- 2013 SEC Champions
- 2015 SEC Champions
- 2016 SEC Champions
- 2017 SEC Champions
- 17 All-America Selections
- 26 All-SEC Selections
- P Lauren Haeger (UF, 2012-15): 2015 Honda Sports Award, USA Softball National Collegiate Player of the Year, WCWS Most Outstanding Player
- P Kelly Barnhill (UF, 2016-present): 2017 ESPY Best Female Collegiate Athlete, 2017 espnW Player of the Year, 2017 Honda Sports Award, 2017 USA Softball National Collegiate Player of the Year,

FOOTBALL ACCOLADES

- 2006 National Champions (Football)
- 2006 SEC Champions (Football)
- 2006 Outback Bowl
- 2007 Tostitos BCS National Championship Game
- 2008 Capital One Bowl
- 2008 Meineke Car Care
- 2010 Gator Bowl
- 2011 Outback Bowl
- · 2012 Gator Bowl
- 57 Total NFL Draft picks
- 14 All-America Selections
- 20 All-SEC Selections
- QB Tim Tebow (UF, 2006-09): 2007 Heisman Trophy Winner

NFL FIRST ROUND DRAFT PICKS

DE Jarvis Moss, Florida 2007, Denver Broncos S Reggie Nelson, Florida 2007, Jacksonville Jaguars DE Derrick Harvey, Florida 2008, Jacksonville Jaguars WR Percy Harvin, Florida 2009, Minnesota Vikings CB Joe Haden, Florida 2010, Cleveland Browns C Maurkice Pouncey, Florida 2010, Pittsburgh Steelers QB Tim Tebow, Florida 2011, Miami Dolphins DL Sharriff Floyd, Florida, 2013, Minnesota Vikings S Matt Elam, Florida, 2013, Baltimore Ravens DL Dominique Easley, Florida, 2014 New England Patriots WR Tavon Austin, West Virginia, 2013, St. Louis Rams

FLORIDA BASEBALL SUPPORT STAFF



JON MICHELINI BASEBALL ATHLETIC TRAINER

FIFTH SEASON AT FLORIDA

Jon Michelini is in his fifth season as the Head Athletic Trainer for the Gators baseball program and is responsible for the prevention, care and rehabilitation of injuries. He also oversees the management of the baseball and softball athletic training facilities.

Michelini joined Florida's athletic training staff in January 2014 and helped the Gators to their third Southeastern Conference Championship in the past five years that season. Last spring, UF reached the Men's College World Series for the second straight season. While at LSU beginning in the fall of 2010, he worked with the Tigers' baseball program and had secondary responsibilities overseeing men's golf and cheerleading.


Michelini went to Baton Rouge after spending three years at Auburn as the certified trainer for baseball. Before his time on the Plains, Michelini spent three years at Stetson as an assistant athletic trainer, working primarily with men's soccer and baseball.

Prior to joining Stetson, Michelini served as a certified graduate assistant at South Alabama, working with track & field, cross country and baseball. He earned his master's degree in exercise science from South Alabama in 2004.

Michelini received his bachelor's of science in exercise and sport sciences from the University of Florida in 2001. In his first stint in Gainesville, he worked with the Gators' baseball team under head coach Andy Lopez.

Michelini also interned with HealthSouth, Buchholz High School, Hampton Oaks Sports Medicine Center and Gaither High School.

A native of Oradell, N.J., he is married to the former Heather Quicke of Perry, Fla. The couple has two children, a daughter, Lillian, and a son, Hamilton.



EDMUND BOYD ASSISTANT DIRECTOR OF ATHLETIC EQUIPMENT

ASSISTANT DIRECTOR OF ATHLETIC EQUIPMENT
12TH SEASON AT FLORIDA

Edmund Boyd is in his 12th season as UF's Assistant Director of Athletic Equipment and is Gator Baseball's Equipment Manager, a position he undertook in December of 2006. His main responsibilities revolve around ordering and accounting all of Florida's baseball equipment from Easton, New Era, Nike and Rawlings, while also directing actual game-day equipment efforts for the team. Boyd oversees a staff of seven student managers and runs a state-of-the art area within the baseball complex which houses everything needed by the student-athletes.

A native of Fresno and then Ridgecrest, Calif., Boyd earned his bachelor's degree in administrative management in 1989 from the University of Arkansas and received his master's in recreation management from UA in 1990. From 1991-99, he worked in the intramural sports program at the University of Florida and assisted in game-day operations for the Gator baseball and football programs between 1991 and 2006. Boyd was also the Regional Manager for DeConna Ice Cream for six years spanning 2000-06. When not handling the baseball team's equipment needs, Boyd enjoys spending time with his four children, Tommy, Katherine, Penelope and Alexandra.



ANN HUGHES ASSISTANT DIRECTOR OF STUDENT SERVICES

37TH SEASON AT FLORIDA

Ann Hughes is in her 37th year at the University of Florida and is currently the Assistant Director of Student Services for the Office of Student Life. She coordinates housing and orientation for all of the Gator student-athletes, is responsible for international student-athlete services and assists with the graduation studies. In addition to working as the Academic Counselor for the Gator baseball team for the past 22 years, Hughes also acts in the same capacity for the men's and women's golf student-athletes. When she started working with UF in 1981 as an Academic Counselor, Hughes was one of the first full-time academic counselors for female student-athletes in the nation.

Prior to coming to Florida, Hughes worked at the University of Nebraska-Lincoln as a graduate intern in 1981. She worked directly with the football and basketball student-athletes in academic advising and coordinating official visits for their recruits. In 1979, Hughes worked in San Diego, Calif., with the Aztec Athletic Foundation of San Diego State University and the Holiday Bowl. She also worked with the National Football League's Seattle Seahawks in 1977 as a Public Relations Assistant.

A native of Tacoma, Wash., Hughes graduated from the University of Washington in Seattle, where she received a bachelor's degree in history in 1978. She continued her education at Ohio University, earning her master's in education and sports administration in 1979. While at these institutions, Hughes she also worked in their athletic departments as a student and graduate assistant in the athletics director's office. She has served on the Executive Board of the National Association of Athletic Advisors for Athletics and was awarded their Distinguished Service Award in 1997.



2018 GATOR BASEBALL

PLAYER PROFILES



#35 ANDREW BAKER

OF/LHP • 5-10 • 190 • L/L • SOPHOMORE • 1L HAINES CITY, FLA. • RIDGE COMMUNITY HIGH SCHOOL MAIOR: SOCIOLOGY

AS A FRESHMAN (2017): Played in 18 games, seeing time in the outfield, and made 18 appearances on the mound...Posted a 1-2 record with a 8.03 earned run average over 12.1 innings...Struck out 16 batters with seven walks...Hit .154 (4-for-26) in limited action at the plate and had one double...Pitched a season high 2.2 innings without allowing a run against Florida State with four strikeouts and earned his first career win...Started in center field and notched his first career hit at Auburn on March 17.

SUMMER (2017): Played for the Madison Mallards in the Northwoods League, seeing action on the mound and in the field... Pitched in 10 games with a 2.28 ERA over 23.2 innings...Had 21 strikeouts to six walks...Went 17-for-82 (.207) at the plate with 13 runs scored and 19 walks...Had three doubles and eight RBI.

HIGH SCHOOL: Drafted in the 36th round by the Cleveland Indians in the 2016 MLB First-Year Player Draft...Ranked the No. 4 left handed pitcher in the state of Florida by Perfect Game and the No. 13 overall player in the state...In four years at Ridge Community, had a 2.66 earned run average in 163.1 innings with 196 strikeouts...As a senior, tossed 49.1 innings with a 0.85 ERA and 74 strikeouts...Batted .399 in his high school career with 65 runs scored and 47 RBI in 100 games...As a senior, hit .421 with 17 RBI in 25 games and stole 14 bases...Named to the 2016 Rawlings-Perfect Game Preseason Florida Region First Team.

PERSONAL:

Full Name: Andrew Baker

Birthdate: March 11, 1998

Parents: Anthony and Patricia Baker

Siblings: Brother, Anthony Baker II; Sister, Antrice Baker

High School Coach: Alex Santiago, Haines City HS

Hobbies: Playing video games (NBA2K) and hanging out with friends

Best Advice Received: Never allow someone to take your power.

Other: Favorite MLB player is Yasiel Puig; favorite non-baseball athlete is Lebron James...Favorite TV channel is ESPN; favorite movie is Hunger Games...Favorite actor is Denzel Washington; favorite music artist is Future.

BAKER'S CAREER HIGHS

Hits: 1, 4 times

Doubles: 1, at Auburn, Mar 19, 2017

Total bases: 2, at Auburn, Mar 19, 2017

Runs scored: 2, USF, May 09, 2017

Walks: 1, at Auburn, Mar 19, 2017

Hit by pitch: 1, 4 times

Struck out: 4, at Stetson, Mar 21, 2017 **At bats:** 6, at Stetson, Mar 21, 2017

Caught stealing: 1, Tennessee, Apr 08, 2017; Jacksonville,

May 03, 2017

Innings pitched: 2.2, Florida State, Mar 14, 2017 **Walks allowed:** 3, vs Arkansas, May 27, 2017

Strikeouts: 4, Florida State, Mar 14, 2017

Batters faced: 8, Florida State, Mar 14, 2017; Florida A&M, May 02, 2017; vs Arkansas, May 27, 2017

Field chances: 2, Tennessee, Apr 08, 2017

Putouts: 2, Tennessee, Apr 08, 2017

Assists: 1, 4 times

BAKER'S CAREER STATISTICS

HITTIN	G																								
Year	Avg	GP	GS	AB	R	Н	2B	3B	HR	RBI	TB	SLG%	BB	HBP	SO	GDP	OB%	SF	SH	SB	ATT	P0	Α	E	FLD%
2017	.154	18	5	26	4	4	1	0	0	0	5	.192	1	4	9	0	.290	0	0	0	2	11	4	0	1.000
TOTAL	.154	18	5	26	4	4	1	0	0	0	5	.192	1	4	9	0	.290	0	0	0	2	11	4	0	1.000
PITCHI	NG																								
Year	ERA	14/																							
ıcaı	LKA	W	L	App	GS	CG	SHO	CBO	SV	IP	Н	R	ER	BB	SO	2B	3B	HR	BF	B/Avg	WP	HBP	BK	SFA	SHA
2017	8.03	1	2	App 18	GS	0	0	CBO	SV	IP 12.1	H 23	R 11	ER 11	BB 7	SO 16	2B 1	3B 0	HR 1	BF 68		WP 2	HBP 1	BK 0	SFA 1	SHA 1



#32 KEENAN BELL

INF/OF • 6-1 • 235 • L/L • SOPHOMORE • 1L JACKSONVILLE, FLA. • EPISCOPAL SCHOOL OF JACKSONVILLE MAJOR: FOOD & RESOURCE ECONOMICS

2017 SEC First-Year Academic Honor Roll

AS A FRESHMAN (2017): Played in 34 games with 24 starts...Saw time at first base and in right field...Hit .283 on the year with 12 RBIs...Scored 15 runs and had four doubles and two home runs... Had eight multi-hit games...Season-long hitting streak of five games...Had a season high two RBIs in his second career game, hitting his first career home run in the game against William & Mary...Also homered against Seton Hall.

SUMMER (2017): Played for the Charlottesville TomSox in the Valley League (Va.) and helped them to a first place finish in the South Division...Played in 11 games and went 6-for-38 at the plated with three doubles and three RBI.

HIGH SCHOOL: Ranked the No. 3 outfielder in Florida by Perfect Game and the No. 18 player overall; rated No. 15 among outfielders nationally...Had 17 RBI, seven doubles and two home runs during his senior season at Episcopal with a .275 batting average... Named to the 2016 Rawlings-Perfect Game Preseason Florida Region First Team...Played in the 2015 Under Armour All-America Game at Wrigley Field...Missed most of the 2015 high school season recovering from an injury...Transferred to Episcopal prior to his junior year of high school...Named to the 2014 All-First Coast Team after hitting .351 with two home runs as a sophomore at Stanton High School.

PERSONAL:

Full Name: Keenan Bell

Birthdate: Sept. 17, 1997

Parents: Tom and Cindy Bell

Siblings: Sister, Kaylin

High School Coach: Mike Jones, Episcopal HS

Hobbies: Fishing

Best Advice Received: To perfect my approach.

Other: Favorite baseball player is Josh Hamilton...Favorite TV show is Hell on Wheels; favorite movie is Saving Private Ryan...Favorite music artist is Led Zeppelin.

BELL'S CAREER HIGHS

Hits: 2, 8 times

Doubles: 1, 4 times

Home runs: 1, William & Mary, Feb 19, 2017; Seton Hall,

Mar 10, 2017

Total bases: 5, William & Mary, Feb 19, 2017

RBI: 2, William & Mary, Feb 19, 2017; Columbia, Mar 03,

2017

Runs scored: 2, 4 times

Walks: 2, Seton Hall, Mar 10, 2017

Hit by pitch: 1, Miami, Feb 24, 2017; Florida A&M, May

02, 2017

Struck out: 3, Florida State, Mar 14, 2017

At bats: 6, Seton Hall, Mar 11, 2017

Stolen bases: 1, William & Mary, Feb 19, 2017; Seton Hall,

Mar 10, 2017; Ole Miss, May 05, 2017 **Caught stealing:** 1, UNF, Apr 18, 2017

Field chances: 12, UNF, Apr 18, 2017

Putouts: 11, Jacksonville, May 03, 2017

Assists: 2, UNF, Apr 18, 2017; Ole Miss, May 05, 2017

BELL'S CAREER STATISTICS

HITTING

Year	Avg	GP	GS	AB	R	Н	2B	3B	HR	RBI	TB	SLG%	BB	HBP	SO	GDP	OB %	SF	SH	SB	ATT	P0	Α	Ε	FLD%
2017	.283	34	24	92	15	26	4	0	2	12	36	.391	4	2	29	2	.327	0	0	3	4	74	7	1	.988
TOTAL	.283	34	24	92	15	26	4	0	2	12	36	.391	4	2	29	2	.327	0	0	3	4	74	7	1	.988



#17 MICHAEL BYRNE

RHP • 6-3 • 220 • R/R • JUNIOR • 2L ORLANDO, FLA. • OLYMPIA HIGH SCHOOL MAJOR: FAMILY, YOUTH & COMMUNITY SCIENCE

2017 NCBWA Stopper of the Year Finalist

2017 First Team All-American (D1Baseball.com, NCBWA, Perfect Game)

2017 Third Team All-American (Baseball America)
2017 South All-Region First Team (ABCA)

2017 All-SEC Second Team

AS A SOPHOMORE (2017): Had an increased role in year two at UF and took advantage, having an All-American season and shattering the school record with a nation's best 19 saves, breaking the previous UF season record of 13...Led the SEC with 38 appearances and posted a 1.67 earned run average, second in the SEC and seventh in the nation...Had an impressive 93 strikeouts to just 15 walks on the year over 75.2 innings, ranking second in the conference with a 6.20 strikeout-to-walk ratio...Began the season as a midweek starter with solid success, posting a 2.40 ERA in 15.0 innings before moving to the bullpen...In 35 relief appearances, posted a 1.48 ERA in 60.2 innings...Tied the school record with his 13th save of the year against Ole Miss and broke it with his 14th save against Auburn in the SEC Tournament...Had five saves in the NCAA Tournament, a new UF postseason record...Appeared four times in the 2017 College World Series and recorded three saves without allowing a run in seven innings pitched.

SUMMER (2017): Joined the Cotuit Kettleers in the Cape Cod League and helped them to a second place finish in the West Division...Pitched in seven games and had a 0.63 ERA over 14.1 innings...Had 13 strikeouts.

AS A FRESHMAN (2016): Saw action in 13 games, all in relief... Pitched to an 0-1 record with a 3.94 ERA...Gave up 8 runs (7 earned) on 11 hits and 3 walks in 16.0 innings of work...Registered 15 strikeouts on the season, good for a K/9 of 8.44...Was second on the team in batting average against, allowing opponents to hit just 183...Also placed second on the team in WHIP (Walks+Hits per Inning Pitched) at 0.88...Committed 0 errors...His first career out was recorded via strikeout in the eighth inning of a game against #6 ranked University of Miami...Only allowed runs in 10 of his 13

career appearances...Accumlated 4.0 innings of work across 4 games in the postseason, with an ERA of 6.75...Pitched a scoreless inning in the NCAA Regional win over Bethune-Cookman.

SUMMER (2016): Played for the Madison Mallards in the Northwoods League...Made eight appearances with six starts and had a 4.35 ERA...Racked up 46 strikeouts in 31 innings with nine walks for the Mallards, who earned the No. 2 seed in the division for the playoffs with a 43-29 record.

HIGH SCHOOL: Right-handed pitcher from Olympia High School who played for head coach Chuck Schall...Earned the Class 8A Player of the Year in 2015 and compiled a 29-2 varsity pitching record over three seasons...Olympia started his senior season 25-0 and reached No. 1 in USA Today's Super 25 national rankings last spring and finished 27-2-1...Was 7-2 as a senior with a 1.25 earned run average...Totaled 96 strikeouts and 13 walks in 72.2 innings and held opponents to a .170 batting average...Threw a no-hitter and had a career-high 14 strikeouts in a 1-0 win over Wekiva... Was the Central Florida Player of the Year and the District Pitcher of the Year, as well as a member of the Class 8A All-State Team and the All-Area Team from Orlando Sentinel...Participated in the 2015 Florida Athletic Coaches Association All-Star Game...Was an Honorable Mention Preseason All-American and was named to the Florida All-Region Second Team by Rawlings/Perfect Game prior to his senior year...Went 10-1 with a 0.93 ERA as a junior, with 62 strikeouts in 67.2 IP...Byrne had a no-hitter in the district title victory over Apopka...Was a 2014 Perfect Game Underclass High Honorable Mention All-American and a 2013 Perfect Game Underclass Honorable Mention All-American

PERSONAL:

Full Name: Michael McCormick Byrne

Birthdate: April 16, 1997

Parents: Paul and Rita Byrne

Siblings: none

High School Coach: Chick Schall, Olympia HS

BYRNE'S CAREER HIGHS

Walks: 1, at Missouri, Mar 31, 2017

Struck out: 1, vs Wake Forest, Jun 11, 2017

Sac bunts: 1, vs Bethune-Cookman, Jun 05, 2017

At bats: 1, vs Wake Forest, Jun 11, 2017

Innings pitched: 7.0, at Jacksonville, Feb 21, 2017

Walks allowed: 2, 4 times

Strikeouts: 8, at Jacksonville, Feb 21, 2017; vs USF, Jun

03, 2017

Batters faced: 25, at Jacksonville, Feb 21, 2017

Field chances: 3, at Florida Gulf Coast, Mar 07, 2017

Putouts: 2, vs USF, Jun 03, 2017

Assists: 2, at Arkansas, Apr 14, 2016; at Florida Gulf

Coast, Mar 07, 2017

Runners CS: 2, at Jacksonville, Feb 21, 2017

Hobbies: Golf, beach volleyball

Best Advice Received: Don't suck.

Other: Favorite baseball player is Jon Lester; favorite non-baseball athlete is LeVeon Bell...Favorite TV show is Blacklist; favorite movie is Guardians of the Galaxy...Favorite actor is Ben Affleck.

BYRNE'S CAREER STATISTICS

PITCHING Year ERA GS CG SHO CBO SV ER BB SO 3B BF B/Avg WP BK SFA SHA Ann 2016 13 0 16.0 15 2017 1.67 38 0 4 64 20 14 15 93 300 .229 0 4 0 19 75.2 **TOTAL** 2.06 91.2 75 28 21 18 108 10 367 .221 HITTING Year GS HR RBI TB SLG% BB **HBP SO** GDP OB% FLD% 2016 0 0 O 0 0 O 0 .000 0 0 0 0 .000 0 0 1.000 0 .000 0 941 2017 nnn N N N N N N N N 500 N N N ĥ 10 3 .000 .960 TOTAL .000 0 0 0 0 0 .500 0 0



#18 TYLER DYSON

RHP • 6-3 • 230 • R/R • SOPHOMORE • 1L BRADENTON, FLA. • BRADEN RIVER HIGH SCHOOL MAIOR: SPORT MANAGEMENT

2017 SEC First-Year Academic Honor Roll

AS A FRESHMAN (2017): Made 24 appearances on the mound as a true freshman with a 4-0 record and 3.23 earned run average in 39.0 innings...Outstanding 47 strikeouts to just 10 walks...Took on a huge role down the stretch in the postseason, totaling 14.1 innings with just one run allowed (0.63 ERA)...Started the clinching game of the College World Series Finals against LSU, just the second start of his career, and pitched six innings with just one run allowed to earn the win...Went 1.1 scoreless innings against Louisville in the CWS...In the Super Regional against Wake Forest, combined for 7.0 scoreless innings with 10 strikeouts...Had a career-high seven strikeouts over 5.0 innings in Game 3 against Wake Forest that clinched the trip to the CWS...Earned two saves on the season, against Florida State and LSU...First career win came against Columbia after pitching 0.2 scoreless.

SUMMER (2017): Headed to the Northwoods League and played for the Madison Mallards...Pitched in six games with five starts on the mound...Posted a 1.53 ERA over 29.1 innings with 31 strikeouts to just three walks...Named the Top Prospect in the Northwoods League by D1Baseball.com.

HIGH SCHOOL: Named the Bradenton Herald All-Area Player of the Year in 2016...Rated the No. 7 third baseman in Florida and 22nd nationally by Perfect Game...Hit .333 as a senior in 26 games with 17 RBI, 14 runs scored and two home runs...On the mound, had a 6-1 record and 0.38 earned run average in 55.2 innings in 2016...Did not allow an earned run during the regular season of his senior year, his first as a starter...Racked up 63 strikeouts to just 13 walkS...Named to the 2016 Rawlings-Perfect Game Preseason Florida Region Second Team...Transitioned to more of a pitching role prior to his senior year of high school after primarily playing infield...Cousin Rick Asadoorian was a first round draft pick of the Boston Red Sox in 1999.

PERSONAL:

Full Name: Tyler Dyson

Birthdate: Dec. 24, 1997

Parents: Chris and Carolyn Dyson

Siblings: Brother, Ryan; Sisters, Sarakate and Jessie

High School Coach: Craig Page, Braden River HS

Hobbies: Playing basketball and football, video games

Best Advice Received: Shooters shoot.

Other: Played four years of high school basketball...Favorite MLB player is Chris Sale; favorite non-baseball athlete is Tom Brady... Favorite TV show is Intentional Talk; favorite movie is Ted...Favorite actor is Mark Wahlberg; favorite music artist is Mike Stud.

DYSON'S CAREER HIGHS

Innings pitched: 6.0, vs LSU, Jun 27, 2017

Walks allowed: 3, USF, May 09, 2017

Strikeouts: 7, Wake Forest, Jun 12, 2017

Batters faced: 23, vs LSU, Jun 27, 2017

Field chances: 2, vs LSU, Jun 27, 2017

Putouts: 1, William & Mary, Feb 19, 2017; vs LSU, Jun 27,

2017; Ole Miss, May 05, 2017

Assists: 1, vs LSU, Jun 27, 2017 ; Florida State, Mar 14, 2017

; USF, May 09, 2017

Runners CS: 1, Columbia, Mar 04, 2017; Seton Hall, Mar 11,

2017; LSU, Mar 26, 2017

DYSON'S CAREER STATISTICS

PITCHING

Year	ERA	W	L	App	GS	CG	SHO	CBO	SV	IP	Н	R	ER	BB	50	2B	3B	HR	BF	B/Avg	WP	HBP	BK	SFA	SHA
2017	3.23	4	0	24	2	0	0	3	2	39.0	30	15	14	10	47	6	0	3	157	.213	3	4	0	1	1
TOTAL	3.23	4	0	24	2	0	0	3	2	39.0	30	15	14	10	47	6	0	3	157	.213	3	4	0	1	1



#26 NICK HORVATH

OF/LHP • 5-10 • 201 • R/L • SENIOR • 2L JUPITER, FLA. • PALM BEACH GARDENS HIGH SCHOOL (SANTE FE COLLEGE) MAJOR: FAMILY, YOUTH & COMMUNITY SCIENCES

2017 SEC Academic Honor Roll

2016 SEC First-Year Academic Honor Roll

AS A JUNIOR (2017): Made 27 appearances on the mound as a left-handed reliever and also made 22 starts in center field... Posted a 3-0 record with a 3.68 earned run average in 29.1 innings out of the bullpen...Had one save on the season...Pitched 12.2 innings in SEC play, second-most among UF relievers...Did not allow a run in 19 of 27 outings on the year...Went a career long 3.1 innings without allowing a run at Florida State...Hit .186 (13-for-70) with 12 runs scored and six RBIs... Went 14-for-13 in the NCAA Regional with three runs scored and two RBIs...Set a career high with three stolen bases against Marist in the Regional...Did not make an error all season...Had a key assist in Game 1 of the CWS Finals against LSU, throwing out a runner at second base from center field.

SUMMER (2017): Joined the Palm Beach Snowbirds in the Collegiate League of Palm Beaches...Played in 14 games and batted .381 (16-for-42) with 13 RBI and 11 runs scored...Had six doubles and four home runs.

AS A SOPHOMORE (2016): Saw action both in the field and on the mound for the Gators in 2016...As a pitcher, recorded a 2-1 record in 15 appearances with an ERA of 2.08...Gave up 4 runs (3 earned) on 13 hits and 5 walks with 8 strikeouts in 13.0 innings of work... Ranked third on the team in ERA and second among full-time relievers...Allowed opponents to hit just .260 against him...Made his first career appearance as a Gator in the second game of the season against Florida Gulf Coast, pitching a scoreless inning with 1 K...Recorded his first career save against Dartmouth on March 6...In conference play, threw 3.1 innings with a 0.00 ERA, tied for the team lead...As a position player, recorded action in 20 games, starting 6 (4 in RF, 2 in CF)...Finished with a batting average of .143 (4-28)...Registered 5 RBI, 6 runs scored, 8 walks, and 11 strikeouts...2 of his 4 career hits are home runs...His first career home run came in the top of the ninth at South Carolina...The blast was a go-ahead home run that gave the Gators the lead and ended up being the game-winner...Has 2 career stolen bases in 2 attempts... In SEC play, he hit .154 (3-21) with a slugging percentage of .615.

SUMMER (2016): Played for the Lakeshore Chinooks in the Northwoods League, mostly seeing action on the mound...Made 16 appearances and posted a 3.06 ERA...Had 13 scoreless outings and totaled 32 strikeouts in 30 innings pitched...At the plate, he hit .282 (4-for-14) with three runs scored and two RBI.

AT SANTA FE (2015): OF/LHP for head coach Johnny Wiggs at Santa Fe College...The Saints were 31-12 (.721) overall and finished 17-6 (.739) in league play...Wiggs pitched for the Gators in 1988 and 1989 and helped UF make its first-ever NCAA CWS appearance in '88, when he was an All-SEC selection and went 11-3...Horvath started in CF for the Saints and had a .258 average, 41 runs, 33 RBI and three homers in 43 games...Also swiped 12 bases in 15 attempts...Made five relief appearances and totaled 11 strikeouts in five innings...Was 0-1 with a 3.60 earned run average.

HIGH SCHOOL: Played for head coach Joe Russo at Palm Beach Gardens High School...Was a teammate of JJ Schwarz...Named Florida All-Region Honorable Mention by Rawlings/Perfect Game prior to his senior year...Named Class 8A-7A-6A second-team All-State and Class 8A-7A-6A second-team Palm Beach All-County during his senior season...Earned the Tyler Dittmer Baseball Scholarship Award in 2014.

PERSONAL:

Full Name: Nicholas Horvath

Birthdate: July 13, 1996

Parents: Lou and Pamela Horvath

Siblings: Sister, Francesca

High School Coach: Joe Russo, Palm Beach Gardens HS

Hobbies: Basketball, football, ping pong

Best Advice Received: Never stress.

Other: Favorite baseball player is Ken Griffey, Jr.; favorite non-baseball athlete is Kobe Bryant...Favorite TV show is Arrow; favorite movie is Sandlot...Favorite actor is Adam Sandler; favorite music artist is All-American Rejects.

HORVATH'S CAREER HIGHS

Hits: 2, Marist, Jun 02, 2017; Harvard, Mar 12, 2016

Doubles: 1, at Jacksonville, Feb 21, 2017; at UCF, Mar 01,

Home runs: 1, at South Carolina, Apr 29, 2016; at Tennessee, May 08, 2016

Total bases: 4, at South Carolina, Apr 29, 2016; at Tennessee, May 08, 2016

RBI: 3, at Tennessee, May 08, 2016

Runs scored: 2, Marist, Jun 02, 2017; vs LSU, Jun 27, 2017; at Tennessee, May 08, 2016

Walks: 2, Tennessee, Apr 09, 2017; Jacksonville, Apr 19, 2016; vs TCU, Jun 23, 2017

Hit by pitch: 1, 5 times

Struck out: 3, vs Florida State, Mar 28, 2017; at Missouri, Mar 31, 2017

Sac flies: 1, vs Bethune-Cookman, Jun 05, 2017

Sac bunts: 1, 4 times

At bats: 5, vs USF, Jun 03, 2017; LSU, Mar 25, 2017

Stolen bases: 3, Marist, Jun 02, 2017

Caught stealing: 1, Tennessee, Apr 09, 2017; Seton Hall,

Mar 11, 2017

Innings pitched: 3.1, at Florida State, Apr 11, 2017

Walks allowed: 2, at Florida State, Apr 11, 2017

Strikeouts: 3, at Florida State, Apr 11, 2017; at Stetson,

Mar 21, 2017 ; Jacksonville, May 03, 2017

Assists: 1, 15 times

Runners CS: 1, at Miami (FL), Feb 27, 2016

HORVATH'S CAREER STATISTICS

HITTING 2B 3B HR RBI TB SLG% BB HBP **SO** GDP OB% SH FLD% Year GP GS AB SF SB ATT PO Avg 2016 .143 41 6 28 6 0 0 5 10 .357 8 0 11 0 .333 24 0 1.000 2017 186 48 22 70 12 13 2 N N ĥ 15 214 12 5 21 N 341 6 8 63 10 N 1000 **TOTAL** .173 89 28 25 .255 .339 1.000 **PITCHING** Year CG SHO ΙP BB SO 3B B/Avg WP App 2016 0 0 13.0 13 8 0 27 29.1 15 12 23 128 2017 3 68 N N N 35 8 8 302 N 3.19 48 .289 TOTAL 0 0 42.1 19 15 13 31 13 185 2



#6 JONATHAN INDIA

INF • 6-0 • 195 • R/R • JUNIOR • 2L CORAL SPRINGS, FLA. • AMERICAN HERITAGE HIGH SCHOOL MAJOR: FAMILY, YOUTH & COMMUNITY SCIENCES

2016 Baseball America Freshman All-America 2016 Collegiate Baseball Freshman All-America 2016 Dibaseball.com Freshman All-America

2016 NCBWA Freshman All-America
2016 Perfect Game/Rawlings Freshman All-America First Team

2016 SEC All-Freshman Team

2016 NCAA Gainesville Regional All-Tournament Team

AS A SOPHOMORE (2017): Played in 59 games with 57 starts, missing some time due to injury...Hit .274 with a team-high 15 doubles... Had six home runs and 34 RBIs, including a team-high 19 two-out RBIs...Led the team with 13 stolen bases and did not get caught once...In 26 games after his injury, he hit .330 (32-for-97) with seven doubles and 14 RBIs...Hit .296 in 31 games against ranked opponents with three home runs and 16 RBIs... Had 16 multi-hit games on the year and ranked third on the team with eight games of two or more RBIs...Hit .339 (19-for-56) with runners in scoring position...In the series finale against Kentucky, with a SEC title on the line, he went 7-for-13 (.538) with three runs scored and a pair of RBIs.

SUMMER (2017): Rejoined the Harwich Mariners in the Cape Cod League and played in 19 games...Batted .273 (18-for-66) with a home run and three RBIs...Had five doubles...Scored nine runs and had 13 walks.

AS A FRESHMAN (2016): Saw action in 67 games as a freshman, starting 64, primarily at 3rd base...Hit .303 (71-234) with 40 RBI and 43 runs scored...22 of his 71 hits went for extra bases, giving him a slugging percentage of .440 which lead all first year Gators and placed fourth on the team overall...Had 4 home runs, 2 triples, and 16 doubles...Recorded his first career hit, a single, in the second game of the season...Put together a 17-game long on base dark in the middle of SEC play...Went 13-18 on stolen bases...His 13 SB place him tied for second on the Gators with Deacon Liput... In SEC play, ranked second among Gator regulars with a .313 average (35-112), and led the team with 24 RBIs, good for 10th in the SEC...He also led the team in SEC play with 53 total bases...Hit .400 in the NCAA tournament.

SUMMER (2016): Played for the Harwich Mariners in the prestigious Cape Cod Baseball League...Hit .290 during the regular season with four RBI and seven doubles...Also stole five bases and drew 10 walks.

HIGH SCHOOL: Infielder from American Heritage High School who played for head coach Carm Mazza...Teammate of Gator freshman Hunter Bowling...Taken in the 26th round of the 2015 Major League Baseball Draft by the Milwaukee Brewers with the 781st overall pick...Was ranked as the No. 82 national prospect, No. 15 in Florida by Baseball America for the MLB Draft...Rated as the No. 1 middle infielder nationally by Perfect Game and was No. 14 overall in the state of Florida...Batted .405 as a senior, with team-high 23 RBI, 21 runs, 12 walks and 11 doubles...Registered a .474 onbase percentage and was 25-of-27 on stolen bases... Stole home to break a 4-4 tie in the ninth inning of Class 4A regional quarterfinal against Pembroke Pines-Somerset Academy last season...Was a second-team All-American by Baseball America and CBS MaxPreps Medium Schools...Chosen to the Class 4A All-State Team, was firstteam All-County and earned berths on the Class 4A-13 All-District Team and the Senior All-Star Private Team...Was the Palm Beach Post Small Schools Baseball Player of the Year and the South Florida Sun-Sentinel Palm Beach County 5A-4A-3A-2A Player of the Year...India was named to Rawlings/Perfect Game Preseason Florida Region First Team prior to his senior year...Participated in the 2015 Florida Athletic Coaches Association All-Star Game... Was a 2014 Perfect Game Underclass First-Team All-American and earned second-team all-county...Participated in the 2014 Perfect Game All-American Classic in San Diego.

PERSONAI -

Full Name: Jonathan Joseph India

Birthdate: Dec. 15, 1996

Parents: John and Elizabeth India

Siblings: Sister, Victoria

High School Coach: Carm Mazza, American Heritage HS

Hobbies: Fishing, surfing, working out

Best Advice Received: Never get down on yourself because baseball is a game of failure. Have fun playing the game.

Other: Father, John, went to UF...Favorite baseball player is Josh Donaldson; favorite non-baseball athlete is Conor McGregor... Favorite TV show is Ballers; favorite movie is Division 3...Favorite actor is The Rock: favorite music artist is Kodak Black.

INDIA'S CAREER HIGHS

Hits: 4, Texas A&M, Apr 01, 2016

Doubles: 2, Texas A&M, Apr 01, 2016

Triples: 1, at Kentucky, Mar 25, 2016; at Kentucky, Mar

26, 2016

Home runs: 1, 10 times **Total bases:** 6, 5 times

RBI: 3, 7 times

Runs scored: 3, USF, May 10, 2016; Kentucky, May 19,

2017

Walks: 2, 7 times **Hit by pitch:** 1, 10 times

Struck out: 3, vs TCU, Jun 18, 2017

Sac flies: 1, 9 times

Sac bunts: 2, at Stetson, Mar 21, 2017

At bats: 6, Seton Hall, Mar 11, 2017; vs LSU, May 25, 2016

Stolen bases: 2, vs Texas A&M, May 29, 2016

Caught stealing: 1, 4 times

Field chances: 7, vs Eastern Michigan, Feb 24, 2016; Dartmouth, Mar 06, 2016; LSU, Mar 26, 2017

Putouts: 3, vs Eastern Michigan, Feb 24, 2016; Dart-

mouth, Mar 06, 2016

Assists: 6, LSU, Mar 26, 2017

INDIA'S CAREER STATISTICS

HITTING

	_																								
Year	Avg	GP	GS	AB	R	Н	2B	3B	HR	RBI	TB	SLG%	BB	HBP	SO	GDP	OB%	SF	SH	SB	ATT	P0	Α	E	FLD%
2016	.303	67	64	234	43	71	16	2	4	40	103	.440	22	4	43	4	.367	4	0	13	18	46	120	12	.933
2017	.274	59	57	212	38	58	15	0	6	34	91	.429	23	6	42	3	.354	5	5	13	13	25	99	7	.947
TOTAL	289	126	121	446	21	129	21	2	10	74	194	435	45	10	25	7	361	q	5	26	21	71	219	19	939



#37 JACKSON KOWAR

RHP • 6-5 • 180 • R/R • IUNIOR • 2L CHARLOTTE, N.C. • CHARLOTTE CHRISTIAN SCHOOL **MAJOR: FOOD & RESOURCE ECONOMICS**

2017 Honorable Mention All-American (Perfect Game) 2017 SEC Arademic Honor Roll

2016 SEC First-Year Academic Honor Roll

AS A SOPHOMORE (2017): Moved into the weekend starting rotation and finished the year tied for the best single-season record in school history with a 12-1 record (.923 win percentage)...His 12 wins led the SEC and ranked second in the country...Had a perfect 12-0 record until losing to TCU in his final start of the year at the College World Series...Posted a 4.08 earned run average over 18 starts while also making one appearance out of the bullpen...In Game 2 of the CWS Finals against LSU, he made his first relief appearance of the season and pitched 1.2 scoreless innings to earn his first career save and clinch the first national title in UF history... In his lone start at the CWS, he set a career high with 11 strikeouts against TCU...Set a new career high three times with 7.0 innings pitched against Columbia, at Georgia and vs. Mississippi State... Had an impressive 0.7 flyout-groundout ratio on the season (89 flyouts, 126 groundouts) and had a team leading 12 double plays turned while he was on the mound.

AS FRESHMAN (2016): Appeared in 12 games, starting 6...Pitched to a 3-0 record with an ERA of 3.37...Gave up 15 runs (13 earned) on 34 hits and 10 walks with 44 strikeouts in 34.2 innings of work... Held opponents to a .257 batting average against, which ranked second among all UF freshman pitchers...Established himself as a regular starter for midweek games...Picked up his first career win against UCF on March 2, throwing 5 shutout innings with 8 K's, a career high...Defeated rival Florida State on March 29 by tossing 5 innings of one-run ball...Named to the SEC First-Year Academic Honor Roll

HIGH SCHOOL: Right-handed pitcher from the Charlotte Christian School who played for head coach Greg Simmons...Taken in the 40th round of the 2015 Major League Baseball Draft by the Detroit Tigers with the 1,210th pick...Ranked No. 4 in the state of North Carolina and as the No. 1 right-hander by Perfect Game... Ranked No. 99 on Baseball America's prospect list for the MLB Draft...Finished 10-1 with a school-record 0.20 earned run average and totaled 118 strikeouts in 71 innings...Fired a three-hitter with 14 strikeouts as Charlotte Christian posted a 7-0 shutout of Wesleyan Christian Academy to win its fifth-straight NCISAA 3A state title last year...Tossed a one-hit shutout and had eight strikeouts in the state semifinals against High Point Christian Academy...Was a first-team High School All-American by Baseball America...Member of the Second-Team All-USA Today North Carolina Baseball Team...Was all-state, All-Charlotte Observer and allconference both his junior and senior years...Honored as the 2015 South Charlotte Weekly Baseball Player of the Year...Was named as a Honorable Mention All-American and as a Rawlings/Perfect Game Preseason Atlantic All-Region First Team prior to his senior year...Went 10-1 with a 0.79 ERA as a junior, with a school-record 131 strikeouts...Threw a four-hit shutout with nine strikeouts against nationally-ranked Providence...Was a 2014 Perfect Game Underclass Third-Team All-American and a 2013 Perfect Game Underclass Honorable Mention All-American.

PERSONAL:

Full Name: Jackson Alexander Kowar

Birthdate: Oct 4 1996

Parents: Frank and Debbie Kowar

Siblings: Sister, Carson

High School Coach: Greg Simmons, Charlotte Christian HS

Hobbies: Golf, disc golf

Other: His father, Frank, was a closer for the Charlotte 49ers (1987-90) before playing in the Toronto Blue Jays' organization... Favorite athlete is John John Florence (surfer)...Favorite TV show is The Office: favorite movie is Hell or High Water...Favorite actor is Jason Sudeikis; favorite music artist is Sam Hunt.

KOWAR'S CAREER HIGHS

Innings pitched: 7.0, at Georgia, Apr 30, 2017; Columbia, Mar 05, 2017; vs Mississippi State, May 26, 2017

Walks allowed: 6, at Alabama, May 14, 2017

Strikeouts: 11, vs TCU, Jun 23, 2017

Batters faced: 32, South Carolina, Apr 22, 2017

Field chances: 4, Seton Hall, Mar 11, 2017

Putouts: 1, 8 times

Assists: 4, Seton Hall, Mar 11, 2017

Runners CS: 1 7 times

KOWAR'S CAREER STATISTICS

PITCHING

Year	ERA	W	L	App	GS	CG	SHO	CBO	SV	IP	Н	R	ER	BB	SO	2B	3B	HR	BF	B/Avg	WP	HBP	BK	SFA	SHA	
2016	3.37	3	0	12	6	0	0	2	0	34.2	34	15	13	10	44	7	1	5	152	.254	5	7	0	0	1	
2017	4.08	12	1	19	18	0	0	0	1	108.0	116	59	49	44	84	24	4	7	481	.278	10	13	3	2	4	
TOTAL	2 91	15	1	21	24	n	n	2	1	142.2	150	74	62	54	128	21	5	12	633	272	15	20	3	2	5	



#44 AUSTIN LANGWORTHY

OF/LHP • 5-10 • 194 • L/L • SOPHOMORE • 1L WILLISTON, FLA. • WILLISTON HIGH SCHOOL MAJOR: FAMILY, YOUTH & COMMUNITY SCIENCE

2017 CWS All-Tournament Team

2017 Second Team Freshman All-American (Perfect Game) SEC Freshman of the Week (4/17 vs. Vanderbilt)

2017 SEC First-Year Academic Honor Roll

AS A FRESHMAN (2017): Saw the most action of any true freshman, playing in 54 games with 53 starts (32 in left field and 21 in center field)...Also made seven appearances on the mound with one start...At the plate, hit .238 with four home runs and 26 RBIs... Had nine games with multiple hits and five games with at least two RBIs...On the mound, had a 3.71 earned run average over 17.0 innings...Named to the 2017 College World Series All-Tournament Team after going 5-for-18 (.278) in Omaha with two doubles, a home run and two RBIs...Had a team-high .556 slugging percentage in six CWS games...In the NCAA Regional, became an unlikely hero after pitching a season-high 4.0 innings in the deciding game against Bethune-Cookman with just one run allowed on two hits... Also hit a three-run home run in the game to propel UF to the Super Regional...Had a career day at Vanderbilt on April 13, going 3-for-5 with a season-high four RBIs.

SUMMER (2017): Played for the Falmouth Commodores in the Cape Cod League and helped lead the team to a first place finish in the West Division...Went 19-for-83 (.229) in 22 games with 12 RBI and 14 runs scored...Drew 10 walks...Pitched two scoreless innings on the mound

HIGH SCHOOL: Drafted in the 31st round by the Cincinnati Reds in the 2016 MLB First-Year Player Draft...Rated the No. 5 outfielder in Florida and 21st player overall by Perfect Game; ranked No. 19 nationally among outfielders...Named a MaxPreps Small School Second Team All-American and American Family Insurance All-USA Florida All-State Second Team...Named the Gainesville Sun's Small School Player of the Year for 2014 and 2015 and named First Team All-Area three years in a row...Named to the 2016 Rawlings-Perfect Game Preseason Florida Region First Team...Led Williston to back-to-back state titles in 2014 and 2015...Hit .403 in his high school career with 85 RBI and 11 home runs in 111 games...As a senior, batted .453 batting average with 31 runs, 27 RBIs, 7 doubles and a home run...On the mound, had a 0.64 earned run average in 240.2 innings pitched with a 28-1 career record...Totaled 315

strikeouts to just 31 walks in four years...As a senior, had a 5-0 record with a 1.47 earned run average in 47.2 innings pitched with 56 strikeouts...Had an outstanding junior year, posting an 11-1 record with a 0.36 ERA in 77.1 innings...Struck out 110 batters and walked just five while notching nine complete games...Pitched a two-hit shutout in a 3-0 win in the Class 1A state final against Blountstown to give Williston its second-straight state title...As a sophomore, went 7-0 and pitched seven complete games in seven starts with six shutouts and had 80 strikeouts in 61.2 innings; batted. 443 with 32 runs scored and five home runs...In the state semifinal, pitched a two-hit shutout in a 4-0 win over Paxton as Williston went on to win the 1A state title.

PERSONAL:

Full Name: Austin Langworthy

Birthdate: Sept. 8, 1997

Parents: Jason and Sabrina Langworthy

Siblings: Brothers, Jason and Kyle

High School Coach: Scott Hall, Williston HS

Hobbies: Hunting, Dirt bikes

Best Advice Received: Work hard for what you want.

Other: Favorite baseball player is Mike Trout; favorite non-baseball athlete is Aaron Rodgers...Favorite TV show is Arrow; favorite movie is The Avengers...Favorite actor is Liam Neeson; favorite music artist is Eric Church.

LANGWORTHY'S CAREER HIGHS

Hits: 3, 4 times

Doubles: 1, 10 times **Home runs:** 1, 4 times

nome runs: 1, 4 tillles

Total bases: 7, William & Mary, Feb 19, 2017

RBI: 4, at Vanderbilt, Apr 13, 2017

Runs scored: 3, at Vanderbilt, Apr 15, 2017; Kentucky,

May 19, 2017

Walks: 3, at Vanderbilt, Apr 15, 2017; Miami, Feb 26, 2017

Hit by pitch: 1, Columbia, Mar 05, 2017

Struck out: 2, 9 times

Sac flies: 1, 4 times

Sac bunts: 1, at Georgia, Apr 28, 2017

At bats: 6, at Alabama, May 13, 2017

Stolen bases: 3, at Vanderbilt, Apr 13, 2017

Caught stealing: 1, vs Louisville, Jun 20, 2017; Columbia,

Mar 05, 2017

Innings pitched: 4.0, vs Bethune-Cookman, Jun 05, 2017

Walks allowed: 2, Florida Gulf Coast, Mar 08, 2017

Strikeouts: 3, Miami, Feb 26, 2017; vs Bethune-Cookman,

Jun 05, 2017

Batters faced: 17, vs Bethune-Cookman, Jun 05, 2017

Field chances: 5, at Alabama, May 13, 2017

Putouts: 5, at Alabama, May 13, 2017

Assists: 2, vs Wake Forest, Jun 11, 2017; Florida Gulf

Coast, Mar 08, 2017

LANGWORTHY'S CAREER STATISTICS

HITTING RBI Year Avg GP GS AB 2B 3B HR TB SLG% BB HBP SO GDP OB% SH SB ATT PO FLD% 2017 238 193 10 68 .352 .352 1.000 53 **TOTAL** .238 53 193 10 .352 .352 1.000 **PITCHING** Year **ERA** GS CG SHO CBO SV ΙP ER BB SO 2B 3B HR BF B/Avg WP HBP SFA 2017 3 71 N N N N 17 17 11 N 69 270 N 17 TOTAL .270



#8 DEACON LIPUT

INF • 5-9 • 190 • L/R • JUNIOR • 2L OVIEDO, FLA. • OVIEDO HIGH SCHOOL MAJOR: RELIGION

2017 SEC All-Defensive Team

2016 Perfect Game/Rawlings Freshman All-America Second Team 2016 SEC All-Freshman Team

AS A SOPHOMORE (2017): Played in 70 games, most on the team, and started 68 times at second base...Hit .227 on the year but ranked second on the team with 37 RBIs...Had nine doubles, two triples and three home runs on the season to go with 12 stolen bases...Had 21 RBIs in 31 games against ranked opponents, most on the team...Recorded 15 multi-hit games and was second on the team with nine multi-RBI games...Did not make an error in the first 50 games of the season and recorded only three all year... Led the team with 204 assists and had a .990 fielding percentage playing in the middle infield all season...Hit .262 in SEC play with 13 RBIs...In the 2017 NCAA Tournament, he led the team with 12 RBIs and was second with a .260 average (13-for-50)...Season long hit streak of seven games came in the NCAA Tournament...Had a team-best seven RBIs at the College World Series and tied for the team lead with six hits in the CWS...Went 2-for-5 with three RBIs in the CWS Finals clinching game against LSU...Also had a three-RBI game against Louisville in the CWS with a three-run home run... Went 5-for-12 (.417) in the Super Regional against Wake Forest and had a home run and three RBIs... Set a career high with three stolen bases against LSU on March 25...Had a team-best six hits with the bases loaded (6-for-13, .462)... Selected in the 29th round of the 2017 MLB Draft by the Los Angeles Dodgers (880 overall) but elected to return for his junior season.

AS A FRESHMAN (2016): Played in all 68 games and started 67, with the primary position of 2nd base...Hit .270 (65-241) with 36 RBI and 39 runs scored...21 of his 65 hits went for extra bases, including 3 home runs, 4 triples, and 14 doubles, good for a slugging percentage of .398...His 4 triples ranked second on the team behind speedster Buddy Reed...Walked 34 times to go along with 44 strikeouts...Went 13 for 17 on stolen bases...His 13 stolen bases ranked second on the team, tied with Jonathan India...Hit .232 in SEC play...Recorded his first career hit, a single, in his first career at-bat as a Gator...Hit his first career home run to open the scoring against Missouri on March 19...Had a team high 21-game on-base streak to begin the season...This streak was the longest by any Gator on the season...Only committed 5 errors on the season, for a .982 fielding percentage... Named to the SEC All-Freshman team... Named to the Perfect Game/Rawlings Freshman All-American Second-Team

SUMMER (2016): Played for the Falmouth Commodores in the prestigious Cape Cod Baseball League...The Commodores finished second in the Collegiate Summer Baseball Rankings...Heated up late in the summer with a 12-game hit streak and finished with a .305 average (32-for-105) with four doubles, three home runs and 18 RBI...Hit .406 (13-for-32) in eight playoff games...Helped Falmouth advance to the Championship Series of the playoffs.

HIGH SCHOOL: Infielder from Oviedo High School who played for head coach Jason Foss...Was chosen in the 39th round of the 2015 Major League Baseball Draft by the New York Yankees at No. 1,173 overall...Was the Class 7A Player of the Year, the Orlando Sentinel Player of the Year and the Class 7A Florida Dairy Farmers Player of the Year...Member of the First-Team All-USA Today Florida Baseball Team...Ranked as the No. 11 shortstop in the state of Florida by Perfect Game...Batted .473 with 33 runs, 16 RBI, 13 doubles, four homers and two triples in his final prep season as the Lions captured their first state title...Went 4-for-7 with a walk, two steals and two runs in the Final Four as Oviedo (25-5) won the Class 7A state championship with a 7-0 run through the playoffs... Liput was an Honorable Mention Preseason All-American and was named to the Florida All-Region Second Team by Rawlings/Perfect Game prior to his senior year...Participated in the 2015 Florida Athletic Coaches Association All-Star Game...Was a 2014 Perfect Game Underclass Third-Team All-American and a 2013 Perfect Game Underclass High Honorable Mention All-American.

PERSONAL:

Full Name: Davis Paul Liput

Birthdate: June 27, 1996

Parents: David and Linda Liput

Siblings: Brothers, Austin and Chase

High School Coach: Herrold Hitt, Oviedo HS

Hobbies: Fishing, working out

Best Advice Received: Whatever you do, do it to the best of your abilities and most importantly have fun.

Other: Brother, Austin, played baseball at USC-Upstate (2009-12)...Brother, Chase, is in the Army...Favorite baseball player is Chipper Jones; favorite non-baseball athlete is Conor McGregor... Favorite TV show is Friends; favorite movie is Step Brothers...Favorite actor is Will Ferrell; favorite music artist is Beyonce.

LIPUT'S CAREER HIGHS

Hits: 4, Harvard, Mar 11, 2016

Doubles: 2, Florida Gulf Coast, Feb 21, 2016

Triples: 1, 6 times
Home runs: 1, 6 times
Total bases: 5, 5 times

RBI: 4, 4 times

Runs scored: 3, vs Mississippi State, May 27, 2016

Walks: 3, LSU, Mar 25, 2017 **Hit by pitch:** 2, USF, May 10, 2016

Struck out: 3, 7 times

Sac flies: 2, Kentucky, May 19, 2017

Sac bunts: 1, 7 times

At bats: 7, at Vanderbilt, Apr 15, 2017 **Stolen bases:** 3, LSU, Mar 25, 2017 **Caught stealing:** 2, vs LSU, May 25, 2016

Field chances: 12, vs LSU, May 25, 2016; vs Texas A&M,

May 29, 2016

Putouts: 5, UCF, Feb 28, 2017; at Auburn, Mar 19, 2017; at

Alabama, May 14, 2017

Assists: 9, Mississippi State, Apr 09, 2016; vs Texas A&M,

May 29, 2016

LIPUT'S CAREER STATISTICS

HITTING

	_																								
Year	Avg	GP	GS	AB	R	Н	2B	3B	HR	RBI	TB	SLG%	BB	HBP	SO	GDP	OB%	SF	SH	SB	ATT	P0	Α	E	FLD%
2016	.270	68	67	241	39	65	14	4	3	36	96	0.398	34	2	44	5	0.363	1	3	13	17	96	181	5	.982
2017	.227	70	68	255	32	58	9	2	3	37	80	0.314	32	1	67	6	0.313	3	4	12	19	87	204	3	.990
TOTAL	248	138	125	496	71	123	23	6	6	73	176	U 322	66	3	111	11	N 337	4	7	25	36	193	385	Q	986



#34 NICK LONG

RHP • 6-0 • 195 • R/R • SOPHOMORE • 1L SARASOTA, FLA. • SARASOTA HIGH SCHOOL MAJOR: FOOD & RESOURCE ECONOMICS

AS A FRESHMAN (2017): Saw limited action as a true freshman, pitching in five games with one start...Pitched a season high 3.0 innings at Auburn...First career start came against Jacksonville on May 3, going 2.0 innings with two runs allowed...Made his UF debut against William & Mary on opening weekend.

SUMMER (2017): Played for the Kenosha Kingfish in the Northwoods League...Pitched in nine games and made four starts...Had a 4.68 ERA over 32.2 innings pitched...Totaled 41 strikeouts and 13 walks

HIGH SCHOOL: Ranked the No. 6 right-handed pitcher in Florida and 23rd best player overall by Perfect Game; rated as the 44th best right-handed pitcher in the country...Led Sarasota to a 20-7 record in 2016 and won the Class 8A-District 8 title...Team lost in the Class 8A-Region 2 quarterfinal despite a grand slam by Long in the game, the final high school game of his career...Batted .415 with 32 RBI and four home runs as a senior...Used sparingly as a pitcher in 2016 while coming off an injury...Named to the 2016 Rawlings-Perfect Game Preseason Florida Region First Team... Helped lead Sarasota to the Class 7A state championship game in 2015 as a junior.

PERSONAL:

Full Name: Nick Long

Birthdate: April 15, 1998

Parents: Eric and Yulieth Long

Siblings: Sister, Juliana

High School Coach: Clyde Metcalf, Sarasota HS

Hobbies: Fishing, working out

Best Advice Received: Work harder than the next guy.

Other: Favorite baseball player is Mickey Mantle; favorite non-baseball athlete is Tim Tebow...Favorite movie is the Dark Knight... Favorite actor is Leonardo DiCarprio; favorite music artists are J. Cole and Chance the Rapper.

LONG'S CAREER HIGHS

Innings pitched: 3.0, at Auburn, Mar 17, 2017

Walks allowed: 4, Jacksonville, May 03, 2017

Strikeouts: 2, at Florida Gulf Coast, Mar 07, 2017; Jack-

sonville, May 03, 2017

Batters faced: 15, at UCF, Mar 01, 2017; at Auburn, Mar

17, 2017

Field chances: 1, Jacksonville, May 03, 2017

Assists: 1, Jacksonville, May 03, 2017

LONG'S CAREER STATISTICS

PITCHING

Year	ERA	W	L	App	GS	CG	SHO	CBO	SV	IP	Н	R	ER	BB	SO	2B	3B	HR	BF	B/Avg	WP	HBP	BK	SFA	SHA
2017	11.25	0	0	5	1	0	0	0	0	8.0	14	10	10	7	7	3	0	0	46	.368	1	1	0	0	0
TOTAL	11.25	0	0	5	1	0	0	0	0	8.0	14	10	10	7	7	3	0	0	46	.368	1	1	0	0	0



#27 NELSON MALDONADO

OF • 5-10 • 195 • R/R • JUNIOR • 2L TAMPA, FLA. • JEFFERSON HIGH SCHOOL MAJOR: ANTHROPOLOGY

2017 SEC Academic Honor Roll

2016 NCAA Gainesville Regional All-Tournament Team

AS A SOPHOMORE (2017): Played in 68 games with 63 starts in the outfield...The team's most consistent hitter on the season, leading the team with a .299 average despite having just one game of three hits or more...Had 32 RBIs and led the team with a .449 on-base percentage...Had 53 walks to just 25 strikeouts on the year, the only regular with more walks than strikeouts...Led the SEC and ranked seventh in the country with 53 walks...Hit an astounding .400 in SEC play, the highest in conference play by a UF player since 2011 when Mike Zunino hit .422...Batting average ranked third in the SEC in league games while he finished first in on-base percentage (.544) and fourth in slugging (.644)...Had a team-best hitting streak of 11 games...Had 17 multi-hit games and seven games with multiple RBIs...Set a career high, twice, with four RBIs in a game (at Vanderbilt, 4/15, and vs. Kentucky, 5/20)... Drew three walks in a game four times on the season...Scored three runs at Alabama, 5/14, a season high.

AS A FRESHMAN (2016): Played in 64 games and started 59, primarily playing in LF and RF...Hit .256 (50-195) with 30 RBI and 35 runs scored...15 of his 50 hits went for extra bases, including 6 home runs, 2 triples, and 7 doubles, good for a slugging percentage of .405...His 6 home runs ranked fourth on the team and first among outfielders...Walked 25 times to go along with 38 strikeouts for an OBP of .350...Went 6 for 7 on stolen base attempts, which ranked fifth on the team...Committed 0 errors in the field... Played in 29 games in SEC play, starting all 29...Hit .300 (30-100) in SEC play, with 2 home runs and 12 RBI...Was the only Gator with a multi-HR game against SEC competition, swatting 2 HR against Kentucky on March 25...His first career hit was a pinch-hit, gametying RBI single in the bottom of the ninth against Eastern Michigan...Hit .333 during the SEC Tournament...Named to the NCAA Gainesville Regional All-Tournament team.

SUMMER (2016): Played for the Madison Mallards in the Northwoods League...Batted .298 (37-for-120) with 11 doubles and four home runs for the Mallards, who earned the No. 2 seed in the division for the playoffs with a 43-29 record.

HIGH SCHOOL: Infielder from Jefferson High School who played for head coaches Emeterio "Pop" Cuesta and Juan Fontela...Ranked as No. 7 third baseman in the state of Florida in the Class of 2015 Final Rankings from Perfect Game...Rated No. 124 in Florida by Baseball America for the MLB Draft...Selected to the Class 6A All-State Team last spring...As a senior, he hit .458 with 22 RBI, 12 stolen bases, 11 doubles and three homers...Earned the 2015 Wade Boggs Athletic Achievement Award, presented to a Hillsborough County baseball player who combines athletic, academic and community achievements...Was an Honorable Mention Preseason All-American and was named Florida All-Region Honorable Mention by Rawlings/Perfect Game prior to his senior year...Was a 2014 First-Team Tampa Tribune All-Hillsborough County selection after hitting .432 with 26 RBI, 25 runs, 12 stolen bases and four homers...Named a Perfect Game Underclass High Honorable Mention All-American in his junior season.

PERSONAL:

Full Name: Nelson Maldonado, Jr.

Birthdate: Aug. 13, 1996

Parents: Nelson Maldonado, Sr. and Edna Rodriguez

Siblings: Sisters, Nomaris and Valery

High School Coach: Emeterio Cuesta, Jefferson HS

Hobbies: Fishing

Best Advice Received: Enjoy every day and every game like it's

Other: Had a 4.9 grade-point average and will be the first person in his family to attend college...Favorite baseball player is Roberto Clemente; favorite non-baseball athlete is Muhammad Ali...Favorite TV show is Game of Thrones; favorite movie is Avatar...Favorite actor is Denzel Washington; favorite music artist is Future.

MALDONADO'S CAREER HIGHS

Hits: 3, vs Bethune-Cookman, Jun 05, 2017; at Kentucky, Mar 25, 2016; at Kentucky, Mar 26, 2016

Doubles: 2, at Kentucky, Mar 27, 2016

Triples: 1, Missouri, Mar 20, 2016; Florida Atlantic, Mar

22, 2016

Home runs: 2, at Kentucky, Mar 25, 2016 **Total bases:** 9, at Kentucky, Mar 25, 2016

RBI: 4, at Vanderbilt, Apr 15, 2017; Kentucky, May 20,

2017

Runs scored: 3, at Kentucky, Mar 25, 2016; at Alabama, May 14, 2017; vs Mississippi State, May 27, 2016

Walks: 3, 4 times
Hit by pitch: 1, 8 times

Struck out: 3, vs LSU, May 25, 2016

Sac flies: 1, 4 times

Sac bunts: 1, at Auburn, Mar 19, 2017

At bats: 5, 7 times **Stolen bases:** 1, 10 times

Caught stealing: 1, at Vanderbilt, Apr 13, 2017; at Arkansas, Apr 15, 2016; vs Florida State, Mar 28, 2017

Field chances: 6, at Georgia, Apr 30, 2017 **Putouts:** 6, at Georgia, Apr 30, 2017

Assists: 1, 8 times

MALDONADO'S CAREER STATISTICS

HITTING

	_																								
Year	Avg	GP	GS	AB	R	Н	2B	3B	HR	RBI	TB	SLG%	BB	HBP	SO	GDP	OB%	SF	SH	SB	ATT	P0	Α	E	FLD%
2016	.256	64	59	195	35	50	7	2	6	30	79	.405	25	3	38	7	.350	0	0	6	7	78	2	0	1.000
2017	.299	68	63	201	40	60	9	0	6	32	87	.433	53	5	25	2	.449	4	1	4	6	94	6	1	.990
ΤΠΤΔΙ	.278	132	122	396	75	110	16	2	12	62	166	419	78	8	63	9	403	4	1	10	13	172	8	1	994



#36 COLE MAYE

LHP • 6-7 • 227 • L/L • SOPHOMORE • 1L HUNTERSVILLE, N.C. • WILLIAM A. HOUGH HIGH SCHOOL MAJOR: GENERAL BUSINESS ADMINISTRATION

AS A FRESHMAN (2017): Played sparingly as a true freshman, appearing five times and totaling 3.2 innings pitched...Made his collegiate debut with a scoreless inning against UCF on March 1... Made his SEC debut in a win over Ole Miss...Allowed five runs on the season with four strikeouts.

SUMMER (2017): Played for the Charlottesville TomSox in the Valley League (Va.) and helped them to a first place finish in the South Division...Pitched in four games and made two starts...Had a 2.45 ERA in 14.2 innings and a 2-0 record...Had 15 strikeouts.

HIGH SCHOOL: Graduated in December of 2016 and enrolled early at Florida...Played with the Showcase Baseball Academy Marucci National Team in the fall of 2016 and played in the inaugural Marucci World Series in Houston, leading the SBA team to the Championship game...Led Hough high school to a 24-7 record in 2016 and a third straight MECKA 4A league title...Named MECKA 4A All-Conference as a junior...As a sophomore, started four games and struck out 19 batters in 23 innings with a 0.95 earned run average...His first hit with the varsity team was a go-ahead home run against their rival.

PERSONAL:

Full Name: Cole Maye

Birthdate: June 6, 1998

Parents: Mark and Aimee Mave

Siblings: Brothers, Luke, Beau and Drake

High School Coach: Jimmy Cochran, William A. Hough HS

Hobbies: Golf, spending time with family and friends

Best Advice Received: 1) Be a great person off the field and do the right things. But, once you go between those white lines, be the most competitive person on the planet. 2) It's not you and the batter. It's you vs. the batter.

Other: Father, Mark, played quarterback at North Carolina from 1984-87 and led the ACC with 1,401 passing yards in 1986...Mark also played for the Tampa Bay Buccaneers...Brother, Luke, plays basketball at North Carolina...Grandfather, Jerry Maye, played in the Twins organization...Favorite baseball player is Madison Bumgarner; favorite non-baseball athlete is Cam Newton...Favorite TV show is Impractical Jokers; favorite movie is Step Brothers... Favorite actor is Will Ferrell: favorite music artist is Keith Urban.

MAYE'S CAREER HIGHS

Innings pitched: 1.0, at UCF, Mar O1, 2017; Ole Miss, May 05, 2017; Kentucky, May 18, 2017

Walks allowed: 1, Ole Miss, May 05, 2017; Kentucky, May 18, 2017; vs Arkansas, May 27, 2017

Strikeouts: 2, at UCF, Mar 01, 2017; Kentucky, May 18,

2017

Batters faced: 6, Ole Miss, May 05, 2017 **Field chances:** 1, Ole Miss, May 05, 2017

Putouts: 1, Ole Miss, May 05, 2017

MAYE'S CAREER STATISTICS

PITCHING

Year	ERA	W	L	App	GS	CG	SHO	CBO	SV	IP	Н	R	ER	BB	SO	2B	3B	HR	BF	B/Avg	WP	HBP	BK	SFA	SHA
2017	12.27	0	0	5	0	0	0	0	0	3.2	8	5	5	3	4	0	0	2	23	.421	1	1	0	0	0
TOTAL	12.27	0	0	5	0	0	0	0	0	3.2	8	5	5	3	4	0	0	2	23	.421	1	1	0	0	0



#52 KIRBY McMULLEN

RHP • 5-11 • 196 • R/R • SOPHOMORE • 1L OCALA, FLA. • FOREST HIGH SCHOOL MAJOR: FOOD & RESOURCE ECONOMICS

2017 SEC First-Year Academic Honor Roll

AS A FRESHMAN (2017): Made 16 appearances on the mound as a true freshman and had the third-most innings (22.0) pitched among true freshmen...Finished the year with a 5.32 earned run average and 3-0 record...Made collegiate debut in relief against UCF on February 28 with 2.0 innings pitched, allowing one run on three hits...Accomplished a rare feat on March 21 against Stetson, entering on the mound in the bottom of the 10th inning to record the third out. He then had to bat in the 11th and drew a walk, eventually coming around to score the winning run. He retired the side in order in the bottom of the 11th to earn the win...Had a seasonhigh five strikeouts against Seton Hall...Season-long outing came against Florida A&M on May 2, going 3.1 innings with two runs allowed on one hit...Made first career start in the NCAA Regional deciding game against Bethune-Cookman and pitched 2.2 scoreless innings to help UF advance to the Super Regionals.

SUMMER (2017): Played for the Olean Oilers in the New York Collegiate Baseball League, helping the Oilers to a second place finish in the Western Division...Played in 19 games and batted .377 (26-for-69) with four home runs and 22 RBI...Also started four games on the mound and had a 2-2 record with a 4.81 ERA in 24.1 innings...Struck out 23 batters with just four walks.

HIGH SCHOOL: Named to the 2016 Florida Athletic Coaches Association Class 8A All-State Team...Helped lead Forest to the Class 8A Semifinals in his senior year with a 22-9 record...On the mound, he had a 1.14 earned run average in high school over 184.1 career innings pitched with a 20-6 career record...Racked up 208 strikeouts to just 59 walks in four years...As a senior, was named the 2016 Ocala Star-Banner...Player of the Year after finishing with a 9-2 record and 1.18 ERA in 65 innings with 79 strikeouts...Named the 2015 Star-Banner Pitcher of the Year after posting an 0.80 ERA in 70 innings with 82 strikeouts...Batted ..361 in his high school career, totaling 72 RBI and eight home runs in four years...As a senior, he hit .404 with 14 RBI and five home runs as the lead-off hitter...Scored 33 runs in 2016, two shy of the Forest school record...Named to the 2016 Rawlings-Perfect Game Preseason Florida Region Second Team.

PERSONAL:

Full Name: Kirby McMullen

Birthdate: Sept. 19, 1997

Parents: Todd (deceased) and Angela McMullen

Siblings: Brother, Hunter (current UF teammate)

High School Coach: Jed Yancey, Forest HS

Hobbies: Video games

Best Advice Received: Life goes on.

Other: Played in the Cal Ripken World Series when he was 12...Favorite baseball player is Jose Altuve; favorite non-baseball athlete is Lionel Messi...Favorite TV show is Dexter; favorite movie is The Hangover...Favorite actor is Leonardo DiCaprio; favorite music artist is Kodak Black.

McMULLEN'S CAREER HIGHS

Runs scored: 1, at Stetson, Mar 21, 2017

Walks: 1, at Stetson, Mar 21, 2017 **At bats:** 1, Tennessee, Apr 08, 2017

Innings pitched: 3.1, Florida A&M, May 02, 2017

Walks allowed: 3, USF, May 09, 2017 Strikeouts: 5, Seton Hall, Mar 11, 2017

Batters faced: 14, Florida A&M, May 02, 2017

Field chances: 1, at Florida State, Apr 11, 2017; at Stetson,

Mar 21, 2017

Assists: 1, at Stetson, Mar 21, 2017 **Runners CS:** 1, Florida A&M, May 02, 2017

McMULLEN'S CAREER STATISTICS

HITTIN	G																								
Year	Avg	GP	GS	AB	R	Н	2B	3B	HR	RBI	TB	SLG%	BB	HBP	SO	GDP	OB%	SF	SH	SB	ATT	P0	Α	E	FLD%
2017	.000	2	0	1	1	0	0	0	0	0	0	.000	1	0	0	0	.500	0	0	0	0	0	1	1	.500
TOTAL	.000	2	0	1	1	0	0	0	0	0	0	.000	1	0	0	0	.500	0	0	0	0	0	1	1	.500
PITCHI	NG																								
PITCHII Year	NG Era	w	L	Арр	GS	CG	SHO	СВО	SV	IP	Н	R	ER	ВВ	S0	2B	3B	HR	BF	B/Avg	WP	НВР	ВК	SFA	SHA
		W	L	App 16	GS	CG 0	SHO 0	CBO	SV 0	IP 22.0	H 19	R 13	ER 13	BB 13	SO 22	2B	3B	HR 2	BF 100	B/Avg .232	WP	HBP 4	BK 0	SFA O	SHA 1



#3 GARRETT MILCHIN

INF/RHP • 6-5 • 211 • L/R • SOPHOMORE • 1L WINDERMERE, FLA. • THE FIRST ACADEMY MAJOR: ECONOMICS

2017 SEC First-Year Academic Honor Roll

AS A FRESHMAN (2017): Appeared in 19 games and made two starts as a freshman, totaling 27.1 innings with a 3.29 earned run average...Finished with a 4-2 record and one save on the year... Was a key member of the bullpen during SEC play, making nine appearances with a 1.59 ERA in 11.1 innings...In his first career start, pitched 4.1 scoreless innings against Florida State in Jacksonville... Had a stretch of nine-straight scoreless appearances in the middle of the season (March 28-April 30)...Also saw limited action at the plate, going 4-for-22 (.182) with one home run and seven RBIs... First career home run came against Florida A&M, a game in which he totaled a career-high four RBIs.

HIGH SCHOOL: Drafted in the 39th round by the Detroit Tigers in the 2016 MLB First-Year Player Draft...Ranked No. 4 among third basemen in Florida and 38th overall by Perfect Game; rated as the No. 11 third baseman nationally...Named the FACA District 10 Player of the Year after batting .390 with 24 RBI...On the mound, had an 8-2 record and 2.13 earned run average...Helped lead The First Academy to a 16-9 record as a senior and berth in the state playoffs...Named Second Team All-Area by the Orlando Sentinel in 2016...A 2016 Louisville Slugger Preseason All-America Second Team selection...Named to the 2016 Rawlings-Perfect Game Preseason Florida Region First Team...Played on former Detroit Tiger Chet Lemon's summer league team...Transferred to The First Academy prior to his senior year of high school after playing for three years at West Orange High School in Winter Garden...Threw a no-hitter in high school.

PERSONAL:

Full Name: Garrett Milchin

Birthdate: Aug. 9, 1997

Parents: Mike and Amy Milchin

Siblings: Brothers, Colby and Hutton

High School Coach: Scott Grove, First Academy

Hobbies: Paddle boarding

Best Advice Received: Those who talk don't know. Those who know don't talk.

Other: Father played baseball at Clemson and was drafted in the second round by the St. Louis Cardinals in 1989...Favorite baseball player is Barry Bonds; favorite non-baseball athlete is Aly Raisman...Favorite TV show is Family Guy; favorite movie is The Conjuring...Favorite actress is Blake Lively; favorite music artist is Zac Brown Band.

MILCHIN'S CAREER HIGHS

Hits: 1, 4 times

Home runs: 1, Florida A&M, May 02, 2017 **Total bases:** 4, Florida A&M, May 02, 2017

RBI: 4, Florida A&M, May 02, 2017

Runs scored: 1, Florida A&M, May 02, 2017

Walks: 2, Jacksonville, May 03, 2017

Struck out: 2, Tennessee, Apr 08, 2017; Wake Forest, Jun

10, 2017

Sac flies: 1, Florida A&M, May 02, 2017

At bats: 5, Tennessee, Apr 08, 2017

Innings pitched: 4.1, vs Florida State, Mar 28, 2017 **Walks allowed:** 3, vs Florida State, Mar 28, 2017

Strikeouts: 4, Seton Hall, Mar 11, 2017

Batters faced: 18, vs Florida State, Mar 28, 2017

Field chances: 8, Tennessee, Apr 08, 2017 **Putouts:** 8, Tennessee, Apr 08, 2017 **Assists:** 2, vs Florida State, Mar 28, 2017

MILCHIN'S CAREER STATISTICS

HITTIN	IG																								
Year	Avg	GP	GS	AB	R	Н	2B	3B	HR	RBI	TB	SLG%	BB	HBP	50	GDP	OB%	SF	SH	SB	ATT	P0	Α	E	FLD%
2017	.182	13	5	22	1	4	0	0	1	7	7	.318	3	0	9	1	.269	1	0	0	0	13	9	0	1.000
TOTAL	.182	13	5	22	1	4	0	0	1	7	7	.318	3	0	9	1	.269	1	0	0	0	13	9	0	1.000
PITCHI	NG																								
Year	ERA	W	L	App	GS	CG	SHO	CBO	SV	IP	Н	R	ER	BB	SO	2B	3B	HR	BF	B/Avg	WP	HBP	BK	SFA	SHA
2017	3.29	4	2	19	2	0	0	1	1	27.1	21	10	10	12	18	4	1	1	116	.214	3	2	0	1	3
TOTAL	3.29	4	2	19	2	0	0	1	1	27.1	21	10	10	12	18	4	1	1	116	.214	3	2	0	1	3



#12 BLAKE REESE

INF/OF • 5-11 • 178 • S/R • JUNIOR • 2L TALLAHASSEE, FLA. • LINCOLN HIGH SCHOOL MAJOR: FOREST RESOURCES & CONSERVATION

2017 SEC Academic Honor Roll

2016 SEC First-Year Academic Honor Roll

AS A SOPHOMORE (2017): Played in 40 games and batted .233 with 11 RBIs on the year...Had three multi-hit games and three games with multiple RBIs...In his 18 starts, 13 came in the outfield, two at third base, two at second base and one at DH...Hit .320 (8-for-25) with runners in scoring position...Entered as a pinchrunner in the 12th inning against USF in the Gainesville Regional and scored from first on an errant throw for the game-winning run...Earlier in the season against USF, went 2-for-3 with a careerhigh three RBIs...Was 4-for-4 stealing bases on the season.

SUMMER (2017): Played in 12 games with the New Market Rebels in the Valley League (Va.), helping the team to a second place finish in the North Division...Batted .348 (16-for-46) with 10 RBI and 12 runs scored...Had three doubles, two triples and two home runs... Drew 11 walks and stole five bases.

AS A FRESHMAN (2016): Appeared in 12 games for the Gators in 2016, making 0 starts...Saw action at shortstop and second base... Hit .286 (2-7) with 1 RBI and 2 runs scored...Of his two hits, one was a double and the other was a single...Hit first career hit was a pinch-hit single against Dartmouth...Walked 2 times and struck out 2 times on the season...His first career RBI came in the SEC Tournament in an elimination game against Mississippi State.

SUMMER (2016): Played for the Kenosha Kingfish in the Northwoods League...Appeared in 42 games and hit .259 (45-for-175) with 13 doubles and 19 RBI...Scored 26 runs and had 14 stolen hases.

HIGH SCHOOL: Infielder from Lincoln High School who played for head coach Joe Vallese and was a three-year starter...Ranked as the No. 7 shortstop in the state of Florida in the Final Class of 2015 Rankings by Perfect Game...Named the Lincoln Scholar-Athlee the Year and graduated cum laude with a 4.27 grade-point average...Earned All-Big Bend Conference honors as both a junior and senior...Was an Honorable Mention Preseason All-American and was named to the Florida All-Region First Team by Rawlings/Perfect Game Underclass Second-Team All-American and a 2013 Perfect Game Underclass Honorable Mention All-American...Attended the same high school as former Gator two-sport athlete Gavin Dickey, who the Service of the Tampa Bay Rays after playing for the Orange and Blue in 2007-08.

PERSONAL:

Full Name: Blake Reese

Birthdate: Nov. 12, 1996

Parents: Father, Rich, and mother, Chris Reese

Siblings: Brother, Trevor

High School Coach: Joe Vallese, Lincoln HS

Hobbies: Fishing, hunting, photography

Best Advice Received: Baseball is what I do, not who I am. I don't define myself as a person based on my performance on the field.

Other: Favorite baseball player is Chipper Jones; favorite non-baseball athlete is LeBron James...Favorite TV show is The Office; favorite movie is Shawshank Redemption...Favorite actress is Julianne Hough; favorite music artists are Jason Aldean and Of Mice and Mon

REESE'S CAREER HIGHS

Hits: 2, William & Mary, Feb 17, 2017; UCF, Feb 28, 2017; USF, May 09, 2017

Doubles: 1, UCF, Feb 28, 2017 ; at Florida Gulf Coast, Mar 07, 2017 ; vs Mississippi State, May 27, 2016

Total bases: 3, UCF, Feb 28, 2017

RBI: 3, USF, May 09, 2017

Runs scored: 2, Columbia, Mar 05, 2017 ; vs Mississippi

State, May 26, 2017

Walks: 2, at Missouri, Apr 02, 2017; Columbia, Mar 05,

2017; USF, May 09, 2017

Hit by pitch: 2, vs Bethune-Cookman, Jun 05, 2017

Struck out: 2, 4 times

At bats: 5, Tennessee, Apr 08, 2017

Stolen bases: 1, 4 times

Field chances: 6, USF, May 09, 2017

Putouts: 3, 5 times

Assists: 4, vs TCU, Jun 24, 2017; USF, May 09, 2017

REESE'S CAREER STATISTICS

HITTING

	_																								
Year	Avg	GP	GS	AB	R	Н	2B	3B	HR	RBI	TB	SLG%	BB	HBP	SO	GDP	OB%	SF	SH	SB	ATT	P0	Α	E	FLD%
2016	.286	12	0	7	2	2	1	0	0	1	3	.429	2	0	2	0	.444	0	0	0	0	3	1	0	1.000
2017	.233	40	18	73	12	17	2	0	0	11	19	.260	12	5	22	2	.378	0	0	4	4	33	16	1	.980
TOTAL	238	52	10	RΠ	14	19	3	n	n	12	22	275	14	5	24	2	384	n	n	А	4	36	17	1	981



#22 JJ SCHWARZ

C • 6-2 • 207 • R/R • SENIOR • 3L PALM BEACH GARDENS, FLA. • PALM BEACH GARDENS HIGH SCHOOL MAIOR: SOCIOLOGY

CAREER NOTES: Has played in 207 career games, tied for ninthmost in school history...Ranks in the Top 10 in school history in home runs (37, 7th) and RBIs (189, 5th) heading into his senior year...Holds the school record for sacrifice flies with 18...In 31 career NCAA Tournament games, has a .279 average (34-for-122) with eight home runs and 32 RBIs...Has a total of 13 career RBI in SEC Tournament games, tying him with Preston Tucker and Mike Stanley for the team record for most career RBI in the SEC Tournament.

2017 All-SEC Second Team

2017 Golden Spikes Award Watch List 2016 and 2017 SEC Academic Honor Roll 2016 NCBWA Third Team All-America

2016 SEC All-Tournament Team

2015 USA Baseball Collegiate National Team
2015 Louisville Slugger Co-Freshman of the Year

2015 NCBWA Freshman Hitter of the Year

2015 ABCA Second-Team All-American

2015 D1Baseball Second-Team All-American

2015 Perfect Game Second-Team All-American

2015 Baseball America Third-Team All-American

2015 NCBWA Third-Team All-American

2015 Basehall America First-Team Freshman All-American

2013 Busevuli Allieticu Filst-Teulii Flesiililuli All-Allieticul

2015 D1Baseball First-Team Freshman All-American

2015 Louisville Slugger Freshman All-American

2015 NCBWA First-Team Freshman All-American

2015 Perfect Game First-Team Freshman All-American

2015 NCAA Gainesville Regional Most Outstanding Player

2015 SEC Tournament Most Valuable Player

2015 All-SEC Second Team

2015 SEC All-Freshman Team

AS A JUNIOR (2017): Played in 69 games on the season, starting 44 at first base, 18 at catcher and seven at DH...Hit .259 on the season and led the team in at bats (259), runs scored (43), home runs (12), RBIs (56) and slugging percentage (.444)...Tied for eighth in the SEC with 12 home runs and ranked ninth with 56 RBIs...Led the team with 15 multiple RBI games, six more than the next player...Had 16 multi-hit games with a season-best hitting streak of 10 games...Had 18 two-out RBIs on the year, second on the team...Hit .314 in SEC play with a team-high 30 RBIs and six home runs, earning All-SEC Second Team honors...Had 10 RBIs in the NCAA Tournament, second on the team, with three home runs in postseason action...Carried the team through the middle of the season, hitting .321 (17-for-53) in April with four home runs and 14 RBIs, then improving in May to hit .353 (18-for-51) with three homers and 13 RBIs...Hit a grand slam on back-to-back weekends at Vanderbilt and against South Carolina.

AS A SOPHOMORE (2016): In the follow-up to his stellar 2015 campaign, Schwarz appeared in and started all 68 games on the season, the only Gator to do so...He hit .290 (73-252) with 60 RBI and 47 runs scored...His 60 RBI tied for the team lead with Peter Alonso and ranked second in the Southeastern Conference...25 of his 73 extra base hits went for extra bases, including 7 home runs, 3 triples, and 15 doubles giving him a .456 slugging percentage, second on the team...Walked 45 times (3rd in the SEC) and struck out 54 times, good for an OBP of .397, second among Gator regulars...Went 2-for-4 on stolen base attempts...Hit .239 (28-117) during SEC play, with 19 RBI and 5 doubles...Blasted a grand slam in game three of the NCAA Tournament Super Regional against rival Florida State to extend the Gators' lead to 6-0...Recorded 5 RBI in that same game, the most by any Gator in a game this season... Ranked third on the team in both multiple hit games (23) and multiple RBI games (15)...Hit .333 (7-21) in the SEC Tournament with 7 RBI in 5 games...Had 3 multi-hit games and 9 RBI in 8 games in the NCAA Tournament...Threw out 7 of 25 attempted base-stealers.

AS A FRESHMAN (2015): In addition to being named the Louisville Slugger Co-2015 Freshman Player of the Year and as the National Collegiate Baseball Writers Association (NCBWA) Freshman Hitter of the Year, Schwarz attained All-American status from the American Baseball Coaches Association (ABCA), Baseball America, D1Baseball, the NCBWA and Perfect Game...He was also a consensus Freshman All-America selection...He and shortstop Richie Martin were the only Gators to start all 70 games...Schwarz had

SCHWARZ'S CAREER HIGHS

Hits: 5, Stetson, Apr 07, 2015

Doubles: 2, Alabama, Mar 27, 2015 ; vs Arkansas, May

20, 2015

Triples: 1, 6 times

Home runs: 4, Stetson, Apr 07, 2015 **Total bases:** 18, Stetson, Apr 07, 2015

RBI: 10, Stetson, Apr 07, 2015

Runs scored: 5, Stetson, Apr 07, 2015

Walks: 3, Columbia, Mar 05, 2017; at Kentucky, Mar 25,

2016

Hit by pitch: 1, 12 times

Struck out: 5, at Vanderbilt, Apr 13, 2017

Sac flies: 1, 18 times

Sac bunts: 1, Miami (FL), Feb 20, 2015

At bats: 6, 4 times

Stolen bases: 1 9 times

Caught stealing: 1, Georgia, Apr 23, 2016; William & Mary,

Feb 19, 2017 ; vs Alabama, May 26, 2016

Field chances: 17, Georgia, Apr 21, 2016

Putouts: 15, at Missouri, Apr 01, 2017; Georgia, Apr 21,

2016 ; William & Mary, Feb 19, 2017

Assists: 5, Bethune-Cookman, Apr 21, 2015

Runners CS: 2, Seton Hall, Mar 11, 2017

41 starts at designated hitter and 29 behind the plate...Delivered a .332 batting average and led the Orange and Blue in RBI (73), homers (18), doubles (16), sacrifice flies (6) and slugging percentage (.629)...Was third in the country in RBI and finished fourth in homers...Tied for second on the club with 24 multiple-hit games and was the runner-up with 16 multiple-RBI games...Was named second-team All-SEC and to the league's All-Freshman Team...

SCHWARZ'S CAREER STATISTICS

HITTING

Year	Avg	GP	GS	AB	R	Н	2B	3B	HR	RBI	TB	SLG%	BB	HBP	S0	GDP	OB%	SF	SH	SB	ATT	P0	Α	Ε	FLD%
2015	.332	70	70	256	60	85	16	3	18	73	161	.629	28	4	46	5	.398	6	1	1	1	221	21	3	.988
2016	.290	68	68	252	47	73	15	3	7	60	115	.456	45	4	54	5	.397	6	0	2	4	203	17	0	1.000
2017	.259	69	69	259	43	67	12	0	12	56	115	.444	36	4	60	4	.351	6	0	6	7	534	52	4	.993
TOTAL	.293	207	207	767	150	225	43	6	37	189	391	.510	109	12	160	14	.382	18	1	9	12	958	90	7	.993

During the Gators' postseason, Schwarz hit a team-best .491 (28for-57), with 23 runs, 19 RBI, five doubles and four homers in 15 games...Batted .474 (18-for-38) with 18 runs, 13 RBI, four homers and a pair of doubles in 10 NCAA Tournament contests and was 6-for-18 (.333) with eight runs and two RBI in the College World Series...Was 5-for-7 in the NCAA Gainesville Super Regional sweep of No. 10 Florida State, going 2-for-3 with three runs, two RBI and a homer in Game 1 and 3-for-4, with three RBI, three runs and a pair of jacks in Game 2 to send the Orange and Blue to Omaha... Went 7-for-13 (.538) with six RBI, four runs and a couple of doubles in the three wins during the NCAA Gainesville Regional to be voted as the event's Most Outstanding Player...Was selected as the Most Valuable Player of the SEC Tournament, when he hit .526 (10-for-19), with six RBI, five runs and three doubles, as Florida won its seventh title in program history...Had multiple hits in four of the five games and tied the semifinal matchup against No. 1 LSU with a run-scoring double in the eighth inning...Was 7-for-18 (.389) in the series triumph at No. 8 Vanderbilt, including a gametying, two-out single in the ninth of the finale that forced extra innings...Chosen as the NCBWA National Hitter of the Week, the Louisville Slugger Player of the Week and as the SEC Player of the Week in mid-April after batting .529 (9-for-17) with 15 RBI, 12 runs scored and seven home runs as Florida captured all four games that week, including a sweep of No. 21 South Carolina...His seven-homer barrage surpassed the six homers Taylor Gushue had in 63 games in 2014 to lead the Gators...All nine of his hits went for extra-bases (seven homers, two doubles) and he recorded a slugging percentage of 1.882...Against the Gamecocks, Schwarz hit .364 (4-for-11) with a team-high seven runs, five RBI and three homers during the three wins...Belted a school-record four homers against Stetson, tying the SEC's single-game mark set in 1982 by Kentucky's Bill Sandry, and established a UF single-game mark with 18 total bases...Went 5-for-6 against the Hatters and totaled a career-high 10 RBI, second-most ever by a Gator, with a two-run homer in the second inning, a two-run blast in the third inning, a three-run jack in the fourth, a solo big fly in the seventh and a tworun double in the eighth...Named the SEC Freshman of the Week on March 2 after notching a .462 average during the Gators' four victories...First career homer was a three-run shot in the second game of the campaign against Rhode Island

SUMMER (2015): One of the four Gators on the 2015 USA Baseball Collegiate National Team, joining A.J. Puk, Buddy Reed and Logan Shore...Ranked as the No. 9 prospect on Team USA by Baseball America and was rated No. 15 by Perfect Game...Appeared in 11 games and made 10 starts...Belted a double and a no-doubt homer...Hit .118 (4-for-34) with two runs and a pair of walks...Had a two-hit game in a start against Chinese Taipei on June 26, ripping a double...Crushed a long bomb at Durham Bulls Athletic Park versus Cuba on July 2, sailing onto the roof of the Tobacco Road Restaurant beyond the 32-foot fence in left field.

HIGH SCHOOL: Catcher from Palm Beach Gardens High School who played for head coach Joe Russo...Chosen in the 17th round of the 2014 Major League Baseball Draft by the Milwaukee Brewers with the 506th overall pick...Ranked No. 13 in the state of Florida and was No. 1 at catcher in the Class of 2014 Final Rankings from Perfect Game...Rated as the No. 5 catcher nationally by Perfect Game...Chosen First Team Palm Beach 8A-9 All-District after hitting .361 with 33 RBI, 15 runs, seven homers and four doubles... Also earned first-team All-North Conference recognition...Delivered three RBI as Palm Beach Gardens knocked off top-seeded Jupiter in the district championship game...Schwarz was a first-team Preseason All-American and was named to the Florida All-Region First Team by Rawlings/Perfect Game prior to his senior year... Batted .353 as a junior... Member of the 2013 USA 18-U National Team, along with Gator classmate Mike Rivera, which repeated as World Champions after winning the 18-U World Cup in Taichung, Taiwan...Hit. 333 (12-for-36) with nine RBI, five runs and three doubles...Went 5-for-5 with a pair of doubles against Japan.

PERSONAL:

Full Name: Jeffrey James Schwarz

Birthdate: March 28, 1996

Parents: leff and Kara Schwarz

Siblings: Sisters, Taylor and Grace; Brother, Colton

High School Coach: Joe Russo, Palm Beach Gardens HS

Hobbies: Fishing, going to the beach, video games

Best Advice Received: Whether you have success or failure, neither defines you.

Other: Father, Jeff, pitched in the Major Leagues for the Chicago White Sox (1993) and California Angels (1994)...Sister, Taylor, played softball at Florida and won back-to-back NCAA titles in 2014 and 2015...Favorite baseball player is Giancarlo Stanton; favorite non-baseball athlete is Aaron Rodgers...Favorite TV show is Criminal Minds; favorite movie is The Departed...Favorite actor is Leonardo DiCaprio; favorite music artist is Mike Stud.



#51 BRADY SINGER

RHP • 6-5 • 200 • R/R • JUNIOR • 2L EUSTIS, FLA. • EUSTIS HIGH SCHOOL MAJOR: RELIGION

2017 All-SEC Second Team
2017 CWS All-Tournament Team
2017 SEC Academic Honor Roll

AS A SOPHOMORE (2017): loined the Gators weekend rotation and led the team with 126.0 innings pitched on the season in 20 appearances (19 starts) with a 9-5 record...Earned All-SEC Second Team Honors...Made two starts at the 2017 College World Series with a combined 14.0 innings and 21 strikeouts while picking up two wins to earn a spot on the 2017 CWS All-Tournament Team...In his final start of the year, he struck out 12 LSU batters in Game 1 of the CWS finals in a 4-3 win...His 12 strikeouts are the most ever in a CWS Finals game and the most by a UF pitcher in CWS history... His 126.0 total innings led the SEC and ranked third in the country; it's the eighth-most by a UF pitcher in a single season in program history...Totaled 129 strikeouts, sixth-most in a single season in UF history and 11th-most in the country in 2017...Led the SEC with 51 strikeouts looking...Out of 19 total starts, had 12 quality starts with at least six innings pitched and three or less earned runs allowed; had a stretch of six quality starts in a row from March 11-April 14... Averaged 6.30 innings per start, highest on the team... Pitched back-to-back complete games in wins over LSU and Missouri...Allowed just one run on six hits against LSU and one run on three hits at Missouri...Had three complete games on the season, third-most in the SEC...Did not walk more than three batters in a game the entire season and totaled double-digit strikeouts on three occasions (Miami-11, Alabama-10, LSU-12)...Named to the 2017 USA Baseball Collegiate National Team but did not participate due to the Gators' extended postseason.

AS A FRESHMAN (2016): Made 23 appearances for the Gators this season, including 1 start...Pitched to a 2-2 record with an ERA of 4.95...Gave up 26 runs (24 earned) on 43 hits and 17 walks with 38 strikeouts in 43.2 innings...Allowed opponents to hit just .265 against him...Led all first-year Gators in innings pitched...Committed 0 errors in the field...He was one of three Gator pitchers to allow 0 home runs on the year...In his first career appearance, threw 3 perfect innings with 3 strikeouts and recorded his first career win, against Florida Gulf Coast...Made his first career start in an elimination game against Alabama in the SEC tournament and pitched 6 innings. allowing 4 runs in a Gator win.

SUMMER (2016): Was one of the top performers in the prestigious Cape Cod Baseball League, starring for the Falmouth Commodores...He started six games and allowed just two earned runs

in 28 innings (0.64 ERA) with 25 strikeouts and three walks...The Commodores advanced to the Championship Series but lost in the deciding third game...The Commodores finished second in the Collegiate Summer Baseball Rankings.

HIGH SCHOOL: Right-handed pitcher from Eustis High School who played for head coach David Lee...Selected in the second round of the 2015 Major League Baseball Draft by the Toronto Blue Jays with the 56th overall pick...Ranked as the No. 54 national prospect and was No. 11 in the state of Florida by Baseball America for the MLB Draft...Rated No. 10 in the state of Florida and was the No. 3 right-hander in the Class of 2015 Final Rankings by Perfect Game... Named to the Class 5A All-State Team and to the All-Area Team from the Orlando Sentinel last spring...Honored as the Lake County Player of the Year...Was 8-3 with a 1.25 earned run average as a senior, with six complete games and 110 strikeouts in 67 innings... Limited opponents to a .146 batting average...Earned the Cy Young Award of the Florida League High School Invitational (FHSI) Challenge...Started the first game of the week for Eustis against Forest and allowed just one earned run and struck out 11 batters with just one walk In the complete-game victory...Made a second appearance, coming into the championship game with a one-run lead and a runner on third base...Made quick work of his batter to earn the save...Participated in the 2015 Florida Athletic Coaches Association All-Star Game...Was a second-team Preseason All-American and was named to the Florida All-Region First Team by Rawlings/ Perfect Game prior to his senior year... Chosen as a second-team Preseason Underclassmen All-American before his junior year.

PERSONAL:

Full Name: Brady Singer

Birthdate: Aug. 4, 1996

Parents: Brett and Jacquelyn Singer

Siblings: Brother, Brandon

High School Coach: David Lee, Eustis HS

Hobbies: Fishing, Hunting, Golf

Best Advice Received: You either win or you learn.

Other: Favorite MLB player is Max Scherzer; favorite non-baseball athlete is Rickie Fowler...Favorite TV show is Sons of Anarchy; favorite movie is Talladega Nights...Favorite music artist is Eric Church.

SINGER'S CAREER HIGHS

Innings pitched: 9.0, at Missouri, Apr 01, 2017; LSU, Mar 25, 2017

25, 2017

Walks allowed: 3, 7 times

Strikeouts: 12, vs LSU, Jun 26, 2017 **Batters faced:** 35, LSU, Mar 25, 2017

Field chances: 4, vs Florida State, Mar 29, 2016

Putouts: 2, vs Florida State, Mar 29, 2016

Assists: 3, Texas A&M, Apr 03, 2016

Runners CS: 2, at Vanderbilt, Apr 14, 2017

SINGER'S CAREER STATISTICS

PITCHING SHO BF B/Avg WP 2016 43 17 38 10 2017 3.21 19 126.0 120 49 32 28 11 20 N N 45 129 6 531 249 11 169.2 163 .254 TOTAL 20 0 49 167 38 2 724 20



#21 NICK BLASUCCI

RHP • 6-2 • 197 • R/R • JUNIOR • TR FORT MYERS, FLA. • RIVERDALE HS (FLORIDA GULF COAST/TALLAHASSEE CC) MAJOR: TELECOMMUNICATIONS

PRIOR TO FLORIDA:

- Pitched in 10 games for TCC with five starts on the mound; had a 3.18 ERA over 17.0 innings
- As a freshman at FGCU in 2016, appeared in 26 games and made 16 starts; batted .211 with 3 RBI
- Pitched the final two weeks of the season at FGCU, making four appearances and totaling 8.0 IP
- Named All-Conference and All-Area at Riverdale High School
- Little league team played in Cooperstown and he hit a home run during the tournament

PERSONAL:

Full Name: Nicklaus Blasucci

Birthdate: June 6, 1997

Parents: Tony (deceased) and Kristine Blasucci

Siblings: Brother, Tony II

High School Coach: Bob Pringle, Riverdale HS

Hobbies: Fishing, going to the beach

Best Advice Received: Nothing worth having comes easy.

Other: Father, the late Tony Blasucci, played at baseball Florida State and professionally for eight seasons in the minor leagues... Favorite baseball player is Jacob DeGrom; favorite non-baseball athlete is LeBron James...Favorite TV show is Impractical Jokers; favorite movie is Step Brothers...Favorite actor is Will Ferrell; favorite music artist is Red Hot Chili Peppers.



#15 |ORDAN BUTLER

TB/LHP • 6-0 • 173 • L/L • FRESHMAN • HS TAMPA, FLA. • ALONSO HS MAJOR: SOCIAL & BEHAVIORAL SCIENCES

HIGH SCHOOL:

- Drafted in the 34th round by the New York Yankees in the 2017 MLB Draft
- Two-time member of the USA Baseball 18U National Team in 2015 and 2016, winning a gold medal both summers
- Won a gold medal with USA Baseball in the 2016 COPABE Pan American Championships; pitched two scoreless innings in the gold medal game to finish off a 6-1 win over Cuba
- Did not allow a run in 5.0 innings with Team USA in 2016 and went 2-for-2 with a pair of doubles at the plate
- In 2015, went 1-0 with a 0.00 ERA in 9.1 innings with Team USA and had 16 strikeouts to just one walk
- Rated the 15th-best left-handed pitcher in the 2017 class by Perfect Game and 27th overall player in the state of Florida
- 2017 USA Today All-USA First Team Florida Baseball Team
- 2016 and 2017 Collegiate Baseball First Team All-American
 2017 MaxPreps Second Team All-American
- Named to ABCA/Rawlings All-Region 3 Team and Tampa Times All-Area Team; 2017 Hillsborough Co. Player of the Year
- In three seasons at Alonso, hit .409 over 88 games with 51 runs scored and 88 RBIs; had 25 doubles, 3 triples and 14 HR
- 2017 stats: .451 average, 35 RBI, 8 doubles, 8 HR, 9-2 pitching record, 122 strikeouts, 0.85 ERA, 82 innings pitched
- Helped lead Alonso to a 22-8 record as a senior and advanced to the FHSAA 9A Regional Finals
- 2016 stats: .406 average, 27 RBI, 8 doubles, 2 triples, 4 home runs, 23 runs scored; As a junior, led Alonso to a 24-7 record and reached the FHSAA 9A State Semifinals

PERSONAL:

Full Name: Jordan Butler

Birthdate: Dec. 2, 1998

Parents: Juan and Jennifer Butler

Siblings: Brother, Jackson

High School Coach: Landy Faedo, Alonso HS

Hobbies: Basketball, Fishing

Best Advice Received: The most important pitch is the next one.

Other: Father attended Florida, grew up a Gators fan...Favorite MLB player is Clayton Kershaw; favorite non-baseball athlete is Kevin Durant...Favorite TV show is the Walking Dead; favorite movie is Step Brothers...Favorite actor is Will Ferrell; favorite music artist is Justin Bieber.



#1 CONNOR CHURCHILL

RHP • 6-2 • 192 • R/R • FRESHMAN • HS PALM HARBOR, FLA. • EAST LAKE HS MAJOR: SOCIAL & BEHAVIORAL SCIENCES

HIGH SCHOOL:

- Rated as the No. 24 right-handed pitcher in Florida by Perfect Game
- 2017 Perfect Game/Rawlings High Honorable Mention Preseason All-American
- Helped lead East Lake to a 22-6 record as a senior and reached the FHSAA 8A Regional Semifinals
- According to MaxPreps.com, had an 8-0 record and 0.39 ERA in nine appearances as a senior; totaled 82 strikeouts to just five walks over 53.2 innings
- Threw a no-hitter as a senior in high school
- As a junior, led East Lake to a 22-8 record and a berth in the FHSAA 8A Regional Finals

PERSONAL:

Full Name: Connor Churchill

Birthdate: June 30, 1999

Parents: Phil and Maryann Churchill

Siblings: Brother, Cameron

High School Coach: Zack Roper, East Lake HS

Hobbies: Video games

Best Advice Received: Don't let anyone tell you that you can't do something.

Other: Born in Okinawa, Japan...Favorite baseball player is teammate Tommy Mace; favorite non-baseball athlete is Aaron Rodgers...Favorite TV show is Friends; favorite movie is The Greatest Showman...Favorite actor is Zac Efron; favorite music artist is Jake Owen.



#14 JOSE CICCARELLO

ÑF • 5-8 • 176 • R/R • FRESHMAN • HS TAMPA, FLA. • ALONSO HS MAJOR: SOCIAL & BEHAVIORAL SCIENCES

HIGH SCHOOL:

- Ranked the 53rd overall player in the state of Florida in the 2017 class and No. 41 shortstop in the country by Perfect Game
- 2017 Collegiate Baseball Second Team Preseason All-American
- 2017 Perfect Game/Rawlings High Honorable Mention Preseason All-American
- 2016 Perfect Game 2nd Team Preseason Underclass All-American
- In his career at Alonso, hit .352 over 112 games with 96 runs scored and 40 RBIs; had 35 doubles, two triples and three home runs
- Helped lead Alonso to a 22-8 record as a senior and advanced to the FHSAA 9A Regional Finals
- Hit .267 as a senior in 29 games with 17 runs scored and six RBIs; had five doubles and a home run
- As a junior, led Alonso to a 24-7 record and reached the FH-SAA 9A State Semifinals
- Hit .354 over 29 games with 33 runs scored and 17 RBIs; had nine doubles a triple and a home run
- As a sophomore, hit .381 in 29 games with 24 runs scored and nine RBIs; had 12 doubles and a home run
- Exploded onto the scene as a freshman, hitting .408 in 25 games with 22 runs scored and eight RBIs; had nine doubles and a triple

PERSONAL:

Full Name: Jose Ciccarello



#16 WIL DALTON

OF • 6-0 • 187 • R/R • SOPHOMORE • TR
SPRING HILL, TENN. • SUMMIT HS
(COLUMBIA STATE CC)
MAJOR: FAMILY, YOUTH & COMMUNITY SCIENCE

PRIOR TO FLORIDA:

- Named First Team All-TJCAA at Columbia State in 2017, hitting .392 with 60 runs scored and 58 RBIs; had 21 doubles, 15 home runs and 16 stolen bases
- His 15 home runs tied for second-most in a season in Columbia State history and the most in the BBCOR era
- Was selected in the 29th round of the 2016 MLB Draft by the Baltimore Orioles out of Summit High School
- Named the District 11-AAA Player of the Year and earned Class AAA All-State honors as a senior and led Summit to the state tournament for the first time
- As a senior at Summit High School, hit .500 with 57 runs scored and 44 RBIs; had three home runs and 34 stolen bases
- Played in 35 games as a junior and hit .359 with 32 runs scored and 24 RBIs; had 14 doubles, five triples and two home runs

PERSONAL:

Full Name: Wilson Dalton

Birthdate: Aug. 27, 1997

Parents: Ian and Mary Dalton

Siblings: Three sisters, Stephanie, Julianne and Alyssa

High School Coach: Chad Kirby, Summit HS

Hobbies: Hunting, fishing, spending time with family and friends

Best Advice Received: To trust in God's plan. He is the only one that knows what your future holds and trying to figure out the future is only going to create more issues for you.

Other: Favorite MLB player is George Springer; favorite non-baseball athlete is JJ Watt...Favorite TV show is Stranger Things; favorite movie is Shooter...Favorite actor is Mark Wahlberg; favorite musician is Luke Combs.



#30 FELIX GARCIA

RHP • 5-10 • 184 • R/R • JUNIOR • TR MIAMI, FLA. • MIAMI PALMETTO SENIOR HS (FLORIDA STATE COLLEGE AT JACKSONVILLE) MAJOR: GENERAL BUSINESS ADMINISTRATION

PRIOR TO FLORIDA:

- Played two seasons at Florida State College at Jacksonville prior to enrolling at Florida
- Led the team with 79.0 innings as a sophomore, starting 14 games and finishing with a 4.78 ERA and 5-8 record
- Posted 9.11 strikeouts per nine innings and totaled 80 strikeouts on the year
- Made 12 appearances as a freshman with 10 starts and had a 6.19 ERA over 48.0 innings with 44 strikeouts
- Threw a no-hitter in high school

PERSONAL:

Full Name: Felix Garcia

Birthdate: May 3, 1997

Parents: Felix and Johanna Garcia

Siblings: Sister, Samantha

High School Coach: Danny Smith, Miami Palmetto Senior HS

Hobbies: Golf, basketball, weightlifting, family and friends

Best Advice Received: Make the most of every second you have to play baseball. When you step on the field, leave everything out there

Other: Favorite MLB player is Max Scherzer; favorite non-baseball athlete is Lebron James...Favorite TV show is Friends and favorite movie is Shawshank Redeption...Favorite actor is Will Smith; favorite music artists are Ed Sheeran and Linkin Park...Would like to own a business one day.



#11 Jonah Girand

C • 6-0 • 203 • R/R • JUNIOR • TR WINTER PARK, FLA. • EDGEWATER HS (SEMINOLE STATE CC)

MAJOR: CRIMINOLOGY

HIGH SCHOOL:

- Played in 39 games as a sophomore at Seminole State and hit .256 with 14 runs scored and 16 RBIs; had seven doubles and four home runs on the season
- Played at Sante Fe College as a freshman, appearing in 19 games with a .186 batting average
- Played in the Collegiate Baseball League Europe during the summer with the La Rochelle (France) Admirals; team won the league championship
- Coming out of Edgewater High School, ranked as the No. 39 catcher in the nation according to Perfect Game

PERSONAL:

Full Name: Jonah Girand Birthdate: May 3, 1995

Parents: Keith and Christine Girand

Siblings: Sisters, Sarah and Abby; Brother, Caleb High School Coach: Keith Walsh, Edgewater HS

Hobbies: Fishing, traveling

Best Advice Received: Tomorrow always holds a new opportunity.

Other: Favorite baseball player is Jorge Posada; favorite non-baseball athlete is Conor McGregor...Favorite TV show is Scrubs; favorite movie is The Sandlot...Favorite actor is Benicio Del Toro; favorite music artist is The Heavy.



#10 COLTON GORDON

LHP • 6-3 • 200 • L/L • FRESHMAN • HS LAKEWOOD RANCH, FLA. • LAKEWOOD RANCH HS MAJOR: SOCIAL & BEHAVIORAL SCIENCES

HIGH SCHOOL:

- Ranked No. 51 overall in Florida by Perfect Game and the No. 6 left-handed pitcher in Florida
- Earned All-Area Honorable Mention honors from the Herald Tribune
- 2017 Perfect Game/Rawlings High Honorable Mention Preseason All-American
- According to MaxPreps.com, posted a 4-2 record with a 1.21 earned run average over 10 appearances as a senior; totaled 52.0 innings and had 77 strikeouts
- Also hit .267 with 12 runs scored and 16 RBIs in 25 games; had two doubles, two triples and a home run
- · Threw a no-hitter in high school

PERSONAL:

Full Name: Colton Gordon-Zimring

Birthdate: Dec. 20, 1998

Parents: Steve Gordon and Lisa Zimring

High School Coach: Ryan Kennedy, Lakewood Ranch HS

Hobbies: Basketball and working out

Best Advice Received: Hard work pays off.

Other: Favorite baseball player is Carl Crawford; favorite non-baseball athlete is Dwayne Wade...Favorite TV show is Blue Bloods; favorite movie is 42...Favorite actor is Will Ferrell; favorite music artist is Drake.



#2 CAL GREENFIELD

C/1B • 6-0 • 213 • R/R • FRESHMAN • HS CHICAGO, ILL. • JENSEN BEACH (FLA.) HS MAJOR: SOCIAL & BEHAVIORAL SCIENCES

HIGH SCHOOL:

- Ranked No. 102 in the 2017 class by Perfect Game and the No. 6 catcher in the country, No. 23 among players in Florida
- 2017 Perfect Game/Rawlings Second Team Preseason All-American
- 2016 Perfect Game 1st Team Preseason Underclass All-American
- Helped lead Jensen Beach to a 20-8 record as a senior and reached the FHSAA 7A Regional Semifinals
- Batted .420 over 27 games as a senior with eight runs scored and 23 RBIs; had six doubles, two triples and a home run
- Also pitched some in high school and threw a complete game on Father's Day with his dad in the stands

PERSONAL:

Full Name: Calvin Greenfield

Birthdate: Oct. 31, 1998

Parents: Ben Lichtenstein and Jessica Greenfield

Siblings: Sister, Olivia

High School Coach: Corey Cooke, Jensen Beach HS

Hobbies: Fishing

Best Advice Received: Learn to be comfortable with the uncomfortable

Other: Favorite MLB player is Cal Ripken, Jr.; favorite non-baseball athlete is Lebron James...Favorite TV show is the Walking Dead and favorite movie is Kicking and Screaming...Favorite actress is Jessica Alba; favorite music artist is Kevin Gates...Claims to be the best freestyle rapper on the team...Would like to be a sports agent after his playing career.



#23 JACK LEFTWICH

RHP • 6-2 • 203 • R/R • FRESHMAN • HS ORLANDO, FLA. • TNXL ACADEMY MAJOR: SOCIAL & BEHAVIORAL SCIENCES

HIGH SCHOOL:

- Drafted in the 39th round by the Detroit Tigers in the 2017 MLB Draft
- Ranked No. 45 in the class of 2017 by Perfect Game and the No. 13 right-handed pitcher, ranked No. 7 overall in Florida and the No. 1 right-handed pitcher in the state
- 2017 Perfect Game/Rawlings First Team Preseason All-American
- 2016 Perfect Game 3rd Team Preseason Underclass All-American
- Helped lead TNXL to a 30-2 record in 2017 after going 28-4 as a junior in 2016
- As a senior, had a 0.63 ERA over 45.1 innings of work with just 17 hits allowed while striking out 76 batters
- Played at Winter Park HS as a sophomore in 2015, making eight appearances on the mound with a 1.31 ERA over 32.0 innings; had 31 strikeouts with just eight walks

PERSONAL:

Full Name: Jack Leftwich

Birthdate: Sept. 26, 1998

Parents: Larry and Sara Leftwich

Siblings: Sister, Josie

High School Coach: Brian Martinez, TNXL Academy

Hobbies: Weight Lifting, Yoga

Best Advice Received: Don't look at results. Stick with your process, trust it and the results will come.

Other: Favorite baseball player is Justin Verlander; favorite nonbaseball athlete is Jimmy Graham...Favorite TV show is Friends; favorite movie is 21 Jump Street...Favorite actor is Adam Sandler; favorite music artist is Thomas Rhett.



#47 TOMMY MACE

RHP • 6-6 • 189 • R/R • FRESHMAN • HS TAMPA, FLA. • SUNLAKE HS MAJOR: SOCIAL & BEHAVIORAL SCIENCES

HIGH SCHOOL:

- Drafted in the 12th round by the Cincinnati Reds in the 2017 MLB Draft
- Rated as the No. 72 player in the class of 2017 by Perfect Game and No. 15 overall player in the state of Florida, the fifth-ranked, right-handed pitcher in Florida
- 2017 MaxPreps Second Team All-American
- 2017 National High School Coaches Association All-Southeast Team
- Tampa Times All-Area Team
- · North Suncoast Pitcher of the Year
- 2017 Perfect Game/Rawlings High Honorable Mention Preseason All-American
- 2016 Perfect Game 3rd Team Preseason Underclass All-American
- 2017 stats: 8-2 record, 101 strikeouts, 1.29 ERA, 77.2 innings
- Helped lead Sunlake to a 17-12 record as a senior and reached the FHSAA 7A Regional Finals
- Posted an 8-2 record with a 1.29 ERA in 11 appearances as a senior; had 92 strikeouts over 70.2 innings
- As a junior, posted a 1.14 ERA in nine games with 64 strikeouts in 49.0 innings

PERSONAL:

Full Name: Frank Mace

Birthdate: Nov. 11, 1998

Parents: Frank Mace and Carolyn Holley

Siblings: Two sisters, Kristen and Kim

High School Coach: Chris Stemback

Hobbies: Golf

Best Advice Received: Make no excuses.

Other: Favorite baseball player is Tyler Glasnow; favorite nonbaseball athlete is LeBron James...Favorite TV show is Shooter; favorite movie is The Blindside...Favorite actor is Adam Sandler; favorite music artist is Future.



#4 BRADY McCONNELL

INF • 6-1 • 177 • R/R • FRESHMAN • HS MERRITT ISLAND, FLA. • MERRITT ISLAND HS MAJOR: SOCIAL & BEHAVIORAL SCIENCES

HIGH SCHOOL:

- Drafted in the 33rd round of the 2017 MLB Draft by the Cincinnati Reds
- Rated the 29th overall player in the class of 2017 by Perfect Game and the No. 5 shortstop in the country
- Named a MaxPreps Second Team All-American as a senior and to the National H.S. Coaches Association All-Southeast Team
- Selected to the ABCA/Rawlings All-Region 3 Team
- Earned the All-Cape Coast Conference Player of the Year honor and named the Space Coast Daily Baseball Athlete of the Year
- Had a .372 batting average as a senior with three home runs, 24 RBIs and 21 stolen bases
- A Collegiate Baseball First Team Preseason All-American prior to the 2017 season and named to the USA Today 20-member All-USA team entering his senior season
- Played in the 2016 Perfect Game All-American Classic
- As a junior, hit .490 with three home runs, 32 RBI and 16 stolen bases
- Named a First Team Preseason All-America selection by Perfect Game as a junior (2016) and senior (2017) at Merritt Island
- Played for Coach Greg Plecki at Merritt Island

PERSONAL:

Full Name: Brady McConnell

Birthdate: May 24, 1998

Parents: Steve McConnell and Wendy Peters

Siblings: Brother, Brooks

High School Coach: Greg Plecki, Merritt Island HS

Hobbies: Going to the beach

Best Advice Received: Hard work is the key to success in all parts of life

Other: Father, Steve, played football at Towson...Favorite baseball player is Corey Seager; favorite non-baseball athlete is Tom Brady...Favorite TV show is Prison Break; favorite movie is White House Down...Favorite actor is Kevin Hart; favorite music artist is Florida Georgia Line.



#25 HUNTER McMULLEN

RHP • 6-2 • 194 • R/R • FRESHMAN • HS OCALA, FLA. • FOREST HS MAJOR: SOCIAL & BEHAVIORAL SCIENCES

HIGH SCHOOL:

- Ranked No. 59 overall in the state of Florida and the 18thbest, right-handed pitcher in the state by Perfect Game
- 2017 Perfect Game/Rawlings High Honorable Mention Preseason All-American
- 2016 Perfect Game 3rd Team Preseason Underclass All-American
- Led Forest to a 16-12 record as a senior and reached the FH-SAA 8A Regional Semifinals
- Named the Marion County Pitcher of the Year after pitching in 13 games with a 0.72 ERA as a senior with a 7-2 record; totaled 79 strikeouts in 58.2 innings
- Helped lead Forest to a 22-9 record and the FHSAA 8A Semifinals as a junior
- Made six appearances on the mound and had a 3.50 ERA with 29 strikeouts in 18.0 innings

PERSONAL:

Full Name: Hunter McMullen

Birthdate: Dec. 11, 1998

Parents: Todd (deceased) and Angela McMullen

Siblings: Brother, Kirby (current UF player)

High School Coach: Jed Yancey, Forest HS

Hobbies: Fishing

Best Advice Received: Always give 100 percent and never give up.

Other: Favorite MLB player is Max Scherzer; favorite non-baseball athlete is Conor McGregor...Favorite TV show is Dexter and favorite movie is Lone Survivor...Favorite actor is Will Smith; favorite music artist is Migos...After baseball career, would like to become a certified public accountant (CPA).



#28 HUNTER RUTH

RHP • 6-2 • 189 • R/R • FRESHMAN • HS GAINESVILLE, FLA. • BUCHHOLZ HS MAJOR: SOCIAL & BEHAVIORAL SCIENCES

HIGH SCHOOL:

- Drafted in the 32nd round by the Chicago Cubs in the 2017 MLB Draft
- Ranked No. 55 overall in the class of 2017 by Perfect Game and 10th overall in Florida, No. 18 among right-handed pitchers nationally and No. 2 out of Florida
- 2017 Collegiate Baseball First Team Preseason All-American
- 2017 Perfect Game/Rawlings First Team Preseason All-American
- Selected to play in the 2016 Perfect Game Underclass All-American Classic and 2016 Under Armour All-America Game
- 2016 Perfect Game 2nd Team Preseason All-American
- Went 1-1 with a 2.00 ERA over 17.1 innings as a senior before an injury ended his season; had 29 strikeouts in the limited action
- Hit .354 as a senior with 22 RBIs; had five doubles, a triple and four home runs
- As a junior, had 36 strikeouts in 26.2 innings with a 2-1 record

PERSONAL

Full Name: Garrett Ruth

Birthdate: May 25, 1999

Parents: Kirk and Kathy Ruth

Siblings: Sister, Delaney

High School Coach: Ron Brooks, Buchholz HS

Hobbies: Video games, fishing, basketball

Best Advice Received: You're not that good, you're not that bad.

Other: Favorite baseball player is Nolan Ryan; favorite non-base-ball athlete is Conor McGregor...Favorite TV show is The Office... Favorite actress is Margot Robbie; favorite music artist is Khalid.



#5 SHANE SHIFFLETT

INF/OF • 5-10 • 162 • S/R • FRESHMAN • HS VENICE, FLA. • VENICE SENIOR HS MAJOR: SOCIAL & BEHAVIORAL SCIENCES

HIGH SCHOOL:

- Ranked No. 114 overall in the 2017 class by Perfect Game and No. 28 overall in Florida, the No. 21 overall shortstop in the country
- 2017 Perfect Game/Rawlings Second Team Preseason All-American
- 2016 Perfect Game 1st Team Preseason Underclass All-American
- Named to the Herald Tribune Preps All-Area First Team as a senior and junior
- Led Venice to a 21-8 record as a senior and won the District title
- As a junior, helped Venice to a 26-6 record and reached the FHSAA 7A State Final, losing 2-1 in extra innings
- Batted .267 over 32 games as a junior with 25 runs scored and 17 RBIs; had three doubles, three triples, two home runs and 10 stolen bases
- A part of Venice's state championship team in 2015, finishing with a 29-3 record after beating Bartram Trail 5-0 in the title game
- Played in 32 games as a sophomore, hitting .333 with 25 runs scored and 17 RBIs; had four doubles and seven triples

PERSONAL:

Full Name: Shane Shifflett

Birthdate: May 14, 1998

Parents: Joseph and Donna Shifflett

Siblings: Sister, Crystal; Brother, Brandon

High School Coach: Craig Faulkner, Venice HS

 $\label{problem} \mbox{Hobbies: Fishing, hanging out with friends}$

Best Advice Received: You choose your destiny.

Other: Favorite baseball player is Brandon Crawford; favorite non-baseball athlete is Lionel Messi...Favorite TV show is Stranger Things; favorite movie is Forrest Gump...Favorite actor is Will Ferrell; favorite music artist is Post Malone.



#9 BRADY SMITH

C/INF • 5-11 • 188 • R/R • FRESHMAN • HS NICEVILLE, FLA. • TNXL ACADEMY MAJOR: SOCIAL & BEHAVIORAL SCIENCES

HIGH SCHOOL:

- Ranked No. 135 overall in the class of 2017 by Perfect Game and the No. 9 catcher in the country, ranked 33rd overall in Florida
- 2017 Perfect Game/Rawlings Third Team Preseason All-American
- 2016 Perfect Game 2nd Team Preseason Underclass All-American
- Helped lead TNXL to a 30-2 record in 2017
- Hit .431 as a senior at TNXL with a .875 slugging percentage; had 14 doubles and seven home runs
- Played at Niceville HS prior to transferring to TNXL Academy for his senior season
- As a junior, hit .324 over 22 games at Niceville with nine runs scored and 11 RBIs; had three doubles
- Hit .349 as a sophomore in 22 games with 14 runs scored and 14 RBIs; had six doubles and a home run
- Also played basketball at Niceville

PERSONAL:

Full Name: Brady Smith

Birthdate: Nov. 18, 1998

Parents: David and Diane Smith

Siblings: Sister, Brooke

High School Coach: Brian Martinez, TNXL Academy

Hobbies: Golf and fishing

Best Advice Received: Fake it 'til you make it.

Other: Favorite MLB player is Buster Posey; favorite non-baseball athlete is Steph Curry...Favorite TV channel is MLB Network and favorite movie is Benchwarmers...Favorite actor is Matt Damon; favorite music artist is Kodak Black...Would like to become a coach or sports agent following his baseball career.



2018 GATOR BASEBALL OPPONENTS

2018 OPPONENTS **ALABAMA**

POSSIBLE SEC TOURNAMENT OPPONENT

Location: Tuscaloosa, Ala. Nickname: Crimson Tide Colors: Crimson and White

Conference: Southeastern (Western Division) Stadium (Capacity): Sewell-Thomas Stadium (5,867+) Dimensions: LF-325, LC-365, CF-400, RC-365, RF-325 Head Coach: Brad Bohannon (Berry, 1997)

Record at UA/Years: 0-0/First year Career Record/Years: N-N/First year

Assistant Coaches: Jason Jackson, Jerry Zulli, Brock Bennett 2017 Overall Record: 19-34-1

SEC Record (Finish): 5-24-1 (7th in West, 14th overall)

Postseason: none

Series Record: Florida leads, 60-57 2017 Series: Florida won the series 3-0 (2-1,13-6, 10-5 in Tusacaloosa)

ARKANSAS

MARCH 23-25

McKETHAN STADIUM (GAINESVILLE, FLA.)

Location: Fayetteville, Ark. Nickname: Razorbacks Colors: Cardinal and White

Conference: Southeastern (Western Division)

Stadium (Capacity): Baum Stadium at George Cole Field (10,737) **Dimensions:** LF-320, LC-375, CF-400, RC-365, RF-320 Head Coach: Dave Van Horn (Arkansas, 1988) Record at UA/Years: 595-343/15

Career Record/Years: 1180-583/28 Assistant Coaches: Wes Johnson, Nate Thompson, Craig Parry

2017 Overall Record: 42-17 SEC Record (Finish): 18-11 (2nd in West, 4th overall)

Postseason: 3-2 in SEC Tourney, 3-2 at NCAA Fayetteville Regional

Series Record: Florida leads, 30-29

2017 Series: Florida lost 0-16 on 5/27/17 at the SEC Tournament

AUBURN

APRIL 26-28

McKETHAN STADIUM (GAINESVILLE, FLA.)

Location: Auburn Ala Nickname: Tigers

Colors: Burnt Orange and Navy Blue Conference: Southeastern (Western Division)

Stadium (Capacity): Samford Stadium-Hitchcock Field at Plainsman Park (4,096) Dimensions: LF-315, LC-335/385, CF-385, RC-360, RF-331

Head Coach: Butch Thompson (Birmingham-Southern, 1992)

Record at AU/Years: 60-59/2 Career Record/Years: 99-71/3

Assistant Coaches: Karl Nonemaker, Gabe Gross, Steve Smith 2017 Overall Record: 35-24

SEC Record (Finish): 16-14 (t-4th in West, t-7th overall) Postseason: 1-2 in SEC Tourney, 2-2 at NCAA Tallahassee Regional

Series Record: Auburn leads, 131-113-2

2017 Series: Florida, 1-3 (3-14, 1-2, 5-6 in Auburn, 5-4 in Hoover at SEC Tournament)

BETHUNE-COOKMAN

FEB. 21

McKETHAN STADIUM (GAINESVILLE, FLA.)

Location: Daytona Beach, Fla. Nickname: Wildcats Colors: Maroon and Gold Conference: MEAC (Southern Division)

Stadium (Capacity): Jackie Robinson Ballpark at Radiology Associates Field (4,200)

Dimensions: LF-315, LC-385 CF-400, RC-385, RF-325 Head Coach: Barrett Shaft (Western Carolina, 2008) Record at UA/Years: 0-0/First Year Career Record/Years: 0-0/First Year Assistant Coaches: lason Bell 2017 Overall Record: 36-25

MEAC Record (Finish): 15-8 (1st in South, 2nd overall)

Postseason: 3-0 at MEAC Tourney, 3-2 at NCAA Gainesville Regional

Series Record: Florida leads, 32-1

2017 Series: Florida split two games (2-6, 6-1) in the NCAA Gainesville Regional

UCF

MARCH 6 - JAY BERGMAN FIELD (ORLANDO, FLA.) MARCH 7 - McKETHAN STADIUM (GAINESVILLE, FLA.)

Location: Orlando, Fla. Nickname: Knights Colors: Black and Gold Conference: American Athletic

Stadium (Capacity): Jay Bergman Field (3,600)

Dimensions: LF-320, LC-360, CF-390, RC-360, RF-320 Head Coach: Greg Lovelady (Miami (Fla.), 2001) Record at UCF/Years: 40-22/1 Career Record/Years: 164-78/4

Assistant Coaches: Ryan Klosterman, Justin Parker, Ted Tom

2017 Overall Record: 40-22 AAC Record (Finish): 15-9 (t-1st)

Postseason: 2-2 at AAC Tourney, 0-2 at NCAA Tallahassee Regional Series Record: Florida leads, 28-17 2017 Series: Florida tied the series 1-1 (4-3 in Gainesville, 11-2 in Orlando)

FLORIDA ATLANTIC

FEB. 20

McKETHAN STADIUM (GAINESVILLE, FLA.)

Location: Boca Ration, Fla Nickname: Owls Colors: Blue, Red, and Flat Silver Conference: C-USA

Stadium (Capacity): FAU Baseball Stadium (1718) Dimensions: LF-330, LC-375, CF-400, RC-375, RF-330 Head Coach: John McCormack (Lynn, 1990) Record at FAU/Years: 316-203-1/9

Career Record/Years: Same Assistant Coaches: Brett Schneider, Greg Mamula, David Kopp

2017 Overall Record: 35-21-1 **CUSA Record (Finish):** 18-12 (3rd) Postseason: 2-2 in C-USA Tourney Series Record: Florida leads 21-7

Last Meeting: Florida won 2-1 on 5/31/15 in NCAA Gainesville Regional

FLORIDA GULF COAST **APRIL 3**

McKETHAN STADIUM (GAINESVILLE, FLA.)

Location: Fort Myers, Fla. Nickname: Eagles Colors: Emerald Green and Cobalt Blue Conference: Atlantic Sun Stadium (Capacity): Swanson Stadium (1,500)

Dimensions: LF-325, CF-400, RF-325 Head Coach: Dave Tollett (Tusculum, 1988) Record at FGCU/Years: 533-316-3/15 Career Record/Years: Same

Assistant Coaches: Brandon Romans, Wes Sargent, Glen Stegeman

2017 Overall Record: 43-20 A-Sun Record (Finish): 13-8 (3rd)

Postseason: 5-1 at A-Sun Tourney, 1-2 at NCAA Chapel Hill Regional

Series Record: Florida leads, 12-7

2017 Series: Florida lost the series 2-0 (3-7 in Fort Myers, 2-3 in Gainesville)

FLORIDA STATE

MARCH 13 - McKETHAN STADIUM (GAINESVILLE, FLA.) MARCH 27 - BASEBALL GROUNDS OF JACKSONVILLE (FLA.)

APRIL 10 - DICK HOWSER STADIUM (TALLAHASSEE, FLA.)

Location: Tallahassee. Fla. Nickname: Seminoles Colors: Garnet and Gold Conference: Atlantic Coast (Atlantic Division)

Stadium (Capacity): Dick Howser Stadium (6,700) Dimensions: LF-340, CF-400, RF-320 Head Coach: Mike Martin (Florida State, 1966) Record at FSII/Years: 1944-694-4/38 Career Record/Years: Same

Assistant Coaches: Mike Bell, Seth, Diters, Mike Martin Jr., Clyde Keller

2017 Overall Record: 46-23

ACC Record (Finish): 14-14 (2th in Atlantic, 8th overall) Postseason: 4-0 at ACC Tourney; 4-1 at NCAA Tallahassee Regional, 2-0 at NCAA

Tallahassee Super Regional, 1-2 at NCAA College World Series

Series Record: Florida State leads, 128-115-1

2017 Series: Florida, 3-0 (1-0 in Gainesville on 3/14/17, 4-1 in Jacksonville on 3/28/17,

10-7 in Tallahassee on 4/11/17)

GEORGIA

MAY 11-13

McKETHAN STADIUM (GAINESVILLE, FLA.)

Location: Athens, Ga. Nickname: Bulldogs Colors: Red and Black

Conference: Southeastern (Eastern Division) Stadium (Capacity): Foley Field (2,760) Dimensions: LF-350, LC-370, CF-404, RC-365, RF-314 Head Coach: Scott Stricklin (Kent State, 1995) Record at UGA/Years: 104-119-1/4 Career Record/Years: 454-307-1/13

Assistant Coaches: Scott Daeley, Sean Kenny, Pete Hughes 2017 Overall Record: 25-32

SEC Record (Finish): 11-19 (6th in East, 12th overall)

Series Record: Florida leads 187-106-2

2017 Series: Florida won the series 3-0(6-4, 6-3, 4-3 in Athens)

2018 OPPONENTS

IACKSONVILLE

MARCH 20, APRIL 17

McKETHAN STADIUM (GAINESVILLE, FLA.)

Location: lacksonville. Fla. Nickname: Dolphins Colors: Green and Gold Conference: Atlantic Sun

Stadium (Capacity): John Sessions Stadium (1,500) **Dimensions:** LF-340, LC-375, CF-405, RC-375, RF-340 Head Coach: Chris Hayes (Jacksonville, 1995) Record at JU/Years: 0-0/First year

Career Record/Years: Same Assistant Coaches: Rich Wallace, Mark Guerra, Scott Wingo

2017 Overall Record: 36-24 A-Sun Record (Finish): 16-5 (1st) Postseason: 3-2 at A-Sun Tourney Series Record: Florida leads, 54-32

2017 Series: Florida tied the series 1-1 (2-3 in Jacksonville, 6-2 in Gainesville)

KENTUCKY

APRIL 19-21

CLIFF HAGAN STADIUM (LEXINGTON, KY.)

Location: Lexington, Ky. Nickname: Wildcats Colors: Blue and White

Conference: Southeastern (Eastern Division) **Stadium (Capacity):** Cliff Hagan Stadium (3,000) **Dimensions:** LF-340, LC-365, CF-390, RC-350, RF-310 Head Coach: Nick Mingione (Embry-Riddle, 2000) Record at UK/Years: 0-0/First Year

Career Record/Years: Same

Assistant Coaches: Jim Belanger, Roland Fanning, Todd Guilliams

2017 Overall Record: 43-23

SEC Record (Finish): 19-11 (2nd in East, 3rd overall)

Postseason: 1-2 at SEC Tourney, 4-1 at NCAA Lexington Regional, 0-2 at NCAA

Louisville Super Regional Series Record: Florida leads, 138-67-1

2017 Series: Florida won the series 2-1 (4-12, 14-3, 6-4 in Gainesville)

LSU

POSSIBLE SEC TOURNAMENT OPPONENT

Location: Baton Rouge, La. Nickname: Fighting Tigers Colors: Purple and Gold

Conference: Southeastern (Western Division) **Stadium (Capacity):** Alex Box Stadium (10,326) **Dimensions:** LF-330, LC-365, CF-405, RC-365, RF-330 Head Coach: Paul Mainieri (Florida International, 1980) Record at LSU/Years: 512-202-3/11

Career Record/Years: 1376-694-8/35 Assistant Coaches: Alan Dunn, Nolan Cain, Micah Gibbs

2017 Overall Record: 52-20 SEC Record (Finish): 21-9 (1st in West, t-1st overall)

Postseason: 4-0 at SEC Tourney (Champions); 3-0 at NCAA Baton Rouge Regional; 2-O at NCAA Baton Rouge Super Regional, 4-3 at NCAA College World Series

Series Record: LSU leads, 61-49-1

2017 Series: Florida won the series 4-1 (1-0, 8-1, 6-10 in Gainesville; 4-3, 6-1 at NCAA

College World Series Finals)

MERCER APRIL 24

McKETHAN STADIUM (GAINESVILLE, FLA.)

Location: Macon. Ga. Nickname: Bears Colors: Black and Orange Conference: Southern

Stadium (Capacity): OrthoGeorgia Park at Claude Smith Field (500)

Dimensions: LF-330, LC-370, CF-400, RC-350, RF-320 Head Coach: Craig Gibson (Mercer, 1986) Record at MU/Years: 431-314-3/13 Career Record/Years: same

Assistant Coaches: Brent Shade, Willie Stewart, Ian Humphrey

2017 Overall Record: 39-17 SoCon Record (Finish): 17-6 (1st) Postseason: 1-2 at SoCon Tourney Series Record: Florida leads 30-28

Last Meeting: Florida lost 2-4 in Gainesville on 5/6/14

MIAMI (FL) **FEBRUARY 23-25**

ALEX RODRIGUEZ PARK (CORAL GABLES, FLA.)

Location: Coral Gables, Fla. Nickname: Hurricanes Colors: Orange, Green and White Conference: Atlantic Coast (Coastal Division)

Stadium (Capacity): Alex Rodriguez Park at Mark Light Field (4,999)

Dimensions: LF-330, LC-365, CF-400, RC-365, RF-330

Head Coach: Jim Morris (Elon, 1973) Record at UM/Years: 1.062-446-3/24 Career Record/Years: 1,697-729-4/40

Assistant Coaches: Gino DiMare, J.D. Arteaga, Norberto Lopez 2017 Overall Record: 32-27

ACC Record (Finish): 16-13 (3rd in Coastal, 6th overall) Postseason: 2-1 at ACC Tourney

Series Record: Miami leads, 128-120-1

2017 Series: Florida won the series 3-0 (1-0, 2-0, 6-2 in Gainesville)

OLE MISS

POTENTIAL SEC TOURNAMENT OPPONENT

Location: Oxford, Miss. Nickname: Rebels

Colors: Cardinal Red and Navy Blue Conference: Southeastern (Western Division)

Stadium (Capacity): Oxford-University Stadium/Swayze Field (10.323)

Dimensions: LF-330, LC-365, CF-390, RC-365, RF-330 Head Coach: Mike Bianco (LSU, 1989)

Record at UM/Years: 662-395-1/17 Career Record/Years: 762-466-1/20

Assistant Coaches: Mike Clement, Carl Lafferty, Marc MacMillan 2017 Overall Record: 32-25

SEC Record (Finish): 14-16 (6th in West, t-9th overall)

Postseason: 0-1 at SEC Tourney Series Record: Florida leads, 52-49

2017 Series: Florida won the series 3-0 (11-2, 7-4, 6-4 in Gainesville)

MISSISSIPPI STATE **MAY 17-19**

DUDY NOBLE FIELD (STARKVILLE, MISS.)

Location: Starkville, Miss Nickname: Bulldogs Colors: Maroon and White

Conference: Southeastern (Western Division)

Stadium (Capacity): Dudy Noble Field, Polk-DeMent Stadium (15,000)

Dimensions: LF-330, LC-376, CF-390, RC-374, RF-326 Head Coach: Andy Cannizaro (Tulane, 2001) Record at MSU/Years: 40-27/1

Career Record/Years: Same Assistant Coaches: Jake Gautreau, Gary Henderson, Mike Brown

2017 Overall Record: 40-27

SEC Record (Finish): 17-13 (3rd in West, 5th overall)

Postseason: 2-2 at SEC Tourney; 4-1 at NCAA Hattiesburg Regional; 0-2 at NCAA

Baton Rouge Super Regional Series Record: Florida leads, 65-46

Last Meeting: Florida won 12-3 on 5/26/17 at SEC Tourney

MISSOURI APRIL 13-15

McKETHAN STADIUM (GAINESVILLE, FLA.)

Location: Columbia Mo. Nickname: Tigers Colors: Old Gold and Black

Conference: Southeastern (Eastern Division)

Stadium (Capacity): Taylor Stadium at Simmons Field (3,031) Dimensions: LF-340, LC-375, CF-400, RC-375, RF-340 Head Coach: Steve Bieser (Southeast Missouri, 1989) Record at MU/Years: 0-0/First season

Career Record/Years: 138-97/4 Assistant Coaches: Fred Corral, Lance Rhodes, Dillon Lawson

2017 Overall Record: 36-23 SEC Record (Finish): 14-16 (4th in East, t-9th overall)

Postseason: 1-2 at SEC Tourney Series Record: Florida leads, 17-4

2017 Series: Florida won the series 3-0 (4-3, 2-1, 2-1 in Columbia)

NORTH FLORIDA

FEB. 27 - HARMON STADIUM (JACKSONVILLE, FLA.)

FEB. 28 - McKETHAN STADIUM (GAINESVILLE, FLA.)

Location: lacksonville, Fla Nickname: Osprevs Colors: Navy Blue and Gray Conference: Atlantic Sun

Stadium (Capacity): Harmon Stadium (1,000) **Dimensions:** LF-325, LC-365, CF-400, RC-365, RF-325 Head Coach: Tim Parenton (Mississippi State 1989) Record at UNF/Years: 0-0/First Year Career Record/Years: 142-242/7 (collegiate only) Assistant Coaches: Andrew Hannon, Tommy Boss

2017 Overall Record: 33-24 A-Sun Record (Finish): 12-9(4th) Postseason: 0-2 at A-Sun Tourney Series Record: Florida leads, 11-6

Last Meeting: Florida won 2-1 on 4/18/17 in Gainesville

2018 OPPONENTS

RHODE ISLAND

MARCH 9-11

McKETHAN STADIUM (GAINESVILLE, FLA.)

Location: Kingston, R.I. Nickname: Rams

Colors: Keaney Blue, White, and Navy Blue

Conference: Atlantic 10

Stadium (Capacity): Bill Beck Field (1,000)
Dimensions: LF-330, LC-375, CF-400, RC-375, RF-330
Head Coach: Raphael Serrato (Rhode Island, 1993)
Record at RIU/Years: 88-74-1/3

Career Record/Years: 219-171-1/8

Assistant Coaches: Sean O'Brien, Kevin Vance, Jeff Roy, David Fischer

2017 Overall Record: 31-22 A10 Record (Finish): 17-6 (2nd) Postseason: 1-2 at Atlantic 10 Tourney Series Record: Florida leads, 8-0

Last Meeting: Florida swept a three game series in 2015 in Gainesville (9-1, 22-3, 6-1)

SIENA

FEB. 16-18

McKETHAN STADIUM (GAINESVILLE, FLA.)

Location: Albany, N.Y. Nickname: Saints Colors: Green and Gold Conference: MAAC

Stadium (Capacity): Siena Baseball Field (370)
Dimensions: LF-330, LC-380, CF-400, RC-380, RF-310
Head Coach: Tony Rossi (The College at Brockport, 1965)

Record at Siena/Years: 869-1046-8/48 Career Record/Years: Same Assistant Coaches: Steve Adkins, Dave Yamane 2017 Overall Record: 20-28-2 MAAC Record (Finish): 11-13 (8th) Postseason: None

Series Record: Florida leads, 12-0

Last Meeting: Florida won 13-3 on 2/25/10 in Gainesville

SOUTH CAROLINA

MARCH 16-18

FOUNDERS PARK (COLUMBIA, S.C.)

Location: Columbia, S.C.
Nickname: Gamecocks
Colors: Garnet and Black
Conference: Southeastern (Eastern Division)

Stadium (Capacity): Founders Park (8,242)
Dimensions: LF-325, LC-375, CF-400, RC-375, RF-325
Head Coach: Mark Kingston (North Carolina, 1995)
Record at USC/Years: 0-0/First Year
Career Record/Years: 253-180-1/8

Assistant Coaches: Mike Current, Stuart Lake 2017 Overall Record: 35-25 SEC Record (Finish): 13-17 (5th in East, 11th overall)

Postseason: 3-2 at SEC Tourney **Series Record:** South Carolina leads, 45-44

2017 Series: Florida won the series 2-1 (1-0, 2-4, 7-5 in Gainesville)

USF MAY 8

McKETHAN STADIUM (GAINESVILLE, FLA.)

Location: Tampa, Fla.
Nickname: Bulls
Colors: Green and Gold
Conference: American Athletic

Contentes Rimetral Articles
Stadium (Capacity): USF Baseball Stadium (3,211)
Dimensions: LF-325, CF-400, RF-330
Head Coach: Billy Mohl (Tulane 2007)
Record at USF/Years: 0-0/First Year
Career Record/Years: Same

Assistant Coaches: Chris Cates, Chuck Jeroloman, Greg Parris

2017 Overall Record: 42-19 AAC Record (Finish): 14-11 (t-3rd)

Postseason: 1-2 at AAC Tourney, 1-2 at NCAA Gainesville Regional

Series Record: Florida leads, 60-25

2017 Series: Florida splite two games (10-15 in Gainesville and 5-1 in NCAA

Gainesville Regional)

STONY BROOK

MARCH 2-4

McKETHAN STADIUM (GAINESVILLE, FLA.)

Location: Stony Brook, N.Y. Nickname: Seawolves Colors: Red and Black Conference: America East

Stadium (Capacity): joe Nathan Field (1,000)
Dimensions: LF-330, LC-365, CF-390, RC-365, RF-330
Head Coach: Matt Senk (Cortland State, 1980)
Record at SBU/Years: 745-486-4/26
Career Record/Years: Same
Assistant Coaches: Jim Martin, Tyler Cavanaugh, Jon Lewis

2017 Overall Record: 26-26 AEC Record (Finish): 12-10 (3rd) Postseason: 1-2 at AEC Tourney

Postseason: 1-2 at AEL Tourney
Series Record: Florida leads, 4-0

Last Meeting: Florida won 3-0 in 2015 (1-0, 14-3, 6-2 in Gainesville)

TENNESSEE

Location: Knoxville. Tenn.

APRIL 6-8

LINDSEY NELSON STADIUM (KNOXVILLE, TENN.)

Nickname: Volunteers
Colors: Orange and White
Conference: Southeastern (Eastern Division)
Stadium (Capacity): Lindsey Nelson Stadium (4,283)
Dimensions: LF-320, CF-390, RF-320
Head Coach: Tony Vitello (Missouri, 2002)
Record at UT/Years: 0-0/First Year
Career Record/Years: Same

Assistant Coaches: Frank Anderson, Josh Elander, Ross Kivett

2017 Overall Record: 27-25

SEC Record (Finish): 7-21 (7th in East, 13th overall)

Postseason: None

Series Record: Florida leads, 150-84

2017 Series: Florida lost 2-1 (6-7/10 inn, 2-3/10 inn, 5-4 in Gainesville)

TEXAS A&M MAY 4-6

BLUE BELL PARK (COLLEGE STATION, TEXAS)

Location: College Station, Texas Nickname: Aggies Colors: Maroon and White

Conference: Southeastern (Western Division)
Stadium (Capacity): Olsen Field at Blue Bell Park (6,100)
Dimensions: LF-330, LC-375, CF-400, RC-375, RF-330
Head Coach: Rob Childress (Northwood, 1990)
Record at TAMU/Years: 499-261-2/12

Career Record/Years: Same
Assistant Coaches: Justin Seely, Will Bolt, Jeff Christy

2017 Overall Record: 41-23 SEC Record (Finish): 16-14 (4th in West; t-7th overall)

Postseason: 0-1 at SEC Tourney; 3-0 at NCAA Houston Regional; 2-0 at NCAA College

Station Super Regional; 0-2 and NCAA College World Series
Series Record: Texas A6M leads, 10-5

Last Meeting: Florida won the 2016 series 3-1 (7-4, 7-2, 10-7 in Gainesville, 5-12 in

Hoover in SEC Tournament Championship)

VANDERBILT MARCH 30-APRIL 1

McKETHAN STADIUM (GAINESVILLE, FLA.)

Location: Nashville, Tenn. Nickname: Commodores Colors: Black and Gold

Conference: Southeastern (Eastern Division)
Stadium (Capacity): Charles Hawkins Field (3,626)
Dimensions: LF-TBA, LC-375, CF-400, RC-375, RF-330
Head Coach: Tim Corbin (Ohio Wesleyan, 1984)
Record at VU/Years: 646-315-1/15

Career Record/Years: 752-453-1/20 Assistant Coaches: Scott Brown, Mike Baxter, David Macias 2017 Overall Record: 36-25-1 SEC Record (Finish): 15-13-1 (3rd in East, t-6th overall)

Postseason: 0-1 at SEC Tourney; 3-a at NCAA Clemson Regional; 0-2 at NCAA

2017 Series: Florida won 2-1 (10-6, 0-2, 20-8 in Nashville)

GATOR BASEBALL OPPONENT CONTACT DIRECTORY

NON-CONFERENCE OPPONENTS

School	Contact	Web Site	Phone	E-Mail
Bethune-Cookman	Bryan Harvey	www.BCUathletics.com	(386) 481-2206	harveyb@cookman.edu
UCF	Ian MacDougall	www.UCFathletics.com	(407) 823-6489	imacdougall@athletics.ucf.edu
Florida Atlantic	Max Diaz	www.FAUsports.com	(561) 297-2125	maxdiaz2017@fau.edu
Florida Gulf Coast	Jason MacBain	www.FGCUathletics.com	(239) 590-7064	jmacbain@fgcu.edu
Florida State	Steven McCartney	www.Seminoles.com	(850) 644-5656	smccartney@fsu.edu
Jacksonville	Cooper Welch	www.JUDolphins.com	(904) 256-7444	cwelch5@ju.edu
Mercer	Gerrit Van Genderen	www.MercerBears.com	(478) 301-5209	vangenderen_gw@mercer.edu
Miami (FL)	Camron Ghorbi	www.HurricaneSports.com	(305) 284-3230	c.ghorbi@miami.edu
UNF	Tanner Ives	www.UNFOspreys.com	(904) 620-4029	t.ives@unf.edu
Rhode Island	Jodi Pontbriand	www.GoRhody.com	(401) 874-5356	jpontbriand@uri.edu
Siena	Mike Demos	www.SienaSaints.com	(518) 783-2377	mdemos@siena.edu
USF	Patrick Puzzo	www.GoUSFBulls.com	(813) 974-7099	puzzo@usf.edu
Stony Brook	Brian Miller	www.StonyBrookAthletics.com	(631) 632-4318	brian.j.miller@stonybrook.edu

SOUTHEASTERN CONFERENCE OPPONENTS

Alabama	Alex Thompson	www.RollTide.com	(205) 348-6084	athompson@ia.ua.edu
Arkansas	John Thomas	www.ArkansasRazorbacks.com	(479) 575-3144	jfthomas@uark.edu
Auburn	George Nunnelley	www.AuburnTigers.com	(334) 844-9182	gwn0001@auburn.edu
Georgia	Christopher Lakos	www.GeorgiaDogs.com	(706) 542-1621	clakos@sports.uga.edu
Kentucky	Matt May	www.UKathletics.com	(859) 257-3838	matt.may@uky.edu
LSU	Bill Franques	www.LSUsports.net	(225) 578-8226	wfranqu@lsu.edu
Ole Miss	Adam Kuffner	www.OleMissSports.com	(662) 915-7522	kuffner@olemiss.edu
Mississippi State	Andrew Piper	www.HailState.com	(662) 325-8040	apiper@athletics.msstate.edu
Missouri	Shawn Davis	www.MUTigers.com	(573) 268-3110	davisshaw@missouri.edu
South Carolina	Kent Reichert	www.GamecocksOnline.com	(803) 777-5257	kentr2@mailbox.sc.edu
Tennessee	Sean Barows	www.UTsports.com	(865) 974-8876	sbarows@utk.edu
Texas A&M	Thomas Dick	www.AggieAthletics.com	(979) 845-5725	tddick@athletics.tamu.edu
Vanderbilt	Chad Seely	www.VUCommodores.com	(615) 343-0020	chad.seely@vanderbilt.edu
SEC Office	Ben Beaty	www.SECsports.com	(205) 458-3000	bbeaty@sec.org

UNIVERSITY OF FLORIDA COMMUNICATIONS OFFICE

COMMUNICATIONS SPORT CONTACT LIST

General Communications Phone: (352) 375-4683, ext. 6100 • **Communications Fax:** (352) 375-4809

Sport	Contact	Ext.	E-mail
Baseball	Dan Apple	x6199	DanielA@gators.ufl.edu
Basketball (M)	Denver Parler	x6135	DenverP@gators.ufl.edu
Basketball (W)	Kathy Cafazzo	x6133	KathyC@gators.ufl.edu
Cross Country (M&W)	Herb Brooks	x6128	HerbB@gators.ufl.edu
Football	Steve McClain	x6115	SteveM@gators.ufl.edu
Football	Will Pantages	x6120	WillP@gators.ufl.edu
Football	Dustin Ciraco	x6100	DustinC@gators.ufl.edu
Golf (M/W)	Andrew Kovar	x6130	AndrewK@gators.ufl.edu
Gymnastics	Mary Howard	x6110	Maryh@gators.ufl.edu
Lacrosse	Dustin Ciraco	x6100	DustinC@gators.ufl.edu
Soccer	Mary Howard	x6110	Maryh@gators.ufl.edu
Softball	Herb Brooks	x6128	HerbB@gators.ufl.edu
Swimming & Diving (M/W)	Katie Callahan	x6121	KatieC@gators.ufl.edu
Tennis (M)	Kelly Shipp	x6125	KellySh@gators.ufl.edu
Tennis (W)	Kathy Cafazzo	x6133	KathyC@gators.ufl.edu
Track & Field (M&W)	Zach Dirlam	x6175	ZachD@gators.ufl.edu
Volleyball	Zach Dirlam	x6175	ZachD@gators.ufl.edu
Senior Writer	Scott Carter	x6134	ScottC@gators.ufl.edu
Photographer	Tim Casey	x6131	TimC@gators.ufl.edu
Social Media Manager	Bruce Floyd	x6119	BruceF@gators.ufl.edu
Senior Writer	Chris Harry	x6117	ChrisH@gators.ufl.edu
Webmaster	Scott MacCord		ScottM@gators.ufl.edu
Coordinator	Jennifer Wagner	x6123	JenniferW@gators.ufl.edu

Baseball Primary Contact: Dan Apple **Cell Phone:** (352) 339-8155

Baseball Press Box: (352) 375-4683, ext. 4355, 4356 **Twitter:** @GatorsBB

Mailing Address:

University Athletic Association P.O. Box 14485 Gainesville, FL 32604

Overnight Address:

Ben Hill Griffin Stadium Central Receiving 121 Gale Lemerand Drive Gainesville, FL 32611

Gator Athletics Website:

FloridaGators.com

Twitter:@GatorsBB
@FloridaGators

@GatorsScott
@GatorsChris

Facebook:GatorsBB

FloridaGators
Instagram:

GatorsBB FloridaGators

The Communications Office is located on the third floor of Ben Hill Griffin Stadium, along Gale Lemerand Drive directly across from the Stephen C. O'Connell Center. Enter the stairwell to the left of Gate 1 of Ben Hill Griffin Stadium.



2018 GATOR BASEBALL

THE SOUTHEASTERN CONFERENCE

THE SOUTHEASTERN CONFERENCE

SEC QUICK FACTS

Founded: 1933

Members (14): Alabama, Arkansas, Auburn, Florida, Georgia, Kentucky, LSU, Ole Miss, Mississippi

State, Missouri, South Carolina, Tennessee, Texas A&M, Vanderbilt

Address: 2201 Richard Arrington Blvd. North Birmingham, AL 35203

Baseball Contact: Ben Beaty **E-Mail Address:** bbeaty@sec.org **Phone Number:** (205) 458-3010 **Ticket Office:** (205) 458-3015

Website: www.SECsports.com

Fax: (205) 458-3030

"THE STANDARD FOR EXCELLENCE"

The Southeastern Conference, with its storied 84-year history of athletic achievements and academic excellence, has built perhaps the greatest tradition of intercollegiate competition in baseball of any league in the country since its inception in 1933.

An SEC squad has now appeared in the College World Series 32 of the last 33 years, including appearances by 18 teams in the last seven years.

In 2017, the SEC led all conferences with eight selections for NCAA Regional play. Six advanced to NCAA Super Regionals and Florida, LSU and Texas A&M each made it to Omaha for the CWS. It was an All-SEC matchup in the CWS Finals, as Florida beat LSU.

The SEC has sent 58 teams to the College World Series since 1990. That was accomplished despite no SEC teams making the field in 1992

SEC teams have won 11 of the last 28 national championships, with LSU winning six (1991, 1993, 1996, 1997, 2000, 2009), South Carolina winning two (2010, 2011), Florida winning last year, Vanderbilt taking home the title in 2014 and Georgia claiming the 1990 title. The SEC has finished runner up 10 times in that span, 1997, 2002, 2005, 2008, 2011, 2012, 2013, 2014, 2015 and 2017.

SEC baseball teams have received unprecedented exposure since the launch of the SEC Network. The network has quadrupled SEC baseball's coverage over the last two years.

More than 90 Southeastern Conference baseball games have been slated to air across ESPN networks, including 75 on SEC Network. In addition to those games, more than 350 matchups will be digitally exclusive SEC Network+ events available on SECNetwork.com and WatchESPN

SEC Network and ESPN2 conclude the regular season with comprehensive coverage of the SEC Baseball Tournament, marking the second consecutive year that the entire tournament will air on national television.

BASEBALL IN THE SEC

The SEC has sent 58 teams to the College World Series since 1990. That was accomplished despite no SEC teams making the field in 1992. LSU has been to Omaha 15 times, Florida has now been 11 times, South Carolina six times, Georgia and Mississippi State five times, Arkansas four times, while Alabama, Tennessee and Vanderbilt have been three times each. Auburn has been twice and Texas A&M made its first trip as a SEC school in 2017.

With Florida's CWS title in 2017, SEC teams have won 11 of the last 28 national championships. LSU has won six titles (1991, 1993, 1996, 1997, 2000, 2009), South Carolina has won twice (2010, 2011), Vanderbilt took home the title in 2014 and Georgia claimed the 1990 title. The SEC has finished runner up 10 times in that span, 1997, 2002, 2005, 2008, 2011, 2012, 2013, 2014, 2015 and 2017.

SEC teams are 122-103 in Omaha since 1990, a 54.2 winning percentage.

The SEC has played 61 games in the "Final Four" of the College World Series since 1990. Only six times (1992, 1994, 2003, 2006, 2007 and 2016) has the SEC failed to get a team to the "Final Four" of the CWS.

The SEC has averaged over eight games played per year in the College World Series since 1990. With three teams in the CWS in 2017, SEC schools played 15 games in Omaha.

Eight schools were selected to play in the 2017 NCAA Tournament, more than any conference in the nation. The SEC tied its own national record with six teams advancing to Super Regional action.

Florida and LSU shared the 2017 regular season SEC title while the Tigers also won the SEC Tournament title.

Total attendance for the 2017 SEC Tournament was 127,479, despite dealing with rain nearly every day of the tournament.

Combined home attendance for all 14 SEC teams passed the two million mark for the seventh consecutive season. The top-five national attendance leaders were all from the SEC (LSU, Ole Miss, Mississippi State, Arkansas, South Carolina).

The SEC has had a team in the CWS final in nine of the last 10 seasons.

2017 ACCOMPLISHMENTS

- The SEC led all conference with three schools in the College World Series Florida, LSU and Texas A&M.
- For the third time since 1997, the CWS Finals featured two SEC schools: 2017, Florida defeated LSU; 2011, South Carolina defeated Florida; 1997, LSU defeated Alabama
- The SEC tied its own national record with six teams in the NCAA Super Regionals. Six teams from the SEC also advanced to Super Regionals in 2004. No other conference had more than three representatives in the Super Regionals.
- The SEC led all conferences with its eight selections to the NCAA Baseball Tournament.
- Four SEC schools were selected as NCAA Regional host sites, and two - #3 Florida and #4 LSU - earned national seeds.
- Florida and LSU claimed a share of the SEC regular season title, while LSU won the SEC Tournament title.
- Total attendance for the 2017 SEC Tournament was 127,479.
- SEC players among the nation's leaders: Mississippi State's Brent Rooker is first in doubles (30), first in RBI (82), first in slugging (.827), second in total bases (201), second in hits (96); LSU's Kramer Robertson is first in runs scored (79); Florida's Jackson Kowar is second in wins (12), and Florida's Michael Byrne is first in saves (16)
- SEC teams combined for a 283-112 (.716) non-conference record during the 2017 regular season, which was the best among all conferences.
- Total home attendance for all 14 SEC teams passed the two
 million mark for the seventh consecutive season. The top-five
 national attendance leaders are all from the SEC (LSU, Ole Miss,
 Mississippi State, Arkansas and South Carolina)

2018 SEC BASEBALL COMPOSITE SCHEDULE

FEBRUARY

16 (FRIDAY)

Valparaiso at Alabama
Bucknell at Arkansas
Longwood at Auburn
Siena at Florida
Georgia Southern at Georgia
Kentucky at Wofford
Notre Dame at LSU
Winthrop at Ole Miss
Mississippi State at Southern Miss
Missouri at FIU
VMI at South Carolina
Maryland at Tennessee
Rhode Island at Texas A&M
Duke at Vanderbilt

17 (SATURDAY)

Valparaiso at Alabama
Bucknell at Arkansas
Longwood at Auburn
Siena at Florida
Georgia Southern at Georgia
Kentucky at USC-Upstate [DH]
Notre Dame at LSU
Winthrop at Ole Miss
Mississippi State at Southern Miss
Missouri at FIU
VMI at South Carolina
Maryland at Tennessee
Rhode Island at Texas A&M
Duke at Vanderbilt

18 (SUNDAY)

Valparaiso at Alabama
Bucknell at Arkansas
Longwood at Auburn
Siena at Florida
Georgia Southern at Georgia
Kentucky vs. Evansville (Spartanburg, S.C.)
Notre Dame at LSU
Winthrop at Ole Miss
Missouri at FIU
Mississippi State at Southern Miss
VMI at South Carolina
Maryland at Tennessee
Rhode Island at Texas A&M
Duke at Vanderbilt

20 (TUESDAY)

Middle Tennessee at Alabama Georgia State at Auburn FAU at Florida Memphis at Ole Miss North Florida at South Carolina Lipscomb at Tennessee Presbyterian at Vanderbilt

21 (WEDNESDAY)

Missouri at Miami Troy at Auburn Bethune-Cookman at Florida Kennesaw State at Georgia Xavier at Kentucky New Orleans at LSU Mississippi State at Jackson State Winthrop at South Carolina Presbyterian at Vanderbilt

23 (FRIDAY)

Washington State at Alabama
Arkansas at Tony Gwynn Classic (San Diego, Calif.)
Bryant at Auburn
Florida at Miami
Charlotte at Georgia
Oakland at Kentucky
Texas at LSU
Tulane at Ole Miss
Mississippi State at Kleberg Bank Collegiate
Classic (Corpus Christi, Texas)
Missouri vs. Northeastern (Fort Myers)
Charleston Southern at South Carolina
UNCG at Tennessee
Cornell at Texas AGM

24 (SATURDAY)

UMass-Lowell at Vanderbilt

Washington State at Alabama
Arkansas at Tony Gwynn Classic (San Diego, Calif.)
Bryant at Auburn
Florida at Miami
Charlotte at Georgia
Oakland at Kentucky
Texas at LSU
Tulane at Ole Miss
Mississippi State at Kleberg Bank Collegiate
Classic (Corpus Christi, Texas)
Missouri vs. Northeastern (Fort Myers)
Charleston Southern at South Carolina
UNCG at Tennessee
Cornell at Texas AGM

25 (SUNDAY)

UMass-Lowell at Vanderbilt

Washington State at Alabama
Arkansas at Tony Gwynn Classic (San Diego, Calif.)
Bryant at Auburn
Florida at Miami
Charlotte at Georgia
Oakland at Kentucky
Texas at LSU
Tulane at Ole Miss
Mississippi State at Kleberg Bank Collegiate
Classic (Corpus Christi, Texas)
Missouri vs. Northeastern (Fort Myers)
Charleston Southern at South Carolina
UNCG at Tennessee
Cornell at Texas A&M
UMass-Lowell at Vanderbilt

26 (MONDAY)

Mississippi State at UTRGV

27 (TUESDAY)

Alabama at Samford Auburn at South Alabama Florida at UNF Wofford at Georgia Western Kentucky at Kentucky Grambling at LSU Murray State at Ole Miss Alabama A6M at Missouri Furman at South Carolina Houston Baptist at Texas A6M Middle Tennessee at Tennessee Austin Peay at Vanderbilt

28 (WEDNESDAY)

Alabama State at Alabama Dayton at Arkansas Georgia State at Georgia LSU at Southeastern Louisiana Mississippi State at McNeese State Alabama AGM at Missouri Incarnate Word at Texas AGM Arkansas-Pine Bluff at Tennessee Indiana State at Vanderbilt

MARCH

1 (THURSDAY)

Dayton at Arkansas

2 (FRIDAY)

Alabama at Oklahoma
Southern California at Arkansas
BYU at Auburn
Stony Brook at Florida
Georgia at College of Charleston
Kentucky vs. Houston (Houston, Texas)
Toledo at LSU
Long Beach State at Ole Miss
Mississippi State vs. UL-Lafayette (Shriner's
Classic – Houston, Texas)
UMBC at Missouri
Clemson at South Carolina
Tennessee at Smokies Tournament
Texas A&M vs. Louisiana Tech (Frisco, Texas)
Vanderbilt at Shriner's Classic (Houston, Texas)

3 (SATURDAY)Alahama at Oklahoma

Southern California at Arkansas
BYU at Auburn [DH]
Stony Brook at Florida
Georgia at College of Charleston
Kentucky vs. Sam Houston State (Houston,
Texas)
Sacred Heart at LSU
Long Beach State at Ole Miss
Mississippi State vs. Houston (Shriner's Classic
– Houston, Texas)
UMBC at Missouri
South Carolina vs. Clemson (Greenville, S.C.)

Tennessee at Smokies Tournament

Texas A&M vs. Baylor (Frisco, Texas)

Vanderbilt at Shriner's Classic (Houston, Texas)

4 (SUNDAY)

Alabama at Oklahoma
Southern California at Arkansas
Stony Brook at Florida
Georgia at College of Charleston
Kentucky vs. Louisiana-Lafayette (Houston, Texas)
Southeastern Louisiana at LSU
Long Beach State at Ole Miss
Mississippi State vs. Sam Houston State
(Shriner's Classic – Houston, Texas)
UMBC at Missouri
South Carolina at Clemson
Tennessee at Smokies Tournament
Texas A&M vs. California (Frisco, Texas)
Vanderbilt at Shriner's Classic (Houston, Texas)

6 (TUESDAY)

Auburn at UAB
Florida at UCF
Georgia at The Citadel
Eastern Kentucky at Kentucky
Southern at LSU
Austin Peay at Ole Miss
New Mexico State at Mississippi State
Eastern Illinois at Missouri
South Carolina vs. Appalachian State (Charlotte, N.C.)
James Madison at Tennessee

7 (WEDNESDAY)

Southern Miss at Alabama Georgia at Charleston Southern Northern Kentucky at Kentucky LSU at Louisiana-Lafayette UALR at Ole Miss New Mexico State at Mississippi State North Carolina A&T at South Carolina James Madison at Tennessee Northwestern State at Texas A&M Vanderbilt at Long Beach State

Northwestern State at Texas A&M

9 (FRIDAY)

New Mexico State at Alabama Kent State at Arkansas Northeastern at Auburn Rhode Island at Florida Toledo at Georgia Texas Tech at Kentucky Hawaii at LSU Eastern Illinois at Ole Miss Utah Valley at Mississippi State LaSalle at Missouri Princeton at South Carolina Tennessee at Cincinnati Long Beach State at Texas A&M Vanderbilt at UCLA

10 (SATURDAY) New Mexico State at Alabama

Kent State at Arkansas Northeastern at Auburn Rhode Island at Florida Toledo at Georgia Texas Tech at Kentucky Hawaii at LSU Eastern Illinois at Ole Miss Utah Valley at Mississippi State LaSalle at Missouri Princeton at South Carolina Tennessee at Cincinnati Long Beach State at Texas A&M Vanderbilt at Southern California

11 (SUNDAY)

New Mexico State at Alabama Kent State at Arkansas Northeastern at Auburn Rhode Island at Florida Toledo at Georgia Texas Tech at Kentucky Hawaii at LSU Eastern Illinois at Ole Miss Utah Valley at Mississippi State LaSalle at Missouri Princeton at South Carolina

2018 SEC BASEBALL COMPOSITE SCHEDULE

Tennessee at Cincinnati Long Beach State at Texas A&M Vanderbilt vs. TCU (Los Angeles, Calif. – Dodger Stadium)

13 (TUESDAY)

Alabama A&M at Alabama Texas at Arkansas Georgia Tech at Auburn Florida State at Florida Kennesaw State at Georgia Murray State at Kentucky Ole Miss at Georgia State Wichita State at Missouri UT Arlington at Texas A&M

14 (WEDNESDAY)

Alabama A&M at Alabama
Texas at Arkansas
Memphis at Auburn
South Alabama at LSU
Ole Miss at Georgia State
Mississippi State vs. Southeastern Louisiana
(Biloxi, Miss.)
Harvard at South Carolina
Western Carolina at Tennessee

16 (FRIDAY)

Georgia at Alabama Kentucky at Arkansas Texas A&M at Auburn Florida at South Carolina Missouri at LSU Tennessee at Ole Miss Vanderbilt at Mississippi State

Eastern Kentucky at Vanderbilt

17 (SATURDAY)Georgia at Alabama

Kentucky at Arkansas Texas A&M at Auburn Florida at South Carolina Missouri at LSU Tennessee at Ole Miss Vanderbilt at Mississippi State

18 (SUNDAY)

Georgia at Alabama Kentucky at Arkansas Texas A&M at Auburn Florida at South Carolina Missouri at LSU Tennessee at Ole Miss Vanderbilt at Mississippi State

20 (TUESDAY)

Alabama at UAB
Arkansas at Charlotte
Auburn at Georgia Tech
Jacksonville at Florida
Georgia at Georgia State
Kentucky at Xavier
Arkansas State at Missouri
Alcorn State at Mississippi State
South Carolina at The Citadel
East Tennessee State at Tennessee
Texas A&M at Rice
Vanderbilt vs. Belmont (Nashville, Tenn. - First
Tennessee Park)

21 (WEDNESDAY)

Arkansas at Charlotte Arkansas State at Missouri LSU at Tulane New Orleans at Ole Miss Texas Southern at Mississippi State

23 (FRIDAY)

Alabama at Tennessee Auburn at Kentucky Arkansas at Florida South Carolina at Georgia LSU at Vanderbilt Ole Miss at Texas AGM Mississippi State at Missouri

24 (SATURDAY)

Alabama at Tennessee Auburn at Kentucky Arkansas at Florida South Carolina at Georgia LSU at Vanderbilt Ole Miss at Texas AGM Mississippi State at Missouri

25 (SUNDAY)

Alabama at Tennessee Auburn at Kentucky Arkansas at Florida South Carolina at Georgia LSU at Vanderbilt Ole Miss at Texas A&M Mississippi State at Missouri

27 (TUESDAY)

Alabama vs. Auburn (Montgomery, Ala.)
Arkansas at Memphis
Florida vs. Florida State (Jacksonville, Fla.)
Charleston Southern at Georgia
Southern Miss at Ole Miss
Mississippi State vs. Nicholls (New Orleans, La.)
Davidson at South Carolina
Tennessee at Western Carolina
Texas A&M at Texas A&M Corpus-Christi
Vanderbilt vs. Lipscomb (Nashville, Tenn. - First
Tennessee Park)

28 (WEDNESDAY)

Miami (OH) at Kentucky

29 (THURSDAY)

Missouri at Auburn Texas A&M at Georgia

30 (FRIDAY)

Kentucky at Alabama Arkansas at Ole Miss Missouri at Auburn Vanderbilt at Florida Texas A&M at Georgia Mississippi State at LSU Tennessee at South Carolina

31 (SATURDAY)

Kentucky at Alabama Arkansas at Ole Miss Missouri at Auburn Vanderbilt at Florida Texas A&M at Georgia Mississippi State at LSU Tennessee at South Carolina

1 (SUNDAY)

Kentucky at Alabama Arkansas at Ole Miss Vanderbilt at Florida Mississippi State at LSU Tennessee at South Carolina

APRIL

3 (TUESDAY)

Alabama at Jacksonville State
Louisiana-Monroe at Arkansas
Alabama A&M at Auburn
FGCU at Florida
Georgia Tech at Georgia
Louisville at Kentucky
Nicholls at LSU
Ole Miss at Memphis
Missouri vs. Missouri State (Busch Stadium)
South Carolina vs. North Carolina (Charlotte,
S.C.)
Belmont at Tennessee
Houston at Texas A&M

4 (WEDNESDAY)

Louisiana-Monroe at Arkansas Southern at Mississippi State SIU-Edwardsville at Missouri

Vanderbilt at Middle Tennessee

6 (FRIDAY)

Alabama at Missouri Auburn at Arkansas Florida at Tennessee Georgia at Vanderbilt South Carolina at Kentucky LSU at Texas A&M Ole Miss at Mississippi State

7 (SATURDAY)

Alabama at Missouri Auburn at Arkansas Florida at Tennessee Georgia at Vanderbilt South Carolina at Kentucky LSU at Texas A&M Ole Miss at Mississippi State

8 (SUNDAY)

Alabama at Missouri Auburn at Arkansas Florida at Tennessee Georgia at Vanderbilt South Carolina at Kentucky LSU at Texas A&M Ole Miss at Mississippi State

10 (TUESDAY)

UAB at Alabama
Auburn at Samford
Florida at Florida State
Georgia at Clemson
Ole Miss vs. Southern Miss (Pearl, Miss.)
Missouri at Missouri State
The Citadel at South Carolina
UT-Martin at Tennessee
Texas at Texas A&M
Western Kentucky at Vanderbilt

11 (WEDNESDAY)

Arkansas vs. Grambling State (N. Little Rock, Ark.) Kentucky at Western Carolina Louisiana Tech at LSU Mississippi State at Alabama State (Riverwalk Stadium) UT-Martin at Tennessee

13 (FRIDAY)

Alabama at Texas A&M South Carolina at Arkansas Mississippi State at Auburn Missouri at Florida Kentucky at Georgia Tennessee at LSU Ole Miss at Vanderbilt

14 (SATURDAY)

Alabama at Texas A&M South Carolina at Arkansas Mississippi State at Auburn Missouri at Florida Kentucky at Georgia Tennessee at LSU Ole Miss at Vanderbilt

15 (SUNDAY)

Alabama at Texas A&M South Carolina at Arkansas Mississippi State at Auburn Missouri at Florida Kentucky at Georgia Tennessee at LSU Ole Miss at Vanderbilt

17 (TUESDAY)

Samford at Alabama Missouri State at Arkansas UAB at Auburn Jacksonville at Florida Clemson at Georgia Kentucky at Louisville Chicago State at Missouri Presbyterian at South Carolina Tennessee at East Tennessee State Texas State at Texas AGM Evansville at Vanderbilt

18 (WEDNESDAY)

Alcorn State at Alabama LSU at Tulane Arkansas State at Ole Miss Mississippi State at Memphis (AutoZone Park)

2018 SEC BASEBALL COMPOSITE SCHEDULE

20 (FRIDAY)

Auburn at Alabama Arkansas at Mississippi State Florida at Kentucky Georgia at Ole Miss LSU at South Carolina Vanderbilt at Missouri Texas A&M at Tennessee

21 (SATURDAY)

Auburn at Alabama Arkansas at Mississippi State Florida at Kentucky Georgia at Ole Miss LSU at South Carolina Vanderbilt at Missouri Texas A&M at Tennessee

22 (SUNDAY)

Auburn at Alabama Arkansas at Mississippi State Florida at Kentucky Georgia at Ole Miss LSU at South Carolina Vanderbilt at Missouri Texas A&M at Tennessee

24 (TUESDAY)

Troy at Alabama
Texas Tech at Arkansas
Samford at Auburn
Mercer at Florida
Georgia at Georgia Tech
Lamar at LSU
Ole Miss vs. Mississippi State (Pearl, Miss.)
Missouri State at Missouri
South Carolina at Furman
Tennessee Tech at Tennessee
Abilene Christian at Texas A&M

25 (WEDNESDAY)

Texas Tech at Arkansas Morehead State at Kentucky

27 (FRIDAY)

Alabama at Arkansas Auburn at Florida Tennessee at Georgia Missouri at Kentucky LSU at Ole Miss Texas A&M at Mississippi State South Carolina at Vanderbilt

28 (SATURDAY)

Alabama at Arkansas Auburn at Florida Tennessee at Georgia Missouri at Kentucky LSU at Ole Miss Texas A&M at Mississippi State South Carolina at Vanderbilt

29 (SUNDAY)

Alabama at Arkansas Auburn at Florida Tennessee at Georgia Missouri at Kentucky LSU at Ole Miss Texas A&M at Mississippi State South Carolina at Vanderbilt

MAY

1 (TUESDAY)

Prairie View A&M at Texas A&M Morehead State at Tennessee Louisville at Vanderbilt

2 (WEDNESDAY)

LIAPR at Ole Miss

4 (FRIDAY)

Mississippi State at Alabama Arkansas at LSU Vanderbilt at Auburn Florida at Texas A&M Georgia at Missouri Kentucky at Tennessee Ole Miss at South Carolina

5 (SATURDAY)

Mississippi State at Alabama Arkansas at LSU Vanderbilt at Auburn Florida at Texas A&M Georgia at Missouri Kentucky at Tennessee Ole Miss at South Carolina

6 (SUNDAY)

Mississippi State at Alabama Arkansas at LSU Vanderbilt at Auburn Florida at Texas A&M Georgia at Missouri Kentucky at Tennessee Ole Miss at South Carolina

8 (TUESDAY)

Jacksonville State at Alabama South Alabama at Auburn USF at Florida Georgia vs. Georgia Tech (SunTrust Park) Kentucky at Indiana Tennessee Tech at Vanderbilt

9 (WEDNESDAY)

McNeese State at LSU Mississippi State vs. Troy (Hoover, Ala.) College of Charleston at South Carolina

11 (FRIDAY)

Alabama at LSU
Texas A&M at Arkansas
Auburn at Ole Miss
Georgia at Florida
Mississippi State at Kentucky
Missouri at South Carolina
Vanderbilt at Tennessee

12 (SATURDAY)

Alabama at LSU
Texas A&M at Arkansas
Auburn at Ole Miss
Georgia at Florida
Mississippi State at Kentucky
Missouri at South Carolina
Vanderbilt at Tennessee

13 (SUNDAY)

Alabama at LSU Texas A&M at Arkansas Auburn at Ole Miss Georgia at Florida Mississippi State at Kentucky Missouri at South Carolina Vanderbilt at Tennessee

15 (TUESDAY)

Auburn at Troy
Presbyterian at Georgia
Kentucky at Murray State
LSU at Northwestern State
Ole Miss at Arkansas State
Indiana State at Missouri
USC Upstate at South Carolina
Sam Houston State at Texas A&M
Middle Tennessee at Vanderbilt

17 (THURSDAY)

Ole Miss at Alabama Arkansas at Georgia Kentucky at Vanderbilt LSU at Auburn Florida at Mississippi State Tennessee at Missouri South Carolina at Texas A&M

18 (FRIDAY)

Ole Miss at Alabama Arkansas at Georgia Kentucky at Vanderbilt LSU at Auburn Florida at Mississippi State Tennessee at Missouri South Carolina at Texas A&M

19 (SATURDAY)

Ole Miss at Alabama Arkansas at Georgia Kentucky at Vanderbilt LSU at Auburn Florida at Mississippi State Tennessee at Missouri South Carolina at Texas A&M

MAY 22-27 (TUESDAY-SUNDAY)

SEC Tournament (Hoover, Ala.)

2018 SEC & NCAA TOURNAMENT INFORMATION

SEC TOURNAMENT

MAY 22-27

HOOVER METROPOLITAN STADIUM (HOOVER, ALA.)



The 2018 SEC Baseball Tournament, which will be held in Hoover, Ala., at the Hoover Metropolitan Stadium for the 21st-consecutive year, is a 12-team event and will begin on Tuesday, May 22. Seeds 5-12 will meet in a single-elimination format on the opening day of the tournament, followed by traditional double-elimination play Wednesday-Friday. The tournament will return to single-elimination play on Saturday. The total number of games played will be 17.

The 12 teams are seeded 1-12, with the two divisional champions and top four seeds guaranteed opening-round byes, with the possibility of earning another bye later in the bracket. The tournament field will include the top teams from the SEC's Eastern and Western Divisions, plus 10 at-large bids seeded 3-12 based on conference winning percentage.

Florida holds a 67-62 (.519) SEC Tournament record in a league-best 37 appearances. The Gators have claimed seven tournament crowns (1981, 1982, 1984, 1988, 1991, 2011 and 2015) and finished as the runner-up seven times (1977, 1979, 1992, 1996, 2000, 2014 and 2016).

NCAA TOURNAMENT

JUNE 1-4 - NCAA REGIONALS (16 SITES TBA)

JUNE 8-11 – NCAA SUPER REGIONALS (8 SITES TBA)

JUNE 16-27 - NCAA COLLEGE WORLD SERIES (OMAHA, NEB.)

The 2018 NCAA Tournament will feature a 64-team field for the 19th-straight year, as the tournament was increased from 48 to 64 participants in 1999. The teams selected for the tournament will be placed in 16 four-team NCAA Regional brackets at campus sites across the country June 1-4.



The top 16 teams will be seeded 1-16. The brackets will be used to determine Super Regional pairings, as well as the two brackets for the College World Series.

The 16 winners of the Regionals advance to the Super Regionals, where teams will be matched up for best-of-three series at eight sites, either June 8-10 or June 9-11. The eight winners of the Super Regionals advance to the College World Series June 16-27 at TD Ameritrade Park in Omaha, the eighth series that will take place in the facility.

The Gators have won their own NCAA Gainesville Regional in seven of the past nine seasons and have reached the Super Regional round in seven of the past nine seasons and nine times since 2004. UF reached the NCAA College World Series three-straight years for the first time in school history from 2010-12 after claiming Super Regionals held at McKethan Stadium.

The Gators have been to three-straight CWS and won their first national title in 2017, sweeping LSU in the CWS Finals.



2017 SEC SEASON IN REVIEW

2017 SEC STANDINGS

EASTERN DIVISION

	SEC	Pct.	GB	All	Pct.	Home	Away	Neutral	vs. Div.	vs. Top 25	vs. Top 10	Postseason
#% Florida	21-9	.700	-	52-19	.732	31-10	13-7	8-2	13-5	27-10	16-4	NCAA Champions
Kentucky	19-7	.633	2.0	43-23	.652	30-6	11-14	2-3	11-7	17-15	4-10	Super Regional
Vanderbilt	15-13-1	.534	5.0	36-25-1	.589	21-11-1	12-13	3-1	9-8	11-14	3-6	Super Regional
Missouri	14-16	.467	7.0	36-23	.610	18-13	11-6	7-4	9-9	4-11	1-6	
South Carolina	13-17	.433	8.0	35-25	.583	23-13	9-8	3-4	8-10	13-18	4-9	
Georgia	11-19	.367	10.0	25-32	.439	14-18	10-12	1-2	8-10	5-15	4-9	
Tennessee	7-21	.250	13.0	27-25	.519	15-13	9-12	3-0	4-13	6-11	3-7	

WESTERN DIVISION

	SEC	Pct.	GB	All	Pct.	Home	Away	Neutral	vs. Div.	vs. Top 25	vs. Top 10	Postseason
#^ LSU	21-9	.700	-	52-20	.722	32-7	10-8	10-5	14-4	21-11	9-7	College World Series
Arkansas	18-11	.621	2.5	45-19	.703	29-8	10-7	6-4	10-8	12-13	4-5	Regional
Mississippi State	17-13	.567	4.0	40-27	.597	22-9	12-12	5-4	9-9	14-15	5-14	Super Regional
Texas A&M	16-14	.533	5.0	41-23	.641	26-11	12-7	3-5	10-8	12-12	6-7	College World Series
Auburn	16-14	.533	5.0	37-26	.587	23-13	10-11	4-2	7-11	10-10	9-9	Regional
Ole Miss	14-16	.467	7.0	32-25	.561	24-8	6-12	2-5	9-9	17-17	6-9	
Alabama	5-24-1	.172	15.5	19-34-1	.358	14-22	5-11-1	0-1	4-14	5-17	4-6	

^{# -} SEC Co-Champion; % - NCAA Champion; ^ - SEC Tournament Champion

2017 SEC TOURNAMENT RESULTS

May 23-28 | Hoover, Ala. | Hoover Met Stadium

TUESDAY, MAY 23

Game 1: #11 South Carolina 7, #6 Vanderbilt 4 Game 2: #10 Missouri 12, #7 Texas A&M 7 Game 3: #8 Auburn 5, #9 Ole Miss 4

WEDNESDAY, MAY 24

Game 4: #5 Mississippi State 3, #12 Georgia 0 Game 5: #3 Kentucky 7, #11 South Carolina 2 **Game 6:** #2 LSU 10, #10 Missouri 3

Game 7: #1 Florida 5, #8 Auburn 4

THURSDAY, MAY 25

Game 8: #5 Mississippi State 4, #4 Arkansas 3 Game 9: #11 South Carolina 10, #10 Missouri 2 Game 10: #4 Arkansas 12, #8 Auburn 0 (7 inn) **Game 11:** #2 LSU 10, #3 Kentucky 0 (7 inn)

FRIDAY, MAY 26

Game 12: #1 Florida 12. #5 Mississippi State 3 Game 13: #11 South Carolina 3, #3 Kentucky O Game 14: #4 Arkansas 9, #5 Mississippi State 2

SATURDAY, MAY 27

Game 15: #2 LSU 11, #11 South Carolina O (7 inn) Game 16: #4 Arkansas 16, #1 Florida 0 (7 inn)

SUNDAY, MAY 28

Game 17: #2 LSU 4, #4 Arkansas 2

2017 SEC ALL-TOURNAMENT TEAM

P: Alex Lange, LSU

P: Kacey Murphy, Arkansas

C: Blake Logan, Auburn

DH: Luke Bonfield, Arkansas

1B: Chad Spanberger, Arkansas

2B: Cole Freeman, LSU

3B: Jonah Bride, South Carolina

SS: Kramer Robertson, LSU

OF: Greg Deichmann, LSU

OF: Antoine Duplantis, LSU

OF: Carlos Cortes. South Carolina

Most Valuable Player: Chad Spanberger, Arkansas

2017 ALL-SEC HONORS & AWARDS

Player of the Year: Brent Rooker, Mississippi State Pitcher of the Year: Sean Hjelle, Kentucky Freshman of the Year: Braden Shewmake, Texas A&M Scholar-Athlete of the Year: Zach Logue, Kentucky Coach of the Year: Nick Mingione, Kentucky

FIRST TEAM ALL-SEC

C: Grant Koch, Arkansas

1B: Brent Rooker, Mississippi State

2B: Braden Shewmake, Texas A&M

3B: Jordan Rodgers, Tennessee

SS: Ryan Gridley, Mississippi State

OF: Greg Deichmann, LSU

OF: Tristan Pompey, Kentucky OF: Jeren Kendall, Vanderbilt

DH/UT: Michael Curry, Georgia

SP: Kyle Wright, Vanderbilt

*SP: Sean Hjelle, Kentucky

*SP: Alex Lange, LSU

RP: Logan Salow, Kentucky

SECOND TEAM ALL-SEC TEAM

C: Troy Squires, Kentucky

1B: Evan White, Kentucky

2B: Riley Mahan, Kentucky 3B: Colby Bortles, Ole Miss

*SS: Kramer Robertson, LSU

*SS: Jax Biggers, Arkansas

OF: Jonah Todd, Auburn

OF: Jake Mangum, Mississippi State

OF: Chandler Taylor, Alabama

DH/UT: JJ Schwarz, Florida

SP: Alex Faedo, Florida

SP: Brady Singer, Florida

RP: Michael Byrne, Florida

FRESHMAN ALL-SEC TEAM

C: Hunter Coleman, Texas A&M

1B: Andre Lipcius, Tennessee

2B: Braden Shewmake, Texas A&M

3B: Josh Smith, LSU

SS: Cam Shepherd, Georgia

OF: Carlos Cortes, South Carolina

OF: Zach Watson, LSU

OF: Dominic Fletcher, Arkansas

DH/UT: Logan Foster, Texas A&M

SP: Ryan Rolison, Ole Miss

SP: Eric Walker, LSU

RP: T.J. Sikkema, Missouri

SEC ALL-DEFENSIVE TEAM

C: Michael Papierski, LSU 1B: Evan White, Kentucky

2B: Deacon Liput, Florida

3B: Josh Smith, LSU

SS: Dalton Guthrie, Florida

OF: Jeren Kendall, Vanderbilt

OF: Jonah Todd, Auburn

OF: Jake Mangum, Mississippi State

P: Brigham Hill, Texas A&M

*Denotes a tie in voting. Ties are not broken.



2017 SEC Baseball SEC Overall Statistics (as of Jun 28, 2017) (All games Sorted by Batting avg)



Team	avg	g	ab	r	h	2b	3b	hr	rbi	tb	slg%	bb	hp	so	gdp	ob%	sf	sh	sb-att	ро	а	е	fld%
Kentucky	.316	66	2235	484	706	148	10	73	446	1093	.489	310	92	415	46	.416	28	57	63-95	1730	613	67	.972
LSU	.289	72	2425	482	702	120	12	69	448	1053	.434	292	101	426	42	.384	37	41	78-107	1919	654	53	.980
Arkansas	.286	64	2194	422	627	97	13	83	385	999	.455	258	63	463	30	.373	24	25	27-44	1692	569	54	.977
Mississippi State	.284	67	2282	373	648	116	15	59	339	971	.426	223	75	561	40	.363	28	35	75-113	1798	647	49	.980
Vanderbilt	.280	62	2141	409	599	114	17	51	379	900	.420	287	43	475	36	.373	22	34	55-81	1676	638	58	.976
Auburn	.274	63	2115	363	579	124	13	30	327	819	.387	280	52	445	70	.367	32	17	55-77	1686	649	59	.975
Texas A&M	.273	64	2230	389	608	110	21	52	350	916	.411	246	52	537	31	.356	16	47	56-86	1761	738	65	.975
Alabama	.263	54	1812	280	476	90	6	46	245	716	.395	207	52	408	43	.351	25	38	27-51	1454	598	61	.971
Missouri	.262	59	1993	347	522	109	11	52	311	809	.406	277	45	514	28	.360	30	22	75-108	1596	661	79	.966
South Carolina	.260	60	2019	305	524	95	8	58	280	809	.401	218	49	383	34	.343	17	34	35-58	1620	545	57	.974
Florida	.259	71	2338	380	605	108	6	53	350	884	.378	313	58	496	52	.355	37	27	83-113	1932	773	53	.981
Tennessee	.258	52	1754	256	452	77	13	33	230	654	.373	212	54	392	26	.352	19	21	55-77	1399	524	54	.973
Georgia	.257	57	1908	257	491	94	6	40	224	717	.376	187	51	440	48	.338	14	28	23-36	1507	546	82	.962
Ole Miss	.253	57	1843	272	466	96	5	47	241	713	.387	211	41	431	37	.339	23	30	38-61	1516	518	63	.970
Totals	.273	868	29289	5019	8005	1498	156	746	4555	1205	.412	3521	828	6386	563	-0.392	352	456	745-1107	2328	8673	854	-0.977

CI - Missouri 4, Alabama 3, Miss. State 2, Auburn 2, Ole Miss 2, Kentucky 2, LSU 2, Texas A&M 1, Georgia 1, Arkansas 1.

(All games Sorted by Earned run avg)

Team	era	w-l	g	cg	sho	sv	ip	h	r	er	bb	so	2b	3b	hr	b/avg	wp	hp	bk sf	a sha
Florida	3.45	52-19	71	3	10/10	27	644.1	621	281	247	219	649	113	12	34	.253	34	52	7 1	0 31
Texas A&M	3.48	41-23	64	0	3/3	16	587.0	524	269	227	213	574	97	7	41	.239	49	50	3 1	5 43
LSU	3.59	52-20	72	6	10/6	17	639.2	540	281	255	273	626	99	5	60	.229	55	45	4 1	2 28
Ole Miss	3.60	32-25	57	0	6/6	18	505.1	451	247	202	163	524	97	8	45	.240	43	46	5 1	6 32
Arkansas	3.61	45-19	64	2	7/5	14	564.0	487	254	226	207	619	86	4	53	.232	44	56	5 1	5 23
Missouri	3.69	36-23	59	7	6/4	7	532.0	449	272	218	192	505	81	7	45	.228	28	69	8 1	6 30
Vanderbilt	3.71	36-25	62	3	5/3	12	558.2	464	271	230	227	544	85	9	47	.225	56	59	3 1	6 27
South Carolina	3.72	35-25	60	0	4/4	20	540.0	470	257	223	219	563	78	10	48	.233	44	43	4 1	3 20
Kentucky	3.84	43-22	66	2	4/3	16	576.2	496	281	246	217	583	101	6	68	.230	32	63	5 1	3 24
Tennessee	3.98	27-25	52	4	2/2	8	466.1	454	243	206	168	398	83	11	36	.254	41	44	2 1	4 21
Auburn	4.36	37-26	63	2	7/7	14	562.0	559	303	272	181	485	109	10	41	.260	44	45	5 2	3 40
Alabama	4.83	19-34	54	0	1/1	10	484.2	516	306	260	260	421	86	6	27	.276	88	35	9 2	3 27
Mississippi State	4.94	40-27	67	2	3/3	26	599.1	540	353	329	357	562	92	8	40	.244	74	71	8 2	6 52
Georgia	5.03	25-32	57	1	5/4	16	502.1	504	313	281	237	477	97	7	45	.260	70	53	4 1	7 33
Totals	3.97	520-345	868	32	73/61	221	7762.1	7075	3931	3422	3133	7530	1304	110	630	.243	702	731	72 22	9 431

PB - Alabama 21, Texas A&M 18, Georgia 17, Auburn 15, S Carolina 11, Missouri 9, Kentucky 9, Miss. State 9, Vanderbilt 8, Ole Miss 8, Tennessee 8, LSU 7, Arkansas 6, Florida 4. Pickoffs - Alabama 14, Florida 12, Georgia 11, Texas A&M 10, Arkansas 10, Kentucky 9, Ole Miss 9, S Carolina 8, Tennessee 7, Missouri 5, LSU 4, Auburn 4, Miss. State 2.

(All games Sorted by Fielding pct)

Team	С	ро	а	е	fld%	dp	sba	csb	sba%	pb	ci
Florida	2758	1932	773	53	.981	60	28	22	.560	4	0
Mississippi State	2494	1798	647	49	.980	44	54	18	.750	9	2
LSU	2626	1919	654	53	.980	47	54	30	.643	7	2
Arkansas	2315	1692	569	54	.977	44	29	18	.617	6	1
Vanderbilt	2372	1676	638	58	.976	45	35	26	.574	8	0
Auburn	2394	1686	649	59	.975	52	27	18	.600	15	2
Texas A&M	2564	1761	738	65	.975	50	50	27	.649	18	1
South Carolina	2222	1620	545	57	.974	50	51	21	.708	11	0
Tennessee	1977	1399	524	54	.973	36	34	14	.708	8	0
Kentucky	2410	1730	613	67	.972	45	17	18	.486	9	2
Alabama	2113	1454	598	61	.971	50	56	18	.757	21	3
Ole Miss	2097	1516	518	63	.970	39	28	23	.549	8	2
Missouri	2336	1596	661	79	.966	50	46	23	.667	9	4
Georgia	2135	1507	546	82	.962	40	66	15	.815	17	1
Totals	-32723	23286	8673	854	-0.977	652	575	291	.664	150	20

2017 SEC SEASON IN REVIEW 2017 SEC BATTING LEADERS

BATTING AVERAGE

Player, Team	Avg.
Brent Rooker, MS	.387
Jonah Todd, AU	.376
Evan White, UK	.373
Tristan Pompey, UK	.361
Will Toffey, VU	.354

SLUGGING PERCENTAGE

Player, Team	Pct.
Brent Rooker, MS	.810
Evan White, UK	.637
Chad Spanberger, AR	.619
Riley Mahan, UK	.618
Will Toffey, VU	.602

ON-BASE PERCENTAGE

Player, Team	Pct.
Brent Rooker, MS	.495
Will Toffey, VU	.475
Tristan Pompey, UK	.464
Zach Reks, UK	.461
Jonah Todd, AU	.460

RUNS SCORED

Player, Team	No.
Kramer Robertson, LSU	85
Tristan Pompey, UK	70
Brent Rooker, MS	60
Jeren Kendall, VU	59
Riley Mahan, UK	58

HITS

Player, Team	No.
Tristan Pompey, UK	96
Brent Rooker, MS	96
Jonah Todd, AU	91
Antoine Duplantis, LSU	90
Jake Mangum, MS	90
Braden Shewmake, TAMU	90

RUNS BATTED IN

Player, Team	No.
Brent Rooker, MS	82
Greg Deichmann, LSU	73
Braden Shewmake, TAMU	69
Chad Spanberger, AR	67
Riley Mahan, UK	67

DOUBLES

Player, Team	No.
Brent Rooker, MS	30
Evan White, UK	24
Riley Mahan, UK	23
Jay Estes, AU	19
Braden Shewmake, TAMU	18
Tristan Pompey, UK	18
Kramer Robertson, LSU	18
lason Delay, VU	18

TRIPLES

Player, Team	No.
Jonah Todd, AU	5
Jeren Kendall, VU	5
Benito Santiago, UT	4
Tate Blackman, OM	4
Logan Foster, TAMU	4
Jax Biggers, AR	4
George Janca, TAMU	4

HOME RUNS

Player, Team	No.
Brent Rooker, MS	23
Chad Spanberger, AR	20
Greg Deichmann, LSU	19
Chandler Taylor, UA	16
Riley Mahan, UK	15
Jeren Kendall, VU	15

TOTAL BASES

Player, Team	No.
Brent Rooker, MS	201
Riley Mahan, UK	162
Greg Deichmann, LSU	154
Chad Spanberger, AR	148
Braden Shewmake, TAMU	145
Jeren Kendall, VU	145

WALKS

Player, Team	No.
NELSON MALDONADO, UF	53
Greg Deichmann, LSU	51
Nick Choruby, TAMU	49
Will Toffey, VU	48
Brent Rooker, MS	48

HIT BY PITCH

Player, Team	No.
Cole Freeman, LSU	21
Marcus Carson, UK	20
Jake Mangum, MS	17
Josh Smith, LSU	17
Jake Slaughter, LSU	15
Josh Smith, LSU	17

STOLEN BASES

Player, Team	No.
Jeren Kendall, VU	20
Antoine Duplantis, LSU	19
Cole Freeman, LSU	19
Brent Rooker, MS	18
Kameron Misner, MO	17

2017 SEC PITCHING LEADERS

EARNED RUN AVERAGE

Player, Team	ERA
Clarke Schmidt, SC	1.34
MICHAEL BYRNE, UF	1.67
Casey Mize, AU	2.04
ALEX FAEDO, UF	2.26
Kaylor Chafin, TAMU	2.33

OPPONENTS' BATTING AVERAGE

Player, Team	Avg.
TJ Sikkema, MO	.186
Zack Thompson, UK	.187
Clarke Schmidt, SC	.194
Konnor Pilkington, MS	.199
Keegan Thompson, AU	.200

INNINGS PITCHED

IIIIIIIIIIIII	
Player, Team	No.
BRADY SINGER, UF	126.0
Alex Lange, LSU	124.1
ALEX FAEDO, UF	123.2
Jared Poche', LSU	113.2
Sean Hjelle, UK	108.2

STRIKEOUTS

Player, Team	No.
ALEX FAEDO, UF	157
Alex Lange, LSU	150
BRADY SINGER, UF	129
Kyle Wright, VU	121
Trevor Stephan, AR	120

WINS

Player, Team	No.
JACKSON KOWAR, UF	12
Jared Poche', LSU	12
Sean Hjelle, UK	11
Patrick Raby, VU	10
Alex Lange, LSU	10

SAVES

Player, Team	No.
MICHAEL BYRNE, UF	19
Spencer Price, MS	14
Dallas Woolfolk, OM	12
Logan Salow, UK	12
Hunter Newman, LSU	10
Tyler Johnson, SC	10

APPEARANCES

Player, Team	No.
MICHAEL BYRNE, UF	38
Kaylor Chafin, TAMU	33
Logan Salow, UK	31
Riley Self, MS	31
Calvin Coker, AU	31
Spencer Price, MS	31

GAMES STARTED

Player, Team	No.
ALEX FAEDO, UF	19
BRADY SINGER, UF	19
Alex Lange, LSU	19
Jared Poche', LSU	19
JACKSON KOWAR, UF	18

GAMES FINISHED

Player, Team	No.
Michael Byrne, UF	28
Logan Salow, UK	25
Dallas Woolfolk, OM	22
Hunter Newman, LSU	20
Spencer Price, MS	20

WILD PITCHES

Player, Team	No.
Jake Walters, UA	15
Nick Eicholtz, UA	14
Zach Warren, UT	14
Garrett Suchey, UA	12
Davis Vainer, UA	12



2018 GATOR BASEBALL

2017 SEASON IN REVIEW

2017 SEASON IN REVIEW

COLLEGE WORLD SERIES RECAP

The Gators historic run in Omaha began with a matchup against TCU with a pair of aces on the mound. The Gators Alex Faedo won the duel, going seven shutout innings with just two hits allowed in a 3-0 win. JJ Schwarz gaves UF a 1-0 lead in the first inning. Christian Hicks and Nelson Maldonado each had RBI singles and Michael Byrne pitched two scoreless innings to clsoe the game. In the second game, Florida faced a vaunted Louisville lineup but Brady Singer was masterful, allowing just one run through seven innings of work. Austin Langworthy's solo home run in the third inning opened the scoring and the Gators never looked back. Deacon Liput's three-run shot extended the lead and Mike Rivera had a RBI double to make it 5-0. Nick Horvath and Tyler Dyson combined to work the final two innings to finish off a 5-1 victory.

The Gators stumbled in game three, falling 9-2 in a rematch with TCU, but bounced back with another shutout victory over the Horned Frogs. Facing elimination, Faedo got the ball again and matched his effort in game one with 7.1 scoreless innings before turning it over to Byrne for the save. Christian Hicks RBI double in the fifth gave UF a 2-0 lead and Liput capped the scoring with a RBI single.

In Game 1 of the CWS Finals against LSU, Brady Singer struck out a CWS Finals record 12 batters over seven innings and Byrne notched his 19th save of the year with two scoreless innings at the end to finish off a 4-3 win. The Gators took a 3-0 lead on Jonathan India's double to center field in the fourth inning. After LSU got a pair of runs in the sixth, Rivera gave UF an insurance run with a RBI single to center.

With a championship on the line, Tyler Dyson was called upon to make his second career start and he did not disappoint. The freshman pitched six scoreless innings before giving up an infield single to start the seventh. Kevin O'Sullivan made the move to the bullpen and brought in Byrne with nine outs remaining. Josh Smith greeted Byrne with a double to right field that got LSU on the board and cut the Gators lead to one. A single from Jake Slaughter put runners on the corners for the Tigers with no outs, but a game-changing play kept the Gators lead intact. LSU catcher Michael Papierski grounder a ball to second and Liput flipped to Guthrie for an out at second. As Guthrie was turning the double play, Slaughter was called for runner's interference. The call forced the tying run to remain at third base and the Gators escaped the jam with a flyout from Beau lordan.

Byrne got into trouble again in the eighth inning after LSU led off with back-to-back singles that put runners on the corners. After striking out Antoine Duplantis, O'Sullivan made a move to the bullpen again and brought in Jackson Kowar. Greg Deichmann swung at the first pitch from Kowar and chopped a ball to first that Schwarz fielded and threw home to get the second out of the inning. Zach Watson flew out to center field to end the threat. Florida blew the game open in the bottom of the eighth. Jonathan India doubled into the left field corner to start a Gators' rally that produced four runs and clinched the victory. Liput's two-run single made it 5-1 and Schwarz capped it off with a sac fly to center field. Kowar worked a scoreless ninth inning for his first career save.

2017 HIGHLIGHTS

- Florida won its first national championship in school history, sweeping LSU in the CWS Finals.
- With the title, the Florida Gators became one of six schools to win a national championship in baseball, basketball and football, joining Cal, Michigan, Ohio State, Stanford and UCLA. The Gators are the only program to win a title in each sport in the last 50 years. UF won football titles in 1996, 2006 and 2008 and back-to-back basketball titles in 2006 and 2007.
- Florida earned its sixth trip to the CWS in the past eight seasons. Only North Carolina (2006-13) has made six CWS appearances in an eight-year span since the tournament expanded in 1999.
- Prior to its two shutouts of TCU, the Gators had just one CWS shutout in school history, which came against Florida State in 1991.
- Florida is the third team in the last 30 years to have three different pitchers with nine strikeouts in a CWS game in the same year (Arizona, 2016; Stanford, 1990)—Alex Faedo (11 vs. TCU, twice, won both), Jackson Kowar (11 vs. TCU, lost), Brady Singer (9 vs. Louisville, won; 12 vs. LSU, won)
- Florida's 68 strikeouts in the 2017 CWS were the thirdhighest in CWS history, trailing only Arizona State's 77 (1967) and Arizona's 75 (2016).
- Florida's single-game CWS record for strikeouts was been set four times this year, with Alex Faedo notching 11 in two shutouts of TCU and Jackson Kowar fanning 11 in 5+ innings in the Gators' loss to TCU. Brady Singer then notched 12 in the CWS Finals Game 1 win over LSU.
- The Gators had a 24.1 scoreless innings streak end in the seventh inning of its win over Louisville—the streak started with Florida's shutout of Wake Forest in Game 3 of the Super Regionals

- Florida won 50+ games for the sixth time in school history—four of which have come under Kevin O'Sullivan (2011, 2015, 2016, 2017)
- Florida earned its eighth national seed in 10 years under O'Sullivan, the most in the nation in that span. (2009-#8, 2010-#3, 2011-#2, 2012-#1, 2014-#2, 2015-#4, 2016-#1, 2017-#3)
- The Gators played the nation's toughest schedule in 2017 according to the NCAA.
- Florida had 19 one-run wins, the most in the country. No other team had more than 13. UF had a 19-7 record in onerun games on the season.
- The Gators set a school record with 27 saves in 2017, led by Michael Byrne who had a record 19 saves on the year.
- UF's pitching staff totaled 10 shutouts on the season, most in the SEC and fourth-most in the country. The 10 shutouts are the second-most by Florida in a single season, one shy of the 2011 staff's 11 shutouts.
- A year after setting the school record for strikeouts in a season, the Gators notched the second-most strikeouts with 649 in 2017. UF's strikeout rate of 9.14 ranked third in school history.
- Florida's staff totaled 644.1 innings pitched, most ever in a single season at Florida.
- The Gators led the SEC in the following categories in 2017 (national rank in parentheses):

Walks:	313	(9th)
Double Plays:	60	(9th)
ERA:	3.45	(17th)
Fielding Pct.:	.981	(8th)
Sac Flies:	37	(5th)
Shutouts:	10	(4th)
Stolen Bases:	83	(27th)

SUPER REGIONAL RECAP

Not only did Florida's pitching staff have to face a dauting Wake Forest lineup, they also had to battle Mother Nature in the Gaines-ville Super Regional. Weather delays halted play in all three games, totaling nine hours and 55 minutes worth of delays over three days. Alex Faedo started Game 1 and was lights out before the lightning struck -- tossing 4.0 scoreless innings with nine strikeouts. Brady Singer, the Gators scheduled Game 2 starter, relieved him after the storm and pitched 4.0 scoreless innings of his own before handing the ball to Michael Byrne. Senior Ryan Larson, in his first game back since being beaned in the head at the SEC Tournament, hit a walk-off single in the bottom of the 11th for a 2-1 Gators victory.

In Game 2, Florida turned to Jackson Kowar and got 4.2 innings out of him before he was replaced by Austin Langworthy. Before Langworthy could throw a pitch, the game was suspended due to weather. The Gators came from behind three times to tie the game, but Wake Forest's Ben Breazeale hit a walk-off homer in the 11th inning to win 8-6.

Singer took the mound in Game 3 but the rain cut his outing short after two innings, in which he allowed one hit and struck out three. UF took a 1-0 lead on Mike Rivera's RBI single and JJ Schwarz gave the Gators some insurance with a two-run homer over the left field bleachers. After a three-hour, 14-minute delay, freshman Tyler Dyson took over and had a MVP-type performance: 5.0 innings, no runs, two hits and seven strikeouts. Dyson handed the ball off to Faedo in the eighth inning, less than an hour after he was drafted in the First Round of the 2017 MLB Draft by the Detroit Tigers. Faedo, making his first relief appearance since April of 2015, pitched two scoreless innings to earn his first career save.

REGIONAL RECAP

Florida battled its way through the NCAA Gainesville Regional with a pair of close wins to open the weekend before falling to Bethune-Cookman in Game 3. The Gators advanced with a 6-1 win in the rematch with B-CU on Monday. In Game 1, UF led Marist by one run before JJ Schwarz hit a three-run homer in the eighth inning for a 10-6 win as Michael Byrne saved the game with 2.2 scoreless innings. In Game 2, Alex Faedo and Michael Byrne combined to pitch 12 innings with just one run allowed in a 5-1 win over USF in 12 innings. The duo combined for 18 strikeouts, the most by the Gators in a NCAA Tournament game in school history.

After Bethune-Cookman beat UF 6-2 on Sunday night, the Gators responded with a 6-1 win on Monday. Freshman Austin Langworthy hit a three-run homer and also pitched 4.0 innings in relief. Byrne became the first player in school history to earn two saves in a NCAA Tournament series. Byrne totaled 10.0 scoreless innings with two saves and a win in the Regional.

2017 SEASON IN REVIEW

MILESTONE FOR O'SULLIVAN

Head coach Kevin O'Sullivan picked up his 435th career win against Kentucky (5/19) to pass Joe Arnold for the second-most wins in UF history. He became the quickest UF baseball coach to reach the 400-win mark earlier this year against Miami, taking just 590 games to accomplish the feat. O'Sullivan has taken the Gators to 6 of its 11 CWS trips (2010-12, 2015-17).

1. Dave Fuller (1948-75) 557-354-6 (.611) **2. Kevin O'Sullivan (2008-)**3. Joe Arnold (1984-94) 434-244-2 (.640)

#FAEDOFRIDAY

Junior Alex Faedo will go down as one of the best pitchers in school history, finishing with a 28-6 career record (.824 win percentage, best in program history) after going 9-2 in his junior season. He set the school record with a nation's best 157 strikeouts in 2017 and ranks third all-time with 349 career strikeouts. He was named the CWS Most Outstanding Player after pitching 14.1 scoreless innings in Omaha with 22 strikeouts. He ended his career with a 22.1 inning scoreless streak in the playoffs and had a 0.54 earned run average in his last six appearanances (2 ER, 33.11P. 51 K).

#SINGERSATURDAY

Sophomore Brady Singer pitched 126.0 innings in 2017, the most in the SEC and third-most in the country; it's the eighth-most innings by a UF pitcher in program history and most since 2004 when Justin Hoyman threw 139.2 innings. Singer had 129 strikeouts (6th all-time) in 2017 and had 12 quality starts in 19 total starts.

#JACKSUNDAY

Sophomore Jackson Kowar was 12-0 before taking a loss at the College World Series. His 12 wins tied for the most in the SEC and second-most in the nation. Kowar's 12-1 record ties the best single season win percentage (.923) in school history for pitchers with at least 10 decisions.

#FEELTHEBYRNE

Sophomore Michael Byrne set a new school record with his 14th save of the year in a 5-4 win against Auburn in the SEC Tournament; he finished with 19 on the year, most in the country. He passed Shaun Anderson (2016), Josh Fogg (1998) and Danny Wheeler (1994) who were tied at 13. After making three starts early in the year with good success (2.40 ERA, 15.0 IP), Byrne moved to the bullpen where he became even more valuable. In 35 relief appearances, Byrne had a 1.48 ERA in 60.2 innings.

THE K'S CONTINUE

In 2017 Florida averaged 9.07 strikeouts per nine innings, totaling 649 through 71 games -- second-most in school history for a single season. The Gators totaled 10+ strikeouts in 30 of 71 games in 2017. Florida had 10+ strikeouts in eight of its final nine games, averaging 12.9 K's per game (116 in 9 games).

Comparison: 2016 had 38 games with 10+ Ks; 2015 had 20 games with 10+ Ks $\,$

CLOSE GAMES

Florida played 26 one-run games with a nation's best 19 one-run

wins. In 2016, UF had just 17 one-run games all season (68 total games) with a 10-7 record in those contests. See chart >>>

ONE-RUN GAMES						
YEAR	RECORD					
2017	19-7					
2016	10-7					
2015	10-6					
2014	16-7					
2013	7-10					
2012	7-8					
2011	10-6					
2010	10-3					

LEADER OF THE PACK

Since Kevin O'Sullivan took over the Gators program prior to the 2008 season, he has led Florida to more league wins over the past 10 seasons that any other school in the league.

SEC Wins 2008-2017									
School	W	L	T	Winning Pct					
Florida	192	107	0	.642					
LSU	183	112	2	.620					
Vanderbilt	177	116	1	.604					
South Carolina	174	123	0	.586					
Texas A&M	79	66	0	.545					
Ole Miss	156	142	0	.523					
Arkansas	154	141	0	.522					
Kentucky	140	159	0	.468					
Mississippi State	134	164	0	.450					
Auburn	133	167	0	.443					
Alabama	131	165	1	.443					
Georgia	120	171	2	.413					
Missouri	54	96	0	.360					
Tennessee	97	198	0	.329					

2017 MAJOR LEAGUE DRAFT PICKS

Player	Round (Pick)	Team
Alex Faedo (RHP)	1 (18)	Detroit Tigers
Dalton Guthrie (SS)	6 (173)	Philadelphia Phillies
Mike Rivera (C)	6 (192)	Cleveland Indians
Mark Kolozsvary (C)	7 (197)	Cincinnati Reds
David Lee (RHP)	27 (808)	Pittsburgh Pirates
Frank Rubio (RHP)	29 (876)	San Francisco Giants
*Deacon Liput (2B)	29 (880)	Los Angeles Dodgers
*JJ Schwarz (C/1B)	38 (1129)	Tampa Bay Rays
*returned to school		

2017 RECORD BY MONTH

February	7-1
March	11-8
April	12-4
May	12-3
June	10-3

2017 RECORD BY DAY

Monday**	3-1
Tuesday	9-3
Wednesday	2-2
Thursday	2-1
Friday	12-5
Saturday	15-4
Sunday	9-3

^{**}Includes Game 2 of Super Regional; started on Sunday, finished Monday

MISCELLANEOUS RECORDS

In 2017, Florida's record when	
Overall	52-19
Home	31-10
Away	13-7
Neutral	8-2
Day	22-8
Night	30-11
vs Left-Handed Starters	16-4
vs Right-Handed Starters	36-15
1-Run games	19-7
2-Run games	5-3
5+Run games	14-6
Extra inns	3-4
Shutouts	10-2
Scoring 0-2 runs	10-11 14-4
Scoring 3-5 runs	18-3
Scoring 6-9 runs Scoring 10+ runs	10-3
Opponent 0-2 runs	26-2
Opponent 3-5 runs	18-5
Opponent 6-9 runs	8-6
Opponent 10+ runs	0-6
Scored in 1st inning	11-2
Scores first	32-7
Opp. scores first	20-12
After 6 leading	41-4
After 6 trailing	7-13
After 6 tied	4-2
After 7 leading	43-3
After 7 trailing	4-13
After 7 tied	5-2
After 8 leading	47-2
After 8 trailing	2-12
After 8 tied	3-4
Hit O home runs	26-11
Hit 1 home run	14-6
Hit 2+ home runs	12-2
Opponent O home runs	40-11
Opponent 1 home run	11-2
Opponent 2+ HRs	1-6
Made O errors	28-8
Made 1 error	15-6
Made 2+ errors	9-5
Opp. made 0 errors	19-7
Opp. made 1 error	21-11
Opp. made 2+ errors	12-1
Out-hit opponent	31-2
Out-hit by opponent	21-15
Hits are tied	0-2
Game 1 of weekend series Game 2 of weekend series	12-3
	9-6
Game 3 of weekend series	13-2 5-1
Against top-5 teams	<u>5-1</u> 11-3
Against top-10 teams	24-7
Against top-25 teams	
Against unranked teams vs. SEC	27-13
	<u>21-9</u> 10-5
vs. SEC East vs. SEC West	11-4
vs. Sec. west vs. Non-Conference	
A2" MOLL-COLLEGENCE	31-10

2017 INDIVIDUAL HONORS

HEAD COACH KEVIN O'SULLIVAN

National Coach of the Year (ABCA/Diamond, Collegiate Baseball, D1Baseball.com) Skip Bertman Award Winner

RHP MICHAEL BYRNE, SO.

NCBWA Stopper of the Year Award (Finalist)

First Team All-American (D1baseball.com, NCBWA, Perfect Game)

Third Team All-American (Baseball America)

South All-Region First Team (ABCA/Rawlings)

All-SEC Second Team

RHP ALEX FAEDO, JR.

2017 College World Series Most Outstanding Player

USA Baseball Golden Spikes Award (Semifinalist)

Second Team All-America (ABCA/Rawlings, D1baseball.com, NCBWA)

Third Team All-America (Collegiate Baseball)

South All-Region First Team (ABCA/Rawlings)

All-SEC Second Team

SEC Community Service Team

NCBWA Pitcher of the Week (4/24 vs. USC)

SEC Pitcher of the Week (4/24 vs. USC)

SEC Pitcher of the Week (2/27 vs. Miami)

SS DALTON GUTHRIE, JR.

SEC All-Defensive Team

Golden Spikes Award Watch List, USA Baseball

RHP JACKSON KOWAR, SO.

Honorable Mention All-American (Perfect Game)

OF AUSTIN LANGWORTHY, FR.

2017 College World Series All-Tournament Team

Second Team Freshman All-American (Perfect Game)

SEC Freshman of the Week (4/17 vs. Vanderbilt)

2B DEACON LIPUT, SO.

SEC All-Defensive Team

C/1B JJ SCHWARZ, JR.

All-SEC Second Team

Golden Spikes Award Watch List, USA Baseball

RHP BRADY SINGER, SO.

2017 College World Series All-Tournament Team

All-SEC Second Team

SEC ACADEMIC HONOR ROLL (12)

Alex Faedo

Dalton Guthrie

Christian Hicks

Nick Horvath

Mark Kolozsvary

lackson Kowar

Ryan Larson

Nelson Maldonado

Blake Reese

Frank Rubio

|| Schwarz

Brady Singer

SEC FIRST-YEAR ACADEMIC HONOR ROLL (6)

Keenan Bell

Tyler Dyson

Austin Langworthy

David Lee

Kirby McMullen

Garrett Milchin

2017 GAME-BY-GAME RESULTS

Game date	Opposing team		Score		r-h-e	r-h-e	Inns	Overall	SEC	Pitcher of record	Attend	Time
Feb 17, 2017	WILLIAM & MARY WILLIAM & MARY	W	5-4		5-8-0 8-13-1	4-6-1 1-6-1	9	1-0-0 2-0-0		Byrne (W 1-0)	5402 3817	2:43
Feb 18, 2017 Feb 19, 2017	WILLIAM & MARY	W	8-1 11-6		11-12-2	6-7-1	9	3-0-0		Singer (W 1-0) Kowar (W 1-0)	4408	2:43
Feb 21, 2017	at Jacksonville		2-3	L	2-8-0	3-12-1	9	3-1-0		Baker (L O-1)	1537	2:42
Feb 24, 2017	#17 MIAMI	W	1-0		1-8-1	0-2-0	9	4-1-0		Faedo (W 1-0)	5385	2:36
Feb 25, 2017	#17 MIAMI	W	2-0		2-3-0	0-5-1	9	5-1-0		Singer (W 2-0)	6160	2:28
Feb 26, 2017	#17 MIAMI	W	6-2		6-10-0	2-5-2	9	6-1-0		Kowar (W 2-0)	5262	2:43
Feb 28, 2017 Mar 01, 2017	UCF at UCF	W	4-3 2-11		4-4-1 2-6-3	3-10-2 11-15-1	9	7-1-0 7-2-0		Brown (W 1-0) Byrne (L 1-1)	3471 3852	3:17 3:02
Mar 03, 2017	COLUMBIA	W	7-0		7-10-0	0-3-0	9	8-2-0		Faedo (W 2-0)	3378	2:45
Mar 04, 2017	COLUMBIA	W	7-2		7-10-0	2-11-0	9	9-2-0		Dyson (W 1-0)	3661	3:14
Mar 05, 2017	COLUMBIA	W	8-4		8-7-0	4-8-1	9	10-2-0		Kowar (W 3-0)	3675	2:54
Mar 07, 2017	at Florida Gulf Coast		3-7	L	3-8-1	7-11-0	9	10-3-0		Byrne (L 1-2)	2717	2:48
Mar 08, 2017 Mar 10, 2017	FLORIDA GULF COAST SETON HALL	W	2-3 8-0	L	2-5-0 8-11-1	3-7-0 0-6-1	9	10-4-0 11-4-0		Langworthy (L 0-1) Faedo (W 3-0)	2943 3413	2:48
Mar 11, 2017	SETON HALL	VV	2-3	1	2-11-0	3-10-0	(13)	11-5-0		Milchin (L 1-1)	3668	4:03
Mar 11, 2017	SETON HALL	W	4-3		4-4-1	3-6-2	9	12-5-0		McMullen (W 1-0)	3113	2:49
Mar 14, 2017	#3 FLORIDA STATE	W	1-0		1-6-0	0-4-0	9	13-5-0		Baker (W 1-1)	5806	2:14
* Mar 17, 2017	at Auburn		3-14	L	3-5-0	14-14-1	9	13-6-0	0-1-0	Faedo (L 3-1)	2563	3:12
* Mar 18, 2017 * Mar 19, 2017	at Auburn		1-2 5-6	L	1-5-1 5-8-3	2-5-1 6-10-0	9	13-7-0	0-2-0 0-3-0	Singer (L 2-1)	2901 3302	2:13
Mar 21, 2017	at Auburn at Stetson	W	9-8	L	9-13-0	8-20-1	(11)	13-8-0 14-8-0	U-3-U	Rubio (L 0-1) McMullen (W 2-0)	1727	3:00 4:05
* Mar 24, 2017	#4 LSU	W	1-0		1-6-0	0-7-1	9	15-8-0	1-3-0	Faedo (W 4-1)	4485	2:47
* Mar 25, 2017	#4 LSU	W	8-1		8-10-2	1-6-1	9	16-8-0	2-3-0	Singer (W 3-1)	4751	2:52
* Mar 26, 2017	#4LSU		6-10	L	6-5-2	10-12-1	9	16-9-0	2-4-0	Baker (L 1-2)	3811	3:23
Mar 28, 2017	vs #10 Florida State (Jacksonville)	W	4-1		4-6-0	1-5-0	9	17-9-0	3.4.0	Milchin (W 1-1)	8924	2:29
* Mar 31, 2017 * Apr 01, 2017	at #23 Missouri at #23 Missouri	W	4-3 2-1		4-9-1 2-8-1	3-7-1 1-3-0	9	18-9-0 19-9-0	3-4-0 4-4-0	Faedo (W 5-1) Singer (W 4-1)	1034 1264	3:12 2:36
* Apr 02, 2017	at #23 Missouri	W	2-1		2-5-1	1-7-0	9	20-9-0	5-4-0	Kowar (W 4-0)	658	2:55
* Apr 07, 2017	TENNESSEE		6-7	L	6-13-0	7-13-1	(10)	20-10-0	5-5-0	Byrne (L 1-3)	3894	3:18
* Apr 08, 2017	TENNESSEE		2-3	L	2-11-1	3-8-1	(10)	20-11-0	5-6-0	Byrne (L 1-4)	5776	3:21
* Apr 09, 2017	TENNESSEE	W	5-4		5-8-2	4-9-2	9	21-11-0	6-6-0	Kowar (W 5-0)	3894	3:27
Apr 11, 2017	at #25 Florida State	W	10-7		10-10-2	7-12-3	9	22-11-0	7.6.0	Horvath (W 1-0)	5944	3:51
* Apr 13, 2017 * Apr 14, 2017	at Vanderbilt at Vanderbilt	W	10-6 0-2	1	10-17-3 0-3-1	6-9-0 2-11-0	9	23-11-0 23-12-0	7-6-0 7-7-0	Milchin (W 2-1) Singer (L 4-2)	3148 3626	3:43 2:12
* Apr 15, 2017	at Vanderbilt	W	20-8		20-20-0	8-17-1	9	24-12-0	8-7-0	Kowar (W 6-0)	3626	3:48
Apr 18, 2017	UNF	W	2-1		2-6-2	1-8-1	9	25-12-0		Rubio (W 1-1)	2777	2:25
* Apr 20, 2017	#18 SOUTH CAROLINA	W	1-0		1-5-1	0-3-0	9	26-12-0	9-7-0	Faedo (W 6-1)	3254	2:30
* Apr 21, 2017	#18 SOUTH CAROLINA		2-4	L	2-8-0	4-9-1	9	26-13-0	9-8-0	Singer (L 4-3)	4384	3:12
* Apr 22, 2017 * Apr 28, 2017	#18 SOUTH CAROLINA at Georgia	W	7-5 6-4		7-7-0 6-12-0	5-13-0 4-9-0	9	27-13-0 28-13-0	10-8-0 11-8-0	Milchin (W 3-1) Milchin (W 4-1)	3604 2126	2:47 3:19
* Apr 29, 2017	at Georgia	W	6-3		6-12-0	3-12-1	9	29-13-0	12-8-0	Singer (W 5-3)	3082	2:58
* Apr 30, 2017	at Georgia	W	4-3		4-9-0	3-8-1	9	30-13-0	13-8-0	Kowar (W 7-0)	1945	2:47
May 02, 2017		W	8-7		8-9-0	7-13-1	9	31-13-0		McMullen (W 3-0)	3238	3:09
May 03, 2017		W	6-2		6-9-0	2-4-0	9	32-13-0		Horvath (W 2-0)	2760	2:50
* May 05, 2017 * May 06, 2017		W	11-2 7-4		7-13-1	2-5-0 4-7-0	9	33-13-0 34-13-0	14-8-0 15-8-0	Faedo (W 7-1)	3447 4227	3:04
* May 05, 2017		W	6-4		6-9-0	4-7-0	9	35-13-0	16-8-0	Horvath (W 3-0) Kowar (W 8-0)	3747	3:25 3:07
May 09, 2017			10-15	L	10-12-1	15-13-2	9	35-14-0	10 0 0	Milchin (L 4-2)	3114	3:28
* May 12, 2017	at Alabama	W	2-1		2-3-0	1-5-1	9	36-14-0	17-8-0	Byrne (W 2-4)	3143	2:42
* May 13, 2017	at Alabama	W	13-6		13-16-2	6-7-1	9	37-14-0	18-8-0	Singer (W 6-3)	3948	3:48
* May 14, 2017	at Alabama	W	10-5		10-12-1	5-5-1	9	38-14-0	19-8-0	Kowar (W 9-0)	4288	3:06
* May 18, 2017 * May 19, 2017	#7 KENTUCKY #7 KENTUCKY	W	4-12 14-3	L	4-8-0 14-16-1	12-20-1 3-6-2	9	38-15-0 39-15-0	19-9-0 20-9-0	Faedo (L 7-2) Singer (W 7-3)	3693 4153	3:35 3:35
* May 20, 2017		W	6-4		6-7-0	4-11-2	9	40-15-0	21-9-0	Kowar (W 10-0)	3938	3:29
^ May 24, 2017		W	5-4		5-9-1	4-8-1	9	41-15-0		Dyson (W 2-0)	6890	3:20
	vs #19 Mississippi State	W	12-3		12-10-1	3-12-0	9	42-15-0		Kowar (W 11-0)	6988	3:41
	vs #13 Arkansas		0-16	L	0-2-1	16-15-0	7	42-16-0		Singer (L 7-4)	10793	2:44
! Jun 02, 2017	MARIST	W	10-6		10-8-3	6-12-2	9 (12)	43-16-0		Kowar (W 12-0)	2390	3:15
! Jun 03, 2017 ! Jun 04, 2017	vs USF BETHUNE-COOKMAN	W	5-1 2-6		5-8-0 2-5-2	1-7-3 6-12-1	(12) 9	44-16-0 44-17-0		Byrne (W 3-4) Singer (L 7-5)	2954 2077	4:58 3:03
! Jun 05, 2017	vs Bethune-Cookman	W	6-1	-	6-10-1	1-7-2	9	45-17-0		Langworthy (W 1-1)	2166	3:08
# Jun 10, 2017	#14 WAKE FOREST	W	2-1		2-4-0	1-9-0	(11)	46-17-0		Byrne (W 4-4)	3910	7:34
# Jun 11, 2017	vs #14 Wake Forest		6-8	L	6-8-2	8-17-0	(11)	46-18-0		Byrne (L 4-5)	3381	3:57
# Jun 12, 2017	#14 WAKE FOREST	W	3-0		3-10-0	0-4-0	9	47-18-0		Dyson (W 3-0)	3381	6:09
% Jun 18, 2017	vs #7 TCU vs #6 Louisville	W	3-0		3-9-2	0-5-2	9	48-18-0		Faedo (W 8-2)	23543	3:10
% Jun 20, 2017 % Jun 23, 2017	vs #6 Louisville vs #7 TCU	VV	5-1 2-9		5-5-0 2-5-0	1-7-1 9-10-1	9	49-18-0 49-19-0		Singer (W 8-5) Kowar (L 12-1)	22222 25329	3:01 3:43
% Jun 24, 2017	vs #7 TCU	W	3-0	-	3-7-0	0-4-0	9	50-19-0		Faedo (W 9-2)	18093	2:53
% Jun 26, 2017	vs #3 LSU	W	4-3		4-6-0	3-9-0	9	51-19-0		Singer (W 9-5)	25679	3:22
% Jun 27, 2017	vs #3 LSU	W	6-1		6-10-0	1-8-3	9	52-19-0		Dyson (W 4-0)	26607	3:16
* - SEC game			! - G	ainesville,	Fla. (2017 NCAA Go	ninesville Regional)		% - Omaha, Neb	. (2017 College World Series)			

^{^ -} Hoover, Ala. (2017 SEC Tournament)

SCORE BY INNINGS

SCOKE DI II	SCORE DI IMMINOS										
Team	1	2	3	4	5	6	7	8	9	EX	Total
Florida	21	44	54	62	45	26	46	51	21	10	380
Opponents	32	18	32	34	29	40	40	30	17	9	281

ATTENDANCE

	Dates	Total	Avg.
Home	41	156,768	3,824
Away	20	56,431	2,822
Neutral	10	175,068	17,507
Totals:	71	388,267	5,469

Top Home Crowd: 6,160 vs. #17 Miami (2/25)
Top Road Crowd: 5,944 at #25 Florida State (4/11)
Top Neutral Crowd: 26,607 vs. #3 LSU (6/27, NCAA College World Series Finals, Game 2)

Top Home Attendance (Series): 16,807 vs. #17 Miami (2/24-26) Top Road Attendance (Series): 11,379 at Alabama (5/12-14)

^{# -} Gainesville, Fla. (2017 NCAA Gainesville Super Regional)

^{% -} Omaha, Neb. (2017 College World Series)

⁽⁾ extra inning game

2017 OVERALL STATISTICS

						Reco	rd: 52-1	9	Home: 31	-10	Away: 13-7	N	eutral: 8-2	S	EC: 21-9								
BATTING																							
Player	AVG	GP-GS	AB	R	Н	2B	3B	HR	RBI	TB	SLG%	ВВ	НВР	50	GDP	0B%	SF	SH	SB-ATT	PO	Α	E	FLD%
27 Nelson Maldonado	.299	68-63	201	40	60	9	0	6	32	87	.433	53	5	25	2	.449	4	1	4-6	94	6	1	.990
9 Christian Hicks	.282	64-57	216	30	61	11	1	4	27	86	.398	14	2	31	3	.328	3	5	6-9	216	79	11	.964
66 Ryan Larson	.279	61-50	190	31	53	9	1	5	24	79	.416	19	8	49	6	.369	0	2	7-10	77	2	1	.988
6 Jonathan India	.274	59-57	212	38	58	15	0	6	34	91	.429	23	6	42	3	.354	5	5	13-13	25	99	7	.947
5 Dalton Guthrie	.273	65-65	253	39	69	9	0	4	23	90	.356	27	6	41	3	.349	6	1	11-18	96	165	11	.960
22 JJ Schwarz	.259	69-69	259	43	67	12	0	12	56	115	.444	36	4	60	4	.351	6	0	6-7	534	52	4	.993
44 Austin Langworthy	.238	54-53	193	37	46	10	0	4	26	68	.352	35	1	39	4	.352	4	1	7-9	71	8	0	1.000
8 Deacon Liput	.227	70-68	255	32	58	9	2	3	37	80	.314	32	1	67	6	.313	3	4	12-19	87	204	3	.990
32 Keenan Bell	.283	34-24	92	15	26	4	0	2	12	36	.391	4	2	29	2	.327	0	0	3-4	74	7	1	.988
28 Mark Kolozsvary	.276	46-35	116	20	32	8	1	3	26	51	.440	18	3	30	4	.381	2	3	2-2	156	11	1	.994
4 Mike Rivera	.238	47-46	151	23	36	7	1	3	28	54	.358	20	6	19	10	.346	2	3	1-1	351	22	1	.997
12 Blake Reese	.233	40-18	73	12	17	2	0	0	11	19	.260	12	5	22	2	.378	0	0	4-4	33	16	1	.980
26 Nick Horvath	.186	48-22	70	12	13	2	0	0	6	15	.214	12	5	21	0	.341	1	1	6-8	63	10	0	1.000
3 Garrett Milchin	.182	13-5	22	11	4	0	0	1	7	7	.318	3	0	9	11	.269	1	0	0-0	13	9	0	1.000
35 Andrew Baker	.154	18-5	26	4	4	1	0	0	0	5	.192	11	4	9	0	.290	0	0	0-2	11	4	0	1.000
13 Austin Bodrato	.143	8-0	7	2	1	0	0	0	1	1	.143	2	0	2	0	.333	0	0	1-1	1	0	0	1.000
52 Kirby McMullen	.000	2-0	1	11	0	0	0	0	0	0	.000	1	0	0	0	.500	0	0	0-0	0	1	1	.500
17 Michael Byrne	.000	3-0	1	0	0	0	0	0	0	0	.000	1	0	11	0	.500	0	11	0-0	6	10	1	.941
51 Brady Singer	.000	2-2	0	0	0	0	0	0	0	0	.000	0	0	0	0	.000	0	0	0-0	4	16	3	.870
Totals	.259	71-71	2338	380	605	108	6	53	350	884	.378	313	58	496	50	.355	37	27	83-113	1932	773	53	.981
Opponents	.253	71-71	2453	281	621	113	12	34	256	860	.351	219	52	649	49	.326	10	31	28-50	1862	712	61	.977

LOB - Team (532), Opp (551). DPs turned - Team (60), Opp (64). CI - Team (0), Opp (1). IBB - Team (7), Liput 2, Schwarz 2, Hicks 1, Rivera 1, Reese 1, Opp (5). Picked off - Larson 2, Maldonado 2, Langworthy 1, Guthrie 1.

PITCHING

Player	ERA	W-L	APP-GS	CG	SHO/CBO	SV	IP	Н	R	ER	BB	50	2B	3B	HR	AB	B/Avg	WP	НВР	ВК	SFA	SHA
17 Michael Byrne	1.67	4-5	38-3	0	0/4	19	75.2	64	20	14	15	93	7	2	5	280	.229	2	0	1	1	4
21 Alex Faedo	2.26	9-2	20-19	0	0/8	1	123.2	95	39	31	42	157	19	2	4	453	.210	1	7	0	0	7
51 Brady Singer	3.21	9-5	20-19	3	0/2	0	126.0	120	49	45	32	129	28	1	6	481	.249	5	11	3	3	4
37 Jackson Kowar	4.08	12-1	19-18	0	0/0	1	108.0	116	59	49	44	84	24	4	7	418	.278	10	13	3	2	4
10 David Lee	0.00	0-0	2-0	0	0/1	0	2.0	0	0	0	0	3	0	0	0	6	.000	1	3	0	0	0
18 Tyler Dyson	3.23	4-0	24-2	0	0/3	2	39.0	30	15	14	10	47	6	0	3	141	.213	3	4	0	1	1
3 Garrett Milchin	3.29	4-2	19-2	0	0/1	1	27.1	21	10	10	12	18	4	1	1	98	.214	3	2	0	1	3
26 Nick Horvath	3.68	3-0	27-0	0	0/1	1	29.1	35	15	12	8	23	8	2	1	116	.302	1	1	0	1	2
44 Austin Langworthy	3.71	1-1	7-1	0	0/0	0	17.0	17	7	7	4	11	1	0	1	63	.270	1	1	0	0	1
39 Frank Rubio	4.15	1-1	24-0	0	0/3	2	30.1	35	16	14	7	20	5	0	1	121	.289	0	1	0	0	3
23 Nate Brown	4.74	1-0	10-4	0	0/1	0	19.0	24	10	10	11	15	4	0	0	76	.316	0	2	0	0	0
52 Kirby McMullen	5.32	3-0	16-1	0	0/1	0	22.0	19	13	13	13	22	3	0	2	82	.232	1	4	0	0	1
35 Andrew Baker	8.03	1-2	18-1	0	0/3	0	12.1	23	11	11	7	16	1	0	1	58	.397	2	1	0	1	1
34 Nick Long	11.25	0-0	5-1	0	0/0	0	8.0	14	10	10	7	7	3	0	0	38	.368	1	1	0	0	0
36 Cole Maye	12.27	0-0	5-0	0	0/0	0	3.2	8	5	5	3	4	0	0	2	19	.421	1	1	0	0	0
13 Austin Bodrato	18.00	0-0	1-0	0	0/0	0	1.0	0	2	2	4	0	0	0	0	3	.000	2	0	0	0	0
Totals	3.45	52-19	71-71	3	10/10	27	644.1	621	281	247	219	649	113	12	34	2453	.253	34	52	7	10	31
Opponents	5.06	19-52	71-71	3	2/0	7	620.2	605	380	349	313	496	108	6	53	2338	.259	59	58	7	37	27

PB - Team (4), Rivera 3, Schwarz 1, Opp (11), Pickoffs - Team (12), Schwarz 3, Faedo 2, Singer 2, Kowar 2, Rivera 2, Brown 1, Opp (6), SBA/ATT - Rivera (14-22), Schwarz (12-20), Singer (7-11), Faedo (7-11), Dyson (4-7), Kolozsvary (2-7), Kowar (1-7), Byrne (3-5), Long (2-2), Brown (0-2), Milchin (1-1), McMullen (0-1), Rubio (1-1), Baker (1-1), Horvath (1-1).

FIELDING

Player	С	PO	Α	Ε	FLD%	DP	SHA	CSB	SBA%	PB	CI
44 Austin Langworthy	79	71	8	0	1.000	2	0	0	-	0	0
26 Nick Horvath	73	63	10	0	1.000	1	1	0	1.000	0	0
3 Garrett Milchin	22	13	9	0	1.000	2	1	0	1.000	0	0
35 Andrew Baker	15	11	4	0	1.000	0	1	0	1.000	0	0
36 Cole Maye	1	1	0	0	1.000	0	0	0	-	0	0
34 Nick Long	1	0	1	0	1.000	0	2	0	1.000	0	0
13 Austin Bodrato	1	1	0	0	1.000	0	0	0	-	0	0
4 Mike Rivera	374	351	22	1	.997	2	14	8	.636	3	0
28 Mark Kolozsvary	168	156	11	1	.994	0	2	5	.286	0	0
22 JJ Schwarz	590	534	52	4	.993	38	12	8	.600	1	0
27 Nelson Maldonado	101	94	6	1	.990	0	0	0	-	0	0
8 Deacon Liput	294	87	204	3	.990	41	0	0	-	0	0
32 Keenan Bell	82	74	7	1	.988	4	0	0	-	0	0
66 Ryan Larson	80	77	2	1	.988	1	0	0	-	0	0
12 Blake Reese	50	33	16	1	.980	3	0	0	-	0	0
9 Christian Hicks	306	216	79	11	.964	31	0	0	-	0	0
5 Dalton Guthrie	272	96	165	11	.960	30	0	0	-	0	0
21 Alex Faedo	24	5	18	1	.958	1	7	4	.636	0	0
6 Jonathan India	131	25	99	7	.947	11	0	0	-	0	0
17 Michael Byrne	17	6	10	1	.941	0	3	2	.600	0	0
39 Frank Rubio	14	4	9	1	.929	1	1	0	1.000	0	0
37 Jackson Kowar	26	5	19	2	.923	1	1	6	.143	0	0
51 Brady Singer	23	4	16	3	.870	0	7	4	.636	0	0
18 Tyler Dyson	7	3	3	1	.857	0	4	3	.571	0	0
23 Nate Brown	5	2	2	1	.800	0	0	2	.000	0	0
52 Kirby McMullen	2	0	1	1	.500	0	0	1	.000	0	0
10 David Lee	0	0	0	0	.000	0	0	0	-	0	0
Totals	2758	1932	773	53	.981	60	28	22	.560	4	0
Opponents	2635	1862	712	61	.977	64	83	30	.735	11	1

2017 SEC STATISTICS

BATTING

Record: 21-9 Home: 10-5 Away: 11-4

Player	AVG	GP-GS	AB	R	Н	2B	3B	HR	RBI	TB	SLG%	BB	HBP	SO	GDP	OB%	SF	SH	SB-ATT	PO	Α	E	FLD%
27 Nelson Maldonado	.400	30-29	90	26	36	4	0	6	25	58	.644	29	3	12	2	.544	3	1	2-3	46	2	1	.980
66 Ryan Larson	.339	30-29	109	24	37	7	1	3	16	55	.505	13	4	19	3	.429	0	1	4-5	50	1	1	.981
22 JJ Schwarz	.314	28-28	102	22	32	5	0	6	30	55	.539	17	2	24	2	.411	3	0	6-6	222	21	2	.992
9 Christian Hicks	.265	30-30	113	13	30	6	0	0	11	36	.319	6	2	12	3	.311	1	4	3-5	87	54	7	.953
8 Deacon Liput	.262	29-29	107	13	28	4	1	0	13	34	.318	17	1	31	2	.362	2	3	9-14	36	96	1	.992
5 Dalton Guthrie	.234	28-28	111	16	26	5	0	3	10	40	.360	12	2	19	2	.313	3	1	3-7	45	52	3	.970
4 Mike Rivera	.361	11-11	36	4	13	3	0	1	5	19	.528	8	2	2	2	.500	0	0	0-0	85	6	0	1.000
28 Mark Kolozsvary	.294	22-20	68	15	20	8	1	1	15	33	.485	12	2	14	3	.405	2	2	2-2	110	9	1	.992
32 Keenan Bell	.282	12-9	39	6	11	1	0	0	5	12	.308	1	0	14	0	.300	0	0	1-1	11	3	0	1.000
6 Jonathan India	.263	21-20	76	13	20	3	0	3	11	32	.421	6	2	14	1	.329	1	1	6-6	7	27	3	.919
44 Austin Langworthy	.230	18-18	74	15	17	4	0	0	13	21	.284	11	0	18	1	.326	1	1	5-5	32	1	0	1.000
26 Nick Horvath	.174	19-8	23	4	4	0	0	0	1	4	.174	5	2	7	0	.367	0	1	2-3	30	5	0	1.000
3 Garrett Milchin	.167	2-1	6	0	1	0	0	0	1	1	.167	0	0	3	1	.167	0	0	0-0	10	4	0	1.000
35 Andrew Baker	.143	8-4	14	1	2	1	0	0	0	3	.214	1	2	4	0	.294	0	0	0-1	6	0	0	1.000
12 Blake Reese	.125	14-5	24	2	3	0	0	0	3	3	.125	2	1	7	1	.222	0	0	1-1	11	7	0	1.000
13 Austin Bodrato	.000	2-0	2	0	0	0	0	0	0	0	.000	0	0	1	0	.000	0	0	0-0	0	0	0	.000
52 Kirby McMullen	.000	1-0	1	0	0	0	0	0	0	0	.000	0	0	0	0	.000	0	0	0-0	0	0	0	.000
17 Michael Byrne	.000	1-0	0	0	0	0	0	0	0	0	.000	1	0	0	0	1.000	0	0	0-0	1	2	0	1.000
51 Brady Singer	.000	1-1	0	0	0	0	0	0	0	0	.000	0	0	0	0	.000	0	0	0-0	4	12	1	.941
Totals	.281	30-30	995	174	280	51	3	23	159	406	.408	141	25	201	23	.379	16	15	44-59	803	316	24	.979
Opponents	.260	30-30	1025	128	266	64	6	13	117	381	.372	89	28	237	19	.333	7	14	9-19	786	331	23	.980

LOB - Team (233), Opp (231). DPs turned - Team (24), Opp (34). CI - Team (0), Opp (1). IBB - Team (3), Liput 2, Schwarz 1, Opp (3). Picked off - Larson 2.

PITCHING

Player	ERA	W-L	APP-GS	CG	SHO/CBO	SV	IP	Н	R	ER	BB	50	2B	3B	HR	AB	B/Avg	WP	НВР	ВК	SFA	SHA
51 Brady Singer	3.05	5-3	10-10	3	0/0	0	73.2	65	26	25	19	62	21	1	2	276	.236	3	6	3	2	3
21 Alex Faedo	3.52	4-2	10-10	0	0/2	0	64.0	62	32	25	23	76	16	2	3	246	.252	0	6	0	0	5
37 Jackson Kowar	4.53	7-0	10-10	0	0/0	0	59.2	66	34	30	28	38	17	2	2	233	.283	3	8	3	1	0
23 Nate Brown	0.00	0-0	1-0	0	0/0	0	0.1	0	0	0	0	0	0	0	0	1	.000	0	0	0	0	0
44 Austin Langworthy	0.00	0-0	1-0	0	0/0	0	0.1	0	0	0	1	0	0	0	0	1	.000	1	0	0	0	0
3 Garrett Milchin	1.59	3-0	9-0	0	0/0	0	11.1	9	2	2	2	7	2	1	0	40	.225	1	1	0	0	2
17 Michael Byrne	1.85	1-2	18-0	0	0/2	10	24.1	17	5	5	7	24	2	0	2	86	.198	0	0	0	1	1
35 Andrew Baker	4.50	0-1	6-0	0	0/1	0	2.0	3	1	1	0	3	0	0	0	8	.375	1	1	0	1	0
18 Tyler Dyson	5.40	0-0	6-0	0	0/1	1	6.2	8	4	4	1	12	2	0	0	25	.320	2	2	0	1	0
26 Nick Horvath	5.68	1-0	13-0	0	0/0	0	12.2	15	9	8	2	8	2	0	0	48	.313	1	1	0	1	2
39 Frank Rubio	5.79	0-1	7-0	0	0/0	0	4.2	8	4	3	0	1	0	0	1	23	.348	0	1	0	0	1
34 Nick Long	9.00	0-0	1-0	0	0/0	0	3.0	6	3	3	1	1	2	0	0	14	.429	0	0	0	0	0
52 Kirby McMullen	13.50	0-0	5-0	0	0/0	0	3.1	4	5	5	3	3	0	0	1	15	.267	0	2	0	0	0
36 Cole Maye	13.50	0-0	2-0	0	0/0	0	2.0	3	3	3	2	2	0	0	2	9	.333	0	0	0	0	0
Totals	3.83	21-9	30-30	3	2/2	11	268.0	266	128	114	89	237	64	6	13	1025	.260	12	28	6	7	14
Opponents	5.63	9-21	30-30	2	1/0	4	262.0	280	174	164	141	201	51	3	23	995	.281	24	25	3	16	15

PB - Team (2), Rivera 2, Opp (5). Pickoffs - Team (5), Singer 2, Schwarz 2, Kowar 1, Opp (2). SBA/ATT - Faedo (5-8), Rivera (3-7), Schwarz (4-6), Kolozsvary (2-5), Singer (2-5), Kowar (0-3), Dyson (1-2), Horvath (1-1).

FIELDING

Player	C	PO	Α	Ε	FLD%	DPs	SBA	CSB	SBA%	PB	CI
4 Mike Rivera	91	85	6	0	1.000	0	3	4	.429	2	0
26 Nick Horvath	35	30	5	0	1.000	0	1	0	1.000	0	0
44 Austin Langworthy	33	32	1	0	1.000	0	0	0	-	0	0
12 Blake Reese	18	11	7	0	1.000	1	0	0	-	0	0
32 Keenan Bell	14	11	3	0	1.000	0	0	0	-	0	0
3 Garrett Milchin	14	10	4	0	1.000	2	0	0	-	0	0
35 Andrew Baker	6	6	0	0	1.000	0	0	0	-	0	0
17 Michael Byrne	3	1	2	0	1.000	0	0	0	-	0	0
36 Cole Maye	1	1	0	0	1.000	0	0	0	-	0	0
8 Deacon Liput	133	36	96	1	.992	18	0	0	-	0	0
22 JJ Schwarz	245	222	21	2	.992	16	4	2	.667	0	0
28 Mark Kolozsvary	120	110	9	1	.992	0	2	3	.400	0	0
66 Ryan Larson	52	50	1	1	.981	0	0	0	-	0	0
27 Nelson Maldonado	49	46	2	1	.980	0	0	0	-	0	0
5 Dalton Guthrie	100	45	52	3	.970	9	0	0	-	0	0
9 Christian Hicks	148	87	54	7	.953	17	0	0	-	0	0
51 Brady Singer	17	4	12	1	.941	0	2	3	.400	0	0
21 Alex Faedo	13	4	8	1	.923	1	5	3	.625	0	0
6 Jonathan India	37	7	27	3	.919	3	0	0	-	0	0
37 Jackson Kowar	11	4	6	1	.909	1	0	3	.000	0	0
18 Tyler Dyson	2	1	0	1	.500	0	1	1	.500	0	0
39 Frank Rubio	1	0	0	1	.000	0	0	0	-	0	0
23 Nate Brown	0	0	0	0	.000	0	0	0	-	0	0
13 Austin Bodrato	0	0	0	0	.000	0	0	0	-	0	0
52 Kirby McMullen	0	0	0	0	.000	0	0	0	-	0	0
34 Nick Long	0	0	0	0	.000	0	0	0	-	0	0
Totals	1143	803	316	24	.979	24	9	10	.474	2	0
Opponents	1140	786	331	23	.980	34	44	15	.746	5	1

20

2017 FLORIDA BASEBALL SUPERLATIVES

vs Seton Hall (Mar 11, 2017)

TEAM GAME HIGHS

BATTING At bats: Runs scored:

at Vanderbilt (Apr 15, 2017) at Vanderbilt (Apr 15, 2017) RRIs. 18 at Vanderbilt (Apr 15, 2017) at Alabama (May 13, 2017) (6 games) Doubles: Triples: at Vanderbilt (Apr 15, 2017) Home runs at Vanderbilt (Apr 15, 2017) vs Columbia (Mar 05, 2017) 39 12 Total bases: Walks: at Stetson (Mar 21, 2017) Strikeouts: at Stetson (Mar 21, 2017) Sac hits: Sac flies: vs Miami (Feb 26, 2017) Stolen bases: vs LSU (Mar 25, 2017) at Missouri (Mar 31, 2017) Hit by pitch: vs Tennessee (Apr 09, 2017) at Alabama (May 12, 2017) vs Seton Hall (Mar 11, 2017) Caught stealing: vs LSU (Mar 25, 2017) at Vanderbilt (Apr 13, 2017) vs Kentucky (May 18, 2017) at Missouri (Apr 02, 2017) Runners LOB: 13

PITCHING vs Seton Hall (Mar 11, 2017) Innings pitched: vs Arkansas (May 27, 2017 at Hoover, Ala.) Runs allowed: vs Arkansas (May 27, 2017 at Hoover, Ala.) vs USF (May 09, 2017) Earned runs: 16 17 Walks allowed: Strikeouts: vs Wake Forest (Jun 10, 2017) Hits allowed: 20 20 at Stetson (Mar 21, 2017) vs Kentucky (May 18, 2017) Doubles allowed: at Auburn (Mar 17, 2017) vs Tennessee (Apr 07, 2017) vs Wake Forest (Jun 11, 2017 at Gainesville, Fla.) Triples allowed: Homers allowed: vs USF (May 09, 2017) Wild pitches: vs Arkansas (May 27, 2017 at Hoover, Ala.) Hit batters:

FIELDING

Hit into DP:

Putouts: vs Seton Hall (Mar 11, 2017) 23 vs Seton Hall (Mar 11, 2017) Errors:

(4 games) (4 games) Passed balls:

DPs turned: vs Mississippi State (May 26, 2017 at Hoover, Ala.)

INDIVIDUAL GAME HIGHS

BATTING At bats: Runs scored:

Ryan Larson at Vanderbilt (Apr 13, 2017) RRIs. Mark Kolozsvary vs Kentucky (May 19, 2017) Doubles: (5 games) Triples: Ryan Larson vs Seton Hall (Mar 11, 2017) Home runs: Dalton Guthrie at Vanderbilt (Apr 15, 2017) Christian Hicks vs Jacksonville (May 03, 2017) Total bases: (4 games) Walks: (10 games) Strikeouts: JJ Schwarz at Vanderbilt (Apr 13, 2017) Jonathan India at Stetson (Mar 21, 2017) Deacon Liput vs Kentucky (May 19, 2017) Sar hits: Sac flies: Stolen bases: Deacon Liput vs LSU (Mar 25, 2017) Austin Langworthy at Vanderbilt (Apr 13, 2017)
Nick Horvath vs Marist (Jun 02, 2017)
Blake Reese vs Bethune-Cookman (Jun 05, 2017 at Gainesville, Fla.) Hit by pitch: Caught stealing: (30 games)

Deacon Liput at Vanderbilt (Apr 15, 2017)

Nick Horvath vs Columbia (Mar 04, 2017) Runners LOB:

(10 games)

PITCHING

Brady Singer vs LSU (Mar 25, 2017) Brady Singer at Missouri (Apr 01, 2017) Brady Singer vs Arkansas (May 27, 2017 at Hoover, Ala.) Innings pitched: Runs allowed: Brady Singer vs Arkansas (May 27, 2017 at Hoover, Ala.)
Alex Faedo at Auburn (Mar 17, 2017) Earned runs: Walks allowed: Jackson Kowar at Alabama (May 14, 2017) Strikeouts: Alex Faedo vs Tennessee (Apr 07, 2017)
Brady Singer vs LSU (Jun 26, 2017 at Omaha, Neb.) Hits allowed: Alex Faedo vs Kentucky (May 18, 2017) Doubles allowed: Triples allowed: Brady Singer vs Ole Miss (May 06, 2017) Alex Faedo vs Tennessee (Apr 07, 2017) Homers allowed: Brady Singer vs Arkansas (May 27, 2017 at Hoover, Ala.) Jackson Kowar vs Wake Forest (Jun 11, 2017 at Gainesville, Fla.) Austin Bodrato vs USF (May 09, 2017) Wild pitches: Jackson Kowar vs TCU (Jun 23, 2017 at Omaha, Neb.) Alex Faedo at Missouri (Mar 31, 2017)
David Lee vs Arkansas (May 27, 2017 at Hoover, Ala.) Hit batters:

FIELDING

Passed balls:

Putouts: Mike Rivera vs Wake Forest (Jun 10, 2017) (4 games) Dalton Guthrie vs TCU (Jun 18, 2017 at Omaha, Neb.) Assists. Errors: (4 games)

FLORIDA STARTING PITCHING

Player	ERA	W-L	GS	CG	SHO/CBO	SV	IP	н	R	ER	ВВ	50	2B	3B	HR	AB	B/Avg	WP	НВР	ВК	SFA	SHA
52 Kirby McMullen	0.00	0-0	1	0	0/0	0	2.2	3	0	0	0	1	0	0	0	10	.300	0	0	0	0	0
23 Nate Brown	1.35	1-0	4	0	0/1	0	13.1	17	2	2	3	10	1	0	0	53	.321	0	1	0	0	0
21 Alex Faedo	2.29	9-2	19	0	0/7	0	121.2	94	39	31	41	154	19	2	4	446	.211	1	7	0	0	7
17 Michael Byrne	2.40	0-2	3	0	0/0	0	15.0	20	10	4	1	15	2	2	1	64	.313	0	0	1	0	1
3 Garrett Milchin	2.84	1-1	2	0	0/0	0	6.1	4	2	2	5	1	1	0	1	23	.174	1	0	0	0	0
51 Brady Singer	3.32	9-5	19	3	0/2	0	122.0	118	49	45	32	121	27	1	6	467	.253	5	11	3	3	4
18 Tyler Dyson	3.52	1-0	2	0	0/0	0	7.2	6	4	3	3	2	1	0	1	29	.207	0	1	0	0	0
37 Jackson Kowar	4.15	12-1	18	0	0/0	0	106.1	115	59	49	44	84	24	4	7	412	.279	10	13	3	2	4
44 Austin Langworthy	7.36	0-1	1	0	0/0	0	3.2	5	3	3	2	2	0	0	0	13	.385	0	0	0	0	1
34 Nick Long	9.00	0-0	1	0	0/0	0	2.0	1	2	2	4	2	0	0	0	7	.143	1	0	0	0	0
35 Andrew Baker	27.00	0-0	1	0	0/0	0	1.0	5	3	3	0	1	0	0	0	8	.625	0	0	0	0	0
Totals	3.23	33-12	71	3	10/10	0	401.2	388	173	144	135	393	75	9	20	1532	.253	18	33	7	5	17
Opponents	4.77	10-34	71	3	2/0	0	343.2	346	205	182	140	291	56	3	34	1320	.262	18	31	5	14	11

FLORIDA RELIEF PITCHING

Player	ERA	W-L	APP	CG	SHO/CBO	SV	IP	Н	R	ER	ВВ	SO	2B	3B	HR	AB	B/Avg	WP	НВР	ВК	SFA	SHA
51 Brady Singer	0.00	0-0	1	0	0/0	0	4.0	2	0	0	0	8	1	0	0	14	.143	0	0	0	0	0
21 Alex Faedo	0.00	0-0	1	0	0/1	1	2.0	1	0	0	1	3	0	0	0	7	.143	0	0	0	0	0
10 David Lee	0.00	0-0	2	0	0/1	0	2.0	0	0	0	0	3	0	0	0	6	.000	1	3	0	0	0
37 Jackson Kowar	0.00	0-0	1	0	0/0	1	1.2	1	0	0	0	0	0	0	0	6	.167	0	0	0	0	0
17 Michael Byrne	1.48	4-3	35	0	0/4	19	60.2	44	10	10	14	78	5	0	4	216	.204	2	0	0	1	3
44 Austin Langworthy	2.70	1-0	6	0	0/0	0	13.1	12	4	4	2	9	1	0	1	50	.240	1	1	0	0	0
18 Tyler Dyson	3.16	3-0	22	0	0/3	2	31.1	24	11	11	7	45	5	0	2	112	.214	3	3	0	1	1
3 Garrett Milchin	3.43	3-1	17	0	0/1	1	21.0	17	8	8	7	17	3	1	0	75	.227	2	2	0	1	3
26 Nick Horvath	3.68	3-0	27	0	0/1	1	29.1	35	15	12	8	23	8	2	1	116	.302	1	1	0	1	2
39 Frank Rubio	4.15	1-1	24	0	0/3	2	30.1	35	16	14	7	20	5	0	1	121	.289	0	1	0	0	3
52 Kirby McMullen	6.05	3-0	15	0	0/1	0	19.1	16	13	13	13	21	3	0	2	72	.222	1	4	0	0	1
35 Andrew Baker	6.35	1-2	17	0	0/3	0	11.1	18	8	8	7	15	1	0	1	50	.360	2	1	0	1	1
34 Nick Long	12.00	0-0	4	0	0/0	0	6.0	13	8	8	3	5	3	0	0	31	.419	0	1	0	0	0
36 Cole Maye	12.27	0-0	5	0	0/0	0	3.2	8	5	5	3	4	0	0	2	19	.421	1	1	0	0	0
23 Nate Brown	12.71	0-0	6	0	0/0	0	5.2	7	8	8	8	5	3	0	0	23	.304	0	1	0	0	0
13 Austin Bodrato	18.00	0-0	1	0	0/0	0	1.0	0	2	2	4	0	0	0	0	3	.000	2	0	0	0	0
Totals	3.82	19-7	71	0	10/10	27	242.2	233	108	103	84	256	38	3	14	921	.253	16	19	0	5	14
Opponents	5.43	9-18	71	0	2/0	7	277.0	259	175	167	173	205	52	3	19	1018	.254	41	27	2	23	16

2017 FLORIDA BASEBALL MISCELLANEOUS STATISTICS

FIELDING BY POSITION

CATCHERS

Player	C	PO	Α	E	FLD%	DPs	SBA	CSB	SBA%	PB	CI
4 Mike Rivera	365	343	22	0	1.000	1	14	8	0.636	3	0
28 Mark Kolozsvary	168	156	11	1	0.994	0	2	5	0.286	0	0
22 II Schwarz	178	149	27	2	0.989	4	12	8	0.600	1	0

FIRST BASE

Player	С	PO	Α	Е	FLD%	DPs	
3 Garrett Milchin	12	12	0	0	1.000	2	
12 Blake Reese	5	5	0	0	1.000	0	
22 JJ Schwarz	412	385	25	2	0.995	34	
9 Christian Hicks	187	178	7	2	0.989	15	
32 Keenan Bell	72	64	7	1	0.986	4	
4 Mike Rivera	8	7	0	1	0.875	1	

SECOND BASE

Player	C	P0	Α	E	FLD%	DPs
9 Christian Hicks	9	3	6	0	1.000	2
8 Deacon Liput	289	84	202	3	0.990	41
12 Dlako Dooco	1E	2	11	1	0.000	7

THIRD BASE

Player	C	PO	Α	E	FLD%	DPs	
12 Blake Reese	4	0	4	0	1.000	0	
4 Mike Rivera	1	1	0	0	1.000	0	
6 Jonathan India	130	25	98	7	0.946	11	
9 Christian Hicks	46	11	31	4	0.913	3	

SHORTSTOP

Player	C	P0	Α	E	FLD%	DPs
8 Deacon Liput	5	3	2	0	1.000	0
6 Jonathan India	1	0	1	0	1.000	0
5 Dalton Guthrie	272	96	165	11	0.960	30
9 Christian Hicks	64	74	35	5	N 922	11

OUTFIELD

Player	C	PO	Α	E	FLD%	DPs	
44 Austin Langworthy	73	70	3	0	1.000	0	
26 Nick Horvath	62	60	2	0	1.000	0	
12 Blake Reese	26	25	1	0	1.000	1	
35 Andrew Baker	11	11	0	0	1.000	0	
32 Keenan Bell	10	10	0	0	1.000	0	
13 Austin Bodrato	1	1	0	0	1.000	0	
27 Nelson Maldonado	101	94	6	1	0.990	0	
66 Ryan Larson	80	77	2	1	0.988	1	

PITCHERS

Player	C	PO	Α	E	FLD%	DPs	SBA	CSB	SBA%	
26 Nick Horvath	11	3	8	0	1.000	1	1	0	1.000	
3 Garrett Milchin	10	1	9	0	1.000	0	1	0	1.000	
44 Austin Langworthy	6	1	5	0	1.000	2	0	0	-	
35 Andrew Baker	4	0	4	0	1.000	0	1	0	1.000	
34 Nick Long	1	0	1	0	1.000	0	2	0	1.000	
36 Cole Maye	1	1	0	0	1.000	0	0	0	-	
21 Alex Faedo	24	5	18	1	0.958	1	7	4	0.636	
17 Michael Byrne	17	6	10	1	0.941	0	3	2	0.600	
39 Frank Rubio	14	4	9	1	0.929	1	1	0	1.000	
37 Jackson Kowar	26	5	19	2	0.923	1	1	6	0.143	
51 Brady Singer	23	4	16	3	0.870	0	7	4	0.636	
18 Tyler Dyson	7	3	3	1	0.857	0	4	3	0.571	
23 Nate Brown	5	2	2	1	0.800	0	0	2	0.000	
52 Kirby McMullen	2	0	1	1	0.500	0	0	1	0.000	
13 Austin Bodrato	0	0	0	0	0.000	0	0	0	-	
10 David Lee	0	0	0	0	0.000	0	0	0	-	

MULTIPLE-HIT GAMES

Player	2	3	4	5+	Total	
5 Dalton Guthrie	17	6	-	-	23	
9 Christian Hicks	14	4	-	-	18	
27 Nelson Maldonado	16	1	-	-	17	
22 JJ Schwarz	12	4	-	-	16	
6 Jonathan India	12	4	-	-	16	
8 Deacon Liput	11	4	-	-	15	
66 Ryan Larson	9	2	1	1	13	
44 Austin Langworthy	5	4	-	-	9	
32 Keenan Bell	8	-	-	-	8	
4 Mike Rivera	6	1	-	-	7	
28 Mark Kolozsvary	1	5	-	-	6	
12 Blake Reese	3	-	-	-	3	
26 Nick Horvath	1	-	-	-	1	
TEAM	115	35	1	1	152	

MULTIPLE-RBI GAMES

Player	2	3	4	5+	Total	
22 JJ Schwarz	10	3	2	-	15	
8 Deacon Liput	3	4	2	-	9	
6 Jonathan India	5	3	-	-	8	
4 Mike Rivera	6	2	-	-	8	
66 Ryan Larson	5	-	2	-	7	
27 Nelson Maldonado	4	1	2	-	7	
9 Christian Hicks	4	1	1	-	6	
44 Austin Langworthy	3	1	1	-	5	
28 Mark Kolozsvary	3	-	1	1	5	
5 Dalton Guthrie	4	-	-	-	4	
12 Blake Reese	2	1	-	-	3	
32 Keenan Bell	2	-	-	-	2	
3 Garrett Milchin	1	-	1	-	2	
TEAM	52	16	12	1	81	

HITTING STREAKS

Player	Longest	Current
27 Nelson Maldonado	11	1
66 Ryan Larson	10	-
22 JJ Schwarz	10	1
9 Christian Hicks	8	=
4 Mike Rivera	7	2
8 Deacon Liput	7	1
5 Dalton Guthrie	7	2
6 Jonathan India	6	3
32 Keenan Bell	5	1
44 Austin Langworthy	5	-
28 Mark Kolozsvary	3	1
26 Nick Horvath	3	1
12 Blake Reese	2	-
35 Andrew Baker	2	2
3 Garrett Milchin	2	=
13 Austin Bodrato	1	-

REACHED BASE STREAKS

Player	Longest	Current	
4 Mike Rivera	31	31	
66 Ryan Larson	19	-	
22 JJ Schwarz	19	3	
6 Jonathan India	15	3	
27 Nelson Maldonado	15	6	
8 Deacon Liput	11	1	
5 Dalton Guthrie	9	2	
28 Mark Kolozsvary	9	2	
9 Christian Hicks	8	1	
12 Blake Reese	8	-	
44 Austin Langworthy	8	8	
32 Keenan Bell	8	1	
26 Nick Horvath	4	2	
35 Andrew Baker	4	3	
3 Garrett Milchin	3	-	
52 Kirby McMullen	11	-	
13 Austin Bodrato	1	-	
17 Michael Byrne	1	-	

2017 STARTERS SUMMARY

Player	GS	р	С	1b	2b	3b	SS	lf	cf	rf	of	dh	1st	2nd	3rd	4th	5th	6th	7th	8th	9th
22 JJ Schwarz	69		18	44								7			35	22	5	7			
8 Deacon Liput	68				68								24	8			4	7	2	8	15
5 Dalton Guthrie	65						57					8	15	50							
27 Nelson Maldonado	63							3		58		2				31	19	7	6		
9 Christian Hicks	57			18	1	19	14					5					11	16	25	10	5
6 Jonathan India	57					49						8	6	2	18	8	7	11	3	2	
44 Austin Langworthy	54	1						32	21					11	17		10	8	4	3	
66 Ryan Larson	50							34	12	4			16			7	2	3	7	13	2
4 Mike Rivera	46		34	1		1						10			1	2	15	9	7	10	2
28 Mark Kolozsvary	35		19									16					11	2	9	13	10
32 Keenan Bell	24			7						9		8				1	6	1	5	8	3
26 Nick Horvath	22								22											2	20
51 Brady Singer	21	19										2							1		1
21 Alex Faedo	19	19																			
12 Blake Reese	18				2	2		2	11			11	6						2		10
37 Jackson Kowar	18	18																			
35 Andrew Baker	6	1							5				4								1
3 Garrett Milchin	6	2		11								4					11			2	2
23 Nate Brown	4	4																			
17 Michael Byrne	3	3																			
18 Tyler Dyson	2	2																			
34 Nick Long	1	1																			
52 Kirby McMullen	11	11																			

PITCHER:			
51 Brady Singer	19	(13-6)	
21 Alex Faedo	19	(16-3)	
37 Jackson Kowar	18	(13-5)	
23 Nate Brown	4	(4-0)	
17 Michael Byrne	3	(0-3)	
18 Tyler Dyson	2	(2-0)	
3 Garrett Milchin	2	(1-1)	
34 Nick Long	1	(1-0)	
35 Andrew Baker	1	(1-0)	
52 Kirby McMullen	1	(1-0)	
44 Austin Langworthy	1	(0-1)	
CATCHER:			
4 Mike Rivera	34	(26-8)	
28 Mark Kolozsvary	19	(13-6)	
22 JJ Schwarz	18	(13-5)	
FIRST BASE:			
22 Schwarz	44	(33-11)	
9 Christian Hicks	18	(13-5)	
32 Keenan Bell	7	(6-1)	
3 Garrett Milchin	1	(0-1)	
4 Mike Rivera	1	(0-1)	
4 I-like Mixera	'	(0 1)	
SECOND BASE:			
8 Deacon Liput	68	(51-17)	
12 Blake Reese	2	(0-2)	
9 Christian Hicks	1	(1-0)	
THIRD BASE:			
6 Jonathan India	49	(35-14)	
9 Christian Hicks	19	(14-5)	
12 Blake Reese	2	(2-0)	
4 Mike Rivera	1	(1-0)	
SHORTSTOP:			
5 Dalton Guthrie	57	/42.1E\	
9 Christian Hicks	57 14	(42-15) (10-4)	
J CHIISUIII TILKS	14	(10-4)	

DITCUED.

LEFT FIELD:			
66 Ryan Larson	34	(26-8)	
44 Austin Langworthy	32	(24-8)	
27 Nelson Maldonado	3	(1-2)	
12 Blake Reese	2	(1-1)	
CENTER FIELD:			
26 Nick Horvath	22	(16-6)	
44 Austin Langworthy	21	(17-4)	
66 Ryan Larson	12	(10-2)	
12 Blake Reese	11	(8-3)	
35 Andrew Baker	5	(1-4)	
RIGHT FIELD:			
27 Nelson Maldonado	58	(45-13)	
32 Keenan Bell	9	(5-4)	
66 Ryan Larson	4	(2-2)	
DESIGNATED HIT	TER:		
28 Mark Kolozsvary	16	(12-4)	
4 Mike Rivera	10	(6-4)	
32 Keenan Bell	8	(6-2)	
5 Dalton Guthrie	8	(5-3)	
6 Jonathan India	8	(6-2)	
	8	(6-2) (6-1)	
6 Jonathan India 22 JJ Schwarz 9 Christian Hicks	8 7 5	(6-2) (6-1) (5-0)	
6 Jonathan India 22 JJ Schwarz 9 Christian Hicks 3 Garrett Milchin	8 7 5 4	(6-2) (6-1) (5-0) (2-2)	
6 Jonathan India 22 JJ Schwarz 9 Christian Hicks 3 Garrett Milchin 27 Nelson Maldonado	8 7 5 4 2	(6-2) (6-1) (5-0) (2-2) (1-1)	
6 Jonathan India 22 JJ Schwarz 9 Christian Hicks 3 Garrett Milchin	8 7 5 4	(6-2) (6-1) (5-0) (2-2)	

LEADOFF:			
8 Deacon Liput	24	(20-4)	
66 Ryan Larson	16	(12-4)	
5 Dalton Guthrie	15	(12-3)	
6 Jonathan India	6	(4-2)	
12 Blake Reese	6	(3-3)	
35 Andrew Baker	4	(1-3)	
2ND SPOT:			
		(25.45)	
5 Dalton Guthrie 44 Austin Langworthy	50 11	(35-15) (8-3)	
8 Deacon Liput	8	(8-3) (7-1)	
6 Jonathan India	2	(2-0)	
o juliatilali iliula	2	(2-0)	
3RD SPOT:			
22 Schwarz	35	(26-9)	
6 Jonathan India	18	(12-6)	
44 Austin Langworthy	17	(14-3)	
4 Mike Rivera	1	(0-1)	
CLEANUP:			
27 Nelson Maldonado	31	(24-7)	
22 JJ Schwarz	22	(16-6)	
6 Jonathan India	8	(5-3)	
66 Ryan Larson	7	(5-2)	
4 Mike Rivera	2	(2-0)	
32 Keenan Bell	1	(0-1)	
5TH SPOT:			
27 Nelson Maldonado	19	(14-5)	
4 Mike Rivera	15	(12-3)	
44 Austin Langworthy	10	(8-2)	
6 Jonathan India	7	(6-1)	
32 Keenan Bell	6	(3-3)	
22 JJ Schwarz	5	(5-0)	
8 Deacon Liput	4	(3-1)	
66 Ryan Larson	2	(1-1)	
28 Mark Kolozsvary	1	(0-1)	
9 Christian Hicks	1	(0-1)	
3 Garrett Milchin	1	(0-1)	

9 Christian Hicks	16	(12-4)	
6 Jonathan India	11	(8-3)	
4 Mike Rivera	9	(6-3)	
44 Austin Langworthy	8	(6-2)	
27 Nelson Maldonado	7	(5-2)	
8 Deacon Liput	7	(5-2)	
22 JJ Schwarz	7	(5-2)	
66 Ryan Larson	3	(3-0)	
28 Mark Kolozsvary	2	(1-1)	
32 Keenan Bell	1	(1-0)	
7TH SPOT:			
9 Christian Hicks	25	(18-7)	
28 Mark Kolozsvary	9	(7-2)	
4 Mike Rivera	7	(7-0)	
66 Ryan Larson	7	(4-3)	
27 Nelson Maldonado	6	(4-2)	
32 Keenan Bell	5	(3-2)	
44 Austin Langworthy	4	(2-2)	
6 Jonathan India	3	(3-0)	
12 Blake Reese	2	(2-0)	
8 Deacon Liput	2	(1-1)	
51 Brady Singer	1	(1-0)	
8TH SPOT:			
66 Ryan Larson	13	(11-2)	
28 Mark Kolozsvary	13	(10-3)	
4 Mike Rivera	10	(4-6)	
9 Christian Hicks	10	(10-0)	
8 Deacon Liput	8	(5-3)	
32 Keenan Bell	8	(7-1)	
44 Austin Langworthy	3	(3-0)	
26 Nick Horvath	2	(1-1)	
3 Garrett Milchin	2	(0-2)	
6 Jonathan India	2	(1-1)	
9TH SPOT:			
26 Nick Horvath	20	(15-5)	
8 Deacon Liput	15	(10-5)	
28 Mark Kolozsvary	10	(7-3)	
12 Blake Reese	10	(7-3)	
9 Christian Hicks	5	(3-2)	
32 Keenan Bell	3	(3-0)	
66 Ryan Larson	2	(2-0)	
4 Mike Rivera	2	(2-0)	
		(2.0)	
3 Garrett Milchin	2	(2-0)	
3 Garrett Milchin 35 Andrew Baker	1	(0-1)	

2017 FLORIDA BASEBALL HOME RUN SUMMARY **FLORIDA'S HOME RUNS (53)**

Solo (31): Keenan Bell (1), Dalton Guthrie (3), Christian Hicks (3), Jonathan India (5), Mark Kolozsvary (2), Austin Langworthy (2), Ryan Larson (4), Nelson Maldonado (4), Mike Rivera (1), JJ Schwarz (6)

2-Run (12): Keenan Bell (1), Dalton Guthrie (1), Christian Hicks (1), Mark Kolozsvary (1), Jonathan India (1), Austin Langworthy (1), Deacon Liput (1), Mike Rivera (1), JJ Schwarz (4)

3-Run (8): Austin Langworthy (1), Deacon Liput (2), Nelson Maldonado (2), Garrett Milchin (1), Mike Rivera (1), JJ Schwarz (1)

Grand Slams (2): Ryan Larson (1), IJ Schwarz (1)
2-HR Games (3): Ryan Larson (3/11 vs. Seton Hall), Dalton Guthrie (4/15 at Vanderbilt), Christian Hicks (5/3 vs. Jacksonville)

No.	Player	Gm#	Date	Opponent	Pitcher	On Base	Inn.	Outs	Count	Score	Final Score	
1.	Jonathan India	2	Feb 18	William & Mary	Bailey	.1	8	2	2-1	6-1	W 8-1	
2.	Austin Langworthy	3	Feb 19	William & Mary	Powers	.1	2	0	1-0	1-0	W 11-6	
3.	Deacon Liput	3	Feb 19	William & Mary	Powers	2.	2	1	0-0	4-0	W 11-6	
4.	Keenan Bell	3	Feb 19	William & Mary	White, R.	.1	7	0	3-1	9-3	W 11-6	
5.	Mark Kolozsvary	6	Feb 25	Miami	Bargfeldt, J	*0	3	0	2-1	0-0	W 2-0	
6.	Jonathan India	6	Feb 25	Miami	Bargfeldt, J	0	6	2	0-0	1-0	W 2-0	
7.	Mark Kolozsvary	8	Feb 28	UCF	Thompson, T.	*0	7	0	0-0	3-2	W 4-3	
8.	Austin Langworthy	10	Mar 3	Columbia	Abrams	0	1	1	2-0	0-0	W 7-0	
9.	Schwarz	14	Mar 8	Florida Gulf Coast	Koerner	*0	9	0	1-2	1-3	L 2-3	
10.	Schwarz	15	Mar 10	Seton Hall	McCarthy	.1	1	1	0-0	0-0	W 8-0	
11.	Dalton Guthrie	15	Mar 10	Seton Hall	McCarthy	.1	2	2	1-0	3-0	W 8-0	
12.	Keenan Bell	15	Mar 10	Seton Hall	McCarthy	0	5	1	0-0	5-0	W 8-0	
13.	Christian Hicks	16	Mar 11	Seton Hall	Prendergast	0	5	2	1-0	0-1	L 2-3	
14.	Ryan Larson	17	Mar 11	Seton Hall	Dana	0	5	1	2-1	0-3	W 4-3	
15.	Ryan Larson	17	Mar 11	Seton Hall	Dana	0	7	1	3-2	2-3	W 4-3	
16.	Jonathan India	19	Mar 17	at Auburn	Thompson, K.	0	6	2	1-1	1-11	L 3-14	
17.	Nelson Maldonado	25	Mar 26	LSU	Walker	0	4	2	1-2	1-0	L 6-10	
18.	Mike Rivera	26	Mar 28	vs Florida State	Karp, A.	2.	1	2	2-2	1-0	W 4-1	
19.	Mike Rivera	27	Mar 31	at Missouri	Houck	.1	6	0	1-0	2-0	W 4-3	
20.	Jonathan India	28	Apr1	at Missouri	Plassmeyer	*0	4	0	1-2	0-1	W 2-1	
21.	Schwarz	29	Apr 2	at Missouri	Montes	0	1	2	1-1	0-0	W 2-1	
22.	Ryan Larson	30	Apr 7	Tennessee	Martin, H.	0	8	1	1-0	5-6	L 6-7	
23.	Dalton Guthrie	36	Apr 15	at Vanderbilt	Fellows	0	1	1	2-1	0-0	W 20-8	
24.	Nelson Maldonado	36	Apr 15	at Vanderbilt	Fellows	2.	1	1	3-2	1-0	W 20-8	
25.	Schwarz	36	Apr 15	at Vanderbilt	Murfee	0	7	2	2-1	15-7	W 20-8	
26.	Dalton Guthrie	36	Apr 15	at Vanderbilt	Gillis	*0	8	0	3-1	17-7	W 20-8	
27.	Nelson Maldonado	40	Apr 22	South Carolina	Reagan	0	6	1	3-2	2-3	W 7-5	
28.	Schwarz	40	Apr 22	South Carolina	Bowers	3	8	0	1-0	3-5	W 7-5	
29.	Schwarz	43	Apr 30	at Georgia	Smith	.1	2	0	2-0	0-0	W 4-3	
30.	Christian Hicks	44	May 2	Florida A&M	Wilson, Josh	*0	4	0	0-0	1-3	W 8-7	
31.	Garrett Milchin	44	May 2	Florida A&M	Wilson, Josh	2.	4	0	0-0	2-3	W 8-7	
32.	Christian Hicks	45	May 3	Jacksonville	Potter, M.	0	4	1	3-1	1-2	W 6-2	
33.	Christian Hicks	45	May 3	Jacksonville	Potter, M.	.1	6	2	0-0	2-2	W 6-2	
34.	Ryan Larson	46	May 5	Ole Miss	McArthur, J.	3	4	2	1-2	1-0	W 11-2	
35.	Nelson Maldonado	46	May 5	Ole Miss	Stokes, W.	*0	7	0	1-1	9-0	W 11-2	
36.	Jonathan India	48	May 7	Ole Miss	Parkinson, D.	*0	3	0	3-1	0-0	W 6-4	
37.	Ryan Larson	48	May 7	Ole Miss	Holston, G.	*0	5	0	1-0	3-1	W 6-4	
38.	Jonathan India	49	May 9	USF	Roberts	0	2	1	1-1	0-2	L 10-15	
39.	Schwarz	49	May 9	USF	Roberts	*0	4	0	0-0	1-8	L 10-15	
40.	Schwarz	50	May 12	at Alabama	Walters	0	7	1	3-1	0-1	W 2-1	
41.	Dalton Guthrie	52	May 14	at Alabama	Suchey	*0	6	0	2-1	6-1	W 10-5	
42.	II Schwarz	52	May 14	at Alabama	Finnerty	.1	8	1	2-0	7-5	W 10-5	
43.	Nelson Maldonado	52	May 14	at Alabama	Finnerty	0	8	1	1-2	9-5	W 10-5	
44.	Mark Kolozsvary	54	May 19	Kentucky	Logue	.1	2	1	3-2	0-0	W 14-3	
45.	Nelson Maldonado	55	May 20	Kentucky	Lewis, J.	2.	4	0	2-1	0-2	W 6-4	
46.	II Schwarz	59	Jun 2	Marist	Boches	2.	8	2	3-1	7-6	W 10-6	
47.	Austin Langworthy	62	Jun 5	Bethune-Cookman	Calamita, J.	2.	6	1	3-1	0-0	W 6-1	
48.	Deacon Liput	64	Jun 11	Wake Forest	Johnstone, C	.1	3	1	1-0	0-4	L 6-8	
49.	Schwarz	64	Jun 11	Wake Forest	Sellers, D.	*0	8	n	0-0	5-6	L 6-8	
50.	Schwarz	65	lun 12	Wake Forest	Farish, C.	.1	3	0	1-2	1-0	W 3-0	
51.	Austin Langworthy	67	Jun 20	vs Louisville	McClure	0	3	1	0-1	0-0	W 5-1	
52.	Deacon Liput	67	Jun 20	vs Louisville	McClure	2.	4	2	1-2	1-0	W 5-1	
53.	Mike Rivera	68	Jun 23	vs TCU	Traver	0	3	1	1-0	0-2	L 2-9	
	off home run	00	Juli 23	V3.1C0	Havei	U		· ·	10	0 4	2 23	

*leadoff home run



2018 GATOR BASEBALL HISTORY

FLORIDA BASEBALL ALL-AMERICA HONORS

958	Bernie Parrish, ABCA
959	Perry McGriff, ABCA
962	Tom Moore, ABCA
963	Tom Moore, ABCA
979	Marc Sullivan, TSN
987	Rodney Brewer, TSN
991	John Burke, BA
996	David Eckstein, NCBWA
	Brad Wilkerson, NCBWA
997	Brad Wilkerson, BA, NCBWA
998	Josh Fogg, BA, CB, NCBWA
	Brad Wilkerson, BA, BW, CB, NCBWA, TSN
2004	Justin Hoyman, ABCA, CB, CBI
1005	Matt LaPorta, ABCA, BA, CB, NCBWA, SW
2007	Matt LaPorta, ABCA, BA, RIV
2011	Mike Zunino, ABCA, BA, PG
1012	Brian Johnson, NCBWA, PG
	Mike Zunino, ABCA, BA, CB, CBI, NCBWA, PG
2016	Peter Alonso, D1, NCBWA, PG
	Shaun Anderson, NCBWA
	Logan Shore, ABCA, BA, CB, D1, NCBWA, PG
017	Michael Byrne, D1, NCBWA, PG
SECOND-TEAM SELECTION	NS
960	Perry McGriff, ABCA
977	Roger Holt, TSN
984	Russ Kibler, ABCA
	Scott Ruskin, ABCA
996	Brad Wilkerson, CB
997	Brad Wilkerson, CB, TSN
998	Josh Fogg, ABCA, BW, TSN
2000	Tim Olson, ABCA, BW
2002	Alex Hart, BW, NCBWA
	Mark Kiger, BW, NCBWA
	Pat Osborn, ABCA, BA
2004	Ben Harrison, ABCA
	Justin Hoyman, BA, SW, NCBWA
2007	Matt LaPorta, CB, NCBWA
2011	Preston Tucker, ABCA
	Mike Zunino, CB, CBI
2012	Brian Johnson, CB, CBI, BA
	Preston Tucker, ABCA
2014	Taylor Gushue, CB
2015	Harrison Bader, PG
2013	II Schwarz, ABCA, D1, PG
	JJ SCHWAIZ, ADCA, DT, PG
	JJ SCHWAIZ, ADCA, DI, PG Josh Tobias, ABCA, D1

1993	Marc Valdes, NCBWA
1994	Rob Bonanno, NCBWA
	Danny Wheeler, ABCA
1996	Brad Wilkerson, BA
1997	David Eckstein, NCBWA
2000	Tim Olson, BA, CB
2002	Alex Hart, ABCA, BA, CB
	Pat Osborn, CB
2003	Brian Rose, ABCA
2004	C.J. Smith, ABCA, CB
2005	Jeff Corsaletti, NCBWA
	Adam Davis, BA
2010	Kevin Chapman, NCBWA
	Austin Maddox, NCBWA
2011	Mike Zunino, NCBWA
2012	Austin Maddox, NCBWA
	Steven Rodriguez, PG
2014	Logan Shore, CB
2015	Harrison Bader, NCBWA
	JJ Schwarz, BA, NCBWA
	Josh Tobias, BA, NCBWA, PG
2016	Peter Alonso, BA
2010	Shaun Anderson, D1
	Alex Faedo, NCBWA
	JJ Schwarz, NCBWA
2017	Michael Byrne, BA
	Alex Faedo, CB
HONORABLE MENTION SEI	FCTIONS
1996	Chuck Hazzard. NCBWA
	John Tamargo, NCBWA
2004	Connor Falkenbach, CBI
	Ben Harrison, CBI
	C.J. Smith, CBI
2011	Hudson Randall, CBI
	Preston Tucker, CBI
2012	Steven Rodriguez, CBI
	Preston Tucker, CBI
2017	Jackson Kowar, PG
	,
2017	

Jeff Gidcumb, BA

Mario Linares, ABCA

Marc Valdoc NCDWA



THIRD-TEAM SELECTIONS


1991

1002

Bernie Parrish was the Gators' initial All-American, earning first-team accolades in 1958 from the ABCA.



Perry McGriff became Florida's first two-time pick, earning ABCA recognition in 1959 and 1960.



Boasting a .331 career average, third baseman Tom Moore achieved first-team All-America distinction in 1962 and 1963, joining Brad Wilkerson (1996-98), Matt LaPorta (2005, '07) and Mike Zunino (2011-12) as the UF players to make the first squad multiple times.

KEY

2017

ABCA - American Baseball Coaches Association

BA - Baseball America BW - Baseball Weekly

CBI - College Baseball Insider CB - Collegiate Baseball/ Louisville Slugger D1 – D1Baseball

NCBWA - National Collegiate Baseball Writers Association

PG – Perfect Game

RIV - Rivals.com

Shaun Anderson, ABCA, CB, PG Alex Faedo, PG

Alex Faedo, ABCA, D1, NCBWA

TSN - The Sporting News

SW - ESPN/Sports Weekly

FLORIDA BASEBALL FRESHMAN ALL-AMERICA HONORS

BASEBALL AMERICA

FIRST TEAM	
1991	Marc Valdes
1996	Brad Wilkerson
2004	Matt LaPorta
2007	Cole Figueroa
2008	Josh Adams
2009	Preston Tucker
2010	Nolan Fontana
	Brian Johnson
	Austin Maddox
	Hudson Randall
	Mike Zunino
2011	Karsten Whitson
2014	Logan Shore
2015	JJ Schwarz
2016	Jonathan India
SECOND TEAM	
1989	Herbert Perry
1991	Ron Scott
1994	John Tamargo
2012	Casey Turgeon

COLLEGIATE BASEBALL/LOUISVILLE SLUGGER

FIRST	TEAM
-------	------

1991	Ron Scott
	Marc Valdes
1995	Chuck Hazzard
1996	Brad Wilkerson
1998	Jason Dill
2000	Joey Simon
2004	Adam Davis
2005	Stephen Locke
2007	Cole Figueroa
2008	Josh Adams
2009	Preston Tucker
2010	Nolan Fontana
	Brian Johnson
	Austin Maddox
	Hudson Randall
2011	Karsten Whitson
2014	Logan Shore
2015	Dalton Guthrie
	Mike Rivera
	JJ Schwarz
2016	Jonathan India
SECOND TEAM	
1994	John Tamargo
HONORABLE MENTION	
1997	Matt McClendon
1998	Matt Siegel
2000	Aaron Sobierai
2001	Ben Harrison
2002	David Bartelt
	Tommy Boss
	leff Corsaletti
	, Mike Pete
	Jonathan Tucker

D1BASEBALL

FIRST TEAM

2015	JJ Schwarz
2016	Jonathan India

NCBWA

FIRST TEAM

2009	Preston Tucker
2010	Austin Maddox
2011	Karsten Whitson
2015	JJ Schwarz
2009 2010 2011 2015 2016	Jonathan India

SECOND TEAM

2010	Brian Johnson Hudson Randall
	LIURZOII VQIIIQII
2014	Peter Alonso
	Logan Shore

PERFECT GAME/RAWLINGS

FIRST TEAM

2016	Ionathan India	
2010	jonathan mua	
SECOND TEAM		

FLORIDA BASEBALL HONORS & AWARDS



Brad Wilkerson took home the NCBWA and Rotary Smith National Player of the Year awards during a tremendous 1998 season in which he helped the Gators win the Southeastem Conference title and reach the NCAA Follene World Series

NATIONAL COLLEGE BASEBALL HALL OF FAME INDUCTEE

2012 Brad Wilkerson

USA BASEBALL GOLDEN SPIKES AWA	\DN

כאם אכט	EDALL GOLDLIA DI IIVED VANVIO
1996	Brad Wilkerson (Nominee)
1997	Brad Wilkerson (Finalist)
2005	Jeff Corsaletti (Watch List)
2007	Matt LaPorta (Finalist)
2009	Matt den Dekker (Watch List)
2010	Preston Tucker (Watch List)
2011	Brian Johnson (Watch List)
	Hudson Randall (Watch List)
	Preston Tucker (Watch List)
	Mike Zunino (Semifinalist)
2012	Nolan Fontana (Preseason Watch List)
	Brian Johnson (Midseason Watch List)
	Austin Maddox (Midseason Watch List)
	Hudson Randall (Preseason Watch List)
	Preston Tucker (Midseason Watch List)
	Karsten Whitson (Preseason Watch List)
	Mike Zunino (Winner)
2013	Jonathon Crawford (Preseason Watch List)
2015	Harrison Bader (Midseason Watch List)
	Richie Martin (Preaseason Watch List)
	Logan Shore (Preseason Watch List)
	Josh Tobias (Midseason Watch List)
2016	Logan Shore (Finalist)
2017	Alex Faedo (Semifinalist)
	Dalton Guthrie (Preseason Watch List)
	JJ Schwarz (Preseason Watch List)

DICK HOWSER TROPHY

2004	Justin Hoyman (Semifinalist)
2007	Matt LaPorta (Semifinalist)
2011	Brian Johnson (Semifinalist)
	Mike Zunino (Semifinalist)
2012	Mike Zunino (Winner)
2015	Harrison Bader (Semifinalist)
2016	Peter Alonso (Semifinalist)
	Logan Shore (Semifinalist)

BASEBALL AMERICA COLLEGE PLAYER OF THE YEAR

012 Mike Zunino

COLLEGE BASEBALL INSIDER NATIONAL PLAYER OF THE YEAR

2012 Mike Zunino

BROOKS WALLACE NATIONAL PLAYER OF THE YEAR

2007 Matt LaPorta (Finalist)

NCBWA NATIONAL PLAYER OF THE YEAR

1998 Brad Wilkerson

ROTARY SMITH PLAYER OF THE YEAR

KUIAKI	JUILLI LEVIER OL LUE LEVE	
1998	Brad Wilkerson (Winner)	_
2000	Tim (Nominga)	

LOUISVILLE SLUGGER FRESHMAN OF THE YEAR

2015	JJ Schwarz (Shared with Louisville's Brendan	
	McKay)	

PERFECT GAME FRESHMAN OF THE YEAR

2014 Logan Shore

NCBWA FRESHMAN HITTER OF THE YEAR

2009 Preston Tucker

2013		JJ JUIWaiz			-	

PERFECT GAME FRESHMAN PITCHER OF THE YEAR

2011 Karsten Whitson

BASEBALL AMERICA COLLEGE COACH OF THE YEAR

011 Kevin O'Sullivan

SKIP BERTMAN AWARD COLLEGE COACH OF THE YEAR

2016	Kevin O'Sullivan (Finalist)
2017	Kevin O'Sullivan (Winner)

COLLEGIATE BASEBALL COACH OF THE YEAR

1996	Andy Lopez	
2017	Kevin O'Sullivan	

ABCA COACH OF THE YEAR

2017 Kevin O'Sullivan

COLLEGIATE BASEBALL COACH OF THE YEAR

OLLLGIATE	DADEDALE COACH OF I	
996	Andy Lopez	
017	Kevin O'Sullivan	

LOWE'S SENIOR CLASS AWARD

2009	Brandon McArthur (Winner)	
2012	Preston Tucker (Finalist)	
2015	Josh Tobias (Finalist)	

JOHNNY BENCH AWARD

2002	Brian Rose (Semifinalist)	
2003	Brian Rose (Semifinalist)	
2011	Mike Zunino (Finalist)	
2012	Mike Zunino (Winner)	
2014	Taylor Gushue (Semifinalist)	

JOHN OLERUD TWO-WAY PLAYER OF THE YEAR AWARD

2010	Brian Johnson (Watch List)
2011	Brian Johnson (Semifinalist)
	Austin Maddox (Watch List)
2012	Brian Johnson (Winner)
	Austin Maddox (Top-10 Watch List)

NCBWA STOPPER OF THE YEAR AWARD

2005	Darren O'Day (Watch List)
2006	Darren O'Day (Watch List)
2010	Kevin Chapman (Watch List)
2012	Austin Maddox (Watch List)
	Steven Rodriguez (Watch List)
2013	Johnny Magliozzi (Midseason Watch List)
2014	Ryan Harris (Midseason Watch List)
2016	Shaun Anderson (Finalist)
2017	Michael Byrne (Finalist)

PITCHER OF THE YEAR AWARD

	THE TENNY MOUNTED
2010	Alex Panteliodis (Watch List)
2011	Hudson Randall (Quarterfinalist)
2012	Brian Johnson (Watch List)
2014	Danny Young (Watch List)

ROGER CLEMENS AWARD

4 Justin Hoyman (Semifinalist)

BROOKS WALLACE SHORTSTOP OF THE YEAR AWARD

2009	Mike Mooney (Watch List)
2011	Nolan Fontana (Semifinalist)
2012	Nolan Fontana (Top-25 Watch List)
2014	Richie Martin (Watch List)
2015	Richie Martin (Finalist)

RAWLINGS DIVISION I GOLD GLOVE TEAM

Nolan Fontana, SS

ACADEMIC ALL-AMERICANS

1970	Fred Bretz (1st)	
1972	Ray Hull (2nd)	
1996	David Eckstein (2nd)	
1997	David Eckstein (1st)	
2006	Darren O'Day (3rd)	

ACADEMIC ALL-DISTRICT III

1996	David Eckstein	
1997	David Eckstein	

1998	Ty Martin
2003	Ben Harrison
	C.J. Smith
2004	Ben Harrison
	Darren O'Day
	C.J. Smith
2005	Darren O'Day
2006	Darren O'Day
2008	Cole Figueroa
2015	Richie Martin

NATIONAL PLAYER OF THE WEEK

COLLEGEDAJEDALLJUU		
2010 Matt den Dekker (Week of Feb. 19-2		
	Brian Johnson (Week of April 19-25)	
2011	Nolan Fontana (Week of March 14-20)	
2012	012 Mike Zunino (Week of Feb. 27-March 4)	

COLLEGIATE BASEBALL

COLLEGI	MIE DASEDALE
1993	Doug Brennan & Chris Nelson (March 19)
1994	Rob Bonnano (March 3)
1996	Brad Wilkerson (Week of May 27)
2002	Alex Hart (Week of Feb. 1)
	Keith Ramsey (Week of April 30)
2003	C.J. Smith (Week of Feb. 10)
2007	Matt LaPorta (Week of April 2)
2011	Brian Johnson (Week of Feb. 28)
2012	Mike Zunino (Week of March 12)
2013	Zack Powers (Week of Feb. 18)
2014	Aaron Rhodes (Week of April 28)
2015	Harrison Bader (Week of Feb. 16)
	A.J. Puk (Week of May 11)

NCRWA

INCUITA	
2007	Matt LaPorta (Week of March 27)
2014	Casey Turgeon (Week of May 6)
2017	Alex Faedo (Pitcher of the Week, April 24)

THE SPORTING NEWS

1998	Brad Wilkerson (Week of Feb. 16)
	Derek Nicholson (Week of April 6)
	Josh Fogg (Week of April 26)

NCAA COLLEGE WORLD SERIES

ALL-TOURINAMENT TEAM		
1991	Mario Linares, C	
	Kevin Polcovich, SS	
1996	Chuck Hazzard, DH	
	Brad Wilkerson, OF	
2011	Cody Dent, 3B	
	Bryson Smith, OF	
2015	Harrison Bader, OF	
2017	Alex Faedo, P (Most Outstanding Player)	
	Austin Langworthy, OF	
	Brady Singer, P	

NCAA REGIONAL MOST OUTSTANDING PLAYER

1988	Jeff Gidcumb, P (East, Tallahassee, Fla.)
1991	John Burke, P (East, Gainesville, Fla.)
1996	Brad Wilkerson, OF (East, Gainesville, Fla.)
1998	Mark Ellis, SS (South, Gainesville, Fla.)
2000	Tim Olson, OF (Waco (Texas) Regional)
2004	Ben Harrison, OF (Oklahoma City Regional)
2005	Brian Leclerc, OF (Gainesville Regional)
2009	Preston Tucker, 1B (Gainesville Regional)
2010	Brian Johnson, LHP/DH (Gainesville Regional)
2011	Preston Tucker, OF (Gainesville Regional)
2012	Casey Turgeon, 2B (Gainesville Regional)
2015	JJ Schwarz, C (Gainesville Regional)
2016	Peter Alonso, 1B (Gainesville Regional)

NCAA REGIONAL

ALL-TOURNAMENT TEAM

1960	Perry McGriff, OF
1977	Dave Adeimy, DH
	Frank McDonald, OF
1985	Rodney Brewer, OF
	Jeff Fischer, P
	Steve Lombardozzi, 2B
	Mike Stanley, C
1988	Tommy Edwards, 2B
	Jeff Gidcumb, P
	Mario Linares, DH
	Julio Mendez, SS
	Allen Rutledge, 3B

1991	John Burke, P
	Mario Linares, C Herbert Perry, 3B
	Kevin Polcovich, SS
	Marc Valdes, P
1994	Rob Bonanno, P
	James Eidam, OF
1996	Shane Spears, OF Eric Castaldo, C
1330	Chuck Hazzard, DH
	John Tamargo, SS
	Brad Wilkerson, OF
1997	Casey Smith, C
1998	Mark Ellis, SS
	Josh Fogg, P Brad Wilkerson, 1B
2000	Kevin Estrada, SS
	Kurt Keene, 1B
	Tim Olson, OF
	Aaron Sobieraj, 3B
2001	Jason Dill, OF
2002	Peter Nystrom, OF Mark Kiger, SS
2002	Pat Osborn, 3B
	Keith Ramsey, P
	Ryan Shealy, 1B
	Aaron Sobieraj, OF
2003	Stephen Barton, OF
	Mario Garza, DH
2004	Brian Rose, C Tommy Boss, P
2001	leff Corsaletti. OF
	Ben Harrison, OF
	C.J. Smith, 1B
2005	Tommy Boss, P
	Jeff Corsaletti, OF Adam Davis, 2B
	Brian Jeroloman, C
	Matt LaPorta, 1B
	Brian Leclerc, OF
2008	Matt den Dekker, OF
2009	Josh Adams, 2B
	Matt den Dekker, OF Stephen Locke, LHP
	Brandon McArthur, 3B
	Mike Mooney, SS
	Jonathan Pigott, OF
2010	Preston Tucker, 1B
2010	Matt den Dekker, OF
	Nolan Fontana, SS Brian Johnson, LHP/DH
	Hudson Randall, RHP
	Tyler Thompson, OF
	Preston Tucker, 1B
	Mike Zunino, C
2011	Nolan Fontana, SS
	Alex Panteliodis, LHP Daniel Pigott, DH
	Tyler Thompson, OF
	Preston Tucker, OF
	Mike Zunino, C
2012	Jonathon Crawford, RHP
	Nolan Fontana, SS
	Preston Tucker, OF
	Casey Turgeon, 2B Mike Zunino, C
2013	Jonathon Crawford, RHP
	Justin Shafer, OF
2014	Harrison Bader, OF
2045	Casey Turgeon, 2B
2015	Harrison Bader, OF
	A.J. Puk, LHP Buddy Reed, OF
	JJ Schwarz, C
	Jeremy Vasquez, DH
2016	Peter Alonso, 1B
	Dane Dunning, RHP
	Alex Faedo, RHP
	Dalton Guthrie, SS
	Jonathan India, 3B Nelson Maldonado, OF

SEC COACH OF THE YEAR

1952

1956

Dave Fuller

Dave Fuller

Dave Fuller

FLORIDA BASEBALL HONORS & AWARDS

1982	Jack Rhine	
1983	Jack Rhine	
1984	Joe Arnold	
1988	Joe Arnold	
1996	Andy Lopez	
2005	Pat McMahon	
2010	Kevin O'Sullivan	
2014	Kevin O'Sullivan	

2005	Matt LaPorta
2007	Matt LaPorta
2011	Mike Zunino

SEC PITCHER OF THE YEAR

320111	SECTIONER OF THE TEAK		
2004	Justin Hoyman		
2016	Logan Shore		

SEC FRESHMAN OF THE YEAR

2009	Preston Tucker (shared with LSU's Matty Ott)
2010	Austin Maddox
2014	Logan Shore

SEC TOURNAMENT MOST VALUABLE PLAYER

1982	Rich Bombard, P	
1988	Brian Reimsnyder, OF	
1991	Herbert Perry, DH & Brian Purvis, OF	
2011	Daniel Pigott, OF	
2015	JJ Schwarz, C/DH	_

SEC ALL-TOURNAMENT TEAM

	lim Washing OF
1978	Jim Watkins, OF
1979	Larry Hall, SS
	Kerry Kellogg, P
	Chuck Long, 2B
	Tony Stevens, DH
40.04	Jim Watkins, OF
1981	Glen Carpenter, OF
	Dave Falcone, 1B
	Mike Henley, UTL
	Steve Lombardozzi, SS
	Randy O'Neal, P
1982	Rich Bombard, P
	Steve Floyd, OF
	Javier Ortiz, 1B
	Mike Stanley, C
1984	Bruce Crabbe, 2B
	Clay Daniel, P
	Jeff Fischer, P
	Scott Ruskin, OF
	Mike Stanley, 3B
1985	Mike Stanley, 1B
	Tim Touma, UTL
1988	Jeff Gidcumb, P
	Mario Linares, C
	Brian Reimsnyder, OF
1991	Brian Duva, OF
	Brent Killen, 1B
	Mario Linares, C
	Herbert Perry, 3B
	Kevin Polcovich, SS
	John Pricher, P
	Brian Purvis, OF
1992	Brent Killen, 1B
	Dave Majeski, OF
1996	Eric Castaldo, C
	Chuck Hazzard, DH
1997	Brad Wilkerson, DH
2000	Kurt Keene, DH
	Tim Olson, OF
	Mike Smalley, P
2002	Ben Harrison, OF
	Pat Osborn, 3B
	Ryan Shealy, DH
2004	Connor Falkenbach, P
2001	C.I. Smith, 1B
	Jonathan Tucker, 3B
2005	leff Corsaletti, OF
2003	Matt LaPorta, 1B
2009	Jonathan Pigott, OF
2000	Preston Tucker, 1B
2010	Matt den Dekker, OF
2010	Nolan Fontana, SS
2011	Daniel Pigott, OF
	3
	Hudson Randall, RHP

Bryson Smith, OF Brian Johnson, LHP & DH

	Justin Shafer, OF
	Casey Turgeon, 2B
2014	Harrison Bader, OF
	Josh Tobias, 3B
	Karsten Whitson, RHP
2015	Peter Alonso, 1B
	Taylor Lewis, RHP
	A.J. Puk, LHP
	Buddy Reed, OF
	JJ Schwarz, C/DH
2016	Scott Moss, LHP
	JJ Schwarz, 1B



USA BASEBALL HONORS UNITED STATES OLYMPIC TEAM

2000	Brad Wilkerson, OF (Gold Medal in Sydney)
2008	Matt LaPorta, OF (Bronze Medal in Beijing)

NATIONAL TEAM MEMBERS

1994	John Kaufman	
	John Tamargo	
2005	Adam Davis	
	Brian Jeroloman	
	Matt LaPorta	
2006	Bryan Augenstein	
2008	Matt den Dekker	
2010	Nolan Fontana	
	Brian Johnson	
2011	Nolan Fontana	
	Brian Johnson	
2012	Jonathon Crawford	
2015	A.J. Puk	
	Buddy Reed	
	JJ Schwarz	
	Logan Shore	
2016	Alex Faedo	
	Dalton Guthrie	
	Mike Rivera	

1991	John Burke
	Brent Killen
	Marc Valdes
1992	Marc Valdes
1994	John Kaufman
	John Tamargo
1995	John Kaufman
	John Tamargo
1996	Matt McClendon
1997	Matt McClendon
	Brad Wilkerson
2000	Brad Wilkerson
2005	Adam Davis
	Brian Jeroloman
	Matt LaPorta
2006	Bryan Augenstein
2008	Matt den Dekker
2009	Preston Tucker
2010	Nolan Fontana
	Brian Johnson
	Mike Zunino
2011	Nolan Fontana
	Brian Johnson
	Mike Zunino
2012	Jonathon Crawford
2015	A.J. Puk
	Buddy Reed
	JJ Schwarz
	Logan Shore
2017	Brady Singer

USA BASEBALL COACH OF THE YEAR

Pat McMahon

USA BASEBALL INTERNATIONAL PERFORMANCE OF THE YEAR

2012	Jonathon Crawford
2015	A.J. Puk (shared with Ryan Hendrix, Tanner
	Houck, Chris Okey)

1	ABCA AL	L-SOUTH REGION
	1976	Nick Belmonte
	1977	John Cortese
		Roger Holt
	1978	Ron Crum
		Jim Watkins
		Dave Adeimy (3rd)
		Pete Teixeira (3rd)

1977	John Cortese
1070	Roger Holt
1978	Ron Crum
	Jim Watkins Dave Adeimy (3rd)
	Pete Teixeira (3rd)
1979	Chuck Sandberg
1373	Tony Stevens
	Jim Watkins
	Larry Hall (3rd)
1980	David Falcone (3rd)
1981	Glenn Carpenter
1501	Steve Lombardozzi
	Larry Mikesell (3rd)
1984	Russ Kibler
1504	Scott Ruskin
1985	Scott Ruskin (1st - OF, 2nd - P)
1988	leff Gidcumb (2nd)
1991	John Burke
.551	Mario Linares
	Kevin Polcovich
	Herbert Perry
1992	Marc Valdes (2nd)
1993	Marc Valdes (2nd)
1994	James Eidam
	Danny Wheeler
	Rob Bonanno (2nd)
1995	Chris Wiggs
	David Eckstein (2nd)
1996	David Eckstein (2nd)
	Chuck Hazzard (2nd)
	Paul Rigdon (2nd)
	Brad Wilkerson (2nd)
1997	Brad Wilkerson
1998	Josh Fogg
	Brad Wilkerson (2nd)
2000	Jason Dill
	Tim Olson
2001	Matt Goss (2nd)
2002	Alex Hart
	Pat Osborn (2nd)
	Mark Kiger (2nd)
2003	Brian Rose
2004	Ben Harrison
	Justin Hoyman
	C.J. Smith
2005	Matt LaPorta
	Jeff Corsaletti (2nd)
	Adam Davis (2nd)
	Justin Tordi (2nd)
2007	Matt LaPorta
2008	Patrick Keating
	Josh Adams (2nd)
2010	Kevin Chapman (2nd)
	Matt den Dekker (2nd)
2011	Preston Tucker
	Mike Zunino
	Josh Adams (2nd)
	Hudson Randall (2nd)
2012	Preston Tucker
	Mike Zunino
	Austin Maddox (2nd)
	Hudson Randall (2nd)

AL	L-S	EC

Dud Bushin - OF
Dud Rushing, OF Iim Hirsch, 2B
Haywood Sullivan, C
Bobby Barnes, C
Harry Coe, P Wayne Clark, UTL
Lou Pesce, 1B
Rudy Simpson, P
Jerry Bilyk, C
Jerry Bilyk, C Dale Willis, P
Burt Touchberry, P
Bobby Barnes, C
Ray Oestricher, P
Bernie Parrish, OF Bob Geissinger, OF
Perry McGriff, OF
Perry McGriff, OF
Ron Overcash, 1B
Dennis Aust, P Paul Booher, C
C.W. Price, OF
Tom Moore, 3B
Jerry Nicholson, P
Lee Scheinholt, C
Dan Eggart, P Carol Lenoux. 2B
Wayne Meadows, UTL
Tom Moore, 3B
Bill Blomgren, OF
Allen Trammell, OF Kelly Prior, P
Richard Trapp, SS
Nick Nicosia, OF
Mike Ovca, C
Glen Pickren, P
Richard Trapp, SS Jim Courier, P
Mike Ovca, C
Tony Dobies, OF
David Bowden, 2B
John Fuller, C Mike Newman, P
Doug Corbett, P
John Fuller, C
Sammy Rick, OF
David Bowden, UTL Roger Holt, SS
Ron Crum, P
Pete Teixeira, P
Jim Watkins, OF
Chuck Sandberg, 1B Tony Stevens, DH
Jim Watkins, OF
David Banes, OF
Larry Mikesell, P
Glenn Carpenter, OF
Steve Lombardozzi, UTL Craig McGraw, OF
Jim Yonker, 2B
Rich Bombard, P
Mike Stanley, C
Shawn Fawbush, P Richard Rice, P
Russ Kibler, P
Scott Ruskin, OF
Mike Stanley, UTL
Mike Stanley, UTL Scott Lusader, OF
Mike Stanley, UTL Scott Lusader, OF Scott Ruskin, P
Mike Stanley, UTL Scott Lusader, OF
Mike Stanley, UTL Scott Lusader, OF Scott Ruskin, P Mike Stanley, UTL Rodney Brewer, DH Joey Fernandez, OF
Mike Stanley, UTL Scott Lusader, OF Scott Ruskin, P Mike Stanley, UTL Rodney Brewer, DH Joey Fernandez, OF Julio Mendez, SS
Mike Stanley, UTL Scott Lusader, OF Scott Ruskin, P Mike Stanley, UTL Rodney Brewer, DH Joey Fernandez, OF Julio Mendez, SS Rodney Brewer, DH (2nd)
Mike Stanley, UTL Scott Lusader, OF Scott Ruskin, P Mike Stanley, UTL Rodney Brewer, DH Joey Fernandez, OF Julio Mendez, SS
Mike Stanley, UTL Scott Lusader, OF Scott Ruskin, P Mike Stanley, UTL Rodney Brewer, DH Joey Fernandez, OF Julio Mendez, SS Rodney Brewer, DH (2nd) Jeff Gidcumb, P Mario Linares, DH Julio Mendez, SS (2nd)
Mike Stanley, UTL Scott Lusader, OF Scott Ruskin, P Mike Stanley, UTL Rodney Brewer, DH Joey Fernandez, OF Julio Mendez, SS Rodney Brewer, DH (2nd) Jeff Gidcumb, P Mario Linares, DH Julio Mendez, SS (2nd) Mike Moberg, OF (2nd)
Mike Stanley, UTL Scott Lusader, OF Scott Ruskin, P Mike Stanley, UTL Rodney Brewer, DH Joey Fernandez, OF Julio Mendez, SS Rodney Brewer, DH (2nd) Jeff Cidcumb, P Mario Linares, DH Julio Mendez, SS (2nd) Mike Moberg, OF (2nd) Johnny Wiggs, P (2nd)
Mike Stanley, UTL Scott Lusader, OF Scott Ruskin, P Mike Stanley, UTL Rodney Brewer, DH Joey Fernandez, OF Julio Mendez, SS Rodney Brewer, DH (2nd) Jeff Gidcumb, P Mario Linares, DH Julio Mendez, SS (2nd) Mike Moberg, OF (2nd) Johnny Wiggs, P (2nd) Herbert Perry, 3B
Mike Stanley, UTL Scott Lusader, OF Scott Ruskin, P Mike Stanley, UTL Rodney Brewer, DH Joey Fernandez, OF Julio Mendez, SS Rodney Brewer, DH (2nd) Jeff Cidcumb, P Mario Linares, DH Julio Mendez, SS (2nd) Mike Moberg, OF (2nd) Johnny Wiggs, P (2nd)
Mike Stanley, UTL Scott Lusader, OF Scott Ruskin, P Mike Stanley, UTL Rodney Brewer, DH Joey Fernandez, OF Julio Mendez, SS Rodney Brewer, DH (2nd) Jeff Cidcumb, P Mario Linares, DH Julio Mendez, SS (2nd) Mike Moberg, OF (2nd) Johnny Wiggs, P (2nd) Herbert Perry, 3B Jeff Cidcumb, P (2nd) Jamie McAndrew, P (2nd) Brian Reimsnyder, OF (2nd)
Mike Stanley, UTL Scott Lusader, OF Scott Ruskin, P Mike Stanley, UTL Rodney Brewer, DH Joey Fernandez, OF Julio Mendez, SS Rodney Brewer, DH (2nd) Jeff Gidcumb, P Mario Linares, DH Julio Mendez, SS (2nd) Mike Moberg, OF (2nd) Johnny Wiggs, P (2nd) Herbert Perry, 3B Jeff Gidcumb, P (2nd) Jamie McAndrew, P (2nd)

2015

2016

2017

JJ Schwarz Josh Tobias

Peter Alonso Shaun Anderson Logan Shore Alex Faedo (2nd) Dalton Guthrie (2nd) Michael Byrne

Alex Faedo

FLORIDA BASEBALL HO

	Kevin Polcovich, SS Marc Valdes, P
	Herbert Perry, 3B (2nd)
1992	Marc Valdes, P
	Brent Killen, 1B (2nd) Dave Majeski, OF (2nd)
	John Pricher, P (2nd)
1993	Marc Valdes, P (2nd)
1994	Rob Bonanno, RHP
1995	James Eidam, DH David Eckstein, 2B
1333	Chris Wiggs, 3B
	Brandon Marsters, C (2nd)
1000	John Tamargo, SS (2nd)
1996	Chuck Hazzard, DH David Eckstein, 2B (2nd)
	Brad Wilkerson, OF (2nd)
1997	Brad Wilkerson, 1B
1998	Derek Nicholson, OF (2nd) Josh Fogg, P
1770	Brad Wilkerson, OF
1999	Ben Grezlovski, P
2000	Jason Dill, DH
	Tim Olson, OF Kurt Keene, 1B (2nd)
2002	Alex Hart, P
	Pat Osborn, 3B
	Aaron Davidson, 2B (2nd)
	Mark Kiger, SS (2nd) Ryan Shealy, 1B (2nd)
	Aaron Sobieraj, OF (2nd)
2003	Ben Harrison, OF (2nd)
2004	Brian Rose, C (2nd)
2004	Justin Hoyman, P C.J. Smith, 1B
	Ben Harrison, OF (2nd)
2005	Adam Davis, 2B
	Matt LaPorta, 1B Jeff Corsaletti, OF (2nd)
	Connor Falkenbach, RHP (2nd)
	Brian Jeroloman, C (2nd)
	Justin Tordi, SS (2nd)
2006 2007	Bryan Augenstein, RHP (2nd) Matt LaPorta, 1B
2007	Brian Leclerc, OF
2008	Josh Adams, 2B
	Matt den Dekker, OF
	Patrick Keating, RHP Avery Barnes, OF (2nd)
2009	Josh Adams, 2B
	Avery Barnes, OF
2010	Billy Bullock, RHP (2nd) Kevin Chapman, LHP
2010	Matt den Dekker, OF (2nd)
	Nolan Fontana, SS (2nd)
	Austin Maddox, 3B (2nd)
2011	Preston Tucker, 1B (2nd) Brian Johnson, DH
2011	Preston Tucker, OF
	Mike Zunino, C
	Josh Adams, 2B (2nd)
	Nolan Fontana, SS (2nd) Hudson Randall, RHP (2nd)
2012	Brian Johnson, DH
	Steven Rodriguez, LHP
	Preston Tucker, OF
	Mike Zunino, C Nolan Fontana, SS (2nd)
2014	Taylor Gushue, C
	Logan Shore, RHP
2045	Harrison Bader, OF (2nd)
2015	Mike Rivera, C (2nd) Schwarz, DH (2nd)
	Josh Tobias, 3B (2nd)
2016	Shaun Anderson, RHP
	Logan Shore, RHP
	Peter Alonso, 1B (2nd)
	Dalton Guthrie, SS (2nd) Mike Rivera, C (2nd)
2017	Michael Byrne, P (2nd)
	Alex Faedo, P (2nd)
	JJ Schwarz, DH/UT (2nd) Brady Singer, P (2nd)

SEC ALL-	DEFENSIVE TEAM
2008	Matt den Dekker, OF
2009 2010	Matt den Dekker, OF Matt den Dekker. OF
2010	Nolan Fontana, SS
	Preston Tucker, 1B
2011	Nolan Fontana, SS
2012	Mike Zunino, C
2012	Nolan Fontana, SS
2015	Mike Zunino, C Buddy Reed, OF
2016	Dalton Guthrie, SS
	Buddy Reed, OF
	Mike Rivera, C
2017	Dalton Guthrie, SS
	Deacon Liput, 2B
	FRESHMAN TEAM
2004	Adam Davis, 2B
2005	Brian Jeroloman, C Brandon McArthur, 3B
2003	Matt den Dekker, OF
	Cole Figueroa, SS
	Jonathan Pigott, OF
2008	Josh Adams, 2B
2009	Preston Tucker, 1B
2010	Nolan Fontana, SS
	Brian Johnson, LHP & DH Austin Maddox, 3B
	Hudson Randall, RHP
	Mike Zunino, C
2011	Zack Powers, 3B
	Karsten Whitson, RHP
2012	Josh Tobias, 3B
2013	Harrison Bader, OF
2014	Peter Alonso, 1B Logan Shore, RHP
	John Sternagel, 3B
2015	Dalton Guthrie, 2B
	Mike Rivera, C
	JJ Schwarz, DH
2016	Deacon Liput, 2B
	Jonathan India, 3B
	EASTERN DIVISION (1961-85)
1961	Dennis Aust, P Paul Booher. C
	C.W. Price, OF
1962	Al Lopez, OF
	Tom Moore, 3B
	Jerry Nicholson, P
	Lee Scheinholt, C
1963	Danny Eggart, P
	Carol Lenoux, 2B
1964	Tom Moore, 3B Bill Blomgren, OF
1507	Dave Porter. C
	Tom Shannon, 1B
1965	Tom Shannon, 1B
	Allen Trammell, OF
1966	Jim Frazier, OF
	Jack Kentworthy, C Bruce Moore, 2B
	טו ענפ ויוטטופ, בס
	Kelly Prior. P
1967	Kelly Prior, P Ed Gross, C
1967	
1967	Ed Gross, C Kelly Prior, P Terry Stroemer, 1B
	Ed Gross, C Kelly Prior, P Terry Stroemer, 1B Richard Trapp, SS
	Ed Gross, C Kelly Prior, P Terry Stroemer, 1B Richard Trapp, SS Nick Nicosia, OF
	Ed Gross, C Kelly Prior, P Terry Stroemer, 1B Richard Trapp, SS Nick Nicosia, OF Mike Ovca, C
	Ed Gross, C Kelly Prior, P Terry Stroemer, 1B Richard Trapp, SS Nick Nicosia, OF Mike Ovca, C Glen Pickren, P
1968	Ed Gross, C Kelly Prior, P Terry Stroemer, 1B Richard Trapp, SS Nick Nicosia, OF Mike Ovca, C Glen Pickren, P Richard Trapp, SS
1968	Ed Gross, C Kelly Prior, P Terry Stroemer, 1B Richard Trapp, SS Nick Nicosia, OF Mike Ovca, C Glen Pickren, P
1968	Ed Gross, C Kelly Prior, P Terry Stroemer, 1B Richard Trapp, SS Nick Nicosia, OF Mike Ovca, C Glen Pickren, P Richard Trapp, SS Jim Courier, P
1968	Ed Gross, C Kelly Prior, P Terry Stroemer, 1B Richard Trapp, SS Nick Nicosia, OF Mike Ovca, C Glen Pickren, P Richard Trapp, SS Jim Courier, P Skip Lujack, 1B Guy MCTheny, OF Mike Ovca, C
1967	Ed Gross, C Kelly Prior, P Terry Stroemer, 1B Richard Trapp, SS Nick Nicosia, OF Mike Ovca, C Glen Pickren, P Richard Trapp, SS Jim Courier, P Skip Lujack, 1B Guy McTheny, OF Mike Ovca, C Rod Wright, 3B
1968	Ed Gross, C Kelly Prior, P Terry Stroemer, 1B Richard Trapp, SS Nick Nicosia, OF Mike Ovca, C Glen Pickren, P Richard Trapp, SS Jim Courier, P Skip Lujack, 1B Guy McTheny, OF Mike Ovca, C Rod Wright, 3B Tony Dobies, OF
1968	Ed Gross, C Kelly Prior, P Terry Stroemer, 1B Richard Trapp, SS Nick Nicosia, DF Mike Ovca, C Glen Pickren, P Richard Trapp, SS Jim Courier, P Skip Lujack, 1B Guy McTheny, OF Mike Ovca, C Rod Wright, 3B Tony Dobies, DF Will Harman, C
1968 1969 1970	Ed Gross, C Kelly Prior, P Terry Stroemer, 1B Richard Trapp, SS Nick Nicosia, OF Mike Ovca, C Glen Pickren, P Richard Trapp, SS Jim Courier, P Skip Lujack, 1B Guy McTheny, OF Mike Ovca, C Rod Wright, 3B Tony Dobies, OF Will Harman, C
1968 1969 1970 1971 1972	Ed Gross, C Kelly Prior, P Terry Stroemer, 1B Richard Trapp, SS Nick Nicosia, OF Mike Ovca, C Glen Pickren, P Richard Trapp, SS Jim Courier, P Skip Lujack, 1B Guy McTheny, OF Mike Ovca, C Rod Wright, 3B Tony Dobies, OF Will Harman, C Ray Hull, SS
1968 1969 1970 1971 1972	Ed Gross, C Kelly Prior, P Terry Stroemer, 1B Richard Trapp, SS Nick Nicosia, OF Mike Ovca, C Glen Pickren, P Richard Trapp, SS Jim Courier, P Skip Lujack, 1B Guy McTheny, OF Mike Ovca, C Rod Wright, 3B Tony Dobies, OF Will Harman, C
968 969 970 971 972	Ed Gross, C Kelly Prior, P Terry Stroemer, 1B Richard Trapp, SS Nick Nicosia, OF Mike Ovca, C Glen Pickren, P Richard Trapp, SS Jim Courier, P Skip Lujack, 1B Guy McTheny, OF Mike Ovca, C Rod Wright, 3B Tony Dobies, OF Will Harman, C Will Harman, C Ray Hull, SS David Bowden, 2B
1968 1969 1970 1971 1972 1973	Ed Gross, C Kelly Prior, P Terry Stroemer, 1B Richard Trapp, SS Nick Nicosia, OF Mike Ovca, C Glen Pickren, P Richard Trapp, SS Jim Courier, P Skip Lujack, 1B Guy McTheny, OF Mike Ovca, C Rod Wright, 3B Tony Dobies, OF Will Harman, C Will Harman, C Ray Hull, SS David Bowden, 2B John Fuller, C Mike Newman, P Doug Corbett, P
1968	Ed Gross, C Kelly Prior, P Terry Stroemer, 1B Richard Trapp, SS Nick Nicosia, OF Mike Ovca, C Glen Pickren, P Richard Trapp, SS Jim Courier, P Skip Lujack, 1B Guy McTheny, OF Mike Ovca, C Rod Wright, 3B Tony Dobies, OF Will Harman, C Ray Hull, SS David Bowden, 2B John Fuller, C Mike Newman, P

1975	David Bowden, 3B Roger Holt, UTL
1976	Roger Holt, OTE Roger Holt, SS
1977	John Cortese, 1B
13//	Dean Empie, 1B
	Roger Holt, SS
	9
	Jim Shulock, C
4070	Joe Ward, OF
1978	Ron Crum, P
	Marc Sullivan, C
	Pete Teixeira, P
	Jim Watkins, OF
1979	David Banes, OF
	Chuck Dale, P
	Chuck Sandberg, 1B
	Tony Stevens, DH
	Marc Sullivan, C
	Rob Teegarden, OF
	Jim Watkins, OF
1980	David Banes, OF
	David Falcone, DH
	Larry Mikesell, P
	Tony Stevens, UTL
1981	Ron Cardieri, C
	Glenn Carpenter, OF
	Steve Lombardozzi, UTL
	Craig McGraw, OF
	Larry Mikesell, P
	lim Yonker, 2B
1982	Rich Bombard, P
1302	Bruce Crabbe, SS
	Mike Stanley, C
1983	*
1303	Brad Dantzler, 1B Shawn Fawbush. P
	Richard Rice, P
	Albie Scoggins, OF
	Mike Stanley, DH
1984	Bruce Crabbe, 2B
	Russ Kibler, P
	Tim Owen, C
	Scott Ruskin, OF
	Mike Stanley, UTL
1985	Jeff Fischer, P
	Scott Lusader, OF
	Soctt Ruskin, P
	Mike Stanley, C
CEC DI 41	VED OF THE WEEK
	YER OF THE WEEK
(44 times by	
1985	Scott Ruskin (Week of April 16)
1986	Joey Fernandez (Week of March 23)
1987	Rodney Brewer (Week of April 7)
1990	Bo Camposano (Week of May 1)
1993	
100/	Bo Camposano (Week of April 5)
	Chan Perry (Week of May 2)
	Chan Perry (Week of May 2)
1996	Chan Perry (Week of May 2) David Eckstein (Week of March 25)
1996 1997	Chan Perry (Week of May 2) David Eckstein (Week of March 25) Brad Wilkerson (Week of May 6)
1996 1997	Chan Perry (Week of May 2) David Eckstein (Week of March 25) Brad Wilkerson (Week of May 6) Brad Wilkerson (Week of April 21)
1996 1997	Chan Perry (Week of May 2) David Eckstein (Week of March 25) Brad Wilkerson (Week of May 6) Brad Wilkerson (Week of April 21) David Ross (Week of March 16)
1996 1997 1998	Chan Perry (Week of May 2) David Eckstein (Week of March 25) Brad Wilkerson (Week of May 6) Brad Wilkerson (Week of April 21) David Ross (Week of March 16) Derek Nicholson (Week of April 6) Brad Wilkerson (Week of May 11)
1996 1997 1998	Chan Perry (Week of May 2) David Eckstein (Week of May 5) Brad Wilkerson (Week of May 6) Brad Wilkerson (Week of April 21) David Ross (Week of March 16) Derek Nicholson (Week of April 6) Brad Wilkerson (Week of May 11) Greg Catalanotte (Week of March 22)
1996 1997 1998 1999	Chan Perry (Week of May 2) David Erkstein (Week of March 25) Brad Wilkerson (Week of May 6) Brad Wilkerson (Week of April 21) David Ross (Week of March 16) Derek Nicholson (Week of April 6) Brad Wilkerson (Week of May 11) Greg Catalanotte (Week of March 22) Kurt Keene (Week of April 26)
1996 1997 1998 1999	Chan Perry (Week of May 2) David Erkstein (Week of March 25) Brad Wilkerson (Week of March 26) Brad Wilkerson (Week of April 21) David Ross (Week of March 16) Derek Nicholson (Week of April 6) Brad Wilkerson (Week of May 11) Greg Catalanotte (Week of March 22) Kurt Keene (Week of April 26) Peter Nystrom (Week of March 26)
1996 1997 1998 1999	Chan Perry (Week of May 2) David Erkstein (Week of March 25) Brad Wilkerson (Week of March 26) Brad Wilkerson (Week of April 21) David Ross (Week of March 16) Derek Nicholson (Week of April 6) Brad Wilkerson (Week of May 11) Greg Catalanotte (Week of March 22) Kurt Keene (Week of April 26) Peter Nystrom (Week of March 26) Pat Osborn (Week of March 26)
1996 1997 1998 1999	Chan Perry (Week of May 2) David Erkstein (Week of March 25) Brad Wilkerson (Week of May 6) Brad Wilkerson (Week of April 21) David Ross (Week of March 16) Derek Nicholson (Week of April 6) Brad Wilkerson (Week of May 11) Greg Catalanotte (Week of March 22) Kurt Keene (Week of April 26) Peter Nystrom (Week of March 26) Pat Osborn (Week of March 26) Pat Osborn (Week of March 17) Ryan Shealy (Week of March 11)
1996 1997 1998 1999	Chan Perry (Week of May 2) David Erkstein (Week of March 25) Brad Wilkerson (Week of March 26) Brad Wilkerson (Week of April 21) David Ross (Week of March 16) Derek Nicholson (Week of April 6) Brad Wilkerson (Week of April 6) Brad Wilkerson (Week of March 12) Kurt Keene (Week of April 26) Peter Nystrom (Week of March 26) Pat Osborn (Week of Feb. 11) Ryan Shealy (Week of March 11) Mark Kiger (Week of April 15)
1994 1996 1997 1998 1999 2001 2002	Chan Perry (Week of May 2) David Erkstein (Week of March 25) Brad Wilkerson (Week of March 26) Brad Wilkerson (Week of April 21) David Ross (Week of March 16) Derek Nicholson (Week of April 6) Brad Wilkerson (Week of April 6) Brad Wilkerson (Week of May 11) Greg Catalanotte (Week of March 22) Kurt Keene (Week of April 26) Peter Nystrom (Week of March 26) Pat Osborn (Week of Feb. 11) Ryan Shealy (Week of March 11) Mark Kiger (Week of April 15) Ryan Shealy (Week of May 13)
1996 1997 1998 1999 2001 2002	Chan Perry (Week of May 2) David Erkstein (Week of March 25) Brad Wilkerson (Week of March 16) David Ross (Week of March 16) Derek Nicholson (Week of April 21) Greg Catalanotte (Week of May 11) Greg Catalanotte (Week of March 12) Kurt Keene (Week of April 26) Peter Nystrom (Week of March 126) Pat Osborn (Week of Feb. 11) Ryan Shealy (Week of March 11) Mark Kiger (Week of April 15) Ryan Shealy (Week of May 113) Stephen Barton (Week of Feb. 10)
1996 1997 1998 1999 2001 2002	Chan Perry (Week of May 2) David Erkstein (Week of March 25) Brad Wilkerson (Week of March 16) David Ross (Week of March 16) David Ross (Week of March 16) Derek Nicholson (Week of April 6) Brad Wilkerson (Week of May 11) Greg Catalanotte (Week of May 12) Kurt Keene (Week of April 26) Peter Nystrom (Week of March 26) Pat Osborn (Week of March 11) Ryan Shealy (Week of April 15) Ryan Shealy (Week of April 15) Ryan Shealy (Week of May 13) Stephen Barton (Week of Feb. 10) C.J. Smith (Week of Feb. 24)
1996 1997 1998 1999	Chan Perry (Week of May 2) David Erkstein (Week of March 25) Brad Wilkerson (Week of March 26) Brad Wilkerson (Week of April 21) David Ross (Week of March 16) Derek Nicholson (Week of April 6) Brad Wilkerson (Week of April 6) Brad Wilkerson (Week of March 12) Kurt Keene (Week of March 126) Peter Nystrom (Week of March 26) Peter Nystrom (Week of Feb. 11) Ryan Shealy (Week of March 11) Mark Kiger (Week of April 15) Ryan Shealy (Week of May 13) Stephen Barton (Week of Feb. 10) C.J. Smith (Week of Feb. 24) C.J. Smith (Week of Feb. 23)
1996 1997 1998 1999 2001 2002	Chan Perry (Week of May 2) David Eckstein (Week of March 25) Brad Wilkerson (Week of March 26) Brad Wilkerson (Week of April 21) David Ross (Week of March 16) Derek Nicholson (Week of April 6) Brad Wilkerson (Week of March 12) Kurt Keene (Week of March 22) Kurt Keene (Week of April 26) Peter Nystrom (Week of March 26) Pat Osborn (Week of Feb. 11) Ryan Shealy (Week of March 15) Ryan Shealy (Week of March 15) Ryan Shealy (Week of March 15) C.J. Smith (Week of Feb. 24) C.J. Smith (Week of Feb. 23) Ben Harrison (Week of April 26)
1996 1997 1998 1999 2001 2002 2003	Chan Perry (Week of May 2) David Erkstein (Week of March 25) Brad Wilkerson (Week of March 26) Brad Wilkerson (Week of April 21) David Ross (Week of March 16) Derek Nicholson (Week of April 26) Brad Wilkerson (Week of April 26) Brad Wilkerson (Week of May 11) Greg Catalanotte (Week of May 11) Greg Catalanotte (Week of March 22) Kurt Keene (Week of April 26) Peter Nystrom (Week of Feb. 11) Ryan Shealy (Week of Feb. 11) Ryan Shealy (Week of April 15) Ryan Kiger (Week of April 15) Ryan Shealy (Week of Feb. 10) C.J. Smith (Week of Feb. 24) C.J. Smith (Week of Feb. 23) Ben Harrison (Week of April 26) Jeff Corsaletti (Week of May 3)
1996 1997 1998 1999 2001 2002	Chan Perry (Week of May 2) David Eckstein (Week of March 25) Brad Wilkerson (Week of March 26) Brad Wilkerson (Week of April 21) David Ross (Week of March 16) Derek Nicholson (Week of April 6) Brad Wilkerson (Week of May 11) Greg Catalanotte (Week of March 22) Kurt Keene (Week of April 26) Peter Nystrom (Week of March 26) Pat Osborn (Week of Feb. 11) Ryan Shealy (Week of March 15) Ryan Shealy (Week of March 15) Ryan Shealy (Week of March 13) Stephen Barton (Week of Feb. 24) C.J. Smith (Week of Feb. 23) Ben Harrison (Week of April 26) Jeff Corsaletti (Week of May 3) Matt LaPorta (Week of Feb. 21)
1996 1997 1998 1999 2001 2002 2003	Chan Perry (Week of May 2) David Erkstein (Week of March 25) Brad Wilkerson (Week of March 26) Brad Wilkerson (Week of April 21) David Ross (Week of March 16) Derek Nicholson (Week of April 26) Brad Wilkerson (Week of April 26) Brad Wilkerson (Week of May 11) Greg Catalanotte (Week of May 11) Greg Catalanotte (Week of March 22) Kurt Keene (Week of April 26) Peter Nystrom (Week of Feb. 11) Ryan Shealy (Week of Feb. 11) Ryan Shealy (Week of April 15) Ryan Kiger (Week of April 15) Ryan Shealy (Week of Feb. 10) C.J. Smith (Week of Feb. 24) C.J. Smith (Week of Feb. 23) Ben Harrison (Week of April 26) Jeff Corsaletti (Week of May 3)
1996 1997 1998 1999 2001 2002 2003	Chan Perry (Week of May 2) David Erkstein (Week of March 25) Brad Wilkerson (Week of March 26) Brad Wilkerson (Week of April 21) David Ross (Week of March 16) Derek Nicholson (Week of April 6) Brad Wilkerson (Week of March 12) Greg Catalanotte (Week of March 22) Kurt Keene (Week of April 26) Peter Nystrom (Week of March 26) Pat Osborn (Week of Feb. 11) Ryan Shealy (Week of March 15) Ryan Shealy (Week of March 15) Stephen Barton (Week of Feb. 10) C.J. Smith (Week of Feb. 24) C.J. Smith (Week of Feb. 23) Ben Harrison (Week of Feb. 23) Ben Harrison (Week of Feb. 23) Matt LaPorta (Week of May 3) Matt LaPorta (Week of May 3)
1996 1997 1998 1999 2001 2002 2003	Chan Perry (Week of May 2) David Erkstein (Week of March 25) Brad Wilkerson (Week of March 26) Brad Wilkerson (Week of April 21) David Ross (Week of March 16) Derek Nicholson (Week of April 6) Brad Wilkerson (Week of March 12) Kurt Keene (Week of March 12) Kurt Keene (Week of April 26) Peter Nystrom (Week of March 26) Pat Osborn (Week of Feb. 11) Ryan Shealy (Week of March 11) Mark Kiger (Week of April 15) Ryan Shealy (Week of May 13) Stephen Barton (Week of Feb. 24) C.J. Smith (Week of Feb. 24) C.J. Smith (Week of Feb. 23) Ben Harrison (Week of Feb. 23) Ben Harrison (Week of Feb. 21) Matt LaPorta (Week of April 25)
1996 1997 1998 1999 2001 2002 2003 2004	Chan Perry (Week of May 2) David Erkstein (Week of March 25) Brad Wilkerson (Week of March 26) Brad Wilkerson (Week of April 21) David Ross (Week of March 16) Derek Nicholson (Week of April 26) Brad Wilkerson (Week of April 27) Greg Catalanotte (Week of May 11) Greg Catalanotte (Week of May 12) Kurt Keene (Week of April 26) Peter Nystrom (Week of Feb. 11) Ryan Shealy (Week of Feb. 11) Ryan Shealy (Week of March 12) Mark Kiger (Week of April 15) Ryan Shealy (Week of May 13) Stephen Barton (Week of Feb. 20) L.J. Smith (Week of Feb. 23) Ben Harrison (Week of Feb. 23) Ben Harrison (Week of April 26) Jeff Corsaletti (Week of May 3) Matt LaPorta (Week of Feb. 21) Matt LaPorta (Week of May 32) Adam Davis (Week of Feb. 23)
1996 1997 1998 1999 2001 2002 2003 2004 2005	Chan Perry (Week of May 2) David Eckstein (Week of March 25) Brad Wilkerson (Week of March 26) Brad Wilkerson (Week of April 21) David Ross (Week of March 16) Derek Nicholson (Week of April 21) Greg Catalanotte (Week of March 12) Kurt Keene (Week of April 26) Peter Nystrom (Week of March 22) Kurt Keene (Week of April 26) Peter Nystrom (Week of Feb. 11) Ryan Shealy (Week of March 15) Ryan Shealy (Week of March 15) Ryan Shealy (Week of March 13) Stephen Barton (Week of Feb. 10) C.J. Smith (Week of Feb. 24) C.J. Smith (Week of Feb. 23) Ben Harrison (Week of Feb. 23) Ben Harrison (Week of Feb. 26) Jeff Corsaletti (Week of May 3) Matt LaPorta (Week of Feb. 21) Matt LaPorta (Week of Feb. 21) Matt LaPorta (Week of Feb. 23) Adam Davis (Week of May 23) Adam Davis (Week of Feb. 13) Matt LaPorta (Week of March 26)
1996 1997 1998 1999 2001 2002 2003 2004 2005	Chan Perry (Week of May 2) David Erkstein (Week of March 25) Brad Wilkerson (Week of March 26) Brad Wilkerson (Week of April 21) David Ross (Week of March 16) Derek Nicholson (Week of April 21) Greg Catalanotte (Week of March 22) Kurt Keene (Week of April 26) Peter Nystrom (Week of March 26) Peter Nystrom (Week of Feb. 11) Ryan Shealy (Week of March 11) Mark Kiger (Week of Feb. 11) Ryan Shealy (Week of March 13) Stephen Barton (Week of Feb. 10) C.J. Smith (Week of Feb. 24) C.J. Smith (Week of Feb. 23) Ben Harrison (Week of Feb. 23) Ben Harrison (Week of Feb. 24) C.J. Smith (Week of Feb. 27) Matt LaPorta (Week of Feb. 21) Matt LaPorta (Week of Feb. 21) Matt LaPorta (Week of Feb. 21) Matt LaPorta (Week of Feb. 13) Matt LaPorta (Week of Feb. 13) Matt LaPorta (Week of March 26)
1996 1997 1998 1999 2001 2002 2003 2004 2005 2006 2007	Chan Perry (Week of May 2) David Erkstein (Week of March 25) Brad Wilkerson (Week of March 26) Brad Wilkerson (Week of April 21) David Ross (Week of March 16) Derek Nicholson (Week of April 6) Brad Wilkerson (Week of March 12) Kurt Keene (Week of March 22) Kurt Keene (Week of April 26) Peter Nystrom (Week of March 26) Pat Osborn (Week of Feb. 11) Ryan Shealy (Week of March 11) Mark Kiger (Week of April 15) Ryan Shealy (Week of March 11) Ark Kiger (Week of Feb. 13) Stephen Barton (Week of Feb. 23) Ben Harrison (Week of Feb. 23) Ben Harrison (Week of April 26) Jeff Corsaletti (Week of Feb. 21) Matt LaPorta (Week of Feb. 23) Matt LaPorta (Week of Feb. 21) Matt LaPorta (Week of Feb. 21) Matt LaPorta (Week of Feb. 23) Brian Leclerc (Week of May 23)
1996 1997 1998 1999 2001 2002 2003 2004 2005 2006 2007	Chan Perry (Week of May 2) David Erkstein (Week of March 25) Brad Wilkerson (Week of March 26) Brad Wilkerson (Week of April 21) David Ross (Week of March 16) Derek Nicholson (Week of April 20) Brad Wilkerson (Week of April 20) Brad Wilkerson (Week of May 11) Greg Catalanotte (Week of May 11) Greg Catalanotte (Week of March 22) Kurt Keene (Week of April 26) Peter Nystrom (Week of March 26) Pat Osborn (Week of Feb. 11) Ryan Shealy (Week of Feb. 11) Ryan Shealy (Week of May 13) Stephen Barton (Week of Feb. 24) C.J. Smith (Week of Feb. 24) C.J. Smith (Week of Feb. 23) Ben Harrison (Week of April 26) Jeff Corsaletti (Week of April 26) Jeff Corsaletti (Week of Feb. 21) Matt LaPorta (Week of May 23) Adam Davis (Week of Feb. 13) Matt LaPorta (Week of May 23) Adam Davis (Week of April 25) Matt LaPorta (Week of March 26) Matt LaPorta (Week of April 21) Brian Leclerc (Week of April 22) Cole Figueroa (Week of May 19)
1996 1997 1998 1999 2001 2002 2003 2004 2005 2006 2007	Chan Perry (Week of May 2) David Eckstein (Week of March 25) Brad Wilkerson (Week of March 26) Brad Wilkerson (Week of April 21) David Ross (Week of March 16) Derek Nicholson (Week of April 21) Greg Catalanotte (Week of March 12) Kurt Keene (Week of April 26) Peter Nystrom (Week of March 22) Kurt Keene (Week of April 26) Peter Nystrom (Week of Feb. 11) Ryan Shealy (Week of March 15) Ryan Shealy (Week of March 15) Ryan Shealy (Week of March 13) Stephen Barton (Week of Feb. 10) C.J. Smith (Week of Feb. 24) C.J. Smith (Week of Feb. 24) C.J. Smith (Week of Feb. 23) Ben Harrison (Week of Feb. 23) Ben Harrison (Week of Feb. 27) Matt LaPorta (Week of Feb. 27) Matt LaPorta (Week of Feb. 27) Matt LaPorta (Week of Feb. 28) Matt LaPorta (Week of May 23) Adam Davis (Week of Feb. 13) Matt LaPorta (Week of March 26)
1996 1997 1998 1999 2001 2002 2003 2004 2005 2006 2007	Chan Perry (Week of May 2) David Erkstein (Week of March 25) Brad Wilkerson (Week of March 26) Brad Wilkerson (Week of April 21) David Ross (Week of March 16) Derek Nicholson (Week of April 21) Greg Catalanotte (Week of March 122) Kurt Keene (Week of April 26) Peter Nystrom (Week of March 26) Peter Nystrom (Week of Feb. 11) Ryan Shealy (Week of March 15) Ryan Shealy (Week of March 11) Mark Kiger (Week of April 15) Ryan Shealy (Week of March 11) Stephen Barton (Week of Feb. 10) C.J. Smith (Week of Feb. 24) C.J. Smith (Week of Feb. 23) Ben Harrison (Week of Feb. 23) Ben Harrison (Week of Feb. 21) Matt LaPorta (Week of March 25) Matt LaPorta (Week of Feb. 21) Matt LaPorta (Week of Feb. 21) Matt LaPorta (Week of Feb. 32) Adam Davis (Week of Feb. 33) Matt LaPorta (Week of Feb. 34) Matt LaPorta (Week of Feb. 35) Matt LaPorta (Week of Feb. 36) Matt LaPorta (Week of Feb. 31) Matt LaPorta (Week of Feb. 32) Derig Lefer (Week of March 26) Matt LaPorta (Week of March 27) Mike Zunino (Week of March 27) Mike Zunino (Week of March 27)
1996 1997 1998 1999 2001 2002 2003 2004 2005 2006 2007	Chan Perry (Week of May 2) David Erkstein (Week of March 25) Brad Wilkerson (Week of March 26) Brad Wilkerson (Week of April 21) David Ross (Week of March 16) Derek Nicholson (Week of April 6) Brad Wilkerson (Week of March 16) Derek Nicholson (Week of March 16) Derek Nicholson (Week of March 12) Kurt Keene (Week of March 22) Kurt Keene (Week of April 26) Peter Nystrom (Week of March 26) Pat Osborn (Week of Feb. 11) Ryan Shealy (Week of Feb. 11) Ryan Shealy (Week of March 11) Mark Kiger (Week of April 15) Ryan Shealy (Week of March 11) C.J. Smith (Week of Feb. 24) C.J. Smith (Week of Feb. 23) Ben Harrison (Week of April 26) Jeff Corsaletti (Week of Feb. 23) Matt LaPorta (Week of Feb. 21) Matt LaPorta (Week of May 23) Adam Davis (Week of Feb. 13) Matt LaPorta (Week of May 23) Adam Davis (Week of Feb. 13) Matt LaPorta (Week of April 26) Jerian Leclerc (Week of April 23) Cole Figueroa (Week of April 23) Cole Figueroa (Week of May 19) Nolan Fontana (Week of May 19) Nolan Fontana (Week of May 16)
1996 1997 1998 1999 2001 2002 2003 2004 2005 2006 2007 2008 2011	Chan Perry (Week of May 2) David Eckstein (Week of March 25) Brad Wilkerson (Week of March 26) Brad Wilkerson (Week of April 21) David Ross (Week of March 16) Derek Nicholson (Week of April 21) Greg Catalanotte (Week of March 122) Kurt Keene (Week of April 26) Peter Nystrom (Week of March 26) Pat Osborn (Week of Feb. 11) Ryan Shealy (Week of Feb. 11) Ryan Shealy (Week of March 126) C.J. Smith (Week of Feb. 23) Ben Harrison (Week of Feb. 23) Ben Harrison (Week of Feb. 23) Matt LaPorta (Week of Feb. 24) Matt LaPorta (Week of Feb. 25) Matt LaPorta (Week of Feb. 26) Matt LaPorta (Week of Pay 23) Adam Davis (Week of Feb. 21) Matt LaPorta (Week of May 23) Adam Davis (Week of Feb. 13) Matt LaPorta (Week of May 23) Adam Davis (Week of April 25) Matt LaPorta (Week of April 26) Matt LaPorta (Week of April 27) Matt LaPorta (Week of May 23) Adam Davis (Week of April 28) Matt LaPorta (Week of April 29) Nolan Fontana (Week of May 19) Nolan Fontana (Week of May 16) Mike Zunino (Week of May 23)
1996 1997 1998 1999 2001 2002 2003 2004 2005 2006 2007	Chan Perry (Week of May 2) David Eckstein (Week of March 25) Brad Wilkerson (Week of March 26) Brad Wilkerson (Week of April 21) David Ross (Week of March 16) Derek Nicholson (Week of April 21) David Ross (Week of March 16) Derek Nicholson (Week of May 11) Grag Catalanotte (Week of March 22) Kurt Keene (Week of April 26) Peter Nystrom (Week of March 26) Pat Osborn (Week of Feb. 11) Ryan Shealy (Week of Feb. 11) Ryan Shealy (Week of March 11) Mark Kiger (Week of April 15) Ryan Shealy (Week of Feb. 10) C.J. Smith (Week of Feb. 23) Ben Harrison (Week of Feb. 23) Ben Harrison (Week of Feb. 23) Matt LaPorta (Week of Feb. 21) Matt LaPorta (Week of Feb. 13) Matt LaPorta (Week of April 25) Matt LaPorta (Week of Feb. 13) Matt LaPorta (Week of Feb. 13) Matt LaPorta (Week of Feb. 13) Molan Fontana (Week of April 23) Cole Figueroa (Week of April 23) Cole Figueroa (Week of May 19) Nolan Fontana (Week of May 19)

Brian Johnson (Week of April 16)

2013	Zack Powers (Week of Feb. 19)
2014	Casey Turgeon (Week of May 5)
	Taylor Gushue (Week of May 19)
2015	Harrison Bader (Week of Feb. 16)
	Buddy Reed (Week of Feb. 23)
	Schwarz (Week of April 13)

FLORIDA BASEBALL HONORS & AWARDS

	HER OF THE WEEK	1980	None Class Corporter	2002 (0)	Matt Siegel	-	Cole Figueroa	2017 (12)	Alex Faedo
(31 times by 2		1981 (1)	Glenn Carpenter	2002 (9)	Jay Belflower		Teddy Foster		Dalton Guthrie
1988	Johnny Wiggs (March 22)	1982 (2)	Mario Alos		Jeff Cardozo		Jake Hicks		Christian Hicks Nick Horvath
	Johnny Wiggs (April 25)	1983 (3)	Nick Krsnich	-	Kevin Coleman Alex Hart		Patrick Keating		
4000	Johnny Wiggs (May 9)	1963 (3)	George Reyes Scott Ruskin		David Klebonis		Brandon McArthur Jonathan Pigott		Mark Kolozsvary Jackson Kowar
1989	Jeff Gidcumb (April 3) Doug Brennan (April 24)		Mike Stanley		Tom Potter		Clayton Pisani		Ryan Larson
1990 1991	John Burke (March 18)	1984 (4)	Donald Carr	-	Ryan Shealy		Hampton Tignor		Nelson Maldonado
1331	Marc Valdes (April 1)	1501(1)	Russ Kibler		Matt Siegel		Jon Townsend		Blake Reese
1992	John Pricher (April 20)		Scott Lusader		K.O. Wiegandt	2009 (7)	Avery Barnes		Frank Rubio
1993	Marc Valdes (May 3)		Mike Stanley	2003 (17)	David Bartelt		Kevin Chapman		Schwarz
1994	Rob Bonanno (April 11)	1985 (4)	Stan Fascher	_	Stephen Barton		Tony Davis		Brady Singer
1997	Josh Fogg (May 12)		Lance Hodges		Tommy Boss		Teddy Foster		, <u>, , , , , , , , , , , , , , , , , , </u>
2000	Eddie Rojas (April 24)		Scott Lusader		Daniel Brooks		Clayton Pisani	FIRST-YE	AR SEC
	Mike Smalley (May 1)		Tim Touma	_	Kevin Coleman		Justin Poovey	ACADEMI	C HONOR ROLL
2002	Keith Ramsey (March 25)	1986 (1)	John Floyd		Mario Garza		Hampton Tignor	2004	None
	Alex Hart (May 6)	1987	None	_	Ben Harrison	2010 (8)	Matt Campbell	2005 (3)	Matt Hightower, Jared Kubin,
2003	Adam Sanabria (March 10)	<u>1988 (1)</u>	Tyson Johnson	_	Alex Hart		Greg Larson		Stephen Locke
	Justin Hoyman (March 24)	1989 (2)	Todd Douma		Ryan Kennedy		Alex Panteliodis	2006 (1)	Chas Spottswood
2004	Justin Hoyman (Feb. 16)		Mike Moberg	_	David Klebonis		Daniel Pigott	2007 (6)	Tony Davis, Matt den Dekker,
2006	Darren O'Day (Feb. 20)	1990 (4)	Jason Beaird		Joe Mercandante		Justin Poovey		Cole Figueroa, Jake Hicks,
2008	Patrick Keating (March 31)		Todd McCray		Mike Pete		Jandy Rosabal		Ryan Lockwood, Hampton
2009	Patrick Keating (Feb. 23)		Mike Moberg		Tom Potter		Hampton Tignor	2000 (c)	Tignor
2010	Kevin Chapman (May 24)	1001 /1)	Tony Sharkins Jason Beaird	-	Ryan Sadowski	2011 (8)	Jerico Weitzel	2008 (6)	Adam Allen, Cody Barnes, Chris
2011	Hudson Randall (March 21)	1991 (1) 1992 (4)	Brian Duva	_	C.J. Smith Wes Swackhamer	2011(8)	Matt Campbell Cody Dent		Freshcorn, Travis Lawler, Justin Poovey, Tommy Toledo
2012	Hudson Randall (April 4)	1232 (4)	Ken Mercer		Wes Swacknamer Ben Zeskind		Brian Johnson	2009 (7)	Will Jolin, Greg Larson, Ben
2013	Jonathon Crawford (April 1)		Ren mercer Brian Purvis	2004 (11)	David Bartelt	-	Greg Larson	(/) (//)	McMahan, Alex Panteliodis,
2014 2016	Aaron Rhodes (April 28) Logan Shore (Feb. 29 & April 25)		David Valdes	2004 (11)	Tommy Boss		Austin Maddox		Daniel Pigott, Tyler Thompson,
ZU 10	Alex Faedo (March 14)	1993 (4)	Brian Duva	_	Matt Cresap		Ben McMahan		Jerico Weitzel
2017	Alex Faedo (March 14) Alex Faedo (Feb. 27 & April 24)	1555 (7)	Brandt Mathers		Bo Dring		Justin Poovey	2010 (5)	Cody Dent, Michael Heller,
201/	niex i deuo (i eu. 27 d April 24)		Shane McGinnis		Ben Harrison		Paul Wilson	2310 (3)	Brian Johnson, Austin Maddox,
SEC FRES	HMAN OF THE WEEK		David Valdes		Jimmy Kubek				Hudson Randall
(25 times by 1		1994 (6)	Eric Castaldo	_	Darren O'Day	2012 (10)	Jonathon Crawford	2011 (1)	Keenan Kish
2007	Kyle Mullaney (May 14)		Brian Duva		Mike Pete		Cody Dent	2012 (5)	Bobby Poyner, Cory Reid,
2008	Josh Adams (March 17)		Dean Kent		Patrick Rumble		Nolan Fontana		Justin Shafer, Corey Stump, Josh
	Tommy Toledo (March 24)		Sean McClellan		C.J. Smith		Brian Johnson		Tobias
2009	Alex Panteliodis (March 23)		Matt Parker		Seth Steinhauer	.	Keenan Kish	2013 (5)	Raph Andrades, Richie Martin,
	Preston Tucker (March 30)		Chris Simpkins	2005 (14)	Carson Bassett		Greg Larson		Kevin Stypulkowski, Mike
	Preston Tucker (April 13)	1995 (4)	Eric Castaldo		Tommy Boss		Austin Maddox		Vinson, Danny Young
	Preston Tucker (April 27)		Jesse Curtis		Daniel Brooks		Jeff Moyer	2014 (6)	Shaun Anderson, Tyler Deel,
2010	Hudson Randall (March 1)		David Eckstein		Adam Davis		Daniel Pigott		Jason Lombardozzi, Scott Moss,
	Nolan Fontana (March 8)		Dean Kent	_	Connor Falkenbach		Preston Tucker		A.J. Puk, Frank Rubio
	Brian Johnson (April 5)	1996 (4)	Eric Castaldo		Matt Fuchs	2013 (12)	Cody Dent	2015 (1)	Dalton Guthrie
	Hudson Randall (April 12)		David Eckstein		Matt Hightower		Mike Fahrman	2016 (5)	Hunter Bowling, Nick Horvath,
	Austin Maddox (April 19)		Matt Parker		Jared Kubin Stephen Locke		Taylor Gushue		Jackson Kowar, Blake Reese,
	Brian Johnson (May 3)	1007 (c)	Shane Seroyer	-			Todd Haskel	2017 (6)	Danny Reyes
2011	Nolan Fontana (May 17)	1997 (6)	Charles Aulet Tommy Bond		Brandon McArthur Darren O'Day		Keenan Kish Johnny Magliozzi	2017 (6)	Keenan Bell, Tyler Dyson, Austin Langworthy, David Lee, Kirby
2011	Zack Powers (March 7)		David Eckstein		Mike Pete		Zack Powers		McMullen, Garrett Milchin
2012	Karsten Whitson (April 25) Taylor Gushue (Feb.y 20)		Mike Floyd		Greg Quatrino		Bobby Poyner		ricrialien, darrett rillenin
2012	Taylor Gushue (March 5)		Sergio Rodriguez		Seth Steinhauer		Cory Reid	SEC COMM	MUNITY SERVICE/
	Casey Turgeon (May 7)		Shane Serover	2006 (12)	Stephen Barton	-	Justin Shafer		RKS TEAM
2013	Harrison Bader (April 15)	1998 (9)	Jeff Cardozo	_ (/	Carson Bassett		Corey Stump	2002	Ryan Shealy
2014	A.J. Puk (April 14)		Michael Gray		Brett Bentley		Josh Tobias	2003	Mario Garza
	Logan Shore (May 12)		Tim Johnson		Daniel Brooks	2014 (9)	Mike Fahrman	2004	Ben Hedgecock
2015	JJ Schwarz (March 2)		Ty Martin		Matt Gaski		Ryan Harris	2005	Matt LaPorta
	Mike Rivera (March 30)		Matt McClendon		Nate Helms		Richie Martin	2006	Darren O'Day
2017	Austin Langworthy (April 17)		Stuart McFarland		Jared Kubin		Zack Powers	2007	Matt LaPorta
			Sergio Rodriguez		Brandon McArthur		Bobby Poyner	2008	Brandon McArthur
	EMIC HONOR ROLL		Shane Seroyer		Darren O'Day		Justin Shafer	2009	Brandon McArthur
1971 (3)	John Flad	1000 (1)	Matt Siegel	_	Greg Quatrino		Corey Stump	2010	Hampton Tignor
	Ray Hull	1999 (10)	Jeff Cardozo		Chris Woods		Josh Tobias	2011	Greg Larson
()	David Thomas		Kevin Coleman	2007 (15)	Tommy Wynn	2045 (0)	Danny Young	2012	Greg Larson
1972 (1)	Ray Hull		Ryan Gleichowski	2007 (15)	Avery Barnes	2015 (9)	Shaun Anderson	2013	Cody Dent
1973 (3)	Nick DeVirgilis		Ben Grezlovski		Brett Bentley		Tyler Deel	2014	Josh Tobias
	Bill Finney		Tim Johnson		Michael Branham Teddy Foster		Mike Fahrman	2015	Josh Tobias Dane Dunning
1074 (4)	Xavier Prida		Matt McClendon Stuart McFarland		reddy Foster Kris Gawriluk		Jason Lombardozzi Richie Martin	2016 2017	Alex Faedo
1974 (4)	Bill Bolander		Stuart McFariano Sergio Rodriguez		Jared Kubin		Scott Moss	2017	MICA I OCUU
	Doug Corbett		Shane Serover		Matt LaPorta		Bobby Poyner		
	Bill Finney		Matt Siegel		Brandon McArthur		A.J. Puk		
1975 (2)	John Fuller David Bowden	2000 (10)	Jay Belflower	_	Chris Petrie		Frank Rubio		
13/3(2)	Bill Finney	2000 (10)	Jeff Cardozo		Clayton Pisani	2016 (14)	Shaun Anderson	_	
1976 (6)	Bruce Baker		Kevin Coleman		Austin Pride	2010 (17)	Alex Faedo		
(ט) טיכו	J.B. Caldwell		Brian Haught		Bo Smith		Mike Fahrman		
	John Cortese		Tim Johnson		Patrick Thompson		Dalton Guthrie		
	Terry Fitzgerald		David Klebonis		Cody Wheeler		Christian Hicks		
	Eric Hiller		Stuart McFarland		Tommy Wynn		Mark Kolozsvary		
	Roger Holt		Ryan Shealy	2008 (17)	Bryson Barber		Ryan Larson		
1977 (4)	John Brantley		Matt Siegel		Avery Barnes		Jason Lombardozzi		
	J.B. Caldwell		Spencer Williams	_	Brett Bentley		Scott Moss		
	John Cortese	2001 (6)	Jeff Cardozo		Billy Bullock		A.J. Puk		
	Roger Holt		Kevin Coleman		Kevin Chapman		Frank Rubio		
		1	Kevin Estrada		Tony Davis	1	JJ Schwarz		
1978	No Team								
1978 1979 (2)	David Livingston		Alex Hart David Klebonis		Matt den Dekker Josh Edmondson		Logan Shore Jeremy Vasquez		

GATORS IN THE SEC TOURNAMENT

1977 - OXFORD, MISS. (Mississippi State	W	3-
Ole Miss	W	5
Ole Miss	L	6-
Ole Miss	L	4-
1978 - GAINESVILLE, FL	A. (0-2)	
Mississippi State	L	3-1
Georgia	L	2-
1979 - STARKVILLE, MIS	S (2-2)	
LSU)3. (2-2) L	2-
Kentucky	W	7-
LSU	W	5-
Mississippi State	L	11-1
1980 - GAINESVILLE, FL	A. (0-2)	
Ole Miss	L	2-
Vanderbilt	L	7-1
1981 - STARKVILLE, MIS	S. (3-N)	
Alabama	W W	3-
Mississippi State	W	8-
Kentucky	W	11-
1982 - GAINESVILLE, FL	A. (3-1)	
Alabama	N. (3-1)	7-
Ole Miss	W	8-
Tennessee	L	7-1
Tennessee	W	9-
1983 - STARKVILLE, MIS	SS. (0-2)	
Alabama	L	2-1
Mississippi State	L	3-
1984 - GAINESVILLE, FL	A. (3-1)	
Alabama	W	5-
Tennessee		
	W	
Tennessee Tennessee 1985 - BATON ROUGE, L	L W	2-: 3-
Tennessee Tennessee 1985 - BATON ROUGE, L Mississippi State LSU	L W A. (1-2) L W	2- 3- 3- 5-
Tennessee Tennessee 1985 - BATON ROUGE, L Mississippi State LSU Georgia	A. (1-2)	2- 3- 3- 5-
Tennessee Tennessee 1985 - BATON ROUGE, L Mississippi State LSU Georgia 1987 - ATHENS, GA. (0-2	A. (1-2) W L	2 3- 3-1 5 8-1
Tennessee Tennessee 1985 - BATON ROUGE, L Mississippi State LSU Georgia 1987 - ATHENS, GA. (0-2) Kentucky	L W A. (1-2) L W L	2- 3- 3- 5- 8-!
Tennessee Tennessee 1985 - BATON ROUGE, L Mississippi State LSU Georgia 1987 - ATHENS, GA. (0-2 Kentucky Mississippi State	A. (1-2) W L 2)	2- 3- 3- 5- 8-!
Tennessee Tennessee 1985 - BATON ROUGE, L Mississippi State LSU Georgia 1987 - ATHENS, GA. (0-2 Kentucky Mississippi State	A. (1-2) U W L 2) L 55. (4-1)	2- 3- 3- 5- 8-!
Tennessee Tennessee 1985 - BATON ROUGE, L Mississippi State LSU Georgia 1987 - ATHENS, GA. (0-2 Kentucky Mississippi State 1988 - STARKVILLE, MIS Georgia	L W A. (1-2) L W L C C C C C C C C C C C C C C C C C	2- 3- 3- 5- 8-!
Tennessee Tennessee 1985 - BATON ROUGE, L Mississippi State LSU Georgia 1987 - ATHENS, GA. (0-2) Kentucky Mississippi State 1988 - STARKVILLE, MIS Georgia Auburn	L W A. (1-2) L W L 2) L L 55S. (4-1) L W	2- 3- 3- 5- 8- 4- 4-
Tennessee Tennessee 1985 - BATON ROUGE, L Mississippi State LSU Georgia 1987 - ATHENS, GA. (0-2) Kentucky Mississippi State 1988 - STARKVILLE, MIS Georgia Auburn LSU	L W A. (1-2) L W L C C C C C C C C C C C C C C C C C	2- 3- 3- 5- 8- 4- 4- 4-
Tennessee Tennessee 1985 - BATON ROUGE, L Mississippi State LSU Georgia 1987 - ATHENS, GA. (0-2 Kentucky Mississippi State 1988 - STARKVILLE, MIS Georgia Auburn LSU Mississippi State	L W A. (1-2) L W L 2) L 2) L U 55S. (4-1) U W W	2- 3- 5- 8- 4- 4- 4- 3-1- 3-1- 3-1-
Tennessee Tennessee 1985 - BATON ROUGE, L Mississippi State LSU Georgia 1987 - ATHENS, GA. (O-2 Kentucky Mississippi State 1988 - STARKVILLE, MIS Georgia Auburn LSU Mississippi State Mississippi State Mississippi State	L W A. (1-2) L W L 2) L U SS. (4-1) W W W W	2- 3- 5- 8- 4- 4- 4- 3-1- 3-1- 3-1-
Tennessee Tennessee 1985 - BATON ROUGE, L Mississippi State LSU Georgia 1987 - ATHENS, GA. (0-2) Kentucky Mississippi State 1988 - STARKVILLE, MIS Georgia Auburn LSU Mississippi State Mississippi State 1989 - GAINESVILLE, FL	A. (1-2) W	2- 3- 5- 8-! 4- 4- 7- 3-5-
Tennessee Tennessee 1985 - BATON ROUGE, L Mississippi State LSU Georgia 1987 - ATHENS, GA. (0-2 Kentucky Mississippi State	L W A. (1-2) L W L 2) L U SS. (4-1) W W W W	2- 3-1 5 8-! 4- 4- 4- 7- 3- 5
Tennessee Tennessee 1985 - BATON ROUGE, L Mississippi State LSU Georgia 1987 - ATHENS, GA. (0-2 Kentucky Mississippi State 1988 - STARKVILLE, MIS Georgia Auburn LSU Mississippi State 1989 - GAINESVILLE, FL Alabama LSU	L W A. (1-2) L W L 2) L 55. (4-1) W W W W W W W W W W W U	2 3 3 5 8- 4- 4- 7- 7- 7- 7- 7- 8 8 8 8 8
Tennessee Tennessee 1985 - BATON ROUGE, L Mississippi State LSU Georgia 1987 - ATHENS, GA. (0-2) Kentucky Mississippi State 1988 - STARKVILLE, MIS Georgia Auburn LSU Mississippi State 1989 - GAINESVILLE, FL Alabama	L W A. (1-2) L W L 2) L SS. (4-1) W W W A. (2-2) W W	2 3 3 5 8- 4- 4- 7- 7- 7- 7- 7- 8 8 8 8 8
Tennessee Tennessee 1985 - BATON ROUGE, L Mississippi State LSU Georgia 1987 - ATHENS, GA. (0-2) Kentucky Mississippi State 1988 - STARKVILLE, MIS Georgia Auburn LSU Mississippi State 1989 - GAINESVILLE, FL Alabama LSU Auburn Georgia	A. (1-2) L W L 2) L W L SS. (4-1) W W W W W A. (2-2) W W L L	2-2-3-3-3-3-3-3-3-3-3-3-3-3-3-3-3-3-3-3
Tennessee Tennessee 1985 - BATON ROUGE, L Mississippi State LSU Georgia 1987 - ATHENS, GA. (0-2) Kentucky Mississippi State 1988 - STARKVILLE, MIS Georgia Auburn LSU Mississippi State 1989 - GAINESVILLE, FL Alabama LSU Auburn Georgia 1990 - HOOVER, ALA. (1	A. (1-2) L W L 2) L W L SS. (4-1) W W W W W A. (2-2) W W L L	2 3 3 3 3 3 3 3 3 3
Tennessee Tennessee 1985 - BATON ROUGE, L Mississippi State LSU Georgia 1987 - ATHENS, GA. (0-2) Kentucky Mississippi State 1988 - STARKVILLE, MIS Georgia Auburn LSU Mississippi State 1989 - GAINESVILLE, FL Alabama LSU Auburn Georgia 1990 - HOOVER, ALA. (1 LSU Georgia	A. (1-2) W L 2) L W U L 2) A. (2-2) W W U L C-2) L W W W W U L W W W W W W W W W W W W	2 3 3 3 3 3 3 3 3 3
Tennessee Tennessee 1985 - BATON ROUGE, L Mississippi State LSU Georgia 1987 - ATHENS, GA. (0-2) Kentucky Mississippi State 1988 - STARKVILLE, MIS Georgia Auburn LSU Mississippi State 1989 - GAINESVILLE, FL Alabama LSU Auburn Georgia 1990 - HOOVER, ALA. (1 LSU Georgia	A. (1-2) W L 2) L W U L SS. (4-1) W W W W W L L L -2)	2 3 3 3 3 3 3 3 3 3
Tennessee Tennessee Tennessee 1985 - BATON ROUGE, L Mississippi State LSU Georgia 1987 - ATHENS, GA. (0-2) Kentucky Mississippi State 1988 - STARKVILLE, MIS Georgia Auburn LSU Mississippi State 1989 - GAINESVILLE, FL Alabama LSU Auburn Georgia 1990 - HOOVER, ALA. (1 LSU Georgia Mississippi State	A. (1-2) L W L 2) L W U L 2) A. (2-2) W W U L C C C C C C C C C C C C C C C C C C	2 3 3 3 3 3 3 3 3 3
Tennessee Tennessee 1985 - BATON ROUGE, L Mississippi State LSU Georgia 1987 - ATHENS, GA. (O-2) Kentucky Mississippi State 1988 - STARKVILLE, MIS Georgia Auburn LSU Mississippi State 1989 - GAINESVILLE, FL Alabama LSU Auburn Georgia 1990 - HOOVER, ALA. (1 LSU Georgia Mississippi State 1990 - HOOVER, ALA. (1 LSU Georgia Mississippi State	A. (1-2) L W L 2) L W U L 2) A. (2-2) W W U L C C C C C C C C C C C C C C C C C C	2 3 3 3 3 3 3 3 3 3
Tennessee Tennessee 1985 - BATON ROUGE, L Mississippi State LSU Georgia 1987 - ATHENS, GA. (O-2) Kentucky Mississippi State 1988 - STARKVILLE, MIS Georgia Auburn LSU Mississippi State 1989 - GAINESVILLE, FL Alabama LSU Auburn Georgia 1990 - HOOVER, ALA. (1 LSU Georgia Mississippi State 1990 - HOOVER, ALA. (1 LSU Georgia Mississippi State	A. (1-2) W	2 3- 3- 3 5 8- 4- 4- 7- 7- 7- 7- 1-1 1-1 4- 6- 2- 8- 4- 4- 4- 4- 6- 4- 4- 4- 4- 4- 4- 4- 4- 4- 4- 4- 4- 4-
Tennessee Tennessee Tennessee 1985 - BATON ROUGE, L Mississippi State LSU Georgia 1987 - ATHENS, GA. (O-2) Kentucky Mississippi State 1988 - STARKVILLE, MIS Georgia Auburn LSU Mississippi State 1989 - GAINESVILLE, FL Alabama LSU Auburn Georgia 1990 - HOOVER, ALA. (1 LSU Georgia Mississippi State 1991 - BATON ROUGE, L Auburn Auburn Auburn Mississippi State	A. (1-2) L W L 2) L W L SS. (4-1) W W W W W L L L L -2) L W A. (2-2) W W A. (4-0) W W W W W W W W W W W W W W W W W W W	2 3 3 3 5 8 4- 4 4 4 6 2 8 4 4 7-7- 7 7 7 7 7 8 8 4 7 7 7 7 7 7 7 7 8 8
Tennessee Tennessee Tennessee 1985 - BATON ROUGE, L Mississippi State LSU Georgia 1987 - ATHENS, GA. (O-2) Kentucky Mississippi State 1988 - STARKVILLE, MIS Georgia Auburn LSU Mississippi State 1989 - GAINESVILLE, FL Alabama LSU Auburn Georgia 1990 - HOOVER, ALA. (1 LSU Georgia Mississippi State 1991 - BATON ROUGE, L Auburn Alabama LSU	A. (1-2) W	2 3 3 3 5 8 4- 4 4 4 6 2 8 4 4 7-7- 7 7 7 7 7 8 8 4 7 7 7 7 7 7 7 7 8 8
Tennessee Tennessee 1985 - BATON ROUGE, L Mississippi State LSU Georgia 1987 - ATHENS, GA. (O-2 Kentucky Mississippi State 1988 - STARKVILLE, MIS Georgia Auburn LSU Mississippi State 1989 - GAINESVILLE, FL Alabama LSU Auburn Georgia 1990 - HOOVER, ALA. (1 LSU Georgia Mississippi State 1990 - HOOVER, ALA. (1 LSU Georgia Mississippi State 1991 - BATON ROUGE, L Auburn Alabama LSU	A. (1-2) W	2 3 3 3 3 3 3 3 3 3
Tennessee Tennessee Tennessee 1985 - BATON ROUGE, L Mississippi State LSU Georgia 1987 - ATHENS, GA. (O-2) Kentucky Mississippi State 1988 - STARKVILLE, MIS Georgia Auburn LSU Mississippi State 1989 - GAINESVILLE, FL Alabama LSU Auburn Georgia 1990 - HOOVER, ALA. (1 LSU Georgia Mississippi State 1991 - BATON ROUGE, L Auburn Auburn LSU Mississippi State 1991 - BATON ROUGE, L Auburn Alabama LSU	A. (1-2) L W L 2) L SS. (4-1) W W W W W C L L L -2) L W W W W W W W W W W W W W W W W W W	2 3 3 3 3 3 3 3 3 3
Tennessee Tennessee Tennessee 1985 - BATON ROUGE, L Mississippi State LSU Georgia 1987 - ATHENS, GA. (O-2) Kentucky Mississippi State 1988 - STARKVILLE, MIS Georgia Auburn LSU Mississippi State 1989 - GAINESVILLE, FL ALBUM ALBUM ALBUM ALBUM Georgia Mississippi State 1990 - HOOVER, ALA. (1 LSU Georgia Mississippi State 1990 - HOOVER, ALA. (1 LSU Georgia Mississippi State 1991 - BATON ROUGE, L Auburn Alabama LSU	A. (1-2) W	10-0 2-2 3-3 3-3 3-3 3-3 3-3 3-3 3-3 3-3 3-3

JRNAMENT		
1993 - COLUMBIA, S.C. (0-2)		
Kentucky Georgia	L	1-7 0-5
1994 - LEXINGTON, KY. (0-2)		
Georgia	L	3-4 (10)
Vanderbilt	L	7-15
1995 - KNOXVILLE, TENN. (O	-2)	
<u>Georgia</u> Vanderbilt	L	4-6 2-4
1996 - HOOVER, ALA. (3-2) Mississippi State	W	6-5
LSU	W	6-2
Alabama Alabama	W	7-3 5-10
Alabama	L	5-15
1997 - COLUMBUS, GA. (2-2)		
Tennessee	W	7-6 (10)
Alabama Auburn	L W	6-13 17-5
Alabama	L	3-6
1998 - HOOVER, ALA. (1-2)		
Kentucky	W	6-4
<u>Auburn</u> Alabama	<u> </u>	4-6 2-3
2000 - HOOVER, ALA. (3-1)		
Auburn	W	7-2
Kentucky	W	8-7
South Carolina LSU	W	12-4 6-9
		0 3
2001 - HOOVER, ALA. (1-2) LSU	L	0-10
Tennessee	W	9-3
Ole Miss	L	6-7
2002 - HOOVER, ALA. (3-2)		
Georgia Alabama	W	7-2 4-7
Mississippi State	W	5-0
Alabama	W L	7-4 9-11
Alabama		9-11
2004 - HOOVER, ALA. (2-2)	W	Γ 4 (10)
LSU Vanderbilt	L	5-4 (10) 0-3
Georgia	W	7-0
Vanderbilt	L	5-6 (12)
2005 - HOOVER, ALA. (2-2)	W	
Arkansas Ole Miss	W	9-8 10-7
Ole Miss	L	1-14 (7)
Ole Miss	L	2-4
2007 - HOOVER, ALA. (1-2)		2 4 (42)
South Carolina Alabama	L W	3-4 (12) 3-2
South Carolina	L	3-5
2008 - HOOVER, ALA. (0-2)		
Vanderbilt	L	3-7
South Carolina	L	3-11
2009 - HOOVER, ALA. (1-2)		
Arkansas Ole Miss	L W	5-8 12-2 (8)
Arkansas	L	7-10
2010 - HOOVER, ALA. (2-2)		
LSU	L	6-10
Arkansas Vanderbilt	W	5-4 5-2
randcibilt	V V	D=Z

Alabama

Mississippi State	4-1) W	7-5
Alabama	W	6-0
Georgia	L	3-4
Georgia	W	3-2
Vanderbilt	W	5-0
2012 - HOOVER, ALA. (
Auburn	W	6-1
Vanderbilt South Carolina	L W	1-2 7-2
Vanderbilt	L	6-8
2013 - HOOVER, ALA. (0-1)	
Texas A&M	L L	3-6
2014 – HOOVER ALA. (3-2)	
Kentucky	L	2-4
South Carolina	W	7-2
Mississippi State	W	5-1
Kentucky	W	6-5
LSU	L	0-2
2015 - HOOVER ALA. (•	
Arkansas	L W	6-7
Auburn Arkansas	W	10-0 (7)
LSU	W	2-
Vanderbilt	W	7-3
2016 – HOOVER ALA. (3-2)	
LSU	, <u>, </u>	3-5 (14)
Alabama	W	5-4
Mississippi State	W	12-2 (7)
LSU	W	1-0
Texas A&M	L	5-12
2017 - HOOVER ALA. (2-1)	
Auburn	W	5-4
Mississippi State	W	12-3
Arkansas	L	0-16
FLORIDA SEC TOURNA	MENT HISTOR	Y
Appearances: 37 Titles: 7 (1981, 1982, 1984, 1988 Runner-up Finishes: 7 (1977, 19 2016)		00, 2014,
FLORIDA VERSUS SEC	OURNAMENT	
OPPONENTS		

Opponent (Last Meeting)	W-L	
Alabama (2016)	10-9	
Arkansas (2017)	3-4	
Auburn (2017)	8-2	
Georgia (2011)	5-8	
Kentucky (2014)	5-3	
LSU (2016)	11-8	
Ole Miss (2009)	4-6	
Mississippi State (2017)	10-6	
South Carolina (2014)	3-4	
Tennessee (2001)	5-2	
Texas A&M (2016)	0-2	
Vanderbilt (2015)	3-8	
Total (37 appearances):	67-62 (.519)	

SEC REGULAR-SEASON CHAMPIONS

· cui	reum	
1933	Georgia	8-1
1934	Alabama	14-2
1935	Alabama	19-2
1936	Alabama	7-3
1937	Auburn	8-1
1938	Alabama	10-1
1939	LSU	10-2
1940	Alabama	12-1
1941	Alabama	13-2

1942	Alabama	9-1
1943	LSU	11-3
1944	No season	
1945 1946	No season LSU	11-3
1947	Alabama	11-3
1948	Mississippi State	12-5
1949	Mississippi State	13-3
1950	Alabama	13-4
1951 1952	Tennessee FLORIDA	16-1 12-2
1953	Georgia	12-3
1954	Georgia	11-4
1955	Alabama	12-2
1956	FLORIDA	13-3
1957 1958	Georgia Tech Auburn	13-3 12-3
1959	Ole Miss	10-3
1960	Ole Miss	12-2
1961	LSU	11-4
1962	FLORIDA	14-3
1963 1964	Auburn Ole Miss	15-3 11-1
1965	Mississippi State	11-4
1966	Mississippi State	11-4
1967	Auburn	15-2
1968	Alabama	10-8
1969 1970	Ole Miss	11-5 11-4
1970	Mississippi State Mississippi State	13-5
1972	Ole Miss	15-3
1973	Vanderbilt	11-5
1974	Vanderbilt	11-4
1975	LSU	19-3
1976 1977	Auburn Ole Miss	12-7 15-9
1978	Auburn	15-8
1979	Mississippi State	17-2
1980	Vanderbilt	13-9
1981	FLORIDA	16-7
1982 1983	FLORIDA Alabama	14-8 14-7
1984	FLORIDA	18-4
1985	Mississippi State	16-8
1986	LSU	22-5
1987	Mississippi State	13-13
1988 1989	FLORIDA Mississippi State	21-6 20-5
1990	LSU	20-7
1991	LSU	19-7
1992	LSU	18-6
1993 1994	LSU Tennessee	18-8-1 24-5
1994	Tennessee	22-8
1996	FLORIDA	20-10
	LSU	20-10
	Alabama	20-10
1997 1998	LSU Florida	22-7 21-8
1999	Arkansas	21-8
2000	South Carolina	25-5
2001	Georgia	20-10
2002	South Carolina	21-8
2003	LSU	20-9-1
2004	Georgia Arkansas	19-11 19-11
2005	FLORIDA	20-10
2006	Alabama	20-10
	Kentucky	20-10
2007	Vanderbilt	22-8
2008 2009	Georgia LSU	20-9-1 20-10
2003	Ole Miss	20-10
	FLORIDA	22-8
2010	ILUNIDA	
	FLORIDA	22-8
2010 2011	FLORIDA South Carolina	22-8 22-8
2011	FLORIDA South Carolina Vanderbilt	22-8 22-8 22-8
2011	FLORIDA South Carolina Vanderbilt LSU	22-8 22-8 22-8 19-11
2011	FLORIDA South Carolina Vanderbilt	22-8 22-8 22-8 19-11 26-3
2011 2012 2013 2014	FLORIDA South Carolina Vanderbilt LSU Vanderbilt	22-8 22-8 22-8 19-11
2 011 2012 2013	FLORIDA South Carolina Vanderbilt LSU Vanderbilt FLORIDA	22-8 22-8 22-8 19-11 26-3 21-9

FLORIDA'S SEC TOURNAMENT RECORDS

BATTING

INDIVIDUAL

Most At-Bats, Game: 7, Dalton Guthrie vs. LSU, 14-inning game (5/25/16)

Most At Bats, Series: 25, David Eckstein, 1996 Most At Bats, Career: 61, Preston Tucker, 2009-12 Most Runs, Game: 4, Brad Wilkerson vs. Auburn (5/17/97)

Most Runs, Series: 7, Josh Tobias (2015), Brad Wilkerson (1997), John Tamargo (1996), Dave Majeski (1991) & Javier Ortiz (1982)

Most Runs, Career: 13, Nolan Fontana (2010-12), Dave Majeski (1989-92) & Mike Stanley (1982-85)

Most Hits, Game: 5, Derek Nicholson vs. Alabama (5/17/97) Most Hits, Series: 11, Ryan Shealy (23 at bats), 2002 Most Hits. Career: 21. Dave Maieski. 1989-92 Most Walks, Game: 4, Mike Stanley vs. Alabama (5/14/82) Most Walks, Series: 9, Albie Scoggins, 1982 Most Walks, Career: 13, Brad Wilkerson, 1996-98

Most Doubles, Game: 2, 12x, last by Danny Reyes vs. Alabama (5/26/16)

Most Doubles, Series: 4. Brian Reimsnyder, 1988 Most Doubles, Career: 6, Mark Ellis, 1996-98

Most Triples, Game: 1, 14x, last by II Schwarz vs. Mississippi State (5/27/16)

Most Triples, Series: 2, Rob Teegarden, 1979

Most Triples, Career: 2, Matt Siegel (1998-2001) & Rob Teegarden (1978-79)

Most Home Runs, Game: 2, Jonathan Pigott vs. Ole Miss (5/21/09) & Brent Killen vs. Georgia (5/14/92)

Most Home Runs, Series: 3, Jonathan Pigott, 2009 & Chuck Hazzard, 1996

Most Home Runs, Career: 3, Jonathan Pigott, 2007-10, Chuck Hazzard, 1995-98, Mike Stanley, 1982-85 Most RBI, Game: 6, Derek Nicholson vs. Auburn (5/17/97) & Brent Killen vs. Georgia (5/14/92)

Most RBI, Series: 9, Ben Harrison, 2002

Most RBI, Career: 13, Preston Tucker, 2009-12 & Mike Stanley, 1982-85

Most Stolen Bases, Game: 3, Jonathan Tucker vs. Vanderbilt (5/27/04); David Eckstein vs. Vanderbilt (5/19/95);

Jim Watkins vs. Georgia (5/13/78) & Roger Holt vs. Ole Miss (5/14/77)

Most Stolen Bases, Series: 6, Daniel Pigott, 2011 Most Stolen Bases, Career: 9, Daniel Pigott, 2009-12

Most Total Bases, Game: 13, Brent Killen (2 HR, 13B, 12B) vs. Georgia (5/14/92)

TEAM

Most At Bats, Game: 46, vs. LSU, 14-inning game (5/25/16)

Most At Bats, Series: 184, 1996 Most Runs, Game: 17 vs. Auburn (5/17/97) Most Runs, Series: 36, 2015

Most Hits, Game: 19, vs. Alabama (5/25/02) & Auburn (5/17/97)

Most Hits, Series: 57, 2015 (5 games, 169 at bats) Most Walks, Game: 11 vs. Auburn (5/17/97) Most Walks, Series: 41, 1982

Most Doubles, Game: 6 vs. Auburn, 5/17/97 **Most Doubles, Series:** 11, 2016, 1997 Most Triples, Game: 2, 4x, last vs. LSU (5/21/00)

Most Triples, Series: 8, 1979

Most Home Runs, Game: 3 vs. Ole Miss (5/21/09) & Mississippi State (5/15/87)

Most Home Runs, Series: 6, 1996 Most RBI. Game: 15 vs. Auburn (5/17/97)

Most RBI, Series: 32, 2015 Most Total Bases, Game: 33 vs. Auburn (5/17/97) Most Stolen Bases, Game: 6 vs. Ole Miss (5/14/77) Most Stolen Bases, Series: 11, 2001 & 2011



Daniel Pigott was tabbed the Most Valuable Player of the 2011 SEC Tourney after going 7-for-12 (.583) in four games with six runs and six stalen hases in six attemnts

PITCHING

INDIVIDUAL

Most Appearances, Series: 4, Kirby Snead, 2016 & John Pricher, 1991 Most Appearances, Career: 9, Kirby Snead, 2014-16 & Greg Larson, 2009-12

Most Games Started, Series: 2, Marc Valdes (1991), Rich Bombard (1982), Chuck Dale (1979), Ross Baumgarten (1977)

Most Games Started, Career: 4, Marc Valdes, 1991-93

Most Innings Pitched, Game: 9.1, Rob Bonanno vs. Georgia (5/19/94) & Jeff Gidcumb vs. Auburn (5/13/89)

Most Innings Pitched, Series: 18.0, Rich Bombard, 1982 Most Innings Pitched, Career: 27.0, Rich Bombard, 1981-82 Most Strikeouts, Game: 15, Rob Bonanno vs. Georgia (5/19/94) Most Strikeouts, Series: 15. Rob Bonanno, 1994 Most Strikeouts, Career: 34, Rich Bombard, 1981-82 Most Wins. Series: 2. Rich Bombard. 1982 Most Wins, Career: 3 Rich Rombard 1981-82

Most Saves, Series: 2, Shaun Anderson, 2016, Austin Maddox, 2011 & John Pricher, 1991 Most Saves, Career: 2, Shaun Anderson, 2014-16, Austin Maddox, 2010-12 & John Pricher, 1989-92

Fewest Hits Allowed Game (9.0 IP): 3, Connor Falkenbach vs. Georgia (5/28/04)

Most Hits Allowed, Game: 13, Josh Fogg vs. Alabama (5/18/96), Marc Valdes vs. Kentucky (5/20/93) & Rich Bombard vs. Kentucky

(5/18/91)

Most Hits Allowed, Series: 19, Rich Bombard, 1982

Most Hits Allowed, Career: 32, Marc Valdes (1991-93) & Rich Bombard (1981-82) Most Earned Runs Allowed, Game: 10, Michael Gray vs. Alabama (5/16/97) Most Earned Runs Allowed, Series: 10, Michael Gray, 1997 Most Earned Runs Allowed, Career: 16, Darren McClellan, 1993-95

Lowest ERA, Series (at least 6 IP): 0.00, Dane Dunning (6.0 IP, 2016), Scott Moss (6.0 IP, 2016), Taylor Lewis (8.0 IP, 2015); A.J. Puk (7.0 IP, 2015); Kirby Snead (6.1 IP, 2014); Karsten Whitson (6.0 IP, 2014); Hudson Randall (8.0 IP, 2011); Kyle Mullaney (6.0 IP, 2007); Connor Falkenbach (9.0 IP, 2004); Keith Ramsey (9.0 IP, 2002); Rob Bonnano (7.0 IP, 1992); Eugene Fischer (9.0 IP, 1984); John Stamper (6.2 IP. 1977)

Highest ERA, Series (at least 6 IP): 12.16, Jacob Roll, 1996

Fewest Walks Allowed, Series (at least 6 IP): 0, Dane Dunning (6.0 IP, 2016), Scott Moss (6.0 IP, 2016), Logan Shore (7.2 IP, 2015); Brian Johnson (9.0 IP, 2012); Bryan Augenstein (9.0 IP, 2007); Connor Falkenbach (9.0 IP, 2004); Nick Krsnich (9.0 IP, 1982) & Ross

Baumgarten (17.1 IP, 1977)

Complete Games (26): Alex Faedo vs. Mississippi State - 7 inn. (5/27/16)A.J. Puk vs. Arkansas (5/22/15); Brian Johnson vs. South Carolina (5/25/12); Bryan Augenstein vs. Alabama (5/24/07); Connor Falkenbach vs. Georgia (5/28/04); Tommy Boss vs. Vanderbilt (5/27/04); Keith Ramsey vs. Mississippi State (5/24/02); Jimmy Ramshaw vs. Georgia (5/22/02); Matt McClendon vs. Auburn (5/17/97); Sergio Rodriguez vs. LSU (5/17/96); Rob Bonanno vs. Georgia (5/21/93); Jeff Gidcumb vs. Mississippi State (5/15/88); Ken Sebree vs. Kentucky (5/14/87); Jeff Fischer vs. LSU (5/11/85); Jeff Fischer vs. Tennessee (5/14/84); Russ Kibler vs. Alabama (5/11/84); Rich Bombard vs. Tennessee (5/17/82); Rich Bombard vs. Alabama (5/14/82); Nick Krsnich vs. Ole Miss (5/15/82); Rich Bombard vs. Kentucky, (5/18/81); Randy O'Neal vs. Mississippi State (5/16/81); Larry Mikesell vs. Alabama (5/15/81); Larry Mikesell vs. Ole Miss (5/10/80); Kerry Kellogg vs. LSU (5/14/79); Pete Teixeira vs. Kentucky (5/13/79); Ross Baumgarten vs. Ole Miss (5/13/77)

TEAM

Most Innings Pitched, Game: 14.0, vs. LSU (5/25/16) Most Innings Pitched, Series: 47.0, 2016 Most Hits Allowed, Game: 20, vs. Georgia (5/14/89)

Fewest Hits Allowed, Game: 3, vs. Arkansas (5/22/15), Georgia (5/28/04) & LSU (5/15/92, 5/14/79)

Most Hits Allowed, Series: 53, 1996 Fewest Hits Allowed, Series: 18, 1987

Most Runs Allowed, Game: 16, 2x, vs. Georgia (5/14/89) and vs. Arkansas (5/27/17)

Fewest Runs Allowed, Game: 0, vs. LSU (5/28/16), vs. Arkansas (5/22/15), Vanderbilt (5/29/11), Alabama (5/26/11), Georgia

(5/28/04), Mississippi State (5/24/02) & Auburn (5/13/92) Most Strikeouts, Game: 15, vs. Georgia (5/19/94) Fewest Strikeouts, Game: 0, vs. Alabama (5/15/82) Most Strikeouts, Series: 46, 2015 Fewest Strikeouts, Series: 4, 1978

Most Walks Allowed, Game: 12, vs. LSU (5/17/92) & South Carolina (5/16/92)

Fewest Walks Allowed, Game: 0, vs. LSU (5/28/16), vs. Mississippi State (5/23/14), South Carolina (5/12/12), Alabama (5/24/07 & 5/25/02), Ole Miss (5/15/92 & 5/13/77), Auburn (5/13/92)

Most Walks Allowed, Series: 35, 1992 Most Wins, Series: 4, 1988, 1991, 2011, 2015 Most Saves, Series: 3, 1991



Left-hander Brian Johnson tossed the only complete game of his career to oust South Carolina from the 2012 SEC Tournament.

GATORS IN THE NCAA TOURNAMENT



Reliever Connor Falkenbach let out a victory yell after Matt LaPorta recorded the final out of the 2005 NCAA Super Regional, sending the Gators to the College World Series for the first time in seven years.

FLORIDA NCAA TOURNAMENT HISTORY

NCAA Tournament Record: 108-72 (.600)
College World Series Appearances: 11
Est College World Series Finish: Champions, 2017
College World Series Record: 19-22 (.463)
NCAA Super Regional Appearances: 9
NCAA Super Regional Titles: 7
NCAA Super Regional Record: 14-7 (.667)
NCAA Regional Appearances: 33
NCAA Regional Titles: 13
NCAA Regional Record: 75-43 (.636)

COLLEGE WORLD SERIES

(Johnny Rosenblatt Stadium, Omaha, Neb.)


1988 (1-2, TIED FOR 5TH)

TTICITED STUTE	L .	1 2
California	W	6-5
Arizona State	L	1-10
1991 (2-2, TIED FO	OR 3RD)	
LSU	L	1-8
Florido Ctoto	\A/	г о

LSU	L	1-8
Florida State	W	5-0
Fresno State	W	2-1
LSU	L	8-19

1996 (2-2, TIED FOR 3RD)

Florida State	W	5-2
LSU	L	4-9
Florida State	W	6-3
LSU	L	1-2



Josh Fogg, who led the nation in ERA for most of the season, tied the Gators' single-season mark with his 13th save in the NCAA East Regional triumph over Monmouth on May 21, 1998.

1998 (0-2, TIED FOR 7TH)

mississiphi state	L	13-14
Southern California	L	10-12 (11)
2005 (3-3, SECOND)		
Tennessee	W	6-4
Nebraska	W	7-4
Arizona State	L	1-6
Arizona State	W	6-3

CWS CHAMPIONSHIP FINALS		
Texas	L	2-4
Texas	L	2-6

2010 (0-2, TIED FOR 7TH)			
UCLA	L	3-11	
Florida State	L	5-8	

(TD Ameritrade Park Omaha, Omaha, Neb.)

2011 (3-2, SECOND)

CWS CHAMPIONSHIP FINALS				
Vanderbilt	W	6-4		
Vanderbilt	W	3-1		
lexas	VV	8-4		

South Carolina

South Carolina	L	2-5
2012 (0-2 TI	EN END 7TH)	

1-2 (11)

3-7

4-5

2015 (3-2, TIED FOR 3RD)

South Carolina

Kent State

Miami (FL)	W	15-3
Virginia	L	0-1
Miami (FL)	W	10-2
Virginia	W	10-5
Virginia		4-5

2016 (0-2, TIED FOR 7TH)

Coastal Carolina	L	1-2
Texas Tech	L	2-3

2017 (5-1, CHAMPIONS)

TCU	W	3-0
Louisville	W	5-1
TCU	L	2-9
TCU	W	3-0

CWS CHAMPIONSHIP FINALS

LSU	W	4-3
LSU	W	6-1

1958 - NCAA DISTRICT III TOURNAMENT (GASTONIA, N.C.)

Clemson	W	8-6
Florida State	W	2-1
Clemson	L	14-15
Clemson	I	1-3

1960 – NCAA DISTRICT III TOURNAMENT (GASTONIA, N.C)

The Citadel	L	2-4 (6)
Florida Southern	W	5-0 (6)
The Citadel	W	4-1
North Carolina	1	5-7

1962 – NCAA DISTRICT III TOURNAMENT (GASTONIA, N.C)

Florida State	W	1-0
Wake Forest	L	1-7
Florida State	L	1-3 (5)

1977 – NCAA MIDEAST REGIONAL (4TH SEED, MINNEAPOLIS, MINN.)

Minnesota	L	0-7
Virginia Tech	W	9-4
Central Michigan	W	13-11
Minnesota		1-5

1979 – NCAA EAST REGIONAL (4TH SEED, TALLAHASSEE, FLA.)

Florida State	W	9-5
Arkansas	L	1-9
George Washington	W	12-7
Delaware	L	5-7

1981 – NCAA SOUTH REGIONAL (CORAL GABLES, FLA.)

Florida State	L	1-5
Missouri	W	7-3
Middle Tennessee State	W	7-4 (10)
Florida State	W	5-4
Miami (Fla.)	L	6-8

1982 – NCAA ATLANTIC REGIONAL (CORAL GABLES, FLA.)

USF	L	0-8
Stetson	L	4-5

1984 – NCAA SOUTH I REGIONAL (2ND SEED, TALLAHASSEE, FLA.)

Miami (Fla.)	L	5-6
South Alabama	L	4-7

1985 – NCAA ATLANTIC REGIONAL (2ND SEED, CORAL GABLES, FLA.)

L	1-14
W	14-4
W	15-2
W	8-1
L	9-12
	W

1988 – NCAA EAST REGIONAL (1ST SEED. TALLAHASSEE, FLA.)

(151 SEED, TALEATIASSEE, TEA.)		
George Mason	W	7-0
N.C. State	L	3-13
Tulane	W	9-5
Florida State	W	9-3
Stetson	W	8-0

1989 – NCAA EAST REGIONAL (2ND SEED, GAINESVILLE, FLA.)

(LIND SEED) CAMEDITIEE, I LAND		
East Carolina	W	11-6
UCF	L	7-10
Miami (Fla.)	L	1-9

1991 – NCAA EAST REGIONAL (1ST SEED, GAINESVILLE, FLA.)

Furman	W	2-0
Jacksonville	W	3-0
N.C. State	W	9-4
N.C. State	W	3-2 (10)

1992 – NCAA EAST REGIONAL (1ST SEED, GAINESVILLE, FLA.)

(15. 5225) GAMESTIZZZ, 127.17				
Rider	W	6-1		
California	L	3-4 (10)		
Texas A&M	1	5-6		

1994 – NCAA ATLANTIC I REGIONAL (2ND SEED, CORAL GABLES, FLA.)

West Virginia	W	8-7
Minnesota	L	2-12
West Virginia	W	12-8
Minnesota	W	4-1
Miami (Fla.)	L	6-10

1996 – NCAA EAST REGIONAL (1ST SEED, GAINESVILLE, FLA.)

Bucknell	W	7-0
N.C. State	W	12-9
USF	W	6-4 (13)
Massachusetts	W	12-2

1997 - NCAA ATLANTIC REGIONAL (2ND SEED. CORAL GABLES. FLA.)

(=::= ====, :=:::,			
St. John's	W	4-3	
Arizona State	L	2-3	
Richmond	W	16-2	
Miami (Fla.)	L	5-6 (11)	



Mario Garza batted a scorching .737 (14-of-19) with 12 RBI and scored 12 runs in leading the Gators to the championship game of the 2003 NCAA Corol Gables Regional.

GATORS IN THE NCAA TOURNAMENT



On his way to All-SEC, All-South Region and All-SEC Tourney honors, third baseman Pat Osborn led the league with a 414 batting average and helped the Gators reach the 2002 NCAA Gainesville Regional championship game.

1998 – NCAA SOUTH I REGIONAL (1ST SEED, GAINESVILLE, FLA.)

Monmouth	W	12-8
Baylor	L	5-10
Richmond	W	15-3
Wake Forest	W	12-9
Illinois	W	7-6 (11)

2000 – NCAA WACO REGIONAL (2ND SEED, WACO, TEXAS)

San Jose State	L	1-4
Baylor	W	10-1
Texas State	W	14-0
San Jose State	W	8-7
San Jose State	L	1-3

2001 – NCAA CORAL GABLES REGIONAL (2ND SEED, CORAL GABLES, FLA.)

Stetson	W	9-8
Miami (Fla.)	L	2-6
Stetson	L	3-6

2002 – NCAA GAINESVILLE REGIONAL (1ST SEED, GAINESVILLE, FLA.)

Bethune-Cookman	W	13-1
Miami (Fla.)	L	2-7
Bethune-Cookman	W	21-10
Miami (Fla.)	W	11-10 (10)
Miami (Fla.)	L	7-8

2003 – NCAA CORAL GABLES REGIONAL (3RD SEED, CORAL GABLES, FLA.)

Florida Atlantic	L	3-4
Bethune-Cookman	W	8-6
Florida Atlantic	W	22-14
Miami (Fla.)	W	15-5
Miami (Fla.)	L	10-13

2004 – NCAA OKLAHOMA CITY REGIONAL (1ST SEED, OKLAHOMA CITY, OKLA.)

Central Connecticut	W	12-1
UCLA	W	4-3
UCLA	W	11-0

2004 – NCAA SUPER REGIONAL (CORAL GABLES, FLA.)

Miami (Fla.)	L	7-8
Miami (Fla.)	L	1-3

2005 – NCAA GAINESVILLE REGIONAL (1ST SEED, GAINESVILLE, FLA.)

Stetson	W	8-3
North Carolina	W	5-2
Notre Dame	W	23-3

2005 – NCAA SUPER REGIONAL (GAINESVILLE, FLA.)

(,	
Florida State	W	8-1
Florida State	W	8-5

2008 – NCAA TALLAHASSEE REGIONAL (2ND SEED, TALLAHASSEE, FLA.)

Tulane	L	4-7
Florida State	L	11-17

2009 – NCAA GAINESVILLE REGIONAL (1ST SEED, GAINESVILLE, FLA.)

Bethune-Cookman	W	8-7
Miami (Fla.)	W	8-2
Miami (Fla.)	W	16-5

2009 – NCAA SUPER REGIONAL (GAINESVILLE, FLA.)

Southern Miss	L	7-9
Southern Miss	L	6-7

2010 – NCAA GAINESVILLE REGIONAL (1ST SEED. GAINESVILLE, FLA.)

Bethune-Cookman	W	7-3
Miami (Fla.)	W	10-2
Florida Atlantic	W	15-0

2010 – NCAA SUPER REGIONAL (GAINESVILLE, FLA.)

(GAIRESTIELE, I LAI)		
Miami (Fla.)	W	7-2
Miami (Fla.)	W	4-3 (10)

2011 – NCAA GAINESVILLE REGIONAL (1ST SEED, GAINESVILLE, FLA.)

Manhattan	W	17-3
Miami (Fla.)	W	5-4
Miami (Fla.)	W	11-4

2011 – NCAA SUPER REGIONAL (GAINESVILLE, FLA.)

Mississippi State	W	11-1
Mississippi State	L	3-4
Mississinni State	W	8-6

2012 – NCAA GAINESVILLE REGIONAL (1ST SEED, GAINESVILLE, FLA.)

Bethune-Cookman	W	4-0
Georgia Tech	W	6-2
Georgia Tech	W	15-3

2012 – NCAA SUPER REGIONAL (GAINESVILLE, FLA.)

(GALLESTILLE) I I	,	
NC State	W	7-1
NC State	W	9-8 (10)

2013 – NCAA BLOOMINGTON REGIONAL (3RD SEED, BLOOMINGTON, IND.)

Austin Peay	L	3-4
Valparaiso	L	4-5

2014 – NCAA GAINESVILLE REGIONAL (1ST SEED, GAINESVILLE, ELA.)

(IST SEED, GAINESVILLE, FLA.)		
College of Charleston	L	2-3
North Carolina	L	2-5

2015 – NCAA GAINESVILLE REGIONAL (1ST SEED, GAINESVILLE, FLA.)

Florida A&M	W	19-0
USF	W	8-2
Florida Atlantic	W	2-1

2015 – NCAA SUPER REGIONAL (GAINESVILLE, FLA.)

Florida State	W	13-5
Florida State	W	11-4

2016 NCAA GAINESVILLE REGIONAL (1ST SEED, GAINESVILLE, FLA.)

Bethune-Cookman	W	9-3
Connecticut	W	6-5
Georgia Tech	W	10-1

2016 – NCAA SUPER REGIONAL (GAINESVILLE, FLA.)

Florida State	L	3-0
Florida State	W	5-0
Florida State	W	7-0

2017 NCAA GAINESVILLE REGIONAL (1ST SEED, GAINESVILLE, FLA.)

Marist	W	10-6
USF	W	5-1 (11)
Bethune-Cookman	L	2-6
Bethune-Cookman	W	6-1

2017 – NCAA SUPER REGIONAL

(G/IIIII) I L	,	
Wake Forest	W	2-1 (11)
Wake Forest	L	6-8 (11)
Wake Enrest	W	3-0

FLORIDA VERSUS NCAA REGIONAL OPPONENTS

Opponent (Last Meeting)

Arizona State (1997)	0-1
Arkansas (1979)	0-1
Austin Peay (2013)	0-1
Baylor (2000)	1-1
Bethune-Cookman (2017)	8-1
Bucknell (1996)	1-0
California (1992)	0-1
Central Connecticut (2004)	1-0
College of Charleston (2014)	0-1
UCF (1989)	0-1
Central Michigan (1977)	1-0
The Citadel (1960)	1-1
Clemson (1958)	1-2
Connecticut (2016)	1-0
Delaware (1979)	0-1
East Carolina (1989)	1-0
Florida A&M (2015)	1-0
Florida Atlantic (2015)	3-1
Florida State (2008)	5-3
Florida Southern (1960)	1-0
Furman (1991)	1-0
George Mason (1988)	1-0
George Washington (1979)	1-0
Georgia Tech (2016)	3-0
Illinois (1998)	1-0
Jacksonville (1991)	1-0
Manhattan (2011)	1-0
Marist (2017)	1-0
Massachusetts (1996)	1-0
Miami (FL) (2011)	7-10
Middle Tennessee State (1981)	1-0
Minnesota (1994)	1-3
Missouri (1981)	1-0
Monmouth (1998)	1-0
North Carolina (2014)	1-2



Mark Kiger hit .403 and led UF in hits (104), runs (90), walks (60) and on-base percentage (.522) during an All-American campaign in 2003.

N.C. State (1996)	3-1
Notre Dame (2005)	1-0
Oregon State (2010)	1-0
Princeton (1985)	1-0
Richmond (1998)	2-0
Rider (1992)	1-0
St. John's (1997)	1-0
San Jose State (2000)	1-2
Stetson (2005)	3-2
South Alabama (1984)	0-1
USF (2017)	3-1
Southwest Texas State (2000)	1-0
Texas A&M (1992)	0-1
Tulane (2008)	1-1
UCLA (2004)	2-0
Valparaiso (2013)	0-1
Virginia (1985)	1-1
Virginia Tech (1977)	1-0
Wake Forest (1998)	1-1
West Virginia (1994)	2-0

FLORIDA VERSUS NCAA SUPER REGIONAL

UPPUNENTS	
Opponent (Last Meeting)	W-L
Florida State (2016)	6-1
Miami (FL) (2010)	2-2
Mississippi State (2011)	2-1
NC State (2012)	2-0
Southern Miss (2009)	0-2
Wake Forest (2017)	2-1

FLORIDA VERSUS CWS OPPONENTS

W-L

I LUNIDA VERSOS CVIS OI I UNERIS	
Opponent (Last Meeting)	W-I
Arizona State (1988)	1-2
California (1988)	1-0
Coastal Carolina (2016)	0-
Florida State (2010)	3-
Fresno State (1991)	1-0
Kent State (2012)	0-
Louisville (2017)	1-0
LSU (2017)	2-4
Miami (FL) (2015)	2-0
Mississippi State (1998)	0-
Nebraska (2005)	1-0
South Carolina (2012)	0-3
Southern California (1998)	0-
Tennessee (2005)	1-0
TCU (2017)	2-
Texas (2011)	1-2
Texas Tech (2016)	0-
UCLA (2010)	0-
Vanderbilt (2011)	2-0
Virginia (2015)	1-2
Wichita State (1988)	0-

FLORIDA'S NCAA TOURNAMENT RECORDS

BATTING

INDIVIDUAL

Most At Bats, Game: 7, Scott Ruskin vs. Princeton (5/26/85) Most At Bats, Series 28, Mark Ellis, 1998 Regional

Most At Bats, Career: 125, Preston Tucker, 2009-12

Most Runs, Game: 6, Adam Davis vs. Notre Dame (6/5/05) & Mario Garza vs. Florida Atlantic (5/31/03)

Most Runs, Series: 12, Mario Garza, 2003 Regional Most Runs, Career: 29, Preston Tucker, 2009-12

Most Hits, Game: 5, 4x, last by Mario Garza vs. Florida Atlantic (5/31/03) Most Hits, Series: 14, Mario Garza, 2003 Regional & Mark Ellis, 1998 Regional

Most Hits. Career: 46. Preston Tucker. 2009-12

3, 12x since 1989, last by Nelson Maldonado vs. Bethune-Cookman (6/5/17) Most Walks, Game:

Most Walks, Series: 9, Brad Wilkerson, 1998 Regional 27. Brad Wilkerson, 1996-98 Most Walks Career 3, Jeff Corsaletti vs. Nebraska (6/19/05) Most Doubles, Game: 3, 12x, last by Justin Shafer, 2012 College World Series Most Doubles, Series: Most Doubles, Career: 10, Preston Tucker, 2009-12

1, 24x, last by Christian Hicks vs. TCU (6/24/17) Most Triples, Game: Most Triples, Series: 1, 24x, last by Christian Hicks, 2017 College World Series Most Home Runs, Game: 3, Tyler Thompson vs. Florida Atlantic (6/6/10) Most Home Runs, Series: 4, Mario Garza & Brian Rose, 2003 Regional Most Home Runs, Career: 11, Preston Tucker, 2009-12

Most RBI, Game: 7, Brian Rose vs. Florida Atlantic (5/31/03) & Charles Smith vs. Clemson (6/9/58 - Game 1)

15, Pat Osborn, 2002 Regional Most RBI. Series 41, Preston Tucker, 2009-12 Most RBI, Career: Most Stolen Bases, Game: 4, David Eckstein vs. NC State (5/24/96) 4, David Eckstein, 1996 Regional Most Stolen Bases, Series: Most Stolen Bases, Career: 6, David Eckstein, 1994-97


*Walks and Strikeouts since 1989

TEAM


Margin of Victory: 20 vs. Notre Dame (23-3, 6/5/05) Margin of Defeat: 13 vs. Virginia (14-1, 5/24/85) Most At Bats, Game: 49 vs. Southern California (6/1/98) Most Runs, Game: 23 vs. Notre Dame (6/5/05) Most Runs, Series: 58, 2003 Regional Most Hits, Game: 23 vs. Manhattan (6/3/11) Most Hits, Series: 70, 2003 Regional .409 (45 for 110), 2009 Regional Highest Batting Average, Series: 14 vs. Central Michigan (5/28/77) Most Walks, Game: 30, 1998 Regional Most Walks, Series: 17 vs. Clemson (6/9/58) Most Strikeouts, Game: 48, 2017 College World Series 6 vs. Wichita State (6/3/88) Most Strikeouts Series: Most Doubles, Game:

13, 1988 Regional Most Doubles, Series: 2, 3x, last vs. Oregon State (6/5/10) Most Triples, Game: Most Triples, Series: 3, 2x, 1981 and 2010 Regional Most Home Runs, Game: 6 vs. Florida Atlantic (6/6/10) Most Home Runs, Series: 14, 2003 Regional Most RBI, Game: 22 vs. Florida Atlantic (5/31/03) Most RBI. Series: 56, 2003 Regional

*Walks and Strikeouts since 1989



After hitting .500 with 10 RBI and three home runs when he was the Most Outstanding Player of the 1998 NCAA South Regional, Mark Ellis added four more hits and a game-tying blast versus eventual national champion Southern Cal at the CWS



After deciding to remain in school for his senior season, Jeff Corsaletti responded with career highs in batting average (.358), RBI (53) and home runs (10) on his way to All-SEC, All-South Region and All-America recognition in 2005.

PITCHING

INDIVIDUAL

4, Michael Byrne, 2017 College World Series; Greg Larson & Steven Rodriguez, 2011 College World Most Appearances, Series:

Series; Connor Falkenbach & Darren O'Day, 2005 College World Series

Most Appearances, Career: 17, Greg Larson, 2009-12

Most Games Started, Series: 2, 16x, last by Alex Faedo and Brady Singer, 2017 College World Series

Most Games Started, Career: 10, Hudson Randall, 2010-12

Most Innings Pitched, Game: 10.0, Rich Bombard vs. Middle Tennessee State (5/23/81)

Most Innings Pitched, Series: 18.0, John Kaufman, 1996 Regional Most Innings Pitched, Career: 58.2, Hudson Randall, 2010-12 Most Strikeouts. Game: 14. John Burke vs. Furman (5/23/91) 22, Alex Faedo, 2017 College World Series Most Strikeouts, Series:

Most Strikeouts Career 83, Alex Faedo, 2015-17

Os, Rick Taelou, 2007. 2, seven players, Alex Faedo and Brady Singer (2017 College World Series), Logan Shore (2015 College World Series), Keith Ramsey (2002 Regional), John Kaufman (1996 Regional), Brad Most Wins Series

Wilkerson (1996 Regional), Jeff Gidcumb (1988 Regional)

Most Wins, Career: 6. Logan Shore, 2014-16

3, Michael Byrne, 2017 College World Series Most Saves. Series:

Most Saves, Career: 5, Michael Byrne, 2016-17

Complete Games (26): Jonathon Crawford, 2012; Alex Panteliodis, 2010; Tommy Boss, (2 in 2005, 1 in 2004); Connor

Falkenbach, 2004; Justin Hoyman, 2003; Jeff Cardozo 2000; Tommy Bond, 1997 & 1998, John Kaufman, (2 in 1996); John Burke, 1991; Marc Valdes (2 in 1991); Steve Rosenberg, 1985; Jeff Fischer, 1985; Rich Bombard (10 inn.), 1981; Randy O'Neal, 1981; Mike Grant, 1979; Chuck Dale, 1979; Ron Crum, 1977; Jerry Nicholson (8 inn.), 1962; C.W. Price, 1962; Don McCreary, 1960 (6

inn.); Ray Oestricher, 1958

TEAM

Most Innings Pitched, Game: 13 vs. USF (5/25/96) Most Innings Pitched, Series: 54.0, 2017 College World Series Most Hits Allowed, Game: 25 vs. Florida State (5/31/08)

Fewest Hits Allowed, Games 0, 2x, vs. Bethune-Cookman (6/1/12) & Furman (5/23/91)

Most Runs Allowed, Game: 19 vs. LSU (6/5/91)

Most Earned Runs Allowed, Game: 17 vs. Florida State (5/31/08)

1.00 (3 earned runs in 27 IP), 2x, last 2016 Super Regional vs. Florida State Lowest ERA, Series:

Most Strikeouts, Game: 23 vs. Wake Forest (6/10/17) Most Strikeouts, Series: 68, 2017 College World Series


Fewest Strikeouts, Game: 1 vs. Arizona State (6/22/05) & North Carolina (5/27/88)

Most Walks, Game: 11 vs. Clemson (6/5/58)

O, vs. Massachusetts (5/26/96), USF (5/28/82), Virginia Tech (5/28/77), Bethune-Cookman Fewest Walks, Games

(6/4/10), Florida Atlantic (6/6/10), Miami (Fla.) (6/ $\overline{12}$ /10), Texas (6/18/11), Georgia Tech (6/3/12) & Texas Tech (6/21/16)(6/6/10), Bethune-Cookman (6/4/10), Massachusetts (5/26/96),

USF (5/28/82), Virginia Tech (5/28/77)



Right-hander Alan Home punctuated his final appearance at McKethan Stadium with eight strikeouts over 8.1 innings to defeat Florida State in game two of the NCAA Super Regional to clinch a berth in the 2005 College World Series.



1988

The 1988 Florida squad moved into the national spotlight by advancing to the College World Series for the first time in school history. A historic season for the Gator Baseball program included the 1988 SEC regular-season and tournament titles, the NCAA East Regional Crown, the first College World Series appearance in school history and a final national ranking of sixth by Collegiate Baseball.

"There's no way we're going to be satisfied with just the SEC Championship each year," stated UF coach Joe Arnold, who picked up his 500th career win and earned SEC Coach of the Year honors during the season.

The Gators, who were picked sixth in the SEC preseason coaches' poll, did not achieve success in the 1988 season without a few setbacks. Arnold's club lost its SEC Tourney opener to Georgia, 8-3, but then reeled off four-straight victories in three days, never allowing more than three runs in a game. The Gators battled back from the consolation bracket at the SEC Tournament to upend host Mississippi State twice to take home the championship. After dropping its NCAA Regional opener in Tallahassee, UF rebounded to post four wins in a row, knocking off host Florida State along the way, to seize the coveted NCAA East Regional trophy.

Florida established a school record with 48 wins against a schedule rated as the second-toughest in college baseball, including 31 games against nationally-ranked opponents. In fact, the Gators re-wrote the record books, as they totaled 25 victories against SEC competition, combining the regular-season and league tourney contests.

GATORS AT A GLANCE

Overall: 48-19-1

SEC Record (Finish): 21-6 (1st)

Postseason: 4-1 at SEC Tourney, 4-1 at NCAA East Regional, 1-2 at NCAA College World Series

Final Rankings: 6th in College Baseball, 7th in Baseball America

1988 ROSTER

Brent Addison	INF
Ned Brigham	OF.
Pat Chesley	C
Steve Coley	1B/DH
Tim Cox	RHP
Jerry Creamer	LHP
Todd Douma	LHP
Tommy Edwards	2B
Jose Fernandez	С
Joe Gaspard	RHP
Jeff Gidcumb	RHP
Ken Hagan	OF/INF
Tyson Johnson	RHP
Joe Klancnik	RHP
Mario Linares	C/INF/OF
Jamie McAndrew	RHP
Mark McAninch	C/INF
Julio Mendez	SS
Mike Moberg	OF
Jim Nahas	RHP
Tim Oxley	RHP/DH/OF/1B
Mike Parks	RHP
Herbert Perry	INF/RHP
Brian Reimsynder	OF
Ted Rich	INF
Allen Rutledge	3B
Steve Toister	LHP
Johnny Wiggs	LHP
Steve Zerr	OF.
H IC I I A III	

Head Coach: Joe Arnold

Assistant Coaches: Doug Corbett, Dave Howard, Ben Hayes



1991

1991 proved to be a campaign to remember, as the Gators bounced all the way back from a disappointing 29-30 showing the previous year in which they failed to make the postseason. Florida notched a school-record 51 wins, appeared in the school's second College World Series and registered a program-best third-place national finish. Entering the year, head coach Joe Arnold had high hopes for an improved performance. Arnold knew it, the team knew it and the fans knew it. Few people, however, could have predicted just how good things would be for the Gators in 1991.

Boasting solid pitching and timely hitting, the Gators powered their way to the SEC Tournament title with a 4-0 mark. Florida capped a near-flawless four-day run in Baton Rouge, La., by defeating top-seeded LSU, 8-4, for its fifth championship at the event.

Hosting the NCAA East Regional, the Gators returned to the friendly confines of McKethan Stadium at Perry Field as the number one seed. The Orange and Blue did not disappoint the home crowd either, going 4-0 to snag the Regional hardware. Right-hander John Burke twirled UF's first no-hitter in 13 years and Brent Killen belted a homer run in the bottom of the ninth to nip Furman in the first round, 2-0. In game two, Marc Valdes tossed a 3-0 shutout against Jacksonville to keep the Gators in the winner's bracket. Consecutive triumphs over N.C. State, including a 3-2, 10-inning decision in the final, punched the ticket to Omaha.

At the College World Series, Florida eliminated top-seeded Florida State en route to a third-place finish. When all was said and done, the 1991 squad was recognized as one of the greatest in UF baseball history. Finishing 51-21 overall, the Gators were 16-8 during the SEC regular season and registered an eight-game winning streak spanning the SEC and NCAA Regional Tournaments to leave their own imprint of success on the program.

GATORS AT A GLANCE

Overall: 51-21

SEC Record (Finish): 16-8 (2nd)

Postseason: 4-0 at SEC Tourney, 4-0 at NCAA East Regional, 2-2 at NCAA College World Series

Final Rankings: 3rd in Baseball America, 4th in Collegiate Baseball

1991 ROSTER

Jason Beaird	INF
Jimmy Bell	(
Doug Brennan	LHP
Rick Britton	OF
John Burke	RHP
Bo Camposano	OF
Cord Corbitt	LHP
Palmer Knight	1B
Mario Linares	C
Dave Majeski	OF
Scott Monk	RHP
Herbert Perry	3B/1B
John Pricher	RHP
Ted Rich	INF
Joe Russo	3B
Brent Stuart	RHP
David Valdes	2B
Rob Bonanno	RHP
Brian Duva	OF
Brent Killen	1B
Eddie MacDonald	INF
Nick McClellan	RHP
Ken Mercer	C
Min Park	RHP
Kevin Polcovich	SS
Brian Purvis	OF
Ron Scott	LHP
Joe Spellman	LHP
Marc Valdes	RHP

Head Coach: Joe Arnold

Assistant Coaches: Dave Howard, Scott Lovekamp, Tim Touma



1996

The 1996 season was an eventful one for the Gators and was highlighted by the team's third appearance at the College World Series. Florida made the journey to Johnny Rosenblatt Stadium with a squad that returned just two players from its 25-man roster during the 1995 campaign. Head coach Andy Lopez's youthful contingent, sporting 19 freshmen among its 26 newcomers, entered the season out of the national polls. Unfazed, Florida set 33 offensive school records in 1996, produced 50 victories and claimed a share of the SEC regular-season title. Nicknamed the "Comeback Kids" after racking up 25 come-from-behind victories, the club overcame four-run deficits six times during the year.

The Gators won the SEC Eastern Division for the first time since 1992, split the SEC regular-season crown with Alabama and LSU and were the runner-up at the SEC Tournament. Florida made its 15th NCAA Tournament appearance in school history and hosted a Regional for the Fourth time since 1989. UF cruised to a 7-0 shutout against Bucknell in its opener before turning back N.C. State, 12-9, in game two. The Gators stunned South Florida on Chuck Hazzard's solo shot in the 13th inning to advance to the regional championship game. Nursing a tenuous 3-2 lead, Florida sealed its spot in Omaha by exploding for nine runs in the bottom of the eighth inning during a 12-2 win over Massarhusetts.

In its first action at the 1996 College World Series, Florida was staring defeat in the face before outfielder Brad Wilkerson cranked a grand slam to defeat Florida State, 5-2. Relegated to the consolation bracket following a 9-4 setback to LSU, designated hitter Chuck Hazzard blasted a pair of home runs and the Gators used the strong pitching of Tommy Bond to defeat Florida State, 6-3, for the second time in four days and oust the Seminoles. Next up for Lopez's charges was a rematch with LSU, a team that the Gators handled four-straight times during the regular season. However, it was the Bayou Bengals who would take a 2-1 decision on their way to the national championship.

GATORS AT A GLANCE

Overall: 50-18

SEC Record (Finish): 20-10 (1st)

Postseason: 3-2 at SEC Tourney, 4-0 at NCAA East Regional, 2-2 at NCAA College World Series Final Rankings: 3rd in Baseball America, Baseball Weekly & Collegiate Baseball

1996 ROSTER

Ron Ackerman	OF
Nick Alvarez	C/3B
Travis Andre	INF
Charles Aulet	RHP
Tommy Bond	RHP
Thomas Brewer	RHP
Eric Castaldo	С
Chris Chism	OF
Mario Diaz	OF
Matt Duncan	3B
David Eckstein	2B
Rick Eckstein	INF/OF
Mark Ellis	INF
Ward Entrekin	INF/OF
Josh Fogg	RHP
Mike Floyd	OF
Neril Griffith	OF
Brian Haught	INF/OF
Chuck Hazzard	OF/DH
Greg Hillengas	RHP/OF
Jeff Jackson	RHP
Todd Johannes	C
John Kaufman	LHP
Chris Knollin	RHP
Octavio Medina	С
Brian Ogle	OF
Matt Parker	RHP
Dock Pollard	OF
Paul Rigdon	RHP
Sergio Rodriguez	LHP
Jacob Roll	RHP
Shane Seroyer	C
Freddie Smith	OF
John Tamargo	SS
Sean Walsh	OF
Danny Wheeler	RHP
Brad Wilkerson	1B/P/0F
Book Const. And all and	

Head Coach: Andy Lopez

Assistant Coaches: Gary Henderson, Steve Kling, Eric Ekdahl



1998

Florida captured the 1998 Southeastern Conference regular-season title and advanced to the College World Series for the second time in three years while producing its best offensive season in school history. The Gators established three new standards and seven players hit 10 or more home runs during the season. UF's 41 regular-season wins tied a school record accomplished three previous times (1981, 1991 and 1996) and its 21 SEC victories matched the 1985 squad for most league wins. In addition, Florida won the outright conference title for the first time since 1988.

Florida entered its own NCAA Regional as the top seed and was the prohibitive favorite to advance from the six-team regional into the College World Series. UF entered the event with a 31-4 home record and had strung together a school-record 18 consecutive wins at McKethan Stadium earlier in the season.

The Gators took advantage of a boisterous home crowd and survived a scare from sixth-seeded Monmouth in the opening tilt to grab a 12-8 win on Mark Ellis' three-run double in the eighth. In its second outing, Florida tallied nine runs during the first two innings to overwhelm Richmond, 15-3. The day wasn't over for the Gators, as they were set to face Wake Forest, the only other undefeated team in the Regional, later in the day. Faced with a thin pitching staff, UF coach Andy Lopez used closer Josh Fogg for six-plus innings. The All-American entered the contest with two outs in the first and kept this squad on track for a 12-9 victory over the Demon Deacons.

With a CWS berth on the line, Florida advanced to Omaha with a 7-6 come-from-behind win over Illinois. The Gators rallied three times, from deficits of 2-0 (6th), 5-4 (8th) and 6-5 (11th), in front of a McKethan Stadium record crowd of 5,150 fans. Derek Nicholson's bases-loaded single in the bottom of the 11th triggered a massive celebration and sent the crowd into a state of delirium.

Florida entered the College World Series as the top seed for the first time in school history, bettering the previous high seed of No. 2 in 1996. SEC rival Mississippi State pulled off a 14-13 upset in the first game, sending the Gators into the elimination round. Although it held a 4-3 record in CWS do-or-die games and had taken its last three such affairs, UF saw its season end with a 12-10 loss to Southern California in 12 innings.

GATORS AT A GLANCE

Overall: 46-18

SEC Record (Finish): 21-8 (1st)

Postseason: 1-2 at SEC Tourney, 4-1 at NCAA South I Regional, 0-2 at NCAA College World Series **Final Rankings:** 5th in Baseball America, 7th in Collegiate Baseball & Baseball Weekly

1998 ROSTER

Travis Andre	INF
Tommy Bond	RHP
Keith Brice	RHP
Josh Canales	INF
Jeff Cardozo	RHP
Greg Catalanotte	OF
Kevin Coleman	RHP
Jason Dill	1B/0F
Dwight Edge	OF
Mark Ellis	INF
Mike Floyd	OF
Josh Fogg	RHP
Ryan Gleichowski	LHP
Michael Gray	RHP
Ben Grezlovski	RHP
Brian Haught	OF
Chuck Hazzard	1B/DH
Matt Heath	C
Dan Heard	OF
Todd Johannes	C
Tim Johnson	INF
Kevin Keen	RHP

Ty Martin	INF
Matt McClendon	RHP
Stuart McFarland	LHP
Pete McKinney	INF
Dan Mooney	C
Derek Nicholson	OF
Alan Rhine	INF
Banks Robinson	INF
Sergio Rodrigues	LHP
Tommy Rose	RHP
David Ross	C
Shane Seroyer	OF
Matt Siegel	INF
Casey Smith	OF
Randy Sterling	RHP
K.O. Wiegandt	RHP
Brad Wilkerson	1B/P/0F
Spencer Williams	OF
Taylor Wood	INF

Head Coach: Andy Lopez

Assistant Coaches: Gary Henderson, Steve Kling, Rick Eckstein



2005

With his club returning 18 letterwinners, including six position starters and eight pitchers, from a team that had earned the program's first NCAA Super Regional appearance, there was a heightened sense of optimism for fourth-year head coach Pat McMahon heading into the 2005 campaign. Voted third in the Eastern Division preseason poll by the SEC coaches and ranked 22nd according to Collegiate Baseball, the Gators surprised the prognosticators by earning their first league crown and later clinching a trip to Omaha for the first time since 1998.

Battling Tennessee down to the final weekend of the regular season, the Gators used a three-game sweep at Vanderbilt to nail down both the Eastern Division and overall SEC hardware, a double it had not turned in seven years. Seeded first at the SEC Tournament in Hoover, Ala., UF rallied for a pair of wins over Arkansas (9-8) and DIe Miss (10-7) to remain in the winner's bracket. However, the Rebels came out ahead in the next two matchups to deny McMahon's team a chance at its first appearance in the final since 2000.


Rewarded with the seventh seed in the 64-team NCAA Tournament field, Florida hosted a Regional in Gainesville for the first time since 2002 and the seventh time in the program's existence. The Gators did not disappoint the home crowd, dispatching Stetson (8-3), North Carolina (5-2) and Notre Dame (23-3). Facing in-state rival Florida State in the Super Regional with a berth to the College World Series on the line, fan interest reached a fever pitch and resulted in the two biggest postseason crowds at McKethan Stadium.

Behind a complete-game gem from right-hander Tommy Boss, as well as consecutive home runs in the fifth inning by Brian Jeroloman, Brandon McArthur and Brian Leclerc, the Gators cruised to an 8-1 win to take the opener. In front of a McKethan Stadium record crowd of 5,698 fans the next night, UF used a four-run first inning and 8.1 innings from Alan Horne to defeat the Seminoles, 8-5.

Making their first journey to Johnny Rosenblatt Stadium since '98, Florida held off SEC rival Tennessee to begin the CWS, 6-4. Facing home state favorite Nebraska before a crowd of 26,813 fans, the second-highest attendance in the event's history, the Gators jumped out to a 2-0 lead in the top of the first inning on a two-run homer by Adam Davis and posted a 7-4 win.

Needing one win to advance to the best-of-three championship series, the Gators were stymied by Arizona State, 6-1. However, Florida overcame a 3-0 deficit to the Sun Devils the next day with six unanswered runs to set up a date with Texas. A two-run shot by Leclerc in the fourth frame narrowed the gap to 3-2 and Adam Davis connected on a three-run bomb the next inning to put UF on top to stay. Boss continued his excellence in the month of June with 5.2 innings of scoreless ball after Horne suffered an injury, raising his postseason mark to 3-0.

Becoming the first SEC program to participate in the CWS Championship Series, Florida's dreams of a national title were dashed by Texas, 4-2 and 6-2. The Longhorns were unbeaten in Omaha on the way to their sixth NCAA title and second in the last four seasons.



Shown outside of Rosenblatt Stadium before the 2005 NCAA College World Series, the Gators emerged victorious from their bracket and advanced to the final round against Texas.

GATORS AT A GLANCE

Overall: 48-23

SEC Record (Finish): 20-10 (1st)

Postseason: 2-2 at SEC Tourney, 3-0 at NCAA Gainesville Regional, 2-0 at NCAA Gainesville Super Regional, 3-3 at NCAA College World Spriss (Runner-Un)

Final Rankings: 2nd in Baseball America, Collegiate Baseball & Sports Weekly/ESPN

2005 ROSTER

2005 RUSTER	
Bryan Augenstein	RHP
Bryan Ball	RHP
Bryson Barber	C/INF
Stephen Barton	INF/OF
Carson Bassett	C
Brett Bentley	C/1B
Tommy Boss	RHP
Michael Branham	RHP
Daniel Brooks	INF/OF
Jeff Corsaletti	OF.
Adam Davis	INF
Andy Davis	INF
Gavin Dickey	OF.
Josh Edmondson	RHP
Connor Falkenbach	RHP
Teddy Foster	С
Matt Fuchs	RHP
Matt Gaski	INF
Nate Helms	RHP
Matt Hightower	LHP
Alan Horne	RHP
David Hurst	LHP
Brian Jeroloman	С
Jared Kubin	INF/OF
Matt LaPorta	INF/C
Brian Leclerc	OF.
Stephen Locke	LHP
Christian Madson	RHP
Brandon McArthur	INF
Darren O'Day	RHP
Mike Pete	LHP
Steven Porter	LHP
Greg Quatrino	C
Bo Smith	OF.
Seth Steinhauer	INF/OF
Justin Tordi	INF
Chris Woods	OF.
Tommy Wynn	RHP
Hand Const. Dat McMahan	

Head Coach: Pat McMahon

Assistant Coaches: Ross Jones, Tim Parenton, Brian Fleetwood



The Gators spent a memorable two weeks in Omaha that they will never forget.



2010

On the heels of its first Southeastern Conference Eastern Division title and NCAA Super Regional appearance in four years and a preseason ranking of seventh by Baseball America, Florida entered the 2010 campaign with heady expectations. Under third-year head coach Kevin O'Sullivan, the Cators delivered a memorable season that culminated with the program's sixth appearance at the College World Series in the final year of famed Rosenblatt Stadium.


The Orange and Blue posted a 47-17 overall mark and brought home its 11th SEC crown, first since 2005, by turning in a school-best mark of 22-8 in league play. Guided by SEC Coach of the Year O'Sullivan, the Gators captured nine of their 10 league series, including the final eight in a row. Traveling to South Carolina on the last weekend of the regular season with the conference title hanging in the balance, Florida claimed the first two games over the Gamecocks, 3-2 and 5-2, to secure the championship.

After falling to LSU in the opening round of the SEC Tournament, the top-seeded Gators rebounded to eliminate Arkansas (5-4) and Vanderbilt (5-2) to reach the semifinals of the event for the first time in five years. Needing to defeat Alabama twice in order to advance to the title game, UF was ousted by a 5-2 score.

Soon after, Florida was awarded the third national seed in the NCAA Tournament. The Gators swept the Gainesville Regional with victories over Bethune-Cookman (7-3), Oregon State (10-2) and Florida Atlantic (15-0) for their eighth Regional crown and second in a row. Left-hander/designated hitter Brian Johnson was named the event's Most Outstanding Player after firing seven scoreless innings in the Regional final against Florida Atlantic and hitting .625, while Tyler Thompson became the eighth player in school history to homer three times in a contest, first in the postseason.

In the opener of the NCAA Gainesville Super Regional, Alex Panteliodis went the distance for his first career complete game and established a personal best with 12 strikeouts as UF defeated Miami (Fla.), 7-2. The southpaw retired the final 14 Hurricane hitters of the contest and yielded three hits to register UF's first complete game since Stephen Locke accomplished the feat against Alabama on May

The next night in front of a record crowd of 5,783 fans at McKethan Stadium, Austin Maddox delivered a two-out RBI double in the top of the 10th inning to drive in Nolan Fontana with the winning run as Florida upended Miami (Fla.), 4-3, to punch its sixth ticket to Omaha. The Gators dropped their opener at the College World Series to eventual runner-up UCLA and then succumbed to Florida State to see its season come to an end.



Florida earned the program's sixth trip to the NCAA College World Series in the final year of Rosenblatt Stadium in 2010. After winning the Southeastern Conference title, the Gators captured both the NCAA Gainesville Regional and Super Regional for the first time in five years en route to a consensus top-eight final ranking in the collegiate baseball polls.

GATORS AT A GLANCE

Overall: 47-17

SEC Record (Finish): 22-8 (1st)

Postseason: 2-2 at SEC Tourney, 3-0 at NCAA Gainesville Regional, 2-0 at NCAA Gainesville Super Regional, 0-2 at NCAA College World Carine

Series

Final Rankings: 7th in Baseball America, 8th in Collegiate Baseball & USA Today/ESPN

2010 ROSTER

-0.0 1.00.1.1.	
Josh Adams	INF
Jeff Barfield	RHP
Ben Brown	RHP
Matt Campbell	RHP
Kevin Chapman	LHP
Matt den Dekker	OF
Cody Dent	INF
Anthony DeSclafani	RHP
Nolan Fontana	INF
Clint Franklin	RHP
Michael Heller	RHP
Brian Johnson	LHP
Greg Larson	RHP
Austin Maddox	INF
Nick Maronde	LHP
Ben McMahan	C
Alex Panteliodis	LHP
Daniel Pigott	OF
Jonathan Pigott	OF
Justin Poovey	RHP
Hudson Randall	RHP
Steven Rodriguez	LHP
Jandy Rosabal	INF
Bryson Smith	INF/OF
Chas Spottswood	RHP
Tyler Thompson	OF
Hampton Tignor	C
Tommy Toledo	RHP
Preston Tucker	INF/OF
Kamm Washington	OF
Jerico Weitzel	INF
Paul Wilson	OF
Mike Zunino	C

Head Coach: Kevin O'Sullivan



2011

Entering the season ranked No. 1 by Baseball America, Florida embraced the challenge of having a bull's-eye on its back as it aimed to make consecutive trips to the NCAA College World Series for the first time in school history. Head coach Kevin O'Sullivan directed the Cators to a spectacular performance that featured a runner-up finish in Omaha, a school-record 53 victories, a share of the SEC overall and Eastern Division championships, their first SEC Tournament crown since 1991, as well as both the Gainesville Regional and Super Regional titles. The fourth-year skipper became the first individual from UF to earn College Coach of the Year honors from Baseball America.

The Gators finished 53-19 overall and their 22-8 performance in league play matched South Carolina and Vanderbilt for the top spot in the standings, with all three East rivals advancing to the CWS. Florida captured its SEC-best 21st division championship and its 12th league championship rates third behind LSU (14) and Alabama (13). The Gators became the East winner for the third year in a row, matching their feat from 1996-98. O'Sullivan's squad claimed eight of its 10 SEC series and the team's 22 victories in league play matched the school record set last season.

At the SEC Tournament in Hoover, Ala., Florida used a seventh-inning grand slam from Brian Johnson to turn a 5-2 deficit into a 7-5 victory over Mississippi State in the opening round and then relied on eight scoreless innings by Hudson Randall and four hits apiece from Daniel Pigott and Bryson Smith to blank Alabama, 6-0. After falling to Georgia, 4-3, the Gators secured their first appearance in the title game since 2000 when Nolan Fontana drove in Vickash Ramjit with the winning run in the ninth inning to post a 3-2 triumph in the rematch with the Bulldogs. Making his first start of the season against a league foe, Alex Panteliodis tossed 5.1 scoreless innings and the event's MVP Pigott went 2-for-3 with an RBI and a run scored as Florida collected its sixth SEC Tourney title, and ended a 20-year drought, with a 5-0 shutout of Vanderbilt.

The second national seed in the NCAA Tourney, the Gators cruised to their third-straight Gainesville Regional title by knocking off Manhattan (17-3) and then downing Miami (Fla.) by scores of 5-4 and 11-4 to oust the Hurricanes from the postseason for the third year in a row. Also picked in 2009, Preston Tucker became the first Gator to be chosen as Regional Most Outstanding Player twice in his career after hitting .500 (7-for-14), with 11 RBI, six runs, three homers and three doubles, while Fontana delivered a walk-off single in the bottom of ninth during the initial meeting with UM.

Facing league rival Mississippi State in what would become a classic Super Regional, the hosts provided Randall with 10 runs of support in the first five innings on route to an 11-1 victory in game one. The Bulldogs evened the series the next afternoon with a dramatic two-run homer in the bottom of the ninth for a 4-3 triumph, setting the stage for a winner-take-all showdown to determine which club would be heading to Omaha. With UF trailing 6-4 in the seventh, Tucker clubbed a go-ahead, three-run blast to straightaway center field, one of the club's season-high five homers. Tommy Toledo worked 21 innings and set down MSU in order in the ninth to preserve the 8-6 win and secure the Orange and Blue's seventh trip to the "Promised Land."

In its CWS opener at TD Ameritrade Park Omaha, Florida overcame a 3-0 deficit against Texas All-American Taylor Jungmann to notch an 8-4 victory over the Longhoms. Randall yielded one earned run over 6.2 innings, Smith reached base in all five of his plate appearances and Cody Dent put UF ahead to stay with a two-out RBI double, the first two-bagger of his career. Holding a 3-1 advantage over Vanderbilt in the winner's bracket contest courtesy of a three-run homer by Tucker, the game was suspended due to tornado sirens, heavy winds and torrential rains. Steven Rodriguez, who had entered the game prior to the delay, returned to the mound in the morning and wound up retiring 13 of the 14 batters he faced, with a career-high seven strikeouts over 4.1 scoreless and hitless innings in the 3-1 win. Meeting the Commodores for the sixth time on the campaign, the Gators snapped a 4-4 tie with an RBI single by Tucker in the bottom of the eighth and Austin Maddox provided 1.2 innings of shutout relief as Florida advanced to the CWS Championship Finals for the second time with a 6-4 victory.

Battling tooth and nail with defending national champion South Carolina, the Gators found themselves on the short end of a 2-1 margin in 11 innings in the opener. Randall had carried a shutout into the eighth inning before the Gamecocks tied the game on a two-out single.

Despite a 3-for-3 performance and team-leading 19th homer by SEC Player of the Year Mike Zunino, USC claimed the title with a 5-2 victory in front of a record crowd of 26.721 fans.

GATORS AT A GLANCE

Overall: 53-19

SEC Record (Finish): 22-8 (T-1st)

Postseason: 4-1 at SEC Tourney (Champion), 3-0 at NCAA Gainesville Regional, 2-1 at NCAA Gainesville Super Regional, 3-2 at NC

Final Rankings: 2nd in Baseball America, Collegiate Baseball & USA Today/ESPN

2011 ROSTER

ZOTI KOJIEK	
Josh Adams	INF
Matt Campbell	RHP
Jonathon Crawford	RHP
Cody Dent	INF
Anthony DeSclafani	RHP
Nolan Fontana	INF
Alex Freedman	INF
Daniel Gibson	LHP
Brian Johnson	LHP
Keenan Kish	RHP
Greg Larson	RHP
Austin Maddox	INF
Nick Maronde	LHP
Ben McMahan	С
Connor Mitchell	OF
Jeff Moyer	INF
Alex Panteliodis	LHP
Daniel Pigott	OF
Justin Poovey	RHP
Zack Powers	INF
Vickash Ramjit	INF/OF
Hudson Randall	RHP
Steven Rodriguez	LHP
Bryson Smith	INF/OF
Tyler Thompson	OF
Tommy Toledo	RHP
Preston Tucker	INF/OF
Karsten Whitson	RHP
Paul Wilson	OF.
Mike Zunino	C

Head Coach: Kevin O'Sullivan



Reaching the NCAA College World Series in consecutive seasons for the first time, the Gators made the CWS Championship Finals for the second time in the inaugural event held at TD Ameritrade



2012

The nation's consensus top-ranked team in the various preseason polls, head coach Kevin O'Sullivan's fifth Gator squad blazed out of the gates with a 23-2 record and established a program-best winning streak of 18 games from Feb. 21-March 22 on its way to an unprecedented third-straight trip to the NCAA College World Series by the program.

Rated No. 1 for the first seven weeks of the regular season, as well as atop the final three polls prior to the NCAA College World Series, Florida finished 47-20 overall and tied for third in the SEC with an 18-12 mark after the league champion was not decided until the final day of action.

The Gators earned the top seed in the NCAA Tournament for the first time in school history and swept through the Gainesville Regional for the fourth year in a row. In its Regional opener, UF blanked fourth-seeded Bethune-Cookman, 4-0, thanks to a no-hitter by Jonathon Crawford and a four-RBI effort by Regional Most Outstanding Player Casey Turgeon. The complete-game no-hitter was the first by a Gator since John Burke in 1991 and just the seventh in NCAA Tournament istory. The Orange and Blue downed second-seeded Georgia Tech, 6-2, in a winner's bracket matchup on Saturday and then defeated the Yellow Jackets again on Sunday, 15-3, to lock up their 10th Regional title. Preston Tucker became the first UF player to be voted onto the Regional All-Tournament Team all four seasons of his career and was ioined on the list by Crawford, Nolan Fontana, Turgeon and Mike Zunino.

Florida clinched its eighth trip to the CWS with a dramatic 9-8 win in 10 innings over NC State to sweep the NCAA Gainesville Super Regional at McKethan Stadium. With the game tied at 7-7 and UF the visiting team, Daniel Pigott clubbed a leadoff homer just over the right-field wall to give the Gators an 8-7 lead. After Turgeon collected his third hit of the contest with a base-hit into right field and was sacrificed to second by Justin Shafer, Josh Tobias liced a two-out RBI single into right field to give the Gators a 9-7 advantage. The Wolfpack countered with a sacrifice fly in the bottom of the frame and Keenan Kish caught NCSU's Chris Diaz looking on strikes to record his first career save and secure UF's trip to Omaha. Hudson Randall had thrown seven shutout innings and Zunino drove in three runs and blasted a two-run homer as the Gators posted a 7-1 win in game one.

In a rematch of the 2011 CWS Championship Finals, the Gators dropped a 7-3 decision to South Carolina to begin action at TD Ameritrade Park Omaha and then saw their ninth-inning rally fall short against Kent State, 5-4. The top-10 finish in the final rankings marked the first time in school history that had occurred in three-straight seasons and the Gators' mark of 147-56 (.724) in that span is the best run in the program's existence.

GATORS AT A GLANCE

Overall: 47-20

SEC Record (Finish): 18-12 (T-3rd)

Postseason: 2-2 at SEC Tourney, 3-0 at NCAA Gainesville Regional, 2-0 at NCAA Gainesville Super Regional, 0-2 at NCAA College World


Series

 $\textbf{Final Rankings:} \ 3 \text{rd in Baseball America, 6th in USA Today/ESPN, 7th in Collegiate Baseball} \\$

2012 ROSTER

Jonathon Crawford	RHP
Cody Dent	INF
Mike Fahrman	C
Nolan Fontana	INF
Daniel Gibson	LHP
Taylor Gushue	C/1B
Ryan Harris	RHP
Todd Haskel	C
Brian Johnson	LHP/DH
Keenan Kish	RHP
Greg Larson	RHP
Austin Maddox	RHP
Johnny Magliozzi	RHP
Connor Mitchell	OF.
Jeff Moyer	INF
Daniel Pigott	OF
Zack Powers	INF
Bobby Poyner	LHP
Vickash Ramjit	INF/OF
Hudson Randall	RHP
Cory Reid	OF
Aaron Rhodes	RHP
Steven Rodriguez	LHP
Justin Shafer	OF
Corey Stump	LHP
Tyler Thompson	OF
Josh Tobias	INF
Preston Tucker	INF/OF
Casey Turgeon	INF
Karsten Whitson	RHP
Mike Zunino	C
Head Coach: Kevin O'Sullivan	

Head Coach: Kevin O'Sullivan



Florida advanced to the NCAA College World Series for the third year in a row and the Orange and Blue posted a school-best record of 147-56 (.724) during that span.



2015

Kevin O'Sullivan's eighth year at Florida saw the Orange and Blue return to Omaha for the fourth time in his tenure and the squad reached the 50-win plateau for the fourth time in school history, twice in the past five seasons. The Gators finished 52-18 overall, one win shy of the College World Series Championship Finals, eliminated Sunshine State rivals Florida State and Miami from the postseason in the same campaign for the first time and used an impressive run to the SEC Tournament title as a springboard to sweeping the Regional and Super Regionals held at McKethan Stadium. UF was fourth in a jam-packed SEC race that came down to the final weekend and was the runner-up in the Eastern Division with a 19-11 league mark.

After falling to fifth-seeded Arkansas, 7-6, in Hoover, Ala., the fourth-seeded Gators knocked off ninth-seeded Auburn (11-2), the Razorbacks in the rematch (10-0 in seven innings), top-seeded LSU (2-1) and second-seeded Vanderbilt (7-3) to secure the seventh SEC Tourney crown in school history, first since 2011. JJ Schwarz, who went 2-for-5 with a run scored versus the Commodores, was chosen as the Most Valuable Player of the SEC Tourney after batting .526 (10-for-19) over the five games, with six RBI, five runs and three doubles. Other members of the All-Tourney Team included first baseman Peter Alonso, right-hander Taylor Lewis, left-hander A.J. Puk and outfielder Buddy Reed.

The Gators earned the No. 4 seed in the NCAA Tournament, becoming one of the top-eight national seeds for the sixth time in seven years, and swept through the Gainesville Regional. In its NCAA opener, Florida blanked fourth-seeded Florida A&M, 19-0, as right-handers Logan Shore, Frank Rubio and Shaun Anderson combined on a three-hit shutout and Regional Most Outstanding Player Schwarz went 4-for-5 and drove in five runs. The Orange and Blue handled third-seeded USF, 8-2, in a winner's bracket matchup on Saturday night behind seven shutout innings from Puk and two-run homers by Harrison Bader and Reed. UF then edged second-seeded Florida Atlantic on Sunday, 2-1, when Schwarz delivered the go-ahead RBI single in the sixth inning and right-hander Alex Faedo allowed one run over a career-high six innings. Bader, Puk, Reed and Jeremy Vasquez joined Schwarz on the All-Regional Team.

Hosting Florida State in a Super Regional for the first time since 2005, the Gators overpowered the Seminoles by scores of 13-5 and 11-4 to secure their ninth appearance at the NCAA College World Series. The clubs set a two-game series attendance record at McKethan Stadium by drawing 11,481 fans. In the opener, Shore tossed 5.2 shutout innings and Mike Rivera and Josh Tobias drove in three runs apiece to lead an 11-hit outburst. UF burst out of the gates with four runs in the opening frame and had ballooned its margin to 13-0 in the seventh inning. Behind three RBI apiece from Bader and Schwarz, and a total of four homers, O'Sullivan's crew secured its journey to Omaha with a seven-run triumph. Schwarz belted a pair of homers to establish the program's single-season mark by a freshman and was 5-for-7 (.714) with six runs and five RBI in the two games. Bobby Poyner twirled five shutout innings in his final home appearance to collect the victory.

In its opener at TD Ameritrade Park Omaha, the Gators erupted for 11 runs in the fourth inning and tallied 14 hits in a 15-3 victory over Miami. Alonso and Tobias each contributed three RBI, while Shore collected the win. After a 1-0 defeat to Virginia, Florida rebounded to oust the Hurricanes, 10-2, behind a barrage of four homers and a seven-strikeout performance by righty Alex Faedo. UF forced a rematch with the $Cavaliers\ by\ scoring\ four\ runs\ in\ the\ third\ and\ five\ in\ the\ fifth\ on\ the\ way\ to\ a\ 10-5\ victory.\ The\ Gators'\ season\ ended\ with\ a\ 5-4\ setback\ to\ UVa,$ which captured its first national title by defeating Vanderbilt

GATORS AT A GLANCE

Overall: 52-18

SEC Record (Finish): 19-11 (4th)

Postseason: 4-1 at SEC Tourney (Champion), 3-0 at NCAA Gainesville Regional, 2-0 at NCAA Gainesville Super Regional, 3-2 at NCAA College World Series

Final Rankings: 3rd in Baseball America, Collegiate Baseball & USA Today

2015 ROSTER

2013 NO31 EN	
Peter Alonso	1B
Shaun Anderson	RHP
Harrison Bader	0F
Logan Browning	OF/LHP
Tyler Deel	LHP/OF
Dane Dunning	RHP
Alex Faedo	RHP
Mike Fahrman	C
Dalton Guthrie	INF
Eric Hanhold	RHP
Christian Hicks	INF
Mark Kolozsvary	C
Taylor Lane	INF
Ryan Larson	OF.
Taylor Lewis	RHP
Jason Lombardozzi	INF
Richie Martin	INF
Brett Morales	RHP
Scott Moss	LHP
Bobby Poyner	LHP
A.J. Puk	LHP/1B
Buddy Reed	0F
Aaron Rhodes	RHP
Mike Rivera	C
Frank Rubio	RHP
JJ Schwarz	C
Logan Shore	RHP
Kirby Snead	LHP
John Sternagel	INF
Josh Tobias	INF
Jeremy Vasquez	1B/0F
Mike Vinson	RHP
Danny Young	LHP
Head Coach: Kevin O'Sullivan	



The Gators reached the College World Series for the fourth time in six years after cruising through the Regional and Super Regional rounds at McKethan Stadium.



2016

Florida had a record-breaking regular season and advanced to the College World Series for the 10th time in program history and the fifth time under Kevin O'Sullivan. The Gators finished with a 52-16 record, one win shy of the school record. UP's .765 win percentage was the highest since 1967 when the team went 28-8 (.778). In the regular season, the Gators reached uncharted waters -- recording a record 44 wins and reaching 40 wins faster than any team in school history (just 48 games). Florida finished unbeaten in midweek contests (14-0) and was 19-2 against in-state competition, including a 2-1 series win at No. 6 Miami and a 5-1 mark against Florida State. Florida set a school record with 29 straight home wins and finished 34-5 in McKethan Stadium.

After finishing second in the Southeastern Conference East Division, Florida played a marathon 14-inning game against No. 7 LSU to open the conference tournament. Despite losing the game 5-3, the Gators rallied to win three straight against Alabama (5-4), No. 3 Mississippi State (12-2) and LSU (1-0) to reach the SEC Tournament Final for the second year in a row. Florida's pitching depth ran out, however, and No. 2 Texas A6M won the final 12-5.

The Gators earned the No. 1 overall national seed, earning a national seed for the seventh time in nine seasons under O'Sullivan. In the NCAA Gainesville Regional, junior Logan Shore picked up a win over Bethune-Cookman (9-3) in the opening game after junior Peter Alonso blasted a pair of home runs to build a comfortable lead. In game two against Connecticut, freshman Jonathan India hit a solo home run in the eighth inning to propel UF to a 6-5 win over the Huskies. Sunday's Regional finale proved to be much smoother, as sophomore Alex Faedo took the mound and allowed just four hits and no runs in eight innings of work. Florida built a 10-0 lead before the Yellow Jackets scored a lone run in the ninth innine.

In the Super Regional, Florida matched up with in-state rival Florida State yet again. The Seminoles took the opening game with a 3-0 win behind starting pitcher Drew Carlton's two-hit shutout performance. The Gators rebounded in game two with Shore (8.0 IP, 2 H, 0 R) on the mound. Alonso and freshman Deacon Liput each had a pair of RBI in a 5-0 win. In Sunday's deciding game, a trio of junior pitchers -- A.J. Puk (3.2 IP, 1 H), Dane Dunning (4.1 IP, 4 H) and Shaun Anderson (1.0 IP, 0 H) -- combined for a shutout to lead the Gators back to the College World Series. A grand slam from sophomore JJ Schwarz in the fifth inning blew the game open as Florida won 7-0 to earn its berth in the CWS.

Florida's combination of pitching and defense -- UF led the SEC in both categories -- wasn't enough once they reached Omaha. In the opening game, Shore allowed just two runs but the Gators offense couldn't provide a lift as UF lost to eventual national champion Coastal Carolina 2-1. In the second game, Faedo's quality start (7.2 IP, 7 H, 2 R/ER) wasn't enough either as Florida lost 3-2 to Texas Tech. A two-run homer in the ninth from Alonso provided hope but it was too little too late.

GATORS AT A GLANCE

Overall: 52-16

SEC Record (Finish): 19-10 (4th)

Postseason: 3-2 at SEC Tourney (Runner-Up), 3-0 at NCAA Gainesville Regional, 2-1 at NCAA Gainesville Super Regional, 0-2 at NCAA College World Series

Final Rankings: 5th in Baseball America & USA Today, 6th in Collegiate Baseball

2016 ROSTER

Peter Alonso	1B
Shaun Anderson	RHP
Hunter Bowling	LHP
Michael Byrne	RHP
Eddy Demurias	INF/RHP
Dane Dunning	RHP
Alex Faedo	RHP
Mike Fahrman	C
Dalton Guthrie	INF
Christian Hicks	INF
MacGregor Hines	RHP
Nick Horvath	OF/LHP
Jonathan India	INF
Mark Kolozsvary	C
Jackson Kowar	RHP
Ryan Larson	OF
Deacon Liput	INF
Jason Lombardozzi	INF
Nelson Maldonado	OF.
Scott Moss	LHP
A.J. Puk	LHP/1B
Buddy Reed	OF
Blake Reese	INF/OF
Danny Reyes	OF
Mike Rivera	С
Frank Rubio	RHP
JJ Schwarz	C
Logan Shore	RHP
Brady Singer	RHP
Kirby Snead	LHP
Jeremy Vasquez	1B/0F

Head Coach: Kevin O'Sullivan

Assistant Coaches: Craig Bell, Brad Weitzel, Lars Davis



The Gators reached the College World Series for the fifth time in seven years after shutting out Florida State in back-to-back Super Regional games.



2017

The 2017 Florida baseball team made history, winning the school's national title. With the title, the Gators became one of six schools to win a national championship in baseball, basketball and football, joining Cal, Michigan, Ohio State, Stanford and UCLA. The Gators are the only program to win a title in each sport in the last 50 years. UF won football titles in 1996, 2006 and 2008 and back-to-back basketball titles in 2006 and 2007.

Florida earned its sixth trip to the CWS in the past eight seasons. Only North Carolina (2006-13) has made six CWS appearances in an eight-year span since the tournament expanded in 1999.

The Gators historic run in Omaha began with a matchup against TCU with a pair of aces on the mound. The Gators Alex Faedo won the duel, going seven shutout innings with just two hits allowed in a 3-0 win. JJ Schwarz gaves UF a 1-0 lead in the first inning. Christian Hicks and Nelson Maldonado each had RBI singles and Michael Byrne pitched two scoreless innings to clsoe the game. In the second game, Florida faced a vaunted Louisville lineup but Brady Singer was masterful, allowing just one run through seven innings of work. Austin Langworthy's solo home run in the third inning opened the scoring and the Gators never looked back. Deacon Liput's three-run shot extended the lead and Mike Rivera had a RBI double to make it 5-0. Nick Horvath and Tyler Dyson combined to work the final two innings to finish off a 5-1 victory.

The Gators stumbled in game three, falling 9-2 in a rematch with TCU, but bounced back with another shutout victory over the Horned Frogs. Facing elimination, Faedo got the ball again and matched his effort in game one with 7.1 scoreless innings before turning it over to Byrne for the save. Christian Hicks RBI double in the fifth gave UF a 2-0 lead and Liput capped the scoring with a RBI single.

In Game 1 of the CWS Finals against LSU, Brady Singer struck out a CWS Finals record 12 batters over seven innings and Byrne notched his 19th save of the year with two scoreless innings at the end to finish off a 4-3 win. The Gators took a 3-0 lead on Jonathan India's double to center field in the fourth inning. After LSU got a pair of runs in the sixth, Rivera gave UF an insurance run with a RBI single to center.

With a championship on the line, Tyler Dyson was called upon to make his second career start and he did not disappoint. The freshman pitched six scoreless innings before giving up an infield single to start the seventh. Kevin O'Sullivan made the move to the bullpen and brought in Byrne with nine outs remaining, Josh Smith greeted Byrne with a double to right field that got LSU on the board and cut the Gators lead to one. A single from Jake Slaughter put runners on the corners for the Tigers with no outs, but agame-changing play kept the Gators lead intact. LSU catcher Michael Papierski grounder a ball to second and Liput flipped to Guthrie for an out at second. As Guthrie was turning the double play, Slaughter was called for runner's interference. The call forced the tying run to remain at third base and the Gators escaped the jam with a flyout from Beau Jordan.

Byrne got into trouble again in the eighth inning after LSU led off with back-to-back singles that put runners on the corners. After striking out Antoine Duplantis, O'Sullivan made a move to the bullpen again and brought in Jackson Kowar. Greg Deichmann swung at the first pitch from Kowar and chopped a ball to first that Schwarz fielded and threw home to get the second out of the inning. Zach Watson flew out to center field to end the threat. Florida blew the game open in the bottom of the eighth. Jonathan India doubled into the left field corner to start a Gators' rally that produced four runs and clinched the victory. Liput's two-run single made it 5-1 and Schwarz capped it off with a sac fly to center field. Kowar worked a scoreless ninth inning for his first career save.

GATORS AT A GLANCE

Overall: 52-19

SEC Record (Finish): 21-9 (1st)

Postseason: 2-1 at SEC Tourney, 3-1 at NCAA Gainesville Regional, 2-1 at NCAA Gainesville Super Regional, 4-1 at NCAA College World

Serie

Final Rankings: 1st

2017 ROSTER

Andrew Baker	OF/LHP
Keenan Bell	1B/0F
Austin Bodrato	OF/RHP
Nate Brown	RHP
Michael Byrne	RHP
Tyler Dyson	RHP
Alex Faedo	RHP
Dalton Guthrie	INF
Christian Hicks	INF
Nick Horvath	OF/LHP
Jonathan India	INF
Mark Kolozsvary	C
Jackson Kowar	RHP
Austin Langworthy	OF/LHP
Ryan Larson	OF.
David Lee	RHP
Deacon Liput	INF
Nick Long	RHP
Nelson Maldonado	OF.
Cole Maye	LHP
Billy McKay	RHP
Kirby McMullen	OF/RHP
Garrett Milchin	1B/RHP
Blake Reese	INF/OF
Mike Rivera	C
Frank Rubio	RHP
JJ Schwarz	1B/C
Brady Singer	RHP
Cam Weinberger	RHP
Head Coach: Kevin O'Sullivan	

Head Coach: Kevin O'Sullivan

Assistant Coaches: Craig Bell, Lars Davis, Brad Weitzel



The 2017 Gators won the first national title in school history, sweeping LSU in the CWS Finals to claim the championship.

GATORS ON DRAFT DAY


Year	Player	Pos.	Team	Round	Phase
1965	Charles Casey	RHP	Kansas City A's	15	June Regula
966	Adrian Zabala*	RHP	Los Angeles Dodgers	58	June Regula
	Kelly Prior*	RHP	New York Yankees	59	June Regula
967	Kelly Prior*	RHP	Kansas City A's	8	Jan. Secondary
	Kelly Prior*	RHP	Kansas City A's	8	June Secondary
	Adrian Zabala*	RHP	Cleveland Indians	10	Jan. Secondary
968	Glen Pickren*	RHP	Washington Senators	2	June Secondary
	Nicholas Nicosia	OF	Minnesota Twins	32	June Regula
969	Glen Pickren*	RHP	Baltimore Orioles	10	Jan. Secondar
	Richard Trapp	SS	Kansas City Royals	12	Jan. Secondary
970	Gus McTheny	OF/C	Milwaukee Brewers	3	Jan. Regula
	Thomas Seybold*	LHP	Baltimore Orioles	28	June Regula
1971	Thomas Seybold*	LHP	Baltimore Orioles	6	Jan. Secondary
974	John Fuller	C	Cincinnati Reds	26	June Regula
975	David Bowden	SS	Detroit Tigers	22	June Regula
1977	Roger Holt	SS	New York Yankees	4	June Regula
	Joseph Ward	OF	San Francisco Giants	19	June Regula
	Ross Baumgarten	LHP	Chicago White Sox	20	June Regula
978	Jim Watkins*	С	Atlanta Braves	1	June Secondar
	Craig Pippin	RHP	Kansas City Royals	30	June Regula
979	Marc Sullivan	С	Boston Red Sox	2	June Regula
	Jim Watkins*	0F	Boston Red Sox	5	June Regula
	Charles Sandberg	1B	Boston Red Sox	9	June Regula
	Rob Teegarden	0F	New York Yankees	17	June Regula
	Pete Teixeira	RHP	Atlanta Braves	19	June Regula
	Larry Hall	SS	Chicago White Sox	21	June Regula
980	David Banes	3B	New York Yankees	16	June Regula
981	Rob Murphy	LHP	Cincinnati Reds	1	Jan. Secondar
	Randy O'Neal	RHP	Detroit Tigers	1	June Secondar
	Dave Falcone	1B	Baltimore Orioles	5	June Regula
	Steve Lombardozzi	SS	Minnesota Twins	9	June Regula
	Ron Cardieri	C	Baltimore Orioles	11	June Regula
	Glenn Carpenter	OF	Houston Astros	25	June Regula
	Larry Mikesell	LHP	New York Yankees	28	June Regula



Catcher Mike Zunino was taken third overall in the 2012 Major League Baseball Draft by the Seattle Mariners, becoming the highest selection in school history.

1982	Rick Bombard	RHP	Houston Astros	10	June Regular
1983	Rich Rice	RHP	Baltimore Orioles	1	June Secondary
	Robby Thompson	SS	San Francisco Giants	1	June Secondary
	Bruce Crabbe*	INF	Cleveland Indians	14	June Regular
1984	Russ Kibler	RHP	Oakland Athletics	4	June Regular
	Scott Ruskin*	OF/LHP	Texas Rangers	4	June Regular
	Bruce Crabbe*	SS	Chicago Cubs	19	June Regular
	Clay Daniel	LHP	Cincinnati Reds	20	June Regular
	Tim Owen	C	Texas Rangers	29	June Regular

1985	Scott Ruskin*	OF/LHP	Cleveland Indians	3	June Regular
	Scott Lusader	OF	Detroit Tigers	6	June Regular
	Jeff Fischer	RHP	Montreal Expos	7	June Regular
	Chris Lombardozzi	SS	New York Yankees	9	June Regular
	Mike Stanley	1B	Texas Rangers	16	June Regular
	Stan Fascher	RHP	Houston Astros	24	June Regular
	David Lee	RHP	Chicago White Sox	25	June Regular
1986	Scott Ruskin*	OF	Montreal Expos	1	Jan. Secondary
	Steve Rosenberg	LHP	New York Yankees	4	June Regular
	Scott Clemo	INF	Montreal Expos	14	June Regular
	Daryl Boyd	RHP	Pittsburgh Pirates	27	June Regular
	Tim Touma	2B	Montreal Expos		Free Agent
1987	Rodney Brewer	1B/0F	St. Louis Cardinals	5	June Regular
	Ken Sebree	RHP	St. Louis Cardinals	13	June Regular
	Mike Parks	RHP	Los Angeles Dodgers	22	June Regular
	Joey Fernandez	OF	St. Louis Cardinals	26	June Regular
	Ed Shea	С	Pittsburgh Pirates	29	June Regular



A third-round pick by the Los Angeles Angels of Anaheim in 2011, left-hander Nick Maronde became the first Gator called up to the Big Leagues in Kevin O'Sullivan's tenure in September 2012.

1988	Joe Klancnik	RHP	Montreal Expos	10	June Regular
	Julio Mendez	SS	St. Louis Cardinals	18	June Regular
	Brian Reimsnyder	OF	New York Yankees	47	June Regular
	Jose Fernandez*	C	Kansas City Royals	48	June Regular
1989	Jamie McAndrew	RHP	Los Angeles Dodgers	1	June Regular
	Jeff Gidcumb	RHP	San Francisco Giants	13	June Regular
	Jose Fernandez*	C	St. Louis Cardinals	14	June Regular
	Todd McCray*	RHP	Oakland Athletics	27	June Regular
	Johnny Wiggs	LHP	Seattle Mariners		Free Agent
1990	Todd Douma	RHP	New York Mets	14	June Regular
	Todd McCray*	RHP	California Angels	17	June Regular
	Billy Minnis	2B	California Angels		Free Agent
	Mike Moberg	OF	Montreal Expos		Free Agent
1991	John Burke*	RHP	Houston Astros	1	June Regular
	Herbert Perry	3B	Cleveland Indians	3	June Regular
	Mario Linares	C	Houston Astros	18	June Regular
	Dave Majeski*	OF	Cleveland Indians	34	June Regular
	Cord Corbitt	LHP	San Diego Padres		Free Agent
			,		
1992	John Burke*	RHP	Colorado Rockies	1	June Regular
	John Pricher	RHP	California Angels	22	June Regular
	Kevin Polcovich	SS	Pittsburgh Pirates	30	June Regular
	Ted Rich	2B	Chicago White Sox	32	June Regular
	Dave Majeski	OF	Milwaukee Brewers	34	June Regular
	Brent Killen	1B	Detroit Tigers		Free Agent
	Brian Purvis	OF	Houston Astros		Free Agent
					_
1993	Marc Valdes	RHP	Florida Marlins	1	June Regular
	Ron Scott	LHP	St. Louis Cardinals	34	June Regular
	Bo Camposano	OF	Northern League		Free Agent
	Steve Dailey	OF	Northern League		Free Agent
	Shane McGinnis	3B	Chicago Cubs		Free Agent
	David Valdes	2B	Los Angeles Dodgers		Free Agent
1					,

GATORS ON DRAFT DAY



A two-time All-South Region and All-SEC recipient in 1984 and 1985, Scott Ruskin enjoyed a four-year Major League career with the Cincinnati Reds, Montreal Expos and Pittsburgh Pirates.



Jim Watkins was the initial Gator to be taken in the first round when he was chosen by the Atlanta Braves in the 1978 Draft.

Robert Dodd	1994	Rob Bonanno	RHP	California Angels	10	June Regular
Brish Duva	1334					, ,
Todd Brown						, ,
Chan Perry 18						
1996 Paul Rigdon						
John Kaufman		Cliditretty	ID	Cleveldilu iliuldiis	44	Julie Regulai
Chuck Hazzard	1996	,				June Regular
John Tamargo		John Kaufman	LHP	Tampa Bay Devil Rays	15	June Regular
Price Pric		Chuck Hazzard	DH	New York Yankees	18	June Regular
Brad Wilkerson 18/0F/LHP Montreal Expos 1 (33) June Re Josh Fog RHP		John Tamargo	SS	New York Mets	21	June Regular
		Eric Castaldo	С	Atlanta Braves		Free Agent
Josh Fogg	1997	David Eckstein	2B	Boston Red Sox	19	June Regular
David Ross	998	Brad Wilkerson	1B/OF/LHP	Montreal Expos	1 (33)	June Regular
Derek Nicholson		Josh Fogg	RHP	Chicago White Sox	3 (89)	June Regular
Todd Johannes* C		David Ross	C	Los Angeles Dodgers	7 (216)	June Regular
Tommy Bond RHP Anaheim Angels 25 (751) June Re RHP Pittsburgh Pirates Free A Pittsburgh Pirates		Derek Nicholson	OF	Houston Astros	16 (482)	June Regular
Tommy Bond RHP Anaheim Angels 25 (751) June Re Michael Gray RHP Pittsburgh Pirates Free A		Todd Johannes*	C	Chicago White Sox	23 (689)	June Regular
Michael Gray RHP Pittsburgh Pirates Free A		,	RHP			June Regular
Greg Catalanotte						Free Agent
Greg Catalanotte	999	Matt McClendon	RHP	Atlanta Braves	5 (174)	June Regular
Mark Ellis SS Kansas City Royals 9 (271) June Re Mike Floyd OF St. Louis Cardinals 22 (672) June Re Ben Grezlovski RHP Anaheim Angels 24 (731) June Re Ober Cardinals 22 (672) June Re Cardinals 24 (731) June Re Cardinals 35 (1050) June Re Cardinals 35 (1050) June Re Cardinals 49 (1436) June Re Cardinals 40 (1444) June						June Regular
Mike Floyd OF St. Louis Cardinals 22 (672) June Re Ben Crezlovski Ben Crezlovski RHP Anaheim Angels 24 (731) June Re Condition Dwight Edge OF OBAland Athletics 30 (903) June Re Condition Dock Pollard OF Pittsburgh Pirates 49 (1436) June Re Condition 000 Tim Olson OF Arizona Diamondbacks 7 (219) June Re Condition 000 Tim Olson OF Arizona Diamondbacks 7 (219) June Re Condition 001 Keik Smalley LHP Atlanta Braves 23 (700) June Re Condition 001 Keith Ramsey* LHP Cincinnati Reds 11 (336) June Re Condition 001 Keith Ramsey* LHP Cincinnati Reds 11 (336) June Re Condition 002 Pat Osborn 3B Cleveland Indians 2 (72) Alex Hart RHP Pittsburgh Pirates 5 (133) Mark Kiger INF Oskland Athletics 5 (158) Keith Ramsey* <					1 1	June Regular
Ben Grezlovski						June Regular
Dwight Edge		,				, ,
Todd Johannes* C Montreal Expos 35 (1050) June Re Dock Pollard OF Pittsburgh Pirates 49 (1436) June Re Mike Smalley LHP Atlanta Braves 23 (700) June Re Kurt Keene INF Toronto Blue Jays 24 (718) June Re Stuart McFarland LHP Toronto Blue Jays 24 (718) June Re Stuart McFarland LHP Toronto Blue Jays 50 (1444) June Re Jay Belflower RHP Arizona Diamondbacks 17 (518) June Re Jay Belflower RHP Arizona Diamondbacks 17 (518) June Re Jay Belflower Jay				,		, ,
Dock Pollard OF						
Tim Olson						June Regular
Tony Socarras		BOCK FORMING	01	Titesburgii ilutes	13 (1130)	june negular
Mike Smalley LHP Atlanta Braves 23 (700) June Re Kurt Keene INF Toronto Blue Jays 24 (718) June Re Stuart McFarland LHP Toronto Blue Jays 50 (1444) June Re 2001 Keith Ramsey* LHP Cincinnati Reds 11 (336) June Re 19a Belflower RHP Arizona Diamondbacks 17 (518) June Re 19a Belflower RHP Arizona Diamondbacks 17 (518) June Re 19a Belflower RHP Arizona Diamondbacks 17 (518) June Re 19a Belflower RHP Arizona Diamondbacks 17 (518) June Re 19a Colorado Deckies 11 (321) Arizona Davidson 10 (304) Re 19a Aron Sobieraj OF San Francisco Giants 13 (397) Revin Coleman RHP St. Louis Cardinals 24 (732) 19a Aron Davidson 2B Cleveland Indians 4 (108) C.J. Smith* 18 Prittsburgh Pirates 6 (165) 19a Sert Dowdy 2B/3B Los Angeles Dodgers <td>000</td> <td>Tim Olson</td> <td>0F</td> <td>Arizona Diamondbacks</td> <td>7 (219)</td> <td>June Regular</td>	000	Tim Olson	0F	Arizona Diamondbacks	7 (219)	June Regular
Kurt Keene INF Toronto Blue Jays 24 (718) June Restruct McFarland LHP Toronto Blue Jays 50 (1444) June Restruct McFarland LHP Toronto Blue Jays 50 (1444) June Restruct McFarland LHP Toronto Blue Jays 50 (1444) June Restruct McFarland LHP Toronto Blue Jays 50 (1444) June Restruct McFarland June Restruct McFarlan		Tony Socarras	C	Anaheim Angels	18 (530)	June Regular
Stuart McFarland LHP Toronto Blue Jays 50 (1444) June Revertification Keith Ramsey* Jay Belflower Jay Belflower Jason Dill OF Texas Rangers Free A 1002 Pat Osborn 3B Cleveland Indians 2 (72) Alex Hart RHP Pittsburgh Pirates 5 (133) Alex Hart Mark Kiger INF Oakland Athletics 5 (158) Keith Ramsey* LHP Cleveland Indians 10 (304) Ryan Shealy Aaron Sobieraj OF Sam Francisco Giants Aaron Davidson 2B Cleveland Indians 46 (1375) 1003 Ben Harrison* CJ. Smith* Brett Dowdy 2B/3B Dos Angeles Dodgers Brian Rose C Arizona Diamondbacks Arian RHP San Francisco Giants 12 (363) Brian Rose C Arizona Diamondbacks Arian Brittsburgh Pirates Brittsburgh Pirates CJ. Smith* Brett Dowdy 2B/3B Dos Angeles Dodgers 9 (271) Ryan Sadowski RHP San Francisco Giants 12 (363) Brian Rose C Arizona Diamondbacks 14 (426) Mario Garza OF/DH Houston Astros 25 (749) Fritz Reichardt OF New York Mets Free A 2004 Justin Hoyman RHP Cleveland Indians 2 (47) CJ. Smith* DF/IB Baltimore Orioles 5 (139) Ben Harrison* OF Cleveland Indians 2 (267) Austin Easley Ben Harrison* OF Cleveland Indians 2 (47) CJ. Smith* Ben Harrison* OF Texas Rangers 7 (201) Jonathan Tucker Jorathan Boston Red Sox Ar (1409) 1005 Jeff Corsaletti* OF Boston Red Sox Ar (1409) 11 (349)		Mike Smalley	LHP	Atlanta Braves	23 (700)	June Regular
Continuation Cont		Kurt Keene	INF	Toronto Blue Jays	24 (718)	June Regular
Jay Belflower RHP		Stuart McFarland	LHP	Toronto Blue Jays	50 (1444)	June Regular
Jason Dill	2001	Keith Ramsey*	LHP	Cincinnati Reds	11 (336)	June Regular
Jason Dill		Jay Belflower	RHP	Arizona Diamondbacks	17 (518)	June Regular
Alex Hart		Jason Dill	OF	Texas Rangers		Free Agent
Alex Hart	2002	Pat Osborn	3B	Cleveland Indians	2 (72)	June
Mark Kiger INF Oakland Athletics 5 (158) Keith Ramsey* LHP Cleveland Indians 10 (304) Ryan Shealy 1B Colorado Rockies 11 (321) Aaron Sobieraj 0F San Francisco Giants 13 (397) Kevin Coleman RHP St. Louis Cardinals 24 (732) Aaron Davidson 2B Cleveland Indians 46 (1375) 2003 Ben Harrison* 0F Cleveland Indians 4 (108) C.J. Smith* 1B Pittsburgh Pirates 6 (165) Brett Dowdy 2B/3B Los Angeles Dodgers 9 (271) Ryan Sadowski RHP San Francisco Giants 12 (363) Brian Rose C Arizona Diamondbacks 14 (426) Mario Garza 0F/DH Houston Astros 25 (749) Fritz Reichardt 0F New York Mets Free A 2004 Justin Hoyman RHP Cleveland Indians 2 (47) C.J. Smith* 0F Texas Rangers 7 (201) Jo		Alex Hart	RHP	Pittsburgh Pirates	5 (133)	June
Keith Ramsey*			INF		1 1	June
Ryan Shealy			I HP			June
Aaron Sobieraj OF San Francisco Giants 13 (397)		,				June
Kevin Coleman RHP St. Louis Cardinals 24 (732)						June
Aaron Davidson 2B Cleveland Indians 46 (1375)		,			1 1	June
C.J. Smith* Brett Dowdy 2B/3B Los Angeles Dodgers 9 (271) Ryan Sadowski RHP San Francisco Giants 12 (363) Brian Rose C Arizona Diamondbacks 14 (426) Mario Garza OF/DH Houston Astros 25 (749) Fritz Reichardt OF New York Mets Free A 2004 Justin Hoyman RHP Cleveland Indians C.J. Smith* OF/IB Ben Harrison* OF Texas Rangers 7 (201) Jonathan Tucker Jonathan Tucker Joff Corsaletti* OF Cleveland Indians 22 (647) Cleveland Indians 22 (647) Jonathan Tucker Jonathan Tucker Jonathan Tucker Jonathan Tucker Joff Corsaletti* OF Cleveland Indians 22 (647) Austin Easley 1B Boston Red Sox 47 (1409) 2005 Jeff Corsaletti* OF Boston Red Sox 6 (198) Alan Horne RHP New York Yankees 11 (349)						June
C.J. Smith* Brett Dowdy 2B/3B Los Angeles Dodgers 9 (271) Ryan Sadowski RHP San Francisco Giants 12 (363) Brian Rose C Arizona Diamondbacks 14 (426) Mario Garza OF/DH Houston Astros 25 (749) Fritz Reichardt OF New York Mets Free A 2004 Justin Hoyman RHP Cleveland Indians C.J. Smith* OF/IB Baltimore Orioles Ben Harrison* OF Texas Rangers 7 (201) Jonathan Tucker Jonathan Tucker Joff Corsaletti* OF Cleveland Indians 22 (647) Austin Easley 1B Boston Red Sox 47 (1409) 2005 Jeff Corsaletti* OF Boston Red Sox 6 (198) Alan Horne RHP New York Yankees 11 (349)	กกร	Ron Harrison*	ne.	Cleveland Indians	A (108)	June
Brett Dowdy 2B/3B	-005					June
Ryan Sadowski RHP San Francisco Giants 12 (363) Brian Rose C Arizona Diamondbacks 14 (426) Mario Garza OF/DH Houston Astros 25 (749) Fritz Reichardt OF New York Mets Free A 2004 Justin Hoyman RHP Cleveland Indians 2 (47) C.J. Smith* OF/IB Baltimore Orioles 5 (139) Ben Harrison* OF Texas Rangers 7 (201) Jonathan Tucker INF Baltimore Orioles 20 (589) Jeff Corsaletti* OF Cleveland Indians 22 (647) Austin Easley 1B Boston Red Sox 47 (1409) 2005 Jeff Corsaletti* OF Boston Red Sox 6 (198) Alan Horne RHP New York Yankees 11 (349)				,		June
Brian Rose		,				June
Mario Garza Fritz Reichardt OF New York Mets Free A 2004 Justin Hoyman C.J. Smith* OF/1B Ben Harrison* OF Texas Rangers Jonathan Tucker Jonathan Tucker Jeff Corsaletti* OF Cleveland Indians CJ (47) CJ Smith* OF Texas Rangers T (201) Jonathan Tucker						,
Fritz Reichardt OF New York Mets Free A 2004 Justin Hoyman RHP Cleveland Indians 2 (47) C.J. Smith* OF/1B Baltimore Orioles 5 (139) Ben Harrison* OF Texas Rangers 7 (201) Jonathan Tucker INF Baltimore Orioles 20 (589) Jeff Corsaletti* OF Cleveland Indians 22 (647) Austin Easley 1B Boston Red Sox 47 (1409) 2005 Jeff Corsaletti* OF Boston Red Sox 6 (198) Alan Horne RHP New York Yankees 11 (349)						June
2004 Justin Hoyman RHP Cleveland Indians 2 (47)						June
C.J. Smith* OF/1B Baltimore Orioles 5 (139) Ben Harrison* OF Texas Rangers 7 (201) Jonathan Tucker INF Baltimore Orioles 20 (589) Jeff Corsaletti* OF Cleveland Indians 22 (647) Austin Easley 1B Boston Red Sox 47 (1409) 2005 Jeff Corsaletti* OF Boston Red Sox 6 (198) Alan Horne RHP New York Yankees 11 (349)		Fritz Reichardt	UF	New York Mets		Free Agent
Ben Harrison* OF Texas Rangers 7 (201) Jonathan Tucker INF Baltimore Orioles 20 (589) Jeff Corsaletti* OF Cleveland Indians 22 (647) Austin Easley 1B Boston Red Sox 47 (1409) 2005 Jeff Corsaletti* OF Boston Red Sox 6 (198) Alan Horne RHP New York Yankees 11 (349)	2004					June
Jonathan Tucker INF Baltimore Orioles 20 (589) Jeff Corsaletti* OF Cleveland Indians 22 (647) Austin Easley 1B Boston Red Sox 47 (1409) 2005 Jeff Corsaletti* OF Boston Red Sox 6 (198) Alan Horne RHP New York Yankees 11 (349)		,				June
Jeff Corsaletti*				Texas Rangers	7 (201)	June
Austin Easley 1B Boston Red Sox 47 (1409) 2005 Jeff Corsaletti* 0F Boston Red Sox 6 (198) Alan Horne RHP New York Yankees 11 (349)		Jonathan Tucker	INF	Baltimore Orioles	20 (589)	June
Austin Easley 1B Boston Red Sox 47 (1409) 2005 Jeff Corsaletti* 0F Boston Red Sox 6 (198) Alan Horne RHP New York Yankees 11 (349)		Jeff Corsaletti*	OF	Cleveland Indians	22 (647)	June
Alan Horne RHP New York Yankees 11 (349)		Austin Easley	1B	Boston Red Sox		June
Alan Horne RHP New York Yankees 11 (349)	2005	Jeff Corsaletti*	OF	Boston Red Sox	6 (198)	June
		,				June
,						June
		,				June

	Tommy Boss	RHP	Boston Red Sox		Free Agent
	Mike Pete	LHP	L.A. Angels of Anaheim		Free Agent
2006	Adam Davis	SS	Cleveland Indians	3 (101)	June
	Brian Jeroloman	C	Toronto Blue Jays	6 (180)	June
	Gavin Dickey	0F	Seattle Mariners	12 (351)	June
	Matt LaPorta*	1B	Boston Red Sox	14 (433)	June
	Bryan Ball	RHP	Seattle Mariners	27 (801)	June
	David Cash	3B	Baltimore Orioles	40 (1195)	June
	Darren O'Day	RHP	L.A. Angels of Anaheim		Free Agent
2007	Matt LaPorta*	1B	Milwaukee Brewers	1(7)	lune
2007	Bryan Augenstein	RHP	Arizona Diamondhacks	7 (223)	lune
	Brian Leclerc	0F	Chicago Cubs	31 (937)	lune
	Michael Branham	RHP	Philadelphia Phillies	39 (1182)	lune
	David Hurst	RHP	L.A. Angels of Anaheim		Free Agent
	David Harst	KIII	L.A. Aligeis of Alianeilli		i ice Ageiit
2008	Cole Figueroa	SS	San Diego Padres	6 (195)	June
	Avery Barnes*	OF	Washington Nationals	40 (1201)	June
	Josh Edmondson	RHP	L.A. Angels of Anaheim	41 (1249)	June
	Jon Townsend	3B	L.A. Angels of Anaheim		Free Agent
2009	Billy Bullock	RHP	Minnesota Twins	2 (70)	lune
2003	Avery Barnes*	0F	Colorado Rockies	11 (331)	lune
	Tony Davis	LHP	Minnesota Twins	12 (372)	lune
	Matt den Dekker*	OF	Pittsburgh Pirates	16 (475)	lune
	Patrick Keating	RHP	Kansas City Royals	20 (602)	lune
	Buddy Munroe	(Minnesota Twins	22 (672)	lune
	Stephen Locke	LHP	L.A. Angels of Anaheim	22 (681)	lune
	Mike Mooney	SS	Baltimore Orioles	23 (686)	lune
	Riley Cooper	0F	Texas Rangers	25 (754)	lune
	Kevin Chapman*	LHP	Chicago White Sox	50 (1513)	June
	Brandon McArthur	3B	Frontier League	(دادا) د	Free Agent
	Dianaon Pital tilal	20	Homici Ecagae		i iee Ageiit



Brian Duva paced the Orange and Blue's offense in at bats, runs, stolen bases and walks in both 1993 and 1994 and was picked by the Cleveland Indians following his senior campaign.



A fixture on the school's all-time statistical chart for both batting and pitching, Brad Wilkerson was a first-round choice of the Montreal Expos in 1998.

2010	Kevin Chapman*	LHP	Kansas City Royals	4 (119)	June
	Matt den Dekker*	OF	New York Mets	5 (152)	June
	Tommy Toledo*	RHP	Minnesota Twins	32 (975)	June
	Hampton Tignor	C	L.A. Angels of Anaheim	36 (1104)	June
	Justin Poovey	RHP	L.A. Angels of Anaheim	41 (1254)	June
	Matt Campbell*	RHP	Cincinnati Reds	43 (1297)	June
	Jeff Barfield	RHP	Detroit Tigers		Free Agent
	Jonathan Pigott	OF	Atlanta Braves		Free Agent
2011	Nick Maronde	LHP	L.A. Angels of Anaheim	3 (104)	June
	Anthony DeSclafani	RHP	Toronto Blue Jays	6 (199)	June
	Alex Panteliodis	RHP	New York Mets	9 (282)	June
	Tommy Toledo*	RHP	Milwaukee Brewers	11 (341)	June
	Josh Adams	2B	Florida Marlins	13 (403)	June
	Preston Tucker*	1B/0F	Colorado Rockies	16 (498)	June
	Ben McMahan	C	Milwaukee Brewers	23 (701)	June
	Matt Campbell*	RHP	Philadelphia Phillies	24 (751)	June
	Greg Larson*	RHP	L.A. Angels of Anaheim	29 (885)	June
	Bryson Smith	0F	Cincinnati Reds	34 (1045)	June
	Tyler Thompson	OF	Washington Nationals	46 (1387)	June
2012	Mike Zunino	С	Seattle Mariners	1 (3)	June
	Brian Johnson	LHP/1B	Boston Red Sox	1 (31)	June
	Nolan Fontana	SS	Houston Astros	2 (61)	June
	Steven Rodriguez	LHP	Los Angeles Dodgers	2 (82)	June
	Austin Maddox	RHP	Boston Red Sox	3 (118)	June
	Preston Tucker*	0F	Houston Astros	7 (219)	June
	Hudson Randall	RHP	Detroit Tigers	7 (244)	June
	Daniel Pigott	0F	Cincinnati Reds	9 (292)	June
	Greg Larson*	RHP	Boston Red Sox	20 (631)	June

GATORS ON DRAFT DAY

2013	Jonathon Crawford Daniel Gibson Taylor Ratliff Johnny Magliozzi Cody Dent Jeff Driskel Karsten Whitson*	RHP LHP OF RHP SS OF RHP	Detroit Tigers Arizona Diamondbacks Arizona Diamondbacks New York Mets Washington Nationals Boston Red Sox Washington Nationals	1 (20) 7 (210) 13 (390) 17 (506) 22 (676) 29 (863) 37 (1126)	June June June June June June
2014	Taylor Gushue Justin Shafer Karsten Whitson* Casey Turgeon Ryan Harris Keenan Kish	C RHP RHP 2B RHP RHP	Pittsburgh Pirates Toronto Blue Jays Boston Red Sox St. Louis Cardinals Boston Red Sox Cincinnati Reds	4 (131) 8 (234) 11 (344) 24 (735) 26 (794) 34 (1025)	June June June June June
2015	Richie Martin Harrison Bader Eric Hanhold Danny Young Taylor Lewis Josh Tobias Bobby Poyner Mike Vinson Aaron Rhodes	SS OF RHP LHP RHP 3B LHP RHP RHP	Oakland Athletics St. Louis Cardinals Milwaukee Brewers Toronto Blue Jays Atlanta Braves Philadelphia Phillies Boston Red Sox Detroit Tigers L.A. Angels of Anaheim	1 (20) 3 (100) 6 (181) 8 (242) 9 (270) 10 (294) 14 (411) 24 (730) 28 (855)	June June June June June June June June
2016	A.J. Puk Dane Dunning Logan Shore Buddy Reed Peter Alonso Shaun Anderson Scott Moss Kirby Snead	LHP RHP RHP OF 1B RHP LHP	Oakland Athletics Washington Nationals Oakland Athletics San Diego Padres New York Mets Boston Red Sox Cincinnati Reds Toronto Blue Jays	1 (6) 1 (29) 2 (47) 2 (48) 2 (64) 3 (88) 4 (108) 10 (312)	June June June June June June
2017	Alex Faedo Dalton Guthrie Mike Rivera Mark Kolozsvary David Lee Frank Rubio Deacon Liput** JJ Schwarz** **Returned to School	RHP SS C C RHP RHP 2B C	Detroit Tigers Philadelphia Phillies Cleveland Indians Cincinnati Reds Pittsburgh Pirates San Francisco 49ers Los Angeles Dodgers Tampa Bay Rays	1 (18) 6 (173) 6 (192) 7 (197) 27 (808) 29 (876) 29 (880) 38 (1129)	June June June June June June

Major League Baseball originally held January and June drafts as well as a late-summer selection of American Legion players (dropped after 1966). The January (eliminated in 1987) and June processes involved a secondary phase for previously drafted but unsigned players. That also was shelved in 1987. Teams unable to sign first-rounders were allotted a supplemental first-round pick the following June.

TOTALS: 195 individuals drafted; 19 First-Round Draft Choices; 23 Free Agents signed

^{*}Adrian Zabala, Kelly Prior (twice), Glen Pickren, Thomas Seybold, Jim Watkins, Bruce Crabbe, Scott Ruskin (twice), Jose Fernandez, Todd McCray, John Burke, Dave Majeski, Todd Johannes, Keith Ramsey, Ben Harrison, C.J. Smith, Jeff Corsaletti, Matt LaPorta, Avery Barnes, Kevin Chapman, Matt den Dekker, Tommy Toledo, Matt Campbell, Preston Tucker, Greg Larson and Karsten Whitson were drafted multiple times because they did not originally sign.

GATORS IN THE MAJOR LEAGUES

FORMER UF PLAYERS WHO HAVE PLAYED IN THE MAJOR LEAGUES (65)


PI	D	MLB	Years in	Years at	MIRT
Player Augenstein, Bryan	Pos.	Debut 2009	Majors 2	Florida 2005-07	MLB Teams Arizona Diamondbacks (2009),
Augenstein, brydn	г	2003	2	2005-07	St. Louis Cardinals (2011)
Aust, Dennis	P	1965	2	1958-61	St. Louis Cardinals (2011)
Bader, Harrison	OF	2017	1	2013-15	St. Louis Cardinals (1965-66)
Baumgarten, Ross	P	1978	5	1975-78	Chicago White Sox (1978-81).
Jaumgarten, 1033	'	1370	,	13/3 /0	Pittsburgh Pirates (1982)
Boney, Henry	P	1927	1	1926-27	New York Giants (1927)
Brewer, Rodney	1B/0F	1990	4	1985-87	St. Louis Cardinals (1990-93)
Burke, John	P P	1996	2	1990-92	Colorado Rockies (1996-97)
Burnett, John	INF	1927	9	1926	Cleveland Indians (1927-34),
Juniett, John	1141	1327	,	1320	St. Louis Browns (1935)
Thaplin, James	Р	1928	4	1925-27	New York Giants (1928-30),
ap, james		1320		1323 27	Boston Bees (1936)
Chapman, Kevin	Р	2013	2	2007-10	Houston Astros (2013-16)
orbett, Doug	P P	1980	8	1970-74	Minnesota Twins (1980-82),
			-		California Angels (1982-86),
					Baltimore Orioles (1987)
len Dekker, Matt	OF	2013	2	2007-10	New York Mets (2013-14)
,					Washington Nationals (2015-16)
DeSclafani, Anthony	Р	2014	1	2009-11	Miami Marlins (2014)
, , , , , , , , , , , , , , , , , , , ,	-		-		Cincinnati Reds (2015-16)
lodd, Robert	Р	1998	1	1994	Philadelphia Phillies (1998)
ckstein, David	SS/2B	2001	10	1994-97	Anaheim Angels (2001-04),
	-,		-		St. Louis Cardinals (2005-07),
					Toronto Blue Jays (2008),
					Arizona Diamondbacks (2008),
					San Diego Padres (2009-10)
Eiland, Dave	Р	1989	10	1985	New York Yankees (1988-91, 1995),
			-		San Diego Padres (1992-93),
					Tampa Bay Devil Rays (1998- 2000)
Ellis, Mark	INF	2002	12	1996-99	Oakland Athletics (2002-11)
					Colorado Rockies (2011),
					Los Angeles Dodgers (2012-13)
					St. Louis Cardinals (2014)
errazzi, William	Р	1935	1	1933-35	Philadelphia Athletics (1935)
igueroa, Cole	INF	2014	1	2007-08	Tampa Bay Rays (2014)
					New York Yankees (2015)
					Pittsburgh Pirates (2016)
ischer, Jeff	Р	1987	2	1984-85	Montreal Expos (1987),
,					Los Angeles Dodgers (1989)
ogg, Josh	Р	2001	9	1996-98	Chicago White Sox (2001),
					Pittsburgh Pirates (2002-05),
					Colorado Rockies (2006-07, 2009)
					Cincinnati Reds (2008)
Fontana, Nolan	INF	2017	1	2010-12	Los Angeles Angels (2017)
Graham, William	Р	1966	2	1955-56	Detroit Tigers (1966),
					New York Mets (1967)
Guise, Witt	Р	1940	1	1929-30	Cincinnati Reds (1940)
Holt, Roger	2B	1980	1	1975-77	New York Yankees (1980)
eroloman, Brian	C	2011	1	2004-07	Toronto Blue Jays (2011)
ohnson, Brian	P	2015	1	2010-12	Boston Red Sox (2015, 17)
(iger, Mark	2B	2006	1	2000-02	Oakland Athletics (2006)
aPorta, Matt	1B/0F	2009	4	2004-07	Cleveland Indians (2009-12)
ombardozzi, Steve	2B	1985	6	1980-81	Minnesota Twins (1985-88),
					Houston Astros (1989-90)
usader, Scott	0F	1987	5	1984-85	Detroit Tigers (1987-90),
					New York Yankees (1991)
Maddox, Austin	P	2017	1	2010-12	Boston Red Sox (2017)
Na ronde, Nick	Р	2012	3	2009-11	Los Angeles Angels of Anaheim (2012-14)
AcAndrew, Jamie	Р	1995	3	1987-89	Milwaukee Brewers (1995-97)
Murphy, Rob	P	1985	11	1979-80	Cincinnati Reds (1985-88),
					Boston Red Sox (1989-90),
					Seattle Mariners (1991),
					Houston Astros (1992),
					St. Louis Cardinals (1993-94),
					New York Yankees (1994),
					Los Angeles Dodgers (1995),
					Florida Marlins (1995)
O'Day, Darren	P	2008	7	2003-06	Los Angeles Angels of Anaheim (2008)
					New York Mets (2009)
					Texas Rangers (2009-11)
					Baltimore Orioles (2012-17)
Olson, Tim	INF	2004	2	2000	Arizona Diamondbacks (2004),
					Colorado Rockies (2005)
O'Neal, Randy	Р	1984	7	1981	Detroit Tigers (1984-86),
					Atlanta Braves (1987),
					St. Louis Cardinals (1987-88),
					Philadelphia Phillies (1989),
					San Francisco Giants (1990)
Ortiz, Javier	OF	1990	2	1982	Houston Astros (1990-91)
Perez, Mike	P	1991	8	1985	St. Louis Cardinals (1990-94),
•		-	-		Chicago Cubs (1995-96),
					Kansas City Royals (1997)
					, , , ,

Perry, Chan	INF/OF	2000	2	1993-94	Cleveland Indians (2000), Kansas City Royals (2002)
Perry, Herbert	INF	1994	9	1988-91	Cleveland Indians (1994-96),
rerry, merbert	INF	1994	9	1200-31	Tampa Bay Devil Rays (1999-2000),
					Chicago White Sox (2000-01),
					Texas Rangers (2002-04)
Polcovich, Kevin	INF	1997	2	1991-92	Pittsburgh Pirates (1997-98)
orter, Ned	P	1926	2	1924-26	New York Giants (1926-27)
Ramsey, William	OF.	1945	1	1939-40	Boston Braves (1945)
Raburn, Ryan	INF/OF	2004	9	2000	Detroit Tigers (2004, 07-12)
Kabuili, Kyali	INF/UF	2004	,	2000	Cleveland Indians (2013-15)
					Colorado Rockies (2016)
					Washington Nationals (2017)
Richbourg, Lance	OF	1921	8	1919	Philadelphia Phillies (1921),
Alciibuurg, Laiice	UF	1321	0	1313	Washington Senators (1924),
					Boston Braves (1927-31),
D: 1 D 1		2000	2	1005	Chicago Cubs (1932)
Rigdon, Paul	Р	2000	2	1996	Cleveland Indians (2000-01),
2 11 61		2042	2	2040.42	Milwaukee Brewers (2001)
Rodriguez, Steven	P	2012	3	2010-12	Los Angeles Dodgers (2012-15)
Rosen, Al	3B/1B	1947	10	1941-42	Cleveland Indians (1947-56)
Rosenberg, Steve	Р	1989	4	1985-86	Chicago White Sox (1988-90),
					San Diego Padres (1991)
Ross, David	C	2002	13	1998	Los Angeles Dodgers (2002-04),
					Pittsburgh Pirates (2005),
					San Diego Padres (2005),
					Cincinnati Reds (2006-08),
					Boston Red Sox (2008, 13-14),
					Atlanta Braves (2009-12)
					Chicago Cubs (2015-16)
Ruskin, Scott	Р	1990	4	1982-85	Pittsburgh Pirates (1990),
					Montreal Expos (1990-91),
					Cincinnati Reds (1992-93)
Sadowski, Ryan	Р	2009	1	2002	San Francisco Giants (2009)
Shealy, Ryan	1B	2005	5	1999-2002	Colorado Rockies (2005-06),
					Kansas City Royals (2006-08),
					Boston Red Sox (2010)
Stanley, Mike	C	1986	15	1982-85	Texas Rangers (1986-91),
,					New York Yankees (1992-95, 1997),
					Boston Red Sox (1996-97, 1998-2000)
					Toronto Blue Jays (1998)
					Oakland Athletics (2000)
Sullivan, Haywood	C	1955	7	1949-52	Boston Red Sox (1955, 57, 59-60),
Juliivali, Haywood		1223	,	1545 52	Kansas City Athletics (1961-63)
Sullivan, Marc	С	1982	5	1977-79	Boston Red Sox (1982, 84-87)
Testa, Nicholas	C	1958	1	1945-46	San Francisco Giants (1958)
Thompson, Robby	2B	1986	11	1983	San Francisco Giants (1986-96)
Tucker, Preston	OF	2015	1	2009-12	Houston Astros (2015-16)
Valdes, Marc	P	1995	- I	1990-92	Florida Marlins (1995-96),
values, MdI L	г	1333	D	1330-32	Montreal Expos (1997-98),
					Houston Astros (2000),
ACIL P	05.45	2004		1000.00	Atlanta Braves (2001)
Wilkerson, Brad	OF/1B	2001	8	1996-98	Montreal Expos (2001-04),
					Washington Nationals (2005),
					Texas Rangers (2006-07),
					Seattle Mariners (2008)
					Toronto Blue Jays (2008)
APIR - D-I-	P	1963	1	1954-56	Kansas City Athletics (1963)
Willis, Dale Zunino, Mike	Ċ	2013	2	2010-12	Seattle Mariners (2013-17)

BOLD indicates current active professional player

- Three Gators made their Major League debut in 2017: Harrison Bader (Cardinals), Nolan Fontana (Angels) and Austin Maddox (Red Sox). In addition, Brian Johnson, Darren O'Day and Mike Zunino saw action at the big league level.
- The Gators have had 77 players chosen in the Major League Baseball Draft over the past 10 years, including a school-record 11 in 2011. Before Kevin O'Sullivan's arrival, the program's high number of picks was eight in both 1999 & 2002. Florida's total of 64 Draft picks since 2010 leads the nation.
- 10 players from Florida's 2010 SEC Championship team that advanced to the NCAA College World Series have reached the Major Leagues: Chapman (Astros), den Dekker (Mets/Nationals), DeSclafani (Marlins/Reds), Fontana (Angels), Johnson (Red Sox), Maddox (Red Sox), Maronde (Angels), Rodriguez (Dodgers), Tucker (Astros) and Zunino (Mariners).
- Rodriguez became the first player from the 2012 MLB Draft to reach the Major Leagues, while Zunino became the first position player from that Draft class to make the Majors.
- Two first-round picks in 2012 (C Mike Zunino at No. 3 and LHP Brian Johnson at No. 31) matched the most by the Gators since 1983; Florida had another pair of first-round picks in 2016 (LHP A.J. Puk at No. 6 and RHP Dane Dunning at No. 29)
- Former UF catcher David Ross (1998) hit a home run in Game 7 of the 2016 World Series, winning his second World Series
 ring while helping the Chicago Cubs to their first title since 1908. He also won a ring with the Boston Red Sox in 2013. Ross is
 among seven former Gator players who have earned World Series rings David Eckstein (2002, 2006), Witt "Lefty" Guise
 (1940), Steve Lombardozzi (1987), Randy O'Neal (1984), Lance Richbourg (1924), Al Rosen (1948).
- Mike Zunino became the highest MLB Draft pick in school history when he was taken No. 3 overall by the Seattle Mariners in 2012 and the Gators have had 16 first-round selections in school history.

GATORS IN THE MAJOR LEAGUES




A first-round pick of the San Francisco Giants in 1983, Robby Thompson became the first Florida player to win a Gold Glove Award when he was recognized for his defensive play following the 1993 season.

DRAFT PICKS IN COACH O'SULLIVAN'S FLORIDA TENURE

School	2008	2009	2010	2011	2012	2013	2014	2015	2016	2017	Total
FLORIDA	3	10	6	11*	9	7	6	9	8	8	77
Vanderbilt	8	6	6	12	6	6	5	8	6	8	71
LSU	7	6	7	7	5	9	5	8	8	8	70
Texas A&M	8	6	3	8	8	4	7	5	13	6	68
Arkansas	4	6	7	6	8	11	6	4	6	6	64
Ole Miss	8	10	5	6	6	4	9	4	6	5	63
South Carolina	7	6	7	11	5	4	7	3	7	6	63
Kentucky	7	4	6	6	9	4	5	5	4	8	58
Georgia	6	11	5	7	3	3	3	7	6	1	52
Auburn	6	4	11	6	4	4	3	2	6	4	50
Mississippi State	6	3	4	4	3	7	4	0	11	3	45
Alabama	3	6	7	4	3	2	4	6	6	2	43
Missouri	2	6	5	4	4	3	2	5	4	5	40
Tennessee	2	5	5	5	1	1	3	6	4	5	37

Former Gator Josh Fogg started Game Three of the 2007 World Series for the Colorado Rockies against Boston
but was on the hook for the defeat. The Red Sox went on to complete a four-game sweep the following night

at Coors Field in Denver, 4-3, to capture their second championship in four years. Fogg finished 2-1 in the playoffs after posting wins over Philadelphia in the National League Division Series and Arizona in the N.L. Championship Series.






• Former Florida All-American David Eckstein appeared









Anthony DeSclafani



Darren O'Day



David Ross



Mike Zunino

ALL-TIME FLORIDA BASEBALL LETTERWINNERS



#19

On March 17, 1990, tragedy struck the Florida Gator baseball community when sophomore left-handed pitcher Steve Georgiadis died. The University established a scholarship endowment in his honor and his iersey number 19 was retired on April 8, 1990.

AAAA

Abell, Billy (1977) Adams, Gus (1936-38) Adams, Josh (2008-11) Adams, Robert (1947-49) Adamson, Bob (1978-79) Addison, Brent (1987-89) Adeimy, Dave (1977-78) Alligood, Bobby (1957) Alonso, Peter (2014-16) Alonzo, Rory (1984) Alos, Mario (1982-83) Alou, Jose (1985-86) Alred, Glen (1949-50) Alvarez, Nick (1996-97) Amor, Manuel (1949-50) Anderson, Charles (1963-64) Anderson, Eric (1982) Anderson, Shaun (2014-16) Andre, Travis (1996-97) Arena Rich (1985-86) Arnette, Johnny (1953-56) Arnold, Brian (1980-81) Arnold, Joey (1993) Arthur, Steve (1967-69) Augenstein, Bryan (2005-07) Aulet, Charles (1997) Aust, Dennis (1960-61)

BBBB

Babcock, David (1957) Bader, Harrison (2013-15) Bagley, Mark (1980-81) Bailey, Jack (1952-53) Bader, Harrison (2013-15)

Baker, Andrew (2017)

Baker Bruce (1970) Baker, Bruce (1975-77) Baldwin, I.H. (1940) Ball, Bryan (2003-06) Bamberg, Dustin (2007-08) Banakas, Christian (1946) Banes, David (1979-80) Bange, Fred (1921-23) Banks, Dennis (1971) Banks, Tom (1967-68) Bannerman, James (1941) Barber, Bryson (2005-08) Barfield, Jeff (2009-10) Barfield, Larry (1971) Barnes, Avery (2006-09) Barnes, Cody (2008) Barnes, Elmer (1947) Barnes Robert (1953 56 58) Bartell, John (1993) Bartelt, David (2002, 04) Bartley, James (1942) Barton, Stephen (2003-06) Basley, Earl (1922) Bass, Edward (1954-55) Baumgarten, Ross (1977) Beaird, Jason (1990-91) Bean, Charlie (1960-62) Beasley, Earl (1922) Beck, Cecil (1926-28) Beck, George (1934) Beeler, Paul (1913) Bekeris, Joe (1967) Belden, Douglas (1945, 47-48) Belflower, Jay (1999-2001) Bell, Jim (1990-91)

Bell, Keenan (2017) Belmonte, Nick (1976-77)

Bentley, Brett (2007-08) Bentley, Bryan (1995) Bentley, Talmadge (1940-41) Bergquist, Richard (1947-48) Bert, Harold (1951-52) Biazis, Andy (1974) Biggart, Jim (1962-64) Bilyk, Gerard (1953-54) Birch, Kenny (2000-01) Birchall, Ron (1962-63) Bishop, Henry (1948) Bittick, Emmett (1949) Black, K.L (1928-30) Blake, Eddie (1920-23) Blalock, Mauri (1929) Blankenburg, Rugen (1917) Blankenship, Tom (1969-70) Blanton, Joe (1972-73) Blaue, Scott (1985) Block, Harvey (1927) Blomgren, Bill (1964-66)

Bloodworth, Leon (1968-70) Bodrato, Austin (2017) Bofshever, Gary (1985-86) Bolander, Bill (1973-74) Bombard. Rich (1981-87) Bomeisl, Matt (2001-04) Bonanno Roh (1991-94) Bond, Tommy (1995-98) Bondi Ine (1930) Boney, Henry (1926-27) Booher, Paul (1959-61) Boss, Tommy (2002-05) Bostwick, Jack (1934-35) Boswell, Eric (1920-22) Bovis, H.E. (1911) Bowden, David (1972-75) Bowling, Hunter (2016) Boyce, William (1968) Boyd, Daniel (1927) Boyd, Daryl (1986) Boyer (1915) Boyeson, Jim (1964-65) Bovis, H.E. (1911) Bracken, Andrew (1942, 47-48) Bracken, Howard (1921-22, 24) Braddy, Ed (1962-63) Bradlev, Bill (1931-33) Brady, Charles (1946) Branham, Michael (2005, 08) Brantley, John (1977-78, 80) Brantley, Scot (1977) Bravo, Walter (1946) Brennan, Doug (1990-93) Bretz, Fred (1970) Brewer, Rodney (1985-87) Brewer, Tommy (1996) Brice, D.M. (1911) Brice, Keith (1998-2001) Brice, Marvin (1949-50) Bridges, Don (1935-36) Bridges, John (1957-58) Brigham, Ned (1986-89) Britton, Rick (1990-93) Brooks, Daniel (2004-05) Browning, Logan (2015) Brown, Ben (2010) Brown, Dan (1971, 73) Brown, Edwin (1947-49) Brown, Kawri (1993-95)

Brown, Nate (2017)

Brown, Paul (1931)

Brown, Russ (1984)

Brown, Richard (1950-51)

Brown, Todd (1994) Brumby (1921) Bryan, R. (1938) Bryant, Bronson (1950-51) Buie, A. P. (1912-14) Buie, D.M. (1912) Bucha, Michael (1940) Bullock, Billy (2007-09) Burke, John (1990-92) Burnett, John (1926) Burnette, Dick (1922) Rurns David (1995) Burns, William (1940-41) Burress, Spencer (1937-38) Busbee, Egbert (1925-26) Butts, Harold (1933)

Byrne, Michael (2016-17) Byrd, Check (1920) Byrd, Julian (1952-53)

Cabot, Linwood (1942, 46)

CCCC

Caforio, Joe (1986-87) Cahill, Leo (1940, 42) Caldwell, J.B. (1975-78) Call, Eric (1982) Camp, Julian (1946-47) Campbell, Matt (2010-11) Camposano, Bo (1990-93) Canales, Josh (1998-99) Canova, F.F. (1919) Cardieri, Ron (1980-81) Cardozo, Jeff (1998-2000) Carlson, Bill (1986) , Jay (2013-14) Carney, Mike (1981) Carpenter, Glenn (1980-81) Carpenter, Robert (1971-73) Carr, Donnie (1981, 83-84) Carlton, Hoyt (1921-22) Carroll, Walter (1933-36) Carrott, Harvey (1950-51) Carson, Joe (1976) Caruthers, Willis (1916-17) Casey, Charles (1965) Cash. David (2006) Castaldo, Eric (1993-96) Castaldo, Gregg (1990) Castalleni, Bob (1973-74) Catalanotte, Greg (1998-99) Cautern John (1989) Chambers, Evan (2008) Chaplin, James (1925-27) Chapman, Bill (1960) Chapman, Kevin (2007, 09-10) Chappell, John (1974-75) Chatman, Alan (1980-81) Chavez, Mark (1984) Checketts, Andrew (1995) Cheresnick, Joel (1973-74) Chism, Chris (1995-96) Clark, Brian (1978) Clark, Eddie (1962) Clark, Edmund (1939) Clark, Harris (1952-53) Clark, Jack (1935-37) Clark, Thomas (1956-57) Clark, Vernon (1930-32) Clarke Charlie (1931) Clayton, William (1947) Clemn Scott (1985-86) Clemons, V.N. (1930-32) Clower, John (1939-41) Coarsey, J.M. (1912-14) Coe, Harry (1951-52) Cohen, Sidney (1934-36) Coker, Jack (1971) Coleman, Bob (1962-63) Coleman, Kevin (1999-2002) Coley, Steve (1988) Colombo, Ron (2000) Combs, John (1973-74) Cooper, Riley (2008-09) Corbett, Doug (1971-74) Corbitt, Cord (1990-91) Corsaletti, Jeff (2002-05)

Cortese, John (1974-77)

Council, Charlie (1947) Courier, Jim (1967-69) Cox, Charles (1933-34) Cox, Tim (1986-89) Coxe. Curtis (1919-21) Crabbe, Bruce (1982-84) Cravey, Randy (1972) Crawford, Jonathon (2011-13) Creamer, Jerry (1988) Creese, Ron (1963-65) Cresan, Matt (2002-04) Cromartie, William (1946) Crum, Ron (1977-78) Cullens, Lee Roy (1952-53) Curtis, lesse (1995) Cuscaden, A.M. (1912) Cushman, Dan (1965-67)

DDDD

Dagg, Robert (1917)

Dailey, Steve (1993) Dale, Chuck (1978-79) Damm, Gerard (1951-52) Damon (1915) Danciu, Parker (2013) Daniel, Clay (1983-84) Daniels, Mike (1976) Danztler, Brad (1983-84) Darty, Walt (1977-78) Davidson, Aaron (2000-02) Davis, Adam (2004-06) Davis, Andy (2005) Davis, Bradley (1987) Davis, Bryant (1947-48) Davis, Calvin (1947-48) Davis, E. (1917) Davis, F.G. (1911-13) Davis, Edward (1955-56) Davis, Joseph (1951-52) Davis, Tony (2007-09) Davis, William (1942) Deal, Carl (1940) Deans, Ronnie (1979-80) Dehs Ine (1974) Deel, Tyler (2014-15) Dehon, A.L. (1923-24) Delaney, Paul (1937, 39) Del nach, Bennett (1931) Demurias Eddy (2016) den Dekker, Matt (2007-10) Dent Cody (2010-13) Derr, Norman (1929-31) DeSclafani, Anthony (2009-11) DeVaughan, Derek (1999) DeVirgilis, Nick (1970, 72-73) DeVries, Andy (1992) DeWolf, Levent (1942) Diaz (1915) Diaz, Alex (1993-94) Diaz, George (1982) Dichter, Danny (1994) Dickerson, Harvey (1950-51) Dickey, Douglas (1952-53) Dickey, Gavin (2004-06) Dicks, Christian (2013) Dill. Iason (1998-2001) DiModugno, Nicholas (1950-51) DiSalvo, Tony (1945) Dixson, Ray (1922) Dobbins, Ron (1975) Dobies, Tony (1968-71) Dodd, Robert (1994) Donini, Frnie (1984) Dooley, Jesse (1933-35) Dorsett, Leon (1959-61) Douma, Todd (1988-89) Dowdy, Brett (2003) Drew, John (1935) Dring, Bo (2003-04) Driver, Harry (1939-40) Drucker, Scot (2001-02) Duckworth, Bob (1921-22) Duda, Walter (1957) Duggan, J. (1936) Dulaney, Tommy (1971-73) Duncan, F.H. (1922)

Duncan, Matt (1995-96) Dunlap, John (1982-83) Dunn, Bill (1983) Dunning, Dane (2014-16) Durant, Rick (1985) Duva, Brian (1991-94) Duva, Tysen (1995) Dyer, James (1945) Dyson, Tyler (2017) Dzurus, Jim (1960-61)

EEEE

Easley, Austin (2004) Eason, Tom (1968-69) Eassa, Jack (1945) Eckstein, David (1994-97) Eckstein, Rick (1996) Edge, Dwight (1997-98) Edgerton, D.C. (1911) Edmondson, Josh (2005-08) Edwards, Charles (1947-48) Edwards, T.J. (1924) Edwards, Tom (1987-88) Eggart, Danny (1963-65) Eidam, James (1994-95) Filand Dave (1985) Ellenburg, James (1957-59) Fllintt, limmy (1962-64) Ellis, Mark (1996-99) Embry, W.F. (1915) Emerson, Alan (1978-79) Emerson, C. (1942) Empie, Dean (1977) Entrekin, Ward (1996) Eppert, Kenneth (1935-37) Estrada, Kevin (2000-01) Everett, Joe (1951-52)

FFFF Faedo, Alex (2015-17) Fahrman, Mike (2013-16) Falcone, Dave (1980-81) Falkenbach, Connor (2002-05) Fannin, David (1958) Farmer, Henry (1962) Farrior, Rex (1915-17) Fascher, Stan (1984-85) Faulk, H. (1940) Fawbush, Shawn (1982-83) Feinstein, Brian (1984-85) Fenster, Larry (1957) Ferguson, Chester (1928) Fernandez, Joey (1986-87) Fernandez, Jose (1987-89) Ferrazzi, Bill (1933-35) Ferrer, Mike (1981-82) Ferrigno, Carmen (1940-42) Fielding, Robert (1947-48) Figueroa, Cole (2007-08) Finkelstein, Howard (1971) Finkle, Theodore (1954-55) Finney, Bill (1973-75) Fischer, Jeff (1984-85) Fisher, Eugene (1928-30) Fiske, John (1930) Fitzgerald, Terry (1976-77) Fladd, John (1970-71) Fleetwood, Ray (1968) Fleming (1921) Fleming, Don (1958-60) Flower, Robert (1950-51) Floyd, John (1985-86) Floyd, Keith (1982-83) Floyd, Mike (1997-99) Floyd, Steve (1980-82) Fogg, Josh (1996-98) Fontana, Nolan (2010-12) Forbes, Robert (1947-48) Forbess, James (1946) Ford, Donald (1947-48) Foster, Dennis (1981) Foster, Matt (2002) Foster, Teddy (2007-09) Frady, Martin (1950-51) Frake, John (1967-68)

Franklin, Clint (2007-10)

Frazier, Jim (1967) Frazier, Rufus (1965-67) Freshcorn, Chris (2008) Frohock, Patrick (1959) Fuchs, Matt (2004) Fujinaga, Evan (1997) Fuller, Dave (1967-68) Fuller, John (1972-74) Fuller, Len (1970-71) Fussell, Charles (1948)

Gaines, Frederick (1948-50)

GGGG

Galuzian, Johnny (1931-33) Gamble, William (1925-27) Garcia, Louis (1948-50) Garcia, Raymond (1947-48) Gardiner, Carl (1958) Gardiner, Wally (1970-73) Gardner, James (1951-52) Garrigus, Robert (1947) Garza, Mario (2002-03) Gaski, Matt (2005-06) Gaspard, Joe (1988) Gates, M. (1940-41) Gawriluk, Kris (2006-07) Gedaminski, Todd (1986-87) Geissinger, Robert (1957-59) Georgiadis, Steve (1989-90) Getzen, Hart (1916-17, 20) Gibson, Daniel (2011-13) Gibson, Mike (1971) Gidcumb, Jeff (1988-89) Giddings, Wayne (1981) Giese, Mike (1972) Gillmore, K. (1933) Givens, Lynn (1976-77) Glass, Larry (1978) Gleichowski, Ryan (1998-99) Glenn, Tommy (1967) Godwin, Robert (1955-57) Goldberg, Edward (1941) Goldfarb, Jamie (2002-03) Gonzalez, Brian (1980) Gonzalez, Edward (1949-50) Gonzalez, Herbert (1956) Goodrich, Phil (1986) Gore, Gene (1949-50) Goss Matt (1999-2002) Graham, William (1955-56) Grant. Mike (1979-80) Gray, Henry (1920-23) Gray, Howard (1951-52) Gray, Michael (1997-98) Graziano, Matt (2003) Green, A. (1936-37) Greenberg, Fred (1972) Gregory, Lewis (1939) Grezlovski, Ben (1998-99) Griffin, Dan (1964-66) Griggs, O.B. (1932-33) Gross, Ed (1966-67) Gruber, Jim (1969-70) Guenther, Rick (1968) Guinn, Charles (1948-49) Guise, Witt (1930) Gunn. F.F. (1922-23) Gushue, Taylor (2012-14) Guthrie Dalton (2015-17)

нннн

Haddock, Thomas (1952-53) Hagan, Ken (1988) Hall, Larry (1976-79) Hamilton, Kenneth (1945) Hammond, Keith (1985) Hancock, A.R. (1915) Hanhold, Eric (2013-15) Hardee, C.J. (1919-20) Harman, Will (1969-71) Harris, George (1942) Harris, Richard (1955) Harris, Ryan (2012-14) Harrison, Ben (2001-04) Hart Alex (1999-2002) Hartman, Genie (1937-39) Hartman, George (1919-22)

Duncan, Jim (1962-64)

ALL-TIME FLORIDA BASEBALL LETTERWINNERS

Haskel, Todd (2012-13) Haskins, Bernie (1961-63) Haskins, Harold (1945) Hasskew, Joe (1992-93) Haught, Brian (1996-98, 2000) Hausenbauer, Eddie (1942) Hawkins, Bob (1965-66) Hazen, Jack (1951-52) Hazzard, Chuck (1995-98) Heath, Matt (1999-2000) Hedgecock, Ben (2001-02) Hedgerock, Mark (1971-72) Heisler, Larry (1989) Heisterman, Greg (1975) Heller, Michael (2010) Helveston, Rudy (1927-28) Henderson, R.P. (1912-13) Henderson, W.C. (1912) Henley, Mike (1980-81) Herskowitz, Jack (1960) Hickland, A. (1935) Hicks, Christian (2015-17) Hicks, Jake (2007-08) Hicks, J. (1936-38) Higgs, Arthur (1939-40) Hightower, Matt (2006) Hiller, Eric (1975-77) Hirsch, James (1951-52) Hitchcock, George (1921-23) Hobbs, Joe (1956) Hodges, David (1966-67) Hodges, Lance (1984-87) Holland, Carl (1940-41) Holland, S.L. (1915-16) Hollenkamp, Jay (2001) Hollis, Charles (1954-55) Holt, Roger (1975-77) Horenbein, Barry (1951-52) Horne, Alan (2005) Hornsby, Edward (1942) Horsey, James (1946-47)

Horvath, Nick (2016-17) Howell, William (1938-39) Howie, Lynn (1959-61) Hoyman, Justin (2003-04) Hudson, Josh (1997) Hudson, Rodney (1947-48) Huerta, Bubba (1973-74) Hughes, Dennis (1982-83) Hughes, Harold (1939) Huggins, Harvey (1925) Huie (1921) Hull, Ray (1970-72) Hunter, J.P. (1911) Hurst, David (2006-07) Hurst Glenn (1970-72) Hurst, James (1947-48) Hurt, James (1954-56) Hutton, Jason (1999)

Ш

India, Jonathan (2016-17) Inmnan, Rudy (1928) Ivey, Bob (1936-38)

Jackson, Andrew (1958-59) Jackson, Edward (1949) Jackson, Jeff (1997) Jackson, Newton (1935-37) Jacobs, Mike (1968-69) Jaffe, Lawrence (1953-54) Jefferson, Byron (1983-84) Jeroloman, Brian (2004-06) Johannes, Todd (1996-99) Johnson, Brian (2010-12) Johnson, Gibb (1924) , Johnson, Henry (1941-42) Johnson, James (1924) Johnson, Jim (1916) Johnson, Robert (1939-40) lohnson, Tim (1998-2000) Johnson, Tyson (1986-88) Johnston, Brownie (1965) Joiner, Jim (1975-76) Inlin. Will (2009)

Jones, Charles (1953-54) Jones, George (1939-40) Jones, Lamar (1940) Jones, Terry (1975-76) Juhl. Mike (1990) Julich, Chester (1945) Justice, Chet (1992-93)

KKKK

Kaelber, Charles (1950-51) Kahn, David (1967-69) Kansriddle, Edward (1953-54) Kaplan, Robert (1942) Katz, H.L. (1924) Kaufman, John (1994-96) Keating, Patrick (2006-09) Keen, Kevin (1999) Keene, Kurt (1999-2000) Keller, Gary (1966) Kelley, Dan (1929) Kelley, Keith (1981-82) Kellogg, Kerry (1978-79) Kelly, Edward (1942) Kennedy, Ryan (2004) Kent, Dean (1993-95) Kenworthy, Jack (1963, 65-66) Kerby, Clifton (1936-38) Kihler, Russ (1983-84) Kieszek, Larry (1970-71) Kiger, Mark (2000-02) Killen, Brent (1991-92) King, Charles (1953-54) Kinney, Ralph (1950-51) Kinsey, H. (1933-34) , Keenan (2011-12, 14) Klancnik, Joe (1988) Klebonis, David (1999-2002) Knellinger, Milton (1946) Knight, Bobby (1950-51) Knight, Palmer (1991-93) Knollin, Chris (1996-97) Kokinda, Chris (1992-95) Koleda, Pete (1939-41) Kolozsvary, Mark (2015-17) Kowalski, Bob (1970-73)

Kowar, Jackson (2016-17)

Krsnich, Nick (1981-82) Kubin, Jared (2005. 07) Kuhn Karl (1990) Kurth, Wayne (1977) Kynes, James (1947-48)

LLLL

Lado, Norbert (1960-62) LaCoste, J.K. (2006-08) Lagano, Al (1927, 29-30) Lagano, Albert (1951-52) Laird, A.S. (1924) Landress, Dale (1959-61) Lane, Taylor (2015) Langston, B.G. (1911-12)

Langworthy, Austin (2017) Lanoux, Carol (1961-63)

LaPorta, Matt (2004-07) Larson, Greg (2009-12) Larson, Rvan (2014-17) Larson, Wes (1954-57) Law, Chris (1990) Lawler, S.W. (1912) Lawler, Travis (2008) Leclerc, Brian (2004-07) Ledbetter, Ted (1972-73) Ledoux, John (1947-48) Lee, Art (1971-74) Lee, David (2017) Lee, David (1984-85) Lee, John (1989) Lester, Gene (1922) Lewis, Kevin (1992) Lewis, Steve (1970-72) Lewis, Taylor (2015) Liddon, Lefty (1919-21) Linares, Mario (1988-91) Lindren, Aldeen (1947) Lipsitz, William (1933) Liput, Deacon (2016-17)

Livers, Corev (1983)

Livingston, David (1978-79) Locke, Stephen (2005, 07-09) Logan, John (1923-25) Lomack, Tony (1988) Lombardozzi, Chris (1985) Lombardozzi, Jason (2014-16) Lombardozzi, Steve (1980-81) Long, Buford (1952-53) Long, Donald (1959) Long, Eddie (1935-37) Long, Harold (1948-51)

Long, Nick (2017)

Lopez, AI (1960-63) Lopez, Richard (1959) Lotspiech, A.A. (1915-16) Lowrie, Joe (1940) Lujack, Stanley (1966-67, 69) Lundquist, Bob (1972-73) Lusader, Scott (1984-85) Luttringer, Collin (1986)

MMMM

Maag, Greg (1975) MacDonald, Eddie (1991) MacFarlane, Gary (1960) MacKay, Tripp (1993-94) Macon, Rod (1968-70) Maddox, Austin (2010-12) Madigan, James (1970-71) Madison, William (1919-21) Madson, Christian (2003-05) Magliozzi, Johnny (2012-13) Mahannah, Wade (1921-23) Majer, Joe (1979-80) Majeski, Dave (1989-92)

Maldonado, Nelson (2016-17)

Maley, Matt (2001-04) Manchester, Bud (1942, 46) Maniotis, Nick (1978-79) Manning, Charles (1952-53) Manning, Ed (1937-39) Marcum, Craig (1986-87) Marlowe, Alvin (1956-57) Maronde, Nick (2009-11) Marsh, Alexander (1948-49) Marsh. Ray (1926-28) Marshall, Tom (1926-28) Marsters, Brandon (1994-95) Martin. Richie (2013-15) Martin. Tv (1997-98) Martin, Virgil (1950-51) Martinez, Fric (1990) Martinez, Felix (1984-85) Massey, Richard (1952-53) Mathena, Shawn (1980) Mathers, Brandt (1992-93) Matthews, Scott (1982-83) Mattson, Braden (2014) Maxcy, Lee (1956-58)

Maye, Cole (2017)

McAlpine, Robert (1953-54) McArthur, Brandon (2005-09) McAndrew, Jamie (1987-89) McAndrew, Jeff (1990) McAninch, Mark (1988) McAuley, Charles (1925) McCallum, Hugh (1917, 19) McCarthy, Arin (1997) McCarthy, Mike (1975-78) McClellan, Darren (1993-95) McClellan Mike (1980-81) McClellan, Nick (1991-92) McClellan, Sean (1993-95) McClellan, William (1939) McClendon, Henry (1922-24) McClendon, Matt (1997-99) McCray, Todd (1989-90) McCreary, Don (1958-60) McDonald, Frank (1977-78) McFarland, Stuart (1998-2000) McFatter, T.K. (1925) McGinnis, Shane (1992-93) McGraw, Craig (1980-81) McGriff, Perry (1958-60) McHale, Ray (1970) McKendree, James (1941-42) McKinney, Pete (1998-99)

McLeod, M. (1936) McLucas, L. (1929) McMahan, Ben (2009-11) McMillan, Neil (1963)

McMullen, Kirby (2017)

McNulty, Chester (1954-55) McRae, Duncan (1947) McTheny, Guy (1969-70) Meadows, Bobby (1976-77) Medina, Octavio (1996-97) Mendez, Julio (1987-88) Mengez, William (1947) Mercadante, Ine (2002-03) Mercer, Ken (1991-92) Merrill, Bobby (1983) Merrin, George (1925-26) Merrin, R.G. (1915-16) Merritt, Richard (1925) Methbin, Greg (1945) Mickler, Paul (1939) Mikesell, Larry (1980-81)

Milchin, Garrett (2017) Miller (1921)

Miller, Donald (1940) Miller, J.T. (1924) Miller, Matt (1987) Miller, Mike (1990) Miller, Scott (1995) Milligren, Clifford (1948) Minicone, Steve (1978-79) Minnis, Bill (1989-90) Minor, leff (1938) Mitchell, Connor (2012-13) Mizell, Everett (1934, 36) Mizell, lack (1931-33) Mlotkowski, Mike (2001) Moberg, Mike (1986-90) Monk, Scott (1990-92) Montgomery, Earl (1962-64) Montsdeoca, Fred (1948-51) Mooney, Mike (2009) Mooney, Ottis (1945) Moore, Bruce (1965-66) Moore, Eddie (1932-34) Moore, George (1954-55) Moore, Tom (1960, 62-63) Moore, Thomas (1939-41) Moraitis, Nick (1992) Morales, Brett (2014-15) Morcroft, Keith (1974-76) Morcroft, Randy (1963-65) Moreno, Carlos (1980-81) Morris, Randy (1976-79) Morrison, Buster (1972) Morse Rick (1967-68) Mortellaro, Paul (1946) Mossburg, Nelson (1947) Mosher, Craig (2000) Mosley (1915) Moss (1921) Moss, Scott (2016) Mostow, Nathan (1940-42) Moul (1921) Moyer, Jeff (2011-12) Mulcahy, J (1938) Mullaney, Kyle (2007-08) Mullins, L.D. (1937-39) Munroe, Buddy (2008-09) Murphy, Rob (1979-80) Murray, James (1942)

NNNN

Murrie, Joel (1974-75)

Naylor, Dean (1982) Neer, Cody (2006-07) Nelson, Chris (1993) Nevin, Stephen (1954-55) Newman, Mike (1972-73) Newton, R.D. (1923) Nicholson, Derek (1997-98) Nicholson, Jerry (1959-62) Nicosia, Nick (1967-68) Nystrom, Peter (1999-2001)

0000

O'Berry, W.H. (1916) O'Day, Darren (2003-06)



Pictured with former Gator football coach Bob Woodruff, Haywood Sullivan was a two-year letterwinner at UF who later became the General Manager and Owner of the Boston Red Sox.

O'Neal, Randy (1981) O'Neal, Randy (1958-60) Oestricher, Ray (1958-60) Ogilvie, Ray (1919-20) Olson, Tim (2000) Ogle, Brian (1996-97) Ondich, Art (1962-63) Oosterhoudt, Frank (1926-27) Orr, Danny (1965-67) Ortiz, Javier (1982) Osborn, Pat (2000-02) Ovca, Mike (1967-69) Overcash, Ronnie (1960) Owenby, Carl (1929) Owens, George (1947-48) Owens, James (1946) Owens, Tim (1983-84) Owens, Tom (1927-29) Owens, W.B. (1923) Oxley, Tim (1987-89)

PPPP

Pace, Dick (1948-50) Padecky, Bob (1967) Palomba, Lou (1986-87) Palmer, Tyler (2011) Palmer, Winston (1941) Panteliodis, Alex (2009-11) Park. Min (1991) Parker, Matt (1992-94, 96) Parker, Robert (1925) Parks, Mike (1987-88) Parrish, Bernie (1956-58) Pavelka, Edward (19-68) Pendley, Don (1964-66) Pennington, Fonia (1937-39) Pennock, A. (1933, 35) Pennock, Henry (1939-41) Pent. Vennie (1958-60) Perez, Michael (1985) Perkins, Randy (1979) Perry, Chan (1993-94) Perry, Herbert (1988-91) Pesce Louis (1952-54) Pete, Mike (2002-05) Peters, Mike (1987) Petrie, Chris (2006-07) Phalines, Richard (1964) Phillips, Lloyd (1924) Picano, Mike (1967-68) Pickren, Glen (1968-70) Piercefield, Dane (1960-61) Pigott, Daniel (2009-12) Pigott, James (1946, 48) Pigott, Jonathan (2007-10) Piller, Joe (1983-84) Pippin, Craig (1975-78)

Pitman, R. (1931-33) Pittman, Owen (1924) Pless, Glenn (1927-28) Ploeckleman, Ray (1924) Plumer Herh (1933-34) Poage, W.B. (1912) Polcovich, Kevin (1991-92) Poole. Roy (1948-51) Poole, William (1947-48) Ponser F.F. (1916) Poovey, Justin (2009-11) Pope, Arthur (1947-48) Porter, Dave (1961, 63-64) Porter, Dick (1924-26) Porter, Ned (1924-26) Porter, Steven (2004-07) Poston, Dick (1942) Potter, Tom (2001-03) Powell, Charles (1945) Powell, John (1947-48) Powers, Earl (1936-37) Powers, Zack (2011, 13-14) Poyner, Bobby (2012-15) Price, C.W. (1960-62) Price, T.E. (1913-14) Price, W.C. (1911-12) Pricher, John (1989-92) Prida, Xavier (1973-74) Pride, Austin (2006-07) Priest Frnie (1933-35) Prior, Kelly (1965-67) Proctor, Julian (1936-37) Provost, Breece (1927-28) Puk, A.J. (2014-16) Puldy, Stephen (1957) Pulliam, W. (1913) Purvis, Brian (1991-92)

Pisani, Clayton (2007-09)


0000

Quatrino, Greg (2005-06)

RRRR

Raburn, Ryan (2000) Ramos, James (1992-93) Ramjit, Vickash (2011-13) Ramsdell, A.W. (1915-16) Ramsey, Keith (2001-02) Ramseyer, Ted (1947-48) Ramshaw, Jimmy (2000-02) Randall, Hudson (2010-12) Rasponi, Eugene (1968) Rassel, David (1975) Ratliff, Thomas (1971) Rawlings, Charles (1956) Reed, Buddy (2014-16) Reed. David (1981-82)

ALL-TIME FLORIDA BASEBALL LETTERWINNERS



Nick Belmonte's 42 stolen bases during the 1976 season remain the school record.

Reed, George (1950-51) Reese, Blake (2016-17)

Reger, Gary (1978) Register, James (1949-50) Reich, John (1971-74) Reichardt, Fritz (2003) Reid, Cory (2013) Reilly, John (1973-74) Reimsnyder, Brian (1988-89) Rencher, Robert (1929-31) Renshaw, C. (1936-37) Reumann, Lee (2009) Reyes, Danny (2016) Reves, George (1982-83) Reynolds, Terry (1976) Reynolds, W.E. (1947-48) Rhine Alan (1997-98) Rhoades, Steve (1993) Rhodes, Aaron (2013-15) Rhodes, William (1938-40) Rice, Rich (1983) Rich, Ted (1988-90, 92) Richart, Larry (1995) Richards, W. (1929) Richborg, Lance (1919, 22) Rick, Sammy (1974-75) Rickerson, Scott (1981-82) Ricketts, Dave (1976) Ricks, Byron (1940) Riddell, Jim (1973) Rigdon, Paul (1996) Riggins, L.W. (1914) Riggins, S.W. (1912-13) Ringgold, Don (1961-62) Riordan, Jake (2002-03) Ritch, Sanford (1956) Rivera, Mike (2015-17) Roach, Spencer (1920-22) Robbins Art (1972-73) Roberson, Brady (2013) Roberson Lee (2003-04) Roberts, Charles (1994-95) Roberts, Clinton (1949-50) Roberts, Q. (1931, 33) Robinson, Elmo (1937-39) Robshaw, Leslie (1957) Rodriguez, Sergio (1996-99) Rodriguez, Steven (2010-12) Rogero, AI (1931-33) Rogers, Alonzo (1917) Rogers, Morris (1948-49)

Rogers, Wayne (1968-70)

Rojas, Eddie (2000-01)

Rojo, Andy (1995)

Roll, Jacob (1996) Rollyson, Mike (1968) Rollyson, Ray (1963, 65-66) Rood, Raymond (1917) Rosabal, Jandy (2009-10) Rose, Brian (2000-03) Rose, Larry (1974) Rose, Tommy (1998) Rosen, Jerry (1946) Rosenberg, Steve (1985-86) Rosenbush, Carl (1916-17) Rosenthal, I.D (1917) Ross, David (1998) Rowe, Harold (1935-37) Rubin, Harold (1937-38) Rubio, Frank (2014-17) Rue, Harvey (1941) Rumble, Pat (2003) Rushing, Wallace (1948-49) Ruskin, Scott (1982-85) Russ, Michael (1993) Russo, Joe (1990-91) Ruteowski, Daniel (1947-48) Rutledge, Allen (1987-88)

SSSS

Saba, Bill (1959-60) Sadowski, Ryan (2002) Sale (1921) Sammon, Pete (1945) Sanabria, Adam (2003-04) Sandberg, Chuck (1979) Sanford, Scott (1986-87) Sapp, E.B. (1945) Sarra Lamar (1925-27) Satin, Sam (1995) Sauls, Ed (1930) Savage, David (1986) Scarborough, Earl (1942, 45) Scarborough, Rick (1969-72) Schacht, Roland (1947) Schaffer, Don (1950-51) Scharff, Tony (1989) Scheinhoft, Len (1960-62) Schimchak, Ken (1981) Schirard, Pete (1932-34) Schlemmer, John (1980-81) Schmidt, John (1940, 42) Schnell, Steve (1954) Schuvler (1915) Schwarz, JJ (2015-17) Scoggins, Albie (1982-83)

Scott I (1921-22)

Scott, Lawrence (1954-55)

Seagraves, Bill (1969-70) Seay, Johnny (1935-36) Sebree, Ken (1986-87) Sedell, Brandon (2012) Seroyer, Shane (1996-99) Sevbold, Tom (1969-71) Seymour (1915) Shafer, Justin (2012-14) Shaffer, Donald (1949-50) Shannon, Tom (1964-66) Sharkins Tony (1990) Shaw, Alex (1912-14) Shea, Ed (1986-87) Shealy, Ryan (1999-2002) Sheffield, Larry (1968-71) Shelley, Paul (1935) Shelly, Walter (1945, 47) Sherrard, Harold (1941) Sherrill, William (1931) Shirley, J.J (1928-30) Shiver, Bob (1959-61) Shoemaker, Robert (1946) Shore, Logan (2014-16) Shulock, Jim (1974-77) Siegel, Matt (1998-2001) Silsby, Link (1931) Simmons, Curtis (1925) Simon, Joey (2000-01) Simpkins, Chris (1993-94) Simpson, Rudy (1951-54)

Simpson, Tucker (2013)

Singer, Brady (2016-17) Sinicropi, Jim (1974-75) Sizemore, Donwyn (1953-54) Skipper, Brent (1995) Sklodowsky, Ziggy (1946) Skorunski, Ion (2004) Sloan, Milton (1946) Slough, Sam (1928-30) Smalley, Mike (2000) Smith, Brett (2007) Smith, Bryson (2010-11) Smith, C. (1930) Smith, C.J. (2002-04) Smith, Casey (1997-98) Smith, Charles (1958-59) Smith, F.S. (1923) Smith, Rickey (1959-61) Smith, Sidney (1957-59) Smith, Wilkie (1974-75) Snead, Kirby (2014-16) Sobieraj, Aaron (2000-02) Socarras, Tony (1999-2000) Sordo Eddie (1993) Sowell, Ronnie (1994-95) Sowers, Tony (1983-84) Spears, Shane (1994-95) Spellman, Joe (1991) Spencer, G.W. (1921-23) Spicola, Tommie (1947) Spottswood, Chas (2006, 09-10) Stahl, David (1981) Stamper, John (1977) Stangry, Joseph (1946-47) Stanley, Mike (1982-85) Stant, Kevin (1984-85) Stanton, T.J. (2001) Steele, Jim (1971-72) Steinhauer, Seth (2005) Stephens, Bill (1939) Stephens, J.J. (1936) Stephens, Joe (1939) Stenhens, Norman (1947) Sternagel, John (2014-15) Stevens, Kent (1950-51) Stevens, Tony (1979-80) Stewart, Donald (1947) Stewart, Stan (1994) Stockman, Eddie (1972-73) Storter, N.S. (1912) Stradley, Donald (1947-48) Stratton, Richard (1947, 50) Stripp, Billy (1986)

Stroemer, Terry (1967-68)

Stuart, Brent (1990-91)

Stull, Walter (1957)

Stump, Corey (2012)
Stypulkowski, Kevin (2013)
Suarez, Bennie (1945-46)
Sullivan, Bill (1961)
Sullivan, Haywood (1950-51)
Sullivan, Marc (1977-79)
Sutherland, George (1942, 46)
Sutton, John (1971-72)
Swackhamer, Wes (2002)
Swanson, T.J. (1912, 14-15)
Swartz, Steve (1989)

TTTT

Talbot, Butch (1960-61)

Tamargo, John (1994-96)

Tate, Charles (1940-41) Taylor, E.A. (1913) Taylor, R.R. (1912-14) Teegarden, Rob (1978-79) Teixeira, Pete (1978-79) Tenney, L.E. (1911-14) Testa, Nicholas (1946) Theodocion, James (1955-57) Thomas, Dave (1970-71) Thompson, Patrick (2006) Thompson, Kenneth (1933-35) Thompson, J.K. (1980) Thompson, Norris (1940-41) Thompson, Robby (1983) Thompson, Tyler (2009-12) Thompson, Wendell (1941) Thrasher, Leon (1912) Threadgold, Bobby (1932-33) Thrower, Frank (1926-27) Tignor, Hampton (2007-10) Tillman, Thomas (1959) Tobias, Josh (2012-15) Toffaletti, Louis (1930-32) Toister, Steve (1988) Toledo, Tommy (2008, 10-11) Tordi, Justin (2003-05) Touchberry, Burt (1954-57) Touma, Tim (1985-86) Townsend, Jon (2007-08) Trace, Greg (1983) Trammell, Allen (1964-65) Trammell, J. (1928) Trapp, Richard (1967-68) Tredinnick Arthur (1954-55) Trefry, Nick (2000-01) Trent Sean (2012) Tucker, Jonathan (2002-04) Tucker, Preston (2009-12) Tufts, Bill (1971)

Turlington, Dale (1968-69) Turnbull, T. (1935) Turner, Lefty (1926-28) Turgeon, Casey (2012-14) Tutt, Irving (1933-35) Twomey, Timothy (1957-58) Tyler, Bob (1974) Tyner, Daniel (1939)

UUUU

Untriner, Royal (1927-29)

VVVV

Valdes, David (1990-93)
Valdes, Marc (1991-93)
Vangeles, Thomas (1946)
Van Landingham, H. (1931-32)
Vannatta, Tim (1990)
Van Sickel, Dale (1929)
Varne, Robert (1946)
Varnes, Brian (1997)
Vasquez, Jeremy (2015-16)
Vaughn, James (1924-25)
Vidal, Laurie (1970)
Vines, William (1950-51)
Vinson, Mike (2013, 15)

wwww

Walker, W.S. (1912) Walker, Jewel (1947-48) Walker, L. (1938) Wallace, Jim (1921-22) Walsh Sean (1996) Walstad, Dana (1978) Walters, Ronnie (1993) Walton, Bud (1939-41) Ward, Benjamin (1954-55) Ward, Joe (1977) Ward, William (1920-23) Warren, Fennell (1942) Washington, Kamm (2010-11) Wassak, Edwin (1940) Watkins, Jim (1978-79) Watson, F.E (1929) Weihs, Andre (1984-85) Weisman, Ashleigh (1948-49) Weitzel, Jerico (2009-10) Wells, W.J. (1921, 24) Wentworth, Reggie (1982-84) Wheeler, Danny (1994-96) White Genia (1947-48) White, I.A. (1938-39) White. loe (1921-22)

Whitfield, John (1917, 19) Whitson, Karsten (2011-12, 14) Whittington, Willis (1947-49) Wiegandt, K.O. (1998-2001) Wiggs, Chris (1994-95) Wiggs, Johnny (1988-89) Wilkerson, Brad (1996-98) Willbanks, William (1940-42) Williams, Angus (1950-51) Williams Bud (1965) Williams, David (1975) Williams Duke (1993) Williams, Francis (1957) Williams, Henry (1916) Williams, Ronnie (1968-69) Williams, Spencer (1998-2000) Williams, William (1955-57) Willis, Ben (1945) Willis, Dale (1955-56) Willis, Kenneth (1936-38) Wilson (1919) Wilson, Paul (2011) Wilson, Tim (1975) Wink, John (1949-50) Withrow, Jack (1966-67) Wood, Harry (1915, 17) Wood, Taylor (1998-2000) Woods, Chris (2005-06) Woodward, John (1986-87) Woolfolk, Ned (1965-67) Work, Lee (1919-20, 22) Worley, John (1979-80) Wright, Rod (1968-70) Wynn, Tommy (2005-06)

XXXX

Xiques, Greg (1978)

YYYY

Yanni, Pat (1948-49) Yon, E.M. (1915-16) Yonker, Jim (1980-81) Young, Danny (2013-15) Young, Jim (1959-61)

ZZZZ

Zabala, Adrian (1964-66) Zaleski, Bob (1975) Zerr, Steve (1988-89) Zunino, Mike (2010-12)

() indicate years lettered **BOLD** indicates active player



Over his four-year career from 1999-2002, Matt Goss sported a career batting average of .324, with 207 hits, 138 RBI, 32 stolen bases and 25 home runs.

YEAR-BY-YEAR RECORDS/ALL-TIME COACHING RECORDS FLORIDA YEAR-BY-YEAR RECORDS

					SEC
Year	Overall	Pct.	SEC	Pct.	Finish
1912	9-4-2	.667			
1913	11-9-1	.548			
1914	2-8	.200			
1915	4-6-1	.409			
1916	9-14	.391			
1917	8-3	.727			
1918	No schedule due to Worl	d War I			
1919	7-5	.583			
1920	7-11-1	.395			
1921	4-10	.286			
1922	15-5	.750			
1923	10-9	.526			
1924	5-14	.263			
1925	3-6	.333			
1926	14-7	.667			
1927	8-14	.364			
1928	6-14-1	.310			
1929	4-9	.308			
1930	9-8	.529			
1931	11-10	.524			
1932	12-8	.600			
1933	11-2-1	.821	4-4	.500	T-4th
1934	6-7	.462	4-5	.444	5th
1935	7-13-1	.357	4-4	.500	T-4th
1936	7-9	.438	4-4	.500	T-4th
1937	10-7-1	.583	3-3	.500	T-4th
1938	14-9	.609	4-2	.667	2nd
1939	11-8	.555	4-2	.667	3rd
1940	8-11	.429	3-6	.333	T-8th
1941	8-7	.533	2-6	.250	T-10th
1942	6-6	.500	-	-	-
1943	No schedule due to Worl				
1944	No schedule due to Worl				
1945	2-9	.182	-	-	-
1946	4-17-2	.217	1-7	.125	7th
1947	14-15	.483	2-6	.250	12th
1948	10-14-1	.420	3-9	.250	10th
1949	17-13	.567	5-7	.417	7th
1950	20-9	.690	5-3	.625	T-4th
1951	16-9	.640	9-7	.563	4th
1952	21-4-2	.815	12-2	.857	1st*
1953	13-7-1	.643	12-5	.706	3rd
	13 7 1	.5 15		00	

1954	12-10	.545	9-7	.563	5th
1955	8-12	.400	7-9	.438	T-7th
1956	20-4	.833	13-3	.813	1st*
1957	13-11	.542	7-9	.438	7th
1958	17-7	.708	11-3	.786	2nd
1959	13-8	.619	8-4	.667	T-2nd-E
1960	18-16	.529	12-6	.667	1st-E
1961	19-9	.679	11-7	.611	3rd-E
1962	25-10-1	.708	14-3	.824	1st-E*
1963	30-9	.769	13-5	.722	2nd-E
1964	23-11	.676	13-5	.722	2nd-E
1965	20-13	.606	9-3	.750	2nd-E
1966	23-12	.657	8-4	.667	2nd-E
1967	27-9	.750	14-3	.824	2nd-E
1968	25-13	.658	14-2	.875	1st-E
1969	28-16	.636	13-4	.765	1st-E
1970	27-17	.632	11-5	.688	2nd-E
1971	19-26	.422	5-12	.294	6th-E
1972	23-21	.523	7-7	.500	4th-E
1973	23-21	.523	9-7	.563	T-2nd-E
1974	23-20-1	.534	7-9	.438	4th-E
1975	23-25	.479	6-11	.353	6th-E
1976	22-26	.458	10-14	.417	4th-E
1977	39-18	.684	14-9	.609	1st-E
1978	34-15	.694	18-4	.818	1st-E
1979	40-20	.667	16-8	.667	1st-E
1980	40-16	.714	16-8	.667	1st-E
1981	42-17	.712	16-7	.696	1st-E*^
1982	34-25-1	.585	14-8	.636	1st-E*^
1983	38-14	.731	14-7	.667	1st-E
1984	43-16-1	.725	18-4	.818	1st-E*^
1985	43-18	.705	15-6	.714	1st-E
1986	27-26	.509	14-13	.519	6th
1987	32-24	.571	17-9	.654	3rd
1988	48-19-1	.713	21-6	.777	1st*^
1989	44-22	.667	14-10	.583	3rd
1990	29-30	.492	11-12	.478	6th
1991	51-21	.708	16-8	.667	2nd^
1992	44-20	.688	16-8	.667	1st-E
1993	33-25	.569	12-14	.462	4th-E
1994	40-23	.635	16-9	.640	2nd-E
1995	32-24	.571	12-14	.462	T-2nd-E
1996	50-18	.735	20-10	.667	1st-E*
1997	40-24	.625	17-13	.567	T-1st-E

1998	46-18	.718	21-8	.734	1st-E*
1999	31-25	.553	13-17	.433	T-2nd-E
2000	44-23-1	.654	18-11-1	.617	2nd-E
2001	35-27	.565	16-14	.533	4th-E
2002	46-19	.708	20-10	.667	2nd-E
2003	37-21-1	.636	13-16-1	.450	3rd-E
2004	43-22	.662	17-13	.567	T-2nd-E
2005	48-23	.676	20-10	.667	1st-E*
2006	28-28	.500	10-20	.333	6th-E
2007	29-30	.491	15-15	.500	3rd-E
2008	34-24	.586	17-13	.567	2nd-E
2009	42-22	.656	19-11	.633	1st-E
2010	47-17	.734	22-8	.733	1st-E*
2011	53-19	.736	22-8	.733	T-1st-E*^
2012	47-20	.701	18-12	.600	T-2nd-E
2013	29-30	.492	14-16	.467	3rd-E
2014	40-23	.635	21-9	.700	1st-E*
2015	52-18	.743	19-11	.633	2nd-E^
2016	52-16	.765	19-10	.655	2nd-E
2017	52-19	.732	21-9	.700	1st-E*
Overall:	2,502-1,555-24	.616	973-643-2	.603	

*SEC Champion, ^SEC Tournament Champion, E-Eastern Division finish

GATORS' RECORD BY DECADE

Decade	W-L-T	Pct.
1910s	50-49-4	.505
1920s	76-99-2	.435
1930s	98-81-3	.547
1940s	69-92-5	.431
1950s	153-81-3	.652
1960s	238-118-1	.668
1970s	273-209-1	.565
1980s	391-197-3	.664
1990s	396-228	.635
2000s	386-239-2	.617
2010s	372-162	.697
Totals:	2,502-1,555-24	.616

FLORIDA ALL-TIME COACHING RECORDS

Years	Coach	Seasons	Games	W	L	T	Pct.
1912	H.D. McLeod	1	15	9	4	2	.667
1913	R.P. Hoffman	1	21	11	9	1	.548
1914-16	Pat Flaherty	3	44	15	28	1	.352
1917	Hugh Wicher	1	11	8	3	0	.727
1919-20	Artie Phelan	2	31	14	16	1	.468
1921	William Kline	1	14	4	10	0	.286
1922-23, 26	Lance Richbourg	3	60	39	21	0	.650
1924	Rex Farrior	1	19	5	14	0	.263
1925	James White	1	9	3	6	0	.333
1927-33	Brady Cowell	7	128	61	65	2	.484
1934-36	Ben Clemons	3	50	20	29	1	.410
1937-39	Lew Hardage	3	60	35	24	1	.592
1940-42, 46-47	Sam McAllister	5	100	40	56	4	.420
1945	Bob Pittman	1	11	2	9	0	.182
1948-75	Dave Fuller	28	918	556	356	6	.609
1976-81	Jay Bergman	6	330	217	112	0	.660
1982-83	Jack Rhine	2	112	72	39	1	.647
1984-94	Joe Arnold	11	680	434	244	2	.640
1995-2001	Andy Lopez	7	438	278	159	1	.636
2002-07	Pat McMahon	6	375	231	143	1	.617
2008-present	Kevin O'Sullivan	10	656	448	208	0	.683
Totals:	21 Coaches	103	4.082	2,502	1.556	24	.615

Coach	Victories	SEC Titles	SEC Division Titles	NCAA Appearances	CWS Berths
Dave Fuller	556	3	4	3	0
Kevin O'Sullivan	448	4	5	10	6**
Joe Arnold	434	2	3	7	2
Andy Lopez	278	2	3	5	2
Pat McMahon	231	1	1	4	1
Jay Bergman	217	1	5	3	0
Jack Rhine	72	1	2	1	0
Totals:		14	23	33	11

^{**}Won national title in 2017




SAM McALLISTER (1940-42, 46-47)



JOE ARNOLD (1984-94)



DAVE FULLER (1948-75)



ANDY LOPEZ (1995-2001)




JAY BERGMAN (1976-81)



PAT McMAHON (2002-07)

REMEMBERING COACH FULLER



Dave Fuller, the winningest baseball coach in University of Florida history, passed away in September 2009 at the age of 94.

"Coach Fuller's loyalty and dedication to the coaching profession, and his love of the University of Florida, will always be remembered," said UF Director of Athletics Jeremy Foley. "He had a significant positive influence on countless athletes, coaches and administrators."

Fuller guided the Gator baseball program from 1948-75, producing a record of 557-354-6 (.611) and SEC Championships in 1952, 1956 and 1962, and he was selected as SEC Coach of the Year all three years. His clubs also won four Eastern Division titles, and played in four NCAA Regional tournaments.





Coach Fuller is shown congratulating catcher Jerry Bilyk, who was the first Gator to achieve All-SEC status in back-to-back seasons when he accomplished the feat in 1955 and 1956.

REMEMBERING **COACH FULLER**

He was also a member of the Gator football coaching staff for 29 years (1948-76), the longest run of any assistant coach in UF history. Fuller served in many capacities as head freshman coach, varsity assistant, head scout and a key recruiter under three head coaches, Bob Woodruff, Ray Graves and Doug

Fuller's baseball teams produced 47 first-team All-SEC players, and All-Americans Bernie Parrish (1958), Perry McGriff (1959-60) and Tom Moore (1962-63). Six of his players went on to play in the

> Major Leagues, including Dennis Aust, Doug Corbett, William Graham, Roger Holt, Haywood Sullivan and Dale Willis.

Gator head baseball coach Kevin O'Sullivan said: "There was no better ambassador for Florida baseball than Dave Fuller. What he accomplished during his legendary career with the Gators will never be forgotten and Coach Fuller embodied all that is best about Florida-lovalty, dedication and the pursuit of excellence. His life touched players, families, staff and alumni and his impact on our baseball program is immeasurable. Coach Fuller is a true representative of the Gator tradition and he will be missed."

A star athlete at Wake Forest, Fuller started for three seasons in foot-

ball, basketball and baseball for the Demon Deacons. His greatest fame was in football, where he was a fullback-tailback. Following graduation, he played professional baseball with Portsmouth (Va.) of the Dixie League and Wilson (N.C.) and Goldsboro (N.C.)


of the Coastal Plain League.

Fuller used to tell his friends that his inability to hit the curve ball encouraged him to get into coaching. His coaching background included: head football, basketball and baseball at Perquimans Co. High School, Hertford, N.C. (1940-41-42), backfield coach, Maryville (Mo.) Teachers College (1943-Navy V2 Program) and he joined the Gator staff following the end of World War II.



During an unparalleled career directing the Gator baseball program, Fuller compiled a record of 557-354-6 (.611) and captured SEC Championships in 1952, 1956 and 1962.

Fuller and his late wife Patricia had four children, daughter Pat, and sons Dave, Len and John all graduated from the University of Florida and also represented the Gators on the diamond. Dave lettered in baseball during the 1967-68 seasons, Len donned the Orange and Blue in both baseball and football in 1970-71, while John (1972-74) earned All-SEC and All-SEC Eastern Division recognition in his final two seasons at catcher.



Coach Fuller threw out the ceremonial first pitch prior to the Gators' 2008 season opener, a 10-7 victory in Kevin O'Sullivan's first game at the helm



Fuller's tutelage with Florida's 1963 pitchina staff resulted in a then-school-record 30 wins, a plateau that the squad did not reach again until 1977 (39-18).

ALL-TIME SERIES RECORDS BOLD - 2018 Opponents / Excludes series prior to 1950

School	Meetings	W	L	T	Pct.	Last Meeting
Adelphi	1	1	0	0	1.000	1979
Akron	2	2	0	0	1.000	1997
Alabama	117	60	57	0	0.513	2017
Aquinas	2	2	0	0	1.000	1977
Arizona State	4	1	3	0	0.250	2005
Arkansas	59	30	29	0	0.508	2017
Arkansas-Little Rock	: 2	2	0	0	1.000	1998
Army	6	5	1	0	0.833	2010
Ashland	2	2	0	0	1.000	1983
Assumption	1	1	0	0	1.000	1979
Auburn	246	113	131	2	0.463	2017
Austin Peav	6	3	3	0	0.500	2013
Baltimore	3	3	0	0	1.000	1980
	1	1	0			
Barry				0	1.000	1992
Baylor	2	1	1	0	0.500	2000
Belmont Abbey	2	1	1	0	0.500	1969
Bethune-Cookman	33	32	1	0	0.970	2017
Boston College	3	3	0	0	1.000	2011
Bradley Tech	2	2	0	0	1.000	1950
Brown	6	5	1	0	0.833	2008
Bucknell	1	1	0	0	1.000	1996
Cal State Fullerton	3	2	1	0	0.667	2012
Cal State Northridge	1	1	0	0	1.000	1994
California	2	1	1	0	0.500	1992
Campbell	3	3	0	0	1.000	2008
Campbellsville	1	1	0	0	1.000	1983
Central Connecticut	1	1	0	0	1.000	2004
Central Florida/UCF		28	17	0	0.622	2017
Central Michigan	7	7	0	0	1.000	2001
		11	2	0		
Charleston Southern					0.846	2010
Charlotte	2	2	0	0	1.000	1988
Cincinnati	3	3	0	0	1.000	2006
Citadel	4	2	2	0	0.500	1996
Clemson	30	18	12	0	0.600	1983
Coastal Carolina	2	1	1	0	0.500	2016
Colby	11	1	0	0	1.000	1977
College of Charlestor	1 3	2	1	0	0.667	2014
Columbia	4	4	0	0	1.000	2017
Connecticut	6	6	0	0	1.000	2016
Cumberland	2	2	0	0	1.000	1973
Dartmouth	5	5	0	0	1.000	2016
Davidson	1	1	0	0	1.000	1981
Delaware	2	1	1	0	0.500	1979
Delaware State	1	1	0	0	1.000	1980
Duke	6	3	3	0	0.500	2013
						2009
Duquesne Fact Carolina	4	4	0	0	1.000	
East Carolina	4	4	0	0	1.000	1994
Eastern Kentucky	1	1	0	0	1.000	1981
Eastern Michigan	8	7	1	0	0.875	2016
Eckerd	7	5	2	0	0.714	1988
Fairfield	2	2	0	0	1.000	2015
Flagler	2	2	0	0	1.000	1983
Florida A&M	21	20	1	0	0.952	2017
Florida Atlantic/FA	U 28	21	7	0	0.750	2016
Florida Gulf Coast	19	12	7	0	0.632	2017
Florida International	3	2	1	0	0.667	1998
Florida Southern	60	40	18	2	0.683	1992
Florida State	244	115	128	1	0.473	2017
Florida Tech	10	10	0	0	1.000	1993
Fordham	5	5	0	0	1.000	2001
Fresno State	1	1	0	0		
					1.000	1991
Furman	12	11	1	0	0.917	1991
Gainesville	3	2	1	0	0.667	1950
Gardner-Webb	3	3	0	0	1.000	2004
	-					1988
George Mason	1	1	0	0	1.000	
	1 4	4	0	0	1.000	2007

School	Meetings	W	L	T	Pct.	Last Meeting
Georgia Southern	14	10	4	0	0.714	2013
Georgia State	11	9	2	0	0.818	1996
Georgia Tech	92	60	31	1	0.658	2016
Hampden-Sydney	2	2	0	0	1.000	1963
Hartford	1	1	0	0	1.000	1987
Harvard	6	6	0	0	1.000	2016
Hawaii	3	3	0	0	1.000	2000
Hofstra	3	3	0	0	1.000	2003
Howard	6	1	5	0	0.167	1963
Illinois	4	1	3	0	0.250	2014
Illinois State	3	3	0	0	1.000	2014
Indiana	5	3	2	0	0.600	2013
lowa State	11	1	0	0	1.000	1984
Jacksonville	86	54	32	0	0.628	2017
Jacksonville State	1	1	0	0	1.000	2003
James Madison	1	1	0	0	1.000	1981
Kansas State	2	2	0	0	1.000	1992
Kent State	4	1	3	0	0.250	2012
Kentucky	206	138	67	10	0.672	2017 107E
Lafayette	6	1	0		0.667	1975
Leesburg	1			0	1.000	1950
Liberty Baptist	1 9	1 6	3	0	1.000 0.667	1981 1993
Long Beach State Long Island	2	b	0	0	1.000	1993
Long Island Louisville	6		1	0	0.833	2017
LSU	111	49	61	1	0.833	2017
Maine LSU	9	9	0	0	1.000	2017
Manhattan	1	1	0	0	1.000	2015
Marion	2	2	0	0	1.000	1983
Marist	1	1	0	0	1.000	2017
Maryland	5	3	2	0	0.600	2014
Maryland-Baltimore	1	1	0	0	1.000	1990
Massachusetts	10	10	0	0	1.000	2002
McNeese State	2	2	0	0	1.000	1992
Mercer	58	30	28	0	0.517	2014
Methodist	1	1	0	0	1.000	1982
Miami (Fla.)	249	120	128	1	0.484	2017
Miami (Ohio)	9	6	3	0	0.667	2004
Michigan	7	6	1	0	0.857	2004
Michigan State	5	4	1	0	0.800	2005
		-	0	0	1.000	1981
Middle Tennessee Sta	te 1	1	U	0		
	te 1 4	1	3	0	0.250	1977
Minnesota					0.250 0.586	1977 2017
Minnesota Mississippi State	4	1	3	0		
Minnesota Mississippi State Missouri	4 111	1 65	3 46	0	0.586	2017
Minnesota Mississippi State Missouri Monmouth	4 111 21	1 65 17	3 46 4	0	0.586 0.810	2017 2017
Minnesota Mississippi State Missouri Monmouth NC State	4 111 21	1 65 17	3 46 4 0	0 0 0	0.586 0.810 1.000	2017 2017 1998
Minnesota Mississippi State Missouri Monmouth NC State Nebraska	4 111 21 1 6	1 65 17 1 5	3 46 4 0	0 0 0 0	0.586 0.810 1.000 0.833	2017 2017 1998 2012
Minnesota Mississippi State Missouri Monmouth NC State Nebraska New Orleans	4 111 21 1 6	1 65 17 1 5 1	3 46 4 0 1	0 0 0 0	0.586 0.810 1.000 0.833 1.000	2017 2017 1998 2012 2005
Minnesota Mississippi State Missouri Monmouth NC State Nebraska New Orleans Nicholls State	4 111 21 1 6 1 3	1 65 17 1 5 1 2	3 46 4 0 1 0	0 0 0 0 0	0.586 0.810 1.000 0.833 1.000 0.667	2017 2017 1998 2012 2005 1991
Minnesota Mississippi State Missouri Monmouth NC State Nebraska New Orleans Nicholls State North Carolina	4 111 21 1 6 1 3 2	1 65 17 1 5 1 2 2 2	3 46 4 0 1 0 1 0 0 1 0 0	0 0 0 0 0	0.586 0.810 1.000 0.833 1.000 0.667 1.000	2017 2017 1998 2012 2005 1991 1989
Minnesota Mississippi State Missouri Monmouth NC State Nebraska New Orleans Nicholls State North Carolina North Florida/UNF	4 111 21 1 6 1 3 2 28 17	1 65 17 1 5 1 2 2 12 11 3	3 46 4 0 1 0 1 0 16 6	0 0 0 0 0 0	0.586 0.810 1.000 0.833 1.000 0.667 1.000 0.429	2017 2017 1998 2012 2005 1991 1989 2014
Minnesota Mississippi State Missouri Monmouth NC State Nebraska New Orleans Nicholls State North Carolina North Florida/UNF Northwestern	4 111 21 1 6 1 3 2 28 17 3 5	1 65 17 1 5 1 2 2 12 11 3 4	3 46 4 0 1 0 1 0 16 6	0 0 0 0 0 0 0	0.586 0.810 1.000 0.833 1.000 0.667 1.000 0.429 0.647 1.000 0.800	2017 2017 1998 2012 2005 1991 1989 2014 2017
Minnesota Mississippi State Missouri Monmouth NC State Nebraska New Orleans Nicholls State North Carolina North Florida/UNF Northwestern Notre Dame	4 111 21 1 6 1 3 2 28 17	1 65 17 1 5 1 2 2 12 11 3	3 46 4 0 1 0 1 0 16 6	0 0 0 0 0 0 0 0	0.586 0.810 1.000 0.833 1.000 0.667 1.000 0.429 0.647 1.000	2017 2017 1998 2012 2005 1991 1989 2014 2017 2004
Minnesota Mississippi State Missouri Monmouth NC State Nebraska New Orleans Nicholls State North Carolina North Florida/UNF Northwestern Notre Dame Ohio	4 111 21 1 6 1 3 2 28 17 3 5 4 7	1 65 17 1 5 1 2 2 12 11 3 4 4 3 6 6	3 46 4 0 1 0 1 0 16 6 0 1 1	0 0 0 0 0 0 0 0 0 0	0.586 0.810 1.000 0.833 1.000 0.667 1.000 0.429 0.647 1.000 0.800	2017 2017 1998 2012 2005 1991 1989 2014 2017 2004
Minnesota Mississippi State Missouri Monmouth NC State Nebraska New Orleans Nicholls State North Carolina North Florida/UNF Northwestern Notre Dame Ohio Ohio State	4 111 21 1 6 1 3 2 28 17 3 5 4 7 6	1 65 17 1 5 1 2 2 12 11 3 4 4 3 6 6 2	3 46 4 0 1 0 1 0 16 6 0 1	0 0 0 0 0 0 0 0 0 0	0.586 0.810 1.000 0.833 1.000 0.667 1.000 0.429 0.647 1.000 0.800 0.750	2017 2017 1998 2012 2005 1991 1989 2014 2017 2004 2005
Minnesota Mississippi State Missouri Monmouth NC State Nebraska New Orleans Nicholls State North Carolina North Florida/UNF Northwestern Notre Dame Ohio Ohio State	4 111 21 1 6 1 3 2 28 17 3 5 4 7	1 65 17 1 5 1 2 2 12 11 3 4 3 6 6 2 1 1	3 46 4 0 1 0 1 0 16 6 0 1 1 1 4 0	0 0 0 0 0 0 0 0 0 0	0.586 0.810 1.000 0.833 1.000 0.667 1.000 0.429 0.647 1.000 0.800 0.750 0.857	2017 2017 1998 2012 2005 1991 1989 2014 2017 2004 2005 1981 2006
Minnesota Mississippi State Missouri Monmouth NC State Nebraska New Orleans Nicholls State North Carolina North Florida/UNF Northwestern Notre Dame Ohio State Oklahoma State Old Dominion Ole Miss	4 111 21 1 6 1 3 2 28 17 3 5 4 7 6 1 101	1 65 17 1 5 1 2 2 12 11 3 4 4 3 6 6 2 1 5 2	3 46 4 0 1 0 1 0 16 6 0 1 1 1 4 0 49	0 0 0 0 0 0 0 0 0 0 0 0	0.586 0.810 1.000 0.833 1.000 0.667 1.000 0.429 0.647 1.000 0.800 0.750 0.857 0.333 1.000 0.515	2017 2017 1998 2012 2005 1991 1989 2014 2017 2004 2005 1981 2006 1996 1979 2017
Minnesota Mississippi State Missouri Monmouth NC State Nebraska New Orleans Nicholls State North Carolina North Florida/UNF Northwestern Notre Dame Ohio State Oklahoma State Old Dominion Ole Miss	4 111 21 1 6 1 3 2 28 17 3 5 4 7 6 1 101 1	1 65 17 1 5 1 2 2 12 11 3 4 3 6 6 2 1 52 1	3 46 4 0 1 0 1 0 16 6 0 1 1 1 4 0	0 0 0 0 0 0 0 0 0 0 0	0.586 0.810 1.000 0.833 1.000 0.667 1.000 0.429 0.647 1.000 0.800 0.750 0.857 0.333 1.000	2017 2017 1998 2012 2005 1991 1989 2014 2017 2004 2005 1981 2006 1996
Minnesota Mississippi State Missouri Monmouth NC State Nebraska New Orleans Nicholls State North Carolina North Florida/UNF Northwestern Notre Dame Ohio State Oklahoma State Old Dominion Ole Miss Oregon State	4 111 21 1 6 1 3 2 28 17 3 5 4 7 6 1 101	1 65 17 1 5 1 2 2 12 11 3 4 4 3 6 6 2 1 5 2	3 46 4 0 1 0 1 0 16 6 0 1 1 1 4 0 49	0 0 0 0 0 0 0 0 0 0 0 0	0.586 0.810 1.000 0.833 1.000 0.667 1.000 0.429 0.647 1.000 0.800 0.750 0.857 0.333 1.000 0.515	2017 2017 1998 2012 2005 1991 1989 2014 2017 2004 2005 1981 2006 1996 1979 2017
Minnesota Mississippi State Missouri Monmouth NC State Nebraska New Orleans Nicholls State North Florida/UNF Northwestern Notre Dame Ohio State Oklahoma State Old Dominion Ole Miss Oregon State Pace Pfeiffer	4 111 21 1 6 1 3 2 28 17 3 5 4 7 6 6 1 1 1 1 1 1 1 1 1 1 1 1 1 1 1 1 1	1 65 17 1 5 1 2 2 12 11 3 4 4 3 6 6 2 1 52 1 4 1 1	3 46 4 0 1 0 1 1 0 16 6 0 1 1 1 1 0 1 1 0 0 1 1 1 0 0 0 0	0 0 0 0 0 0 0 0 0 0 0 0 0 0 0 0 0 0 0	0.586 0.810 1.000 0.833 1.000 0.667 1.000 0.429 0.647 1.000 0.850 0.857 0.333 1.000 0.515 1.000 1.000	2017 2017 1998 2012 2005 1991 1989 2014 2017 2004 2005 1981 2006 1996 1979 2017 2010 2003
Minnesota Mississippi State Missouri Monmouth NC State Nebraska New Orleans Nicholls State North Florida/UNF North Western Notre Dame Ohio Ohio State Oklahoma State Old Dominion Ole Miss Oregon State Pace Pfeiffer Princeton	4 111 21 1 6 1 3 2 28 17 3 5 4 7 6 6 1 1 101 1 1 1 1 1 1 1 1 1 1 1 1 1 1 1 1 1 1 1	1 65 17 1 5 1 2 2 12 11 3 4 4 3 6 6 2 1 5 2 1 4 1 1 1	3 46 4 0 1 0 1 1 0 16 6 0 1 1 1 1 0 0 1 1 0 0 0 0	0 0 0 0 0 0 0 0 0 0 0 0 0 0 0 0 0 0 0	0.586 0.810 1.000 0.833 1.000 0.667 1.000 0.429 0.647 1.000 0.857 0.333 1.000 0.515 1.000 1.000 1.000 1.000	2017 2017 1998 2012 2005 1991 1989 2014 2017 2004 2005 1981 2006 1996 1979 2017 2010 2003 1963 1985
Minnesota Mississippi State Missouri Monmouth NC State Nebraska New Orleans Nicholls State North Florida/UNF North Western Notre Dame Ohio Ohio State Old Dominion Ole Miss Oregon State Pace Pfeiffer Princeton Purdue	4 111 21 1 6 1 3 2 28 17 7 6 1 1 101 1 4 1 1 5 5	1 65 17 1 5 1 2 2 12 12 13 3 4 4 3 6 5 2 1 4 1 1 5 5	3 46 4 0 1 0 1 1 0 16 6 0 1 1 1 1 0 0 1 1 0 0 0 0	0 0 0 0 0 0 0 0 0 0 0 0 0 0 0 0 0 0 0	0.586 0.810 1.000 0.833 1.000 0.667 1.000 0.429 0.647 1.000 0.857 0.333 1.000 0.515 1.000 1.000 1.000 1.000	2017 2017 1998 2012 2005 1991 1989 2014 2017 2004 2005 1981 2006 1996 1979 2017 2010 2003 1963 1985 2004
Minnesota Mississippi State Missouri Monmouth NC State New Orleans Nicholls State North Florida/UNF North Western Notre Dame Ohio Ohio State Old Dominion Ole Miss Oregon State Pace Pfeiffer Princeton Purdue Radford	4 111 21 1 6 6 1 3 2 28 17 7 6 6 1 1 101 1 4 1 1 5 5 2	1 65 17 1 5 1 2 2 12 12 11 3 4 3 6 2 1 5 1 5 1 1 5 1 1 5 1 1 5 1 1 1 1 1 1	3 46 4 0 1 0 1 1 0 16 6 0 1 1 1 1 4 0 0 0 0 0 0 0 0 0 0 0 0 0 0	0 0 0 0 0 0 0 0 0 0 0 0 0 0 0 0 0 0 0	0.586 0.810 1.000 0.833 1.000 0.667 1.000 0.429 0.647 1.000 0.857 0.857 0.333 1.000 1.000 1.000 1.000 1.000 1.000	2017 2017 1998 2012 2005 1991 1989 2014 2017 2004 2005 1981 2006 1996 1979 2017 2010 2003 1963 1985 2004
Minnesota Mississippi State Missouri Monmouth NC State New Orleans Nicholls State North Florida/UNF North Western Notre Dame Ohio Ohio State Old Dominion Ole Miss Oregon State Pace Pfeiffer Princeton Purdue Radford Rhode Island	4 111 21 1 6 1 3 2 28 17 7 6 1 1 101 1 4 1 1 5 2 8	1 65 17 1 5 1 2 2 2 12 11 3 4 4 3 6 6 2 1 5 2 1 5 5 2 8	3 46 4 0 1 0 1 1 0 16 6 0 1 1 1 1 4 0 0 0 0 0 0 0 0 0 0 0 0 0 0	0 0 0 0 0 0 0 0 0 0 0 0 0 0 0 0 0 0 0	0.586 0.810 1.000 0.833 1.000 0.667 1.000 0.429 0.647 1.000 0.857 0.857 0.333 1.000 1.000 1.000 1.000 1.000 1.000 1.000	2017 2017 1998 2012 2005 1991 1989 2014 2017 2004 2005 1981 2006 1996 1979 2017 2010 2003 1963 1985 2004 1996 2015
Minnesota Mississippi State Missouri Monmouth NC State New Orleans Nicholls State North Florida/UNF North Western Notre Dame Ohio Ohio State Oklahoma State Old Dominion Ole Miss Oregon State Pace Pfeiffer Princeton Purdue Radford Rhode Island Richmond	4 111 21 1 6 1 3 2 28 17 7 6 6 1 1 101 1 4 1 1 5 5 2 8 2 2	1 65 17 1 5 1 2 2 2 12 11 3 4 4 3 6 6 2 1 5 2 1 5 2 8 8 2	3 46 4 0 1 0 1 1 0 16 6 0 1 1 1 1 4 0 0 0 0 0 0 0 0 0 0 0 0 0 0	0 0 0 0 0 0 0 0 0 0 0 0 0 0 0 0 0 0 0	0.586 0.810 1.000 0.833 1.000 0.667 1.000 0.429 0.647 1.000 0.857 0.857 0.333 1.000 1.000 1.000 1.000 1.000 1.000 1.000	2017 2017 1998 2012 2005 1991 1989 2014 2017 2004 2005 1981 2006 1996 1979 2017 2010 2003 1963 1985 2004 1996 2015
Minnesota Mississippi State Missouri Monmouth NC State Nebraska New Orleans Nicholls State North Florida/UNF North Western Notre Dame Ohio Ohio State Old Dominion Ole Miss Oregon State Pace Pfeiffer Princeton Purdue Radford Rhode Island	4 111 21 1 6 1 3 2 28 17 7 6 1 1 101 1 4 1 1 5 2 8	1 65 17 1 5 1 2 2 2 12 11 3 4 4 3 6 6 2 1 5 2 1 5 5 2 8	3 46 4 0 1 0 1 1 0 16 6 0 1 1 1 1 4 0 0 0 0 0 0 0 0 0 0 0 0 0 0	0 0 0 0 0 0 0 0 0 0 0 0 0 0 0 0 0 0 0	0.586 0.810 1.000 0.833 1.000 0.667 1.000 0.429 0.647 1.000 0.857 0.857 0.333 1.000 1.000 1.000 1.000 1.000 1.000 1.000	2017 2017 1998 2012 2005 1991 1989 2014 2017 2004 2005 1981 2006 1996 1979 2017 2010 2003 1963 1985 2004 1996 2015

School	Meetings	W	L	T	Pct.	Last Meeting
Rollins	155	97	53	5	0.642	1993
Samford	4	3	1	0	0.750	2012
San Diego State	6	4	1	1	0.750	1989
San Jose State	3	1	2	0	0.333	2000
Santa Clara	3	2	1	0	0.667	1997
Savannah State	2	2	0	0	1.000	2002
SE Louisiana	1	1	0	0	1.000	1990
Seton Hall	3	2	1	0	0.667	2017
Siena	12	12	0	0	1.000	2010
South Alabama	3	2	1	0	0.667	1991
South Carolina	90	44	45	0	0.494	2017
South Florida/USF	85	60	25	0	0.706	2017
Southern California	2	0	2	0	0.000	1998
Southern Illinois	4	2	2	0	0.500	1995
Southern Miss	4	1	3	0	0.250	2014
Southwest Texas Sta	te 1	1	0	0	1.000	2000
St. Bonaventure	2	2	0	0	1.000	1998
St. John's	1	1	0	0	1.000	1997
St. Joseph's	2	2	0	0	1.000	1998
St. Leo	13	12	1	0	0.923	1983
St. Thomas	1	1	0	0	1.000	1985
St. Xavier	6	5	1	0	0.833	1984
Stetson	114	80	34	0	0.702	2017
Stony Brook	4	4	0	0	1.000	2015
Tampa	26	20	6	0	0.769	1993
TCU	3	2	1	0	0.667	2017
Temple	10	6	4	0	0.600	1981
Tennessee	234	150	84	0	0.641	2017
Texas	3	1	2	0	0.333	2011
Texas A&M	15	5	10	0	0.333	2016
Texas Tech	1	0	1	0	0.000	2016
Troy State	3	3	0	0	1.000	1999
Tulane	7	5	2	0	0.714	2008
UAB	2	2	0	0	1.000	1987
UCLA	5	3	2	0	0.600	2010
UL-Lafayette	6	6	0	0	1.000	1998
UNC Asheville	2	1	1	0	0.500	2005
UNC Greensboro	6	5	1	0	0.833	2006
UT-Chattanooga	4	4	0	0	1.000	1970
Valdosta State	19	14	5	0	0.737	1993
Valparaiso	1	0	1	0	0.000	2013
Vanderbilt	209	137	72	1	0.655	2017
Villanova	3	2	1	0	0.667	2005
Virginia	8	5	3	0	0.625	2015
Virginia Tech	2	1	1	0	0.500	1977
VMI	4	2	2	0	0.500	2007
Wagner	2	2	0	0	1.000	1993
Wake Forest	10	7	3	0	0.700	2017
West Virginia	5	5	0	0	1.000	1998
Western Carolina	12	9	3	0	0.750	1990
Western Kentucky	6	6	0	0	1.000	1998
Western Michigan	5	4	1	0	0.800	1969
Wichita State	1	0	1	0	0.000	1988
William & Mary	8	8	0	0	1.000	2017
Winthrop	11	8	3	0	0.727	2011
Xavier	2	2	0	0	1.000	1985
Yale	8	6	2	0	0.750	1968

ARK	ANSAS			
1979	5/26	L	1-9	Tallahassee, FL
1994	4/8	W	5-2	Gainesville
1994	4/9	W	8-7	Gainesville
1994	4/10	W	3-2 (11)	Gainesville
1995	4/7	L	4-5	Fayetteville
1995	4/8	L	5-13	Fayetteville
1995	4/9	W	5-2	Fayetteville
1998	5/1	W	7-6	Fayetteville
1998	5/2	W	13-9	Fayetteville
1998	5/3	ı	3-4	Fayetteville
1999	4/2	L	1-8	Gainesville
1999	4/3	L	5-6	Gainesville
1999	4/4	L	5-10	Gainesville
2000	3/24	W	8-7 (11)	Fayetteville
2000	3/25	W	8-7 (10)	Fayetteville
2000	3/26	W	7-4	Fayetteville
2001	3/23	W	7-4	Gainesville
2001	3/24	W	8-4	Gainesville
2001	3/25	W	4-1	Gainesville
2004	3/19	W	11-1	Gainesville
2004	3/20	L	2-8	Gainesville
2004	3/21	W	7-6 (10)	Gainesville
2004	5/6	L	1-4	Fayetteville
2005	5/7	L	2-3 (10)	Fayetteville
		W		,
2005	5/8	W	11-10	Fayetteville
2005	5/25	W	9-8	Hoover, AL
2006	3/17		6-3 2-3	Gainesville
2006	3/18	L		Gainesville
2006	3/19	W	8-7	Gainesville
2007	4/14	L_	3-14	Fayetteville
2007	4/14	L	1-7	Fayetteville
2007	4/15	L	7-10	Fayetteville
2008	4/11	L	1-2	Gainesville
2008	4/12	W	6-1	Gainesville
2008	4/13	L	4-10	Gainesville
2009	3/13	L	4-11	<u>Fayetteville</u>
2009	3/14	L	4-8	<u>Fayetteville</u>
2009	3/15	L	2-4	Fayetteville
2009	5/20	L	5-8	Hoover, AL
2009	5/22	L	7-10	Hoover, AL
2010	4/23	L	3-8	Gainesville
2010	4/24	W	8-2	Gainesville
2010	4/25	W	2-1	Gainesville
2010	5/27	W	5-4	Hoover, AL
2011	5/5	L		Fayetteville
2011	5/6	L	3-5	Fayetteville
2011	5/7	W	5-3	Fayetteville
2012	4/27	W	3-2	Gainesville
2012	4/28	L	1-5	Gainesville
2012	4/29	L		
2014	3/14	W	2-1	Gainesville
2014	3/15	W	1-0	Gainesville
2014	3/16	L	3-9	Gainesville
2015	5/20	L	6-7	Hoover, AL
2015	5/22	W	10-0 (7)	Hoover, AL
2016	4/14	W	12-8	Fayetteville
2016	4/15	W	9-2	Fayetteville
2016	4/16			Fayetteville
2017	5/27	L	0-16	Hoover, AL

AUBURN

(unknown neutral)	2-3	L	4/10	<u>1913</u>
(unknown neutral)	5-8	L	4/11	<u>1913</u>
(unknown neutral)	2-4	L	4/12	1913
(unknown neutral)	1-8	L	4/9	<u>1914</u>
(unknown neutral)	3-4	L	4/10	1914

OPP	ONEN	TS)		
1914	4/11	W	5-3	(unknown neutral)
1915	4/22	L	2-7	(unknown neutral)
1915	4/23	T	5-5	(unknown neutral)
1915	4/24	L	2-8	(unknown neutral)
1916	5/12	L	0-7	Auburn
1916	5/13	L	3-14	Auburn
1916	5/13	L	1-7	Auburn
1920	5/3	L	2-7	Auburn
1920	5/4	L	0-1	<u>Auburn</u>
1920	5/4	T	1-1	<u>Auburn</u>
1924		L	3-10	(unknown neutral)
1924		W	4-3	(unknown neutral)
1926		L	1-2	Auburn
1926		L	3-4	Auburn
1927	4/4	L	1-2	Auburn
1927	4/5	W	1-0	Auburn
1927	4/26	W	4-3	Auburn
1927	4/26	W	5-4	Auburn
1927	4/27	_L_	0 -5	Auburn
1928	4/11	L	1-4	Auburn
1928	4/12	L	5-10	Auburn
1928	4/26	W	6-5	Auburn
1928	4/27	L	0-2	Auburn
1928	4/28 4/25	L	1-2 7-9	Auburn
<u>1929</u> 1929		L		<u>Auburn</u> Auburn
1929 1929	4/26 4/27	L	2-7 6-7	Auburn Auburn
1930	4/24	W	3-2	Auburn
1930 1930	4/25	L	2-3	Auburn
1930	4/26	W	4-3	Auburn
1931	5/1	L	3-6	Gainesville
1931	5/2	W	5-1	Gainesville
1931	5/9	L	3-4	Auburn
1931	5/9	W	8-6	Auburn
1932	4/22	L	2-5	Auburn
1932	4/23	L	2-6	Auburn
1935	4/18	L	6-7	Auburn
1935	4/19	L	4-9	Auburn
1935	4/20	W	8-6	Auburn
1936	4/15	L	2-10	Auburn
1936	4/16	L	1-4	Auburn
1937	4/23	L	7-9	Gainesville
1937	4/24	L	4-9	Gainesville
1938	4/15	W	4-3	Auburn
1938	4/16		5-6	Auburn
1939		W	9-2	Gainesville
1939		L	5-11	Gainesville
1940	5/3	L	1-2	
1940	5/4	W	4-2	Auburn
1941	5/2	L	9-10	
1941	5/3	W	6-5	Gainesville
1946	4/12	L	1-3	Auburn
1946	4/13	W	4-1	Auburn
1946	4/29	L	1-7	Gainesville
1946	4/30	L	2-8	Gainesville
1947	4/25	L	1-7	Auburn
1947	4/26	L	3-7	Auburn
1947	5/12	L	7-18	Gainesville
1947	5/13	L	2-9	Gainesville
1948	4/21	L	1-11	Auburn
1948	4/22	L	5-9	Auburn
1949	5/6	W	8-4	
1949	5/7	L	1-2	Gainesville
1950	3/24	W	7-6	Gainesville
1950	3/25	W	14-4	Gainesville
1950	4/26	L	4-5	Auburn
1950	4/27	W	5-3	Auburn
1951		L	2-10	Gainesville

1951		W	19-5	Gainesville
1951		L	5-7	Auburn
1951		L	1-8	Auburn
1952		W	12-8	Auburn
1952		W	7-5	Auburn
1952		W	3-2	Gainesville
1952		L	5-8	Gainesville
1953		L	8-9	Gainesville
1953		W	6-5	Gainesville
1953		W	6-2	Auburn
1954		L	4-8	Gainesville
1954		L	1-2	Gainesville
1954		W	3-1	Auburn
1954		L_	2-5	Auburn
1955		W	11-3	Auburn
1955		L	7-17	Auburn
1955		W	9-8	Gainesville
1955		W	8-2	Gainesville
1956		L	0-11	Auburn
1956		W	4-0	Auburn
1956		W	3-0	Auburn
1956		L	1-5	Auburn
1957		W	1-0	Gainesville
1957		L	6-8	Gainesville
<u>1957</u>		W	2-1	Auburn
1957		L	5-7	Auburn
1958		W	9-6	Gainesville
1958		W	8-2	Gainesville
1958		L	4-12	Auburn
1958		L	1-5	Auburn
1959		L	2-3	Gainesville
1959		W	4-2	Gainesville
1960		L	3-7	Gainesville
1960		W	8-6	Gainesville
1960		L	1-8	Gainesville
1960		W	11-7	Gainesville
1961		L	6-7	Gainesville
1961		W	10-0	Gainesville
1961		L	9-10	Gainesville
1961		W	6-5	Gainesville
1962		W	5-4	Gainesville
1962		W	9-8	Gainesville
1962		L	3-7	Auburn
1962		L	1-2	Auburn
1963		W	2-1	Gainesville
1963		W	12-3	Gainesville
1963		L	5-7	Auburn
1963		L	2-9	Auburn
1964		W	4-2	Auburn
1964		L	2-8	Auburn
1964		L	3-10	Gainesville
1964		W	4-0	Gainesville
1965		W	4-3	Gainesville
1965		W	5-0	Gainesville
1965		L	1-6	Auburn
1965			4-5	
		L		Auburn
1966 1066			5-10	Auburn
1966		L	1-4	Auburn
1966 1000		W	12-4	Gainesville
1966	2.45	W	8-2	Gainesville
1967	3/17	L	3-4	Gainesville
1967	3/18	W	4-1	Gainesville
1967	4/28	L	8-9	Auburn
1967	4/29	L	2-5	Auburn
1968	3/22	W	2-1	Auburn
1968	3/23	L	2-3	Auburn
1968	4/5	L	2-6	Gainesville
1968	4/6	W	12-3	Gainesville

1969	4/4	W	8-4	Gainesville
1969	4/5	W	3-2	Gainesville
1969	5/2	W	5-1	Auburn
1969	5/3	L	3-9	Auburn
1970	4/3	W	17-4	Gainesville
1970	5/1	W	4-0	Auburn
1970	5/2	L		Auburn
1971	4/2	W	10-5	Gainesville
1971	4/3	L	5-6	Gainesville
<u>1971</u>	4/23			Auburn
<u>1971</u>	4/24	L	2-5	Auburn
1972	3/31	W	11-3	Auburn
1972	4/1	L	6-13	Auburn
1972	4/21	L	5-6	Auburn
1972	4/22	L	6-7 (20)	Auburn
1973	3/30	W	1-0	Gainesville
1973	3/31			Gainesville
1973	4/20	L	0-1	Auburn
1973	4/21			Auburn
	3/29			Auburn
1974		L_	5-6	
1974	3/30	L	1-7	Auburn
<u>1974</u>	4/19	W		Gainesville
<u>1974</u>	4/20	L	5-9	Gainesville
1975	3/28	W	13-0	Gainesville
1975	3/29	L	5-7	Gainesville
1975	4/18	L	3-9	Auburn
1975	4/19	W	8-7	Auburn
1986	4/5			Gainesville
1986	4/5	L		Gainesville
1986	4/6	L	6-10	Gainesville
<u>1987</u>	4/11	L		Auburn
1987	4/11	L	3-7	Auburn
<u>1987</u>	4/12	L	5-9	Auburn
<u>1988</u>	4/9	L	1-3	Gainesville
1988	4/9	W	7-1	Gainesville
1988	4/10	L	7-12	Gainesville
1988	5/12	W	4-3	Starkville, MS
1989	5/13	L	2-4 (10)	Gainesville
1990	5/5	W	8-7	Gainesville
1990	5/5	L		Gainesville
1990	5/6	W	6-5	Gainesville
1991	5/4	W	3-1	Auburn
<u>1991</u>	5/5	L	1-2	Auburn
1991	5/16	W	8-7	Baton Rouge, LA
<u>1992</u>	3/21	W	4-2	Gainesville
<u>1992</u>	3/21	W	2-1	Gainesville
1992	3/22	W	2-1	Gainesville
1992	5/13	W	2-0	New Orleans, LA
1993	3/27	W	9-4	Auburn
1993	3/27	L		Auburn
1993	3/28	L	6-9	Auburn
1996	4/5			Auburn
1996		L		Auburn
1996	4/7	W	6-5	Auburn
<u>1997</u>				Gainesville
<u>1997</u>	4/5	L		Gainesville
<u>1997</u>	4/6	L	7-15	Gainesville
1997	5/17	W	17-5	Columbus, GA
1998	5/14	L	4-6	Columbus, GA
2000	4/28	W	5-3	Gainesville
2000	4/29	1	8-11 (10)	Gainesville
2000	4/30	W		Gainesville
2000	5/17	W	7-2	Hoover, AL
2001		W		Auburn
			10-6	Auburn
2001	5/5			
2001	5/6	W	5-2	Auburn
<u>2001</u> <u>2002</u>	5/6 3/29	W	5-2 3-8	Auburn Gainesville
2001	5/6 3/29	W	5-2	Auburn

2002	3/31	W	6-1	Gainesville
2003	5/3	L	2-7	Auburn
2003	5/3	W	8-6	Auburn
2003	5/4	L	3-4	Auburn
2004	4/30	W	7-4	Gainesville
2004	5/1	W	11-8	Gainesville
2004	5/2	W	22-8	Gainesville
2005	4/22	W	4-2	Auburn
2005	4/23	W	5-4	Auburn
2005	4/24	W	6-3	Auburn
2006	4/21	L	6-9	Gainesville
2006	4/22	W	4-1	Gainesville
2006	4/23	L	4-5	Gainesville
2007	3/23	W	8-7 (10)	Auburn
2007	3/24	W	12-9	Auburn
2007	3/25	W	10-3	Auburn
2008	3/14	W	7-1	Gainesville
2008	3/15	W	12-8	Gainesville
2008	3/16	W	6-2	Gainesville
2009	4/10	L	7-8 (11)	Auburn
2009	4/11	W	24-2	Auburn
2009	4/12	W	5-1	Auburn
2012	5/17	W	6-0	Auburn
2012	5/18	W	10-1	Auburn
2012	5/19	L	4-5	Auburn
2012	5/22	W	6-1	Hoover, AL
2013	5/10	L	4-7	Gainesville
2013	5/11	W	5-4	Gainesville
2013	5/12	L	1-4	Gainesville
2015	5/14	L	1-4	Gainesville
2015	5/15	W	4-3	Gainesville
2015	5/16	W	3-1	Gainesville
2015	5/21	W	11-2	Hoover, AL
2017	3/17	L	3-14	Auburn
2017	3/18	L	1-2	Auburn
2017	3/19	L	5-6	Auburn
2017	5/24	W	5-4	Hoover, AL

BETHUNE-COOKMAN

1989	3/30	W	6-3	Gainesville
1990	3/28	W	15-0	Daytona Beach
1991	4/3	W	6-2	Daytona Beach
1992	4/9	W	16-1	Daytona Beach
1994	4/6	W	17-11	Daytona Beach
1995	3/3	W	4-3	Daytona Beach
1996	4/10	W	12-9	Gainesville
1997	4/9	W	15-4	Gainesville
1998	4/8	W	8-5	Gainesville
1999	4/7	W	20-4	Gainesville
2000	4/4	W	15-3	Gainesville
2000	4/5	W	10-3	Gainesville
2001	3/27	W	9-3	Gainesville
2002	4/17	W	5-4	Gainesville
2002	5/31	W	13-1	Gainesville
2002	6/1	W	21-10	Gainesville
2003	4/15	W	9-1	Gainesville
2003	5/31	W	8-6	Coral Gables, FL
2006	4/11	W	8-2	Gainesville
2007	3/27	W	5-3	Gainesville
2008	5/7	W	11-10	Gainesville
2009	4/7	W	12-7	Gainesville
2009	5/29	W	8-7	Gainesville
2010	6/4	W	7-3	Gainesville
2011	5/3	W	11-0	Gainesville
2012	2/21	W	8-6	Gainesville
2012	4/25	W	10-1	Gainesville
2012	6/1	W	4-0	Gainesville

2015	4/21	W	2-1	<u> </u>
2016	5/3	W	7-1	Gainesville
2016	6/3	W	9-3	Gainesville
2017	6/4	L	2-6	Gainesville
2017	6/5	W	6-1	Gainesville

UCF

<u>1977 4/12 W 10-0</u>

1978 4/17 W 10-3 Gainesville 1982 3/10 W 11-10 Gainesville 1982 3/10 W 9-6 Gainesville 1985 2/8 W 9-4 Orlando 1985 3/26 L 6-10 Orlando 1986 4/10 L 0-7 Gainesville 1987 3/4 W 8-4 Orlando 1987 3/10 W 8-7 Gainesville 1988 2/16 L 0-2 Orlando 1988 3/1 W 5-2 Gainesville 1988 3/2 W 3-1 Orlando 1989 4/2 L 4-7 </th <th>19//</th> <th>4/12</th> <th>VV</th> <th>10-0</th> <th>Udillesville</th>	19//	4/12	VV	10-0	Udillesville
1982 3/10 W 9-6 Gainesville 1985 2/8 W 9-4 Orlando 1985 3/26 L 6-10 Orlando 1986 4/10 L 0-7 Gainesville 1986 5/1 W 2-1 Orlando 1987 3/4 W 8-4 Orlando 1987 3/1 W 8-7 Gainesville 1988 2/16 L 0-2 Orlando 1988 3/1 W 5-2 Gainesville 1988 3/1 W 5-2 Gainesville 1988 3/29 W 3-1 Orlando 1989 3/29 W 3-1 Orlando 1989 3/29 W 3-1 Orlando 1989 4/5 W 2-1 Gainesville 1989 4/26 L 4-7 Gainesville 1990 3/27 L 1-5 <	<u>1978</u>	4/17	W	10-3	Gainesville
1985 2/8 W 9-4 Orlando 1985 3/26 L 6-10 Orlando 1986 4/10 L 0-7 Gainesville 1986 5/1 W 2-1 Orlando 1987 3/4 W 8-4 Orlando 1987 3/10 W 8-7 Gainesville 1988 2/16 L 0-2 Orlando 1988 3/1 W 5-2 Gainesville 1988 3/1 W 5-2 Gainesville 1988 3/29 W 3-1 Orlando 1989 3/29 W 3-1 Orlando 1989 4/5 W 2-1 Gainesville 1989 3/29 W 3-1 Orlando 1989 4/26 L 4-7 Gainesville 1989 3/27 L 1-5 Gainesville 1990 4/25 L 0-2	1982	3/10	W	11-10	Gainesville
1985 3/26 L 6-10 Orlando 1986 4/10 L 0-7 Gainesville 1986 5/1 W 2-1 Orlando 1987 3/4 W 8-4 Orlando 1987 3/10 W 8-7 Gainesville 1988 2/16 L 0-2 Orlando 1988 3/1 W 5-2 Gainesville 1988 3/29 W 3-1 Orlando 1989 4/5 W 2-1 Gainesville 1989 3/27 L 1-5 Gainesville 1990 3/27 L 1-5 Gainesville 1990 4/25 L 0-2 Orlando 1994 3/13 L 2-7 <t< td=""><td>1982</td><td>3/10</td><td>W</td><td>9-6</td><td>Gainesville</td></t<>	1982	3/10	W	9-6	Gainesville
1986 4/10 L 0-7 Gainesville 1986 5/1 W 2-1 Orlando 1987 3/4 W 8-4 Orlando 1987 3/10 W 8-7 Gainesville 1988 2/16 L 0-2 Orlando 1988 3/1 W 5-2 Gainesville 1988 3/1 W 5-2 Gainesville 1988 3/29 W 3-1 Orlando 1989 3/29 W 3-1 Orlando 1989 4/5 W 2-1 Gainesville 1989 4/26 L 4-7 Gainesville 1990 3/27 L 1-5 Gainesville 1990 4/25 L 0-2 Orlando 1991 2/9 W 7-5 Orlando 1994 3/13 L 2-7 Orlando 1994 4/27 W 9-2 <	1985	2/8	W	9-4	Orlando
1986 5/1 W 2-1 Orlando 1987 3/4 W 8-4 Orlando 1987 3/10 W 8-7 Gainesville 1987 4/2 L 6-12 Gainesville 1988 2/16 L 0-2 Orlando 1988 3/1 W 5-2 Gainesville 1988 5/4 W 9-6 Gainesville 1989 3/29 W 3-1 Orlando 1989 4/5 W 2-1 Gainesville 1989 4/26 L 4-7 Gainesville 1989 5/26 L 7-10 Gainesville 1990 3/27 L 1-5 Gainesville 1990 4/25 L 0-2 Orlando 1991 2/9 W 7-5 Orlando 1994 3/13 L 2-7 Orlando 1994 4/27 W 9-2	1985	3/26	L	6-10	Orlando
1987 3/4 W 8-4 Orlando 1987 3/10 W 8-7 Gainesville 1987 4/2 L 6-12 Gainesville 1988 2/16 L 0-2 Orlando 1988 3/1 W 5-2 Gainesville 1988 5/4 W 9-6 Gainesville 1989 3/29 W 3-1 Orlando 1989 4/5 W 2-1 Gainesville 1989 4/26 L 4-7 Gainesville 1990 3/27 L 1-5 Gainesville 1990 3/27 L 1-5 Gainesville 1991 2/9 W 7-5 Orlando 1994 3/13 L 2-7 Orlando 1994 3/30 L 4-5 Gainesville 1994 4/27 W 9-2 Gainesville 1995 5/11 L 7-8 </td <td>1986</td> <td>4/10</td> <td>L</td> <td>0-7</td> <td>Gainesville</td>	1986	4/10	L	0-7	Gainesville
1987 3/10 W 8-7 Gainesville 1987 4/2 L 6-12 Gainesville 1988 2/16 L 0-2 Orlando 1988 3/1 W 5-2 Gainesville 1988 5/4 W 9-6 Gainesville 1989 3/29 W 3-1 Orlando 1989 4/5 W 2-1 Gainesville 1989 4/26 L 4-7 Gainesville 1990 3/27 L 1-5 Gainesville 1990 3/27 L 1-5 Gainesville 1990 4/25 L 0-2 Orlando 1994 3/13 L 2-7 Orlando 1994 3/30 L 4-5 Gainesville 1994 4/27 W 9-2 Gainesville 1994 4/24 W 8-3 Gainesville 1997 4/23 L <td< td=""><td>1986</td><td>5/1</td><td>W</td><td>2-1</td><td>Orlando</td></td<>	1986	5/1	W	2-1	Orlando
1987 4/2 L 6-12 Gainesville 1988 2/16 L 0-2 Orlando 1988 3/1 W 5-2 Gainesville 1988 5/4 W 9-6 Gainesville 1989 3/29 W 3-1 Orlando 1989 4/5 W 2-1 Gainesville 1989 4/26 L 4-7 Gainesville 1990 3/27 L 1-5 Gainesville 1990 3/27 L 1-5 Gainesville 1990 4/25 L 0-2 Orlando 1991 2/9 W 7-5 Orlando 1994 3/13 L 2-7 Orlando 1994 3/30 L 4-5 Gainesville 1994 4/27 W 9-2 Gainesville 1994 4/24 W 8-3 Gainesville 1995 5/11 L 7-8<	1987	3/4	W	8-4	Orlando
1988 2/16 L 0-2 Orlando 1988 3/1 W 5-2 Gainesville 1988 5/4 W 9-6 Gainesville 1989 3/29 W 3-1 Orlando 1989 4/5 W 2-1 Gainesville 1989 4/26 L 4-7 Gainesville 1990 3/27 L 1-5 Gainesville 1990 4/25 L 0-2 Orlando 1994 3/13 L 2-7 Orlando 1994 3/30 L 4-5 Gainesville 1994 4/27 W 9-2 Gainesville 1994 4/24 W 8-3 Gainesville 1994 4/27 W 9-2 Gainesville 1994 4/27 W 8-3 Gainesville 1995 5/11 L 7-8 Gainesville 2005 3/22 W <td< td=""><td>1987</td><td>3/10</td><td>W</td><td>8-7</td><td>Gainesville</td></td<>	1987	3/10	W	8-7	Gainesville
1988 3/1 W 5-2 Gainesville 1988 5/4 W 9-6 Gainesville 1989 3/29 W 3-1 Orlando 1989 4/5 W 2-1 Gainesville 1989 4/26 L 4-7 Gainesville 1990 3/27 L 1-5 Gainesville 1990 3/27 L 1-5 Gainesville 1990 4/25 L 0-2 Orlando 1994 3/13 L 2-7 Orlando 1994 3/30 L 4-5 Gainesville 1996 4/24 W 8-3 Gainesville 1997 4/23 L 11-19 Gainesville 2005 3/22 W 17-6 Gainesville 2005 3/22 W 17-6 Gainesville 2005 3/14 W 10-3 Orlando 2007 4/10 L	<u>1987</u>	4/2	L	6-12	Gainesville
1988 5/4 W 9-6 Gainesville 1989 3/29 W 3-1 Orlando 1989 4/5 W 2-1 Gainesville 1989 4/26 L 4-7 Gainesville 1990 3/27 L 1-5 Gainesville 1990 3/27 L 1-5 Gainesville 1990 4/25 L 0-2 Orlando 1994 3/13 L 2-7 Orlando 1994 3/30 L 4-5 Gainesville 1996 4/24 W 8-3 Gainesville 1997 4/23 L 11-19 Gainesville 2005 3/22 W 17-6 Gainesville 2005 3/22 W 17-6 Gainesville 2007 4/10 L 2-6 Gainesville 2007 4/10 L 2-6 Gainesville 2010 2/24 W	1988	2/16	L	0-2	Orlando
1989 3/29 W 3-1 Orlando 1989 4/5 W 2-1 Gainesville 1989 4/26 L 4-7 Gainesville 1989 5/26 L 7-10 Gainesville 1990 3/27 L 1-5 Gainesville 1990 4/25 L 0-2 Orlando 1994 3/13 L 2-7 Orlando 1994 3/30 L 4-5 Gainesville 1994 4/27 W 9-2 Gainesville 1994 4/24 W 8-3 Gainesville 1997 4/23 L 11-19 Gainesville 2005 3/22 W 17-6 Gainesville 2005 3/22 W 17-6 Gainesville 2007 4/10 L 2-6 Gainesville 2007 4/10 L 2-6 Gainesville 2010 2/24 W	1988	3/1	W	5-2	Gainesville
1989 4/5 W 2-1 Gainesville 1989 4/26 L 4-7 Gainesville 1989 5/26 L 7-10 Gainesville 1990 3/27 L 1-5 Gainesville 1990 4/25 L 0-2 Orlando 1991 2/9 W 7-5 Orlando 1994 3/13 L 2-7 Orlando 1994 3/30 L 4-5 Gainesville 1994 4/27 W 9-2 Gainesville 1996 4/24 W 8-3 Gainesville 1997 4/23 L 11-19 Gainesville 2005 3/22 W 17-6 Gainesville 2005 3/22 W 17-6 Gainesville 2007 4/10 L 2-6 Gainesville 2009 3/18 W 7-3 Orlando 2010 2/24 W	1988	5/4	W	9-6	Gainesville
1989 4/26 L 4-7 Gainesville 1989 5/26 L 7-10 Gainesville 1990 3/27 L 1-5 Gainesville 1990 4/25 L 0-2 Orlando 1991 2/9 W 7-5 Orlando 1994 3/13 L 2-7 Orlando 1994 3/30 L 4-5 Gainesville 1994 4/27 W 9-2 Gainesville 1996 4/24 W 8-3 Gainesville 1997 4/23 L 11-19 Gainesville 2005 3/12 W 17-6 Gainesville 2005 3/14 W 10-3 Orlando 2007 4/10 L 2-6 Gainesville 2009 3/18 W 7-3 Orlando 2009 4/8 W 16-3 Gainesville 2011 4/5 L <	1989	3/29	W	3-1	Orlando
1989 5/26 L 7-10 Gainesville 1990 3/27 L 1-5 Gainesville 1990 4/25 L 0-2 Orlando 1991 2/9 W 7-5 Orlando 1994 3/13 L 2-7 Orlando 1994 3/30 L 4-5 Gainesville 1994 4/27 W 9-2 Gainesville 1996 4/24 W 8-3 Gainesville 1997 4/23 L 11-19 Gainesville 2005 3/22 W 17-6 Gainesville 2005 3/22 W 17-6 Gainesville 2006 3/14 W 10-3 Orlando 2007 4/10 L 2-6 Gainesville 2009 3/18 W 7-3 Orlando 2010 2/24 W 7-6 Gainesville 2011 4/5 L	1989	4/5	W	2-1	Gainesville
1990 3/27 L 1-5 Gainesville 1990 4/25 L 0-2 Orlando 1991 2/9 W 7-5 Orlando 1994 3/13 L 2-7 Orlando 1994 3/30 L 4-5 Gainesville 1994 4/27 W 9-2 Gainesville 1996 4/24 W 8-3 Gainesville 1997 4/23 L 11-19 Gainesville 2005 3/22 W 17-6 Gainesville 2005 3/22 W 17-6 Gainesville 2006 3/14 W 10-3 Orlando 2007 4/10 L 2-6 Gainesville 2009 3/18 W 7-3 Orlando 2009 4/8 W 16-3 Gainesville 2010 2/24 W 7-6 Gainesville 2011 4/5 L <	1989	4/26	L	4-7	Gainesville
1990 4/25 L 0-2 Orlando 1991 2/9 W 7-5 Orlando 1994 3/13 L 2-7 Orlando 1994 3/30 L 4-5 Gainesville 1994 4/27 W 9-2 Gainesville 1996 4/24 W 8-3 Gainesville 1997 4/23 L 11-19 Gainesville 2005 3/22 W 17-6 Gainesville 2005 3/22 W 17-6 Gainesville 2006 3/14 W 10-3 Orlando 2007 4/10 L 2-6 Gainesville 2009 3/18 W 7-3 Orlando 2009 4/8 W 16-3 Gainesville 2010 2/24 W 7-6 Gainesville 2011 4/5 L 3-4 Gainesville 2011 4/20 L <	1989	5/26	L	7-10	Gainesville
1991 2/9 W 7-5 Orlando 1994 3/13 L 2-7 Orlando 1994 3/30 L 4-5 Gainesville 1994 4/27 W 9-2 Gainesville 1996 4/24 W 8-3 Gainesville 1997 4/23 L 11-19 Gainesville 2005 3/22 W 17-6 Gainesville 2005 3/22 W 17-6 Gainesville 2006 3/14 W 10-3 Orlando 2007 4/10 L 2-6 Gainesville 2009 3/18 W 7-3 Orlando 2009 4/8 W 16-3 Gainesville 2010 2/24 W 7-6 Gainesville 2011 4/5 L 3-4 Gainesville 2011 4/20 L 6-8 Orlando 2012 2/19 W <	1990	3/27	L	1-5	Gainesville
1994 3/13 L 2-7 Orlando 1994 3/30 L 4-5 Gainesville 1994 4/27 W 9-2 Gainesville 1996 4/24 W 8-3 Gainesville 1997 4/23 L 11-19 Gainesville 1999 5/11 L 7-8 Gainesville 2005 3/22 W 17-6 Gainesville 2006 3/14 W 10-3 Orlando 2007 4/10 L 2-6 Gainesville 2009 3/18 W 7-3 Orlando 2009 4/8 W 16-3 Gainesville 2010 2/24 W 7-6 Gainesville 2011 4/5 L 3-4 Gainesville 2011 4/20 L 6-8 Orlando 2012 2/19 W 5-3 Gainesville 2013 2/19 W	<u>1990</u>	4/25	L	0-2	Orlando
1994 3/30 L 4-5 Gainesville 1994 4/27 W 9-2 Gainesville 1996 4/24 W 8-3 Gainesville 1997 4/23 L 11-19 Gainesville 1999 5/11 L 7-8 Gainesville 2005 3/22 W 17-6 Gainesville 2006 3/14 W 10-3 Orlando 2007 4/10 L 2-6 Gainesville 2009 3/18 W 7-3 Orlando 2009 4/8 W 16-3 Gainesville 2010 2/24 W 7-6 Gainesville 2011 4/5 L 3-4 Gainesville 2011 4/20 L 6-8 Orlando 2012 2/122 W 8-0 Gainesville 2013 2/19 W 5-3 Gainesville 2014 2/18 W	<u>1991</u>	2/9	W	7-5	Orlando
1994 4/27 W 9-2 Gainesville 1996 4/24 W 8-3 Gainesville 1997 4/23 L 11-19 Gainesville 1999 5/11 L 7-8 Gainesville 2005 3/22 W 17-6 Gainesville 2006 3/14 W 10-3 Orlando 2007 4/10 L 2-6 Gainesville 2009 3/18 W 7-3 Orlando 2009 4/8 W 16-3 Gainesville 2010 2/24 W 7-6 Gainesville 2011 4/5 L 3-4 Gainesville 2011 4/20 L 6-8 Orlando 2012 2/22 W 8-0 Gainesville 2013 2/19 W 5-3 Gainesville 2013 4/2 W 5-3 Gainesville 2014 2/18 W	1994	3/13	L	2-7	Orlando
1996 4/24 W 8-3 Gainesville 1997 4/23 L 11-19 Gainesville 1999 5/11 L 7-8 Gainesville 2005 3/22 W 17-6 Gainesville 2006 3/14 W 10-3 Orlando 2007 4/10 L 2-6 Gainesville 2009 3/18 W 7-3 Orlando 2009 4/8 W 16-3 Gainesville 2010 2/24 W 7-6 Gainesville 2011 4/5 L 3-4 Gainesville 2011 4/20 L 6-8 Orlando 2012 2/22 W 8-0 Gainesville 2013 2/19 W 5-3 Gainesville 2014 2/18 W 5-1 Gainesville 2015 3/3 L 3-4 Orlando 2015 3/4 W	1994	3/30	L	4-5	Gainesville
1997 4/23 L 11-19 Gainesville 1999 5/11 L 7-8 Gainesville 2005 3/22 W 17-6 Gainesville 2006 3/14 W 10-3 Orlando 2007 4/10 L 2-6 Gainesville 2009 3/18 W 7-3 Orlando 2009 4/8 W 16-3 Gainesville 2010 2/24 W 7-6 Gainesville 2011 4/5 L 3-4 Gainesville 2011 4/20 L 6-8 Orlando 2012 2/22 W 8-0 Gainesville 2013 2/19 W 5-3 Gainesville 2013 4/2 W 5-3 Gainesville 2014 2/18 W 5-1 Gainesville 2015 3/3 L 3-4 Orlando 2015 3/4 W	1994		W	9-2	Gainesville
1999 5/11 L 7-8 Gainesville 2005 3/22 W 17-6 Gainesville 2006 3/14 W 10-3 Orlando 2007 4/10 L 2-6 Gainesville 2009 3/18 W 7-3 Orlando 2009 4/8 W 16-3 Gainesville 2010 2/24 W 7-6 Gainesville 2011 4/5 L 3-4 Gainesville 2011 4/20 L 6-8 Orlando 2012 2/22 W 8-0 Gainesville 2013 2/19 W 5-3 Orlando 2013 4/2 W 5-3 Gainesville 2014 2/18 W 5-1 Gainesville 2015 3/3 L 3-4 Orlando 2015 3/4 W 10-2 Gainesville 2016 3/1 W 9-	1996	4/24	W	8-3	Gainesville
2005 3/22 W 17-6 Gainesville 2006 3/14 W 10-3 Orlando 2007 4/10 L 2-6 Gainesville 2009 3/18 W 7-3 Orlando 2009 4/8 W 16-3 Gainesville 2010 2/24 W 7-6 Gainesville 2011 4/5 L 3-4 Gainesville 2011 4/20 L 6-8 Orlando 2012 2/22 W 8-0 Gainesville 2013 2/19 W 5-3 Orlando 2013 4/2 W 5-3 Gainesville 2014 2/18 W 5-1 Gainesville 2015 3/3 L 3-4 Orlando 2015 3/4 W 10-2 Gainesville 2016 3/1 W 9-5 Orlando 2016 3/2 W 4-0 <td><u>1997</u></td> <td>4/23</td> <td>L</td> <td>11-19</td> <td>Gainesville</td>	<u>1997</u>	4/23	L	11-19	Gainesville
2006 3/14 W 10-3 Orlando 2007 4/10 L 2-6 Gainesville 2009 3/18 W 7-3 Orlando 2009 4/8 W 16-3 Gainesville 2010 2/24 W 7-6 Gainesville 2011 4/5 L 3-4 Gainesville 2011 4/20 L 6-8 Orlando 2012 2/22 W 8-0 Gainesville 2013 2/19 W 5-3 Orlando 2013 4/2 W 5-3 Gainesville 2014 2/18 W 5-1 Gainesville 2015 3/3 L 3-4 Orlando 2015 3/4 W 10-2 Gainesville 2016 3/1 W 9-5 Orlando 2016 3/2 W 4-0 Gainesville 2017 2/28 W 4-3	1999	5/11	L	7-8	Gainesville
2007 4/10 L 2-6 Gainesville 2009 3/18 W 7-3 Orlando 2009 4/8 W 16-3 Gainesville 2010 2/24 W 7-6 Gainesville 2011 4/5 L 3-4 Gainesville 2011 4/20 L 6-8 Orlando 2012 2/22 W 8-0 Gainesville 2013 2/19 W 5-3 Orlando 2013 4/2 W 5-3 Gainesville 2014 2/18 W 5-1 Gainesville 2015 3/3 L 3-4 Orlando 2015 3/4 W 10-2 Gainesville 2016 3/1 W 9-5 Orlando 2016 3/2 W 4-0 Gainesville 2017 2/28 W 4-3 Gainesville	2005	3/22	W	17-6	Gainesville
2009 3/18 W 7-3 Orlando 2009 4/8 W 16-3 Gainesville 2010 2/24 W 7-6 Gainesville 2011 4/5 L 3-4 Gainesville 2011 4/20 L 6-8 Orlando 2012 2/22 W 8-0 Gainesville 2013 2/19 W 5-3 Orlando 2013 4/2 W 5-3 Gainesville 2014 2/18 W 5-1 Gainesville 2015 3/3 L 3-4 Orlando 2015 3/4 W 10-2 Gainesville 2016 3/1 W 9-5 Orlando 2016 3/2 W 4-0 Gainesville 2017 2/28 W 4-3 Gainesville	2006	3/14	W	10-3	Orlando
2009 4/8 W 16-3 Gainesville 2010 2/24 W 7-6 Gainesville 2011 4/5 L 3-4 Gainesville 2011 4/20 L 6-8 Orlando 2012 2/22 W 8-0 Gainesville 2013 2/19 W 5-3 Orlando 2013 4/2 W 5-3 Gainesville 2014 2/18 W 5-1 Gainesville 2015 3/3 L 3-4 Orlando 2015 3/4 W 10-2 Gainesville 2016 3/1 W 9-5 Orlando 2016 3/2 W 4-0 Gainesville 2017 2/28 W 4-3 Gainesville	2007	4/10	L	2-6	Gainesville
2010 2/24 W 7-6 Gainesville 2011 4/5 L 3-4 Gainesville 2011 4/20 L 6-8 Orlando 2012 2/22 W 8-0 Gainesville 2013 2/19 W 5-3 Orlando 2013 4/2 W 5-3 Gainesville 2014 2/18 W 5-1 Gainesville 2015 3/3 L 3-4 Orlando 2015 3/4 W 10-2 Gainesville 2016 3/1 W 9-5 Orlando 2016 3/2 W 4-0 Gainesville 2017 2/28 W 4-3 Gainesville	2009	3/18	W	7-3	Orlando
2011 4/5 L 3-4 Gainesville 2011 4/20 L 6-8 Orlando 2012 2/22 W 8-0 Gainesville 2013 2/19 W 5-3 Orlando 2013 4/2 W 5-3 Gainesville 2014 2/18 W 5-1 Gainesville 2015 3/3 L 3-4 Orlando 2015 3/4 W 10-2 Gainesville 2016 3/1 W 9-5 Orlando 2016 3/2 W 4-0 Gainesville 2017 2/28 W 4-3 Gainesville	2009	4/8	W	16-3	Gainesville
2011 4/20 L 6-8 Orlando 2012 2/22 W 8-0 Gainesville 2013 2/19 W 5-3 Orlando 2013 4/2 W 5-3 Gainesville 2014 2/18 W 5-1 Gainesville 2015 3/3 L 3-4 Orlando 2015 3/4 W 10-2 Gainesville 2016 3/1 W 9-5 Orlando 2016 3/2 W 4-0 Gainesville 2017 2/28 W 4-3 Gainesville	2010	2/24	W	7-6	Gainesville
2012 2/22 W 8-0 Gainesville 2013 2/19 W 5-3 Orlando 2013 4/2 W 5-3 Gainesville 2014 2/18 W 5-1 Gainesville 2015 3/3 L 3-4 Orlando 2015 3/4 W 10-2 Gainesville 2016 3/1 W 9-5 Orlando 2016 3/2 W 4-0 Gainesville 2017 2/28 W 4-3 Gainesville	2011	4/5	L	3-4	Gainesville
2013 2/19 W 5-3 Orlando 2013 4/2 W 5-3 Gainesville 2014 2/18 W 5-1 Gainesville 2015 3/3 L 3-4 Orlando 2015 3/4 W 10-2 Gainesville 2016 3/1 W 9-5 Orlando 2016 3/2 W 4-0 Gainesville 2017 2/28 W 4-3 Gainesville	2011	4/20	L	6-8	Orlando
2013 4/2 W 5-3 Gainesville 2014 2/18 W 5-1 Gainesville 2015 3/3 L 3-4 Orlando 2015 3/4 W 10-2 Gainesville 2016 3/1 W 9-5 Orlando 2016 3/2 W 4-0 Gainesville 2017 2/28 W 4-3 Gainesville	2012	2/22	W	8-0	Gainesville
2014 2/18 W 5-1 Gainesville 2015 3/3 L 3-4 Orlando 2015 3/4 W 10-2 Gainesville 2016 3/1 W 9-5 Orlando 2016 3/2 W 4-0 Gainesville 2017 2/28 W 4-3 Gainesville	2013	2/19	W	5-3	Orlando
2015 3/3 L 3-4 Orlando 2015 3/4 W 10-2 Gainesville 2016 3/1 W 9-5 Orlando 2016 3/2 W 4-0 Gainesville 2017 2/28 W 4-3 Gainesville	2013	4/2	W	5-3	Gainesville
2015 3/4 W 10-2 Gainesville 2016 3/1 W 9-5 Orlando 2016 3/2 W 4-0 Gainesville 2017 2/28 W 4-3 Gainesville	2014	2/18	W	5-1	Gainesville
2016 3/1 W 9-5 Orlando 2016 3/2 W 4-0 Gainesville 2017 2/28 W 4-3 Gainesville	2015	3/3	L	3-4	
2016 3/2 W 4-0 Gainesville 2017 2/28 W 4-3 Gainesville	2015	3/4	W	10-2	Gainesville
2017 2/28 W 4-3 Gainesville	2016	3/1	W	9-5	Orlando
	2016	3/2	W	4-0	Gainesville
<u>2017 3/1 L 2-11 Orlando</u>	2017	2/28	W	4-3	Gainesville
	2017	3/1	L	2-11	Orlando

FLORIDA ATLANTIC

1983	2/18	W	8-2	Boca Raton
1984	2/2	L	3-4	Boca Raton
1985	3/5	W	10-6	Gainesville
1987	3/5	W	10-6	Gainesville
1988	2/14	L	5-7	Gainesville
1991	4/24	W	6-2	Gainesville
1991	4/25	W	7-0	Gainesville
1993	5/5	W	11-1	Gainesville
1994	4/19	L	2-4	Gainesville
1994	5/4	W	4-3	Gainesville
1994	5/5	W	9-8	Gainesville
1995	3/29	L	3-11	Gainesville

<u>1995</u>	4/19	W	8-7	Boca Raton
1996	4/3	W	11-10	Gainesville
1997	4/8	W	9-8	Gainesville
2001	3/28	W	10-0	Gainesville
2003	5/30	L	3-4	Coral Gables, FL
2003	5/31	W	22-14	Coral Gables, FL
2009	3/4	L	6-7	Gainesville
2010	5/12	W	7-3	Gainesville
2010	6/6	W	15-0	Gainesville
2011	2/22	W	13-2	Jupiter
2012	3/6	W	16-1	Gainesville
2013	5/7	W	7-1	Gainesville
2014	4/1	L	4-5 (11)	Gainesville
2015	2/24	W	10-8	Jupiter
2015	5/31	W	2-1	Gainesville
2016	3/22	W	2-1	Gainesville

FGCU

Gainesville

2008	3/11	W	2-1	Gainesville
2009	4/21	W	12-3	Fort Myers
2009	5/6	L	5-17	Gainesville
2010	3/24	W	13-8	Gainesville
2012	3/9	W	4-2	Gainesville
2012	3/10	W	8-3	Gainesville
2012	3/11	W	3-2	Gainesville
2013	2/22	L	2-8	Gainesville
2013	2/23	L	3-8	Gainesville
2013	2/24	L	4-7 (11)	Gainesville
2013	4/16	W	5-3	Fort Myers
2014	2/27	L	1-2	Gainesville
2014	3/1	W	4-0	Gainesville
2014	4/15	W	7-1	Fort Myers
2016	2/19	W	4-2	Gainesville
2016	2/20	W	8-4	Gainesville
2016	2/21	W	12-3	Gainesville
2017	3/7	L	3-7	Fort Myers
2017	3/8	L	2-3	Gainesville

FLORIDA STATE

LONIDA	JINIL		
1956	W	7-5	Tallahassee
1957	W	13-2	Tallahassee
1957	L	1-4	Tallahassee
1958	W	8-7	Gainesville
1958	W	8-1	Gainesville
1958	W	2-1	Gastonia, NC
1959	W	6-3	Tallahassee
1959	W	9-7	Tallahassee
1959	L	7-8	Tallahassee
1960	L	4-8	Gainesville
1960	L	11-13	Gainesville
1961	W	3-2	Tallahassee
1961	L	5-8	Tallahassee
1962	W	9-5	Gainesville
1962	L	2-6	Gainesville
1962	W	1-0	Gastonia, NC
1962	L	1-3 (5)	Gastonia, NC
1963	W	3-1	Gainesville
1963	W	6-3	Gainesville
1963	L	2-6	Tallahassee
1963	L	1-5	Tallahassee
1963	W	3-1	Tallahassee
1964	W	6-2	Tallahassee
1964	L	3-4	Tallahassee
1964	W	2-1	Gainesville
1964	L	4-5	Gainesville
1964	W	2-1	Gainesville

1965		W	8-6	Gainesville
1965		L	2-3	Gainesville
1965		L	4-5	Tallahassee
1965		W	11-10	Tallahassee
1966		L	4-16	Gainesville
1966		W	1-0	Gainesville
<u>1966</u>		L	0-1	Tallahassee
1966		L	0-4	Tallahassee
1967	5/19	L	5-7	Tallahassee
1967	5/20	W	5-2	Tallahassee
1967	5/26	L	3-6	Gainesville
1967	5/26	W	2-1	Gainesville
1967	5/27	W	3-1	Gainesville
1968	5/7	W	3-2	Gainesville
1968	5/8	W	3-2	Gainesville
1968	5/24	L	0-1	Tallahassee
1968	5/25	L	0-3	Tallahassee
1968	5/25	L	0-5	Tallahassee
1969			1-3	Tallahassee
1969	4/29	W	9-4	Tallahassee
1969		W	8-0	Gainesville
1969	5/24	W	3-1	Gainesville
1969	5/24	L	1-3	Gainesville
1970	5/22	W	3-1	Tallahassee
1970	5/23		5-4	Tallahassee
1970	5/23	W	4-3	Tallahassee
1970	5/29	L	0-1	Gainesville
1970				Gainesville
1971	5/21		2-7	
1971			0-2	
1971	5/22		4-3	Gainesville
1971	5/28	W	4-3	Tallahassee
1971	5/29		0-7	Tallahassee
1972			3-1	Gainesville
1972	5/20		3-1	Gainesville
1972				Tallahassee
1972			2-4	Tallahassee
1972	5/27	L	4-9	Tallahassee
1973	5/19	L	0-3	Tallahassee
1973				Tallahassee
1973	5/25	L	7-8	Gainesville
1973		W	4-0	Gainesville
1973	5/26			Gainesville
1974	5/17	Т	0-0	Tallahassee
1974	5/18	W	6-2	Tallahassee
1974	5/18	L		Tallahassee
1974	5/19	W	5-4	Gainesville
1974	5/20	L	3-4	Gainesville
1975	3/1		0-14	Tallahassee
1975	3/2	L	4-6	Tallahassee
1975	4/29	L	5-9	Gainesville
1975	4/29	W	8-5	Gainesville
1975	4/30	L	7-8	Gainesville
1976	4/12	L	2-8	Tallahassee
1976	4/13		1-3	Tallahassee
1976	4/20	L	5-8	Gainesville
1976	4/21		3-11	Gainesville
1977	3/6	W	8-3	Tallahassee
1977	3/7	W	2-1	Tallahassee
1977	4/16	W	7-3	Gainesville
1977	4/17	L		Gainesville
1978	4/26	L	1-5	Tallahassee
1978	4/27			Tallahasse
1978	5/1		1-7	Gainesville
1978	5/2	W	5-4	Gainesville
1979		L	3-4	Gainesville
1979	3/9	W		Gainesville
1979	4/8	L	7-12	Tallahassee

				0111 (10.10.
1979	5/4	L	7-20	Tallahassee
1979	5/25	W	9-5	Tallahassee
1980	3/8	W	21-6	Tallahassee
1980	4/15	L	1-2	Gainesville
1980	4/16	L	2-15	Gainesville
1981	3/13	L	1-3	Gainesville
1981	3/14	W	17-5	Gainesville
1981	4/1	L	10-14	Tallahassee
1981	4/2	W	12-9	Tallahassee
1981	5/21	L	1-5	Coral Gables, FL
1981	5/23	W	5-4 16-17	Coral Gables, FL
1982	3/11	L L	1-8	Tallahassee
<u>1982</u> 1982	3/12 3/13	W	9-6	<u>Tallahassee</u> Gainesville
1982	3/14	L	6-7	Gainesville
1983	3/5	W	6-2	Gainesville
1983	3/6	W	16-14	Gainesville
1983	4/8	W	7-5	Tallahassee
1983	4/9	L	3-9	Tallahassee
1984	2/5	W	8-3	Tallahassee
1984	4/4	W	11-3	Tallahassee
1984	4/4	L	9-11	Tallahassee
1984	4/17	W	8-7	Gainesville
1984	4/18	Ĺ	4-7	Gainesville
1985	3/15	W	3-2	Gainesville
1985	3/16	W	6-1	Gainesville
1985	3/27	L	10-12	Tallahassee
1985	4/2	W	6-3	Tallahassee
1986	2/25	L	6-10	Gainesville
1986	2/26	L	7-10	Gainesville
1986	4/15	L	6-7	Tallahassee
1986	4/16	L	0-8	Tallahassee
<u>1987</u>	4/14	L	6-12	Tallahassee
<u>1987</u>	4/15	L	11-14	Tallahassee
1987	5/5	W	10-5	Gainesville
<u>1987</u>	5/6	W	7-5	Gainesville
<u>1988</u>	4/13	L	2-7	Tallahassee
<u>1988</u>	4/20	W	8-5	Gainesville
1988	5/28	W	9-3	Tallahassee
<u>1989</u>	2/18	W	5-1	Gainesville
1989	2/19	W	6-5	Gainesville
1989	4/11	W	5-0	Tallahassee
1989	4/12	L	5-7	Tallahassee
1990	3/8	L	1-5	Gainesville
1990	3/9	_L_		Gainesville
1990	3/10			<u>Tallahassee</u>
1990				Tallahassee
1991	3/9	<u>L</u>		Tallahassee
<u>1991</u>	3/10	L		Tallahassee
1991 1001	4/16			Gainesville
<u>1991</u>	4/17	W	4-3	Gainesville
<u>1991</u>	6/2	W		Omaha, NE Gainesville
1992 1002		L		
1992	4/8 4/15	W		
<u>1992</u> 1992				<u>Tallahassee</u> Gainesville
1993	3/4	L	0-2	Tallahassee
1993	3/5	L		Tallahassee
1993				Gainesville
1993	3/7	L		Gainesville
1994	3/3	W		Gainesville
1994				Gainesville
1994	3/5	L	2-7	Tallahassee
1994	3/6	W		Tallahassee
1995				Tallahassee
1995	3/10	L		Tallahassee
1995	3/10	L		Gainesville
1995				Gainesville
	21.12	- 11	, ,	Gairicaviile

OPPl	ONEN	TS)		
1996	2/29	L	2-11	Gainesville
1996	3/2	W	6-4	Tallahassee
1996	3/3	W	11-10	Tallahassee
1996	6/1	W	5-2	Omaha, NE
1996	6/4	W	6-3	Omaha, NE
1997	2/27	W	3-2 (11)	Tallahassee
1997	2/28	L	8-10	Tallahassee
1997	3/1	W	13-6	Gainesville
1997	3/2	L	5-9	Gainesville
1998	2/21	W	3-1	Gainesville
1998	2/28	L	7-9	<u>Tallahassee</u>
1998	3/1		10-5 (10)	Tallahassee
1999	2/20	W	6-5	Tallahassee
1999	2/21	L	3-12	Tallahassee
1999	2/27	W	4-2	Gainesville
1999	2/28	L_	4-8	Gainesville
2000	2/19	L	2-6	Gainesville
<u>2000 </u>	2/20	<u>L</u>		<u>Gainesville</u> Tallahassee
	2/26	L	7-8	
<u>2000 </u>	<u>2/27</u> 2/17	L		<u>Tallahassee</u> Tallahassee
2001	2/18	W	6-5	Tallahassee
2001 2001	2/18	W		Gainesville
2001	2/25		11-13	Gainesville
2002	3/1	L		Gainesville
2002	3/3	L	4-9	Tallahassee
2003	3/7			Tallahassee
2003	3/8	L	7-9	Tallahassee
2003	3/9	W	9-8	Gainesville
2004	3/31	W	7-6 (11)	Gainesville
2004	4/21	L	4-16	Tallahassee
2004	5/12	W	3-2	Gainesville
2005	3/30	W	9-2	Tallahassee
2005	4/19	L	2-4	Tallahassee
2005	5/3	L	4-9	Gainesville
2005	6/10	W	8-1	Gainesville
2005	6/11	W	8-5	Gainesville
2006	2/28	L	4-6	Gainesville
2006	4/19	W	8-3	Tallahassee
2007	2/20	L	6-14	Gainesville
2007	4/3	W	16-7	Jacksonville, FL
2007	4/18	W	5-4	Tallahassee
2008	3/18	W	6-1	Gainesville
2008	4/1	L		Jacksonville, FL
2008				Tallahassee
2008				Tallahassee
2009	3/17			Gainesville
2009				Jacksonville, FL
2009				Tallahassee
2010	3/2			Tampa, FL
2010				Gainesville
2010				Jacksonville, FL
2010	4/13	L_		<u>Tallahassee</u> Omaha, NE
2010				Tampa, FL
2011				Gainesville
				Jacksonville, FL
2011	4/12			
2011	3/13	W		Gainesville
2012				Jacksonville, FL
2012				Tallahassee
2013	3/12			Gainesville
2013				Jacksonville, FL
2013	4/9	W		Tallahassee
2014	3/18	W		Gainesville
				Jacksonville, FL
				Tallahassee
				Gainesville
	-1 11			Gantesvine

2015	3/31	L	3-8	Jacksonville, FL
2015	4/14	L	3-4 (12)	Tallahassee
2015	6/5	W	13-5	Gainesville
2015	6/6	W	11-4	Gainesville
2016	3/15	W	6-0	Gainesville
2016	3/29	W	3-2	Jacksonville, FL
2016	4/12	W	8-2	Tallahassee
2016	6/11	L	0-3	Gainesville
2016	6/12	W	5-0	Gainesville
2016	6/13	W	7-0	Gainesville
2017	3/14	W	1-0	Gainesville
2017	3/28	W	4-1	Jacksonville, FL
2017	4/11	W	10-7	Tallahassee
	., .,			idiidiidissee

GEORGIA

UEUI	KUIA			
<u>1931</u>	4/3	L	2-3	Gainesville
<u>1931</u>	4/4	W	3-2	Gainesville
<u>1931</u>	4/20	L	3-9	Athens
<u>1931</u>	4/21	L	4-7	Athens
<u>1932</u>	4/27	L	1-2	Athens
<u>1932</u>	4/28	L	1-9	Athens
<u>1934</u>	4/6	W	15-5	Athens
1934	4/7	L	6-7	Athens
<u>1934</u>	4/30	L	5-7	Gainesville
1935	5/6	W	8-0	Athens
1935	5/7	L	1-5	Athens
1936	4/20	W	10-6	Athens
1936	4/21	L	6-7	Athens
1936	5/11	W	4-2	Gainesville
1936	5/12	L	6-8	Gainesville
1937	5/10	L	7-8	Athens
1937	5/10	W	9-1	Athens
1938	4/29	W	7-5	Gainesville
1938	4/30	L	6-7	Gainesville
1939	4/28	W	5-3	Athens
1939	4/29	L	1-12	Athens
1940	4/26	L	10-11	Gainesville
1940	4/27	L	3-12	Gainesville
1941	4/25	L	1-11	Athens
1941	4/26	L	0-9	Athens
1946	4/22	L	2-7	Gainesville
1946	4/23	L	1-11	Gainesville
1946	5/10	L	6-8	Athens
1946	5/11	L	6-8	Athens
1947	4/11	W	6-3	Gainesville
1947	4/12	L	9-18	Gainesville
1947	5/2	L	8-12	Athens
1947	5/3	W	6-5	Athens
1949	4/27	L	3-8	Athens
1949	4/28	L	0-4	Athens
1950	3/20	W	7-3	Gainesville
1950	3/21	W	8-6	Gainesville
1951		W	3-2	Gainesville
1951		W	10-9	Gainesville
1951		W	13-2	Athens
1951		W	12-2	Athens
1952		Т	12-12	Gainesville
1952		W	2-1	Gainesville
1952		W	8-3	Athens
1952		W	4-2	Athens
1953		W		Gainesville
1953		L	2-3	Gainesville
1953		L	3-10	Athens
1953		L	0-2	Athens
1954		L	10-14	Gainesville
1954		W	9-7	Athens
1954		W	13-0	Gainesville
-		-		

1954		W	11-9	Athens
1955		L	4-20	Gainesville
1955		L	4-11	Gainesville
1955		L	3-5	Athens
1955		L	5-9	Athens
1956		L	2-3	Gainesville
1956		W	5-1	Gainesville
1956		W	10-3	Gainesville
1957		L	4-5	Athens
<u>1957</u>		L	4-7	Athens
<u>1957</u>		W	8-5	Athens
1958		W	10-5	Athens
<u>1958</u>		W	6-5	Gainesville
1958			6-3	Athens
1958		L	1-3	Gainesville
<u>1959</u>		W	6-0	Athens
1959		W	7-3	Athens
1959		W	7-3	Gainesville
<u>1959</u>		W	9-4	Gainesville
<u>1960</u>			13-6	Gainesville
<u>1960</u>		L	9-14	Athens
<u>1960</u>		W	10-6	Athens
<u>1960</u>		W	7-4	Gainesville
1961		W	1-0	Gainesville
<u>1961</u>		L	6-10	Gainesville
<u>1961</u>			2-3	Athens
<u>1961</u>		W	5-4	Athens
<u>1962</u>		L	11-12	Gainesville
<u>1962</u>		W	5-4	Athens
<u>1962</u>		W	6-3	Gainesville
<u>1963</u>		L	2-3	Gainesville
<u>1963</u>			4-2	Gainesville
<u>1963</u>		L	3-4	Athens
<u>1963</u>		W	5-3	Athens
1964		W	27-3	Gainesville
<u>1964</u>		W	1-0	Athens
<u>1964</u>		W	4-0	Gainesville
<u>1964</u>		W		Athens
<u>1965</u>		L	1-2	Athens
<u>1965</u>		W	9-5	Athens
1965		W	7-2	Gainesville
1965		W	4-2	Gainesville
1966		W	5-2	Gainesville
1966		L	1-4	Gainesville
<u>1966</u>		L	2-13	Athens
<u>1966</u>		W	21-7	Athens
1967	3/22	W	5-1	Gainesville
1967	3/23	W	6-2	Gainesville
1967	4/21	W	6-5	Athens
1967	4/22	W	3-0	Athens
1968	4/19	W	2-0	Athens
1968	4/20	W	9-4	Athens
1968	4/26	W	3-2	Gainesville
1968	4/27	W	11-10	Gainesville
1969	3/24	W	5-3	Gainesville
1969	3/25	W	2-0	Gainesville
1969	4/11	L	3-5	Athens
<u>1969</u>	4/12	W	5-4	Athens
1970	4/10	L	4-9	Athens
<u>1970</u>	4/11	W	11-7	Athens
<u>1970</u>	4/24	W	3-0	Gainesville
<u>1970</u>	4/25	W	10-0	Gainesville
<u>1971</u>	3/26	W	6-1 1F 4	Gainesville
<u>1971</u>	3/27	W	<u>15-4</u>	Gainesville
<u>1971</u>	4/9	L	7-8	Athens
<u>1971</u>	4/10	L	5-6	Athens
<u>1972</u>	3/24	L	12-13	Gainesville
1972	3/25	W	17-9	Gainesville

1972	4/7	W	3-1	Athens
1972	4/8	W	5-0	Athens
1973	3/23	W	8-7	Gainesville
1973	3/24	W	2-1	Gainesville
1973	4/6	W	9-1	Athens
1974	3/22	W	5-4	Gainesville
1974	4/5	W	5-4	Athens
1974	4/6	W	11-9	Athens
1975	3/21	W	4-3	Gainesville
1975	3/22	L	4-13	Gainesville
1975	4/4	ī	6-8	Athens
1975	4/5	L	6-8	Athens
1976	3/29	W	6-1	Gainesville
1976	3/29	L	1-3	Gainesville
1976	3/30	W	8-7	Gainesville
1976	5/8	W	7-6	
				Athens
<u>1976</u>	5/9	L	3-4	Athens
<u>1977</u>	3/26	W	12-1	Athens
<u>1977</u>	3/26	W	10-0	Athens
<u>1977</u>	3/27	W	5-4	Athens
<u>1977</u>	5/7	L	4-5	Gainesville
1977	5/7	W	1-0	Gainesville
1977	5/8	W	10-7	Gainesville
1978	3/31	W	14-0	Gainesville
1978	3/31	L	3-5	Gainesville
<u>1978</u>	4/1	W	7-0	Gainesville
1978	5/6	W	7-6	Athens
1978	5/6	W	2-1	Athens
1978	5/13	L	2-7	Gainesville
1979	3/17	W	4-3	Gainesville
1979	3/17	W	6-4	Gainesville
1979	3/18	W	8-5	Gainesville
1979	4/21	W	7-0	Athens
<u>1979</u>	4/21	W	6-4	Athens
1979	4/22	W	14-11	Athens
<u>1980</u>	3/5	W	5-0	Gainesville
<u>1980</u>	3/5	W	5-2	Gainesville
1980	3/6	W	7-6	Gainesville
1980	4/26	L	7-10	Athens
1980	4/26	L	7-8	Athens
1980	4/27	W	25-9	Athens
1981	4/11	W	6-0	Gainesville
<u>1981</u>	4/11	W	5-1	Gainesville
1981	4/12	L	3-12	Gainesville
1981	5/9	L	2-4	Athens
1981	5/9	W	6-3	Athens
1981	5/10	W	20-6	Athens
1982	3/27	W	6-5	Gainesville
1982	3/27	W	11-2	Gainesville
1982	5/1	W	6-4	Athens
1982	5/1	L	6-8	Athens
1982	5/2	L	3-9	Athens
1983	3/19	L	3-4	Athens
1983	3/19	L	7-8	Athens
1983	4/23	L	2-4	Gainesville
1983	4/23	W	3-1	Gainesville
1983	4/24	W	14-3	Gainesville
1984	3/18	W	4-1	Athens
1984	3/18	T	9-9 (9)	Athens
1984	4/21	W	2-1	Gainesville
1984	4/21			Gainesville
1984	4/22			Gainesville
1985	3/9	L		Athens
1985	3/9			Athens
1985	3/10	W		Athens
1985	4/13	W		Gainesville
1985	4/14			Gainesville
1985				Baton Rouge, LA
	J/ 14		0 3	DOLOIT HOUSE, LA

UPP		-,		
<u>1986</u>	4/26	W	7-6	Athens
1986	4/26	L	1-8	Athens
<u>1986</u>	4/27	W	11-5	Athens
<u>1987</u>	5/2	L	0-13	Gainesville
1987	5/2	W	10-0	Gainesville
1987	5/3	L	5-6	Gainesville
1988	4/30	W	6-3	Athens
1988	4/30	L	2-3	Athens
1988	5/1	W	6-3	Athens
1988	5/12 4/29	<u>L</u> L	3-8 2-16	Starkville, MS
<u>1989</u> 1989	4/29	W	2-16 5-3	Gainesville Gainesville
1989	4/30	W	6-5	Gainesville
1989	5/13	L	1-16	Gainesville
1990	4/21	L	4-6	Athens
1990	4/21	L	3-4 (9)	Athens
1990	4/22	W	4-1	Athens
1990	5/18	W	6-5	Hoover, AL
1991	4/20	W	11-3	Gainesville
1991	4/20	W	4-0	Gainesville
1991	4/21	W	8-1	Gainesville
1992	4/25	W	3-0	Gainesville
1992	4/25	W	8-4	Gainesville
1992	4/26	W	5-3	Gainesville
<u>1992</u>	5/14	W	12-5	New Orleans, LA
1993	5/1	W	5-0	Athens
1993	5/1	W	4-3	Athens
1993	5/2	W	12-3	Athens
1993	5/21	L	0-5	Columbia, SC
1994	4/29	W	8-3	Gainesville
<u>1994</u> 1994	4/30	W	3-2 (10) 9-1	Gainesville Gainesville
1994	5/1 5/19	L	3-4 (10)	Lexington, KY
1995	4/28	L	5-7	Athens
1995	4/29	W	10-8 (11)	Athens
1995	4/30	L	2-7	Athens
1995	5/18	L	4-6	Knoxville, TN
1996	4/26	L	10-12 (10)	Gainesville
1996	4/27	W	9-8 (12)	Gainesville
<u>1996</u>	4/28	W	8-4	Gainesville
1997	5/2	W	8-4	Athens
<u>1997</u>	5/3	L	4-7	Athens
<u>1997</u>	5/4	W	3-7	Athens
<u>1998</u>	5/8	W	16-8	Gainesville
1998	5/9	W	11-6	Gainesville
<u>1998</u>	5/10	W	7-3	<u>Gainesville</u>
1999	3/26	W	6-5	
<u>1999</u>	0.100		0 = (10)	Athens
1000	3/27	W	8-7 (10)	Athens
1999	3/28	W	3-12	Athens Athens
2000	3/28 5/12	W L W	3-12 9-1	Athens Athens Gainesville
<u>2000</u> <u>2000</u>	3/28 5/12 5/13	W L W	3-12 9-1 7-6	Athens Athens Gainesville Gainesville
2000 2000 2000	3/28 5/12 5/13 5/14	W L W W	3-12 9-1 7-6 7-4	Athens Athens Gainesville Gainesville Gainesville
2000 2000 2000 2000 2001	3/28 5/12 5/13 5/14 4/13	W L W W	3-12 9-1 7-6 7-4 4-9	Athens Athens Gainesville Gainesville Gainesville Athens
2000 2000 2000 2001 2001	3/28 5/12 5/13 5/14 4/13 4/14	W L W W L L	3-12 9-1 7-6 7-4 4-9 3-9	Athens Athens Gainesville Gainesville Athens Athens
2000 2000 2000 2001 2001 2001	3/28 5/12 5/13 5/14 4/13 4/14 4/15	W L W W	3-12 9-1 7-6 7-4 4-9	Athens Athens Gainesville Gainesville Gainesville Athens
2000 2000 2000 2001 2001	3/28 5/12 5/13 5/14 4/13 4/14	W L W W L L	3-12 9-1 7-6 7-4 4-9 3-9 7-6	Athens Athens Gainesville Gainesville Gainesville Athens Athens Athens
2000 2000 2000 2001 2001 2001 2002	3/28 5/12 5/13 5/14 4/13 4/14 4/15 4/26	W L W W L L W	3-12 9-1 7-6 7-4 4-9 3-9 7-6 12-6	Athens Athens Gainesville Gainesville Gainesville Athens Athens Athens Gainesville
2000 2000 2000 2001 2001 2001 2002 2002	3/28 5/12 5/13 5/14 4/13 4/14 4/15 4/26 4/27	W L W W W L L W W	3-12 9-1 7-6 7-4 4-9 3-9 7-6 12-6 12-9	Athens Athens Gainesville Gainesville Gainesville Athens Athens Athens Gainesville Gainesville
2000 2000 2000 2001 2001 2001 2002 2002	3/28 5/12 5/13 5/14 4/13 4/14 4/15 4/26 4/27 4/28	W W W W L L W W U L L L W U W W U L L W W W W	3-12 9-1 7-6 7-4 4-9 3-9 7-6 12-6 12-9 4-6	Athens Athens Gainesville Gainesville Athens Athens Athens Gainesville Gainesville Gainesville Gainesville Gainesville
2000 2000 2000 2001 2001 2001 2002 2002	3/28 5/12 5/13 5/14 4/13 4/14 4/15 4/26 4/27 4/28 5/22	W U W W W L L W W W W W W W W W W W U U W W W W	3-12 9-1 7-6 7-4 4-9 3-9 7-6 12-6 12-9 4-6 7-2	Athens Athens Gainesville Gainesville Athens Athens Athens Gainesville Gainesville Gainesville Gainesville Gainesville
2000 2000 2000 2001 2001 2001 2002 2002	3/28 5/12 5/13 5/14 4/13 4/14 4/15 4/26 4/27 4/28 5/22 4/18	W U W W U L W W W U L L W W L L	3-12 9-1 7-6 7-4 4-9 3-9 7-6 12-6 12-9 4-6 7-2 4-5	Athens Athens Gainesville Gainesville Athens Athens Athens Gainesville Gainesville Gainesville Gainesville Gainesville Athens Athens
2000 2000 2000 2001 2001 2001 2002 2002	3/28 5/12 5/13 5/14 4/13 4/14 4/15 4/26 4/27 4/28 5/22 4/18 4/19 4/20 4/2	W U W W W U L W W W U U W W U L W U U U U	3-12 9-1 7-6 7-4 4-9 3-9 7-6 12-6 12-9 4-6 7-2 4-5 4-3 8-4 5-10	Athens Athens Gainesville Gainesville Athens Athens Athens Gainesville Gainesville Gainesville Gainesville Gainesville Hoover, AL Athens Athens Athens Athens
2000 2000 2000 2001 2001 2001 2002 2002	3/28 5/12 5/13 5/14 4/13 4/14 4/15 4/26 4/27 4/28 5/22 4/18 4/19 4/20 4/2	W U W W U L U W W W U L L W U L L U U L L U U L L U U L L L L	3-12 9-1 7-6 7-4 4-9 3-9 7-6 12-6 12-9 4-6 7-2 4-5 4-3 8-4 5-10 5-8	Athens Athens Gainesville Gainesville Athens Athens Athens Gainesville Gainesville Gainesville Gainesville Gainesville Hoover, AL Athens Athens Athens Gainesville Gainesville Gainesville Gainesville Gainesville
2000 2000 2000 2001 2001 2001 2002 2002	3/28 5/12 5/13 5/14 4/13 4/14 4/15 4/26 4/27 4/28 5/22 4/18 4/19 4/20 4/2 4/3 4/4	W U W W U L U W W W L L L L L L L L L L	3-12 9-1 7-6 7-4 4-9 3-9 7-6 12-6 12-9 4-6 7-2 4-5 4-3 8-4 5-10 5-8 5-9	Athens Athens Gainesville Gainesville Athens Athens Athens Athens Gainesville Gainesville Gainesville Gainesville Hoover, AL Athens Athens Athens Gainesville Gainesville Gainesville Gainesville Gainesville Gainesville
2000 2000 2000 2001 2001 2001 2002 2002	3/28 5/12 5/13 5/14 4/13 4/14 4/15 4/26 4/27 4/28 5/22 4/18 4/19 4/20 4/2 4/3 4/4 5/28	W U W W U L U W W U L U W U U U W U U U U	3-12 9-1 7-6 7-4 4-9 3-9 7-6 12-6 12-9 4-6 7-2 4-5 4-3 8-4 5-10 5-8 5-9 7-0	Athens Athens Gainesville Gainesville Athens Athens Athens Athens Gainesville Gainesville Gainesville Hoover, AL Athens Athens Athens Athens Hoover, AL Athens
2000 2000 2000 2001 2001 2001 2002 2002	3/28 5/12 5/13 5/14 4/13 4/14 4/15 4/26 4/27 4/28 5/22 4/18 4/19 4/20 4/2 4/3 4/4	W U W W U L U W W W L L L L L L L L L L	3-12 9-1 7-6 7-4 4-9 3-9 7-6 12-6 12-9 4-6 7-2 4-5 4-3 8-4 5-10 5-8 5-9	Athens Athens Gainesville Gainesville Athens Athens Athens Athens Gainesville Gainesville Gainesville Gainesville Hoover, AL Athens Athens Athens Gainesville Gainesville Gainesville Gainesville Gainesville Gainesville

2005	4/10	W	10-1	Athens
2006	4/28	L	0-7	Gainesville
2006	4/29	L	3-9	Gainesville
2006	4/30	L	6-9	Gainesville
2007	3/30	W	7-5	Athens
2007	3/31	W	9-1	Athens
2007	4/1	W	3-2 (11)	Athens
2008	4/25	L	4-7	Gainesville
2008	4/26	W	7-2	Gainesville
2008	4/27	W	7-2	Gainesville
2009	5/1	W	10-9 (11)	Athens
2009	5/2	W	7-6	Athens
2009	5/3	W	10-8	Athens
2010	5/14	W	4-3	Gainesville
2010	5/15	W	4-3	Gainesville
2010	5/16	W	9-3	Gainesville
2011	4/15	W	5-4	Athens
2011	4/16	L	2-7	Athens
2011	4/17	W	14-7	Athens
2011	5/28	L	3-4	Hoover, AL
2011	5/28	W	3-2	Hoover, AL
2012	4/20	W	3-2 (16)	Gainesville
2012	4/21	L	3-5	Gainesville
2012	4/22	W	6-3	Gainesville
2013	5/16	W	4-2	Athens
2013	5/17	L	1-3	Athens
2013	5/18	L	2-9	Athens
2014	4/19	W	3-2	Gainesville
2014	4/19	W	8-1	Gainesville
2014	4/20	W	10-3	Gainesville
2015	5/1	L	1-11	Athens
2015	5/2	W	3-2	Athens
2015	5/3	W	7-4	Athens
2016	4/21	L	1-2 (12)	Gainesville
2016	4/22	W	6-0	Gainesville
2016	4/23	W	4-1	Gainesville
2017	4/28	W	6-4	Athens
2017	4/29	W	6-3	Athens
2017	4/30	W	4-3	Athens

JACKSONVILLE

1963		VV	<u>3-U</u>	Lainesville
<u>1963</u>		W	7-3	Gainesville
1963		W	2-0	Jacksonville
<u>1963</u>		L	0-1	Jacksonville
1964		W	13-11	Gainesville
1964		W	14-4	Jacksonville
<u>1965</u>		L	9-10	<u>Jacksonville</u>
<u>1965</u>		W	7-0	Gainesville
1966		W	6-2	<u>Jacksonville</u>
<u>1966</u>		W	4-2	Gainesville
<u>1966</u>		L	3-4	Gainesville
1967	5/2	L	2-4	Gainesville
<u>1967</u>	5/23	W	5-1	<u>Jacksonville</u>
<u>1968</u>	4/9	L	1-5	<u>Jacksonville</u>
<u>1968</u>	4/30	W	4-1	Gainesville
<u>1969</u>	4/15	L	4-5	<u>Jacksonville</u>
<u>1969</u>	5/6	W	7-3	Gainesville
<u>1970</u>	4/7	L	2-6	<u>Jacksonville</u>
<u>1970</u>	4/8	L	3-6	Gainesville
<u>1971</u>	4/12	W	6-2	Gainesville
<u>1971</u>	4/28	W	4-2	<u>Jacksonville</u>
<u>1972</u>	5/15	W	8-7	Gainesville
<u>1972</u>	5/16	W	3-0	<u>Jacksonville</u>
<u>1973</u>	4/3	W	10-1	<u>Jacksonville</u>
<u>1973</u>	4/15	W	8-3	Gainesville
1974	4/30	W	10-4	Gainesville

1974	5/12	L	5-9	Jacksonville
1975	4/8	W	12-4	Gainesville
1976	4/7	W	3-2	Gainesville
1976	4/28	L		Jacksonville
1977	4/26	W	21-10	Gainesville
1977	5/4	W	6-1	Jacksonville
1978	3/7	L		Jacksonville
1978	4/16	W	6-4	Gainesville
1979	3/2	W	10-4	Jacksonville
1979	4/24	L	1-2	Jacksonville
1980	4/9	W	9-4	Gainesville
1980	5/1	W	17-3	Jacksonville
1981	4/27	W	11-5	Gainesville
1981	4/30	W	13-5	Jacksonville
1982	4/50	W	10-7	Gainesville
				Jacksonville
<u>1982</u>	4/22			
1983	2/15	W	4-2	Gainesville
1983	3/1	L	6-9	Jacksonville
1984	2/15	L		Jacksonville
1984	2/28	L_	6-8	Gainesville
1985	2/22	W	5-4	Gainesville
<u>1985</u>	3/19	W	9-3	Jacksonville
1986	3/19	W	6-4	Gainesville
<u>1986</u>	4/1	W	5-2	Jacksonville
<u>1988</u>	3/23	W	5-2	Gainesville
1988	3/30	W	6-4	Jacksonville
1989	3/15	L	2-6	Gainesville
<u>1989</u>	4/18	L	5-6	Jacksonville
<u>1990</u>	3/13	W	5-0	Gainesville
1990	4/10	L	2-3	Jacksonville
<u>1991</u>	5/24	W	3-0	Gainesville
1994	3/16	W	4-1	Gainesville
1994	5/10	W	4-3	Jacksonville
1995	2/24	W	17-1	Gainesville
1995	2/25	L	3-10	Jacksonville
1995	2/26	L	3-7	Gainesville
1995	3/28	L	7-8	Jacksonville
1996	3/27	W	5-2	Jacksonville
1996	5/7	W	8-7	Gainesville
1997	2/18	L		Gainesville
1998	3/31	L	8-13	Gainesville
1998	4/22	W	7-4	Jacksonville
1999	3/30			Gainesville
2000	2/9	L	11-13	Gainesville
2000	4/19	W	9-1	Jacksonville
2001				Gainesville
2002	4/3	L	2-7	Jacksonville
2007	3/6	L	5-6	Gainesville
2007		W	11-6	
	3/25			Gainesville
2008	3/26	L	5-8	Jacksonville Cainesville
2009	5/12	W	7-4	Gainesville
2010	4/6	W		Gainesville
2011	5/17	L	2-11	Gainesville
2013	3/5	W	8-5	Jacksonville
2013	3/6	W	7-6	Gainesville
2014	4/22	L	1-3	Gainesville
2016	4/5	W	7-2	Gainesville
2016				Gainesville
2017	2/21	L	2-3	Jacksonville
2017	5/3	W	6-2	Gainesville

KENTUCKY

<u>1953</u>	W	10-7	Lexingtor
1953	W	12-2	Lexingtor
1953	W	10-0	Gainesville
1953	W	9-3	Gainesville
1956	W	7-1	Gainesville

,				
Gainesville	7-1	W		1956
Gainesville	16-5	W		1956
Lexington	22-0	W		1957
Lexington	5-6	L		1957
Lexington	0-4	L		1957
Lexington	5-6	L		1960
Lexington	13-5	W		<u>1960</u>
Gainesville	1-8	L		1961
Gainesville	6-4	W		<u>1961</u>
Lexington	5-1	W		1962
Lexington	9-1	W		1962
Gainesville	7-2	W		1963
Gainesville	9-4	W		1963
Lexington	4-5	L		1964
Lexington	6-5	W		1964
Gainesville	2-0	W		1965
Gainesville	25-1	W		1965
Lexington	9-5	W		1966
Gainesville	1-0	W	3/13	1967
Gainesville	8-3	W	3/13	1967
Gainesville	1-0	W	3/14	1967
Lexington	2-1	W	5/3	1968
Lexington	3-2	W	5/4	1968
Lexington	13-3	W	5/5	1968
Gainesville	6-2	W	4/18	1969
Gainesville	6-2	W	4/18	1969
Gainesville	8-2	W	4/19	1969
Lexington	10-0	W	4/17	1970
Lexington	4-0	W	4/17	1970
Lexington	5-3	W	4/18	1970
Gainesville	3-8	L	4/16	1971
Gainesville	9-6	W	4/16	1971
Gainesville	8-3	W	4/17	1971
Gainesville	1-2	L	3/19	1973
Gainesville	0-3	ī	3/19	1973
Gainesville	9-0	W	3/20	1973
Lexington	0-3	L	4/12	1974
Lexington	0-8	ī	4/12	1974
Lexington	2-1	W	4/13	1974
Gainesville	2-4	L	4/12	1975
Gainesville	2-6	ī	4/12	1975
Gainesville	5-6	L	4/13	1975
Gainesville	3-2	W	3/20	1976
Gainesville	4-2	W	3/20	1976
Gainesville	1-5	L	3/21	1976
Lexington	5-6	L	4/16	1976
Lexington	0-1	L	4/16	1976
Lexington	5-1	W	4/17	1976
Gainesville	5-4	W	4/1	1977
Gainesville	12-11	W	4/1	1977
Gainesville	3-12	L	4/1	
Lexington				1977 1077
	1-4	L	4/22	<u>1977</u>
Lexington	6-4	W	4/23	1977
Gainesville	7-0	W	3/17	1978 1070
Gainesville	0-4	L	3/17	1978
Gainesville	3-1	W	3/18	1978
Lexington	1-0	W	4/22	1978
Lexington	5-3	W	4/23	1978
Gainesville	12-5	W	3/24	1979
Gainesville	4-7	L	3/24	1979
	19-13	W	3/25	1979
Gainesville		L	4/14	1979
Lexington	1-6			
Lexington Lexington	2-3	L	4/14	1979
Lexington Lexington Lexington	2-3 12-10	W	4/15	1979
Lexington Lexington Lexington Starkville, MS	2-3 12-10 7-1	W		
Lexington Lexington Lexington Starkville, MS Gainesville	2-3 12-10 7-1 4-2	W W	4/15 5/13 3/22	1979
Lexington Lexington Lexington Starkville, MS	2-3 12-10 7-1	W	4/15 5/13	1979 1979

0PP	ONEN	TS)		
1980	4/19	W	4-2	Lexington
1980	4/19	W	4-1	Lexington
1980	4/20	L	5-12	Lexington
1981	3/21	W	5-4	Gainesville
1981	3/21	W	2-1	Gainesville
1981	4/18	L	4-8	Lexington
1981	4/18	L	4-5	<u>Lexington</u>
1981	4/19	W	10-3	<u>Lexington</u>
1981	5/18	W	11-5	Starkville, MS
1982	3/6	W	3-0	Gainesville
1982	3/6	L	5-8	Gainesville
<u>1982</u> 1982	3/7 4/10	W L	12-11 4-6	Gainesville Lexington
1982	4/10	W	6-4	Lexington
1982	4/11	L	9-13	Lexington
1983	4/2	W	7-5	Lexington
1983	4/2	L	0-5	Lexington
1983	5/7	W	9-4	Gainesville
1983	5/7	W	7-4	Gainesville
1983	5/8	W	7-5	Gainesville
1984	3/23	W	9-2	Lexington
1984	3/23	W	11-3	Lexington
<u>1984</u>	3/25	L	6-7	Lexington
1984	4/28	W	2-0	Gainesville
<u>1984</u>	4/28	W	5-1	Gainesville
1984	4/29	W	9-2	Gainesville
1985	3/2	W	3-0	Gainesville
1985	3/2	W	12-1	Gainesville
1985	3/3	W	15-3	Gainesville
1985	4/6	W	10-0	Lexington
<u>1985</u> 1985	4/6 4/7	L W	6-8 5-2	Lexington
1986	3/29	W	5-2 5-0	<u>Lexington</u> <u>Lexington</u>
1986	3/29	W	3-2	Lexington
1986	3/30	W	7-6	Lexington
1987	4/4	W	12-2	Gainesville
1987	4/4	W	10-3	Gainesville
1987	4/5	W	10-3	Gainesville
1987	5/14	L	4-5	Athens, GA
<u>1988</u>	3/5	L	1-7	Lexington
1988	3/5	W	3-1 (10)	Lexington
1988	3/6	L	10-11	Lexington
1989	3/3	W	10-9	Gainesville
1989	3/4	W	12-6	Gainesville
1989	3/4	L		Gainesville
<u>1990</u> 1990	5/12	L W	6-8 15-9	<u>Lexington</u> <u>Lexington</u>
1991	5/13 5/11	L	1-6	Gainesville
1991	5/11	W	5-0	Gainesville
1991	5/12	W	14-2	Gainesville
1992	4/18	Ĺ	5-10	Lexington
1992	4/18	W	7-0	Lexington
1992	4/19	W	9-4	Lexington
1993	4/24	L	3-5	Gainesville
1993	4/24	L	6-7	Gainesville
1993	4/25	L	4-7	Gainesville
<u>1993</u>	5/20	L	1-7	Columbia, SC
<u>1994</u>	4/22	W	15-6	Lexington
1994	4/23	L	5-11	<u>Lexington</u>
1994	4/24	L	1-6	Lexington
1995	4/21	W	5-1	Gainesville
1995	4/22	W	7-3	Gainesville
1995 1000	4/23	W	8-4	Gainesville
1996 100c	4/19	L W	4-7 10 E	<u>Lexington</u>
<u>1996</u> 1996	4/20 4/21	W	10-5 10-3	<u>Lexington</u> <u>Lexington</u>
1997	4/18	W	8-3	Gainesville
1997	4/19	W	8-4	Gainesville
	., .,		<u> </u>	Guinesville

1997	4/20	W	18-6	Gainesville
1998	4/3	W	20-10	Lexington
1998	4/4	W	32-10	Lexington
1998	4/5	W	12-2	Lexington
<u>1998</u>	5/13	W	6-4	Hoover, AL
1999	4/16	L	0-5	Gainesville
1999	4/17	L	2-9	Gainesville
1999	4/18	W	10-3	Gainesville
2000	4/7	W	7-2	Lexington
2000	4/8	W	18-0	Lexington
2000	4/9	T	6-6	Lexington
2000	5/18	W	8-7	Hoover, AL
2001	4/6	W	7-6 (10)	Gainesville
2001	4/7	W	10-9	Gainesville
2001	4/8	W	9-8	Gainesville
2002	5/18	W	14-4	Lexington
2002	5/18	W	18-6	Lexington
2002	5/19	W	5-4	Lexington
2003	5/16	W	19-0	Gainesville
2003	5/17	W	13-4	Gainesville
2003	5/18	L	5-7	Gainesville
2004	3/26	W	8-4	Lexington
2004	3/27	W	17-6	Lexington
2004	3/28	W	8-1	Lexington
		W	10-9	Gainesville
2005	4/1			Gainesville
2005	4/2	W	20-11	
2005	4/3	W	11-6	Gainesville
2006	4/7	L	7-8	<u>Lexington</u>
2006	4/8	W	6-4	Lexington
2006	4/9	L	6-8	Lexington
2007	4/20	L	2-9	Gainesville
2007	4/21	W	10-7	Gainesville
2007	4/22	W	5-4	Gainesville
2008	4/18	L	7-11	Lexington
2008	4/19	W	13-7	Lexington
2008	4/20	L	2-3 (10)	Lexington
2009	5/14	W	10-3	Gainesville
2009	5/15	L	7-8	Gainesville
2009	5/16	W	13-9	Gainesville
2010	4/16	W	10-8	Lexington
2010	4/17	W	6-3	Lexington
2010	4/18	L	5-6	Lexington
2011	5/19	W	9-6	Gainesville
2011	5/20	L	1-14	Gainesville
2011	5/21	W	19-3	Gainesville
2012	5/3	W	5-3	Lexington
2012	5/4	W	5-1	Lexington
2012	5/5	L	1-2	Lexington
2013	3/15	W	4-1	Gainesville
2013	3/16	L	5-11	Gainesville
2013	3/17	L	2-6	Gainesville
2014	4/4	L	1-17	Lexington
2014	4/5	W	11-10	Lexington
2014	4/6	L	8-9	Lexington
2014	5/21	L	2-4	Hoover, AL
2014	5/24	W	6-5	Hoover, AL
2015	4/24	L	0-3	Gainesville
2015	4/25	L	6-7	Gainesville
2015	4/26	W	10-1	Gainesville
2016	3/25	W	12-5	Lexington
2016	3/26	L		Lexington
2016	3/27	L	4-5 (10)	Lexington
		L		-
2017	5/18 E /10		4-12 14-3	Gainesville
2017	5/19	W		Gainesville
2017	5/20	W	6-4	Gainesville

MERCER 3/20 W 11-5 Gainesville 1913 3/21 W 4-3 Gainesville 1913 3/22 W 2-1 Gainesville 1913 5/16 1-2 Macon 5/17 0-5 Macon <u>1914</u> 4/3 7-2 Gainesville 1914 4/4 0-3 Gainesville 1914 5/12 1-2 Macon <u>1914</u> 5/13 5-10 Macon 4/14 Macon 4/15 6-12 1916 Macon 1916 5/8 2-5 Macon 5/9 1-2 1916 Macon 3/21 0-11 Macon 3/22 4-1 Macon 2 -3 <u>1921</u> 4/7 Macon 1922 3/22 6-10 Gainesville 1922 3/23 7-5 Gainesville 3/24 2-10 Macon 1924 3/25 2-4 Macon <u>1924</u> 3/26 1-2 Macon 3/27 2-3 1924 Macon 4/28 0-1 Macon 4/29 1-14 Macon 1925 4-13 Gainesville 0-6 1925 Gainesville 1925 7-11 Gainesville 1925 W 7-4 Gainesville 1925 2-7 Macon 8-1 <u>1926</u> W Gainesville Gainesville 1926 W 6-5 2-3 1926 Gainesville W 8-3 Macon <u>1926</u> W Macon 1926 0-1 Macon 1930 5/7 W 3-2 Gainesville 1930 5/8 W 11-2 Gainesville Macon <u>1931</u> 5/12 2-10 Macon 1931 5/15 W 7-4 Gainesville 1931 5/16 W 10-3 Gainesville <u>1985</u> 2/26 W 12-2 Gainesville 2/27 12-6 Gainesville 2/11 6-5 1994 W Gainesville 1994 2/12 W 11-5 Gainesville 1994 2/13 11-3 W Gainesville 2/10 W 11-1 Gainesville <u> 1995</u> 2/11 <u>Gainesville</u> 1995 2/12 W 7-4 Gainesville 1998 1/30 W 19-4 Gainesville 1998 1/31 W 7-6 Gainesville 2/1 3-12 Gainesville 2002 2/6 W 11-6 Gainesville 2003 2/7 W 15-5 Gainesville 2/8 22-2 2003 W Gainesville 2005 3/1 W 13-1 Gainesville

2/15

5/6

Gainesville

Macon

	MI (FL)		40.43	6 1611
<u>1940</u> 1947	4/9 4/4	WL	18-13 5-9	Coral Gables
1947	4/4	L	0-1	Coral Gables Coral Gables
1948	5/7	W	16-7	Gainesville
1948	5/8	W	8-7	Gainesville
1949	4/8	W	17-4	Coral Gables
1949	4/9	L	8-9	Coral Gables
1949	5/13	W	9-5	Gainesville
1949	5/14	L	4-7	Gainesville
1950	4/7	W	3-2	Coral Gables
1950	4/8	L	3-5	Coral Gables
1950	5/1	W	6-4	Gainesville
1950	5/2	L	9-12	Gainesville
1951		L	3-4	Gainesville
1951		W	<u>17-10</u> 4-1	Gainesville
<u>1952</u> 1952		W	8-5	Coral Gables Coral Gables
1952		W	10-3	Gainesville
1952		T	13-13	Gainesville
1954		W	9-7	Coral Gables
1954		W	9-8	Coral Gables
1955		W	4-0	Gainesville
1955		L	0-3	Gainesville
1956		W	6-3	Coral Gables
1956		W	4-0	Coral Gables
1957		W	10-1	Gainesville
<u>1957</u>		W	9-5	Gainesville
<u>1958</u>		L	1-3	Coral Gables
1958		L	8-9	Coral Gables
1960		W	9-3	Coral Gables
1960		L	2-3	Coral Gables
1961		W	10-4	Gainesville
1961		L	9-19	Gainesville
1962		L W	10-14 12-7	Coral Gables Coral Gables
<u>1962</u> <u>1963</u>		L	0-4	Corai Gabies Gainesville
1963		W	11-0	Gainesville
1964		L	1-3	Coral Gables
1964		L	1-2	Coral Gables
1964		W	13-7	Coral Gables
1965		L	1-2	Gainesville
1965		W	7-3	Gainesville
1965		L	0-3	Gainesville
1965		W	2-0	Coral Gables
1966		L	5-10	Coral Gables
1966		W	4-3	Coral Gables
1966		W	6-5	Coral Gables
1966		L	5-7	Gainesville
1966		W	3-1	Gainesville
1967	4/7	W	8-1	Gainesville
1967	4/8	L	4-5	Gainesville
1967 1007	5/12	L W	1-8	Coral Gables
<u>1967</u> <u>1968</u>	5/13 3/1	L	11-10 1-2	Coral Gables Coral Gables
1968	3/2	i	0-1	Coral Gables
1968	4/12	L	4-5	Coral Gables
1968	4/13	L	5-9	Coral Gables
1969	2/28	L	7-8	Coral Gables
1969	3/1	L	3-9	Coral Gables
1969	4/25	L	3-4	Gainesville
1969	4/26	W	7-3	Gainesville
1970	3/6	L	0-5	Coral Gables
1970	3/6	L	4-5	Coral Gables
1970	4/27	W	7-6	Gainesville
1970	4/28	W	9-3	Gainesville
<u>1971</u>	3/5	L	0-2	Coral Gables
1971	3/6	L	5-7	Coral Gables

OPP	ONEN	TS)		
1971	4/26	L	5-13	Gainesville
1971	4/27	L	0-1	Gainesville
1972	3/3	L	6-18	Coral Gables
1972	3/4	W	6-3	<u>Coral Gables</u>
1972	4/17	L_	6-10	Coral Gables
1972	4/18	W	8-6	Gainesville
1973 1072	3/2	L	0-7	Coral Gables
1973 1973	3/3 4/9	W	1-11 7-6	Coral Gables Gainesville
1973	4/10	W	5-4	Gainesville
1974	3/1	L	3-4	Coral Gables
1974	3/2	W	9-6	Coral Gables
1974	4/8	L	0-4	Gainesville
1974	4/9	L	5-6	Gainesville
1975	3/7	W	8-2	Gainesville
1975	3/8	W	2-1	Gainesville
1975	5/3	L	1-6	Coral Gables
1975	5/4	L	5-6	Coral Gables
1976 1076	3/1	W	12-2	Gainesville
1976 1977	3/2 2/25	W	9-6 9-6	<u>Gainesville</u> Coral Gables
1977	2/26	L	4-5	Coral Gables
1978	2/25	W	5-4	Gainesville
1978	2/26	W	5-3	Gainesville
1979	3/3	L	2-8	Coral Gables
1979	3/4	L	2-5	Coral Gables
1980	2/16	L	0-7	Gainesville
1980	2/16	L	0-5	Gainesville
1981	2/20	L	5-8	Coral Gables
1981	2/21	L	0-2	Coral Gables
1981 1001	5/6	W	8-7	Gainesville
1981 1981	5/7 5/24	L	4-11 6-8	Gainesville Coral Gables
1982	2/13	L	3-7	Coral Gables
1982	2/14	L	2-6	Coral Gables
1982	4/18	W	6-2	Gainesville
1982	4/19	L	7-8	Gainesville
1983	2/19	L	1-5	Coral Gables
1983	2/20	W	4-1	Coral Gables
1983	3/8	W	5-3	Gainesville
1983	3/9	L	2-3	Gainesville
1984	2/3	W	9-7	Coral Gables
1984	2/17	L	1-9	Coral Gables
<u>1984</u> 1984	2/18 3/28	W L	10-3 6-8	Coral Gables Gainesville
1984	3/28	W	7-6 (8)	Gainesville
1984	5/24	L	5-6	Tallahassee, FL
1985	2/15	L	2-5	Coral Gables
1985	2/16	W	4-2	Coral Gables
1985	2/17	L	2-5	Coral Gables
1985	4/19	L	0-11	Gainesville
1985	4/20	L	4-6	Gainesville
1985	5/27	W	8-1	<u>Coral Gables</u>
1985	5/28	L	9-12	Coral Gables
1986	2/14	L_	6-7	Coral Gables
1986 1986	2/15	L L	6-7 (10) 5-6	Coral Gables
1986	3/11 3/12	L	7-9	Gainesville Gainesville
1987	2/27	L	2-4	Coral Gables
1987	2/28	L	4-12	Coral Gables
1987	4/21	W	3-2	Gainesville
1987	4/22	W	6-5	Gainesville
1988	2/20	W	3-2	Gainesville
1988	2/21	L	7-9	Gainesville
1988	4/1	L	3-11	Coral Gables
1988	4/2	L	3-5	Coral Gables
1989	3/21	W	13-10	Coral Gables
1989	3/22	L	0-4	Coral Gables

1989 4/2 W 3-2 Gainesv 1990 2/23 W 5-4 Coral Gat 1990 2/24 L 10-12 Coral Gat 1990 3/3 L 3-6 Gainesv 1990 3/4 L 3-8 Gainesv 1991 2/23 L 3-5 Gainesv 1991 2/24 L 7-8 Gainesv 1991 2/26 L 2-4 Coral Gat 1991 2/27 L 7-8 (10) Coral Gat 1991 2/27 L 7-8 (10) Coral Gat 1991 2/27 L 7-3 Gainesv 1991 2/27 L 7-6 Coral Gat 1992 3/6 L 1-7 Coral Gat 1992 3/7 L 5-6 Coral Gat 1993 3/12 L 1-7 Coral Gat 1993 3/13 W 4-3 (10)					
1989 5/27	1989	4/1	W	7-1	Gainesville
1990 2/23 W 5-4 Coral Gat 1990 2/24 L 10-12 Coral Gat 1990 3/3 L 3-6 Gainesv 1990 3/4 L 3-8 Gainesv 1991 2/23 L 3-5 Gainesv 1991 2/26 L 2-4 Coral Gat 1991 2/26 L 2-4 Coral Gat 1991 2/27 L 7-8 (10) Coral Gat 1991 2/27 L 7-8 (10) Coral Gat 1991 2/27 L 7-6 (10) Coral Gat 1992 2/22 W 7-3 Gainesv 1992 2/23 W 8-5 Gainesv 1992 3/7 L 5-6 Coral Gat 1993 3/12 L 1-7 Coral Gat 1993 3/13 W 4-3 (10) Coral Gat 1994 3/12 L 2	1989	4/2	W	3-2	Gainesville
1990 2/24	1989	5/27	L	1-9	Gainesville
1990 3/3	1990	2/23	W	5-4	Coral Gables
1990 3/4	1990	2/24	L	10-12	Coral Gables
1991 2/23	1990	3/3		3-6	Gainesville
1991 2/24					Gainesville
1991 2/26					Gainesville
1991 2/27					Gainesville
1992 2/22 W 7-3 Gainesv 1992 2/23 W 8-5 Gainesv 1992 3/6 L 1-7 Coral Gat 1993 3/7 L 5-6 Coral Gat 1993 2/27 W 3-2 Gainesv 1993 3/12 L 1-7 Coral Gat 1993 3/12 L 1-7 Coral Gat 1994 2/19 L 3-4 Gainesv 1994 2/19 L 3-4 Gainesv 1994 3/11 L 3-4 Coral Gat 1994 3/12 L 2-4 (10) Coral Gat 1994 3/12 L 2-4 (10) Coral Gat 1994 3/12 L 2-5 (10) Gainesv 1994 3/12 L 2-6 (10) Coral Gat 1994 3/12 L 2-7 (10) Coral Gat 1994 3/12 L <td< td=""><td></td><td></td><td></td><td></td><td>Coral Gables</td></td<>					Coral Gables
1992 2/23 W 8-5 Gainesv 1992 3/6 L 1-7 Coral Gat 1993 3/7 L 5-6 Coral Gat 1993 2/27 W 3-2 Gainesv 1993 3/12 L 1-7 Coral Gat 1993 3/13 W 4-3 (10) Coral Gat 1994 2/19 L 3-4 Gainesv 1994 2/19 L 3-4 Gainesv 1994 3/11 L 3-4 Coral Gat 1994 3/12 L 2-4 (10) Coral Gat 1994 3/12 L 2-4 (10) Coral Gat 1994 3/12 L 2-5 (10) Gainesv 1994 3/12 L 2-6 (10) Coral Gat 1994 3/12 L 2-10 Gainesv 1994 3/12 L 2-5 Gainesv 1995 2/14 W					Coral Gables
1992 3/6 L 1-7 Coral Gat 1992 3/7 L 5-6 Coral Gat 1993 2/27 W 3-2 Gainesv 1993 2/28 W 9-7 Gainesv 1993 3/12 L 1-7 Coral Gat 1994 2/19 L 3-4 Gainesv 1994 2/19 L 3-4 Gainesv 1994 3/11 L 3-4 Coral Gat 1994 3/12 L 2-4 (10) Coral Gat 1994 5/30 L 6-10 Coral Gat 1995 2/1 W 5-3 Gainesv 1995 2/1 L 4-5 (16) Coral Gat 1995 2/1 L <td< td=""><td></td><td></td><td></td><td></td><td>Gainesville</td></td<>					Gainesville
1992 3/7 L 5-6 Coral Gat 1993 2/27 W 3-2 Gainesv 1993 2/28 W 9-7 Gainesv 1993 3/12 L 1-7 Coral Gat 1993 3/13 W 4-3 (10) Coral Gat 1994 2/19 L 3-4 Gainesv 1994 2/19 L 3-4 Gainesv 1994 3/12 L 2-4 (10) Coral Gat 1994 3/12 L 2-4 (10) Coral Gat 1994 3/12 L 2-4 (10) Coral Gat 1994 5/30 L 6-10 Coral Gat 1995 2/4 W 5-3 Gainesv 1995 2/17 L 4-5 (16) Coral Gat 1995 2/17 L 4-5 (16) Coral Gat 1995 2/18 W 4-2 Coral Gat 1996 2/2 W					Gainesville
1993 2/27 W 3-2 Gainesv 1993 2/28 W 9-7 Gainesv 1993 3/12 L 1-7 Coral Gat 1993 3/13 W 4-3 (10) Coral Gat 1994 2/19 L 3-4 Gainesv 1994 2/20 W 5-0 Gainesv 1994 3/11 L 3-4 Coral Gat 1994 3/12 L 2-4 (10) Coral Gat 1994 5/30 L 6-10 Coral Gat 1994 5/30 L 6-10 Gainesv 1995 2/4 W 5-3 Gainesv 1995 2/5 L 2-10 Gainesv 1995 2/17 L 4-5 (16) Coral Gat 1995 2/18 W 4-2 Coral Gat 1996 2/2 W 7-4 Coral Gat 1996 2/2 W 5-1					
1993 2/28 W 9-7 Gainesv 1993 3/12 L 1-7 Coral Gat 1993 3/12 L 1-7 Coral Gat 1994 2/19 L 3-4 Gainesv 1994 2/20 W 5-0 Gainesv 1994 3/11 L 3-4 Coral Gat 1994 3/12 L 2-4 (10) Coral Gat 1994 3/12 L 2-4 (10) Coral Gat 1995 2/3 L 6-10 Gainesv 1995 2/4 W 5-3 Gainesv 1995 2/17 L 4-5 (16) Coral Gat 1996 2/2 W 7-4 Coral Gat 1996 2/2 W					
1993 3/12 L 1-7 Coral Gat 1993 3/13 W 4-3 (10) Coral Gat 1994 2/19 L 3-4 Gainesv 1994 2/20 W 5-0 Gainesv 1994 3/11 L 3-4 Coral Gat 1994 3/12 L 2-4 (10) Coral Gat 1995 2/3 L 6-10 Coral Gat 1995 2/5 L 2-10 Gainesv 1995 2/17 L 4-5 (16) Coral Gat 1995 2/17 L 4-5 (16) Coral Gat 1995 2/18 W 4-2 Coral Gat 1996 2/2 W 7-4 Coral Gat 1996 2/2 W 7-4 Coral Gat 1996 2/2 W 8-7 Gainesv 1997 2/16 W 12-5 Gainesv 1997 2/16 W 12					Gainesville
1993 3/13 W 4-3 (10) Coral Gat 1994 2/19 L 3-4 Gainesv 1994 2/20 W 5-0 Gainesv 1994 3/11 L 3-4 Coral Gat 1994 3/12 L 2-4 (10) Coral Gat 1994 3/12 L 2-4 (10) Coral Gat 1995 2/30 L 6-10 Coral Gat 1995 2/5 L 2-10 Gainesv 1995 2/17 L 4-5 (16) Coral Gat 1995 2/17 L 4-5 (16) Coral Gat 1995 2/18 W 4-2 Coral Gat 1996 2/2 W 7-4 Coral Gat 1996 2/2 W 7-4 Coral Gat 1996 2/2 W 8-7 Gainesv 1997 2/16 W 12-5 Gainesv 1997 2/16 W					
1994 2/19					
1994 2/20 W 5-0 Gainesv 1994 3/11 L 3-4 Coral Gat 1994 3/12 L 2-4 (10) Coral Gat 1994 3/12 L 2-4 (10) Coral Gat 1994 5/30 L 6-10 Coral Gat 1995 2/4 W 5-3 Gainesv 1995 2/17 L 4-5 (16) Coral Gat 1995 2/18 W 4-2 Coral Gat 1996 2/2 W 7-4 Coral Gat 1996 2/3 L 1-5 Coral Gat 1996 2/3 L 1-5 Gainesv 1997 2/15 W 2-1 Gainesv 1997 2/16 W 12-5 Gainesv 1997 2/21 L 7-8 Coral Gat 1997 2/21 L 5-6 (11) Coral Gat 1997 2/21 L 5-					
1994 3/11					
1994 3/12					
1994 5/30 L 6-10 Coral Gat 1995 2/4 W 5-3 Gainesv 1995 2/4 W 5-3 Gainesv 1995 2/17 L 4-5 (16) Coral Gat 1995 2/17 L 4-5 (16) Coral Gat 1996 2/2 W 7-4 Coral Gat 1996 2/2 W 7-4 Coral Gat 1996 2/3 L 1-5 Coral Gat 1996 2/24 W 8-7 Gainesv 1997 2/15 W 2-1 Gainesv 1997 2/16 W 12-5 Gainesv 1997 2/2 L 1-4 Coral Gat 1997 2/2 L 1-4 Coral Gat 1997 2/2 L 5-6 (11) Coral Gat 1997 2/2 L 5-6 (11) Coral Gat 1998 2/7 L 8-11 <td></td> <td></td> <td></td> <td></td> <td></td>					
1995 2/4 W 5-3 Gainesv 1995 2/5 L 2-10 Gainesv 1995 2/17 L 4-5 (16) Coral Gat 1995 2/17 L 4-5 (16) Coral Gat 1996 2/18 W 4-2 Coral Gat 1996 2/2 W 7-4 Coral Gat 1996 2/3 L 1-5 Coral Gat 1996 2/24 W 8-7 Gainesv 1996 2/25 W 5-1 Gainesv 1997 2/15 W 2-1 Gainesv 1997 2/16 W 12-5 Gainesv 1997 2/21 L 7-8 Coral Gat 1997 2/21 L 7-8 Coral Gat 1997 2/22 L 1-4 Coral Gat 1997 2/22 L 1-4 Coral Gat 1999 2/7 L 8-11					
1995 2/5 L 2-10 Gainesv 1995 2/17 L 4-5 (16) Coral Gat 1995 2/17 L 4-5 (16) Coral Gat 1996 2/18 W 4-2 Coral Gat 1996 2/2 W 7-4 Coral Gat 1996 2/3 L 1-5 Coral Gat 1996 2/24 W 8-7 Gainesv 1996 2/25 W 5-1 Gainesv 1997 2/15 W 2-1 Gainesv 1997 2/16 W 12-5 Gainesv 1997 2/21 L 7-8 Coral Gat 1997 2/22 L 1-4 Coral Gat 1997 2/22 L 1-4 Coral Gat 1997 2/22 L 5-6 (11) Coral Gat 1998 2/7 L 8-11 Coral Gat 1998 2/1 W 19-5 <td></td> <td></td> <td></td> <td></td> <td></td>					
1995 2/17 L 4-5 (16) Coral Gat 1995 2/18 W 4-2 Coral Gat 1996 2/2 W 7-4 Coral Gat 1996 2/3 L 1-5 Coral Gat 1996 2/24 W 8-7 Gainesv 1996 2/25 W 5-1 Gainesv 1997 2/15 W 2-1 Gainesv 1997 2/16 W 12-5 Gainesv 1997 2/21 L 7-8 Coral Gat 1997 2/22 L 1-4 Coral Gat 1998 2/7 L 8-11 Coral Gat 1998 2/14 W 19-5 Gainesv 1998 2/15 W 14-10					
1995 2/18 W 4-2 Coral Gat 1996 2/2 W 7-4 Coral Gat 1996 2/3 L 1-5 Coral Gat 1996 2/3 L 1-5 Coral Gat 1996 2/24 W 8-7 Gainesv 1997 2/15 W 2-1 Gainesv 1997 2/16 W 12-5 Gainesv 1997 2/21 L 7-8 Coral Gat 1997 2/22 L 1-4 Coral Gat 1997 2/22 L 1-4 Coral Gat 1997 2/22 L 1-4 Coral Gat 1998 2/7 L 8-11 Coral Gat 1998 2/8 L 11-17 Coral Gat 1998 2/14 W 19-5 Gainesv 1999 2/6 W 7-4 Gainesv 1999 2/7 W 14-12 <t></t>					
1996 2/2 W 7-4 Coral Gat 1996 2/3 L 1-5 Coral Gat 1996 2/3 L 1-5 Coral Gat 1996 2/24 W 8-7 Gainesv 1997 2/15 W 2-1 Gainesv 1997 2/16 W 12-5 Gainesv 1997 2/21 L 7-8 Coral Gat 1997 2/22 L 1-4 Coral Gat 1997 2/22 L 1-4 Coral Gat 1997 2/22 L 1-4 Coral Gat 1998 2/7 L 8-11 Coral Gat 1998 2/8 L 11-17 Coral Gat 1998 2/14 W 19-5 Gainesv 1999 2/6 W 7-4 Gainesv 1999 2/7 W 14-12 Gainesv 1999 2/12 L 4-7 C					
1996 2/3 L 1-5 Coral Gat 1996 2/24 W 8-7 Gainesv 1996 2/25 W 5-1 Gainesv 1997 2/15 W 2-1 Gainesv 1997 2/16 W 12-5 Gainesv 1997 2/21 L 7-8 Coral Gat 1997 2/22 L 1-4 Coral Gat 1997 2/22 L 1-4 Coral Gat 1997 5/24 L 5-6 (11) Coral Gat 1998 2/7 L 8-11 Coral Gat 1998 2/8 L 11-17 Coral Gat 1998 2/14 W 19-5 Gainesv 1999 2/6 W 7-4 Gainesv 1999 2/7 W 14-12 Gainesv 1999 2/12 L 4-7 Coral Gat 2000 2/4 L 8-16					
1996 2/24 W 8-7 Gainesv 1996 2/25 W 5-1 Gainesv 1997 2/15 W 2-1 Gainesv 1997 2/16 W 12-5 Gainesv 1997 2/21 L 7-8 Coral Gat 1997 2/22 L 1-4 Coral Gat 1997 2/22 L 1-4 Coral Gat 1997 5/24 L 5-6 (11) Coral Gat 1998 2/7 L 8-11 Coral Gat 1998 2/8 L 11-17 Coral Gat 1998 2/14 W 19-5 Gainesv 1998 2/15 W 14-10 Gainesv 1999 2/6 W 7-4 Gainesv 1999 2/12 L 4-7 Coral Gat 2000 2/14 L 8-16 Coral Gat 2000 2/14 L 8-16					
1996 2/25 W 5-1 Gainesv 1997 2/15 W 2-1 Gainesv 1997 2/16 W 12-5 Gainesv 1997 2/21 L 7-8 Coral Gat 1997 2/22 L 1-4 Coral Gat 1997 5/24 L 5-6 (11) Coral Gat 1998 2/7 L 8-11 Coral Gat 1998 2/8 L 11-17 Coral Gat 1998 2/14 W 19-5 Gainesv 1998 2/15 W 14-10 Gainesv 1999 2/6 W 7-4 Gainesv 1999 2/7 W 14-12 Gainesv 1999 2/12 L 4-7 Coral Gat 2000 2/4 L 8-16 Coral Gat 2000 2/5 L 1-17 Coral Gat 2000 2/5 L 1-17					
1997 2/15 W 2-1 Gainesv 1997 2/16 W 12-5 Gainesv 1997 2/21 L 7-8 Coral Gat 1997 2/22 L 1-4 Coral Gat 1997 5/24 L 5-6 (11) Coral Gat 1998 2/7 L 8-11 Coral Gat 1998 2/8 L 11-17 Coral Gat 1998 2/14 W 19-5 Gainesv 1998 2/15 W 14-10 Gainesv 1999 2/6 W 7-4 Gainesv 1999 2/7 W 14-12 Gainesv 1999 2/12 L 4-7 Coral Gat 2000 2/4 L 8-16 Coral Gat 2000 2/4 L 8-16 Coral Gat 2000 2/12 W 4-3 Gainesv 2000 2/13 W 20-11					
1997 2/16 W 12-5 Gainesv 1997 2/21 L 7-8 Coral Gat 1997 2/22 L 1-4 Coral Gat 1997 5/24 L 5-6 (11) Coral Gat 1998 2/7 L 8-11 Coral Gat 1998 2/8 L 11-17 Coral Gat 1998 2/14 W 19-5 Gainesv 1998 2/15 W 14-10 Gainesv 1999 2/6 W 7-4 Gainesv 1999 2/7 W 14-12 Gainesv 1999 2/12 L 4-7 Coral Gat 2000 2/4 L 8-16 Coral Gat 2000 2/5 L 1-17 Coral Gat 2000 2/12 W 4-3 Gainesv 2000 2/13 W 20-11 Gainesv 2000 2/13 W 20-11					
1997 2/21 L 7-8 Coral Gat 1997 2/22 L 1-4 Coral Gat 1997 5/24 L 5-6 (11) Coral Gat 1998 2/7 L 8-11 Coral Gat 1998 2/8 L 11-17 Coral Gat 1998 2/14 W 19-5 Gainesv 1998 2/15 W 14-10 Gainesv 1999 2/6 W 7-4 Gainesv 1999 2/7 W 14-12 Gainesv 1999 2/12 L 4-7 Coral Gat 2000 2/4 L 8-16 Coral Gat 2000 2/5 L 1-17 Coral Gat 2000 2/12 W 4-3 Gainesv 2000 2/12 W 4-3 Gainesv 2000 2/13 W 20-11 Gainesv 2001 2/3 L 5-14					Gainesville
1997 2/22 L 1-4 Coral Gat 1997 5/24 L 5-6 (11) Coral Gat 1998 2/7 L 8-11 Coral Gat 1998 2/8 L 11-17 Coral Gat 1998 2/14 W 19-5 Gainesv 1998 2/15 W 14-10 Gainesv 1999 2/6 W 7-4 Gainesv 1999 2/7 W 14-12 Gainesv 1999 2/12 L 4-7 Coral Gat 2000 2/4 L 8-16 Coral Gat 2000 2/5 L 1-17 Coral Gat 2000 2/5 L 1-17 Coral Gat 2000 2/12 W 4-3 Gainesv 2000 2/13 W 20-11 Gainesv 2000 2/13 W 20-11 Gainesv 2001 2/9 L 4-10					Coral Gables
1997 5/24 L 5-6 (11) Coral Gat 1998 2/7 L 8-11 Coral Gat 1998 2/8 L 11-17 Coral Gat 1998 2/14 W 19-5 Gainesv 1998 2/15 W 14-10 Gainesv 1999 2/6 W 7-4 Gainesv 1999 2/7 W 14-12 Gainesv 1999 2/12 L 4-7 Coral Gat 2000 2/4 L 8-16 Coral Gat 2000 2/5 L 1-17 Coral Gat 2000 2/12 W 4-3 Gainesv 2000 2/12 W 4-3 Gainesv 2000 2/13 W 20-11 Gainesv 2001 2/3 L 5-14 Gainesv 2001 2/9 L 4-10 Coral Gat 2001 2/10 L 7-8			L		Coral Gables
1998 2/7 L 8-11 Coral Gat 1998 2/8 L 11-17 Coral Gat 1998 2/14 W 19-5 Gainesv 1998 2/15 W 14-10 Gainesv 1999 2/6 W 7-4 Gainesv 1999 2/7 W 14-12 Gainesv 1999 2/12 L 4-7 Coral Gat 2000 2/4 L 8-16 Coral Gat 2000 2/5 L 1-17 Coral Gat 2000 2/5 L 1-17 Coral Gat 2000 2/12 W 4-3 Gainesv 2000 2/13 W 20-11 Gainesv 2000 2/13 W 20-11 Gainesv 2001 2/3 L 5-14 Gainesv 2001 2/9 L 4-10 Coral Gat 2001 2/10 L 7-8 <			L		Coral Gables
1998 2/8 L 11-17 Coral Gat 1998 2/14 W 19-5 Gainesv 1998 2/15 W 14-10 Gainesv 1999 2/6 W 7-4 Gainesv 1999 2/7 W 14-12 Gainesv 1999 2/12 L 4-7 Coral Gat 2000 2/4 L 8-16 Coral Gat 2000 2/5 L 1-17 Coral Gat 2000 2/12 W 4-3 Gainesv 2000 2/12 W 4-3 Gainesv 2000 2/13 L 5-14 Gainesv 2000 2/3 L 5-14 Gainesv 2001 2/9 L 4-10 Coral Gat 2001 2/9 L 4-10 Coral Gat 2001 2/10 L 7-8 Coral Gat 2002 2/8 W 12-9			L		Coral Gables
1998 2/15 W 14-10 Gainesv 1999 2/6 W 7-4 Gainesv 1999 2/7 W 14-12 Gainesv 1999 2/12 L 4-7 Coral Gat 1999 2/13 L 3-10 Coral Gat 2000 2/4 L 8-16 Coral Gat 2000 2/5 L 1-17 Coral Gat 2000 2/12 W 4-3 Gainesv 2000 2/13 W 20-11 Gainesv 2001 2/3 L 5-14 Gainesv 2001 2/9 L 4-10 Coral Gat 2001 2/10 L 7-8 Coral Gat 2002 2/8 W 12-9 Coral Gat 2002 2/10 W 6-2 Coral Gat 2002 6/1 L 2-7 Gainesv 2002 6/2 W 11-10 (10)	1998	2/8	L		Coral Gables
1999 2/6 W 7-4 Gainesv 1999 2/7 W 14-12 Gainesv 1999 2/12 L 4-7 Coral Gat 1999 2/13 L 3-10 Coral Gat 2000 2/4 L 8-16 Coral Gat 2000 2/5 L 1-17 Coral Gat 2000 2/12 W 4-3 Gainesv 2000 2/13 W 20-11 Gainesv 2001 2/3 L 5-14 Gainesv 2001 2/9 L 4-10 Coral Gat 2001 2/9 L 4-10 Coral Gat 2001 2/10 L 7-8 Coral Gat 2002 2/8 W 12-9 Coral Gat 2002 2/10 W 6-2 Coral Gat 2002 6/1 L 2-7 Gainesv 2002 6/2 W 11-10 (10)	1998	2/14	W	19-5	Gainesville
1999 2/7 W 14-12 Gainesv 1999 2/12 L 4-7 Coral Gat 1999 2/13 L 3-10 Coral Gat 2000 2/4 L 8-16 Coral Gat 2000 2/5 L 1-17 Coral Gat 2000 2/12 W 4-3 Gainesv 2000 2/13 W 20-11 Gainesv 2001 2/3 L 5-14 Gainesv 2001 2/9 L 4-10 Coral Gat 2001 2/10 L 7-8 Coral Gat 2002 2/8 W 12-9 Coral Gat 2002 2/10 W 6-2 Coral Gat 2002 6/1 L 2-7 Gainesv 2002 6/2 W 11-10 (10) Gainesv 2003 2/14 L 2-9 Gainesv 2003 2/15 W 5-3	1998	2/15	W	14-10	Gainesville
1999 2/12 L 4-7 Coral Gat 1999 2/13 L 3-10 Coral Gat 2000 2/4 L 8-16 Coral Gat 2000 2/5 L 1-17 Coral Gat 2000 2/12 W 4-3 Gainesv 2000 2/13 W 20-11 Gainesv 2001 2/3 L 5-14 Gainesv 2001 2/9 L 4-10 Coral Gat 2001 2/10 L 7-8 Coral Gat 2002 2/8 W 12-9 Coral Gat 2002 2/8 W 12-9 Coral Gat 2002 2/10 W 6-2 Coral Gat 2002 6/1 L 2-7 Gainesv 2002 6/2 L 7-8 Gainesv 2003 2/14 L 2-9 Gainesv 2003 2/15 W 5-3	1999	2/6	W	7-4	Gainesville
1999 2/13 L 3-10 Coral Gat 2000 2/4 L 8-16 Coral Gat 2000 2/5 L 1-17 Coral Gat 2000 2/12 W 4-3 Gainesv 2000 2/13 W 20-11 Gainesv 2001 2/3 L 5-14 Gainesv 2001 2/9 L 4-10 Coral Gat 2001 2/10 L 7-8 Coral Gat 2001 5/26 L 2-6 Coral Gat 2002 2/8 W 12-9 Coral Gat 2002 2/10 W 6-2 Coral Gat 2002 6/1 L 2-7 Gainesv 2002 6/2 L 7-8 Gainesv 2002 6/2 W 11-10 (10) Gainesv 2003 2/14 L 2-9 Gainesv 2003 6/1 W 15-5	1999	2/7	W	14-12	Gainesville
2000 2/4 L 8-16 Coral Gat 2000 2/5 L 1-17 Coral Gat 2000 2/12 W 4-3 Gainesv 2000 2/13 W 20-11 Gainesv 2001 2/3 L 5-14 Gainesv 2001 2/9 L 4-10 Coral Gat 2001 2/10 L 7-8 Coral Gat 2001 5/26 L 2-6 Coral Gat 2002 2/8 W 12-9 Coral Gat 2002 2/10 W 6-2 Coral Gat 2002 6/1 L 2-7 Gainesv 2002 6/2 L 7-8 Gainesv 2002 6/2 W 11-10 (10) Gainesv 2003 2/14 L 2-9 Gainesv 2003 2/15 W 5-3 Gainesv 2003 6/1 L 10-13 <t< td=""><td>1999</td><td>2/12</td><td>L</td><td>4-7</td><td>Coral Gables</td></t<>	1999	2/12	L	4-7	Coral Gables
2000 2/5 L 1-17 Coral Gat 2000 2/12 W 4-3 Gainesv 2000 2/13 W 20-11 Gainesv 2001 2/3 L 5-14 Gainesv 2001 2/9 L 4-10 Coral Gat 2001 2/10 L 7-8 Coral Gat 2001 5/26 L 2-6 Coral Gat 2002 2/8 W 12-9 Coral Gat 2002 2/10 W 6-2 Coral Gat 2002 6/1 L 2-7 Gainesv 2002 6/2 L 7-8 Gainesv 2002 6/2 L 7-8 Gainesv 2002 6/2 L 7-8 Gainesv 2003 2/14 L 2-9 Gainesv 2003 2/15 W 5-3 Gainesv 2003 6/1 L 10-13 Coral Ga	1999	2/13	L	3-10	Coral Gables
2000 2/12 W 4-3 Gainesv 2000 2/13 W 20-11 Gainesv 2001 2/3 L 5-14 Gainesv 2001 2/9 L 4-10 Coral Gat 2001 2/10 L 7-8 Coral Gat 2001 5/26 L 2-6 Coral Gat 2002 2/8 W 12-9 Coral Gat 2002 2/10 W 6-2 Coral Gat 2002 6/1 L 2-7 Gainesv 2002 6/2 L 7-8 Gainesv 2002 6/2 L 7-8 Gainesv 2003 2/14 L 2-9 Gainesv 2003 2/15 W 5-3 Gainesv 2003 6/1 L 10-13 Coral Gat 2004 2/13 W 3-0 Coral Gat 2004 2/13 W 3-0 Coral	2000	2/4	L	8-16	Coral Gables
2000 2/13 W 20-11 Gainesv 2001 2/3 L 5-14 Gainesv 2001 2/9 L 4-10 Coral Gat 2001 2/10 L 7-8 Coral Gat 2001 5/26 L 2-6 Coral Gat 2002 2/8 W 12-9 Coral Gat 2002 2/10 W 6-2 Coral Gat 2002 6/1 L 2-7 Gainesv 2002 6/2 L 7-8 Gainesv 2002 6/2 W 11-10 (10) Gainesv 2003 2/14 L 2-9 Gainesv 2003 2/15 W 5-3 Gainesv 2003 6/1 L 10-13 Coral Gat 2004 2/13 W 3-0 Coral Gat 2004 2/14 L 10-13 Coral Gat 2004 2/14 L 1-4	2000	2/5	L	1-17	Coral Gables
2001 2/3 L 5-14 Gainesv 2001 2/9 L 4-10 Coral Gat 2001 2/10 L 7-8 Coral Gat 2001 5/26 L 2-6 Coral Gat 2002 2/8 W 12-9 Coral Gat 2002 2/10 W 6-2 Coral Gat 2002 6/1 L 2-7 Gainesv 2002 6/2 L 7-8 Gainesv 2002 6/2 W 11-10 (10) Gainesv 2003 2/14 L 2-9 Gainesv 2003 2/15 W 5-3 Gainesv 2003 6/1 W 15-5 Coral Gat 2003 6/1 L 10-13 Coral Gat 2004 2/13 W 3-0 Coral Gat 2004 2/14 L 1-4 Coral Gat 2004 2/15 L 5-19	2000	2/12	W	4-3	Gainesville
2001 2/9 L 4-10 Coral Gat 2001 2/10 L 7-8 Coral Gat 2001 5/26 L 2-6 Coral Gat 2002 2/8 W 12-9 Coral Gat 2002 2/10 W 6-2 Coral Gat 2002 6/1 L 2-7 Gainesv 2002 6/2 L 7-8 Gainesv 2002 6/2 W 11-10 (10) Gainesv 2003 2/14 L 2-9 Gainesv 2003 2/15 W 5-3 Gainesv 2003 6/1 W 15-5 Coral Gat 2003 6/1 L 10-13 Coral Gat 2004 2/13 W 3-0 Coral Gat 2004 2/14 L 1-4 Coral Gat 2004 2/15 L 5-19 Coral Gat 2004 6/12 L 7-8	2000	2/13	W	20-11	Gainesville
2001 2/10 L 7-8 Coral Gat 2001 5/26 L 2-6 Coral Gat 2002 2/8 W 12-9 Coral Gat 2002 2/10 W 6-2 Coral Gat 2002 6/1 L 2-7 Gainesv 2002 6/2 L 7-8 Gainesv 2003 2/14 L 2-9 Gainesv 2003 2/15 W 5-3 Gainesv 2003 6/1 W 15-5 Coral Gat 2003 6/1 L 10-13 Coral Gat 2004 2/13 W 3-0 Coral Gat 2004 2/14 L 1-4 Coral Gat 2004 2/15 L 5-19 Coral Gat 2004 6/12 L 7-8 Coral Gat	2001	2/3	L	5-14	Gainesville
2001 5/26 L 2-6 Coral Gat 2002 2/8 W 12-9 Coral Gat 2002 2/10 W 6-2 Coral Gat 2002 6/1 L 2-7 Gainesv 2002 6/2 L 7-8 Gainesv 2003 2/14 L 2-9 Gainesv 2003 2/15 W 5-3 Gainesv 2003 6/1 W 15-5 Coral Gat 2003 6/1 L 10-13 Coral Gat 2004 2/13 W 3-0 Coral Gat 2004 2/14 L 1-4 Coral Gat 2004 2/15 L 5-19 Coral Gat 2004 6/12 L 7-8 Coral Gat	2001	2/9	L	4-10	Coral Gables
2002 2/8 W 12-9 Coral Gat 2002 2/10 W 6-2 Coral Gat 2002 6/1 L 2-7 Gainesv 2002 6/2 L 7-8 Gainesv 2002 6/2 W 11-10 (10) Gainesv 2003 2/14 L 2-9 Gainesv 2003 2/15 W 5-3 Gainesv 2003 6/1 W 15-5 Coral Gat 2003 6/1 L 10-13 Coral Gat 2004 2/13 W 3-0 Coral Gat 2004 2/14 L 1-4 Coral Gat 2004 2/15 L 5-19 Coral Gat 2004 6/12 L 7-8 Coral Gat	2001	2/10			Coral Gables
2002 2/10 W 6-2 Coral Gat 2002 6/1 L 2-7 Gainesv 2002 6/2 L 7-8 Gainesv 2002 6/2 W 11-10 (10) Gainesv 2003 2/14 L 2-9 Gainesv 2003 2/15 W 5-3 Gainesv 2003 6/1 W 15-5 Coral Gat 2003 6/1 L 10-13 Coral Gat 2004 2/13 W 3-0 Coral Gat 2004 2/14 L 1-4 Coral Gat 2004 2/15 L 5-19 Coral Gat 2004 6/12 L 7-8 Coral Gat		5/26			Coral Gables
2002 6/1 L 2-7 Gainesv 2002 6/2 L 7-8 Gainesv 2002 6/2 W 11-10 (10) Gainesv 2003 2/14 L 2-9 Gainesv 2003 2/15 W 5-3 Gainesv 2003 6/1 W 15-5 Coral Gat 2003 6/1 L 10-13 Coral Gat 2004 2/13 W 3-0 Coral Gat 2004 2/14 L 1-4 Coral Gat 2004 2/15 L 5-19 Coral Gat 2004 6/12 L 7-8 Coral Gat					Coral Gables
2002 6/2 L 7-8 Gainesv 2002 6/2 W 11-10 (10) Gainesv 2003 2/14 L 2-9 Gainesv 2003 2/15 W 5-3 Gainesv 2003 6/1 W 15-5 Coral Gat 2003 6/1 L 10-13 Coral Gat 2004 2/13 W 3-0 Coral Gat 2004 2/14 L 1-4 Coral Gat 2004 2/15 L 5-19 Coral Gat 2004 6/12 L 7-8 Coral Gat					Coral Gables
2002 6/2 W 11-10 (10) Gainesv 2003 2/14 L 2-9 Gainesv 2003 2/15 W 5-3 Gainesv 2003 6/1 W 15-5 Coral Gat 2003 6/1 L 10-13 Coral Gat 2004 2/13 W 3-0 Coral Gat 2004 2/14 L 1-4 Coral Gat 2004 2/15 L 5-19 Coral Gat 2004 6/12 L 7-8 Coral Gat					Gainesville
2003 2/14 L 2-9 Gainesv 2003 2/15 W 5-3 Gainesv 2003 6/1 W 15-5 Coral Gat 2003 6/1 L 10-13 Coral Gat 2004 2/13 W 3-0 Coral Gat 2004 2/14 L 1-4 Coral Gat 2004 2/15 L 5-19 Coral Gat 2004 6/12 L 7-8 Coral Gat					Gainesville
2003 2/15 W 5-3 Gainesv 2003 6/1 W 15-5 Coral Gat 2003 6/1 L 10-13 Coral Gat 2004 2/13 W 3-0 Coral Gat 2004 2/14 L 1-4 Coral Gat 2004 2/15 L 5-19 Coral Gat 2004 6/12 L 7-8 Coral Gat					Gainesville
2003 6/1 W 15-5 Coral Gat 2003 6/1 L 10-13 Coral Gat 2004 2/13 W 3-0 Coral Gat 2004 2/14 L 1-4 Coral Gat 2004 2/15 L 5-19 Coral Gat 2004 6/12 L 7-8 Coral Gat					Gainesville
2003 6/1 L 10-13 Coral Gat 2004 2/13 W 3-0 Coral Gat 2004 2/14 L 1-4 Coral Gat 2004 2/15 L 5-19 Coral Gat 2004 6/12 L 7-8 Coral Gat					Gainesville
2004 2/13 W 3-0 Coral Gat 2004 2/14 L 1-4 Coral Gat 2004 2/15 L 5-19 Coral Gat 2004 6/12 L 7-8 Coral Gat					<u>Coral Gables</u>
2004 2/14 L 1-4 Coral Gat 2004 2/15 L 5-19 Coral Gat 2004 6/12 L 7-8 Coral Gat					Coral Gables
2004 2/15 L 5-19 Coral Gab 2004 6/12 L 7-8 Coral Gab					Coral Gables
2004 6/12 L 7-8 Coral Gab					Coral Gables
					Coral Gables
<u>2004 b/13 L 1-3 Coral Gab</u>					Coral Gables
nnn 1/10 1 70 C-1	2004	b/ l3	L	7.0	Loral Gables

2005	2/19	W	2-1 (11)	Gainesville
2005	2/20	W	14-11	Gainesville
2006	2/17	W	2-1	Coral Gables
2006	2/18	W	4-1	Coral Gables
2006	2/19	W	11-10	Coral Gables
2007	2/16	W	7-2	Gainesville
2007	2/17	W	7-5	Gainesville
2007	2/18	L	7-10	Gainesville
2008	3/1	L	5-8	Coral Gables
2008	3/2	W	6-2	Coral Gables
2008	2/29	L	4-8	Coral Gables
2009	2/27	L	5-8	Gainesville
2009	2/28	L	1-2	Gainesville
2009	3/1	L	2-16	Gainesville
2009	5/30	W	8-2	Gainesville
2009	5/31	W	16-5	Gainesville
2010	3/5	W	7-1	Coral Gables
2010	3/6	L	6-9	Coral Gables
2010	3/7	W	4-2	Coral Gables
2010	6/11	W	7-2	Gainesville
2010	6/12	W	4-3 (10)	Gainesville
2011	3/4	W	8-3	Gainesville
2011	3/5	W	1-0	Gainesville
2011	3/6	W	5-3	Gainesville
2011	6/4	W	5-4	Gainesville
2011	6/5	W	11-4	Gainesville
2012	3/2	W	7-5	Coral Gables
2012	3/3	W	13-5	Coral Gables
2012	3/4	W	8-5	Coral Gables
2013	3/1	L	2-3	Gainesville
2013	3/2	W	6-4	Gainesville
2013	3/3	W	6-3	Gainesville
2014	2/21	L	4-6	Coral Gables
2014	2/22	L	2-5	Coral Gables
2014	2/23	W	6-4	Coral Gables
2015	2/20	W	4-3	Gainesville
2015	2/21	L	2-7	Gainesville
2015	2/22	W	2-1	Gainesville
2015	6/13	W	15-3	Omaha, NE
2015	6/17	W	10-2	Omaha, NE
2016	2/26	W	5-0	Coral Gables
2016	2/27	L	3-5	Coral Gables
2016	2/28	W	7-3	Coral Gables
2017	2/24	W	1-0	Gainesville
2017	2/25	W	2-0	Gainesville
2017	2/26	W	6-2	Gainesville

MISSISSIPPI STATE

1923		L	0-10	Starkville
1923		L	0-9	Starkville
1927	3/28	L	0-2	Gainesville
1927	3/28	L	4-5	Gainesville
1927	3/29	L	2-3	Gainesville
1928	4/16	L	2-7	Starkville
1928	4/17	L	4-5	Starkville
1948	4/9	L	7-8	Starkville
1948	5/3	L	3-15	Gainesville
1948	5/4	L	6-7	Gainesville
1962		W	8-3	Gainesville
1962		L	2-3	Starkville
1962		W	8-7	Starkville
1964		L	2-10	Gainesville
1964		W	6-1	Gainesville
1977	5/13	W	3-1	Oxford, MS
1978	5/12	L	3-8	Gainesville
1979	5/14	L	11-12	Starkville
1981	5/16	W	8-3	Starkville

1983	5/14	L	3-5	Starkville
1985	5/10	ī	3-8	Baton Rouge, LA
1986	4/19	L	3-9	Gainesville
1986	4/19	L	1-5	Gainesville
1986	4/20	W	9-5	Gainesville
1987	4/25	L	4-7	Starkville
1987	4/25	W	11-6 (12)	Starkville
1987	4/26	W	8-2	Starkville
1987	5/15	L	4-5	Athens, GA
1988	4/23	W	6-5	Gainesville
1988	4/23	W	5-1	Gainesville
1988	4/24	W	13-8	Gainesville
1988	5/14	W	3-1	Starkville
1988	5/15	W	5-3	Starkville
1989	4/22	L	3-4	Starkville
<u>1989</u>	4/22	L	4-5	Starkville
<u>1989</u>	4/23	L	3-14	Starkville
<u>1990</u>	4/14	W	10-9 (10)	Gainesville
<u>1990</u>	4/14	L	4-18	Gainesville
<u>1990</u>	4/15	L	2-7	Gainesville
<u>1990</u>	5/19	L	2-8	Hoover, AL
<u>1991</u>	4/13	W	5-1	Starkville
<u>1991</u>	4/14	W	3-1	Starkville
<u>1994</u>	3/25	W	5-3	Starkville
<u>1994</u>	3/26	W	6-5	Starkville
<u>1995</u>	3/24	W	2-0	Gainesville
1995	3/25	W	2-1	Gainesville
<u>1995</u>	3/26	W	10-2	Gainesville
<u>1996</u>	3/9	W	10-0	Gainesville
<u>1996</u>	3/9	L	4-7	Gainesville
<u>1996</u>	3/10	W	10-6	Gainesville
1996	5/16	W	6-5	Hoover, AL
1997	3/7	W	4-2	Starkville
<u>1997</u>	3/8	W	14-2	Starkville
1997	3/9	W	15-10	Starkville
1998	3/13	W	14-8	Gainesville
1998	3/14	W	6-5	Gainesville
1998	3/15	W	6-5	Gainesville
1998	5/30	L	13-14	Omaha, NE
1999	5/7	L	0-9	Starkville
1999	5/8	W	6-4	Starkville
1999	5/9	<u>L</u> L	8-15 2-20	Starkville
2000	5/5	W		Starkville
2000 2000	5/6 5/7	L	9-6 (11) 7-12	Starkville Starkville
			11-4	
2001	4/27 4/28	W	4-2 (10)	Gainesville Gainesville
2001 2001	4/29	W	6-5 (14)	Gainesville
2002	5/3	W		Starkville
2002	5/4	W	5-3	Starkville
2002	5/5	W	4-0	Starkville
2002	5/24	W		Hoover, AL
2003	4/26	W	13-5	Gainesville
2003	4/26	L	5-6	Gainesville
2003	4/27	W		Gainesville
2004	4/16	L	2-11	Starkville
2004	4/17	W	16-6	Starkville
2004	4/18	W		Starkville
2005	5/13	W	8-2	Gainesville
2005	5/14	W	2-1	Gainesville
2005	5/15	L		Gainesville
2006	5/5	L	2-6	Starkville
2006	5/6	L	1-8	Starkville
2006	5/6			Starkville
2007	3/16	L	9-12	Gainesville
2007	3/17	W	10-8	Gainesville
2007	3/18	L		Gainesville
2010		W		Gainesville

2010	3/20	W	5-4	Gainesville
2010	3/21	W	4-1	Gainesville
2011	4/8	L	5-7	Starkville
2011	4/9	W	18-0	Starkville
2011	4/10	W	3-1	Starkville
2011	5/25	W	7-5	Hoover, AL
2011	6/10	W	11-1	Gainesville
2011	6/11	L	3-4	Gainesville
2011	6/12	W	8-6	Gainesville
2012	5/11	W	4-1	Gainesville
2012	5/12	L	0-2	Gainesville
2012	5/13	W	2-1	Gainesville
2013	4/5	L	3-7	Starkville
2013	4/6	L	0-2	Starkville
2013	4/7	W	8-3	Starkville
2014	5/23	W	5-1	Hoover, AL
2015	4/17	W	6-3	Starkville
2015	4/18	W	2-1	Starkville
2015	4/19	W	10-5	Starkville
2016	4/8	W	8-2	Gainesville
2016	4/9	L	4-10	Gainesville
2016	4/10	L	1-2	Gainesville
2016	5/27	W	12-2	Hoover, AL
2017	5/26	W	12-3	Hoover, AL

MISSOURI

1981	5/22	W	7-3	Coral Gables, FL
1984	3/1	W	6-5	Gainesville
1992	2/28	W	10-2	Gainesville
1992	3/1	W	4-3 (11)	Gainesville
1992	2/29	W	8-3	Gainesville
2006	2/24	L	5-14	Gainesville
2013	4/19	W	8-6	Columbia
2013	4/20	W	4-3 (15)	Columbia
2013	4/21	L	2-8	Columbia
2014	4/25	W	7-1	Gainesville
2014	4/26	W	5-0	Gainesville
2014	4/27	W	6-5 (10)	Gainesville
2015	4/3	W	5-1	Columbia
2015	4/4	L	1-10	Columbia
2015	4/5	L	3-5	Columbia
2016	3/18	W	4-3 (10)	Gainesville
2016	3/19	W	6-2	Gainesville
2016	3/20	W	7-5	Gainesville
2017	3/31	W	4-3	Columbia
2017	4/1	W	2-1	Columbia
2017	4/2	W	2-1	Columbia

NORTH FLORIDA

2006	4/4	L	5-6	<u>Jacksonville</u>
2007	5/8	L	8-15	Gainesville
2008	4/2	L	10-11 (10)	Gainesville
2008	4/8	W	5-3	Gainesville
2008	4/9	W	3-2	Gainesville
2009	3/24	L	0-3	Jacksonville
2009	3/25	W	5-3	Gainesville
2010	5/18	W	9-3	Gainesville
2011	5/11	W	4-1	Gainesville
2012	4/3	L	5-10	<u>Jacksonville</u>
2012	5/8	W	4-3 (11)	Gainesville
2013	2/26	L	6-7 (10)	Gainesville
2013	3/19	W	9-4	Gainesville
2014	2/19	W	8-7	Gainesville
2016	3/8	W	6-2	<u>Jacksonville</u>
2016	3/9	W	5-4	Gainesville
2017	4/18	W	2-1	Gainesville

RHODE ISLAND

2005 2/26 W 6-0 Gainesville 2011 3/11 W 11-5 Gainesville 2011 3/12 W 12-4 Gainesville 2011 3/13 W 8-6 Gainesville 2015 2/13 W 9-1 Gainesville 2015 2/14 W 22-3 Gainesville 2015 2/15 W 6-1 Gainesville	2005	2/25	W	5-4	Gainesville
2011 3/12 W 12-4 Gainesville 2011 3/13 W 8-6 Gainesville 2015 2/13 W 9-1 Gainesville 2015 2/14 W 22-3 Gainesville	2005	2/26	W	6-0	Gainesville
2011 3/13 W 8-6 Gainesville 2015 2/13 W 9-1 Gainesville 2015 2/14 W 22-3 Gainesville	2011	3/11	W	11-5	Gainesville
2015 2/13 W 9-1 Gainesville 2015 2/14 W 22-3 Gainesville	2011	3/12	W	12-4	Gainesville
2015 2/14 W 22-3 Gainesville	2011	3/13	W	8-6	Gainesville
	2015	2/13	W	9-1	Gainesville
2015 2/15 W 6-1 Gainesville	2015	2/14	W	22-3	Gainesville
	2015	2/15	W	6-1	<u>Gainesville</u>

SIENA

<u>1980</u>	4/7	W	23-2	Gainesville
<u>1980</u>	4/8	W	13-4	Gainesville
<u>1984</u>	4/24	W	9-2	Gainesville
<u>1984</u>	4/24	W	5-3	Gainesville
2002	2/24	W	12-2	Gainesville
2002	2/27	W	31-3	Gainesville
2003	3/1	W	11-1	Gainesville
2003	3/2	W	5-4	Gainesville
2008	2/22	W	10-7	Gainesville
2008	2/23	W	4-0	Gainesville
2008	2/24	W	13-6	Gainesville
2010	2/25	W	13-3	Gainesville

Columbia

SOUTH CAROLINA1919 4/12 L 3-5

1992 5/2 L 2-4 Gainesville 1992 5/2 L 3-4 Gainesville 1992 5/3 W 10-7 Gainesville 1992 5/16 L 4-11 New Orleans, LA 1993 5/8 W 5-0 Columbia 1993 5/8 L 7-11 Columbia 1993 5/8 L 7-11 Columbia 1994 5/6 W 5-3 Gainesville 1994 5/6 W 5-3 Gainesville 1994 5/8 L 3-6 (15) Gainesville 1995 5/5 L 5-7 Columbia 1995 5/5 L 5-7 Columbia 1995 5/6 L 5-7 Columbia 1995 5/7 L 7-8 Columbia 1996 5/3 W 7-4 Columbia 1996 5/4 W 12-2 </th <th><u>1919</u></th> <th>4/12</th> <th>L</th> <th>4-6</th> <th>Columbia</th>	<u>1919</u>	4/12	L	4-6	Columbia
1992 5/3 W 10-7 Gainesville 1992 5/16 L 4-11 New Orleans, LA 1993 5/8 W 5-0 Columbia 1993 5/8 L 7-11 Columbia 1993 5/9 L 1-7 Columbia 1994 5/6 W 5-3 Gainesville 1994 5/8 L 3-6 (15) Gainesville 1995 5/8 L 3-6 (15) Gainesville 1995 5/5 L 5-7 Columbia 1995 5/6 L 5-7 Columbia 1995 5/7 L 7-8 Columbia 1996 5/3 W 7-4 Columbia 1996 5/5 W 13-6 Columbia 1997 4/25 W 8-5 Gainesville 1997 4/26 W 5-1 Gainesville 1997 4/27 W <t< td=""><td><u>1992</u></td><td>5/2</td><td>L</td><td>2-4</td><td>Gainesville</td></t<>	<u>1992</u>	5/2	L	2-4	Gainesville
1992 5/16 L 4-11 New Orleans, LA 1993 5/8 W 5-0 Columbia 1993 5/8 L 7-11 Columbia 1993 5/8 L 7-11 Columbia 1994 5/6 W 5-3 Gainesville 1994 5/7 W 6-5 (10) Gainesville 1994 5/8 L 3-6 (15) Gainesville 1995 5/5 L 5-7 Columbia 1995 5/6 L 5-7 Columbia 1995 5/7 L 7-8 Columbia 1996 5/3 W 7-4 Columbia 1996 5/5 W 13-6 Columbia 1997 4/25 W 8-5 Gainesville 1997 4/26 W 5-1 Gainesville 1997 4/27 W 2-1 Gainesville 1997 4/27 W <	<u>1992</u>	5/2	L	3-4	Gainesville
1993 5/8 W 5-0 Columbia 1993 5/8 L 7-11 Columbia 1993 5/9 L 1-7 Columbia 1994 5/6 W 5-3 Gainesville 1994 5/7 W 6-5 (10) Gainesville 1994 5/8 L 3-6 (15) Gainesville 1995 5/5 L 5-7 Columbia 1995 5/6 L 5-7 Columbia 1995 5/7 L 7-8 Columbia 1996 5/3 W 7-4 Columbia 1996 5/5 W 13-6 Columbia 1997 4/25 W 8-5 Gainesville 1997 4/26 W 5-1 Gainesville 1997 4/27 W 2-1 Gainesville 1998 4/17 W 7-1 Columbia 1998 4/18 L 2-17 </td <td><u>1992</u></td> <td>5/3</td> <td>W</td> <td>10-7</td> <td>Gainesville</td>	<u>1992</u>	5/3	W	10-7	Gainesville
1993 5/8 L 7-11 Columbia 1993 5/9 L 1-7 Columbia 1994 5/6 W 5-3 Gainesville 1994 5/7 W 6-5 (10) Gainesville 1994 5/8 L 3-6 (15) Gainesville 1995 5/5 L 5-7 Columbia 1995 5/6 L 5-7 Columbia 1995 5/7 L 7-8 Columbia 1996 5/3 W 7-4 Columbia 1996 5/3 W 7-4 Columbia 1996 5/5 W 13-6 Columbia 1997 4/25 W 8-5 Gainesville 1997 4/26 W 5-1 Gainesville 1997 4/27 W 2-1 Gainesville 1997 4/27 W 2-1 Gainesville 1998 4/18 L 2-1	<u>1992</u>	5/16	L	4-11	New Orleans, LA
1993 5/9 L 1-7 Columbia 1994 5/6 W 5-3 Gainesville 1994 5/7 W 6-5 (10) Gainesville 1994 5/8 L 3-6 (15) Gainesville 1995 5/5 L 5-7 Columbia 1995 5/6 L 5-7 Columbia 1995 5/7 L 7-8 Columbia 1996 5/3 W 7-4 Columbia 1996 5/4 W 12-2 Columbia 1996 5/5 W 13-6 Columbia 1997 4/25 W 8-5 Gainesville 1997 4/26 W 5-1 Gainesville 1997 4/27 W 2-1 Gainesville 1998 4/18 L 2-17 Columbia 1998 4/18 L 2-17 Columbia 1999 4/23 L 14-	<u>1993</u>	5/8	W	5-0	Columbia
1994 5/6 W 5-3 Gainesville 1994 5/7 W 6-5 (10) Gainesville 1994 5/8 L 3-6 (15) Gainesville 1995 5/8 L 3-6 (15) Gainesville 1995 5/5 L 5-7 Columbia 1995 5/6 L 5-7 Columbia 1995 5/7 L 7-8 Columbia 1996 5/3 W 7-4 Columbia 1996 5/4 W 12-2 Columbia 1996 5/5 W 13-6 Columbia 1997 4/25 W 8-5 Gainesville 1997 4/26 W 5-1 Gainesville 1997 4/27 W 2-1 Gainesville 1998 4/17 W 7-1 Columbia 1998 4/18 L 2-17 Columbia 1999 4/23 L	<u>1993</u>	5/8	L	7-11	Columbia
1994 5/7 W 6-5 (10) Gainesville 1994 5/8 L 3-6 (15) Gainesville 1995 5/8 L 5-7 Columbia 1995 5/6 L 5-7 Columbia 1995 5/6 L 5-7 Columbia 1995 5/7 L 7-8 Columbia 1996 5/3 W 7-4 Columbia 1996 5/4 W 12-2 Columbia 1997 4/25 W 8-5 Gainesville 1997 4/26 W 5-1 Gainesville 1997 4/27 W 2-1 Gainesville 1997 4/27 W 2-1 Gainesville 1998 4/17 W 7-1 Columbia 1998 4/18 L 2-17 Columbia 1998 4/19 L 3-9 Columbia 1999 4/23 L 14-15 Gainesville 1999 4/24 W 8-4 Gainesville 2000 3/17 L 2-5 Columbia <td><u>1993</u></td> <td>5/9</td> <td>L</td> <td>1-7</td> <td>Columbia</td>	<u>1993</u>	5/9	L	1-7	Columbia
1994 5/8 L 3-6 (15) Gainesville 1995 5/5 L 5-7 Columbia 1995 5/6 L 5-7 Columbia 1995 5/6 L 5-7 Columbia 1995 5/7 L 7-8 Columbia 1996 5/3 W 7-4 Columbia 1996 5/4 W 12-2 Columbia 1997 4/25 W 8-5 Gainesville 1997 4/26 W 5-1 Gainesville 1997 4/27 W 2-1 Gainesville 1997 4/27 W 2-1 Gainesville 1998 4/18 L 2-17 Columbia 1998 4/18 L 2-17 Columbia 1999 4/23 L 14-15 Gainesville 1999 4/24 W 8-4 Gainesville 2000 3/17 L 2	<u>1994</u>	5/6	W	5-3	Gainesville
1995 5/5 L 5-7 Columbia 1995 5/6 L 5-7 Columbia 1995 5/7 L 7-8 Columbia 1996 5/3 W 7-4 Columbia 1996 5/4 W 12-2 Columbia 1996 5/5 W 13-6 Columbia 1997 4/25 W 8-5 Gainesville 1997 4/26 W 5-1 Gainesville 1997 4/27 W 2-1 Gainesville 1998 4/17 W 7-1 Columbia 1998 4/18 L 2-17 Columbia 1998 4/19 L 3-9 Columbia 1999 4/23 L 14-15 Gainesville 1999 4/24 W 8-4 Gainesville 2000 3/17 L 2-5 Columbia 2000 3/18 L 3-7	<u>1994</u>	5/7	W	6-5 (10)	Gainesville
1995 5/6 L 5-7 Columbia 1995 5/7 L 7-8 Columbia 1996 5/3 W 7-4 Columbia 1996 5/4 W 12-2 Columbia 1996 5/5 W 13-6 Columbia 1997 4/25 W 8-5 Gainesville 1997 4/26 W 5-1 Gainesville 1997 4/27 W 2-1 Gainesville 1998 4/17 W 7-1 Columbia 1998 4/18 L 2-17 Columbia 1998 4/19 L 3-9 Columbia 1999 4/23 L 14-15 Gainesville 1999 4/24 W 8-4 Gainesville 2000 3/17 L 2-5 Columbia 2000 3/18 L 3-7 Columbia 2000 3/19 W 17-8	1994	5/8	L	3-6 (15)	Gainesville
1995 5/7 L 7-8 Columbia 1996 5/3 W 7-4 Columbia 1996 5/4 W 12-2 Columbia 1996 5/5 W 13-6 Columbia 1997 4/25 W 8-5 Gainesville 1997 4/26 W 5-1 Gainesville 1998 4/17 W 2-1 Gainesville 1998 4/18 L 2-17 Columbia 1998 4/19 L 3-9 Columbia 1999 4/23 L 14-15 Gainesville 1999 4/24 W 8-4 Gainesville 1999 4/25 W 5-4 Gainesville 2000 3/17 L 2-5 Columbia 2000 3/18 L 3-7 Columbia 2000 3/19 W 17-8 Columbia 2001 5/11 L 3-6 </td <td><u>1995</u></td> <td>5/5</td> <td>L</td> <td>5-7</td> <td>Columbia</td>	<u>1995</u>	5/5	L	5-7	Columbia
1996 5/3 W 7-4 Columbia 1996 5/4 W 12-2 Columbia 1996 5/5 W 13-6 Columbia 1997 4/25 W 8-5 Gainesville 1997 4/26 W 5-1 Gainesville 1998 4/17 W 2-1 Gainesville 1998 4/17 W 7-1 Columbia 1998 4/19 L 3-9 Columbia 1999 4/23 L 14-15 Gainesville 1999 4/24 W 8-4 Gainesville 2000 3/17 L 2-5 Columbia 2000 3/18 L 3-7 Columbia 2000 3/19 W 17-8 Columbia 2000 5/20 W 12-4 Hoover, AL 2001 5/11 L 3-6 Gainesville 2001 5/13 L 4-	<u>1995</u>	5/6	L	5-7	Columbia
1996 5/4 W 12-2 Columbia 1996 5/5 W 13-6 Columbia 1997 4/25 W 8-5 Gainesville 1997 4/26 W 5-1 Gainesville 1997 4/27 W 2-1 Gainesville 1998 4/17 W 7-1 Columbia 1998 4/18 L 2-17 Columbia 1998 4/19 L 3-9 Columbia 1999 4/23 L 14-15 Gainesville 1999 4/24 W 8-4 Gainesville 2000 3/17 L 2-5 Columbia 2000 3/18 L 3-7 Columbia 2000 3/19 W 17-8 Columbia 2000 5/20 W 12-4 Hoover, AL 2001 5/11 L 3-6 Gainesville 2001 5/13 L	<u>1995</u>	5/7	L	7-8	Columbia
1996 5/5 W 13-6 Columbia 1997 4/25 W 8-5 Gainesville 1997 4/26 W 5-1 Gainesville 1997 4/27 W 2-1 Gainesville 1998 4/17 W 7-1 Columbia 1998 4/18 L 2-17 Columbia 1998 4/19 L 3-9 Columbia 1999 4/23 L 14-15 Gainesville 1999 4/24 W 8-4 Gainesville 2000 3/17 L 2-5 Columbia 2000 3/18 L 3-7 Columbia 2000 3/19 W 17-8 Columbia 2000 5/20 W 12-4 Hoover, AL 2001 5/11 L 3-6 Gainesville 2001 5/12 W 14-7 Gainesville 2002 3/22 L	<u>1996</u>	5/3	W	7-4	Columbia
1997 4/25 W 8-5 Gainesville 1997 4/26 W 5-1 Gainesville 1997 4/27 W 2-1 Gainesville 1998 4/17 W 7-1 Columbia 1998 4/18 L 2-17 Columbia 1998 4/19 L 3-9 Columbia 1999 4/23 L 14-15 Gainesville 1999 4/24 W 8-4 Gainesville 2000 3/17 L 2-5 Columbia 2000 3/18 L 3-7 Columbia 2000 3/19 W 17-8 Columbia 2000 5/20 W 12-4 Hoover, AL 2001 5/11 L 3-6 Gainesville 2001 5/12 W 14-7 Gainesville 2002 3/22 L 1-2 Columbia 2002 3/23 W	<u>1996</u>	5/4	W	12-2	Columbia
1997 4/26 W 5-1 Gainesville 1997 4/27 W 2-1 Gainesville 1998 4/17 W 7-1 Columbia 1998 4/18 L 2-17 Columbia 1998 4/19 L 3-9 Columbia 1999 4/23 L 14-15 Gainesville 1999 4/24 W 8-4 Gainesville 2000 3/17 L 2-5 Columbia 2000 3/18 L 3-7 Columbia 2000 3/19 W 17-8 Columbia 2000 5/20 W 12-4 Hoover, AL 2001 5/11 L 3-6 Gainesville 2001 5/12 W 14-7 Gainesville 2002 3/22 L 1-2 Columbia 2002 3/23 W 14-5 Columbia 2002 3/24 L <t< td=""><td><u>1996</u></td><td>5/5</td><td>W</td><td>13-6</td><td>Columbia</td></t<>	<u>1996</u>	5/5	W	13-6	Columbia
1997 4/27 W 2-1 Gainesville 1998 4/17 W 7-1 Columbia 1998 4/18 L 2-17 Columbia 1998 4/19 L 3-9 Columbia 1999 4/23 L 14-15 Gainesville 1999 4/24 W 8-4 Gainesville 1999 4/25 W 5-4 Gainesville 2000 3/17 L 2-5 Columbia 2000 3/18 L 3-7 Columbia 2000 3/19 W 17-8 Columbia 2000 5/20 W 12-4 Hoover, AL 2001 5/11 L 3-6 Gainesville 2001 5/12 W 14-7 Gainesville 2002 3/22 L 1-2 Columbia 2002 3/23 W 14-5 Columbia 2002 3/24 L <t< td=""><td><u>1997</u></td><td>4/25</td><td>W</td><td>8-5</td><td>Gainesville</td></t<>	<u>1997</u>	4/25	W	8-5	Gainesville
1998 4/17 W 7-1 Columbia 1998 4/18 L 2-17 Columbia 1998 4/19 L 3-9 Columbia 1999 4/23 L 14-15 Gainesville 1999 4/24 W 8-4 Gainesville 2000 3/17 L 2-5 Columbia 2000 3/18 L 3-7 Columbia 2000 3/19 W 17-8 Columbia 2000 5/20 W 12-4 Hoover, AL 2001 5/11 L 3-6 Gainesville 2001 5/12 W 14-7 Gainesville 2002 3/22 L 1-2 Columbia 2002 3/23 W 14-5 Columbia 2002 3/24 L 4-6 Columbia 2003 4/11 L 4-9 Gainesville 2003 4/12 L 2	<u>1997</u>	4/26	W	5-1	Gainesville
1998 4/18 L 2-17 Columbia 1998 4/19 L 3-9 Columbia 1999 4/23 L 14-15 Gainesville 1999 4/24 W 8-4 Gainesville 1999 4/25 W 5-4 Gainesville 2000 3/17 L 2-5 Columbia 2000 3/18 L 3-7 Columbia 2000 3/19 W 17-8 Columbia 2000 5/20 W 12-4 Hoover, AL 2001 5/11 L 3-6 Gainesville 2001 5/12 W 14-7 Gainesville 2001 5/13 L 4-6 Gainesville 2002 3/22 L 1-2 Columbia 2002 3/23 W 14-5 Columbia 2002 3/24 L 4-6 Columbia 2003 4/11 L <t< td=""><td><u>1997</u></td><td>4/27</td><td>W</td><td>2-1</td><td>Gainesville</td></t<>	<u>1997</u>	4/27	W	2-1	Gainesville
1998 4/19 L 3-9 Columbia 1999 4/23 L 14-15 Gainesville 1999 4/24 W 8-4 Gainesville 1999 4/25 W 5-4 Gainesville 2000 3/17 L 2-5 Columbia 2000 3/18 L 3-7 Columbia 2000 3/19 W 17-8 Columbia 2000 5/20 W 12-4 Hoover, AL 2001 5/11 L 3-6 Gainesville 2001 5/12 W 14-7 Gainesville 2001 5/13 L 4-6 Gainesville 2002 3/22 L 1-2 Columbia 2002 3/23 W 14-5 Columbia 2002 3/24 L 4-6 Columbia 2003 4/11 L 4-9 Gainesville 2003 4/12 L	<u>1998</u>	4/17	W	7-1	Columbia
1999 4/23 L 14-15 Gainesville 1999 4/24 W 8-4 Gainesville 1999 4/25 W 5-4 Gainesville 2000 3/17 L 2-5 Columbia 2000 3/18 L 3-7 Columbia 2000 3/19 W 17-8 Columbia 2000 5/20 W 12-4 Hoover, AL 2001 5/11 L 3-6 Gainesville 2001 5/12 W 14-7 Gainesville 2001 5/13 L 4-6 Gainesville 2002 3/22 L 1-2 Columbia 2002 3/23 W 14-5 Columbia 2002 3/24 L 4-6 Columbia 2003 4/11 L 4-9 Gainesville 2003 4/12 L 2-10 Gainesville	<u>1998</u>	4/18	L	2-17	Columbia
1999 4/24 W 8-4 Gainesville 1999 4/25 W 5-4 Gainesville 2000 3/17 L 2-5 Columbia 2000 3/18 L 3-7 Columbia 2000 3/19 W 17-8 Columbia 2000 5/20 W 12-4 Hoover, AL 2001 5/11 L 3-6 Gainesville 2001 5/12 W 14-7 Gainesville 2001 5/13 L 4-6 Gainesville 2002 3/22 L 1-2 Columbia 2002 3/23 W 14-5 Columbia 2002 3/24 L 4-6 Columbia 2003 4/11 L 4-9 Gainesville 2003 4/12 L 2-10 Gainesville 2003 4/13 W 13-4 Gainesville	<u>1998</u>	4/19	L	3-9	Columbia
1999 4/25 W 5-4 Gainesville 2000 3/17 L 2-5 Columbia 2000 3/18 L 3-7 Columbia 2000 3/19 W 17-8 Columbia 2000 5/20 W 12-4 Hoover, AL 2001 5/11 L 3-6 Gainesville 2001 5/12 W 14-7 Gainesville 2001 5/13 L 4-6 Gainesville 2002 3/22 L 1-2 Columbia 2002 3/23 W 14-5 Columbia 2002 3/24 L 4-6 Columbia 2003 4/11 L 4-9 Gainesville 2003 4/12 L 2-10 Gainesville 2003 4/13 W 13-4 Gainesville	<u>1999</u>	4/23	L	14-15	Gainesville
2000 3/17 L 2-5 Columbia 2000 3/18 L 3-7 Columbia 2000 3/19 W 17-8 Columbia 2000 5/20 W 12-4 Hoover, AL 2001 5/11 L 3-6 Gainesville 2001 5/12 W 14-7 Gainesville 2001 5/13 L 4-6 Gainesville 2002 3/22 L 1-2 Columbia 2002 3/23 W 14-5 Columbia 2002 3/24 L 4-6 Columbia 2003 4/11 L 4-9 Gainesville 2003 4/12 L 2-10 Gainesville 2003 4/13 W 13-4 Gainesville	<u>1999</u>	4/24	W	8-4	Gainesville
2000 3/18 L 3-7 Columbia 2000 3/19 W 17-8 Columbia 2000 5/20 W 12-4 Hoover, AL 2001 5/11 L 3-6 Gainesville 2001 5/12 W 14-7 Gainesville 2001 5/13 L 4-6 Gainesville 2002 3/22 L 1-2 Columbia 2002 3/23 W 14-5 Columbia 2002 3/24 L 4-6 Columbia 2003 4/11 L 4-9 Gainesville 2003 4/12 L 2-10 Gainesville 2003 4/13 W 13-4 Gainesville	<u>1999</u>	4/25	W	5-4	Gainesville
2000 3/19 W 17-8 Columbia 2000 5/20 W 12-4 Hoover, AL 2001 5/11 L 3-6 Gainesville 2001 5/12 W 14-7 Gainesville 2001 5/13 L 4-6 Gainesville 2002 3/22 L 1-2 Columbia 2002 3/23 W 14-5 Columbia 2002 3/24 L 4-6 Columbia 2003 4/11 L 4-9 Gainesville 2003 4/12 L 2-10 Gainesville 2003 4/13 W 13-4 Gainesville	2000	3/17	L	2-5	Columbia
2000 5/20 W 12-4 Hoover, AL 2001 5/11 L 3-6 Gainesville 2001 5/12 W 14-7 Gainesville 2001 5/13 L 4-6 Gainesville 2002 3/22 L 1-2 Columbia 2002 3/23 W 14-5 Columbia 2002 3/24 L 4-6 Columbia 2003 4/11 L 4-9 Gainesville 2003 4/12 L 2-10 Gainesville 2003 4/13 W 13-4 Gainesville	2000	3/18	L	3-7	Columbia
2001 5/11 L 3-6 Gainesville 2001 5/12 W 14-7 Gainesville 2001 5/13 L 4-6 Gainesville 2002 3/22 L 1-2 Columbia 2002 3/23 W 14-5 Columbia 2002 3/24 L 4-6 Columbia 2003 4/11 L 4-9 Gainesville 2003 4/12 L 2-10 Gainesville 2003 4/13 W 13-4 Gainesville	2000	3/19	W	17-8	Columbia
2001 5/12 W 14-7 Gainesville 2001 5/13 L 4-6 Gainesville 2002 3/22 L 1-2 Columbia 2002 3/23 W 14-5 Columbia 2002 3/24 L 4-6 Columbia 2003 4/11 L 4-9 Gainesville 2003 4/12 L 2-10 Gainesville 2003 4/13 W 13-4 Gainesville	2000	5/20	W	12-4	Hoover, AL
2001 5/13 L 4-6 Gainesville 2002 3/22 L 1-2 Columbia 2002 3/23 W 14-5 Columbia 2002 3/24 L 4-6 Columbia 2003 4/11 L 4-9 Gainesville 2003 4/12 L 2-10 Gainesville 2003 4/13 W 13-4 Gainesville	2001	5/11	L	3-6	Gainesville
2002 3/22 L 1-2 Columbia 2002 3/23 W 14-5 Columbia 2002 3/24 L 4-6 Columbia 2003 4/11 L 4-9 Gainesville 2003 4/12 L 2-10 Gainesville 2003 4/13 W 13-4 Gainesville	2001	5/12	W	14-7	Gainesville
2002 3/23 W 14-5 Columbia 2002 3/24 L 4-6 Columbia 2003 4/11 L 4-9 Gainesville 2003 4/12 L 2-10 Gainesville 2003 4/13 W 13-4 Gainesville	2001	5/13	L	4-6	Gainesville
2002 3/24 L 4-6 Columbia 2003 4/11 L 4-9 Gainesville 2003 4/12 L 2-10 Gainesville 2003 4/13 W 13-4 Gainesville	2002	3/22	L	1-2	Columbia
2003 4/11 L 4-9 Gainesville 2003 4/12 L 2-10 Gainesville 2003 4/13 W 13-4 Gainesville	2002	3/23	W	14-5	Columbia
2003 4/12 L 2-10 Gainesville 2003 4/13 W 13-4 Gainesville	2002	3/24	L	4-6	Columbia
2003 4/13 W 13-4 Gainesville	2003	4/11	L	4-9	Gainesville
	2003	4/12	L	2-10	Gainesville
2004 4/9 L 4-5 (10) Columbia	2003	4/13	W	13-4	Gainesville
	2004	4/9	L	4-5 (10)	Columbia

2004	4/10	W	9-8	Columbia
2004	4/11	L	6-7 (10)	Columbia
2005	3/25	L	0-2	Gainesville
2005	3/26	W	7-3	Gainesville
2005	3/27	W	6-1	Gainesville
2006	3/24	L	1-4	Columbia
2006	3/25	L	5-6	Columbia
2006	3/26	L	4-21	Columbia
2007	4/6	L	2-12	Gainesville
2007	4/7	W	9-8	Gainesville
2007	4/8	L	6-8 (11)	Gainesville
2007	5/23	L	3-4 (12)	Hoover, AL
2007	5/25	L	3-5	Hoover, AL
2008	5/2	W	9-3	Columbia
2008	5/3	L	5-6	Columbia
2008	5/4	L	6-9	Columbia
2008	5/22	L	3-11	Hoover, AL
2009	4/24	W	9-4	Gainesville
2009	4/25	W	8-3	Gainesville
2009	4/26	W	9-5	Gainesville
2010	5/20	W	3-2	Columbia
2010	5/21	W	5-2	Columbia
2010	5/22	L	6-11	Columbia
2011	3/25	L	2-9	Gainesville
2011	3/26	W	2-1	Gainesville
2011	3/27	L	3-4	Gainesville
2011	6/27	L	1-2 (11)	Omaha, NE
2011	6/28	L	2-5	Omaha, NE
2012	3/22	L	3-9	Columbia
2012	3/23	W	8-2	Columbia
2012	3/24	W	5-4	Columbia
2012	5/25	W	7-2	Hoover, AL
2012	6/16	L	3-7	Omaha, NE
2013	4/11	W	3-2	Gainesville
2013	4/12	W	4-3	Gainesville
2013	4/13	W	14-5	Gainesville
2014	4/11	L	1-4	Columbia
2014	4/12	W	4-3 (13)	Columbia
2014	4/13	W	6-5	Columbia
2014	5/22	W	7-2	Hoover, AL
2015	4/10	W	14-3	Gainesville
2015	4/11	W	12-5	Gainesville
2015	4/12	W	12-2	Gainesville
2016	4/29	W	5-4	Columbia
2016	4/30	L	1-2	Columbia
2017	4/20	W	1-0	Gainesville
2017	4/21	L	2-4	Gainesville
2017	4/22	W	7-5	Gainesville

SOUTH FLORIDA

5001			•	
<u>1969</u>	3/7	W	7-3	Gainesville
1969	3/8	W	4-0	Tampa
1970	3/4	W	5-2	Gainesville
1970	3/10	L	2-8	Tampa
1971	5/4	W	14-6	Tampa
1971	5/5	W	3-2	Gainesville
1972	4/26	L	7-9	Gainesville
1972	5/2	W	1-0	Tampa
1973	4/25	W	10-5	Tampa
1973	4/30	W	8-2	Gainesville
1974	4/24	W	9-6	Gainesville
1974	5/1	L	0-3	Tampa
1975	4/22	W	7-4	Gainesville
1975	4/23	L	4-11	Tampa
1977	3/30	W	11-6	Tampa
1977	4/13	W	8-0	Gainesville
1978	4/14	W	6-4	Gainesville

1978 5/3 W 6-5 Tam 1978 5/7 W 5-2 Tam 1979 3/15 L 3-4 Tam 1979 4/19 W 6-5 Gainesy 1980 4/2 L 6-7 Tam 1980 4/22 W 9-4 Gainesy 1981 3/4 W 13-7 Tam 1981 4/8 W 6-5 Gainesy 1982 3/2 W 6-3 Tam 1982 3/2 W 6-3 Tam 1982 5/28 L 0-8 Coral Gables, 1983 4/13 W 8-5 Gainesy 1984 2/4 W 11-10 Tam 1984 2/24 W 11-3 Gainesy 1985 2/25 W 13-8 Tam 1985 2/25 W 13-8 Tam 1986
1979 3/15 L 3-4 Tam 1979 4/19 W 6-5 Gainesv 1980 4/2 L 6-7 Tam 1980 4/22 W 9-4 Gainesv 1981 3/4 W 13-7 Tam 1981 4/8 W 6-5 Gainesv 1982 3/2 W 6-3 Tam 1982 3/2 W 6-3 Tam 1982 5/28 L 0-8 Coral Gables 1983 4/13 W 8-5 Gainesv 1984 2/4 W 11-10 Tam 1984 2/4 W 11-10 Tam 1984 2/29 L 4-10 Tam 1985 2/25 W 13-8 Tam 1985 2/25 W 13-8 Tam 1986 4/9 W 12-10 Tam 1987
1979 4/19 W 6-5 Gainesv 1980 4/2 L 6-7 Tam 1980 4/22 W 9-4 Gainesv 1981 3/4 W 13-7 Tam 1981 4/8 W 6-5 Gainesv 1982 3/2 W 6-3 Tam 1982 4/13 L 4-6 Gainesv 1982 5/28 L 0-8 Coral Gables 1983 4/13 W 8-5 Gainesv 1984 2/4 W 11-10 Tam 1984 2/4 W 11-10 Tam 1984 2/29 L 4-10 Tam 1985 2/25 W 13-8 Tam 1985 2/25 W 13-8 Tam 1986 4/9 W 12-10 Tam 1987 2/16 L 5-6 Tam 1988
1980 4/2 L 6-7 Tam 1980 4/22 W 9-4 Gainesy 1981 3/4 W 13-7 Tam 1981 4/8 W 6-5 Gainesy 1982 3/2 W 6-3 Tam 1982 4/13 L 4-6 Gainesy 1982 5/28 L 0-8 Coral Gables, 1983 4/13 W 8-5 Gainesy 1984 2/4 W 11-10 Tam 1984 2/4 W 11-10 Tam 1984 4/11 W 10-3 Gainesy 1984 2/29 L 4-10 Tam 1985 2/25 W 13-8 Tam 1985 4/16 W 9-6 Gainesy 1986 4/9 W 12-10 Tam 1987 2/16 L <t>5-6 Tam 198</t>
1980 4/22 W 9-4 Gainesv 1981 3/4 W 13-7 Tam 1981 4/8 W 6-5 Gainesv 1982 3/2 W 6-3 Tam 1982 4/13 L 4-6 Gainesv 1983 4/13 W 8-5 Gainesv 1984 2/4 W 11-10 Tam 1984 4/11 W 10-3 Gainesv 1984 2/29 L 4-10 Tam 1985 2/25 W 13-8 Tam 1985 4/16 W 9-6 Gainesv 1986 4/9 W 12-10 Tam 1987 2/16 L 5-6 Tam 1987 2/16 L 5-6 Tam 1988 2/24 W 7-0 Gainesv 1988 2/24 W 7-0 Gainesv 1989
1981 3/4 W 13-7 Tam 1981 4/8 W 6-5 Gainesv 1982 3/2 W 6-3 Tam 1982 4/13 L 4-6 Gainesv 1983 4/13 W 8-5 Gainesv 1984 2/4 W 11-10 Tam 1984 4/11 W 10-3 Gainesv 1984 2/29 L 4-10 Tam 1985 2/25 W 13-8 Tam 1986 4/9 W 12-10 Tam 1986 4/9 W 12-10 Tam 1987 2/16 L 5-6 Tam 1987 4/8 W 10-2 Gainesv 1988 2/24 W 7-0 Gainesv 1988 4/6 L 4-6 Tam 1989 4/19 W 7-3 Tam 1990
1981 4/8 W 6-5 Gainesv 1982 3/2 W 6-3 Tam 1982 4/13 L 4-6 Gainesv 1983 4/13 W 8-5 Gainesv 1984 2/4 W 11-10 Tam 1984 2/2 W 11-10 Tam 1984 2/29 L 4-10 Tam 1985 2/25 W 13-8 Tam 1985 4/16 W 9-6 Gainesv 1986 4/9 W 12-10 Tam 1987 2/16 L 5-6 Tam 1987 2/16 L 5-6 Tam 1987 4/8 W 10-2 Gainesv 1988 2/24 W 7-0 Gainesv 1988 4/6 L 4-6 Tam 1989 4/19 W 7-3 Tam 1990
1982 3/2 W 6-3 Tam 1982 4/13 L 4-6 Gainesv 1982 5/28 L 0-8 Coral Gables, 1983 4/13 W 8-5 Gainesv 1984 2/4 W 11-10 Tam 1984 4/11 W 10-3 Gainesv 1984 2/29 L 4-10 Tam 1985 2/25 W 13-8 Tam 1985 4/16 W 9-6 Gainesv 1986 4/9 W 12-10 Tam 1986 4/9 W 12-10 Tam 1987 2/16 L 5-6 Tam 1987 2/16 L 5-6 Tam 1987 4/8 W 10-2 Gainesv 1988 2/24 W 7-0 Gainesv 1988 4/6 L 4-6 Tam 1
1982 4/13 L 4-6 Gainesv 1982 5/28 L 0-8 Coral Gables, 1983 4/13 W 8-5 Gainesv 1984 2/4 W 11-10 Tam 1984 4/11 W 10-3 Gainesv 1984 2/29 L 4-10 Tam 1985 2/25 W 13-8 Tam 1985 4/16 W 9-6 Gainesv 1986 4/9 W 12-10 Tam 1987 2/16 L 5-6 Tam 1987 2/16 L 5-6 Tam 1987 4/8 W 10-2 Gainesv 1988 2/24 W 7-0 Gainesv 1988 4/6 L 4-6 Tam 1989 4/19 W 7-3 Tam 1990 2/16 L 2-3 Tam 1
1982 4/13 L 4-6 Gainesv 1982 5/28 L 0-8 Coral Gables, 1983 4/13 W 8-5 Gainesv 1984 2/4 W 11-10 Tam 1984 4/11 W 10-3 Gainesv 1984 2/29 L 4-10 Tam 1985 2/25 W 13-8 Tam 1985 4/16 W 9-6 Gainesv 1986 4/9 W 12-10 Tam 1987 2/16 L 5-6 Tam 1987 2/16 L 5-6 Tam 1987 4/8 W 10-2 Gainesv 1988 2/24 W 7-0 Gainesv 1988 4/6 L 4-6 Tam 1989 4/19 W 7-3 Tam 1990 2/16 L 2-3 Tam 1
1982 5/28 L 0-8 Coral Gables, 1983 4/13 W 8-5 Gainesv 1984 2/4 W 11-10 Tam 1984 2/29 L 4-10 Tam 1985 2/25 W 13-8 Tam 1985 4/16 W 9-6 Gainesv 1986 4/9 W 12-10 Tam 1986 4/23 L 8-13 Gainesv 1987 2/16 L 5-6 Tam 1987 4/8 W 10-2 Gainesv 1988 2/24 W 7-0 Gainesv 1988 4/6 L 4-6 Tam 1989 2/22 L 3-16 Tam 1990 2/16 L 2-3 Tam 1990 2/16 L 2-3 Tam 1990 2/17 W 2-1 St. Petersburg,
1983 4/13 W 8-5 Gainesv 1984 2/4 W 11-10 Tam 1984 4/11 W 10-3 Gainesv 1984 2/29 L 4-10 Tam 1985 2/25 W 13-8 Tam 1985 4/16 W 9-6 Gainesv 1986 4/9 W 12-10 Tam 1986 4/23 L 8-13 Gainesv 1987 2/16 L 5-6 Tam 1987 4/8 W 10-2 Gainesv 1988 2/24 W 7-0 Gainesv 1988 4/6 L 4-6 Tam 1989 2/22 L 3-16 Tam 1990 2/16 L 2-3 Tam 1990 2/18 W 6-2 Gainesv 1990 2/17 W 2-1 St. Petersburg,
1984 2/4 W 11-10 Tam 1984 4/11 W 10-3 Gainesv 1984 2/29 L 4-10 Tam 1985 2/25 W 13-8 Tam 1985 4/16 W 9-6 Gainesv 1986 4/9 W 12-10 Tam 1986 4/23 L 8-13 Gainesv 1987 2/16 L 5-6 Tam 1987 4/8 W 10-2 Gainesv 1988 2/24 W 7-0 Gainesv 1988 4/6 L 4-6 Tam 1989 2/22 L 3-16 Tam 1990 2/16 L 2-3 Tam 1990 2/16 L 2-3 Tam 1990 2/17 W 2-1 St. Petersburg, 1991 3/13 L 6-10 Tam
1984 4/11 W 10-3 Gainesv 1984 2/29 L 4-10 Tam 1985 2/25 W 13-8 Tam 1985 4/16 W 9-6 Gainesv 1986 4/9 W 12-10 Tam 1986 4/23 L 8-13 Gainesv 1987 2/16 L 5-6 Tam 1987 4/8 W 10-2 Gainesv 1988 2/24 W 7-0 Gainesv 1988 4/6 L 4-6 Tam 1989 2/22 L 3-16 Tam 1990 2/16 L 2-3 Tam 1990 2/18 W 6-2 Gainesv 1990 2/17 W 2-1 St. Petersburg, 1991 3/13 L 6-10 Tam 1991 5/1 W 5-4 Gainesv
1984 2/29 L 4-10 Tam 1985 2/25 W 13-8 Tam 1985 4/16 W 9-6 Gainesv 1986 4/9 W 12-10 Tam 1986 4/23 L 8-13 Gainesv 1987 2/16 L 5-6 Tam 1987 4/8 W 10-2 Gainesv 1988 2/24 W 7-0 Gainesv 1988 4/6 L 4-6 Tam 1989 2/22 L 3-16 Tam 1990 2/16 L 2-3 Tam 1990 2/16 L 2-3 Tam 1990 2/17 W 2-1 St. Petersburg, 1991 3/13 L 6-10 Tam 1991 5/1 W 5-4 Gainesv 1992 3/14 L 3-5 Gainesv
1985 2/25 W 13-8 Tam 1985 4/16 W 9-6 Gainesv 1986 4/9 W 12-10 Tam 1986 4/23 L 8-13 Gainesv 1987 2/16 L 5-6 Tam 1987 4/8 W 10-2 Gainesv 1988 2/24 W 7-0 Gainesv 1988 4/6 L 4-6 Tam 1989 2/22 L 3-16 Tam 1990 2/16 L 2-3 Tam 1990 2/18 W 6-2 Gainesv 1990 2/17 W 2-1 St. Petersburg, 1991 3/13 L 6-10 Tam 1991 5/1 W 5-4 Gainesv 1992 3/14 L 3-5 Gainesv
1985 4/16 W 9-6 Gainesv 1986 4/9 W 12-10 Tam 1986 4/23 L 8-13 Gainesv 1987 2/16 L 5-6 Tam 1987 4/8 W 10-2 Gainesv 1988 2/24 W 7-0 Gainesv 1989 2/22 L 3-16 Tam 1989 2/12 L 3-16 Tam 1990 2/16 L 2-3 Tam 1990 2/18 W 6-2 Gainesv 1991 3/13 L 6-10 Tam 1991 5/1 W 5-4 Gainesv 1992 3/14 L 3-5 Gainesv
1986 4/9 W 12-10 Tam 1986 4/23 L 8-13 Gainesv 1987 2/16 L 5-6 Tam 1987 4/8 W 10-2 Gainesv 1988 2/24 W 7-0 Gainesv 1988 4/6 L 4-6 Tam 1989 2/22 L 3-16 Tam 1990 2/16 L 2-3 Tam 1990 2/18 W 6-2 Gainesv 1990 2/17 W 2-1 St. Petersburg, 1991 3/13 L 6-10 Tam 1991 5/1 W 5-4 Gainesv 1992 3/14 L 3-5 Gainesv
1986 4/23 L 8-13 Gainesv 1987 2/16 L 5-6 Tam 1987 4/8 W 10-2 Gainesv 1988 2/24 W 7-0 Gainesv 1988 4/6 L 4-6 Tam 1989 2/22 L 3-16 Tam 1989 4/19 W 7-3 Tam 1990 2/16 L 2-3 Tam 1990 2/18 W 6-2 Gainesv 1990 2/17 W 2-1 St. Petersburg, 1991 3/13 L 6-10 Tam 1991 5/1 W 5-4 Gainesv 1992 3/14 L 3-5 Gainesv
1987 Z/16 L 5-6 Tam 1987 4/8 W 10-2 Gainesv 1988 2/24 W 7-0 Gainesv 1988 4/6 L 4-6 Tam 1989 2/22 L 3-16 Tam 1989 4/19 W 7-3 Tam 1990 2/16 L 2-3 Tam 1990 2/18 W 6-2 Gainesv 1990 2/17 W 2-1 St. Petersburg, 1991 3/13 L 6-10 Tam 1991 5/1 W 5-4 Gainesv 1992 3/14 L 3-5 Gainesv
1987 4/8 W 10-2 Gainesv 1988 2/24 W 7-0 Gainesv 1988 4/6 L 4-6 Tam 1989 2/22 L 3-16 Tam 1989 4/19 W 7-3 Tam 1990 2/16 L 2-3 Tam 1990 2/18 W 6-2 Gainesv 1990 2/17 W 2-1 St. Petersburg, 1991 3/13 L 6-10 Tam 1991 5/1 W 5-4 Gainesv 1992 3/14 L 3-5 Gainesv
1988 2/24 W 7-0 Gainesv 1988 4/6 L 4-6 Tam 1989 2/22 L 3-16 Tam 1989 4/19 W 7-3 Tam 1990 2/16 L 2-3 Tam 1990 2/18 W 6-2 Gainesv 1990 2/17 W 2-1 St. Petersburg, 1991 3/13 L 6-10 Tam 1991 5/1 W 5-4 Gainesv 1992 3/14 L 3-5 Gainesv
1988 2/24 W 7-0 Gainesv 1988 4/6 L 4-6 Tam 1989 2/22 L 3-16 Tam 1989 4/19 W 7-3 Tam 1990 2/16 L 2-3 Tam 1990 2/18 W 6-2 Gainesv 1990 2/17 W 2-1 St. Petersburg, 1991 3/13 L 6-10 Tam 1991 5/1 W 5-4 Gainesv 1992 3/14 L 3-5 Gainesv
1988 4/6 L 4-6 Tam 1989 2/22 L 3-16 Tam 1989 4/19 W 7-3 Tam 1990 2/16 L 2-3 Tam 1990 2/18 W 6-2 Gainesv 1990 2/17 W 2-1 St. Petersburg, 1991 3/13 L 6-10 Tam 1991 5/1 W 5-4 Gainesv 1992 3/14 L 3-5 Gainesv
1989 2/22 L 3-16 Tam 1989 4/19 W 7-3 Tam 1990 2/16 L 2-3 Tam 1990 2/18 W 6-2 Gainesv 1990 2/17 W 2-1 St. Petersburg, 1991 3/13 L 6-10 Tam 1991 5/1 W 5-4 Gainesv 1992 3/14 L 3-5 Gainesv
1989 4/19 W 7-3 Tam 1990 2/16 L 2-3 Tam 1990 2/18 W 6-2 Gainesv 1990 2/17 W 2-1 St. Petersburg, 1991 3/13 L 6-10 Tam 1991 5/1 W 5-4 Gainesv 1992 3/14 L 3-5 Gainesv
1990 2/16 L 2-3 Tam 1990 2/18 W 6-2 Gainesv 1990 2/17 W 2-1 St. Petersburg, 1991 3/13 L 6-10 Tam 1991 5/1 W 5-4 Gainesv 1992 3/14 L 3-5 Gainesv
1990 2/18 W 6-2 Gainesv 1990 2/17 W 2-1 St. Petersburg, 1991 3/13 L 6-10 Tam 1991 5/1 W 5-4 Gainesv 1992 3/14 L 3-5 Gainesv
1990 2/17 W 2-1 St. Petersburg. 1991 3/13 L 6-10 Tam 1991 5/1 W 5-4 Gainesv 1992 3/14 L 3-5 Gainesv
1991 3/13 L 6-10 Tam 1991 5/1 W 5-4 Gainesv 1992 3/14 L 3-5 Gainesv
<u>1991 5/1 W 5-4 Gainesv</u> <u>1992 3/14 L 3-5 Gainesv</u>
1992 3/14 L 3-5 Gainesv
1992 3/15 W 2-1 Tam
1993 2/23 L 2-9 Tam
1993 3/21 W 5-1 Gainesv
1994 3/19 L 1-2 Tam
1995 3/1 W 9-1 Tam
1995 5/9 L 4-7 Gainesv
<u>1996 5/25 W 6-4 (13) Gainesv</u>
<u>1997 5/7 W 17-7 Gainesv</u>
<u>1999 5/5 L 7-11 Gainesv</u>
2000 5/9 W 10-5 Gainesv
2001 5/9 W 5-4 Gainesv
2002 5/7 W 10-9 Gainesv
2003 2/25 W 13-12 (14) Gainesv
2005 5/10 L 7-8 Gainesv
2005 5/11 L 5-11 Tam
•
2007 2/27 W 10-5 Tam
2008 5/13 W 12-2 Gainesv
2009 4/22 W 5-4 (10) Gainesv
<u>2010 2/19 W 6-2 Gainesv</u>
2010 2/20 W 9-1 Gainesv
2010 2/21 W 7-6 (10) Gainesv
2010 4/21 W 18-8 Tam
2011 2/18 W 7-2 Gainesv
2011 2/19 W 4-1 Gainesv
2011 2/20 W 5-0 Gainesv
2011 3/9 W 8-1 Tam
2012 4/24 L 3-5 Gainesv
2013 4/23 W 12-1 Gainesv
2014 5/13 W 8-2 Gainesv
<u>2015 2/18 W 13-3 Tam</u>
2015 5/5 W 5-1 Gainesv
204E E (20 III 0 2
2015 5/30 W 8-2 Gainesv
<u>2015 5/30 W 8-2 Gainesv</u> <u>2016 5/10 W 11-4 Gainesv</u>
2016 5/10 W 11-4 Gainesv

STONY BROOK

<u>1982</u>	4/7	W	22-0	Gainesville
2015	2/27	W	1-0	Gainesville
2015	2/28	W	14-3	Gainesville
2015	3/1	W	6-2	Gainesville

TENN	NESSEE			
1916	4/21	L	2-10	Gainesville
1916	4/22	W	6-5	Gainesville
1916	4/22	W	2-1	Gainesville
1951		L	6-12	Gainesville
1951		W	15-3	Gainesville
1951		L	3-5	Knoxville
1951		L	2-5	Knoxville
1952		W	10-5	Knoxville
1952		W	7-6	Gainesville
1952		W	8-7	Gainesville
1952		W	15-1	Knoxville
1953		W	4-1	Knoxville
1953		W	6-4	Knoxville
1954		W	4-3	Gainesville
1954		1	1-6	Gainesville
1954		W	9-6	Knoxville
1954		W	7-4	Knoxville
1955		1	1-5	Knoxville
1955		W	7-5	Knoxville
1955		L	0-2	Gainesville
1955		W	9-3	Gainesville
1956		W	3-1	Knoxville
1956		W	7-6	Knoxville
1956		W	7-2	Knoxville
1957		W	5-0	Gainesville
1957		W	5-1	Gainesville
1957		W	7-6	Gainesville
1958		W	12-7	Knoxville
1958		W	15-6	Knoxville
1959		W	16-0	Gainesville
1959		W	8-2	Gainesville
1960		W	28-9	Knoxville
1960			1-2	Knoxville
1961		L	1-2	Gainesville
1961		W	7-1	Gainesville
1962		W	8-2	Knoxville
1962		W	8-3	Knoxville
1963		W	5-1	Gainesville
1963		W	12-3	Gainesville
1964		L	3-13	Knoxville
1964		W	12-8	Knoxville
1965		W	4-7	Gainesville
1965		W	10-2	Gainesville
1966		W	2-0	Knoxville
1967	5/5	W	8-6	Gainesville
1967	5/5	W	10-1	Gainesville
1967	5/6	W	1-0	Gainesville
1968	5/10	W	5-0	Knoxville
1968	5/11	W	6-1	Knoxville
1969	3/31	L	1-4	Gainesville
1969	3/31	W	5-0	Gainesville
1969	4/1	L	2-6	Gainesville
1970	5/8	L	3-7	Knoxville
1970	5/8	W	7-0	Knoxville
1970	5/9	L	0-5	Knoxville
1971	4/30	L	9-12	Gainesville
1971	4/30	L	2-3	Gainesville
1971	5/1	L	5-7	Gainesville
1972	4/28	L	0-2	Knoxville
1972	4/28			Knoxville
13/2	4/20	vV	υ- <u>ጋ</u>	VIIOXVIIIA

1972	4/29	W	4-2	Knoxville
<u>1973</u>	4/27	W	2-0	Gainesville
1973	4/27	W	7-3	Gainesville
<u>1973</u>	4/28	W	15-4	Gainesville
1974	3/20	W	8-7	Gainesville
1974	3/21	W	7-3	Gainesville
1974	4/26	W	5-0	Knoxville
1974	4/26	L	3-8	Knoxville
1974	4/27	L	5-13	Knoxville
1975	4/25	W	5-2	Gainesville
1975	4/25	L	3-5	Gainesville
1975	4/26	W	9-4	Gainesville
1976	4/3	L	1-10	Knoxville
1976	4/3	L	2-3	Knoxville
<u>1976</u>	4/4	L	3-8	Knoxville
<u>1976</u>	4/23	W	5-2 3-2	Gainesville
1976 1070	4/23	W_ L		Gainesville
<u>1976</u> <u>1977</u>	4/24 3/19	L	3-16 4-7	Gainesville Gainesville
1977	3/19	W		Gainesville
1977	3/20	L	8-11	Gainesville
1977	4/8	L	1-2	Knoxville
1977	4/8	W	14-9	Knoxville
1977	4/9	L	7-8	Knoxville
1978	3/23	W	4-1	Gainesville
1978	3/23	W	5-1	Gainesville
1978	3/24	W	8-1	Gainesville
1978	4/7	W	4-3	Knoxville
1978	4/7	W	7-5	Knoxville
1978	4/8	L	2-4	Knoxville
1979	3/31	W	6-0	Gainesville
1979	3/31	W	13-1	Gainesville
1979	4/1	W	2-1	Gainesville
1979	5/1	L	4-5	Knoxville
1979	5/1	L	2-9	Knoxville
1979	5/2	L	4-7	Knoxville
<u>1980</u>	4/4	W	6-1	Knoxville
1980	4/4	W	9-8	Knoxville
<u>1980</u>	4/5	W	12-11	Knoxville
<u>1980</u>	5/3	W	8-3	Gainesville
<u>1980</u>	5/3	W	2-0	Gainesville
1980	5/4	L	6-8	Gainesville
<u>1981</u>	4/4	W	11-4	Gainesville
1981	4/4	W	12-1	Gainesville
<u>1981</u>	4/5	W	8-4	Gainesville
1981	4/21	L	9-11	Knoxville
1981	4/22	L	0-4	Knoxville
1981	4/22	W	10-7	Knoxville
<u>1982</u>	4/3	L	5-6	Knoxville
1982	4/3	W	4-2	Knoxville
1982	4/4	W	8-1	Knoxville
<u>1982</u> <u>1982</u>	5/8 5/8	L	<u>12-2</u> 2-3	Gainesville Gainesville
1982	5/9	W	6-4	Gainesville
1982	5/16	L	7-10	Gainesville
1982	5/17	W	9-3	Gainesville
1983	3/26	W	3-2	Gainesville
1983	3/26	W	3-0	Gainesville
1983	4/30	L	0-1	Knoxville
1983	4/30	L	3-4	Knoxville
1983	5/1	W	9-4	Knoxville
1984	3/3	W	3-1	Knoxville
1984	3/3	W	6-0	Knoxville
1984	3/4	L		Knoxville
1984	4/7	W		Gainesville
1984	4/7	W	2-0	Gainesville
1984	4/8	L	3-4	Gainesville
1984	5/12	W	10-2	Gainesville

1984	5/13	L	2-3	Gainesville
1984	5/14	W	3-1	Gainesville
1985	3/30	W	5-1	Knoxville
1985	3/30	L	7-11	Knoxville
1985	5/4	W	2-1	Gainesville
1985	5/4	W	4-1	Gainesville
1985	5/5	L	6-9	Gainesville
1986	3/15	W	4-1	Gainesville
1986	3/15	L	3-4 (10)	Gainesville
1986	3/16	L	4-6	Gainesville
1987	3/21	W	7-0	Knoxville
1987	3/21	W	9-1	Knoxville
1987	3/22	W	17-11	Knoxville
1988	3/26	W	13-3	Gainesville
1988	3/26	W	7-5	Gainesville
1988	3/27	W	8-5	Gainesville
1989	3/25	W	9-3	Knoxville
1989	3/25	W	7-1	Knoxville
1989	3/26	W	6-2	Knoxville
1990	4/28	1	6-8	Gainesville
		W	4-1	
1990	4/28 4/29		8-7 (10)	Gainesville
1990		W	()	Gainesville
<u>1991</u>	4/27	W	13-3	Knoxville
1991	4/27	L	2-3	Knoxville
1991	4/28	W	2-1	Knoxville
1992	5/9	W	11-5	Knoxville
1992	5/9	W	4-2 (8)	Knoxville
1992	5/10	W	8-3	Knoxville
<u>1993</u>	5/15	L	1-11	Gainesville
<u>1993</u>	5/15	W	10-3	Gainesville
<u>1993</u>	5/16	L	3-12	Gainesville
1994	5/13	L	9-12	Knoxville
1994	5/14	L	4-10	Knoxville
1994	5/15	L	1-6	Knoxville
1995	5/12	W	13-8	Gainesville
1995	5/13	L	4-6	Gainesville
1995	5/14	L	2-9	Gainesville
1996	5/10	L	4-5	Knoxville
1996	5/11	W	9-3	Knoxville
1996	5/12	L	3-4	Knoxville
1997	5/9	W	8-5	Gainesville
1997	5/10	L	2-9	Gainesville
1997	5/11	W	9-4	Gainesville
1997	5/15	W	7-6 (10)	Columbus, GA
1998	3/27	W	14-6	Knoxville
1998	3/28	L	4-7	Knoxville
1998	3/29	W	17-5	Knoxville
1999	3/19	W	14-2	Gainesville
1999	3/20	W	9-8 (13)	Gainesville
1999	3/21	W	18-2	Gainesville
2000	4/21	L	4-5	Knoxville
2000	4/22	W	8-5	Knoxville
2000		W	10-9	
	4/23			Knoxville
2001	3/9	<u>L</u>	3-7 6-12	Gainesville
2001	3/10			Gainesville
2001	3/11	L	2-8	Gainesville
2001	5/17	W	9-3	Hoover, AL
2002	4/12	W	15-1	Knoxville
2002	4/13	W	8-5 (10)	Knoxville
2002	4/14	L	5-6	Knoxville
2003	3/28	W	5-3	Gainesville
2003	3/29	W	5-1	Gainesville
2003	2/20	W	7-5	Gainesville
	3/30			
2004	5/21	L	4-5	Knoxville
2004 2004		L	7-9	Knoxville
	5/21	L		
2004	5/21 5/22	L	7-9	Knoxville

2005	5/1	L	2-7	Gainesville
2005	6/17	W	6-4	Knoxville
2006	4/14	L	2-4	Knoxville
2006	4/15	L	1-2	Knoxville
2006	4/16	W	15-4	Knoxville
2007	5/17	L	5-6	Gainesville
2007	5/18	W	20-2	Gainesville
2007	5/19	L	7-11	Gainesville
2008	4/5	L	4-5	Knoxville
2008	4/5	L	6-12	Knoxville
2008	4/6	W	7-2 (7)	Knoxville
2009	3/20	W	3-2	Gainesville
2009	3/21	W	10-2	Gainesville
2009	3/22	W	7-5	Gainesville
2010	4/9	W	4-2	Knoxville
2010	4/10	L	4-12	Knoxville
2010	4/11	W	9-1	Knoxville
2011	4/1	W	3-0	Gainesville
2011	4/2	W	11-2	Gainesville
2011	4/3	W	9-1	Gainesville
2012	4/13	W	3-1	Knoxville
2012	4/14	L	4-5	Knoxville
2012	4/15	W	8-1	Knoxville
2013	4/26	W	7-2	Gainesville
2013	4/27	W	3-2 (10)	Gainesville
2013	4/28	L	2-4	Gainesville
2014	5/15	W	6-5 (11)	Knoxville
2014	5/16	W	4-2	Knoxville
2014	5/17	L	5-7	Knoxville
2015	3/13	L	3-6	Gainesville
2015	3/14	W	8-3	Gainesville
2015	3/15	W	9-4	Gainesville
2016	5/6	W	7-2	Knoxville
2016	5/7	L	2-5	Knoxville
2016	5/8	W	9-3	Knoxville
2017	4/7	L	6-7 (10)	Gainesville
2017	4/8	L	2-3 (10)	Gainesville
2017	4/9	W	5-4	Gainesville

TEXAS A&M

		•		
Gainesville	5-6	L	5/23	1992
Gainesville	0-4	L	3/3	2006
Gainesville	4-1	W	3/4	2006
Gainesville	0-1	L	3/5	2006
College Station	1-7	L	3/9	2007
College Station	5-13	L	3/10	2007
College Station	1-6	L	3/11	2007
Hoover, AL	3-6	L	5/21	2013
College Station	5-3 (11)	W	3/21	2014
College Station	4-5	L	3/22	2014
College Station	3-4 (11)	L	3/23	2014
Gainesville	7-4	W	4/1	2016
Gainesville	7-2	W	4/2	2016
Gainesville	10-7	W	4/3	2016
Hoover, AL	5-12	L	5/29	2016

VANDERBILT

Nastiville	5-2	VV	4/8	1927
Nashville	5-4	W	5/7	<u>1937</u>
Nashville	2-4	L	5/8	1937
Gainesville	10-1	W		1960
Gainesville	7-2	W		<u>1960</u>
Nashville	7-5	W		1961
Nashville	6-0	W		1961
Gainesville	11-0	W		1962
Gainesville	5-1	W		1962

0PP	ONEN	TS)		
<u>1963</u>		W	9-2	Nashville
1963		W	9-2	Nashville
1964		W	4-0	Gainesville
1964		W	6-4	Gainesville
1966		W	5-0	Gainesville
1966		W	16-0	Gainesville
1967	4/24	W	6-5	Nashville
1967	4/25	W	9-2	Nashville
1967	4/26	W	19-4	Nashville
1968	3/25	W	16-0	Gainesville
1968	3/26	W	3-0	Gainesville
1968	3/27	W	10-2	Gainesville
1969	5/9	W	6-2	Nashville
1969	5/9	W	14-5	Nashville
1969	5/10	W	15-5	Nashville
1970	3/27	W	2-0	Gainesville
1970	3/27	L	1-4	Gainesville
1970	3/28	W	2-0	Gainesville
1971	5/7	L	3-4	Nashville
1971	5/7	L	0-3	Nashville
1971	5/8	L	2-13	Nashville
1972	5/5	L	1-2	Gainesville
1972	5/5	W	3-0	Gainesville
1972	5/6	L	0-4	Gainesville
1973	5/4	L	0-7	Nashville
1973	5/4	L	1-4	Nashville
1973	5/5	L	5-8	Nashville
1974	3/8	W	4-0	Gainesville
1974	3/8	L	0-1	Gainesville
1974	3/9	L	3-8	Gainesville
1975	5/9	L	1-5	<u>Nashville</u>
<u>1975</u>	5/9	L	1-4	Nashville
1975	5/10	W	6-2	Nashville
<u>1976</u>	3/6	L	5-10	Gainesville
<u>1976</u>	3/6	L	3-5	Gainesville
1976	3/7	W	7-6	Gainesville
<u>1976</u>	5/1	L	3-6	<u>Nashville</u>
<u>1976</u>	5/1 5/2	W	4-2 4-5	<u>Nashville</u>
<u>1976</u>		L	7-2	<u>Nashville</u>
<u>1977</u> 1977	3/12	W		Gainesville
	3/12			<u>Gainesville</u> Gainesville
<u>1977</u> 1977	3/13 4/30	W	11-5 6-5	Nashville
<u>1977</u> <u>1977</u>	4/30	L	2-5	Nashville Nashville
1977	5/1	L	4-7	Nashville
1978	3/10	W	3-1	Gainesville
1978	3/10	W	3-1	Gainesville
1978	3/11	W	8-3	Gainesville
1978	4/11	L	1-2	Nashville
1978	4/11	W	17-3	Nashville
1978	4/12	W	6-0	Nashville
1979	4/6	W	9-2	Gainesville
1979	4/6	W	6-5	Gainesville
1979	4/7	L	4-9	Gainesville
<u>1979</u>	4/27	L	6-7	Nashville
1979	4/27	W	15-2	<u>Nashville</u>
<u>1979</u>	4/28	W	5-4	Nashville
<u>1980</u>	3/15	L	3-6	Nashville
<u>1980</u>	3/15	L	4-6	Nashville
<u>1980</u>	3/16	L	5-10	<u>Nashville</u>
1980	4/12	W	3-2	Gainesville
1980	4/12	W	6-5	Gainesville
1980	4/13	_L_	7-13	Gainesville
<u>1980</u>	5/11	L	7-11	Gainesville
1981	3/28	W L	17-2 7-11	<u>Nashville</u> Nashville
1981				Machvilla
1981	3/28 3/29	W	11-9	Nashville

1981 4/25 W 7-6

1981	4/25	W	2-1	Gainesville
1981	4/26	W	11-2	Gainesville
1982	3/20	W	4-1	Nashville
1982	3/20	W	25-8	<u>Nashville</u>
1982	3/21	Ţ	13-13	Nashville
1982	4/24	L	4-5	Gainesville
1982	4/24	W	4-3	Gainesville
1982	4/25	W	7-3	Gainesville
1983	3/12	W	2-1	Gainesville
1983	3/12	W	3-1	Gainesville
1983	3/13	L	6-8	Gainesville
1983	4/16	W	5-4	Nashville
1983	4/16	W	10-0	Nashville
1983	4/17	W	14-3	Nashville
1984	3/10	W	8-4	Gainesville
1984	3/10	W	9-2 (10)	Gainesville
1984	3/12	W	7-4	Gainesville
1984	4/14	W	4-1	Nashville
1984	4/14	W	17-6	Nashville
1984	4/15	L	9-10	Nashville
1985	3/23	W	3-2	Gainesville
1985	3/23	W	5-4	Gainesville
1985	3/24	W	21-5	Gainesville
1985	4/27	L	0-4	Nashville
1985	4/28	L	1-6	Nashville
1986	5/3	W	4-2	Gainesville
1986	5/3	W	3-2	Gainesville
1986	5/4	W	11-0	Gainesville
1987	5/9	W	11-5	Nashville
1987	5/9	W	9-2	Nashville
1987	5/10	W	8-6	<u>Nashville</u>
1988	5/7	W	3-1	Gainesville
1988	5/7	W	1-0 (10)	Gainesville
<u>1988</u>	5/8	W	8-7 (12)	Gainesville
1989	5/6	W	8-4	<u>Nashville</u>
1989	5/6	W	14-7	<u>Nashville</u>
1989	5/7	W	9-3	<u>Nashville</u>
1990	3/24	W	7-5	Gainesville
1990	3/24	L	8-10	Gainesville
<u>1990</u>	3/25	W	13-9	Gainesville
1991	3/23	W	15-8	<u>Nashville</u>
1991	3/23	W	8-2	<u>Nashville</u>
1991	3/24	L	4-5	<u>Nashville</u>
1992	4/11	W	11-10	<u>Nashville</u>
1992	4/11	L	4-5 (8)	Nashville
1992	4/12	L	4-6	Nashville
1993	4/17	W	12-1	Gainesville
1993	4/17		6-0	Gainesville
1993	4/18	L		Gainesville
1994	4/16	W	6-5	<u>Nashville</u>
1994	4/16	W		
<u>1994</u>	4/17	L	2-14	<u>Nashville</u>
1994	5/20	L	7-15	Lexington, KY
1995	4/14	W	3-0	Gainesville
1995	4/15	W	9-8	Gainesville
1995	4/16	W	10-1	Gainesville
1995	5/19	L	2-4	Knoxville, TN
1996	4/12	L	6-8	Gainesville
1996	4/13	W	9-3	Gainesville
1996	4/14	L	11-14	Gainesville
<u>1997</u>	4/11	L	7-12	Nashville
1997	4/12	L	9-14	Nashville
1997	4/13	L	6-12	Nashville
<u>1998</u>	3/20	W	12-1	Gainesville
1998	3/21	W	8-1	Gainesville
1998	3/22	W	6-1	Gainesville
<u>1999</u>	4/30	W	5-4	Nashville
1999	5/1	W	17-6	Nashville

1999 5/2 W 10-7	1000	F (2		40.7	
2000 4/1 W 5-2 Gainesville 2000 4/2 W 10-6 Gainesville 2001 3/30 W 9-6 (10) Nashville 2001 3/31 W 1-0 Nashville 2001 4/1 W 9-5 Nashville 2002 4/20 W 8-7 Gainesville 2002 4/21 W 7-3 Gainesville 2003 4/4 L 1-2 Nashville 2003 4/6 L 1-4 Nashville 2004 4/23 W 5-3 Gainesville 2004 4/24 W 4-2 Gainesville 2004 4/25 W 3-2 (10) Gainesville 2004 4/25 W 3-2 (10) Gainesville 2004 5/27 L 0-3 Hoover, AL 2004 5/27 L 0-3 Hoover, AL 2005 5/20	1999	5/2	W	10-7	Nashville
2000					
2001 3/30 W 9-6 (10) Nashville 2001 3/31 W 1-0 Nashville 2001 4/1 W 9-5 Nashville 2002 4/20 W 8-7 Gainesville 2002 4/21 W 7-3 Gainesville 2003 4/4 L 1-2 Nashville 2003 4/5 L 2-4 Nashville 2004 4/23 W 5-3 Gainesville 2004 4/24 W 4-2 Gainesville 2004 4/25 W 3-2 (10) Gainesville 2004 4/27 L 5-6 (12) Hoover, AL 2004 5/27 L 0-3 Hoover, AL 2004 5/27 L 0-3 Nashville 2005 5/20 W 5-4 Nashville 2005 5/21 W 2-1 (13) Nashville 2005 5/22					
2001 3/31 W 1-0 Nashville 2001 4/1 W 9-5 Nashville 2002 4/19 W 13-7 Gainesville 2002 4/20 W 8-7 Gainesville 2002 4/21 W 7-3 Gainesville 2003 4/4 L 1-2 Nashville 2004 4/23 W 5-3 Gainesville 2004 4/24 W 4-2 Gainesville 2004 4/25 W 3-2 (10) Gainesville 2004 5/27 L 0-3 Hoover, AL 2004 5/27 L 0-3 Hoover, AL 2005 5/20 W 5-4 Nashville 2005 5/20 W 5-4 Nashville 2005 5/22 W 6-3 Nashville 2006 4/1 W 6-4 Gainesville 2007 4/27 L					
2001 4/11 W 9-5 Nashville 2002 4/19 W 13-7 Gainesville 2002 4/20 W 8-7 Gainesville 2002 4/21 W 7-3 Gainesville 2003 4/4 L 1-2 Nashville 2003 4/6 L 1-4 Nashville 2004 4/23 W 5-3 Gainesville 2004 4/24 W 4-2 Gainesville 2004 5/27 L 0-3 Hoover, AL 2004 5/29 L 5-6 (12) Hoover, AL 2005 5/20 W 5-4 Nashville 2005 5/21 W 2-1 (13) Nashville 2005 5/22 W 6-3 Nashville 2006 3/31 L 0-6 Gainesville 2007 4/27 L 1-10 Nashville 2007 4/27 L <td></td> <td></td> <td></td> <td></td> <td></td>					
2002 4/19 W 13-7 Gainesville 2002 4/20 W 8-7 Gainesville 2002 4/21 W 7-3 Gainesville 2003 4/4 L 1-2 Nashville 2003 4/6 L 1-4 Nashville 2004 4/23 W 5-3 Gainesville 2004 4/24 W 4-2 Gainesville 2004 4/25 W 3-2 (10) Gainesville 2004 5/27 L 0-3 Hoover, AL 2005 5/20 W 5-4 Nashville 2005 5/21 W 2-1 (13) Nashville 2005 5/21 W 2-1 (13) Nashville 2005 5/21 W 2-1 (13) Nashville 2006 4/1 W 6-4 Gainesville 2006 4/2 L 2-16 Gainesville 2007 4/28					
2002 4/20 W 8-7 Gainesville 2002 4/21 W 7-3 Gainesville 2003 4/4 L 1-2 Nashville 2003 4/6 L 1-4 Nashville 2004 4/23 W 5-3 Gainesville 2004 4/24 W 4-2 Gainesville 2004 4/25 W 3-2 (10) Gainesville 2004 5/27 L 0-3 Hoover, AL 2004 5/29 L 5-6 (12) Hoover, AL 2005 5/20 W 5-4 Nashville 2005 5/21 W 2-1 (13) Nashville 2005 5/22 W 6-3 Nashville 2006 4/1 W 6-4 Gainesville 2006 4/2 L 2-16 Gainesville 2007 4/28 L 6-17 Nashville 2008 5/16					
2002 4/21 W 7-3 Gainesville 2003 4/4 L 1-2 Nashville 2003 4/5 L 2-4 Nashville 2004 4/23 W 5-3 Gainesville 2004 4/24 W 4-2 Gainesville 2004 4/25 W 3-2 (10) Gainesville 2004 5/27 L 0-3 Hoover, AL 2004 5/29 L 5-6 (12) Hoover, AL 2005 5/20 W 5-4 Nashville 2005 5/21 W 2-1 (13) Nashville 2005 5/22 W 6-3 Nashville 2006 4/1 W 6-4 Gainesville 2006 4/2 L 2-16 Gainesville 2007 4/28 L 6-17 Nashville 2007 4/28 L 6-17 Nashville 2008 5/15 W					
2003 4/4 L 1-2 Nashville 2003 4/5 L 2-4 Nashville 2003 4/6 L 1-4 Nashville 2004 4/23 W 5-3 Gainesville 2004 4/24 W 4-2 Gainesville 2004 5/27 L 0-3 Hoover, AL 2004 5/29 L 5-6 (12) Hoover, AL 2005 5/20 W 5-4 Nashville 2005 5/21 W 2-1 (13) Nashville 2005 5/22 W 6-3 Nashville 2006 3/31 L 0-6 Gainesville 2006 4/1 W 6-4 Gainesville 2007 4/27 L 1-10 Nashville 2007 4/28 L 6-17 Nashville 2008 5/15 W 8-6 Gainesville 2008 5/15 W		•			
2003 4/5 L 2-4 Nashville 2003 4/6 L 1-4 Nashville 2004 4/23 W 5-3 Gainesville 2004 4/24 W 4-2 Gainesville 2004 5/27 L 0-3 Hoover, AL 2004 5/29 L 5-6 (12) Hoover, AL 2005 5/20 W 5-4 Nashville 2005 5/21 W 2-1 (13) Nashville 2005 5/22 W 6-3 Nashville 2006 3/31 L 0-6 Gainesville 2006 4/1 W 6-4 Gainesville 2007 4/27 L 1-10 Nashville 2007 4/28 L 6-17 Nashville 2007 4/29 L 5-13 Nashville 2008 5/15 W 8-6 Gainesville 2008 5/16 W					
2003 4/6 L 1-4 Nashville 2004 4/23 W 5-3 Gainesville 2004 4/24 W 4-2 Gainesville 2004 4/25 W 3-2 (10) Gainesville 2004 5/27 L 0-3 Hoover, AL 2005 5/29 L 5-6 (12) Hoover, AL 2005 5/20 W 5-4 Nashville 2005 5/21 W 2-1 (13) Nashville 2006 3/31 L 0-6 Gainesville 2006 4/1 W 6-4 Gainesville 2006 4/2 L 2-16 Gainesville 2007 4/27 L 1-10 Nashville 2007 4/28 L 6-17 Nashville 2007 4/29 L 5-13 Nashville 2008 5/15 W 8-6 Gainesville 2008 5/16 <					
2004 4/23 W 5-3 Gainesville 2004 4/24 W 4-2 Gainesville 2004 4/25 W 3-2 (10) Gainesville 2004 5/27 L 0-3 Hoover, AL 2005 5/29 L 5-6 (12) Hoover, AL 2005 5/20 W 5-4 Nashville 2005 5/21 W 2-1 (13) Nashville 2006 3/31 L 0-6 Gainesville 2006 4/1 W 6-4 Gainesville 2006 4/2 L 2-16 Gainesville 2007 4/27 L 1-10 Nashville 2007 4/28 L 6-17 Nashville 2007 4/29 L 5-13 Nashville 2008 5/15 W 8-6 Gainesville 2008 5/17 W 13-12 (11) Gainesville 2009 4/3		•			
2004 4/24 W 4-2 Gainesville 2004 4/25 W 3-2 (10) Gainesville 2004 5/27 L 0-3 Hoover, AL 2004 5/29 L 5-6 (12) Hoover, AL 2005 5/20 W 5-4 Nashville 2005 5/22 W 6-3 Nashville 2006 3/31 L 0-6 Gainesville 2006 4/1 W 6-4 Gainesville 2006 4/2 L 2-16 Gainesville 2007 4/27 L 1-10 Nashville 2007 4/28 L 6-17 Nashville 2007 4/29 L 5-13 Nashville 2008 5/16 W 5-4 Gainesville 2008 5/17 W 13-12 (11) Gainesville 2008 5/17 W 13-12 (11) Gainesville 2009 4/4 <td></td> <td></td> <td></td> <td></td> <td></td>					
2004 4/25 W 3-2 (10) Gainesville 2004 5/27 L 0-3 Hoover, AL 2004 5/29 L 5-6 (12) Hoover, AL 2005 5/20 W 5-4 Nashville 2005 5/21 W 2-1 (13) Nashville 2006 3/31 L 0-6 Gainesville 2006 4/1 W 6-4 Gainesville 2006 4/2 L 2-16 Gainesville 2007 4/27 L 1-10 Nashville 2007 4/28 L 6-17 Nashville 2008 5/15 W 8-6 Gainesville 2008 5/16 W 5-4 Gainesville 2008 5/17 W 13-12 (11) Gainesville 2008 5/17 W 13-12 (11) Gainesville 2009 4/3 L 3-1 Hoover, AL 2009 4/4					
2004 5/27 L 0-3 Hoover, AL 2004 5/29 L 5-6 (12) Hoover, AL 2005 5/29 L 5-6 (12) Hoover, AL 2005 5/20 W 5-4 Nashville 2005 5/22 W 6-3 Nashville 2006 3/31 L 0-6 Gainesville 2006 4/1 W 6-4 Gainesville 2007 4/27 L 1-10 Nashville 2007 4/28 L 6-17 Nashville 2008 5/15 W 8-6 Gainesville 2008 5/16 W 5-4 Gainesville 2008 5/17 W 13-12 (11) Gainesville 2008 5/17 W 13-12 (11) Gainesville 2009 4/3 W 8-4 Nashville 2009 4/5 L 9-16 Nashville 2010 4/2			W	3-2 (10)	
2004 5/29 L 5-6 (12) Hoover, AL 2005 5/20 W 5-4 Nashville 2005 5/20 W 5-4 Nashville 2005 5/21 W 2-1 (13) Nashville 2006 3/31 L 0-6 Gainesville 2006 4/1 W 6-4 Gainesville 2006 4/2 L 2-16 Gainesville 2007 4/28 L 6-17 Nashville 2007 4/29 L 5-13 Nashville 2008 5/16 W 5-4 Gainesville 2008 5/17 W 13-12 (11) Gainesville 2008 5/21 L 3-7 Hoover, AL 2008 5/21 L 3-7 Hoover, AL 2009 4/3 W 8-4 Nashville 2010 4/4 L 3-7 Gainesville 2010 4/2 <td< td=""><td></td><td></td><td></td><td></td><td></td></td<>					
2005 5/21 W 2-1 (13) Nashville 2005 5/22 W 6-3 Nashville 2006 3/31 L 0-6 Gainesville 2006 4/1 W 6-4 Gainesville 2006 4/2 L 2-16 Gainesville 2007 4/27 L 1-10 Nashville 2007 4/28 L 6-17 Nashville 2008 5/15 W 8-6 Gainesville 2008 5/15 W 8-6 Gainesville 2008 5/17 W 13-12 (11) Gainesville 2009 4/3 W 8-4 Nashville 2009 4/5 L 9-16 Nashville 2010	2004	5/29	L	5-6 (12)	
2005 5/22 W 6-3 Nashville 2006 3/31 L 0-6 Gainesville 2006 4/1 W 6-4 Gainesville 2006 4/2 L 2-16 Gainesville 2007 4/27 L 1-10 Nashville 2007 4/28 L 6-17 Nashville 2008 5/15 W 8-6 Gainesville 2008 5/16 W 5-4 Gainesville 2008 5/17 W 13-12 (11) Gainesville 2009 4/3 W 8-4 Nashville 2009 4/4 L 3-4 Nashville 2010 4/2 W 3-2 Gainesville 2010 4/3 </td <td>2005</td> <td>5/20</td> <td>W</td> <td>5-4</td> <td>Nashville</td>	2005	5/20	W	5-4	Nashville
2006 3/31 L 0-6 Gainesville 2006 4/1 W 6-4 Gainesville 2006 4/2 L 2-16 Gainesville 2007 4/27 L 1-10 Nashville 2007 4/28 L 6-17 Nashville 2007 4/29 L 5-13 Nashville 2008 5/15 W 8-6 Gainesville 2008 5/16 W 5-4 Gainesville 2008 5/17 W 13-12 (11) Gainesville 2008 5/21 L 3-7 Hoover, AL 2009 4/3 W 8-4 Nashville 2009 4/5 L 9-16 Nashville 2010 4/2 W 3-2 Gainesville 2010 4/3 W 7-3 Gainesville 2010 4/4 L 0-7 Gainesville 2011 5/13 W <td>2005</td> <td>5/21</td> <td>W</td> <td>2-1 (13)</td> <td>Nashville</td>	2005	5/21	W	2-1 (13)	Nashville
2006 4/1 W 6-4 Gainesville 2006 4/2 L 2-16 Gainesville 2007 4/27 L 1-10 Nashville 2007 4/28 L 6-17 Nashville 2007 4/29 L 5-13 Nashville 2008 5/15 W 8-6 Gainesville 2008 5/16 W 5-4 Gainesville 2008 5/17 W 13-12 (11) Gainesville 2008 5/21 L 3-7 Hoover, AL 2009 4/3 W 8-4 Nashville 2009 4/4 L 3-4 Nashville 2010 4/2 W 3-2 Gainesville 2010 4/3 W 7-3 Gainesville 2010 4/4 L 0-7 Gainesville 2011 5/13 W 6-5 Nashville 2011 5/13 W	2005	5/22	W	6-3	Nashville
2006 4/2 L 2-16 Gainesville 2007 4/27 L 1-10 Nashville 2007 4/28 L 6-17 Nashville 2007 4/29 L 5-13 Nashville 2008 5/15 W 8-6 Gainesville 2008 5/16 W 5-4 Gainesville 2008 5/17 W 13-12 (11) Gainesville 2008 5/21 L 3-7 Hoover, AL 2009 4/3 W 8-4 Nashville 2009 4/4 L 3-4 Nashville 2010 4/2 W 3-2 Gainesville 2010 4/3 W 7-3 Gainesville 2010 4/4 L 0-7 Gainesville 2011 5/13 W 6-5 Nashville 2011 5/13 W 6-5 Nashville 2011 5/14 L	2006	3/31	L	0-6	Gainesville
2007 4/27 L 1-10 Nashville 2007 4/28 L 6-17 Nashville 2007 4/29 L 5-13 Nashville 2008 5/15 W 8-6 Gainesville 2008 5/16 W 5-4 Gainesville 2008 5/17 W 13-12 (11) Gainesville 2008 5/21 L 3-7 Hoover, AL 2009 4/3 W 8-4 Nashville 2009 4/4 L 3-4 Nashville 2010 4/2 W 3-2 Gainesville 2010 4/3 W 7-3 Gainesville 2010 4/4 L 0-7 Gainesville 2010 5/28 W 5-2 Hoover, AL 2011 5/13 W 6-5 Nashville 2011 5/14 L 1-14 Nashville 2011 5/15 W	2006	4/1	W	6-4	Gainesville
2007 4/28 L 6-17 Nashville 2007 4/29 L 5-13 Nashville 2008 5/15 W 8-6 Gainesville 2008 5/16 W 5-4 Gainesville 2008 5/17 W 13-12 (11) Gainesville 2008 5/21 L 3-7 Hoover, AL 2009 4/3 W 8-4 Nashville 2009 4/4 L 3-4 Nashville 2010 4/2 W 3-2 Gainesville 2010 4/3 W 7-3 Gainesville 2010 4/4 L 0-7 Gainesville 2010 5/28 W 5-2 Hoover, AL 2011 5/13 W 6-5 Nashville 2011 5/14 L 1-14 Nashville 2011 5/15 W 6-3 (12) Nashville 2011 5/29 W <td>2006</td> <td>4/2</td> <td>L</td> <td>2-16</td> <td>Gainesville</td>	2006	4/2	L	2-16	Gainesville
2007 4/29 L 5-13 Nashville 2008 5/15 W 8-6 Gainesville 2008 5/16 W 5-4 Gainesville 2008 5/17 W 13-12 (t1) Gainesville 2008 5/21 L 3-7 Hoover, AL 2009 4/3 W 8-4 Nashville 2009 4/4 L 3-4 Nashville 2010 4/2 W 3-2 Gainesville 2010 4/3 W 7-3 Gainesville 2010 4/4 L 0-7 Gainesville 2010 5/28 W 5-2 Hoover, AL 2011 5/13 W 6-5 Nashville 2011 5/13 W 6-5 Nashville 2011 5/15 W 6-3 (12) Nashville 2011 5/15 W 6-3 (12) Nashville 2011 5/15 W<	2007	4/27	L	1-10	Nashville
2008 5/15 W 8-6 Gainesville 2008 5/16 W 5-4 Gainesville 2008 5/17 W 13-12 (11) Gainesville 2008 5/21 L 3-7 Hoover, AL 2009 4/3 W 8-4 Nashville 2009 4/4 L 3-4 Nashville 2010 4/2 W 3-2 Gainesville 2010 4/3 W 7-3 Gainesville 2010 4/4 L 0-7 Gainesville 2010 5/28 W 5-2 Hoover, AL 2011 5/13 W 6-5 Nashville 2011 5/14 L 1-14 Nashville 2011 5/15 W 6-3 (12) Nashville 2011 5/15 W 6-3 (12) Nashville 2011 5/16 W 6-4 Omaha, NE 2011 5/17 W<	2007	4/28	L	6-17	Nashville
2008 5/16 W 5-4 Gainesville 2008 5/17 W 13-12 (11) Gainesville 2008 5/21 L 3-7 Hoover, AL 2009 4/3 W 8-4 Nashville 2009 4/4 L 3-4 Nashville 2009 4/5 L 9-16 Nashville 2010 4/2 W 3-2 Gainesville 2010 4/3 W 7-3 Gainesville 2010 4/4 L 0-7 Gainesville 2010 5/28 W 5-2 Hoover, AL 2011 5/13 W 6-5 Nashville 2011 5/14 L 1-14 Nashville 2011 5/15 W 6-3 (12) Nashville 2011 5/29 W 5-0 Hoover, AL 2011 5/29 W 5-0 Hoover, AL 2012 3/16 W	2007	4/29	L	5-13	Nashville
2008 5/17 W 13-12 (11) Gainesville 2008 5/21 L 3-7 Hoover, AL 2009 4/3 W 8-4 Nashville 2009 4/4 L 3-4 Nashville 2009 4/5 L 9-16 Nashville 2010 4/2 W 3-2 Gainesville 2010 4/3 W 7-3 Gainesville 2010 4/4 L 0-7 Gainesville 2010 5/28 W 5-2 Hoover, AL 2011 5/13 W 6-5 Nashville 2011 5/14 L 1-14 Nashville 2011 5/15 W 6-3 (12) Nashville 2011 5/15 W 6-3 (12) Nashville 2011 5/16 W 6-4 Omaha, NE 2011 6/20 W 3-1 Omaha, NE 2012 3/16 W	2008	5/15	W	8-6	Gainesville
2008 5/21 L 3-7 Hoover, AL 2009 4/3 W 8-4 Nashville 2009 4/4 L 3-4 Nashville 2009 4/5 L 9-16 Nashville 2010 4/2 W 3-2 Gainesville 2010 4/3 W 7-3 Gainesville 2010 4/4 L 0-7 Gainesville 2011 5/13 W 6-5 Nashville 2011 5/13 W 6-5 Nashville 2011 5/15 W 6-3 (12) Nashville 2011 5/15 W 6-3 (12) Nashville 2011 5/29 W 5-0 Hoover, AL 2011 5/29 W 5-0 Hoover, AL 2011 6/24 W 6-4 Omaha, NE 2012 3/16 W 10-2 Gainesville 2012 3/18 W	2008	5/16	W	5-4	Gainesville
2009 4/3 W 8-4 Nashville 2009 4/4 L 3-4 Nashville 2009 4/5 L 9-16 Nashville 2010 4/2 W 3-2 Gainesville 2010 4/3 W 7-3 Gainesville 2010 4/4 L 0-7 Gainesville 2011 5/13 W 6-5 Nashville 2011 5/13 W 6-5 Nashville 2011 5/15 W 6-3 (12) Nashville 2011 5/15 W 6-3 (12) Nashville 2011 5/29 W 5-0 Hoover, AL 2011 6/20 W 3-1 Omaha, NE 2011 6/24 W 6-4 Omaha, NE 2012 3/16 W 10-2 Gainesville 2012 3/18 W 8-2 Gainesville 2012 3/18 W	2008	5/17	W	13-12 (11)	Gainesville
2009 4/4 L 3-4 Nashville 2009 4/5 L 9-16 Nashville 2010 4/2 W 3-2 Gainesville 2010 4/3 W 7-3 Gainesville 2010 4/4 L 0-7 Gainesville 2010 5/28 W 5-2 Hoover, AL 2011 5/13 W 6-5 Nashville 2011 5/14 L 1-14 Nashville 2011 5/15 W 6-3 (12) Nashville 2011 5/15 W 6-3 (12) Nashville 2011 5/29 W 5-0 Hoover, AL 2011 6/20 W 3-1 Omaha, NE 2011 6/24 W 6-4 Omaha, NE 2012 3/16 W 10-2 Gainesville 2012 3/17 W 5-1 Gainesville 2012 3/18 W	2008	5/21	L	3-7	Hoover, AL
2009 4/5 L 9-16 Nashville 2010 4/2 W 3-2 Gainesville 2010 4/3 W 7-3 Gainesville 2010 4/4 L 0-7 Gainesville 2010 5/28 W 5-2 Hoover, AL 2011 5/13 W 6-5 Nashville 2011 5/15 W 6-3 (12) Nashville 2011 5/15 W 6-3 (12) Nashville 2011 5/29 W 5-0 Hoover, AL 2011 6/20 W 3-1 Omaha, NE 2011 6/24 W 6-4 Omaha, NE 2012 3/16 W 10-2 Gainesville 2012 3/17 W 5-1 Gainesville 2012 3/18 W 8-2 Gainesville 2012 5/24 L 1-2 Hoover, AL 2012 5/26 L	2009	4/3	W	8-4	Nashville
2010 4/2 W 3-2 Gainesville 2010 4/3 W 7-3 Gainesville 2010 4/4 L 0-7 Gainesville 2010 5/28 W 5-2 Hoover, AL 2011 5/13 W 6-5 Nashville 2011 5/14 L 1-14 Nashville 2011 5/15 W 6-3 (12) Nashville 2011 5/29 W 5-0 Hoover, AL 2011 6/20 W 3-1 Omaha, NE 2011 6/24 W 6-4 Omaha, NE 2012 3/16 W 10-2 Gainesville 2012 3/17 W 5-1 Gainesville 2012 3/18 W 8-2 Gainesville 2012 5/24 L 1-2 Hoover, AL 2012 5/26 L 6-8 Hoover, AL 2013 3/23 L	2009	4/4	L	3-4	Nashville
2010 4/3 W 7-3 Gainesville 2010 4/4 L 0-7 Gainesville 2010 5/28 W 5-2 Hoover, AL 2011 5/13 W 6-5 Nashville 2011 5/14 L 1-14 Nashville 2011 5/15 W 6-3 (12) Nashville 2011 5/29 W 5-0 Hoover, AL 2011 6/20 W 3-1 Omaha, NE 2012 3/16 W 10-2 Gainesville 2012 3/16 W 10-2 Gainesville 2012 3/18 W 8-2 Gainesville 2012 3/18 W 8-2 Gainesville 2012 5/24 L 1-2 Hoover, AL 2012 5/26 L 6-8 Hoover, AL 2013 3/23 L 1-6 Nashville 2013 3/24 L	2009	4/5	L	9-16	Nashville
2010 4/4 L 0-7 Gainesville 2010 5/28 W 5-2 Hoover, AL 2011 5/13 W 6-5 Nashville 2011 5/14 L 1-14 Nashville 2011 5/15 W 6-3 (12) Nashville 2011 5/29 W 5-0 Hoover, AL 2011 6/20 W 3-1 Omaha, NE 2012 3/16 W 10-2 Gainesville 2012 3/16 W 10-2 Gainesville 2012 3/18 W 8-2 Gainesville 2012 3/18 W 8-2 Gainesville 2012 5/24 L 1-2 Hoover, AL 2012 5/26 L 6-8 Hoover, AL 2013 3/22 W 7-1 Nashville 2013 3/24 L 4-5 (7) Nashville 2014 5/8 W <td>2010</td> <td>4/2</td> <td>W</td> <td>3-2</td> <td>Gainesville</td>	2010	4/2	W	3-2	Gainesville
2010 5/28 W 5-2 Hoover, AL 2011 5/13 W 6-5 Nashville 2011 5/14 L 1-14 Nashville 2011 5/15 W 6-3 (12) Nashville 2011 5/29 W 5-0 Hoover, AL 2011 6/20 W 3-1 Omaha, NE 2012 3/16 W 10-2 Gainesville 2012 3/16 W 10-2 Gainesville 2012 3/18 W 8-2 Gainesville 2012 3/18 W 8-2 Gainesville 2012 5/24 L 1-2 Hoover, AL 2012 5/26 L 6-8 Hoover, AL 2013 3/22 W 7-1 Nashville 2013 3/24 L 4-5 (7) Nashville 2014 5/8 W 1-0 Gainesville 2014 5/9 L <td>2010</td> <td>4/3</td> <td></td> <td>7-3</td> <td></td>	2010	4/3		7-3	
2011 5/13 W 6-5 Nashville 2011 5/14 L 1-14 Nashville 2011 5/15 W 6-3 (12) Nashville 2011 5/29 W 5-0 Hoover, AL 2011 6/20 W 3-1 Omaha, NE 2011 6/24 W 6-4 Omaha, NE 2012 3/16 W 10-2 Gainesville 2012 3/18 W 8-2 Gainesville 2012 3/18 W 8-2 Gainesville 2012 5/24 L 1-2 Hoover, AL 2012 5/26 L 6-8 Hoover, AL 2013 3/22 W 7-1 Nashville 2013 3/23 L 1-6 Nashville 2013 3/24 L 4-5 (7) Nashville 2014 5/9 L 0-3 Gainesville 2014 5/9 L	2010		L		
2011 5/14 L 1-14 Nashville 2011 5/15 W 6-3 (12) Nashville 2011 5/29 W 5-0 Hoover, AL 2011 6/20 W 3-1 Omaha, NE 2011 6/24 W 6-4 Omaha, NE 2012 3/16 W 10-2 Gainesville 2012 3/18 W 8-2 Gainesville 2012 3/18 W 8-2 Gainesville 2012 5/24 L 1-2 Hoover, AL 2012 5/26 L 6-8 Hoover, AL 2013 3/22 W 7-1 Nashville 2013 3/23 L 1-6 Nashville 2014 5/8 W 1-0 Gainesville 2014 5/8 W 1-0 Gainesville 2015 5/7 L 2-16 Gainesville 2015 5/8 W					
2011 5/15 W 6-3 (12) Nashville 2011 5/29 W 5-0 Hoover, AL 2011 6/20 W 3-1 Omaha, NE 2011 6/24 W 6-4 Omaha, NE 2012 3/16 W 10-2 Gainesville 2012 3/17 W 5-1 Gainesville 2012 3/18 W 8-2 Gainesville 2012 5/24 L 1-2 Hoover, AL 2013 3/22 W 7-1 Nashville 2013 3/23 L 1-6 Nashville 2013 3/24 L 4-5 (7) Nashville 2014 5/8 W 1-0 Gainesville 2014 5/9 L 0-3 Gainesville 2014 5/9 L 0-3 Gainesville 2015 5/7 L 0-2 Nashville 2015 5/8 W					
2011 5/29 W 5-0 Hoover, AL 2011 6/20 W 3-1 Omaha, NE 2011 6/24 W 6-4 Omaha, NE 2012 3/16 W 10-2 Gainesville 2012 3/17 W 5-1 Gainesville 2012 3/18 W 8-2 Gainesville 2012 5/24 L 1-2 Hoover, AL 2013 3/22 W 7-1 Nashville 2013 3/23 L 1-6 Nashville 2013 3/24 L 4-5 (7) Nashville 2014 5/8 W 1-0 Gainesville 2014 5/9 L 0-3 Gainesville 2014 5/9 L 0-3 Gainesville 2015 5/7 L 0-2 Nashville 2015 5/8 W 7-3 Nashville 2015 5/9 W <					
2011 6/20 W 3-1 Omaha, NE 2011 6/24 W 6-4 Omaha, NE 2012 3/16 W 10-2 Gainesville 2012 3/17 W 5-1 Gainesville 2012 3/18 W 8-2 Gainesville 2012 5/24 L 1-2 Hoover, AL 2013 3/22 W 7-1 Nashville 2013 3/23 L 1-6 Nashville 2014 5/8 W 1-0 Gainesville 2014 5/9 L 0-3 Gainesville 2014 5/9 L 0-3 Gainesville 2015 5/7 L 0-2 Nashville 2015 5/8 W 7-3 Nashville 2015 5/9 W 9-7 (10) Nashville 2015 5/13 W 4-2 Gainesville 2016 5/13 W					
2011 6/24 W 6-4 Omaha, NE 2012 3/16 W 10-2 Gainesville 2012 3/17 W 5-1 Gainesville 2012 3/18 W 8-2 Gainesville 2012 5/24 L 1-2 Hoover, AL 2013 3/22 W 7-1 Nashville 2013 3/23 L 1-6 Nashville 2013 3/24 L 4-5 (7) Nashville 2014 5/8 W 1-0 Gainesville 2014 5/9 L 0-3 Gainesville 2014 5/9 L 0-3 Gainesville 2015 5/7 L 0-2 Nashville 2015 5/8 W 7-3 Nashville 2015 5/9 W 9-7 (10) Nashville 2015 5/13 W 4-2 Gainesville 2016 5/13 W					
2012 3/16 W 10-2 Gainesville 2012 3/17 W 5-1 Gainesville 2012 3/18 W 8-2 Gainesville 2012 5/24 L 1-2 Hoover, AL 2012 5/26 L 6-8 Hoover, AL 2013 3/22 W 7-1 Nashville 2013 3/23 L 1-6 Nashville 2014 5/8 W 1-0 Gainesville 2014 5/9 L 0-3 Gainesville 2014 5/9 L 0-3 Gainesville 2015 5/7 L 0-2 Nashville 2015 5/7 L 0-2 Nashville 2015 5/8 W 7-3 Nashville 2015 5/9 W 9-7 (10) Nashville 2015 5/13 W 4-2 Gainesville 2016 5/13 W					
2012 3/17 W 5-1 Gainesville 2012 3/18 W 8-2 Gainesville 2012 5/24 L 1-2 Hoover, AL 2012 5/26 L 6-8 Hoover, AL 2013 3/22 W 7-1 Nashville 2013 3/23 L 1-6 Nashville 2014 5/8 W 1-0 Gainesville 2014 5/9 L 0-3 Gainesville 2014 5/10 L 2-16 Gainesville 2015 5/7 L 0-2 Nashville 2015 5/8 W 7-3 Nashville 2015 5/9 W 9-7 (10) Nashville 2015 5/9 W 9-7 (10) Nashville 2015 5/13 W 4-2 Gainesville 2016 5/13 W 4-2 Gainesville 2016 5/14 L					
2012 3/18 W 8-2 Gainesville 2012 5/24 L 1-2 Hoover, AL 2012 5/26 L 6-8 Hoover, AL 2013 3/22 W 7-1 Nashville 2013 3/23 L 1-6 Nashville 2014 5/8 W 1-0 Gainesville 2014 5/9 L 0-3 Gainesville 2014 5/9 L 0-3 Gainesville 2015 5/7 L 0-2 Nashville 2015 5/7 L 0-2 Nashville 2015 5/8 W 7-3 Nashville 2015 5/9 W 9-7 (10) Nashville 2015 5/13 W 4-2 Gainesville 2016 5/13 W 4-2 Gainesville 2016 5/15 W 10-6 Gainesville 2017 4/13 W					
2012 5/24 L 1-2 Hoover, AL 2012 5/26 L 6-8 Hoover, AL 2013 3/22 W 7-1 Nashville 2013 3/23 L 1-6 Nashville 2014 5/8 W 1-0 Gainesville 2014 5/9 L 0-3 Gainesville 2014 5/10 L 2-16 Gainesville 2015 5/7 L 0-2 Nashville 2015 5/8 W 7-3 Nashville 2015 5/9 W 9-7 (10) Nashville 2015 5/24 W 7-3 Hoover, AL 2016 5/13 W 4-2 Gainesville 2016 5/14 L 0-5 Gainesville 2016 5/15 W 10-6 Gainesville 2017 4/13 W 10-6 Nashville 2017 4/14 L					
2012 5/26 L 6-8 Hoover, AL 2013 3/22 W 7-1 Nashville 2013 3/23 L 1-6 Nashville 2014 5/8 W 1-0 Gainesville 2014 5/9 L 0-3 Gainesville 2014 5/10 L 2-16 Gainesville 2015 5/7 L 0-2 Nashville 2015 5/8 W 7-3 Nashville 2015 5/9 W 9-7 (10) Nashville 2015 5/24 W 7-3 Hoover, AL 2016 5/13 W 4-2 Gainesville 2016 5/14 L 0-5 Gainesville 2016 5/15 W 10-6 Gainesville 2017 4/13 W 10-6 Nashville 2017 4/14 L 0-2 Nashville					
2013 3/22 W 7-1 Nashville 2013 3/23 L 1-6 Nashville 2013 3/24 L 4-5 (7) Nashville 2014 5/8 W 1-0 Gainesville 2014 5/9 L 0-3 Gainesville 2014 5/10 L 2-16 Gainesville 2015 5/7 L 0-2 Nashville 2015 5/8 W 7-3 Nashville 2015 5/9 W 9-7 (10) Nashville 2015 5/24 W 7-3 Hoover, AL 2016 5/13 W 4-2 Gainesville 2016 5/14 L 0-5 Gainesville 2016 5/15 W 10-6 Gainesville 2017 4/13 W 10-6 Nashville 2017 4/14 L 0-2 Nashville					
2013 3/23 L 1-6 Nashville 2013 3/24 L 4-5 (7) Nashville 2014 5/8 W 1-0 Gainesville 2014 5/9 L 0-3 Gainesville 2015 5/10 L 2-16 Gainesville 2015 5/7 L 0-2 Nashville 2015 5/8 W 7-3 Nashville 2015 5/9 W 9-7 (10) Nashville 2015 5/24 W 7-3 Hoover, AL 2016 5/13 W 4-2 Gainesville 2016 5/14 L 0-5 Gainesville 2016 5/15 W 10-6 Gainesville 2017 4/13 W 10-6 Nashville 2017 4/14 L 0-2 Nashville					
2013 3/24 L 4-5 (7) Nashville 2014 5/8 W 1-0 Gainesville 2014 5/9 L 0-3 Gainesville 2014 5/10 L 2-16 Gainesville 2015 5/7 L 0-2 Nashville 2015 5/8 W 7-3 Nashville 2015 5/9 W 9-7 (10) Nashville 2015 5/24 W 7-3 Hoover, AL 2016 5/13 W 4-2 Gainesville 2016 5/14 L 0-5 Gainesville 2016 5/15 W 10-6 Gainesville 2017 4/13 W 10-6 Nashville 2017 4/14 L 0-2 Nashville					
2014 5/8 W 1-0 Gainesville 2014 5/9 L 0-3 Gainesville 2014 5/10 L 2-16 Gainesville 2015 5/7 L 0-2 Nashville 2015 5/8 W 7-3 Nashville 2015 5/9 W 9-7 (10) Nashville 2015 5/24 W 7-3 Hoover, AL 2016 5/13 W 4-2 Gainesville 2016 5/14 L 0-5 Gainesville 2016 5/15 W 10-6 Gainesville 2017 4/13 W 10-6 Nashville 2017 4/14 L 0-2 Nashville					
2014 5/9 L 0-3 Gainesville 2014 5/10 L 2-16 Gainesville 2015 5/7 L 0-2 Nashville 2015 5/8 W 7-3 Nashville 2015 5/9 W 9-7 (10) Nashville 2015 5/24 W 7-3 Hoover, AL 2016 5/13 W 4-2 Gainesville 2016 5/14 L 0-5 Gainesville 2016 5/15 W 10-6 Gainesville 2017 4/13 W 10-6 Nashville 2017 4/14 L 0-2 Nashville					
2014 5/10 L 2-16 Gainesville 2015 5/7 L 0-2 Nashville 2015 5/8 W 7-3 Nashville 2015 5/9 W 9-7 (10) Nashville 2015 5/24 W 7-3 Hoover, AL 2016 5/13 W 4-2 Gainesville 2016 5/14 L 0-5 Gainesville 2016 5/15 W 10-6 Gainesville 2017 4/13 W 10-6 Nashville 2017 4/14 L 0-2 Nashville					
2015 5/7 L 0-2 Nashville 2015 5/8 W 7-3 Nashville 2015 5/9 W 9-7 (10) Nashville 2015 5/24 W 7-3 Hoover, AL 2016 5/13 W 4-2 Gainesville 2016 5/14 L 0-5 Gainesville 2016 5/15 W 10-6 Gainesville 2017 4/13 W 10-6 Nashville 2017 4/14 L 0-2 Nashville					
2015 5/8 W 7-3 Nashville 2015 5/9 W 9-7 (10) Nashville 2015 5/24 W 7-3 Hoover, AL 2016 5/13 W 4-2 Gainesville 2016 5/14 L 0-5 Gainesville 2016 5/15 W 10-6 Gainesville 2017 4/13 W 10-6 Nashville 2017 4/14 L 0-2 Nashville					
2015 5/9 W 9-7 (10) Nashville 2015 5/24 W 7-3 Hoover, AL 2016 5/13 W 4-2 Gainesville 2016 5/14 L 0-5 Gainesville 2016 5/15 W 10-6 Gainesville 2017 4/13 W 10-6 Nashville 2017 4/14 L 0-2 Nashville					
2015 5/24 W 7-3 Hoover, AL 2016 5/13 W 4-2 Gainesville 2016 5/14 L 0-5 Gainesville 2016 5/15 W 10-6 Gainesville 2017 4/13 W 10-6 Nashville 2017 4/14 L 0-2 Nashville					
2016 5/13 W 4-2 Gainesville 2016 5/14 L 0-5 Gainesville 2016 5/15 W 10-6 Gainesville 2017 4/13 W 10-6 Nashville 2017 4/14 L 0-2 Nashville					
2016 5/14 L 0-5 Gainesville 2016 5/15 W 10-6 Gainesville 2017 4/13 W 10-6 Nashville 2017 4/14 L 0-2 Nashville					
2016 5/15 W 10-6 Gainesville 2017 4/13 W 10-6 Nashville 2017 4/14 L 0-2 Nashville					
2017 4/13 W 10-6 Nashville 2017 4/14 L 0-2 Nashville					
2017 4/14 L 0-2 Nashville					
		,		0	. Additable

Gainesville



Florida'a first varsity-sponsored baseball team in 1912.

Home Games in CAPS; (N) Neutral Site; () Extra innings since 1984

1912	(9-4-2)		
	H.D. McLeod		
2/22	JACKSONVILLE OLYMPICS	T	6-6
2/23	JACKSONVILLE OLYMPICS	L	2-3
2/23	JACKSONVILLE OLYMPICS	W	1-0
3/1	Stetson	W	8-0
3/2	Stetson	L	2-4
3/4	Rollins	L	4-5
3/5	Rollins	W	4-2
3/18	STETSON	W	4-3
3/19	STETSON	W	6-2
3/22	Southern College	T	11-11
3/23	Southern College	W	7-5
3/25	ROLLINS	L	3-8
3/26	ROLLINS	W	4-3
3/28	SOUTHERN COLLEGE	W	11-5
3/29	SOUTHERN COLLEGE	W	8-2

1913	(11-9-1)		
	: R.P. Hoffman		
2/21	JACKSONVILLE OLYMPICS	W	18-7
2/22	JACKSONVILLE OLYMPICS	W	7-6
2/28	SOUTHERN COLLEGE	W	9-2
3/1	SOUTHERN COLLEGE	T	2-2
3/13	Stetson	L	1-3
3/14	Stetson	L	2-7
3/15	Stetson	L	2-7
3/20	MERCER	W	11-5
3/21	MERCER	W	4-3
3/22	MERCER	W	2-1
3/28	Southern College	W	14-7
3/29	Southern College	W	11-7
4/10	Auburn (N)	L	2-3
4/11	Auburn (N)	L	5-8
4/12	Auburn (N)	L	2-4
4/30	SEWANNEE	W	6-4
5/1	SEWANNEE	W	9-3
	SEWANNEE	L	2-4
5/16	Mercer	L	1-2
5/17	Mercer	L	0-5
5/19	Gordon	W	2-1

Coach	: Pat Flaherty		
3/4	SOUTHERN	L	5-7
3/4	SOUTHERN	L	2-7
3/23	ST. LOUIS BROWNS	L	0-17
4/3	MERCER	W	7-2
4/4	MERCER	L	0-3
4/9	Auburn (N)	L	1-8
4/10	Auburn (N)	L	3-4
4/11	Auburn (N)	W	5-3
5/12	Mercer	L	1-2
5/13	Mercer	L	5-10

Coach	Pat Flaherty		
3/22	JACKSONVILLE OLYMPICS	L	6-9
	KEWATIN	W	4-2
	KEWATIN	L	9-10
3/23	PHILADELPHIA A'S	L	3-16
3/27	UT-CHATTANOOGA	W	14-6
3/28	UT-CHATTANOOGA	W	5-3
4/15	Ocala	L	5-7
4/21	Quincy	W	9-4
4/22	Auburn (N)	L	2-7
4/23	Auburn (N)	T	5-5
4/24	Auburn (N)	L	2-8

	(9-14) : Pat Flaherty		
2/21	COLUMBIA COLLEGE	L	3-4
2/22	COLUMBIA COLLEGE	W	3-
2/28	JACKSONVILLE OLYMPICS	L	3-1
2/29	JACKSONVILLE OLYMPICS	L	3-

2/29	JACKSONVILLE OLYMPICS	W	4-2
3/9	KEWATIN	W	5-4
3/9	KEWATIN	W	16-2
3/18	PHILADELPHIA A'S	L	5-20
4/7	Palmer College	L	1-2
4/7	Palmer College	W	1-0
4/8	Palmer College	L	0-1
4/14	Mercer	W	5-2
4/15	Mercer	L	6-12
4/21	TENNESSEE	L	2-10
4/22	TENNESSEE	W	6-5
4/22	TENNESSEE	W	2-1
5/8	Mercer	L	2-5
5/9	Mercer	L	1-2
5/10	Southern	L	0-2
5/11	Southern	W	6-5
5/12	Auburn	L	0-7
5/13	Auburn	L	3-14
5/13	Auburn	L	1-7

5/15	AUUUIII	L	1-/
1017	(8-3)		
	: Hugh Wicher		
2/24	IACKSONVILLE OLYMPICS	W	9-0
3/9	Columbia College	W	4-1
3/10	Columbia College	L	0-3
3/10	Columbia College	W	7-2
3/26	Palmer College	L	1-5
3/27	Palmer College	W	9-6
3/27	Palmer College	L	3-4
3/28	Tallahassee	W	9-1
3/30	COLUMBIA COLLEGE	W	3-0
3/31	COLUMBIA COLLEGE	W	13-2
3/31	COLUMBIA COLLEGE	W	7-1

1918 (Did r	(Did not field team due to World War I)			
1919	(7-5)			
Coach	: Artie Phelan			
4/10	48th Infantry	W	17-9	
4/12	South Carolina	L	3-	
4/12	South Carolina	L	4-1	
4/14	Wofford	W	4-	
4/15	Furman	L	3-4	
	Erskine	L	0-	
	Newberry	L	1-1	
	Presbyterian	W	7-0	
	Stetson	W	13-4	
	High Springs	W	5-	
5/15	STETSON	W	13-4	
5/16	STETSON	W	7-	

Coach:	: Artie Phelan		
3/24	Rollins	W	8-3
3/25	Rollins	W	9-2
3/26	Stetson	L	3-4
3/27	Stetson	W	14-2
4/3	Stetson	W	10-7
4/3	Stetson	W	5-4
4/9	Palmer College	W	1-0
4/10	Palmer College	L	1-2
4/12	Howard	L	2-3
4/13	Alabama	L	4-13
4/14	Alabama	L	3-9
4/15	Georgia Tech	L	0-8
4/24	GEORGIA TECH	L	3-9
4/25	GEORGIA TECH	L	3-6
4/27	ROLLINS	W	14-3
4/28	ROLLINS	L	6-8
5/3	Auburn	L	2-7
5/4	Auburn	L	0-1
5/4	Auburn	Ţ	1-1

7/7	Aubuiii		
1921	(4-10)		
Coach	: William Kline		
3/21	Mercer	L	0-11
3/22	Mercer	W	4-1
	PHILADELPHIA NATIONALS	L	4-18
	PHILADELPHIA NATIONALS	L	0-13
3/28	Camp Benning	W	3-2
3/29	Yale	L	11-12
3/30	VPI	L	4-7
3/31	Washington & Lee	L	4-9
4/2	VMI	W	15-5
4/3	Trinity College	L	4-6
4/4	North Carolina	Ĺ	1-3

4/5	N.C.A. & E.	L	3-5
4/6	Furman	W	10-7
4/7	Mercer	L	2 -3
1922	(15-5)		
	: Lance Richbourg		
3/22	MERCER	L	6-10
3/23	MERCER	W	7-5
3/24	Philadelphia Nationals	L	3-12
3/29	Rollins	W	6-5
3/30	Rollins	W	16-0
3/31	Stetson	W	10-5
4/1	Stetson	W	6-1
4/5	Palmer College	W	11-0
4/6	Palmer College	W	9-1
4/7	Camp Benning	W	9-3
4/8	Camp Benning	W	5-4
4/10	Mississippi College	W	2-0
4/11	Mississippi College	L	0-4
4/12	Mississippi	W	7-1
4/13	Mississippi	L	1-4
4/15	Yale	W	3-2
4/21	ROLLINS	W	14-0
4/22	ROLLINS	W	8-3
5/5	STETSON	L	0-2
5/6	STETSON	W	12-1

1923 (10-9)		
Coach: Lance Richbourg		
Southern	W	7-2
Southern	W	5-0
Atlanta Crackers	W	4-3
Rollins	W	6-2
Rollins	W	6-4
Stetson	W	13-4
Stetson	L	1-2
STETSON	W	10-5
STETSON	W	10-1
Oglethorpe	L	0-6
Oglethorpe	L	4-12
Georgia Tech	L	0-2
Georgia Tech	L	0-13
Mississippi A&M	L	0-10
Mississippi A&M	L	0-9
Camp Benning	L	2-10
Camp Benning	L	5-9
SOUTHERN	W	10-5
SOUTHERN	W	2-0

Coach:	: Rex Farrior		
	STETSON	W	4-0
	STETSON	W	4-2
3/14	HOWARD	L	0-2
3/15	HOWARD	L	0-2
3/24	Mercer	L	2-10
3/25	Mercer	L	2-4
3/26	Mercer	L	1-2
3/27	Mercer	L	2-3
	Auburn (N)	L	3-10
	Auburn (N)	W	4-3
4/21	Howard	L	3-4
4/22	Howard	L	8-11
	Pensacola	W	3-1
	Pensacola	L	5-8
4/28	Mercer	L	0-1
4/29	Mercer	L	1-14
	TRINITY	L	6-11
	Stetson	L	3-7
	Stetson	W	3-0

oach: James White MERCER	1	4-13
MERCER	L	0-6
MERCER	L	7-1
MERCER	W	7-4
Pensacola N.A.S.	L	2-8
Pensacola N.A.S.	L	0-3
Palmer College	W	3-1
Palmer College	W	10-2
Mercer	L	2-7

New York Giants Washington Senators 3-11 2-5

4/14	Havana	W	12-6
	Havana	L	3-11
	Havana	W	29-6
	Havana	W	7-0
	Key West Town Team	W	7-0
4/29	Palmer College	W	7-2
	Palmer College	W	4-3
	Pensacola Aviators	W	5-3
5/12	Jacksonville SE	W	4-2
	Auburn	L	1-2
	Auburn	L	3-4
	MERCER	W	8-1
	MERCER	W	6-5
	MERCER	L	2-3
	Mercer	W	8-3
	Stetson	W	5-1
	Mercer	W	5-2
	Mercer	L	0-1
	STETSON	W	12-0

Coach	: Brady Cowell		
3/8	St. Louis Cardinals	L	4-6
	Brooklyn Dodgers	L	3-1
3/11	Buffalo	L	2-!
3/24	NEW YORK GIANTS	L	1-3
3/26	Jacksonville Tars	W	4-
3/28	MISSISSIPPI A&M	L	0-2
3/28	MISSISSIPPI A&M	L	4-!
3/29	MISSISSIPPI A&M	L	2-
3/30	BOSTON BRAVES	L	3-4
4/2	Fort Benning	L	1-3
4/3	Fort Benning	W	8-0
4/4	Auburn	L	1-3
4/5	Auburn	W	1-0
4/6	Alabama	L	0-16
4/7	Alabama	W	10-
4/8	Vanderbilt	W	5-2
4/12	Birmingham-Southern	L	6-7
4/13	Birmingham-Southern	L	4-!
4/18	Sanford	W	6-4
4/26	Auburn	W	4-
4/26	Auburn	W	5-4
4/27	Auburn	L	0 -!

Coach	: Brady Cowell		
2/22	Ormond Beach Hotel	W	3-2
2/23	Ormond Beach Hotel	W	2-1
3/14	Brooklyn Dodgers	L	3-17
3/16	Boston Braves	L	0-7
3/17	Baltimore	T	0-0
3/21	Jacksonville Tars	W	5-3
3/22	Jacksonville Tars	L	3-6
3/27	Jacksonville Tars	W	3-0
4/2	BOSTON BRAVES	L	0-16
4/4	CLEMSON	L	1-2
4/5	CLEMSON	W	12-6
4/11	Auburn	L	1-4
4/12	Auburn	L	5-10
4/13	Alabama	L	2-6
4/14	Alabama	L	1-12
4/16	Mississippi A&M	L	2-7
4/17	Mississippi A&M	L	4-5
4/19	Fort Benning	L	0-4
4/26	Auburn	W	6-5
4/27	Auburn	L	0-2
4/28	Auburn	L	1-2

1929	(4-9)		
Coach	: Brady Cowell		
3/16	State Prison	W	10-2
3/26	Jacksonville Tars	L	3-4
3/27	Jacksonville Tars	W	1-(
4/2	BOSTON BRAVES	L	5-12
4/5	GEORGIA TECH	W	4-
4/6	GEORGIA TECH	L	1-3
4/12	Tampa Smokers	L	2-10
4/13	Tampa Smokers	L	1-3
4/22	Tallahassee	W	7-6
4/23	Tallahassee	L	4-6
4/25	Auburn	L	7-9
4/26	Auburn	L	2-7
4/27	Auburn	L	6-7

4/1	Brady Cowell Tampa Smokers	L	2-
4/3	Georgia Tech	L	1-
4/4	Georgia Tech	W	3
4/7	Clemson	W	5
4/8	Clemson	L	3-
4/10 4/11	JACKSONVILLE TARS TAMPA SMOKERS	L	1-1 1-1
4/12	Jacksonville Tars	L	5-1
4/21	NOTRE DAME	L	4-
4/21	NOTRE DAME	W	1-
4/22	Tallahassee	W	11-
4/23	Tallahassee	W	10
4/24	Auburn Auburn	W	3· 2·
4/25 4/26	Auburn	W	4-
5/7	MERCER	W	3.
5/8	MERCER	W	11-
	(44.40)		
	(11-10)		
	: Brady Cowell GEORGIA	L	2
4/3 4/4	GEORGIA	W	2· 3·
4/11	KING EDWARD TEAM	W	9-
4/13	GEORGIA TECH	W	8-
4/14	GEORGIA TECH	W	9-
4/20	Georgia	L	3-
4/21	Georgia	L	4
4/22	Georgia Tech	L W	4-
4/23 4/24	Georgia Tech Oglethorpe	L	4- 3-1
4/25	Oglethorpe	Ĺ	6-
5/1	AUBURN	Ĺ	3-
5/2	AUBURN	W	5
5/4	OGLETHORPE	W	5.
5/5	OGLETHORPE	W	8-
5/9 5/9	Auburn Auburn	L W	3-
5/11	Mercer	L	3-
5/12	Mercer	L	2-1
5/15	MERCER	W	7-
Coach	(12-8) Brady Cowell	W	- 11
3/26	KING EDWARD TEAM	VV	11- 8-
		W	
3/28 4/1	ST. AUGUSTINE OGLETHORPE	W	6-
			6
4/1 4/2 4/6	OGLETHORPE OGLETHORPE COCA-COLA	W W	6- 6- 9-
4/1 4/2 4/6 4/8	OGLETHORPE OGLETHORPE COCA-COLA NORMAN PARK	W W W	6- 6- 9- 7-
4/1 4/2 4/6 4/8 4/9	OGLETHORPE OGLETHORPE COCA-COLA NORMAN PARK NORMAN PARK	W W W L	6- 6- 9- 7- 5-
4/1 4/2 4/6 4/8 4/9 4/15	OGLETHORPE OGLETHORPE COCA-COLA NORMAN PARK NORMAN PARK GEORGIA STATE	W W W L L	6- 6- 9- 7- 5- 7-
4/1 4/2 4/6 4/8 4/9 4/15 4/16	OGLETHORPE OGLETHORPE COCA-COLA NORMAN PARK NORMAN PARK GEORGIA STATE GEORGIA STATE	W W W L L	6- 6- 9- 7- 5- 7- 2-
4/1 4/2 4/6 4/8 4/9 4/15	OGLETHORPE OGLETHORPE COCA-COLA NORMAN PARK NORMAN PARK GEORGIA STATE	W W W L L	6- 6- 9- 7- 5- 7- 2-
4/1 4/2 4/6 4/8 4/9 4/15 4/16 4/22 4/23 4/25	OGLETHORPE OGLETHORPE COCA-COLA NORMAN PARK NORMAN PARK GEORGIA STATE GEORGIA STATE Auburn Georgia Tech	W W U L L U W L L W W	6- 6- 9- 7- 5- 7- 2- 2- 2- 6-
4/1 4/2 4/6 4/8 4/9 4/15 4/16 4/22 4/23 4/25 4/26	OGLETHORPE OGLETHORPE COCA-COLA NORMAN PARK NORMAN PARK GEORGIA STATE GEORGIA STATE Auburn Auburn Georgia Tech Georgia Tech	W W W L L L W L L W W W	6- 6- 9- 7- 5- 2- 2- 2- 6-
4/1 4/2 4/6 4/8 4/9 4/15 4/16 4/22 4/23 4/25 4/26 4/27	OGLETHORPE OGLETHORPE COCA-COLA NORMAN PARK NORMAN PARK GEORGIA STATE GEORGIA STATE Auburn Auburn Georgia Tech Georgia Tech Georgia	W W W L L L W L L W L L L L W L L L W W L L L W W W L	6- 6- 9- 7- 5- 2- 2- 2- 6- 7
4/1 4/2 4/6 4/8 4/9 4/15 4/16 4/22 4/23 4/25 4/26 4/27 4/28	OGLETHORPE OGLETHORPE COCA-COLA NORMAN PARK NORMAN PARK GEORGIA STATE GEORGIA STATE Auburn Auburn Georgia Tech Georgia Tech Georgia Georgia	W W W L L U W L L U L L L L L L L L L L	6- 9- 7- 5- 2- 2- 2- 1- 1-
4/1 4/2 4/6 4/8 4/9 4/15 4/16 4/22 4/23 4/25 4/26 4/27 4/28 4/30	OGLETHORPE OGLETHORPE COCA-COLA NORMAN PARK NORMAN PARK CEORGIA STATE GEORGIA STATE Auburn Auburn Georgia Tech Georgia Tech Georgia Tech Georgia St. Augustine	W W W L L W L L W W	6-6-6-7-7-1-1-16-6-6-6-1-1-1-1-1-1-1-1-1
4/1 4/2 4/6 4/8 4/9 4/15 4/16 4/22 4/23 4/25 4/26 4/27 4/28 4/30 5/3	OGLETHORPE OGLETHORPE COCA-COLA NORMAN PARK NORMAN PARK GEORGIA STATE GEORGIA STATE Auburn Auburn Georgia Tech Georgia Tech Georgia Georgia	W W W L L U W L L U L L L L L L L L L L	6-6-6-7-7-1-1-16-6-6-6-6-6-6-6-6-6-6-6-6
4/1 4/2 4/6 4/8 4/9 4/15 4/16 4/22 4/23 4/25 4/26 4/27 4/28 4/30	OGLETHORPE OGLETHORPE COCA-COLA NORMAN PARK NORMAN PARK CEORGIA STATE GEORGIA STATE Auburn Georgia Tech Georgia Tech Georgia Tech Georgia St. Augustine Del AND REDS	W W W L L U W L L W W W L L L W W U L L L W W L L L L	6-6-6-7-7-1-1-16-6-6-6-1-1-1-1-1-1-1-1-1
4/1 4/2 4/6 4/8 4/9 4/15 4/16 4/22 4/23 4/25 4/26 4/27 4/28 4/30 5/3 5/7	OGLETHORPE OGLETHORPE COCA-COLA NORMAN PARK NORMAN PARK GEORGIA STATE GEORGIA STATE Auburn Auburn Georgia Tech Georgia Tech Georgia Tech Georgia St. Augustine Del AND REDS Del and Reds	W W W L L U W L L W W W U U W W W U U W W W U U U W W	6: 6: 9: 7: 5: 2: 2: 6: 77 1: 16: 6: 12:
4/1 4/2 4/6 4/8 4/9 4/15 4/16 4/22 4/23 4/25 4/26 4/27 4/28 4/30 5/3 5/7 5/13 5/14	OGLETHORPE OGLETHORPE COCA-COLA NORMAN PARK NORMAN PARK NORMAN PARK GEORGIA STATE GEORGIA STATE AUBURN Georgia Tech Georgia Tech Georgia Tech Georgia St. Augustine DeL AND REDS DeL and Reds Rollins Rollins (11-2-1) (4-4 SEC, T-4TI	W W W L L W L L W W U U W W W W W W W W	6: 6: 9: 7: 5: 2: 2: 6: 77 1: 16: 6: 12:
4/1 4/2 4/6 4/8 4/9 4/15 4/16 4/22 4/23 4/25 4/26 4/27 4/28 4/30 5/3 5/7 5/13 5/14 1933 Coach:	OGLETHORPE OGLETHORPE COCA-COLA NORMAN PARK NORMAN PARK NORMAN PARK GEORGIA STATE GEORGIA STATE Auburn Auburn Georgia Tech	W W W L L L W W L L W W W W W W W	6.6 6.9 9.7 7.5 5.7 7.7 2.2 2.2 2.2 1.1 1.1 1.1 1.1 1.1 1.1 1.1
4/1 4/2 4/6 4/8 4/9 4/15 4/16 4/16 4/22 4/23 4/25 4/26 4/27 4/28 4/30 5/3 5/7 5/13 5/14 1933 Coach:	OGLETHORPE OGLETHORPE COCA-COLA NORMAN PARK NORMAN PARK NORMAN PARK EGRGIA STATE GEORGIA STATE Auburn Georgia Tech Georgia Tech Georgia Tech Georgia Tech Georgia Georgia St. Augustine Del AND REDS Deland Reds Rollins Rollins (11-2-1) (4-4 SEC, T-4TI Brady Cowell NORMAN JUNIOR COLLEGE	W W W L L W W L L W W W L L W W L L W W L L W W L L W W W L W	6 6 6 6 6 6 6 6 6 6 6 6 6 6 6 6 6 6 6
4/1 4/2 4/6 4/8 4/9 4/15 4/16 4/22 4/23 4/25 4/26 4/27 4/28 4/30 5/3 5/7 5/13 5/14 1933 Coach:	OGLETHORPE OGLETHORPE COCA-COLA NORMAN PARK NORMAN PARK NORMAN PARK GEORGIA STATE GEORGIA STATE Auburn Auburn Georgia Tech	W W W L L L W W L L W W W W W W W	6.6 6.9 9.7 7.5 5.7 7.7 2.2 2.2 2.2 1.1 1.1 1.1 1.1 1.1 1.1 1.1
4/1 4/2 4/6 4/8 4/9 4/15 4/16 4/12 4/23 4/25 4/26 4/27 4/28 4/30 5/3 5/7 5/13 5/14 1933 Coach: 3/31 4/1	OGLETHORPE OGLETHORPE COCA-COLA NORMAN PARK NORMAN PARK NORMAN PARK CEORGIA STATE GEORGIA STATE Auburn Georgia Tech Georgia Tech Georgia Tech Georgia St. Augustine DeL AND REDS DeL and Reds Rollins RORMAN JUNIOR COLLEGE NORMAN JUNIOR COLLEGE	W W W L L L W W L L W W W W W W W W W W	6 6 6 6 6 6 6 6 6 6 6 6 6 6 6 6 6 6 6
4/1 4/2 4/6 4/8 4/9 4/15 4/16 4/22 4/23 4/25 4/26 4/27 4/28 4/30 5/3 5/7 5/13 5/14 1933 Coach: 3/4/1 4/6 4/7 4/8	OGLETHORPE OGLETHORPE COCA-COLA NORMAN PARK NORMAN PARK NORMAN PARK CEORGIA STATE GEORGIA STATE Auburn Auburn Georgia Tech Georgia Tech Georgia Tech Georgia Tech Georgia Georgia St. Augustine Del AND REDS Del and Reds Rollins (11-2-1) (4-4 SEC, T-4TI Brady Cowell NORMAN JUNIOR COLLEGE NORMAN JUNIOR COLLEGE DeL and Reds Rollins Rollins Rollins	W W W L L W W L L W W L L W W L L W W L L W W W L L W	6 6 6 6 6 6 6 6 6 6 6 6 6 6 6 6 6 6 6
4/1 4/2 4/6 4/8 4/9 4/15 4/16 4/22 4/23 4/25 4/26 4/27 4/28 4/30 5/3 5/7 5/13 5/14 1933 Coach: 3/4/1 4/6 4/7 4/8 4/19	OGLETHORPE OGLETHORPE COCA-COLA NORMAN PARK NORMAN PARK NORMAN PARK CEORGIA STATE GEORGIA STATE Auburn Auburn Georgia Tech Georgia Tech Georgia Tech Georgia Tech Georgia Tech Georgia St. Augustine Del AND REDS Del and Reds Rollins Rollins Rollins C11-2-1) (4-4 SEC, T-4TI Brady Cowel NORMAN JUNIOR COLLEGE NORMAN JUNIOR COLLEGE Del and Reds Rollins Georgia State	W W W L L W W L L W W W W W W W W W W W	6 6 6 6 6 6 6 6 6 6 6 6 6 6 6 6 6 6 6
4/1 4/2 4/6 4/8 4/9 4/15 4/16 4/22 4/23 4/25 4/26 4/27 4/28 4/30 5/3 5/15 5/15 5/15 5/14 1933 Coach: 4/6 4/7 4/8 4/19 4/20	OGLETHORPE OGLETHORPE COCA-COLA NORMAN PARK NORMAN PARK NORMAN PARK CEORGIA STATE GEORGIA STATE Auburn Georgia Tech Georgia Tech Georgia Tech Georgia St. Augustine DeLAND REDS DeLand Reds Rollins Rollins ROLLEGE NORMAN JUNIOR COLLEGE NORMAN JUNIOR COLLEGE DELAND REDS COLLEGE NORMAN JUNIOR COLLEGE NORMAN JUNIOR COLLEGE DELAND REDS DELAND RED	W W W L L W W W W W W W W W W W W W W W	6 6 6 6 6 6 6 6 6 6 6 6 6 6 6 6 6 6 6
4/1 4/2 4/6 4/8 4/9 4/15 4/16 4/12 4/23 4/25 4/26 4/27 4/28 4/30 5/3 5/15 5/15 5/13 5/14 4/16 4/4/4 4/4/4 4/4/4 4/4/4 4/4/8 4/19 4/20 4/21	OGLETHORPE OGLETHORPE COCA-COLA NORMAN PARK NORMAN PARK NORMAN PARK CEORGIA STATE GEORGIA STATE Auburn Auburn Georgia Tech DeL AND REDS DeL and Reds Rollins Rollins Rollins Rollins Rollins Georgia State Roorman Junior College	W W W L L W W W W W W W W W W W W W W W	6 6 6 6 6 6 6 6 6 6 6 6 6 6 6 6 6 6 6
4/1 4/2 4/6 4/8 4/9 4/15 4/16 4/22 4/23 4/25 4/26 4/27 5/13 5/15 5/14 1933 Coach: 3/31 4/1 4/6 4/7 4/8 4/19 4/19 4/20 4/21 4/21 4/22	OGLETHORPE OGLETHORPE COCA-COLA NORMAN PARK NORMAN PARK NORMAN PARK CEORGIA STATE GEORGIA STATE Auburn Auburn Georgia Tech Georgia Tech Georgia Tech Georgia Tech Georgia Tech Georgia Georgia St. Augustine Del AND REDS Del and Reds Rollins (11-2-1) (4-4 SEC, T-4TI Brady Cowell NORMAN JUNIOR COLLEGE NORMAN JUNIOR COLLEGE DEL and Reds Rollins Rollins Georgia State Georgia State Georgia State Norman Junior College Norman Junior College	W W W L L W W W W W W W W W W W W W W W	6 6 6 6 6 6 6 6 6 6 6 6 6 6 6 6 6 6 6
4/1 4/2 4/6 4/8 4/9 4/15 4/16 4/12 4/23 4/25 4/26 4/27 4/28 4/30 5/3 5/15 5/15 5/15 5/13 5/14 4/16 4/17 4/46 4/47 4/48 4/7 4/19 4/19 4/20 4/21	OGLETHORPE OGLETHORPE COCA-COLA NORMAN PARK NORMAN PARK NORMAN PARK CEORGIA STATE GEORGIA STATE Auburn Auburn Georgia Tech DeL AND REDS DeL and Reds Rollins Rollins Rollins Rollins Rollins Georgia State Roorman Junior College	W W W L L W W W W W W W W W W W W W W W	6 6 6 6 6 6 6 6 6 6 6 6 6 6 6 6 6 6 6
4/1 4/2 4/6 4/8 4/9 4/15 4/16 4/22 4/23 4/25 4/26 4/27 4/28 4/30 5/3 5/7 5/14 1933 Coach 3/31 4/6 4/7 4/8 4/19 4/20 4/22 4/28	OGLETHORPE OGLETHORPE COCA-COLA NORMAN PARK NORMAN PARK NORMAN PARK CEORGIA STATE GEORGIA STATE Auburn Georgia Tech Georgia Tech Georgia Tech Georgia Tech Georgia St. Augustine Del AND REDS Del and Reds Rollins Rollins Rollins (11-2-1) (4-4 SEC, T-4TI Brady Cowell NORMAN JUNIOR COLLEGE NORMAN JUNIOR COLLEGE Del and Reds Rollins Georgia State Georgia State Georgia State Georgia State Norman Junior College Norman Junior College Norman Junior College Norman Junior College GEORGIA STATE	W W W L L W W W W W W W W W W W W W W W	6 6 6 6 6 6 6 6 6 6 6 6 6 6 6 6 6 6 6
4/1 4/2 4/6 4/8 4/9 4/15 4/16 4/22 4/23 4/23 4/25 5/3 5/14 1933 Coach: 3/31 4/1 4/6 4/7 4/22 4/28 4/29 5/5 5/15	OGLETHORPE OGLETHORPE COCA-COLA NORMAN PARK NORMAN PARK NORMAN PARK EGRGIA STATE GEORGIA STATE GEORGIA STATE Auburn Leorgia Tech Georgia St. Augustine Del AND REDS Del and Reds Rollins Rollins Rollins Rollins Rollins Rollins Rollins Ceorgia State Georgia State Norman Junior College Norman Junior College Norman Junior College CEORGIA STATE GEORGIA STATE GEORGIA STATE Del AND REDS ROLLINS	W W W U L W W W W W W W W W W W W W W W	6 6 6 6 6 6 6 6 6 6 6 6 6 6 6 6 6 6 6
4/1 4/2 4/6 4/8 4/9 4/15 4/16 4/22 4/23 4/23 4/26 4/27 4/28 4/30 5/13 5/14 1933 Coach: 3/31 4/1 4/6 4/7 4/20 4/21 4/22 4/23 4/22 5/5	OGLETHORPE OGLETHORPE COCA-COLA NORMAN PARK NORMAN PARK NORMAN PARK CEORGIA STATE GEORGIA STATE GEORGIA STATE Auburn Auburn Georgia Tech Georgia St. Augustine DeLAND REDS DeLand Reds Rollins Rollins Rollins Georgia State Georgia State Georgia State Norman Junior College Norman Junior College Corman Junior College CORGIA STATE DELAND REDS	W W W L L W W W W W W W W W W W L L L W	6 6 6 6 6 6 6 6 6 6 6 6 6 6 6 6 6 6 6

3/24 Baltimore Orioles

	SCORES		
	BALTIMORE ORIOLES	L	1
4/6 4/7	Georgia* Georgia*	W I	1!
4/9	Georgia Tech*	L	
4/10	Georgia Tech*	W	18
4/13	ROLLINS	W	1
4/14	ROLLINS	W	1
4/16 4/17	MILLSAP MILLSAP	W	10
4/30	GEORGIA*	L	- 10
5/4	Rollins	Ĺ	5
5/5	Rollins	L	5
	(7-13-1) (4-4 SEC, T-4T	н)	
3/24		L	0
3/27	NASHVILLE SOUTH ASSOC.	Ĺ	3
3/30	Jacksonville Tars	L	
4/3	JACKSONVILLE TARS	L	
4/5	GAINESVILLE HAWKS	W	
4/11 4/13	Daytona Beach	L L	
4/13	DeLand Reds MILLSAP	W	15
4/16	MILLSAP	T	13
4/18	Auburn*	Ĺ	
4/19	Auburn*	L	
4/20		W	8
4/24	TROY TEACHERS COLLEGE	W	
4/25	TROY TEACHERS COLLEGE	L	1
4/26	Rollins	L	
4/27	Rollins DE LAND REDS	L W	
5/2 5/6	DE LAND REDS Georgia*	W	
5/7	Georgia*	L	
5/10	ROLLINS	Ĺ	
5/11	ROLLINS	W	
1020	(7.0) (A A CEC T AT!!)		
	(7-9) (4-4 SEC, T-4TH) Ben Clemons		
4/9	GAINESVILLE HAWKS	L	4
4/11	GAINESVILLE HAWKS	L	
4/15	Auburn*	L	2
4/16 4/17	Auburn* Oglethorpe	L	-
4/18	Oglethorpe	L	
	Georgia*	W	10
4/21	Georgia*	L	
4/29	OGLETHORPE	W	
4/30	OGLETHORPE	W	
5/8	Rollins	W	
5/9	Rollins	W	
5/11 5/12	GEORGIA* GEORGIA*	W L	
5/16	ROLLINS	L	
5/16	ROLLINS	W	
1027	(10-7-1) (3-3 SEC, T-4T	u\	
Coach:	Lew Hardage		
4/2 4/3	OGLETHORPE OGLETHORPE	W L	
4/3	OGLETHORPE	L	7
	Raiford	W	
4/16	GEORGIA TECH*	W	10
4/17	GEORGIA TECH*	W	. !
4/23	AUBURN*	L	
4/24	AUBURN*	L	4
	Rollins Rollins	W	
5/6	Oglethorpe	T W	1
5/6	Oglethorpe	W	
5/7	Vanderbilt	W	
5/8	Vanderbilt	L	
5/10	Georgia*	L	
E /10	Georgia*	W	
5/10	ROLLING	W	
5/15	ROLLINS	L	Ç
5/15 5/15			
5/15 5/15 1938	(14-9) (4-2 SEC, 2ND)		
5/15 5/15 1938 Coach:	Lew Hardage	W	11
5/15 5/15 1938		W	
5/15 5/15 1938 Coach: 3/26	Lew Hardage State Prison		10
5/15 5/15 1938 Coach: 3/26 3/29 3/30 4/8	Lew Hardage State Prison OGLETHORPE OGLETHORPE Abraham Baldwin	W W L	8
5/15 5/15 1938 Coach: 3/26 3/29 3/30 4/8 4/9	Lew Hardage State Prison OGLETHORPE OGLETHORPE Abraham Baldwin Abraham Baldwin	W W L W	8
5/15 5/15 1938 Coach: 3/26 3/29 3/30 4/8	Lew Hardage State Prison OGLETHORPE OGLETHORPE Abraham Baldwin	W W L	

4/14	Georgia Tech*	W	11-1
4/15	Auburn*	W	4-3
4/16	Auburn*	L	5-6
	Stetson	L	5-7
	Rollins Rollins	L	0-1 0-3
	Rollins	W	4-0
4/27	STETSON	W	7-0
4/29	GEORGIA*	W	7-5
4/30	GEORGIA*	L	6-7
5/6 5/7	NAVAL AIR STATION NAVAL AIR STATION	W	11-5 9-5
5/13	ROLLINS	W	8-7
5/14	ROLLINS	Ĺ	6-8
	ROLLINS	L	2-8
	(11-8) (4-2 SEC, 3RD) Lew Hardage		
coac n: 3/25	Raiford	W	10-4
3/25	Raiford	W	9-7
	HAVANA	L	4-9
	HAVANA	W	14-7
	GEORGIA TECH*	W	14-2
	GEORGIA TECH* GAINESVILLE	W I	5-3 5-6
	Jacksonville Olympics	L	5-12
4/20	STETSON	W	15-4
4/20	STETSON	Ĺ	5-10
4/21	Rollins	L	1-5
4/22	Rollins	W	5-4
4/27 4/28	Oglethorpe Georgia*	W	13-1 5-3
4/28 4/29	Georgia*	L	1-12
1/23	AUBURN*	W	9-2
	AUBURN*	L	5-11
	ROLLINS	W	6-4
	ROLLINS	L	6-7
	(8-11-2) (3-6 SEC, T-81	TH)	
3/23		L	1-6
3/27	OGLETHORPE	W	3-2
3/28	OGLETHORPE	L	6-12
4/6	GAINESVILLE HAWKS	W	15-5
4/9	Miami (Fla.) Rollins	W L	18-13 5-6
4/10 4/11	Rollins	W	6-1
4/12	GEORGIA TECH*	ī	1-1
4/13	GEORGIA TECH*	W	7-1
4/20	PENSACOLA N.A.S.	L	5-7
4/21	PENSACOLA N.A.S.	W	13-0
4/26	GEORGIA*	L	10-11
4/27 5/1	GEORGIA* Alabama*	<u> </u>	3-12 2-6
5/2	Alabama*	L	6-8
5/3	Auburn*	L	1-2
5/4	Auburn*	W	4-2
5/6	Georgia Tech*	L	8-9
5/7 c/10	Georgia Tech*	W	8-5
5/10 5/11	ROLLINS ROLLINS	T	2-2 0-3
	(8-7) (2-6 SEC, T-10TH)		0
	Sam McAllister		
3/26		L	3-12
3/27	ALABAMA*	L	3-5
4/2	Rollins TAMPA	W L	15-2
4/12 4/19	Tampa	W	2-7 7-2
4/23	Georgia Tech*	W	5-3
4/24	Georgia Tech*	Ü.	1-4
4/25	Georgia*	L	1-11
4/26	Georgia*	L	0-9
5/2	AUBURN*	L	9-10
5/3	AUBURN*	W	6-5
5/6 5/10	McDILL FIELD CAMP BLANDING	W	10-2 12-2
الا إد	ROLLINS	W	9-4
5/12	ROLLINS	W	6-5
5/13	(6-6)		
Coach:	Sam McAllister	w	Γ 4
5/13 1942 Coach: 3/21	Sam McAllister 143rd Infantry	W	5-4 2-0
5/13 1942 Coach : 3/21 3/28	Sam McAllister		5-4 2-0 8-7
5/13 1942	Sam McAllister 143rd Infantry 143RD INFANTRY	W	2-0
5/13 1942 Coach : 3/21 3/28 4/8	Sam McAllister 143rd Infantry 143RD INFANTRY MAYPORT SECURITY BASE	W	2-0 8-7

4/22	774TH TANK DIVISION	W	5-
4/24	JACKSONVILLE MARINES	W	7-
4/28 4/30	ORLANDO AIR BASE Naval Air Base	L	9-1 4-
5/1	NAVAL AIR BASE	L	7-1
5/8	NAVAL AIR BASE	Ĺ	6-
5/9	Naval Air Base	L	2-1
<u>1944</u>			
	ot field team due to World V (2-9)	Var II)	
	Bob Pittman		
	CAMP BLANDING	L	2-1
4/4 4/7	MARIANNA AAF Sanford N.A.S.	L	2-1 4-
4/11	PINECASTLE AAF	L	6-1
4/18	WAYCROSS AAF	Ĺ	8-
4/21	State Prison	W	4-
4/25	Bushnell CWS	W	17-1
4/28 4/29	Pinecastle AAF Food Machinery	L	6- 12-1
4/30	BUSHNELL CWS	L	7-
5/2	SANFORD N.A.S.	Ĺ	1-
1946	(4-17-2) (1-7 SEC, 7TH))	
	Sam McAllister		
3/13	Atlanta Crackers Atlanta Crackers	L	6-1 4-
3/21 3/23	State Prison	W	12
3/27	16TH FLEET	W	3-
3/30	McDill Field	L	13-1
4/3	Naval Air Station	T	3-
4/6 4/10	McDILL FIELD JACKSONVILLE N.A.S.	W L	7 3-
4/12	Auburn*	L	1-
4/13	Auburn*	W	4
4/16	Green Cove N.A.S.	L	2-
4/18	JACKSONVILLE NATTC	L	5-
4/20 4/20	Jacksonville N.A.S. Jacksonville N.A.S.	L	0- 4-
4/22	GEORGIA*	Ĺ	2
4/23	GEORGIA*	L	1-
4/27	BANANA RIVER N.A.S.	L	1-1
4/29	AUBURN*	L	1-
4/30 5/2	AUBURN* lacksonville N.A.S.	L	0-
5/4	Banana River N.A.S.	Ĺ	4-
5/10	Georgia*	Ĺ	6-
5/11	Georgia*	L	6-
	(14-15) (2-6 SEC, 12TH Sam McAllister)	
3/21	DeLand Hatters	L	5-
3/22 3/25	DeLand Hatters Green Cove N.A.S.	L	2-1 7-2
3/28	Tampa Smokers	Ĺ	2-1
4/1	JACKSONVILLE N.A.S.	W	6
	Miami (Fla.)	L	5-
4/4			0
4/5	Miami (Fla.)	L	
4/5 4/9	Jacksonville NATTC	W	9.
4/5 4/9 4/11			9. 6.
4/5 4/9 4/11 4/12	Jacksonville NATTC GEORGIA* GEORGIA* Tampa	W W	9-1 4-
4/5 4/9 4/11 4/12 4/15 4/16	Jacksonville NATTC GEORGIA* GEORGIA* Tampa Southern College	W W L W	9-1 9-1 4- 6-
4/5 4/9 4/11 4/12 4/15 4/16 4/18	Jacksonville NATTC GEORGIA* GEORGIA* Tampa Southern College Rollins	W W L W	9- 6- 9-1 4- 6- 7
4/5 4/9 4/11 4/12 4/15 4/16 4/18 4/19	Jacksonville NATTC GEORGIA* GEORGIA* Tampa Southern College Rollins	W W L W W W	9-1 9-1 4- 6- 7
4/5 4/9 4/11 4/12 4/15 4/16 4/18 4/19 4/23	Jacksonville NATTC GEORGIA* GEORGIA* Tampa Southern College Rollins	W W L W	9-1 9-1 4- 6- 7 3
4/5 4/9 4/11 4/12 4/15 4/16 4/18 4/19 4/23 4/25 4/26	Jacksonville NATTC GEORGIA* GEORGIA* Tampa Southern College Rollins Rollins JACKSONVILLE NATTC Auburn* Auburn*	W W L W W W L L L L	9-1 9-1 4- 6- 7 3 10-1
4/5 4/9 4/11 4/12 4/15 4/16 4/18 4/19 4/23 4/25 4/26 4/29	Jacksonville NATTC GEORGIA* GEORGIA* Tampa Southern College Rollins Rollins JACKSONVILLE NATTC Auburn* TAMPA	W W L W W W U L L L L	9-1 9-1 4- 6- 7 3 10- 1- 3-
4/5 4/9 4/11 4/12 4/15 4/16 4/18 4/19 4/23 4/25 4/26 4/29 5/2	Jacksonville NATTC GEORGIA* GEORGIA* Tampa Southern College Rollins Rollins JACKSONVILLE NATTC Auburn* TAMPA Georgia*	W W U W W W W L L L L	9-1 9-1 4- 6- 7 3 10- 1- 3- 7-2
4/5 4/9 4/11 4/12 4/15 4/16 4/18 4/19 4/23 4/25 4/26 4/29 5/2 5/3	Jacksonville NATTC GEORGIA* GEORGIA* Tampa Southern College Rollins Rollins JACKSONVILLE NATTC Auburn* Taburn* Tampa Georgia* Georgia*	W W L W W W U L L L L	9- 6- 9- 4- 6- 7- 3- 10- 11- 3- 72- 8- 6-
4/5 4/9 4/11 4/12 4/15 4/16 4/18 4/19 4/23 4/25 4/26 4/29 5/2 5/3 5/5	Jacksonville NATTC GEORGIA* GEORGIA* Tampa Southern College Rollins Rollins JACKSONVILLE NATTC Auburn* TAMPA Georgia*	W W L W W W L L L L L U W	9-1 9-1 4- 6- 7 3-10- 1- 3- 7-2 8- 6-
4/5 4/9 4/11 4/12 4/15 4/16 4/18 4/19 4/23 4/25 4/26 4/29 5/2 5/3 5/5 5/7	Jacksonville NATTC GEORGIA* GEORGIA* Tampa Southern College Rollins JACKSONVILLE NATTC Auburn* TAMPA Georgia* Georgia* Georgia* SOUTHERN COLLEGE STETSON ROLLINS	W W U W W W U L L L U W W W U L L L L U W W W U L L L U W W W U L L U W W W U L L U W W W U L U W W W U L U W W W U L U W W W U L U W W W W	9-1 9-1 4-4 6- 77 3-10- 1-1- 3-17-1 10- 3-1
4/5 4/9 4/11 4/12 4/15 4/16 4/18 4/19 4/23 4/25 4/26 4/29 5/2 5/3 5/5 5/7 5/9 5/10	Jacksonville NATTC GEORGIA* GEORGIA* Tampa Southern College Rollins Rollins JACKSONVILLE NATTC Auburn* Auburn* TAMPA Georgia* Georgia* SOUTHERN COLLEGE STETSON ROLLINS ROLLINS	W W U W W W U L L L U W W U L L L L U W W U L L L U W W U L L L U W W W U L L L L	9-1 9-1 4-4 6- 77 3-3 10- 1-1 7-2 8-1 10- 10- 3-1 10- 3-1 10- 6-2
4/5 4/9 4/11 4/12 4/15 4/16 4/18 4/19 4/23 4/25 4/26 4/29 5/2 5/3 5/5 5/7 5/9 5/10 5/12	Jacksonville NATTC GEORGIA* GEORGIA* Tampa Southern College Rollins Rollins JACKSONVILLE NATTC Auburn* TAMPA Georgia* Georgia* SOUTHERN COLLEGE STETSON ROLLINS AUBURN*	W W U U U U U U U U U U U U U U U U U U	9-1 4-1 6-2 7 3 3-1 10-1 11-1 3-1 10-1 10-1 10-1 3-1 10-1 3-1 10-1 3-1 10-1 3-1 10-1 3-1 10-1 3-1 10-1 3-1 10-1 3-1 10-1 3-1 10-1 3-1 10-1 3-1 10-1 3-1
4/5 4/9 4/11 4/12 4/15 4/16 4/18 4/19 4/23 4/25 5/2 5/3 5/5 5/7 5/9 5/10 5/12 5/13	Jacksonville NATTC GEORGIA* GEORGIA* Tampa Southern College Rollins Rollins JACKSONVILE NATTC Auburn* TAMPA Georgia* Georgia* SOUTHERN COLLEGE STETSON ROLLINS ROLLINS AUBURN* AUBURN*	W W U W W W U L L L U W W U L L L L U W W U L L L U W W U L L L U W W W U L L L L	9-1 4-1 6 7 3 10 11 3 7-2 8 17-1 10- 3-1 2- 7-2 2-
4/5 4/9 4/11 4/12 4/15 4/16 4/18 4/19 4/23 4/25 4/26 4/29 5/2 5/3 5/5 5/7 5/9 5/10	Jacksonville NATTC GEORGIA* GEORGIA* Tampa Southern College Rollins Rollins JACKSONVILLE NATTC Auburn* TAMPA Georgia* Georgia* SOUTHERN COLLEGE STETSON ROLLINS AUBURN*	W W U U U U U U U U U U U U U U U U U U	9-9-9-9-9-9-9-9-9-9-9-9-9-9-9-9-9-9-9-

YEAR-BY-YEAR RESULT

Coach:	Dave Fuller		
3/22	ALABAMA*	L	2-10
3/23	ALABAMA*	L	1-17
3/25	GEORGIA TEACHERS COLLEGE	W	12-9
4/3	Tampa	W	4-
4/7	Ole Miss*	W	4-
4/7	Ole Miss*	L	2-8
4/8	Ole Miss*	L	1-8
4/9	Mississippi State*	L	7-8
4/16	ROLLINS	T	12-12
4/17	ROLLINS	L	5-8
4/21	Auburn*	L	1-1
4/22	Auburn*	L	5-9
4/23	Alabama*	W	4-2
4/24	Alabama*	W	3-
4/28	TAMPA	W	14-
4/30	SOUTHERN COLLEGE	W	7-0
5/1	Stetson	L	6-10
5/3	MISSISSIPPI STATE*	L	3-15
5/4	MISSISSIPPI STATE*	L	6-7
5/7	MIAMI (Fla.)	W	16-7
5/8	MIAMI (Fla.)	W	8-7
5/14	Rollins	L	4-5
5/15	Rollins	L	5-8
5/18	STETSON	W	6-2
5/22	Southern College	L	8-9

1949	(17-13) (5-7 SEC, 7T	н)	
Coach	Dave Fuller		
3/18	NORTH CAROLINA	W	6-0
3/19	NORTH CAROLINA	L	2-9
3/21	ALABAMA*	L	0-4
3/22	ALABAMA*	L	2-16
3/23	GEORGIA TECH*	W	6-1
3/24	GEORGIA TECH*	W	11-1
3/30	STETSON	W	6-1
4/1	OLE MISS*	W	3-2
4/2	OLE MISS*	L	2-4
4/7	Southern College	W	8-4
4/8	Miami (Fla.)	W	17-4
4/9	Miami (Fla.)	L	8-9
4/14	Tampa	L	4-7
4/15	CLEMSON	W	9-7
4/16	CLEMSON	W	14-13
4/22	ROLLINS	W	4-3
4/23	ROLLINS	L	2-7
4/27	Georgia*	L	3-8
4/28	Georgia*	L	0-4
4/30	Georgia Tech*	L	1-11
4/30	Georgia Tech*	W	6-3
5/4	Stetson	W	2-0
5/6	AUBURN*	W	8-4
5/7	AUBURN*	L	1-2
5/10	SOUTHERN COLLEGE	W	4-2
5/13	MIAMI (Fla.)	W	9-5
5/14	MIAMI (Fla.)	L	4-7
5/17	TAMPA	W	7-6
5/20	Rollins	W	3-2
5/21	Rollins	L	3-4

Coach:	: Dave Fuller		
3/17	NORTH CAROLINA	W	7-5
3/18	NORTH CAROLINA	L	6-7
3/20	GEORGIA*	W	7-3
3/21	GEORGIA*	W	8-6
3/24	AUBURN*	W	7-6
3/25	AUBURN*	W	14-4
3/29	Leesburg	W	7-6
3/31	Tampa	W	12-7
4/1	GAINESVILLE	W	17-9
4/4	BRADLEY TECH	W	7-5
4/5	BRADLEY TECH	W	10-6
4/7	Miami (Fla.)	W	3-2
4/8	Miami (Fla.)	L	3-5
4/10	Stetson	L	2-6
4/11	GAINESVILLE	W	6-2
4/14	TAMPA	W	19-6
4/18	FLORIDA SOUTHERN	W	20-8
4/21	Rollins	W	3-2
4/22	Rollins	W	10-6
4/26	Auburn*	L	4-5
4/27	Auburn*	W	5-3
4/28	Alabama*	L	6-7
4/29	Alabama*	L	2-3
5/1	MIAMI (Fla.)	W	6-4

8	SCORES		
5/2	MIAMI (Fla.)	L	9-1
5/6	Florida Southern	W	7-
/11	STETSON	W	11-
/12	ROLLINS	L	8-1
/13	ROLLINS	L	1-
195 [.]	1 (16-9) (9-7 SEC, 4TH)		
	n: Dave Fuller TENNESSEE*	L	6-1
	TENNESSEE*	W	15-
	GEORGIA*	W	3-
	GEORGIA*	W	10-
	GEORGIA TECH*	W	10-
	GEORGIA TECH*	Ĺ	8-1
	Rollins	Ĺ	2-
	Rollins	W	8
	Georgia Tech*	W	15-
	Georgia*	W	13-
	Georgia*	W	12-
	Tennessee*		3-
	Tennessee*	L	2-
	Georgia Tech*	W	7-
	FLORIDA SOUTHERN	W	15-
	MIAMI (Fla.)	vv	3-
	MIAMI (Fla.)	W	17-1
		L	
	AUBURN*		2-1
	AUBURN*	W	19-
	STETSON	W	24-
	Auburn*	L	5.
	Auburn*	L	1-
	Stetson	W	8-
	ROLLINS ROLLINS	W	17- 11-
listr	n: Dave Fuller ict III Playoffs hampions		
	GEORGIA TECH*	W	9.
	GEORGIA TECH*	W	13-
	GEORGIA*	T	12-1
	GEORGIA*	W	2
	TENNESSEE*	W	7-
	TENNESSEE*	W	8-
	Tennessee*	W	15
	Miami (Fla.)	W	4
	Miami (Fla.)	W	8-
	Rollins	W	6
	Rollins	W	2
	ROLLINS	W	4-
	ROLLINS	W	6
	Georgia*	W	8-
	Georgia*	W	4-
	Georgia Tech*	L	5-
	Georgia Tech*	W	13-
	Auburn*	W	12-
	Auburn*	W	7-
	MIAMI (Fla.)	W	10-
	MIAMI (Fla.)	T	13-1
	AUBURN*	W	3.
	AUBURN*		
lictr			
,,,,,,,	irt III Plavoffs (Kannanolis, N	L	5-
	ict III Playoffs (Kannapolis, N. Pollins		
_	Rollins		4-
	Rollins Tennessee	W	4- 10-
	Rollins		4- 10- 11-
oacl	Rollins Tennessee Rollins Duke 3 (13-7-1) (12-5 SEC, 3R	W W L	4- 10- 11-
	Rollins Tennessee Rollins Duke 3 (13-7-1) (12-5 SEC, 3F 1: Dave Fuller	W W L	4- 10- 11- 3-
	Rollins Tennessee Rollins Duke 3 (13-7-1) (12-5 SEC, 3R 1: Dave Fuller GEORGIA*	W W L	4- 10- 11- 3-
	Rollins Tennessee Rollins Duke 3 (13-7-1) (12-5 SEC, 3R 1: Dave Fuller GEORGIA* GEORGIA*	W W L W L	4- 10- 11- 3-
	Rollins Tennessee Rollins Duke 3 (13-7-1) (12-5 SEC, 3F 1: Dave Fuller GEORGIA* GEORGIA* GEORGIA TECH*	W W L W L W W	4- 10- 11- 3- 20- 2- 15-
	Rollins Tennessee Rollins Duke 3 (13-7-1) (12-5 SEC, 3F 1: Dave Fuller GEORGIA* GEORGIA* GEORGIA TECH* GEORGIA TECH*	W W L W L W W W	20- 20- 15- 13-
	Rollins Tennessee Rollins Duke 3 (13-7-1) (12-5 SEC, 3F 1: Dave Fuller GEORGIA* GEORGIA* GEORGIA TECH* KENTUCKY*	W W L W L W W W W W	4- 10- 11- 3- 20- 2- 15- 13-
	Rollins Tennessee Rollins Duke 3 (13-7-1) (12-5 SEC, 3R 1: Dave Fuller GEORGIA* GEORGIA* GEORGIA* GEORGIA TECH* KENTUCKY* KENTUCKY*	W W L W W W W W W	20- 20- 15- 13- 10- 9-
	Rollins Tennessee Rollins Duke 3 (13-7-1) (12-5 SEC, 3F 1: Dave Fuller GEORGIA* GEORGIA* GEORGIA TECH* KENTUCKY*	W W L W L W W W W W	4- 10- 11- 3- 20- 2- 15- 13-
	Rollins Tennessee Rollins Duke 3 (13-7-1) (12-5 SEC, 3R 1: Dave Fuller GEORGIA* GEORGIA* GEORGIA* GEORGIA TECH* KENTUCKY* KENTUCKY*	W W L W W W W W W	20- 20- 15- 13- 10- 9-
	Rollins Tennessee Rollins Duke 3 (13-7-1) (12-5 SEC, 3R 1: Dave Fuller GEORGIA* GEORGIA* GEORGIA TECH* KENTUCKY* Tennessee*	W W L W W W W W W W	20- 20- 15- 13- 10- 9-
	Rollins Tennessee Rollins Duke 3 (13-7-1) (12-5 SEC, 3F 1: Dave Fuller GEORGIA* GEORGIA* GEORGIA TECH* KENTUCKY* Tennessee* Tennessee*	W	20 10 11 20 20 15 10 6

Rollins T		W	6-2
## SSS (12-10) (9-7 SEC, 5TH) Sach: Dave Fuller		L	1-3
Miami (Fla.) W Miami (Fla.) W Miami (Fla.) W GEORGIA* W GEORGIA* W GEORGIA* L CLEMSON L LEMSON W GEORGIA TECH* W GEORGIA TECH* W GEORGIA TECH* W TENNESSEE* L Tennessee* W TENNESSEE* L Tennessee* W Georgia Tech* W Georgia Tech* L AUBURN* L AUBURN* L AUBURN* L AUBURN* L Georgia* W Georgia* U Georgia* U Georgia* L Georgia* C L Georgia* C C Ge		l	1-1
Miami (Fla.) W Miami (Fla.) W GEORGIA* W GEORGIA* L CLEMSON L CLEMSON L CLEMSON W GEORGIATECH* W GEORGIATECH* W GEORGIATECH* L Rollins L Rollins L Rollins L TENNESSEE* W TENNESSEE* W TENNESSEE* W Georgia Tech* W Georgia Tech* U AUBURN* L AUBURN* L AUBURN* L AUBURN* L Georgia* W Georgia* L GEORGIA* W GEORGIA* W GEORGIA* W GEORGIA* W GEORGIA* W GEORGIA* W GEORGIA* L GEORGIA* W GEORGIA* W GEORGIA* W GEORGIA* L GEORGIA* W GEORGIA* L GEORGIA* W GEORGIA	7 SEC, 51	ГН)	
Miami (Fla.) W GEORGIA* W GEORGIA* L 1		14/	0.7
GEORGIA* GEORGIA* GEORGIA* L CLEMSON L CLEMSON U GEORGIA TECH* W GEORGIA TECH* W GEORGIA TECH* L Rollins L TENNESSEE* U TENNESSEE* U TENNESSEE* U TENNESSEE* U Tennessee* W Georgia Tech* W Georgia Tech* U Georgia Tech* U Georgia Tech* U Georgia Tech* U Georgia* W Georgia* U GEORGIA* GEORGIA* GEORGIA TECH* W AUBURN* AUBURN* W			9-7 9-8
GEORGIA* L CLEMSON L CLEMSON L CLEMSON L CLEMSON L CLEMSON W GEORGIA TECH* W GEORGIA TECH* L Rollins L Rol			13-0
CLEMSON			10-14
CLEMSON W GEORGIA TECH* W GEORGIA TECH* W GEORGIA TECH* L Rollins L Rollins L TENNESSEE* W TENNESSEE* L Tennessee* W Georgia Tech* W Georgia Tech* L AUBURN* L AUBURN* L AUBURN* L Georgia* W Georgia* L GEORGIA* L GEORGIA* L GEORGIA* L GEORGIA TECH* W GEORGIA TECH* W GEORGIA TECH* W GEORGIA TECH* U MIAMI (Fla.) L Georgia* L Tennessee* W Tennes			2-3
GEORGIA TECH* GEORGIA TECH* L Rollins L Rollins L TENNESSEE* W TENNESSEE* W Tennessee* W Georgia Tech* Georgia Tech* L AUBURN* L AUBURN* L AUBURN* L AUBURN* L Georgia* W Georgia* U GEORGIA* GEORGIA* GEORGIA* GEORGIA* GEORGIA TECH* W AUBURN* W KENTUCKY* W Miami (Fla.) W Miami (Fla.) W Miami (Fla.) W GEORGIA* C GEORGIA* U GEORGIA* U GEORGIA* U GEORGIA* U Tennessee* W Te			10-9
GEORGIA TECH* Rollins L Rollins L Rollins L TENNESSEE* W TENNESSEE* L Tennessee* W Georgia Tech* AUBURN* L AUBURN* L AUBURN* L AUBURN* Georgia* W Georgia* W Georgia Tech* W Georgia Tech* AUBURN* L AUBURN* L AUBURN* L AUBURN* L GEORGIA* GEORGIA* GEORGIA* GEORGIA* GEORGIA* GEORGIA* GEORGIA TECH* MIAMI (Fla.) Georgia* W MIAMI (Fla.) Georgia* L Georgia Tech* C MIAMI (Fla.) Georgia* L Tennessee* Georgia Tech* Georgia Tech* Georgia Tech* Georgia Tech* Georgia Tech* GEORGIA TECH* W AUBURN* W AUBURN* W AUBURN* W AUBURN* W AUBURN* W AUBURN* W TENNESSEE* L TENNESSEE* U 356 (20-4) (13-3 SEC, 1ST) EE Champions Dach: Dave Fuller GEORGIA TECH* W GEORGIA	*		16-5
Rollins L Rollins L Rollins L Rollins L Rollins L TENNESSEE* W TENNESSEE* W TENNESSEE* L Tennessee* W Georgia Tech* W Georgia Tech* W Georgia Tech* L AUBURN* L AUBURN* L AUBURN* L Georgia* W Georgia* W Georgia* W Georgia* W Georgia* W Georgia* W GEORGIA* L GEORGIA TECH* W AUBURN*			4-13
Rollins L TENNESSEE* W TENNESSEE* L Tennessee* W Georgia Tech* W Georgia Tech* W Georgia Tech* L AUBURN* L AUBURN* L AUBURN* L AUBURN* L Georgia* W Georgia* L GEORGIA* L GEORGIA* L GEORGIA* L GEORGIA TECH* W			2-5
TENNESSEE* Tennessee* W Tennessee* W Georgia Tech* W Georgia Tech* L AUBURN* L AUBURN* L AUBURN* L AUBURN* L Georgia* W Georgia* U Georgia* U Georgia* U Georgia* L GEORGIA* L GEORGIA* L GEORGIA* L GEORGIA* L GEORGIA TECH* W GEORGIA TECH* U MIAMI (Fla.) L Georgia* L Tennessee* L Tennessee* L Tennessee* L ROLLINS L ROLLINS L ROLLINS L AUBURN* W AUBURN* W AUBURN* W AUBURN* W AUBURN* W AUBURN* W TENNESSEE* U TENNESSEE* U SOS (20-4) (13-3 SEC, 1ST) EE Champions Dach: Dave Fuller GEORGIA TECH* W TENNESSEE* U SOS (20-4) (13-3 SEC, 1ST) EE Champions Dach: Dave Fuller GEORGIA TECH* W GEORGIA T		L	9-11
Tennessee* W Tennessee* W Georgia Tech* W Georgia Tech* U AUBURN* L AUBURN* L AUBURN* L AUBURN* L Georgia* W Georgia* W Georgia* W Georgia* W Georgia* W 955 (8-12) (7-9 SEC, T-7TH) Dach: Dave Fuller GEORGIA* L GEORGIA* L GEORGIA* L GEORGIA TECH* W GEORGIA TECH* U MIAMI (Fla.) W MIAMI (Fla.) L Georgia* L Tennessee* W Georgia Tech* W Georgia Tech* W Georgia Tech* W Georgia Tech* U ROLLINS L ROLLINS L ROLLINS L RULINS L RUBURN* W AUBURN* W AUBURN* W AUBURN* W AUBURN* W TENNESSEE* L TENNESSEE* W 956 (20-4) (13-3 SEC, 1ST) EE Champions Dach: Dave Fuller GEORGIA TECH* W GEORG		W	4-3
Tennessee* W Georgia Tech* W Georgia Tech* L AUBURN* L AUBURN* L AUBURN* L AUBURN* L Georgia* W Georgia* W Georgia* W Georgia* W Georgia* W 3955 (8-12) (7-9 SEC, T-7TH) Dach: Dave Fuller GEORGIA* L GEORGIA* L GEORGIA TECH* W GEORGIA TECH* L MIAMI (Fla.) L Georgia* L Georgia* L Georgia* L Georgia* L GEORGIA TECH* W AUBURN* W AUBURN		L	1-6
Georgia Tech*		W	9-6
Georgia Tech*		W	7-4
AUBURN* L AUBURN* L AUBURN* L AUBURN* L AUBURN* L Georgia* W Georgia* W 955 (8-12) (7-9 SEC, T-7TH) Dach: Dave Fuller GEORGIA* L GEORGIA* L GEORGIA ECH* W GEORGIA TECH* W GEORGIA TECH* L MIAMI (Fla.) L Georgia* L Georgia* L Georgia* L Georgia* L Georgia* L Georgia* L Tennessee* W Georgia Tech* L ROLLINS L ROLLINS L ROLLINS L RULINS L AUBURN* W GEORGIA TECH* W GEOR		W	15-5
AUBURN* L Auburn* W Auburn* L Georgia* W Georgia* W Georgia* W 955 (8-12) (7-9 SEC, T-7TH) Dach: Dave Fuller GEORGIA* L GEORGIA* L GEORGIA TECH* W GEORGIA TECH* W GEORGIA TECH* L MIAMI (Fla.) W MIAMI (Fla.) L Georgia* L Tennessee* L Tennessee* W Georgia Tech* W AUBURN* W GEORGIA TECH* W GEORGIA TECH		L	3-6
Auburn*			4-8
Auburn* L Georgia* W Georgia* W 955 (8-12) (7-9 SEC, T-7TH) Dach: Dave Fuller GEORGIA* L GEORGIA* L GEORGIA ECH* W GEORGIA TECH* W GEORGIA TECH* L MIAMI (Fla.) W MIAMI (Fla.) L Georgia* L Georgia* L Georgia* L Tennessee* W Georgia Tech* L ROLLINS L Auburn* W AUBURN* W AUBURN* W AUBURN* W TENNESSEE* L TENNESSEE* L TENNESSEE* W 956 (20-4) (13-3 SEC, 1ST) EC Champions Dach: Dave Fuller GEORGIA TECH* W GEORGIA TE			1-2
Georgia W Georgia W			3-1
Georgia W W Sec. T-7TH T-7TH Sec. T-7TH T-7TH Sec. T-7TH			2-5
955 (8-12) (7-9 SEC, T-7TH) pach: Dave Fuller GEORGIA* GEORGIA* GEORGIA TECH* W GEORGIA TECH* W MIAMI (Fla.) MIAMI (Fla.) L Georgia* L Georgia* L Georgia L Tennessee* L Tennessee* W Georgia Tech* W Auburn* Auburn* Auburn* W Auburn* W AUBURN* W TENNESSEE* TENNESSEE* TENNESSEE* U SEC (Aampions Dach: Dave Fuller GEORGIA TECH* W GEORGIA TECH* W GEORGIA TECH* W KENTUCKY* W KENTUCKY* W Miami (Fla.) W Miami (Fla.) W Miami (Fla.) W Miami (Fla.) W Mimin (F			9-7
Dack: Dave Fuller GEORGIA* L GEORGIA* L GEORGIA* L GEORGIA* L GEORGIATECH* W GEORGIATECH* W GEORGIATECH* L MIAMI (Fla.) L Georgia* L Georgia* L Georgia* L Georgia* L Georgia* L Georgia* L Tennessee* W Georgia Tech* W Georgia Tech* W Georgia Tech* L ROLLINS L L Auburn* W GEORGIATECH* W Minni (Fla.) W KENTUCKY* W KENTUCKY* W KENTUCKY* W Minni (Fla.) W Rollins L Florida State W Auburn* L Auburn* L GEORGIA* L GEORGIA* W Tennessee* W Tennessee* W Tennessee* W Auburn* L GEORGIA* L GEORGIA* C C C C C C C C C		W	11-9
Dack: Dave Fuller GEORGIA* L GEORGIA* L GEORGIA* L GEORGIA* L GEORGIATECH* W GEORGIATECH* W GEORGIATECH* L MIAMI (Fla.) L Georgia* L Georgia* L Georgia* L Georgia* L Georgia* L Georgia* L Tennessee* W Georgia Tech* W Georgia Tech* W Georgia Tech* L ROLLINS L L Auburn* W GEORGIATECH* W Minni (Fla.) W KENTUCKY* W KENTUCKY* W KENTUCKY* W Minni (Fla.) W Rollins L Florida State W Auburn* L Auburn* L GEORGIA* L GEORGIA* W Tennessee* W Tennessee* W Tennessee* W Auburn* L GEORGIA* L GEORGIA* C C C C C C C C C	SEC. T-7	TH)	
GEORGIA* GEORGIA TECH* GEORGIA TECH* W GEORGIA TECH* W MIAMI (Fla.) MIAMI (Fla.) L Georgia* L Tennessee* L Tennessee* W Georgia Tech* W Georgia Tech* W Georgia Tech* L ROLLINS L ROLLINS L AUBURN* AUBURN* W AUBURN* W TENNESSEE* TENNESSEE* U SOS (20-4) (13-3 SEC, 1ST) EC Champions Dach: Dave Fuller GEORGIA TECH* W KENTUCKY* W KENTUCKY* W Miami (Fla.) W Mimini (Fla	,	,	
GEORGIA TECH*		L	4-20
GEORGIA TECH* MIAMI (Fla.) MIAMI (Fla.) MIAMI (Fla.) L Georgia* L Georgia* L Tennessee* U Tennessee* W Georgia Tech* W Georgia Tech* ROLLINS L ROLLINS W AUBURN* W AUBURN* W TENNESSEE* W SEC (Ca-4) (13-3 SEC, 1ST) EE (Champions BOSC (20-4) (13-3 SEC, 1ST) EE (Champions BOSC (20-4) (13-3 SEC, 1ST) EE (Champions BOSC (20-4) (13-3 SEC, 1ST) EE (Champions L Florida State Auburn* L Auburn* L Auburn* L Auburn* L GEORGIA* W Tennessee* W Tennes		L	4-11
MIAMI (Fla.) W MIAMI (Fla.) L Georgia* L Georgia* L Tennessee* L Tennessee* W Georgia Tech* W Georgia Tech* W Georgia Tech* L ROLLINS L ROLLINS L Auburn* W Auburn* L AUBURN* W AUBURN* W AUBURN* W TENNESSEE* L TENNESSEE* L TENNESSEE* L TENNESSEE* W SOG (20-4) (13-3 SEC, 1ST) EE (Champions Dave Fuller GEORGIA TECH* W GEORGIA TECH* W GEORGIA TECH* W GEORGIA TECH* W MINDIANA W INDIANA W INDIANA W KENTUCKY* W KENTUCKY* W KENTUCKY* W Miami (Fla.) W Miami (Fla.) W Miami (Fla.) W ROBINS L Florida State W Auburn* L Auburn* L Auburn* W GEORGIA* C GEORGIA* U GEORGIA* U GEORGIA* U GEORGIA* U Tennessee* W Te		W	11-3
MIAMI (Fla.) L Georgia	*	L	7-11
Georgia L Georgia L Georgia L Tennessee L Tennessee L Tennessee L Tennessee L Tennessee W Georgia Tech W Georgia Tech W Georgia Tech L ROLLINS L ROLLINS L Auburn L Auburn L Auburn W Auburn W Auburn W TENNESSEE L TENNESSEE L TENNESSEE L TENNESSEE W TENNESSEE TENNESSEE W TENNESSEE TENNESSE		W	4-0
Georgia* L Tennessee* L Tennessee* L Tennessee* W Georgia Tech* W Georgia Tech* W Georgia Tech* L ROLLINS L AUBURN* W AUBURN* W AUBURN* W AUBURN* W AUBURN* W TENNESSEE* L TENNESSEE* W W TENNESSEE* TENNESSEE* TENNESSEE* TENNESSEE* TENNESSEE* TENNESSEE* TENNESSEE* TENNESSEE* TENNESSEE* TENNE		L	0-3
Tennessee* L Tennessee* W Georgia Tech* W Georgia Tech* W Georgia Tech* L ROLLINS L ROLLINS L Auburn* W AUBURN* W AUBURN* W TENNESSEE* L TENNESSEE* L TENNESSEE* W 956 (20-4) (13-3 SEC, 1ST) ECC (hampions back: Dave Fuller GEORGIA TECH* W GEORGIA TECH* W GEORGIA TECH* W MINDIANA W INDIANA W INDIANA W KENTUCKY* W KENTUCKY* W KENTUCKY* W Miami (Fla.) W Miami (Fla.) W Mimi (Fla.) W Mollins L Florida State W Auburn* L Auburn* L Auburn* W GEORGIA* C GEORGIA* C GEORGIA* C GEORGIA* C GEORGIA* C GEORGIA* W Tennessee* W Tennesse			5-9
Tennessee* W Georgia Tech* W Georgia Tech* W Georgia Tech* L ROLLINS L ROLLINS L Auburn* W Auburn* W AUBURN* W AUBURN* W TENNESSEE* L TENNESSEE* L TENNESSEE* W 956 (20-4) (13-3 SEC, 1ST) EE Champions Dach: Dave Fuller GEORGIA TECH* W GEORGIA TECH* W GEORGIA TECH* W INDIANA W INDIANA W KENTUCKY* W KENTUCKY* W Miami (Fla.) W Miami (Fla			3-5
Georgia Tech* W Georgia Tech* L ROLLINS L ROLLINS L Aubum* W Aubum* W Aubum* W Aubum* W Aubum* W TENNESSEE* L TENNESSEE* L TENNESSEE* W See			1-5
Georgia Tech* L ROLLINS L ROLLINS L Auburn* W TENNESSEE* L TENNESSEE* W Sec. TENNESSEE* W Auburn* L CEChampionship Sec. TENNESSEE* W Auburn* W Auburn* L Sec. TECHAMPIONSHIP			7-5
ROLLINS L ROLLINS L ROLLINS L Auburn* W Auburn* L AUBURN* W AUBURN* W AUBURN* W AUBURN* W TENNESSEE* L TENNESSEE* L TENNESSEE* W 956 (20-4) (13-3 SEC, 1ST) EE Champions bach: Dave Fuller GEORGIA TECH* W GEORGIA TECH* W GEORGIA TECH* W MINDIANA W INDIANA W INDIANA W KENTUCKY* W KENTUCKY* W KENTUCKY* W Miami (Fla.) W Miami (Fla.) W Miami (Fla.) W Miami (Fla.) W Auburn* L Auburn* L Auburn* W GEORGIA* U GEORGIA* W GEORGIA* W GEORGIA* W Tennessee* W Tennessee* W Tennessee* W Tennessee* W Tennessee* W Tennessee* W Auburn* L Auburn* L Auburn* L GEORGIA* U GEORGIA* W GEORGIA* W GEORGIA* W Tennessee* W			11-7
ROLLINS L Auburn* W Auburn* L AUBURN* W AUBURN* W TENNESSEE* L TENNESSEE* L TENNESSEE* W 956 (20-4) (13-3 SEC, 1ST) EC Champions Dack: Dave Fuller GEORGIA TECH* W GEORGIA TECH* W GEORGIA TECH* W INDIANA W INDIANA W INDIANA W KENTUCKY* W KENTUCKY* W Maimi (Fla.) W Miami (Fla.			6-11
Aubum* W Aubum* L AUBURN* W AUBURN* W TENNESSEE* L TENNESSEE* L TENNESSEE* W 956 (20-4) (13-3 SEC, 1ST) EC Champions Dack: Dave Fuller GEORGIA TECH* W GEORGIA TECH* W INDIANA W INDIANA W INDIANA W KENTUCKY* W KENTUCKY* W KENTUCKY* W Maimi (Fla.) W Miami (Fla.) W Miami (Fla.) W GEORGIA* L GEORGIA* L GEORGIA* U Aubum* L GEORGIA* W Tennessee* W Tennessee* W Aubum* L Aubum* L GEORGIA* W Tennessee* W Tennessee* W Aubum* L Aubum* L GEORGIA* W GEORGIA* W GEORGIA* W Tennessee* W Tennessee* W Aubum* L Aubum* L GEORGIA* W GEORGIA* W GEORGIA* W GEORGIA* W GEORGIA* W GEORGIA* W Tennessee* W Tennessee* W Aubum* L Aubum* L CE Championship Series OLE MISS W Ole Miss W 957 (13-11) (7-9 SEC, 7TH) Doach: Dave Fuller			2-3
Aubum* L AUBURN* W AUBURN* W TENNESSEE* L TENNESSEE* L TENNESSEE* W 956 (20-4) (13-3 SEC, 1ST) EC Champions bach: Dave Fuller GEORGIA TECH* W GEORGIA TECH* W INDIANA W INDIANA W KENTUCKY* W KENTUCKY* W KENTUCKY* W Miami (Fla.) W Miami (Fla.) W Miami (Fla.) W Miami (Fla.) W GEORGIA* GEORGIA* W Tennessee* W Tennessee* W Tennessee* W Tennessee* W Aubum* L Aubum* L GEORGIA* W Tennessee* W Tenn			0-3
AUBURN* W AUBURN* W TENNESSEE* L TENNESSEE* L TENNESSEE* W 956 (20-4) (13-3 SEC, 1ST) EC Champions Dach: Dave Fuller GEORGIA TECH* W GEORGIA TECH* W GEORGIA TECH* W INDIANA W INDIANA W INDIANA W KENTUCKY* W KENTUCKY* W KENTUCKY* W Miami (Fla.) W Miami (Fla.) W Miami (Fla.) W Mollins L Florida State W Auburn* L Auburn* L GEORGIA* U GEORGIA* U GEORGIA* W Tennessee* W Tennessee* W Tennessee* W Tennessee* W Tennessee* W Auburn* L Auburn* L GEORGIA* U GEORGIA* W Tennessee* W Tennesse			11-3
AUBURN* TENNESSEE* L TENNESSEE* W 956 (20-4) (13-3 SEC, 1ST) EC Champions aoch: Dave Fuller GEORGIA TECH* W GEORGIA TECH* W INDIANA W INDIANA W INDIANA W KENTUCKY* W KENTUCKY* W Miami (Fla.) R CEORGIA* U GEORGIA* U GEORGIA* U GEORGIA* U GEORGIA* U GEORGIA* U Tennessee* W Auburn* V Tennessee* W Auburn* L CHOMPIONESSEE U Tennessee* W Auburn* L CHOMPIONESSEE U Tennessee* W Tennessee* W Auburn* L CEC Championship Series OLE MISS W 957 (13-11) (7-9 SEC, 7TH) Doach: Dave Fuller			7-17 9-8
TENNESSEE* L TENNESSEE* W 956 (20-4) (13-3 SEC, 1ST) EC Champions oach: Dave Fuller GEORGIA TECH* W GEORGIA TECH* W INDIANA W INDIANA W INDIANA W KENTUCKY* W KENTUCKY* W KENTUCKY* W Mami (Fla.) W Miami (Fla.) W Miami (Fla.) W GEORGIA TECH* W Miami (Fla.) W			8-2
TENNESSEE* W			0-2
956 (20-4) (13-3 SEC, 1ST) EC Champions Dach: Dave Fuller GEORGIA TECH* W GEORGIA TECH* W INDIANA W INDIANA W KENTUCKY* W KENTUCKY* W Miami (Fla.) W Miami (Fla.) W Mollins L Florida State W Auburn* L GEORGIA* GEORGIA* GEORGIA* GEORGIA* GEORGIA* Tennessee* W Tennessee* W Auburn* W Auburn* W GEORGIA* GEORGIA* GEORGIA* GEORGIA* Tennessee* W Tennessee* W			9-3
EC Champions ach: Dave Fuller GEORGIA TECH* W GEORGIA TECH* W INDIANA W INDIANA W KENTUCKY* W KENTUCKY* W KENTUCKY* W Miami (Fla.) W Miami (Fla.) W Miami (Fla.) W Auburn* L GEORGIA* GEORGIA* GEORGIA* GEORGIA* GEORGIA* GEORGIA* GEORGIA* GEORGIA* GEORGIA* Tennessee* W Auburn* W GEORGIA* GEORGIA* GEORGIA* GEORGIA* GEORGIA* GEORGIA* Tennessee* W Tennessee* Auburn* CEC Championship Series OLE MISS OLE MISS W 9557 (13-11) (7-9 SEC, 7TH) boach: Dave Fuller			
Dach: Dave Fuller GEORGIA TECH* W GEORGIA TECH* W GEORGIA TECH* W INDIANA W INDIANA W KENTUCKY* W KENTUCKY* W KENTUCKY* W Miami (Fla.) W Miami (Fla.) W Mollins L Florida State W Auburn* L Auburn* W GEORGIA* W GEORGIA* W Tennessee* W Tennessee* W Auburn* W Tennessee* W Tennessee* W Auburn* W CEORGIA* W Tennessee* W Tennessee Tennessee* W Tennessee Tennessee* W Tennessee Tennessee* W Tennessee Tennessee Tennessee W Tennessee Tennessee W Tennessee Tennessee Tennessee W Tennessee Tennessee Tennessee W Tennessee T	3 SEC, 1	ST)	
GEORGIA TECH* W GEORGIA TECH* W INDIANA W INDIANA W INDIANA W KENTUCKY* W KENTUCKY* W KENTUCKY* W Miami (Fla.) W Miami (Fla.) W Mollins L Florida State W Auburn* L Auburn* W GEORGIA* U GEORGIA* W Tennessee* W Tennessee* W Tennessee* W Auburn* W Auburn* W GEORGIA* W GEORGIA* W Tennessee* W Tennessee* W Tennessee* W Tennessee* W Auburn* L Auburn* L GEORGIA* W Tennessee* W Tennessee			
GEORGIA TECH* GEORGIA TECH* W INDIANA W INDIANA W KENTUCKY* W KENTUCKY* W KENTUCKY* W Miami (Fla.) W Miami (Fla.) W Miami (Fla.) W Mollins L Florida State W Auburn* L Auburn* GEORGIA* U GEORGIA* W Tennessee* W Tennessee* W Auburn* W GEORGIA* W Tennessee* W Tennessee* W Auburn* L CEC Championship Series OLE MISS W 957 (13-11) (7-9 SEC, 7TH) Doach: Dave Fuller	*	10/	F 3
GEORGIA TECH* INDIANA W INDIANA KENTUCKY* W KENTUCKY* W Miami (Fla.) Miami (Fla.) Rollins L Florida State Auburn* GEORGIA* GEORGIA* GEORGIA* W Tennessee* W Auburn* W GEORGIA* W GEORGIA* W GEORGIA* GEORGIA* GEORGIA* W GEORGIA* GEORGIA* W GEORGIA* GEORGIA* GEORGIA* W GEORGIA* GEORGIA* GEORGIA* W GEORGIA* GEORGIA* W Tennessee* W Auburn* L CEC Championship Series OLE MISS W 957 (13-11) (7-9 SEC, 7TH) Doach: Dave Fuller			5-3
INDIANA W INDIANA W INDIANA W KENTUCKY* W KENTUCKY* W KENTUCKY* W KENTUCKY* W Miami (Fla.) W Miami (Fla.) W Rollins L Florida State W Auburn* L Auburn* U GEORGIA* L GEORGIA* U GEORGIA* W GEORGIA* W Tennessee* Tennessee* W Tennessee* Tennessee* W Tennessee* Tennessee* W Tennessee* Tennessee* W Tennessee* Tennessee* W Tennessee* Tenness			3-2
INDIANA KENTUCKY* W KENTUCKY* W KENTUCKY* W KENTUCKY* W Miami (Fla.) W Miami (Fla.) W Rollins L Florida State W Auburn* L Auburn* W GEORGIA* L GEORGIA* W GEORGIA* W Tennessee* W Tennessee* W Tennessee* W Auburn* W Auburn* W CEORGIA* W CEORGI			7-6 5-4
KENTUCKY* W			4-3
KENTUCKY* W KENTUCKY* W Miami (Fla.) W Miami (Fla.) W Miami (Fla.) W Rollins			7-1
KENTUCKY* W Miami (Fla.) W Miami (Fla.) W Rollins L Florida State W Auburn* L Auburn* W GEORGIA* L GEORGIA* W GEORGIA* W Tennessee* Tennessee* W Tennessee* Ten			7-1
Miami (Fla.) W Miami (Fla.) W Rollins L Florida State W Auburn* L Auburn* W GEORGIA* L GEORGIA* W Tennessee* W Tennessee* W Tennessee* W Auburn* W Auburn* L EC Championship Series Ole Miss W 957 (13-11) (7-9 SEC, 7TH) Dach: Dave Fuller			16-5
Miami (Fla.) W			6-3
Rollins			4-0
Florida State			3-6
Aubum* L Aubum* W GEORGIA* U GEORGIA* W Tennessee* W Tennessee* W Tennessee* W Aubum* L EC Championship Series OLE MISS W 0957 (13-11) (7-9 SEC, 7TH) Doach: Dave Fuller			7-5
Auburn* W GEORGIA* L GEORGIA* W Tennessea* W Tennessea* W Tennessea* W Auburn* W Auburn* L EC Championship Series OLE MISS W 01e Miss W 957 (13-11) (7-9 SEC, 7TH)			0-11
GEORGIA* L			4-0
GEORGIA* W GEORGIA* W Tennessee* W Tennessee* W Tennessee* W Auburn* W Auburn* L EC Championship Series OLE MISS W 01e Miss W 957 (13-11) (7-9 SEC, 7TH) bach: Dave Fuller			2-3
GEORGIA* W Tennessee* W Tennessee* W Tennessee* W Tennessee* W Auburn* W Auburn* L EC Championship Series Ole Miss W 957 (13-11) (7-9 SEC, 7TH) Dack: Dave Fuller			5-1
Tennessee* W Tennessee* W Tennessee* W Auburn* W Auburn* L EC Championship Series OLE MISS W Ole Miss W 957 (13-11) (7-9 SEC, 7TH) Dack: Dave Fuller		W	10-3
Tennessee* W Tennessee* W Auburn* W Auburn* L EC Championship Series OLE MISS W Ole Miss W 957 (13-11) (7-9 SEC, 7TH) back: Dave Fuller		W	3-1
Auburn* W Auburn* L EC Championship Series OLE MISS W Ole Miss W 957 (13-11) (7-9 SEC, 7TH) back: Dave Fuller		W	7-6
Auburn* L EC Championship Series OLE MISS W Ole Miss W 957 (13-11) (7-9 SEC, 7TH) pach: Dave Fuller		W	7-2
## Clampionship Series OLE MISS W Ole Miss W Off Miss W OFF (13-11) (7-9 SEC, 7TH) Openic Dave Fuller		W	3-0
OLE MISS W Ole Miss W 957 (13-11) (7-9 SEC, 7TH) pach: Dave Fuller		L	1-5
Ole Miss W 957 (13-11) (7-9 SEC, 7TH) pach: Dave Fuller	ies	144	
957 (13-11) (7-9 SEC, 7TH) pach: Dave Fuller			8-3
oach: Dave Fuller		W	5-1
oach: Dave Fuller	SEC. 71	'Н)	
MIAMI (Fla.) W	, , ,	•	
			10-1
MIAMI (Fla.) W		W	9-5

Auburn*	W	6-2	GEORGIA TECH*	L
Rollins	L	1-3	GEORGIA TECH*	L
Rollins	T	1-1	Kentucky*	W L
4 (12-10) (9-7 SEC. 5T	μ)		Kentucky* Kentucky*	L
: Dave Fuller	11/		WAKE FOREST	W
Miami (Fla.)	W	9-7	Florida State	W
Miami (Fla.)	W	9-8	Florida State	L
GEORGIA*	W	13-0	AUBURN*	W
GEORGIA*	L	10-14	AUBURN*	L
CLEMSON	L	2-3	Rollins	W
CLEMSON	W	10-9	Georgia*	L
GEORGIA TECH*	W	16-5	Georgia*	L
GEORGIA TECH*	L	4-13	Georgia*	W
Rollins	L	2-5	THE CITADEL	W
Rollins	L	9-11	TENNESSEE*	W
TENNESSEE* TENNESSEE*	W L	4-3	TENNESSEE* TENNESSEE*	W
Tennessee*	W	<u>1-6</u> 9-6	Auburn*	W
Tennessee*	W	7-4	Auburn*	L
Georgia Tech*	W	15-5	Addam	
Georgia Tech*	Ĺ	3-6	1958 (17-7) (11-3 SEC, 2ND)	
AUBURN*	Ī	4-8	NCAA District III Playoffs	
AUBURN*	L	1-2	Coach: Dave Fuller	
Auburn*	W	3-1	Rollins	W
Auburn*	L	2-5	Rollins	W
Georgia*	W	9-7	AUBURN*	W
Georgia*	W	11-9	AUBURN*	W
. () (Miami (Fla.)	L
5 (8-12) (7-9 SEC, T-71	TH)		Miami (Fla.)	L
ı: Dave Fuller			Georgia Tech*	W
GEORGIA*	L	4-20	Georgia Tech*	W
GEORGIA*	L	4-11	Tennessee*	W
GEORGIA TECH*	W L	11-3	Tennessee*	W
GEORGIA TECH* MIAMI (Fla.)	W	7-11 4-0	FLORIDA STATE FLORIDA STATE	W
MIAMI (Fla.)	vv	0-3	GEORGIA*	vv
Georgia*	L	5-9	GEORGIA*	W
Georgia*	L	3-5	Georgia*	W
Tennessee*	L L	1-5	Georgia*	W
Tennessee*	W	7-5	GEORGIA TECH*	W
Georgia Tech*	W	11-7	GEORGIA TECH*	W
Georgia Tech*	L	6-11	Auburn*	L
ROLLINS	L	2-3	Auburn*	L
ROLLINS	L	0-3	NCAA District III Playoffs (Gastonia,	N.C.)
Auburn*	W	11-3	Clemson	W
Auburn*	L	7-17	Florida State	W
AUBURN*	W	9-8	Clemson	L
AUBURN*	W	8-2	Clemson	L
TENNESSEE*	L	0-2	4050 (43 0) (0 4 555 7 305	
TENNESSEE*	W	9-3	1959 (13-8) (8-4 SEC, T-2NI	JEASI)
5 (20-4) (13-3 SEC, 1S	τ\		Coach: Dave Fuller	14/
1 (20-4) (13-3 3EC, 13 hampions	1)		FLORIDA SOUTHERN ROLLINS	W
nampions n: Dave Fuller			Rollins	
GEORGIA TECH*	W	5-3	Illinois (N)	L
GEORGIA TECH*	W	3-2	North Carolina (N)	Ĺ
GEORGIA TECH*	W	7-6	Florida State	Ĺ
INDIANA	W	5-4	Michigan (N)	W
INDIANA	W	4-3	GEORGIA TECH*	W
KENTUCKY*	W	7-1	GEORGIA TECH*	L
KENTUCKY*	W	7-1	Florida State	W
KENTUCKY*	W	16-5	Florida State	W
Miami (Fla.)	W	6-3	Georgia*	W
Miami (Fla.)	W	4-0	Georgia*	W
Rollins	L	3-6	GEORGIA*	W
Florida State	W	7-5	GEORGIA*	W
Auburn*	L	0-11	TENNESSEE*	W
Auburn*	W	4-0	TENNESSEE*	W
GEORGIA*	L	2-3	Georgia Tech*	L
GEORGIA*	W W	5-1	Georgia Tech*	L L
GEORGIA*		10-3	AUBURN*	
Tennessee* Tennessee*	W W	3-1 7-6	AUBURN*	W
Tennessee*	W	7-b 7-2	1960 (18-14) (12-6 SEC, 1ST	EAST)
Auburn*	W	3-0	NCAA District III Playoffs	21.51/
Auburn*	L	1-5	SEC Eastern Division Champions	
hampionship Series			Coach: Dave Fuller	
OLE MISS	W	8-3	Rollins	L
Ole Miss	W	5-1	Rollins	W
			VANDERBILT*	W
7 (13-11) (7-9 SEC, 7TI	1)		VANDERBILT*	W
ı: Dave Fuller			NORTH CAROLINA	W
MIAMI (Fla.)	W	10-1	NORTH CAROLINA	L
MIAMI (Fla.)	W	9-5	NORTH CAROLINA	L
NORTH CAROLINA	L	7-12	GEORGIA*	W
GEORGIA TECH*	L	4-12	GEORGIA*	W

4-12

1-10 2-8 22-0 5-6 0-4

2-1

13-2 1-4

1-0 6-8 5-3 4-5

4-7 8-5 5-2 5-0 5-1 7-6 2-1 5-7

8-4 9-6

8-2 1-3 8-9 6-3

3-0 12-7 15-6

8-7

8-1 1-3 6-5 6-3 10-5

4-3 3-1 4-12

1-5 8-6

2-1 14-15

1-3

11-1

9-8 3-4

4-12 6-7 7-8 6-5 10-1

4-12 6-3 9-7

6-0 7-3 7-3 9-4

16-0 8-2 1-2

8-17 2-3

4-2

1-5 16-7 10-1 7-2 19-0 1-3 4-6

7-4

13-6

W

8-9 6-5 3-10

0-2 4-5

11-2

9-8 5-7

W

W

AUBURN*

AUBURN*

Georgia*

Georgia*

ROLLINS

ROLLINS

Georgia Tech* Georgia Tech*

FLORIDA SOUTHERN	W	5-4
Miami (Fla.)	W	9-3
Miami (Fla.)	L	2-3
AUBURN*	L	3-7
AUBURN*	W	8-6
Georgia Tech*	W	11-3
Georgia Tech*	W	14-8
Georgia*	L	9-14
Georgia*	W	10-6
Tennessee*	W	28-9
Tennessee*	L	1-2
Kentucky*	L	5-6
Kentucky*	W	13-5
GEORGIA TECH*	L	2-5
GEORGIA TECH*	W	5-4
FLORIDA STATE	L	4-8
FLORIDA STATE	L	11-13
AUBURN*	L	1-8
AUBURN*	W	11-7
SEC Championship Series		
OLE MISS	L	7-15
Ole Miss	L	1-6
NCAA District III Playoffs (Gastoni	ia, N.C.)	
The Citadel	L	2-4 (6)
Florida Southern	W	5-0 (6)
The Citadel	W	4-1
North Carolina	L	5-7

Dave Fuller		
Rollins	W	5-4
Rollins	W	12-2
GEORGIA*	W	1-0
GEORGIA*	L	6-10
ROLLINS	W	5-2
ROLLINS	W	7-6
AUBURN*	L	6-7
AUBURN*	W	10-0
FLORIDA SOUTHERN	W	5-2
Georgia*	L	2-3
Georgia*	W	5-4
Western Michigan (N)	W	7-6
Florida State	W	3-2
Florida State	L	5-8
KENTUCKY*	L	1-8
KENTUCKY*	W	6-4
TENNESSEE*	L	1-2
TENNESSEE*	W	7-1
GEORGIA TECH*	W	6-4
GEORGIA TECH*	W	11-0
MIAMI (Fla.)	W	10-4
MIAMI (Fla.)	L	9-19
Vanderbilt*	W	7-5
Vanderbilt*	W	6-0
AUBURN*	L	9-10
AUBURN*	W	6-5
Georgia Tech*	L	1-2
Georgia Tech*	W	12-1

NCAA District III Playoffs		
SEC Champions		
SEC Eastern Division Champions		
Coach: Dave Fuller		
Miami (Fla.)	L	10-14
Miami (Fla.)	W	12-1
ROLLINS	W	4-
ROLLINS	W	8-4
GEORGIA*	W	6-
GEORGIA*	L	11-1
NORTH CAROLINA	L	9-1
NORTH CAROLINA	W	3-
VANDERBILT*	W	11-
VANDERBILT*	W	5-
FLORIDA SOUTHERN	W	6-
Georgia*	W	5-
FURMAN	W	3-
FURMAN	W	11-
AUBURN*	W	5-
AUBURN*	W	9-
Georgia Tech*	W	12-
Georgia Tech*	W	9-
Auburn*	L	3-
Auburn*	L	1-
Kentucky*	W	5-
Kentucky*	W	9.
Tennessee*	W	8-

W	8-3
W	15-4
W	7-2
W	8-3
L	2-3
W	8-7
T	5-5
L	7-8
W	9-5
L	2-6
a, N.C.)	
W	1-0
L	1-7
L	1-3 (5)
	W W U L W T L W L L A, N.C.)

1963 (30-9) (13-5 SEC, 2N Coach: Dave Fuller	•	
GEORGIA*	L	2-
GEORGIA*	W	4-
ROLLINS	W	7-1
ROLLINS	W	7-1
GEORGIA TECH*	W	12-
GEORGIA TECH*	W	14-
HAMPDEN-SYDNEY	W	16-
HAMPDEN-SYDNEY	W	16-
PFEIFFER	W	27-
Georgia*	L	3
Georgia*	W	5-
FURMAN	W	12-
FURMAN	W	2-
AUBURN*	W	2-
AUBURN*	W	12-
KENTUCKY*	W	7-
KENTUCKY*	W	9-
Georgia Tech*	W	11-8
Georgia Tech*	L	2-
Vanderbilt*	W	9-
Vanderbilt*	W	9-
Howard	W	5-1
Auburn*	L	5-
Auburn*	L	2-
TENNESSEE*	W	5-
TENNESSEE*	W	12-
FLORIDA STATE	W	3-
FLORIDA STATE	W	6-
MIAMI (Fla.)	L	0-4
MIAMI (Fla.)	W	11-1
Rollins	W	7-
Rollins	W	12-
JACKSONVILLE	W	3-1
Florida State	L	2-
Florida State	L	1-
Florida State	W	3-
JACKSONVILLE	W	7-
Jacksonville	W	2-1
Jacksonville	L	0-

1964 (23-11) (13-6 SEC, 2N Coach: Dave Fuller	ID EAST)	
Florida Southern	W	5-1
FLORIDA SOUTHERN	W	1-0
Miami (Fla.)	L	1-3
Miami (Fla.)	L	1-2
Miami (Fla.)	W	13-7
VANDERBILT*	W	4-0
VANDERBILT*	W	6-4
GEORGIA*	W	4-0
GEORGIA*	W	27-3
Georgia Tech*	W	2-1
MISSISSIPPI STATE*	L	2-10
MISSISSIPPI STATE*	W	6-1
Auburn*	W	4-2
Auburn*	L	2-8
Georgia Tech*	W	17-3
Georgia Tech*	L	2-4
Kentucky*	L	4-5
Kentucky*	W	6-5
Tennessee*	L	3-13
Tennessee*	W	12-8
AUBURN*	L	3-10
AUBURN*	W	4-0
Georgia*	W	10-4
Georgia*	W	1-0
Rollins	W	5-4
Rollins	L	1-2
Rollins	W	4-3

JACKSONVILLE	W	13-11
Florida State	W	6-2
Florida State	L	3-4
Jacksonville	W	14-4
FLORIDA STATE	W	2-1
FLORIDA STATE	L	4-5
FLORIDA STATE	W	2-1

I LUMBA JIATE	VV	Z-
1965 (20-13) (9-3 SEC, 2N	D EAST)	
Coach: Dave Fuller		
Florida Southern	W	15-8
FLORIDA SOUTHERN	L	2-3
KENTUCKY*	W	2-0
KENTUCKY*	W	25-1
TENNESSEE*	W	4-2
TENNESSEE*	W	10-2
YALE	W	3-2
YALE	W	10-5
Michigan State (N)	L	3-8
Miami (Fla.)	W	2-0
Michigan State (N)	W	7-2
AUBURN*	W	4-3
AUBURN*	W	5-0
Georgia*	L	1-2
Georgia*	W	9-5
MIAMI (Fla.)	L	1-2
MIAMI (Fla.)	W	7-3
MIAMI (Fla.)	L	0-3
Georgia Tech	L	5-12
Georgia Tech	L	3-4
Auburn*	L	1-6
Auburn*	L	4-5
GEORGIA*	W	4-2
GEORGIA*	W	7-2
Rollins	W	6-2
ROLLINS	W	7-6
ROLLINS	L	3-5
lacksonville	L	9-10
FLORIDA STATE	W	8-6
FLORIDA STATE	L	2-3
JACKSONVILLE	W	7-0
Florida State	L	4-9
Florida State	W	11-10

L W W W W W W W L L	11
W W W W W W W L L	11
W W W W W W W L L	1
W W W W W W L L	1
W W W W W L L	1
W W W W L L	1
W W W L L	1
W W L L	1
W L L W	
L L W L	
L W L	
W	4
L	
1	
W	
W	
L	
W	2
W	1
W	
W	
L	
W	
W	
W	
L	
W	
W	1
W	
L	
L	
W	
W	
L	
W L	l
	W L W W W L W W U W W W W W W W W W W W

3/8	Florida Southern	W	4-
3/10	Rollins	L	2-
3/11	Rollins	W	4-
3/13	KENTUCKY*	W	1-1
3/13	KENTUCKY*	W	8-
3/14	KENTUCKY*	W	1-1
3/17	AUBURN*	L	3
3/18	AUBURN*	W	4-
3/22	GEORGIA*	W	5-
3/23	GEORGIA*	W	6-
3/24	TULANE	W	8-
3/25	TULANE	W	4-
4/7	MIAMI (Fla.)	W	8-
4/8	MIAMI (Fla.)	L	4-
4/21	Georgia*	W	6-
4/22	Georgia*	W	3-1
4/24	Vanderbilt*	W	6-
4/25	Vanderbilt*	W	9-
4/26	Vanderbilt*	W	19-
4/28	Auburn*	L	8-
4/29	Auburn*	L	2-
5/2	JACKSONVILLE	L	2
5/5	TENNESSEE*	W	8-1
5/5	TENNESSEE*	W	10-
5/6	TENNESSEE*	W	1-1
5/12	Miami (Fla.)	L	1-8
5/13	Miami (Fla.)	W	11-10
5/19	Florida State	L	5-
5/20	Florida State	W	5-
5/23	Jacksonville	W	5-
5/26	FLORIDA STATE	L	3-1
5/26	FLORIDA STATE	W	2-
5/27	FLORIDA STATE	W	3-

1968	3 (25-13) (14-2 SEC, 1S	T FAST)	
	estern Division Champions		
Coach	: Dave Fuller		
2/29	Florida Southern	W	11-2
3/1	Miami (Fla.)	L	1-2
3/2	Miami (Fla.)	L	0-1
3/6	FLORIDA SOUTHERN	W	5-0
3/8	Rollins	W	3-0
3/9	Rollins	W	4-2
3/18	YALE	W	5-2
3/19	YALE	W	3-2
3/22	Auburn*	W	2-1
3/23	Auburn*	L	2-3
3/25	VANDERBILT*	W	16-0
3/26	VANDERBILT*	W	3-0
3/27	VANDERBILT*	W	10-2
4/5	AUBURN*	L	2-6
4/6	AUBURN*	W	12-3
4/9	lacksonville	L	1-5
4/12	Miami (Fla.)	L	4-5
4/13	Miami (Fla.)	L	5-9
4/16	NORTH CAROLINA	W	9-7
4/17	NORTH CAROLINA	L	7-8
4/19	Georgia*	W	2-0
4/20	Georgia*	W	9-4
4/26	GEORGIA*	W	3-2
4/27	GEORGIA*	W	11-10
4/30	JACKSONVILLE	W	4-1
5/3	Kentucky*	W	2-1
5/4	Kentucky*	W	3-2
5/5	Kentucky*	W	13-3
5/7	FLORIDA STATE	W	3-2
5/8	FLORIDA STATE	W	3-2
5/10	Tennessee*	W	5-0
5/11	Tennessee*	W	6-1
	nampionship Series		
	ALABAMA	W	4-3
	Alabama	Ĺ	0-5
	Alabama	L	0-3
5/24	Florida State	Ĺ	0-1
5/25	Florida State		0-3
5/25	Florida State	L	0-5

1969 (28-16) (13-4 SEC, 1ST EAST)
SEC Eastern Division Champions
Coach: Dave Fuller
2/28 Miami (Fla.) L

3/1 Miami (Fla.)

SOUTH FLORIDA

South Florida ST. LEO

3/7

3/8

3/10

3/14 Rollins

3/15 Rollins

5-2

8-6 5-3

W

7-8

3-9 7-3

4-0

8-0

10-4

4-5

W

W

W

3/4 FLORIDA SOUTHERN
3/6 ROLLINS

3/22	St. Leo	L	4-5
3/24	GEORGIA*	W	5-3
3/25	GEORGIA*	W	2-0
3/28	WESTERN MICHIGAN	W	1-0
3/28	WESTERN MICHIGAN	W	5-3
3/29	WESTERN MICHIGAN	W	7-1
3/29	WESTERN MICHIGAN	L	4-6
3/31	TENNESSEE*	L	1-4
3/31	TENNESSEE*	W	5-0
4/1	TENNESSEE*	L	2-6
4/2	CONNECTICUT	W	12-4
4/3	CONNECTICUT	W	8-3
4/4	AUBURN*	W	8-4
4/5	AUBURN*	W	3-2
4/8	BELMONT ABBEY	W	2-0
4/9	BELMONT ABBEY	L	2-5
4/11	Georgia*	L	3-5
4/12	Georgia*	W	5-4
4/15	Jacksonville	L	4-5
4/18	KENTUCKY*	W	6-2
4/18	KENTUCKY*	W	6-2
4/19	KENTUCKY*	W	8-2
4/25	MIAMI (Fla.)	L	3-4
4/26	MIAMI (Fla.)	W	7-3
4/28	Florida State	L	1-3
4/29	Florida State	W	9-4
5/2	Auburn*	W	5-1
5/3	Auburn*	L	3-9
5/6	JACKSONVILLE	W	7-3
5/9	Vanderbilt*	W	6-2
5/9	Vanderbilt*	W	14-5
5/10	Vanderbilt*	W	15-5
SEC Ch	nampionship Series		
5/14	Ole Miss	L	2-8
5/16	OLE MISS	L	1-4
5/23	FLORIDA STATE	W	8-0
5/24	FLORIDA STATE	W	3-1
5/24	FLORIDA STATE	L	1-3

1970 (27-17) (11-5 SEC, 2ND EAST)

	Dave Fuller		
2/27	Stetson	W	3-0
2/28	STETSON	L	4-7
3/4	SOUTH FLORIDA	W	5-2
3/6	Miami (Fla.)	L	0-5
3/6	Miami (Fla.)	L	4-5
3/10	South Florida	L	2-8
3/13	CLEMSON	W	13-3
3/13	CLEMSON	W	5-4
3/14	CLEMSON	L	2-5
3/14	CLEMSON	L	3-6
3/23	SOUTHERN ILLINOIS	L	1-9
3/24	SOUTHERN ILLINOIS	L	10-13
3/25	MIAMI (OHIO)	W	2-1
3/26	MIAMI (OHIO)	W	3-2
3/27	VANDERBILT*	W	2-0
3/27	VANDERBILT*	L	1-4
3/28	VANDERBILT*	W	2-0
3/30	UT-CHATTANOOGA	W	3-2
3/31	UT-CHATTANOOGA	W	2-0
4/3	AUBURN*	W	17-4
4/7	Jacksonville	L	2-6
4/8	JACKSONVILLE	L	3-6
4/10	Georgia*	L	4-9
4/11	Georgia*	W	11-7
4/14	ROLLINS	W	4-3
4/17	Kentucky*	W	10-0
4/17	Kentucky*	W	4-0
4/18	Kentucky*	W	5-3
4/21	Rollins	W	5-2
4/24	GEORGIA*	W	3-0
4/25	GEORGIA*	W	10-0
4/27	MIAMI (Fla.)	W	7-6
4/28	MIAMI (Fla.)	W	9-3
5/1	Auburn*	W	4-0
5/2	Auburn*	L	2-3
5/6	ROLLINS	W	6-5
5/8	Tennessee*	L	3-7
5/8	Tennessee*	W	7-0
5/9	Tennessee*	L	0-5
5/22	Florida State	W	3-1
5/23	Florida State	W	5-4
5/23	Florida State	W	4-3
5/29	FLORIDA STATE	L	0-1
5/30	FLORIDA STATE	L	4-9

	: Dave Fuller		
3/4	Florida Southern	L	3-6
3/5	Miami (Fla.)	L	0-2
3/6	Miami (Fla.)	L	5-1
	Lafayette	L	2-6
	Lafayette	W	8-6
3/12	Stetson	W	9-8
3/13	STETSON	W	11-0
3/22	Louisiana State	L	1-3
3/22	Louisiana State	W	5-1
3/23	Louisiana State	L	3-6
3/24	Alabama	L	2-
3/25	MIAMI (Ohio)	W	11-3
3/26	GEORGIA*	W	6-
3/27	GEORGIA*	W	15-
3/29	NORTH CAROLINA	W	5-
3/30	NORTH CAROLINA	W	11-8
4/2	AUBURN*	W	10-
4/3	AUBURN*	L	5-1
4/6	FLORIDA SOUTHERN	L	4-
4/9	Georgia*	L	7-8
4/10	Georgia*	L	5-1
4/12	JACKSONVILLE	W	6-
4/13	Rollins	W	6
4/16	KENTUCKY*	L	3-8
4/16	KENTUCKY*	W	9-1
4/17	KENTUCKY*	W	8-
4/20	ROLLINS	L	2-
4/23	Auburn*	L	2-
4/24	Auburn*	L	2-
4/26	MIAMI (Fla.)	L	5-1
4/27	MIAMI (Fla.)	ī	0-
4/28	Jacksonville	W	4-
4/30	TENNESSEE*	Ĺ	9-1
4/30	TENNESSEE*	L	2-
5/1	TENNESSEE*	Ī	5-
5/4	South Florida	W	14-1
5/5	SOUTH FLORIDA	W	3-
5/7	Vanderbilt*	Ĺ	3
5/7	Vanderbilt*	L	0-
5/8	Vanderbilt*	Ĺ	2-1
5/21	FLORIDA STATE	Ĺ	2-
5/22	FLORIDA STATE		0-
5/22	FLORIDA STATE	W	4-
5/28	Florida State	W	4-
2/40	Florida State	VV	0-

1972 (23-21) (7-7 SEC, 4TH EAST)

19/2	19/2 (23-21) (/-/ SEL, 41H EAST)				
Coach	: Dave Fuller				
3/3	Miami (Fla.)	L	6-18		
3/4	Miami (Fla.)	W	6-3		
3/7	Florida Southern	L	0-5		
3/8	Stetson	L	0-2		
3/9	TEMPLE	W	5-0		
3/10	TEMPLE	W	3-1		
3/11	STETSON	W	1-0		
3/17	NORTH CAROLINA	L	9-11		
3/18	NORTH CAROLINA	L	1-7		
3/18	OHIO STATE	W	8-7		
3/19	OHIO STATE	W	5-1		
3/20	DUKE	L	5-6		
3/21	DUKE	W	3-0		
3/22	MIAMI (Ohio)	L	3-6		
3/23	MIAMI (Ohio)	W	14-13		
3/24	GEORGIA*	L	12-13		
3/25	GEORGIA*	W	17-9		
3/29	ROLLINS	L	4-6		
3/31	Auburn*	W	11-3		
4/1	Auburn*	L	6-13		
4/3	VIRGINIA	W	2-0		
4/4	FLORIDA SOUTHERN	L	1-5		
4/7	Georgia*	W	3-1		
4/8	Georgia*	W	5-0		
4/11	Rollins	W	8-5		
4/17	Miami (Fla.)	L	6-10		
4/18	MIAMI (Fla.)	W	8-6		
4/21	Auburn*	L	5-6		
4/22	Auburn*	L	6-7 (20)		
4/26	SOUTH FLORIDA	L	7-9		
4/28	Tennessee*	L	0-2		
4/28	Tennessee*	W	6-5		
4/29	Tennessee*	W	4-2		
5/2	South Florida	W	1-0		
5/5	VANDERBILT*	L	1-2		
5/5	VANDERBILT*	W	3-0		
5/6	VANDERBILT*	1	N-4		

5/15	JACKSONVILLE	W	8-7
5/16	Jacksonville	W	3-0
5/19	FLORIDA STATE	W	3-1
5/20	FLORIDA STATE	W	3-1
5/26	Florida State	L	1-8
5/26	Florida State	L	2-4
5/27	Florida State	1	1-9

1973 (23-21) (9-7 SEC, T-2ND EAST) Coach: Dave Fuller 3/2 Miami (Fla.) Miami (Fla.) 1-11 TEMPLE 1-0 TEMPLE 3/8 5-6 1-0 3/9 Florida Southern 3/16 NORTH CAROLINA 6-3 3/17 NORTH CAROLINA 8-7 3/18 MIAMI (Ohio) 5-9 3/19 KENTUCKY* 3/19 KENTUCKY* 0-3 3/20 KENTUCKY* 9-0 3/21 LAFAYETTE 5-3 3/21 LAFAYETTE 6-11 3/30 AUBURN* 3/31 AUBURN* Jacksonville 10-1 4/6 Georgia* 9-1 4/9 MIAMI (Fla.) 7-6 4/10 MIAMI (Fla.) 5-4 4/13 CUMBERLAND 7-5 4/14 CUMBERLAND 10-0 4/15 JACKSONVILLE 4/16 Stetson 5-6 4/18 STETSON 2-6 4/20 Auburn* 0-1 4/21 Auburn* 3-4 4/25 South Florida 4/27 TENNESSEE* 10-5 2-0 4/27 TENNESSEE* 7-3 4/28 TENNESSEE* 15-4 4/30 SOUTH FLORIDA 8-2 0-8 Florida Southern Vanderbilt* 0-7 5/4 Vanderbilt* 1-4 Vanderbilt* 5-8 Rollins 5/19 Florida State 0-3 5/20 Florida State 5-9 5/25 FLORIDA STATE 7-8

1974 (23-20-1) (7-9 SEC, 4TH EAST)

4-0

5/26 FLORIDA STATE

5/26 FLORIDA STATE

Coach	: Dave Fuller		
3/1	Miami (Fla.)	L	3-4
3/2	Miami (Fla.)	W	9-6
3/4	TEMPLE	W	7-6
3/5	TEMPLE	W	10-5
3/8	VANDERBILT*	W	4-0
3/8	VANDERBILT*	L	0-1
3/9	VANDERBILT*	L	3-8
3/15	NORTH CAROLINA	W	9-0
3/16	NORTH CAROLINA	L	4-8
3/17	CLEMSON	W	17-E
3/18	CLEMSON	W	10-3
3/19	CLEMSON	L	2-24
3/20	TENNESSEE	W	8-7
3/21	TENNESSEE	W	7-3
3/22	GEORGIA*	W	5-4
3/29	Auburn*	L	5-6
3/30	Auburn*	L	1-7
4/3	FLORIDA SOUTHERN	W	4-3
4/5	Georgia*	W	5-4
4/6	Georgia*	W	11-9
4/8	MIAMI (Fla.)	L	0-4
4/9	MIAMI (Fla.)	L	5-6
4/12	Kentucky*	L	0-3
4/12	Kentucky*	L	0-8
4/13	Kentucky*	W	2-
4/16	Florida Southern	L	0-
4/19	AUBURN*	W	2-
4/20	AUBURN*	L	5-9
4/24	SOUTH FLORIDA	W	9-6
4/26	Tennessee*	W	5-0

4/26	Tennessee*	L	3-8
4/27	Tennessee*	L	5-13
4/30	JACKSONVILLE	W	10-4
5/1	South Florida	L	0-3
5/3	Stetson	L	0-9
5/4	STETSON	W	10-0
5/10	ROLLINS	W	3-0
5/11	Rollins	W	6-3
5/12	Jacksonville	L	5-9
5/17	Florida State	T	0-0
5/18	Florida State	W	6-2
5/18	Florida State	L	3-4
5/19	FLORIDA STATE	W	5-4
5/20	FLORIDA STATE	L	3-4

1975 (23-25) (6-11 SEC, 6TH EAST)				
	Dave Fuller			
2/21	STETSON	L	1-3	
2/22	Stetson	L	4-5	
3/1	Florida State	L	0-14	
3/2	Florida State	L	4-6	
3/4	ST. LEO	W	9-8	
3/5	ST. LEO	W	5-0	
3/7	MIAMI (Fla.)	W	8-2	
3/8	MIAMI (Fla.)	W	2-1	
3/10	ALABAMA	W	10-0	
3/10	ALABAMA	W	8-1	
3/11	ALABAMA	W	4-3	
3/13	TEMPLE	L	6-8	
3/14	NORTH CAROLINA	L	4-8	
3/15	NORTH CAROLINA	L	5-7	
3/21	GEORGIA*	W	4-3	
3/22	GEORGIA*	L	4-13	
3/24	VALDOSTA STATE	W	11-3	
3/26	LAFAYETTE	W	11-4	
3/27	LAFAYETTE	W	3-1	
3/28	AUBURN*	W	13-0	
3/29	AUBURN*	L	5-7	
3/30	ECKERD	L	9-16	
4/4	Georgia*	L	6-8	
4/5	Georgia*	L	6-8	
4/8	JACKSONVILLE	W	12-4	
4/9	Florida Southern	W	3-1	
4/12	KENTUCKY*	L	2-4	
4/12	KENTUCKY*	L	2-6	
4/13	KENTUCKY*	L	5-6	
4/16	FLORIDA SOUTHERN	W	8-2	
4/18	Auburn*	L	3-9	
4/19	Auburn*	W	8-7	
4/22	SOUTH FLORIDA	W	7-4	
4/23	South Florida	L	4-11	
4/25	TENNESSEE*	W	5-2	
4/25	TENNESSEE*	L	3-5	
4/26	TENNESSEE*	W	9-4	
4/29	FLORIDA STATE	L	5-9	
4/29	FLORIDA STATE	W	8-5	
4/30	FLORIDA STATE	L	7-8	
5/3	Miami (Fla.)	L	1-6	
5/4	Miami (Fla.)	L	5-6	
5/7	ECKERD	W	15-12	
5/9	Vanderbilt*	L	1-5	
5/9	Vanderbilt*	L	1-4	
5/10	Vanderbilt*	W	6-2	
5/16	ROLLINS	i.	0-10	
5/17	Rollins	W	3-1	
.,				

1976 (21-27) (10-13 SEC, 4TH EAST)

Loach	: Jay Bergman		
2/21	ROLLINS	W	6-
2/22	Rollins	L	4-1
2/25	St. Leo	W	9-1
3/1	MIAMI (Fla.)	W	12-
3/2	MIAMI (Fla.)	W	9-1
3/3	FURMAN	W	12-
3/4	FURMAN	W	8
3/6	VANDERBILT*	L	5-1
3/6	VANDERBILT*	L	3-
3/7	VANDERBILT*	W	7-1
3/9	ST. LEO	W	6-1
3/11	FLORIDA SOUTHERN	L	2-
3/13	CLEMSON	L	5-1
3/14	CLEMSON	W	5-
3/20	KENTUCKY*	W	3-
3/20	KENTUCKY*	W	4-
3/21	KENTUCKY*	L	1-
3/25	Alabama	W	2-
3/26	Alabama	L	2-

	AR-BY-YEA		
3/29	GEORGIA*	W	6-1
3/29 3/30	GEORGIA* GEORGIA*	L W	1-3 8-7
4/1	Florida Southern	- ï	3-10
4/3	Tennessee*	L	1-10
4/3	Tennessee*	L	2-3
4/4	Tennessee*	L	3-8
4/7	JACKSONVILLE	W	3-2
4/8	Valdosta State	L	1-3
4/10 4/12	Stetson Florida State	L	1-2 2-8
4/13	Florida State	L	1-3
4/14	STETSON	W	10-8
4/16	Kentucky*	L	5-6
4/16	Kentucky*	L	0-1
4/17	Kentucky*	W	5-1
4/20	FLORIDA STATE	L	5-8
4/21	FLORIDA STATE	L W	3-11 5-2
4/23 4/23	TENNESSEE* TENNESSEE*	W	3-2
4/24	TENNESSEE*	L	3-16
4/28	Jacksonville	Ĺ	4-5
4/29	VALDOSTA STATE	L	2-3
5/1	Vanderbilt*	L	3-6
5/1	Vanderbilt*	W	4-2
5/2	Vanderbilt*	L	4-5
5/5	STETSON	W	10-8
<u>5/8</u> 5/9	Georgia*	W L	7-6 3-4
7/3	Georgia*	L	3-4
NCAA SEC Ea	' (39-18) (14-9 SEC, 1ST I Mideast Regional astern Division Champions : Jay Bergman	EAST)	
2/25	Miami (Fla.)	W	9-6
2/26	Miami (Fla.)	L	4-5
2/27	Rollins	W	6-3
3/1	Rollins	W	2-1
3/4	FURMAN	W	2-1
3/5	FURMAN	W	12-3
3/6 3/7	Florida State	W	8-3 2-1
3/10	Florida State ST. LEO	W	13-0
3/12	VANDERBILT*	W	7-2
3/12	VANDERBILT*	W	5-1
3/13	VANDERBILT*	W	11-5
3/17	AQUINAS	W	9-1
3/18	AQUINAS	W	14-6
3/19	TENNESSEE*	L	4-7
3/19	TENNESSEE*	W	8-4
<u>3/20</u> 3/21	TENNESSEE* Florida Southern	L	8-11 3-5
3/22	NEW YORK YANKEES (Exh.)	L	9-10
3/24	Georgia Southern	W	5-3
3/26	Georgia*	W	12-1
3/26	Georgia*	W	10-0
3/27	Georgia*	W	5-4
3/28	COLBY	W	15-0
3/29	VALDOSTA STATE	W	9-5
3/30	South Florida	W	11-6
4/1	KENTUCKY* KENTUCKY*	W	5-4 12-11
4/1 4/2	KENTUCKY*	L	3-12
4/5	Stetson	L	1-4
4/8	Tennessee*	Ĺ	1-2
4/8	Tennessee*	W	14-9
4/9	Tennessee*	L	7-8
4/12	CENTRAL FLORIDA	W	10-0
4/13	SOUTH FLORIDA	W	8-0
4/16	FLORIDA STATE FLORIDA STATE	W	7-3
4/17 4/19	STETSON	W	7-8 6-3
4/20	FLORIDA SOUTHERN	L	2-3
4/22	Kentucky*	L	1-4
4/23	Kentucky*	W	6-4
4/26	JACKSONVILLE	W	21-10
4/27	FLORIDA INTERNATIONAL	W	14-13
4/30	Vanderbilt*	W	6-5
4/30	Vanderbilt*	L	2-5
5/1 c//	Vanderbilt*	L W	4-7 6-1
5/4 5/7	Jacksonville GEORGIA*	L	6-1 4-5
5/7	GEORGIA*	W	1-0
5/8	GEORGIA*	W	10-7
	ournament (Oxford, Miss.)		
		147	2.1
5/13	Mississippi State	W	3-1

NCAA MI 5/27 1978 (SEC East S/29 1978 (SEC East S/29 3/16 3/16 3/16 3/16 3/16 3/17 3/10 3/17 3/10 3/17 4/17 4/17 4/17 4/17 4/17 4/17 4/17 4/17 4/17 4/17 4/17	Ole Miss deast Regional (Minneapo Minnesota Virginia Tech Central Michigan Minnesota 34-15) (18-4 SEC, 15 ern Division Champions up Bergman MIAMI (Fla.) MIAMI (Fla.) MIAMI (Fla.) MIAMI (Fla.) Rollins Florida Southern TEMPLE lacksonville VANDERBILT* TENNESSEL* TENNESSEE*	L W W L L W W W L L W W W L L W W W L L W W W L L W W W L L W W W L L W	4- 9- 13-1- 1- 5- 5- 3- 3- 3- 3- 3- 3- 3- 3- 3- 3
5/27 5/28 5/29 11978 (5/29 11978 (5/29 11978 (11978 (Minnesota Virginia Tech Central Michigan Minnesota 34-15) (18-4 SEC, 15 ern Division Champions 19 Bergman MIAMI (Fla.) MIAMI (Fla.) MIAMI (Fla.) MIAMI (Fla.) Florida Southern TEMPLE acksonville VANDERBILT* FLORIDA SOUTHEN KENTUCKY* KENTUCKY* MARYLAND MARYLAND MARYLAND OHIO OHIO OHIO OHIO OHIO TENNESSEE* TENNESSEE* TENNESSEE*	L W W L L W W W L L W W W L L W W W L L W W W L L W W W L L W W W L L W	9- 13-13-13-13-13-13-13-13-13-13-13-13-13-1
5/28 5/29 1978 (SEC East SEC East S	Virginia Tech Central Michigan Minnesota 34-15) (18-4 SEC, 15 ern Division Champions ny Bergman MIAMI (Fla.) MIAMI (Fla.) MIAMI (Fla.) MIAMI (Fla.) Eight Southern TEMPLE Jacksonville VANDERBILT* VANDERBILT* VANDERBILT* VANDERBILT* FLORIDA SOUTHERN KENTUCKY* KENTUCKY* KENTUCKY* MARYLAND MARYLAND OHIO OHIO OHIO OHIO TENNESSEE* TENNESSEE* TENNESSEE*	W W L L W W W W W W W W W W W W W W W W	9- 13-13-13-13-13-13-13-13-13-13-13-13-13-1
5/28 5/29 11978 (SEE East Coach: Je 2/25 2/2/25 2/2/25 3/3/1 4/4/1 4/4/7 4/4/1 4/4/1 4/4/1 4/4/1 4/4/1 4/4/1 4/4/1	Central Michigan Minnesota 34-15) (18-4 SEC, 15 ern Division Champions sy Bergman MIAMI (Fla.) MIAMI (Fla.) Rollins Florida Southern IEMPLE lacksonville VANDERBILT* VANDERBILT* VANDERBILT* VANDERBILT* VANDERBILT* KENTUCKY* KENTUCKY* KENTUCKY* MARYLAND MARYLAND OHIO OHIO OHIO OHIO TENNESSEE* TENNESSEE* TENNESSEE*	W L ST EAST) W W L L W W W W W W W W U L W W W W W	13-1-1-1-1-1-1-1-1-1-1-1-1-1-1-1-1-1-1-
5/29 1978 (SEC East: Coach: Jr.	Minnesota 34-15) (18-4 SEC, 15 ern Division Champions by Bergman MIAMI (Fla.) MIAMI (Fla.) Rollins Florida Southern TEMPLE lacksonville VANDERBILT* VANDERBILT* VANDERBILT* FLORIDA SOUTHERN KENTUCKY* KENTUCKY* KENTUCKY* MARYLAND MARYLAND OHIO OHIO OHIO TENNESSEE* TENNESSEE* TENNESSEE*	W W L W W L W W L L W W W W L W W W W W	5-5-5-5-5-5-5-5-5-5-5-5-5-5-5-5-5-5-5-
1978 (SEC East Coach: Ja 2/2/25	34-15) (18-4 SEC, 15 ern Division Champions 14) Bergman MIAMI (Fla.) MIAMI (Fla.) MIAMI (Fla.) Rollins Florida Southern TEMPLE acksonviille VANDERBILT* VANDERBILT* VANDERBILT* VANDERBILT* KENTUCKY* KENTUCKY* KENTUCKY* MARYLAND MARYLAND OHIO OHIO OHIO OHIO TENNESSEE* TENNESSEE* TENNESSEE*	W W L W W L L W W L L W W W L L W W W L L W W W L L W W W W L L W	5- 5- 3- 3- 10- 0: 3- 3- 3- 3- 3- 3- 7- 0- 0- 0- 0- 0- 0- 0- 0- 0- 0- 0- 0- 0-
SEC East Coach: jz 2/2/25 2/2/25 3/3/1 3/4 3/3/4 3/3/1	ern Division Champions y Bergman MIAMI (Fla.) MIAMI (Fla.) MIAMI (Fla.) Rollins Florida Southern TEMPLE Jacksonville VANDERBILT* VANDERBILT* VANDERBILT* FLORIDA SOUTHERN KENTUCKY* KENTUCKY* MARYLAND MARYLAND OHIO OHIO OHIO OHIO TENNESSEE* TENNESSEE* TENNESSEE*	W W U L W W U L W W W W U L W W W W W W	5- 3- 10- 0: 3: 3: 3: 8- 7- 0- 3: 2- 3- 10- 3-
SEC East Coach: jz 2/2/25 2/2/25 3/3/1 3/4 3/3/4 3/3/1	ern Division Champions y Bergman MIAMI (Fla.) MIAMI (Fla.) MIAMI (Fla.) Rollins Florida Southern TEMPLE Jacksonville VANDERBILT* VANDERBILT* VANDERBILT* FLORIDA SOUTHERN KENTUCKY* KENTUCKY* MARYLAND MARYLAND OHIO OHIO OHIO OHIO TENNESSEE* TENNESSEE* TENNESSEE*	W W U L W W U L W W W W U L W W W W W W	5- 3- 10- 0: 3: 3: 3: 8- 7- 0- 3: 2- 3- 10- 3-
2/25 2/26 2/26 3/3 3/3 3/3 3/3 3/3 3/10 3/3 3/10 3/3 3/10 3/3 3/11 3/3 3/13 3/3 3/13 3/3 3/3 3/3	MIAMI (Fla.) MIAMI (Fla.) Rollins Florida Southern TEMPLE lacksonville VANDERBILT* VANDERBILT* VANDERBILT* VANDERBILT* VANDERBILT* VANDERBILT* VANDERBILT* MENTUCKY* KENTUCKY* KENTUCKY* MARYLAND MARYLAND OHIO OHIO OHIO TENNESSEE* TENNESSEE*	W L W W W L W W W L W W W W W W W W W W	5- 3- 10- 0: 3: 3: 3: 8- 7- 0- 3: 2- 3- 10- 3-
2/26 3/1 3/1 3/3/6 3/3/6 3/3/7 3/3/10 3/3/13 3/13 3/3/13 3/3/13 3/3/19 3/3/19 3/3/24 3/3/3/3/3/3/3/3/3/3/3/3/3/3/3/3/3/3/3/	MIAMI (Fla.) Rollins Florida Southern TEMPLE Jacksonville VANDERBILT* VANDERBILT* VANDERBILT* VANDERBILT* FLORIDA SOUTHERN KENTUCKY* KENTUCKY* KENTUCKY* MARYLAND MARYLAND OHIO OHIO OHIO TENNESSEE* TENNESSEE* TENNESSEE*	W L W W W L W W W L W W W W W W W W W W	5- 3- 10- 0: 3: 3: 3: 8- 7- 0- 3: 2- 3- 10- 3-
3/1 3/4 3/4 3/3 3/6 3/3 3/7 3/10 3	Rollins Florida Southern TEMPLE Jacksonville VANDERBILT* VANDERBILT* VANDERBILT* FLORIDA SOUTHERN KENTUCKY* KENTUCKY* MARYLAND MARYLAND OHIO OHIO OHIO TENNESSEE* TENNESSEE* TENNESSEE*	L W L W W W W W L W L W	3- 3- 10- 0- 3- 3- 3- 7- 0- 3- 2- 3- 10- 3-
33/4 33/4 33/6 33/7 33/7 33/7 33/7 33/10 33/11 33/13 33/13 33/13 33/12 33/23 33/23 33/23 33/23 33/24 44/1 44/7 44/7 44/11 44/11	Florida Southern TEMPLE Jacksonville VANDERBILT* VANDERBILT* VANDERBILT* FLORIDA SOUTHERN KENTUCKY* KENTUCKY* KENTUCKY* MARYLAND MARYLAND OHIO OHIO TENNESSEE* TENNESSEE* TENNESSEE*	L W U W W W W U U W U U W U W W U W W W U W W W W U W	3- 10- 0. 3. 3. 3. 7- 0- 3. 2- 3- 10- 3-
33/6 33/6 37/0 37/0 37/0 33/13 33/13 33/13 33/13 33/13 33/12 33/20 33/20 33/20 33/20 33/20 33/20 33/20 33/20 33/20 34/20	TEMPLE Jacksonville VANDERBILT* VANDERBILT* VANDERBILT* VANDERBILT* FLORIDA SOUTHERN KENTUCKY* KENTUCKY* KENTUCKY* MARYLAND MARYLAND OHIO OHIO TENNESSEE* TENNESSEE*	W L W W W L W W L W L W W U U W W W W U U W W W W	10- 0· 3· 3· 8- 3· 7- 0- 3· 2- 3- 10- 3-
33/7 33/10 33/10 33/10 33/13 33/17 33/17 33/17 33/17 33/18 33/19 33/21 33/23 33/23 33/23 33/23 33/24 44/4 44/7 44/11 44/11 44/12	lacksonville VANDERBILT* VANDERBILT* VANDERBILT* VANDERBILT* FLORIDA SOUTHERN KENTUCKY* KENTUCKY* KENTUCKY* MARYLAND MARYLAND OHIO OHIO TENNESSEE* TENNESSEE* TENNESSEE*	L W W W W U U U U W U U W W W W W W W W	0. 3. 3. 8. 3. 7. 0. 3. 2. 3.
3/10 3/10 3/11 3/11 3/13 3/13 3/13 3/13 3/13 3/13 3/13 3/13 3/13 3/20	VANDERBILT* VANDERBILT* VANDERBILT* FLORIDA SOUTHERN KENTUCKY* KENTUCKY* KENTUCKY* MARYLAND MARYLAND OHIO OHIO TENNESSEE* TENNESSEE*	W W W W U L W U W U W W U W W W W W W W	3·3·3·3·3·3·3·3·3·3·3·3·3·3·3·3·3·3·3·
3/10 3/13 3/13 3/13 3/13 3/17 3/18 3/17 3/18 3/19 3/20 3/21	VANDERBILT* VANDERBILT* VANDERBILT* FLORIDA SOUTHERN KENTUCKY* KENTUCKY* KENTUCKY* MARYLAND MARYLAND OHIO OHIO TENNESSEE* TENNESSEE* TENNESSEE*	W W W U U W U W U W W W W W W W	3-3-3-7-0-3-3-10-3-
3/11 3/13 3/13 3/13 3/17 3/17 3/17 3/17 3/17 3/18 3/19 3/20 3/3/20 3/3/21	VANDERBILT* FLORIDA SOUTHERN KENTUCKY* KENTUCKY* KENTUCKY* MARYLAND MARYLAND OHIO OHIO TENNESSEE* TENNESSEE*	W W U U W L W U U W U W W W W	8- 3- 7- 0- 3- 2- 3- 10- 3-
3/13 3/17 3/17 3/17 3/19 3/19 3/19 3/19 3/19 3/20 3/3/21 3/3/23 3/23 3/23 3/24 4/1 4/4 4/4 4/7 4/11 4/11 4/11	FLORIDA SOUTHERN KENTUCKY* KENTUCKY* KENTUCKY* MARYLAND MARYLAND OHIO TENNESSEE* TENNESSEE* TENNESSEE*	W W L W L W W W W W W	3- 7- 0- 3- 2- 3- 10- 3-
3/17 3/17 3/17 3/18 3/20 3/20 3/20 3/20 3/20 3/20 3/20 3/20 3/21 3/22 3/23 3/24 3/27 3/27 4/4 4/4 4/4 4/11 4/11 4/11	KENTUCKY* KENTUCKY* KENTUCKY* MARYLAND MARYLAND OHIO OHIO TENNESSEE* TENNESSEE*	W L W L W W	7- 0- 3- 2- 3- 10- 3-
3/17 3/18 3/18 3/19 3/20 3/20 3/23 3/23 3/23 3/23 3/23 3/23 3/23 3/24 4/4 4/4 4/4 4/4 4/11 4/12	KENTUCKY* KENTUCKY* MARYLAND MARYLAND OHIO OHIO TENNESSEE* TENNESSEE* TENNESSEE*	L W L W W L	0- 3- 2- 3- 10- 3-
3/18 3/19 3/20 3/21 3/22 3/23 3/23 3/24 3/27 3/31 3/31 4/1 4/4 4/7 4/8 4/11 4/11 4/12	KENTUCKY* MARYLAND MARYLAND OHIO OHIO TENNESSEE* TENNESSEE*	W L W W L W	3- 2- 3- 10- 3-
3/19 3/20 3/21 3/22 3/23 3/23 3/24 3/27 3/31 3/31 4/1 4/7 4/7 4/8 4/11 4/11 4/12	MARYLAND MARYLAND OHIO OHIO TENNESSEE* TENNESSEE* TENNESSEE*	W W L W	2- 3- 10- 3-
3/21 3/22 3/23 3/23 3/24 3/27 3/31 3/31 4/1 4/4 4/7 4/7 4/8 4/11 4/11 4/12	OHIO OHIO TENNESSEE* TENNESSEE* TENNESSEE*	W L W	10- 3-
3/22 3/23 3/23 3/24 3/27 3/31 3/31 3/31 4/1 4/4 4/7 4/7 4/8 4/11 4/11	OHIO TENNESSEE* TENNESSEE* TENNESSEE*	L W W	3-
3/23 3/23 3/24 3/27 3/31 3/31 4/1 4/4 4/7 4/8 4/11 4/11 4/12	TENNESSEE* TENNESSEE* TENNESSEE*	W W	
3/23 3/24 3/27 3/31 3/31 4/1 4/4 4/7 4/7 4/8 4/11 4/11	TENNESSEE* TENNESSEE*	W	
3/24 3/27 3/31 3/31 4/1 4/4 4/7 4/7 4/8 4/11 4/11	TENNESSEE*		4-
3/27 3/31 3/31 4/1 4/4 4/7 4/7 4/8 4/11 4/12			5.
3/31 3/31 4/1 4/4 4/7 4/7 4/8 4/11 4/12	FCKFRD	W	8-
3/31 4/1 4/4 4/7 4/7 4/8 4/11 4/11 4/12		W	5-
4/1 4/4 4/7 4/7 4/8 4/11 4/11 4/12	GEORGIA*	W	14-
4/4 4/7 4/7 4/8 4/11 4/11 4/12	GEORGIA*	L	3-
4/7 4/7 4/8 4/11 4/11 4/12	GEORGIA*	W	7-
4/7 4/8 4/11 4/11 4/12	ST. LEO Tennessee*	W	7- 4-
4/8 4/11 4/11 4/12	Tennessee*	W	7-
4/11 4/11 4/12	Tennessee*		2-
4/11 4/12	Vanderbilt*	Ĺ	1-
4/12	Vanderbilt*	W	17-
	Vanderbilt*	W	6-
4/14	SOUTH FLORIDA	W	6-
4/15	VALDOSTA STATE	W	6-
4/16	JACKSONVILLE	W	6-
4/17	CENTRAL FLORIDA	W	10-
	Kentucky*	W	1-
•	Kentucky*	W	5-
	STETSON	L	11-1
	Florida State	L	1-
	Florida State	L	8-
	ROLLINS FLODIDA STATE	W	7. 1
	FLORIDA STATE FLORIDA STATE	L W	1- 5-
	South Florida	W	6-
-,-	Georgia*	W	7-
	Georgia*	W	2-
	South Florida	W	5-
	nament (Gainesville, Fla.)		
	MISSISSIPPI STATE	L	3-
	GEORGIA	L	2-
<u> 1979</u> (40-20) (16-8 SEC, 19	ST EAST)	
SEC East	st Regional		
Coach: Ja	st Regional ern Division Champions		

2/24 CLEMSON

2/25 ST. LEO 2/25 ST. LEO

2/26 Rollins

3/2 Jacksonville

3/3 Miami (Fla.)

3/4 Miami (Fla.)

3/8 FLORIDA STATE

3/9 FLORIDA STATE

3/12 WESTERN KENTUCKY

3/13 WESTERN KENTUCKY

3/6 TEMPLE 3/7 OLD DOMINION

3/14 ADELPHI

3/17 GEORGIA*

3/17 GEORGIA*

3/18 GEORGIA*

3/20 NOTRE DAME

3/21 NOTRE DAME

3/15 South Florida 3/16 ASSUMPTION

3/24	OHIO STATE KENTUCKY*	W W	10- 12-
3/24	KENTUCKY*	L	4-
3/25	KENTUCKY*	W	19-1
3/27	DELAWARE	W	15-
3/31	TENNESSEE*	W	6-
3/31	TENNESSEE*	W	13-
4/1	TENNESSEE*	W	2-
4/4 4/6	NICHOLS STATE VANDERBILT*	W	17-l 9-
4/6	VANDERBILT*	W	6-
4/7	VANDERBILT*	L	4-
4/8	Florida State	L	7-1
4/14	Kentucky*	Ĺ	1-
4/14	Kentucky*	L	2-
4/15	Kentucky*	W	12-1
4/18	Stetson	W	12-
4/19	SOUTH FLORIDA	W	6-
4/21	Georgia*	W	7-
4/21	Georgia*	W	6-
4/22	Georgia*	W	14-1
4/24	Jacksonville	L	
4/27	Vanderbilt*	L	6-
4/27	Vanderbilt*	W	15-
4/28	Vanderbilt*	W	5-
5/1	Tennessee*	L	4-
5/1	Tennessee*	L	2-
5/2 5/4	Tennessee* Florida State	L	7-2
5/4 5/5	VALDOSTA STATE	W	11-
5/6	ROLLINS	W	12-
	ournament (Starkville, Miss.)		14
5/11	Louisiana State	L	2-
5/13	Kentucky	W	7-
5/14	Louisiana State	W	5-
5/14	Mississippi State	L	11-1
NCAA	East Regional (Tallahassee, Fl	la.)	
5/25	Florida State	W	9-
5/26	Arkansas	L	1-
5/27 5/27	George Washington Delaware	W L	12- 5-
1980	(40-16) (16-8 SEC, 1S	T EAST)	
	stern Division Champions		
	: Jay Bergman		
2/16	MIAMI (Fla.)	L	0-
2/16			
	MIAMI (Fla.)	L	0-
2/20	ST. LEO	W	0- 5-
2/20 2/23	ST. LEO CLEMSON	W	0- 5- 4-
2/20 2/23 2/25	ST. LEO CLEMSON CLEMSON	W W W	0- 5 4- 6-
2/20 2/23 2/25 2/29	ST. LEO CLEMSON CLEMSON VALDOSTA STATE	W W W	0- 5 4- 6- 5-
2/20 2/23 2/25 2/29 3/1	ST. LEO CLEMSON CLEMSON VALDOSTA STATE ROLLINS	W W W W	0- 5- 4- 6- 5- 9-
2/20 2/23 2/25 2/29 3/1 3/2	ST. LEO CLEMSON CLEMSON VALDOSTA STATE ROLLINS Rollins	W W W W	0- 5 4- 6- 5- 9-
2/20 2/23 2/25 2/29 3/1 3/2 3/5	ST. LEO CLEMSON CLEMSON VALOOSTA STATE ROLLINS ROllins GEORGIA*	W W W W W	0- 5 4- 6- 5- 9- 7- 5-
2/20 2/23 2/25 2/29 3/1 3/2 3/5 3/5	ST. LEO CLEMSON CLEMSON VALDOSTA STATE ROLLINS ROllins GEORGIA* GEORGIA*	W W W W W W	0- 5 4- 6- 5- 9- 7- 5- 5-
2/20 2/23 2/25 2/29 3/1 3/2 3/5 3/5	ST. LEO CLEMSON CLEMSON VALDOSTA STATE ROLLINS Rollins GEORGIA* GEORGIA* GEORGIA*	W W W W W W	0- 5 4- 6- 5- 9- 7- 5- 5-
2/20 2/23 2/25 2/29 3/1 3/2 3/5 3/5 3/6 3/8	ST. LEO CLEMSON CLEMSON VALDOSTA STATE ROLLINS Rollins GEORGIA* GEORGIA* Florida State	W W W W W W W	0- 5 4- 6- 5- 9- 7- 5- 5- 7- 21-
2/20 2/23 2/25 2/29 3/1 3/2 3/5 3/5 3/6 3/8	ST. LEO CLEMSON CLEMSON VALDOSTA STATE ROLLINS Rollins GEORGIA* GEORGIA* Florida State DELAWARE STATE	W W W W W W W W	0- 5- 4- 6- 5- 9- 7- 5- 5- 7- 21-
2/20 2/23 2/25 2/29 3/1 3/2 3/5 3/5 3/6 3/8 3/12 3/15	ST. LEO CLEMSON CLEMSON VALDOSTA STATE ROLLINS ROllins GEORGIA* GEORGIA* GEORGIA* GEORGIA* GEORGIA* JERION STATE GEORGIA* JERION STATE JOHN STATE VANDERSTATE VANDERSTATE VANDERSTATE VANDERSTATE VANDERSTATE	W W W W W W W W W W W U U U U U U U U U	0- 5- 4- 6- 5- 9- 7- 5- 5- 7- 21- 17-
2/20 2/23 2/25 2/29 3/1 3/2 3/5 3/5 3/6 3/8 3/12 3/15	ST. LEO CLEMSON CLEMSON VALDOSTA STATE ROLLINS Rollins GEORGIA* GEORGIA* GEORGIA* GEORGIA* GEORGIA* UAMARE STATE Vanderbilt* Vanderbilt*	W W W W W W W W	0- 5- 4- 6- 5- 9- 7- 5- 5- 21- 17- 3-
2/20 2/23 2/25 2/25 2/29 3/1 3/2 3/5 3/6 3/8 3/15 3/15 3/15	ST. LEO CLEMSON CLEMSON VALDOSTA STATE ROLLINS Rollins GEORGIA* GEORGIA* GEORGIA* GEORGIA* JEORIAS STATE Vanderbilt* Vanderbilt* Vanderbilt*	W W W W W W W W W U U L	0- 5- 4- 5- 9- 7- 5- 5- 21- 17- 3- 4-
2/20 2/23 2/25 2/25 8/1 8/2 8/5 8/5 8/5 8/12 8/15 8/15 8/15 8/15	ST. LEO CLEMSON CLEMSON VALDOSTA STATE ROLLINS Rollins GEORGIA* GEORGIA* GEORGIA* GEORGIA* GEORGIA* UAMARE STATE Vanderbilt* Vanderbilt*	W W W W W W W W U U L L	0- 5- 4- 6- 5- 7- 5- 5- 7- 21- 17- 3- 4- 5-1
2/20 2/23 2/25 2/29 3/1 8/2 8/5 8/5 8/6 8/15 8/15 8/17	ST. LEO CLEMSON CLEMSON VALDOSTA STATE ROLLINS Rollins GEORGIA* GEORGIA* GEORGIA* Florida State DELAWARE STATE Vanderbilt* Vanderbilt* Western Kentucky	W W W W W W W W U U U U U U U U U U U W W U U U U U U U U U U W W W U U U U U U U W W W W U U U U U W	0- 5- 4- 6- 5- 7- 5- 5- 17- 17- 3- 4- 5-1 8-
2/20 2/23 2/25 2/29 8/1 8/5 8/6 8/8 8/12 8/15 8/15 8/15 8/16 8/18 8/18	ST. LEO CLEMSON CLEMSON VALDOSTA STATE ROLLINS ROLLINS GEORGIA* GEORGIA* Florida State DELAWARE STATE Vanderbilt* Vanderbilt* Vanderbilt* WESTERN KENTUCKY WESTERN KENTUCKY	W W W W W W W W U U U U U U W W W W W W	0- 5- 4- 6- 5- 9- 7- 5- 5- 21- 13- 4- 8- 8- 16-1
2/20 2/23 2/25 2/25 8/1 8/2 8/5 8/5 8/6 8/8 8/15 8/15 8/15 8/15 8/18 8/19	ST. LEO CLEMSON VALDOSTA STATE ROLLINS Rollins GEORGIA* GEORGIA* GEORGIA* GEORGIA* UNITED STATE GEORGIA* GEORGIA* GEORGIA* VANGEPÜIL* VANGEPÜIL* VANGEPÜIL* VANGEPÜIL* VANGEPÜIL* VANGEPÜIL* VANGENIL* VANGENI	W W W W W W W W L L L W W U L L	0- 5 4- 6- 5- 9- 7- 7- 5- 5- 21- 17- 3- 4- 5-1 6- 6-
2/20 2/23 2/25 2/25 2/29 8/1 8/2 8/5 8/8 8/8 8/15 8/15 8/15 8/16 8/19 8/19 8/20	ST. LEO CLEMSON VALDOSTA STATE ROLLINS Rollins GEORGIA* GEORGIA* GEORGIA* GEORGIA* JEORIA* GEORGIA* GEORGIA* Vanderbilt* Vanderbilt* Vanderbilt* Vanderbilt* VESTERN KENTUCKY AUSTIN PEAY AUSTIN PEAY	W W W W W W W W W U L L W W W	0- 5- 4- 6- 5- 9- 7- 5- 5- 21- 17- 3- 4- 5-1 5- 16- 16-1
2/20 2/25 2/25 2/29 8/1 8/2 8/5 8/5 8/6 8/8 8/15 8/15 8/15 8/15 8/15 8/15 8/15	ST. LEO CLEMSON VALDOSTA STATE ROLLINS Rollins GEORGIA* GEORGIA* GEORGIA* GEORGIA* GEORGIA* UNITED STATE GEORGIA* LOUIT STATE VANDEPBILT* VANDEP	W W W W W W W W U U U U U W W W W W W W	0
2/20 2/23 2/23 2/25 2/29 8/1 8/2 8/5 8/5 8/6 8/8 8/12 8/15 8/15 8/15 8/16 8/17 8/18 8/19 8/22 8/22	ST. LEO CLEMSON CLEMSON VALDOSTA STATE ROLLINS Rollins GEORGIA* GEORGIA* GEORGIA* GEORGIA* GEORGIA* UNITED STATE GEORGIA* GEORGIA	W W W W W W W W W W W W W W U L U W W W W	0 5
2/20 2/23 2/23 2/25 2/29 8/1 8/2 8/5 8/5 8/6 8/8 8/12 8/15 8/15 8/16 8/17 8/18 8/19 8/20 22 23 8/22	ST. LEO CLEMSON CLEMSON VALDOSTA STATE ROLLINS Rollins GEORGIA* GEORGIA* GEORGIA* GEORGIA* Florida State DEL AWARE STATE Vanderbilt* Vanderbilt* Vanderbilt* VESTERN KENTUCKY WESTERN KENTUCKY AUSTIN PEAY AUSTIN PEAY KENTUCKY* KENTUCKY* KENTUCKY* KENTUCKY* KENTUCKY* KENTUCKY* ALBABMB FLORIDA AGM	W W W W W W W W W U L L U W W W W W W W	0··· 5 4 4 4 4 6 6 6 6 7 7 7 7 7 7 7 7 7 7 7 7
2/20 2/23 2/25 2/25 8/1 8/5 8/5 8/5 8/15 8/15 8/15 8/16 8/17 8/18 8/19 8/20 8/22 8/23 8/23	ST. LEO CLEMSON CLEMSON VALDOSTA STATE ROLLINS ROLLINS ROLLINS GEORGIA* GEORGIA* GEORGIA* Florida State DELAWARE STATE Vanderbilt* Vanderbilt* Vanderbilt* WESTERN KENTUCKY WESTERN KENTUCKY AUSTIN PEAY KENTUCKY* BLAGAGM BALTIMORE	W W W W W W W W W W U L L W W W W W W W	0 5- 4 4 6- 6- 5- 5- 5- 7- 7- 7- 17- 17- 18- 8- 8- 16- 15- 15- 15- 16- 10- 10- 10- 14- 14-
2/20 2/23 2/25 2/25 8/1 8/5 8/5 8/5 8/15 8/15 8/15 8/16 8/17 8/18 8/19 8/20 8/22 8/23 8/23 8/23 8/29	ST. LEO CLEMSON VALDOSTA STATE ROLLINS Rollins GEORGIA* GEORGIA* GEORGIA* GEORGIA* GEORGIA* UNITED STATE GEORGIA* LOUIT STATE VANDEPBIL* VANDEPBI	W W W W W W W W W U L L U W W W W W W W	0 5- 5- 5- 5- 5- 5- 7- 7- 7- 21- 17- 17- 18- 4- 4- 15- 16- 10- 10- 14- 14- 10-
2/20 2/23 2/25 2/29 8/1 8/2 8/5 8/5 8/6 8/15 8/15 8/15 8/15 8/15 8/15 8/16 8/19 8/2 8/2 8/2 8/3 8/3 8/3 8/3 8/3 8/3 8/3 8/3	ST. LEO CLEMSON CLEMSON VALDOSTA STATE ROLLINS Rollins GEORGIA* GEORGIA* GEORGIA* GEORGIA* GEORGIA* Vanderbilt* Vanderbilt* Vanderbilt* Vanderbilt* Vanderbilt* VASTIEN KENTUCKY AUSTIN PEAY AUSTIN PEAY KENTUCKY* KENTUCKY* KENTUCKY* ALBABABA FLORIDA AGM BALTIMORE BALTIMORE BALTIMORE	W W W W W W W W W W W W W W W W W W W	0 5- 5- 4 4 5- 5- 5- 5- 5- 5- 5- 5- 5- 17- 7- 7- 17- 17- 16- 16- 16- 16- 16- 10- 10- 23-
2/20 2/23 2/23 2/25 2/29 8/1 8/2 8/5 8/6 8/8 8/15 8/15 8/15 8/15 8/16 8/19 8/19 8/2 8/2 8/2 8/3 8/3 8/3 8/3 8/3 8/3 8/3 8/3	ST. LEO CLEMSON CLEMSON VALDOSTA STATE ROLLINS Rollins GEORGIA* GEORGIA* GEORGIA* GEORGIA* GEORGIA* GEORGIA* Vanderbilt* Vanderbilt* Vanderbilt* Vanderbilt* Vanderbilt* VESTERN KENTUCKY WESTERN KENTUCKY AUSTIN PEAY KENTUCKY* KENTUCKY* KENTUCKY* Alabama FLORIDA AGM BALTIMORE BALTIMORE SOUTH Florida	W W W W W W W W W W W W W W W W W W W	0 5- 6- 6- 6- 6- 7- 7- 7- 17- 17- 17- 17- 17- 17- 16- 16- 16- 16- 16- 16- 16- 16- 16- 16
2/20 2/23 2/25 2/25 2/29 8/1 8/2 8/5 8/5 8/6 8/15 8/15 8/16 8/17 8/18 8/18 8/19 8/20 8/22 8/23 8/23 8/23 8/23 8/29	ST. LEO CLEMSON VALDOSTA STATE ROLLINS Rollins GEORGIA* Florida State DEL AWARE STATE Vanderbilt* Vanderbilt* Vanderbilt* Vanderbilt* Vanderbilt* Vanderbilt* Vanderbilt* VESTERN KENTUCKY WESTERN KENTUCKY AUSTIN PEAY AUSTIN PEAY KENTUCKY* KENTUCKY* KENTUCKY* KENTUCKY* KENTUCKY* Alabama FLORIDA AGM BALTIMORE BALTIMORE BALTIMORE BALTIMORE SOuth Florida Tennessee*	W W W W W W W W W W W W W W W W W W W	0 5- 5- 5- 5- 5- 5- 5- 5- 7- 7- 17- 17- 17- 17- 16- 16- 10- 10- 10- 10- 10- 6- 6- 6- 6- 6- 6- 6- 6- 6- 6- 6- 6- 6-
2/20 2/23 2/25 2/25 2/29 8/1 8/2 8/5 8/5 8/6 8/7 8/18 8/18 8/18 8/18 8/19 8/20 8/22 8/23 8/23 8/23 8/24 8/24 8/25 8/26 8/27	ST. LEO CLEMSON VALDOSTA STATE ROLLINS Rollins GEORGIA* GEORGIA* GEORGIA* GEORGIA* GEORGIA* GEORGIA* Underbilt* Vanderbilt* Va	W W W W W W W W W W W W W W W W W W W	0 5- 5- 4 6- 6- 6- 6- 6- 5- 5- 5- 5- 7- 7- 7- 7- 7- 7- 7- 7- 7- 7- 7- 7- 7-
2/20 2/23 2/25 2/25 2/29 8/1 8/5 8/5 8/6 8/8 8/15 8/15 8/16 8/17 8/17 8/17 8/17 8/19 8/20 8/23 8/23 8/23 8/24 8/30 8/30 8/30 8/30 8/30 8/30 8/30 8/30	ST. LEO CLEMSON VALDOSTA STATE ROLLINS Rollins GEORGIA* GEORGIA* GEORGIA* GEORGIA* GEORGIA* GEORGIA* GEORGIA* GEORGIA* Vanderbilt* Vanderbilt* Vanderbilt* Vanderbilt* Vanderbilt* Vanderbilt* Vanderbilt* VESTERN KENTUCKY AUSTIN PEAY KENTUCKY* KENTUCKY* ALBABMA FLORIDA AGM BALTIMORE BALTIMORE BALTIMORE BALTIMORE South Florida Tennessee* Tennessee* Tennessee* Tennessee* Tennessee* Tennessee*	W W W W W W W W W W W W W W W W W W W	0 5- 5- 4 4 5- 5- 5 5- 5- 5- 5- 5- 5- 5- 5- 5-
2/20 2/23 2/25 2/25 2/25 3/1 3/8 3/8 3/8 3/8 3/15 3/16	ST. LEO CLEMSON CLEMSON VALDOSTA STATE ROLLINS Rollins GEORGIA* GEORGIA* GEORGIA* GEORGIA* GEORGIA* GEORGIA* GEORGIA* Vanderbilt* Vanderbilt* Vanderbilt* Vanderbilt* Vanderbilt* Vanderbilt* Vanderbilt* Vanderbilt* VESTERN KENTUCKY WESTERN KENTUCKY AUSTIN PEAY KENTUCKY* KENTUCKY* KENTUCKY* Alabama FLORIDA AGM BALTIMORE BALTIMORE BALTIMORE SOUTH Florida Tennessee* Tennessee* Tennessee* SIENA	W W W W W W W W W W W W W W W W W W W	0 5- 6- 6- 6- 6- 7- 7- 7- 7- 17- 17- 17- 17- 17- 18- 16- 16- 6- 6- 6- 6- 6- 6- 6- 6- 6- 6- 6- 6- 6
2/20 2/23 2/25 2/25 2/25 2/25 8/15 8/15 8/15 8/15 8/15 8/15 8/15 8/1	ST. LEO CLEMSON CLEMSON VALDOSTA STATE ROLLINS Rollins GEORGIA* Florida State DEL AWARE STATE Vanderbilt* Va	W W W W W W W W W W W W W W W W W W W	0 5- 5- 5- 5- 5- 7- 7- 17- 17- 17- 11- 16- 16- 16- 6- 6- 6- 6- 6- 6- 6- 6- 6- 6- 6- 10- 10- 10- 11- 10- 11- 10- 11- 11- 11
2/20 2/23 2/23 2/25 2/29 2/29 38/1 38/2 38/5 38/6 38/8 38/1 38/15	ST. LEO CLEMSON VALDOSTA STATE ROLLINS Rollins GEORGIA* GEORGIA* GEORGIA* GEORGIA* GEORGIA* GEORGIA* GEORGIA* Underbilt* Vanderbilt* Vande	W W W W W W W W W W W W W W W W W W W	0 5- 5- 5- 5- 5- 5- 7- 7- 7- 7- 17- 17- 17- 17- 19- 10- 10- 10- 10- 10- 23- 23- 23- 3- 9
2/20 2/23 2/23 2/25 2/25 2/29 3/8/15 3/15 3/15 3/16 3/16 3/16 3/17 3/16 3/17 3/18 3/18 3/19	ST. LEO CLEMSON VALDOSTA STATE ROLLINS Rollins GEORGIA* GEORGIA* GEORGIA* GEORGIA* GEORGIA* GEORGIA* GEORGIA* Vanderbilt* Vanderbilt* Vanderbilt* Vanderbilt* Vanderbilt* VESTERN KENTUCKY WESTERN KENTUCKY AUSTIN PEAY AUSTIN PEAY AUSTIN PEAY AUSTIN PEAY FENTUCKY* KENTUCKY* KENTUCKY* KENTUCKY* KENTUCKY* KENTUCKY* TENTUCKY* KENTUCKY* KENTUCKY* TENTUCKY* KENTUCKY* KENTUCKY* TENTUCKY* KENTUCKY* TENTUCKY* TENT	W W W W W W W W W W W W W W W W W W W	0 5- 5- 5- 5- 5- 5- 5- 7- 7- 7- 7- 7- 7- 7- 17- 17- 18- 16- 16- 10- 10- 14- 14- 14- 14- 14- 14- 14- 14- 14- 14
2/20 2/23 2/23 2/23 2/25 2/25 2/25 2/3 2/3 2/3 2/3 2/3 2/3 2/3 2/3 2/3 2/3	ST. LEO CLEMSON CLEMSON VALDOSTA STATE ROLLINS Rollins GEORGIA* GEORGIA* GEORGIA* GEORGIA* GEORGIA* GEORGIA* GEORGIA* Vanderbilt* Vanderbilt* Vanderbilt* Vanderbilt* Vanderbilt* Vanderbilt* VESTERN KENTUCKY WESTERN KENTUCKY AUSTIN PEAY KENTUCKY* KENTUCKY* KENTUCKY* Alabama FLORIDA AGM BALTIMORE BALTIMORE BALTIMORE BALTIMORE BALTIMORE SOUTH FLORIDA JENNESSEE* JENNA SIENA JENNA JENNA JENNA JACKSONVILLE VANDERBILT* VANDERBILT*	W W W W W W W W W W W W W W W W W W W	0 5- 6- 6- 6- 6- 6- 7- 7- 7- 17- 17- 17- 18- 18- 16- 16- 6- 16- 6- 6- 16- 10- 23- 31- 13- 13- 13- 13- 13- 13- 13- 13- 1
2/20 2/23 2/23 2/25 2/25 2/25 2/25 2/25 2/25	ST. LEO CLEMSON VALDOSTA STATE ROLLINS ROllins GEORGIA* Florida State DEL AWARE STATE Vanderbilt* Vanderbilt* Vanderbilt* Vanderbilt* Vanderbilt* Vanderbilt* Vanderbilt* VESTERN KENTUCKY WESTERN KENTUCKY AUSTIN PEAY AUSTIN PEAY AUSTIN PEAY KENTUCKY* KENTUCKY* KENTUCKY* KENTUCKY* KENTUCKY* AIDADAM BALTIMORE BALTIMORE BALTIMORE BALTIMORE SOUTH Florida Tennessee* Tennessee* Tennessee* SIENA SIENA SIENA SIENA JACKSONVILLE VANDERBILT* VANDERBILT*	W W W W W W W W W W W W W W W W W W W	0 5- 5- 5- 5- 7- 7- 7- 17- 17- 17- 17- 16- 6- 6- 6- 6- 6- 6- 6- 6- 6- 6- 6- 6- 6
2/20 2/23 2/23 2/29 38/1 88/2 88/5 8/5 8/15 8/15 8/15 8/15 8/15 8/15	ST. LEO CLEMSON VALDOSTA STATE ROLLINS Rollins GEORGIA* FLORIDA STATE Vanderbilt* Vanderbilt* Vanderbilt* Vanderbilt* VANDERBIT* GEORGIA* FLORIDA STATE VANDERBILT* FLORIDA AGM BALTIMORE BALTIMORE BALTIMORE SOUTH FIORIDA JACKSONVILLE VANDERBILT* FLORIDA STATE	W W W W W W W W W W W W W W W W W W W	0 5- 5- 5- 5- 5- 7- 7- 21- 17- 17- 3- 4- 4- 4- 10- 10- 23- 3- 12- 23- 3- 3- 3- 3- 1- 1- 1- 1- 1- 1- 1- 1- 1- 1- 1- 1- 1-
	ST. LEO CLEMSON VALDOSTA STATE ROLLINS ROllins GEORGIA* Florida State DEL AWARE STATE Vanderbilt* Vanderbilt* Vanderbilt* Vanderbilt* Vanderbilt* Vanderbilt* Vanderbilt* VESTERN KENTUCKY WESTERN KENTUCKY AUSTIN PEAY AUSTIN PEAY AUSTIN PEAY KENTUCKY* KENTUCKY* KENTUCKY* KENTUCKY* KENTUCKY* AIDADAM BALTIMORE BALTIMORE BALTIMORE BALTIMORE SOUTH Florida Tennessee* Tennessee* Tennessee* SIENA SIENA SIENA SIENA JACKSONVILLE VANDERBILT* VANDERBILT*	W W W W W W W W W W W W W W W W W W W	0

4/20	Kentucky*	L	5-1.
4/22	SOUTH FLORIDA	W	9-4
4/23	STETSON	W	8-
	Georgia*	L	7-10
4/26 4/27	Georgia* Georgia*	L W	7-8 25-9
4/29	Florida Tech	W	6-
4/30	Stetson	W	7-1
5/1	Jacksonville	W	17-
5/3	TENNESSEE*	W	8-
5/3	TENNESSEE*	W	2-1
5/4 SEC To	TENNESSEE* ournament (Gainesville, Fla.)	L	6-8
5/10		L	2-
5/11	VANDERBILT	L	7-1
1981	(42-17) (16-7 SEC, 1ST E	AST)	
NCAA	South Regional	•	
	ournament Champions nampions		
	stern Division Champions : Jay Bergman		
	Miami (Fla.)	L	5-8
2/21	Miami (Fla.)	L	0-
2/26	CLEMSON	W	8-
2/27	CLEMSON	W	5-4
<u>2/28</u> 3/1	GEORGIA SOUTHERN ROLLINS	L W	6-8
3/2	LIBERTY BAPTIST	W	11-1
3/4	South Florida	W	13-
3/6	DAVIDSON	W	21-
3/7	Rollins	L	4-
3/8	EASTERN KENTUCKY	W	20-
3/10 3/12	TEMPLE JAMES MADISON	L W	13-14 19-1
3/13	FLORIDA STATE	L	1-1
3/14	FLORIDA STATE	W	17-
3/21	KENTUCKY*	W	5-4
3/21	KENTUCKY*	W	2-
3/24 3/24	OHIO OHIO	W	12- 11-
3/25	ST. XAVIER	W	7-:
3/28	Vanderbilt*	W	17-
3/28	Vanderbilt*	L	7-1
3/29	Vanderbilt*	W	11-9
4/1 4/2	Florida State Florida State	L W	10-14 12-9
4/4	TENNESSEE*	W	11-4
4/4	TENNESSEE*	W	12-
4/5	TENNESSEE*	W	8-4
4/8	SOUTH FLORIDA	W	6-
4/11	GEORGIA*	W	6-0
4/11 4/12	GEORGIA* GEORGIA*	W L	5- 3-1
4/14	LOUISIANA STATE	W	6-1
4/18	Kentucky*	Ĺ	4-8
4/18	Kentucky*	L	4-
4/19	Kentucky*	W	10-
4/21	Tennessee*	L	9-1
4/22	Tennessee*	L W	0-4 10-1
4/22 4/25	Tennessee* VANDERBILT*	W	7-1
4/25	VANDERBILT*	W	2-
4/26	VANDERBILT*	W	11-:
4/27	JACKSONVILLE	W	11-
4/30	Jacksonville	W	13-
5/1	Stetson	W	5
5/2 5/6	Stetson MIAMI (Fla.)	W	13- 8-
5/7	MIAMI (Fla.)	L	4-1
5/9	Georgia*	Ĺ	2-4
5/9	Georgia*	W	6-
5/10	Georgia*	W	20-1
SEC To 5/15	urnament (Starkville, Miss.) Alabama	W	3-
5/16	Mississippi State	W	8-
5/18	Kentucky	W	11-
NCAA 5/21	South Regional (Coral Gables, Fla Florida State	ı.) _	1-!

7-3 7-4 (10)

5-4

6-8

W

W

W

5/22 Missouri

5/24 Miami (Fla.)

4-1

5/23 Middle Tennessee State
5/23 Florida State

4/19 Kentucky*

17-5

10-3

15-4

3-2

10-4

2-8

2-5 17-19

13-1

3-4

16-3

3-2

4-3

18-1 3-4

8-2

4-3

6-4

8-5

6-1

12-0

W

W

W

W

W

W

W

W

W

W

W

W

	Atlantic Regional		
	urnament Champions ampions		
	stern Division Champions		
Coach:	Jack Rhine		
2/13	Miami (Fla.)	L	3-
2/14	Miami (Fla.)	L	2-
2/20	FLAGLER	W W	10- 8-
2/21 2/22	FLORIDA TECH ST. LEO	W	 5-
2/24	CLEMSON	L	0-
2/25	CLEMSON	L	5-1
2/26	CLEMSON	L	7-1
2/28	METHODIST	W	17-
3/2	South Florida	W	6-
3/6 3/6	KENTUCKY* KENTUCKY*	W L	3-l 5-l
3/7	KENTUCKY*	W	12-1
3/10	CENTRAL FLORIDA	W	11-10
3/10	CENTRAL FLORIDA	W	9-1
3/11	Florida State	L	16-1
3/12	Florida State	L	1-8
3/13	FLORIDA STATE	W	9-1
3/14 3/20	FLORIDA STATE Vanderbilt*	L W	6-1 4-
3/20	Vanderbilt*	W	25-1
3/21	Vanderbilt*	Ţ	13-1
3/24	ST. XAVIER	W	10-
3/24	ST. XAVIER	W	4-(
3/27	GEORGIA*	W	6-
3/27	GEORGIA*	W	11-
3/29 4/3	ROLLINS Tennessee*	W L	6 5-l
4/3	Tennessee*	W	4-:
4/4	Tennessee*	W	8-
4/5	JACKSONVILLE	W	10-
4/7	SUNY-STONY BROOK	W	22-0
4/10	Kentucky*	L	4-1
4/10	Kentucky*	W	6-4
4/11 4/13	Kentucky* SOUTH FLORIDA	L L	9-1
4/16	Stetson	L	7-9
4/17	STETSON	Ĺ	9-1
4/18	MIAMI (Fla.)	W	6-
4/19	MIAMI (Fla.)	L	7-8
4/22	Jacksonville	L	10-18
4/24	VANDERBILT*	L	4-
4/24 4/25	VANDERBILT* VANDERBILT*	W W	4-1 7-1
4/27	VALDOSTA STATE	L	6-9
5/1	Georgia*	W	6-4
5/1	Georgia*	Ĺ	6-8
5/2	Georgia*	L	3-9
5/3	Georgia Tech	W	4-
5/4	Valdosta State	W	10-4
5/6	Rollins	W	7-4
5/8 5/8	TENNESSEE* TENNESSEE*	W	12- 2-
5/9	TENNESSEE*	W	6-4
	urnament (Gainesville, Fla.)		
5/14	ALABAMA	W	7-
5/15	OLE MISS	W	8-
5/16	TENNESSEE	L	7-10
5/17 NCAA	TENNESSEE	W W	9-
	Atlantic Regional (Coral Gab South Florida	iles, Fla.)	0-8
5/28 5/29	Stetson	L	4-

SEC Ea	stern Division Champions		
Coach:	: Jack Rhine		
2/12	FLORIDA TECH	W	3-1
2/15	JACKSONVILLE	W	4-2
2/18	Florida Atlantic	W	8-2
2/19	Miami (Fla.)	L	1-5
2/20	Miami (Fla.)	W	4-1
2/23	ST. LEO	W	9-6
2/26	CLEMSON	W	5-2
2/27	CLEMSON	W	4-2
2/28	FLAGLER	W	18-4
3/1	Jacksonville	L	6-9
3/3	Stetson	W	6-5
3/5	FLORIDA STATE	W	6-2
3/6	FLORIDA STATE	W	16-14
3/8	MIAMI (Fla.)	W	5-3
3/9	MIAMI (Fla.)	L	2-3

3/12	VANDERBILT*	W	2-1
3/12	VANDERBILT*	W	3-1
3/13	VANDERBILT*	L	6-8
3/14	CAMPBELLSVILLE	W	6-1
3/15	MARION	W	4-0
3/16	MARION	W	13-1
3/19	Georgia*	L	3-4
3/19	Georgia*	L	7-8
3/22	ST. XAVIER	W	12-3
3/23	ST. XAVIER	L	4-5
3/26	TENNESSEE*	W	3-2
3/26	TENNESSEE*	W	3-0
3/28	ASHLAND	W	13-0
3/29	ASHLAND	W	22-1
3/30	UL-LAFAYETTE	W	13-4
4/2	Kentucky*	W	7-5
4/2	Kentucky*	L	0-5
4/8	Florida State	W	7-5
4/9	Florida State	L	3-9
4/13	SOUTH FLORIDA	W	8-5
4/16	Vanderbilt*	W	5-4
4/16	Vanderbilt*	W	10-0
4/17	Vanderbilt*	W	14-3
4/20	Tampa	W	10-2
4/23	GEORGIA*	L	2-4
4/23	GEORGIA*	W	3-1
4/24	GEORGIA*	W	14-3
4/27	STETSON	W	5-1
4/30	Tennessee*	L	0-1
4/30	Tennessee*	L	3-4
5/1	Tennessee*	W	9-4
5/5	VALDOSTA STATE	W	4-2
5/7	KENTUCKY*	W	9-4
5/7	KENTUCKY*	W	7-4
5/8	KENTUCKY*	W	7-5
SEC To	urnament (Starkville, Miss.)		
5/13	Alabama	L	2-15
5/14	Mississippi State	L	3-5

1984 (43-16-1) (18-4 SEC, 1ST EAST) NCAA South I Regional SEC Tournament Champions

SEC Champions SEC Eastern Division Champions Coach: Joe Arnold

Coach	: Joe Arnold		
2/2	Florida Atlantic	L	3-4
2/3	Miami (Fla.)	W	9-7
2/4	South Florida	W	11-10
2/5	Florida State	W	8-3
2/11	FLORIDA TECH	W	9-5
2/12	FLORIDA TECH	W	8-4
2/15	Jacksonville	L	3-4
2/17	Miami (Fla.)	L	1-9
2/18	Miami (Fla.)	W	10-3
2/24	FLORIDA A&M	W	8-7
2/28	JACKSONVILLE	L	6-8
2/29	South Florida	L	4-10
3/1	MISSOURI	W	6-5
3/3	Tennessee*	W	3-1
3/3	Tennessee*	W	6-0
3/4	Tennessee*	L	6-7 (10)
3/7	Stetson	L	4-6
3/9	NORTH CAROLINA	W	4-1
3/9	EASTERN MICHIGAN	W	7-3
3/10	VANDERBILT*	W	8-4
3/10	VANDERBILT*	W	9-2 (10)
3/12	VANDERBILT*	W	7-4
3/13	IOWA STATE	W	5-0
3/15	XAVIER	W	11-0
3/18	Georgia*	W	4-1
3/18	Georgia*	T	9-9 (9)
3/22	Alabama-Birmingham	W	17-7
3/23	Kentucky*	W	9-2
3/23	Kentucky*	W	11-3
3/25	Kentucky*	L	6-7
3/28	MIAMI (Fla.)	L	6-8
3/28	MIAMI (Fla.)	W	7-6 (8)
3/30	ST. XAVIER	W	14-1
4/4	Florida State	W	11-3
4/4	Florida State	L	9-11
4/7	TENNESSEE*	W	5-3
4/7	TENNESSEE*	W	2-0
4/8	TENNESSEE*	L	3-4
4/10	STETSON	W	14-3
A /11	COUTUICLODIDA	1/1/	10.2

4/15	Vanderbilt*	L	9-10
4/17	FLORIDA STATE	W	8-7
4/18	FLORIDA STATE	L	4-7
4/21	GEORGIA*	W	10-9 (8
4/21	GEORGIA*	W	2-
4/22	GEORGIA*	W	14-2
4/24	SIENA	W	9-
4/24	SIENA	W	5-
4/28	KENTUCKY*	W	2-0
4/28	KENTUCKY*	W	5-
4/29	KENTUCKY*	W	9-
5/1	VALDOSTA STATE	W	12-1
SEC To	urnament (Gainesville, Fla	ı.)	
5/11	ALABAMA	W	5-3
5/12	TENNESSEE	W	10-
5/13	TENNESSEE	L	2-
5/14	TENNESSEE	W	3-
NCAA!	South I Regional (Tallahas	see, Fla.)	
5/24		L	5-6
5/25		L	4-7

1985 (43-18) (15-6 SEC, 1ST EAST) NCAA Atlantic Regional SEC Eastern Division Champions

	: Joe Arnold		
2/8	Central Florida	W	9-4
2/9	TAMPA	W	4-3 (12)
2/15	Miami (Fla.)	L	2-5
2/16	Miami (Fla.)	W	4-2
2/17	Miami (Fla.)	L	2-5
2/18	St. Thomas	W	10-9 (13)
2/20	Stetson	W	8-3
2/22	JACKSONVILLE	W	5-4
2/23	FLORIDA A&M	W	8-1
2/24	FLORIDA A&M	W	14-0
2/25	South Florida	W	13-8
2/26	MERCER	W	12-2
2/27	MERCER	W	12-6
3/2	KENTUCKY*	W	3-0
3/2	KENTUCKY*	W	12-1
3/3	KENTUCKY*	W	15-3
3/5	FLORIDA ATLANTIC	W	10-6
3/6	OKLAHOMA STATE	L	9-12
3/7	EASTERN MICHIGAN	L	6-7
3/9	Georgia*	L	3-4
3/9	Georgia*	W	6-1
3/10	Georgia*	W	12-9
3/12	TULANE	W	7-5
3/14	XAVIER	W	21-3
3/15	FLORIDA STATE	W	3-2
3/16	FLORIDA STATE	W	6-1
3/19	Jacksonville	W	9-3
3/23	VANDERBILT*	W	3-2
3/23	VANDERBILT*	W	5-4
3/24	VANDERBILT*	W	21-5
3/26	Central Florida	L	6-10
3/27	Florida State	L	10-12
3/30	Tennessee*	W	5-1
3/30	Tennessee*	L	7-11
4/2	Florida State	W	6-3
4/6	Kentucky*	W	10-0
4/6	Kentucky*	L	6-8
4/7	Kentucky*	W	5-2
4/10	FLORIDA SOUTHERN	W	5-3
4/13	GEORGIA*	W	7-0
4/14	GEORGIA*	W	5-0
4/16	SOUTH FLORIDA	W	9-6
4/18	SOUTH ALABAMA	W	11-3
4/19	MIAMI (Fla.)	i.	0-11
4/20	MIAMI (Fla.)	L	4-6
4/23	STETSON	W	6-4
4/27	Vanderbilt*	L	0-4
4/28	Vanderbilt*	L	1-6
5/4	TENNESSEE*	W	2-1
5/4	TENNESSEE*	W	4-1
5/5	TENNESSEE*	L	6-9
5/7	VALDOSTA STATE	W	12-2
5/7	VALDOSTA STATE	W	8-5
	urnament (Baton Rouge, La.)		0-3
5/10	Mississippi State	L	3-8
		W	
5/11	Louisiana State		5-2
5/12 NCAA	Georgia		8-9
	Atlantic Regional (Coral Gabl		1 14
5/24	Virginia	L	1-14
5/26	Princeton	W	14-4
5/27	Virginia	W	15-2
5/27	Miami (Fla)	W	8-1

5/28	Miami (Fla.)	L	9-12
1986	(27-26) (14-13 SEC, (STH)	
	Joe Arnold	W	10.0
2/7	FLORIDA A&M UL-LAFAYETTE	W	19-0
2/9 2/10	UL-LAFAYETTE UL-LAFAYETTE	W	3-1 9-2
2/10 2/11	UL-LAFAYETTE UL-LAFAYETTE	W	7-5
2/11 2/14	Miami (Fla.)	L	6-7
2/14	Miami (Fla.)	L	6-7 (10)
2/22	TAMPA	W	9-7
2/23	TAMPA	L	1-3
2/25	FLORIDA STATE	L	6-10
2/25 2/26	FLORIDA STATE	L	7-10
3/1	LOUISIANA STATE*	L	1-9
3/1	LOUISIANA STATE*	L	4-18
3/2	LOUISIANA STATE*		5-12
3/4	TAMPA	W	7-6
3/8	Alabama*	L	2-3 (12)
3/8	Alabama*	W	6-1
3/9	Alabama*	W	11-4
3/11	MIAMI (Fla.)	L	5-6
3/12	MIAMI (Fla.)	Ĺ	7-9
3/15	TENNESSEE*	Ĺ	3-4 (10)
3/15	TENNESSEE*	W	4-1
3/16	TENNESSEE*	L	4-6
3/19	JACKSONVILLE	W	6-4
3/22	Oklahoma State	W	7-4
3/23	Oklahoma State		7-16
3/24	Oklahoma State	Ĺ	4-14
3/25	OHIO STATE	W	18-6
3/26	OHIO STATE	W	5-0
3/29	Kentucky*	W	5-0
3/29	Kentucky*	W	3-2
3/30	Kentucky*	W	7-6
4/1	lacksonville	W	5-2
4/5	AUBURN*	W	8-4
4/5	AUBURN*	L	3-6
4/6	AUBURN*	L	6-10
4/9	South Florida	W	12-10
4/10	CENTRAL FLORIDA	L	0-7
4/12	Ole Miss*	L	3-4
4/12	Ole Miss*	L	4-5
4/13	Ole Miss*	W	11-7
4/15	Florida State	L	6-7
4/16	Florida State	L	0-8
4/19	MISSISSIPPI STATE*	L	3-9
4/19	MISSISSIPPI STATE*	L	1-5
4/20	MISSISSIPPI STATE*	W	9-9
4/23	SOUTH FLORIDA	L	8-13
4/26	Georgia*	W	7-6
4/26	Georgia*	L	1-8
4/27	Georgia*	W	11-5
5/1	Central Florida	W	2-1
5/3	VANDERBILT*	W	4-2
5/3	VANDERBILT*	W	3-2
5/4	VANDERBILT*	W	11-0
1987	(32-24) (17-9 SEC, 3I	RD)	

Joe Arnold Western Carolina

//	WESTERN CARULINA	W	9-/
/7	WESTERN CAROLINA	L	3-12
/8	WESTERN CAROLINA	W	13-12
/11	ROLLINS	L	4-6 (10)
/13	TAMPA	L	3-10
/14	TAMPA	L	14-17
/16	South Florida	L	5-6
/20	Tulane	L	10-11
/21	Louisiana State (New Orleans)	L	2-5
/22	New Orleans	W	6-3
/24	ECKERD	W	14-1
/27	Miami (Fla.)	L	2-4
/28	Miami (Fla.)	L	4-12
/4	Central Florida	W	8-4
/5	FLORIDA ATLANTIC	W	10-6
/7	Louisiana State*	L	1-9
/8	Louisiana State*	W	5-3
/10	CENTRAL FLORIDA	W	8-7
/14	ALABAMA*	W	8-3
/14	ALABAMA*	W	9-6
/15	ALABAMA*	L	2-5
/21	Tennessee*	W	7-0
/21	Tennessee*	W	9-1
/22	Tennessee*	W	17-11
/23	ALABAMA-BIRMINGHAM	W	9-7
/24	HARTFORD	W	5-0
	ECKERD	W	6-3

5/27 Miami (Fla.)

10-3

4-1

17-6

W

W

4/11

SOUTH FLORIDA

4/14 Vanderbilt*

4/14 Vanderbilt*

	ECKERD	L	12-13
4/2	CENTRAL FLORIDA	L	6-12
4/4	KENTUCKY*	W	12-2
4/4	KENTUCKY*	W	10-3
4/5	KENTUCKY*	W	10-3
4/8	SOUTH FLORIDA	W	10-2
4/11	Auburn*	L	2-1
4/11	Auburn*	L	3-7
4/12	Auburn*	L	5-9
4/14	Florida State	L	6-12
4/15	Florida State	L	11-14
4/18	OLE MISS*	W	9-
4/18	OLE MISS*	W	6-5
4/19	OLE MISS*	L	8-10
4/21	MIAMI (Fla.)	W	3-2
4/22	MIAMI (Fla.)	W	6-5
4/25	Mississippi State*	W	11-6 (12)
4/25	Mississippi State*	L	4-7
4/26	Mississippi State*	W	8-2
5/2	GEORGIA*	L	0-13
5/2	GEORGIA*	W	10-0
5/3	GEORGIA*	L	5-6
5/5	FLORIDA STATE	W	10-5
5/6	FLORIDA STATE	W	7-5
5/9	Vanderbilt*	W	11-5
5/9	Vanderbilt*	W	9-2
5/10	Vanderbilt*	W	8-6
	ournament (Athens, Ga.)		
	Kentucky	L	4-5
5/14	Mississippi State		4-5

JOE ARNOLINA WESTERN CAROLINA WESTERN CAROLINA	L W	1-3
WESTERN CAROLINA	W	
WESTERN CAROLINA		9-6
	W	7-2
ECKERD	W	10-9 (10)
TAMPA	W	10-6
TAMPA	W	10-3
FLORIDA ATLANTIC	L	5-7
Central Florida	L	0-2
MIAMI (Fla.)	W	3-2
MIAMI (Fla.)	L	7-9
	W	7-5
SOUTH FLORIDA	W	7-0
	W	12-2
	W	11-4
	T	8-8 (9)
	W	5-2
		3-6
		3-1 (10)
		1-7
		10-11
		6-0
		4-3
		0-4
		5-4
	W	5-2
	W	9-2
	W	2-1
	W	6-0
		4-0
		5-2
		13-3
		7-5
		8-5
	W	6-4
'		3-1
		3-5
		4-6
		1-3
		7-1
		7-12
		2-7
		9-5
		4-
		4-2
		8-5
		6-5
		5-1
		13-8
		6-3
		2-3
	Central Florida MIAMI (Fla.) MIAMI (Fla.) FLORIDA SOUTHERN	Central Florida L MIAMI (Fla.) W MIAMI (Fla.) L FLORIDA SOUTHERN W SOUTH FLORIDA SAD Diego State (Kissimmee) W San Diego State (Kissimmee) T CENTRAL FLORIDA W Stetson L Kentucky* W Kentucky* L Kentucky* L Kentucky* L KOUISIANA STATE* W LOUISIANA STATE* W CHARLOTTE W CHARLOTTE W CHARLOTTE W CHARLOTTE W Alabama* W Alaba

5/1	Georgia*	W	6-3
5/4	CENTRAL FLORIDA	W	9-6
5/7	VANDERBILT*	W	3-1
5/7	VANDERBILT*	W	1-0 (10)
5/8	VANDERBILT*	W	8-7 (12)
SEC To	urnament (Starkville, Miss.)	1	
5/12	Georgia	L	3-8
5/12	Auburn	W	4-3
5/13	Louisiana State	W	7-2
5/14	Mississippi State	W	3-1
5/15	Mississippi State	W	5-3
NCAA	East Regional (Tallahassee,	Fla.)	
5/25	George Mason	W	7-0
5/27	N.C. State	L	3-13
5/27	Tulane	W	9-5
5/28	Florida State	W	9-3
5/29	Stetson	W	8-0
Colleg	e World Series (Omaha, Neb.)	
6/3	Wichita State	L	4-5
6/5	California	W	6-5
6/7	Arizona State		1-10

5/6 Vanderbilt*

5/6 5/7

Vanderbilt*

Vanderbilt*

5/12 LOUISIANA STATE

SEC Tournament (Gainesville, Fla.) 5/11 ALABAMA

NCAA	East Regional		
Coach	: Joe Arnold		
2/4	WESTERN CAROLINA	W	5-3
2/4	WESTERN CAROLINA	W	14-9
2/5	WESTERN CAROLINA	W	18-1
2/8	TAMPA	W	8-6
2/10	WAKE FOREST	W	7-4
2/11	WAKE FOREST	W	14-7
2/12	WAKE FOREST	W	9-4
2/13	Stetson	W	10-8 (10)
2/14	GEORGIA SOUTHERN	W	5-4
2/18	FLORIDA STATE	W	5-1
2/19	FLORIDA STATE	W	6-5
2/22	South Florida	L	3-16
2/24	San Diego State	W	9-7
2/25	San Diego State	W	10-1
2/26	San Diego State	L	4-5
3/3	KENTUCKY*	W	10-9
3/4	KENTUCKY*	W	12-6
			4.1

3/4	KENTULKY"	VV	12-b
3/4	KENTUCKY*	L	4-7 (8)
3/8	VIRGINIA	W	13-6
3/9	VIRGINIA	W	18-0
3/11	Louisiana State*	L	0-10
3/11	Louisiana State*	L	7-8
3/12	Louisiana State*	L	1-2
3/15	JACKSONVILLE	L	2-6
3/18	ALABAMA*	W	5-2
3/18	ALABAMA*	L	5-7
3/19	ALABAMA*	W	27-3
3/21	Miami (Fla.)	W	13-10
3/22	Miami (Fla.)	L	0-4
3/25	Tennessee*	W	9-3
3/25	Tennessee*	W	7-1
3/26	Tennessee*	W	6-2
3/28	NICHOLLS STATE	W	8-3
3/29	Central Florida	W	3-1
3/30	BETHUNE-COOKMAN	W	6-3
4/1	MIAMI (Fla.)	W	7-1
4/2	MIAMI (Fla.)	W	3-2
4/5	CENTRAL FLORIDA	W	2-1
4/11	Florida State	W	5-0
4/12	Florida State	L	5-7
4/15	OLE MISS*	W	9-8
4/15	OLE MISS*	L	11-12
4/16	OLE MISS*	W	8-7
4/18	Jacksonville	L	5-6
4/19	South Florida	W	7-3
4/22	Mississippi State*	L	3-4
4/22	Mississippi State*	L	4-5
4/23	Mississippi State*	L	3-14
4/24	VALDOSTA STATE	L	3-8
4/26	CENTRAL FLORIDA	L	4-7
4/29	GEORGIA*	L	2-16
4/29	GEORGIA*	W	5-3
4/30	GEORGIA*	W	6-5
5/3	FLORIDA TECH	W	4-3
5/3	FLORIDA TECH	W	10-5
5/4	STETSON	W	8-2
E / G	Vandorhilt*	W	9_/

5/13	AUBURN	L	2-4 (10)
5/13	GEORGIA	L	1-16
NCAA	East Regional (Gainesville, F	la.)	
5/25	EAST CAROLINA	W	11-6
5/26	CENTRAL FLORIDA	L	7-10
5/27	MIAMI (Fla.)	L	1-9

	(29-30) (11-12 SEC, 6TH)		
2/3	: Joe Arnold Western Carolina	L	1-2
2/3	WESTERN CAROLINA	W	18-2
2/4	WESTERN CAROLINA	W	13-1
2/9	GEORGIA SOUTHERN	L	5-7
2/10	GEORGIA SOUTHERN	W	6-5 (10)
2/11	GEORGIA SOUTHERN	W	6-3
2/16	South Florida	L	2-3
2/17	South Florida (St. Petersburg)	W	2-1
2/18	SOUTH FLORIDA	W	6-2
2/23	Miami (Fla.)	W	5-4
2/24	Miami (Fla.)	L	10-12
2/25	Florida International	L	1-3
2/27	STETSON	W	11-0
3/3	MIAMI (Fla.)	L	3-6
3/4	MIAMI (Fla.)	L	3-8
3/8	FLORIDA STATE	L	1-5
3/9	FLORIDA STATE	L	2-3
3/10	Florida State	L	3-5
3/11	Florida State	L	6-7
3/13	JACKSONVILLE	W	5-0
3/21	MARYLAND-BALTIMORE	W	2-0
3/22	MASSACHUSETTS	W	3-1
3/22	MASSACHUSETTS	W	3-0
3/24	VANDERBILT*	W	7-5
3/24	VANDERBILT*	L	8-10
3/25	VANDERBILT*	W	13-9
3/27	CENTRAL FLORIDA	L	1-5
3/28	BETHUNE-COOKMAN	W	15-0
3/31	Ole Miss*	L	2-4
3/31	Ole Miss*	W	5-1
4/1	Ole Miss*	L	3-6
4/3	VALDOSTA STATE	W	17-8
4/4	VALDOSTA STATE	W	8-7
4/7	LOUISIANA STATE*	L W	3-6
4/7	LOUISIANA STATE*	L	7-6
4/8	LOUISIANA STATE*		3-5
4/10	Jacksonville	L W	2-3
4/11	SE LOUISIANA		5-1
4/14 4/14	MISSISSIPPI STATE* MISSISSIPPI STATE*	W L	10-9 (10) 4-18
4/15	MISSISSIPPI STATE*	L	2-7
4/17	New Orleans (Mobile, Ala.)	Ĺ	5-13
4/1/	Southern Mississippi (Mobile, Ala.)	Ĺ	1-3
4/10	Georgia*	Ĺ	4-6
4/21	Georgia*	Ĺ	3-4 (9)
4/22	Georgia*	W	4-1
4/25	Central Florida	L	0-2
4/28	TENNESSEE*	Ĺ	6-8
4/28	TENNESSEE*	W	4-1
4/29	TENNESSEE *	W	8-7 (10)
5/5	AUBURN*	W	8-7
5/5	AUBURN*	L	3-7
5/6	AUBURN*	W	6-5
5/9	Stetson	W	7-3
5/12	Kentucky*	- i	6-8
5/13	Kentucky*	W	15-9
	urnament (Hoover, Ala.)		.,,,
5/17	Louisiana State	L	4-6
5/18	Ceorgia	w	6-5

1991 (51-21) (16-8 SEC, 2ND) College World Series

NCAA East Regional Champions **SEC Tournament Champions** Coach: Joe Arnold

5/18 Georgia

5/19 Mississippi State

// /	TAMPA	VV	/-4
2/3	TAMPA	W	10-0
2/8	UCLA (Orlando)	W	5-4 (10)
2/9	Georgia Southern (Orlando)	W	5-1
2/9	Central Florida (Orlando)	W	7-5
2/10	UCLA (Orlando)	L	6-10 (10)
2/15	LONG BEACH STATE	W	10-9 (12)
2/16	LONG BEACH STATE	L	1-12
2/17	LONG BEACH STATE	W	16-6
2/19	FLORIDA TECH	W	5-3
2/23	MIAMI (Fla.)	L	3-5
2/24	MIAMI (Fla.)	L	7-8

2/26	Miami (Fla.)	L	2-4
2/27	Miami (Fla.)	L	7-8 (10)
3/1	Tulane (New Orleans)	W	4-2
3/2	Louisiana State (New Orleans)	L	5-6
3/3	New Orleans	W	7-2
3/5	STETSON	W	6-3
3/9	Florida State	L	3-8
3/10	Florida State	L	3-5
3/13	South Florida	L	6-10
3/16	ALABAMA*	L	2-7
3/17	ALABAMA*	W	4-0
3/20	MASSACHUSETTS	W	7-2
3/21	MASSACHUSETTS	W	5-
3/23	Vanderbilt*	W	15-8
3/23	Vanderbilt*	W	8-2
3/24	Vanderbilt*	L	4-5
3/26	GEORGIA SOUTHERN	W	11-3
3/27	GEORGIA SOUTHERN	W	16-
3/28	WAGNER	W	5-3
3/30	OLE MISS*	W	12-5
3/30	OLE MISS*	W	5-4
3/31	OLE MISS*	W	7-2
4/2	LONG ISLAND	W	8-4
4/3	BETHUNE-COOKMAN	W	6-2
4/6	Louisiana State*	L	5-6 (10)
4/6	Louisiana State*	L	3-5
4/7	Louisiana State*	Ĺ	6-12
4/8	SOUTH ALABAMA	W	6-4
4/13	Mississippi State*	W	5
4/14	Mississippi State*	W	3-
4/16		L	2-4
4/17	FLORIDA STATE FLORIDA STATE	W	4-3
4/20	GEORGIA*	W	11-3 4-0
4/20	GEORGIA*		
4/21	GEORGIA*	W	8-
4/24	FLORIDA ATLANTIC	W	6-2
4/25	FLORIDA ATLANTIC	W	7-0
4/27	Tennessee*	W	13-3
4/27	Tennessee*	L	2-3
4/28	Tennessee*	W	2-
5/1	SOUTH FLORIDA	W	5-4
5/4	Auburn*	W	3-
5/5	Auburn*	L	1-2
5/7	FLORIDA SOUTHERN	W	11-3
5/8	Stetson	W	13-7
5/11	KENTUCKY*	L	1-6
5/11	KENTUCKY*	W	5-0
5/12	KENTUCKY*	W	14-2
SEC To	urnament (Baton Rouge, La.)		
5/16	Auburn	W	8-7
5/17	Alabama	W	4-3
5/18	Louisiana State	W	7-
5/19	Louisiana State	W	8-4
	East Regional (Gainesville, Fla.)		
5/23		W	2-0
5/24	JACKSONVILLE	W	3-0
5/25	N.C. STATE	W	9-4
5/26	N.C. STATE	W	3-2 (10)

College World Series (Omaha, Neb.)

5/31 Louisiana State

Fresno State

Louisiana State

6/2 Florida State

6/4

6-5

1-8

5-0 2-1

8-19

W

W

8-4

14-7

9-3

7-6

8-6

W

W

W

W

coacii.	Joe Arnold		
2/1	TAMPA	W	11-6
2/2	TAMPA	W	13-6
2/7	BARRY	W	12-
2/8	McNEESE STATE	W	16-2
2/9 2/12	McNEESE STATE	W	16-
2/12	FLORIDA TECH LONG BEACH STATE	W	8-7 (10)
2/15	LONG BEACH STATE	W	9-8
2/16	LONG BEACH STATE	L L	6-9
2/19	FLORIDA STATE	L	1-2
2/22	MIAMI (Fla.)	W	7-3
2/23	MIAMI (Fla.)	W	1-8
2/26	Stetson	W	9-2
2/28	MISSOURI	W	10-2
2/29	MISSOURI	W	8-3
3/1	MISSOURI ROLLINS	W	4-3 (11) 9-0
3/4 3/6	Miami (Fla.)	L	1-7
3/7	Miami (Fla.)	L	5-6
3/10	KANSAS STATE	W	10-2
3/11	KANSAS STATE	W	6-4
3/12	LONG ISLAND	W	17-7
3/13	MASSACHUSETTS	W	12-
3/14	SOUTH FLORIDA	L	3-5
3/15	South Florida	W	2-
3/21	AUBURN*	W	4-2
3/21	AUBURN*	W	2-
3/22	AUBURN*	W	2- 5-4
3/28 3/28	Ole Miss* Ole Miss*	W	7-3
3/29	Ole Miss*	L	9-10
4/1	STETSON	W	7-3
4/4	LOUISIANA STATE*	W	5-4
4/4	LOUISIANA STATE*	L	0-2
4/5	LOUISIANA STATE*	L	3-5
4/7	VALDOSTA STATE	W	4-3
4/8	Florida State	L	0-4
4/9	BETHUNE-COOKMAN	W	16-
4/11	Vanderbilt*	W	11-10
4/11	Vanderbilt*	L	4-5 (8)
4/12 4/15	Vanderbilt* Florida State	L W	4-6 3-
4/18	Kentucky*	L	5-10
4/18	Kentucky*	W	7-0
4/19	Kentucky*	W	9-4
4/22	FLORIDA SOUTHERN	L	1-5
4/25	GEORGIA*	W	3-0
4/25	GEORGIA*	W	8-4
4/26	GEORGIA*	W	5-3
5/2	SOUTH CAROLINA*	L	2-4
5/2	SOUTH CAROLINA*	L	3-4
<u>5/3</u> 5/5	SOUTH CAROLINA*	W	10-7
5/5 5/9	FLORIDA STATE Tennessee*	L W	1-4 11-5
5/9	Tennessee*	W	4-2 (8)
5/10	Tennessee*	W	8-3
	urnament (New Orleans, La.)		
5/13	Auburn	W	2-0
5/14	Georgia	W	12-5
5/15	Louisiana State	W	3-1 (12)
5/16	South Carolina	L	4-1
5/17	Louisiana State	<u> </u>	1-12
	East Regional (Gainesville, Fla		
5/21	RIDER	W	6-1
5/22	CALIFORNIA	L	3-4 (10)
5/23	TEXAS A&M	L	5-6

	: Joe Arnold		
2/6	TAMPA	W	8-6
2/7	TAMPA	W	11-5
2/12	Long Beach State	L	1-3
2/12	Long Beach State	W	6-5
2/12	Long Beach State	W	9-2
2/20	MICHIGAN	W	10-9
2/20	MICHIGAN	W	17-6
2/21	MICHIGAN	W	6-4
2/22	MICHIGAN	L	5-1
2/23	South Florida	L	2-9
2/24	ROLLINS	L	2-4
2/27	MIAMI (Fla.)	W	3-2
2/28	MIAMI (Fla.)	W	9-7
3/4	Florida State	L	0-2
3/5	Florida State	L	3-9
3/6	FLORIDA STATE	L	2-2
3/7	FLORIDA STATE	L	4-8
3/10	WAGNER	W	10-9
3/12	Miami (Fla.)	L	1-7
3/13	Miami (Fla.)	W	4-3 (10)
3/16	WEST VIRGINIA		10-5
3/18	PACE	W	5-(
3/19	PACE	W	16-0
3/21	SOUTH FLORIDA	W	5-
3/23	VALDOSTA STATE	W L	14-4 5-6
3/24	VALDOSTA STATE Auburn*	W	9-4
3/27	Auburn*	vv	
3/27 3/28	Auburn*	L L	2-6 6-9
<u>3/20</u> 4/3	OLE MISS*	W	16-3
4/3	OLE MISS*	W	4-0
4/3 4/4	OLE MISS*	W	15-0
4/6	GEORGIA SOUTHERN	W	5-4
4/7	GEORGIA SOUTHERN	W	10-3
4/10	Louisiana State*	W	2-
4/10	Louisiana State*	L	3-1
4/11	Louisiana State*	L	2-16
4/14	STETSON	Ĺ	0-2
4/17	VANDERBILT*	W	12-
4/17	VANDERBILT*	W	6-0
4/18	VANDERBILT*		12-19
4/21	Stetson (N)	W	9-6
4/24	KENTUCKY*	L	3-5
4/24	KENTUCKY*	L	6-7
4/25	KENTUCKY*	Ĺ	4-7
5/1	Georgia*	W	5-0
5/1	Georgia*	W	4-3
5/2	Georgia*	W	12-3
5/5	FLORIDA ATLANTIC	W	11-
5/8	South Carolina*	W	5-0
5/8	South Carolina*	L	7-1
5/9	South Carolina*	Ĺ	1-7
5/11	FLORIDA TECH	W	11-
5/15	TENNESSEE*	L	1-1
5/15	TENNESSEE*	W	10-3
5/16	TENNESSEE*	L	3-12
	stern Division Tournament (C		
5/20	Kentucky*	L	1-7
5/21	Georgia*	L	0-5

Coarh.	Joe Arnold		
2/5	EAST CAROLINA	W	4-
2/5	EAST CAROLINA	W	5
2/6	EAST CAROLINA	W	7-
2/11	MERCER	W	6-
2/12	MERCER	W	11-
2/13	MERCER	W	11-
2/16	STETSON	W	5-
2/19	MIAMI (Fla.)	L	3
2/20	MIAMI (Fla.)	W	5-1
2/22	Stetson	W	9-
2/25	OHIO STATE	L	2-
2/26	CAL STATE NORTHRIDGE	W	14-
2/27	OKLAHOMA STATE	L	7-
3/3	FLORIDA STATE	W	4-1
3/4	FLORIDA STATE	L	5-1
3/5	Florida State	L	2-
3/6	Florida State	W	12-
3/11	Miami (Fla.)	L	3
3/12	Miami (Fla.)	L	2-4 (10
3/13	Central Florida	L	2-
3/15	COASTAL CAROLINA	W	12-
3/16	JACKSONVILLE	W	4-
3/19	South Florida	L	1-
3/20	SOUTH FLORIDA	L	0-
3/22	GEORGIA STATE	W	7-
3/23	GEORGIA STATE	W	14-
3/25	Mississippi State*	W	5-
3/26	Mississippi State*	W	6-
3/30	CENTRAL FLORIDA	L	4-
4/1	ALABAMA*	W	2-
4/2	ALABAMA*	W	12-
4/3	ALABAMA*	W	8-1
4/6	BETHUNE-COOKMAN	W	17-1
4/8	ARKANSAS*	W	5-
4/9	ARKANSAS*	W	8-
4/10	ARKANSAS*	W	3-2 (11
4/16	Vanderbilt*	W	10-9 (10
4/16	Vanderbilt*	W	6-
4/17	Vanderbilt*	L	2-1-
4/19	FLORIDA ATLANTIC	L	2
4/22	Kentucky*	W	15-1
4/23	Kentucky*	L	5-1
4/24	Kentucky*	L	1-1
4/27	CENTRAL FLORIDA	W	9-
4/29	GEORGIA*	W	3 2 (10
4/30	GEORGIA*	W	3-2 (10
5/1	GEORGIA*	W	9-
5/4	FLORIDA ATLANTIC	W	4-
5/5	FLORIDA ATLANTIC	W	9-1
5/6	SOUTH CAROLINA*	W	5- 6-5 (10
5/7	SOUTH CAROLINA* SOUTH CAROLINA*	VV	6-5 (10
5/8		W	3-6 (15
5/10	Jacksonville Toppossoo*		4- 9-1
5/13	Tennessee*	L	9-1 4-1
5/14	Tennessee* Tennessee*	L	
5/15 SEC Fa	stern Division Tournament (Le		1-l
			3-4 (10
5/19	Georgia*	L	
5/20 NCAA	Vanderbilt*	c Fla \	7-1
	Atlantic I Regional (Coral Gable	s, Fla.)	0
5/27	West Virginia		8-
5/28	Minnesota	L	2-1
5/29 5/29	West Virginia Minnesota	W	12-1
		W	4-

	Andy Lopez		
2/4	MIAMI (Fla.)	W	5-3
2/5	MIAMI (Fla.)	L	2-10
2/10	MERCER	W	11-
2/11	MERCER	W	16-
2/12	MERCER	W	7-4
2/17	Miami (Fla.)	L	4-5 (16)
2/18	Miami (Fla.)	W	4-2
2/24	JACKSONVILLE	W	17-
2/25	Jacksonville	L	3-10
2/26	JACKSONVILLE	L	3-7
3/1	South Florida	W	9-
3/3	BETHUNE-COOKMAN	W	4-
3/4	ST. JOSEPH'S	W	14-6
3/5	ST. BONAVENTURE	W	14-0
3/7	DUOUESNE	W	13-0
3/9	Florida State	1	3-6
3/10	Florida State	Ĺ	1-2
3/11	FLORIDA STATE	L	0-7
3/12	FLORIDA STATE	W	9-3
3/14	MAINE	W	14-
3/15	MAINE	W	14-3
3/16	MAINE	W	12-7
3/10	SOUTHERN ILLINOIS	W	13-5
3/18	SOUTHERN ILLINOIS	W	5-
		W	
3/24	MISSISSIPPI STATE*		2-0
3/25	MISSISSIPPI STATE*	W	2-
3/26	MISSISSIPPI STATE*	W	10-2
3/28	Jacksonville		7-8
3/29	FLORIDA ATLANTIC	L	3-1
3/31	Alabama*	L	4-5
1/1	Alabama*	L	4-16
1/2	Alabama*	L	4-5 (10)
4/3	Stetson	W	7-6 (11)
1/7	Arkansas*	L	4-5
1/8	Arkansas*	L	5-13
1/9	Arkansas*	W	5-2
1/12	STETSON	W	17-7
1/14	VANDERBILT*	W	3-0
1/15	VANDERBILT*	W	9-8
4/16	VANDERBILT*	W	10-
1/19	Florida Atlantic	W	8-7
1/21	KENTUCKY*	W	5-
4/22	KENTUCKY*	W	7-3
1/23	KENTUCKY*	W	8-4
4/28	Georgia*	L	5-7
1/29	Georgia*	W	10-8 (11)
1/30	Georgia*	L	2-7
5/5	South Carolina*	L	5-7
5/6	South Carolina*	L	5-7
5/7	South Carolina*	Ĺ	7-8
5/9	SOUTH FLORIDA	i	4-7
5/12	TENNESSEE*	W	13-8
5/13	TENNESSEE*	L	4-6
5/14	TENNESSEE*	L	2-9
	stern Division Tournament (K		
		noxville, reni	
5/18 5/19	Georgia* Vanderbilt*	L	4-6

NCAA E	World Series ast Regional Champions		
SEC Cha SEC Eas	mpions tern Division Champions		
	Andy Lopez		
2/2 2/3	Miami (Fla.) Miami (Fla.)	W L	7 1-
2/9	GEORGIA STATE	W	31-1
2/10	GEORGIA STATE	W	13-
2/11	GEORGIA STATE	W	19-4
2/13	STETSON	W	12-9
2/17	THE CITADEL	L	9-1
2/17	SOUTHERN CALIFORNIA	L	1-:
2/18	OKLAHOMA STATE	W	5-4 (10
2/23	TROY STATE	W	10-
2/24	MIAMI (Fla.) MIAMI (Fla.)	W	8- 5-
<u>2/25</u> 2/29	FLORIDA STATE	W L	2-1
3/2	Florida State	W	6-4
3/3	Florida State	W	11-1
3/5	WEST VIRGINIA	W	7-
3/6	PURDUE	W	5-
3/9	MISSISSIPPI STATE*	W	10-0
3/9	MISSISSIPPI STATE*	L	4-
3/10	MISSISSIPPI STATE*	W	10-
3/12	RADFORD	W	10-
3/13	RADFORD	W	8-4
3/16	Alabama*	W L	9-8
3/16	Alabama* Alabama*	L	4-8
3/17 3/20	AKRON	W	11-
3/22	LOUISIANA STATE*	W	7-6 (16
3/23	LOUISIANA STATE*	W	9-
3/24	LOUISIANA STATE*	W	2-
3/27	Jacksonville	W	5-
3/29	OLE MISS*	W	2-
3/31	OLE MISS*	W	7-0
3/31	OLE MISS*	W	4-
4/3	FLORIDA ATLANTIC	W	11-10
4/5	Auburn*	W	12-
4/6	Auburn* Auburn*	L W	7-10 6-
4/7 4/10	BETHUNE-COOKMAN	W	12-
4/12	VANDERBILT*	L	6-
4/13	VANDERBILT*	W	9-
4/14	VANDERBILT*	L	11-1-
4/19	Kentucky*	L	4-
4/20	Kentucky*	W	10-
4/21	Kentucky*	W	10-
4/24	CENTRAL FLORIDA	W	8-
4/26	GEORGIA*	L	10-12 (10
4/27	GEORGIA*	W	9-8 (12
4/28	GEORGIA*	W	8-4
5/3	South Carolina*	W	7
5/4 5/5	South Carolina* South Carolina*	W	12 13-l
5/7	JACKSONVILLE	W	8-
5/10	Tennessee*	L	4-
5/11	Tennessee*	W	9-
5/12	Tennessee*	L	3
	rnament (Hoover, Ala.)		
5/16	Mississippi State	W	6-
5/17	Louisiana State	W	6-
5/18	Alabama	W	7-
5/19	Alabama	L	5-1
5/19	Alabama	L	5-1
	ast Regional (Gainesville, Fla.)	181	-
5/23	Bucknell N.C. State	W	7-
5/24	N.C. State South Florida	W	12- 6-4 (13
5/25 5/26	Massachusetts	W	6-4 (13
	World Series (Omaha, Neb.)	17	12".
6/1	Florida State	W	5-
6/3	Louisiana State	L	4-9
	Louisiana State Florida State	W	4-9 6-1

	(40-24) (17-13, T-1ST	EADI)	
	Atlantic Regional astern Division Champions		
Coach	: Andy Lopez		
1/31	WINTHROP WINTHROP	W	9- 15-
2/1 2/2	WINTHROP	W	5-
2/7	SANTA CLARA		4-
2/8	SANTA CLARA	W	10-
2/9	SANTA CLARA	W	11
2/12	UL-LAFAYETTE	W	6-
2/15	MIAMI (Fla.)	W	2
2/16	MIAMI (Fla.)	W	12-
2/18 2/21	JACKSONVILLE Miami (Fla.)	<u> </u>	1- 7-
2/22	Miami (Fla.)	L	1-
2/27	Florida State	W	3-2 (1
2/28	Florida State	L	8-1
3/1	FLORIDA STATE	W	13-
3/2	FLORIDA STATE	L	5-
3/4	CAMPBELL	W	13-
3/7	Mississippi State*	W	4-
3/8	Mississippi State*	W	14-
3/9 3/10	Mississippi State* MAINE	W	15-1 21-
3/12	PURDUE	W	10-
3/14	ALABAMA*	L	4-6 (10
3/15	ALABAMA*	L	9-1
3/16	ALABAMA*	W	9-
3/19	AKRON	W	11-
3/21	Louisiana State*	L	3-
3/22	Louisiana State*	L	10-1
3/23	Louisiana State*	L	5-
3/28	Ole Miss*	W	<u>17-1</u> 7-
3/29 3/30	Ole Miss* Ole Miss*	L	3-
4/2	STETSON	W	7-
4/4	AUBURN*	W	5-
4/5	AUBURN*	L	4-
4/6	AUBURN*	L	7-1
4/8	FLORIDA ATLANTIC	W	9-
4/9	BETHUNE-COOKMAN	W	15-
4/11	Vanderbilt*	<u> </u>	7-1
4/12	Vanderbilt*	L	9-1
4/13 4/16	Vanderbilt* Stetson	L W	6-1 14-
4/18	KENTUCKY*	W	8-
4/19	KENTUCKY*	W	8-
4/20	KENTUCKY*	W	18-
4/23	CENTRAL FLORIDA	L	11-1
4/25	SOUTH CAROLINA*	W	8-
4/26	SOUTH CAROLINA*	W	5-
4/27	SOUTH CAROLINA*	W	2-
5/2	Georgia*	W	8-
5/3	Georgia*	L W	4- 3-
5/4	Georgia*	W	
5/7 5/9	SOUTH FLORIDA TENNESSEE*	W	17- 8-
5/10	TENNESSEE*	L	2-
5/11	TENNESSEE*	W	9-
	ournament (Columbus, Ga.)		
5/15	Tennessee	W	7-6 (10
5/16	Alabama	L	6-1
5/17	Auburn	W	17-
5/17	Alabama	_ <u> </u>	3-
	Atlantic Regional (Coral Gable		
5/22 5/23	St. John's Arizona State	W L	4- 2-
5/24	Richmond	W	16-
-1-1	Miami (Fla.)	L	5-6 (11

Colleg	3 (46-18) (21-8 SEC, 1ST e World Series	LAJI)	
	South I Regional Champions		
	istern Division Champions		
	: Andy Lopez	147	40
1/30 1/31	MERCER MERCER	W	19- 7-
2/1	MERCER	VV	3-
2/7	Miami (Fla.)	Ĺ	8-
2/8	Miami (Fla.)	L	11-1
2/10	ARKANSAS-LITTLE ROCK	W	11-
2/11	ARKANSAS-LITTLE ROCK	W	8
2/14	MIAMI (Fla.)	W	19-
2/15	MIAMI (Fla.)	W	14-1
2/21	FLORIDA STATE	W	3
2/24	WESTERN KENTUCKY	W	8-
2/25	WESTERN KENTUCKY	W	14-
2/28	Florida State	L W	7- 10 F /10
3/1	Florida State ST. BONAVENTURE		10-5 (10 5-
3/4 3/6	Alabama*	W	1-
3/7	Alabama*	l l	7-
3/10	ST. JOSEPH'S	W	13
3/11	WEST VIRGINIA	W	8-
3/13	MISSISSIPPI STATE*	W	14-
3/14	MISSISSIPPI STATE*	W	6-
3/15	MISSISSIPPI STATE*	W	6-
3/20	VANDERBILT*	W	12
3/21	VANDERBILT*	W	8
3/22	VANDERBILT*	W	6
3/24	CHARLESTON SOUTHERN	W	17-
3/25	CHARLESTON SOUTHERN	W	21-
3/27	Tennessee*	W	14-
3/28	Tennessee*	L	4
3/29	Tennessee*	W	17-
3/31	JACKSONVILLE Vantualis*	L	8-1
4/3	Kentucky*	W	20-1
4/4 4/5	Kentucky* Kentucky*	W	32-1 12-
4/8	BETHUNE-COOKMAN	W	8-
4/10	OLE MISS*	W	19-
4/11	OLE MISS*	W	13-
4/12	OLE MISS*	Ĺ	6-
4/13	UL-LAFAYETTE	W	6-4 (1
4/15	STETSON	W	8
4/17	South Carolina*	W	7
4/18	South Carolina*	L	2-
4/19	South Carolina*	L	3-
4/22	Jacksonville	W	7-
4/24	LOUISIANA STATE*	L	5-1
4/25	LOUISIANA STATE*	W	4-
4/26	LOUISIANA STATE*	W	3
5/1	Arkansas*	W	7-
5/2	Arkansas*	W	13-
5/3	Arkansas*	L	3-
5/5	FLORIDA INTERNATIONAL	W	11-
5/8	GEORGIA*	W	16-
5/9	GEORGIA* GEORGIA*	W	11- 7-
5/10 SEC To	urnament (Hoover, Ala.)	VV	
5/13	Kentucky	W	6-
5/14	Auburn		4-
5/15	Alabama	Ĺ	2-
	South I Regional (Gainesville, F		
5/21	MONMOUTH	W	12-
5/22	BAYLOR	Ĺ	5-1
5/23	RICHMOND	W	15-
5/23	WAKE FOREST	W	12-
5/24	ILLINOIS	W	7-6 (1
	e World Series (Omaha, Neb.)		
5/30	Mississippi State	L	13-1
	Southern California	L	10-12 (1

210	MIAMI (EL-)	147	7.4
<u>2/6</u> 2/7	MIAMI (Fla.) MIAMI (Fla.)	W	7-4 14-12
2/12	Miami (Fla.)	L	4-7
2/12	Miami (Fla.)	L	3-10
2/13	Florida State	W	6-5
<u>2/20</u> 2/21	Florida State	L	3-12
2/24	FLORIDA A&M	W	8-5
2/24	FLORIDA STATE	W	4-2
2/28	FLORIDA STATE	L	4-8
3/2	UNC GREENSBORO	W	10-4
3/3	UNC GREENSBORO	W	16-7
3/5	CENTRAL MICHIGAN	W	4-2
3/6	CENTRAL MICHIGAN	W	4-3
3/7	CENTRAL MICHIGAN	W	7-2
3/9	WINTHROP	L	3-4
3/10	WINTHROP	W	8-7
3/12	Louisiana State*	L	3-8
3/14	Louisiana State*	W	6-4
3/14	Louisiana State*	L	5-7
3/14	FORDHAM	W	5-4
3/17	ARMY	W	10-6
3/17	TENNESSEE*	W	14-2
3/20	TENNESSEE*	W	9-8 (13)
3/20	TENNESSEE*	W	18-2
3/23	TROY STATE	W	12-6
3/24	TROY STATE	W	10-1
3/24	Georgia*	W	6-5
3/27	Georgia*	W	8-7 (10)
3/28	Georgia*	L	3-12
3/30	IACKSONVILLE	L	5-6 (11)
4/2	ARKANSAS*	L	1-8
4/3	ARKANSAS*	L	5-6
4/4	ARKANSAS*	Ĺ	5-10
4/7	BETHUNE-COOKMAN	W	20-4
4/9	Ole Miss*	L	0-8
4/10	Ole Miss*	- i	5-6 (11)
4/11	Ole Miss*	Ĺ	4-14
4/14	Stetson	W	9-5
4/16	KENTUCKY*	L	0-9
4/17	KENTUCKY*	Ĺ	2-9
4/18	KENTUCKY*	W	10-3
4/21	STETSON	W	7-1
4/23	SOUTH CAROLINA*	i.	14-15
4/24	SOUTH CAROLINA*	W	8-4
4/25	SOUTH CAROLINA*	W	5-4
4/30	Vanderbilt*	W	5-4
5/1	Vanderbilt*	W	17-6
5/2	Vanderbilt*	W	10-7
5/5	SOUTH FLORIDA	- i	7-11
5/7	Mississippi State*	Ĺ	0-9
5/8	Mississippi State*	W	6-4
5/9	Mississippi State*	L	8-15
5/11	CENTRAL FLORIDA	L	7-8
5/14	ALABAMA*	L	10-12
5/15	ALABAMA*	L	3-4
5/16	ALABAMA*	L	8-11

	(44-23-1) (18-11-1 SEC,	2ND EAST)
	Waco (Texas) Regional : Andy Lopez		
1/20	Hawaii	W	12-6
1/21	Hawaii	W	10-
1/22	Hawaii	W	8-7
2/4	Miami (Fla.) Miami (Fla.)	L L	8-16
2/5 2/9	JACKSONVILLE	L	1-17 11-13
2/12	MIAMI (Fla.)	W	4-3
2/13	MIAMI (Fla.)	W	20-1
2/19	FLORIDA STATE	L	2-6
2/20	FLORIDA STATE	L	8-17
2/22	FLORIDA A&M	W	10-3
2/26	Florida State	L	2-6
2/27	Florida State	L	7-8
<u>2/29</u> 3/1	UNC GREENSBORO UNC GREENSBORO	W L	9-2 4-12
3/3	MASSACHUSETTS	W	11-9
3/4	MASSACHUSETTS	W	7-
3/5	MASSACHUSETTS	W	7-
3/7	LOUISVILLE	L	7-1
3/8	LOUISVILLE	W	13-12 (10
3/10	OLE MISS*	L	5-1
3/11	OLE MISS*	L	12-1
3/12	OLE MISS*	W	13-3
3/14	FORDHAM	W	6-4
3/15	FORDHAM Courth Carolina*	W	25-
3/17 3/18	South Carolina* South Carolina*	L L	2-! 3-:
3/19	South Carolina*	W	17-8
3/24	Arkansas*	W	8-7 (11
3/25	Arkansas*	W	8-7 (10
3/26	Arkansas*	W	7-4
3/28	SAMFORD	W	16-8
3/29	SAMFORD	W	9-6
3/31	VANDERBILT*	L	4-7
4/1	VANDERBILT*	W	5-7
4/2	VANDERBILT*	W	10-6
4/4 4/5	BETHUNE-COOKMAN BETHUNE-COOKMAN	W	15-3 10-3
4/7	Kentucky*	W	7-2
4/8	Kentucky*	W	18-0
4/9	Kentucky*	T	6-6
4/12	STETSON	W	10-3
4/15	LOUISIANA STATE*	L	4-10
4/15	LOUISIANA STATE*	L	6-9
4/16	LOUISIANA STATE*	W	7-!
4/19	Jacksonville	W	9-
4/21	Tennessee*	L	4-!
4/22	Tennessee*	W	8-1
4/23 4/28	Tennessee* AUBURN*	W	10-9 5-3
4/29	AUBURN*	L	8-11 (10
4/30	AUBURN*	W	7-6
5/5	Mississippi State*	L	2-20
5/6	Mississippi State*	W	9-6 (11
5/7	Mississippi State*	L	7-1
5/9	SOUTH FLORIDA	W	10-
5/12	GEORGIA*	W	9-
5/13	GEORGIA*	W	7-6
5/14	GEORGIA*	W	7-4
	urnament (Hoover, Ala.)	W	7-2
5/17 E/10	Auburn Kentucky	W	8-7
5/18 5/20	South Carolina	W	12-4
5/21	Louisiana State	L	6-9
	Waco (Texas) Regional		
5/26	San Jose State	L	1-4
5/27	Baylor	W	10-
5/27	Southwest Texas State	W	14-0
5/28	San Jose State	W	8-7
5/29	San Jose State	L	1-3

c	Coral Gables (Fla.) Regional		
Coach: 2/3	Andy Lopez MIAMI (Fla.)	L	5-1-
2/7	SAVANNAH STATE	W	35-
2/9	Miami (Fla.)	L	4-10
2/10	Miami (Fla.)	L	7-8
2/13	CHARLESTON SOUTHERN	W	12-
2/14	CHARLESTON SOUTHERN	W	5-
2/17	Florida State	L	6-1
2/18	Florida State	W	6-
2/20	WINTHROP WINTHROP	L L	7-1 5-1-
2/21 2/24	FLORIDA STATE	W	3-2 (10
2/25	FLORIDA STATE	- ï	11-1
2/28	JACKSONVILLE	W	9-
3/2	CENTRAL MICHIGAN	W	11-8
3/3	CENTRAL MICHIGAN	W	14-
3 /4	CENTRAL MICHIGAN	W	11-:
3/9	TENNESSEE*	L	3-
3/10	TENNESSEE*	L	6-1
3/11	TENNESSEE*	L W	2-8
3/13 3/14	FORDHAM FORDHAM	W	15- 11-1
3/14	Louisiana State*	L	10-1
3/17	Louisiana State*	Ĺ	3-4
3/18	Louisiana State*	L	7-10
3/20	MAINE	W	8-
3/21	MAINE	W	19-
3/23	ARKANSAS*	W	7-4
3/24	ARKANSAS*	W	8-4
3/25	ARKANSAS*	W	4-
3/27 3/28	BETHUNE-COOKMAN FLORIDA ATLANTIC	W	9-1
3/30	Vanderbilt*	W	9-6 (10
3/31	Vanderbilt*	W	1-1
4/1	Vanderbilt*	W	9-
4/4	FLORIDA A&M	W	14-9
4/6	KENTUCKY*	W	7-6 (10
4/7	KENTUCKY*	W	10-9
4/8	KENTUCKY*	W	9-8
4/11	STETSON Consist	L	17-2 4-9
4/13 4/14	Georgia* Georgia*	<u> </u>	3-9
4/15	Georgia*	W	7-1
4/18	Stetson	L	8-9
4/20	Ole Miss*	L	1-9
4/21	Ole Miss*	L	9-1
4/22	Ole Miss*	L	0-4
4/27	MISSISSIPPI STATE*	W	11-4
4/28	MISSISSIPPI STATE*	W	4-2 (10
4/29	MISSISSIPPI STATE*	W	6-5 (14
5/4 5/5	Auburn* Auburn*	L W	2-! 10-l
5/6	Auburn*	W	5-
5/9	SOUTH FLORIDA	W	5-4
5/11	SOUTH CAROLINA*	Ĺ	3-1
5/12	SOUTH CAROLINA*	W	14-
5/13	SOUTH CAROLINA*	L	4-1
	urnament (Hoover, Ala.)		
5/16	Louisiana State	L	0-10
L /17	Tennessee	W L	9-
5/17 5/18 NCAA	Ole Miss		6-
5/18 NCAA	Coral Gables (Fla.) Regional		
5/18		W	10-9

2/3		2 (46-19) (20-10 SEC, 2N Gainesville Regional	ID EAST	
2/3				25
Marni (Fla.) W 12				25-
12/28				
2/10 Miami (Fla.) W 6				
2/13				
12-				11-
2/17				
2/20				8-4
2/24 SIENA				14-1
2/27 SIENA W 31				12-
FLORIDA STATE	2/27			31-
AUSTIN PEAY				4-
AUSTIN PEAY				4-
3/8	3/7			8-1
3/9	3/8	AUSTIN PEAY	W	17-
3/13 COLLEGE OF CHARLESTON W 23 3/15 OLE MISS* W 24 3/16 OLE MISS* W 77 3/17 OLE MISS* W 77 3/17 OLE MISS* W 17 3/19 MASSACHUSETTS W 15 3/20 DARTMOUTH W 9 3/21 South Carolina* L 1 3/22 South Carolina* L 1 3/23 South Carolina* L 4 3/24 South Carolina* L 4 3/26 ARMY W 17 3/29 AUBURN* L 3 3/29 AUBURN* W 9 3/31 AUBURN* W 9 3/31 AUBURN* W 9 3/31 AUBURN* W 9 3/31 AUBURN* W 9 4/3 Jacksonville L 2 4/4/5 Alabama* L 1 4/6 Alabama* L 1 4/6 Alabama* L 5 4/7 Alabama* L 5 4/17 Ernnessee* W 15 4/12 Tennessee* W 15 4/18 Tennessee* W 15 4/19 VANDERBILT* W 13 4/20 VANDERBILT* W 13 4/20 VANDERBILT* W 13 4/21 VANDERBILT* W 12 4/26 GEORGIA* W 12 4/27 GEORGIA* W 12 4/27 GEORGIA* W 12 4/28 GEORGIA* U 12 4/28 GEORGIA* W 12 4/29 GEORGIA* U 12 4/29 GEORGIA* U 12 4/20 GEORGIA* U 12 4/20 GEORGIA* U 12 4/21 GEORGIA* U 12 4/22 GEORGIA* U 12 4/23 MISSISSIPPI STATE* L 4-5 (1) 5/10 LOUISIANA STATE* L 5 5/11 LOUISIANA STATE* L 5 5/12 LOUISIANA STATE* L 5 5/12 COURT W 18 5/24 MISSISSIPPI STATE* U 5 5/25 Alabama L 4 5/24 MISSISSIPPI STATE* L 5 5/25 Alabama L 9 5/26 MISSISSIPPI STATE* U 5 5/27 SOUTH FLORIDA W 10 5/29 Alabama L 4 5/24 MISSISSIPPI STATE* L 5 5/25 Alabama L 9 5/26 MISSISSIPPI STATE* U 5 5/27 SOUTH FLORIDA W 10 5/29 Alabama L 9 5/24 MISSISSIPPI STATE* U 5 5/25 Alabama L 9 5/26 MISSISSIPPI STATE* U 5 5/27 SAUTH FLORIDA W 13 5/29 Alabama L 9 5/20 Alabama L 9 5/21 MISSISSIPPI STATE* U 5 5/25 Alabama L 9 5/26 MISSISSIPPI STATE* U 5 5/27 SOUTH FLORIDA W 13 6/1 MISMI (Fla.) U 21 6/2 MIAMI (Fla.) U 21 6/1 BETHUNE-COOKMAN W 21-1 6/2 MIAMI (Fla.) U 11-10 (1)	3/9	AUSTIN PEAY	W	13
3/15	3/12	COLLEGE OF CHARLESTON	W	20-
15/16	3/13	COLLEGE OF CHARLESTON	W	23-
3/17	3/15	OLE MISS*	W	24-
MASSACHUSETTS W 15	3/16	OLE MISS*	W	7-
3/20 DARTMOUTH W 93 3/22 South Carolina* L 1 3/23 South Carolina* W 14 3/24 South Carolina* L 4 3/24 South Carolina* L 4 3/25 ARMY W 17 3/29 AUBURN* U 3 3/30 AUBURN* W 9 3/31 AUBURN* W 6 4/3 Jacksonville L 2 4/5 Alabama* L 1 4/6 Alabama* L 2 4/7 Alabama* L 5 4/9 STETSON L 3 4/12 Tennessee* W 15 4/13 Tennessee* W 15 4/14 Tennessee* W 5 4/17 BETHUNE-COOKMAN W 5 4/20 VANDERBILT* W 3 4/20 VANDERBILT* W 3 4/20 VANDERBILT* W 3 4/20 VANDERBILT* W 12 4/26 GEORGIA* L 4 4/27 GEORGIA* L 4 4/28 GEORGIA* L 4 5/3 Mississippi State* W 5 5/4 Mississippi State* W 5 5/14 Mississippi State* W 5 5/15 Mississippi State* W 4 5/10 LOUISIANA STATE* L 4 5/11 LOUISIANA STATE* L 5 5/12 LOUISIANA STATE* L 5 5/12 COURSIANA STATE* L 5 5/13 Kentucky* W 18 5/24 Mississippi State W 5 5/25 Alabama L 9 MCAA Gainesville (Fla.) Regional C 1 6/2 MIAMI (Fla.) W 11-10 (10 6/2 MIAMI (Fla.) W 11-10 (10 6/2 MIAMI (Fla.) W 11-10 (10	3/17	OLE MISS*	W	17-
3/22 South Carolina* L	3/19	MASSACHUSETTS	W	15-
3/24 South Carolina* W	3/20		W	9-
3/24 South Carolina* L	3/22			1-
3/26	3/23			14-
33 30	3/24			4-
3/30 AUBURN* W 9	3/26			17-
3/31 AUBURN* W 6				3-
4/3 Jacksonville L 2 4/5 Alabama* L 1 4/6 Alabama* L 2 4/7 Alabama* L 2 4/7 Alabama* L 5 4/9 STETSON L 3 4/12 Tennessee* W 15 4/13 Tennessee* W 8-5 (1 4/14 Tennessee* L 5 4/17 BETHUNE-COOKMAN W 5 4/19 VANDERBILT* W 13 4/20 VANDERBILT* W 8 4/21 VANDERBILT* W 7 4/26 GEORGIA* W 12 4/27 GEORGIA* W 12 4/28 GEORGIA* W 12 4/28 GEORGIA* U 5 5/14 Mississippi State* W 5 5/5 Mississippi State* W 5 5/15 Mississippi State* W 4 5/10 LOUISIANA STATE* L 4-5 (1 5/11 LOUISIANA STATE* L 4-5 (1 5/12 LOUISIANA STATE* L 5 5/18 Kentucky* W 14 5/18 Kentucky* W 14 5/19 Kentucky* W 15 5/22 Georgia W 7 5/23 Alabama L 4 5/24 Mississippi State W 5 5/25 Alabama L 9 NCAA Gainesville (Fla.) Regional 5/31 BETHUNE-COOKMAN W 21 6/2 MIAMI (Fla.) U 11-10 (10 6/2 MIAMI (Fla.) W 11-10 (10 6/4 MIAMI (Fla.)				9-
A/S Alabama*				6-
4/6 Alabama* L 2 4/7 Alabama* L 5 4/7 Alabama* L 5 4/9 STETSON L 3 4/12 Tennessee* W 15 4/13 Tennessee* W 8-5 (1 4/14 Tennessee* W 8-5 (1 4/14 Tennessee* U 8-5 (1 4/16 EBTHUNE-COOKMAN W 5 4/17 BETHUNE-COOKMAN W 5 4/19 VANDERBILT* W 13 4/20 VANDERBILT* W 7 4/20 VANDERBILT* W 7 4/21 VANDERBILT* W 7 4/26 GEORGIA* W 12 4/28 GEORGIA* W 12 4/28 GEORGIA* W 12 4/28 GEORGIA* U 5 5/3 Mississippi State* W 5 5/5 Mississippi State* W 5 5/5 Mississippi State* W 5 5/10 LOUISIANA STATE* L 4-5 (1 5/11 LOUISIANA STATE* L 4-5 (1 5/11 LOUISIANA STATE* L 5 5/18 Kentucky* W 18 5/19 Kentucky* W 18 5/22 Georgia U 7 5/23 Alabama L 4 5/24 Mississippi State W 5 5/25 Alabama L 4 5/25 Alabama L 9 NCAA Gainesville (Fla.) Regional 5/21 BETHUNE-COOKMAN W 13 6/1 BETHUNE-COOKMAN W 13 6/1 BETHUNE-COOKMAN W 21- 6/2 MIAMI (Fla.) U 11-10 (1				2-
4/7 Alabama* L 5 4/9 STETSON L 3 4/9 STETSON L 3 4/12 Tennessee* W 15 4/13 Tennessee* W 15 4/14 Tennessee* L 5 4/14 Tennessee* L 5 4/17 BETHUNE-COOKMAN W 5 4/19 VANDERBILT* W 13 4/20 VANDERBILT* W 7 4/20 VANDERBILT* W 12 4/21 VANDERBILT* W 12 4/22 GEORGIA* W 12 4/28 GEORGIA* W 12 4/28 GEORGIA* U 12 4/28 GEORGIA* U 5 5/3 Mississippi State* W 5 5/4 Mississippi State* W 5 5/4 Mississippi State* W 5 5/5 Mississippi State* W 4 5/7 SOUTH FLORIDA W 10 5/10 LOUISIANA STATE* L 4-5(1 5/11 LOUISIANA STATE* L 5 5/12 LOUISIANA STATE* L 5 5/12 Kentucky* W 14 5/18 Kentucky* W 18 5/24 Mississippi State* W 5 5/25 Alabama L 4 5/24 Mississippi State W 5 5/25 SIB Kentucky* W 14 5/26 GEORGIA* U 18 5/27 GEORGIA* U 19 5/28 Kentucky* W 18 5/29 GEORGIA* U 19 5/29 GEORGIA* U 19 5/20 GEORGIA* U 19 5/21 LOUISIANA STATE* U 5 5/22 GEORGIA* U 19 5/24 Mississippi State W 5 5/25 Alabama L 4 5/26 Mississippi State W 5 5/27 SOUTH FLORIDA U 19 5/28 GEORGIA* U 19 5/29 GEORGIA* U 18 5/29 GEORGIA* U 19 5/20 GEORGIA* U 19 5/21 GEORGIA* U 19 5/22 GEORGIA* U 19 5/23 Alabama L 4 5/24 Mississippi State U 5 5/25 Alabama U 7 5/25 Alabama U 7 5/25 Alabama U 7 5/26 Mississippi State U 5 5/27 Mississippi State U 5 5/28 Alabama U 7 5/29 MISSISSIPPI STATE U 19 6/1 BETHUNE-COOKMAN W 21 6/1 BETHUNE-COOKMAN W 21 6/2 MIAMI (Fla.) U 11-10 (1				
4/9 STETSON L 3				
4/12 Tennessee* W 15				
4/13 Tennessee* W 8-5 (1 4/14 Tennessee* L 5 4/17 BETHUNE-COOKMAN W 5 4/19 VANDERBILT* W 13 4/20 VANDERBILT* W 7 4/26 GEORGIA* W 12 4/26 GEORGIA* W 12 4/27 GEORGIA* W 12 4/28 GEORGIA* W 12 4/28 GEORGIA* U 4/28 5/3 Mississippi State* W 5 5/4 Mississippi State* W 5 5/5 Mississippi State* W 5 5/5 Mississippi State* W 4 5/7 SOUTH FLORIDA W 10 5/10 LOUISIANA STATE* L 4-5 (1) 5/11 LOUISIANA STATE* L 5 5/12 LOUISIANA STATE* L 5 5/18 Kentucky* W 18 5/19 Kentucky* W 18 5/24 Mississippi State W 5 5/25 Ceorgia W 7 5/23 Alabama L 4 5/24 Mississippi State W 5 5/25 Alabama L 9 NCAA Gainesville (Fla.) Regional 5/31 BETHUNE-COOKMAN W 31 6/1 MIAMI (Fla.) U 11-10 (1				
4/14 Tennessee* L 5				
4/17 BETHUNE-COOKMAN W 5				5-
4/19				5
4/20				13-
4/21				8-
4/26 GEORGIA* W 12				7-
4/27 GEORGIA* W 12				12-
4/28 GEORGIA* L 4				12-
5/3 Mississippi State* W 5 5/4 Mississippi State* W 5 5/5 Mississippi State* W 4 5/7 SOUTHE LORIDA W 10 5/10 LOUISIANA STATE* L 4-5 (1 5/11 LOUISIANA STATE* W 6 5/12 LOUISIANA STATE* L 5 5/18 Kentucky* W 14 5/18 Kentucky* W 18 5/19 Kentucky* W 18 5/19 Kentucky* W 18 5/29 Georgia W 7 5/22 Georgia W 7 5/23 Alabama L 4 5/25 Alabama W 7 5/25 Alabama L 9 NCAA Gainesville (Fla.) Regional L 9 NCAA Gainesville (Fla.) Regional L 2 6/1 BETHUNE-COOKMAN W				4-
S/4	5/3	Mississippi State*		5
Solid			W	5-
5/7 SOUTH FLORIDA W 10	5/5	Mississippi State*	W	4-
DUISIANA STATE* W 6	5/7	SOUTH FLORIDA	W	10-
5/12 LOUISIANA STATE* L 5	5/10	LOUISIANA STATE*	L	4-5 (10
5/18 Kentucky* W 14	5/11	LOUISIANA STATE*	W	6-
S/18 Kentucky* W 18	5/12	LOUISIANA STATE*	L	5-
S/19 Kentucky* W S	5/18	Kentucky*	W	14-
SEC Tournament (Hoover, Ala.) S/22 Georgia W 7 S/23 Alabama L 4 S/24 Mississippi State W 5 S/25 Alabama W 7 S/25 Alabama L 9 S/25 Alabama L 9 MCAA Gainesville (Fla.) Regional S/31 BETHUNE-COOKMAN W 13 S/31 BETHUNE-COOKMAN W 21 S/31 BETHUNE-COOKMAN W 22 S/31 BETHUNE-COOKMAN W 21 S/31 BETHUNE-COOKMAN W 21 S/31 BETHUNE-COOKMAN W 11 S/31 BETHUNE-COOKMAN W 11 S/32 MIAMI (Fla.) W 11-10 (1	5/18	Kentucky*	W	18-
SEC Tournament (Hoover, Ala.) S/22 Georgia W 7 S/23 Alabama L 4 S/24 Mississippi State W 5 S/25 Alabama W 7 S/25 Alabama L 9 S/25 Alabama L 9 MCAA Gainesville (Fla.) Regional S/31 BETHUNE-COOKMAN W 13 S/31 BETHUNE-COOKMAN W 21 S/31 BETHUNE-COOKMAN W 22 S/31 BETHUNE-COOKMAN W 21 S/31 BETHUNE-COOKMAN W 21 S/31 BETHUNE-COOKMAN W 11 S/31 BETHUNE-COOKMAN W 11 S/32 MIAMI (Fla.) W 11-10 (1	5/19	Kentucky*	W	5
5/23 Alabama L 4 5/24 Mississippi State W 5 5/25 Alabama W 7 5/25 Alabama L 9 NCAA Gainesville (Fla.) Regional 5/31 BETHUNE-COOKMAN W 13 6/1 MIAMI (Fla.) L 2 6/2 MIAMI (Fla.) W 21- 6/2 MIAMI (Fla.) W 11-10 (1	SEC To			
5/24 Mississippi State W 5 5/25 Alabama W 7 5/25 Alabama L 9 NCAA GainesvIIIE (Fla.) Regional S S 5/31 BETHUNE-COOKMAN W 13 6/1 MIAMII (Fla.) L 2 6/1 BETHUNE-COOKMAN W 21- 6/2 MIAMI (Fla.) W 11-10 (1	5/22	Georgia	W	7-
5/25 Alabama W 7 5/25 Alabama L 9 NCAA Gainesville (Fla.) Regional 5/31 BETHUNE-COOKMAN W 13 6/1 MIAMI (Fla.) L 2 6/1 BETHUNE-COOKMAN W 21- 6/2 MIAMI (Fla.) W 11-10 (1	5/23	Alabama	L	4-
5/25 Alabama L 9- NCAA Gainesville (Fla.) Regional 5- 1 9- 6/1 MEHUNE-COOKMAN W 13 6/1 MIAMI (Fla.) L 2 6/1 BETHUNE-COOKMAN W 21- 6/2 MIAMI (Fla.) W 11-10 (1)	5/24			5-
NCAA Gainesville (Fla.) Regional 5/31 BETHUNE-COOKMAN W 13 6/1 MIAMI (Fla.) L 2 6/1 BETHUNE-COOKMAN W 21- 6/2 MIAMI (Fla.) W 11-10 (1	5/25			7
5/31 BETHUNE-COOKMAN W 13 6/1 MIAMI (Fla.) L 2 6/1 BETHUNE-COOKMAN W 21- 6/2 MIAMI (Fla.) W 11-10 (1)	5/25		L	9-1
6/1 MIAMI (Fla.) L 2 6/1 BETHUNE-COOKMAN W 21- 6/2 MIAMI (Fla.) W 11-10 (1				
6/1 BETHUNE-COOKMAN W 21- 6/2 MIAMI (Fla.) W 11-10 (1	5/31		W	13-
6/2 MIAMI (Fla.) W 11-10 (1	6/1			2-
	6/1			21-10
6/2 MIAMI (Fla.) L 7:	6/2			11-10 (10
	6/2	MIAMI (Fla.)	L	7-8

	Coral Gables (Fla.) Regional		
	Pat McMahon	W	15
2/7 2/8	MERCER MERCER	W	15- 22-
2/0 2/12	CHARLESTON SOUTHERN	W	10-9 (10
2/14	MIAMI (Fla.)	L	2-
2/15	MIAMI (Fla.)	W	5-
2/19	FLORIDA AGM	W	17-
2/21	HOFSTRA	W	17-
2/23	HOFSTRA	W	13-
2/23	HOFSTRA	W	28-
2/25	SOUTH FLORIDA	W	13-12 (14
3/1	SIENA	W	11-
3/2	SIENA	W	5-
3/5	GARDNER-WEBB	W	9-
3/7	Florida State	L	4-
3/8	Florida State	L	7-
3/9	FLORIDA STATE	W	9-
3/11	PACE	W	9-
3/12	PACE	W	12-
3/14	Louisiana State*	L	0-
3/15 3/16	Louisiana State* Louisiana State*	L T	2-
3/18	COLUMBIA	W	24-
3/10	ARMY	W	16-
3/21	ALABAMA*	L	3-
3/22	ALABAMA*	W	6-
3/23	ALABAMA*	W	6-
3/28	TENNESSEE*	W	5-
3/29	TENNESSEE*	W	5-
3/30	TENNESSEE*	W	7-
4/2	FLORIDA A&M	W	14-
4/4	Vanderbilt*	L	1-
4/5	Vanderbilt*	L	2-
4/6	Vanderbilt*	L	1-
4/9	STETSON	W	10-
4/11	SOUTH CAROLINA*	L	4-
4/12	SOUTH CAROLINA*	L	2-1
4/13	SOUTH CAROLINA*	W	13-
4/15	BETHUNE-COOKMAN	W	9
4/18	Georgia*	L	4-
4/19	Georgia*	W	4-
4/20	Georgia*	W	8-
4/23 4/26	JACKSONVILLE STATE MISSISSIPPI STATE*	W	11- 13-
4/26	MISSISSIPPI STATE*	L	5-
4/27	MISSISSIPPI STATE*	W	14-
5/3	Auburn*		2-
5/3	Auburn*	W	8-
5/4	Auburn*	ï	3-
5/9	Ole Miss*	L	0-
5/10	Ole Miss*	L	3-
5/11	Ole Miss*	L	2-
5/16	KENTUCKY*	W	19-
5/17	KENTUCKY*	W	13-
5/18	KENTUCKY*	L	5-
	Coral Gables (Fla.) Regional		
5/30	Florida Atlantic	L	3-
5/31	Bethune-Cookman	W	8-
5/31	Florida Atlantic	W	22-1
6/1	Miami (Fla.)	W	15-
6/1	Miami (Fla.)	L	10-1

	Coral Gables (Fla.) Super Region		
	Oklahoma City (Okla.) Regional : Pat McMahon	Champions	i
2/7	GARDNER-WEBB	W	14-0
2/8	GARDNER-WEBB	W	8-4
2/13	Miami (Fla.)	W	3-0
2/14	Miami (Fla.)	L	1-4
2/15 2/18	Miami (Fla.) FLORIDA A&M	L W	5-19 11-9
2/20	MIAMI (OHIO)	L	8-9
2/21	MIAMI (OHIO)	W	4-3
2/22	MIAMI (OHIO)	W	9-8
2/25	MICHIGAN	W	9-4
2/26	MICHIGAN	W	20-7 (7)
2/28 2/29	NORTHWESTERN	W	5-3 12-3
2/29 3/1	NORTHWESTERN NORTHWESTERN	W	6-3
3/3	Stetson	W	12-8
3/5	PURDUE	W	8-7
3/6	PURDUE	W	8-3
3/7	PURDUE	W	3-2
3/12	BROWN	W	14-8
3/13 3/14	BROWN BROWN	W	6-5 (10) 14-1
3/14	ARMY	L	5-9
3/19	ARKANSAS*	W	11-1
3/20	ARKANSAS*	L	2-8
3/21	ARKANSAS*	W	7-6 (10)
3/24	DARTMOUTH	W	11-6
3/26	Kentucky*	W	8-4
3/27 3/28	Kentucky* Kentucky*	W	17-6 8-1
3/31	FLORIDA STATE	W	7-6 (11)
4/2	GEORGIA*		5-10
4/3	GEORGIA*	L	5-8
4/4	GEORGIA*	L	5-9
4/9	South Carolina*	L	4-5 (10)
4/10	South Carolina*	W	9-8
4/11 4/16	South Carolina* Mississippi State*	L L	6-7 (10) 2-1
4/17	Mississippi State*	W	16-6
4/18	Mississippi State*	W	8-3
4/21	Florida State	L	4-16
4/23	VANDERBILT*	W	5-3
4/24	VANDERBILT*	W	4-2
4/25	VANDERBILT*	W	3-2 (10)
4/30_ 5/1	AUBURN* AUBURN*	W	7-4 11-8
5/2	AUBURN*	W	22-8
5/7	Alabama*	i	0-2
5/8	Alabama*	W	8-5
5/9	Alabama*	W	6-5 (8)
5/12	FLORIDA STATE	W	3-2
5/14	OLE MISS*	L	2-4
5/15	OLE MISS*	L L	9-10 (10)
5/16 5/21	OLE MISS* Tennessee*	L	4-5
5/22	Tennessee*	Ĺ	7-9
5/23	Tennessee*	W	5-3
	urnament (Hoover, Ala.)		
5/26	Louisiana State	W	5-4 (10)
5/27	Vanderbilt	L	0-3
5/28	Georgia	W	7-0
5/29 NCAA	Vanderbilt Oklahoma City (Okla.) Regional	L	5-6 (12)
6/4	Central Connecticut	W	12-1
6/5	UCLA	W	4-3
6/6	UCLA	W	11-0

NCAA Coral Gables (Fla.) Super Regional
6/12 Miami (Fla.)
6/13 Miami (Fla.)

7-8 1-3

0	CONES		
	(48-23) (20-10 SEC, 19	T EAST)	
	e World Series Runner-Up Gainesville Super Regional Char	nnions	
	Gainesville Regional Champions		
	ampions		
	stern Division Champions		
	Pat McMahon		4 5 (44
2/11 2/12	CHARLESTON SOUTHERN CHARLESTON SOUTHERN	L W	4-5 (11 3-
2/13	CHARLESTON SOUTHERN	W	15-
2/15	FLORIDA AGM	W	17-
2/18	MIAMI (Fla.)	L	7-
2/19	MIAMI (Fla.)	W	2-1 (1
2/20	MIAMI (Fla.)	W	14-1
2/22	FLORIDA A&M	W	18-
2/25	RHODE ISLAND	W	5-
2/26 3/1	RHODE ISLAND MERCER	W	6- 13-
3/4	VILLANOVA	L	1-1
3/5	VILLANOVA	W	6-
3/6	VILLANOVA	W	6-5 (10
3/8	UNC ASHEVILLE	W	8-
3/9	UNC ASHEVILLE	L	5-
3/11	MICHIGAN STATE	W	17-
3/12	MICHIGAN STATE	W	13-
3/13	MICHIGAN STATE	W	10-
3/18	Ole Miss* Ole Miss*	W L	5- 4-1
3/19 3/20	Ole Miss*	L	2-
3/22	CENTRAL FLORIDA	W	17-
3/25	SOUTH CAROLINA*		0-
3/26	SOUTH CAROLINA*	W	7-
3/27	SOUTH CAROLINA*	W	6-
3/30	Florida State	W	9-
4/1	KENTUCKY*	W	10-
4/2	KENTUCKY*	W	20-1
4/3	KENTUCKY*	W	11-
4/8	Georgia*	L W	2-
4/9 4/10	Georgia* Georgia*	W	12- 10-
4/15	ALABAMA*	W	9-
4/16	ALABAMA*	W	7-
4/17	ALABAMA*	L	6-
4/19	Florida State	L	2-
4/22	Auburn*	W	4-
4/23	Auburn*	W	5-
4/24	Auburn*	W	6-
4/29	TENNESSEE*	L	5-1
4/30	TENNESSEE*	W	18-
5/1	TENNESSEE* FLORIDA STATE	L L	2-
5/3 5/6	Arkansas*	L	1-
5/7	Arkansas*	L	2-3 (10
5/8	Arkansas*	W	11-1
5/10	SOUTH FLORIDA	L	7-
5/11	South Florida	L	5-
5/13	MISSISSIPPI STATE*	W	8-
5/14	MISSISSIPPI STATE*	W	2-
5/15	MISSISSIPPI STATE*	L	5-
5/18	STETSON	W	6-
5/20	Vanderbilt*	W	5-
5/21	Vanderbilt*	W	2-1 (13
5/22 SEC To	Vanderbilt* urnament (Hoover, Ala.)	W	6-
5/25	Arkansas	W	9-
5/26	Ole Miss	W	10-
5/28	Ole Miss	L	1-14 (7
5/28	Ole Miss	L	2-
NCAA	Gainesville (Fla.) Regional		
6/4	STETSON	W	8-
6/4	NORTH CAROLINA	W	5-
6/5	NOTRE DAME	W	23-
	Gainesville (Fla.) Super Regiona	al W	- 0
6/10 6/11	FLORIDA STATE	W	8-
6/11 Colleg	FLORIDA STATE e World Series (Omaha, Neb.)	VV	
6/17	Tennessee	W	6-
6/19	Nebraska	W	7-
6/22	Arizona State	L.	1-
6/23	Arizona State	W	6-
	hampionship Finals		
6/25	Texas	L	2
6/26	Texas	L	2

	Pat McMahon	400	
2/10	CINCINNATI	W	10-0
2/11	CINCINNATI	W	10-4
2/12	CINCINNATI	W	20-4
2/15	MERCER	L	2-3
2/17	Miami (Fla.)	W	2-1
2/18	Miami (Fla.)	W	4-1
2/19	Miami (Fla.)	W	11-10
2/22	FLORIDA AGM	W	15-5
	psi Baseball Classic (Gainesville		F 44
2/24	MISSOURI	L	5-14
2/25	OHIO STATE	W	10-3
2/26	WAKE FOREST	L	0-4
2/28	FLORIDA STATE	L	4-6
3/3	TEXAS AGM	L	0-4
3/4	TEXAS AGM	W	4-1
3/5	TEXAS A&M	L	0-1
3/7	UNC GREENSBORO	W	2-1
3/8	UNC GREENSBORO	W	3-1
3/10	HARVARD	W	12-6
3/11	HARVARD	W	10-2
3/12	HARVARD	W	17-6
3/14	Central Florida	W	10-3
3/17	ARKANSAS*		6-3
3/18	ARKANSAS*	L	2-3
3/19	ARKANSAS*	W	8-7
3/21	STETSON Courth Caroline*	L	6-7
3/24	South Carolina*	L	1-4
3/25	South Carolina*	L	5-6
3/26	South Carolina*	L	4-21
3/29	SOUTH FLORIDA	W	6-5
3/31	VANDERBILT*	L	0-6
4/1	VANDERBILT*	W	6-4
4/2	VANDERBILT*	L	2-16
4/4	North Florida (Jacksonville)	L	5-6
4/7	Kentucky*	L	7-8
4/8	Kentucky*	W	6-4
4/9	Kentucky*	L	6-8
4/11	BETHUNE-COOKMAN	W	8-2
4/14	Tennessee*	L	2-4
4/15	Tennessee*	L	1-2
4/16	Tennessee*	W	15-4
4/19	Florida State	W	8-3
4/21	AUBURN*	L	6-9
4/22	AUBURN*	W	4-1
4/23	AUBURN*	L	4-5
4/28	GEORGIA*	L	0-7
4/29	GEORGIA*	L	3-9
4/30	GEORGIA*	L	6-9
5/5	Mississippi State*	L	2-6
5/6	Mississippi State*	L	1-8
5/6	Mississippi State*	W	9-6
5/12	Alabama*	W	4-3
5/13	Alabama*	L	2-7
5/14	Alabama*	L	4-8
5/18	LOUISIANA STATE*	L	3-7
5/18 5/19 5/20	LOUISIANA STATE* LOUISIANA STATE* LOUISIANA STATE*	W W	3-7 8-7 (10) 10-9

Coach	Pat McMahon	D LAJI/	
2/9	VMI	L	3-5
2/10	VMI	L	4-7
2/11	VMI	W	7-0
2/13	FLORIDA A&M	W	15-1
2/16	MIAMI (Fla.)	W	7-2
2/17	MIAMI (Fla.)	W	7-5
2/18	MIAMI (Fla.)	L	7-10
2/20	FLORIDA STATE	L	6-14
2/23	KENT STATE	L	4-10
2/24	KENT STATE	W	7-0
2/25	KENT STATE	L	0-1
2/27	South Florida	W	10-5
3/3	GEORGE WASHINGTON	W	7-1
3/3	GEORGE WASHINGTON	W	24-4
3/4	GEORGE WASHINGTON	W	20-3
3/6	JACKSONVILLE	L	5-6
3/9	Texas A&M	L	1-7
3/10	Texas A&M	L	5-13
3/11	Texas A&M	L	1-6
3/14	ARMY	W	5-3
3/16	MISSISSIPPI STATE*	L	9-12
3/17	MISSISSIPPI STATE*	W	10-8
3/18	MISSISSIPPI STATE*	L	13-14
3/20	Stetson	L	3-4
3/23	Auburn*	W	8-7 (10)
3/24	Auburn*	W	12-9
3/25	Auburn*	W	10-3
3/27	BETHUNE-COOKMAN	W	5-3
3/30	Georgia*	W	7-5
3/31	Georgia*	W	9-1
4/1	Georgia*	W	3-2 (11)
4/3	Florida State (Jacksonville)	W	16-7
4/6	SOUTH CAROLINA*	L	2-12
4/7	SOUTH CAROLINA*	W	9-8
4/8	SOUTH CAROLINA*	L	6-8 (11)
4/10	CENTRAL FLORIDA	L	2-6
4/14	Arkansas*	L	3-14
4/14	Arkansas*	L	1-7
4/15	Arkansas*	L	7-10
4/18	Florida State	W	5-4
4/20	KENTUCKY*	L W	2-9 10-7
4/21	KENTUCKY*	W	5-4
4/22	KENTUCKY*		
4/27	Vanderbilt* Vanderbilt*	<u> </u>	1-10 6-17
4/28 4/29	Vanderbilt*	L	5-17
4/29 5/4	ALABAMA*	W	6-2
	ALABAMA*	W	9-3
5/5 5/6	ALABAMA*	L	5-7 (10)
5/8	NORTH FLORIDA	L	8-15
5/11	Louisiana State*	W	19-3
5/12	Louisiana State*	W	8-4
5/13	Louisiana State*	L	4-9
5/17	TENNESSEE*	L	5-6
5/18	TENNESSEE*	W	20-2
5/19	TENNESSEE*	L	7-11
	urnament (Hoover, Ala.)	L	/-11
5/23	South Carolina	L	3-4 (12)
5/24	Alabama	W	3-4 (12)
5/25	South Carolina	L	3-5
2123			J .

2007 (29-30) (15-15 SEC, 3RD EAST)

	Tallahassee Regional : Kevin O'Sullivan		
2/22	SIENA	W	10-7
2/23	SIENA	W	4-(
2/24	SIENA	W	13-6
2/27	EASTERN MICHIGAN	W	15-2
2/27	EASTERN MICHIGAN	W	16-8
2/29	Miami (Fla.)	L	4-8
3/1	Miami (Fla.)	L	5-8
3/2	Miami (Fla.)	W	6-2
3/4	CAMPBELL	W	15-3
3/5	CAMPBELL	W	15-0
3/8	BROWN	L	2-1
3/8	BROWN	W	8-7
3/9	BROWN	W	13-2
3/11	FLORIDA GULF COAST	W	2-
3/14	AUBURN*	W	7-
3/15	AUBURN*	W	12-8
3/16	AUBURN*	W	6-2
3/18	FLORIDA STATE	W	6-
3/21	Ole Miss*	L W	4-!
3/22 3/23	Ole Miss* Ole Miss*	W	6-4 10-2
3/25	IACKSONVILLE	W	11-6
3/26	Jacksonville	L	5-8
3/28	LOUISIANA STATE*	W	8-5
3/29	LOUISIANA STATE*	W	7-
3/30	LOUISIANA STATE*	- ï	3-6
4/1	Florida State (Jacksonville)	Ĺ	2-10
4/2	NORTH FLORIDA	L	10-11 (10)
4/5	Tennessee*	L	4-5
4/5	Tennessee*	L	6-12
4/6	Tennessee*	W	7-2 (7
4/8	NORTH FLORIDA	W	5-3
4/9	NORTH FLORIDA	W	3-2
4/11	ARKANSAS*	L	1-3
4/12	ARKANSAS*	W	6-
4/13	ARKANSAS*	L	4-10
4/15	Florida State	L	2-4
4/18	Kentucky*	L	7-1
4/19	Kentucky*	W	13-7
4/20	Kentucky*	L	2-3 (10)
4/25	GEORGIA*	L W	4-7
4/26	GEORGIA*		7-2
4/27 5/2	GEORGIA*	W	7-2 9-3
5/2 5/3	South Carolina* South Carolina*	W	5-6
5/4	South Carolina*	L	6-9
5/7	BETHUNE-COOKMAN	W	11-10
5/9	Alabama*	L	6-7
5/10	Alabama*	W	6-2
5/11	Alabama*	- i	7-8
5/13	SOUTH FLORIDA	W	12-2
5/15	VANDERBILT*	W	8-6
5/16	VANDERBILT*	W	5-4
5/17	VANDERBILT*	W	13-12 (11)
	urnament (Hoover, Ala.)		
5/21	Vanderbilt	L	3-7
5/22	South Carolina	L	3-11
	Tallahassee (Fla.) Regional		
5/30	Tulane	L	4-7
	FL 11 Ct 1		

5/31 Florida State

11-17

	42-22) (19-11 SEC, 1ST inesville Super Regional	EAST)	
NCAA Ga	inesville Regional Champions		
	ern Division Champions evin O'Sullivan		
	.OUISVILLE	W	
	.OUISVILLE	W	1
	.OUISVILLE	W	
	EASTERN MICHIGAN	W	1
	EASTERN MICHIGAN	W	1
2/27 1	MIAMI (Fla.)	L	
2/28 1	MIAMI (Fla.)	L	
3/1 /	MIAMI (Fla.)	L	2
3/3	Stetson	W	
3/4 F	LORIDA ATLANTIC	L	
3/6	DUQUESNE	W	1
3/7	DUQUESNE	W	
3/8	DUQUESNE	W	1
3/13	Arkansas*	L	4
3/14	Arkansas*	L	
3/15	Arkansas*	L	
3/17 F	LORIDA STATE	W	
3/18 (Central Florida	W	
3/20 1	TENNESSEE*	W	
3/21 1	TENNESSEE*	W	1
3/22 1	TENNESSEE*	W	
	North Florida	L	
3/25 1	NORTH FLORIDA	W	
3/27	ALABAMA*	W	1
	ALABAMA*	W	
	ALABAMA*	W	1
	Florida State (Jacksonville)	L	2-3
	/anderbilt*	W	
	/anderbilt*	L	
	/anderbilt*	L	9
	BETHUNE-COOKMAN	W	1
	ENTRAL FLORIDA	W	1
	Auburn*	L	7-8
	Auburn*	W	2
	Auburn*	W	
	Florida State	W	1
	STETSON	W	1
	OLE MISS*	L	
	DLE MISS*	W	
	DLE MISS*	L	3-5
	Florida Gulf Coast (Fort Myers)	W	1
	SOUTH FLORIDA	W	5-4
	SOUTH CAROLINA*	W	
	SOUTH CAROLINA*	W	
	SOUTH CAROLINA*	W	
	Georgia*	W	10-9
	Georgia*	W	
	Georgia*	W	1
	FLORIDA GULF COAST	L	
	ouisiana State*	L	
0/0	ouisiana State*	L	
	ouisiana State*	W	
	ACKSONVILLE	W	
	(ENTUCKY*	W	1
	KENTUCKY*	L	
	(ENTUCKY*	W	1
	nament (Hoover, Ala.)		
	Arkansas	L	42.2
	Die Miss	W	12-2
	Arkansas	L	7
	inesville (Fla.) Regional	141	
	BETHUNE-COOKMAN	W	
	MIAMI (Fla.)	W	
	MIAMI (Fla.)	W	1
NLAA Ga	inesville (Fla.) Super Regional		
6/6	SOUTHERN MISS	L	

	ampions stern Division Champions		
	Kevin O'Sullivan		
2/19	SOUTH FLORIDA	W	6-2
2/20	SOUTH FLORIDA SOUTH FLORIDA	W	7-6 (10
2/21	CENTRAL FLORIDA	W	7-6 (10
2/25	SIENA	W	13-3
3/2	Florida State (Tampa)	L	5-10
3/5	Miami (Fla.)	W	7-
3/6	Miami (Fla.) Miami (Fla.)	L	6-9
3/7 3/9	ILLINOIS STATE	W	4-: 8-:
3/10	ILLINOIS STATE	W	8-0
3/12	CHARLESTON SOUTHERN	W	6-0
3/13	CHARLESTON SOUTHERN	W	16-10
3/14	CHARLESTON SOUTHERN	L	3-6
3/15 3/16	ARMY FLORIDA STATE	W	9-:
3/19	MISSISSIPPI STATE*	W	7-2
3/20	MISSISSIPPI STATE*	W	5-4
3/21	MISSISSIPPI STATE*	W	4-
3/24	FLORIDA GULF COAST	W	13-8
3/26	Ole Miss*	L	2-:
3/27 3/28	Ole Miss* Ole Miss*	W	3-1 <u>!</u> 13-
3/30	Florida State (Jacksonville)	L	2-7
4/2	VANDERBILT*	W	3-2
4/3	VANDERBILT*	W	7-
4/4	VANDERBILT*	L	0-7
4/6 4/9	JACKSONVILLE Tennessee*	W	12-2 4-2
4/10	Tennessee*	L	4-1
4/11	Tennessee*	W	9-
4/13	Florida State	L	2-3
4/16	Kentucky*	W	10-8
4/17	Kentucky*	W	6-3
4/18 4/21	Kentucky* South Florida	L W	5-6 18-8
4/23	ARKANSAS*	- L	3-8
4/24	ARKANSAS*	W	8-2
4/25	ARKANSAS*	W	2-
4/30	LOUISIANA STATE*	W	8-!
5/1 5/2	LOUISIANA STATE* LOUISIANA STATE*	W	7-3 13-6
5/7	Alabama*	W	9-3
5/8	Alabama*	W	14-8
5/9	Alabama*	L	8-10
5/12	FLORIDA ATLANTIC	W	7-:
5/14	GEORGIA*	W	4-3
5/15 5/16	GEORGIA* GEORGIA*	W	9-3
5/18	NORTH FLORIDA	W	9-3
5/20	South Carolina*	W	3-2
5/21	South Carolina*	W	5-2
	South Carolina*	L	6-1
5/26	urnament (Hoover, Ala.) Louisiana State	L	6-10
5/27	Arkansas	W	5-4
5/28	Vanderbilt	W	5-2
5/29	Alabama	L	2-5 (7
	Gainesville (Fla.) Regional	147	
6/4	BETHUNE-COOKMAN	W	7-3
6/5 6/6	OREGON STATE FLORIDA ATLANTIC	W	10-2 15-0
	Gainesville (Fla.) Super Regional	**	13"(
6/11	MIAMI (Fla.)	W	7-2
6/12	MIAMI (Fla.)	W	4-3 (10
	World Series (Omaha, Neb.)		
6/19	UCLA Florida Stato	L	3-1
6/21	Florida State	L	5-8

2010 (47-17) (22-8 SEC, 1ST EAST)

2011 (53-19) (22-8 SEC, T-1ST EAST) College World Series Runner-Up NCAA Gainesville Super Regional Champions NCAA Gainesville Regional Champions SEC Tournament Champions **SEC Champions** SEC Eastern Division Champions Coach: Kevin O'Sullivan 2/18 SOUTH FLORIDA W 7-2 2/19 SOUTH FLORIDA 4-1 W SOUTH FLORIDA 5-0 W 2/22 Florida Atlantic (Jupiter) 13-2 W 2/24 BOSTON COLLEGE W 4-0 2/25 BOSTON COLLEGE W 9-3 2/27 BOSTON COLLEGE W 3/1 Florida State (Tampa) 3-5 3/4 MIAMI (Fla.) W 8-3 3/5 MIAMI (Fla.) W 1-0 MIAMI (Fla.) W 5-3 3/8 GEORIGA SOUTHERN 0-7 3/9 South Florida W 8-1 3/11 RHODE ISLAND W 11-5 3/12 RHODE ISLAND W 12-4 3/13 RHODE ISLAND W 8-6 3/15 FLORIDA STATE 5-4 (10) W 3/18 Louisiana State⁴ W 5-4 3/19 Louisiana State* W 1-0 3/20 Louisiana State⁴ 7-3 W 3/22 WINTHROP W 3/23 WINTHROP W 10-0 3/25 SOUTH CAROLINA* 2-9 3/26 SOUTH CAROLINA* W 2-1 3/27 SOUTH CAROLINA* 3-4 3/29 Florida State (Jacksonville) 4/1 TENNESSEE* W TENNESSEE* W 11-2 4/3 TENNESSEE* W 9-1 CENTRAL FLORIDA 3-4 4/8 Mississippi State* 5-7 4/9 Mississippi State* W 18-0 4/10 Mississippi State* W 3-1 4/12 Florida State 1-3 4/15 Georgia* W 5-4 4/16 Georgia* 2-7 14-7 4/17 Georgia* W 4/20 Central Florida 6-8 4/22 ALABAMA* W 7-0 4/23 ALABAMA* W 9-2 4/24 ALABAMA 2-1 W 4/29 OLE MISS* 9-3 W 4/30 OLE MISS³ W 8-1 7-2 5/1 OLE MISS³ W 5/3 BETHUNE-COOKMAN 11-0 W 5/5 Arkansas* Arkansas* 5/7 Arkansas* W 5-3 5/11 NORTH FLORIDA W 4-1 5/13 Vanderbilt* 6-5 W 5/14 Vanderbilt* 1-14 5/15 Vanderbilt* W 6-3 (12) 5/17 JACKSONVILLE 5/19 KENTUCKY* W 9-6 5/20 KENTUCKY* 1-14 5/21 KENTUCKY* W 19-3 SEC Tournament (Hoover, Ala.) 5/25 Mississippi State W 5/26 Alabama W 6-0 5/28 Georgia 3-4 3-2 5/28 Georgia W 5/29 Vanderbilt W 5-0 NCAA Gainesville (Fla.) Regional 17-3 6/3 MANHATTAN W 6/4 MIAMI (Fla.) 5-4 W MIAMI (Fla.) 11-4 W NCAA Gainesville (Fla.) Super Regional 11-1 6/10 MISSISSIPPI STATE W 6/11 MISSISSIPPI STATE 3-4 6/12 MISSISSIPPI STATE W 8-6 College World Series (Omaha, Neb.) 6/18 Texas W 8-4 6/20 Vanderbilt W 3-1 6/24 Vanderbilt W 6-4 CWS Championship Finals 1-2 (11) 6/27 South Carolina 6/28 South Carolina 2-5

YEAR-BY-YEAR RESULTS & SCORES/FLORIDA IN THE FINAL POLLS

NCAA C Coach: Coach: 2/17 2/18 2/219 2/22 2/24 2/25 2/25 3/3 3/4 3/6 3/7 3/9 3/10 3/11 3/13 3/18 3/20 3/23 3/24 3/23 3/24 3/23 3/24	World Series ainlesville Super Regional Cham iainesville Regional Champions Kevin O'Sullivan CAL STATE FULLERTON CAL STATE FULLERTON CAL STATE FULLERTON BETHUNE-COOKMAN CENTRAL FLORIDA WILLIAM & MARY WILLIAM & MARY WILLIAM & MARY Miami (Fla.) Miami (Fla.) FLORIDA ATLANTIC FLORIDA GULF COAST FLORIDA GULF COAST FLORIDA STATE VANDERBILT* VANDERBILT* VANDERBILT* VANDERBILT* VANDERBILT* VANDERBILT* SOUTH Carolina* South Carolina* South Carolina* South Carolina* South Carolina*	W W W W W W W W W W W W W W W W W W W	7-5 5-2 5-8 8-6 8-6 4- 4- 5-5 5-1 13-5 8-5 15-2 10-2 5-5 8-7 5-5 5-7 5-7 5-7 5-7 5-7 5-7 5-7 5-7 5
Coach: 2/17 2/18 2/19 2/19 2/29 2/29 2/20 2/25 2/26 2/26 3/2 3/3 3/4 3/6 3/17 3/18 3/10 3/17 3/18 3/20 3/23 3/24 3/23 3/24 3/27	Kevin O'Sullivan CAL STATE FULLERTON CAL STATE FULLERTON CAL STATE FULLERTON BETHUNE-COOKMAN CENTRAL FLORIDA WILLIAM 6 MARY WILLIAM 6 MARY WILLIAM 6 MARY Miami (Fla.) Miami (Fla.) FLORIDA ATLANTIC FLORIDA AGM FLORIDA GULF COAST FLORIDA GULF COAST FLORIDA STATE VANDERBILT* VANDERBILT* VANDERBILT* VANDERBILT* VANDERBILT SAMFORD SOUTH Carolina* South Carolina* South Carolina*	W L W W W W W W W W W W W W W W W W W W	5 5-8 8-6 8-6 8-6 4-4 5 5-3 13-1 13-1 16 15 9 9 8-3 8-3 8-3 8-3 8-3 8-3 8-3 8-3 8-3 8
2/17 2/18 2/19 2/21 2/21 2/21 2/22 2/24 2/25 2/26 3/2 3/3 3/3 3/4 3/6 3/7 3/13 3/13 3/13 3/16 3/17 3/18 3/20 3/22 3/23	CAL STATE FULLERTON CAL STATE FULLERTON CAL STATE FULLERTON CAL STATE FULLERTON BETHUNE-COOKMAN CENTRAL FLORIDA WILLIAM & MARY WILLIAM & MARY WILLIAM & MARY Miami (Fla.) Miami (Fla.) Miami (Fla.) Miami (Fla.) FLORIDA ATLANTIC FLORIDA AGM FLORIDA GULF COAST FLORIDA GULF COAST FLORIDA GULF COAST FLORIDA GULF COAST FLORIDA STATE VANDERBILT* VANDERBILT* VANDERBILT* SAMFORD SOUTH Carolina* South Carolina* South Carolina*	W L W W W W W W W W W W W W W W W W W W	5 5-8 8-6 8-6 8-6 4-4 5 5-3 13-1 13-1 16 15 9 9 8-3 8-3 8-3 8-3 8-3 8-3 8-3 8-3 8-3 8
2/18 2/18 2/19 2/21 2/22 2/24 2/25 2/26 3/2 3/3 3/3 3/3 3/10 3/13 3/13 3/16 3/17 3/18 3/18 3/18 3/19	CAL STATE FULLERTON CAL STATE FULLERTON BETHUNE-COOKMAN CENTRAL FLORIDA WILLIAM & MARY WILLIAM & MARY WILLIAM & MARY Miami (Fla.) Miami (Fla.) FLORIDA ATLANTIC FLORIDA AGM FLORIDA GULF COAST FLORIDA GULF COAST FLORIDA GULF COAST FLORIDA GULF COAST FLORIDA STATE VANDERBILT* VANDERBILT* VANDERBILT* SAMFORD SOUTH CORDINA* SOUTH CAROLINA*	W L W W W W W W W W W W W W W W W W W W	5- 5-6 8-1 4- 5- 5- 7- 13- 8- 16- 15- 4- 8- 3- 9- 10- 5-
2/21 2/22 2/24 2/25 2/26 3/3 3/3 3/4 3/6 3/7 3/10 3/11 3/13 3/13 3/13 3/13 3/13 3/13	BETHUNE-COOKMAN CENTRAL FLORIDA WILLIAM 6 MARY WILLIAM 6 MARY WILLIAM 6 MARY WILLIAM 6 MARY Miami (Fla.) Miami (Fla.) FLORIDA ATLANTIC FLORIDA ATLANTIC FLORIDA GULF COAST FLORIDA GULF COAST FLORIDA GULF COAST FLORIDA GULF COAST FLORIDA STATE VANDERBILT* VANDERBILT* VANDERBILT* VANDERBILT* SAMFORD South Carolina* South Carolina* South Carolina*	W W W W W W W W W W W W W W W W W W W	8-1 8-1 4-4 5-5-5-7-7-1 13-3 8-16-15-4-1 8-3-3-9-100-5-8-8-8-8-1
2/22 2/24 2/25 2/26 3/3 3/3 3/4 3/6 3/7 3/10 3/11 3/13 3/13 3/13 3/13 3/13 3/13 3/13 3/13 3/13 3/13 3/13 3/14 3/16 3/17 3/18 3/17 3/18 3/17 3/18 3/17 3/18 3/17 3/18	CENTRAL FLORIDA WILLIAM 6 MARY WILLIAM 6 MARY WILLIAM 6 MARY WILLIAM 6 MARY Miami (Fla.) Miami (Fla.) Miami (Fla.) FLORIDA ATLANTIC FLORIDA ATLANTIC FLORIDA GULF COAST FLORIDA GULF COAST FLORIDA GULF COAST FLORIDA STATE VANDERBILT* VANDERBILT* VANDERBILT* VANDERBILT* SOUTH Carolina* South Carolina* South Carolina*	W W W W W W W W W W W W W W W W W U W W W U	8-1 4-4 5-5 5-7-7-1 13-8-16-15-15-15-15-15-15-15-15-15-15-15-15-15-
2/24 2/25 2/26 3/2 3/3 3/3 3/3 3/4 3/3 3/10 3/11 3/13 3/13 3/16 3/17 3/18 3/20 3/22 3/23 3/24 3/3 3/3 3/3 3/3 3/3 3/4 3/4 3/	WILLIAM & MARY WILLIAM & MARY WILLIAM & MARY Miami (Fla.)	W W W W W W W W W W W W W W W W U W W U W	4- 5- 5- 7- 13- 8- 16- 15- 4- 8- 3- 9- 10- 5- 8-
2/25 2/26 33/2 33/3 33/4 33/6 33/7 33/10 33/13 33/13 33/18 33/20 33/22 33/23 33/24 33/30	WILLIAM & MARY WILLIAM & MARY Miami (Fla.) Miami (Fla.) Miami (Fla.) FLORIDA ATLANTIC FLORIDA AGULF COAST FLORIDA GULF COAST FLORIDA GULF COAST FLORIDA GULF COAST FLORIDA STATE VANDERBILT* VANDERBILT* VANDERBILT* VANDERBILT* SOUTH Carolina* South Carolina* South Carolina*	W W W W W W W W W W W W W W W W U W W U	5- 5- 7- 13- 8- 16- 15- 4- 8- 3- 9- 10- 5- 8-
2/26 3/2 3/3 3/3 3/4 3/3/6 3/3/7 3/3/10 3/11 3/13 3/13 3/16 3/17 3/18 3/20 3/22 3/23 3/24 3/3/30	WILLIAM & MARY Miami (Fla.) Miami (Fla.) FLORIDA ATLANTIC FLORIDA AGM FLORIDA GULF COAST FLORIDA GULF COAST FLORIDA GULF COAST FLORIDA GULF COAST FLORIDA STATE VANDERBILT* VANDERBILT* VANDERBILT* VANDERORD South Carolina* South Carolina*	W W W W W W W W W W W W W W W U W W U	5- 7- 13- 8- 16- 15- 4- 8- 3- 9- 10- 5- 8-
3/2 3/3 3/4 3/6 3/7 3/10 3/11 3/13 3/13 3/16 3/17 3/18 3/20 3/22 3/23 3/24 3/3/30	Miami (Fla.) Miami (Fla.) Miami (Fla.) Miami (Fla.) FLORIDA ATLANTIC FLORIDA GMF FLORIDA GULF COAST FLORIDA GULF COAST FLORIDA GULF COAST FLORIDA GULF COAST FLORIDA STATE VANDERBILT* VANDERBILT* VANDERBILT* SAMFORD SOUTH Carolina* South Carolina* South Carolina*	W W W W W W W W W W W W W U W W U W W W W W W W	7- 13- 8- 16- 15- 4- 8- 3- 9- 10- 5-
3/3 3/3 3/4 3/6 3/7 3/9 3/10 3/13 3/13 3/16 3/17 3/18 3/20 3/22 3/23 3/24 3/27 3/3/30	Miami (Fla.) Miami (Fla.) FLORIDA ATLANTIC FLORIDA AGM FLORIDA GULF COAST FLORIDA GULF COAST FLORIDA GULF COAST FLORIDA GULF COAST FLORIDA STATE VANDERBILT* VANDERBILT* VANDERBILT* VANDERBILT* SAMFORO South Carolina* South Carolina*	W W W W W W W W W W W W U W W U W W U W W W W W	13- 8- 16- 15- 4- 8- 3- 9- 10- 5-
3/6 3/7 3/9 3/10 3/11 3/13 3/16 3/17 3/18 3/20 3/22 3/23 3/24 3/27 3/30	FLORIDA ATLANTIC FLORIDA AGM FLORIDA GULF COAST FLORIDA GULF COAST FLORIDA GULF COAST FLORIDA STATE VANDERBILT* VANDERBILT* VANDERBILT* VANDERBILT* VANDERORD South Carolina* South Carolina*	W W W W W W W W	16- 15- 4- 8- 3- 9- 10- 5- 8-
3/7 3/9 3/10 3/11 3/13 3/16 3/17 3/18 3/20 3/22 3/23 3/24 3/27 3/30	FLORIDA AGM FLORIDA GULF COAST FLORIDA GULF COAST FLORIDA GULF COAST FLORIDA STATE VANDERBILT* VANDERBILT* VANDERBILT* VANDERBILT* SAMFORD South Carolina* South Carolina* South Carolina*	W W W W W W W	15- 4- 8- 3- 9- 10- 5- 8-
3/9 3/10 3/11 3/13 3/16 3/17 3/18 3/20 3/22 3/23 3/24 3/27 3/30	FLORIDA GULF COAST FLORIDA GULF COAST FLORIDA GULF COAST FLORIDA GULF COAST FLORIDA STATE VANDERBILT* VANDERBILT* VANDERBILT* SAMFORD South Carolina* South Carolina* South Carolina*	W W W W W W W	4- 8- 3- 9- 10- 5-
3/10 3/11 3/13 3/16 3/17 3/18 3/20 3/22 3/23 3/24 3/27 3/30	FLORIDA GULF COAST FLORIDA GULF COAST FLORIDA STATE VANDERBILT* VANDERBILT* VANDERBILT* SAMFORO South Carolina* South Carolina*	W W W W W W	8- 3- 9- 10- 5-
3/11 3/13 3/16 3/17 3/18 3/20 3/22 3/23 3/24 3/27 3/30	FLORIDA GULF COAST FLORIDA STATE VANDERBILT* VANDERBILT* VANDERBILT* SAMFORD South Carolina* South Carolina* South Carolina*	W W W W W	3- 9- 10- 5- 8-
3/13 3/16 3/17 3/18 3/20 3/22 3/23 3/24 3/27 3/30	FLORIDA STATE VANDERBILT* VANDERBILT* VANDERBILT* VANDERBILT* SAMFORD South Carolina* South Carolina* South Carolina*	W W W W	9- 10- 5- 8-
3/16 3/17 3/18 3/20 3/22 3/23 3/24 3/27 3/30	VANDERBILT* VANDERBILT* VANDERBILT* SAMFORD South Carolina* South Carolina* South Carolina*	W W W U	10- 5- 8-
3/17 3/18 3/20 3/22 3/23 3/24 3/27 3/30	VANDERBILT* VANDERBILT* SAMFORD South Carolina* South Carolina* South Carolina*	W W W	5- 8-
3/18 3/20 3/22 3/23 3/24 3/27 3/30	VANDERBILT* SAMFORD South Carolina* South Carolina* South Carolina*	W W L	8-
3/20 3/22 3/23 3/24 3/27 3/30	South Carolina* South Carolina* South Carolina*	L	г.
3/22 3/23 3/24 3/27 3/30	South Carolina* South Carolina*		5-
3/24 3/27 3/30	South Carolina*	4 ***	3-
3/27 3/30		W	8-
3/30		W	5-4
	Florida State (Jacksonville)	W	4-
2/21	Ole Miss*	L	0-3
3/31	Ole Miss*	W	9-
4/1	Ole Miss*	L	6-
4/3	North Florida LOUISIANA STATE*	L	5-1
4/5 4/6	LOUISIANA STATE*	L W	6- 7-l
4/7	LOUISIANA STATE*	L	7-1
4/10	Florida State	W	6-
4/13	Tennessee*	W	3-
4/14	Tennessee*	L	4-!
4/15	Tennessee*	W	8-
4/17	GEORGIA SOUTHERN	W	8-
4/20	GEORGIA*	W	3-2 (16
4/21	GEORGIA*	L	3-
4/22	GEORGIA*	W	6-
4/24	SOUTH FLORIDA	L W	3-!
4/25 4/27	BETHUNE-COOKMAN ARKANSAS*	W	10- 3-:
4/28	ARKANSAS*	L	1-!
4/29	ARKANSAS*	Ĺ	1-3 (10
5/3	Kentucky*	W	5-3
5/4	Kentucky*	W	5-
5/5	Kentucky*	L	1-3
5/8	NORTH FLORIDA	W	4-3 (11
5/11	MISSISSIPPI STATE*	W	4-
5/12	MISSISSIPPI STATE*	L	0-
5/13	MISSISSIPPI STATE*	W	2-
5/15	Samford	L	7-1
5/17	Auburn*	W	6-1
5/18	Auburn*	W	10-
5/19 SEC To:	Auburn*	L	4-!
SEL 101 5/22	urnament (Hoover, Ala.) Auburn	W	6-
5/24	Vanderbilt	L	1-7
5/25	South Carolina	W	7-:
5/26	Vanderbilt	L	6-1
	iainesville (Fla.) Regional		
6/1	BETHUNE-COOKMAN	W	4-1
6/2	GEORGIA TECH	W	6-
6/3	GEORGIA TECH	W	15-
	iainesville (Fla.) Super Regiona		
6/9	NC STATE	W	7-
6/10	NC STATE	W	9-8 (10)
	World Series (Omaha, Neb.)	1	٦.
6/16 6/18	South Carolina Kent State	L L	3-7 4-9

	Bloomington (Ind.) Regional		
	Kevin O'Sullivan		3-
2/15 2/16	DUKE DUKE	L W	4-
2/17	DUKE	W	16-
2/19	Central Florida	W	5-
2/20	GEORGIA SOUTHERN	L	7-8 (12
2/22	FLORIDA GULF COAST	L	2-8
2/23	FLORIDA GULF COAST	L	3-
2/24	FLORIDA GULF COAST	L	4-7 (11
2/26	NORTH FLORIDA	L	6-7 (10
3/1	MIAMI (Fla.)	L	2-
3/2	MIAMI (Fla.)	W	6-
3/3	MIAMI (Fla.)	W	6- 8-
3/5	Jacksonville	W	
3/6 3/8	JACKSONVILLE INDIANA	L	7- 1-
3/9	INDIANA	W	6-
3/10	INDIANA	L	4-
3/12	FLORIDA STATE		1
3/15	KENTUCKY*	W	4-
3/16	KENTUCKY*	L	5-1
3/17	KENTUCKY*	L	2-
3/19	NORTH FLORIDA	W	9-
3/22	Vanderbilt*	W	7-
3/23	Vanderbilt*	L	1-
3/24	Vanderbilt*	L	4-5 (7
3/26	Florida State (Jacksonville)	L	1-
3/29	OLE MISS*	L	3-4 (11
3/30	OLE MISS*	W	7-1
3/31	OLE MISS*	W	4-
4/2 4/5	CENTRAL FLORIDA Mississippi State*	L	5- 3-
4/6	Mississippi State*	L	0-
4/7	Mississippi State*	W	8-
4/9	Florida State	W	4-
4/11	SOUTH CAROLINA*	W	3-
4/12	SOUTH CAROLINA*	W	4-
4/13	SOUTH CAROLINA*	W	14-
4/16	Florida Gulf Coast (Fort Myers)	W	5-
4/19	Missouri*	W	8-
4/20	Missouri*	W	4-3 (15
4/21	Missouri*	L	2-1
4/23	SOUTH FLORIDA	W	12-
4/26	TENNESSEE*	W	7-
4/27	TENNESSEE*	W	3-2 (10
4/28	TENNESSEE*	<u> </u>	2- 2-
5/2 5/3	Louisiana State* Louisiana State*	L	0-
5/4	Louisiana State*	L	6-1
5/6	FLORIDA A&M	W	22-
5/7	FLORIDA ATLANTIC	W	7-
5/10	AUBURN*	L.	4-
5/11	AUBURN*	W	5
5/12	AUBURN*	L	1
5/16	Georgia*	W	4-
5/17	Georgia*	L	1-
5/18	Georgia*	L	2-
	urnament (Hoover, Ala.)		
5/21	Texas A&M	L	3-1
	Bloomington (Ind.) Regional		
<u>5/31</u> 6/1	Austin Peay	L	3
	Valparaiso	L	4-

AST)	
L	3-4
W	4-2
W	16-5
W	5-3
L I	7-8 (12)
L	2-8
L	3-8 4-7 (11)
L	6-7 (10)
L	2-3
W	6-A
W	6-4 6-3
W	8-5
W	7-6
L	1-4
W	6-4
L	4-7
L	1-4
W	4-1
L	5-11
L	2-6
W	9-4
W	7-1
L	1-6
L	4-5 (7)
L	1-2
Ĺ	3-4 (11)
W	7-0
W	4-0
W	5-3
L	3-7
Ĺ	0-2
W	8-3
W	4-3
W	3-2
W	4-3
W	14-5
W	5-3
W	8-6
	4-3 (15)
L	2-8
W	12-1
W	7-2
W	3-2 (10)
L	2-4
L	2-3
L	0-5
L	6-18
W	22-1
W	7-1 4-7
L	
W	5-4
L	1-4
W	4-2
L	1-3
L	2-9
L	3-6
L	3-4

1998 2000

2002 2004

2005

2009 2010

2011

2012

2014

2015

2016

2017 *Since 1981

	IN THE FINAL DA
FLUKIUA Year	IN THE FINAL PO COLLEGIATE BASEBALL*
1962	
1963	13th 24th
1967	
1968	27th
1977	
1979	19th
1981	15th
1984	28th
1985	
1988	6th
1991	4th
1992	4111 16th
1994	21st
1996	3rd
1997	20th
1998	7th
2000	
2002	20th
2004	18th
2005	2nd
2009	13th
2010	8th
2011	2nd
2012	7th
2014	24th
2015	3rd
2016	7th
2017	1st
*Since 1959	
YEAR	BASEBALL AMERICA*
1981	13th
1984	12th
1985	15th
1988	7th
1989	21st
1991	3rd
1992	16th
1996	3rd
1997	16th

YEAR	USA TODAY/ESPN*
1992	13th
1994	23rd
1996	3rd
1997	18th
1998	7th
2000	21st
2002	15th
2004	16th
2005	2nd
2009	13th
2010	8th
2011	2nd
2012	6th
2014	24th
2015	3rd
2016	5th
2017	1st

YEAR	NCBWA*
2002	21st
2004	16th
2005	2nd
2009	14th
2010	8th
2011	2nd
2012	6th
2014	25th
2015	3rd
2016	6th
2017	1st

YEAR	D1 BASEBALL*
2015	3rd
2016	6th
2017	1st
*Since 2015	

GATORS AT NO. 1

Entering 2018, Florida has been ranked No. 1146 times by six different polls. Here's an overview of the Gators when they've been on top of the polls:

<u> 24tn</u>		
3rd	POLL	DATES (# POLLS)
7th	Baseball Am	erica 2/24 & 3/2/92 (2)
1st		4/29 & 5/6/96 (2)
		1/27, 2/21, 2/28, 3/7, 3/14, 3/21 & 5/30/11 (7)
		1/24, 2/20, 2/27, 3/5, 3/12,
ICA*		3/19, 3/26, 4/2, 5/28/12 (9)
13th		Pre, 2/22, 2/29, 3/7, 3/14,
12th		3/21, 4/1, 4/25, 5/2, 5/9, 5/16 (11)
15th		Final 2017 (1)
7th	Collegiate B	oseball One week period in 1962
21st		2/20/89 (1)
3rd		2/6, 2/13, 2/20/06 (3)
16th		2/21, 2/28, 3/7, 3/14,
3rd		3/21, 5/30, 6/7, 6/13/11 (8)
16th		12/19, 2/20, 2/27, 3/5,
5th		3/12, 3/19, 3/26, 6/11/12 (8)
20th		Pre, 2/22, 2/29, 3/7, 3/14,
15th		3/21, 3/28, 4/1, 4/25, 5/2, 5/9, 5/16, 5/23 (13)
16th		Final 2017 (1)
2nd	D1 Baseball	3/9 & 3/16/15 (2)
12th		Pre, 2/22, 2/29, 3/7, 3/14,
7th		3/21, 4/1, 4/25, 5/2, 5/9, 5/16, (11)
2nd		Final 2017 (1)
3rd	NCBWA	2/6, 2/13, 2/20/06 (3)

18th

3rd

5th

1st

4/2, 4/16, 5/28, 6/5, 6/11/12 (12) Pre, 2/22, 2/29, 3/7, 3/14, 3/21, 4/1, 4/18, 4/25, 5/2, 5/9, 5/16 (12) Final 2017 (1) Pre, 2/22, 2/29, 3/7, 3/14, Perfect Game/Rawlings

2/28, 3/7, 3/21/11 (3)

1/27, 2/20, 2/27, 3/5, 3/12, 3/19, 3/26,

3/21, 3/28, 4/1, 4/25, 5/2, 5/9, 5/16 (12) Final 2017 (1) Sporting News 2/28, 3/7, 3/14, 3/21/11 (4) USA Today/ESPN 1/26, 2/20, 3/5, 3/12, 3/19, 3/26, 4/2, 4/16, 5/28/12 (9) Pre, 2/22, 2/29, 3/7, 3/14,

3/21, 4/1, 4/25, 5/2, 5/9, 5/16, 5/23 (12) Final 2017 (1)

NCAA G	(40-23) (21-9 SEC, 1ST E ainesville Regional	771/	
SEC Cha SEC Eas	mpions tern Division Champions		
	(evin O'Sullivan		
2/14	MARYLAND	W	4-(
2/15	MARYLAND MARYLAND	L	7-9
2/16 2/18	CENTRAL FLORIDA	W	8-5 (8 5-
2/10	NORTH FLORIDA	W	8-
2/21	Miami (Fla.)	L	4-1
2/22	Miami (Fla.)	Ĺ	2-
2/23	Miami (Fla.)	W	6-4
2/27	FLORIDA GULF COAST	L	1-:
2/28	ILLINOIS	L	0-1
3/1	FLORIDA GULF COAST	W	4-(
3/2	ILLINOIS	L	1-1
3/4	Southern Miss (Pensacola)	W	4-
3/7	CONNECTICUT	W	1-0 (11
3/8	CONNECTICUT	W	2-1 (10
3/9	CONNECTICUT	W	6-5 (10
3/12	IILLINOIS STATE	W	13-
3/14	ARKANSAS*	W	2-
3/15	ARKANSAS*	W	1-1
3/16	ARKANSAS*	L	3-
3/18	FLORIDA STATE	W	3-
3/21	Texas A&M*	W	5-3 (11
3/22	Texas AGM*		4-
3/23	Texas A&M*	L W	3-4 (11 4-
3/25 3/29	Florida State (Jacksonville) LOUISIANA STATE*	W	2-
3/29	LOUISIANA STATE*	W	6-
3/30	LOUISIANA STATE*	W	11-
4/1	FLORIDA ATLANTIC	L	4-5 (11
4/4	Kentucky*	Ĺ	1-1
4/5	Kentucky*	W	11-10
4/6	Kentucky*	L	8-9
4/8	Florida State	W	8-1
4/11	South Carolina*	L	1
4/12	South Carolina*	W	4-3 (13
4/13	South Carolina*	W	6-
4/15	Florida Gulf Coast (Fort Myers)	W	7-
4/19	GEORGIA*	W	3-
4/19	GEORGIA*	W	8-
4/20	GEORGIA*	W	10-
4/22	JACKSONVILLE	L	1-
4/23	FLORIDA A&M	L	3
4/25	MISSOURI*	W	7-
4/26	MISSOURI*	W	5-1
4/27	MISSOURI*	W	6-5 (10
5/2	Alabama*	W	7-
5/3	Alabama*	W	4-
5/4	Alabama*	W L	13- 2-
5/6	MERCER VANDERBILT*	W	1-
5/8 5/9	VANDERBILT*	L	0-
5/10	VANDERBILT*	Ĺ	2-1
5/13	SOUTH FLORIDA	W	8-
5/15	Tennessee*	W	6-5 (11
5/16	Tennessee*	W	4-
5/17	Tennessee*	L	5-
	rnament (Hoover, Ala.)		
5/21	Kentucky	L	2
5/22	South Carolina	W	7-
5/23	Mississippi State	W	5-
5/24	Kentucky	W	6-
5/25	Louisiana State	L	0-
	ainesville (Fla.) Regional		
5/30	COLLEGE OF CHARLESTON	L	2-
5/31	NORTH CAROLINA	L	2-!

College World Series	
NCAA Gainesville Regional Champions	
SEC Tournament Champions Coach: Kevin O'Sullivan	
2/13	
2/14	
2/15	9
2/18	22· 6
2/20 MIAMI (Fla.) W	13-
2/22 MIAMI (Fla.) W 2/24 Florida Atlantic (Pensacola) W 2/27 STONY BROOK W 2/28 STONY BROOK W 3/1 STONY BROOK W 3/1 STONY BROOK W 3/3 CENTRAL FLORIDA W 3/4 CENTRAL FLORIDA W 3/6 MAINE W 3/7 MAINE W 3/10 FAIRFIELD W 3/11 FAIRFIELD W 3/12 TENESSEE* W 3/12 TENESSE* W	4-
	2
2/27 STONY BROOK W 2/28 STONY BROOK W 3/1 CENTRAL FLORIDA W 3/6 MAINE W 3/7 MAINE W 3/7 MAINE W 3/7 MAINE W 3/7 MAINE W 3/10 FAIRFIELD W 3/11 FAIRFIELD W 3/11 FAIRFIELD W 3/13 TENNESSEE* U 3/13 TENNESSEE* W 3/15 TENNESSEE* W 3/15 TENNESSEE* W 3/17 FLORIDA STATE W 3/20 Ole Miss* L 3/21 Ole Miss* U 3/21 Ole Miss* U 3/21 Ole Miss* W 3/24 Stetson W 3/24 Stetson W 3/27 ALABAMA* U 3/27 ALABAMA* W 3/31 Florida State (Jacksonville) L 4/3 Missouri* U 4/4 Missouri* U 4/5 Missouri* U 4/1 Missouri* U 4/1 Missouri* U 4/11 SOUTH CAROLINA* W 4/11 SOUTH CAROLINA* W 4/11 SOUTH CAROLINA* W 4/12 SOUTH CAROLINA* W 4/12 SOUTH CAROLINA* W 4/12 Mississippi State* W 4/12 Mississippi State* W 4/25 KENTUCKY* U 4/25 KENTUCKY* U 4/25 KENTUCKY* U 4/26 KENTUCKY* U 4/27 MISSISIPI STATE* W 4/28 KENTUCKY* U 4/29 MISSISIPI STATE* W 4/21 MISSISIPI STATE* W 4/22 MISSISIPI STATE* W 4/23 MISSISIPI STATE* W 4/24 MISSISIPI STATE* W 4/25 KENTUCKY* U 4/26 KENTUCKY*	2
2/28 STONY BROOK W 3/1 STONY BROOK W 3/1 STONY BROOK W 3/1 STONY BROOK W 3/2 CENTRAL FLORIDA W 3/3 CENTRAL FLORIDA W 3/6 MAINE W 3/7 MAINE W 3/7 MAINE W 3/8 MAINE W 3/10 FAIRFIELD W 3/11 FAIRFIELD W 3/11 FAIRFIELD W 3/12 TENNESSEE* L 3/14 TENNESSEE* W 3/15 TENNESSEE* W 3/17 FLORIDA STATE W 3/19 TENNESSEE* W 3/17 FLORIDA STATE W 3/20 Ole Miss* L 3/21 Ole Miss* L 3/21 Ole Miss* U 3/21 Ole Miss* W 3/21 ALABAMA* L 3/27 ALABAMA* W 3/27 ALABAMA* W 3/28 ALABAMA* W 3/31 Florida State (Jacksonville) L 4/3 Missouri* L 4/4 Missouri* L 4/7 STETSON W 4/10 SOUTH CAROLINA* W 4/11 SOUTH CAROLINA* W 4/12 SOUTH CAROLINA* W 4/12 SOUTH CAROLINA* W 4/12 SOUTH CAROLINA* W 4/13 Mississippi State* W 4/19 Mississippi State* W 4/24 KENTUCKY* L 4/25 KENTUCKY* L 4/26 KENTUCKY* L 4/27	10- 1-
3/1 STONY BROOK W 3/3 Central Florida L 3/4 CENTRAL FLORIDA W 3/6 MAINE W 3/7 MAINE W 3/8 MAINE W 3/8 MAINE W 3/10 FAIRFIELD W 3/10 FAIRFIELD W 3/11 FAIRFIELD W 3/13 TENNESSEE* L 3/14 TENNESSEE* W 3/15 TENNESSEE* W 3/16 TORIDA STATE W 3/20 Ole Miss* L 3/21 Ole Miss* L 3/21 Ole Miss* W 3/22 ALABAMA* U 3/21 ALABAMA* W 3/27 ALABAMA* W 3/28 ALABAMA* W 3/28 ALABAMA* W 3/28 ALABAMA* W 4/6 Missouri* L 4/5 Missouri* L 4/5 Missouri* L 4/6 Missouri* L 4/10 SOUTH CAROLINA* W 4/10 SOUTH CAROLINA* W 4/11 Florida State L 4/17 Mississippi State* W 4/18 Mississippi State* W 4/19 Mississippi State* W 4/10 KENTUCKY* L 4/26 KENTUCKY* L 4/27 Vanderbilt* W 5/16 AUBURN* W 5/17 Vanderbilt* W 5/16 AUBURN* W 5/16 AUBURN* W 5/17 Arkansas L 5/18 LOUIDAAGM W 5/22 Arkansas L 5/21 Auburn W 5/22 Arkansas W 5/24 Vanderbilt W MAA Cainesville (Fla.) Regional 5/29 FLORIDAAGM W	14-
3/4	6
3/6 MAINE W 3/7 MAINE W 3/8 MAINE W 3/8 MAINE W 3/8 MAINE W 3/10 FAIRFIELD W 3/11 FAIRFIELD W 3/11 FAIRFIELD W 3/11 FAIRFIELD W 3/13 TENNESSEE* L 3/14 TENNESSEE* W 3/17 FLORIDA STATE W 3/17 FLORIDA STATE W 3/18 OILE MISS* L 3/21 OLE MISS* L 3/21 OLE MISS* W 3/22 ALABAMA* W 3/21 ALABAMA* W 3/27 ALABAMA* W 3/28 ALABAMA* W 3/37 FLORIDA STATE (Jacksonville) L 4/3 MISSOURI* W 4/4 MISSOURI* L 4/5 MISSOURI* W 4/10 SOUTH CAROLINA* W 4/10 SOUTH CAROLINA* W 4/11 SOUTH CAROLINA* W 4/11 SOUTH CAROLINA* W 4/11 SOUTH CAROLINA* W 4/12 SOUTH CAROLINA* W 4/12 SOUTH CAROLINA* W 4/12 MISSISSIPPI STATE* W 4/18 MISSISSIPPI STATE* W 4/19 MISSISSIPPI STATE* W 4/19 MISSISSIPPI STATE* W 4/19 MISSISSIPPI STATE* W 4/24 KENTUCKY* L 4/25 KENTUCKY* L 4/26 KENTUCKY* L 5/16 Georgia* W 5/17 Vanderbilt* W 5/16 AUBURN* W 5/17 Vanderbilt* W 5/16 AUBURN* W 5/17 Vanderbilt* W 5/16 AUBURN* W 5/17 Vanderbilt* W 5/18 AUBURN* W 5/19 FLORIDA AGM W 5/22 Arkansas L 5/24 Vanderbilt W MCAA Cainesville (Fla.) Regional 5/29 FLORIDA AGM W 5/20 FLORIDA AGM W 5/21 AUBURN* W 5/22 Arkansas W 5/23 LOUISIANASM M W 5/24 Vanderbilt W MCAA Cainesville (Fla.) Regional 5/29 FLORIDA AGM	3-
3/7 MAINE W 3/8 MAINE W 3/10 FAIRFIELD W 3/10 FAIRFIELD W 3/10 FAIRFIELD W 3/13 TENNESSEE* L 3/14 TENNESSEE* W 3/15 TENNESSEE* W 3/15 TENNESSE* W 3/16 TORIDA STATE W 3/20 Ole Miss* L 3/21 Ole Miss* L 3/21 Ole Miss* W 3/22 ALABAMA* W 3/23 ALABAMA* W 3/24 Stetson W 3/27 ALABAMA* W 3/28 ALABAMA* W 3/28 ALABAMA* W 3/28 STETSON W 4/10 SOUTH CAROLINA* W 4/11 SOUTH CAROLINA* W 4/10 SOUTH CAROLINA* W 4/10 SOUTH CAROLINA* W 4/11 Florida State L 4/17 Mississippi State* W 4/18 Mississippi State* W 4/19 Mississippi State* W 4/10 Mississippi Mis	10-
3/18	5- 6
3/10	5-
3/13 TENNESSEE* L	8-
3/14 TENNESSEE* W 3/15 TENNESSEE* W 3/17 FLORIDA STATE W 3/17 FLORIDA STATE W 3/10 Ole Miss* L 3/21 Ole Miss* L 3/21 Ole Miss* L 3/21 Ole Miss* W 3/22 ALABAMA* L 3/27 ALABAMA* W 3/28 ALABAMA* W 3/29 Missouri* W 4/4 Missouri* U 4/5 Missouri* U 4/6 Missouri* U 4/7 STETSON W 4/10 SOUTH CAROLINA* W 4/11 SOUTH CAROLINA* W 4/12 SOUTH CAROLINA* W 4/13 Mississippi State* W 4/14 Florida State L 4/17 Mississippi State* W 4/18 Mississippi State* W 4/21 BETHUNE-COOKMAN W 4/21 BETHUNE-COOKMAN W 4/21 BETHUNE-COOKMAN W 4/21 Georgia* U 5/1 Georgia* U 5/1 Georgia* U 5/1 Georgia* W 5/1 Georgia* W 5/1 Vanderbilt* W 5/1 AUBURN* W 5/14 AUBURN* U 5/15 AUBURN* W 5/16 AUBURN* W 5/12 Arkansas U 5/24 Vanderbilt W KAA Cainesville (Fla.) Regional 5/29 FLORIDA AGM W	6
3/15 TENNESSEE* W 3/17 FLORIDA STATE W 3/17 FLORIDA STATE W 3/20 Ole Miss* L 3/21 Ole Miss* L 3/21 Ole Miss* W 3/24 Stetson W 3/27 ALABAMA* L 3/27 ALABAMA* W 3/28 ALABAMA* W 3/27 ALABAMA* W 3/28 ALABAMA* W 3/29 Missouri* L 4/17 Missouri* L 4/17 Missouri* U 4/11 SOUTH CAROLINA* W 4/11 SOUTH CAROLINA* W 4/11 SOUTH CAROLINA* W 4/11 SOUTH CAROLINA* W 4/11 Mississippi State* W 4/21 Mississippi State* W 4/21 Mississippi State* W 4/21 Mississippi State* W 4/21 Mississippi State* W 4/22 Mississippi State* W 4/25 KENTUCKY* L 4/25 KENTUCKY* L 4/25 KENTUCKY* U 5/3 Georgia* W 5/5 SOUTH FLORIDA W 5/16 AUBURN* L 5/16 AUBURN* L 5/16 AUBURN* W 5/24 Avanderbilt* W	3-
3/17	8-
3/20	9- 14-
3/21 Ole Miss* L	1-
3/24	2-
3/27 ALABAMA* L 3/27 ALABAMA* W 3/28 ALABAMA* W 4/28 Missouri* L 4/3 Missouri* L 4/5 Missouri* L 4/7 STETSON W 4/10 SOUTH CAROLINA* W 4/10 SOUTH CAROLINA* W 4/11 SOUTH CAROLINA* W 4/12 SOUTH CAROLINA* W 4/14 Florida State L 4/17 Mississippi State* W 4/18 Mississippi State* W 4/19 Mississippi State* W 4/19 Mississippi State* W 4/21 BETHUNE-COOKMAN W 4/24 KENTUCKY* L 4/25 KENTUCKY* L 4/26 KENTUCKY* U 5/10 Georgia* W 5/11 Georgia* U 5/12 Georgia* W 5/13 Georgia* W 5/14 AUBURN* U 5/15 AUBURN* U 5/16 AUBURN* U 5/16 AUBURN* W 5/16 AUBURN* W 5/16 AUBURN* W 5/17 ARABORAN W 5/18 AUBURN* W 5/19 ARABORAN W 5/20 Arkansas U 5/21 Auburn W 5/22 Arkansas W 5/23 FLORIDA AGM W 5/24 Vanderbilt W 6/24 Vanderbilt W 6/24 Vanderbilt W 6/24 Vanderbilt W 6/27 FLORIDA AGM W 6/29 FLORIDA AGM W	8-
3/27 ALABAMA* W 3/28 ALABAMA* W 3/28 ALABAMA* W 3/31 Florida State (Jacksonville) L U U U U U U U U U	9.
3/28 ALABAMA* W 3/31 Florida State (Jacksonville) L 4/3 Missouri* W 4/4 Missouri* L 4/5 Missouri* L 4/7 STETSON W 4/10 SOUTH CAROLINA* W 4/11 SOUTH CAROLINA* W 4/11 SOUTH CAROLINA* W 4/11 Florida State L 4/17 Mississippi State* W 4/18 Mississippi State* W 4/18 Mississippi State* W 4/21 BETHUNE-COOKMAN W 4/21 BETHUNE-COOKMAN W 4/22 KENTUCKY* L 4/25 KENTUCKY* U 5/1 Georgia* U 5/2 Georgia* W 5/3 Georgia* W 5/3 Georgia* W 5/1 Georgia* U 5/3 Georgia* W 5/1 Georgia* U 5/1 Georgia* U 5/1 Georgia* U 5/1 Georgia* U 5/1 Georgia* W 5/2 Anderbilt* W 5/1 AUBURN* U 5/14 AUBURN* U 5/15 AUBURN* U 5/16 AUBURN* W 5/16 AUBURN* W 5/17 AUBURN* W 5/18 AUBURN* W 5/18 AUBURN* W 5/22 Arkansas L 5/23 Louisiana State W 5/24 Vanderbilt W MAA Gainesville (Fla.) Regional 5/29 FLORIDA AGM	9-12 (10
3/31 Florida State (Jacksonville) L 4/3 Missouri* W 4/4 Missouri* L 4/5 Missouri* L 4/7 STETSON W 4/10 SOUTH CAROLINA* W 4/11 SOUTH CAROLINA* W 4/12 SOUTH CAROLINA* W 4/13 Florida State L 4/17 Mississippi State* W 4/18 Mississippi State* W 4/18 Mississippi State* W 4/21 BETHUNE-COOKMAN W 4/21 BETHUNE-COOKMAN W 4/22 KENTUCKY* L 4/25 KENTUCKY* L 4/26 KENTUCKY* W 5/1 Georgia* U 5/2 Georgia* W 5/3 Georgia* W 5/1 Georgia* U 5/1 Vanderbilt* W 5/1 Vanderbilt* W 5/1 Vanderbilt* W 5/1 AUBURN* L 5/14 AUBURN* U 5/15 AUBURN* W 5/16 AUBURN* W 5/17 AUBURN* W 5/20 Arkansas L 5/21 Auburn W 5/22 Arkansas W 5/23 Louisiana State W 5/24 Vanderbilt W 5/24 Vanderbilt W 5/27 FLORIDA AGM W 5/27 Vanderbilt W 5/24 Vanderbilt W 5/24 Vanderbilt W 5/27 AUBURN* W 5/28 FLORIDA AGM W 5/29 FLORIDA AGM W	7-
4/3 Missouri* W 4/4 Missouri* L 4/5 Missouri* L 4/5 Missouri* L 4/7 STETSON W 4/10 SOUTH CAROLINA* W 4/11 SOUTH CAROLINA* W 4/12 SOUTH CAROLINA* W 4/14 Florida State L 4/17 Mississippi State* W 4/18 Mississippi State* W 4/19 Mississippi State* W 4/21 BETHUNE-COOKMAN W 4/22 KENTUCKY* L 4/25 KENTUCKY* L 4/26 KENTUCKY* W 5/1 Georgia* L 5/1 Georgia* W 5/3 Georgia* W 5/5 SOUTH-FLORIDA W 5/5 SOUTH-FLORIDA W 5/10 Auderbilt* W 5/14 AUBURN* W </td <td>3-</td>	3-
4/4 Missouri* L	5
4/7 STETSON W 4/10 SOUTH CAROLINA* W 4/11 SOUTH CAROLINA* W 4/12 SOUTH CAROLINA* W 4/14 Florida State L 4/17 Mississippi State* W 4/18 Mississippi State* W 4/19 Mississippi State* W 4/21 BETHUNE-COOKMAN W 4/21 BETHUNE-COOKMAN W 4/25 KENTUCKY* L 4/26 KENTUCKY* W 5/1 Georgia* L 5/2 Georgia* W 5/3 Georgia* W 5/3 SOUTH FLORIDA W 5/7 Vanderbilt* W 5/7 Vanderbilt* W 5/14 AUBURN* L 5/15 AUBURN* W 5/16 AUBURN* W 5/16 AUBURN* W 5/20 Arkansas L <	1-1
A/10 SOUTH CAROLINA* W	3-
A/11 SOUTH CAROLINA* W	22
A/12 SOUTH CAROLINA* W A/14 Florida State L A/17 Mississippi State* W A/18 Mississippi State* W A/18 Mississippi State* W A/19 Mississippi State* W A/19 Mississippi State* W A/21 BETHUNE-COOKMAN W A/22 KENTUCKY* L A/25 KENTUCKY* U A/25 KENTUCKY* W S/1 Georgia* L S/2 Georgia* W S/3 Georgia* W S/10 Vanderbilt* W S/15 SOUTH FLORIDA W S/15 AUBURN* L S/16 AUBURN* L S/16 AUBURN* W SEC Tournament (Hoover, Ala.) S/20 Arkansas L S/21 Auburn W S/22 Arkansas W S/23 Louisiana State W S/24 Vanderbilt W MAA Gainesville (Fla.) Regional S/29 FLORIDA AGM W	14-
	12- 12-
4/17 Mississippi State* W	3-4 (1)
4/19 Mississippi State* W 4/19 BETHUNE-COOKMAN W 4/24 KENTUCKY* L 4/25 KENTUCKY* L 4/26 KENTUCKY* W 5/1 Georgia* L 5/2 Georgia* W 5/3 Georgia* W 5/3 Georgia* W 5/5 SOUTH FLORIDA W 5/7 Vanderbilt* U 5/8 Vanderbilt* W 5/9 Vanderbilt* W 5/15 AUBURN* L 5/15 AUBURN* W 5/16 AUBURN* W 5/16 AUBURN* W 5/20 Arkansas L 5/21 Auburn W 5/22 Arkansas W 5/23 Louisiana State W KAAA Gainesville (Fla.) Regional 5/29 FLORIDA AGM W	6-
4/21 BETHUNE-COOKMAN W 4/21 KENTUCKY* L 4/25 KENTUCKY* L 4/26 KENTUCKY* W 5/1 Georgia* L 5/2 Georgia* W 5/3 Georgia* W 5/3 Georgia* W 5/5 SOUTH FLORIDA W 5/7 Vanderbilt* U 5/8 Vanderbilt* W 5/9 Vanderbilt* W 5/10 AUBURN* U 5/16 AUBURN* W 5/16 AUBURN* W 5/16 AUBURN* W 5/20 Arkansas L 5/21 Auburn W 5/22 Arkansas W 5/23 Louisiana State W 5/24 Vanderbilt W MCAA Cainesville (Fla.) Regional 5/29 FLORIDA AGM W	2
## A/24 KENTUCKY* L ## L #	10-
4/25 KENTUCKY* L 4/26 KENTUCKY* W 5/1 Georgia* L 5/2 Georgia* W 5/3 Georgia* W 5/5 SOUTH FLORIDA W 5/6 Vanderbilt* L 5/8 Vanderbilt* W 5/9 Vanderbilt* W 5/14 AUBURN* L 5/15 AUBURN* W 5/16 AUBURN* W 5/16 AUBURN* W 5/16 AUBURN* W 5/16 AUBURN* W 5/20 Arkansas L 5/21 Auburn W 5/22 Arkansas W 5/23 Louisiana State W 5/24 Vanderbilt W MCAA Cainesville (Fla.) Regional 5/29 FLORIDA AGM W	2
4/26 KENTUCKY* W 5/1 Georgia* L 5/2 Georgia* W 5/3 Georgia* W 5/5 SOUTHFLORIDA W 5/7 Vanderbilt* L 5/8 Vanderbilt* W 5/9 Vanderbilt* W 5/14 AUBURN* L 5/15 AUBURN* W 5/15 AUBURN* W 5/16 AUBURN* W 5/20 Arkansas L 5/21 Auburn W 5/22 Arkansas L 5/21 Auburn W 5/22 Arkansas W 5/24 Vanderbilt W MCAA Cainesville (Fla.) Regional W	0·
5/1 Georgia* L	10
5/2 Georgia* W 5/3 Georgia* W 5/5 SOUTHFLORIDA W 5/7 Vanderbilt* L 5/8 Vanderbilt* W 5/9 Vanderbilt* W 5/14 AUBURN* L 5/15 AUBURN* W 5/16 AUBURN* W SEC Tournament (Hoover, Ala.) S/20 5/20 Arkansas L 5/21 Auburn W 5/22 Arkansas W 5/23 Louisiana State W 5/24 Vanderbilt W MCAA Cainesville (Fla.) Regional S/29 FLORIDA AGM W	1-
5/5 SOUTH FLORIDA W 5/7 Vanderbilt* L 5/8 Vanderbilt* W 5/9 Vanderbilt* W 5/14 AUBURN* L 5/15 AUBURN* W SEE Tournament (Hoover, Ala.) S/20 Arkansas L 5/21 Auburn W 5/22 Arkansas W 5/23 Louisiana State W 5/24 Vanderbilt W MCAA Cainesville (Fla.) Regional S/29 FLORIDA AGM W	3-
5/7 Vanderbilt* L 5/8 Vanderbilt* W 5/9 Vanderbilt* W 5/19 Vanderbilt* W 5/14 AUBURN* L 5/15 AUBURN* W 5/16 AUBURN* W SEC Tournament (Hoover, Ala.) 5/20 Arkansas L 5/21 Auburn W 5/22 Arkansas W 5/23 Louisiana State W 5/24 Vanderbilt W MCAA Cainesville (Fla.) Regional 5/29 FLORIDA AGM W	7-
5/8 Vanderbilt* W 5/9 Vanderbilt* W 5/14 AUBURN* L 5/15 AUBURN* W 5/16 AUBURN* W SEC Tournament (Hoover, Ala.) L 5/20 Arkansas L 5/21 Auburn W 5/22 Arkansas W 5/23 Louisiana State W 5/24 Vanderbilt W MCAA Cainesville (Fla.) Regional FLORIDA AGM W	5
5/9 Vanderbilt* W 5/14 AUBURN* L 5/15 AUBURN* W 5/16 AUBURN* W SEC Tournament (Hoover, Ala.) 5/20 Arkansas L 5/21 Auburn W 5/22 Arkansas W 5/23 Louisiana State W 5/24 Vanderbilt W NCAA Gainesville (Fla.) Regional S/29 FLORIDA AGM W	<u>0</u> .
5/14 AUBURN* L 5/15 AUBURN* W 5/16 AUBURN* W 5/20 Arkansas L 5/21 Auburn W 5/22 Arkansas W 5/23 Louisiana State W 5/24 Vanderbilt W MCAA Calmesville (Fla.) Regional W 5/29 FLORIDA AGM W	9-7 (10
5/15 AUBURN* W 5/16 AUBURN* W SEE Tournament (Hoover, Ala.) S/20 Arkansas L 5/21 Auburn W 5/22 Arkansas W 5/23 Louisiana State W 5/24 Vanderbilt W NCAA Cainesville (Fla.) Regional S/29 FLORIDA AGM W	J-7 (10
5/16 AUBURN* W SEC Tournament (Hoover, Ala.) SEC 7(20 Arkansas L 5/21 Auburn W 5/22 Arkansas W 5/23 Louisiana State W 5/24 Vanderbilt W MCAA Caincesville (Fla.) Regional S/29 FLORIDA AGM W	4-
5/20 Arkansas L 5/21 Auburn W 5/22 Arkansas W 5/23 Louisiana State W 5/24 Vanderbilt W NCAA Gainesville (Fla.) Regional 5/29 FLORIDA AGM W	3
5/21 Auburn W 5/22 Arkansas W 5/23 Louisiana State W 5/24 Vanderbilt W NCAA Cainesville (Fla.) Regional S/29 5/29 FLORIDA AGM W	
5/22 Arkansas W 5/23 Louisiana State W 5/24 Vanderbilt W MCAA Gainesville (Fla.) Regional FLORIDA AGM W	6-
5/23 Louisiana State W 5/24 Vanderbilt W NCAA Gainesville (Fla.) Regional 5/29 FLORIDA AGM W	10.07
5/24 Vanderbilt W NCAA Gainesville (Fla.) Regional W 5/29 FLORIDA AGM W	10-0 (
NCAA Gainesville (Fla.) Regional 5/29 FLORIDA AGM W	7-
	19-
5/30 SOUTH FLORIDA W	8
5/31 FLORIDA ATLANTIC W	2
NCAA Gainesville (Fla.) Super Regional 6/5 FLORIDA STATE W	13-
6/6 FLORIDA STATE W	11-
College World Series (Omaha, Neb.)	
6/13 Miami (Fla.) W	15-
6/15 Virginia L	0
6/17 Miami (Fla.) W	10-
6/19 Virginia W	10-
6/20 Virginia L	4-

	e World Series Gainesville Super Regional Champ	ions	
NCAA	Gainesville Regional Champions		
Coach: 2/19	Kevin O'Sullivan FGCU	W	4-2
2/19	FGCU	W	8-4
2/21	FGCU	W	12-3
2/23	EASTERN MICHIGAN	W	12-4
2/24	Eastern Michigan (Lakeland)	W	8-7
2/26	Miami (Fla.)	W	5-0
2/27	Miami (Fla.)	L	3-5
2/28 3/1	Miami (Fla.) @UCF	W	7-3 9-9
3/3	UCF	W	4-0
3/4	DARTMOUTH	W	7-0
3/5	DARTMOUTH	W	4-3 (12)
3/6	DARTMOUTH	W	8-6
3/8	North Florida	W	6-2
3/9	NORTH FLORIDA	W	5-4
3/11	HARVARD	W	16-5
3/12	HARVARD HARVARD	W	9-2
3/12 3/15	FLORIDA STATE	W	6-0
3/18	MISSOURI*	W	4-3 (10
3/19	MISSOURI*	W	6-2
3/20	MISSOURI*	W	7-
3/22	FLA. ATLANTIC	W	2-
3/25	Kentucky	W	12-5
3/26	Kentucky	L	4-7
3/27	Kentucky	L	4-5 (10)
3/29 4/1	Florida State (Jacksonville) TEXAS A&M*	W	3-2 7-4
4/2	TEXAS AGM*	W	7-2
4/3	TEXAS A&M*	W	10-7
4/5	JACKSONVILLE	W	7-2
4/8	MISS. STATE*	W	8-2
4/9	MISS. STATE*	L	4-10
4/10	MISS. STATE*	L	1-2
4/12	Florida State	W	8-2
4/14 4/15	Arkansas* Arkansas*	W	12-8 9-2
4/16	Arkansas*	W	8-2
4/19	JACKSONVILLE	W	3-
4/21	GEORGIA*	L	1-2 (12
4/22	GEORGIA*	W	6-0
4/23	GEORGIA*	W	4-
4/29	South Carolina	W	5-4
4/30	South Carolina	Cancallad	1-3
5/1 5/3	South Carolina BETHUNE-COOKMAN	Cancelled W	7-
5/6	Tennessee*	W	7-2
5/7	Tennessee*	L	2-1
5/8	Tennessee*	W	9-
5/10	USF	W	11-4
5/13	VANDERBILT*	W	4-2
5/14	VANDERBILT*	L	0-5
5/15	VANDERBILT*	W	10-6
5/20	Louisiana State*	L	4-5
5/21 5/21	Louisiana State* - ppd from 5/19 Louisiana State*	L W	6-2 (7)
	urnament (Hoover, Ala.)		0 2 (7
5/25	Louisiana State	L	3-5 (14)
5/26	Alabama	W	5-4
5/27	Mississippi State	W	12-2 (7)
5/28	Louisiana State	W	1-0
5/29	Texas A&M	L	5-12
	Gainesville (Fla.) Regional	14/	0.7
6/3	BETHUNE-COOKMAN	W	9-3
6/4 6/5	CONNECTICUT GEORGIA TECH	W	6-5 10-
	Gainesville (Fla.) Super Regional	VV	
6/11	FLORIDA STATE	L	0-3
6/12	FLORIDA STATE	W	5-0
6/13	FLORIDA STATE	W	7-0
	e World Series (Omaha, Neb.)		
6/19	Coastal Carolina	L	1-2

	GE WORLD SERIES CHAMPIONS Gainesville Super Regional Champi	ons	
	Gainesville Regional Champions ampions		
	stern Division Champions Kevin O'Sullivan		
Loacn : 2/17	William & Mary (SEC+)	W	5-4
2/18	William & Mary (SEC+)	W	8-
2/19	William & Mary (SEC+)	W	11-6
2/21	at Jacksonville	L	2-3
2/24 2/25	#17 Miami (SEC+) #17 Miami (SEC+)	W	1-0 2-0
2/25	#17 Miami (SEC+)	W	6-2
2/28	UCF (SEC+)	W	4-3
3/1	at UCF	L	2-11
3/3	Columbia (SEC+)	W	7-0
3/4 3/5	Columbia (SEC+) Columbia (SEC+)	W	7-2 8-4
3/7	at FGCU	L	3-7
3/8	FGCU (SEC+)	Ĺ	2-3
3/10	Seton Hall (SEC+)	W	8-0
3/11	Seton Hall (SEC+) DH-1	L	2-3 (13)
3/11	Seton Hall (SEC+) DH-2	W	4-3
3/14 3/17	#3 Florida State (SEC+) at Auburn* (SEC+)	I	3-14
3/18	at Auburn* (SEC+)	Ĺ	1-2
3/19	at Auburn* (SEC+)	Ĺ	5-6
3/21	at Stetson (WatchESPN)	W	9-8 (11)
3/24	#4 LSU* (SECN)	W	1-0
3/25	#4 LSU* (ESPN2)	W	8-1
3/26 3/28	#4 LSU* (SECN) vs. #10 Florida State - Jacksonville	L W	6-10 4-1
3/31	at #23 Missouri* (SEC+)	W	4-3
4/1	at #23 Missouri* (SEC+)	W	2-1
4/2	at #23 Missouri* (SEC+)	W	2-1
4/7	Tennessee* (SEC+)	L	6-7 (10)
4/8	Tennessee* (SECN)	L W	2-3 (10) 5-4
4/9 4/11	Tennessee* (SECN) at #25 Florida State (WatchESPN)	W	10-7
4/13	at Vanderbilt* (ESPNU) - Thurs.	W	10-6
4/14	at Vanderbilt* (SEC+)	L	0-2
4/15	at Vanderbilt* (ESPN2)	W	20-8
4/18	North Florida (SEC+)	W	2-1
4/20	#18 South Carolina* (ESPNU) - The		1-0
4/21 4/22	#18 South Carolina* (SEC+) #18 South Carolina* (ESPN2)	W	2-4 7-5
4/28	at Georgia* (SEC+)	W	6-4
4/29	at Georgia* (SEC+)	W	6-3
4/30	at Georgia* (SEC+)	W	4-3
5/2	Florida A&M (SEC+)	W	8-7
5/3	Jacksonville (SEC+)	W	6-2
5/5 5/6	Ole Miss* (SEC+) Ole Miss* (SEC+)	W	11-2 7-4
5/7	Ole Miss* (SECN)	W	6-4
5/9	USF (SEC+)	Ĺ	10-15
5/12	at Alabama* (SEC+)	W	2-1
5/13	at Alabama* (SEC+)	W	13-6
5/14	at Alabama* (SECN)	W	10-5
5/18	#7 Kentucky* - Thurs. (ESPN)	L	4-12
	#7 Kentucky* (SECN)	W	14-3 6-4
	#7 Kontucky* (SEC+)	W	
5/20	#7 Kentucky* (SEC+) urnament (Hoover, Ala.)	W	
5/19 5/20 SEC To 5/24	#7 Kentucky* (SEC+) urnament (Hoover, Ala.) vs. #24 Auburn (SECN)	W	
5/20 SEC To 5/24 5/26	urnament (Hoover, Ala.)		5-4
5/20 SEC To 5/24 5/26 5/27	urnament (Hoover, Ala.) vs. #24 Auburn (SECN) vs. #19 Mississippi State (SECN) vs. #13 Arkansas (SECN)	W	5-4 12-3
5/20 SEC To 5/24 5/26 5/27 NCAA	urnament (Hoover, Ala.) vs. #24 Auburn (SECN) vs. #19 Mississippi State (SECN) vs. #13 Arkansas (SECN) Gainesville (Fla.) Regional	W W L	5-4 12-3 0-16
5/20 SEC To 5/24 5/26 5/27 NCAA 6/2	urnament (Hoover, Ala.) vs. #24 Auburn (SEEN) vs. #19 Mississippi State (SEEN) vs. #13 Arkansas (SEEN) Gainesville (Fla.) Regional vs. Marist (SEEN)	W W L	5-4 12-3 0-16 10-6
5/20 SEC To 5/24 5/26 5/27 NCAA 6/2 6/3	urnament (Hoover, Ala.) vs. #24 Auburn (SECN) vs. #19 Mississippi State (SECN) vs. #13 Arkansas (SECN) Gainesville (Fla.) Regional vs. Marist (SECN) vs. USF (ESPN3)	W W L	5-4 12-3 0-16 10-6 5-1 (12)
5/20 SEC To 5/24 5/26 5/27 NCAA 6/2 6/3 6/4	urnament (Hoover, Ala.) vs. #24 Auburn (SECN) vs. #19 Mississippi State (SECN) vs. #13 Arkansas (SECN) Gainesville (Fla.) Regional vs. Marist (SECN) vs. USF (ESPN3) vs. Bethune-Cookman (ESPN3)	W W L	5-4 12-3 0-16 10-6 5-1 (12) 2-6
5/20 SEC To 5/24 5/26 5/27 NCAA 6/2 6/3 6/4 6/5	urnament (Hoover, Ala.) vs. #24 Auburn (SECN) vs. #19 Mississippi State (SECN) vs. #13 Arkansas (SECN) Gainesville (Fla.) Regional vs. Marist (SECN) vs. USF (ESPN3)	W W L	5-4 12-3 0-16 10-6 5-1 (12) 2-6
5/20 SEC To 5/24 5/26 5/27 NCAA 6/2 6/3 6/4 6/5 NCAA	urnament (Hoover, Ala.) vs. #24 Auburn (SECN) vs. #19 Mississippi State (SECN) vs. #13 Arkansas (SECN) Gainesville (Fla.) Regional vs. Marist (SECN) vs. USF (ESPN3) vs. Bethune-Cookman (ESPN3) vs. Bethune-Cookman (SECN) Gainesville (Fla.) Super Regional vs. #14 Wake Forest (ESPN)	W W L W W W W W W W W W W W W W W W W W	5-4 12-3 0-16 10-6 5-1 (12) 2-6 6-1 2-1 (11)
5/20 SEC To 5/24 5/26 5/27 NCAA 6/2 6/3 6/4 6/5 NCAA 6/10 6/11	urnament (Hoover, Ala.) vs. #24 Auburn (SECN) vs. #19 Mississippi State (SECN) vs. #13 Arkansas (SECN) Gainesville (Fla.) Regional vs. Marist (SECN) vs. USF (ESPN3) vs. Bethune-Cookman (ESPN3) vs. Bethune-Cookman (ESPN) odinesville (Fla.) Super Regional vs. #14 Wake Forest (ESPN) vs. #14 Wake Forest (ESPN)	W W L W W L W	5-4 12-3 0-16 10-6 5-1 (12) 2-6 6-1 2-1 (11) 6-8 (11)
5/20 SEC To 5/24 5/26 5/27 NCAA 6/2 6/3 6/4 6/5 NCAA 6/10 6/11 6/12	urnament (Hoover, Ala.) vs. #24 Auburn (SECN) vs. #19 Missispipi State (SECN) vs. #13 Arkansas (SECN) Gainesville (Fla.) Regional vs. Marist (SECN) vs. USF (ESPN3) vs. USF (ESPN3) vs. Bethune-Cookman (ESPN3) vs. Bethune-Fookman (SECN) Gainesville (Fla.) Super Regional vs. #14 Wake Forest (ESPN) vs. #14 Wake Forest (ESPN) vs. #14 Wake Forest (ESPN)	W W L W W W W W W W W W W W W W W W W W	5-4 12-3 0-16 10-6 5-1 (12) 2-6 6-1 2-1 (11) 6-8 (11)
5/20 SEC TO 5/24 5/26 5/27 NCAA 6/2 6/3 6/4 6/5 NCAA 6/10 6/11 6/12 Colleg	urnament (Hoover, Ala.) vs. #24 Auburn (SECN) vs. #19 Mississippi State (SECN) vs. #13 Arkansas (SECN) Gainesville (Fla.) Regional vs. Marist (SECN) vs. USF (ESPN3) vs. Bethune-Cookman (ESPN3) vs. Bethune-Cookman (SECN) Gainesville (Fla.) Super Regional vs. #14 Wake Forest (ESPN) vs. #14 Wake Forest (ESPN) vs. #14 Wake Forest (ESPN) e World Series (Omaha, Neb.)	W W L W W L W W W L W W W L W W W L W	5-4 12-3 0-16 10-6 5-1 (12) 2-6 6-1 2-1 (11) 6-8 (11) 3-0
5/20 SEC To 5/24 5/26 5/27 NCAA 6/2 6/3 6/4 6/5 NCAA 6/10 6/11 6/12 Colleg 6/18	urnament (Hoover, Ala.) vs. #24 Auburn (SECN) vs. #19 Mississippi State (SECN) vs. #19 Mississippi State (SECN) vs. #13 Arkansas (SECN) Gainesville (Fla.) Regional vs. Marist (SECN) vs. USF (ESPN3) vs. Bethune-Cookman (SECN) Gainesville (Fla.) Super Regional vs. #14 Wake Forest (ESPN) vs. #17 USF (ESPN2)	W W L W W L W W W W W W W W W W W W W W	5-4 12-3 0-16 10-6 5-1 (12) 2-6 6-1 2-1 (11) 6-8 (11) 3-0
5/20 SEC TO 5/24 5/26 5/27 NCAA 6/2 6/3 6/4 6/5 NCAA 6/10 6/11 6/12 Colleg	urnament (Hoover, Ala.) vs. #24 Auburn (SECN) vs. #19 Mississippi State (SECN) vs. #13 Arkansas (SECN) Gainesville (Fla.) Regional vs. Marist (SECN) vs. USF (ESPN3) vs. Bethune-Cookman (ESPN3) vs. Bethune-Cookman (SECN) Gainesville (Fla.) Super Regional vs. #14 Wake Forest (ESPN) vs. #14 Wake Forest (ESPN) vs. #14 Wake Forest (ESPN) e World Series (Omaha, Neb.)	W W L W W L W W W L W W W L W W W L W	5-4 12-3 0-16 10-6 5-1 (12) 2-6 6-1 2-1 (11) 6-8 (11) 3-0
5/20 5/20 5/26 5/26 5/27 NCAA 6/2 6/3 6/4 6/5 NCAA 6/10 6/11 6/12 Colleg 6/18 6/20 6/23	urnament (Hoover, Ala.) vs. #24 Auburn (SECN) vs. #19 Mississippi State (SECN) vs. #19 Mississippi State (SECN) vs. #13 Arkansas (SECN) Gainesville (Fla.) Regional vs. Marist (SECN) vs. USF (ESPN3) vs. Bethune-Cookman (ESPN3) vs. Bethune-Cookman (SECN) Gainesville (Fla.) Super Regional vs. #14 Wake Forest (ESPN) vs. #17 U(ESPN2) vs. #7 TCU (ESPN2)	W W L W W L W W W L W W W W W W W W W W	5-4 12-3 0-16 10-6 5-1(12) 2-6 6-1 2-1(11) 6-8(11) 3-0
5/20 SEC To 5/24 5/26 5/27 NCAA 6/2 6/3 6/4 6/5 NCAA 6/10 6/11 6/12 Colleg 6/18 6/20 6/23 6/24	urnament (Hoover, Ala.) vs. #24 Auburn (SECN) vs. #19 Missispipi State (SECN) vs. #13 Arkansas (SECN) Gainesville (Fla.) Regional vs. Marist (SECN) vs. USF (ESPN3) vs. Bethune-Cookman (ESPN3) vs. Bethune-Cookman (SECN) Gainesville (Fla.) Super Regional vs. #14 Wake Forest (ESPN) vs. #17 TCU (ESPN) vs. #7 TCU (ESPN)	W W L W W L W W L W W L L W W W L L W W W L L W W W L L W W W L L W W W L L W W W L L W W W L L W W W L L W W W L L W W W L L W W W L L W W W W L L W W W W L W W W L W W W W W L W	5-4 12-3 0-16 10-6 5-1(12) 2-6 6-1 2-1(11) 6-8(11) 3-0 5-1 2-9



2018 GATOR BASEBALL

RECORD BOOK

FLORIDA INDIVIDUAL & TEAM RECORDS

INDIVIDUAL BATTING - GAME

At Bats: 9. John Fuller vs. Auburn (4/23/72, 20 inn.)

At Bats (9-Inning Game): 8, C.J. Smith, Mario Garza and Justin Tordi vs. USF (3/25/03) & Chris Wiggs vs. Miami (Fla.) (2/17/94)

At Bats (inning): 3, Ben Harrison vs. Savannah State (2/7/01, 2nd) & Allen Trammell vs. Kentucky (3/16/65, 6th)

Runs: 7. Mario Garza vs. Siena (2/27/02)

Runs (inning): 3, Ben Harrison vs. Savannah State (2/7/01, 2nd) & Allen Trammell vs. Kentucky (3/16/65, 6th)

Hits: 5, 34 players, most recently by Ryan Larson (4/13/17 at Vanderblit)

Hits (inning): 3, Ben Harrison vs. Savannah State (2/7/01, 2nd) & Allen Trammell vs. Kentucky (3/16/65, 6th)

Runs Batted In: 11, Preston Tucker vs. UCF (4/8/09)

Runs Batted In (inning): 8, Allen Trammell vs. Kentucky (3/16/65, 6th)

Doubles: 4, David Eckstein vs. Bethune-Cookman (4/10/96)

Doubles (inning): 2, Vickash Ramjit vs. South Carolina (4/13/13, 6th), Billy Minnis vs. Alabama (3/19/89, 6th) & Allen Trammell vs.

Triples: 3, Maury Hurt vs. Tennessee (4/28/56) & Haywood Sullivan vs. Georgia Tech (4/18/51)

Home Runs: 4, JJ Schwarz vs. Stetson (4/7/15)

Home Runs (consec. at bats): 3, JJ Schwarz vs. Stetson (4/7/15), Preston Tucker vs. UCF (4/8/09), Brian Leclerc vs. Florida A&M (2/15/05) & Ryan Shealy vs. Ole Miss (3/15/02)

Grand Slams: 2, Zack Powers vs. Duke (2/17/13) & Preston Tucker vs. UCF (4/8/09)

Total Bases: 18, JJ Schwarz vs. Stetson (4/7/15)

Total Bases (inning): 8, Matt Goss and Ryan Shealy vs. Ole Miss (3/15/02, 6th) & Allen Trammell vs. Kentucky (3/16/65, 6th) Hitting for the Cycle: 3, Derek Nicholson vs. Kentucky (4/3/98) and Tennessee (3/29/98) & David Eckstein vs. Georgia State (2/9/96)

Walks: 5, three times, most recently Matt LaPorta vs. Tennessee (5/18/07) Hit by Pitches: 3, 5x, most recently Richie Martin vs. Florida A&M (5/29/15)

Strikeouts: 5, Travis Andre vs. LSU (3/22/96) & Brandon Marsters vs. Miami (Fla.) (2/17/95)

Stolen Bases: 6, Tom Moore vs. Georgia (3/30/62)

Stolen Bases (inning): 3, Mark Ellis vs. Bethune-Cookman (4/7/99, 1st), Brian Duva vs. Valdosta State (3/23/93, 1st) & Tom Moore vs.

Georgia (3/30/62, 7th)

MISCELLANEOUS INDIVIDUAL RECORDS

Longest Hitting Streak: 29 games, Tim Olson (3/5-4/22/00)

Consecutive Hits: 8, Kurt Keene (5/8-5/11/99)

Consecutive Games Reaching Base: 159, Brad Wilkerson (2/3/96-3/28/98) Consecutive Games Reaching Base Safely: 141, Brad Wilkerson (3/10/96-3/28/98) Consecutive Games with a Home Run: 5, Matt LaPorta, (3/24-4/1/07)

TEAM PITCHING - SEASON (SINCE 1961 UNLESS NOTED)

Lowest Earned Run Average: 2.20, 1968

Highest Earned Run Average: 6.01, 2001 Saves (since 1977): 27, 2017 Complete Games: 27 1978 Shutouts: 11, 2011

Innings: <u>644.1, 20</u>17 Hits Allowed: 694, 2000 Runs Allowed: 448, 2000 Fewest Runs Allowed: 110, 1968 Earned Runs Allowed: 376, 2000 Fewest Earned Runs Allowed: 77, 1961 Walks: 303, 1987, 1989 & 1992

Fewest Walks: 93, 1963 Fewest Walks Per 9 Innings: 1.81, 2011 **Strikeouts:** 671, 2016

Strikeouts Per 9 Innings: 9.85, 2016 Most Home Runs Allowed: 73, 1989 Fewest Home Runs Allowed: 9, 1973 Opposing Batting Average: .202, 1967 Wild Pitches (since 1977): 68, 2001 Hit Batters (since 1979): 74, 2013

Pickoffs (since 1990): 34, 2000

INDIVIDUAL PITCHING - GAME

Innings: 11.2, Kerry Kellogg vs. USF (4/19/79)

Innings in Relief: 11.0, Doug Corbett vs. Auburn (4/22/72) Innings in a Shutout: 11.0, Bob Kowalski vs. Stetson (3/11/72) Hits Allowed: 18, Bill Saap vs. Camp Blanding (3/31/45) Runs Allowed: 12, Matt McClendon vs. Alabama (3/7/98)

Earned Runs Allowed: 10, four times, most recently Bryan Augenstein vs. South Carolina (4/6/07)

Walks: 9, Marc Valdes vs. Miami (Fla.) (2/27/93) & Vanderbilt (4/11/92) Strikeouts: 18. Earl Stephens vs. Miami (Fla.) (4/5/47. 10 inn.)

Strikeouts (9-Inning Game): 17, Kelly Prior vs. Auburn (3/18/67) & Dennis Aust vs. Vanderbilt (4/22/61) Consecutive Batters Retired: 27, Brian Johnson (10 vs. USF, 2/18/11 & 17 vs. Boston College, 2/24/11)

MISCELLANEOUS INDIVIDUAL RECORDS

Consecutive Wins: 17, Logan Shore (5/21/15-6/12/16)

Consecutive Complete Games: 12, Doug Corbett (Entire 1974 season)

Consecutive Scoreless Innings: 30, Kelly Prior (3rd inning, 4/23/66 - 7th inning, 5/13/66) Consecutive Shutouts: 2, seven times, most recently by Marc Valdes (5/16/5/8/93) Consecutive 10+ Strikeout Games: 3, Dale "Smoke" Willis (4/20-5/4/56) Consecutive Appearances: 13, Connor Falkenbach (4/23-5/14/05)

TEAM FIELDING - SEASON (SINCE 1977 UNLESS NOTED)

Highest Fielding Percentage: .984, 2015 Lowest Fielding Percentage (since 1948): .905, 1955

Total Chances: 2,850, 2005 Putouts: 1.932, 2011 & 2017 Assists: 838, 2005 Double Plays: 75, 2004 Errors: 123, 1998

TEAM FIELDING - GAME

Putouts: 60 vs. Auburn (4/22/72, 20 inn.)

Assists: 23 vs. Vanderbilt (5/21/05) & vs. Seton Hall (3/11/2017, Gm 1 of DH)

Errors: 11, vs. Georgia (3/17/79) & vs. Rollins (5/12/50)

INDIVIDUAL FIELDING - GAME


Putouts: 23, Mike Rivera vs. Wake Forest (6/10/17)

Assists: 14, Kevin Polcovich vs. Tennessee (4/27/91) (NCAA Record) Errors: 4, numerous times, last by Tim Olson vs. Miami (Fla.) (2/12/00)

FLORIDA NO-HIT PERFORMANCES

Date	Pitcher (s)	Opponent	Score (Inn.)
3/18/49	Bob Adams (7.0)	North Carolina	6-0 (7)
5/3/58	Sid Smith (7.2)	Georgia Tech	3-1 (9)
	Tim Tworney (1.1)	-	
3/11/64	Don Pendley (3.0)	Florida Southern	1-0 (13)
	Dan Griffin (3.0)		
	Richard Phillips (3.0)		
	Dan Eggart (4.0)		
3/10/73	Mike Newman (9.0)	Florida Southern	1-0 (9)
4/22/78	Pete Teixeria (7.0)	Kentucky	1-0 (7)
5/23/91	John Burke (9.0)	Furman*	2-0 (9)
3/19/93	Doug Brennan (7.0)	Pace	16-0 (9)
	Chris Nelson (2.0)		
6/1/12	Jonathon Crawford (9.0)	Bethune-Cookman&	4-0 (9)

*NCAA East Regional, Gainesville, Fla о-NCAA Gainesville Regional



Before Jonathon Crawford's heroics in the 2012 NCAA Gainesville Regional, the Gators' last nine-inning no-hitter had been thrown by John Burke against Furman in the NCAA East Regional on May 23, 1991.



Zack Powers became the second player in school history with two grand slams in one game when he totaled nine RBI in a 16-5 victory over Duke on Feb. 17, 2013.

FLORIDA TEAM RECORDS

TEAM RECORDS - SEASON

Games Played: 72, 1991 (51-21) & 2011 (53-19)

Wins: 53 2011 (53-19)

Losses: 30, 1990 (29-30), 2007 (29-30), 2013 (29-30)

Consecutive Wins: 18. (2/21-3/22/12) Consecutive Losses: 9, (5/4-5/23/73) Home Wins: 35, 1998 (35-5) Home Losses: 17, 2007 (17-17)

Consecutive Home Wins: 29, (5/15/15-4/8/16)

Consecutive Season-Opening Wins: 11 (2/2-3/1/02 & 2/4-2/19/89) Consecutive Season-Opening Losses: 4 (2/21-3/4/75 & 3/4-3/10/71)

SEC Wins: 22, 2010 & 2011 (22-8) SEC Losses: 20, 2006 (10-20)

Highest Won-Lost Percentage (min. 25 games): .815, 1952 (21-4-2) Lowest Won-Lost Percentage (min. 25 games): .420, 1948 (10-14-1) Highest SEC Won-Lost Percentage: .875, 1968 (14-2)

Lowest SEC Won-Lost Percentage: .125, 1946 (1-7)

MISCELLANEOUS TEAM RECORDS

Consecutive Games Without Being Shutout: 268, (3/11/95-4/7/99) Consecutive Base Hits: 9, vs. Stetson (4/11/01) & Kentucky (3/17/65)

Consecutive Batters Reaching Safely: 20, vs. Kentucky (4/4/98, 1st and 2nd innings)

Consecutive Scoreless Innings - UF: 30, (3/2-3/9/68) Consecutive Scoreless Innings - Opponent: 45, (5/17-5/25/68) Consecutive Shutouts - UF: 2, 29x, last 6/12 & 6/18/17 Consecutive Shutouts - Opponent: 5, (5/17-5/25/68)

TEAM BATTING - SEASON (SINCE 1961 UNLESS NOTED)

Batting Average: .346, 2002 At Bats: 2,460, 2011 Runs: 633, 2002 Runs Per Game: 9.73, 2002 Hits: 825, 2002 Hits Per Game: 12.69, 2002 Runs Batted In: 567, 2002 Doubles: 159, 1998 Triples: 31, 1979

Home Runs: 132, 1998 Total Bases: 1,353, 1998 Slugging Percentage: .591, 1998 Walks: 372, 1984 Hit by Pitches (since 1986): 84, 2003 Strikeouts: 515, 2005

Sacrifices (since 1985): 64, 2011 Sacrifice Flies (since 1985): 48, 2000

Stolen Bases: 148, 2001

TEAM BATTING - GAME

At Bats: 66 vs. Auburn (4/22/72, 20 inn.) At Bats (9-Inning Game): 53 vs. Siena (2/27/02) At Bats (inning): 22 vs. Kentucky (3/17/65, 6th) Runs: 35 vs. Savannah State (2/7/01)

Runs (inning): 18, vs. Savannah State (2/7/01, 2nd) & Kentucky (3/17/65, 6th)

Innings with one or more runs: 9 vs. Tennessee (4/29/60)

Hits: 31 vs. Siena (2/27/02)

Hits (inning): 12 vs. Ole Miss (3/28/97, 7th) Runs Batted In: 34 vs. Savannah State (2/7/01) Doubles: 10 vs. Hofstra (2/23/03) Triples: 4 vs. Tennessee (4/28/56)

Home Runs: 7, vs. Stetson (4/7/15), Miami (Fla.) (2/7/98), Kentucky (3/25/79) & Vanderbilt (4/11/78)

Home Runs (inning): 4 vs. Ole Miss (3/15/02, 6th) Total Bases: 50 vs. Kentucky (4/4/98) Walks: 19 vs. Temple (3/6/79) Stolen Bases: 12 vs. Auburn (3/25/50) Runners Left on Base: 24 vs. Tampa (2/9/85)

MISCELLANEOUS GAME RECORDS

Innings: 20. Auburn (4/22/72)

Margin of Victory: 34 vs. Savannah State (2/7/01, 35-1) Margin of Defeat: 22 vs. Clemson (3/19/74, 24-2) Margin of Victory in a Shutout: 31 vs. Georgia State (2/9/96)

Most Players Used: 24 vs. Rollins (3/1/60)

Most Pitchers Used: 9, vs. Army (3/26/02) & Florida Southern (3/4/67, 3/6/65)

Longest Game: 5:12 vs. LSU (3/22/96, 16 inn.)

Longest 9-Inning Game: 5:10 vs. College of Charleston (3/12/02)

Shortest Game: 1:12 vs. Kentucky (4/17/76) Shortest 9-Inning Game: 1:48 vs. Georgia (5/1/94) Largest Deficit Overcome: 10, Miami (Ohio) (3/23/72, 14-13)

MARGINS

LARGEST WIN

34	Savannah State	35-1	2/7/01	Gainesville
31	Georgia State	31-0	2/9/96	Gainesville
28	Siena	31-3	2/27/02	Gainesville
26	Pfeiffer	27-1	1963	Gainesville
24	Charleston Southern	25-1	2/2/02	Gainesville
24	Fordham	25-1	3/15/00	Gainesville
24	Alabama	27-3	3/19/89	Gainesville
24	Kentucky	25-1	1965	Gainesville
24	Georgia	27-3	1964	Gainesville
23	Baltimore	23-0	3/31/80	Gainesville

LARGEST SEC WIN

24	Alabama	27-3	3/19/89	Gainesville
24	Kentucky	25-1	1965	Gainesville
24	Georgia	27-3	1964	Gainesville
22	Kentucky	22-0	1957	Lexington
22	Kentucky	32-10	4/4/98	Lexington
19	Kentucky	19-0	5/16/03	Gainesville
19	Ole Miss	24-5	3/15/02	Gainesville
19	Tennessee	28-9	1960	Knoxville
18	Mississippi State	18-0	4/9/11	Starkville
18	Kentucky	18-0	4/8/00	Lexington

LARGEST NON-CONFERENCE WIN

34	Savannah State	35-1	2/7/01	Gainesville
31	Georgia State	31-0	2/9/96	Gainesville
28	Siena	31-3	2/27/02	Gainesville
26	Pfeiffer	27-1	1963	Gainesville
24	Charleston Southern	25-1	2/2/02	Gainesville
24	Fordham	25-1	3/15/00	Gainesville
23	Baltimore	23-0	3/31/80	Gainesville
22	SUNY-Stony Brook	22-0	4/7/82	Gainesville
22	Hofstra	28-6	2/23/03	Gainesville
21	Ashland	22-1	3/29/83	Gainesville
21	Siena	23-2	4/7/80	Gainesville

LARGEST DEFEAT

22	Clemson	24-2	3/19/74	Gainesville	
18	Mississippi State	20-2	5/5/00	Starkville	
17	South Carolina	21-4	3/26/06	Columbia	
16	Kentucky	17-1	4/14/14	Lexington	
16	Miami (Fla.)	17-1	2/5/00	Coral Gables	
16	Georgia	20-4	1955	Gainesville	
16	Alabama	17-1	1948	Gainesville	
16	Tampa	23-7	1947	Gainesville	
16	Arkansas	16-0	5/27/17	Hoover, Ala.	
16	Rollins	22-6	1947	Gainesville	
16	Alabama	16-0	1927	Tuscaloosa	

LARGEST SEC DEFEAT

Mississippi State	20-2	5/5/00	Starkville		
South Carolina	21-4	3/26/06	Columbia		
Arkansas	16-0	5/27/17	SEC Tourney		
Kentucky	17-1	4/14/14	Lexington		
Georgia	20-4	1955	Gainesville		
Alabama	17-1	1948	Gainesville		
Alabama	16-0	1927	Tuscaloosa		
Georgia	16-1	5/13/89	SEC Tourney		
South Carolina	17-2	4/18/98	Columbia		
Vanderbilt	16-2	4/2/06	Gainesville		
Mississippi State	18-4	4/14/90	Gainesville		
LSU	18-4	3/1/86	Gainesville		
Alabama	16-2	1949	Gainesville		
	South Carolina Arkansas Kentucky Georgia Alabama Alabama Georgia South Carolina Vanderbilt Mississippi State LSU	South Carolina 21-4 Arkansas 16-0 Kentucky 17-1 Georgia 20-4 Alabama 16-0 Georgia 16-1 South Carolina 17-2 Vanderbilt 16-2 Mississippi State 18-4 LSU 18-4	South Carolina 21-4 3/26/06 Arkansas 16-0 5/27/17 Kentucky 17-1 4/14/14 Georgia 20-4 1955 Alabama 17-1 1948 Alabama 16-0 1927 Georgia 16-1 5/13/89 South Carolina 17-2 4/18/98 Vanderbilt 16-2 4/2/06 Mississippi State 18-4 4/14/90 LSU 18-4 3/1/86	South Carolina 21-4 3/26/06 Columbia Arkansas 16-0 5/27/17 SEC Tourney Kentucky 17-1 4/14/14 Lexington Georgia 20-4 1955 Gainesville Alabama 17-1 1948 Gainesville Alabama 16-0 1927 Tuscaloosa Georgia 16-1 5/13/89 SEC Tourney South Carolina 17-2 4/18/98 Columbia Vanderbilt 16-2 4/2/06 Gainesville Mississippi State 18-4 4/14/90 Gainesville LSU 18-4 3/1/86 Gainesville	South Carolina 21-4 3/26/06 Columbia Arkansas 16-0 5/27/17 SEC Tourney Kentucky 17-1 4/14/14 Lexington Georgia 20-4 1955 Gainesville Alabama 17-1 1948 Gainesville Alabama 16-0 1927 Tuscaloosa Georgia 16-1 5/13/89 SEC Tourney South Carolina 17-2 4/18/98 Columbia Vanderbilt 16-2 4/2/06 Gainesville Mississippi State 18-4 4/14/90 Gainesville LSU 18-4 3/1/86 Gainesville

LARGEST NON-CONFERENCE DEFEAT

22	Clemson	24-2	3/19/74	Gainesville
16	Tampa	23-7	1947	Gainesville
16	Miami (Fla.)	17-1	2/5/00	Coral Gables
16	Rollins	22-6	1947	Gainesville
14	Miami (Fla.)	19-5	2/15/04	Coral Gables
14	Florida State	14-0	3/1/75	Tallahassee
13	Virginia	14-1	5/24/85	NCAA Regional
13	Florida State	20-7	5/4/79	Tallahassee

FLORIDA INDIVIDUAL SEASON BATTING & FIELDING RECORDS

*All botting records since 1961 (min. 100 AB) unless noted

1.	Preston Tucker	72, 2011
	Mike Zunino	72, 2011
3.	Josh Adams	71, 2011
	Nolan Fontana	71, 2011
	Daniel Pigott	71, 2011
	Adam Davis	71, 2005
	Brian Jeroloman	71, 2005
	Brent Killen	71, 1991
	Brian Purvis	71, 1991
10.	Deacon Liput	70, 2017
	Richie Martin	70, 2015
	JJ Schwarz	70, 2015
	Jeff Corsaletti	70, 2005
	Matt LaPorta	70, 2005
	Justin Tordi	70, 2005
	Herbert Perry	70, 1991

1	Preston Tucker	72, 2011
2.	Josh Adams	71, 2011
	Nolan Fontana	71, 2011
	Adam Davis	71, 2005
	Brian Jeroloman	71, 2005
	Brian Purvis	71, 1991
7.	Richie Martin	70, 2015
	JJ Schwarz	70, 2015
	Mike Zunino	70, 2011
	Jeff Corsaletti	70, 2005
	Matt LaPorta	70, 2005
	Justin Tordi	70, 2005
	Brent Killen	70, 1991

BAT	TING AVERAGE	
1.	Allen Trammell	.425, 1965
2.	Pat Osborn	.414, 2002
3.	Brad Wilkerson	.407, 1996
4.	Scott Ruskin	.406, 1984
5.	Mark Kiger	.403, 2002
	Jason Dill	.403, 2001
7.	Matt LaPorta	.402, 2007
8.	Scott Lusader	.400, 1985
9.	Tim Olson	.394, 2000
10.	Javier Ortiz	.392, 1982

1.	David Eckstein	302, 1996
2.	Adam Davis	294, 2009
3.	Dave Majeski	288, 199
4.	Preston Tucker	286, 201
5.	Dalton Guthrie	282, 2019
	Buddy Reed	282, 2015
	Kurt Keene	282, 2000
8.	Mark Kiger	280, 2000
9.	Dalton Guthrie	279, 2016
	leff Corsaletti	279, 2009

1.	Mark Kiger	90, 2002
2.	Brad Wilkerson	86, 1998
3.	David Eckstein	85, 1997
4.	Brad Wilkerson	82, 1997
5.	Mark Kiger	78, 2000
	Ned Brigham	78, 1989
7.	Avery Barnes	76, 2009
	David Eckstein	76, 1996
9.	Mike Zunino	75, 201
	Adam Davis	75, 2009
	Matt LaPorta	75, 2009

1.	Mark Kiger	104, 2002
	Pat Osborn	104, 2002
3.	Kurt Keene	103, 2000
4.	David Eckstein	102, 1996
5.	Jeff Corsaletti	100, 2005
6.	Ryan Shealy	99, 2002
7.	Mike Zunino	98, 2011
	Brad Wilkerson	98, 1996
9.	Tim Olson	97, 2000
	Casey Smith	97, 1998
	Chuck Hazzard	97, 1996

DOL	JBLES	
1	Mike Zunino	28, 201.
2.	Preston Tucker Mike Zunino	23, 201 23, 201
	Greg Catalanotte	23, 201
	Mike Moberg	23, 1990
	Chris Lombardozzi	23, 198
7.	Brad Wilkerson	22, 1996
	Mario Linares Rodney Brewer	22, 199 22, 198
10.	Daniel Pigott	21, 201
	David Ross	21, 1998
	Rodney Brewer	21, 198
	Scott Ruskin	21, 198
	PLES	44 400
1.	Brian Duva Rob Teegarden	11, 1993 11, 1979
3.	John Dunlap	7, 198
	Jim Watkins	7, 1978
5.	Buddy Reed	6, 2016
	Avery Barnes	6, 200
	Tripp MacKay Mike Moberg	6, 199- 6, 1981
	Albie Scoggins	6, 198
	Bernie Haskins	6, 196
	Lowell Rushing	6, 195
HOI	ME RUNS	
l	Matt LaPorta	26, 200
2.	Ryan Shealy Brad Wilkerson	23, 200 23, 1997, 199
5.	Matt LaPorta	20, 200
õ.	Mike Zunino	19, 2011, 201
	Tony Socarras	19, 2000
	David Ross Dave Falcone	19, 1998 19, 198
RUI	IS BATTED IN	
1.	Preston Tucker	85, 2009
2	Ryan Shealy	80, 200
3 4.	Matt LaPorta Pat Osborn	79, 2009 76, 200
4.	Brad Wilkerson	76, 199
ŝ.	Tim Olson	75, 2000
7.	Preston Tucker	74, 201
	Dave Falcone	74, 198
10.	Tony Stevens	74, 1979 73, 2019
TNT	AL BASES	
1.	Ryan Shealy	186, 200
2	Matt LaPorta	185, 200
3. <u> </u>	Brad Wilkerson Mike Zunino	181, 1993 178, 201
5.	Pat Osborn	174, 200
6.	Tim Olson	169, 2000
7	Brad Wilkerson	165, 1998
В.	Mike Zunino	164, 201
10.	Chuck Hazzard Schwarz	164, 1996 161, 201
		161, 1998
SLU	GGING PERCENTAGE	
1.	Matt LaPorta	.817, 200
2	Brad Wilkerson Brad Wilkerson	
3. <u> </u>	Scott Ruskin	
4. 5.	Ryan Shealy	.713, 200
6.	Joey Fernandez	.704, 198
7.	Matt LaPorta	.698, 200
	Dave Falcone	.698, 198
9. 10.	Pat Osborn Jim Yonker	
ıU.	jiii tülikei	.689, 198
WA	LKS	

1.	David Eckstein	25, 1997
2.	Matt LaPorta	19, 2007
3.	Brian Rose	18, 2003
	Steve Zerr	18, 1989
5.	Richie Martin	16, 2015
	Bryson Smith	16, 2011
	Jimmy Bell	16, 1990
8.	Matt den Dekker	14, 2009
	Brian Rose	14, 2001
	Tim Olson	14, 2000

1.	Brian Purvis	71, 1991
2.	Deacon Liput	67, 2017
	Ted Rich	67, 1992
4.	Matt LaPorta	65, 2005
	Brian Leclerc	65, 2005
6.	Justin Tordi	64, 2005
	Tony Socarras	64, 2000
8.	Mario Linares	63, 1988
9.	Buddy Reed	62, 2016
10.	Gavin Dickey	61, 2005
	Bo Camposano	61, 1991

SAC	SACRIFICE BUNTS (SINCE 1985)		
1.	Buddy Reed	14, 2014	
2.	Josh Adams	13, 2011	
	Aaron Sobieraj	13, 2002	
4.	Nolan Fontana	11, 2011	
5.	Cody Dent	10, 2012, 2013	
	Daniel Pigott	10, 2011	
	Justin Tordi	10, 2005	
	Brian Jeroloman	10, 2004	
	Mark Kiger	10, 2002	
	John Brantley	10, 1988	
	Mike Moberg	10, 1988	
	John Dunlap	10, 1982	

1.	Taylor Gushue	11, 2014
	Mike Zunino	11, 2012
3.	Nolan Fontana	9, 2011
	Mark Kiger	9, 2000
	Brad Wilkerson	9, 1997
6.	Justin Shafer	8, 2012
	Derek Nicholson	8, 1998
	Lance Hodges	8, 1987
9.	Matt den Dekker	7, 2009
	Cole Figueroa	7, 2008
	Matt LaPorta	7, 2005
	Kurt Keene	7, 2000
	Jason Dill	7, 1998
	Mario Linares	7, 1988

STO	LEN BASES	
1.	Nick Belmonte	42, 1976
2.	Jim Watkins	37, 1979
3.	Kevin Estrada	35, 2001
	David Eckstein	35, 1997
5.	David Eckstein	34, 1996
	Brian Duva	34, 1993
7.	Roger Holt	32, 1977
8.	Aaron Davidson	30, 2001
	Brian Duva	30, 1994
10.	Jim Watkins	28, 1978
	Robert Forbes	28, 1948

UN-	BASE PERCENTAGE (SINC	LE 1986)
1	Matt LaPorta	.582, 2007
2.	Brad Wilkerson	.547, 1996
3.	Brad Wilkerson	.538, 1998
4.	Mark Kiger	.522, 2002
5.	Brad Wilkerson	.508, 1997
6.	Jason Dill	.503, 2001
7.	Pat Osborn	.492, 2002
8.	Brian Reimsnyder	.487, 1989
9.	Joey Fernandez	.486, 1987
10.	Steve Lombardozzi	.485, 198

FIELDING

*All fielding records since 1977 unless otherwise noted

PUTOUTS

1.	Matt LaPorta	719, 2005
2.	Ryan Shealy	605, 2002
3.	Brent Killen	599, 1991
4.	Chuck Sandberg	561, 1979
4. 5.	David Ross	559, 1998
6.	JJ Schwarz	534, 2017
7.	Mike Zunino	532, 2011
8.	Chris Kokinda	524, 1995
9.	Brent Killen	521, 1992
10.	Vickash Ramjit	505, 2013
IU.	VILKdSII RdIIIJIL	JUJ, 201J

ASSISTS

1133	1515	
1.	Adam Davis	269, 2005
2.	David Eckstein	255, 1997
3.	David Eckstein	243, 1996
4.	Justin Tordi	240, 2005
5.	Justin Tordi	235, 2004
6.	Kevin Polcovich	232, 1991
7.	John Tamargo	220, 1996
8.	Nolan Fontana	209, 2011
9.	Mark Kiger	207, 2002
10.	Deacon Liput	204, 2017
	Brent Addison	204, 1989

DOUBLE PLAYS (SINCE 1986)

1.	Matt LaPorta	63, 2005
2.	Justin Tordi	58, 2005
	Brent Killen	58, 1991
4.	C.J. Smith	55, 2004
	David Eckstein	55, 1997
	Tommy Edwards	55, 1987
7.	Justin Tordi	54, 2004
8.	David Eckstein	53, 1996
9.	Adam Davis	52, 2005
	Brent Killen	52, 1992

ERRORS

1.	Kevin Polcovich	34, 199
2.	Roger Holt	28, 197
3.	Brent Addison	25, 1989
	Chris Lombardozzi	25, 198!
	Rory Alonzo	25, 1984
6.	Herbert Perry	24, 1989
7.	Aaron Sobieraj	23, 2000
	Ty Martin	23, 199
	Scott Clemo	23, 198!
	Bruce Crabbe	23, 198
	Larry Hall	23, 1979

Active Gators in **BOLD**



The MVP of the 1988 SEC Tourney claimed by the Gators, Brian Reimsnyder drew a then-school-record 78 walks the following year.

85, 1998 78, 1989 76, 1996

66, 1982

63, 1997

62, 1992 60, 2002 59, 2000 59, 1985

59, 1979

Brad Wilkerson Brian Reimsnyder Brad Wilkerson

Albie Scoggins

Brad Wilkerson

Brent Killen

Mark Kiger Jason Dill Chris Lombardozzi Chuck Sandberg

FLORIDA INDIVIDUAL SEASON PITCHING RECORDS

		••	
ш		ш.	
		п.	

*All pitching records since 1961 (min. 1 IP per game) unless noted; the aluminum bat era began in 1974

API	PEARANCES	
1.	Connor Falkenbach	51, 2005
2.	Paul Rigdon	42, 1996
3.	Kirby Snead	41, 2016
	Josh Fogg	41, 1997
5.	Josh Fogg	40, 1998
6.	Michael Byrne	38, 2017
7.	Ryan Harris	37, 2013
	John Pricher	37, 1992
9.	Shaun Anderson	36, 2016
	Nick Maronde	36, 2011
	Ben Grezlovski	36, 1999
	John Pricher	36, 1991

1.	John Kaufman	21, 1996
	Jeff Gidcumb	21, 1988
3.	Marc Valdes	20, 1991
4.	Alex Faedo	19, 2017
	Brady Singer	19, 2017
	Logan Shore	19, 2015
	Hudson Randall	19, 2011
	Karsten Whitson	19, 2011
	Tommy Boss	19, 2005
	Alan Horne	19, 2005
	Justin Hoyman	19, 2004
	Brad Wilkerson	19, 1998
	Matt McClendon	19, 1997
	Marc Valdes	19, 1992

1	Doug Corbett	12, 1974
2.	Russ Kibler	11, 1984
	Rich Bombard	11, 1982
4.	Jeff Gidcumb	10, 1988
	Scott Ruskin	10, 1985
6.	Marc Valdes	9, 1991
	Jeff Fischer	9, 1985
	Nick Krnisch	9, 1982
	Randy O'Neal	9, 1981
	Pete Teixeira	9, 1978
	Ross Baumgarten	9, 1977

SOL	LO SHUTOUTS	
1.	Doug Corbett	5, 1974
2.	Wayne Rogers	4, 1970
3.	Danny Wheler	3, 1995
	John Burke	3, 1991
	Pete Teixeria	3, 1978
6.	16 players tied with	2

EAR	NED RUN AVERAGE	
1.	Burt Touchberry	0.81, 1957
2.	Charles Anderson	0.88, 1964
3.	Wayne Rogers	0.91, 1968
4.	Dan Griffin	0.92, 1964
5.	Shaun Anderson	0.97, 2016
6.	Charles Anderson	1.24, 1963
7.	Glen Pickren	1.29, 1968
8.	Taylor Lewis	1.33, 2015
9.	Wes Larson	1.45, 1956
10.	Jim Biggart	1.46, 1962

EAF	EARNED RUN AVERAGE (SINCE 1974)		
1.	Shaun Anderson	0.97, 2016	
2.	Taylor Lewis	1.33, 2015	
3.	Bruce Baker	1.51, 1975	
4.	Rich Rice	1.55, 1983	
5.	Kevin Chapman	1.65, 2010	
6.	Michael Byrne	1.67, 2017	
7.	Doug Brennan	1.75, 1992	
8.	Doug Corbett	1.76, 1974	
9.	Craig Pippin	1.97, 1978	
	Doug Corbett	1.97, 1973	
WIR	ıc		

WII	NS	
1.	Jeff Gidcumb	16, 1988
2.	Alex Faedo	13, 2016
	Alex Hart	13, 2002
	Marc Valdes	13, 1991
5.	Jackson Kowar	12, 2017
	Logan Shore	12, 2016

	Johnny Wiggs	12, 1989
	Russ Kibler	12, 1984
	Doug Corbett	12, 1974
10.	Logan Shore	11, 2015
	Hudson Randall	11, 2011
	Alex Panteliodis	11, 2010
	Justin Hoyman	11, 2004
	Brad Wilkerson	11, 1997
	John Kaufman	11, 1996
	Darren McClellan	11, 1995
	Johnny Wiggs	11, 1988
	Rich Bombard	11, 1982
	Jim Courier	11, 1969
LOS	SSES	
_	D D II	0.3006

LOS	SSES	
1.	Bryan Ball	9, 2006
	Mike Smalley	9, 2000
3.	Ben Grezlovski	8, 1999
	Craig Pippin	8, 1975, 1976
	John Chappell	8, 197
	Doug Corbett	8, 197
8.	Billy Bullock	7, 200
	Connor Falkenbach	7, 200
	Doug Brennan	7, 1993
	Jeff Gidcumb	7, 1988

1.	Jackson Kowar	.923 (12-1), 2017
	Logan Shore	.923 (12-1), 2016
	Russ Kibler	.923 (12-1), 1984
4.	Justin Hoyman	.846 (11-2), 2004
	Jim Courier	.846 (11-2), 1969
6.	Alan Horne	.833 (10-2), 2005
	Joey Simon	.833 (10-2), 2000
	Ron Scott	.833 (10-2), 1991
	Dan Eggart	.833 (10-2), 1963
10.	Alex Faedo	.818 (9-2), 2017
	Paul Rigdon	.818 (9-2), 1996
	Rich Bombard	.818 (9-2), 1981

1.	Jim Biggart	1.000 (7-0), 1962
	Greg Larson	1.000 (6-0), 2012
	Kenny Birch	1.000 (6-0), 2000
	Eddie Rojas	1.000 (6-0), 2000
6.	Jackson Kowar	.923 (12-1), 2017
	Logan Shore	.923 (12-1), 2016
	Russ Kibler	.923 (12-1), 1984
8.	Karsten Whitson	.889 (8-1), 2011
	Patrick Keating	.889 (8-1), 2008
	Darren O'Day	.889 (8-1), 2004
	David Lee	.889 (8-1), 1985
	Ron Crum	.889 (8-1), 1978

1	Michael Byrne	19, 201
2.	Shaun Anderson	13, 2016
	Josh Fogg	13, 199
	Danny Wheeler	13, 199
5.	Johnny Magliozzi	12, 201
	Austin Maddox	12, 201
	John Pricher	12, 199
8.	Kevin Chapman	11, 2010
	Billy Bullock	11, 2009
	John Pricher	11, 1993

INN	IINGS PITCHED	
1.	Jeff Gidcumb	151.2, 1988
2.	Marc Valdes	140.1, 1991
3.	Justin Hoyman	139.2, 2004
4.	Rob Bonanno	135.1, 1994
5.	Marc Valdes	131.2, 1992
6.	Johnny Wiggs	131.1, 1989
7.	Connor Falkenbach	126.2, 2004
8.	Brady Singer	126.0, 2017
9.	John Kaufman	125.0, 1996
10.	Hudson Randall	124.1, 2011
HIT	S ALLOWED	
1.	Jeff Gidcumb	148, 1988
_		115 1000

••••	JALLOTTED	
1.	Jeff Gidcumb	148, 1988
2.	Matt McClendon	145, 1998
3.	Brad Wilkerson	134, 1998
4.	Connor Falkenbach	130, 2004
5.	Tommy Boss	126, 2005
	Marc Valdes	126, 1991
7.	Bryan Augenstein	125, 2007
8.	Johnny Wiggs	123, 1989

	Rich Bombard	123, 1982
10.	Alan Horne	122, 2005
	Chuck Dale	121, 1979
HIT	S PER 9 INNINGS	
1.	Jim Biggart	4.20, 1962
2.	Dan Griffin	4.95, 1964
3.	Kelly Prior	5.03, 1965
4.	Nick Maronde	5.65, 2011
5.	Adrian Zabala	5.76, 1964
6.	Danny Wheeler	5.81, 1994
7.	Tony Davis	5.93, 2009
	Charlie Anderson	5.93, 1964
9.	John Burke	5.97, 1991
10.	Kelly Prior	5.98, 1966

1.	Nick Maronde	5.65, 2011
2.	Danny Wheeler	5.81, 1994
3.	Tony Davis	5.93, 2009
4.	John Burke	5.97, 1991
5.	Shaun Anderson	6.02, 2016
	Rich Rice	6.02, 1983
7.	Bryan Jefferson	6.21, 1984
8.	A.J. Puk	6.23, 2016
9.	Shawn Fawbush	6.38, 1983
10.	Alex Hart	6.57, 2002

1.	Alex Faedo	157, 2017
2.	Rob Bonanno	148, 1994
3.	Brad Wilkerson	136, 1998
4.	John Burke	135, 1991
5.	Alex Faedo	133, 2016
6.	Brady Singer	129, 2017
	Marc Valdes	129, 1992
8.	Darren McClellan	126, 1995
	Jeff Gidcumb	126, 1988
10.	Marc Valdes	119, 1993

1.	John Burke	13.25, 1990
2.	A.J. Puk	12.34, 2016
3.	Josh Fogg	12.17, 1998
4.	A.J. Puk	12.0, 2015
5.	Dale Willis	11.9, 1956
6.	Steven Rodriguez	11.75, 2012
7.	Shaun Anderson	11.71, 2016
8.	John Burke	11.68, 1991
9.	Danny Wheeler	11.46, 1994
10.	Alex Faedo	11.44, 2016

1.	Brad Wilkerson	69, 1998
2.	Marc Valdes	68, 1992
	Johnny Wiggs	68, 1989
4.	Craig Pippin	66, 1975
5.	John Burke	65, 1992
	Ken Sebree	65, 1987
7.	Ken Sebree	61, 1986
8.	John Chappell	60, 1975
9.	Marc Valdes	59, 1993
	leff Gidcumb	59, 1988

1.	George Reed	0.54, 1951
2.	Tommy Boss	0.71, 2004
3.	Bobby Poyner	0.85, 2015
	Connor Falkenbach	0.85, 2004
5.	Hudson Randall	0.94, 2011
6.	Hudson Randall	0.96, 2012
7.	Danny Wheeler	0.98, 1996
8.	Glen Pickren	1.11, 1968
9.	Connor Falkenbach	1.23, 2003
10.	Anthony DeSclafani	1.24, 2011

1	Tommy Boss	0.71, 200
2.	Connor Falkenbach	0.85, 200
3.	Hudson Randall	0.94, 201
4.	Hudson Randall	0.96, 201
5.	Danny Wheeler	0.98, 199
6.	Connor Falkenbach	1.23, 200
7.	Anthony DeSclafani	1.24, 201
8.	Alex Panteliodis	1.29, 201
9.	Josh Edmondson	1.34, 200
10.	Shaun Anderson	1,36, 201

123, 1982	BATTERS FACED	(SINCE 1985)
-----------	---------------	--------------

1.	Marc Valdes	603, 1991
2.	Marc Valdes	578, 1992
3.	Brad Wilkerson	567, 1998
4.	Rob Bonanno	566, 1994
5.	Marc Valdes	546, 1993
6.	Matt McClendon	544, 1998
7.	Brady Singer	531, 2017
8.	Justin Hoyman	520, 2004
9.	John Kaufman	517, 1996
10.	Darren McClellan	515, 1995

OPF	OPPONENT BATTING AVERAGE (SINCE 1974) (1982-84 not included)		
(1982			
1	Nick Maronde	.178, 2011	
2.	Danny Wheeler	.180, 1994	
3.	Shaun Anderson	.189, 2016	
4.	Kevin Chapman	.190, 2010	
	Tony Davis	.190, 2009	
	John Burke	.190, 1991	
7.	A.J. Puk	.191, 2016	
	Aaron Rhodes	.191, 2015	
9.	Alex Hart	.199, 2002	
10.	Doug Brennan	.200, 1992	

WILD PITCHES (SINCE 1977)		
1.	Darren McClellan	15, 1994
2.	Keith Brice	14, 2001
	John Burke	14, 1992
	Marc Valdes	14, 1992
	Daryl Boyd	14, 1986
6.	Alex Hart	13, 2002
	Marc Valdes	13, 1993
	Jeff Gidcumb	13, 1988
9	Seven players tied with	12

1	Marc Valdes	25, 1993
2.	Marc Valdes	23, 1992
3.	Mike Smalley	17, 2000
	Marc Valdes	17, 1991
5.	Matt McClendon	16, 1998
6.	Jackson Kowar	13, 2017
	Matt McClendon	13, 1997
7.	Logan Shore	12, 2015
8.	Brady Singer	11, 2017
	Alex Faedo	11, 2016
	Jonathon Crawford	11, 2012
	Jay Belflower	11, 2000
	Craig Mosher	11, 2000
	Darren McClellan	11, 1994
	Johnny Wiggs	11, 1989

PIC	PICKOFFS			
1.	Johnny Wiggs	23, 1989		
2.	Doug Brennan	16, 1990		
3.	Kenny Birch	15, 2000		
4.	Cord Corbitt	13, 1991		
	Chuck Dale	13, 1979		
5.	Rich Bombard	11, 1982		
6.	Robert Dodd	10, 1994		
7.	Russ Kibler	9, 1984		
	Nick Krnisch	9, 1982		
	Rich Bombard	9, 1981		

Active Gators in **BOLD**



Ron Scott was a first-team Freshman All-American in 1991, when he was 10-2 on the hill.

FLORIDA SINGLE-SEASON RECORDS BY POSITION

BATTING AVERAGE	
Mike Zunino	.371, 20
Brian Rose	.357, 200
Will Harman	.356, 197
AT BATS	
Mike Zunino	264, 20
Brian Jeroloman	248, 200
Mike Zunino	245, 201
RUNS	
Mike Zunino	75, 20
David Ross	54, 199
Mike Zunino	53, 201
HITS	00.20
Mike Zunino	98, 20
Mario Linares Mike Zunino	82, 199 79, 201
David Ross	79, 20 79, 199
DOUBLES	
Mike Zunino	28, 20
Mike Zunino	23, 20
Mario Linares	22, 199
TRIPLES	
Glenn Carpenter	3, 198
Len Scheinhoft	3, 196
Eight players tied with	
HOME RUNS	
Mike Zunino	19, 2011, 20
Tony Socarras	19, 200
David Ross	19, 199
RUNS BATTED IN	60.400
David Ross Mike Zunino	69, 199
Tony Socarras	67, 2011, 20 ⁻ 64, 200
FIRST BASE BATTING AVERAGE	
Matt LaPorta	.402, 200
Javier Ortiz	.392, 198
Brad Wilkerson	.386, 199
AT BATS	
Kurt Keene	282, 200
Matt LaPorta	265, 200
Ryan Shealy	261, 200
RUNS	02.400
Brad Wilkerson	82, 199
Matt LaPorta Ryan Shealy	75, 200 73, 200
HITS	
Kurt Keene	103, 200 99, 200

DOUBLES	
Kurt Keene	20, 2000
Peter Alonso	18, 2016
Preston Tucker	17, 2010
Chan Perry	17, 1994
TRIPLES	
Brandon McArthur	4, 2008
Kurt Keene	4, 2000
Brent Killen	4, 1991
Dave Falcone	4, 1981
Chuck Sandberg	4, 1979
Bill Finney	4, 1975
HOME RUNS	
Matt LaPorta	26, 2005
Ryan Shealy	
Brad Wilkerson	23, 2002 23, 1997
BIAU WIIKEISUII	23, 1997
RUNS BATTED IN	
Preston Tucker	85, 2009
Ryan Shealy	80, 2002
Matt LaPorta	79, 2005
SECOND BAS	SE
BATTING AVERAGE	
Jim Yonker	.358, 1981
Josh Adams	.349, 2009
David Eckstein	.348, 1995
AT BATS	
David Eckstein	302, 1996
Adam Davis	294, 2005
Dalton Guthrie	282, 2015
RUNS	
David Eckstein	85, 1997
Mark Kiger	78, 2000
David Eckstein	76, 1996
HITS	
David Eckstein	102, 1996
David Eckstein	94, 1997
Adam Davis	90, 2005
DOUBLES	
David Eckstein	19, 1996
David Eckstein	18, 1997
Jonathan Tucker	17, 2003
TDIDLEC	
IKIPLES	6, 1994
	0,1337
Tripp MacKay	4, 2016
Tripp MacKay Deacon Liput	4, 2016 4, 1980
Tripp MacKay Deacon Liput Ronnie Deans	4, 2016
Tripp MacKay Deacon Liput Ronnie Deans Earl Montgomery	4, 2016 4, 1980 4, 1964
Tripp MacKay Deacon Liput Ronnie Deans Earl Montgomery HOME RUNS Ted Rich	4, 2016 4, 1980 4, 1964
Tripp MacKay Deacon Liput Ronnie Deans Earl Montgomery HOME RUNS Ted Rich Adam Davis	4, 2016 4, 1980 4, 1964 13, 1992 12, 2005
TRIPLES Tripp MacKay Deacon Liput Ronnie Deans Earl Montgomery HOME RUNS Ted Rich Adam Davis Billy Minnis Jim Yonker	4, 2016 4, 1980 4, 1964

RUNS BATTED IN	C3 3005
Adam Davis David Eckstein	63, 2005 60, 1996
Mark Kiger	57, 2000
ion ringer	37,2000
SHORTSTOP	
AVERAGE Mark Kiger	.403, 2002
Roger Holt	.353, 1979
Cevin Estrada	.351, 2001
AT BATS	
Dalton Guthrie	279, 2016
ohn Tamargo	267, 1996
ichie Martin	265, 2015
RUNS	
Mark Kiger	90, 2002
Mark Ellis teve Lombardozzi	69, 1998 68, 1981
teve comparuozzi	00, 1301
HITS Mark Kiger	104, 2002
(evin Estrada	88, 2001
evin Polcovich	88, 1991
DOUBLES	
hris Lombardozzi	23, 1985
ohn Tamargo	20, 1996
Mark Ellis	18, 1998, 1999
RIPLES	
Iolan Fontana	5, 2011
Roger Holt	5, 1975 4, 2015
Richie Martin Mark Kiger	4, 2015
	1, 2002
HOME RUNS Mark Ellis	14, 1998
Tole Figueroa	11, 2007
Mark Kiger	11, 2002
RUNS BATTED IN	
ole Figueroa	57, 2008
Mark Kiger	55, 2002
1ark Ellis	51, 1998
THIRD BASE	
BATTING AVERAGE	
	.414, 2002
	.374, 1995
hris Wiggs	270 1000
hris Wiggs	.370, 1989
Chris Wiggs Herbert Perry AT BATS	
Pat Osborn Chris Wiggs Herbert Perry AT BATS Ionathan Tucker Mark Filis	268, 2004
Chris Wiggs Herbert Perry AT BATS	268, 2004 267, 1997 264, 2010
hris Wiggs Ierbert Perry AT BATS onathan Tucker Mark Ellis uustin Maddox	268, 2004 267, 1997
hris Wiggs lerbert Perry AT BATS onathan Tucker dark Ellis ustin Maddox	268, 2004 267, 1997 264, 2010
hris Wiggs Herbert Perry AT BATS onathan Tucker Mark Ellis	268, 2004 267, 1997

HITS Pat Osborn	104, 2002
Herbert Perry	90, 1989
Herbert Perry	89, 1991
DOUBLES	
Derek Nicholson	20, 1998
Brett Dowdy	18, 2003
Dean Empie	18, 1977
TRIPLES	
Josh Tobias	5, 2015
Tom Moore	5, 1962
Jonathan Tucker	4, 2004
Derek Nicholson	4, 1998
Dan Cushman	4, 1966
Tom Moore	4, 1963
HOME RUNS	
Austin Maddox	17, 2010
Pat Osborn	17, 2002
Derek Nicholson	15, 1998
Herbert Perry	15, 1991
RUNS BATTED IN	
Pat Osborn	76, 2002
Austin Maddox	72, 2010
Derek Nicholson	67, 1998
OUTFIELD	
OUTFIELD BATTING AVERAGE Allen Trammell	.425. 1965
BATTING AVERAGE Allen Trammell	.407, 1996
BATTING AVERAGE Allen Trammell Brad Wilkerson Scott Ruskin	.407, 1996
BATTING AVERAGE Allen Trammell Brad Wilkerson Scott Ruskin AT BATS	.407, 1996 .406, 1984
BATTING AVERAGE Allen Trammell Brad Wilkerson Scott Ruskin	.407, 1996 .406, 1984 288, 1991
BATTING AVERAGE Allen Trammell Brad Wilkerson Scott Ruskin AT BATS Dave Majeski	.407, 1996 .406, 1984 288, 1991 286, 2011
BATTING AVERAGE Allen Trammell Brad Wilkerson Scott Ruskin AT BATS Dave Majeski Preston Tucker	.407, 1996 .406, 1984 288, 1991 286, 2011
BATTING AVERAGE Allen Trammell Brad Wilkerson Scott Ruskin AT BATS Dave Majeski Preston Tucker Buddy Reed	.407, 1996 .406, 1984 288, 1991 286, 2011 282, 2015
BATTING AVERAGE Allen Trammell Brad Wilkerson Scott Ruskin AT BATS Dave Majeski Preston Tucker Buddy Reed RUNS	.407, 1996 .406, 1984 288, 1991 286, 2011 282, 2015
BATTING AVERAGE Allen Trammell Brad Wilkerson Scott Ruskin AT BATS Dave Majeski Preston Tucker Buddy Reed RUNS Brad Wilkerson Ned Brigham	.407, 1996 .406, 1984 288, 1991 286, 2011 282, 2015 86, 1998 78, 1989
BATTING AVERAGE Allen Trammell Brad Wilkerson Scott Ruskin AT BATS Dave Majeski Preston Tucker Buddy Reed RUNS Brad Wilkerson	.407, 1996 .406, 1984 288, 1991 286, 2011 282, 2015 86, 1998 78, 1989
BATTING AVERAGE Allen Trammell Brad Wilkerson Scott Ruskin AT BATS Dave Majeski Preston Tucker Buddy Reed RUNS Brad Wilkerson Ned Brigham Avery Barnes HITS Jeff Corsaletti	.407, 1996 .406, 1984 288, 1991 286, 2011 282, 2015 86, 1998 78, 1989 75, 2009
BATTING AVERAGE Allen Trammell Brad Wilkerson Scott Ruskin AT BATS Dave Majieski Preston Tucker Buddy Reed RUNS Brad Wilkerson Ned Brigham Avery Barnes HITS Ieff Corsaletti Brad Wilkerson	.407, 1996 .406, 1984 288, 1991 286, 2011 282, 2015 86, 1998 78, 1989 75, 2009
BATTING AVERAGE Allen Trammell Brad Wilkerson Scott Ruskin AT BATS Dave Majeski Preston Tucker Buddy Reed RUNS Brad Wilkerson Ned Brigham Avery Barnes HITS Jeff Corsaletti	.407, 1996 .406, 1984 288, 1991 286, 2011 282, 2019 86, 1998 78, 1985 75, 2009
BATTING AVERAGE Allen Trammell Brad Wilkerson Scott Ruskin AT BATS Dave Majeski Preston Tucker Buddy Reed RUNS Brad Wilkerson Ned Brigham Avery Barnes HITS Epff Corsaletti Brad Wilkerson Tim Olson	.407, 1996 .406, 1984 288, 1991 286, 2011 282, 2015 86, 1998 75, 2005 100, 2005 98, 1996 97, 2000
BATTING AVERAGE Allen Trammell Brad Wilkerson Scott Ruskin AT BATS Dave Majeski Preston Tucker Buddy Reed RUNS Bad Wilkerson Ned Brigham Avery Barnes HITS Jeff Corsaletti Brad Wilkerson Tim Olson Casey Smith DOUBLES	.407, 1996 .406, 1984 288, 199 286, 201 282, 2015 86, 1998 78, 1986 75, 2005 98, 1996 97, 2000 97, 1998
BATTING AVERAGE Allen Trammell Brad Wilkerson Scott Ruskin AT BATS Dave Majeski Preston Tucker Buddy Reed RUNS Brad Wilkerson Ned Brigham Avery Barnes HITS Jeff Corsaletti Brad Wilkerson Tim Olson Casey Smith DOUBLES Preston Tucker	.407, 1996 .406, 1984 .288, 1991 .286, 2011 .282, 2015 .86, 1998 .75, 2009 .75, 2009 .97, 1998 .23, 2011
BATTING AVERAGE Allen Trammell Brad Wilkerson Scott Ruskin AT BATS Dave Majeski Preston Tucker Buddy Reed RUNS Bad Wilkerson Ned Brigham Avery Barnes HITS Jeff Corsaletti Brad Wilkerson Tim Olson Casey Smith DOUBLES	.407, 1996 .406, 1984 .406, 1984 .288, 2011 .282, 2015 .86, 1998 .78, 1985 .75, 2005 .98, 1996 .97, 2006 .97, 1998 .23, 2011 .23, 2011
BATTING AVERAGE Allen Trammell Brad Wilkerson Scott Ruskin AT BATS Dave Majeski Preston Tucker Buddy Reed RUNS Brad Wilkerson Ned Brigham Avery Barnes HITS Jeff Corsaletti Brad Wilkerson Tim Olson Casey Smith DOUBLES Preston Tucker	.407, 1996 .406, 1984 .288, 1991 .286, 2011 .282, 2015 .86, 1998 .75, 2009 .100, 2005 .98, 1996 .97, 2000 .97, 1998 .23, 2011 .23, 1998
BATTING AVERAGE Allen Trammell Brad Wilkerson Scott Ruskin AT BATS Dave Majeski Preston Tucker Buddy Reed RUNS Brad Wilkerson Ned Brigham Avery Barnes HITS Jeff Corsaletti Brad Wilkerson Tim Olson Casey Smith DOUBLES Preston Tucker Greg Catalanotte	.407, 1996 .406, 1984 .288, 1991 .286, 2011 .282, 2015 .86, 1998 .75, 2009 .100, 2005 .98, 1996 .97, 2000 .97, 1998 .23, 2011 .23, 1998
BATTING AVERAGE Allen Trammell Brad Wilkerson Scott Ruskin AT BATS Dave Majeski Preston Tucker Buddy Reed RUNS Bad Wilkerson Ned Brigham Avery Barnes HITS Jeff Corsaletti Brad Wilkerson Tim Olson Casey Smith DOUBLES Preston Tucker Greg Catalanotte Mike Moberg	.407, 1996 .406, 1984 .288, 1991 .286, 2011 .282, 2015 .86, 1998 .75, 2009 .100, 2005 .98, 1996 .97, 2000 .97, 1998 .23, 2011 .23, 1998 .23, 1990
BATTING AVERAGE Allen Trammell Brad Wilkerson Scott Ruskin AT BATS Dave Majeski Preston Tucker Buddy Reed RUNS Berad Wilkerson Ned Brigham Avery Barnes HITS Jeff Corsaletti Brad Wilkerson Tim Olson Casey Smith DOUBLES Preston Tucker Greg Catalanotte Mike Moberg TRIPLES	.425, 1965 .407, 1996 .406, 1984 .288, 1991 .286, 2011 .282, 2015 .86, 1998 .75, 2009 .97, 2000 .97, 1998 .23, 2011 .23, 1998 .23, 1990 .11, 1993 .11, 1979 .7, 1978

Brad Wilkerson	23, 199
Greg Catalanotte	18, 199
Harrison Bader	17, 20
Ben Harrison	17, 200
RUNS BATTED IN	
Tim Olson	75, 200
Preston Tucker	74, 20
Ben Harrison	70, 200
Brad Wilkerson	70, 199
DESIGNATE	
HITTER (SI	
BATTING AVERAGE	
Chuck Hazzard	.366, 199
Dave Falcone	.365, 198
Mike Stanley	.364, 198
AT BATS	205 400
Chuck Hazzard	265, 199
JJ Schwarz	256, 20
JJ Schwarz	252, 201
RUNS	CO 20-
JJ Schwarz	60, 20
Tony Stevens	53, 197
Mario Garza	52, 200
Aaron Davidson Chuck Hazzard	52, 200
	52, 199
HITS Chuck Hazzard	97, 199
Schwarz	
JJ SCIIWAIZ Jason Dill	85, 20° 80, 200
	8U, 2UL
DOUBLES	40 40
Tony Stevens	19, 197
Mario Garza	18, 200
Mario Linares	17, 198
TRIPLES	
Dave Adeimy	4, 197
JJ Schwarz	3, 2015, 201
James Eidam	3, 199
Brian Duva	3, 199
Mike Stanley	3, 198
HOME RUNS	40.00
Schwarz	18, 20
Chuck Hazzard	18, 199
Mario Garza	13, 200
RUNS BATTED IN	BA :
Tony Stevens	79, 197
JJ Schwarz	73, 20
Chuck Hazzard	67, 199

ALL-TIME BATTING AVERAGE TEAM

	Mike Zunino	.371, 2011
1B	Matt LaPorta	.402, 2007
2B	Jim Yonker	.358, 1981
SS 3B	Mark Kiger	.403, 2002
3B	Pat Osborn	.414, 2002
OF	Allen Trammell	.425, 1965
OF	Brad Wilkerson	.407, 1996
OF	Scott Ruskin	.406, 1984
DH	Chuck Hazzard	.366, 1996

ALL-TIME HOME RUN TEAM

L	Mike Zunino	19, 2011, 2012
	Tony Socarras	19, 2000
	David Ross	19, 1998
1B	Matt LaPorta	26, 2005
2B	Ted Rich	13, 1992
SS	Mark Ellis	14, 1998
3B	Austin Maddox	17, 2010
	Pat Osborn	17, 2002
OF	Brad Wilkerson	23, 1998
OF	Greg Catalanotte	18, 1999
OF	Ben Harrison	17, 2004
DH	JJ Schwarz	18, 2015
	Chuck Hazzard	18, 1996

ALL-TIME RBI TEAM

С	David Ross	69, 1998
1B	Preston Tucker	85, 2009
2B	Adam Davis	63, 2005
SS	Cole Figueroa	57, 2008
3B	Pat Osborn	76, 2002
OF	Tim Olson	75, 2000
OF	Preston Tucker	74, 2011
OF	Ben Harrison	70, 2004
OF	Brad Wilkerson	70, 1998
DH	Tony Stevens	79, 1979

*All records since 1961 (min. 100 AB) Active Gators in **BOLD**

FLORIDA INDIVIDUAL CAREER RECORDS

BATTING

*All batting records since 1961 (min. 200 AB) unless otherwise noted

GAMES PLAYED

1.	Preston Tucker	265, 2009-12
2.	Josh Adams	253, 2008-11
3.	Mario Linares	247, 1988-91
4.	Daniel Pigott	243, 2009-12
5.	Dave Majeski	242, 1989-92
6.	Brian Duva	241, 1991-94
7.	Jeff Corsaletti	239, 2002-05
8.	Ryan Larson	234, 2014-17
	Matt den Dekker	234, 2007-10
10.	Brian Leclerc	225, 2004-07

GAMES STARTED (SINCE 1983)

1.	Preston Tucker	259, 2009-12
2.	Josh Adams	252, 2008-11
3.	Brian Duva	234, 1991-94
4.	Mario Linares	227, 1988-91
5.	Matt den Dekker	220, 2007-10
6.	Brian Leclerc	212, 2004-07
7.	Brandon McArthur	211, 2005-09
	Mark Ellis	211, 1996-99
9.	JJ Schwarz	207, 2015-17
	Daniel Pigott	207, 2009-12
	Jeff Corsaletti	207, 2002-05

BATTING AVERAGE

1.	Brad Wilkerson	.381, 1996-98
2.	Casey Smith	.372, 1997-98
3.	Scott Ruskin	.367, 1982-85
4.	Derek Nicholson	.365, 1997-98
5.	Jim Watkins	.362, 1978-79
6.	Scott Lusader	.356, 1984-85
7.	Dave Falcone	.352, 1980-81
8.	Chris Wiggs	.351, 1994-95
9.	Mike Stanley	.350, 1982-85
10.	Glenn Carpenter	.349, 1980-81

AT BATS

1.	Preston Tucker	1,035, 2009-12
2.	Josh Adams	941, 2008-11
	Mark Ellis	941, 1996-99
4.	Brian Duva	874, 1991-94
5.	Matt den Dekker	844, 2007-10
6.	Mario Linares	830, 1988-91
7.	Jeff Corsaletti	824, 2002-05
8.	Dalton Guthrie	814, 2015-17
9.	David Eckstein	812, 1994-97
	Dave Majeski	812, 1989-92

RUNS SCORED

1.	Mark Ellis	240, 1996-99
2.	Brad Wilkerson	239, 1996-98
3.	David Eckstein	222, 1994-97
4.	Matt den Dekker	220, 2007-10
5.	Mark Kiger	212, 2000-02
6.	Preston Tucker	210, 2009-12
7.	Matt LaPorta	197, 2004-07
8.	Ben Harrison	194, 2001-04
9.	Adam Davis	187, 2004-06
10.	Dave Majeski	186, 1989-92

HITS

1.	Preston Tucker	341, 2009-12	
2.	Mark Ellis	319, 1996-99	
3.	Josh Adams	287, 2008-11	
4.	David Eckstein	276, 1994-97	
5. 6.	Jeff Corsaletti	273, 2002-05	
6.	Brad Wilkerson	266, 1996-98	
7.	Matt den Dekker	262, 2007-10	
	Dave Majeski	262, 1989-92	
9.	Mike Stanley	255, 1982-85	
10.	Mark Kiger	253, 2000-02	

υU	JUBLES	
1.	Preston Tucker	70, 2009-12
2.	Mark Ellis	61, 1996-99
3.	Mario Linares	60, 1988-91
4.	Mike Zunino	58, 2010-12
5.	Jeff Corsaletti	56, 2002-05
6.	Josh Adams	51, 2008-11
	David Eckstein	51, 1994-97
	Rodney Brewer	51, 1985-87
9.	Daniel Pigott	50, 2009-12
	Brad Wilkerson	50, 1996-98

TRIPLES

1.	Brian Duva	21, 1991-94
2.	Rob Teegarden	15, 1978-79
3.	Avery Barnes	12, 2006-09
4.	Buddy Reed	11, 2014-16
5.	John Dunlap	10, 1982-83
	Roger Holt	10, 1975-77
	Bernie Haskins	10, 1961-63
8.	Mark Kiger	9, 2000-02
	Brad Wilkerson	9, 1996-98
	Tom Moore	9, 1962-63

HOME RUNS

1.	Matt LaPorta	74, 2004-07
2.	Preston Tucker	57, 2009-12
3.	Brad Wilkerson	55, 1996-98
4.	Mike Zunino	47, 2010-12
5.	Ben Harrison	40, 2001-04
6.	Ryan Shealy	39, 1999-2002
7.	JJ Schwarz	37, 2015-17
8.	Mark Ellis	36, 1996-99
	Mario Linares	36, 1988-91
10.	Matt den Dekker	33, 2007-10

RUNS BATTED IN

1.	Preston Tucker	258, 2009-12
2.	Brad Wilkerson	214, 1996-98
3.	Matt LaPorta	206, 2004-07
4.	Ben Harrison	193, 2001-04
5.	JJ Schwarz	189, 2015-17
6.	Josh Adams	188, 2008-11
7.	Mike Zunino	175, 2010-12
8.	Mario Linares	174, 1988-91
9.	Mark Ellis	164, 1996-99
10.	Matt den Dekker	159, 2007-10
	Jeff Corsaletti	159, 2002-05

TOTAL BASES

I U I AL DAJEJ		
1.	Preston Tucker	596, 2009-12
2.	Mark Ellis	500, 1996-99
3.	Brad Wilkerson	499, 1996-98
4.	Matt LaPorta	492, 2004-07
5.	Josh Adams	437, 2008-11
6.	Ben Harrison	427, 2001-04

Mike Zunino 425, 2010-12 Mario Linares 419, 1988-91 David Eckstein 412, 1994-97

SLUGGING PERCENTAGE

	Brad Wilkerson	.714, 1996-98
	Dave Falcone	.692, 1980-81
l.	Matt LaPorta	.681, 2004-07
l.	David Ross	.660, 1998
).	Scott Ruskin	.635, 1982-85
).	Mike Zunino	.620, 2010-12
	Greg Catalanotte	.620, 1998-99
3.	Derek Nicholson	.615, 1997-98
).	Mario Garza	.611, 2002-03
N.	C.I. Smith	604 2002-04

WA	NALKS				
	Brad Wilkerson	224, 1996-98			
2.	Mike Stanley	175, 1982-85			
3.	Nolan Fontana	153, 2010-12			
1.	Mark Kiger	152, 2000-02			
).	Matt LaPorta	140, 2004-07			
ō.	Jason Dill	139, 1998-2001			
7.	Brian Reimsnyder	132, 1988-89			
3.	Preston Tucker	127, 2009-12			
9.	Matt Siegel	124, 1998-2001			
n.	Brian Jeroloman	123, 2004-06			

HIT BY PITCH (SINCE 1986)

••••	DI III (SIIICE	.500,
1.	Matt LaPorta	51, 2004-07
2.	Brian Rose	48, 2000-03
3.	David Eckstein	41, 1994-97
4.	Josh Tobias	33, 2012-15
5.	Stephen Barton	32, 2003-06
6.	Richie Martin	29, 2013-15
	Justin Tordi	29, 2003-05
8.	Matt den Dekker	26, 2007-10
9.	Harrison Bader	25, 2013-15
	Daniel Pigott	25, 2009-12
	Ben Harrison	25, 2001-04
	Steve Zerr	25, 1988-89

STRIKEOUTS

	Josh Adams	187, 2008-11
	Mario Linares	181, 1988-91
	Brian Leclerc	172, 2004-07
	Ben Harrison	161, 2001-04
	JJ Schwarz	160, 2015-17
	Matt den Dekker	157, 2007-10
	Buddy Reed	156, 2014-16
	Matt LaPorta	154, 2004-07
	Bo Camposano	151, 1990-93
۵.	Justin Tordi	146, 2003-05

SACRIFICE BUNTS (SINCE 1985)

1.	Nolan Fontana	27, 2010-12
	Josh Adams	27, 2008-11
3.	Daniel Pigott	26, 2009-12
	Aaron Sobieraj	26, 2000-02
5.	Justin Tordi	25, 2003-05
6.	Cody Dent	24, 2010-13
7.	Brian Jeroloman	23, 2004-06
8.	Buddy Reed	20, 2014-16
	Mark Ellis	20, 1996-99
9.	Jonathan Tucker	19, 2002-04
	Bruce Crabbe	19, 1982-84

SACRIFICE FLIES

1.	JJ Schwarz	18, 2015-17
2.	Taylor Gushue	17, 2012-14
	Mike Zunino	17, 2010-12
	Mario Linares	17, 1988-91
5.	Dalton Guthrie	14, 2015-17
	Justin Shafer	14, 2012-14
	Nolan Fontana	14, 2010-12
	Daniel Pigott	14, 2009-12
	Jason Dill	14, 1998-2001
10.	Mark Kiger	13, 2000-02
	Matt Siegel	13, 1998-2001
	Derek Nicholson	13, 1997-98

STOLEN BASES

	OLLIN DAUGES	
1.	Brian Duva	103, 1991-94
2.	David Eckstein	93, 1994-97
3. 4.	Dave Majeski	75, 1989-92
4.	Nick Belmonte	66, 1976-77
5.	Matt den Dekker	65, 2007-10
	Jim Watkins	65, 1978-79
7.	Aaron Davidson	59, 2000-02
8.	Mark Ellis	56, 1996-99
9.	Adam Davis	55, 2004-06
	Roger Holt	55, 1975-77

ON-BASE PERCENTAGE

Oi	I DYDE I FICERIAGE	•
1.	Brad Wilkerson	.531, 1996-98
2.	Mike Stanley	.479, 1982-85
	Craig McGraw	.479, 1980-81
	Jim Watkins	.479, 1978-79
5.	Scott Ruskin	.476, 1982-85
6.	Steve Lombardozzi	.474, 1980-81
7.	Albie Scoggins	.465, 1982-83
8.	Brian Reimsnyder	.464, 1988-89
9.	Matt LaPorta	.459, 2004-07
	Brent Killen	.459, 1991-92

FIELDING

*All fielding records since 1977 (min. 200 chances) unless otherwise noted

FIELDING PERCENTAGE

1.	Jonathan Pigott	1.000, 2007-1
2.	Mike Rivera	.996, 2015-1
3.	Mike Zunino	.995, 2010-1
4.	JJ Schwarz	.993, 2015-1
	Brent Killen	.993, 1991-9
	Chuck Sandberg	.993, 197
7.	Mark Kolozsvary	.992, 2015-1
	Kevin Lewis	.992, 199
8.	Taylor Gushue	.990, 2012-1
	Brian Johnson	.990, 2010-1
	Teddy Foster	.990, 2007-0
	Brad Dantzler	.990, 1983-8

PUTOUTS

ru	10013	
1.	Matt LaPorta	1,659, 2004-07
2.	Mike Zunino	1,340, 2010-12
3.	Preston Tucker	1,197, 2009-12
4.	Ryan Shealy	1,178, 1999-2002
5.	Brent Killen	1,120, 1991-92
6.	Brian Jeroloman	1,081, 2004-06
7.	Mike Rivera	1,074, 2015-17
8.	Peter Alonso	1,028, 2014-16
9.	Taylor Gushue	989, 2012-14
10.	C.J. Smith	980, 2002-04

ASSISTS

1.	David Eckstein	675, 1994-97
2.	Adam Davis	670, 2004-06
3.	Josh Adams	644, 2008-11
4.	Justin Tordi	637, 2003-05
5.	Mark Ellis	624, 1996-99
6.	Nolan Fontana	586, 2010-12
7.	Dalton Guthrie	537, 2015-17
8.	Mark Kiger	536, 2000-02
9.	Casey Turgeon	522, 2012-14
10.	Roger Holt	510, 1975-77

DOUBLE PLAYS (SINCE 1986)

	DOODLE I ENTIN (SINCE 1500)		
1.	Josh Adams	152, 2008-11	
2.	Matt LaPorta	145, 2004-07	
3.	Justin Tordi	142, 2003-05	
	David Eckstein	142, 1994-97	
5.	Adam Davis	136, 2004-06	
6.	Mark Kiger	120, 2000-02	
7.	Ryan Shealy	116, 1999-2002	
8.	Brent Killen	110, 1991-92	
9.	Casey Turgeon	100, 2012-14	
10.	C.J. Smith	99, 2002-04	

1.	Bruce Crabbe	59, 1982-8
2.	Mark Ellis	56, 1996-9
3.	Adam Davis	53, 2004-0
4.	Larry Hall	52, 1976-7
4. 5. 6.	Herbert Perry	50, 1988-9
6.	Kevin Polcovich	49, 1991-9
	Roger Holt	49, 1975-7
8.	John Tamargo	48, 1994-9
9.	Brandon McArthur	47, 2005-0
10.	Pat Osborn	46, 2000-0

ΓU	10013	
1.	Matt LaPorta	1,659, 2004-07
2.	Mike Zunino	1,340, 2010-12
3.	Preston Tucker	1,197, 2009-12
4.	Ryan Shealy	1,178, 1999-2002
5.	Brent Killen	1,120, 1991-92
6.	Brian Jeroloman	1,081, 2004-06
7.	Mike Rivera	1,074, 2015-17
8.	Peter Alonso	1,028, 2014-16
9.	Taylor Gushue	989, 2012-14
10.	C.J. Smith	980, 2002-04

20	ODEL I EKID (DII	102 1300/
1.	Josh Adams	152, 2008-11
2.	Matt LaPorta	145, 2004-07
3.	Justin Tordi	142, 2003-05
	David Eckstein	142, 1994-97
5.	Adam Davis	136, 2004-06
6.	Mark Kiger	120, 2000-02
7.	Ryan Shealy	116, 1999-2002
8.	Brent Killen	110, 1991-92
9.	Casey Turgeon	100, 2012-14
10.	C.J. Smith	99, 2002-04

ERRORS

1.	Bruce Crabbe	59, 1982-84
2.	Mark Ellis	56, 1996-99
3. 4.	Adam Davis	53, 2004-06
4.	Larry Hall	52, 1976-79
5. 6.	Herbert Perry	50, 1988-91
6.	Kevin Polcovich	49, 1991-92
	Roger Holt	49, 1975-77
8.	John Tamargo	48, 1994-96
9.	Brandon McArthur	47, 2005-09
10.	Pat Osborn	46, 2000-02

1.	Jonathan Pigott	1.000, 2007-10
2.	Mike Rivera	.996, 2015-17
3.	Mike Zunino	.995, 2010-12
4.	JJ Schwarz	.993, 2015-17
	Brent Killen	.993, 1991-92
	Chuck Sandberg	.993, 1979
7.	Mark Kolozsvary	.992, 2015-17
	Kevin Lewis	.992, 1992
8.	Taylor Gushue	.990, 2012-14
	Brian Johnson	.990, 2010-12
	Teddy Foster	.990, 2007-09
	Brad Dantzler	.990, 1983-84

1.	Matt LaPorta	1,659, 2004-07
2.	Mike Zunino	1,340, 2010-12
3.	Preston Tucker	1,197, 2009-12
4.	Ryan Shealy	1,178, 1999-2002
5.	Brent Killen	1,120, 1991-92
6.	Brian Jeroloman	1,081, 2004-06
7.	Mike Rivera	1,074, 2015-17
8.	Peter Alonso	1,028, 2014-16
9.	Taylor Gushue	989, 2012-14
10.	C.J. Smith	980, 2002-04

Matt LaPorta's name can be found throughout numerous categories on the Gators' all-time lists.



JOSH ADAMS



DAVID ECKSTEIN



MARK KIGER



PRESTON TUCKER



BRAD WILKERSON

FLORIDA INDIVIDUAL CAREER RECORDS

PITCHING

*All pitching records since 1961 (min. 1 IP per game) unless otherwise noted

APPEARANCES

1.	Connor Falkenbach	124, 2002-05
2.	Greg Larson	122, 2009-12
3.	Darren O'Day	117, 2003-06
4.	John Pricher	104, 1989-92
5.	Josh Fogg	103, 1996-98
6.	Kirby Snead	101, 2014-16
7.	Josh Edmondson	96, 2005-08
8.	Bobby Poyner	89, 2012-15
9.	Steven Rodriguez	86, 2010-12
10.	Rob Bonanno	85, 1991-94

GAMES STARTED

1.	Bryan Ball	55, 2003-06
	Marc Valdes	55, 1991-93
3.	Logan Shore	52, 2014-16
	Hudson Randall	52, 2010-12
5.	Alex Faedo	48, 2015-17
	Matt McClendon	48, 1997-99
7.	Tommy Bond	47, 1995-98
8.	Brian Johnson	46, 2010-12
9.	Stephen Locke	44, 2005-09
	Alex Hart	44, 1999-2002
	John Burke	44, 1990-92

COMPLETE GAMES

1.	Pete Teixeira	17, 1978-79
2.	Marc Valdes	16, 1990-93
3.	Russ Kibler	15, 1983-84
	Rich Bombard	15, 1981-82
	Larry Mikesell	15, 1980-81
	Ron Crum	15, 1977-78
7.	Clay Daniel	14, 1983-84
8.	Jeff Gidcumb	13, 1988-89
9.	John Burke	12, 1990-92
	Johnny Wiggs	12, 1988-89
	Mike Krnisch	12, 1981-82

SOLO SHUTOUTS (SINCE 1967)

1.	Pete Teixeira	5, 1978-79
2.	Marc Valdes	4, 1991-93
	Ron Crum	4, 1977-78
4.	Rob Bonanno	3, 1991-94
	John Burke	3, 1990-92
	Johnny Wiggs	3, 1988-89
	Clay Daniel	3, 1983-84
	Bruce Baker	3, 1975-77
	Glen Pickren	3, 1968-70

EARNED RUN AVERAGE

1.	Charles Anderson	1.04, 1963-64
2.	Wayne Rogers	1.67, 1968-70
3.	Michael Byrne (91.2 IP)	2.06, 2016-17
4.	Glenn Pickren	2.12, 1968-70
5.	Jim Courier	2.16, 1967-69
	Jim Biggart	2.16, 1962-63
7.	Steven Rodriguez (127.2 IP)	2.19, 2010-12
8.	Kelly Prior	2.22, 1965-67
9.	Dan Griffin	2.26, 1964-66
10.	Burt Touchberry	2.33, 1955-57
11.	Logan Shore (313.1 IP)	2.41, 2014-16

EARNED RUN AVERAGE (SINCE 1974 - ALUM. BATS)

(SINCE IS) I MEGINISMIS,		
1.	Michael Byrne (91.2 IP)	2.06, 2016-17
2.	Steven Rodriguez (127.2 IP)	2.19, 2010-12
3.	Logan Shore (313.1 IP)	2.41, 2014-16
4.	Byron Jefferson	2.50, 1983-84
5.	Hudson Randall (315.2 IP)	2.62, 2010-12
6.	Scott Ruskin	2.71, 1982-85
7.	Shaun Anderson (86.0 IP)	2.72, 2014-16
8.	Kirby Snead (111.1 IP)	2.75, 2014-16
9.	Alex Faedo (289.2 IP)	2.80, 2015-17
	Kevin Chapman (93.1 IP)	2.80, 2007-10
	Bruce Baker	2.80, 1975-77

1.	Marc Valdes	31, 1991-93
2.	Logan Shore	30, 2014-16
3.	Alex Faedo	28, 2015-17
	Hudson Randall	28, 2010-12
	Rob Bonanno	28, 1991-94
6.	Brad Wilkerson	26, 1996-98
7.	Jeff Gidcumb	25, 1988-89
	Doug Corbett	25, 1971-74
9.	Dan Eggart	24, 1962-65
10.	Alex Panteliodis	23, 2010-11
	Darren O'Day	23, 2003-06
	Darren McClellan	23, 1993-95
	Johnny Wiggs	23, 1988-89

INSSES

	203323		
1.	Craig Pippin	19, 1975-78	
	Doug Corbett	19, 1971-74	
3.	Bryan Ball	18, 2003-06	
	Doug Brennan	18, 1990-93	
5.	Billy Bullock	15, 2007-09	
	John Burke	15, 1990-92	
7.	Tommy Boss	14, 2002-05	
	Matt McClendon	14, 1997-99	
9.	Darren McClellan	13, 1993-95	
	Marc Valdes	13, 1991-93	

WINNING PERCENTAGE (MIN. 20 DECISIONS)

	.824 (28-6), 2015-17
Ron Scott	.810 (17-4), 1991-93
Johnny Wiggs	.793 (23-6), 1988-89
Jim Courier	.778 (21-6), 1967-69
Larry Mikesell	.769 (20-6), 1980-81
Ron Crum	.762 (16-5), 1977-78
Kelly Prior	.762 (16-5), 1965-67
Jim Biggart	.750 (15-5), 1962-64
Bruce Baker	.739 (17-6), 1975-77
Hudson Randall	.737 (28-10), 2010-12
	Johnny Wiggs Jim Courier Larry Mikesell Ron Crum Kelly Prior Jim Biggart Bruce Baker

WINNING PERCENTAGE (MIN. 10 DECISIONS)

(I-IIIII TO DECISIONS)		
1.	Jackson Kowar	.938 (15-1), 2016-17
2.	Eddie Rojas	.909 (10-1), 2000-01
3.	Don Carr	.900 (9-1), 1981-84
4.	Mike Pete	.875 (14-2), 2002-05
5.	Karsten Whitson	.867 (13-2), 2011-12, 14
6.	Alan Horne	.833 (10-2), 2005
7.	Alex Faedo	.824 (28-6), 2015-17
8.	Ron Scott	.810 (17-4), 1991-93
9.	Aaron Rhodes	.800 (8-2), 2013-15
10.	Johnny Wiggs	.793 (23-6), 1988-89
11.	lim Courier	.778 (21-6), 1967-69

SAVES (SINCE 1977)

1.	John Pricher	25, 1988-92
2.	Josh Fogg	22, 1996-98
	Danny Wheeler	22, 1994-96
4.	Darren O'Day	20, 2003-06
5.	Michael Byrne	19, 2016-17
6.	Austin Maddox	17, 2010-12
	Jamie McAndrew	17, 1987-89
8.	Connor Falkenbach	16, 2002-05
9.	Shaun Anderson	14, 2014-16
10.	Johnny Magliozzi	12, 2012-13

INNINGS PITCHED

1.	Ligit Agines	JJT.2, IJJI JJ
2.	Rob Bonanno	365.2, 1991-94
3.	Doug Corbett	334.2, 1971-74
4.	Hudson Randall	315.2, 2010-12
5.	Logan Shore	313.1, 2014-16
6.	Connor Falkenbach	295.2, 2002-05
7.	Alex Faedo	289.2, 2015-17
	Bryan Ball	289.2, 2003-06
9.	Darren McClellan	287.1, 1993-95
10.	Matt McClendon	273.2, 1997-99

HITS ALLOWED

	Matt McClendon	348, 1997-99
	Marc Valdes	346, 1991-93
	Bryan Ball	330, 2003-06
	Connor Falkenbach	327, 2002-05
	Rob Bonanno	313, 1991-94
	Tommy Bond	311, 1995-98
	Stephen Locke	304, 2005-09
	Tommy Boss	301, 2002-05
	Doug Corbett	294, 1971-74
٥.	Hudson Randall	292, 2010-12

HITS PER 9 INNINGS

1.	Charles Anderson	6.18, 1963-64
2.	Jim Biggart	6.24, 1962-64
3.	John Reich	6.37, 1971-74
4.	Kelly Prior	6.41, 1965-67
5.	A.J. Puk	6.63, 2014-16
6.	Jerry Nicolson	6.77, 1961-62
7.	Byron Jefferson	6.92, 1983-84
8.	John Burke	6.95, 1990-92
9.	Mike Newman	7.10, 1972-73
10.	Ray Rollyson	7.12, 1965-66

HITS PER 9 INNINGS (SINCE 1974)

1.	A.J. Puk	6.63, 2014-16
2.	Byron Jefferson	6.92, 1983-84
3.	John Burke	6.95, 1990-92
4.	Aaron Rhodes	7.27, 2013-15
5.	Dane Dunning	7.34, 2014-16
6.	Michael Byrne	7.36, 2016-17
7.	Scott Ruskin	7.57, 1982-85
8.	Logan Shore	7.61, 2014-16
	Steven Rodriguez	7.61, 2010-12
10.	Ryan Harris	7.64, 2012-14

31	KIKEUU 15	
1.	Rob Bonanno	392, 1991-94
2.	Marc Valdes	351, 1991-93
3.	Alex Faedo	349, 2015-17
4.	John Burke	305, 1990-92
5.	Darren McClellan	296, 1993-95
6.	Brad Wilkerson	292, 1996-98

22, 1996-98	9. Josh Fogg	236, 1996-98
22, 1994-96	10. John Pricher	232, 1989-92
20, 2003-06		
19, 2016-17	STRIKEOUTS PER 9	INNINGS
17, 2010-12	1. A.J. Puk	11.64, 2014-16
17, 1987-89	2. Alex Faedo	10.84, 2015-17
16, 2002-05	Steven Rodriguez	10.64, 2010-12
14, 2014-16	4. Michael Byrne	10.60, 2016-17
12, 2012-13	John Burke	10.55, 1990-92
	Nick Maronde	10.40, 2009-11
	7. Brad Wilkerson	9.89, 1996-98
394.2, 1991-93	8. Ben Grezlovski	9.71, 1998-99

A.J. Puk

Logan Shore

Rob Bonanno 10. Dane Dunning

W	ALKS ISSUED	
1.	Marc Valdes	167, 1991-93
2.	John Burke	157, 1990-92
	Craig Pippin	157, 1975-78
4.	Alex Hart	156, 1999-2002
	Rob Bonanno	156, 1991-94
6.	Darren McClellan	135, 1993-95
7.	Brad Wilkerson	131, 1996-98
8.	Ken Sebree	126, 1986-87
9.	Ron Scott	123, 1991-93
10.	Tommy Bond	119, 1995-98

WF	ALKS ISSUED PER S	SINNINGS
1.	Hudson Randall	1.254, 2010-12
2.	Connor Falkenbach	1.248, 2002-05
3.	Tommy Boss	1.30, 2002-05
4.	Bobby Poyner	1.35, 2012-15
5.	Darren O'Day	1.65, 2003-06
6.	Shaun Anderson	1.67, 2014-16
7.	Brian Johnson	1.74, 2010-12
	Glen Pickren	1.74, 1968-70
8.	Michael Byrne	1.77, 2016-17
10.	Logan Shore	1.81, 2014-16
	Anthony DeSclafani	1.81, 2009-11

WALKS ISSUED PER 9 INNINGS (SINCE 1974)

1.	Hudson Randall	1.254, 2010-12
2.	Connor Falkenbach	1.248, 2002-05
3.	Tommy Boss	1.30, 2002-05
4.	Bobby Poyner	1.35, 2012-15
5.	Darren O'Day	1.65, 2003-06
6.	Shaun Anderson	1.67, 2014-16
7.	Brian Johnson	1.74, 2010-12
8.	Michael Byrne	1.77, 2016-17
9.	Logan Shore	1.81, 2014-16
	Anthony DeSclafani	1.81, 2009-11

OPPONENT BATTING AVERAGE

Marc Valdes	.200, 1991-93
Rob Bonanno	.201, 1991-94
Darren McClellan	.202, 1993-95
A.J. Puk	.203, 2014-16
Josh Fogg	.208, 1996-98
Ron Scott	.210, 1991-93
John Kaufman	.219, 1994-96
Doug Brennan	.219, 1990-93
Michael Byrne	.221, 2016-17
Dane Dunning	.222, 2014-16
Alex Faedo	.223, 2015-17
	Rob Bonanno Darren McClellan A.J. Puk Josh Fogg Ron Scott John Kaufman Doug Brennan Michael Byrne Dane Dunning

WILD PITCHES

251, 2014-16

248, 2014-16

9.67, 1991-93

9.61, 2014-16

1.	Marc Valdes	36, 1991-93
2.	Alex Hart	31, 1999-2002
3.	Darren McClellan	29, 1993-95
	John Burke	29, 1990-92
5.	Tommy Bond	26, 1995-98
	Ron Scott	26, 1991-93
7.	Keith Brice	24, 1998-2001
	Rob Bonanno	24, 1991-94
9.	Karsten Whitson	21, 2011-12, 14
	Jimmy Ramshaw	21, 2000-02
	Matt McClendon	21, 1997-99
	Sean McClellan	21, 1993-95

HIT	BATTERS	
1.	Marc Valdes	65*, 1991-93
2.	Matt McClendon	38, 1997-99
3.	Logan Shore	27, 2014-16
4.	Jay Belflower	26, 1999-2001
5.	Darren McClellan	25, 1993-95
6.	Rob Bonanno	23, 1991-94
7.	Jonathon Crawford	22, 2011-13
8.	Alex Faedo	21, 2015-17
	Dane Dunning	21, 2014-16
	A.J. Puk	21, 2014-16
	Nick Maronde	21, 2009-11
	Bryan Ball	21, 2003-06
	Alex Hart	21, 1999-2002
*NCA	AA record	


PICKNEES (SINCE 1989)

FIL	LKOFFS (SINCE 1303)	
1.	Doug Brennan	31, 1990-93
2.	Kenny Birch	19, 2000-01
3.	Cord Corbitt	17, 1990-91
4.	Sergio Rodriguez	15, 1996-99
5.	Ron Scott	11, 1991-93
6.	Robert Dodd	10, 1994
	John Burke	10, 1990-92
8.	Alex Panteliodis	9, 2009-11
9.	A.J. Puk	7, 2014-16
	Marc Valdes	7. 1991-93

Active Gators in BOLD




DOUG CORBETT



DARREN O'DAY



HUDSON RANDALL



MARC VALDES



JOHNNY WIGGS

FLORIDA TEAM SEASON RECORDS

	A -	 т	1	_
ĸ	Δ	 ш	МI	١.

*All batting records are since 1961 unless otherwise noted

BA'	TTING AVERAGE	
1.	.346	2002
2.	.332	1998
3.	.324	2000
3. 4. 5.	.321	198
5.	.320	2003
	.320	1997
	.320	1980
8.	.317	1996
	.317	1982
10.	.314	200

AT I	BATS		
1.	2,460		2011
2.	2,458		2005
3.	2,436		1996
3. 4. 5.	2,419		2000
5.	2,417		2015
6.	2,383		2002
7.	2,379		1991
8.	2,338		2017
9.	2,300		1997
10.	2,289		1998
		 25.55 (2002)	

Highest Avg./Game: 36.66 (2002)			
RU	NS SCORED		
1.	633	20	
2.	618	199	
3.	567	201	
4.	527	19!	

High	Highest Avg./Game: 9.73 (2002)		
10.	479	1979	
9.	486	2009	
8.	489	2019	
7.	491	198	
6.	511	2005	
5.	525	1997	
<u>4.</u> 5.	527	1996	
3.	567	2000	
2.	618	1998	
1.	633	2002	

HIT	s	
1.	825	2002
2.	783	2000
3. 4.	771	1996
4.	760	1998
5. 6.	755	2011
6.	735	1997
7.	720	2015
	720	2005
9.	712	1991
10.	693	2004
Hiol	est Avo./Ga	me: 12 69 (2002)

DO	UBLES	
1.	159	1998
2.	143	2011
3.	138	2002
4.	136	1996
5.	135	2000
6.	129	2015
	129	1997
8.	128	1991
9.	127	2001
10.	125	2003
	125	1981
High	est Avg./Game: 2.48 (1998)	

High	Highest Avg./Game: 2.48 (1998)		
TR	IPLES		
1.	31	1979	
2.	29	1980	
3.	26	2002	
4.	25	1993	
	25	1983	
	25	1982	
	25	1978	
High	est Avg./Game: 0.518 (1980)		

HO	ME R	UNS
1.	132	1998
2.	111	2002
3.	86	1997
4.	85	2005
5.	84	2000
6.	83	2010
7.	78	1999
8.	75	2012
9.	74	2007
10.	73	1989
High	est Av	g./Game: 2.06 (1998)

1.	567	2002
2.	545	1998
3.	509	2000
4.	470	1997
5.	463	1996
6.	450	2005
7.	445	2015
8.	435	2001
9.	434	1981
10.	429	2009

5	3., ,	
TO	TAL BASES	
1.	1,353	1998
2.	1,348	2002
3.	1,212	2000
3. 4. 5.	1,166	1997
	1,138	1996
6.	1,131	2011
7.	1,102	2005
8.	1,095	2015
9.	1,052	2004
10.	1,041	2010
High	nest Avg./Game: 21.14 (1998)	

<u>31.</u>	JGGING PERCE	1998
_	.566	2002
۷.		
3.	.507	1997
4.	.501	2000
2. 3. 4. 5.	.499	1981
6.	.497	2003
7.	.483	1985
	.483	1980
9.	.478	1987
10.	.476	1999
	.476	1979

۷.	300	1300
3.	364	2000
4.	359	1979
5.	345	1998
	OCT WALVE ICA	МЕ
MI	OST WALKS/GA	ME
1.	6.57	1980
2.	6.20	1984
3.	5.98	1979
4.	5.79	1981
5	5 39	1998

WALKS/GAME	
!	2013
)	1958
j	2011
	2014
)	2006
2	WALKS/GAME 2 0 6 3 6

нп	В	PITCH (SINCE 198	36)
1.	84		200
2.	82		200
3.	79		200
4.	75		201
5.	71		200
6.	70		200
7.	69		200
8.	66		200
9.	65		200
10.	63		201
	63		199
High	oct I	lug /Came, 1.42 (2002)	

Highest Avg./Game: 1.42 (2003)		
ST	RIKEOUTS	
1.	515	200
2.	496	201
3.	493	199
4.	447	1991
5.	445	2010
6.	443	1989

MC	MOST STRIKEOUTS/GAME	
1.	7.25	200
2.	7.11	1999
3.	7.02	200
4.	6.99	201
5.	6.95	2010
LE	AST STRIKEOL	JTS/GAME

1.	3.96	1970
2.	4.00	1978
3.	4.16	1977
4.	4.40	1983
5.	4.48	1950

	CRIFICE BUNTS NCE 1985)	
1.	64	2011
2.	60	2014
3.	49	2002
4.	44	2012
	44	1996
6.	42	2009
7.	40	2006
	40	2005
9.	37	2013
10.	35	1994
Highest Avg./Game: 0.89 (2011)		

SACRIFICE FLIES			
(SI	NCE	1985)	
1	48		200
2.	46		201
3.	41		199
4.	37		201
	37		200
	37		200
	37		199
8.	34		201
9.	33		201
	33		200
Hig	hest A	vg./Game: 0.70 (2000)	

2. 127 3. 123 4. 122 5. 115	
4. 122	199i 197
	1979
5. 115	
	1970
6. 114	199
7. 112	198
8. 109	2008
9. 108	196.
10. 106	2000

FIELDING

*All fielding records are since 1977 unless otherwise noted

	GHEST RCENT	FIELDING Age
1.	.984	2015
2.	.982	2016
3.	.981	2017
4.	.978	2010
5.	.977	2012
6.	.975	2014
	.975	2013

LOWEST FIELDING PERCENTAGE		
1.	.905	1955
2.	.923	1951
3.	.934	1948
4.	.942	1950
5.	.949	1974

TO	TAL CHANCES	
1.	2,850	2005
2.	2,758	2017
3.	2,726	2011
4.	2,724	2000
5.	2,671	1996
6.	2,670	2004
7.	2,644	2015
8.	2,612	1991
9.	2,609	2016
10.	2,603	1997
High	est Avg./Game: 41.07 (2004)	

1.	1,932	2017
	1,932	2011
3.	1,912	2005
4.	1,866	2015
5.	1,840	2016
6.	1,839	1996
7.	1,834	1991
8.	1,821	2000
9.	1,803	2012
10.	1,754	2004

AS	SISTS		
1.	838		2005
2.	832		1996
3.	819		2004
4.	815		1997
5.	787		2000
6.	778		1991
7.	773		2017
8.	736		2015
9.	728		2012
10.	727		1992
High	nest Avg	./Game: 12.24 (1996)	

DO	UBLE PLAYS	(SINCE 1986)
1.	75	2004
2.	74	200!
	74	200
4.	72	2008
	72	1991
	ST DOUBLE Me	PLAYS PER

1 124	2000
	2008
2. 1.19	2001
3. 1.16	1987
4. 1.15	2004
5. 1.13	1997

ER	RORS	
1.	123	1998
2.	120	1991
3.	116	2000
4.	111	1984
5.	107	1989
	107	1977
Hig	hest Avg./C	iame: 1.92 (1998)

PITCHING

*All pitching records are since 1961 unless otherwise noted

CO	MPLETE GAMI	ES
1.	27	1978
2.	26	1982
	26	198
4.	25	1963
5.	23	1985
SH	UTOUTS	
1.	11	201
2	10	201

311010013			
1.	11	201	
2.	10	201	
	10	1970	
4.	8	2010	
	8	199	
	8	197	
EARNED RUN AVERAGE			

1.	2.20	1968
2.	2.29	1963
3.	2.60	1969
4.	2.65	1967
5.	2.66	1970

٥.	2.00	13/0
		N AVERAGE – ALUM. BATS)
1.	2.79	1978
2.		2016
3.		2012
4.		2011
5.	3.18	2015
c	AVEC (CINC	E 1077\

1	VES (SINCE 19 27	2017
2.	20	2014
3.	19	2016
4.	18	2012
	18	2010
	18	199
IN	NINGS PITCHE	
1	644 1	2017

644.1	2017
644.0	2011
637.1	2005
622.0	2015
613.1	2016
613.0	1996
613.0	1991
607.0	2000
601.0	2012
584.2	2004
S ALLOWED	
	644.0 637.1 622.0 613.1 613.0 613.0 607.0 601.0 584.2

HI	rs alli	OWED	
1.	694	2000	
2.	682	2005	
3.	668	1997	
4. 5.	660	2007	
	646	1998	
6.	640	2004	
7.	627	2001	
8.	625	1996	
9.	621	2017	
10.	620	2009	
Hig	Highest Hits Avg./Game: 11.72 (2007)		

LEAST HITS ALLOWED PER GAME		
1.	6.59	1967
2.	6.93	1964
3.	7.05	1968
4.	7.40	1983
5.	7.43	1991

ST	STRIKEOUTS			
1.	671	2016		
2.	649	2017		
3.	592	1998		
4.	585	1991		
5.	555	2015		
_	LLJ.	100.4		

MOST STRIKEOUTS PER GAME			
1.	9.87	2016	
2.	9.25	1998	
3.	9.14	2017	
4.	8.76	1994	
5.	8.30	1984	
6.	8.29	1992	

1992
1989
1987
2001
1991

MOST WALKS PER GAME			
1.	6.57		1980
2.	6.20		1984
3.	5.98		1979
4.	5.79		1981
5.	5.26		1982

FEWEST WALKS PER GAME			
1.	1.81		2011
2.	2.06		2012
3.	2.11		2010
4.	2.17		2004
5.	2.29		2003

WI	LD PITC	HES (SINCE 1977)
1.	68	2001
2.	63	1992
3.	54	2015
	54	1993
5.	53	1996
Hig	hest Avg./	Game: 0.98 (1992)

HI	T BATT	ERS (SINCE 1979)
1.	74	2013
2.	71	2010
3.	69	2016
	69	2000
5.	64	2001
Hig	hest Avg	/Game: 1.25 (2013)

PI	KOF	FS (SINCE 1990)	
1.	34		2000
2.	28		1991
3.	25		1990
4.	22		1994
5.	20		2004

FLORIDA YEARLY BATTING & PITCHING STATISTICS (SINCE 1948) TEAM BATTING

YEAR	G	AVG	AB	R	н	RBI	2B	3B	HR	ТВ	SLG%	BB-HBP	SO	SB-SBA
2017	71	.259	2338	380	605	350	108	6	53	884	.378	313-58	496	83-113
2016	68	.278	2281	408	634	371	121	20	53	954	.418	299-50	408	76-105
2015	70	.298	2417	489	720	445	129	24	66	1095	.453	272-75	410	80-112
2014	63 59	.267 .269	2077	289	554 533	260 247	76 78	9	26 28	726 709	.350 .358	229-60 190-63	348 281	57-84 55-81
2013	67	.284	1983 2242	286 393	636	360	122	12	75	1007	.449	248-52	346	66-93
2012	72	.307	2460	455	755	421	143	13	69	1131	.460	249-58	408	56-89
2010	64	.297	2193	439	652	408	110	15	83	1041	.475	253-53	445	94-129
2009	64	.309	2229	486	689	429	97	17	68	1024	.459	263-66	442	72-109
2008	58	.304	1995	412	606	378	100	16	60	918	.460	230-47	402	109-131
2007	59	.290	2105	414	611	383	107	8	74	138	.454	263-82	414	39-58
2006	56	.265	1896	321	502	302	71	10 7	52	749	.395	205-70	382	33-45
2005	71 65	.293	2458 2270	511 469	720 693	450 423	113 119	15	85 70	1102 1052	.448	331-79 280-69	515 437	67-94 71-102
2004	59	.320	2073	518	663	473	135	13	79	1061	.512	249-84	386	57-72
2002	65	.346	2384	633	825	567	138	26	111	1348	.565	325-58	324	66-80
2001	62	.314	2204	475	691	435	127	12	49	989	.449	286-65	340	148-174
2000	68	.324	2419	567	783	509	135	21	84	1212	.501	364-73	431	106-145
1999	56	.294	1990	395	586	355	110	9	78	948	.476	251-45	398	82-107
1998	64	.332	2289	618	760	545	159	19	132	1353	.591	345-47	372	84-124
1997	64	.320	2300 2436	525 527	735 771	470	129	22 12	86	1166	.507	290-63	373 447	114-158
1996 1995	68 56	.317	1952	384	570	463 331	136 93	11	69 46	1138 823	.467 .422	336-50 280-30	380	123-182 93-137
1994	63	.286	2136	384	610	339	108	20	61	941	.441	248-25	356	87-130
1993	58	.277	1905	365	528	326	107	25	59	862	.452	249-29	389	95-132
1992	64	.276	2095	408	579	363	104	11	64	897	.428	293-36	419	103-144
1991	72	.299	2379	440	712	394	128	16	62	1058	.445	276-34	493	99-155
1990	59	.281	1959	324	550	283	98	11	38	784	.400	229-34	359	79-113
1989	66	.283	2162	465	612	416	109	10	73	960	.444	339-44	443	49-86
1988	68	.290	2177	390	631	342 358	117	13	61	957 884	.440	274-36	392 291	79-116
1987 1986	56 53	.304	1850 1696	403 312	563 457	237	115 73	10	62 49	693	.377 .409	224-20 232-14	308	72-102 67-83
1985	61	.304	2015	452	612	400	131	9	71	974	.483	342-10	367	112-145
1984	60	.285	1921	432	547	372	117	16	54	858	.447	372-25	369	98-122
1983	52	.292	1647	346	481	293	79	25	29	695	.422	266-24	229	80-107
1982	60	.317	1992	437	632	375	91	25	34	865	.434	316-14	354	91-114
1981	59	.321	2006	491	643	434	125	16	67	1001	.499	342-21	275	70-91
1980	56	.320	1877	463	600	411	87	29	52	906	.483	368-22	281	58-82
1979 1978	60 49	.313	1994 1469	479 252	624 411	427 216	115 76	31 25	50 23	949 606	.476 .413	359-19 217-15	298 196	70-101
1977	57	.307	1851	393	568	349	104	25	31	815	.440	262-22	237	127-168
1976	48	.240	1468	203	353	176	65	13	17	495	.337	226-N/A	268	115-N/A
1975	48	.288	1571	271	649	235	61	23	30	674	.413	202-20	233	40-65
1974	44	.251	1401	211	351	182	49	10	26	577	.412	149-N/A	246	N/A
1973	44	.250	1396	200	349	173	54	9	20	481	.345	187-N/A	226	36-N/A
1972	44	.253	1488	210	376	193	52	7	16	490	.329	168-N/A	249	54-N/A
1971	45 44	.245	1421 1380	222 199	349 340	190 165	53 46	9	16 5	468 419	.329	128-N/A 222-N/A	234 214	44-N/A 55-N/A
1970 1969	44	.281	1436	237	403	212	54	16	14	531	.370	195-N/A	196	72-N/A
1968	38	.239	1207	173	289	150	N/A	N/A	N/A	N/A	N/A	186-11	226	N/A
1967	36	.258	1118	193	289	144	27	20	10	386	.345	126-N/A	219	37-N/A
1966	35	.257	1094	215	281	183	47	16	17	411	.376	N/A	N/A	35-N/A
1965	33	.265	1041	187	276	144	44	10	6	358	.344	N/A	N/A	40-N/A
1964	34	.273	1096	194	299	175	39	12	12	398	.363	N/A	N/A	41-N/A
1963	39	.264	1269	273	335	218	32	27	14	463	.365	N/A	N/A	94-N/A
1962 1961	33 28	.269	1013 931	235 157	273 256	181 140	36 38	11 12	8	355 345	.350 .371	N/A N/A	N/A N/A	108-N/A N/A
1960			T AVAILAB		230	140	30	12		343	.3/1	N/A	IV/A	N/A
1959			T AVAILAB											
1958	20	.274	675	125	185	107	26	13	9	264	.391	68-N/A	N/A	106-N/A
1957	24	.259	792	125	205	115	18	5	4	245	.309	105-N/A	135	N/A
1956	STAT		T AVAILAB											
1955	22	.251	717	138	180	110	26	6	15	263	.367	105-9	113	25-N/A
1954			T AVAILAB											<u> </u>
1953			T AVAILAB											
1952 1951	STAT 25	.295	OT AVAILAB 914	237	271	200	36	16	9	357	.391			
1950	25	.295	989	217	271	N/A	36	15	7	366	.370	151-N/A	130	N/A
1949			T AVAILAB		2/3	IV/M	JU	ıJ	- 1	200	.3/0	IDT.IN/M	IJU	MIN
1948	25	.277	748	150	208	116	29	11	10	289	.386	95-N/A	114	40-N/A
												,		

FLORIDA YEARLY BATTING & PITCHING STATISTICS (SINCE 1948)

TEAM PITCHING

YEAR	W-L	ERA	SV	CG	SHO	IP	Н	R	ER	50	BB	2B	3B	HR	OPP. AVG	
2017	52-19	3.45	27	3	10	644.1	621	281	247	649	219	113	12	34	.253	
2016	52-16	2.91	19	4	8	613.1	514	221	198	671	166	111	12	31	.226	
2015	52-18	3.18	14	3	4	622.0	532	247	220	555	184	82	14	47	.232	
2014	40-23	3.26	20	1	7	574.2	548	240	208	435	174	95	4	34	.253	
2013	29-30	3.92	12	1	2	532.0	512	261	232	407	186	97	13	36	.254	
2012	47-20	2.92	18	3	4	601.0	551	222	195	505	138	96	14	31	.243	
2011	53-19	2.95	15	2	11	644.0	594	250	211	547	130	100	17	37	.243	
2010	47-17	4.13	18	1	3	565.0	604	290	259	455	135	103	9	52	.273	
2009	42-22	4.27	13	0	1	564.1	620	343	268	427	188	97	10	70	.282	
2008	34-24	4.39	10	3	2	508.1	597	319	248	319	189	84	1	54	.296	
2007	29-30	5.27	10	2	2	527.1	660	380	309	346	195	94	10	55	.307	
2006	28-28	4.21	10	3	1	493.2	561	300	231	346	157	102	9	32	.285	
2005	48-23	3.98	17	3	2	637.1	682	342	282	504	194	113	7	47	.276	
2004	43-22	3.96	11	9	4	584.2	640	339	257	345	141	111	18	49	.279	
2003	37-21	4.39	6	6	2	521.0	586	304	254	391	138	104	14	48	.282	
2002	46-19	4.34	16	5	3	579.0	595	328	279	205	441	109	11	62	.263	
2001	35-27	6.01	12	0	2	549.1	627	423	367	370	302	126	9	64	.289	
2000 1999	44-23-1 31-25	5.57 5.21	12 9	4	2	607.0	694 602	448 365	376 290	476 414	264	138	19	66 52	.287 .297	
1999	46-18				0	501.0					233	130	11		.282	
1998	40-18	5.02	16	4	0	570.2	646	404 398	318 334	592 452	247 219	105 104	<u>8</u>	70 68	.282	
1997	50-18	4.23	14 17	<u>0</u>	5	568.2 613.0	668	398	288	452	237	104	10	47	.265	
1995	32-24	4.23	10	5	4	504.0	625 519	278	228	416	212	87	18	34	.267	
1994	40-23	4.07	16)	2	563.2	553	335	278	552	233	84	13	59	.256	
1993	33-25	4.44	6	9	7	495.0	469	295	252	459	267	70	7	35	.253	
1992	44-20	3.34	17	9	4	559.2	495	262	208	531	303	77	7	27	.239	
1991	51-21	3.30	18	15	8	613.0	535	287	225	585	301	71	- 8	49	.234	
1990	29-30	4.45	11	3	5	503.1	539	293	249	439	254	74	10	32	.276	
1989	44-22	4.41	14	11	1	563.2	601	362	276	477	303	106	10	73	.271	
1988	48-19	3.47	13	17	3	576.0	569	283	222	482	275	113	13	72	.259	
1987	32-24	5.51	5	14	7	463.7	482	348	284	324	303	115	9	63	.268	
1986	27-26	5.38	9	11	3	440.0	485	309	263	349	235	73	- 8	49	.278	
1985	43-18	3.56	5	23	5	510.2	478	281	202	405	225	67	9	36	.243	
1984	43-16	3.55	4	24	5	494.0	431	257	195	456	284	57	6	36	.229	
1983	38-14	2.85	9	15	4	429.2	353	190	136	354	238	53	0	20	.221	
1982	34-25	4.93	4	26	2	498.2	552	355	273	293	248	77	6	53	.291	
1981	42-17	4.47	7	26	1	494.2	508	297	246	286	225	95	4	52	.259	
1980	40-16	4.80	10	19	6	463.1	496	288	247	261	260	76	7	39	.281	
1979	40-20	4.17	8	21	4	498.0	507	298	231	273	271	76	8	36	.266	
1978	34-15	2.79	6	27	6	400.1	372	168	124	253	138	60	6	17	.247	
1977	39-18	3.74	7	22	6	474.1	461	258	197	259	176	84	17	43	.253	
1976	21-27	4.19	N/A	N/A	N/A	388.3	388	234	181	216	216	49	21	19	.265	
1975	23-25	4.63	8	17	3	400.3	413	261	206	214	252	67	15	24	.269	
1974	23-20	3.73	4	15	N/A	374.0	371	216	155	180	176	59	11	19	.256	
1973	23-21	3.10	N/A	N/A	N/A	375.0	353	191	129	246	149	42	22	9	.231	
1972	23-21	3.43	N/A	N/A	N/A	399.0	357	218	152	226	187	45	22	21	.238	
1971	19-26	4.33	N/A	N/A	N/A	369.7	398	235	168	249	168	46	20	26	.269	
1970	27-17	2.66	N/A	14	10	375.7	333	163	111	234	128	35	13	18	.234	
1969	28-16	2.60	N/A	16	6	376.7	343	145	109	262	112	36	16	16	.240	
1968	13-25	2.20	N/A	N/A	N/A	328.0	257	110	80	221	101	N/A	N/A	N/A	.221	
1967	27-9	2.65	N/A	N/A	N/A	304.7	223	115	90	203	134	19	10	15	.202	
1966	23-12	2.94	N/A	N/A	N/A	294.3	244	N/A	96	193	113	N/A	N/A	N/A	N/A	
1965 1964	20-13	2.72	N/A	N/A	N/A	281.0 307.7	234	126 N/A	85 97	193 216	109 112	N/A	N/A	N/A	N/A	
1963	30-9	2.84	N/A	N/A	N/A		288	N/A	88	200	93	N/A	N/A	N/A	N/A	
1962	25-8	3.03	N/A N/A	N/A N/A	N/A N/A	344.0 285.0	230	N/A	96	174	118	N/A	N/A	N/A N/A	N/A	
1961	19-9	2.73	N/A	N/A N/A	N/A	253.7	208	N/A 118	77	192	133	N/A N/A	N/A N/A	N/A	N/A N/A	
1960		VOT AVAILABLE	N/A	N/A	N/A	255.7	200	110	- 11	132	100	N/A	IV/A	IN/A	N/A	
1959		NOT AVAILABLE														
1958		NOT AVAILABLE														
1957	13-11	2.57	N/A	N/A	N/A	207.0	N/A	N/A	59	103	110	N/A	N/A	N/A	N/A	
1956	20-4	2.41	N/A	N/A	N/A	209.0	183	74	56	166	81	N/A	N/A	N/A	N/A	
1955	10-12	4.24	N/A	11	N/A	191.0	193	136	90	108	95	N/A	N/A	N/A	N/A	
1954		NOT AVAILABLE	шл		Ν/Λ	131.0	ררו	130	JU	100	JJ	Ν/Λ	III/Λ	III/A	INJA	
1953		NOT AVAILABLE														
1952		NOT AVAILABLE														
1951	16-9	N/A	N/A	N/A	N/A	222.3	217	N/A	N/A	115	102	N/A	N/A	N/A	N/A	
1950	20-9	4.71	N/A	N/A	N/A	261.7	N/A	N/A	137	131	135	N/A	N/A	N/A	N/A	
1949		NOT AVAILABLE		,,,	,									-411	.4	
1948	11-14	N/A	N/A	N/A	N/A	N/A	N/A	N/A	N/A	92	101	N/A	N/A	N/A	N/A	

YEARLY STATISTICAL LEADERS

<u>(MIN.</u> 1948	. 100 AB) Robert Forbes	.438
1949	Not Available	
1950	Harold Long	.372
1951	Fred Montsdeoca	.422
1952	Not Available Not Available	
1953 1954	Not Available	
1955	Ben Ward	.321
1956	Not Available	
1957	Russ Maxoy	.304
1958	Bernie Parrish	.436
1959	Not Available	
1960 1961	Not Available Len Sheinhoft	.366
1962	Tom Moore	.319
1963	Tom Moore	.357
1964	Jim Duncan	.331
1965	Allen Trammell	.425
1966	Skip Lujack	.348
1967	Richard Trapp	.344
1968 1969	Richard Trapp Guy McTheny	.320
1970	Tony Dobies	.336
1971	Will Harman	.356
1972	Ray Hull	.315
1973	David Bowden	.303
1974	Sammy Rick	.331
1975	Roger Holt	.353
1976 1977	Nick Belmonte Roger Holt	.351
1978	lim Watkins	.379
1979	Jim Watkins	.354
1980	Dave Falcone	.365
1981	Glenn Carpenter	.376
1982	Javier Ortiz	.392
1983	Brad Dantzler Scott Ruskin	.348
1984 1985	Scott Ruskin Scott Lusader	.406
1986	Rich Arena	.378
1987	Joey Fernandez	.377
1988	Mario Linares	.332
1989	Herbert Perry	.370
1990	Rick Britton	.322
1991	Mario Linares	.350
1992 1993	Dave Majeski Bo Camposano	.342
1994	James Eidam	.362
1995	Chris Wiggs	.374
1996	Brad Wilkerson	.406
1997	Brad Wilkerson	.386
1998	Casey Smith	.388
1999 2000	Mark Ellis Tim Olson	.344
2000	Jason Dill	.403
2002	Pat Osborn	.414
2003	Ben Harrison	.362
2004	Ben Harrison	.353
2005	Jeff Corsaletti	.358
2006	Gavin Dickey	.304
2007	Matt LaPorta	.402
2008 2009	Avery Barnes A. Barnes, P. Tucker	.364
2010	Matt den Dekker	.352
2011	Mike Zunino	.371
2012	Mike Zunino	.322
2013	Harrison Bader	.312
2014	Harrison Bader	.337
2015 2016	Josh Tobias Peter Alonso	.355
2016	Nelson Maldonado	.299
		.233
AT BA 1948	Robert Forbes	89
1949	Not Available	
1950	Harold Long	129
1951	Harold Long	108
1952	Not Available	
1953	Not Available	
1954	Not Available	78
1955 1956	Ben Ward Not Available	/8
1957	Charles King	104
1958	Bobby Geissinger	82

1961	Dale Landress	105
1962	Tom Moore	117
1963	Earl Montgomery	153
1964	Jim Duncan	124
1965	Randy Horcroft	124
1966	Dan Cushman	128
1967	Dan Cushman	126
1968	Richard Trapp	143
1969	Guy McTheny Will Harman	150
1970	Will Harman	157
1971 1972	Tony Dobies Ray Hull	155 162
1973	Bob Carpenter	167
1974	Sammy Rick	169
1975	John Cortese	175
1976	Terry Fitzgerald	170
1977	Dean Empie	213
1978	Frank McDonald	170
1979	Larry Hall	231
1980	Tony Stevens	196
1981	Craig McGraw	236
1982 1983	Steve Floyd John Dunlap	234 195
1983	John Duniap Mike Stanlev	213
1985	Scott Lusader	230
1986	John Woodward	191
1987	Tommy Edwards	216
1988	Tommy Edwards	260
1989	Ned Brigham	255
990	Mike Moberg	218
991	Dave Majeski	288
1992	D. Majeski, T. Rich	231
1993	Brian Duva	222
1994 1995	Brian Duva David Eckstein	247
1995	David Eckstein	302
1997	David Eckstein	276
1998	Greg Catalanotte	261
999	Mark Ellis	244
2000	Kurt Keene	282
2001	Kevin Estrada	251
2002	Ryan Shealy	261
2003	Brett Dowdy	244
2004	Jonathan Tucker	268
2005 2006	Adam Davis Adam Davis	294 224
2008	Cole Figueroa	262
2008	Avery Barnes	202
2009	Avery Barnes	247
2010	Austin Maddox	264
2011	Preston Tucker	286
2012	Preston Tucker	262
2013	Justin Shafer	230
2014	Richie Martin	249
2015	D. Guthrie, B. Reed	282
2016	Dalton Guthrie	279 259
2017	JJ Schwarz	259
RUNS	SCORED	
948	Robert Forbes	20
949	Not Available	
950	Roy Poole	36
951	H. Long, W. Rushing	32
952	Not Available	
953	Not Available	
954	Not Available	20
955	Martin Fredy	20
956 957	Not Available Russ Maxoy	15
958	Bobby Barnes	20
959	Not Available	20
960	Not Available	
961	Dale Landress	17
962	Tom Moore	34
963	Al Lopez	39
964	J. Duncan, T. Shannon	26
965	D. Pendley, A. Trammell	25
966	Bruce Moore	27
967	Richard Trapp	29
968	Richard Trapp	27
969	Guy McTheny	35
970	Tony Dobies	26
971 972	Tony Dobies Mark Hedgecock	30 27
	Bob Carpenter	32
4/4		
973 974	Sammy Rick	31

105	1976	Nick Belmonte	30
117	1977	Roger Holt	60
153	1978 1979	Jim Watkins Jim Watkins	37
124	1980	Steve Lombardozzi	60 55
128	1981	Steve Lombardozzi	68
126	1982	Steve Floyd	51
143	1983	Mike Stanley	45
150	1984	Mike Stanley	57
157	1985	Scott Lusader	70
155 162	1986 1987	John Woodward Joey Fernandez	38 62
167	1988	Brian Reimsnyder	61
169	1989	Ned Brigham	78
175	1990	Billy Minnis	39
170	1991	Dave Majeski	63
213	1992	Dave Majeski	64
170	1993	Brian Duva	53
231 196	1994 1995	Brian Duva David Eckstein	56 58
236	1996	David Eckstein	76
234	1997	David Eckstein	85
195	1998	Brad Wilkerson	86
213	1999	Mark Ellis	56
230	2000	Mark Kiger	78
191	2001	Kevin Estrada	61
216	2002	Mark Kiger	90
255	2003 2004	Brett Dowdy Adam Davis	67 68
218	2004	Ad. Davis. M. LaPorta	75
288	2005	Adam Davis	44
231	2007	Matt LaPorta	60
222	2008	Avery Barnes	65
247	2009	Avery Barnes	76
224	2010	Matt den Dekker	65
302	2011 2012	Mike Zunino	75 59
276 261	2012	Nolan Fontana Casey Turgeon	41
244	2013	Richie Martin	49
282	2015	Richie Martin	63
251	2016	Buddy Reed	57
261	2017	JJ Schwarz	43
244			
268	HITS	Robert Forbes	39
	1948		
224	1949	Not Available	48
224 262 225 247	1949 1950 1951 1952	Not Available Harold Long H. Long, W. Rushing Not Available	48
224 262 225 247 264	1949 1950 1951 1952 1953	Not Available Harold Long H. Long, W. Rushing Not Available Not Available	48
224 262 225 247 264 286	1949 1950 1951 1952 1953 1954	Not Available Harold Long H. Long, W. Rushing Not Available Not Available Not Available	48 32
224 262 225 247 264 286 262	1949 1950 1951 1952 1953 1954 1955	Not Available Harold Long H. Long, W. Rushing Not Available Not Available Not Available Ben Ward	48
224 262 225 247 264 286 262 230	1949 1950 1951 1952 1953 1954 1955 1956	Not Available Harold Long H. Long, W. Rushing Not Available Not Available Ben Ward Not Available	48 32 25
224 262 225 247 264 286 262 230 249	1949 1950 1951 1952 1953 1954 1955 1956 1957	Not Available Harold Long H. Long, W. Rushing Not Available Not Available Not Available Ben Ward Not Available Russ Maxoy	48 32
224 262 225 247 264 286 262 230	1949 1950 1951 1952 1953 1954 1955 1956	Not Available Harold Long H. Long, W. Rushing Not Available Not Available Ben Ward Not Available	48 32 25 28
224 262 225 247 264 286 262 230 249 282	1949 1950 1951 1952 1953 1954 1955 1956 1957 1958 1959 1960	Not Available Harold Long, W. Rushing H. Long, W. Rushing Not Available Not Available Not Available Ben Ward Not Available Russ Maxoy Bernie Parrish Not Available Not Available	25 28 34
224 262 225 247 264 286 262 230 249 282 279	1949 1950 1951 1952 1953 1954 1955 1956 1957 1958 1959 1960	Not Available Harold Long H. Long, W. Rushing Not Available Not Available Not Available Ben Ward Not Available Russ Maxoy Bernie Parrish Not Available Not Available Lynn Howie	25 28 34
224 262 225 247 264 286 262 230 249 282 279 259	1949 1950 1951 1952 1953 1954 1955 1956 1957 1958 1959 1960 1961 1962	Not Available Harold Long H. Long, W. Rushing Not Available Not Available Not Available Ben Ward Not Available Russ Maxoy Bernie Parrish Not Available Not Available Lynn Howie Tom Moore	25 28 34 31 37
224 262 225 247 264 286 262 230 249 282 279	1949 1950 1951 1952 1953 1954 1955 1956 1957 1958 1959 1960 1961 1962 1963	Not Available Harold Long H. Long, W. Rushing Not Available Not Available Not Available Ben Ward Not Available Russ Maxoy Bernie Parrish Not Available Not Available Tom Moore Tom Moore	25 28 34 31 37 50
224 262 225 247 264 286 262 230 249 282 279 259	1949 1950 1951 1952 1953 1954 1955 1956 1957 1958 1959 1960 1961 1962 1963	Not Available Harold Long, W. Rushing H. Long, W. Rushing Not Available Not Available Not Available Ben Ward Not Available Ben Ward Not Available Russ Maxoy Bernie Parrish Not Available Lynn Howie Tom Moore Jom Duncan	25 28 34 31 37 50 41
224 262 225 247 264 286 262 230 249 282 279 259	1949 1950 1951 1952 1953 1954 1955 1956 1957 1958 1959 1960 1961 1962 1963	Not Available Harold Long H. Long, W. Rushing Not Available Not Available Not Available Ben Ward Not Available Russ Maxoy Bernie Parrish Not Available Not Available Tom Moore Tom Moore	25 28 34 31 37 50
224 262 225 247 264 286 262 230 249 282 279 259	1949 1950 1951 1952 1953 1954 1955 1956 1957 1958 1959 1960 1961 1962 1963 1964 1965	Not Available Harold Long H. Long, W. Rushing Not Available Not Available Not Available Ben Ward Not Available Russ Maxoy Bernie Parrish Not Available Lynn Howie Tom Moore Jom Moore Jim Duncan Allen Trammell Skip Lujack Richard Trapp	25 28 34 31 37 50 41 51
224 262 225 247 264 286 262 230 249 282 279 259	1949 1950 1951 1953 1954 1955 1956 1957 1958 1959 1960 1961 1962 1963 1964 1965 1966 1967	Not Available Harold Long, W. Rushing H. Long, W. Rushing Not Available Not Available Ben Ward Not Available Ben Ward Not Available Russ Maxoy Bernie Parrish Not Available Lynn Howie Tom Moore Tom Moore Jim Duncan Allen Trammell Skip Lujack Richard Trapp Richard Trapp	25 28 34 31 37 50 41 40 42
224 262 225 247 264 286 262 230 249 282 279 259	1949 1950 1951 1953 1954 1955 1956 1957 1958 1959 1960 1961 1962 1963 1964 1965 1966 1967 1968	Not Available Harold Long H. Long, W. Rushing Not Available Not Available Not Available Ben Ward Not Available Russ Maxoy Bernie Parrish Not Available Not Available Lynn Howie Tom Moore Jim Omore Jim Duncan Allen Trammell Skip Lujack Richard Trapp Skip Lujack	31 37 50 41 41 40 42
224 262 225 247 264 286 262 230 249 282 279 259	1949 1950 1951 1952 1953 1954 1955 1956 1957 1958 1959 1960 1961 1962 1963 1964 1965 1966 1967 1966	Not Available Harold Long H. Long, W. Rushing Not Available Not Available Ben Ward Not Available Ben Ward Not Available Russ Maxoy Bernie Parrish Not Available Not Available Lynn Howie Tom Moore Tom Moore Jim Duncan Allen Trammell Skip Lujack Richard Trapp Skip Lijack T. Dobies, W. Harman	31 37 50 41 40 42 40 49 51
224 262 225 247 264 286 262 230 249 282 279 259 20 20	1949 1950 1951 1952 1953 1954 1955 1956 1957 1958 1959 1960 1961 1962 1963 1964 1965 1966 1967 1968 1968	Not Available Harold Long H. Long, W. Rushing Not Available Not Available Not Available Sen Ward Not Available Russ Maxoy Bernie Parrish Not Available Lynn Howie Tom Moore Tom Moore Jim Duncan Allen Trammell Skip Lujack Richard Trapp Skip Lujack T. Dobies, W. Harman Tony Obbies	31 37 50 41 40 42 40 49 51 46
224 262 225 247 264 286 262 230 249 282 279 259 20 20 20	1949 1950 1951 1952 1953 1954 1955 1956 1957 1958 1959 1960 1961 1962 1963 1964 1965 1966 1967 1968 1969 1971 1971	Not Available Harold Long H. Long, W. Rushing Not Available Not Available Not Available Ren Ward Not Available Ren Ward Not Available Russ Maxoy Bernie Parrish Not Available Lynn Howie Tom Moore Tom Moore Jim Duncan Allen Trammell Skip Lujack Richard Trapp Richard Trapp Skip Lujack T. Dobies, W. Harman Tony Dobies Ray Hull	25 28 34 31 31 37 50 41 40 40 49 49 51
224 262 225 247 264 286 262 230 249 282 279 259 20 20	1949 1950 1951 1952 1953 1954 1955 1956 1957 1958 1959 1960 1961 1962 1963 1964 1965 1966 1966 1967 1968 1969 1970	Not Available Harold Long H. Long, W. Rushing Not Available Not Available Not Available Ben Ward Not Available Russ Maxoy Bernie Parrish Not Available Russ Maxoy Bernie Parrish Not Available Lynn Howie Tom Moore Jim Duncan Allen Trammell Skip Lujack Richard Trapp Richard Trapp Skip Lujack T. Dobies, W. Harman Tony Dobies Ray Hull B. Carpenter, T. Dulaney	25 28 34 31 37 50 41 51 40 49 51 46 65 14 42
224 262 225 247 264 286 262 230 249 282 279 259 20 20 20	1949 1950 1951 1952 1953 1954 1955 1956 1957 1958 1959 1960 1961 1962 1963 1964 1965 1966 1967 1968 1969 1971 1971	Not Available Harold Long H. Long, W. Rushing Not Available Not Available Not Available Ren Ward Not Available Ren Ward Not Available Russ Maxoy Bernie Parrish Not Available Lynn Howie Tom Moore Tom Moore Jim Duncan Allen Trammell Skip Lujack Richard Trapp Richard Trapp Skip Lujack T. Dobies, W. Harman Tony Dobies Ray Hull	25 28 34 31 31 37 50 41 40 40 49 49 51
224 262 225 247 264 286 262 230 249 282 279 259 20 36 32 20 20	1949 1950 1951 1952 1953 1954 1955 1956 1957 1958 1959 1960 1961 1962 1963 1964 1965 1966 1967 1968 1969 1970 1971 1972 1973 1975 1975	Not Available Harold Long H. Long, W. Rushing Not Available Not Available Not Available Ben Ward Not Available Russ Maxoy Bernie Parrish Not Available Lynn Howie Tom Moore Tom Moore Jim Duncan Allen Trammell Skip Lujack Richard Trapp Richard Trapp Richard Trapp Skip Lujack T. Dobies, W. Harman Tony Obbies Ray Hull B. Carpenter, T. Dulaney Sammy Rick Roger Holt Nick Belmonte	25 28 34 31 37 50 41 51 40 49 9 51 40 42 42 42 56 60 60 63 53
224 262 225 247 264 286 262 230 249 282 279 259 20 36 32 20 15 20	1949 1950 1951 1952 1953 1954 1955 1956 1957 1958 1959 1960 1961 1962 1963 1964 1965 1966 1967 1968 1969 1970 1971 1972 1973 1974 1975	Not Available Harold Long H. Long, W. Rushing Not Available Not Available Not Available Ben Ward Not Available Russ Maxoy Bernie Parrish Not Available Russ Maxoy Bernie Parrish Not Available Lynn Howie Tom Moore Jim Duncan Allen Trammell Skip Lujack Richard Trapp Richard Trapp Skip Lujack T. Dobies, W. Harman Tony Dobies Ray Hull B. Carpenter, T. Dulaney Samny Rick Roger Holt Rick Bellonte Roger Holt Richard Roger Holt Richard Roger Holt Rick Bellonte Roger Holt Rick Bellonte Roger Holt Rick Bellonte Roger Holt Rick Bellonte	48 32 25 28 34 31 37 50 40 42 40 49 51 51 42 56 60 60 53 53
224 262 225 247 264 286 262 230 249 282 279 259 20 36 32 20 20 20 20 20 20 20 20 20 20 20 20 20	1949 1950 1951 1952 1953 1954 1955 1956 1957 1958 1959 1960 1961 1962 1963 1964 1965 1966 1967 1969 1970 1971 1972 1973 1974 1975 1977	Not Available Harold Long H. Long, W. Rushing Not Available Not Available Not Available Ben Ward Not Available Ben Ward Not Available Russ Maxoy Bernie Parrish Not Available Russ Maxoy Bernie Tarrish Not Available Lynn Howie Tom Moore Tom Moore Jim Duncan Allen Trammell Skip Lujack Richard Trapp Richard Trapp Richard Trapp Skip Lujack T. Dobies, W. Harman Tony Dobies Ray Hull B. Carpenter, T. Dulaney Sammy Rick Roger Holt Nick Belmonte Roger Holt Jim Watkins	48 32 25 28 34 31 37 50 40 42 40 49 51 46 51 42 56 60 53 71 57
224 262 225 247 264 286 262 230 249 282 279 259 20 36 32 20 20 20 31 32 32 32 32 33 34 36 36 37 38 38 38 38 38 38 38 38 38 38	1949 1950 1951 1952 1953 1954 1955 1956 1957 1958 1959 1960 1961 1962 1963 1964 1965 1966 1967 1968 1969 1970 1971 1972 1973 1974 1975 1976 1976	Not Available Harold Long H. Long, W. Rushing Not Available Not Available Not Available Sen Ward Not Available Russ Maxoy Bernie Parrish Not Available Russ Maxoy Bernie Parrish Not Available Lynn Howie Tom Moore Tom Moore Jim Duncan Allen Trammell Skip Lujack Richard Trapp Richard Trapp Richard Trapp Skip Lujack T. Oobies, W. Harman Tony Dobies Ray Hull B. Carpenter, T. Dulaney Sammy Rick Roger Holt Nick Belmonte Roger Holt Jim Watkins	25 28 34 31 37 50 40 42 40 49 51 46 51 46 60 53 71 80
224 262 225 247 264 286 262 230 249 259 20 36 32 20 20 15 20 17 34 39 26 25 25	1949 1950 1951 1952 1953 1954 1955 1956 1957 1958 1959 1960 1961 1962 1963 1964 1965 1966 1967 1968 1969 1970 1971 1972 1973 1974 1975 1976 1977	Not Available Harold Long H. Long, W. Rushing Not Available Not Available Not Available Ben Ward Not Available Ben Ward Not Available Russ Maxoy Bernie Parrish Not Available Russ Maxoy Bernie Tarrish Not Available Lynn Howie Tom Moore Tom Moore Jim Duncan Allen Trammell Skip Lujack Richard Trapp Richard Trapp Richard Trapp Skip Lujack T. Obbies, W. Harman Tony Dobies, W. Harman Tony Dobies Ray Hull B. Carpenter, T. Dulaney Sammy Rick Roger Holt Nick Belmonte Roger Holt Jim Watkins Jim Watkins S. Lombardozzi, T. Stevens	48 32 25 28 34 31 37 50 40 49 49 51 40 42 42 42 43 56 60 60 60 60 60 60 60 60 60 6
224 262 225 247 264 286 262 230 249 259 20 36 32 32 20 15 20 17 34 39 26 25 27 27 27 20 20 20 20 20 20 20 20 20 20	1949 1950 1951 1952 1953 1954 1955 1956 1957 1958 1959 1960 1961 1962 1963 1964 1965 1966 1967 1968 1969 1970 1971 1972 1973 1974 1975 1976 1977 1978	Not Available Harold Long H. Long, W. Rushing Not Available Not Available Not Available Ben Ward Not Available Russ Maxoy Bernie Parrish Not Available Russ Maxoy Bernie Parrish Not Available Lynn Howie Tom Moore Jim Duncan Allen Trammell Skip Lujack Richard Trapp Richard Trapp Skip Lujack T. Dobies, W. Harman Tony Dobies Ray Hull B. Carpenter, T. Dulaney Sammy Rick Roger Holt Jim Watkins S. Lombardozzi, T. Stevens Glenn Carpenter	48 32 25 28 34 31 37 50 40 42 42 51 51 40 51 51 51 51 51 51 51 51 51 51
224 262 225 247 264 286 262 230 249 259 20 36 32 20 20 15 20 17 34 39 26 25 25	1949 1950 1951 1952 1953 1954 1955 1956 1957 1958 1959 1960 1961 1962 1963 1964 1965 1966 1967 1968 1969 1970 1971 1972 1973 1974 1975 1976 1977	Not Available Harold Long H. Long, W. Rushing Not Available Not Available Not Available Ben Ward Not Available Ben Ward Not Available Russ Maxoy Bernie Parrish Not Available Russ Maxoy Bernie Parrish Not Available Lynn Howie Tom Moore Tom Moore Jim Duncan Allen Trammell Skip Lujack Richard Trapp Richard Trapp Richard Trapp Skip Lujack T. Dobies, W. Harman Tony Dobies Ray Hull B. Carpenter, T. Dulaney Sammy Rick Roger Holt Nick Belmonte Roger Holt Jim Watkins Jim Watkins Jim Watkins Jim Watkins Jim Watkins Jene Lorgenter Javier Ortiz	48 32 25 28 34 31 37 50 40 49 49 51 40 42 42 42 43 56 60 60 60 60 60 60 60 60 60 6
224 262 225 247 264 286 262 230 249 259 20 36 32 32 20 20 15 20 20 21 21 22 23 25 25 27 25 25 27 27 27 27 27 27 27 27 27 27	1949 1950 1951 1952 1953 1954 1955 1956 1957 1958 1959 1960 1961 1962 1963 1964 1965 1966 1967 1969 1970 1971 1972 1973 1974 1975 1977 1978 1979 1981 1981	Not Available Harold Long H. Long, W. Rushing Not Available Not Available Not Available Ben Ward Not Available Russ Maxoy Bernie Parrish Not Available Russ Maxoy Bernie Parrish Not Available Lynn Howie Tom Moore Jim Duncan Allen Trammell Skip Lujack Richard Trapp Richard Trapp Skip Lujack T. Dobies, W. Harman Tony Dobies Ray Hull B. Carpenter, T. Dulaney Sammy Rick Roger Holt Jim Watkins S. Lombardozzi, T. Stevens Glenn Carpenter	48 32 25 25 28 34 37 37 50 40 42 40 49 51 46 65 56 60 60 53 77 1 57 80 62 79 77 77
224 262 225 247 264 286 262 230 249 282 279 259 20 36 32 20 15 20 20 17 34 39 26 27 27 29 27 27	1949 1950 1951 1952 1953 1954 1955 1956 1957 1958 1959 1960 1961 1962 1963 1964 1965 1966 1967 1968 1969 1970 1971 1972 1973 1974 1975 1976 1976 1977 1978 1978 1979 1980 1981	Not Available Harold Long H. Long, W. Rushing Not Available Not Available Sen Ward Not Available Ben Ward Not Available Russ Maxoy Bernie Parrish Not Available Russ Maxoy Bernie Parrish Not Available Lynn Howie Tom Moore Jim Duncan Allen Trammell Skip Lujack Richard Trapp Richard Trapp Richard Trapp Richard Trapp Skip Lujack T. Dobies, W. Harman Tony Dobies Ray Hull B. Carpenter, T. Dulaney Sammy Rick Roger Holt Nick Belmonte Roger Holt Jim Watkins Jim Watkins Jim Watkins Jene Not Available Lengen Carpenter Jouen Carpent	48 32 25 28 34 31 37 50 40 42 40 49 51 46 60 53 71 57 77 77 45
224 262 225 247 264 286 262 230 249 259 20 36 32 32 20 20 21 20 20 21 22 27 25 20 27 27 27 20 20 21 22 23 23 24 25 25 26 27 27 27 27 27 27 27 27 27 27	1949 1950 1951 1952 1953 1954 1955 1956 1957 1958 1959 1960 1961 1962 1963 1964 1965 1966 1967 1969 1970 1971 1972 1973 1974 1975 1978 1979 1980 1981 1982 1983 1984 1985	Not Available Harold Long H. Long, W. Rushing Not Available Not Available Not Available Ben Ward Not Available Ben Ward Not Available Russ Maxoy Bernie Parrish Not Available Russ Maxoy Bernie Parrish Not Available Lynn Howie Tom Moore Jim Duncan Allen Trammell Skip Lujack Richard Trapp Richard Trapp Richard Trapp Skip Lujack T. Dobies, W. Harman Tony Dobies Ray Hull B. Carpenter, T. Dulaney Sammy Rick Roger Holt Nick Belmonte Roger Holt Jim Watkins Jim Watkins Jim Watkins Jim Watkins Jim Watkins Jim Watkins Joe Control Lander Javier Ortiz B. Danztler, M. Stanley Scott Ruskin Scott Lusader Rodney Brewer	48 32 25 25 28 34 34 40 40 42 40 51 46 51 56 60 60 53 71 57 80 62 79 77 74 55 84 84 99 26 60
224 262 225 247 264 286 262 230 249 282 279 259 20 36 32 20 21 20 21 20 21 20 21 21 21 21 21 21 21 21 21 21	1949 1950 1951 1952 1953 1954 1955 1956 1957 1958 1959 1960 1961 1962 1963 1964 1965 1966 1967 1969 1970 1971 1972 1973 1974 1975 1976 1977 1978 1979 1980 1981 1982 1983 1984 1984 1985	Not Available Harold Long H. Long, W. Rushing Not Available Not Available Sen Ward Not Available Ben Ward Not Available Russ Maxoy Bernie Parrish Not Available Russ Maxoy Bernie Parrish Not Available Lynn Howie Tom Moore Jim Duncan Allen Trammell Skip Lujack Richard Trapp Richard Trapp Richard Trapp Richard Trapp Skip Lujack T. Dobies, W. Harman Tony Dobies Ray Hull B. Carpenter, T. Dulaney Sammy Rick Roger Holt Nick Belmonte Roger Holt Jim Watkins Jim Watkins Jim Watkins Jim Watkins Jim Watkins S. Lombardozzi, T. Stevens Glenn Carpenter Joey Fernandez Scott Ruskin Scott Lusader Roder Bewer Joey Fernandez	48 32 25 25 28 34 34 37 50 40 42 40 40 49 49 51 56 60 60 62 79 77 77 45 84 49 92 26 60 75
224 262 225 247 264 286 262 230 249 259 20 36 32 32 20 15 20 17 34 39 26 27 29 20 20 27 37 38 39 20 20 20 20 20 20 20 20 20 20	1949 1950 1951 1952 1953 1954 1955 1956 1957 1958 1959 1960 1961 1962 1963 1964 1965 1966 1966 1967 1971 1972 1973 1974 1975 1977 1978 1977 1978 1979 1980 1981 1982 1983 1984 1985 1988	Not Available Harold Long H. Long, W. Rushing Not Available Not Available Not Available Ben Ward Not Available Ben Ward Not Available Russ Maxoy Bernie Parrish Not Available Russ Maxoy Bernie Parrish Not Available Lynn Howie Tom Moore Jim Duncan Allen Trammell Skip Lujack Richard Trapp Richard Trapp Richard Trapp Skip Lujack T. Obbies, W. Harman Tony Dobies Ray Hull B. Carpenter, T. Dulaney Sammy Rick Roger Holt Jim Watkins Jim Watkins S. Lombardozzi, T. Stevens Glenn Carpenter Javier Ortiz B. Danztler, M. Stanley Scott Ruskin Scott Lusader Rodney Brewer Joey Fernandez T. Edwards, J. Mendez	48 32 25 28 34 31 37 50 40 42 49 51 42 56 60 60 77 77 77 77 77 77 77 77 77 7
224 262 224 264 286 262 230 249 282 279 259 20 36 32 20 15 20 20 17 34 39 26 27 27 29 27 36 37 37 38 39 20 20 20 20 20 20 20 20 20 20	1949 1950 1951 1952 1953 1954 1955 1956 1957 1958 1959 1960 1961 1962 1963 1964 1965 1966 1967 1969 1970 1971 1972 1973 1974 1975 1976 1977 1978 1979 1980 1981 1982 1983 1984 1984 1985	Not Available Harold Long H. Long, W. Rushing Not Available Not Available Sen Ward Not Available Ben Ward Not Available Russ Maxoy Bernie Parrish Not Available Russ Maxoy Bernie Parrish Not Available Lynn Howie Tom Moore Jim Duncan Allen Trammell Skip Lujack Richard Trapp Richard Trapp Richard Trapp Richard Trapp Skip Lujack T. Dobies, W. Harman Tony Dobies Ray Hull B. Carpenter, T. Dulaney Sammy Rick Roger Holt Nick Belmonte Roger Holt Jim Watkins Jim Watkins Jim Watkins Jim Watkins Jim Watkins S. Lombardozzi, T. Stevens Glenn Carpenter Joey Fernandez Scott Ruskin Scott Lusader Roder Bewer Joey Fernandez	48 32 25 25 28 34 34 37 50 40 42 40 40 49 49 51 56 60 60 62 79 77 77 45 84 49 92 26 60 75

20			
30	1991	Dave Majeski	96
60 37	1992 1993	Dave Majeski Brian Duva	79 66
60	1994	Brian Duva	73
55	1995	Chris Wiggs	82
68	1996	David Eckstein	102
51	1997	David Eckstein	94
45	1998	Casey Smith	97
57	1999	Mark Ellis	84
70	2000	Kurt Keene	103
38	2001	Kevin Estrada	88
62	2002	M. Kiger, P. Osborn	104
61	2003	Brett Dowdy	88
78	2004	C.J. Smith	87
39	2005	Jeff Corsaletti	100
63	2006	Adam Davis	66
64	2007	Cole Figueroa	87
53	2008	Avery Barnes	81
56	2009	Avery Barnes	90
58	2010	Austin Maddox	88
76	2011	Mike Zunino	98
85	2012	Preston Tucker	84
86	2013	H. Bader, J. Shafer	69
56	2014	Taylor Gushue	71
78 61	2015 2016	Buddy Reed Dalton Guthrie	86 85
90	2010	Dalton Guthrie	69
67	2017	Darton Gutilite	
68	DOUB	LES	
75	1948	Robert Forbes	6
44	1949	Not Available	
60	1950	Harold Long	8
65	1951	Gene Gore	8
76	1952	Not Available	
65	1953	Not Available	
75	1954	Not Available	
59	1955	J. Bilyk, B. Trodinnick	5
41	1956	Not Available	
49	1957	Charles Rawlings	4
63	1958	Bernie Parrish	5
57	1959	Not Available	
43	1960	Not Available	
	1961	Len Scheinhoft	8
20	1962	Len Scheinhoft	8
39	1963	Earl Montgomery	<u>6</u> 9
48	1964	Dave Porter	12
32	1965 1966	Allen Trammell Skip Lujack	11
32	1967	Jim Frazier	6
	1968	Not Available	
	1969	Guy McTheny	10
25	1970	T. Dobies, W. Harmon	9
	1971	Tony Dobies	10
28	1972	Ray Hull	14
34	1973	John Fuller	8
	1974	John Fuller	11
	1975	Joel Murrie	9
31	1976	Terry Fitzgerald	15
37	1977	Dean Empie	18
50	1978	Dave Adeimy	12
41	1979	Tony Stevens	19
51	1980	Craig McGraw	12
40	1981	Craig McGraw	18
42	1982	Steve Floyd	13
40	1983	Rob Thompson	12
49	1984	Scott Ruskin	21
51	1985	Chris Lombardozzi	23
46	1986	Rodney Brewer	21
51	1987	Rodney Brewer	22
42 56	1988 1989	Mario Linares	19
60	1990	Ned Brigham Mike Moberg	23
53	1990	Mario Linares	22
71	1992	Brian Purvis	15
57	1993	Chan Perry	16
80	1994	Chan Perry	17
62	1995	Chris Wiggs	16
79	1996	Brad Wilkerson	22
		Derek Nicholson	20
77	1997	DETEK MICHOLOGIA	
		Greg Catalanotte	23
77	1997		23 18
77 45	1997 1998	Greg Catalanotte	
77 45 84 92 60	1997 1998 1999	Greg Catalanotte Mark Ellis	18 20 16
77 45 84 92	1997 1998 1999 2000	Greg Catalanotte Mark Ellis Kurt Keene	18 20
77 45 84 92 60 75 83	1997 1998 1999 2000 2001 2002 2003	Greg Catalanotte Mark Ellis Kurt Keene Aaron Davidson Pat Osborn Jeff Corsaletti	18 20 16 17 20
77 45 84 92 60 75	1997 1998 1999 2000 2001 2002	Greg Catalanotte Mark Ellis Kurt Keene Aaron Davidson Pat Osborn	18 20 16 17

2006	Adam Davis	11
2007 2008	Four players tied with losh Adams	12 17
2009	Brandon McArthur	14
2010	Preston Tucker	17
2011 2012	P. Tucker, M. Zunino Mike Zunino	23 28
2013	Justin Shafer	17
2014	Taylor Gushue	16
2015 2016	H. Bader, J. Schwarz Peter Alonso	16 18
2017	Jonathan India	15
TRIPI		
1948 1950	Robert Forbes Lowell Rushing	- 3 4
1950	Not Available	4
1952	Not Available	
1953	Not Available	
1954 1955	Not Available Ben Ward	2
1956	Not Available	
1957	Five players tied with	1
1958 1959	Charlie Smith Not Available	3
1960	Not Available	
1961	Bernie Haskins	3
1962	Tom Moore	5
1963 1964	Bernie Haskins Earl Montgomery	- 6 4
1965	Four players tied with	2
1966	Rufus Frazier	5
1967 1968	S. Lujack, N. Nicosia	3
1969	Not Available L. Bloodworth, S. Lujack	3
1970	Nick DeVirgilis	3
1971	R. Carpenter, J. Sutton	3
1972 1973	D. Bowden, R. Hull Bob Carpenter	2
1974	John Reich	3
1975	Roger Holt	5
1976	J.B. Caldwell, J. Shulock	3
1977 1978	Joe Ward Jim Watkins	5 7
1979	Rob Teegarden	11
1980	David Banes	5
1981 1982	Dave Falcone Albie Scoggins	- 4 6
1983	John Dunlap	7
1984	Felix Martinez	5
1985	Scott Lusader	4
1986 1987	John Woodward R. Brewer, J. Mendez	5
1988	Mike Moberg	6
1989	H. Perry, B. Reimsnyder	3
1990 1991	Billy Minnis Brent Killen	3
1992	Dave Majeski	4
1993	Brian Duva	11
1994 1995	Tripp MacKay Three players tied with	6 2
1996	D. Eckstein, B. Wilkerson	3
1997	Brian Haught	5
1998	Derek Nicholson	3
1999 2000	Mark Ellis K. Keene, T. Olson	4
2001	Mark Kiger	3
2002	Ben Harrison	5
2003	Brett Dowdy Jonathan Tucker	- 3 4
2005	Matt LaPorta	2
	Four players tied with	2
2006	Avery Barnes	2
2007		A
2007 2008	A. Barnes, B. McArthur	
2007		6
2007 2008 2009 2010 2011	A. Barnes, B. McArthur Avery Barnes M. den Dekker, T. Thompson Nolan Fontana	6 3
2007 2008 2009 2010 2011 2012	A. Barnes, B. McArthur Avery Barnes M. den Dekker, T. Thompson Nolan Fontana Casey Turgeon	6 3 5
2007 2008 2009 2010 2011	A. Barnes, B. McArthur Avery Barnes M. den Dekker, T. Thompson Nolan Fontana Casey Turgeon H. Bader, T. Gushue	6 3 5
2007 2008 2009 2010 2011 2012 2013 2014 2015	A. Barnes, B. McArthur Avery Barnes M. den Dekker, T. Thompson Nolan Fontana Casey Turgeon H. Bader, T. Gushue Three players tied with B. Reed, J. Tobias	6 3 5 3 2 2
2007 2008 2009 2010 2011 2012 2013 2014	A. Barnes, B. McArthur Avery Barnes M. den Dekker, T. Thompson Nolan Fontana Casey Turgeon H. Bader, T. Gushue Three players tied with	4 6 3 5 3 2 2 2 5 6

2017 Deacon Liput **HOME RUNS**1948 Three players tied with

1949 Not Available

YEARLY STATISTICA

1950	Dick Pace	4
1951 1952	Haywood Sullivan	3
1953	Not Available Not Available	
1954	Not Available	
1955	Ben Ward	4
1956	Not Available	
1957	Russ Maxoy	3
1958	D. Fleming, B. Parrish	3
1959	Not Available	
1960	Not Available	2
1961 1962	C. Price, L. Scheinhoft C.W. Price	3
1963	Earl Montgomery	3
1964	Three players tied with	2
1965	Six players tied with	1
1966	Rufus Frazier	5
1967	Three players tied with	2
1968	Not Available	
1969	Guy McTheny	4
1970	Five players tied with	1
1971	Tony Dobies	6
1972	John Fuller	6
1973	John Fuller	5
1974 1975	John Fuller Jim Joiner	6 8
1976	Jim Joiner Jim Joiner	7
1977	Dave Adeimy	8
1978	D. Adeimy, J. Watkins	5
1979	Tony Stevens	12
1980	Tony Stevens	13
1981	Dave Falcone	19
1982	Javier Ortiz	10
1983	Tim Owens	7
1984	Scott Ruskin	12
1985	Mike Stanley	14
1986	Jose Alou	8
1987	Joey Fernandez	16
1988 1989	Brian Reimsnyder N. Brigham, B. Minnis	15 11
1990	Eric Martinez	8
1991	Herbert Perry	15
1992	Brent Killen	14
1993	B. Camposano, S. Dailey	12
1994	Chan Perry	15
1995	James Eidam	10
1996	Chuck Hazzard	18
1997	Brad Wilkerson	23
1998	Brad Wilkerson	23
1999	Greg Catalanotte	18
2000 2001	Tony Socarras	19 11
2001	Matt Goss Ryan Shealy	23
2003	C.J. Smith	17
2004	Ben Harrison	17
2005	Matt LaPorta	26
2006	Matt LaPorta	14
2007	Matt LaPorta	20
2008	Cole Figueroa	9
2009	Preston Tucker	15
2010	Austin Maddox	17
2011	Mike Zunino	19
2012	Mike Zunino Three players tied with	19
2013 2014	Three players tied with Taylor Gushue	5 6
2014	Schwarz	18
2015	Peter Alonso	14
2017	Schwarz	12
	,,	
RUNS	BATTED IN	
1948	Robert Forbes	26
1950	Not Available	
1951	G. Gore, F. Montsdeoca	26
1952	Not Available	
1953	Not Available	
1954	Not Available	30
1955	Ben Ward	20
1956 1957	Not Available	15
1957	Bobby Geissinger Bernie Parrish	23
1958	Not Available	25
1960	Not Available	
1961	Len Scheinhoft	20
1962	Len Scheinhoft	27
	Tom Moore	38
כטכו		
1963 1964	Three players with	27

	LEADERS	
1966	Rufus Frazier	39
1967	Skip Lujack	23
1968	Mike Ovca	24
1969	Skip Lujack	35
1970	Tony Dobies	21
1971	Tony Dobies	27
1972	Ray Hull	26
1973	John Fuller	29
1974	John Fuller	31
1975	John Cortese	33
1976		
	J.B. Caldwell	28
1977	Dean Empie	49
1978	Rob Teegarden	33
1979	Tony Stevens	74
1980	Tony Stevens	51
1981	Dave Falcone	74
1982	S. Floyd, J. Ortiz	52
1983	Tim Owens	40
1984	Scott Ruskin	59
1985	Scott Ruskin	60
1986	Joey Fernandez	40
1987	Joey Fernandez	64
1988	Mario Linares	58
1989	Herbert Perry	59
1990	Eric Martinez	40
	Herbert Perry	57
1991		
1992	Brent Killen	54
1993	Bo Camposano	53
1994	Chan Perry	65
1995	Chris Kokinda	46
1996	Brad Wilkerson	68
1997	Brad Wilkerson	76
1998	Brad Wilkerson	70
1999	Greg Catalanotte	58
2000	Tim Olson	75
2001	Matt Goss	54
2002	Ryan Shealy	80
2003	Mario Garza	66
2004	Ben Harrison	70
2005	Matt LaPorta	79
2006	Gavin Dickey	41
2007	Matt LaPorta	52
2008	Cole Figueroa	57
2008	Preston Tucker	85
		72
2010	Austin Maddox	
2011	Preston Tucker	74
2012	Mike Zunino	67
2013	Taylor Gushue	33
2014	Taylor Gushue	49
2015	JJ Schwarz	73
2016	P. Alonso, J. Schwarz	60
2017	JJ Schwarz	56
WALI	(S	
1948	Robert Forbes	
		17
1949	Not Available	17
1949 1950	Not Available Roy Poole	
1950	Roy Poole	30
1950 1951	Roy Poole Not Available	
1950 1951 1952	Roy Poole Not Available Not Available	
1950 1951 1952 1953	Roy Poole Not Available Not Available Not Available	
1950 1951 1952 1953 1954	Roy Poole Not Available Not Available Not Available Not Available	30
1950 1951 1952 1953 1954 1955	Roy Poole Not Available Not Available Not Available Not Available Martin Frady	
1950 1951 1952 1953 1954 1955	Roy Poole Not Available Not Available Not Available Not Available Martin Frady Not Available	30
1950 1951 1952 1953 1954 1955 1956	Roy Poole Not Available Not Available Not Available Not Available Martin Frady Not Available Tom Clark	30
1950 1951 1952 1953 1954 1955	Roy Poole Not Available Not Available Not Available Not Available Martin Frady Not Available	30
1950 1951 1952 1953 1954 1955 1956 1957 1958	Roy Poole Not Available Not Available Not Available Not Available Not Available Martin Frady Not Available Tom Clark Not Available Not Available Not Available	30
1950 1951 1952 1953 1954 1955 1956 1957	Roy Poole Not Available Not Available Not Available Not Available Not Available Martin Frady Tom Clark Not Available	30
1950 1951 1952 1953 1954 1955 1956 1957 1958	Roy Poole Not Available Not Available Not Available Not Available Not Available Martin Frady Not Available Tom Clark Not Available Not Available Not Available	30
1950 1951 1952 1953 1954 1955 1956 1957 1958 1959 1960	Roy Poole Not Available Not Available Not Available Not Available Not Available Martin Frady Not Available Tom Clark Not Available Not Available Not Available Not Available	30
1950 1951 1952 1953 1954 1955 1956 1957 1958 1959	Roy Poole Not Available Not Available Not Available Not Available Mot Available Martin Frady Not Available Tom Clark Not Available Not Available Not Available Not Available Not Available Not Available	30
1950 1951 1952 1953 1954 1955 1956 1957 1958 1959 1960 1961 1962	Roy Poole Not Available Not Available Not Available Not Available Not Available Martin Frady Not Available Tom Clark Not Available	30
1950 1951 1952 1953 1954 1955 1956 1957 1958 1959 1960 1961 1962 1963	Roy Poole Not Available Not Available Not Available Not Available Not Available Martin Frady Not Available Tom Clark Not Available	30
1950 1951 1952 1953 1954 1955 1956 1956 1957 1958 1959 1960 1961 1962 1963 1964 1965	Roy Poole Not Available Not Available Not Available Not Available Not Available Martin Frady Not Available Tom Clark Not Available	30
1950 1951 1952 1953 1954 1955 1956 1957 1958 1959 1960 1960 1961 1962 1963 1964 1965	Roy Poole Not Available Not Available Not Available Not Available Not Available Not Available Tom Clark Not Available	30
1950 1951 1952 1953 1954 1955 1956 1957 1958 1959 1960 1961 1962 1963 1964 1965 1966	Roy Poole Not Available Not Available Not Available Not Available Martin Frady Not Available Tom Clark Not Available	30
1950 1951 1952 1953 1954 1955 1956 1957 1958 1959 1960 1961 1962 1963 1964 1965 1966 1966	Roy Poole Not Available Not Available Not Available Not Available Not Available Not Available Martin Frady Not Available Tom Clark Not Available	30
1950 1951 1952 1953 1954 1955 1956 1957 1958 1959 1960 1961 1962 1963 1964 1965 1966 1966 1966	Roy Poole Not Available Not Available Not Available Not Available Not Available Martin Frady Not Available Tom Clark Not Available	22 15
1950 1951 1952 1953 1954 1955 1956 1957 1958 1959 1960 1961 1962 1963 1964 1965 1966 1966 1967 1968	Roy Poole Not Available Not Available Not Available Not Available Not Available Not Available Tom Clark Not Available	30
1950 1951 1952 1953 1954 1955 1956 1957 1958 1959 1960 1961 1962 1963 1964 1965 1966 1967 1968 1969 1970	Roy Poole Not Available Not Available Not Available Not Available Martin Frady Not Available Tom Clark Not Available Leon Bloodworth Not Available	22 15
1950 1951 1952 1953 1954 1955 1956 1957 1958 1959 1960 1961 1962 1963 1964 1965 1966 1966 1967 1968	Roy Poole Not Available Not Available Not Available Not Available Not Available Not Available Tom Clark Not Available	22 15
1950 1951 1952 1953 1954 1955 1956 1957 1958 1959 1960 1961 1962 1963 1964 1965 1966 1966 1967 1968 1969 1970	Roy Poole Not Available Not Available Not Available Not Available Martin Frady Not Available Tom Clark Not Available Leon Bloodworth Not Available	22 15
1950 1951 1952 1953 1954 1955 1956 1957 1958 1959 1960 1961 1962 1963 1964 1965 1966 1967 1968 1969 1970	Roy Poole Not Available Not Available Not Available Not Available Not Available Martin Frady Not Available Martin Frady Not Available Tom Clark Not Available	22 15
1950 1951 1952 1953 1954 1955 1956 1957 1958 1959 1960 1961 1962 1963 1964 1965 1966 1967 1968 1969 1970 1971 1972 1973	Roy Poole Not Available Not Available Not Available Not Available Not Available Not Available Tom Clark Not Available	22 15
1950 1951 1952 1953 1954 1955 1956 1957 1958 1959 1960 1961 1962 1963 1964 1965 1966 1967 1968 1970 1971 1971 1972 1973 1974	Roy Poole Not Available Not Available Not Available Not Available Martin Frady Not Available Tom Clark Not Available	30 22 15 41 30 36
1950 1951 1952 1953 1954 1955 1955 1956 1957 1956 1959 1960 1961 1962 1963 1964 1965 1966 1967 1968 1970 1970 1971 1972 1973 1974	Roy Poole Not Available Not Available Not Available Not Available Not Available Martin Frady Not Available Martin Frady Not Available Index Not Available	22 15 41 30 36 33 33
1950 1951 1952 1953 1954 1955 1956 1957 1958 1959 1960 1961 1962 1963 1964 1965 1966 1967 1970 1971 1972 1973 1974 1975	Roy Poole Not Available Not Available Not Available Not Available Not Available Not Available Martin Frady Not Available Tom Clark Not Available	22 15 41 30 30 33 44
1950 1951 1952 1953 1954 1955 1955 1956 1957 1958 1959 1960 1961 1962 1963 1964 1965 1966 1967 1968 1969 1970 1971 1972 1973	Roy Poole Not Available Not Available Not Available Not Available Not Available Martin Frady Not Available Martin Frady Not Available Index Not Available	22 15 41 30 36 33 33

1981	Steve Lombardozzi	58
1982	Albie Scoggins	66
1983	Albie Scoggins	53
1984	Rory Alonzo	54
1985	Chris Lombardozzi	59
1986	J. Fernandez, T. Touma	28
1987	Joey Fernandez	43
		54
1988	Brian Reimsnyder	
1989	Brian Reimsnyder	78
1990	Dave Majeski	30
1991	Brent Killen	54
1992	Brent Killen	62
1993	Brian Duva	42
1994	Brian Duva	36
1995	Chris Kokinda	37
1996	Brad Wilkerson	76
1997	Brad Wilkerson	63
1998	Brad Wilkerson	85
1999	Greg Catalanotte	30
2000	Jason Dill	59
2001	Mark Kiger	38
2002	Mark Kiger	60
2003	C.J. Smith	36
2004	Ben Harrison	45
2005	J. Corsaletti, B. Jeroloman	50
2006	Brian Jeroloman	38
2006		55
	Matt LaPorta	
2008	Josh Adams	35
2009	Josh Adams	40
2010	Nolan Fontana	53
2011	Nolan Fontana	52
2012	Nolan Fontana	48
2013	Casey Turgeon	31
2014	Casey Turgeon	35
2015	Richie Martin	35
2016	JJ Schwarz	45
2017	Nelson Maldonado	53
	N BASES	
1948	Robert Forbes	28
1949	Not Available	
1950	Roy Poole	20
1951	Not Available	
1952	Not Available	
1953	Not Available	
1954	Not Available	
1955	Martin Frady	5
1956	Not Available	
1957	Not Available	
1958	Don Fleming	18
1959	Not Available	
1960	Not Available	
1961	Not Available	
1962	Tom Moore	26
1963	Tom Moore	20
1964	Jim Duncan	8
1965	Allen Trammell	13
1966	Tommy Shannon	8
1967	Richard Trapp	14
1968	Not Available	
1969	Guy McTheny	13
1970	Will Harman	11
1971	Rick Scarborough	24
1972	Ray Hull	15
1973	Tom Dulaney	7
1974	Joel Murrie	12
	·	
1975	Joel Murrie	11
1976	Nick Belmonte	42
1977	Roger Holt	32
1978	Jim Watkins	28
1979	Jim Watkins	37
1980	Ronnie Deans	16
1981	Steve Lombardozzi	20
1982	Albie Scoggins	24
1983	Albie Scoggins	22
1984	Rory Alonzo	24
1985	Scott Ruskin	27
1986	John Woodward	17
1987	John Woodward	24
1988	Ned Brigham	17
1989	Ned Brigham	11
1990	Dave Majeski	20
1991	Dave Majeski	24
1992	Dave Majeski	27
1993	Brian Duva	34
1994	Brian Duva	30
1000	David Ecketoin	30

1996	David Eckstein	34
1997	David Eckstein	35
1998	Brad Wilkerson	21
1999	M. Ellis, K. Keene	20
2000	Mark Kiger	22
2001	Kevin Estrada	35
2002	Aaron Davidson B. Dowdy, B. Harrison	19 14
2003	Adam Davis	22
2005	Adam Davis	24
2006	Adam Davis	9
2007	C. Figueroa, A. Pride	7
2008	Avery Barnes	26
2009	Avery Barnes	18
2010	Matt den Dekker	23
2011	Daniel Pigott	15
2012	Nolan Fontana	13
2013	Harrison Bader	15
2014 2015	Richie Martin Richie Martin	18 20
2016	Buddy Reed	24
2017	Jonathan India	13
2017	jonathan maia	- 13
	HING STATISTICS	
	ARANCES	
1948	Robert Adams	14
1949	Not Available	45
1950 1951	Herman Wink	15 9
1951	F. Montsdeoca, H. Carrat Not Available	9
1953	Not Available	
1954	Not Available	
1955	B. Touchberry, W. Larson	8
1956	Wes Larson	10
1957	Burt Touchberry	10
1958	Not Available	
1959	Not Available	
1960	Not Available	12
1961 1962	D. Aust, J. Nicholson J. Biggart, C.W. Price	13
1963	Jim Biggart	17
1964	Danny Eggart	15
1965	Adrian Zabala	16
1966	K. Prior, R. Rollyson	16
1967	Kelly Prior	18
1968	Glen Pickren	17_
1969	Jim Courier	17
1970	W. Rogers, T. Seybold	18
1971 1972	Tom Seybold Doug Corbett	22 15
1973	Mike Newman	17
1974	Doug Corbett	21
1975	Craig Pippin	17
1976	Bruce Baker	17
1977	Ron Crum	17
1978	Chuck Dale	16
1979	Mike Grant	28
1980	Joe Majer	25
1981 1982	N. Krsnich, M. McClellan Shawn Fawbush	16 25
1983	Rich Rice	19
1984	David Lee	22
1985	Jeff Fischer	19
1986	Steve Rosenberg	21
1987	Ken Sebree	22
1988	Jeff Gidcumb	27
1989	Jamie McAndrew	25
1990	T. McCray, J. Pricher	23
1991	John Pricher John Pricher	36
1992 1993	Darren McClellan	37 27
1993	Danny Wheeler	35
1995	Danny Wheeler	27
1996	Paul Rigdon	42
1997	Josh Fogg	41
1998	Josh Fogg	40
1999	Ben Grezlovski	36
2000	Jay Belflower	31
2001	Keith Ramsey	31
2002	Kevin Coleman	28
2003	Connor Falkenbach	26
2004	Connor Falkenbach Connor Falkenbach	35 51
2005	Josh Edmondson	35
2007	Josh Edmondson	31
	,	- 1
2008	Tony Davis	34

2010 2011	Kevin Chapman Nick Maronde	31 36
2012	Greg Larson	35
2012	Ryan Harris	37
2013		32
2015	Kirby Snead	31
	Taylor Lewis	
2016	Kirby Snead	41
2017	Michael Byrne	38
	S STARTED	
1948	Not Available	
1949	Not Available	
1950	Fred Montsdeoca	7
1951	Not Available	
1952	Not Available	
1953	Not Available	
1954	Not Available	
1955	Not Available	
1956	Not Available	
1957	Bucky Williams	7
1958	Not Available	
1959	Not Available	
1960	Not Available	
1961	C.W. Price	8
1962	Jerry Nicholson	10
1963	Danny Eggart	10
1964	Not Available	
1965	Not Available	
1966	Not Available	
1967	Not Available	
1968	Not Available	
1969	Four players tied with	7
1970	Wayne Rogers	13
1971	Not Available	13
1972	Not Available	
1973	Not Available	
1974	Doug Corbett	12
1975	John Chappell	13
1976	Not Available	13
1977	Ross Baumgarten	16
1978		14
	Pete Teixeira	17
1979	Chuck Dale	
1980	Mike Grant	14
1981	Larry Mikesell	15
1982	Rich Bombard	18
1983	George Reyes	12
1984	Russ Kibler	15
1985	Jeff Fischer	17
1986	Ken Sebree	12
1987	Ken Sebree	17
1988	Jeff Gidcumb	21
1989	Johnny Wiggs	16
1990	Cord Corbitt	12
1991	Marc Valdes	20
1992	Marc Valdes	19
1993	Marc Valdes	16
1994	Rob Bonanno	18
1995	Darren McClellan	17
1996	John Kaufman	21
1997	Matt McClendon	19
1998	Brad Wilkerson	19
1999	Matt McClendon	12
2000	Mike Smalley	17
2001	Jimmy Ramshaw	14
2002	A. Hart, J. Ramshaw	17
2003	Justin Hoyman	16
2004	Justin Hoyman	19
2005	T. Boss, A. Horne	19
2006	B. Augenstein, B. Ball	15
2007	Bryan Augenstein	16
2008	Patrick Keating	14
2009	Stephen Locke	12
2010	Hudson Randall	17
2011	H. Randall, K. Whitson	19
2012	Brian Johnson	17
2013	Jonathon Crawford	15
2014	Logan Shore	15
2015	Logan Shore	19
2016	Logan Shore	18
2017	Alex Faedo	19
401/	MICY I GENO	
	Brady Singer	19

YEARLY STATISTICA

	LETE GAMES	
1948	Not Available	
1949	Not Available	
1951	Not Available	
1952 1953	Not Available Not Available	
1953	Not Available	
1955	Burt Touchberry	6
1956	Not Available	U
1957	Not Available	
1958	Not Available	
1959	Not Available	
1960	Not Available	
1961	Not Available	
1962	Not Available	
1963	Not Available	
1964	Not Available	
1965	Not Available	
1966	Not Available	
1967	Not Available	
1968	Not Available	7
1969 1970	Jim Courier Tom Seybold	7 5
1971	Not Available	
1972	Not Available	
1973	Not Available	
1974	Doug Corbett	12
1975	B. Baker, J. Chappell	5
1976	Not Available	
1977	Ross Baumgarten	9
1978	Pete Teixeira	9
1979	Pete Teixeira	8
1980	Larry Mikesell	8
1981	Randy O'Neal	9
1982	Rich Bombard	11
1983	Clay Daniel	6
1984	Russ Kibler	11
1985	Scott Ruskin	10
1986	S. Rosenberg, K. Sebree	3
1987	Ken Sebree	6
1988 1989	Jeff Gidcumb	10
1990	Johnny Wiggs John Burke	2
1991	Marc Valdes	9
1992	John Burke	4
1993	Rob Bonanno	5
1994	Rob Bonanno	2
1995	Darren McClellan	4
1996	John Kaufman	4
1997	Brad Wilkerson	2
1998	Matt McClendon	2
1999	K. Brice, M. McClendon	1
2000	J. Cardozo, M. Smalley	2
2001	None	
2002	Jimmy Ramshaw	3
2003	Justin Hoyman	6
2004	Justin Hoyman	5 2
2005	Tommy Boss	2
2006	Bryan Augenstein	3 2 2
2007 2008	Bryan Augenstein Stephen Locke	2
2008	None Stepnen Locke	
2010	Alex Panteliodis	1
2010	Hudson Randall	2
2012	Three Players tied with	1
2013	Jonathon Crawford	1
2014	Aaron Rhodes	1
2015	Logan Shore	2
2016	Logan Shore	3
2017	Brady Singer	3
	ED RUN AVERAGE	
1952	Not Available	
1953	Not Available	
1954	Not Available	2.42
1955	Burt Touchberry	3.47
1956	Wes Larson	1.45
1957	Not Available	0.81
1958 1959	Not Available Not Available	
1960	Not Available	
1961	C.W. Price	1.67
1962	Jim Biggart	1.46
1963	Ray Rollyson	2.09
1964	Charlie Anderson	0.88
		2.25
1965	Ray Rollyson	/./٦

967	Jim Courier	1.83
968	Wayne Rogers	0.91
969	Jim Courier	1.89
970	Glen Pickren	1.92
971	Bob Kowalski	3.27
972	Mike Newman	2.74
973	Doug Corbett	1.97
974	Doug Corbett	1.76
975	Bruce Baker	1.51
976	Bobby Meadows	2.97
977	Bruce Baker	3.07
978	Craig Pippin	1.97
979	Chuck Dale	3.32
980	Larry Mikesell	3.12
981	Larry Mikesell	3.27
982	Rich Bombard	3.47
983	Clay Daniel	2.26
984	Jeff Fischer	3.15
985	Rodney Brewer	2.57
986	Scott Sanford	4.33
987	Ken Sebree	4.19
988	Johnny Wiggs	2.75
989	Jamie McAndrew	2.21
990	John Pricher	2.71
991	John Burke	2.25
992	Rob Bonanno	2.78
993	Rob Bonanno	3.49
994	Danny Wheeler	2.05
995	Danny Wheeler	2.93
996	Paul Rigdon	2.19
997	Josh Fogg	2.37
998	Josh Fogg	2.03
999	Ben Grezlovski	2.69
000	Kenny Birch (73.2 IP)	3.79
001	Keith Ramsey (52.1 IP)	2.24
002	Alex Hart (111.0 IP)	3.24
003	Justin Hoyman (111.1 IP)	3.31
004	Darren O'Day (59.2 IP)	2.56
005	Darren O'Day (69.0 IP)	2.87
006	Darren O'Day (55.2 IP)	2.91
007	David Hurst (52.1 IP)	3.44
1008	Josh Edmondson (47.0 IP)	2.87
009	Tony Davis (44.0 IP)	2.25
1010	Kevin Chapman (43.2 IP)	1.65
011	Steven Rodriguez (37.2 IP)	1.91
012	Greg Larson (54.1 IP)	1.33
013	Johnny Magliozzi (67.1 IP)	2.67
014	Logan Shore (95.2 IP)	2.16
015	Taylor Lewis (54.0 IP)	1.33
016	Shaun Anderson (46.1 IP)	0.97
017	Michael Byrne (75.2 IP)	1.67
	,	
VINS		
948	Gus Adams	6
949	Not Available	
950	Herman Wink	5
951	Harvey Carratt	5
952	Not Available	
953	Not Available	
954	Not Available	
955	Burt Touchberry	5
956	Dale Willis	6
957	Burt Touchberry	6
958	Not Available	
959	Not Available	
960	Not Available	
961	Dennis Aust	8
962	Jim Biggart	7
963	Danny Eggart	10
964	Danny Eggart	9
965	D. Eggart, A. Zabala	5
966	Kelly Prior	8
967	Kelly Prior	7
968	Glen Pickren	10
969	Jim Courier	11
970	Wayne Rogers	8
971	D. Corbett, T. Seybold	6
972	Bob Lundquist	6
973	Mike Newman	9
974	Doug Corbett	12
975	Bruce Baker	7
976	Bobby Meadows	9
977	R. Baumgarten, R. Crum	8
	P. Teixeira, R. Crum	8
977		

1982	Rich Bombard	11
1983	George Reyes	7
1984	Russ Kibler	12 10
1985 1986	Jeff Fischer Three players tied with	IU 5
1987	T. Gedaminski, K. Sebree	7
1988	Jeff Gidcumb	16
1989	John Wiggs	12
1990	Three players tied with	6
1991	Marc Valdes	13
1992	Marc Valdes	10
1993	Rob Bonanno	9
1994	Three players tied with	8
1995	Darren McClellan	11
1996	John Kaufman	11
1997	Brad Wilkerson	11
1998	Brad Wilkerson	10
1999 2000	Ben Grezlovski Joey Simon	9 10
2000	Joey Simon	7
2002	Alex Hart	13
2003	Justin Hoyman	- 8
2004	Justin Hoyman	11
2005	Alan Horne	10
2006	Bryan Augenstein	9
2007	Bryan Augenstein	8
2008	Patrick Keating	8
2009	A. DeSclafani, A. Panteliodis	6
2010	Alex Panteliodis	11
2011	Hudson Randall	11
2012	Hudson Randall	9
2013	Ryan Harris	5
2014	Logan Shore	7
2015 2016	Logan Shore Alex Faedo	11
2016		12
2017	Jackson Kowar	- IZ
INNIN	IGS PITCHED	
1948	Not Available	
1949	Not Available	
1950	Jack Gaines	64.2
1951	Richard Brown	62.0
1952 1953	Not Available Not Available	
1954	Not Available	
1955	Burt Touchberry	55.2
1956	Dale Willis	67.2
1957	Burt Touchberry	55.2
1958	Not Available	
1959	Not Available	
1960	Not Available	
1961	C.W. Price	70.1
1962	Jerry Nicholson	85.2
1963	Danny Eggart	94.0
1964	Danny Eggart	88.0
1965	Danny Eggart	68.1
1966	K. Prior, R. Rollyson	93.1
1967	Kelly Prior	79.0 97.2
1968 1969	Glen Pickren	3/.2
1969		
	Jim Courier Tom Seyhold	95.0
	Tom Seybold	95.0 86.1
1971	Tom Seybold Tom Seybold	95.0 86.1 93.2
1971 1972	Tom Seybold	95.0 86.1 93.2 75.2
1971 1972 1973	Tom Seybold Tom Seybold Mike Newman	95.0 86.1 93.2 75.2 112.0
1971 1972 1973 1974	Tom Seybold Tom Seybold Mike Newman Mike Newman	95.0 86.1 93.2 75.2
1971 1972 1973 1974 1975	Tom Seybold Tom Seybold Mike Newman Mike Newman Doug Corbett	95.0 86.1 93.2 75.2 112.0 112.1
1971 1972 1973 1974 1975 1976	Tom Seybold Tom Seybold Mike Newman Mike Newman Doug Corbett Craig Pippin Craig Pippin Ross Baumgarten	95.0 86.1 93.2 75.2 112.0 112.1 83.2
1971 1972 1973 1974 1975 1976 1977	Tom Seybold Tom Seybold Mike Newman Mike Newman Doug Corbett Craig Pippin Craig Pippin Ross Baumgarten Pete Teixeira	95.0 86.1 93.2 75.2 112.0 112.1 83.2 85.2 114.2 94.1
1971 1972 1973 1974 1975 1976 1977 1978	Tom Seybold Tom Seybold Mike Newman Mike Newman Doug Corbett Craig Pippin Craig Pippin Ross Baumgarten	95.0 86.1 93.2 75.2 112.0 112.1 83.2 85.2 114.2
1971 1972 1973 1974 1975 1976 1977 1978 1979	Tom Seybold Tom Seybold Mike Newman Mike Newman Doug Corbett Craig Pippin Craig Pippin Ross Baumgarten Pete Teixeira Chuck Dale Larry Mikesell	95.0 86.1 93.2 75.2 112.0 112.1 83.2 85.2 114.2 94.1 119.1 89.2
1971 1972 1973 1974 1975 1976 1977 1978 1979 1980	Tom Seybold Tom Seybold Mike Newman Mike Newman Doug Corbett Craig Pippin Craig Pippin Ross Baumgarten Pete Teixeira Chuck Dale Larry Mikesell Randy O'Neal	95.0 86.1 93.2 75.2 112.0 112.1 83.2 85.2 114.2 94.1 119.1 89.2 108.0
1971 1972 1973 1974 1975 1976 1977 1978 1979 1980 1981	Tom Seybold Tom Seybold Mike Newman Mike Newman Doug Corbett Craig Pippin Craig Pippin Ross Baumgarten Pete Teixeira Chuck Dale Larry Mikesell Randy O'Neal Rich Bombard	95.0 86.1 93.2 75.2 112.0 112.1 83.2 85.2 114.2 94.1 119.1 89.2 108.0 114.1
1971 1972 1973 1974 1975 1976 1977 1978 1979 1980 1981 1982	Tom Seybold Tom Seybold Mike Newman Mike Newman Doug Corbett Craig Pippin Craig Pippin Ross Baumgarten Pete Teixeira Chuck Dale Larry Mikesell Randy O'Neal Rich Bombard George Reyes	95.0 86.1 93.2 75.2 112.0 112.1 83.2 85.2 114.2 94.1 119.1 89.2 108.0 114.1 68.2
1971 1972 1973 1974 1975 1976 1977 1978 1979 1980 1981 1982 1983	Tom Seybold Tom Seybold Mike Newman Mike Newman Doug Corbett Craig Pippin Craig Pippin Ross Baumgarten Pete Teixeira Chuck Dale Larry Mikesell Randy O'Neal Rich Bombard George Reyes Russ Kibler	95.0 86.1 93.2 75.2 112.0 112.1 83.2 85.2 114.2 94.1 119.1 89.2 108.0 114.1 68.2 103.0
1971 1972 1973 1974 1975 1976 1977 1978 1979 1980 1981 1982 1983 1984	Tom Seybold Tom Seybold Mike Newman Mike Newman Doug Corbett Craig Pippin Craig Pippin Ross Baumgarten Pete Teixeira Chuck Dale Larry Mikesell Randy O'Neal Rich Bombard George Reyes Russ Kibler Jeff Fischer	95.0 86.1 93.2 75.2 112.0 112.1 83.2 85.2 114.2 94.1 119.1 89.2 108.0 114.1 68.2 103.0 117.1
1971 1972 1973 1974 1975 1976 1977 1978 1979 1980 1981 1982 1983 1984 1985	Tom Seybold Tom Seybold Mike Newman Mike Newman Doug Corbett Craig Pippin Craig Pippin Ross Baumgarten Pete Teixeira Chuck Dale Larry Mikesell Randy O'Neal Rich Bombard George Reyes Russ Kibler Jeff Fischer Steve Rosenberg	95.0 86.1 93.2 75.2 112.0 112.1 83.2 85.2 114.2 94.1 119.1 89.2 108.0 114.1 68.2 103.0 117.1 88.2
1971 1972 1973 1974 1975 1976 1977 1978 1979 1980 1981 1982 1983 1984 1985 1986	Tom Seybold Tom Seybold Mike Newman Mike Newman Doug Corbett Craig Pippin Craig Pippin Ross Baumgarten Pete Teixeira Chuck Dale Larry Mikesell Randy O'Neal Rich Bombard George Reyes Russ Kibler Jeff Fischer Steve Rosenberg Ken Sebree	95.0 86.1 93.2 75.2 112.0 112.1 83.2 85.2 114.2 94.1 119.1 89.2 108.0 114.1 68.2 103.0 117.1 88.2
1971 1972 1973 1974 1975 1976 1977 1978 1979 1980 1981 1982 1983 1984 1985 1986	Tom Seybold Tom Seybold Mike Newman Mike Newman Doug Corbett Craig Pippin Craig Pippin Ross Baumgarten Pete Teixeira Chuck Dale Larry Mikesell Randy O'Weal Rich Bombard George Reyes Russ Kibler Jeff Fischer Steve Rosenberg Ken Sebree Jeff Gldcumb	95.0 86.1 93.2 75.2 112.0 112.1 83.2 85.2 114.2 94.1 119.1 89.2 108.0 114.1 68.2 103.0 117.1 88.2 118.0
1971 1972 1973 1974 1975 1976 1977 1978 1979 1980 1981 1982 1983 1984 1985 1986 1987 1988	Tom Seybold Tom Seybold Mike Newman Mike Newman Doug Corbett Craig Pippin Craig Pippin Ross Baumgarten Pete Teixeira Chuck Dale Larry Mikesell Randy O'Neal Rich Bombard George Reyes Russ Kibler Jeff Fischer Steve Rosenberg Keve Rosenberg Jeff Gidcumb Johnnny Wiggs	95.0 86.1 93.2 75.2 112.0 112.1 83.2 85.2 114.2 94.1 119.1 89.2 108.0 114.1 68.2 103.0 117.1 88.2 118.0 151.2
1971 1972 1973 1974 1975 1976 1977 1978 1979 1980 1981 1982 1983 1984 1985 1986 1987 1988	Tom Seybold Tom Seybold Tom Seybold Mike Newman Mike Newman Doug Corbett Craig Pippin Craig Pippin Ross Baumgarten Pete Teixeira Chuck Dale Larry Mikesell Randy O'Neal Rich Bombard George Reyes Russ Kibler Jeff Fischer Steve Rosenberg Ken Sebree Jeff Gidcumb Johnnny Wiggs John Pricher	95.0 86.1 93.2 75.2 112.0 112.1 83.2 85.2 114.2 94.1 119.1 89.2 108.0 117.1 88.2 117.1 117.1 88.2 118.0 117.1 118.0 119.1
1971 1972 1973 1974 1975 1976 1977 1978 1979 1980 1981 1982 1983 1984 1985 1986 1987 1988	Tom Seybold Tom Seybold Tom Seybold Mike Newman Mike Newman Doug Corbett Craig Pippin Craig Pippin Ross Baumgarten Pete Teixeira Chuck Dale Larry Mikesell Randy O'Neal Rich Bombard George Reyes Russ Kibler Jeff Fischer Steve Rosenberg Ken Sebree Jeff Gidcumb Johnnny Wiggs John Pricher Marc Valdes	95.0 86.1 93.2 75.2 112.0 112.1 83.2 85.2 114.2 89.2 108.0 114.1 103.0 117.1 88.2 118.0 11
1971 1972 1973 1974 1975 1976 1977 1978 1979 1980 1981 1982 1988 1988 1988 1988 1988 1989 1990	Tom Seybold Tom Seybold Tom Seybold Mike Newman Mike Newman Doug Corbett Craig Pippin Craig Pippin Ross Baumgarten Pete Teixeira Chuck Dale Larry Mikesell Randy O'Neal Rich Bombard George Reyes Russ Kibler Jeff Fischer Steve Rosenberg Ken Sebree Jeff Gidcumb Johnnry Wiggs John Pricher Marc Valdes Marc Valdes	95.0 86.1 93.2 112.0 112.1 83.2 85.2 94.1 119.1 89.2 103.0 114.1 88.2 118.0 151.2 181.1 183.1 183.1 183.1 183.1
1971 1972 1973 1974 1975 1976 1977 1978 1979 1980 1981 1982 1983 1984 1985 1986 1987 1988 1989 1999	Tom Seybold Tom Seybold Tom Seybold Mike Newman Mike Newman Doug Corbett Craig Pippin Craig Pippin Ross Baumgarten Pete Teixeira Chuck Dale Larry Mikesell Randy O'Neal Rich Bombard George Reyes Russ Kibler Jeff Fischer Steve Rosenberg Ken Sebree Jeff Gidcumb Johnnny Wiggs John Pricher Marc Valdes	95.0 86.1 93.2 112.0 112.1 83.2 94.1 119.1 89.2 108.0 107.1 114.1 114.1 115.1 118.0 151.2 131.1 131.1 131.2 1
1971 1972 1973 1974 1975 1976 1977 1978 1979 1980 1981 1982 1988 1988 1988 1988 1988 1989 1990	Tom Seybold Tom Seybold Tom Seybold Mike Newman Mike Newman Doug Corbett Craig Pippin Craig Pippin Ross Baumgarten Pete Teixeira Chuck Dale Larry Mikesell Randy O'Weal Rich Bombard George Reyes Russ Kibler Jeff Fischer Steve Rosenberg Ken Sebree Jeff Gldcumb Johnny Wiggs John Pricher Marc Valdes Marc Valdes Mark Valdes	95.0 86.1 93.2 112.0 112.1 83.2 85.2 94.1 119.1 89.2 103.0 114.1 88.2 118.0 151.2 181.1 183.1 183.1 183.1 183.1

	I parine Apdoreon	
1962 1963	Jerry Nicholson Charles Anderson	53 58
1961	Dennis Aust	76
1960	Not Available	
1958	Not Available	
1957 1958	Burt Touchberry Not Available	28
1956	Dale Willis	89
1955	Wes Larson	27
1953 1954	Not Available Not Available	
1952	Not Available	
1951	Richard Brown	40
1950	Jack Gaines	35
1948	Not Available	٥٤
STRIK 1948	Robert Adams	36
CTDI	/ENIITC	
2017	Michael Byrne	19
2016	Shaun Anderson	13
2014 2015	Ryan Harris Taylor Lewis	<u>5</u> 7
2013	Johnny Magliozzi	12
2012	Austin Maddox	12
2011	Austin Maddox	5
2010	Kevin Chapman	11
2009	Billy Bullock	11
2007	Kyle Mullaney	3
2006 2007	Darren O'Day David Hurst	
2005	Connor Falkenbach	9 8
2004	Darren O'Day	5
2003	Connor Falkenbach	3
2002	Kevin Coleman	6
2001	Keith Ramsey	9
2000	Jay Belflower	5
1999	Ben Grezlovski	5
1998	Josh Fogg	13
1996	Josh Fogg	8
1995	Paul Rigdon	10
1994 1995	Danny Wheeler Danny Wheeler	13
1993	Darren McClellan	12
1992	John Pricher	11
1991	John Pricher	12
1990	Todd McCray	5
1989	Jamie McAndrew	7
988	Jamie McAndrew	10
1987	Mike Parks	3
1986	S. Rosenberg, T. Gedaminski	3
1985	Steve Rosenberg	2
1984	David Lee	2
1983	Rich Rice	5
1982	Rich Fawbush	2
1981	Carlos Moreno	4
1980	Joe Majer	5
1979	Mike Grant	7
1977	C. Dale, K. Kellogg	3
1976 1977	Not Available Billy Abell	5
1975 1976	Not Available	
1974 1975	Doug Corbett Wilkie Smith	2 3
	S (SINCE 1974)	
2017	Brady Singer	126.0
2016	Logan Shore	105.1
2015	Logan Shore	112.1
2013	Logan Shore	95.2
2012	Jonathon Crawford	86.2
2011	Hudson Randall Hudson Randall	94.0
2010 2011	Alex Panteliodis Hudson Randall	100.0
2009 2010	Stephen Locke Alex Panteliodis	100.0
2008	Patrick Keating	84.1
2007	Bryan Augenstein	112.0
2006	Bryan Augenstein	111.1
2005	Alan Horne	113.1
2004	Justin Hoyman	139.2
2002	Justin Hoyman	111.1
2001 2002	Joey Simon Alex Hart	88.1 111.0
2000	Mike Smalley	99.0
1998 1999	Brad Wilkerson Ben Grezlovski	123.0 83.2

FIELDII PUTOUT	NG STATISTICS	
FIEL BU		
	ien i dede	
2017 A	lex Faedo	157
2016 A	lex Faedo	133
2015 A	.J. Puk	104
2014 L	ogan Shore	68
	nathon Crawford	69
	teven Rodriguez	81
	arsten Whitson	92
	lex Panteliodis	82
	ick Maronde	59
	illy Bullock	63
	ryan Augenstein	105
	ryan Augenstein	98
	lan Horne	108
	ıstin Hoyman	89
	ıstin Hoyman	77
	eith Ramsey	84
	. Ramsey, J. Ramshaw	56
	like Smalley	76
	en Grezlovski	84
	rad Wilkerson	136
	rad Wilkerson	89
	ohn Kaufman	101
	arren McClellan	126
	ob Bonanno	148
	larc Valdes	119
	larc Valdes	129
	ohn Burke	135
	ohn Burke	73
	hnny Wiggs	87
	eff Gidcumb	126
	en Sebree	89
	teve Rosenberg	91
	cott Ruskin	103
	uss Kibler	111
	lay Daniel	57
	ick Krsnich	66
	arry Mikesell	66
	like Grant	60
	huck Dale	65
	ete Teixeira	66
	oss Baumgarten	76
	raig Pippin	65
	raig Pippin	62
	oug Corbett	54
	like Newman	52
	like Newman	52
	om Seybold	86
	om Seybold	68
	m Courier m Courier	65
	elly Prior	58 65
	ay Rollyson	
1966 R	av Pollycon	66

PUTO	UTS	
1948	Richard Forbes	247
1949	Not Available	
1950	Ed Gonzales	211
1951	Haywood Sullivan	120
1952	Not Available	
1953	Not Available	
1954	Not Available	
1956	Gerard Bilyk	211
1957	Not Available	
1958	Not Available	
1959	Not Available	
1960	Not Available	
1961	Not Available	
1962	Not Available	
1963	Not Available	
1964	Not Available	
1965	Not Available	
1966	Not Available	
1967	Not Available	
1968	Not Available	
1969	Skip Lujack	370
1970	Fred Bretz	220
1971	Not Available	
1972	Not Available	
1973	Not Available	
1974	Not Available	
1975	J. B. Caldwell	218
1976	Not Available	
1977	J. B. Caldwell	293
1978	Dave Adeimy	369
1979	Chuck Sandberg	561
1980	Tony Stevens	422

YEARLY STATISTICA

1981	Dave Falcone	422
1982	Javier Ortiz	489
1983	Brad Dantzler	370
1984	Brad Dantzler	393
1985	Mike Stanley Ed Shea	403
1986 1987	Rodney Brewer	<u>177</u> 283
1988	lose Fernandez	391
1989	Steve Zerr	380
1990	Herbert Perry	477
1991	Brent Killen	599
1992	Brent Killen	521
1993	lames Ramos	347
1994	Chan Perry	469
1995	Chris Kokinda	524
1996	Eric Castaldo	415
1997	Brad Wilkerson	465
1998	David Ross	559
1999	Ryan Shealy	297
2000	Kurt Keene	429
2001	Brian Rose	382
2002	Ryan Shealy	605
2003 2004	C.J. Smith	501 475
2004	C.J. Smith Matt LaPorta	719
2005	Matt LaPorta	414
2007	Matt LaPorta	421
2008	Brandon McArthur	363
2009	Preston Tucker	428
2010	Preston Tucker	437
2011	Mike Zunino	532
2012	Mike Zunino	461
2013	Vickash Ramjit	505
2014	Taylor Gushue	337
2015	Mike Rivera	293
2016	Peter Alonso	493
2017	JJ Schwarz	534
ACCIC	TC	
<u>ASSIS</u> 1948	Donald Ford	C.A.
1948	Not Available	64
1950	Lou Garcia	93
1951	Virgil Martin	72
1952	Not Available	- / -
1953	Not Available	
1954	Not Available	
1955	Not Available	
1956	Lee Maxcy	65
1957	Not Available	
1958	Not Available	
1959	Not Available	
1960	Not Available	
1961	Not Available	
1962	Not Available	
1963	Not Available	
1964	Not Available	
1965 1966	Not Available Not Available	
1967	Not Available	
1968	Not Available	
1969	Leon Bloodworth	124
1970	Leon Bloodworth	159
1971	Not Available	,,,,
	INUL AVAIIADIC	
	Not Available	
1973 1974	Not Available Not Available Not Available	
1973 1974 1975	Not Available Not Available Not Available Roger Holt	159
1973 1974 1975 1976	Not Available Not Available Not Available Roger Holt Not Available	
1973 1974 1975 1976 1977	Not Available Not Available Not Available Roger Holt Not Available Roger Holt	181
1973 1974 1975 1976 1977 1978	Not Available Not Available Not Available Roger Holt Not Available Roger Holt Larry Hall	181 114
1973 1974 1975 1976 1977 1978	Not Available Not Available Not Available Roger Holt Not Available Roger Holt Larry Hall Larry Hall	181 114 118
1973 1974 1975 1976 1977 1978 1979	Not Available Not Available Not Available Roger Holt Not Available Roger Holt Larry Hall Larry Hall Steve Lombardozzi	181 114 118 181
1973 1974 1975 1976 1977 1978 1979 1980	Not Available Not Available Not Available Roger Holt Not Available Roger Holt Larry Hall Larry Hall Steve Lombardozzi Steve Lombardozzi	181 114 118 181 195
1973 1974 1975 1976 1977 1978 1979 1980 1981 1982	Not Available Not Available Not Available Roger Holt Roger Holt Larry Hall Larry Hall Steve Lombardozzi Steve Lombardozzi Bruce Crabbe	181 114 118 181 195 180
1973 1974 1975 1976 1977 1978 1979 1980 1981 1982 1983	Not Available Not Available Not Available Roger Holt Not Available Roger Holt Larry Hall Larry Hall Steve Lombardozzi Steve Lombardozzi Bruce Crabbe Bruce Crabbe	181 114 118 181 195 180 126
1973 1974 1975 1976 1977 1978 1979 1980 1981 1982 1983 1984	Not Available Not Available Not Available Roger Holt Not Available Roger Holt Larry Hall Larry Hall Steve Lombardozzi Steve Lombardozzi Bruce Crabbe Bruce Crabbe Bruce Crabbe	181 114 118 181 195 180 126
1973 1974 1975 1976 1977 1978 1979 1980 1981 1982 1983 1984 1985	Not Available Not Available Not Available Roger Holt Not Available Roger Holt Larry Hall Larry Hall Steve Lombardozzi Steve Lombardozzi Bruce Crabbe Bruce Crabbe Bruce Crabbe Chris Lombardozzi	181 114 118 181 195 180 126 127
1973 1974 1975 1976 1976 1977 1978 1979 1980 1981 1982 1983 1984 1985	Not Available Not Available Not Available Roger Holt Not Available Roger Holt Larry Hall Larry Hall Steve Lombardozzi Steve Lombardozzi Bruce Crabbe Bruce Crabbe Bruce Crabbe Chris Lombardozzi Tim Touma	181 114 118 181 195 180 126 127 172
1973 1974 1975 1976 1976 1977 1978 1979 1980 1981 1982 1983 1984 1985 1986	Not Available Not Available Not Available Roger Holt Not Available Roger Holt Larry Hall Larry Hall Steve Lombardozzi Steve Lombardozzi Bruce Crabbe Bruce Crabbe Bruce Crabbe Crist Lombardozzi Tim Touma Tommy Edwards	181 114 118 181 195 180 126 127 172 152
1972 1973 1974 1975 1976 1977 1978 1979 1980 1981 1982 1983 1984 1985 1986 1987	Not Available Not Available Not Available Roger Holt Not Available Roger Holt Larry Hall Larry Hall Steve Lombardozzi Steve Lombardozzi Bruce Crabbe Bruce Crabbe Bruce Crabbe Chris Lombardozzi Tommy Edwards Julio Mendez	181 114 118 181 195 180 126 127 172 152 171
1973 1974 1975 1976 1977 1978 1979 1980 1981 1982 1983 1984 1985 1986 1987 1988	Not Available Not Available Not Available Roger Holt Not Available Roger Holt Larry Hall Larry Hall Steve Lombardozzi Steve Lombardozzi Bruce Crabbe Bruce Crabbe Bruce Crabbe Chris Lombardozzi Tim Touma Tommy Edwards Julio Mendez Brent Addison	181 114 118 181 195 180 126 127 172 152 171 202
1973 1974 1975 1976 1977 1978 1979 1980 1981 1982 1983 1984 1985 1986 1987 1988 1988	Not Available Not Available Not Available Roger Holt Not Available Roger Holt Larry Hall Larry Hall Steve Lombardozzi Steve Lombardozzi Bruce Crabbe Bruce Crabbe Bruce Crabbe Chris Lombardozzi Tim Touma Tommy Edwards Julio Mendez Brent Addison Billy Minnis	181 114 118 181 195 180 126 127 172 152 151 202 204 149
1973 1974 1975 1976 1977 1978 1979 1980 1981 1982 1983 1984 1985 1986 1987 1988	Not Available Not Available Not Available Roger Holt Not Available Roger Holt Larry Hall Larry Hall Steve Lombardozzi Steve Lombardozzi Bruce Crabbe Bruce Crabbe Bruce Crabbe Chris Lombardozzi Tim Touma Tommy Edwards Julio Mendez Brent Addison	181 114 118 181 195 180 126 127 172 152 171 202
1973 1974 1975 1976 1977 1978 1979 1980 1981 1982 1983 1984 1985 1986 1987 1988 1989	Not Available Not Available Not Available Roger Holt Not Available Roger Holt Larry Hall Larry Hall Steve Lombardozzi Steve Lombardozzi Bruce Crabbe Bruce Crabbe Bruce Crabbe Cris Lombardozzi Tim Touma Tommy Edwards Julio Mendez Brent Addison Billy Minnis Kevin Polcovich	181 114 118 181 195 180 126 127 172 152 171 202 204 149
1973 1974 1975 1976 1977 1978 1979 1980 1981 1982 1983 1984 1985 1986 1987 1988 1999 1990	Not Available Not Available Not Available Not Available Roger Holt Not Available Roger Holt Larry Hall Larry Hall Steve Lombardozzi Steve Lombardozzi Bruce Crabbe Bruce Crabbe Bruce Crabbe Chris Lombardozzi Tim Touma Tommy Edwards Julio Mendez Brent Addison Billy Minnis Kevin Polcovich Ted Rich	181 114 118 181 195 180 126 127 172 152 201 204 149 232 190

1996	David Eckstein	243
997 998	David Eckstein Ty Martin	255 159
999	Mark Ellis	193
2000	Mark Kiger	184
2001	Kevin Estrada	191
2002 2003	Mark Kiger Jonathan Tucker	207 191
2003	Justin Tordi	235
2005	Adam Davis	269
2006	Adam Davis	201
2007 2008	Cole Figueroa Cole Figueroa	173 173
2009	Josh Adams	164
2010	Nolan Fontana	189
2011	Nolan Fontana	209
2012 2013	Nolan Fontana Casey Turgeon	188 169
2014	Casey Turgeon	195
2015	Richie Martin	190
2016	Dalton Guthrie	183
2017	Deacon Liput	204
ERRO	RS	
1948	Genia White	14
1949	Not Available	40
1950 1951	Lou Garcia Donald Shaffer	10 11
1952	Not Available	
1953	Not Available	
1954	Not Available	
1955 1956	Not Available Lee Maxcy	11
1957	Not Available	
1958	Not Available	
1959	Not Available	
1960 1961	Not Available Not Available	
1962	Not Available	
1963	Not Available	
1964	Not Available	
1965	Not Available	
1966 1967	Not Available Dan Cushman	14
1968	Not Available	
1969	Leon Bloodworth	13
1970	Tom Blankenship	14
1971 1972	Not Available Not Available	
1973	Not Available	
1974	Not Available	
1975	Roger Holt	21
1976 1977	Not Available	10
1978	Roger Holt Larry Hall	28 19
1979	Larry Hall	23
1980	Steve Lombardozzi	13
1981	Steve Lombardozzi	20
1982 1983	Bruce Crabbe Bruce Crabbe	18 23
1984	Rory Alonzo	25
1985	Chris Lombardozzi	25
1986 1987	Tim Touma	14
1987	Allen Rutledge Julio Mendez	21
1989	Brent Addison	25
1990	Gregg Castaldo	20
1991	Kevin Polcovich	34
1992 1993	Kevin Polcovich Shane McGinnis	15 12
1994	John Tamargo	15
1995	John Tamargo	15
1996	John Tamargo	18
1997 1998	Ty Martin	23
1998	Matt Siegel M. Ellis, K. Keene	22 17
2000	Aaron Sobieraj	23
2001	Kevin Estrada	18
2002	Pat Osborn	21
2003 2004	Jonathan Tucker	15 20
2004	Jonathan Tucker Adam Davis	20 19
2006	Adam Davis	21
2007	Jon Townsend	21
2008	C. Figueroa, J. Townsend	17
2009	Mike Mooney Austin Maddox	18

2011	Nolan Fontana	12
2012	Josh Tobias	11
2013	Zack Powers	9
2014	Richie Martin	21
2015	Richie Martin	9
2016	Jonathan India	12
2017	Dalton Guthrie	12
	Christian Hicks	11
FIELD	ING PERCENTAGE	
	. 100 CHANCES)	
1948	Jewel Walker	.991
1949	Not Available	075
1950	Roy Poole	.975
1951 1952	Not Available Not Available	
1953	Not Available	
1954	Not Available	
1955	Not Available	
1956	Thomas Clark	.987
1957	Not Available	
1958	Not Available	
1959	Not Available	
1960	Not Available	
1961	Not Available	
1962 1963	Not Available Not Available	
1964	Not Available	
1965	Not Available	
1966	Not Available	
1967	Not Available	
1968	Not Available	
1969	Skip Lujack	.997
1970	Fred Bretz	.983
1971	Not Available	
1972 1973	Not Available Not Available	
1974	Doug Corbett	.979
1975	D. Bowden, J. Joiner	.978
1976	lim loiner	.982
1977	Frank McDonald	.976
1978	Jim Watkins	1.000
1979	Chuck Sandberg	.993
1980	Glenn Carpenter	.987
1981	Ron Cardieri	.991
1982 1983	Albie Scoggins Brad Danztler	.984
1984	Scott Ruskin	.990
1985	John Floyd	.994
1986	Lou Palomba	.984
1987	Rodney Brewer	.987
1988	Mario Linares	.992
1989	Jose Fernandez	.990
1990	Herbert Perry	.985
1991	Brent Killen	.990
1992 1993	Brent Killen	.993
1993	Brian Duva Chan Perry	.984
1995	Ronnie Sewell	1.000
1996	Travis Andre	.991
1997	Casey Smith	1.000
1998	Jason Dill	0.01
		.991
	J. Dill, R. Shealy	.984
2000	J. Dill, R. Shealy Tony Socarras	.984 .991
2000 2001	J. Dill, R. Shealy Tony Socarras Brian Rose	.984 .991 .986
2000 2001 2002	J. Dill, R. Shealy Tony Socarras Brian Rose Matt Goss	.984 .991 .986 1.000
2000 2001 2002 2003	J. Dill, R. Shealy Tony Socarras Brian Rose Matt Goss Brian Rose	.984 .991 .986 1.000
2000 2001 2002 2003 2004	J. Dill, R. Shealy Tony Socarras Brian Rose Matt Goss Brian Rose Matt LaPorta	.984 .991 .986 1.000
2000 2001 2002 2003 2004 2005	J. Dill, R. Shealy Tony Socarras Brian Rose Matt Goss Brian Rose	.984 .991 .986 1.000 .989
2000 2001 2002 2003 2004 2005 2006	J. Dill, R. Shealy Tony Socarras Brian Rose Matt Goss Matt Goss Matt LaPorta Brian Jeroloman	.984 .991 .986 1.000 .989 .992
2000 2001 2002 2003 2004 2005 2006 2007 2008	J. Dill, R. Shealy Tony Socarras Brian Rose Matt Goss Brian Rose Matt LaPorta Brian Jeroloman Matt LaPorta Matt LaPorta Teddy Foster	.984 .991 .986 1.000 .989 .992 .989
2000 2001 2002 2003 2004 2005 2006 2007 2008	J. Dill, R. Shealy Tony Socarras Brian Rose Matt Goss Brian Rose Matt LaPorta Brian Jeroloman Matt LaPorta Teddy Foster Matt den Dekker	.984 .991 .986 1.000 .989 .992 .989 .991 .991 1.000
1999 2000 2001 2002 2003 2004 2005 2006 2007 2008 2009	J. Dill, R. Shealy Tony Socarras Brian Rose Matt Goss Brian Rose Matt LaPorta Brian Jeroloman Matt LaPorta Matt LaPorta Teddy Foster Matt den Dekker Mike Zunino	.984 .991 .986 1.000 .989 .992 .989 .991 1.000 .995
2000 2001 2002 2003 2004 2005 2006 2007 2008 2009 2010 2011	J. Dill, R. Shealy Tony Socarras Brian Rose Matt Goss Brian Rose Matt LaPorta Brian Jeroloman Matt LaPorta Matt LaPorta Teddy Foster Matt den Dekker Mike Zunino Mike Zunino	.984 .991 .986 1.000 .989 .992 .989 .991 1.000 .995 .995
2000 2001 2002 2003 2004 2005 2006 2007 2008 2009 2010 2011 2012	J. Dill, R. Shealy Tony Socarras Brian Rose Matt Goss Brian Rose Matt LaPorta Brian Jeroloman Matt LaPorta Matt LaPorta Teddy Foster Matt den Dekker Mike Zunino Mike Zunino Brian Johnson	.984 .991 .986 1.000 .989 .992 .989 .991 1.000 .995 .995
2000 2001 2002 2003 2004 2005 2006 2007 2008 2009 2010 2011 2012 2013	J. Dill, R. Shealy Tony Socarras Brian Rose Matt Goss Brian Rose Matt LaPorta Brian Jeroloman Matt LaPorta Matt APorta Teddy Foster Matt den Dekker Mike Zunino Brian Johnson Vickash Ramjit	.984 .991 .986 1.000 .989 .991 .991 1.000 .995 .995 .995
2000 2001 2002 2003 2004 2005 2006 2007 2008 2009 2010 2011 2012 2013 2014	J. Dill, R. Shealy Tony Socarras Brian Rose Matt Goss Brian Rose Matt LaPorta Brian Jeroloman Matt LaPorta Teddy Foster Matt den Dekker Mike Zunino Mike Zunino Mike Zunino Vickash Ramjit Zack Powers	.984 .991 .986 .989 .992 .989 .991 .991 .000 .995 .995 .995 .995
2000 2001 2002 2003 2004 2005 2006 2007 2008 2009 2010	J. Dill, R. Shealy Tony Socarras Brian Rose Matt Goss Brian Rose Matt LaPorta Brian Jeroloman Matt LaPorta Matt APorta Teddy Foster Matt den Dekker Mike Zunino Brian Johnson Vickash Ramjit	.984 .991 .986 1.000 .989 .992 .991 .991 1.000 .995 .995 .995

	2016 2017	JJ Schwarz Mike Rivera	1.000 .997
2015 Richie Martin 192015 Richie Martin 192017 Dalton Guthrie 1.	2015	Harrison Bader	1.000
2015 Richie Martin 192015 Richie Martin 192017 Dalton Guthrie 1.			
2015 Richie Martin 1907 2015 Richie Martin 1907 Dalton Guthrie 1.		•	1.000
2015 Richie Martin 19			.995
			.995
			1.000
			.991
			.991
			.992
			.989
	2002	Matt Goss	1.000
			.986
			.984
		,	.991
		<u> </u>	1.000
	996	Travis Andre	.991
			1.000
			.984
			.990
	990	Herbert Perry	.985
			.990
			.987
			.984
		· · · · · · · · · · · · · · · · · · ·	.994
	984		.990
			.997
			.991
			.987
	979	Chuck Sandberg	.993
			1.000
			.976
1015 Richie Martin 19			.978
	_		.979
1015 Richie Martin 19			070
1015 Richie Martin 1016 Jonathan India 1 1017 Dalton Guthrie 1 1 1 1 1 1 1 1 1			
1015 Richie Martin 19			.983
1015 Richie Martin 1016 Jonathan India 1 1017 Dalton Guthrie 1 1 1017 Dalton Guthrie 1 1 1017 Dalton Guthrie 1 1 1017 1018			.997
1015 Richie Martin 1016 1016 1016 1017			
1015 Richie Martin 19			
1015 Richie Martin 19			
1015 Richie Martin 1016 Jonathan India 1 1017 Dalton Guthrie 1 1 1017 Dalton Guthrie 1 1 1017 Dalton Guthrie 1 1 1018 1 1018 1 1018 1 1018 1 1 1 1 1 1 1 1 1			
1015 Richie Martin 19			
2015 Richie Martin 19		Not Available	
1015 Richie Martin 19			
2015 Richie Martin 1 2016 Jonathan India 1 2017 Dalton Guthrie 1 1 2017 Christian Hicks 1 1 2017 Christian Hicks 2017			
2015 Richie Martin 19			
2015 Richie Martin 19			
2015 Richie Martin 19			.987
1015 Richie Martin 1 1016 1016 1017 1	955		
1015 Richie Martin 1016 Jonathan India 1.			
1015 Richie Martin 1016 Jonathan India 1.			
2015 Richie Martin 19			
2015 Richie Martin 1 2016 Jonathan India 1 2017 Dalton Guthrie 1 1 2017 Dalton Guthrie 1 1 2017 Dalton Guthrie 1 2017 Dalton Guthrie 1 2017 Dalton Guthrie 1 2017 Dalton Guthrie 2017 Dalton Gut			.975
2015 Richie Martin 9 2016 Jonathan India 1 2017 Dalton Guthrie 1 Christian Hicks 1 FIELDING PERCENTAGE (MIN. 100 CHANCES)			
2015 Richie Martin 9 2016 Jonathan India 1 2017 Dalton Guthrie 1 Christian Hicks 1 FIELDING PERCENTAGE			.991
2015 Richie Martin 2016 Jonathan India 1. 2017 Dalton Guthrie 1. Christian Hicks 1			
2015 Richie Martin 9 2016 Jonathan India 1. 2017 Dalton Guthrie 1.	EIEI N	NC DEDCENTAGE	
2015 Richie Martin 9 2016 Jonathan India 1. 2017 Dalton Guthrie 1.		Christian Hicks	11
2015 Richie Martin	2017	Dalton Guthrie	12
<u> </u>			12
1014 Diebie Mostin 3			9
			9
			11
			12