

# TENNESSEE VOL

Welcome to the Tennessee Family







### **4** Tennessee Family

### **Media Guide**

### **■ Editorial Credits**

The official 2010 University of Tennessee Football Guide is published by the Department of Athletics, University of Tennessee, Knoxville, TN 37996. This guide has been edited and designed by the University of Tennessee Sports Information Office (Bud Ford, John Painter, Amanda Pruitt and Drew Rutherford). Editorial assistance provided by Josh Pate, Andrew Lentz, Allix Bullock, Megan Sparks and Hali Talbott. The University of Tennessee is an EEO/AA/Title VI/Title IX/Section 504/ADA/ADEA institution in the provision of its education and employment programs and services.

### **■** Photography Credits

PMRphoto.com (Patrick Murphy-Racey); UTSports. com (Elizabeth Olivier and David Weinhold); University Video & Photography Center (Nick Myers); Football Time in Tennessee (Don Carringer and Steve Carringer); Action Sports International (Jody McKown); John Karnes; Chris Row Photography. Artwork & Design - Schaffhauser Design, Canton, Miss. (John Schaffhauser). Printing - EBSCO Printing Co., Birmingham, Ala. (J.D. Rutledge, Valerie Pendley). E01-8601-004-009-10.



### 46 Season Outlook

- **48** 2010 Outlook
- **51** Depth Chart
- **52** Numerical/Alphabetical Roster
- **54** Starters/Lettermen Returning
- **55** Geography
- **56** Opponent Information
- **58** Opponent Series History



### 60 Staff

- 62 Head Coach Derek Dooley
- **64** Offensive Coordinator Jim Chaney
- 65 Defensive Coordinator Justin Wilcox
- **66** Assistant Coaches
- **74** Football Administration
- **76** Football Operations
- **80** Sports Medicine



### 82 The Vols

**84** Volunteer Bios

**114** 2010 Signees

### **◀ Table of Contents**



### **116** Season Review

- 118 Total 2009 Statistics
- **120** Game-by-Game Stats
- **123** Superlatives
- **124** 2009 Game Reviews



### 128 Honors

- 130 All-Americas
- **131** National Awards
- **132** Regional Awards
- 133 All-SEC
- **135** Academic Awards
- 137 SEC Academic Honor Roll
- **138** All-Star Rosters
- **139** Post-Collegiate Honors



### 140 Records

- 142 Total Offense
- **144** Rushing
- **146** Passing
- 148 Receiving
- **149** All-Purpose Yards
- **150** Punt Returns
- 151 Kickoff Returns
- **152** Total Kick Returns
- **153** Scoring
- 154 Punting
- 155 Interceptions
- **56** Defensive Totals
- **158** Team Offense
- **195** Team Defense
- **160** Offensive Year-by-Year
- **161** Defensive Year-by-Year
- **162** Coaching Records
- **163** Year-by-Year Results
- 164 Records vs. Opponents
- **165** All-Time Scores



### 174 Volmanac

- 176 Neyland Stadium
- **177** Vols in the Pros
- 182 Bowl History
- 184 UT in the Polls
- **186** Lettermen
- **195** All-Time Starting Lineups
- **198** All-Time Staff
- 200 University Administration
- **201** Director of Athletics Mike Hamilton
- 202 Senior Athletic Staff
- 203 Winter and Spring Coaches
- 204 Athletic Support Staff
- **206** Media Relations
- 207 Vol Network and IMG
- **208** SEC Composite Schedule

# THE UNIVERSITY OF JULY STATE OF STATE O





### Vision:

The University of Fernessee Intends to be the preeminent public research and teaching university linking the people of Tennessee to the nation and the world.

### The University at a Glance

- An enrollment of 27,107
- More than 8,300 faculty and staff, including 1,400 instructional personnel
- 550-acre campus with 220 buildings
- More than 300 degree programs
- More than 300,000 alumni worldwide

### The Hill

"The Hill," the original part of the campus, is symbolic of higher education in the state of Termessee.

### **Torch Night**

The model for Forch Night was a candlelight ceremony for seniors at the University of South Carolina that was adapted for UT Knoxville by Vic Davis, alumni secretary, and Ralph Frost, head of the campus YMCA.






### **Derek Dooley**

Head Coach

- Spent three years as head coach at Louisiana Tech, where he was the only major-college-level coach also serving as athletics director
- Led Tech to an 8-5 mark in 2008, highlighted by the school's first postseason victory in 30 years in a 17-10 independence Bowl win over Northern Illinois
- Named Louisiana Sports Writers' Association 2008 Coach of the Year
- Served as assistant head coach at LSU under Nick Saban. Helped Tigers to 2003 national championship. Coached tight ends on Saban's Miami Dolphins staff







Harry Hiestand
Offensive Line Lance Thompson Linebackers Terry Joseph Defensive Backs Bennie Wylie
Strength & Conditioning Charlie Baggett Chuck Smith
Defensive line Darin Hinshaw Gusterbacks Eric Russell Special Teams/Tight Ends

# METAND STADIM

One of the game's greatest venues and a home-field advantage like no other



- Tennessee has led the SEC in attendance for a remarkable 36 consecutive seasons.
- The Vols have ridden Neyland Stadium crowds to 36 undefeated home seasons.
- The Home of the Vols has ranked in the top five nationally for an amazing 34-consecutive seasons.
- Neyland Stadium is the secondwinningest home field in all of college football. The Vols boast 428 wins in Neyland Stadium since it was built in 1921.

"Ir is a remarkable experience, it starts with the Vol Walk down to the stadium, and the energy just builds and builds until you run through the Ti for kickoff."

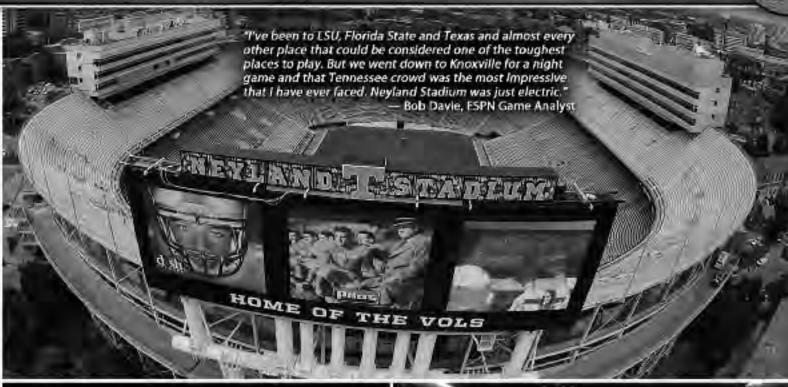
- Jerod Mayo

The big games I played in Neyland Stadium are right up there with the Super Bowl. It is still one of the most electric atmospheres I have ever experienced, and the passion of the fans is what makes the difference.

- Feyton Manning



Neyland Stadium is currently undergoing a multi-phase renovation that will prepare it to host UT fans for years to come.



"It's static noise: You can't hear anything. You go up and down the line — your wide receivers, your running backs, your tight ends — nobody can hear. Nobody." — Nate Longshore, quarterback, California, 2006









# A TENTESSEE CALLEDAY

TENNIVERSITY OF TENNESSEE

noxville Tennessee



### Friday, 19 hours before kick-off:

■ The Rock is painted in preparation for the next day's grid-iron battle.

### Gameday, 12 hours before kick-off:

- The smell of charcoal signals the start of tailgating in the nation's greatest college gameday town.
- Members of the Vol Navy navigate the Tennessee River and dock their boats at Volunteer Landing.



Best
College Footbal
Weekends NA-2: LISAL
MARGE PROPERTY HE EDGE, ALREADY

Gameday, 2 hours before kick-off:

■ Team walks down Peyton Manning Pass en route to Neyland Stadium, greeted, admired and encouraged by the thousands of supporters that line their path.

- Gameday, 90 minutes before kick-off:

   The Pride of the Southland Marching Band "Salutes The Hill" before moving into the house that Neyland built.
- Tennessee cheerleaders begin prepping the crowd for the task at handdealening the opponent.







### Gameday, 90 minutes before kick-off:

- 100,000 men, women and children, from Mountain City to Memphis, make their way up to their seats, ready to support their Volunteers.
- Bob Kesling, Voice of the Vols, greets fans at Gate 21 with the start of the "Kick-Off Call-In Show."
- Rocky Top echoes through Neyland Stadium for the first time on gameday — one of more than 40 times it will be played today.





One of the state's most unique trademarks, the Tennessee Walking Horse was absent from the sidelines during the turf era, but now this majestic symbol of Tennessee is present at every homecoming game.

### Gameday, 15 minutes before kick-off:

■ The Pride of the Southland Marching Band takes the field for a pregame tradition unrivaled in college football.

### Cameday, eight minutes before kick-off:

The Vols exit the locker room, pledging their all for Tennessee today.

### Gameday, one minute before kick-off:

All spring and summer, five words sit on the tip of every Vol fan's tongue. Now they can say, "It's Football Time in Tennessee."









# ■ 6 — National Championships, the last coming after the 1998 season. ■ 13 — SEC Championships, the second most of any school in the conference. ■ Z — SEC Eastern Division titles SEC Championship Game appearances ■ 48 — All-time bowl appearances, which ranks third in the nation ■ 25 — All-time bowl wins, which ranks fifth in the country SEARS THE NATIONAL. CHAMPION USA FURNISHES CONCHES THE




# A FINE PLACE TO

### The City of Knoxvillle

- Has a metropolitan population of more than 700,000
- Is surrounded by seven takes: Cherokee, Douglas, Ft. Loudoun, Melton Hill, Norris, Watts Bar and Teilico
- Is located within 45 minutes of the Great Smoky Mountains National Park
- Is where country music star Kenny Chesney was raised
- Is the birthplace of Quentin Tarantino. the famous creator of the films "Kill Bill" and "Pulp Fiction"
- Was home to the 1982 World's Fair, where attendance was recorded at more than 11.1 million visitors
- Home to McGhee-Tyson Airport, which features direct flights to 18 U.S. cities including Atlanta, Charlotte, Chicago, Dallas, Denver, Orlando, New York and Philadelphia
- At the meeting place of two of the nation's largest interstates and within a half-day drive of such cities as Atlanta, Charlotte, Cincinnati, Louisville and Nashville





18

The consummate college town, Knoxville has every imaginable housing option from dorm rooms to luxury apartments.

 Many of the best housing options are located on campus—like Volunteer Hall or just minutes away.

 Tennessee athletes can dine at the recently-remodeled Varsity Inn adjacent to the Neyland-Thompson Sports Center.







# ACADEMIC



- SEC each of the last six seasons with a total of 148 athletes being named to the SEC Academic Honor Roll.

  19 football Vols were named to the Academic Honor
  - 19 football Vols were named to the Academic Honor Roll in 2009 in seven different academic disciplines.
- Eight current or former football players earned their degrees in the spring of 2010: Todd Campbell, Terry Fair, Cody Pope, Nick Revelz, Luke Stocker, Victor Thomas, LaMarcus Thompson, and Tyler Wolf.
- Tennessee has eight players in program history named. ESPN The Magazine Academic All-Americans.
- The William V. Campbell Award, referred to as the "Academic Heisman," has two UT athletes, Peyton Manning and Michael Munoz, on its all-time winners' list. The Vols are the only program in the nation to have two athletes win the award.
- The Thornton Athletics Student Life Center is a 33,000 square foot state-of-the-art facility for student-athletes that offers academic counseling services, career development programs, student development programs, comprehensive tutoring programs, a writing lab, math lab, computer lab, and accommodations for students with special needs.
- The Champs/Life Skills Program provides studentathletes with resources for future work, workshops on personal development issues, resume building and interviewing along with community service opportunities.
- The Renewing Academic Commitment (RAC) Program provides opportunities for former student athletes to return to campus to achieve their goal of graduation.





20







# CAPTAINS OF LINE DUSTERS

From Tennessee to the Top of the Business World

Former UT defensive back **Charles Davis** provided color commentary for the BCS National Championship Game on Fex Sports.

Former Vol quarterback **Heath Skulez** was elected to the U.5.
House of Representatives for
North Carolina's 11th Congressional
District in November 2006.

MR. SHULER



Bill Schmidt, CEO Pegasus Sports Mixtg. Former Vice President of Marketing for Gatorade



Dr. Min Kao, Co-founder and CEO of Garmin Ltd.



John Compton, CEO of PepsiCo North America



Dominio Gorie, Joe Edwards and Jeffrey Ashby (L-ft) - Three of seven UT Space Institute graduates to travel into space



Charles Holliday, Chairman of the Board and CEO of Dupon:



Howard Baker, Former U.S. Ambassador and U.S. Senator, Pres. Ronald Reagan's Chief of Staff from 1987-88



Larry Pratt, President and CEO of First Savings Mortgage Corporation






Jim Haslam, son of former Vol football captain of the same name, is a part-owner of the Pittsburgh Steelers and the CEO of Knoxville-based Pilot Travel Centers, the nation's largest travel center chain.

Former Vol footballer Charlie Anderson, shown here with his wife, Moll. is a member of the UT Board of Trustees. The University's Anderson Center for Entrepreneurship and innovation is being named in their honor.



### **BUILDING** THE NATION'S

- Tennessee boasts /2 players honored as first-team All-America a total of 88 times.
- Since 1929, Tennessee has had two All-America honorees in the same season 25 times and three honorees in a season 11 times, the last coming in 2004.
- Tennessee has had 34 consensus All-America selections and 14 athletes earn All-America honors in two separate seasons.
- Eric Berry was one of only 12 in the country to earn consensus All-America honors in 2009,
- Daniel Lincoln earned All-America honors as a freshman after converting on 21 of 29 field goal attempts in 2007.



# PHYS


- The Vols have had at least one All-SEC first team selection every year since 1963, a stretch of 37 consecutive seasons.
- UT has turned out multiple All-SEC first team picks in 14 of the last 15 years.
- The Vols have sported at least five All-SEC selections in a season 21 different times, including a high of seven players four times in the 1990s.
- Four Vols have earned three different All-SEC certificates: Chip Kell, Curt Watson, Mickey Marvin and Jeff Hall.




Robert Meachem

### TENNESSEE ALL-AMERICAS (72)

				OLLID (	
1929	Gene McEver	1966	Paul Naumoff	1985	Tim McGee
1930	Bobby Dodd		Austin Denney		Chris White
1931	Herman Hickman		Ron Widby	1987	Harry Galbreath
1933	Beattie Feathers		Bob Johnson	1988	Keith DeLong
1938	Bowden Wyatt	1967	Bob Johnson	1989	Eric Still
	George Cafego		Albert Dorsey	1990	Antone Davis
	Bob Suffridge		Richmond Flowers		Dale Carter
1939	George Cafego	1968	Charles Rosenfelder	1991	Dale Carter
	Ed Molinski		Steve Kiner		Carl Pickens
	Bob Suffridge		Jim Weatherford	1993	John Becksvoort
	Abe Shires	1969	Steve Kiner	1997	Leonard Little
1940	Bob Suffridge		Chip Kell		Peyton Manning
	Bob Foxx		Jack Reynolds	1998	Al Wilson
	Ed Molinski	1970	Chip Kell	1999	Cosey Coleman
1944	Bob Dobelstein		Jackie Walker		Deon Grant
1946	Dick Huffman	1971	Bobby Majors		Raynoch Thompson
1950	Ted Daffer		Jackie Walker	2000	John Henderson
	Bud Sherrod	1972	Conrad Graham	2001	John Henderson
1951	Hank Lauricella		Ricky Townsend		Travis Stephens
	Ted Daffer		Jamie Rotella	2003	Dustin Colquitt
	Bill Pearman	1973	Eddie Brown	2004	Kevin Burnett
1952	John Michels		Ricky Townsend		Jesse Mahelona
	Doug Atkins	1975	Larry Seivers		Michael Munoz
1954	Darris McCord	1976	Larry Seivers	2006	Robert Meachem
1956	Johnny Majors	1979	Roland James		Arron Sears
	Kyle (Buddy) Cruze	1982	Willie Gault	2007	Daniel Lincoln
1957	Bill Johnson		Jimmy Colquitt	2008	Eric Berry
1963	Steve DeLong	1983	Reggie White	2009	Eric Berry
1964	Steve DeLong		Jimmy Colquitt		
1965	Frank Emanuel	1984	Bill Mayo		






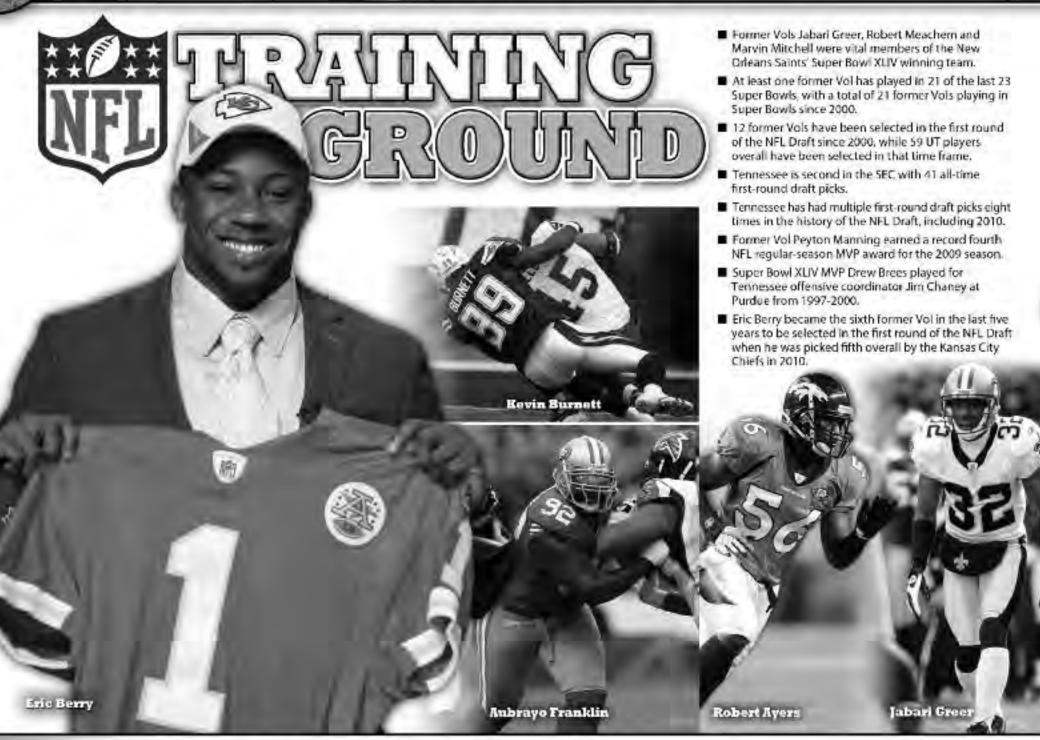















28

# IN THE SEPONDE THE Vols have had at least state of the vols had at least state of the vol

- The SEC's new television contract with CBS and ESPN ensures that every Tennessee football game can be seen on national television.
- The Vols have had at least nine games televised every season since 1996.
- The last season Tennessee played fewer than seven conference games on television was 1994.
- Tennessee has played a non-conference game vs. a BCS opponent on national television in 10 of the last 11 seasons.
- Tennessee athletes have appeared on the cover of Sports Wustrated 10 times.
- Former Vol Peyton Manning has appeared on the cover of Sports Illustrated an additional eight times.





NNESSEE VOLUNTEERS
D98 NATIONAL CHAMPIONS



# THE 3 251

- During the last four seasons, the SEC has won 25 bowl games, more than any other conference. During the 2009-10 bowl season, 10 SEC teams earned bowl bids, more than any other conference in the nation.
- In 2009, the SEC led all conferences with an 82.8 winning percentage against nonconference opponents. The SEC also achieved an all-time league-high 48 wins against non-conference teams in 2009.
- The SEC drew 6.5 million fans to its games in 2009 — one million more than any other conference.
- The SEC averaged 76, 288 fans per game in 2009, which is the highest single-season average in NCAA history.
- The SEC's 371 all-time bowl appearances and 196 bowl wins are more than any other conference.
- The SEC had 49 players selected in the 2010 NFL Draft, more than any other conference. The SEC also leads the nation in athletes selected in the NFL Draft since 1990 with 788,

The SEC has the most extensive television package in the country, with nationally televised games on CBS and ESPN every week of the regular season.





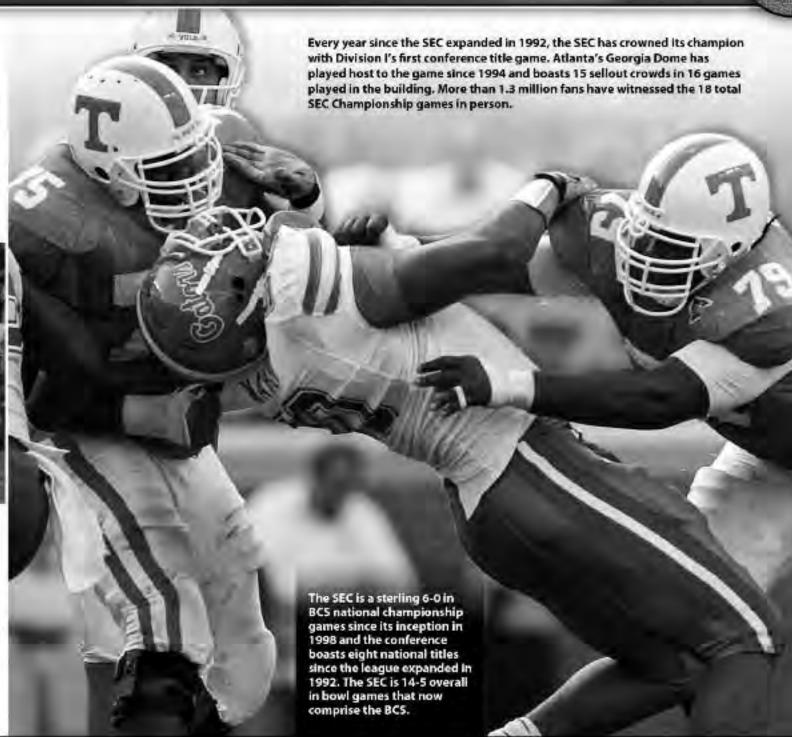













# AJANUARY

■ Tennessee has played in 48 bowl games, third-most in college football history.

- football history.

  The Vols have 25 all-time bowl wins, the fifth-most in the nation.
- Tennessee has played in 12 January bowl games since 1993.
- The Vols first bowl game was the 1939 Orange Bowl, a 17-0 win over Oklahoma.
- The Big Orange has played in 14 different bowl games since 1939.
   Tennessee has played in the four
- Tennessee has played in the four bowls that now comprise the BCS a total of 16 times.




















# AT FULL STREET CHES

- The Vols' football strength and conditioning program is headed by Bennie Wylle, with the assistance of Steve Gortmaker, Medgar Harrison and Dan Hamilton.
- Wylie has established himself as one of the top strength coaches in the country.
- He comes to UT from Texas Tech, where in his last five seasons he helped the Red Raiders produce a 46-18 record that was third-best in the Big 12.
- Prior to his stint in Lubbock, Wylie worked as assistant strength and conditioning coach with the Dallas Cowboys for four seasons.

5











Bennie Wylie



Steve Gortmaker



Medgar Harrison



Dan Hamilton

# TENIESSEE PRO DAY

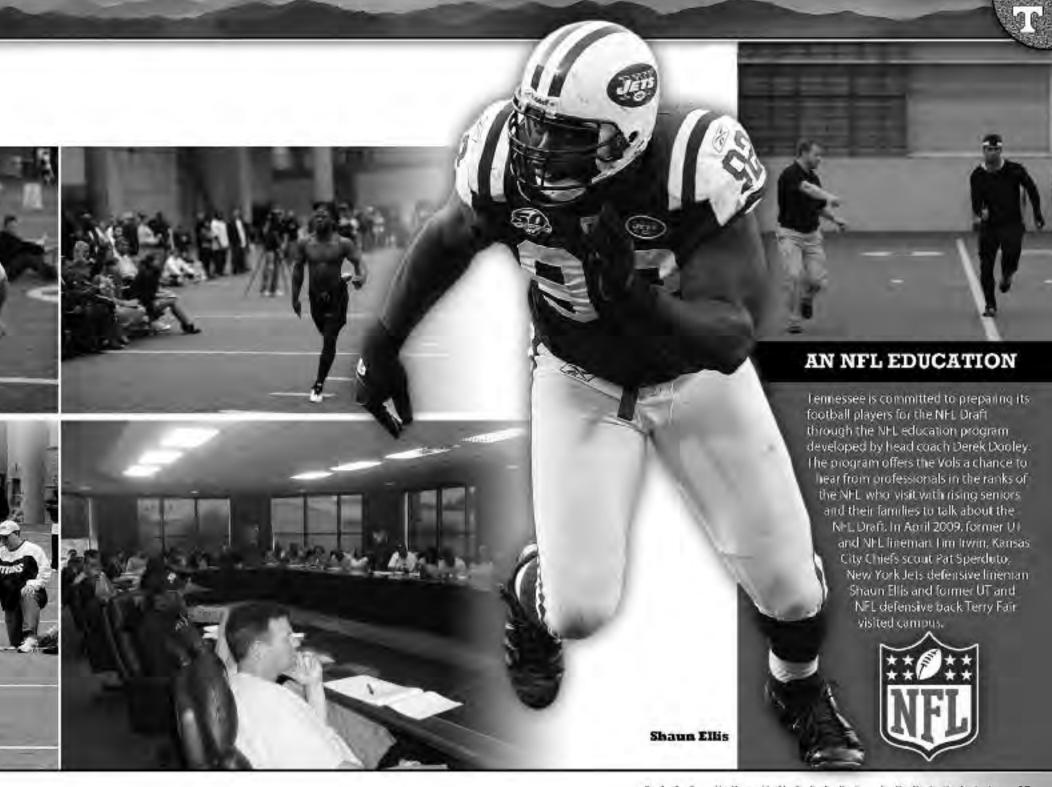
- Tennessee's Pro Day gives NFL scouts an opportunity to view potential UT NFL prospects each year by putting them through a series of strength, speed and agility tests prior to April's NFL Draft.
- The Tennessee Pro Day utilizes the field turf surface and Percy Strength Facility inside the Neyland-Thompson Sports Center to create a comfortable environment to set upparticipants for success.
- Tennessee head coach Derek Dooley advocates the opportunity for NFL scouts to catch a first-hand glimpse of Vols, as it's a pivotal step in taking their playing careers to the next level.











38



- The Tim Kerin Sports Medicine Facility is more than 8,000 square feet and features the most modern equipment available on the market for injury diagnosis, treatment and rehabilitation.
- Tennessee also has full-time physicians on staff and an on-site pharmacy.
- Tennessee's sports medicine and nutrition staffs boast a combined 43 years of experience in the field.
- Jason McVeigh has been a member of the UT Sports Medicine staff since 1999 and enters his fifth season as Director of Sports Medicine.
- The UT Sports Medicine department includes the addition of a Team Physician's Clinic, on-site X-ray, baseline echocardiograms and concussion testing for all student-athletes, development of Team EXCEL, a revised substance abuse testing policy and procedure, and an expanded state-of-the-art physical therapy clinic.
- Allison Maurer is one of only 17 full-time sports nutritionists at the NCAA Division Llevel.
- Andrika Langham (below left) provides a chef's touch while making sure the Vols eat right.







Jason McVeigh Director of Sports Medicine



John Dean Director of Rehabilitation



Rob Duncanson Associate Athletic Trainer, Football



Allison Maurer Sports Nutritionist



Chris Klerick Team Physician

# VOLUNTEERING IN THE CONTACT OF THE C



The Tennessee football program has a long-standing tradition of giving back to the Knoxville community that has supported it so strongly over the years. The community service projects are not required of the athletes, but they have always been interested in participating. The players earn the right to go into the community through their actions on the field, in the classroom and on campus.

Tennessee football's community service initiatives last season included:

- Visiting the East Tennessee Children's Hospital and the University of Tennessee Medical Center.
- Assisting with the construction of a Habitat for Humanity home.
- Traveling to local schools to read to children.
- Purchasing, wrapping and giving Christmas gifts to underprivileged middle school students as a part of Teams for Toys.
- Playing with children who survived cancer at Kids Carnival.
- Making an educational video for children regarding. the importance of recycling.
- Hosting an April Play Day for the Knoxville Boys. and Girls Club at Thompson-Boling Arena



# FACILIES

- Tennessee boasts one of the nation's most extensive football facilities in the nation. The Big Orange have a full-length indoor practice field inside the Neyland-Thompson Sports Center and an additional 150 yards of practice fields outdoors at the disposal.
- Every gameday, the Vols dress in the recently remodeled Peyton Manning Locker Complex at Neyland Stadium. The remodel included updates to structural components, larger lockers and complete update to all the equipment and training rooms.
- A recent addition to the Neyland-Thompson Sports Center is the players' lounge adjacent to the locker room. Added in 2009, this space features theatre-style area with a projection television, pool tables, computer workstations and a kitchen.

Haslam Field

Peyton Manning Locker Room Complex at Neyland Stadium



CAREE DEVELOPMENT SPIRITUAL GROWTH COMMUNITY SERVICE



# CHARACTER LIFE SKILLS MEDICAL SUPPORT

# WINNING WITH CHARACTER

A comprehensive player enhancement program to develop the person outside of football

Former Vols defensive back Andre Lott is the new Vol for Life/Character Education Coordinator, He has begun working with UT's football student-athletes to further their personal growth through the newly-created program centered on four areas: character education, life skills, career development and spiritual growth.

Andre Lott VFL / Character Education Coordinator

"Andre represents everything it means to be a 'Vol for Life.' He excelled at the highest level on the playing field in the SEC and the NFL, and did so as a mon of high character and principles." - Derek Dooley



Roger Woods FCA Director, Team Chaplain



Jacqui Schuman Career Development, Life Skills & Community Service

"I have always felt a responsibility as a coach to help all of our student-athletes reach their potential in school, football and in their personal growth. I think it's important to pay more than lip service to character education. Implementing this curriculum will hopefully have a positive effect on our players during the course of their career at Tennessee."

- Derek Dooley, Head Coach



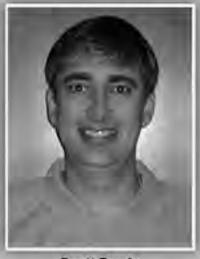
# TEAM EXCEL



Joe Whitney Sports Psychologist



Mike Hawthorne Clinical Psychologist



Scott Swain
Maximizing Academic Potential




Cliff Tennison Clinical Psychiatrist




Chris Klenck Team Physician

"College football is about so much more than the classroom and the field, and we want our players to benefit and grow as people from their experiences as student-athletes."

- Derek Dooley, Head Coach





it will be some help. For any additional informa-

tion, pictures, and what have you, write, wire, or

telephone and I will do my best to take care of

**Haywood Harris (1929-2010)** 

Haywood, a fixture in the Tennessee athletic department since that '61 season, died this summer. He was 80. We're gonna miss you, Haywood. Josh Pate UTSports.com

done it.

And here's to Haywood Harris, a UT legend that left more mem-

ories than a late-October victory. His space in this brochure can't

be replaced; we can only hope it makes sense like he would have



ccompanying the first cool breezes of September is the start of the most enjoyable byproduct of autumn - the college football season.

On The Hill, the curtain rises on the Derek Dooley era at UT. With a Southern coaching pedigree, **Dooley and his Volunteers look** to face the challenges awaiting them head on.

#### Quarterback

The departure of Jonathan Crompton to the NFL and also the loss of Nick Stephens by transfer left the quarterack position wide open during spring drills.

Those departures placed transfer Matt Simms in the spotlight early. He progressed nicely in his first workouts with the Vols and was beginning to work with the first team just before Stephens left. Simms is a 6-3 junior who came to Tennessee out of El Camino Community College in California where he threw for 2,204 yards and 17 touchdowns, so game experience is his advantage.

Also in the mix is freshman Tyler Bray, who was an early enrollee in January and saw plenty of action during spring practice. He started opposite Simms in the Orange and White Game and led his squad to a 16-7 victory, completing 18-of-40 for 200 yards and a touchdown.

#### Tailback

One of the most difficult holes to fill for Tennessee will be the consistency of Montario Hardesty and his 1,345 yards that he collected last season carrying the ball. And the guest to find a replacement may be an extended battle.

The platoon of junior Tauren Poole and sophomore David Oku saw action in 13 games last season -- most via special teams -- and one is likely to emerge as the frontrunner for inheriting the load at tailback. Oku ranked third in rushing for the Vols last year with 94 net yards and a 4.1 yards per carry average. Poole was fourth on that list with 10 attempts for 85 yards.

Oku made his mark as a return specialist on kickoffs, giving him plenty of field experience. But Poole's explosiveness at times makes him a big-play threat waiting to happen.

The Vols have made a habit of scoring on the ground. Fourteen of Tennessee's touchdowns came from the ground last season. Tennessee's rushing offense (157.2 yards per game) ranked ninth in the SEC despite Hardesty's numbers.

So the shoes will be difficult to fill. Of course, the same was said the previous season and Hardesty put up numbers that rank among the best in school history.

#### **Fullback**

The lone spot of experience in the offensive battery for Tennessee is at fullback. And that's a

#### **Offensive Returners**

#### ■ Returning Starters (4)

Tight End Luke Stocker (Sr., 6-6, 253); Wide Receiver Gerald Jones (Sr., 6-0, 195); Wide Receiver Denarius Moore (Sr., 6-1, 194), and Fullback Kevin Cooper (Sr.,

#### ■ Returning Lettermen (14) Year Exp. Name Ben Bartholomew TE Jr. 2L Kevin Cooper 2L FB 1L Sam Edgmon Cory Eicholtz WR 1L **Gerald Jones** WR Sr. 3L Denarius Moore WR 3L David Oku TB So. 1L Tauren Poole TB 2L WR So. **Zach Rogers** 1L Jarrod Shaw OG 2L TE Sr. 3L Luke Stocker Marsalis Teague WR **Dallas Thomas** OT 1L So. Victor Thomas 1L

good thing for the Vols.

**Kevin Cooper** established himself as a receiving threat by catching 12 balls and averaging 9.2 yards per catch last year. With his blocking and catching tuned in, he's a dual threat and the only returning starter in the backfield for UT.

The senior brings a big target out of the backfield at 6-foot, 242 pounds. He also caught seven passes in 2008 and has quietly developed into another target for the Vols from a throwing standpoint. His blocking has also been key as he's appeared in every game for the last two seasons. It's allowed him to develop into a reliable rock in the backfield.

Freshman Channing Fugate showed promise during spring practice at the second-team spot with junior letterman Sam Edgmon providing depth.

Austin Johnson, who played fullback last year and caught six passes for an 11.3-yard average, has switched to linebacker and earned the Andy Spiva Award as defensive surprise of spring prac-

Still, the blocking and ball catching is a good safety valve for Tennessee. With focus on its receiving corps and questions at running back, the fullbacks may just be able to provide the paths for success on both roads.

#### **Wide Receiver**

With other prime positions on offense preparing to reload, the rock on the scoring side of the ball is the receiving corps – with experience and statistics to back it.

**Gerald Jones** comes back as one of Tennessee's senior leaders. Playing in 12 of the 13 games last season, he led the Vols with 46 catches and 680 yards (an average of 14.8 yards per catch). His 51-yard strike against Georgia last year was the highlight as a season-long for Tennessee.

On the other side of the line is **Denarius Moore**. The senior caught 40 balls for 540 yards last year. He gained 13.5 yards each catch. It all adds up to more than 100 yards per game returning at the starting receiver positions for Tennessee. And the backups aren't slackers.

Marsalis Teague was explosive as a freshman last season (13 catches, two touchdowns) and he'll be mentoring a crop of freshmen this season that will only strengthen the depth chart at wideout for the Vols.

Zach Rogers is another sophomore returning letterman.

Four new receivers will suit up for Tennessee this fall, two of which (Matt Milton and Ted Meline) were early enrollees in January. The good thing is they'll have a pair of senior starters and a pair of experienced sophomores to lead the way. Perhaps the better thing is they have the talent to walk in and begin contributing from the opener.

#### Tight End

The headliner this season will be on receiver, a position deep and experienced. But that doesn't include a vital aspect of the pass-catching game.

Solidifying the receiving half of the pitchcatch connection at Tennessee is the tight end position. Last year the Vols used the tight end as a critical weapon, particularly in Red Zone situations. And the results were positive.

Senior Luke Stocker returns as the big gamer of the bunch. Stocker showed his nimbleness last season with 29 catches for 389 yards - third on the team among those returning – and five touchdowns.

Stocker was the go-to guy when the Vols were sniffing the end zone and will be a big target in short-yardage situations this year.

Ben Bartholomew is also back for the Vols, bringing two years of experience to the position.

#### Center

The anchor. The cog. The middleman. Whatever you want to call him, Tennessee's newest center will have big shoes to fill.

Last season, Cody Sullins elevated from scarcely used backup to a rock as the Vols' center. Prior to the 2009 campaign, Sullins had never started a game for UT. He started all 13 of them last year as snapper.

To say consistency in the middle will be missed is an understatement. Prior to Sullins' streak last season, Josh McNeil had started the previous 35 games as Tennessee's center but an injury in the fall set him back and thrust Sullins into the role.

Now the Vols look for a replacement. Junior **Cody Pope** did see action in three games last year in the offensive line and has a 6-6, 290-pound frame that could help move the

With a lack of depth at the position, coaches moved senior Victor Thomas from defensive tackle to offense with the potential for him to earning playing time at center. Thomas brings a much-needed plate of experience to the Vols' offensive line with his game experience as part of the defensive line rotation.

#### Offensive Guard

A young offensive line will bear weight this season, particularly at the guard position. Still, the run blockers have Tennessee's most experienced bulldozer paving the way.

Jarrod Shaw comes to the line having played in eight games last season and collecting three starts early in the season.

He began last year at the tackle spot, but injuries forced him to slide over into the left guard position against Ohio. That worked as Montario Hardesty rushed for 140 yards in the Vols' 34-23

Shaw, at 6-foot-4 and 331 pounds, has stayed put at guard for this season as Tennessee attempts to piece together a list of new faces on the line. At guard, Shaw is the only returning letterman.

Aside from Shaw, Tennessee will put its stock in a list of freshmen. JerQuari Schofield and his 6-foot-6, 331-pound frame gives the Vols a highly rated blocker at the tackle position and enters fall camp as the starter at left quard.


Sophomore Carson Anderson, who saw limited game action last season, and redshirt freshman **Kevin Revis** may have found a home as reserve guards.

#### Offensive Tackle

The search for experience and consistency seen in other parts of the offensive line doesn't skip the tackle positions. Tennessee returns just one letterman in Dallas Thomas. The sophomore, however, saw most of his action last season on special teams units, working with both field goal and extra point units.

contender for a starting position as well. He was an early enrollee in the spring and has the benefit of working with the team through spring drills.

get looks at a tackle spot, after spending part of spring at center, as could Chase Phillips. Hood joined Revis as



# T

#### Defensive End

The pass rushing skills of **Chris Walker** are back as the Vols will boast experience and seniority at the defensive tackle position.

Walker comes back for his senior season at Tennessee after posting a team-high six sacks last year as part of his 42 tackles from right end. His speed and ability to break through into the backfield will be relied upon heavily by UT as the Vols return a large chunk of talent on defense.

On the left side of the line, senior **Ben Martin** holds down the end position after collecting 38 tackles and 3.5 sacks in 2009.

Also in the mix for time at the end positions will be senior **Gerald Williams** and sophomore **Willie Bohannon**, as well as early enrollees **Jacques Smith** and **Corey Miller**. The depth and experience give Tennessee a strong anchor to bookend the defensive line and keep pressure on opponents.

#### **Defensive Tackle**

Gone are roadblocks Dan Williams, an All-America performer last season, and Wes Brown, one of the toughest men in orange. The two anchored the middle of the defensive line last season.

The Vols turn to a pair of sophomores in **Montori Hughes** and **Marlon Walls**. Hughes played in all 13 games last year, collecting 20 tackles. Walls saw limited action in seven games and had a pair of tackles. Still, they bring the experience to stop the middle. They'll have some talent coming in to help.


A pair of former defensive ends in **Rae Sykes** and **Steven Fowlkes** have been moved to tackle to provide bulk and depth.

#### Linebackers

As the Vols look to reload on go-to playmakers on both offense and defense, the linebacker position is one that may have improved over last year. That's because everyone is healthy again.

Senior middle linebacker **Nick Reveiz** is back from a season-ending injury last year. When he got hurt, he was among the team leaders in tackles and regarded as one of the primary emotional leaders of the team. That didn't stop even with him on the sidelines, so with a helmet on once again it can only benefit the squad. He missed spring practice as he continued to rehabilitate his knee, but he kept up his sideline presence and will be a much-needed familiar face this fall.

The same goes for **Savion Frazier**, who stepped in to fill Reveiz's shoes. Frazier's season was also cut short by injury, yet he still finished with 38 tackles. He's back for his senior year, as is **LaMarcus Thompson**, who missed time due to injury as well.



■ Ben Martin (above) and Chris Walker are two of the Vols' six returning starters on the defensive side. The two ends combined for 80 tackles and 9.5 sacks in 2009, with Walker leading the squad with six sacks.

Add to that trio the emergence of sophomore **Herman Lathers**, who earned Freshman All-SEC last year and is the Vols' top returning tackler. He also shares the starter's position at weakside line-backer with Frazier heading into fall camp.

**Greg King** and **Nigel Mitchell-Thornton** saw significant playing time last season, with King earning a pair of starts after injuries struck the position in mid-season. **Austin Johnson** made an impact during spring drills after his move from offense.

#### Cornerback

**Art Evans** returns as a starter and will hold the right side of the defensive backfield for Tennessee. His 39 tackles last year was the most among returning players in the entire secondary. A ding kept him out of the starting lineup against Kentucky last season, but otherwise he was a concrete performer after earning his spot through hard work.

In-state standout **Eric Gordon** vaulted to the top of the depth chart in spring drills and appears ready to handle that area of the field.

Lettermen returning include local product **Anthony Anderson** (nine tackles last year) and **Stephaun Raines** (10 tackles last year). Both will battle for time on the left side as well as a backup plan for Evans and Gordon.

#### Safety

One of Tennessee's most decorated players in recent times, Eric Berry's departure for the NFL leaves a large hole to fill in the defensive secondary. Berry earned All-America status during his stellar junior season and won the Jim Thorpe Award as the top defensive back in college football while ranking second on the team in tackles with 119.

So how does that hole in talent get filled? Sophomore **Janzen Jackson** is a huge start.

Jackson is back for his second year as a starter at safety. In 10 games last season Jackson tallied 37 tackles. Against South Carolina he had seven tackles, forced a fumble and broke up two passes to earn SEC Defensive Freshman of the Week.

Joining him atop the depth chart at safety is sophomore **Darren Myles Jr.** Myles appeared in seven games last season.

The Vols also return a list of talent that saw action at safety, including **Tyler Wolf**, who played in 12 games last season and collected 10 tackles.

#### Specialists

**Chad Cunningham** and **Daniel Lincoln** have one more go at it for the Vols and are in search of consistent senior seasons.

Cunningham averaged 42.1 yards per punt and

#### **Defensive Returners**

#### ■ Returning Starters (6)

Left End Ben Martin (Sr., 6-3, 251), Right End Chris Walker (Sr., 6-3, 245), Strong Linebacker LaMarcus Thompson (Sr., 6-1, 228), Middle Linebacker Nick Reveiz (Sr., 5-10, 224), Right Cornerback Art Evans (Jr., 6-0, 185) and Free Safety Janzen Jackson (Soph., 6-0, 187).

#### ■ Returning Lettermen (24)

Name	Pos.	Year	Exp.
Anthony Anderson	DB	Jr.	1L
Willie Bohannon	DE	So.	1L
Art Evans	DB	Jr.	2L
Savion Frazier	LB	Sr.	3L
Montori Hughes	DT	So.	1L
Janzen Jackson	DB	So.	1L
Austin Johnson	LB	Jr.	2L
Greg King	LB	So.	1L
Herman Lathers	LB	So.	1L
Ben Martin	DE	Sr.	3L
Nigel Mitchell-Thornton	LB	So.	1L
Darren Myles Jr.	DB	So.	1L
Stephaun Raines	DB	Jr.	1L
Nick Reveiz	LB	Sr.	3L
Shane Reveiz	LB	Jr.	1L
Jake Storey	LB	Jr.	1L
LaMarcus Thompson	LB	Sr.	3L
Daryl Vereen	LB	Jr.	2L
Prentiss Waggner	DB	So.	1L
Chris Walker	DE	Sr.	3L
Marlon Walls	DT	So.	1L
Rod Wilks	DB	So.	1L
Gerald Williams	DE	Sr.	2L
Tyler Wolf	DB	Sr.	1L

#### **Returning Specialists**

Name	Pos.	Year	Exp.
Chad Cunningham	P/PK	Sr.	3L
Daniel Lincoln	PK	Sr.	3L

improved his kickoff distances last year. Lincoln struggled some as the placekicker late in the season due to a nagging leg injury that prevented him from getting height on his kicks. He was 10-of-16 on field goals, and five of his misses were from 40 yards or more.

In the return game last year, backup running back **David Oku** handled most of the kickoff returns, averaging 26.2 yards per return and totaling 863 yards. His increased role carrying the ball out of the backfield may force Dooley and staff to look elsewhere for depth.

- Josh Pate, UTSports.com

### Depth Chart

Offe	nse	
TE	88	Luke Stocker (6-6, 253, Sr.)
	39	Ben Bartholomew (6-1, 247, Jr.)
LT	71	Dallas Thomas (6-5, 295, So.)
	76	Daniel Hood (6-4, 275, Fr.)
LG	75	JerQuari Schofield (6-6, 331, Fr.
	63	Kevin Revis (6-2, 285, Fr.)
C	77	Cody Pope (6-6, 290, Jr.)
	52	Victor Thomas (6-3, 293, Sr.)
RG	74	Jarrod Shaw (6-4, 331, Sr.)
	60	Carson Anderson (6-2, 280, So.)
RT	70	Ja'Wuan James (6-7, 313, Fr.)
	73	Chase Phillips (6-3, 275, Fr.)
WR	6	Denarius Moore (6-1, 194, Sr.)
	83	Zach Rogers (6-0, 178, So.)
WR	4	Gerald Jones (6-0, 195, Sr.)
	10	Marsalis Teague (5-10, 178, So.)
QB	2	Matt Simms (6-3, 217, Jr.)
	8	Tyler Bray (6-6, 210, Fr.)
TB	28	Tauren Poole (5-11, 213, Jr.)
	27	David Oku (5-10, 195, So.)
	33	Toney Williams (6-1, 214, Fr.)
FB	45	Kevin Cooper (6-0, 242, Sr.)
	46	Channing Fugate (6-2, 244, Fr.)

Sam Edgmon (5-11, 237, Jr.)

Defe	nse	
LE	99	Ben Martin (6-3, 251, Sr.)
	57	Gerald Williams (6-3, 250, Sr.)
	80	Corey Miller (6-3, 255, Fr.)
DT	58	Marlon Walls (6-3, 278, So.) OR
	98	Rae Sykes (6-4, 270, Jr.) OR
	90	Steven Fowlkes (6-5, 253, So.)
NT	93	Montori Hughes (6-4, 305, So.)
	95	Arthur Jeffery (6-3, 294, Fr.)
RE	84	Chris Walker (6-3, 245, Sr.)
	86	Willie Bohannon (6-3, 238, So.)
	55	Jacques Smith (6-2, 248, Fr.)
SLB	42	LaMarcus Thompson (6-1, 228, Sr.)
	9	Daryl Vereen (5-11, 221, Jr.) OR
	48	Greg King (6-1, 222, So.)
MLB	56	Nick Reveiz (5-10, 224, Sr.)
	40	Austin Johnson (6-2, 231, Jr.)
WLB	34	Herman Lathers (6-0, 217, So.) OR
	43	Savion Frazier (6-0, 221, Sr.)
	37	Nigel Mitchell-Thornton (6-0, 230, So.)
LCB	25	Art Evans (6-0, 185, Jr.)
	12	Naz Oliver (5-11, 183, Fr.)
SS	3	Darren Myles Jr. (6-1, 190, So.)
	22	Rod Wilks (6-0, 211, So.) OR
	18	Tyler Wolf (5-11, 202, Sr.)
	4-	lawan la dana (C O 107 Ca )
FS	15	Janzen Jackson (6-0, 187, So.)
	23	Prentiss Waggner (6-2, 181, So.)
FS RCB		

#### **Specialists**

Ρ	96	Chad Cunningham (6-2, 210, Sr.)
	47	Chip Rhome (6-3, 200, Jr.)
PK	26	Daniel Lincoln (6-0, 210, Sr.)
	47	Chip Rhome (6-3, 200, Jr.)
KOS	96	Chad Cunningham (6-2, 210, Sr.) OR
	26	Daniel Lincoln (6-0, 210, Sr.)
DS	59	Nick Guess (6-2, 215, Jr.)
	56	J.R. Carr (5-10, 215, Fr.)
Н	96	Chad Cunningham (6-2, 210, Sr.)
	2	Matt Simms (6-3, 217, Jr.)

#### Returners

PR	15	Janzen Jackson (6-0, 187, So.)
	27	David Oku (5-10, 195, So.)
KR	27	David Oku (5-10, 195, So.)
	6	Denarius Moore (6-1, 194, Sr.)

#### **Depth Chart by Class**

	21	David Oku (3-10, 193, 30.)
KR	27	David Oku (5-10, 195, So.)
	6	Denarius Moore (6-1, 194, Sr.)

Total	16 Seniors, 13 Juniors,
	18 Sophomores, 13 Freshmen

	10 Jophiomores, 15 me.
)ffense	6 Seniors, 5 Juniors,

5	Sop	homo	res,	7	Freshmen

#### 11 Sophomores, 5 Freshmen

#### Special Teams 3 Seniors, 3 Juniors,

#### 2 Sophomores, 1 Freshman

#### ■ Senior tight end Luke Stocker caught 29 passes for 389 yards and five touchdowns as a junior last season. Stocker, a native of Berea, Ky., had a career-high 78 yards receiving in the Vols' overtime victory over Kentucky.



■ The official **pronunciation guide** for the 2010 Volunteers in alphabetical order:

How Do You Say...

# $80^{\frac{\text{Steven Fowles}}{\text{FOLKS}}}$

Outlook/Depth Chart

# 43 Savion Frazier SA-vee-on

1	_	Mike Fromk
ı	)	FRAWM-key

# $46 \, {\textstyle \frac{\text{Channing Fugate}}{\text{FEW-get}}}$

93	Montori Hughes Mon-TORE-ee
	Mon-TORE-ee

70	Ja'Wuan James
<i>/</i> U	Ja'Wuan James Juh-WAHN

83	<b>Denarius Moore</b> Duh-NARE-ee-iss
	Duh-NARE-ee-iss

27	David Ok
<b>Z</b> /	OH-Koo

0	<b>Tauren Poole</b> TAR-in
20	TAR-in

20	Stephaun Raine Ste-FON
29	Ste-FON

56	Nick Revei
20	Ruh-VAZE

75	<b>JerQuari Schofield</b> Jer-KWAR-ee SKOH-field
10	Jer-KWAR-ee SKOH-field

71	Jarrod Shaw
/4	Jur-ROD

	<b>Jacques Smith</b>
<b>フ</b> フ	JOCK-ez





#### **Numerical Roster**

No	. Name	Pos.	No	Name	Pos.	No	Name	Pos.
2	Matt Simms	OB	33	Toney Williams	TB	65	Joseph Ayres	OT
3	Darren Myles Jr.	DB	34	Herman Lathers	I B	67	Caleb Leonard	OG
4	Gerald Jones	WR	35	Robert Nelson	I B	70	la'Wuan James	OT
5	Ted Meline	WR	36	Anthony Anderson	DB	71	Dallas Thomas	OT
6	Denarius Moore	WR	37	Nigel Mitchell-Thornton		73	Chase Phillips	OG.
7	Mandela Shaw	DB	38	C.J. Fleming	DB	74	Jarrod Shaw	OG
8	Tyler Bray	QB	39	Ben Bartholomew	TE	75	JerOuari Schofield	OG
9	Daryl Vereen	LB	39	Grant Jessen	LB	76	Daniel Hood	OT
9	Matt Milton	WR	40	Austin Johnson	LB	77	Cody Pope	C
10	Marsalis Teague	WR	40	Chris Cates	WR	80	Corey Miller	DE
12	Naz Oliver	DB	41	Sam Edgmon	FB	82	Cory Eichholtz	WR
12	Chris Eggert	WR	42	LaMarcus Thompson	LB	83	Zach Rogers	WR
13	Geoff Courtney	WR/H	43	Savion Frazier	LB	84	Chris Walker	DE
15	Janzen Jackson	DB	45	Kevin Cooper	FB	85	T.J. Marrs	DS
15	Mike Fromke	QB	46	Channing Fugate	FB	86	Willie Bohannon	DE
18	Tyler Wolf	DB	46	Charles Karlosky	LB	86	Matt Wegzyn	TE
19	Nick Lamaison	QB	47	Jerod Askew	LB	88	Luke Stocker	TE
21	Nick Jackson	DB	47	Chip Rhome	PK/P	90	Steven Fowlkes	DT
22	Rod Wilks	DB	48	Greg King	LB	90	Ben Lehning	TE
23	Prentiss Waggner	DB	52	Victor Thomas	C	93	Montori Hughes	DT
24	Eric Gordon	DB	53	Jake Storey	LB	94	Minor Bowens	DT
25	Art Evans	DB	55	Jacques Smith	DE	95	Arthur Jeffery	DT
26	Daniel Lincoln	PK	56	Nick Reveiz	LB	96	Chad Cunningham	P/PK
26	Tyler Wills	DB	56	J.R. Carr	DS	98	Rae Sykes	DT
27	David Oku	TB	57	Gerald Williams	DE	99	Ben Martin	DE
27	Nick Branum	DB	58	Marlon Walls	DT			
28	Tauren Poole	ТВ	59	Nick Guess	DS			
29	Stephaun Raines	DB	60	Carson Anderson	OG			
30	Shane Reveiz	LB	63	Kevin Revis	OG			

**■** Junior cornerback Art **Evans started 12 games** for the Vols last season. He contributed at least four tackles in six of those contests.



# ► Alphabetical Roster •

Anthony Anderson	No.	Name	Pos.	Ht.	Wt.	CI.	Ехр	Hometown (Previous School)
Carson Ánderson   O.G   G-2   Z80   So.   Sq.   Florence, Ala, (Florence)							•	
Percol Askew		,						,
Ben Bartholomew   TE								• • • • • • • • • • • • • • • • • • • •
86         Willie Bohannon         DE         6-3         238         So.         1L         Mobile, Ala. (Blount)           94         Minor Bowens         DT         6-3         298         5-5         Sq.         Memphis (Tennessee State)           27         Nick Branum         DB         5-10         180         Fr.         Sq.         Knoxille (Knoxille (Knoxille)           8         Tyler Bray         QB         6-6         210         Fr.         HS         Kingsburg, Calif. (Kingsburg)           56         J.R. Carr         DS         5-10         215         Fr.         Sq.         Lomita, Calif. (South Torrance)           40         Chris Cates         WR         6-0         242         Sr.         2L         Chattanooga (Baylor)           96         Chad Cunningham         P/PK         6-2         210         Sr.         Sq.         Knoxville (Tristian Acad. of Knoxville)           11         Sam Edgmon         FB         5-10         205         Jr.         Sq.         Knoxville (Ghristian Acad. of Knoxville)           12         Chris Eggert         WR         5-10         173         Jr.         L.         Lakedand, Fla. (Evangel Christian)           12         Steven Fowlkes <td>_</td> <td></td> <td></td> <td></td> <td></td> <td></td> <td></td> <td></td>	_							
94 Minor Bowens         DT         6-3         293         Sr.         Sq.         Memphis (Tennessee State)           27 Nick Branum         DB         5-10         180         Fr.         Sq.         Knoxville (Knoxville (Knoxville)           56 JR, Carr         DS         5-10         215         Fr.         HS         Lonita, Calif. (South Torrance)           40 Chris Cates         WR         6-0         124         Sr.         Sq.         Lomita, Calif. (South Torrance)           45 Kevin Cooper         FB         6-0         242         Sr.         2L         Chattanooga (Baylor)           13 Geoff Courtney         WR/H         6-1         180         Sr.         Sq.         Knoxville (Farragut)           41 Sam Edgmon         FB         5-11         237         Jr.         LL         Pulaski (Giles County)           41 Sam Edgmon         FB         5-11         237         Jr.         LL         Pulaski (Giles County)           41 Sam Edgmon         FB         5-11         237         Jr.         LL         Rundself (Farragut)           41 Sam Edgmon         FB         5-11         137         Jr.         SQ.         Knoxville (Christian)           42 Savior Frazier         LB								
27   Nick Branum   DB   5-10   180   Fr.   Sq.   Knoxville (Knoxville Catholic)								
8         Tyler Bray         QB         6-6         210         Fr.         HS         Kingsburg, Calif. (Kingsburg)           56         JR. Carr         DS         5-10         215         Fr.         Sq.         Lomita, Calif. (South Torrance)           40         Chris Cates         WR         6-0         184         So.         Sq.         Knoxville (Parragut)           45         Kevin Cooper         FB         6-0         242         Sr.         SL.         Chattanooga (Baylor)           13         Geoff Courtney         WR/H         6-1         180         Sr.         SL.         Chattanooga (Baylor)           16         Chad Cunningham         P/PK         6-2         210         Sr.         SL.         Chattanooga (Baylor)           11         Sam Edgmon         FB         5-11         237         Jr.         LL         Dawsonville (Baceden)           12         Chris Eggert         WR         5-10         237         Jr.         LR         Knoxville (Univ. of the Cumberlands)           12         Chris Eggert         WR         5-10         233         Jr.         La Kcharles, La (Richarles)           12         Chris Eggert         WR         5-10         273<								
56         J.R. Carr         DS         5-10         215         Fr.         Sq.         Lomita, Calif. (South Torrance)           40         Chris Cates         WR         6-0         184         50.         Sq.         Knoxville (Christian Acad. of Knoxville)           45         Kevin Cooper         FB         6-0         242         Sr.         52.         Lnotattanooga (Baylor)           13         Geoff Courtney         WR/H         6-1         180         Sr.         52.         Knoxville (Farragut)           96         Chad Cunningham         P/PK         6-2         210         Sr.         34.         Dawsonville, Ga. (Dawson County)           11         Sam Edgmon         FB         5-10         205         Jr.         52.         Knoxville (Christian Acad. of Knoxville)           12         Chris Eggert         WR         5-10         205         Jr.         24.         Knoxville (Christian Acad. of Knoxville)           25         Art Evans         DB         6-0         185         Jr.         21.         Lakeland, Fla. (Evangel Christian)           25         Art Evans         DB         6-0         185         Jr.         52.         Nachoxville (Christian Acad. of Knoxville)           26<								· ,
Auto-	_	<u> </u>						
45         Kevin Cooper         FB         6-0         242         Sr.         2 L. Chattanooga (Baylor)           13         Geoff Courtney         WR/H         6-1         180         Sr.         SQ.         Knoxville (Farragut)           96         Chad Cunningham         P/PK         6-2         210         Sr.         3L         Dawsonville, Ga. (Dawson County)           41         Sam Edgmon         FB         5-11         237         Jr.         1L         Pulaski (Giles County)           41         Sam Edgmon         FB         5-10         205         Jr.         SQ.         Knoxville (Univ. of the Cumberlands)           82         Cory Eichholtz         WR         5-10         185         Jr.         2L         Lakeland, Fla. (Evangel Christian)           33         C.J. Fleming         DB         6-10         173         Jr.         Sq.         Richmond, Va. (Highland Springs)           90         Steven Fowlkes         DT         6-5         253         So.         Sq.         Cory Eichnoltz         Cory Eichnolt           43         Savion Frazier         LB         6-0         221         Fr.         Sq.         Knoxville (Christian Acad. of Knoxville)           45         Chaisa<								
13   Geoff Courtney								,
66         Chad Cunningham         P/PK         6-2         210         Sr.         3L         Dawsonville, Ga. (Dawson County)           41         Sam Edgmon         FB         5-11         237         Jr.         L         Pulaski (Giles County)           12         Chris Eggert         WR         5-10         205         Jr.         Sq.         Knoxville (Univ. of the Cumberlands)           12         Chris Eggert         WR         5-8         183         Jr.         L         Knoxville (Bearden)           25         Art Evans         DB         6-0         185         Jr.         2L         Lakeland, Fla. (Evangel Christian)           38         C.J. Fleming         DB         5-10         173         Jr.         Sq.         Richmond, Va. (Highland Springs)           90         Steven Fowlkes         DT         6-5         253         So.         Sq.         College Park, Ga. (Banneker)           43         Savion Frazier         LB         6-0         221         Fr.         KS         Knoxville (Christian Acad. of Knoxville)           46         Channing Fugate         FB         6-2         211         Fr.         Sq.         Knoxville (Christian Acad. of Knoxville)           46 <t< td=""><td></td><td>•</td><td></td><td></td><td></td><td></td><td></td><td>3 . , .</td></t<>		•						3 . , .
Sam Edgmon		•						. 5
12	_							
82         Cory Eichholtz         WR         5-8         183         Jr.         1L         Knoxville (Bearden)           25         Art Evans         DB         6-0         185         Jr.         2L         Lakeland, Fla. (Evangel Christian)           38         C.J. Fleming         DB         5-10         13         Jr.         2L         Lakeland, Fla. (Evangel Christian)           90         Steven Fowlkes         DT         6-5         253         So.         Sq.         College Park, Ga. (Banneker)           43         Savion Frazier         LB         6-0         221         Fr.         Sq.         Knoxville (Christian Acad. of Knoxville)           46         Channing Fugate         FB         6-2         244         Fr.         HS         Jackson. (Nr. (Breathitt County)           24         Eric Gordon         DB         5-10         186         Fr.         Sq.         Knoxville (Christian Acad. of Knoxville)           4         Caricordon         DB         5-10         186         Fr.         Sq.         Knoxville (Christian Acad. of Knoxville)           4         Guess         DS         5-10         186         Fr.         Sq.         Knoxville (Christian Acad. of Knoxville)           4 <td></td> <td>•</td> <td></td> <td></td> <td></td> <td></td> <td></td> <td></td>		•						
25         Art Evans         DB         6-0         185         Jr.         2L         Lakeland, Fla. (Evangel Christian)           38         C.J. Fleming         DB         5-10         173         Jr.         Sq.         Richmond, Va. (Highland Springs)           90         Steven Fowlkes         DT         6-5         253         So.         Sq.         College Park, Ga. (Banneker)           43         Savion Frazier         LB         6-0         221         Sr.         Sl.         Woodbridge, Va. (Gar-Field)           15         Mike Fromke         QB         6-2         211         Fr.         Sq.         Knoxville (Christian Acad. of Knoxville)           46         Channing Fugate         FB         6-2         244         Fr.         HS         Jackson, Ky. (Breathitt County)           46         Channing Fugate         FB         6-2         215         Jr.         Sq.         Knoxville (Catholic)           59         Nick Guess         DS         6-2         215         Jr.         Sq.         Knoxville (Catholic)           93         Montori Hughes         DT         6-4         305         So.         1L         Lake Charles, La. (Barbe)           21         Nick Jackson								
38         C.J. Fleming         DB         5-10         173         Jr.         Sq.         Richmond, Va. (Highland Springs)           90         Steven Fowlkes         DT         6-5         253         So.         Sq.         College Park, Ga. (Banneker)           43         Savion Frazier         LB         6-0         2211         Fr.         Sq.         College Park, Ga. (Banneker)           15         Mike Fromke         QB         6-2         211         Fr.         Sq.         Knoxville (Christian Acad. of Knoxville)           46         Channing Fugate         FB         6-2         214         Fr.         HS         Jackson, Ky, (Breathitt County)           24         Eric Gordon         DB         5-10         186         Fr.         Sq.         Nashville (Hillsboro)           76         Daniel Hood         OT         6-4         275         Fr.         Sq.         Knoxville (Catholic)           93         Montori Hughes         DT         6-4         305         So.         L.         Lake Charles, La. (Barbe)           15         Jaryan James         DT         6-7         313         Fr.         HS         Sq.         Memphis (Central)           19         Mick Jackson <td></td> <td>•</td> <td></td> <td></td> <td></td> <td></td> <td></td> <td></td>		•						
90         Steven Fowlkes         DT         6-5         253         So.         Sq.         College Park, Ga. (Banneker)           43         Savion Frazier         LB         6-0         2211         Sr.         3L         Woodbridge, Va. (Gar-Field)           15         Mike Fromke         QB         6-2         211         Fr.         Sq.         Knoxville (Christian Acad. of Knoxville)           46         Channing Fugate         FB         6-2         244         Fr.         HS         Jackson, Ky. (Breathitt County)           24         Eric Gordon         DB         5-10         186         Fr.         Sq.         Nashville (Hillsboro)           59         Nick Guess         DS         6-2         215         Jr.         Sq.         Knoxville (Catholic)           93         Montori Hughes         DT         6-4         305         So.         L         Murfreesboro (Siegel)           15         Janzen Jackson         DB         6-0         187         So.         Lake Charles, La. (Barbe)           21         Nick Jackson         DB         5-11         199         So.         Sq.         Memphis (Central)           15         Janzen Jackson         DB         5-11								, , ,
43         Savion Frazier         LB         6-0         221         Sr.         3L         Woodbridge, Va. (Gar-Field)           15         Mike Fromke         QB         6-2         211         Fr.         Sq.         Knoxville (Christian Acad. of Knoxville)           46         Channing Fugate         FB         6-2         214         Fr.         Sq.         Knoxville (Christian Acad. of Knoxville)           46         Channing Fugate         FB         6-2         215         Jr.         Sq.         Knoxville (Christian Acad. of Knoxville)           46         Channing Fugate         FB         6-2         215         Jr.         Sq.         Nashville (Hillsboro)           59         Nick Guess         DS         6-2         215         Jr.         Sq.         Knoxville (Cartholic)           93         Montori Hughes         DT         6-4         305         So.         LL         Murresesborro (Siegel)           15         Janzen Jackson         DB         6-0         187         So.         LL         Murresesborro (Siegel)           21         Nick Jackson         DB         5-11         199         So.         Sq.         Memphis (Central)           70         Ja'Wuan James								3 1 3
15         Mike Fromke         QB         6-2         211         Fr.         Sq.         Knoxville (Christian Acad. of Knoxville)           46         Channing Fugate         FB         6-2         244         Fr.         HS         Jackson, Ky. (Breathitt County)           24         Eric Gordon         DB         5-10         186         Fr.         Sq.         Nashville (Hillsboro)           59         Nick Guess         DS         6-2         215         Jr.         Sq.         Knoxville (Farragut)           76         Daniel Hood         OT         6-4         275         Fr.         Sq.         Knoxville (Catholic)           93         Montori Hughes         DT         6-4         305         So.         1L         Murresboro (Siegel)           15         Janzen Jackson         DB         6-0         187         So.         1L         Lake Charles, La. (Barbe)           21         Nick Jackson         DB         5-11         199         So.         Sq.         Murresboro (Siegel)           21         Nick Jackson         DB         5-11         199         So.         Sq.         Sarasota, La (Booker)           21         Nick Jackson         DB         5-11								<b>5</b>
46         Channing Fugate         FB         6-2         244         Fr.         HS         Jackson, Ky. (Breathitt County)           24         Eric Gordon         DB         5-10         186         Fr.         Sq.         Nashville (Hillsboro)           59         Nick Guess         DS         6-2         215         Jr.         Sq.         Knoxville (Hillsboro)           76         Daniel Hood         OT         6-4         275         Fr.         Sq.         Knoxville (Catholic)           93         Montori Hughes         DT         6-4         305         So.         1L         Murfreesboro (Siegel)           15         Janzen Jackson         DB         6-0         187         So.         1L         Lake Charles, La. (Barbe)           21         Nick Jackson         DB         5-11         199         So.         Sq.         Memphis (Central)           70         Jawan James         OT         6-7         313         Fr.         SG.         Memphis (Central)           70         Jawan James         OT         6-7         313         Fr.         SG.         Memphis (Central)           71         Jawan James         OT         6-7         313         Fr.								
24         Eric Gordon         DB         5-10         186         Fr.         Sq.         Nashville (Hillsboro)           59         Nick Guess         DS         6-2         215         Jr.         Sq.         Knoxville (Farragut)           76         Daniel Hood         OT         6-4         275         Fr.         Sq.         Knoxville (Catholic)           93         Montori Hughes         DT         6-4         305         So.         1L         Murfreesboro (Siegel)           15         Janzen Jackson         DB         6-0         187         So.         1L         Lake Charles, La. (Barbe)           21         Nick Jackson         DB         5-11         199         So.         Sq.         Memphis (Central)           70         Ja'Wuan James         OT         6-7         313         Fr.         HS         Suwanee, Ga. (North Gwinnett)           95         Arthur Jeffery         DT         6-3         294         Fr.         Sq.         Sarasota, Fla. (Booker)           95         Arthur Jeffery         DT         6-3         294         Fr.         Sq.         Sarasota, Fla. (Booker)           94         Austin Johnson         LB         6-2         231								
59         Nick Guess         DS         6-2         215         Jr.         Sq.         Knoxville (Farragut)           76         Daniel Hood         OT         6-4         275         Fr.         Sq.         Knoxville (Catholic)           93         Montori Hughes         DT         6-4         305         So.         1L         Murfreesboro (Siegel)           15         Janzen Jackson         DB         6-0         187         So.         1L         Lake Charles, La. (Barbe)           21         Nick Jackson         DB         5-11         199         So.         Sq.         Memphis (Central)           70         Ja'Wuan James         OT         6-7         313         Fr.         Sq.         Sorasota, Fla. (Booker)           39         Grant Jessen         LB         5-11         223         So.         Sq.         Cordova (St. George's)           40         Austin Johnson         LB         6-2         231         Jr.         2L         Hickory, N.C. (Hickory)           4         Gerald Jones         WR         6-0         195         Sr.         3L         Oklahoma City, Okla. (Millwood)           46         Charles Karlosky         LB         6-2         218 <td></td> <td>5 5</td> <td></td> <td></td> <td></td> <td></td> <td></td> <td></td>		5 5						
76         Daniel Hood         OT         6-4         275         Fr.         Sq.         Knoxville (Catholic)           93         Montori Hughes         DT         6-4         305         So.         1L         Murfreesboro (Siegel)           15         Janzen Jackson         DB         6-0         187         So.         1L         Lake Charles, La. (Barbe)           21         Nick Jackson         DB         5-11         199         So.         Sq.         Memphis (Central)           70         Jary Wuan James         OT         6-7         313         Fr.         HS         Suwanee, Ga. (North Gwinnett)           95         Arthur Jeffery         DT         6-3         294         Fr.         Sq.         Sarasota, Fla. (Booker)           39         Grant Jessen         LB         5-11         223         So.         Sq.         Cordova (St. George's)           40         Austin Johnson         LB         6-2         231         Jr.         2L         Hickory, N.C. (Hickory)           4         Gerald Jones         WR         6-0         195         Sr.         3L         Oklahoma City, Okla. (Millwood)           46         Charles Karlosky         LB         6-2	_							
93         Montori Hughes         DT         6-4         305         So.         1L         Murfreesboro (Siegel)           15         Janzen Jackson         DB         6-0         187         So.         1L         Lake Charles, La. (Barbe)           21         Nick Jackson         DB         5-11         199         So.         Sq.         Memphis (Central)           70         Ja'Wuan James         OT         6-7         313         Fr.         HS         Suwanee, Ga. (North Gwinnett)           95         Arthur Jeffery         DT         6-3         294         Fr.         Sq.         Sarasota, Fla. (Booker)           39         Grant Jessen         LB         5-11         223         So.         Sq.         Cordova (St. George's)           40         Austin Johnson         LB         6-2         231         Jr.         2L         Hickory, N.C. (Hickory)           4         Gerald Jones         WR         6-0         195         Sr.         3L         Oklahoma City, Okla. (Millwood)           46         Charles Karlosky         LB         6-2         218         Sr.         Sr.         Cookeville (Tennessee Tech Univ.)           48         Greg King         LB         6-1<								
15         Janzen Jackson         DB         6-0         187         So.         1 L         Lake Charles, La. (Barbe)           21         Nick Jackson         DB         5-11         199         So.         Sq.         Memphis (Central)           70         Ja'Wuan James         OT         6-7         313         Fr.         HS         Suwanee, Ga. (North Gwinnett)           95         Arthur Jeffery         DT         6-3         294         Fr.         Sq.         Sarasota, Fla. (Booker)           95         Arthur Jeffery         DT         6-3         294         Fr.         Sq.         Sarasota, Fla. (Booker)           40         Austin Johnson         LB         6-2         231         Jr.         2L         Hickory, N.C. (Hickory)           4         Gerald Jones         WR         6-0         195         Sr.         3L         Oklahoma City, Okla. (Millwood)           46         Charles Karlosky         LB         6-2         218         Sr.         Sq.         Cookeville (Tennessee Tech Univ.)           48         Greg King         LB         6-1         2222         So.         1L         Memphis (Melrose)           19         Nick Lamaison         QB         6-1 </td <td></td> <td></td> <td></td> <td></td> <td></td> <td></td> <td></td> <td></td>								
21         Nick Jackson         DB         5-11         199         So.         Sq.         Memphis (Central)           70         Ja'Wuan James         OT         6-7         313         Fr.         HS         Suwanee, Ga. (North Gwinnett)           95         Arthur Jeffery         DT         6-3         294         Fr.         Sq.         Sarasota, Fla. (Booker)           39         Grant Jessen         LB         5-11         223         So.         Sq.         Cordova (St. George's)           40         Austin Johnson         LB         6-2         231         Jr.         2L         Hickory, N.C. (Hickory)           4         Gerald Jones         WR         6-0         195         Sr.         3L         Oklahoma City, Okla. (Millwood)           46         Charles Karlosky         LB         6-2         218         Sr.         Sq.         Cookeville (Tennessee Tech Univ.)           48         Greg King         LB         6-1         222         So.         1L         Memphis (Melrose)           19         Nick Lamaison         QB         6-1         214         So.         Tr.         Covina, Calif. (Mt. San Antonio College)           34         Herman Lathers         LB		•						. 5
70         Ja'Wuan James         OT         6-7         313         Fr.         HS         Suwanee, Ga. (North Gwinnett)           95         Arthur Jeffery         DT         6-3         294         Fr.         Sq.         Sarasota, Fla. (Booker)           39         Grant Jessen         LB         5-11         223         So.         Sq.         Cordova (St. George's)           40         Austin Johnson         LB         6-2         231         Jr.         2L         Hickory, N.C. (Hickory)           4         Gerald Jones         WR         6-0         195         Sr.         3L         Oklahoma City, Okla. (Millwood)           46         Charles Karlosky         LB         6-2         218         Sr.         Sq.         Cookeville (Tennessee Tech Univ.)           48         Greg King         LB         6-1         222         So.         1L         Memphis (Melrose)           19         Nick Lamaison         QB         6-1         214         So.         Tr.         Cookeville (Tennessee Tech Univ.)           48         Greg King         LB         6-0         217         So.         1L         Baton Rouse, La. (Scotlandville)           9         Ben Lehning         TE								
95         Arthur Jeffery         DT         6-3         294         Fr.         Sq.         Sarasota, Fla. (Booker)           39         Grant Jessen         LB         5-11         223         So.         Sq.         Cordova (St. George's)           40         Austin Johnson         LB         6-2         231         Jr.         2L         Hickory, N.C. (Hickory)           4         Gerald Jones         WR         6-0         195         Sr.         3L         Oklahoma City, Okla. (Millwood)           46         Charles Karlosky         LB         6-2         218         Sr.         Sq.         Cookeville (Tennessee Tech Univ.)           48         Greg King         LB         6-1         222         So.         1L         Memphis (Melrose)           19         Nick Lamaison         QB         6-1         214         So.         Tr.         Cookeville (Tennessee Tech Univ.)           34         Herman Lathers         LB         6-0         217         So.         1L         Baton Rouge, La. (Scotlandville)           90         Ben Lehning         TE         6-1         236         Jr.         Sq.         Nashville (David Lipscomb)           67         Caleb Leonard         OG								
39         Grant Jessen         LB         5-11         223         So.         Sq.         Cordova (St. George's)           40         Austin Johnson         LB         6-2         231         Jr.         2L         Hickory, N.C. (Hickory)           4         Gerald Jones         WR         6-0         195         Sr.         3L         Oklahoma City, Okla. (Millwood)           46         Charles Karlosky         LB         6-2         218         Sr.         Sq.         Cookeville (Tennessee Tech Univ.)           48         Greg King         LB         6-1         222         So.         1L         Memphis (Melrose)           19         Nick Lamaison         QB         6-1         214         So.         Tr.         Covina, Calif. (Mt. San Antonio College)           34         Herman Lathers         LB         6-0         217         So.         1L         Baton Rouge, La. (Scotlandville)           90         Ben Lehning         TE         6-1         236         Jr.         Sq.         Nashville (David Lipscomb)           67         Caleb Leonard         OG         6-3         265         Fr.         Sq.         Knoxville (Halls)           26         Daniel Lincoln         PK								
40         Austin Johnson         LB         6-2         231         Jr.         2L         Hickory, N.C. (Hickory)           4         Gerald Jones         WR         6-0         195         Sr.         3L         Oklahoma City, Okla. (Millwood)           46         Charles Karlosky         LB         6-2         218         Sr.         Sq.         Cookeville (Tennessee Tech Univ.)           48         Greg King         LB         6-1         222         So.         1L         Memphis (Melrose)           19         Nick Lamaison         QB         6-1         214         So.         Tr.         Covina, Calif. (Mt. San Antonio College)           34         Herman Lathers         LB         6-0         217         So.         1L         Baton Rouge, La. (Scotlandville)           90         Ben Lehning         TE         6-1         236         Jr.         Sq.         Nashville (David Lipscomb)           67         Caleb Leonard         OG         6-3         265         Fr.         Sq.         Nashville (Halls)           26         Daniel Lincoln         PK         6-0         210         Sr.         3L         Corla, Fla. (Forest)           85         T.J. Marrs         DS		•						
4         Gerald Jones         WR         6-0         195         Sr.         3L         Oklahoma City, Okla. (Millwood)           46         Charles Karlosky         LB         6-2         218         Sr.         Sq.         Cookeville (Tennessee Tech Univ.)           48         Greg King         LB         6-1         222         So.         1L         Memphis (Melrose)           19         Nick Lamaison         QB         6-1         214         So.         Tr.         Covina, Calif. (Mt. San Antonio College)           34         Herman Lathers         LB         6-0         217         So.         1L         Baton Rouge, La. (Scotlandville)           90         Ben Lehning         TE         6-1         236         Jr.         Sq.         Nashville (David Lipscomb)           67         Caleb Leonard         OG         6-3         265         Fr.         Sq.         Knoxville (Halls)           26         Daniel Lincoln         PK         6-0         210         Sr.         3L         Ocial, Fla. (Forest)           85         T.J. Marrs         DS         5-10         206         Jr.         Sq.         Bluefield, Va. (Graham)           99         Ben Martin         DE         <								
46         Charles Karlosky         LB         6-2         218         Sr.         Sq.         Cookeville (Tennessee Tech Univ.)           48         Greg King         LB         6-1         222         So.         1L         Memphis (Melrose)           19         Nick Lamaison         QB         6-1         214         So.         Tr.         Covina, Calif. (Mt. San Antonio College)           34         Herman Lathers         LB         6-0         217         So.         1L         Baton Rouge, La. (Scotlandville)           90         Ben Lehning         TE         6-1         236         Jr.         Sq.         Nashville (David Lipscomb)           67         Caleb Leonard         OG         6-3         265         Fr.         Sq.         Nashville (Halls)           26         Daniel Lincoln         PK         6-0         210         Sr.         3L         Ocala, Fla. (Forest)           85         T.J. Marrs         DS         5-10         206         Jr.         Sq.         Bluefield, Va. (Graham)           99         Ben Martin         DE         6-3         251         Sr.         3L         Cincinnati, Ohio (La Salle)           5         Ted Meline         WR         6-2								
48         Greg King         LB         6-1         222         So.         1L         Memphis (Melrose)           19         Nick Lamaison         QB         6-1         214         So.         Tr.         Covina, Calif. (Mt. San Antonio College)           34         Herman Lathers         LB         6-0         217         So.         1L         Baton Rouge, La. (Scotlandville)           90         Ben Lehning         TE         6-1         236         Jr.         Sq.         Nashville (David Lipscomb)           67         Caleb Leonard         OG         6-3         265         Fr.         Sq.         Knoxville (Halls)           26         Daniel Lincoln         PK         6-0         210         Sr.         3L         Ocala, Fla. (Forest)           85         T.J. Marrs         DS         5-10         206         Jr.         Sq.         Bluefield, Va. (Graham)           99         Ben Martin         DE         6-3         251         Sr.         3L         Cincinnati, Ohio (La Salle)           5         Ted Meline         WR         6-2         183         Fr.         HS         Miami, Fla. (North Miami Senior)           80         Corey Miller         DE         6-3	_							
19         Nick Lamaison         QB         6-1         214         So.         Tr.         Covina, Calif. (Mt. San Antonio College)           34         Herman Lathers         LB         6-0         217         So.         1L         Baton Rouge, La. (Scotlandville)           90         Ben Lehning         TE         6-1         236         Jr.         Sq.         Nashville (David Lipscomb)           67         Caleb Leonard         OG         6-3         265         Fr.         Sq.         Knoxville (Halls)           26         Daniel Lincoln         PK         6-0         210         Sr.         3L         Ocala, Fla. (Forest)           85         T.J. Marrs         DS         5-10         206         Jr.         Sq.         Bluefield, Va. (Graham)           99         Ben Martin         DE         6-3         251         Sr.         3L         Cincinnati, Ohio (La Salle)           5         Ted Meline         WR         6-2         183         Fr.         HS         Miami, Fla. (North Miami Senior)           80         Corey Miller         DE         6-3         255         Fr.         HS         Mulli, (Mascoutah, III. (Mascoutah)           37         Nigel Mitchell-Thornton         <		•						
34         Herman Lathers         LB         6-0         217         So.         1L         Baton Rouge, La. (Scotlandville)           90         Ben Lehning         TE         6-1         236         Jr.         Sq.         Nashville (David Lipscomb)           67         Caleb Leonard         OG         6-3         265         Fr.         Sq.         Knoxville (Halls)           26         Daniel Lincoln         PK         6-0         210         Sr.         3L         Ocala, Fla. (Forest)           85         T.J. Marrs         DS         5-10         206         Jr.         Sq.         Bluefield, Va. (Graham)           99         Ben Martin         DE         6-3         251         Sr.         3L         Cincinnati, Ohio (La Salle)           5         Ted Meline         WR         6-2         183         Fr.         HS         Miami, Fla. (North Miami Senior)           80         Corey Miller         DE         6-3         255         Fr.         HS         Miami, Fla. (North Miami Senior)           9         Matt Milton         WR         6-5         220         Fr.         HS         Mascoutah, Ill. (Mascoutah)           37         Nigel Mitchell-Thornton         LB         <		5 5						•
90         Ben Lehning         TE         6-1         236         Jr.         Sq.         Nashville (David Lipscomb)           67         Caleb Leonard         OG         6-3         265         Fr.         Sq.         Knoxville (Halls)           26         Daniel Lincoln         PK         6-0         210         Sr.         3L         Ocala, Fla. (Forest)           85         T.J. Marrs         DS         5-10         206         Jr.         Sq.         Bluefield, Va. (Graham)           99         Ben Martin         DE         6-3         251         Sr.         3L         Cincinnati, Ohio (La Salle)           5         Ted Meline         WR         6-2         183         Fr.         HS         Miami, Fla. (North Miami Senior)           80         Corey Miller         DE         6-3         255         Fr.         HS         Wellford, S.C. (Byrnes)           9         Matt Milton         WR         6-5         220         Fr.         HS         Mascoutah, Ill. (Mascoutah)           37         Nigel Mitchell-Thornton         LB         6-0         230         So.         1L         Stone Mountain, Ga. (Stephenson)           4         Denarius Moore         WR         6-1 <td></td> <td></td> <td>-</td> <td></td> <td></td> <td></td> <td></td> <td>, ,</td>			-					, ,
67         Caleb Leonard         OG         6-3         265         Fr.         Sq.         Knoxville (Halls)           26         Daniel Lincoln         PK         6-0         210         Sr.         3L         Ocala, Fla. (Forest)           85         T.J. Marrs         DS         5-10         206         Jr.         Sq.         Bluefield, Va. (Graham)           99         Ben Martin         DE         6-3         251         Sr.         3L         Cincinnati, Ohio (La Salle)           5         Ted Meline         WR         6-2         183         Fr.         HS         Miami, Fla. (North Miami Senior)           80         Corey Miller         DE         6-3         255         Fr.         HS         Wellford, S.C. (Byrnes)           9         Matt Milton         WR         6-5         220         Fr.         HS         Mascoutah, Ill. (Mascoutah)           37         Nigel Mitchell-Thornton         LB         6-0         230         So.         1L         Stone Mountain, Ga. (Stephenson)           6         Denarius Moore         WR         6-1         194         Sr.         3L         Tatum, Texas (Tatum)           3         Darren Myles Jr.         DB         6-1	90							
26         Daniel Lincoln         PK         6-0         210         Sr.         3L         Ocala, Fla. (Forest)           85         T.J. Marrs         DS         5-10         206         Jr.         Sq.         Bluefield, Va. (Graham)           99         Ben Martin         DE         6-3         251         Sr.         3L         Cincinnati, Ohio (La Salle)           5         Ted Meline         WR         6-2         183         Fr.         HS         Miami, Fla. (North Miami Senior)           80         Corey Miller         DE         6-3         255         Fr.         HS         Wellford, S.C. (Byrnes)           9         Matt Milton         WR         6-5         220         Fr.         HS         Mascoutah, Ill. (Mascoutah)           37         Nigel Mitchell-Thornton         LB         6-0         230         So.         1L         Stone Mountain, Ga. (Stephenson)           6         Denarius Moore         WR         6-1         194         Sr.         3L         Tatum, Texas (Tatum)           3         Darren Myles Jr.         DB         6-1         190         So.         1L         Atlanta, Ga. (Carver)           35         Robert Nelson         LB         5-11 <td>67</td> <td></td> <td></td> <td></td> <td></td> <td></td> <td></td> <td></td>	67							
85         T.J. Marrs         DS         5-10         206         Jr.         Sq.         Bluefield, Va. (Graham)           99         Ben Martin         DE         6-3         251         Sr.         3L         Cincinnati, Ohio (La Salle)           5         Ted Meline         WR         6-2         183         Fr.         HS         Miami, Fla. (North Miami Senior)           80         Corey Miller         DE         6-3         255         Fr.         HS         Wellford, S.C. (Byrnes)           9         Matt Milton         WR         6-5         220         Fr.         HS         Mascoutah, Ill. (Mascoutah)           37         Nigel Mitchell-Thornton         LB         6-0         230         So.         1L         Stone Mountain, Ga. (Stephenson)           6         Denarius Moore         WR         6-1         194         Sr.         3L         Tatum, Texas (Tatum)           3         Darren Myles Jr.         DB         6-1         190         So.         1L         Atlanta, Ga. (Carver)           35         Robert Nelson         LB         5-11         200         Fr.         Sq.         Stone Mountain, Ga. (Stone Mountain)           27         David Oku         TB								* *
99         Ben Martin         DE         6-3         251         Sr.         3L         Cincinnati, Ohio (La Salle)           5         Ted Meline         WR         6-2         183         Fr.         HS         Miami, Fla. (North Miami Senior)           80         Corey Miller         DE         6-3         255         Fr.         HS         Wellford, S.C. (Byrnes)           9         Matt Milton         WR         6-5         220         Fr.         HS         Mascoutah, Ill. (Mascoutah)           37         Nigel Mitchell-Thornton         LB         6-0         230         So.         1L         Stone Mountain, Ga. (Stephenson)           6         Denarius Moore         WR         6-1         194         Sr.         3L         Tatum, Texas (Tatum)           3         Darren Myles Jr.         DB         6-1         190         So.         1L         Atlanta, Ga. (Carver)           35         Robert Nelson         LB         5-11         200         Fr.         Sq.         Stone Mountain, Ga. (Stone Mountain)           27         David Oku         TB         5-10         195         So.         1L         Midwest City, Okla. (Carl Albert)           12         Naz Oliver         DB <td></td> <td></td> <td>DS</td> <td>5-10</td> <td>206</td> <td></td> <td></td> <td></td>			DS	5-10	206			
5         Ted Meline         WR         6-2         183         Fr.         HS         Miami, Fla. (North Miami Senior)           80         Corey Miller         DE         6-3         255         Fr.         HS         Wellford, S.C. (Byrnes)           9         Matt Milton         WR         6-5         220         Fr.         HS         Mascoutah, Ill. (Mascoutah)           37         Nigel Mitchell-Thornton         LB         6-0         230         So.         1 L         Stone Mountain, Ga. (Stephenson)           6         Denarius Moore         WR         6-1         194         Sr.         3 L         Tatum, Texas (Tatum)           3         Darren Myles Jr.         DB         6-1         190         So.         1 L         Atlanta, Ga. (Carver)           35         Robert Nelson         LB         5-11         200         Fr.         Sq.         Stone Mountain, Ga. (Stone Mountain)           27         David Oku         TB         5-10         195         So.         1 L         Midwest City, Okla. (Carl Albert)           12         Naz Oliver         DB         5-11         183         Fr.         Sq.         Jersey City, NJ. (Saint Peter's Prep)           73         Chase Phillips <td></td> <td></td> <td></td> <td></td> <td></td> <td></td> <td></td> <td></td>								
80         Corey Miller         DE         6-3         255         Fr.         HS         Wellford, S.C. (Byrnes)           9         Matt Milton         WR         6-5         220         Fr.         HS         Mascoutah, Ill. (Mascoutah)           37         Nigel Mitchell-Thornton         LB         6-0         230         So.         1L         Stone Mountain, Ga. (Stephenson)           6         Denarius Moore         WR         6-1         194         Sr.         3L         Tatum, Texas (Tatum)           3         Darren Myles Jr.         DB         6-1         190         So.         1L         Atlanta, Ga. (Carver)           35         Robert Nelson         LB         5-11         200         Fr.         Sq.         Stone Mountain, Ga. (Stone Mountain)           27         David Oku         TB         5-10         195         So.         1L         Midwest City, Okla. (Carl Albert)           12         Naz Oliver         DB         5-11         183         Fr.         Sq.         Jersey City, NJ. (Saint Peter's Prep)           73         Chase Phillips         OG         6-3         275         Fr.         Sq.         Knoxville (South Doyle)	5	Ted Meline		6-2	183			
9         Matt Milton         WR         6-5         220         Fr.         HS         Mascoutah, Ill. (Mascoutah)           37         Nigel Mitchell-Thornton         LB         6-0         230         So.         1L         Stone Mountain, Ga. (Stephenson)           6         Denarius Moore         WR         6-1         194         Sr.         3L         Tatum, Texas (Tatum)           3         Darren Myles Jr.         DB         6-1         190         So.         1L         Atlanta, Ga. (Carver)           35         Robert Nelson         LB         5-11         200         Fr.         Sq.         Stone Mountain, Ga. (Stone Mountain)           27         David Oku         TB         5-10         195         So.         1L         Midwest City, Okla. (Carl Albert)           12         Naz Oliver         DB         5-11         183         Fr.         Sq.         Jersey City, NJ. (Saint Peter's Prep)           73         Chase Phillips         OG         6-3         275         Fr.         Sq.         Knoxville (South Doyle)		Corey Miller	DE		255	Fr.		
37         Nigel Mitchell-Thornton         LB         6-0         230         So.         1L         Stone Mountain, Ga. (Stephenson)           6         Denarius Moore         WR         6-1         194         Sr.         3L         Tatum, Texas (Tatum)           3         Darren Myles Jr.         DB         6-1         190         So.         1L         Atlanta, Ga. (Carver)           35         Robert Nelson         LB         5-11         200         Fr.         Sq.         Stone Mountain, Ga. (Stone Mountain)           27         David Oku         TB         5-10         195         So.         1L         Midwest City, Okla. (Carl Albert)           12         Naz Oliver         DB         5-11         183         Fr.         Sq.         Jersey City, NJ. (Saint Peter's Prep)           73         Chase Phillips         OG         6-3         275         Fr.         Sq.         Knoxville (South Doyle)	9	•	WR	6-5	220	Fr.	HS	
3         Darren Myles Jr.         DB         6-1         190         So.         1L         Atlanta, Ga. (Carver)           35         Robert Nelson         LB         5-11         200         Fr.         Sq.         Stone Mountain, Ga. (Stone Mountain)           27         David Oku         TB         5-10         195         So.         1L         Midwest City, Okla. (Carl Albert)           12         Naz Oliver         DB         5-11         183         Fr.         Sq.         Jersey City, NJ. (Saint Peter's Prep)           73         Chase Phillips         OG         6-3         275         Fr.         Sq.         Knoxville (South Doyle)	37	Nigel Mitchell-Thornton	LB	6-0	230	So.	1L	
3         Darren Myles Jr.         DB         6-1         190         So.         1L         Atlanta, Ga. (Carver)           35         Robert Nelson         LB         5-11         200         Fr.         Sq.         Stone Mountain, Ga. (Stone Mountain)           27         David Oku         TB         5-10         195         So.         1L         Midwest City, Okla. (Carl Albert)           12         Naz Oliver         DB         5-11         183         Fr.         Sq.         Jersey City, NJ. (Saint Peter's Prep)           73         Chase Phillips         OG         6-3         275         Fr.         Sq.         Knoxville (South Doyle)	6	Denarius Moore	WR	6-1	194	Sr.	3L	Tatum, Texas (Tatum)
27David OkuTB5-10195So.1LMidwest City, Okla. (Carl Albert)12Naz OliverDB5-11183Fr.Sq.Jersey City, NJ. (Saint Peter's Prep)73Chase PhillipsOG6-3275Fr.Sq.Knoxville (South Doyle)	3	Darren Myles Jr.	DB	6-1	190	So.	1L	Atlanta, Ga. (Carver)
27David OkuTB5-10195So.1LMidwest City, Okla. (Carl Albert)12Naz OliverDB5-11183Fr.Sq.Jersey City, NJ. (Saint Peter's Prep)73Chase PhillipsOG6-3275Fr.Sq.Knoxville (South Doyle)	35		LB	5-11	200	Fr.	Sq.	
12 Naz Oliver DB 5-11 183 Fr. Sq. Jersey City, NJ. (Saint Peter's Prep) 73 Chase Phillips OG 6-3 275 Fr. Sq. Knoxville (South Doyle)								
73 Chase Phillips OG 6-3 275 Fr. Sq. Knoxville (South Doyle)								
		•						, ,
77 Cody Pope C 6-6 290 Jr. Sq. Julian, Calif. (Cathedral Catholic)								
29 Stephaun Raines DB 5-10 182 Jr. 1L Dalton, Ga. (Coffeyville [Kan.] CC)	29	, ,	DB	5-10	182	Jr.		

# **4 2010 Rosters**



#### **Incoming Scholarship Roster**

Name	Position	Ht.	Wt.	Hometown (High School/Previous School)
Brent Brewer	ATH	6-2	205	Tyrone, Ga. (Sandy Creek HS)
John Brown	DL	6-2	285	Lakeland, Fla. (Northeast Mississippi CC)
Dave Clark	DB	6-2	190	Baton Rouge, La. (Independence [Kan.] CC)
Greg Clark	DL	6-3	300	Warner Robins, Ga. (Northside HS)
Raiques Crump	LB	6-2	215	Birmingham, Ala. (Minor HS)
Matt Darr	Р	6-2	215	Bakersfield, Calif. (Frontier HS)
Marcques Dixon	ATH	5-10	195	Decatur, Ga. (Southwest DeKalb HS)
Zach Fulton	OL	6-5	315	Homewood, III. (Homewood-Flossmoor HS)
Darin Gooch	C	6-2	305	Reno, Nev. (Butte Junior College)
Justin Hunter	WR	6-4	183	Virginia Beach, Va. (Ocean Lakes HS)
Martaze Jackson	LB	6-2	225	Demopolis, Ala. (Demopolis HS)
Eddrick Lofton	DB	6-0	200	Irving, Texas (Nimitz HS)
Nash Nance	QB	6-3	215	Calhoun, Ga. (Calhoun)
Rajion Neal	RB	5-11	215	Tyrone, Ga. (Sandy Creek HS)
Marques Pair	OL	6-6	275	Sumter, S.C. (Sumter HS)
Michael Palardy	PK/P	6-0	170	Coral Springs, Fla. (St. Thomas Aquinas HS)
John Propst	LB	6-1	220	Hoover, Ala. (Hoover)
Mychal Rivera	TE	6-4	240	Valencia, Calif. (College of the Canyons)
Da'Rick Rogers	WR	6-3	215	Calhoun, Ga. (Calhoun HS)
Dontavis Sapp	DB	6-3	205	Valdosta, Ga. (Valdosta HS)
James Stone	OL	6-4	295	Nashville (Maplewood HS)



### Coaching Staff



**Derek Dooley Head Coach** 



Offensive Coordinator **Running Backs** 



Justin Wilcox **Defensive Coordinator** 



**Charlie Baggett** Assistant Head Coach Wide Receivers



**Hary Hiestand** Offensive Line



**Darin Hinshaw Ouarterbacks** 



Terry Joseph **Defensive Backs** Recruiting Coordinator



Eric Russell Special Teams Coord. **Tight Ends** 



**Chuck Smith** Defensive Line



**Lance Thompson** Linebackers



Bennie Wylie Strength Coach



#### **Returning Lettermen/Starters**

#### Lettermen Returning/Lost

#### **Lettermen Returning (40)**

#### ■ Offense (14)

**Tight Ends**Ben Bartholomew\*\*
Luke Stocker\*\*\*

**Centers** Victor Thomas\* **Tailbacks** David Oku\* Tauren Poole\*\*

Tackles Wide Receivers

Tackles Cory Eichholtz\*

Dallas Thomas\* Gerald Jones\*\*\*

Cory Eichholtz\* Fullbacks
Gerald Jones\*\*\* Kevin Cooper\*\*
Denarius Moore\*\*\* Sam Edgmon\*

Guards
Jarrod Shaw\*\*

Zach Rogers\* Marsalis Teague\*

#### ■ Defense (24)

Ends
Willie Bohannon\*
Ben Martin\*\*\*
Chris Walker\*\*\*
Gerald Williams\*\*

**Tackles** Montori Hughes\* Marlon Walls\* Linebackers
Savion Frazier\*\*\*
^Austin Johnson\*\*

Greg King\* Herman Lathers\* Nigel Mitchell-Thornton\* Nick Reveiz\*\*\*

Shane Reveiz\*

Jake Storey\*

LaMarcus Thompson\*\*\*

Daryl Vereen\*\*

#### Defensive Backs

Anthony Anderson\* Art Evans\*\* Janzen Jackson\* Darren Myles, Jr.\* Stephaun Raines\* Prentiss Waggner\* ^Rod Wilks\* Tyler Wolf\*

#### ■ Specialists (2)

Placekicker
Daniel Lincoln\*\*\*

Chad Cunningham\*\*\*

Janiei Lincoln\*\*\*\* Chad Cunningnam\*\*\*

^ In 2009, Johnson lettered as a fullback and Wilks lettered as a wide receiver

**Punter** 

#### Lettermen Lost (25)

#### Offense (16)

OG William Brimfield\*, TB Bryce Brown\*, TE Jeff Cottam\*\*\*\*, QB Jonathan Crompton\*\*\*\*, OT Aaron Douglas\*, WR Quinton Hancock\*\*\*, TB Montario Hardesty\*\*\*\*, WR Steven Hensley\* (Service), OG Jacaques McClendon\*\*\*\*, C Josh McNeil\*\*\*\* (Service), OG Vladmir Richard\*\*\*, WR Austin Rogers\*\*\*\* (Service), OT Chris Scott\*\*\*\*, QB Nick Stephens\*, C Cody Sullins\*\*\*, OG Cory Sullins\*\*

#### Defense (7)

DB Eric Berry\*\*\*, DE Wes Brown\*\*\*\*, DB Derrick Furlow\*, DB Marsalous Johnson\*\*\*\*, LB Rico McCoy\*\*\*\*, DB Dennis Rogan\*\*\*, DT Dan Williams\*\*\*

#### Specialists (2)

H Bram Cannon\*\*, DS Morgan Cox\*\*\*

#### **Starters Returning/Lost**

#### **Starters Returning (12)**

#### ■ Offense (4)

TE Luke Stocker (Sr., 6-6, 253)

WR Gerald Jones (Sr., 6-0, 195)

WR Denarius Moore (Sr., 6-1, 194)

FB Kevin Cooper (Sr., 6-0, 242),

#### ■ Defense (6)

DE Ben Martin (Sr., 6-3, 251)

DE Chris Walker (Sr., 6-3, 245)

LB LaMarcus Thompson (Sr., 6-1, 228)

LB Nick Reveiz (Sr., 5-10, 224)

CB Art Evans (Jr., 6-0, 185)

S Janzen Jackson (Soph., 6-0, 187)

#### ■ Specialists (2)

PK Daniel Lincoln (Sr., 6-0, 210)

P Chad Cunningham (Sr., 6-2, 210)

#### Starters Lost (12)

#### ■ Offense (7)

OT Chris Scott (Sr., 6-5, 330),

OG Cory Sullins (Sr., 6-1, 270)

C Cody Sullins (Sr., 6-1, 260)

RG Jacques McClendon (Sr., 6-3, 324)

RT Aaron Douglas (Soph., 6-6, 287)

QB Jonathan Crompton (Sr., 6-4, 228)

TB Montario Hardesty (Sr., 6-0, 215)

#### ■ Defense (5)

DT Wes Brown (Sr., 6-4, 257)

DT Dan Williams (Sr., 6-3, 327)

LB Rico McCoy (Sr., 6-1, 220)

CB Dennis Rogan (Jr., 5-10, 178)

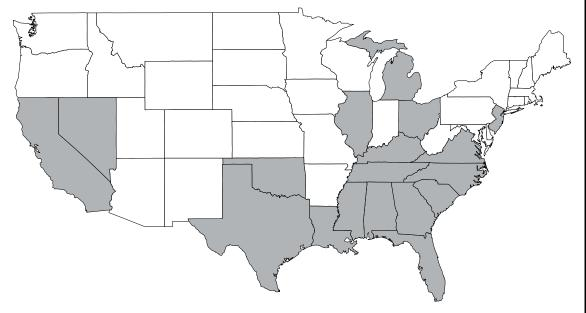
S Eric Berry (Jr., 5-11, 203)

■ Specialists (0)



■ Because of injuries at the linebacker position, Herman Lathers started the final five games last season. He finished with 52 total tackles and 2.5 sacks on his way to earning Freshman All-SEC honors.

### Where on Earth? The Vols represent 18 states



#### Alabama (5)

Birmingham – Raiques Crump Demopolis – Martaze Jackson Florence – Carson Anderson Hoover – John Propst Mobile – Willie Bohannon

#### California (6)

Bakersfield – Matt Darr Covina – Nick Lamaison Julian – Cody Pope Kingsburg – Tyler Bray Lomita – J.R. Carr Valencia – Mychal Rivera

#### Florida (8)

Coral Springs – Michael Palardy Lakeland – John Brown, Art Evans Lauderdale Lakes – Gerald Williams Miami – Ted Meline Ocala – Daniel Lincoln Sarasota – Arthur Jeffery Titusville – Jake Storey

#### Georgia (17)

Alpharetta – Toney Williams
Atlanta – Darren Myles Jr.
Calhoun – Nash Nance, Da'Rick Rogers
College Park – Steven Fowlkes
Dalton – Stephaun Raines
Dawsonville – Chad Cunningham
Decatur – Marcques Dixon
Lithonia – LaMarcus Thompson
Stone Mountain – Nigel MitchellThornton, Robert Nelson

**Suwanee** – Ja'Wuan James **Toccoa** – Tauren Poole

**Tyrone** – Brent Brewer, Rajion Neal **Valdosta** – Dontavis Sapp

Warner Robins – Greg Clark

#### Illinois (2)

Homewood – Zach Fulton Mascoutah – Matt Milton

#### Kentucky (2)

**Berea** – Luke Stocker **Jackson** – Channing Fugate

#### Louisiana (6)

Baton Rouge – Dave Clark, Herman Lathers, Dallas Thomas Clinton – Prentiss Waggner Lafayette – Jarrod Shaw Lake Charles – Janzen Jackson

#### Michigan (1)

Northville – Matt Wegzyn

#### Mississippi (2)

**Olive Branch** – Marlon Walls, Victor Thomas

#### Nevada (1)

Reno – Darin Gooch

# New Jersey (2) Franklin Lakes – Matt

Franklin Lakes – Matt Simms Jersey City – Naz Oliver

#### North Carolina (2)

**Charlotte** – Daryl Vereen **Hickory** – Austin Johnson

#### Ohio (1)

Cincinnati – Ben Martin

#### Oklahoma (2)

**Midwest City** – David Oku **Oklahoma City** – Gerald Jones

#### South Carolina (3)

Aiken – JerQuari Schofield Sumter – Marques Pair Wellford – Corey Miller

#### Tennessee (37)

Alcoa – Rae Sykes

**Chattanooga** – Kevin Cooper **Christiana** – Chip Rhome

**Cookeville** – Charles Karlosky, Tyler Wolf

Cordova – Grant Jessen

**Evensville** – Kevin Revis

Farragut – Nick Reveiz, Shane Reveiz Knoxville – Anthony Anderson, Joseph Ayers, Nick Branum, Chris Cates, Geoff Courtney, Chris Eggert, Cory Eichholtz, Mike Fromke, Nick Guess,

# Daniel Hood, Caleb Leonard, Chase Phillips

**Memphis** – Minor Bowens, Nick Jackson, Greg King, Mandela Shaw, Chris Walker

**Murfreesboro** – Montori Hughes **Nashville** – Ben Bartholomew, Eric Gordon, Ben Lehning, Zach Rogers, James Stone

Ooltewah – Jacques Smith Paris – Marsalis Teague Pulaski – Sam Edgmon Russellville – Tyler Wills Smyrna – Rod Wilks

#### Texas (2)

Lettermen/Geograp

Irving – Eddrick Lofton
Tatum – Denarius Moore

#### Virginia (5)

Bluefield – T.J. Marrs
Chesapeake – Jerod Askew
Richmond – C.J. Fleming
Virginia Beach – Justin Hunter
Woodbridge – Savion Frazier

#### By the Numbers

**18** Sta

States that current Vols on the roster call home.

7

States that serve as home for at least five Volunteers: Alabama, California, Florida, Georgia, Louisiana, Tennessee and Virginia.

37

Members of the team from the state of Tennessee, including 12 from Knoxville.

10

Home cities of at least two Vols: Lakeland, Fla.; Calhoun, Ga.; Stone Mountain, Ga.; Baton Rouge, La.; Olive Branch, Miss.; Cookeville; Farragut; Knoxville; Memphis; Nashville.

#### State by State Breakdown

No. State

37 Tennessee

- **17** Georgia
- 8 Florida
- 6 Louisiana: California
- 5 Alabama; Virginia

- 3 South Carolina
- 2 Illinois; Kentucky; MIssissippi; New Jersey; North Carolina; Oklahoma;
- 1 Michigan; Nevada; Ohio















#### **UT** Martin

#### Sept. 4 Knoxville

Name: Univ. of Tennessee Martin Location: Martin, Tenn. Founded/Enrollment: 1900/7,200 Nickname: Skyhawks Colors: Navy Blue, Orange, and White Stadium: Hardy M. Graham Stadium (8,000) Conference: Ohio Valley Head Coach: Jason Simpson (5th season) Career Record/at UTM: 27-20/Same Series: First meeting Last Meeting: N/A

2009 Overall Record: 5-6 2009 Conf. Record/Finish: 4-4/3rd Bowl/Final Rank: None Lettermen Ret./Lost: 45/20 Starters Ret./Lost: 14/14

Media Contact: Joe Lofaro Email: jlofaro@utm.edu Office Phone: (731) 881-7632 Web site: utmsports.com

#### ■ 2010 Schedule

Sept. 4	at iennessee
Sept. 11	at Southeastern Louisiana
Sept. 18	Eastern Illinois
Sept. 25	at Murray State
Oct. 9	Jacksonville State
Oct. 16	Eastern Kentucky
Oct. 21	Lambuth
Oct. 30	at Southeast Missouri State
Nov. 6	at Austin Peay
Nov. 13	Tennessee State

#### Oregon

#### Sept. 11 Knoxville

Name: University of Oregon
Location: Eugene, Ore.
Founded/Enrollment: 1876/22,900
Nickname: Ducks
Colors: Green and Yellow
Stadium: Autzen Stadium (54,000)
Conference: Pac-10
Head Coach: Chip Kelly (2nd season)
Career Record/at UO: 10-3/Same
Series: First meeting
Last Meeting: N/A

2009 Overall Record: 10-3 2009 Conf. Record/Finish: 8-1/1st Bowl/Final Rank: Rose/AP-11, Coaches-11 Lettermen Ret./Lost: 46/19 Starters Ret./Lost: 17/5

Media Contact: Dave Williford Email: diw@uoregon.edu Office Phone: 541-346-2251 Web site: www.goducks.com

#### ■ 2010 Schedule

Sept. 4	New Mexico
Sept. 11	at Tennessee
Sept. 18	Portland State
Sept. 25	at Arizona State
Oct. 2	Stanford
Oct. 9	at Washington State
Oct. 21	UCLA
Oct. 30	at Southern California
Nov. 6	Washington
Nov. 13	at California
Nov. 26	Arizona
Dec. 4	at Oregon State

#### Florida

#### Sept. 18 Knoxville

Name: University of Florida Location: Gainesville, Fla. Founded/Enrollment: 1853/51,913 Nickname: Gators Colors: Orange and Blue Stadium: Ben Hill Griffin Stadium (88,548) Conference: Southeastern Head Coach: Urban Meyer (6th season) Career Record/at UF: 96-18/57-10 Series: 20-19 UF Last Meeting: L. 13-23, 9/19/09

2009 Overall Record: 13-1 2009 Conf. Record/Finish: 8-0/1st East Bowl/Final Rank: Sugar/AP-3, Coaches-3 Lettermen Ret./Lost: 42/26 Starters Ret./Lost: 11/11

Media Contact: Steve McClain Email: stevem@gators.uaa.ufl.edu Office Phone: 352-375-4683 Web site: www.gatorzone.com

#### ■ 2010 Schedule

Sept. 4	Miami (Ohio)
Sept. 11	South Florida
Sept. 18	at Tennessee
Sept. 25	Kentucky
Oct. 2	at Alabama
Oct. 9	LSU
Oct. 16	Mississippi State
Oct. 30	at Georgia
Nov. 6	at Vanderbilt
Nov. 13	South Carolina
Nov. 20	Appalachian State
Nov. 27	at Florida State

#### UAB

#### Sept. 25 Knoxville

Name: Univ. of Alabama at Birmingham Location: Birmingham, Ala.
Founded/Enrollment: 1969/16,246
Nickname: Blazers
Colors: Forest Green and Old Gold
Stadium: Legion Field (72,000)
Conference: Conference USA
Head Coach: Neil Callaway (4th season)
Career Record/at UAB: 11-25/Same
Series: 3-0 UT
Last Meeting: W, 35-3, 9/13/08

2009 Overall Record: 5-7 2009 Conf. Record/Finish: 4-4/t-4th East Bowl/Final Rank: None Lettermen Ret./Lost: 54/18 Starters Ret./Lost: 20/5

Media Contact: Norm Reilly Email: nreilly@uab.edu Office Phone: 205-934-0722 Web site: www.uabsports.com

#### ■ 2010 Schedule

Sept. 4	Fiorida Atlantic
Sept. 11	at Southern Methodist
Sept. 18	Troy
Sept. 25	at Tennessee
Oct. 6	at Central Florida
Oct. 16	UTEP
Oct. 23	at Mississippi State
Oct. 30	at Southern Miss.
Nov. 6	Marshall
Nov. 11	East Carolina
Nov. 20	Memphis
Nov. 27	at Rice
	Sept. 11 Sept. 18 Sept. 25 Oct. 6 Oct. 16 Oct. 23 Oct. 30 Nov. 6 Nov. 11 Nov. 20

#### LSU

#### Oct. 2 Baton Rouge, La.

Name: Louisiana State University Location: Baton Rouge, La. Founded/Enrollment: 1860/25,896 Nickname: Tigers Colors: Purple and Gold Stadium: Tiger Stadium (92,400) Conference: Southeastern Head coach: Les Miles (6th season) Career Record/at LSU: 79-36/51-15 Series: 20-7-3 UT

2009 Overall Record: 9-4 2009 Conf. Record/Finish: 5-3/2nd West Bowl/Final Rank: Capital One/AP-17, Coaches-17

Last Meeting: L, 14-21, 12/1/07

**Lettermen Ret./Lost:** 42/19 **Starters Ret./Lost:** 12/12

Media Contact: Michael Bonnette Email: mbonnet@lsu.edu Office Phone: 225-578-8226 Web site: www.lsusports.net

#### ■ 2010 Schedule

_ <b>       _</b>		
Sept. 4	North Carolina (at Atlanta)	
Sept. 11	at Vanderbilt	
Sept. 18	Mississippi State	
Sept. 25	West Virginia	
Oct. 2	Tennessee	
Oct. 9	at Florida	
Oct. 16	McNeese State	
Oct. 23	at Auburn	
Nov. 6	Alabama	
Nov. 13	Louisiana-Monroe	
Nov. 20	Mississippi	
Nov. 27	at Arkansas	

#### Georgia

#### Oct. 9 Athens, Ga.

Name: University of Georgia Location: Athens, Ga. Founded/Enrollment: 1785/34,180 Nickname: Bulldogs Colors: Red and Black Stadium: Sanford Stadium (92,746) Conference: Southeastern Head coach: Mark Richt (10th season) Career Record/at UGA: 90-27/Same Series: 21-16-2 UT Last Meeting: W, 45-19, 10/9/09

2009 Overall Record: 8-5 2009 Conf. Record/Finish: 4-4/t-2nd East Bowl/Final Rank: Independence/NR Lettermen Ret./Lost: 49/25 Starters Ret./Lost: 17/7

Media Contact: Claude Felton Email: cfelton@sports.uga.edu Office Phone: 706-542-1621 Web site: www.georgiadogs.com

#### ■ 2010 Schedule

Sept. 4	Louisiana-Lafayett
Sept. 11	at South Carolina
Sept. 18	Arkansas
Sept. 25	at Mississippi State
Oct. 2	at Colorado
Oct. 9	Tennessee
Oct. 16	Vanderbilt
Oct. 23	at Kentucky
Oct. 30	at Florida
Nov. 6	Idaho State
Nov. 13	at Auburn
Nov. 27	Georgia Tech

# Opponent Quick Facts



#### Alabama

#### Oct. 23 Knoxville

Name: University of Alabama Location: Tuscaloosa, Ala. Founded/Enrollment: 1831/28,807 Nickname: Crimson Tide Colors: Crimson and White **Stadium:** Bryant-Denny Stadium Conference: Southeastern Head coach: Nick Saban (4th season) Career Record/at UA: 119-50-1/28-8 Series: 47-38-7 UA Last Meeting: L. 10-12, 10/24/09

2009 Overall Record: 14-0 2009 Conf. Record/Finish: 8-0/1st West Bowl/Final Rank: BCS National Championship Game/AP-1, Coaches-1 Lettermen Ret./Lost: 39/23 Starters Ret./Lost: 10/14

Media Contact: Jeff Purinton Email: jpurinton@ia.ua.edu Office Phone: 205-348-6084 Web site: www.rolltide.com

#### ■ 2010 Schedule

Sept. 4	San Jose State	
Sept. 11	Penn State	
Sept. 18	at Duke	
Sept. 25	at Arkansas	
Oct. 2	Florida	
Oct. 9	at South Carolina	
Oct. 16	Mississippi	
Oct. 23	at Tennessee	
Nov. 6	at LSU	
Nov. 13	Mississippi State	
Nov. 20	Georgia State	
Nov. 26	Auburn	



#### **South Carolina**

#### Oct. 30 Columbia, S.C.

Name: University of South Carolina Location: Columbia, S.C. Founded/Enrollment: 1801/27.488 Nickname: Gamecocks Colors: Garnet and Black Stadium: Williams-Brice Stadium (80,250) Conference: Southeastern **Head coach**: Steve Spurrier (6th season) Career Record/at USC: 177-68-2/35-28 Series: 22-4-2 UT

Last Meeting: W. 31-13, 10/31/09

2009 Overall Record: 7-6 2009 Conf. Record/Finish: 3-5/t-4th East Bowl/Final Rank: Papajohns.com/NR Lettermen Ret./Lost: 54/11 Starters Ret./Lost: 17/7

Media Contact: Steve Fink Email: finksc@awm.sc.edu Office Phone: 803-777-7987 Web site: www.gamecocksonline.com

<b>2</b> 010	Schedule
Sept. 2	Southern Miss.
Sept. 11	Georgia
Sept. 18	Furman
Sept. 25	at Auburn
Oct. 9	Alabama
Oct. 16	at Kentucky
Oct. 23	at Vanderbilt
Oct. 30	Tennessee
Nov. 6	Arkansas
Nov. 13	at Florida
Nov. 20	Troy
Nov. 27	at Clemson



#### Memphis

#### Nov. 6 **Memphis**

Name: University of Memphis Location: Memphis, Tenn. Founded/Enrollment: 1912/21.424 Nickname: Tigers **Colors:** Royal Blue and Gray Stadium: Liberty Bowl Memorial (61,000) Conference: Conference USA Head coach: Larry Porter (1st Season) Career Record/at: 0-0/Same Series: 21-1-0 UT Last Meeting: W. 56-28, 11/7/09

2009 Overall Record: 2-10 2009 Conf. Record/Finish: 1-7, 6th East Bowl/Final Rank: None Lettermen Ret./Lost: 45/25 Starters Ret./Lost: 18/14

Media Contact: Jennifer Rodrigues **Email:** jmpowers@memphis.edu Office Phone: 901-678-2397 Web site: www.GoTigersGo.com

#### ■ 2010 Schedule

Sept. 4	at Mississippi State
Sept. 11	at East Carolina
Sept. 18	Middle Tennessee
Sept. 25	at UTEP
Oct. 2	Tulsa
Oct. 16	at Louisville
Oct. 23	Southern Mississippi
Oct. 30	Houston
Nov. 6	Tennessee
Nov. 13	at Marshall
Nov. 20	at UAB
Nov. 27	Central Florida

#### Mississippi

#### Nov. 13 Knoxville

Name: University of Mississippi Location: Oxford, Miss. Founded/Enrollment: 1848/18,344 Nickname: Rebels **Colors:** Cardinal Red and Navy Blue Stadium: Vaught-Hemingway (60,580) **Conference:** Southeastern Head coach: Houston Nutt (3rd Season) Career Record/at Miss.: 129-78/18-8 Series: 43-19-1 UT **Last Meeting**: L, 17-42, 11/14/09

2009 Overall Record: 9-4 2009 Conf. Record/Finish: 4-4/3rd West Bowl/Final Rank: Cotton/AP-20, Coaches-21 Lettermen Ret./Lost: 47/27 Starters Ret./Lost: 10/16

Media Contact: Kyle Campbell Email: ekcampbe@olemiss.edu **Office Phone:** 662-915-7522 Web site: www.olemisssports.com

Jacksonville State

#### ■ 2010 Schedule

Sept. 11	at Tulane
Sept. 18	Vanderbilt
Sept. 25	Fresno State
Oct. 2	Kentucky
Oct. 16	at Alabama
Oct. 23	at Arkansas
Oct. 30	Auburn
Nov. 6	Louisiana-Lafayette
Nov. 13	at Tennessee
Nov. 20	at LSU
Nov. 27	Mississippi State

#### Vanderbilt

#### Nov. 20 **Nashville**

Name: Vanderbilt University Location: Nashville, Tenn. Founded/Enrollment: 1873/6,525 Nickname: Commodores Colors: Black and Gold Stadium: Vanderbilt Stadium (39,773) Conference: Southeastern Head coach: Bobby Johnson (9th season) Career Record/at VU: 89-102/29-65 Series: 71-27-5 UT

Last Meeting: W. 31-16, 11/21/09

2009 Overall Record: 2-10 2009 Conf. Record/Finish: 0-8/6th East Bowl/Final Rank: None/NR Lettermen Ret./Lost: 48/26 Starters Ret./Lost: 13/11

Media Contact: Larry Leathers Email: larry.leathers@vanderbilt.edu Office Phone: 615-322-4121 Web site: www.vucommodores.com

#### ■ 2010 Schodulo

<b>2</b> 010 3chedule			
Sept. 4	Northwestern		
Sept. 11	LSU		
Sept. 18	at Mississippi		
Oct. 2	at Connecticut		
Oct. 9	Eastern Michigan		
Oct. 16	at Georgia		
Oct. 23	South Carolina		
Oct. 30	at Arkansas		
Nov. 6	Florida		
Nov. 13	at Kentucky		
Nov. 20	Tennessee		
Nov. 27	Wake Forest		

#### Kentucky

#### Nov. 27 Knoxville

Name: University of Kentucky Location: Lexington, Ky. Founded/Enrollment: 1865/27,171 Nickname: Wildcats Colors: Blue and White Stadium: Commonwealth Stadium (67.942) Conference: Southeastern

**Head coach**: Joker Phillips (1st season) Career Record/at: 0-0/Same Series: 73-23-9 UT

Last Meeting: W, 30-24 (OT), 11/28/09

2009 Overall Record: 7-6 2009 Conf. Record/Finish: 3-5/t-4th East **Bowl/Final Rank**: Music City/NR Lettermen Ret./Lost: 44/28 Starters Ret./Lost: 12/11

Media Contact: Tony Neely Email: tneely@uky.edu Office Phone: 859-257-3838 Web site: www.ukathletics.com

#### ■ 2010 Schodulo

= 2010	Scriedule
Sept. 4	at Louisville
Sept. 11	Western Kentucky
Sept. 18	Akron
Sept. 25	at Florida
Oct. 2	at Mississippi
Oct. 9	Auburn
Oct. 16	South Carolina
Oct. 23	Georgia
Oct. 30	at Mississippi State
Nov. 6	Charleston Southern
Nov. 13	Vanderbilt
Nov. 27	at Tennessee



#### ■ UT Martin

First Meeting

#### ■ Oregon

First Meeting

#### ■ Florida

All-Time Series: 19-20-0 at Knoxville: 11-9 at Gainesville: 5-10 Neutral: 3-1

**Biggest Win:** 42 points (45-3; 1990 in Knoxville) **Biggest Loss:** 39 points (59-20; 2007 in Gaines-

Longest Winning Streak: 10 games (1916-53) Longest Losing Streaks: 5 games (1993-97, 2005-09)

Current Streak: Florida 5 games

		a b garries	
1916	Tampa	W	24-0
1921	Knoxville	W	9-0
1928	Knoxville	W	13-12
1930	Jacksonville	W	13-6
1932	Jacksonville	W	32-13
1933	Knoxville	W	13-6
1940	Knoxville	W	14-0
1944	Knoxville	W	40-0
1952	Knoxville	W	26-12
1953	Gainesville	W	9-7
1954	Knoxville	L	0-14
1955	Gainesville	W	20-0
1969	Jacksonville	L	13-14
1970	Knoxville	W	38-7
1971	Gainesville	W	20-13
1976	Knoxville	L	18-20
1977	Gainesville	L	17-27
1984	Knoxville	L	30-43
1985	Gainesville	L	10-17
1990	Knoxville	W	45-3
1991	Gainesville	L	18-35
1992	Knoxville	W	31-14
1993	Gainesville	L	34-41
1994	Knoxville	L	0-31
1995	Gainesville	L	37-62
1996	Knoxville	L	29-35
1997	Gainesville	L	20-33
1998	Knoxville (OT)	W	20-17
1999	Gainesville	L	21-23
2000	Knoxville	L	23-27

# 2009 G ■ UAB

2001

2002

2003

2004

2005

2006

2007

2008

All-Time Series: 3-0-0 at Knoxville: 3-0-0

Gainesville

Knoxville

Gainesville

Knoxville

Knoxville

Gainesville

Gainesville

Knoxville

Gainesville

Biggest Win: 32 points (35-3, 2008 in Knoxville) Longest Winning Streak: 3 games (1998-2008) Current Streak: Tennessee 3 games

W

W

W

34-32

13-30

24-10

30-28

20-21

20-59

3-35

13-23

7-16

1998 Knoxville W 37-13 2005 Knoxville W 17-10 2008 Knoxville W 35-3

■ LSU
All-Time Series: 20-7-3
at Knoxville: 11-2-1
at Baton Rouge: 8-3-2

**Bowl Game:** 1-0 **SEC Championship:** 0-2

Biggest Win: 28 points (28-0, 1940 in Knoxville) Biggest Loss: 25 points (34-9, 1988 in Knoxville) Longest Winning Streak: 10 games

(1934-59)

Longest Losing Streak: 2 games (2006-2007)
Current Streak: LSU 2 games

		,	
Curre	<b>nt Streak:</b> LSU 2 gam	es	
1925	Knoxville	Т	0-0
1926	Baton Rouge	W	14-7
1933	Baton Rouge	L	0-7
1934	Knoxville	W	19-13
1938	Knoxville	W	14-6
1939	Baton Rouge	W	20-0
1940	Knoxville	W	28-0
1941	Baton Rouge	W	13-6
1942	Knoxville	W	26-0
1944	Baton Rouge	W	13-0
1952	Baton Rouge	W	22-3
1953	Knoxville	W	32-14
1959	Knoxville	W	14-13
1964	Baton Rouge	T	3-3
1967	Knoxville	W	17-14
1972	Houston	W	24-17
1974	Baton Rouge	L	10-20
1975	Knoxville	W	24-10
1982	Baton Rouge	Т	24-24
1983	Knoxville	W	20-6
1988	Knoxville	L	9-34
1989	Baton Rouge	W	45-39
1992	Baton Rouge	W	20-0
1993	Knoxville	W	42-20
2000	Baton Rouge (OT)	L	31-38
2001	Knoxville	W	26-18
2001	Atlanta (SEC)	L	20-31
2005	Baton Rouge (OT)	W	30-27
2006	Knoxville	L	24-28

#### ■ Georgia

1924

1925

1936

1937

1968

1969

All-Time Series: 21-16-2 at Knoxville: 11-8-1 at Athens: 10-8-1

2007 Atlanta (SEC)

Biggest Win: 46 points (46-0; 1936 in Athens) Biggest Loss: 44 points (44-0; 1981 in Athens) Longest Winning Streak: 9 games (1989-99) Longest Losing Streak: 5 games (1909-24)

Longest Losing Stream 5 games (1909-24)								
Currer	Current Streak: Tennessee 1 game							
1899	Knoxville	W	5-0					
1903	Knoxville	L	0-5					
1906	Athens	T	0-0					
1907	Athens	W	15-0					
1908	Knoxville	W	10-0					
1909	Knoxville	L	0-3					
1910	Athens	L	5-35					
1922	Athens	L	3-7					
1923	Knoxville	L	0-17					

0-33 Athens Knoxville 12-7 Athens W 46-0 Knoxville W 32-0 Knoxville Т 17-17 Athens W 17-3

#### 1973 Knoxville 31-35 1980 Knoxville 15-16 1981 Athens 0-44 1988 Athens 17-28 1989 Knoxville W 17-14 1992 Athens W 34-31 1993 Knoxville W 38-6 1994 Athens W 41-23 1995 W 30-27 Knoxville 1996 W 29-17 Athens

W

W

W

W

1

1

W

W

W

W

14-0

38-13

22-3

37-20

10-21

24-26

13-18

14-41

19-14

14-27

51-33

35-14

14-26

45-19

1948

1949

1950

1951

1952

1953

1954

1955

1956

1957

1958

1959

1960

1961

1962

1963

1964

1965

1966

1967

1968

1969

1970

1971

1972

1973

1974

1975

1976

1977

1978

1979

1980

1983

1984

1985

1986

1987

1988

1989

1990

1991

1992

1993

1994

1995

1996

1997

1998

1999

2000

2001

2002

2003

2004

2005

2006

2007

2008

2009

0-10

Knoxville

Tuscaloosa

Tuscaloosa

Knoxville

Knoxville

Tuscaloosa

NCAA sanctions.

Tuscaloosa

Tuscaloosa

Tuscaloosa (5OT)

Birmingham

Birmingham\*

Birmingham

Birmingham

W

Т

W

W

W

1

W

W

W

W

W

L

1

W

W

W

1

1

W

W

W

W

L

L

1

L

W

W

W

W

W

W

W

W

\* Game later forfeited to Tennessee as a result of

21-6

7-7

14-9

27-13

20-0

0-0

0-27

20-0

24-0

14-0

14-7

7-7

20-7

3-34

7-27

0 - 35

8-19

7-7

10-11

24-13

10-9

41-14

24-0

15-32

10-17

21-42

6-28

7-30

13-20

10-24

17-30

17-27

0-27

19-38

35-28

41-34

28-27

16-14

28-56

22-41

20-28

30-47

19-24

10-17

17-17

13-17

41-14

20-13

38-21

35-18

21-7

20-10

35-24

14-34

51-43

17-13

16-13

14-41

9-29

10-12

3-6

6-9

# 2009 Knoxville ■ Alabama

1972

1997

1998

1999

2000

2001

2002

2003

2004

2005

2006

2007

2008

Athens

Knoxville

Knoxville

Athens

Athens

Athens

Athens

Knoxville

Knoxville

Knoxville

Knoxville

Athens

Athens

All-Time Series: 38-47-7 at Knoxville: 20-21-1 at Tuscaloosa: 4-5 at Birmingham: 14-21-6

1901 Birmingham

1938

1939

1940

1941

1942

1944

1945

1946

1947

Birmingham

21-14

**Biggest Win:** 27 points (41-14; 1969 and 1995, both in Birmingham)

**Biggest Loss:** 51 points (51-0; 1906 in Birming-

ham) Longest Winning Streak: 7 games (1995-2001)

Longest Losing Streak: 1 games (1995-200 Longest Losing Streak: 11 games (1971-81) Current Streak: Alabama 3 games

1903	Birmingham	L	0-24
1904	Birmingham	W	5-0
1905	Birmingham	L	0-29
1906	Birmingham	L	0-51
1907	Birmingham	L	0-5
1908	Birmingham	L	0-4
1909	Knoxville	L	0-10
1912	Birmingham	L	0-7
1913	Tuscaloosa	L	0-6
1914	Knoxville	W	17-7
1928	Tuscaloosa	W	15-13
1929	Knoxville	W	6-0
1930	Tuscaloosa	L	6-18
1931	Knoxville	W	25-0
1932	Birmingham	W	7-3
1933	Knoxville	L	6-12
1934	Birmingham	L	6-13
1935	Knoxville	L	0-25
1936	Birmingham	T	0-0
1937	Knoxville	L	7-14

Knoxville L 7-14
Birmingham W 13-0
Knoxville W 21-0
Birmingham W 27-12
Knoxville L 2-9

Birmingham L 0-8 Knoxville T 0-0 Birmingham L 7-25 Knoxville W 12-0

#### ■ South Carolina

All-Time Series: 22-4-2 at Knoxville: 14-1 at Columbia: 8-3-2

Biggest Win: 54 points (54-0; 1929 in Knoxville) Biggest Loss: 24 points (24-0; 1903 in Columbia) Longest Winning Streak: 12 games (1993-2004) Longest Losing Streak: 1 game (multiple times)

Current Streak: Tennessee 1 game

Currer	it Julean. Icililess	ee i gaine	
1903	Columbia	L	0-24
1916	Knoxville	W	26-0
1919	Columbia	T	6-6
1929	Knoxville	W	54-0
1942	Columbia	T	0-0
1965	Knoxville	W	24-3
1966	Knoxville	W	29-17
1969	Knoxville	W	29-14
1970	Columbia	W	20-18
1971	Knoxville	W	35-6
1992	Columbia	L	23-24
1993	Knoxville	W	55-3
1994	Columbia	W	31-22
1995	Knoxville	W	56-21
1996	Columbia	W	31-14
1997	Knoxville	W	22-7
1998	Columbia	W	49-14
1999	Knoxville	W	30-7
2000	Columbia	W	17-14
2001	Knoxville	W	17-10
2002	Columbia	W	18-10
2003	Knoxville (OT)	W	23-20
2004	Columbia	W	43-29
2005	Knoxville	L	15-16
2006	Columbia	W	31-24
2007	Knoxville (OT)	W	27-24
2008	Columbia	L	6-27
2009	Knoxville	W	31-13

#### **■** Memphis

All-Time Series: 21-1-0 at Knoxville: 12-0 at Memphis: 9-1

Biggest Win: 39 points (55-16; 1969 in Memphis) Biggest Loss: 4 points (17-21; 1996 in Memphis) Longest Winning Streak: 14 games (1968-1994) Longest Losing Streak: 1 game (1996)

**Current Streak:** Tennessee 6 games

#### AS MEMPHIS STATE

1968	Knoxville	W	24-17
1969	Memphis	W	55-16
1972	Memphis	W	38-7
1974	Knoxville	W	34-6
1976	Memphis	W	21-14
1977	Knoxville	W	27-14
1981	Memphis	W	28-9
1982	Knoxville	W	29-3
1984	Knoxville	W	41-9
1985	Memphis	W	17-7
1986	Knoxville	W	33-3
1988	Memphis	W	38-25
1991	Knoxville	W	52-24
1992	Memphis	W	26-21
AS ME	MPHIS		
1994	Knoxville	W	24-13
1996	Memphis	L	17-21
1999	Knoxville	W	17-16
2000	Memphis	W	19-17

# ■ Opponent Series History

2001	Knoxville	W	49-28	1985	Knoxville	W	34-14	1952	Nashville	W	46-0	■ Kentucky	1960	Knoxville	T	10-10
2005	Knoxville	W	20-16	1986	Jackson	W	22-10	1953	Knoxville	W	33-6	All-Time Series: 73-23-9	1961	Lexington	W	26-16
2006		W	41-7	1987	Knoxville	W	55-13	1954	Nashville	Ë	0-26		1962	Knoxville	Ľ	10-12
	Memphis									_		at Knoxville: 38-10-6			_	
2009	Knoxville	W	56-28	1988	Oxford	W	20-12	1955	Knoxville	W	20-14	at Lexington: 35-13-3	1963	Lexington	W	19-0
				1989	Knoxville	W	33-21	1956	Nashville	W	27-7	Biggest Win: 52 points (52-0; 1994 in Knoxville)	1964	Knoxville	L	7-12
■ Mis	ssissippi			1990	Memphis	W	22-13	1957	Knoxville	W	20-6	Biggest Loss: 56 points (56-0; 1893 in Knoxville)	1965	Lexington	W	19-3
	e Series: 43-19-1			1991	Knoxville	W	36-25	1958	Nashville	W	10-6		1966	Knoxville	W	28-19
												Longest Winning Streak: 25 games (1985-2009)				
	xville: 24-5			1996	Memphis	W	41-3	1959	Knoxville	L	0-14	Longest Losing Streak: 4 games (1909-12)	1967	Lexington	W	17-7
at Oxfo	ord: 3-1			1997	Knoxville	W	31-17	1960	Nashville	W	35-0	Current Streak: Tennessee 25 games	1968	Knoxville	W	24-7
at Men	nphis: 13-10-1			2004	Oxford	W	21-17	1961	Knoxville	W	41-7	AS KENTUCKY A&M	1969	Lexington	W	31-26
at Jack	son: 3-3			2005	Knoxville	W	27-10	1962	Nashville	W	30-0		1970	Knoxville	W	45-0
	<b>it Win:</b> 49 points (49	_∩ 1022 ii	n Knovvilla)	2009	Oxford	ï	17-42	1963	Knoxville	W	14-0		1971	Lexington	W	21-7
				2009	Oxidiu	L	17-42					1899 Knoxville W 12-0				
33	t Loss: 38 points (0-		,	- 1/-				1964	Nashville	L	0-7	1901 Knoxville W 5-0	1972	Knoxville	W	17-7
Longe	st Winning Streak:	12, Iwo ti	mes		nderbilt			1965	Knoxville	W	21-3	1906 Lexington L 0-21	1973	Lexington	W	16-14
Longe	st Losing Streak: 8	games (19	959-66)	All-Tin	ne Series: 71-27-5	5		1966	Nashville	W	28-0	1907 Knoxville T 0-0	1974	Knoxville	W	24-7
Curren	t Streak: Mississipp	i 1 game	•	at Kno	xville: 36-10-1			1967	Knoxville	W	41-14	AS KENTUCKY STATE	1975	Lexington	W	17-13
1902	Memphis	W	11-10		hville: 35-17-4			1968	Nashville	W	10-7		1976	Knoxville	L	0-7
	•					(CF 0: 1004 :	Nia ala, dila)					1908 Knoxville W 7-0			-	
1922	Knoxville	W	49-0		st Win: 65 points (	. ,	,	1969	Knoxville	W	40-27	1909 Lexington L 0-17	1977	Lexington	L	17-21
1923	Knoxville	W	10-0		st Loss: 51 points			1970	Nashville	W	24-6	1910 Knoxville L 0-10	1978	Knoxville	W	29-14
1927	Knoxville	W	21-7	Longe	st Winning Streal	<b>k:</b> 22 games (1	983-2004)	1971	Knoxville	W	19-7	1911 Lexington L 0-12	1979	Lexington	W	20-17
1928	Knoxville	W	13-12	Longe	st Losing Streak:	9 games (190	)1-13)	1972	Nashville	W	30-10	1912 Knoxville L 6-13	1980	Knoxville	W	45-14
1929	Knoxville	W	52-7		nt Streak: Tenness		•	1973	Knoxville	W	20-17		1981	Lexington	L	10-21
1930	Knoxville	W	27-0	1892	Nashville	l garries	4-22	1974	Nashville	T	21-21	3	1982	Knoxville	W	28-7
						-				•		1914 Knoxville W 23-6				
1931	Knoxville	W	38-0	1892	Knoxville	L -	0-12	1975	Knoxville	L	14-17	1915 Lexington L 0-6	1983	Lexington	W	10-0
1932	Knoxville	W	33-0	1900	Nashville	T	0-0	1976	Nashville	W	13-10	1916 Knoxville T 0-0	1984	Knoxville	L	12-17
1933	Knoxville	W	35-6	1901	Nashville	L	0-22	1977	Knoxville	W	42-7	AS KENTUCKY	1985	Lexington	W	42-0
1934	Knoxville	W	27-0	1902	Knoxville	L	5-12	1978	Nashville	W	41-15		1986	Knoxville	W	28-9
1935	Memphis	W	14-13	1903	Nashville	ī	0-40	1979	Knoxville	w	31-10	3	1987	Lexington	W	24-22
	• .											1920 Knoxville W 14-7		•		
1936	Memphis	T	0-0	1904	Nashville	L	0-22	1980	Nashville	W	51-13	1921 Lexington T 0-0	1988	Knoxville	W	28-24
1937	Memphis	W	32-0	1905	Knoxville	L	0-45	1981	Knoxville	W	38-34	1922 Knoxville W 14-7	1989	Lexington	W	31-10
1938	Memphis	W	47-0	1908	Nashville	L	9-16	1982	Nashville	L	21-28	1923 Lexington W 18-0	1990	Knoxville	W	42-28
1942	Memphis .	W	14-0	1909	Nashville	L	0-51	1983	Knoxville	W	34-24	1924 Knoxville L 6-27	1991	Lexington	W	16-7
1944	Memphis	W	20-7	1910	Nashville	1	0-18	1984	Nashville	W	29-13		1992	Knoxville	W	34-13
		W								W		1925 Lexington L 20-23			W	
1945	Memphis		34-0	1913	Nashville	L	6-7	1985	Knoxville		30-0	1926 Knoxville W 6-0	1993	Lexington		48-0
1946	Memphis	W	18-14	1914	Nashville	W	16-14	1986	Nashville	W	35-20	1927 Lexington W 20-0	1994	Knoxville	W	52-0
1947	Memphis	L	13-43	1915	Nashville	L	0-35	1987	Knoxville	W	38-36	1928 Knoxville T 0-0	1995	Lexington	W	34-31
1948	Memphis .	L	13-16	1916	Knoxville	W	10-6	1988	Nashville	W	14-7	1929 Lexington T 6-6	1996	Knoxville	W	56-10
1949	Memphis	W	35-7	1919	Nashville	т т	3-3	1989	Knoxville	W	17-10		1997	Lexington	W	59-31
	•											1930 Knoxville W 8-0				
1950	Knoxville	W	35-0	1920	Knoxville	L	0-20	1990	Nashville	W	49-20	1931 Lexington T 6-6	1998	Knoxville	W	59-21
1951	Oxford	W	46-21	1921	Nashville	L	0-14	1991	Knoxville	W	45-0	1932 Knoxville W 26-0	1999	Lexington	W	56-21
1956	Knoxville	W	27-7	1922	Knoxville	L	6-14	1992	Nashville	W	29-25	1933 Lexington W 27-0	2000	Knoxville	W	59-20
1957	Memphis	L	7-14	1923	Nashville	L	7-51	1993	Knoxville	W	62-14	1934 Knoxville W 19-0	2001	Lexington	W	38-35
1958	Knoxville	W	18-16	1925	Nashville	ī	7-34	1994	Nashville	W	65-0		2002	Knoxville	W	24-0
						i.	-					1935 Lexington L 0-27				
1959	Memphis	L	7-37	1926	Nashville	L	3-20	1995	Knoxville	W	12-7	1936 Knoxville W 7-6	2003	Lexington	W	20-7
1960	Knoxville	L	3-24	1927	Knoxville	ľ	7-7	1996	Nashville	W	14-7	1937 Lexington W 13-0	2004	Knoxville	W	37-31
1961	Memphis	L	10-24	1928	Nashville	W	6-0	1997	Knoxville	W	17-10	1938 Knoxville W 46-0	2005	Lexington	W	27-8
1962	Knoxville	L	6-19	1929	Knoxville	W	13-0	1998	Nashville	W	41-0	1939 Lexington W 19-0	2006	Knoxville	W	17-12
1963	Memphis	Ĺ	0-20	1930	Nashville	W	13-0	1999	Knoxville	W	38-10	1940 Knoxville W 33-0	2007	Lexington (4OT)	W	52-50
1964	Knoxville	ī	0-30	1931	Knoxville	w	21-7	2000	Nashville	w	28-26		2008	Knoxville	W	28-10
		-				VV T						1941 Lexington W 20-7				
1965	Memphis	L	13-14	1932	Nashville	•	0-0	2001	Knoxville	W	38-0	1942 Knoxville W 26-0	2009	Lexington (OT)	W	30-24
1966	Knoxville	L	7-14	1933	Knoxville	W	33-6	2002	Nashville	W	24-0	1944 Knoxville W 26-13				
1967	Memphis	W	20-7	1934	Nashville	W	13-6	2003	Knoxville	W	48-0	1944 Lexington W 21-7				
1968	Knoxville	W	31-0	1935	Knoxville	L	7-13	2004	Nashville	W	38-33	1945 Lexington W 14-0				
1969	Jackson	Ľ	0-38	1936	Nashville	w	26-13	2005	Knoxville	Ë	24-28	3				
		W	17-0			V V	7-13			W		1946 Knoxville W 7-0				
1972	Knoxville	٧٧		1937	Knoxville	L	-	2006	Nashville		39-10	1947 Lexington W 13-6				
1973	Jackson	L	18-28	1938	Nashville	W	14-0	2007	Knoxville	W	25-24	1948 Knoxville T 0-0				
1974	Memphis	W	29-17	1939	Knoxville	W	13-0	2008	Nashville	W	20-10	1949 Lexington W 6-0				
1975	Memphis .	L	6-23	1940	Nashville	W	20-0	2009	Knoxville	W	31-16	1950 Knoxville W 7-0				
1976	Knoxville	W	32-6	1941	Knoxville	W	26-7									
1977		L		1942		W	19-7					1951 Lexington W 28-0				
	Memphis		14-43		Nashville							1952 Knoxville T 14-14				
1978	Knoxville	W	41-17	1945	Knoxville	W	45-0					1953 Lexington L 21-27				
1979	Jackson	L	20-44	1946	Nashville	W	7-6					1954 Knoxville L 13-14				
1980	Memphis	L	9-20	1947	Knoxville	W	12-7					1955 Lexington L 0-23				
1981	Knoxville	W	28-20	1948	Nashville	1	6-28					1956 Knoxville W 20-7				
1982	Jackson	W	30-17	1949	Knoxville	W										
							26-20					1957 Lexington L 6-20				
1983	Knoxville	L	10-13	1950	Nashville	W	43-0					1958 Knoxville L 2-6				
1984	Jackson	W	41-17	1951	Knoxville	W	35-27					1959 Lexington L 0-20				
															_	

Staff

Head Coach Derek Dooley

Coordinators

Assistant Coaches

Operations

Sports Medicine



**Derek Dooley** became Tennessee's 22nd head coach in January. He had spent the previous three seasons as head coach at Louisiana Tech.





#### **Head Coach Derek Dooley**

#### **First Season at Tennessee**

#### The Facts

- Born: June 10, 1968 (Athens, Ga.)
- Wife: Dr. Allison Jeffers Dooley
- Children: John Taylor, Peyton and Julianna

#### **■** Education

Clarke Central High School (Athens, Ga.) University of Virginia, 1991 University of Georgia Law School, 1994

#### **■** College Football

Wide Receiver University of Virginia 1987-90

Derek Dooley may own a rival's pedigree, but to Tennessee fans he felt just like one of their own when the Vols introduced him as the school's 22nd head coach in January.

Dooley, 41, comes to UT after three seasons as head coach at Louisiana Tech, where he also served as athletics director since March 2008. He was the only athletics director serving as head football coach on the major college level.

But it is his family lineage where Tennessee and Southeastern Conference football fans make the connection. Dooley is the youngest son of Georgia legend Vince Dooley, who coached the Bulldogs for 25 seasons and claimed six league titles and the 1980 national championship.

And yet Tennessee's Dooley sounds right at home on Rocky Top.

"As most of you know, I grew up in this conference," he said. "I grew up in the SEC. It didn't take me long as a youngster to realize that Tennessee was the essence of college football. Even as a young kid, watching the team run through the 'T,' when you see checkerboard end zones and, of course, hear 'Rocky Top' – those were vivid memories as a youngster."

Dooley never accepted the predetermined path to success. He played his college football at Virginia, turning down scholarship offers elsewhere to walk on and later earn his own scholarship from Cavaliers head coach George Welsh.

As a wide receiver, Dooley earned that scholarship after his second season and went on to help the Cavaliers to three bowl appearances and the 1989 Atlantic Coast Conference championship.

In 1990, he was named first team Academic All-ACC and helped Virginia to a Sugar Bowl bid against Tennessee.

During his UVa career, Dooley caught 41 passes for 604 yards and three touchdowns. His level of play was such in the 1990 season that he was invited to and participated in the Senior Bowl.

He graduated that year with a bachelor's degree in government and foreign affairs, and then went on to earn his law degree from the University of Georgia in 1994.

Then after a successful start to the legal profession, Dooley switched gears and returned to his love of football. Four short years later, he latched onto the staff of Nick Sa-





#### Coaching Career

Year	School	Position
1996	Georgia	Grad. Asst., Defensive Backs
1997	Southern Methodist	Wide Receivers Coach
1998-99	Southern Methodist	Wide Receivers/
		Co-Recruiting Coordinator
2000-02	LSU	Recruiting Coordinator/Tight End
2003	LSU	Running Backs/Special Teams
2004	LSU	Assistant Head Coach/
		Running Backs/Special Teams
2005-06	Miami Dolphins	Tight Ends Coach
2007-09	Louisiana Tech	Head Coach
2010	Tennessee	Head Coach

# ■ Head Coach Derek Dooley

ban at LSU and moved into the fast lane of the SEC. After five successful seasons that included the 2003 national championship, Dooley moved with Saban to the NFL's Miami Dolphins.

"I really thrived in his way of doing things," Dooley said of Saban. "I'm very grateful for the opportunity he gave me in wearing so many hats, coaching different positions, coordinating recruiting and coordinating special teams, assistant head coach—he really allowed me to blossom as a young coach."

But rather than remain in that comfort zone, Dooley again chose his own path toward success – a path that returned him to the state of Louisiana

"There was a part of me that said stay in your comfort zone, sit tight, and, hopefully, one day it (head coaching job) would come," Dooley said. "That really isn't who I am, and I felt I needed to develop more to be ready when I got this opportunity."

Dooley was named to his first head coaching position by Louisiana Tech in December 2006, and immediately began laying the foundation for future success. Included in his 17-20 overall record was an 8-5 mark in 2008 highlighted by the school's first postseason victory in 30 years at the Independence Bowl. Tech finished second in the WAC that season and played in a bowl game for only the third time since joining the major college ranks in 1989.

For his efforts, the Louisiana Sports Writers' Association named him 2008 Coach of the Year.

"I am certain that I'm a better and more qualified candidate by doing what I did the last three years," Dooley said. "I did take a little bit of a risk. I took the head coaching job at Louisiana Tech. It was a program that had been struggling, it was a program that hadn't made a lot of investment in football, and I'm very proud of the improvements we made in all phases."

Tennessee Director of Athletics Mike Hamilton, always a visionary, saw in Dooley a rising star on the sidelines who could fit right away into his rugged SEC surroundings.

"Derek is one of the bright young coaches in America," Hamilton said. "He understands our league and the competitive environment in which we compete. He took a very difficult first head coaching job and made significant strides there in a short period of time.

"He is incredibly bright, a tireless recruiter and excellent on-the-field coach."



■ Derek Dooley with his wife, Allison, and children (L to R) Peyton, Julianna and John Taylor.

Dooley began his coaching career in 1996 as a graduate assistant at Georgia under defensive coordinator Joe Kines. He then served from 1997-99 as wide receivers coach and co-recruiting coordinator at SMU, where Dooley helped the Mustangs to the school's only winning season over a 20-year stretch.

Dooley joined the staff at LSU under Saban in 2000, serving as recruiting coordinator and tight ends coach from 2000-02 and then running backs coach and special teams coordinator from 2003-04. While LSU's recruiting coordinator, Dooley helped the Tigers land No. 1 classes in 2001 and 2003.

The Tigers won SEC championships both of those seasons, claimed the BCS national championship in 2003, and Saban promoted Dooley to assistant head coach for the 2004 campaign.

Under Dooley's tutelage, running back Justin Vincent set an LSU freshman record by rushing for 1,001 yards in 2003. He went on to be named MVP of both the SEC Championship Game

as well as the Sugar Bowl, during which LSU claimed the BCS national title.

In 2004, the Tigers finished first in the SEC in rushing (193.8 yards per game), led by Alley Broussard (867 yards, 6.1 avg.) and Joseph Addai (680 yards, 6.7 avg.), a first-round draft choice of Indianapolis in 2006.

Dooley left with Saban to serve as tight ends coach for the Dolphins from 2005-06. During his two years in Miami, Dooley oversaw the continued development of tight end Randy McMichael, who ended his Dolphins career as the all-time leader in receptions by a tight end.

Before embarking on his coaching career, Dooley practiced law at a private law firm in Atlanta for two years.

Dooley is married to Dr. Allison Jeffers Dooley, an OB/GYN and Fort Worth, Texas, native. They have two sons, John Taylor (11) and Peyton (8), and a daughter, Julianna (6).

Allison is active in fundraising and leadership for the Susan G. Komen Foundation for breast cancer research.

#### What They're Saying About Derek Dooley

"Derek is exactly what I hoped he would be. As far as I am concerned, he has exceeded everyone's expectations, including the 65,000 alumni (at Louisiana Tech). He is making people stand up and take notice of Louisiana Tech. What we have is a man who has a vision for this program and this university; he wants to make it something special. He has a plan. It is an energetic, aggressive plan, and I could not be more proud to have him as our AD and our football coach."

Terry Bradshaw, former Louisiana Tech and Pittsburgh Steelers Quarterback

"Coach Dooley is such a bright person. He's made me a better person on and off the field. He's made me focus every day on every aspect of the game. As a coach, he makes you the best player you can possibly be. He'll coach you like you've never been coached, and he'll push you to your maximum potential. He is a phenomenal teacher."

#### Randy McMichael, St. Louis Rams Tight End

"He's the kind of coach that's got a lot of energy, and he's somebody that you can relate to on a personal level. He's great at giving advice while being upbeat at the same time. There aren't many coaches that will let you have fun while getting the job done at the same time. He has the ability to get that out of you."

# Joseph Addai, Indianapolis Colts Running Back

"I really admire and look up to him. Not only is he a great coach, but he is a great man. He comes from a background of tradition of winning, and he represents what you expect from in a coach. You can believe and fully trust him. He is a high-character man and a player's coach."

Robert Royal, Cleveland Browns Tight End



#### Jim Chaney



Offensive Coordinator/ Running Backs

#### Second Season at Tennessee

#### The Facts

- Born: Jan. 12, 1962 (Holden, Mo.)
- Wife: Lisa Chaney
- Children: Elizabeth, Sara

#### **■** Education

Holden High School Central Missouri State, 1985

#### **■** College Football

Nose Guard, Central Missouri State, 1980-83

#### **■** Coaching Career

Cal State Fullerton 1985-87, Western Michigan 1988, Cal State Fullerton 1988-92, Wyoming 1993-96, Purdue 1997-2005, St. Louis Rams 2006-08, Tennessee 2009-present.

#### ■ Bowl Game Coaching History

1993 Copper, 1997 Alamo, 1998 Alamo, 2000 Outback, 2001 Rose, 2001 Sun, 2002 Sun, 2004 Capital One, 2004 Sun, 2009 Chick-fil-A.

Jim Chaney helped turn around the Tennessee offense in 2009, producing a terrific rushing and passing combination that improved the unit's total offensive output by better than 50 percent from the year before his arrival.

Chaney's efforts saw tailback Montario Hardesty approach UT's season rushing record before finishing with 1,345 yards, and quarterback Jonathan Crompton pass for the second-most touchdowns, 27, in the SEC.

Chaney arrived in Knoxville from the NFL ranks, having spent the three previous seasons as assistant coach for the St. Louis Rams.

The majority of Chaney's coaching experience, however, comes from the collegiate ranks. His coaching and recruiting turns at Purdue, Wyoming and Cal State Fullerton made him the perfect fit for Tennessee.

Chaney spent all three years in St. Louis coaching the offensive line before adding tight ends to his assignment sheet in 2008. During the 2007 campaign, Chaney helped coach an offensive line that led running back Steven Jackson to his third consecutive 1,000-yard season.

Possessing one of college football's best offensive minds, Chaney helped the Boilermakers lead the Big Ten in passing offense five times and total offense three.

Purdue was ranked in the top 10 in the nation in total offense for six seasons, including 2000, when the Boilermakers ranked fourth.

Chaney served as the offensive coordinator at Purdue from 1997-2005.

Quarterback Drew Brees, a second-round draft pick by the San Diego Chargers in 2001, was the NCAA total offense champion in 2000, averaging 349.1 yards per game, and received the Maxwell Award as the nation's outstanding player. Tim Stratton received the inaugural John Mackey Award as the nation's best tight end in 2000.

More importantly, the 2000 combination of Chaney and Brees under head coach Joe Tiller led Purdue to its first Big Ten championship and Rose Bowl berth in 33 years.

From 1997-2001, Chaney served as recruiting coordinator and helped the Boilermakers sign some of the country's top high school talent. The 1998 class was ranked second in the Big Ten and 11th nationally. Each of Chaney's last five classes was in the top 30 nationally.

Before his Purdue tenure, Chaney was offensive line coach and recruiting coordinator at Wyoming in 1995 and 1996. He joined the Cowboys





in 1993 as a graduate assistant, working with the

tight ends and recruiting.

Chaney broke into coaching at Cal State Fullerton in 1985. He served in many areas, including offensive coordinator and recruiting coordinator as well as coaching all offensive positions. Chaney had a stint as the offensive line coach at Western Michigan during the spring of 1988 before returning to Cal State Fullerton.

Chaney, a native of Holden, Mo., earned his bachelor's degree in physical education from Central Missouri State in 1985 after a career at nose guard, where he earned All-Conference honors as a senior.

He is married to Lisa, who hails from Rock Springs, Wyo., and they are the parents of daughters Elizabeth and Sara.



■ Jim Chaney, now in his second year as the Vols'

offensive coordinator, is pictured above with his

wife, Lisa, and their daughters, Elizabeth and

# Coordinators



#### First Season at Tennessee

#### The Facts

■ Born: Nov. 12, 1976 (Eugene, Ore.)

#### **■** Education

Junction City (Ore.) High School University of Oregon, 1999

#### **■** College Football

Safety/Cornerback, University of Oregon, 1995-99

#### ■ Coaching Career

Boise State 2001-02, California 2003-05, Boise State 2006-09, Tennessee 2010-present.

#### **■** Bowl Game Coaching History

2002 Humanitarian, 2003 Insight, 2004 Holiday, 2005 Las Vegas, 2006 Hawaii, 2007 Fiesta, 2008 Poinsettia, 2009 Fiesta Justin Wilcox comes to the Vols from Boise State, where for the last four seasons he served as defensive coordinator and helped the Broncos blast their way into the elite of college football. In 2009, Boise State completed a perfect 14-0 season with a Fiesta Bowl victory over TCU.

That victory lifted Boise State's record to 49-4 in four seasons with Wilcox at the defensive helm under head coach Chris Petersen.

Wilcox, 33, made his mark on the national defensive rankings this past season, guiding the Broncos to a No. 14 statistical finish in both total defense and scoring defense and a No. 3 showing in turnover margin.

Boise State bookended the season with two of its most impressive victories, clamping down on Pac-10 Conference champion Oregon 19-8 to start the year and then closing with the 17-10 triumph over previously undefeated TCU at the Fiesta Bowl.

The Broncos of 2008 were nearly as tough, finishing 12-1 and winning their second Western Athletic Conference championship in three seasons. Wilcox's defense ranked third nationally in scoring, allowing just 12.6 points per game and holding eight of its 13 opponents to 10 points or fewer.

Boise State led the WAC in total defense and scoring defense all four seasons under Wilcox.

Wilcox coached six seasons overall in Boise, also working as a graduate assistant for the Broncos from 2001-02. Among his prized stalwarts were defensive end Ryan Winterswyk and defensive back Kyle Wilson, both of whom twice earned All-WAC first team nods.

In both 2007 and 2006, the Broncos also led the WAC in rushing defense. Boise State was eighth nationally against the run during Wilcox's debut season as defensive coordinator, and his overall defensive scheme was instrumental in helping that 2006 squad to a 13-0 record and the now-famous 43-42 overtime win over Oklahoma in the Fiesta Bowl.

Before returning to Boise State as defensive coordinator, Wilcox spent three seasons (2003-05) at California as linebackers coach. Wilcox was credited with turning his linebackers into a unit that epitomized the Cal defense's swarm-to-the-ball philosophy, and the Golden Bears went to three straight bowls and combined for a 26-12 record.

In his two seasons as a graduate assistant at Boise State, Wilcox worked with the Broncos' outside linebackers. He helped Boise State to



■ Boise State finished 49-4 during Justin Wilcox's four seasons as defensive coordinator. In 2009, Wilcox's defense finished third nationally in turnover margin and 14th in scoring defense as the Broncos finished the season a perfect 14-0. Wilcox has coached in bowl games the last eight seasons, including two Fiesta Bowls.

an upset victory over No. 8 Fresno State in 2001 and a 12-1 record and No. 15 national ranking in 2002.

The Junction City, Ore., native played collegiately at Oregon from 1995-99 and was a part of four Ducks teams that advanced to bowl games. He played in the 1997 Las Vegas, 1998 Aloha, and 1999 Sun bowls. He redshirted in 1995 when Oregon participated in the Cotton Bowl.

His first three years were spent at safety before he moved to cornerback as a senior in 1999 and claimed All-Pac-10 second-team honors. Wilcox earned his bachelor's degree in anthropology from Oregon in 1999.

Wilcox is the son of Dave Wilcox, an All-Pro linebacker for the San Francisco 49ers who was inducted into the Pro Football Hall of Fame in 2000.



# T

#### **Charlie Baggett**



Assistant Head Coach/ Wide Receivers

#### First Season at Tennessee

#### The Facts

- Born: Jan. 21, 1953 (Fayetteville, N.C.)
- Wife: Lisa Baggett
- **Children:** Camille

#### **■** Education

E.E. Smith Sr. (N.C.) High School Michigan State University, 1976

#### **■** College Football

Quarterback, Michigan State, 1973-75

#### **■** Coaching Career

Bowling Green 1977-80, Minnesota 1981-82, Michigan State 1983-92, Houston Oilers 1993-94, Michigan State 1995-98, Green Bay Packers 1999, Minnesota Vikings 2000-04, Miami Dolphins 2005-06, Washington 2007-08, St. Louis Rams 2009, Tennessee 2010-present.

#### **■** Bowl Game Coaching History

1984 Cherry, 1985 Hall of Fame, 1988 Rose, 1989 Gator, 1989 Aloha, 1990 John Hancock, 1995 Independence, 1996 Sun, 1997 Aloha. NFL veteran Charlie Baggett, who has coached nine 1,000-yard receivers in the professional ranks, will serve as Tennessee's assistant head coach and wide receivers coach.

Baggett brings 33 years of coaching experience to the Vols, including 11 seasons as an NFL assistant.

Baggett had just completed his first season with the St. Louis Rams when Vols head coach Derek Dooley selected him for UT's assistant head coach.

Baggett previously was at the University of Washington, where he coached wide receivers from 2007-08. Baggett was associate head coach/offense and wide receivers coach for the Miami Dolphins from 2005-06.

Under Baggett, Dolphins wide receiver Chris Chambers recorded the most productive season of his career in 2005, catching 82 passes for 1,118 yards and 11 touchdowns and becoming the first Dolphins wide receiver to be named to the Pro Bowl since Irving Fryar in 1994.

He was wide receivers coach for the Minnesota Vikings from 2000-04, coaching Cris Carter and Randy Moss. In the first four seasons of Baggett's tenure, Moss had 376 receptions for 5,649 yards and 49 touchdowns, all of which ranked in the top three in the NFL. Carter caught 169 passes before retiring after the 2001 season. Carter (2000) and Moss (2000, 2002-03) earned four Pro Bowl invitations.

Baggett came to the Vikings following the 1999 season at Green Bay, where Packers receivers Antonio Freeman and Bill Schroeder each surpassed 1,000 yards and combined for 148 catches.

Baggett was associate head coach/wide receivers coach at his alma mater, Michigan State University, from 1995-98, his second stint at the school, having also served the Spartans from 1983-92 as wide receivers coach (1983-84, 1986-87, 1990-92) and as running backs coach (1985, 1988-89).

In 14 seasons and two tenures at Michigan State, Baggett guided such future NFL players as Andre Rison, Mark Ingram, Plaxico Burress, Lorenzo White, Muhsin Muhammad, Daryl Turner, Derrick Mason, and Courtney Hawkins.

Baggett made his NFL coaching debut with the Houston Oilers, tutoring receivers from 1993-94. In his first season with the team, Oilers receivers Haywood Jefferies and Webster Slaughter were named to the Pro Bowl.



■ Charlie Baggett, in his first year at Tennessee as assistant head coach, is pictured with his wife, Lisa. A former quarterback, Baggett is no stranger to coaching wide receivers. He did so for 11 seasons in the NFL.



Baggett began his collegiate playing career at the University of North Carolina in 1971 before transferring to Michigan State, where he started at quarterback for three seasons (1973-75).

Baggett was with the Hamilton Tiger-Cats of the CFL in 1976 before beginning his coaching



career, overseeing wide receivers and running backs at Bowling Green in 1977. Baggett moved on to coach wide receivers at the University of Minnesota from 1981-82.

A native of Fayetteville, N.C., Baggett and his wife, Lisa, have a daughter, Camille.

# 



**Offensive Line** 

#### First Season at Tennessee

#### The Facts

- Born: Nov. 19, 1958 (Malvern, Pa.)
- Wife: Terri Hiestand
- Children: Michael, Matthew, Mark and Sarah

#### **■** Education

Radnor (Pa.) High School East Stroudsburg University of Pennsylvania, 1983

#### ■ College Football

Offensive Guard, Springfield and East Stroudsburg, 1980-83

#### **■** Coaching Career

East Stroudsburg 1982-85, Pennsylvania 1986, Southern California 1987, Toledo 1988, Cincinnati 1989-93, Missouri 1994-96, Illinois 1997-2004, Chicago Bears 2005-09, Tennessee 2010-present.

#### ■ Bowl Game Coaching History

1988 Rose, 1999 Micron PC, 2001 Sugar, 2006 Super (XLI).

Assistant coach Harry Hiestand (pronounced HE-stand) comes to the Vols after five seasons as offensive line coach with the Chicago Bears, where he helped the NFL franchise to its first Super Bowl appearance in 21 years.

Before that, Hiestand coached 17 seasons at four different major college schools, the longest tenure being eight seasons as offensive line coach and assistant head coach at Illinois.

"It's a great opportunity," Hiestand said. "Being around campus, Coach Dooley and the staff that's here, you can tell they are committed to doing the right thing, winning football games and having quality people. I'm excited to be a part of what Coach Dooley's putting together here."

The 51-year-old has been coaching offensive linemen and tight ends since 1982, when he began as a student assistant at his alma mater of East Stroudsburg University. In Chicago, Hiestand molded units that were known for their physical play in the run game and ability to protect the quarterback. The NFC-champion Bears of 2006 attempted 539 passes while permitting just 25 sacks, and the 2008 squad attempted 557 passes and absorbed just 29 sacks.

During his Illinois days, Hiestand coached 12 All-Big Ten Conference selections on the offensive line. Every starting offensive lineman in Hiestand's first seven years with the Illini made it to an NFL training camp. He served as Ron Turner's assistant head coach from 2000-04.

Hiestand joined Illinois in 1997 after spending three seasons at Missouri. Prior to his stint as offensive line coach with the Tigers, he coached the same position at Cincinnati for five seasons (1989-93) and also was run-game coordinator in 1992 and offensive coordinator in 1993.

Hiestand coached tight ends and assisted with the offensive line at Toledo in 1988, was a graduate assistant at Southern California in 1987, and tight ends and assistant offensive line coach at Pennsylvania in 1986.

He became a full-time assistant coach at East Stroudsburg in 1983, staying four years at the Division II school. That was after injuries ended his playing days, which had begun at Springfield College in Massachusetts before he transferred. Hiestand earned his bachelor's degree in health and physical education from East Stroudsburg in 1983.

The Malvern, Pa., native and his wife, Terri, have three sons, Michael, Matthew and Mark, and one daughter, Sarah.



■ Harry Hiestand is pictured above with his wife, Terry, and children, Matthew, Mark and Sarah. Hiestand just finished five seasons coaching the offensive line for the Chicago Bears.







2010 Volunteers Football



#### Darin Hinshaw



First Season at Tennessee

#### The Facts

- Born: June 6, 1972 (Punta Gorda, Fla.)
- Wife: Pam Hinshaw
- Children: Sydney, Hayley, Carley, Darin Jr.

#### **■** Education

Charlotte (Fla.) High School University of Central Florida, 1993 Master's at the University of Central Florida, 1996

#### **■** College Football

Quarterback, University of Central Florida, 1991-94

#### **■** Coaching Career

Central Florida 1999-2000, Middle Tennessee 2001-05, Georgia Southern 2006, Memphis 2007-09, Tennessee 2010-present.

#### **■** Bowl Game Coaching History

2007 New Orleans, 2008 St. Petersburg.

Darin Hinshaw, Tennessee's first-year quarterbacks coach, was a record-setting quarterback during his collegiate playing days and spent the last three seasons as wide receivers coach at Memphis on the staff of Tommy West.

His two star pupils -- Duke Calhoun and Carlos Singleton -- ended their Memphis careers in 2009 as the top two wideouts in school history. Calhoun finished with school records of 212 receptions and 2,981 yards, while adding 19 TDs to tie for second all-time in Tigers history in that category. Singleton's 22 career touchdowns are a Memphis record and his 164 career receptions for 2,365 yards both are second on the U of M charts behind Calhoun.

Hinshaw, 37, joined the Memphis staff after serving one season as offensive coordinator and quarterbacks coach at Georgia Southern under former head coach Brian VanGorder. In 2006, Georgia Southern ranked 27th nationally in total offense, averaging 359.9 yards per game.

Prior to his brief Georgia Southern stint, Hinshaw worked at Middle Tennessee for five seasons. He was the running backs coach his first two seasons before being elevated to co-offensive coordinator in February 2003.

Under Hinshaw's guidance, the MTSU offense consistently led the Sun Belt Conference and was among the nation's statistical leaders. A highlight was in 2003, when the Blue Raiders offense was the highest scoring unit in the league at 27.7 points a contest.

Hinshaw made his way to Middle Tennessee from Central Florida, his alma mater, after serving on Mike Kruczek's staff. A record-setting guarterback during his playing days for the Knights, Hinshaw spent the 1999 campaign as a graduate assistant before taking over the quarterback coaching duties in 2000.

The Punta Gorda, Fla., native set numerous school records for the Knights. He finished as the career leader in every major passing category, including yards (9,000) and touchdowns (82). During his time under center, UCF had a combined 28-16 record, including a 9-3 mark in 1993 that resulted in a berth in the Division I-AA playoffs.

Hinshaw was named in 2004 to UCF's 25th Anniversary Team.

Following his playing days at UCF, Hinshaw began a career in pro football. After a brief stint with the Cleveland Browns, he spent two years with the Orlando Predators of the Arena Football League, one in the Eastern Football League, and





■ Darin Hinshaw is pictured above with his wife, Pam, and their children, Sydney, Hayley, Carley and Darin Jr. Prior to joining the Vols' staff, Hinshaw spent the previous three seasons coaching wide receivers across the state at Memphis.

wrapped up his playing days back in the Arena League playing for the Nashville Kats.

A 1993 University of Central Florida graduate, Hinshaw earned his master's in business administration from UCF in 1996.

Hinshaw and his wife, Pam, have four children: daughters Sydney, Hayley and Carley; and son Darin Jr.



# 



First Season at Tennessee

**Recruiting Coordinator** 

**Defensive Backs**/

#### The Facts

- Born: Nov. 20, 1973 (New Orleans)
- Wife: Amanda Joseph
- Children: Taylor, Lynleigh

#### **■** Education

Archbishop Shaw High School Northwestern State University, 1996

#### **■** College Baseball

Outfielder, Northwestern State, 1993-95

#### **■** Coaching Career

Archbishop Shaw High School 1999-2002, Destrehan High School 2002-05, LSU 2006, Louisiana Tech 2007-09, Tennessee 2010-present

#### ■ Bowl Game Coaching History

2007 Sugar, 2008 Independence

Terry Joseph takes over as Tennessee's defensive backs coach and recruiting coordinator under head coach Derek Dooley.

Joseph, 36, held those same duties the last three seasons on Dooley's staff at Louisiana Tech. He helped turn around a Bulldogs secondary unit that ranked dead last in the country the year before his arrival in both total defense and scoring defense to one that sliced its scoring defense average nearly in half by 2008.

That's the year Louisiana Tech won its first bowl game in 30 years at the Independence Bowl. Tech finished second in the WAC that season and played in a bowl game for only the third time since joining the major college ranks in 1989.

Defense played its part, tossing the school's first shutout -- 21-0 at San Jose State -- since 1996 for a span of 148 games and its first road shutout since 1988 for a span of 225 games.


In addition to Joseph's success on the field, he also coordinated Dooley's recruiting efforts for the Western Athletic Conference program. Tech's 2009 recruiting class ranked second in the league and Rivals.com tabbed Joseph as the No. 4 recruiter from a non-BCS school in 2008.

Joseph came to Louisiana Tech after one season of graduate assistant work on the LSU staff of Les Miles. Joseph worked under defensive coordinator and current Nebraska head coach Bo Pelini as the Tigers ended the season third nationally in total defense and pass defense, and fourth nationally in scoring defense.

Before that, Joseph gathered a wealth of knowledge of the Louisiana high school football circuit -- especially south Louisiana -- thanks to his three seasons each as an assistant coach at both Archbishop Shaw and Destrehan high schools in the New Orleans area. Joseph was at Archbishop Shaw from 1999 through 2002, and then at Destrehan through 2005.

Joseph earned his bachelor's degree from Northwestern State in 1996. He was the 1995 Southland Conference Baseball Player of the Year and went on to four minor league playing seasons in the Chicago Cubs and San Diego Padres systems.

He is married to the former Amanda Gauthe of Destrehan, La., and they are the parents of daughters Taylor and Lynleigh.



■ Terry Joseph is pictured on the left with his wife, Amanda, and their daughters, Taylor and Lynleigh. Joseph spent the previous three seasons with Derek Dooley at Louisiana Tech.





# T

#### **Eric Russell**



Special Teams Coordinator/ Tight Ends

#### First Season at Tennessee

#### The Facts

- **Born:** Dec. 30, 1967 (Spokane, Wash.)
- Wife: Shannon Russell
- Children: Hayden and Hadleigh

#### **■** Education

St. Maries (Idaho) High School University of Idaho, 1991

#### **■** College Football

Quarterback, Spokane Falls (Wash.) Community College, 1986-87

#### **■** Coaching Career

Idaho 1991, New Mexico 1993, North Texas 1994-2007, Louisiana Tech 2007-08, Texas Tech 2009; Tennessee 2010-present.

#### ■ Bowl Game Coaching History

2001 New Orleans, 2002 New Orleans, 2003 New Orleans, 2004 New Orleans, 2008 Independence, 2009 Alamo.

Tennessee head coach Derek Dooley welcomed a familiar face when he named Eric Russell to his assistant coaching staff. Russell coached two seasons under Dooley at Louisiana Tech before moving to Texas Tech for the 2009 season

The 42-year-old Russell has a reputation as one of the top special teams coaches in the country and was special teams coordinator at Texas Tech in 2009. For his efforts, Russell was a nominee for the 2009 Frank Broyles Awards honoring the nation's top assistant coaches.

Last season, the Red Raiders were third in the Big 12 and 15th nationally in kickoff returns and third among Big 12 kickoff coverage leaders. Freshman Eric Stephens finished second in the league with a 25.7-yard kickoff return average.

The Idaho native arrived in Lubbock after two highly successful seasons in the same position at Louisiana Tech under Dooley. In 2008, he helped make the Bulldogs the No. 1-ranked special teams unit in the entire nation in the accumulation of net punting, punt returns, kickoff return defense and kickoff returns. Tech scored five times on special teams in 2008, and during Russell's two seasons the Bulldogs scored via the punt return, kickoff return, blocked field goal return and blocked punt return.

Russell's work lifted punter Chris Keagle to a 41.3-yard average and first team All-WAC honors. Keagle and the punt coverage unit led the WAC in net punting and ranked 27th nationally.

The Bulldogs also developed quite a reputation for blocking kicks as freshman Dominique Faust blocked three field goals and one punt while as a team Tech blocked a total of 10 kicks over Russell's two seasons.

Before joining Dooley at Louisiana Tech, Russell spent 13 seasons at North Texas, including five as the special teams coordinator. During his tenure at North Texas, Russell helped lead the program to four-straight Sun Belt Conference titles and four-consecutive appearances in the New Orleans Bowl from 2001-04.

His Mean Green special teams units were annually ranked among the best in the Sun Belt Conference in punt returns, kickoff coverage and field goal percentage. North Texas led the Sun Belt in net punting in 2002 and 2003 and in kickoff returns in 2002. During his time as special teams coordinator, North Texas blocked 14 punts, including seven during the 2003 season.



Prior to joining the North Texas staff in 1994, Russell served as a graduate assistant at New Mexico in 1993 and at Idaho in 1991.

An all-state quarterback at St. Maries High School, Russell was named the Idaho Offensive Player of the Year as a senior before earning all-conference honors at Spokane (Wash.) Falls Community College in 1986-87. He earned his bachelor's degree in public relations from Idaho in 1991.

Russell is married to the former Shannon Cook of Tyler, Texas, and the couple has a 4-year-old son, Hayden, and a newborn daughter, Hadleigh.

■ Eric Russell is pictured above with his wife, Shannon, and their children, Hayden and Hadleigh. Russell was the special teams coach for Texas Tech in 2009.





# 



### First Season at Tennessee

### The Facts

- **Born:** Dec. 21, 1969 (Los Angeles)
- Wife: Mynique Smith
- Children: Giavani, Chuckie and Maddox

### **■** College Football

Defensive End, Northeast Oklahoma A&M College, 1988-89; University of Tennessee, 1990-91

### **■** Coaching Career

Baltimore Ravens 2008, New York Jets 2009, Tennessee 2010-present.

Tennessee's Derek Dooley completed his staff this year by naming Chuck Smith to the ninth and final assistant coach's position.

Smith is a former UT and pro football defensive star originally from Athens, Ga., where he was a teammate of Dooley's at Clarke Central High School in the 1980s.

The 40-year-old spent this past season with the New York Jets' No. 1-ranked defense as pass rush specialist and assistant defensive line coach. Jets head coach Rex Ryan first discovered Smith in Baltimore in 2008 when Ryan was the Ravens' defensive coordinator and named Smith his pass rush coach.

Smith built his coaching reputation as a defensive line specialist throughout the previous decade. There are nearly 60 NFL players over the last five seasons who Smith has personally taught, trained and mentored the art of defensive line play.

Among his star pupils are three former Vols -- Albert Haynesworth, of the Washington Redskins; Robert Ayers, a 2009 NFL first-round pick of the Denver Broncos; and Shaun Ellis, a Pro-Bowler with the New York Jets. Others include Cincinnati's Michael Johnson, Oakland's Richard Seymour, the New York Giants' Osi Umenyiora, the New York Jets' Bart Scott and Kris Jenkins, San Diego's Larry English, the Titans' Derek Morgan, Cleveland's Shaun Rogers and Seattle's Patrick Kerney, just to name a few.

In the 2009 NFL Draft, seven linemen selected in the first five rounds trained under Smith.

Smith also taught and instructed coaches from the professional to high school levels as part of Defensive Line Inc., a firm he started in 2001. Since then, Smith has concentrated his efforts on teaching and coaching what it takes to be a successful defensive lineman.

"I'm just excited about this opportunity to be a part of a program that believes not only in winning championships but also having champions off the field," Smith said. "Integrity always will be one of our goals."

Smith compiled 58½ career sacks in nine NFL seasons and captained the Falcons' first and only Super Bowl appearance following the 1998 season. He later was voted "Best Defensive Lineman in Team History" by the Atlanta Falcons fans.

Smith began his collegiate career at Northeast Oklahoma A&M, where he played two seasons and is a member of the NJCAA Hall of Fame.

At Tennessee, Smith started at right defensive end in both of his UT playing campaigns. He helped the Vols to 1990 SEC and Sugar Bowl





■ Chuck Smith is pictured above with his wife, Mynique, and their children (L to R), Giavani, Chuckie and Maddox. Smith played two seasons at right defensive end for the Vols, earning All-SEC honors as a senior in 1991.

championships and earned All-SEC honors for the 1991 Vols that advanced to the Fiesta Bowl. During his senior year, Smith made 13 of his 64 tackles behind the line of scrimmage. Nine of those stops were quarterbacks sacks for a combined minus-74 yards. He then earned MVP honors at the Senior Bowl and was a second-round selection by Atlanta in the 1992 NFL Draft.

Smith also is a member of the Athens, Ga., Sports Hall of Fame and has been honored during Tennessee football pregame ceremonies as a UT Legend. The former UT Athletics Board member was considered by his head coach, Johnny Majors, the "best defensive end I ever coached."



**2010 Volunteers Football** 



### **Lance Thompson**



Linebackers

### Second Season at Tennessee

### The Facts

- **Born:** June 4, 1964 (Atlanta)
- Children: Allie, Christina and Lane

### **■** Education

Riverdale (Ga.) High School The Citadel, 1987

### ■ College Football

Defensive End, The Citadel, 1984-87

### **■** Coaching Career

Georgia Tech 1988-89, 1990-91 (graduate assistant), Georgia Tech 1995-98, Alabama 1999-2000, Georgia Tech 2001, LSU 2002-03, Central Florida 2004-06, Alabama 2007-08, Tennessee 2009-present.

### ■ Bowl Game Coaching History

1991 Florida Citrus, 1991 Aloha, 1997 Carquest, 2000 Orange, 2001 Seattle, 2003 Cotton, 2004 Sugar, 2005 Hawaii, 2007 Independence, 2009 Sugar, 2009 Chick-fil-A.

Lance Thompson survived seemingly one 2009 injury after another to his linebacker corps and kept Tennessee's defense ranked in the top 25 nationally.

The Vols lost starting middle linebacker Nick Reveiz in the season's fourth game, then lost his replacement, Savion Frazier, just four games later. Freshman prospect Greg King was lost for the season in the Vanderbilt contest and junior stalwart LaMarcus Thompson battled a neck injury for most of the season.

Still, Thompson's charges proved difficult to stop. Senior Rico McCoy led the team with 119 tackles and topped the 300-tackle mark for his career. Freshman Herman Lathers picked up in the middle and earned Freshman All-SEC honors.

Thompson arrived in Knoxville one year ago the owner of a championship pedigree.


The Riverdale, Ga., native helped mold national title-winners at Georgia Tech and LSU, and spent his two seasons before UT rejuvenating Alabama's fortunes toward the SEC elite as outside linebackers coach and recruiting specialist. All told, Thompson has been a member of two national championship staffs, a pair of SEC titles, two ACC championships and one Conference USA divisional winner.

Thompson owns two separate coaching stints alongside Crimson Tide head coach Nick Saban, having originally worked for Saban at LSU for the 2002-03 seasons before rejoining him at Alabama in 2007. He served LSU as the assistant head coach in charge of recruiting and tight ends during their national championship season in 2003.

In addition to Saban, Thompson has worked for numerous national or conference head coaches of the year. Included on that list are Central Florida's George O'Leary, Georgia Tech's Bobby Ross and Ralph Friedgen and Alabama's Mike Dubose. Thompson also has fine-tuned his craft under such top-ranked defensive coordinators and Broyles Award candidates or recipients like Will Muschamp, Ellis Johnson, Kevin Steele, Randy Edsell, Jumbo Fisher, Kirby Smart and Monte Kiffin.

After his LSU tenure, Thompson spent three years as defensive coordinator at Central Florida.

Thompson developed one of the nation's youngest defenses in 2004, as the Golden Knights held their opposition to 21 points or less in three of the final four games of the season.



He previously served as Alabama's defensive line coach in 1999-2000.

Prior to his first two-year stint at Alabama, Thompson was a part of the Georgia Tech staff for 11 years. During his stay with the Yellow Jackets, Thompson was defensive line coach in 1998; defensive ends coach in 1996 and 1997 and tight ends coach in 1995. Thompson served as Georgia Tech's recruiting coordinator from 1995-98 and then again in 2001. Prior to serving as an on-field coach for the Yellow Jackets, Thompson held the position of Director of Football Operations at Georgia Tech from 1992-94.

Thompson got his start in coaching in 1988, serving as a graduate assistant for two years at Georgia Tech, followed by two more years as a volunteer assistant in 1990 and 1991.

Thompson was a four-year letterman at The Citadel, where he earned his bachelor's degree in education and mathematics in 1987. He is single and the father of three daughters: Allie, Christina and Lane.

■ Lance Thompson is pictured with his daughters, Allie, Christina and Lane. Thompson's linebackers overcame a pair of season-ending injuries last season to still lead the UT defense to a top-25 national ranking.



# Assistant Coaches

# **Bennie Wylie**

### **Strength and Conditioning**

### First Season at Tennessee

### The Facts

- Born: July 11, 1976 (Mexia, Texas)
- Wife: Jennifer Wylie
- Children: Braden and Caden

### **■** Education

Mexia High School Sam Houston State, 1999

### **■** College Football

Running Back, Sam Houston State 1994-97

### **■** Coaching Career

Braden and Caden.

Sam Houston State 1998-99, Dallas Cowboys 1999-2002, Dallas Desperados 2000-02, Texas Tech 2002-09, Tennessee 2010-present.

### **■** Bowl Game Coaching History

2003 Houston, 2004 Holiday, 2006 Cotton, 2006 Insight.com, 2008 Gator, 2009 Cotton, 2009 Alamo.

Bennie Wylie, 33, takes over at UT as football head strength coach after seven seasons at Texas Tech, where for the last five years he was the athletics department's head strength and conditioning coach.

The Mexia, Texas, native established himself as one of the top strength coaches in the country during his Lubbock tenure. Wylie's last five seasons helped the Red Raiders produce a 46-18 overall record in football that was third-best in the Big 12 Conference. Included was perhaps the most memorable season in Tech history, the 11-2 campaign of 2008. His training methods and dedication to the student-athlete garnered national attention not only for the school and the program, but for himself.

Prior to his appointment at Texas Tech, Wyhelping implement rehabilitation for injured players. In addition to working with the Cowboys, Wylie also spent the spring seasons heading the strength and conditioning program for

Wylie is a member of the Collegiate Strength and Conditioning Coaches Association and the Titleist Performance Institute.

He and his wife, the former Jennifer Small of Plano, Texas, are the proud parents of twin boys, 4-year-olds Braden and Caden.

lie was an assistant strength and conditioning coach with the Dallas Cowboys for four seasons, the Dallas Desperados arena football team, a property of the Dallas Cowboys.



### **Chino Fontenette**



Chino Fontenette joins the UT coaching staff as offensive graduate assistant after two seasons as run-

ning backs coach at Louisiana Tech. Fontenette helped mold the 2008 Bulldogs ground game into the second-best unit in the WAC en route to the program's signature win at the Independence Bowl. And Tech tailback Daniel Porter finished his Bulldogs career with a school-record 3,352 yards.

Fontenette earned a double major from Tulane University in media arts and marketing in 2003 and was named to the Conference USA Commissioner's Honor Roll. As a player, from 1999-2003, Fontenette saw action at running back, wide receiver and guarterback for an 8-5 squad that won the Hawaii Bowl in 2002.

He also spent 2004-05 working as an ESPN production assistant, including assignments on the NFL Draft, Sunday Night Football, the Pro Bowl and the NBA Draft. He returned to coaching as a graduate assistant for Tulane under head coach Chris Scelfo in 2005.

## **Peter Sirmon**



In his first year at Tennessee, Peter Sirmon brings a wealth of experience and knowledge to the Vols. The seven-year NFL veteran spent the last year as a

graduate assistant at Oregon, his alma mater.

Prior to a stint with the Ducks, Sirmon served as the linebackers coach, as well as coaching kick-off coverage teams, at Central Washington, his first coaching position since retiring from the NFL.

He was selected by the Tennessee Titans in the fourth round of the 2000 NFL Draft and spent his entire career playing in Nashville. For five of his seven years in the NFL, Sirmon started at linebacker for the Titans.

An All-Pac 10 linebacker, Sirmon was a four-year starter and letter winner at Oregon from 1996-1999. During his time in Eugene, Sirmon was a part of 30

Sirmon and his wife, Lindsay, have four children: Jackson, 9; Austyn, 8; Savanna, 6; and Sienna, 3.

### **Quality Control Interns** :



Blake Rolan | Offense



**Chandler Tygard** | Defense

### Strength and Conditioning Interns





**Ben Larson** 



Shawn Howe

# T

### **David Blackburn**



Senior Associate AD
Administration/Football

### The Facts

- **Born:** Sept. 19, 1965 (Loudon)
- Wife: Andrea Blackburn
- Children: Emma and Charlee

### **■** Education

Loudon High School University of Tennessee, 1989 David Blackburn continues to display his value and versatility to the University of Tennessee, serving in his second year as Senior Associate Athletics Director for Administration-Football.

Blackburn is involved with the overall administrative duties of the football program, as assigned by athletics director Mike Hamilton. He played an important role in the recent hiring of Brad Pendergrass to manage football operations. Pendergrass worked under Blackburn during a previous tenure in Knoxville.

Blackburn's duties call for working closely with Pendergrass in the oversight of all football-related operations.

He has personnel oversight as well as responsibility for the coordination of preseason camp, in-season practice sessions, travel, bowl arrangements and the football budget.

"As we continue to look for ways to increase efficiencies within the athletics department, this is a great opportunity for us to expand David's role while eliminating a vacant position on our staff," said Mike Hamilton, men's athletics director. "David has served as football operations director in the past. He has been a tremendous asset for me on the administration side and continues to become an even greater asset to UT Athletics in this



increased role."

A Loudon native, Blackburn graduated from UT in 1989 after serving two years as head football student manager under head coach Johnny Majors. He joined UT Athletics in a full-time capacity in 1991 and has served in a number of roles, including five years as assistant athletics director for football administration under head coach Phillip Fulmer.

His other positions include serving as assistant recruiting coordinator, administrative assistant for football, director of recruiting compliance for all men's teams, assistant athletics director for development, and associate athletics director for administration.

Blackburn lives in Maryville with his wife, the former Andrea Radel of Albion, Mich. They have two daughters: Emma and Charlee.

### **Brad Pendergrass**



Director of Football Operations

### The Facts

■ Born: June 25, 1976 (Oak Ridge)

### **■** Education

Huntingdon High School University of Tennessee, 1998 Master's, University of Tennessee, 2001 Brad Pendergrass was hired to return to Knoxville in April as the director of football operations on head coach Derek Dooley's staff.

Pendergrass' primary role at Tennessee is to oversee the day to day administrative operation of the football program in the areas of budgetary management, team travel, pre-season training camp and bowl planning, as well as serving as Dooley's liaison to all athletics department support units that assist the football team.

"I am extremely excited to begin working with Coach Dooley, our coaching staff, players, and administration," Pendergrass said. "The University of Tennessee is a leader in collegiate athletics in every area, and the opportunity to again be associated with this football program is something I couldn't pass up.

"It is very humbling to be able to come back and work with the great people in this building and on this campus. Coach Dooley has a comprehensive plan for our path to success and championships, and I look forward to assisting in any way possible."

Pendergrass, 33, is reuniting with David Blackburn, Tennessee's senior associate athletics director for administration. Pendergrass worked under Blackburn during his previous tenure in Knoxville, and Dooley says teaming those two up once again was an opportunity he couldn't pass up.

"We are thrilled to have Brad join our staff and glad he is coming back to UT," Dooley said. "Brad has shown the ability to handle all aspects of a major college football program. He learned well under David Blackburn here in the '90s and has paid his dues under a trio of excellent football coaches.

"And we're certainly excited to still have David on board as our senior administrator. Together, the two of them will make a great team."

Pendergrass held the director of football operations position in 2009 at Wisconsin under head coach Bret Bielema, handling the team's administrative operations, budget, team travel, and nonconference scheduling as well as other administrative duties. Wisconsin enjoyed a 10-3 record in 2009, capped by a victory over Miami in the Champs Sports Bowl in Orlando.

Prior to Wisconsin, Pendergrass spent five years at Mississippi State beginning in January 2004. He spent his first three years on Sylvester Croom's staff as assistant to the head coach, and then was promoted to coordinator of football operations in March 2007. After the 2007 season, in which Croom was named SEC Coach of the Year following MSU's

8-5 record and victory over Central Florida in the Liberty Bowl, Pendergrass was promoted to Assistant Athletic Director for Football Operations. In that role, Pendergrass was part of athletics director Greg Byrne's senior staff, while maintaining his responsibilities with the football program.

Pendergrass' first full-time position was at Tennessee in 2002 with his alma mater. Pendergrass spent a total 10 seasons with the Vols under former head coach Phillip Fulmer — rising from student manager, to graduate assistant for the coaching staff, graduate assistant in football operations and later full-time recruiting assistant. During that 10-year period, the Vols enjoyed 10 consecutive bowl game appearances, highlighted by winning the 1998 national championship and back to back SEC championships in 1997 and 1998.

A native of Huntingdon, Pendergrass received his bachelor's degree in business/marketing from UT in 1998. He earned a master's degree from UT in 2001 in human performance and sports studies, with a concentration in sport administration. Pendergrass' father, Malcolm, enjoyed a 23-year football coaching career at three different high schools in the state of Tennessee.

# OU

### **Heather Ervin**



Assistant Director of Football Operations

### The Facts

- Husband: Harry Ervin
- Children: Jasmine and Jada

### **■** Education

Sweetwater High School Troy University, 1999 Master's, Troy University, 2001 Heather Ervin is in her second year as assistant director for football operations.

Ervin's duties include assisting with all non-coaching aspects associated with football operations. This includes working with game management, coordinating player campus and off-campus housing needs and their summer employment, and working closely with the Thornton Center in managing academic demands.


In addition, Ervin serves as chief liaison to all of parent event functions as well as being routinely involved with official and unofficial recruiting visits. She also manages the Wolf-Kaplan Room pre-game and the Lauricella Center Lettermen's Room for post game functions.

The Sweetwater native joined UT Athletics in September 2001 in an administrative support role with the football office.

Ervin holds both a bachelor's and master's degree in sports management from Troy University, where she played basketball and later served as a graduate assistant coach for two years. She earlier played two seasons at Hiwassee College in nearby Madisonville. While at Hiwassee, Ervin helped the Tigers to a combined 57-10 record and two trips to the NJCAA national tournament.

During her days at Sweetwater High School, Ervin set 12 track and field school records and still owns nine of those.

Ervin and her husband, Harry, who also hails from Sweetwater, reside in Maryville with their daughters Jasmine and Jada.



Football Administration

### **Condredge Holloway**



Assistant AD
Player Relations

### The Facts

- **Born:** Jan. 25, 1954 (Huntsville, Ala.)
- Wife: Courtney Holloway
- Children: Jasmine and Condredge III

### **■** Education

Lee High School (Huntsville, Ala.) University of Tennessee, 1991

### ■ College Football

Quarterback, Tennessee, 1971-74

Condredge Holloway begins his 13th year on the Tennessee staff and continues to serve as a vital link between the current Vols football staff and its storied history.

UT's Assistant Athletics Director for Student-Athlete Relations and Letterman also is one of the most celebrated players in school history. Holloway's most recent honor was induction to the Alabama Sports Hall of Fame, the eighth hall of fame to include the former Big Orange quarterback and All-America shortstop.

Holloway, 56, is maintaining a number of his football staff duties but primarily now serves as the department's liaison with the Lettermen's Club, assisting with reunions and other projects. Public appearances on behalf of the department, always a strong suit for the popular Holloway, continue to be a major part of his job description.

Holloway also is the point person for numerous issues surrounding the conduct of a major college football program. He oversees disability insurance for the student-athletes and assists with the annual Pro Day inside the Neyland-Thompson Sports Center. And Holloway has taken great pride in helping former Vols find their niche in the business world by assisting them with contacts and employment opportunities following graduation.

Holloway remains associated in the minds of

Tennessee fans with the razzle-dazzle offense he quarterbacked during his undergraduate days of the 1970s. Nicknamed "The Artful Dodger," Holloway packed excitement into every play, whether it developed into a pass or a scramble.

In his three seasons (1972-74) as a starter, Holloway directed the Vols to the 1972 Astro-Bluebonnet, 1973 Gator and 1974 Liberty bowls and an overall record of 25-9-2. He ended his career with the best interception-to-attempt ratio in Tennessee history, throwing just 12 interceptions in 407 collegiate attempts.

In addition to being the first black quarterback at Tennessee and in the Southeastern Conference, Holloway also was the first black baseball player in UT history.

The outstanding prospect had been selected out of high school by the Montreal Expos with their first overall pick. Holloway opted instead for a two-sport collegiate career and went on to excel on the diamond. He garnered All-SEC and All-America honors as a shortstop in 1975 and finished with a .353 career average.

Two years ago, Holloway -- still the owner of UT's longest hitting streak at 27 games -- was selected to Tennessee's All-Century Baseball Team, making him the only UT student-athlete named to all-century squads in both baseball and football.



Holloway left Knoxville and played 13 seasons in the Canadian Football League, compiling impressive numbers for the Ottawa Rough Riders (1975-80), Toronto Argonauts (1981-86) and British Columbia Lions (1987). He threw for more than 25,000 yards and rushed for another 3,167 while scoring 155 touchdowns. He was league MVP in 1982.

After his professional playing days ended, Holloway returned to UT and earned his degree.

In addition to his recent induction in Alabama, Holloway is a member of the Canadian Football Hall of Fame, Tennessee Sports Hall of Fame and the UT Baseball Hall of Fame, among others.

# T

### Kris Ann Hawkins



Director of On Campus
Recruiting

### The Facts

- Husband: John Hawkins ■ Children: Reagan and Haynes
- \_

### **■** Education

Morristown West High School University of Tennessee, 2001

Kris Ann Hawkins signed on to head coach Derek Dooley's football reorganization when she was named Director of On Campus Recruiting in April.

The Morristown native initiates the plans for all on-campus activities for both official and unofficial visits and helps with mailing campaigns and general recruiting office activities.

After graduating with an English degree from UT in 2001, Hawkins began her career working for her alma mater in the university's Upward Bound programs. In 2003, she moved to the admissions office at Middle Tennessee State, assisting with student tours on the Murfreesboro campus, before returning to UT's admission's office two years later.

That's when Hawkins, as Assistant Director of Admissions, began the Orange Pride program and maintained oversight as part of her campus recruitment activities. She also helped with general student recruiting at local high schools and assisted with event planning.

Hawkins and her husband, John, who is from Knoxville, are the parents of a daughter, Reagan, and a son, Haynes.



### **Andre Lott**



Vol for Life/Character Education Coordinator

### The Facts

- Born:
- Wife: Jackie Lott
- Children: Ella Grace and Ana Lou

### **■** Education

University of Tennessee, 2000 Master's, Trevecca Nazarene University, 2010

### **■** College Football

Defensive Back, Tennessee, 1998-2001

Head coach Derek Dooley took a giant step toward his reorganization of the Tennessee brand when he named former Vols defensive back Andre Lott to the position of Vol for Life (VFL)/Character Education Coordinator.

The newly-created VFL is a comprehensive program for UT's football student-athletes that centers on four areas of personal growth: character education, life skills, career development and spiritual growth.

A former captain and four-year letterman from 1997-2001, Lott returns to Knoxville from West Tennessee where he was an assistant football coach, head track and field coach and Success Coordinator in the Hardin County school system. As Success Coordinator, Lott taught kids of all age groups real life skills, dealing in the Savannah community with such issues as broken families, drug use. bullying and teen pregnancy.

Lott's playing days in Knoxville were an exciting time for the Vols, who won 53 games in those five years, played in three BCS bowl games, captured two SEC championships and won the 1998 BCS national championship in Lott's redshirt freshman campaign.

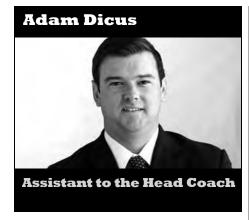
Lott was team captain in 2001 and served as a two-year member of the squad's Unity Council — a liaison group between the football team and coaching staff under Lott's head coach, Phillip Fulmer. The All-SEC defensive back was drafted in the fifth round by the Washington Redskins and played five seasons in the NFL.

Lott, 31, hails from Memphis and is married to a Savannah native, the former Jackie Givens, who will be working in Knoxville as a nurse practitioner at East Tennessee Children's Hospital. The couple has two daughters, Ella Grace and Ana Lou.



# **◆ Football Operations**

**Roger Woods** 



Adam Dicus arrived in Knoxville from Louisiana Tech having served as the assistant to head coach Derek Dooley.

His day-to-day duties at UT include research and special projects for the head coach and works with NFL scouts during their visits to Knoxville. Dicus got his start as an assistant to the director of football operations at SMU under head coach Phil Bennett After majoring in economics at SMU, Dicus spent four years working in Dallas for a hedge fund before returning to football operations at Louisiana Tech.

### **Steve Gortmaker**



Associate Strength and Conditioning Coach

Steve Gortmaker joined UT Athletics in 2009. Gortmaker came to the Vols after four seasons at South Carolina, where he was associate director of football strength and conditioning.

Gortmaker held the same position at Kansas and was head football strength and conditioning coach at Western Kentucky. He started his 12-year career at his alma mater, the University of Oklahoma, where he was a part of the BCS national championship team in 2000.

Gortmaker, 33, is a 1998 health and sports science graduate of Oklahoma. He is married to the former Brooke Martin of Irmo, S.C.

## **Steven Rubio**



Director of Player Personnel

Steven Rubio was named in February to the position of Director of Player Personnel. He works in close coordination with head coach Derek Dooley and recruiting coordinator Terry Joseph on the vital task of identifying prospective football studentathletes for the Tennessee program.

Rubio, 24, came to the Vols just before the 2009 season as a recruiting intern. Since his promotion, he now oversees all recruiting board material. Rubio handles the initial evaluation of high school and junior college prospects and serves to keep the UT coaching staff abreast of the latest trends in recruiting – whether by player position or area of the country.

The Fort Lauderdale, Fla., native came to UT from his alma mater, the University of Central Florida. Rubio worked in various roles on the Knights football staff for six years, spending the last 12 months as UCF's director of player personnel. Before that, he spent five months as the team's defensive graduate assistant.

After graduating with a sports administration degree in 2007, Rubio was named the recruiting and operations graduate assistant. Other assignments during his undergraduate days included three years as student manager and one as student intern under the offensive coordinator. Rubio's initial taste of the coaching world came as a volunteer assistant at his high school, St. Thomas Aquinas, from the summer of 2002 to the summer of 2003.

## **Kyle Strongin**



Coordinator of Football Operations

Kyle Strongin is in his second season as Coordinator of Football Operations with the Tennessee football program.

Strongin's duties include management the recruiting office and staff, oversight of initial eligibility for the football program, coordination of the walk-on program, works with the director of on-campus recruiting on official and unofficial visits, and organization of summer camps and coaching clinics. In addition, he also maintains internal and external relations with the compliance of NCAA, SEC and UT rules and regulations.

The Northern California native came to Knoxville after serving as scouting and player personnel assistant for the San Francisco 49ers in 2008. Before that, Strongin served at Mississippi, first in 2006 as a volunteer assistant on offense, and then in 2007 as director of football operations. Preceding his Ole Miss tour, Strongin worked one off-season as a special teams assistant for the Jacksonville Jaguars. He spent the 2005 football campaign as quarterbacks coach and passing game coordinator for Palm Beach (Fla.) Central High School.

Strongin, 28, earned his bachelor's degree in marketing in 2005 from the University of Oklahoma, where he was a member of the Sooners' 2002 Big 12 and Rose Bowl championship football team. A graduate of Wellington (Fla.) High School, Strongin competed in basketball, track and field, and tennis in addition to football.

**Team Chaplain** 

Chaplain Roger C. Woods III uses his visionary leadership and administrative ability to encourage, enrich and empower UT coaches and student-athletes.

Woods brings with him more than 20 years of experience working with youth ministries and programs. He is in his second year as team chaplain at Tennessee with the Fellowship of Christian Athletes (FCA), where he serves the entire UT Athletics Department.

In addition, Woods also has participated in several community initiatives: Co-Chair of the Pillar of the Community Awards Committee; Big Brothers and Big Sisters; Kappa Alpha Psi Fraternity Inc.; Board of Directors for the Intercollegiate Fine Arts Society Inc.; and Juvenile Advocate for Dekalb County for the Winning Circle Inc., just to name a few. Not only does Woods have an ability to reach and mentor people, but he also is an extraordinary role model. His leadership brings to the campus a wealth of competence and exemplary service.

The Lithonia, Ga., native also has served and ministered with the following ministers and/or artists: B.B. and C.C. Winans, Tyler Perry in his first stage play; "I Know I've Been Changed," Shun Pace Rhodes, Ann Nesby, Byron Cage, Donnie McClurkin and Danny Buggs, a former All-Pro NFL receiver.

Woods and his wife, Tia, have three children: Derrick Ezekiel, Faith Alexandria and Christian Alexander.



# T

### **Roger Frazier**



**Equipment Manager** 

Equipment Manager Roger Frazier is responsible for all football equipment issue and maintenance, in addition to handling the purchasing and inventory control of all football game and practice gear.

He also serves as president of the SEC Equipment Managers Association and assists in new product development with Adidas.

Currently in his 28th year as a full-time staffer with the Volunteers football program, the UT graduate began his career in 1978 as student manager before being named equipment manager in spring 1983.

The equipment room was renamed the Roger Frazier and Max Parrott Football Equipment Room, given in their honor by Gordon, Melissa and Hannah Summerfield, in January 2003.

Frazier graduated from Bradley Central High School in Cleveland and played football. He and his wife, Donna, have two children, Brandon and Barrett.



**Max Parrott** 



Assistant Equipment Manager

Max Parrott marks his Silver Anniversary season this year as assistant equipment manager under the direction of Roger Frazier.

Parrott began his association with the Volunteers football program as a student assistant in 1980 before coming back in 1985 to take on the equipment room duty on a full-time basis. He was promoted to his current position in 1987.

The equipment room was renamed the Roger Frazier and Max Parrott Football Equipment Room, given in their honor by Gordon, Melissa and Hannah Summerfield, in January 2003.

Parrott graduated from Soddy-Daisy High School and received his UT bachelor's degree in Arts and Sciences in 1984. He is married to the former Paige Davis of Lenoir City, and they enjoy boating on Norris Lake along with camping and snow skiing.



Allen Sitzler



Assistant Equipment Manager

Allen Sitzler joined Roger Frazier's staff as fulltime assistant equipment manager in September 2007.

The Cleveland native's responsibility includes managing the daily operation of the equipment room, from practice to scheduling, supervision of the student managers as well as ordering and maintaining the team's Adidas gear and football equipment.

Sitzler, 34, graduated from Cleveland High School and then Cleveland State Community College, playing baseball and basketball at both stops, before arriving at UT. He earned his undergraduate degree in communications, with a minor in sport management, and then completed his master's in sport administration.

During those years, Sitzler served as a student manager from 1996-2000, including the last two years as head student manager, before climbing aboard Frazier's staff in a part-time role.



Joe Harrington enters his 20th season at Tennessee as the Vols' sports technology coordinator. Although his emphasis is on football, Harrington trains the staff working with all UT men's and women's sports teams.

His primary responsibilities include compiling and editing game and practice tapes for coaching analysis, cataloging game tapes and producing "cut-ups." He also manages all equipment and design of the Vols' video department, including the team's state-of-the-art XOS Technologies editing system.

A Camillus, N.Y., native, Harrington graduated from UT in 1990 with a communications degree. The College Sports Video Association has named him SEC Video Coordinator of the Year three times (1997, 1998 and 2003).

Harrington and his wife, the former Tammy Mulling of Alva, Fla., have three children, Connor, Abigail and Hayden Jane.



# **◀ Football Operations**

### Allison Maurer



**Sports Nutritionist** 

Allison Maurer's commitment to sports nutrition is a big part of the Tennessee winning edge.

Maurer is one of only 17 full-time sports nutritionists at the NCAA Division I level and is responsible for all nutrition education with UT athletics. She conducts grocery-shopping tours for student-athletes, weightgain and weight-loss programs and performance nutrition. She handles meal planning for football and assists with meal planning for other sports, works closely with Team ENHANCE and Team EXCEL and conducts body composition testing for men's athletics.

Maurer also teaches an undergraduate nutrition class, "Sports Nutrition for Athletes," while handling the orders and distribution of NCAA-compliant nutritional supplements for all UT sports.

The Holland, Mich., native began work at UT in October 2007 after three years at Colorado. Maurer earned her undergraduate degree in nutrition and dietetics from Olivet Nazarene University in 2002, and completed her master's from Georgia State University in 2003.

She and her husband, Dan, of Addison, Ill., are the parents of Manny and Emilio.

## **Administrative Support**



**Amanda Gilpin**Staff Administrative
Assistant



**Kim Milligan** Administrative Assistant



**Angela Swinge**Recruiting
Administrative Assistant



**Logan Young**Football Operations
Assistant

## **Strength and Conditioning Support**



**Medgar Harrison** Asst. Strength and Conditioning Coach



**Dan Hamilton**Asst. Strength and
Conditioning Coach



**Troy Wills**Assoc. Strength and Conditioning Coach



Herman Demmink
Asst. Strength and
Conditioning Coach



### Jason McVeigh



Jason McVeigh enters his fifth season as Director of Sports Medicine at Tennessee, and his 12th overall with the UT athletics department.

McVeigh has been a member of the UT Sports Medicine staff since 1999, when he joined the Vols as the Director of Rehabilitation under former Head Athletic Trainer Mike Rollo. He gained his Athletic Trainer Certification in 2000, and was named after Keith Clements' departure in 2006.

Under McVeigh's supervision, the UT Sports Medicine department has added several key features to assist in the mission of providing world-class health care to all UT student-athletes.

This includes addition of a Team Physician's Clinic, on-site X-ray, baseline echocardiograms and concussion testing for all student-athletes, a revised substance abuse testing policy and procedure, and an expanded state-of-the-art physical therapy clinic, as well as development of Team EXCEL, a multi-disciplined program aimed at addressing the complex behavioral health needs of the UT student-athlete.

McVeigh graduated Summa Cum Laude from UT in 1996 with a B.S. degree in Biology. He then went on to receive his master's degree in Physical Therapy from Duke University in 1999.

He is a member of both the American Physical Therapy Association and the National Athletic Trainers Association. He currently serves as the chair of the Editorial Review Group in Athletic Training for Doody Enterprises Inc., as well as being a member of the Client Advisory Board for Aegis Sciences Corp. McVeigh has spoken at several local and national sports medicine conferences on topics related to both physical therapy and athletic training.

A native of Buffalo, N.Y., McVeigh graduated from Jonesborough's David Crockett High in 1992. He is married to the former Jennifer Bruorton of Marietta, Ga., and they are the parents of twins, Caitlin and Carson, and newborn daughter, Kennedy.



# John Dean Director of Rehabilitation

John Dean, MPT, ATC, is beginning his fifth year as the Director of Rehabilitation for the UT Sports Medicine Staff.

Prior to coming to Tennessee, John worked for the Athletic Association at Florida. At UF, he was responsible for treating all injuries to the football team and was an instructor in the Applied Physiology and Kinesiology Department teaching a course in Rehabilitation. He previously was an athletic trainer at Southern California, working with the football and baseball programs, including the Trojans' 2003 national champion football team.

A native of American Fork, Utah, Dean graduated Magna Cum Laude from San Diego State University in 2000 with a degree in kinesiology. He completed his Master's degree in physical therapy at the University of North Carolina, Chapel Hill. John is an experienced clinician and educator who is active in the National Athletic Trainers' Association and the American Physical Therapy Association. He has presented at several regional and national conferences.

He and his wife, Kris, live in Knoxville with their daughter Addison.



Robb Duncanson has entered his fifth season as UT's Associate Athletic Trainer for football. Duncanson works closely with Jason McVeigh to coordinate day-to-day medical care and medical operations. Duncanson also oversees the graduate assistant athletic trainers for football and tennis. In addition to being a Certified Athletic Trainer, he is also a Certified Strength and Conditioning Specialist and is a member of The National Athletics Trainers Association/ University Athletic Trainers Committee.

The 33-year-old came to the Vols in 2006 after four years in the same position at the University of South Florida. Prior to his tenure at USF, Duncanson served as co-head athletic trainer with the Louisville Fire of the Arena2 Football League, was a seasonal assistant athletic trainer for the New York Jets in 2001, and a summer intern for the New York Giants in 1997.

A 1999 Sports Science graduate of Elmira College, Duncanson earned his master's in Sports Administration at the University of Louisville in 2001. He was named "2005 Athletic Trainer of the Year" and received the "2004 President's Backbone Award" by the Athletic Trainers' Association of Florida.

A Middletown, N.Y., native, Duncanson is married to the former Carrie Clark, an Athletic Trainer with the Lady Vols and UT letterwinner. The Duncansons have a daughter, Avery, and a son, Cade.

# 1 Sports Medicine

### **Dr. Chris Klenck**



**Team Physician** 

Dr. Chris Klenck is a rising star in the medical profession as team physician on the UT Sports Medicine staff.

Klenck, 39, came to Knoxville in November 2006 following a primary care sports medicine fellowship at Indiana University Medical Center. He had served the Indianapolis hospital since June 2001 in the positions of Internal Medicine/Pediatrics intern, resident and chief resident.

During fellowship training, Klenck was an assistant team physician for the Indianapolis Colts preseason training camps and assisted at Purdue University, his alma mater. He worked the NFL Scouting Combines in Indianapolis, has NCAA championships experience and served as a team physician in the Indiana high school ranks.

An Evansville, Ind., native, Klenck earned his doctor of pharmacy degree from Purdue before completing his doctor of medicine degree at Indiana University School of Medicine. He is a member of the American Academy of Pediatrics, American College of Physicians, American Medical Society for Sports Medicine and American College of Sports Medicine.

Klenck is married to the former Laura Botto of Dayton, Ohio. They are the parents of three children: Jacob, Ben and Ella.

# Tennessee Physicians and Additional UT Staff



**Chad Newman** Assoc. Athletic Director, Basketball



**Jeff Wood** Asst. Athletic Trainer, Baseball



**Dr. Michael Petty** Chiropractor



**Dr. Greg Mathien**Orthopedic Surgeon



**Dr. Russell Betcher** Orthopedic Surgeon



**Dr. Matt Rappe**Orthopedic Surgeon







Volunteer Bios


2010 Signees



**Gerald Jones** helps anchor a talented and deep receiving unit this season alongside fellow senior Denarius Moore. Jones has done a little of everything for the Vols in his career: catch, rush and return kicks. He averaged more than 50 yards per game receiving last season with four touchdowns.



## **36 Anthony Anderson**



Junior Defensive Back

### 6-0 | 185 | 1L | Knoxville | Psychology

	Career Stats ■ Defense  SKS/ TFL/ FR/ INT/ HIGH											
					SKS/	TFL/		FR/		INT/	HIGH	
YEAR	G	UT	ΑT	TT	YDS	YDS	FF	YDS	PD	YDS	TKLE	
2008	2	0	0	0	0/0	0/0	0	0	0	0		
2009	12	7	2	9	0/0	0/0	1	0	3	0	4-Mem	
Totals	14	7	2	9	0/0	0/0	1	0	3	0	4-Mem	

### **Samuel Anthony ANDERSON**

**TENNESSEE TRIVIA**: Made 48 catches senior prep season for 1,010 yards and 14 TDs ... On defense, added 67 tackles, two fumble recoveries and six interceptions.

### **CAREER GAMES/STARTS: 14/1**

**2009 – Games/Starts:** 12/1 • The Knoxville native saw action in all but Auburn game, earning first career starting spot at cornerback against Vanderbilt • Finished season with nine tackles, including career-high four against Memphis • Also forced one fumble versus Tigers.

**2008 – Games/Starts:** 2/0 • Made appearances against UAB and Mississippi State • Also started at defensive back in junior varsity win over Hargrave (Va.) Military Academy, contributing one tackle.

2007 - Redshirted.


• Nominated for Wendy's Heisman Award • Knoxville News Sentinel All-PrepXtra as wide receiver and defensive back • 48 catches as senior for 1,010 yards and 14 touchdowns • On defense, recorded 67 tackles, two fumble recoveries and six interceptions • Three-year offensive and defensive starter • Freshman and sophomore teams both finished 13-1 and advanced to third playoff round • Point guard in basketball • Father, Sam, is four-time Tennessee High School Coach of the Year and currently Senior Director of Community and Neighborhood Services for City of Knoxville.

COACH AT AUSTIN-EAST HIGH SCHOOL – Kwayu Graham.

BORN: Feb. 2, 1989.

# GAME-BY-GAME STATISTICS Defense

				SKS/	TFL/		FR/		INT/
2009	UT	ΑT	TT	YDS	YDS	FF	YDS	PD	YDS
Western Ky.	1	1	2	0	0	0	0	0	0
UCLA	0	0	0	0	0	0	0	0	0
at Florida	0	0	0	0	0	0	0	0	0
Ohio	0	0	0	0	0	0	0	0	0
Georgia	0	0	0	0	0	0	0	0	0
at Alabama	0	0	0	0	0	0	0	0	0
South Carolina	0	0	0	0	0	0	0	0	0
Memphis	4	0	4	0	0	1	0	2	0
at Mississippi	0	0	0	0	0	0	0	0	0
Vanderbilt	1	0	1	0	0	0	0	1	0
at Kentucky	0	1	1	0	0	0	0	0	0
Va. Tech (bowl)	1	0	1	0	0	0	0	0	0
2009 Totals	7	2	9	0	0	1	0	3	0



### **60 Carson Anderson**



Sophomore Offensive Guard

6-2 | 280 | Florence, Ala. | Marketing & Logistics

### **Carson Caine ANDERSON**

**TENNESSEE TRIVIA**: His father, Terry, played line-backer at UT from 1976-78, and his uncle, Charlie, was a defensive end for the Vols from 1974-76.

### **CAREER GAMES/STARTS: 2/0**

**2009 – Games/Starts:** 2/0 • Saw action on offensive line against Western Kentucky and Memphis.

2008 - Redshirted.

HIGH SCHOOL – Honored as 6A All-State first-team by Alabama Sports Writers Association • PrepStar All-Region • Earned starting role on offensive line for Alabama-Mississippi All-Star Classic • All-Area and All-Region first team as senior • Named All-Area and All-Region as junior in 2006 • Earned North Alabama Elite 11 honors heading into senior season • Three-year starter • Averaged better than 90 percent grade over senior season.

**COACH AT FLORENCE HIGH SCHOOL** – Joe Hollis. **BORN:** Aug. 26, 1989.

### **SUPERLATIVES**

•2008 SEC Freshman Academic Honor Roll

# 47 Jerod Askew

Freshman Linebacker

5-11 | 230 | Chesapeake, Va. | Arts & Sciences

### Jerod Montrel ASKEW

**TENNESSEE TRIVIA**: Helped lead Oscar Smith High School to a 48-4 record during his career that included four district titles, two region titles and the 2008 state championship.

### **CAREER GAMES/STARTS: 0/0**

2009 - Redshirted.

HIGH SCHOOL – Picked as nation's No. 1 overall run-stopper by Rivals.com • SuperPrep All-American • First-team All-State as junior and senior • All-District, All-Region and All-Tidewater as sophomore, junior and senior • Selected to play in Hawaii All-Star Football Classic after senior season • Set school records for season and career tackles • Finished career second in school history in sacks • Posted 140 tackles, 22 TFLs, 10 sacks and 3 interceptions as senior • Registered 126 tackles, 20 TFL, 13 sacks and two interceptions as junior • Oscar Smith defense held opponents to 4.1 scoring average in 2008 • Team captain senior year.

# **COACH AT OSCAR SMITH HIGH SCHOOL** – Richard Morgan.

**BORN** - May 3, 1990.



Freshman Offensive Tackle

6-3 | 262 | Knoxville | Business

### **Joseph Knight AYRES**

**TENNESSEE TRIVIA**: Great-great-grandson of Brown Ayres, who served as 12th president of the University of Tennessee from 1904-19 and for whom Ayres Hall is named.

# CAREER GAMES/STARTS: 0/0 2009 – Redshirted.

HIGH SCHOOL – Played junior and senior years at Chattanooga's McCallie School • Defensive end on team that advanced to 2008 Div. II-AA state quarterfinals • Also played basketball, soccer and threw discus for track and field squad • Played as defender on soccer team that advanced to Div. II-AA state semifinals both years • Began playing varsity football as eighth-grader at Knoxville Webb and played three seasons • Spent time at defensive end, tackle and as punter on special teams • Webb won 2006 Div. II-AA state championship his sophomore year and was runner-up in 2005 • Also basketball team member.

### COACH AT CHATTANOOGA McCALLIE SCHOOL

- Rick Whitt.

**BORN** – Sept. 17, 1990.

### 39 Ben Bartholomew



Junior Tight End

### 6-1 | 247 | 2L | Nashville | Marketing/International Business

### **Benjamin Oakes BARTHOLOMEW**

**TENNESSEE TRIVIA**: Brother of former Vols fullback Will Bartholomew (1998-2001), and grandson of former UT blocking back Sam Bartholomew (1937-39).

### **CAREER GAMES/STARTS: 7/0**

**2009 – Games/Starts: 5/0 •** Third-generation Volunteer saw action in five games • Played in 11 quarters at fullback spot • Also was on second unit for kickoff returns • Named to Academic All-SEC team.

**2008** – **Games/Starts: 2/0** • Saw varsity action against UAB and Mississippi State • Also scored two touchdowns in junior varsity win over Hargrave (Va.) Military Academy • Caught 5-yard TD pass from B.J. Coleman and also ran for 15-yard score in 37-21 victory • Finished with 15 rushing yards and 14 receiving yards.

**TRACK & FIELD** – Scored for Vols in shot put at both SEC indoor and outdoor championships • Finished seventh at SEC Indoors with throw of 53-2¾, then was sixth at SEC Outdoor Championships in Knoxville with outdoor season-best of 53-3¾ • Best mark of 2010 was 53-11¾ indoors at the Virginia Tech Hokie Invitational.

**HIGH SCHOOL** – Division II-3A All-State first team by Tennessee Sports Writers Association as senior in 2007 • Division II Mr. Football Back • Member of Tennessean's All-Midstate team • No. 12 prospect on Knoxville News Sentinel Top 25 • PrepStar All-Region • Rushed for career high 162

yards in 2007 season opener against Antioch • Lead blocker for pair of 1,000-yard rushers and carried ball 57 times for 406 yards as senior • Also caught 13 passes for 145 yards and two touchdowns • As senior, had more than 100 tackles • Tallied 19 tackles for loss, six sacks and three forced fumbles as junior in 2006 • Helped MBA to record 13 wins on way to undefeated Division II-2A state championship • Three-year starter at middle line-backer, two-year starter at fullback • Also participated in wrestling and track and field • Won 2007 state shot put championship with throw of 51 feet, 2 inches • Won 2007 state wrestling championship in 215-pound division.

# **COACH AT MONTGOMERY BELL ACADEMY –** Daniel McGugin.

**BORN** - July 31, 1989.

### **SUPERLATIVES**

- 2009 Academic All-SEC
- 2008 SEC Freshman Academic Honor Roll

### **86 Willie Bohannon**



# Sophomore Defensive End

6-3 | 238 | 1L | Mobile, Ala. | Psychology

# Career Stats Defense

 YEAR
 G
 UT
 AT
 TT
 YDS
 YDS
 FF YDS
 PD YDS
 TKLE

 2009
 13
 7
 7
 14
 1/7
 2/12
 1
 1/0
 0
 0/0
 3-Mem

### **Willie Sanders BOHANNON**

**TENNESSEE TRIVIA**: Shared Tennessee's 2010 John Stucky Off-Season Award presented to the players who demonstrate the best physical and mental conditioning during the off-season program.

### **CAREER GAMES/STARTS: 13/1**

2009 – Games/Starts: 13/1 • Made immediate impact as freshman, seeing action in every game • Recorded one sack against UCLA that forced Bruins punt • Earned first collegiate start against South Carolina and recorded three tackles • Also recorded tackle for loss against Gamecocks on key third-down play to stop USC drive • Matched career-high tackle total against Memphis • Finished season with 14 tackles.

The Volumeers

2008 - Redshirted.

**HIGH SCHOOL** – Set his high school record for sacks in one season with 18 as sophomore • Twice named Honorable Mention All-State by Alabama Sports Writers Association • PrepStar All-Region • Started at linebacker in Alabama-Mississippi All-Star Classic in 2007 • Named All-Region first team in 2006 and 2007, and All-Region second team in 2005 • As senior, totaled 73 tackles, 12 tackles for loss, nine sacks and two forced fumbles in 11 games • Tallied 57 tackles with 15 sacks as junior in 2006 • As sophomore, totaled 70 tackles and 18 sacks • Recorded five sacks as freshman • Played basketball as junior and member of track and field team as sophomore • Defensive team captain as senior • Defensive player of the year as senior and sophomore.

**COACH AT BLOUNT HIGH SCHOOL** – Ben Harris. **BORN** – Nov. 7, 1988.

### GAME-BY-GAME STATISTICS

■ Defense

				SKS/	TFL/		FR/		INT/
2009	UT	ΑT	TT	YDS	YDS	FF	YDS	PD	YDS
Western Ky.	0	0	0	0	0	0	0	0	0
UCLA	1	1	2	1/7	1/7	1	0	0	0
at Florida	0	0	0	0	0	0	0	0	0
Ohio	0	2	2	0	0	0	0	0	0
Auburn	0	0	0	0	0	0	0	0	0
Georgia	0	1	1	0	0	0	0	0	0
at Alabama	0	0	0	0	0	0	0	0	0
South Carolina	3	0	3	0	1/5	0	0	0	0
Memphis	2	1	3	0	0	0	0	0	0
at Mississippi	0	1	1	0	0	0	0	0	0
Vanderbilt	0	0	0	0	0	0	0	0	0
at Kentucky	0	1	1	0	0	0	1/0	0	0
Va. Tech (bowl)	1	0	1	0	0	0	0	0	0
2009 Totals	7	7	14	1/7	2/12	1	1/0	0	0





Senior Defensive Tackle

### 6-3 | 293 | Memphis | Logistics & Transportation

### **Minor Christopher BOWENS**

**TENNESSEE TRIVIA:** Discus thrower earned 2008 All-OVC track and field status while at Tennessee State after placing third at the league meet with a distance of 149 feet, 8 inches.

### **CAREER GAMES/STARTS: 3/0**

2009 - Squad member.

2008 - Sat out as transfer from Tennessee State.

**2007** – **Games/Starts: 3/0** • Played defensive tackle for Tennessee State, compiling four stops • Included was one shared tackle for loss (-3 yards).

2006 - Redshirted.

**TRACK & FIELD** – Finished 10th in discus at 2010 SEC Outdoors with a toss of 146-1 • Career-best fling of 157-0 to place eighth at Sea Ray Relays.

HIGH SCHOOL – Played in 2005 Liberty Bowl All-Star Game • All-Region and All-District • Compiled 78 tackles, eight sacks and three fumble recoveries for 12-1-1 team that advanced to Class 5A state semifinals • Played for Class 3A state champion as frosh • All-Metro track and field, placing twice in state discus championship.

**COACH AT TENNESSEE STATE UNIVERSITY** – James Webster.

**COACH AT RIDGEWAY HIGH SCHOOL** – John Cooley.

**BORN** - Oct. 26, 1987.

### 27 Nick Branum



Freshman
Defensive Back

### 5-10 | 180 | Knoxville | Sport Management

### **Nicholas Tyler BRANUM**

**TENNESSEE TRIVIA**: Named Defensive MVP of 2008 Class 3A state championship game after helping Knoxville Catholic to 28-18 win over Memphis Mitchell with fourth-quarter interception and 56-yard return to set up clinching score.

# CAREER GAMES/STARTS: 0/0 2009 – Redshirted.

HIGH SCHOOL - Named All-Knoxville Interscholastic League and second team News Sentinel All-PrepXtra · Competed in both Toyota East-West and Tennessee-Kentucky all-star games, contributing interception against Kentucky • Played only his senior season at Knoxville Catholic after sitting out one season as transfer and missing his junior year because of injury • Played cornerback, wide receiver and running back • Made most of his one season by helping Irish to perfect 15-0 season and Class 3A state championship • In title game, caught 55-yard TD pass and made key interception in 28-18 win over Memphis Mitchell • Finished year with 35 tackles, nine pass breakups and three interceptions • Added 14 catches for 343 yards and six TDs, along with single touchdowns by rushing and kickoff return • Also qualified for state track and field meet in 100M and long jump but could not compete because of injury • His father, Carson Branum, walked on and played for Vols football squad in early 1980s.

COACH AT KNOXVILLE CATHOLIC HIGH SCHOOL – Mark Pemberton. BORN – April 2, 1991.

### 8 Tyler Bray



Freshman Quarterback

### 6-6 | 210 | Kingsburg, Calif. | Arts & Sciences

### **Tyler Ian BRAY**

**TENNESSEE TRIVIA:** Finished his career second on California's Valley Section passing list with more than 8,000 yards at Kingsburg High School.

### CAREER GAMES/STARTS: 0/0

**HIGH SCHOOL** - Practiced with Vols during mid-December lead in to Chick-fil-A Bowl, then enrolled at UT in January and participated in spring drills • Member of PrepStar Top 150 Dream Team Valley League Offensive Player of the Year as senior and league Most Valuable Player • Led Kingsburg to perfect 13-0 season and Valley championship while completing 185-of-302 passes (61.2 percent) for 3,321 yards and 41 TDs • Added 171 yards on ground • As junior in 2008, threw for 2,411 yards and 26 touchdowns • As sophomore, completed 99 passes for 1,784 yards • Named junior and sophomore of the year for Valley League in 2008 and 2007 • During freshman campaign of 2006, threw for 1,100 yards • Also standout on basketball court while averaging nearly 20 points and nine rebounds as junior • Competed in baseball for Kingsburg, finished junior season batting .455 with one home run and 20 RBIs Also finished with a 2-1 record on the mound with a 4.94 ERA and 32 strikeouts.

**COACH AT KINGSBURG HIGH SCHOOL** – John Sweeney.

**BORN** – Dec. 27, 1991.

# 56 J.R. Carr

Freshman Deep Snapper

### 5-10 | 215 | Lomita, Calif. | Communications

### **James Richard CARR**

**TENNESSEE TRIVIA**: Offered and accepted a preferred walk-on spot with the Vols after being rated the No. 2 long snapper in the Class of 2009 at the prestigious Chris Sailer Kicking School, under the tutelage of long-snapping instructor Chris Rubio.

### **CAREER GAMES/STARTS: 0/0**

2009 - Redshirted.

**HIGH SCHOOL** – Spent time at Chris Sailer Kicking School under long-snapping tutelage of Chris Rubio • Began snapping on varsity team during freshman campaign and snapped all four seasons • Added duties at linebacker and became three-time All-League selection at that position • Helped South Torrence to league championship during sophomore season.

# **COACH AT SOUTH TORRANCE HIGH SCHOOL** – Josh Waybright.

**BORN** – July 16, 1990.

12 110



Sophomore Wide Receiver

### 6-0 | 184 | Knoxville | Finance

### **Christopher Tyler CATES**

**TENNESSEE TRIVIA:** Named Region MVP in 2007 as senior quarterback, throwing for more than 2,400 yards and 27 touchdowns.

### **CAREER GAMES/STARTS: 0/0**

2009 - Squad member.

**HIGH SCHOOL** – Offensive Region 2-2A MVP as senior quarterback and team captain for 8-4 squad that advanced to playoffs •Threw for more than 2,400 yards and 27 touchdowns that year • Varsity team member all four years in three sports • Also played basketball and baseball • Twice named All-District in baseball, once as catcher and also as athlete when he played several positions.

### COACH AT CHRISTIAN ACADEMY OF KNOX-

**VILLE** – Rusty Bradley. **BORN** – Aug. 9, 1989.

### **45 Kevin Cooper**



### Senior Fullback

**Career Stats** 

### 6-0 | 242 | 2L | Chattanooga | Sport Management

■ Rushi	ng							
			NET	AVG	AVG			HIGH
YEAR	G	ATT	YDS	ATT	GM	TD	LONG	YDS
2007	7	0	0			0		
2008	12	5	10	2.0	0.8	0	4-Van	6-Van
2009	13	1	3	3.0	0.2	0	3-Van	3-Van
Totals	32	6	13	2.2	0.4	0	4-Van	6-Van
■ Receiv	/ing							
			NET	AVG	AVG			HIGH
YEAR	G	REC	YDS	REC	GM	TD	LONG	YDS
2007	7	0	0			0		
2008	12	7	42	6.0	3.5	0	9-2x	27-UCLA
2009	13	12	110	9.2	8.5	1.2	23-Ohio	31-Ohio

### **Kevin Anson COOPER**

Totals

**TENNESSEE TRIVIA**: Twice named Tennessee sportswriters All-State in high school and was 2006 Division II-AAA Mr. Football finalist.

8.0 4.8 123-Ohio 31-Ohio

### **CAREER GAMES/STARTS: 32/19**

**2009** – **Games/Starts:** 13/9 • Breakout season at fullback, leading way for Montario Hardesty to rush for 1,345 yards • Vol fans took notice that he was just not blocker as he caught 2-yard TD pass against South Carolina on fourth-down play • Longest play was 23-yard catch and run against Ohio • Also had 22-yarder against Vanderbilt • Finished season with 12 catches for 110 yards.

**2008 – Games/Starts: 12/10** • Appeared in every game, making 10 starts • Rushed five times for 10 yards while serving as blocking back for Vols rushing game • Showed agility out of back-

field, catching seven passes for 42 yards • Best showing was in opener against UCLA, with four catches for 27 yards.

**2007** – **Games/Starts: 7/0** • Emerged as goal line blocking specialist • Made collegiate debut against Georgia and appeared in seven total games as true freshman • Also played against SEC foes Mississippi State, Alabama, South Carolina, Vanderbilt and Kentucky.

HIGH SCHOOL – PrepStar All-Southeast Region
• Chattanooga Times Free Press 2006 Best of
Preps • Division II Offensive Player of the Year and
Player of the Decade at running back • Rushed
for 1,891 yards and 14 touchdowns as senior •
Added 29 receptions that year for 241 yards and
two TDs • During junior season, rushed for 1,054
yards and 15 touchdowns • Three-year running
back and line-backer starter • Also three-year
starter at forward on basketball team, earning
Division II All-State and All-Tournament honors.

**COACH AT BAYLOR SCHOOL** – Phillip Massey. **BORN** – Jan. 11, 1989.

# GAME-BY-GAME STATISTICS ■ Rushing & Receiving

The Volunteers

2008	ATT	YDS	TD	REC	YDS	TD
at UCLA	1	1	0	4	27	0
UAB	0	0	0	1	1	0
Florida	0	0	0	0	0	0
at Auburn	0	0	0	0	0	0
Northern Illinois	0	0	0	0	0	0
at Georgia	0	0	0	0	0	0
Mississippi State	0	0	0	1	9	0
Alabama	0	0	0	0	0	0
at South Carolina	2	3	0	0	0	0
Wyoming	0	0	0	0	0	0
at Vanderbilt	2	6	0	1	5	0
Kentucky	0	0	0	0	0	0
2008 Totals	5	10	0	7	42	0
2009		YDS	TD		YDS	TD
Western Ky.	0	0	0	2	25	0
Western Ky. UCLA	0	0	0	2	25 1	0
Western Ky. UCLA at Florida	0 0	0 0	0 0	2 1 2	25 1 16	0 0
Western Ky. UCLA at Florida Ohio	0 0 0	0 0 0 0	0 0 0	2 1 2 2	25 1 16 31	0 0 0
Western Ky. UCLA at Florida Ohio Auburn	0 0 0 0	0 0 0 0	0 0 0 0	2 1 2 2 0	25 1 16 31 0	0 0 0
Western Ky. UCLA at Florida Ohio Auburn Georgia	0 0 0 0 0	0 0 0 0 0	0 0 0 0 0	2 1 2 2 0 2	25 1 16 31 0 8	0 0 0 0
Western Ky. UCLA at Florida Ohio Auburn Georgia at Alabama	0 0 0 0 0 0 0	0 0 0 0 0	0 0 0 0 0	2 1 2 2 0 2 0	25 1 16 31 0 8 0	0 0 0 0 0
Western Ky. UCLA at Florida Ohio Auburn Georgia at Alabama South Carolina	0 0 0 0 0 0	0 0 0 0 0 0 0 0	0 0 0 0 0 0 0 0	2 1 2 2 0 2 0 2	25 1 16 31 0 8 0 7	0 0 0 0 0 0 0
Western Ky. UCLA at Florida Ohio Auburn Georgia at Alabama South Carolina Memphis	0 0 0 0 0 0	0 0 0 0 0 0	0 0 0 0 0 0 0 0 0 0	2 1 2 2 0 2 0 2 0 2	25 1 16 31 0 8 0 7	0 0 0 0 0 0 0
Western Ky. UCLA at Florida Ohio Auburn Georgia at Alabama South Carolina Memphis at Mississippi	0 0 0 0 0 0 0	0 0 0 0 0 0 0	0 0 0 0 0 0 0 0 0	2 1 2 2 0 2 0 2 0 0	25 1 16 31 0 8 0 7 0	0 0 0 0 0 0 0 0
Western Ky. UCLA at Florida Ohio Auburn Georgia at Alabama South Carolina Memphis at Mississippi Vanderbilt	0 0 0 0 0 0 0 0 0	0 0 0 0 0 0 0 0	0 0 0 0 0 0 0 0 0 0 0	2 1 2 2 2 0 2 0 2 0 0 2	25 1 16 31 0 8 0 7 0 0 22	0 0 0 0 0 0 0 0
Western Ky. UCLA at Florida Ohio Auburn Georgia at Alabama South Carolina Memphis at Mississippi	0 0 0 0 0 0 0	0 0 0 0 0 0 0	0 0 0 0 0 0 0 0 0	2 1 2 2 0 2 0 2 0 0	25 1 16 31 0 8 0 7 0	0 0 0 0 0 0 0 0



2009 Totals



### 13 Geoff Courtney



Senior Wide Receiver/Holder

### 6-1 | 180 | Knoxville | Economics

### **Geoffrey Michael COURTNEY**

**TENNESSEE TRIVIA:** Played high school football for his father, Eddie Courtney, who has been the head coach at Farragut since 1996.

### **CAREER GAMES/STARTS: 0/0**

**2009** – Squad member.

**2008** – Squad member. Participated in Tennessee's 37-21 junior varsity win over Hargrave (Va.) Military Academy.

2007 - Squad member.

2006 - Redshirted.

HIGH SCHOOL – All-Region 2-5A in 2005 for 10-3 squad that advanced to state quarterfinals • Served as Farragut High team captain that year • Helped team to 9-3 finish and second round of playoffs in 2004 • Started 35 consecutive games at combination of wide receiver, defensive back, punt returner and place-holder • Also played basketball first two seasons of high school.

**COACH AT FARRAGUT HIGH SCHOOL** – Eddie Courtney.

**BORN** - June 16, 1988.

### **SUPERLATIVES**

2007 Academic All-SEC

### **96 Chad Cunningham**



Senior Punter/Placekicker

### 6-2 | 210 | 3L | Dawsonville, Ga. | Graduate Sport Psychology

# Career Stats Punting

YEAR	Ğ	NO	YDS	AVG	TB	FC	120	50+	BK	LONG
2007	5	3	122	40.7	0	3	1	0	0	46-SM
2008	12	25	988	39.5	3	6	11	3	2	57-Aub
2009	13	55	2,313	42.1	6	9	12	12	1	58-Ala
Totals	30	83	3.423	41.2	9	18	24	15	3	58-Ala

### **Chad Ray CUNNINGHAM**

**TENNESSEE TRIVIA:** First major college signee from Dawson County High School and the son of former Vols offensive guard Rory Cunningham, who lettered in 1980.

### **CAREER GAMES/STARTS: 30/19**

2009 – Games/Starts: 13/13 • Handled punting duties for Vols and finished with 55 attempts for 42.1-yard average • Had 12 punts downed inside 20-yard line against only six touchbacks • Launched career-long boot of 58 yards against Alabama • Also handled kickoff duties • Didn't merely watch after kicking either as he was third on team in special teams tackles with seven • Also booted 39-yard field against South Carolina • Finished season 1-of-3 on field goals (two misses were from 40-plus yards) and made all four of his extra point attempts.

**2008 – Games/Starts: 12/5** • Started first five games and punted 25 times for 39.5-yard average • Best effort was final start, punting three times against Northern Illinois for 45.3-yard average • Finished with 11 punts downed inside 20-yard line against only three touchbacks • Also handled 40 of team's 46 kickoffs, sending three for touchbacks.

**2007 – Games/Starts: 5/1 ·** Capable dual threat who handled kickoff duties during five games and punting duties in one game • Punted three times against Southern Miss for 40.7-yard average in first career start.

2006 - Redshirted.

HIGH SCHOOL – 2005 All-State and twice named All-Area • Averaged 46 and 41 yards per punt, respectively, during final two seasons • Made 19-of-24 field goal tries over last three years • Set school record for longest punt (71) • Made 60-of-65 PATs as junior • During career at quarterback, threw for more than 4,100 yards and accounted for better than 40 touchdowns • Four-year starter at quarterback, kicker and safety • Also played soccer three years and basketball two.

# COACH AT DAWSON COUNTY HIGH SCHOOL – Jeff Lee.

NO YDS AVG TR FC 120 50+ LONG

**BORN** - Jan. 12, 1988.

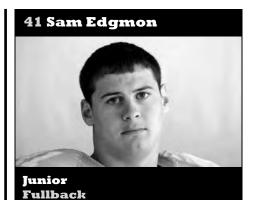
### **SUPERLATIVES**

2007

•2009 Academic All-SEC•2006 SEC Freshman Academic Honor Roll

# GAME-BY-GAME STATISTICS ■ Punting

2007	NO	103	AVG	ID	rc	120	3U+	LONG
Southern Miss.	3	122	40.7	0	3	1	0	46
2007 Totals	3	122	40.7	0	3	1	0	46
2008	NO	YDS	AVG	TB	FC	120	50+	LONG
at UCLA	6	234	39.0	1	1	2	0	43
UAB	2	69	34.5	0	0	1	0	38
Florida	4	150	37.5	0	1	1	0	44
at Auburn	10	399	39.9	2	3	5	2	57
Northern Illinois	s 3	136	45.3	0	1	2	1	53
2008 Totals	25	988	39.5	3	6	11	3	57
2009	NO	YDS	AVG	TB	FC	120	50+	LONG
UCLA	3	149	49.7	0	1	0	1	57
at Florida	3	118	39.3	1	0	0	0	44
Ohio	5	181	36.2	0	1	1	0	43
Auburn	8	334	41.8	0	3	4	2	53
Georgia	4	179	44.8	1	0	3	1	50
at Alabama	5	185	37.0	0	1	1	1	58
South Carolina	7	313	44.7	1	1	0	1	55
Memphis	1	38	38.0	0	0	0	0	38
at Mississippi	5	193	38.6	0	1	0	1	51
Vanderbilt	3	138	46.0	0	0	1	1	52
at Kentucky	5	229	45.8	2	0	1	2	54
Va. Tech (bowl)	6	256	42.7	1	1	1	2	54
2009 Totals	55	2,313	42.1	6	9	12	12	58



### 5-11 | 237 | 1L | Pulaski | Sport Management

### **Samuel Douglas EDGMON**

**TENNESSEE TRIVIA**: Set the Giles County High School record of 333 rushing yards against Marshall County and finished his senior season with nearly 1,600 yards en route to All-State honors by the Tennessee Sports Writers Association.

### **CAREER GAMES/STARTS: 11/0**

**2009 – Games/Starts: 11/0 ·** Saw action on kick-off return unit • Returned two kickoffs for total 18 yards, with long return of 10 yards • Played in 30 quarters in 11 games on kickoff returns.

**2008** – Squad member. Leading rusher with 43 yards on nine carries in Tennessee's 37-21 junior varsity win over Hargrave (Va.) Military Academy • Scored Vols' final TD on 1-yard dive.

2007 - Redshirted.

HIGH SCHOOL – 2006 TSWA All-State tailback selection • Also earned All-Midstate honors from The Tennessean in addition to being named Region Offensive MVP • Team finished 11-2 and advanced to state quarterfinals • Played safety on defense • All-Region junior year • Played for different head coach all four seasons of high school • Set school record of 333 rushing yards against Marshall County and finished senior season with nearly 1,600 yards • Played four seasons at first base and outfield for baseball team.

# **COACH AT GILES COUNTY HIGH SCHOOL** – David O'Conner.

**BORN** – Feb. 14, 1989.

# 12 Chris Eggert

Junior Wide Receiver

### 5-10 | 205 | Knoxville | Sport Management

### **Christopher Leroy EGGERT**

**TENNESSEE TRIVIA**: Played his freshman collegiate season at the University of the Cumberlands for the 2007 Mid-South Conference champions.

### **CAREER GAMES/STARTS: 4/0**

**2009** – Squad member.

**2008** – Sat out as transfer from University of the Cumberlands.

**2007** – **Games/Starts: 4/0** • Played freshman season for NAIA school in Williamsburg, Ky. • Key reserve at wide receiver played in four games for 2007 Mid-South Conference champions.

HIGH SCHOOL – Advanced to state quarterfinal round all three seasons • Led 2006 team with 30 catches for 386 yards • Best outings were against Ooltewah in consecutive weeks (one in playoffs), with pair of 100-yard games • Also played linebacker on defense.

COACH AT UNIVERSITY OF THE CUMBER-LANDS – John Bland.

**COACH AT FARRAGUT HIGH SCHOOL** – Eddie Courtney.

**BORN** – Feb. 1, 1989.

### **82 Cory Eichholtz**



Sophomore Wide Receiver

### 5-8 | 183 | 1L | Knoxville | Logistics

### William Cory EICHHOLTZ

**TENNESSEE TRIVIA**: Second generation in Eichholtz family to letter at wide receiver for the Vols. His father, Bill, earned his letter in 1984 under head coach Johnny Majors.

### **CAREER GAMES/STARTS: 8/0**

**2009 – Games/Starts: 8/0 •** Totaled three tackles on special teams during season • Played in last eight games, beginning with Georgia • Participated in 21 quarters as lead gunner on kickoff coverage team • Had three tackles – two solo and one unassisted.

2008 - Redshirted.

HIGH SCHOOL – Earned All-Region as senior
• His 2007 team finished 12-2 and advanced to
Class 6A state semifinals before losing 17-14 to
eventual champion Smyrna and current teammate Rod Wilks • Led Region 1 in both receptions
(44) and yards (600) and scored four touchdowns
• At safety, added 28 tackles with two interceptions and eight pass breakups • Lettered three
seasons and was two-year, two-way starter in
addition to kick return duties • Ran three years
on track and field squad, specializing in 100M,
200M, relays and long jump.

# COACH AT BEARDEN HIGH SCHOOL – Brad Taylor

**BORN** – June 11, 1989.

### 25 Art Evans



Junior Defensive Back

### 6-0 | 185 | 2L | Lakeland, Fla. | Africana Studies

# Career Stats ■ Defense SKS/ TFL/ FR/ INT/ HIGG YEAR G UT AT TT YDS YDS FF YDS PD YDS TKL TWD YDS FF YDS YD YDS TKL 2008 10 0 0 0 0 0/0 0/0 0 0 0 0/0 0 0 0 0/0

Totals 22 24 15 39 0/0 1/1 1 0 3 0/0 5-2x

2009 12 24 15 39 0/0 1/1 1 0 3 0/0

### **Arthur Lee EVANS**

**TENNESSEE TRIVIA**: Finished with 11 interceptions his junior high school season, returning two kickoffs for touchdowns to go with eight punt returns for TDs that same season.

### **CAREER GAMES/STARTS: 22/12**

2009 - Games/Starts: 12/12 • One of season's top surprises stepped up during offseason drills and fall camp to earn starting spot at right cornerback • Steady performer for Vols, recording 39 tackles and contributing three pass breakups • Season-high five tackles against both Ohio and Auburn • Pass deflections came against Georgia, South Carolina and Memphis • Forced one fumble versus Georgia • Only missed start was regular season finale at Kentucky because of injury • Compiled at least four tackles in nine different games, including Chick-fil-A Bowl against Virginia Tech.

**2008 – Games/Starts: 10/0** • Appeared in season's final 10 games • Made first UT showing against Florida in third game and saw action in every game rest of season • Did not record a tackle but was part of defensive secondary unit that finished fourth in NCAA in passing defense.

**2007** – Redshirted.

HIGH SCHOOL – Enrolled at UT in January 2007 and participated in spring drills • First-team Class 1B All-State wide receiver by Florida High School Athletic Association • Caught 62 passes for 1,329 yards (21.9-yard average) and 15 touchdowns as junior in 2005 • Led team to championship game as senior • Four-year letterman in football and lettered three years each in basketball and track and field • Played small forward and both guard positions for hoops team, while specializing in 100M and 200M events in track • Best times were 10.3 in the 100M and 21.5 for the 200M.

The Volumteers

COACH AT EVANGEL CHRISTIAN HIGH SCHOOL – Dedrick Dodge.
BORN – June 19, 1988.

# GAME-BY-GAME STATISTICS Defense

### Detense

5-2x

				SKS/	TFL/		FR/	- 11	NT/
2009	UT	ΑT	TT	YDS	YDS	FF Y	YDS	PD Y	/DS
Western Ky.	0	0	0	0	0	0	0	0	0
UCLA	1	3	4	0	0	0	0	0	0
at Florida	2	1	3	0	0	0	0	0	0
Ohio	3	2	5	0	0	0	0	0	0
Auburn	2	3	5	0	0	0	0	0	0
Georgia	4	0	4	0	1/1	1	0	1	0
at Alabama	1	1	2	0	0	0	0	0	0
South Carolina	3	0	3	0	0	0	0	1	0
Memphis	4	0	4	0	0	0	0	1	0
at Mississippi	0	3	3	0	0	0	0	0	0
Vanderbilt	1	1	2	0	0	0	0	0	0
Va. Tech (bowl)	3	1	4	0	0	0	0	0	0
2009 Totals	24	15	39	0	1/1	1	0	3	0





### 38 C.J. Fleming



Junior Defensive Back

### 5-10 | 173 | Richmond, Va. | Sociology: Criminal Justice

# Career Stats Defense

					SKS/	TFL/		FR/		INT/	HIGH
YEAR	G	UT	ΑT	TT	YDS	YDS	FF	YDS	PD	YDS	TKLE
2008	0	0	0	0	0/0	0/0	0	0	0	0/0	
2009	4	2	1	3	0/0	0/0	0	0	1	0/0	3-Mem
Totals	4	2	1	3	0/0	0/0	0	0	1	0/0	3-Mem

### **Carroll Jerome FLEMING**

**TENNESSEE TRIVIA**: Had six interceptions in high school game against Varina, returning one 87 yards for a touchdown.

### **CAREER GAMES/STARTS: 4/0**

**2009 – Games/Starts: 4/0 •** Saw action against Western Kentucky, Memphis and Vanderbilt during regular season • Contributed collegiate-high three tackles against Memphis • Also played in first half against Virginia Tech in Chick-fil-A Bowl.

**2008** – Squad member. Started in secondary and finished with two tackles in Tennessee's 37-21 junior varsity win over Hargrave (Va.) Military.

2007 - Redshirted.

HIGH SCHOOL – PrepStar All-Southeast Region

• Twice named All-State second team by Associated Press and Virginia High School Coaches

Association • Also 2005 and 2006 All-Metro by

Richmond Times-Dispatch, as well as All-District

and All-Region • Had six interceptions in game

against Varina, returning one of those for 87-yard

TD • Also had 26 tackles and seven additional

pass-breakups in that same contest • Blocked


three kicks senior season • As junior, tallied 39 tackles, seven interceptions, 12 pass breakups, three forced fumbles and three blocked kicks • Three-year letterman starter • Also lettered three years in track and field.

### **COACH AT HIGHLAND SPRINGS HIGH SCHOOL**

- Scott Burton.

**BORN** – April 12, 1988.

### 90 Steven Fowlkes



Sophomore
Defensive Tackle

### 6-5 | 253 | College Park, Ga. | Arts & Sciences

### Steven David FOWLKES

**TENNESSEE TRIVIA**: Played defensive end in 2008 Georgia North vs. South All-Star Game.

### **CAREER GAMES/STARTS: 3/0**

**2009 – Games/Starts: 3/0 •** Played in three quarters against Western Kentucky, finishing with shared tackle for loss • Also had appearances against Memphis and Mississippi • Best tackle performance was two stops against Memphis.

2008 - Redshirted.

HIGH SCHOOL – Class 4A All-State, All-Region and All-County in 2007 • All-Area as wide receiver and defensive end • PrepStar All-Region • Caught 24 passes for 400 yards and six TDs that year while adding 53 tackles and 13½ sacks • Totaled 49 tackles and six sacks in just five games as junior in 2006 (missed 5 games with elbow injury) • Played basketball as freshman and sophomore.

# **COACH AT BANNEKER HIGH SCHOOL** – Benny Crane

**BORN** – June 10, 1990.

### **43 Savion Frazier**



Senior Linebacker

6-0 | 221 | 3L | Woodbridge, Va. | Psychology

# Career Stats Defense

					SKS/	TFL/		FR/		INT/	HIGH
YEAR	G	UT	ΑT	TT	YDS	YDS	FF	YDS	PD	YDS	TKLE
2007	11	9	6	15	0/0	0/0	0	0	0	0/0	4-MSU
2008	12	8	10	18	0/0	0.5/1	0	0	0	0/0	4-Ala
2009	8	19	19	38	1/3	4/12	0	1/0	1	0/0	11-Aub
Totals	21	26	25	71	1/2	A E/12	^	1/0	1	0/0	11 Ah

### **Savion Dominique FRAZIER**

**TENNESSEE TRIVIA**: Started four games last year at middle linebacker in place of injured Nick Reveiz, before having his season also shortened by injury. Owns 22 special teams tackles in three seasons with the Vols.

### **CAREER GAMES/STARTS: 31/4**

2009 – Games/Starts: 8/4 • Stepped up for fellow linebacker Nick Reveiz into starter's role after Reveiz saw his season end with injury • First career start was against Auburn • Turned in solid effort at middle linebacker during his four starts before he too suffered season-ending injury against South Carolina • Still finished eighth on team with 38 tackles • Had four tackles for loss including sack against South Carolina • Sack was for 3-yard loss and helped force Gamecocks punt • Also had fumble recovery against Western Kentucky • Vols cashed in turnover four plays later for touchdown.

**2008** – **Games/Starts: 12/0** • Saw most of his action as specials teams player and defensive backup • Appeared in every game, finishing with 18 tackles on season • Tied for fourth on team with six special teams tackles • Recorded season-

high four tackles against Alabama • Finished with three tackles against UAB and Georgia • Credited with first career TFL (shared) at Georgia.

2007 – Games/Starts: 11/0 • Saw most of his action as special teams player and defensive backup • Appeared in 11 straight games to finish season • Third on team in special teams tackles with 12 • One of nine Tennessee newcomers to make significant contributions this season • Had 15 tackles in 11 games • Posted career-high four tackles at Mississippi State • Made three tackles against Louisiana-Lafayette and two in each of Vanderbilt and Kentucky games.

HIGH SCHOOL – PrepStar All-Atlantic Region • Washington Post All-Met first team linebacker in 2006 • All-Area, All-Region, All-District and District Player of the Year • Rushed 201 times for 1,420 yards and 16 touchdowns as senior • On defense that year, added 50 tackles with five for lost yardage, five sacks, three interceptions and three forced fumbles • Helped 2006 squad to 7-3 record and first playoff berth in three years • Three-year starter at both running back and safety • Also played forward position in basketball.

**COACH AT GAR-FIELD HIGH SCHOOL** – Joe Mangano.

**BORN** - March 18, 1989.

# GAME-BY-GAME STATISTICS ■ Defense

				SKS/	TFL/		FR/		INT/
2007	UT	ΑT	TT	YDS	YDS	FF	YDS	PD	YDS
Arkansas State	0	0	0	0	0	0	0	0	0
Georgia	0	0	0	0	0	0	0	0	0
at Miss. St.	3	1	4	0	0	0	0	0	0
at Alabama	1	0	1	0	0	0	0	0	0
South Carolina	0	1	1	0	0	0	0	0	0
LaLafayette	2	1	3	0	0	0	0	0	0
Arkansas	0	1	1	0	0	0	0	0	0
Vanderbilt	1	1	2	0	0	0	0	0	0
at Kentucky	1	1	2	0	0	0	0	0	0
LSU (SEC)	0	0	0	0	0	0	0	0	0
Wis. (bowl)	1	0	1	0	0	0	0	0	0
2007 Totals	9	6	15	0	0	0	0	0	0

				5115/			,		
2008	UT	ΑT	TT	YDS	YDS	FF	YDS	PD	YDS
t UCLA	1	0	1	0	0	0	0	0	0
JAB	2	1	3	0	0	0	0	0	0
lorida	0	0	0	0	0	0	0	0	0
it Auburn	0	0	0	0	0	0	0	0	0
Northern III.	1	0	1	0	0	0	0	0	0
it Georgia	1	2	3	0	0.5/1	0	0	0	0
Aississippi St.	1	1	2	0	0	0	0	0	0
Alabama	0	4	4	0	0	0	0	0	0

				SKS/	TFL/		FR/	- 1	NT/
2009	UT	ΑT	TT	YDS	YDS	FF	YDS	PD \	/DS
Western Ky.	4	2	6	0	1/1	0	1/0	0	0
UCLA	0	0	0	0	0	0	0	0	0
at Florida	0	0	0	0	0	0	0	0	0
Ohio	0	0	0	0	0	0	0	0	0
Auburn	7	4	11	0	1/3	0	0	0	0
Georgia	3	4	7	0	1/5	0	0	0	0
at Alabama	1	6	7	0	0	0	0	0	0
South Carolina	4	3	7	0	1/3	0	0	1	0
2009 Totals	19	19	38	0	4/12	0	1/0	1	0

# 15 Mike Fromke Freshman Quarterback

### 6-2 | 211 | Knoxville | Business

### Michael Dean FROMKE

**TENNESSEE TRIVIA**: Three-time All-District baseballer as a pitcher, first baseman and third baseman for Christian Academy of Knoxville.

### **CAREER GAMES/STARTS: 0/0**

2009 - Redshirted.

**HIGH SCHOOL** – Named All-Region after throwing for 2,700 yards and 22 touchdowns in senior season, leading CAK to second round of playoffs ... Best game was in playoff opener against Gatlinburg-Pittman ... Threw for 320 yards and three scores that rainy night, including career best 97-yard touchdown pass ... Also ran for 66yard touchdown that season against Cherokee.

### COACH AT CHRISTIAN ACADEMY OF KNOX-

**VILLE** – Rusty Bradley. **BORN** – May 20, 1990.

### **46 Channing Fugate**



Freshman Fullback

6-2 | 244 | Jackson, Ky. | Arts & Sciences

### Bryce Channing FUGATE

TENNESSEE TRIVIA: Rushed for 3.052 vards and 36 touchdowns in his high school junior season while sparking Breathitt County to a Kentucky Class AAA state runner-up finish.

### CAREER GAMES/STARTS: 0/0

**HIGH SCHOOL** – Practiced with Vols during mid-December lead in to Chick-fil-A Bowl, then enrolled at UT in January and participated in spring drills • Rated as No. 3 overall prospect in Kentucky by Rivals.com • Selected to PrepStar Magazine's All-Region team • Finished senior season with 1,332 rushing yards and 17 touchdowns • Highlight of 2009 was rushing for 141 yards and four touchdowns to go with one receiving TD against Powell County • Rushed for 3,052 yards and 36 touchdowns as junior while sparking Breathitt County to Class AAA state runner-up finish • During sophomore season, rushed for 1,727 yards and 30 touchdowns • Added 45 catches that year for 625 yards and five scores.

### **COACH AT BREATHITT COUNTY HIGH SCHOOL**

- Mike Holcomb.

**BORN** – July 26, 1991.

# 24 Eric Gordon



Freshman **Defensive Back** 

5-10 | 186 | Nashville | Arts & Sciences

### **Eric GORDON**

TENNESSEE TRIVIA: Shared Tennessee's 2010 Big Lick Award, presented to players who consistently perform with the most physical toughness.

### **CAREER GAMES/STARTS: 0/0**

2009 - Redshirted.

HIGH SCHOOL - Earned No. 2 spot in Rivals.com Tennessee Preseason Top 25 • Named SuperPrep All-American and member of Atlanta Journal-Constitution's Super Southern 100 • Three-time All-Metro, All Region 5-4A and All-State • Named to The Tennessean's Dream Team as both junior and senior, and included as one of Knoxville News-Sentinel's Top 20 Prospects in Tennessee following 2008 season • Finalist for Tennessee's Mr. Football Award as senior • 2008 All-Midstate Offensive MVP at BlueCross Bowl after leading Hillsboro to Class 4A state championship in 2008 · Selected to play in Toyota East-West All-Star Game for Tennessee • Rushed for 510 yards and nine touchdowns while catching 43 passes for 716 yards and nine touchdowns as senior • Also posted 34 tackles and five interceptions • Led star-studded secondary as junior, with 77 tackles and six interceptions (one returned for a TD) • At receiver, added 41 catches that year for 816 yards and 10 TDs.

### **COACH AT HILLSBORO HIGH SCHOOL** - Scott Blade.

**BORN** – April 24, 1991.

### **59 Nick Guess**



The Volumteers

Junior **Deep Snapper** 

### 6-2 | 215 | Knoxville | **Marketing/International Business**

### **Nicholas Issac GUESS**

TENNESSEE TRIVIA: Ranked by Ray Guy's Pro-Kicker.com as nation's No. 3 long snapper for high school graduating class of 2007 • His brother, J.P., a 2005 UT graduate, is deployed in the Middle East as U.S. Army first lieutenant.

### **CAREER GAMES/STARTS: 1/0**

**2009 – Games/Starts: 1/0 ·** Made his collegiate varsity debut against Western Kentucky.

2008 - Appeared in junior varsity win over Hargrave (Va.) Military Academy.

2007 - Redshirted.

**HIGH SCHOOL** – Graduated from high school with high honors and enrolled at UT in January 2007 • Team's long snapper in 48 consecutive varsity games • Named All-Region in 2006 after playing fullback, tight end, defensive end and offensive tackle • Finished with three touchdown receptions • Three-year starter at tight end and two-time captain • Team advanced to Class 5A quarterfinals as junior and senior.

### COACH AT FARRAGUT HIGH SCHOOL - Eddie Courtney.

**BORN** - Oct. 7, 1988.

### **SUPERLATIVES**

•2009 Academic All-SEC

### **76 Daniel Hood**



Freshman **Offensive Tackle** 

### 6-4 | 275 | Knoxville | Math Education

### **Daniel Allyn HOOD**

TENNESSEE TRIVIA: Named Tennessee Mr. Football for Class 3A while helping Knoxville Catholic to 2008 state championship.

### **CAREER GAMES/STARTS: 0/0** 2009 - Redshirted.

HIGH SCHOOL - All-Region and All-State as junior and senior • Played in Tennessee's Toyota East-West All-Star Game after senior season that included Class 3A state championship for Knoxville Catholic • Caught 12 passes that year for 245 yards and four touchdowns from tight end position • Also posted 62 tackles, including 71/2 sacks.

COACH AT KNOXVILLE CATHOLIC HIGH SCHOOL - Mark Pemberton. **BORN** - Dec. 5, 1989.

### **SUPERLATIVES**

2009 SEC Freshman Academic Honor Roll

### 93 Montori Hughes



Sophomore **Defensive Tackle** 

### 6-4 | 305 | 1L | Murfreesboro | Arts & Sciences

### **Career Stats**

**■** Defense

YEAR GUT AT TT YDS YDS FF YDS PD YDS TKLE 2009 13 10 10 20 0/0 2/12 1 0 1 0/0 4-Mem

### Montori Montenez HUGHES

TENNESSEE TRIVIA: Compiled 106 tackles, 13 sacks and 12 additional tackles for loss as high school senior to earn spot in Toyota East-West All-Star Classic.

### **CAREER GAMES/STARTS: 13/0**

2009 - Games/Starts: 13/0 · Saw action in all 13 games as true freshman at defensive tackle • Finished season with 20 tackles, including career high four versus Memphis • Also had two tackles for loss, with those coming against UCLA and Auburn • Pass deflection came against Virginia Tech.

HIGH SCHOOL - Enrolled at Tennessee in January 2009 • Played his 2008 season at Hargrave (Va.) Military Academy • After senior season at Murfreesboro Siegel, participated in Toyota East-West All-Star Classic • Named Region 4-5A Defensive MVP, All-Region, All-Area and All-County in 2007 • Named Second-Team All-Midstate by The Tennessean in 2007 • Siegel team captain and team MVP as senior • Named All-Region, All-Area and All-County as junior in 2006 • Led Siegel in tackles with 106, tackles for loss with 25 and sacks with 13 as senior in 2007 • Three-year starter · Also excelled on basketball court, lettering two years as sophomore and junior • Originally signed with Vols in 2008, but did not qualify.

### COACH AT HARGRAVE MILITARY ACADEMY -Robert Prunty.

COACH AT SIEGEL HIGH SCHOOL - David Wat-

SKS/ TEL/

ER/

INT/

**BORN** - Aug. 25, 1990.

### **GAME-BY-GAME STATISTICS**

■ Defense

				3113/			,		
2009	UT	ΑT	TT	YDS	YDS	FF '	YDS	PD	YDS
Western Ky.	1	0	1	0	0	0	0	0	0
UCLA	1	1	2	0	1/8	0	0	0	0
at Florida	1	0	1	0	0	1	0	0	0
Ohio	0	0	0	0	0	0	0	0	0
Auburn	1	2	3	0	1/4	0	0	0	0
Georgia	1	0	1	0	0	0	0	0	0
at Alabama	0	2	2	0	0	0	0	0	0
South Carolina	1	1	2	0	0	0	0	0	0
Memphis	1	3	4	0	0	0	0	0	0
at Mississippi	1	1	2	0	0	0	0	0	0
Vanderbilt	0	0	0	0	0	0	0	0	0
at Kentucky	2	0	2	0	0	0	0	0	0
Va. Tech (bowl)	0	0	0	0	0	0	0	1	0
2009 Totals	10	10	20	0	2/12	1	0	1	0

### 15 Janzen Jackson



Sophomore **Defensive Back** 

### 6-0 | 187 | 1L | Lake Charles, La. **Arts & Sciences**

### **Career Stats**

**■** Defense

YEAR GUT AT TT YDS YDS FF YDS PD YDS TKLE 2009 10 26 11 37 1/11 1/11 1 1/8 4 1/29 7-SC



### Janzen Glynn JACKSON

**TENNESSEE TRIVIA**: First collegiate interception set up a tying TD in the Chick-fil-A Bowl.

### **CAREER GAMES/STARTS: 10/9**

2009 - Games/Starts: 10/9 · True freshman worked his way into starting spot at free safety in just second collegiate game • Big tackler delivered memorable hits all season • Contributed season-high seven tackles against South Carolina to earn SEC Freshman of the Week honors • Also forced one fumble against Gamecocks and added two pass breakups as UT scored 24 points off four takeaways • Finished campaign with 37 tackles to rank second among freshman Vols • Delivered sack in regular season finale against Kentucky that forced Wildcats punt.

HIGH SCHOOL - Selected SuperPrep and USA Today All-America • Rated No. 2 cornerback in 2009 class and No. 2 overall prospect in Louisiana by Rivals.com • Selected to play in U.S. Army All-American Bowl and Under Armour All-American Game • Named to Mobile Press-Register Super Southeast 120 and Orlando Sentinel's All-Southern Team • Class 5A All-State by Louisiana Sports Writers Association as senior and junior • Made 94 tackles and picked off five passes as senior • Five interceptions, 93 tackles and blocked seven kicks as junior • Returned two punts for TDs in one game, setting school and district record as senior • Also standout hurdler in track and field.

COACH AT BARBE HIGH SCHOOL - Jimmy Shav-

**BORN** - Dec. 14, 1990.

### **SUPERLATIVES**

•2009 SEC Freshman of the Week (Nov. 2)

### **GAME-BY-GAME STATISTICS** ■ Defense

				SKS/	TFL/		FR/		INT/
2009	UT	ΑT	TT	YDS	YDS	FF	YDS	PD	YDS
Western Ky.	0	0	0	0	0	0	0	0	0
UCLA	1	1	2	0	0	0	0	0	0
at Florida	5	1	6	0	0	0	0	1	0
Ohio	3	1	4	0	0	0	1/8	0	0
Auburn	3	2	5	0	0	0	0	0	0
Georgia	3	2	5	0	0	0	0	0	0
at Alabama	2	2	4	0	0	0	0	0	0
South Carolina	7	0	7	0	0	1	0	2	0
at Kentucky	2	0	2	1/11	1/11	0	0	0	0
Va. Tech (bowl)	0	2	2	0	0	0	0	1	1/29
2009 Totals	26	11	37	1/11	1/11	1	1/8	4	1/29

### 21 Nick Jackson



Sophomore **Defensive Back** 

### 5-11 | 199 | Memphis | Marketing

### Nicholas Antoinne JACKSON

TENNESSEE TRIVIA: His father, Antoinne Jackson, played defensive tackle for the Oakland Raiders in the late 1970s.

### **CAREER GAMES/STARTS: 0/0**

2009 - Squad member.

2008 - Redshirted.

HIGH SCHOOL - All-Metro, All-District and All-Region as senior • Four-year letterman at tailback, wide receiver and defensive back • Averaged 100 tackles per year over his last two seasons • Member of track and field team all four years, specializing in all events between the 100M and 800M 4x800M relay team earned city championship and advanced to state meet.

### COACH AT CENTRAL HIGH SCHOOL - Jim Franklin.

**BORN** - Aug. 3, 1990.

### 70 Ja'Wuan James



Freshman Offensive Tackle

### 6-7 | 313 | Suwanee, Ga. | Marketing

### Ja'Wuan Amir JAMES

TENNESSEE TRIVIA: Class AAAAA All-State by the Georgia Sportswriters and a member of the Rivals.com All-America team. Also played in the Under Armour All-American Game.

### **CAREER GAMES/STARTS: 0/0**

HIGH SCHOOL - Enrolled at UT in January and participated in spring drills • Class AAAAA All-State by Georgia Sportswriters • Rivals.com All-America team • Rated as No. 6 prospect in Georgia and No. 8 offensive tackle in nation by Rivals. com • Prep-Star Top 150 Dream Team • Selected to play in Under Armour All-America Game Named to Atlanta Journal-Constitution Top-50 list as No. 18 overall player in Georgia • Helped lead North Gwinnett to 13-1 mark as senior Team earned Region 7-5A championship and advanced to state quarterfinals • Junior season also led to berth in state quarterfinals behind 10-3 finish • Sophomore campaign of 2007 saw North Gwinnett advance to state championship game with 13-2 record.

### **COACH AT NORTH GWINNETT HIGH SCHOOL** - Bob Sphire.

**BORN** – June 3, 1992.

### 95 Arthur Jeffery



**■ The Volumieers** 

Freshman **Defensive Tackle** 

### 6-3 | 294 | Sarasota, Fla. | Social Work

### **Arthur Lamont JEFFERY**

TENNESSEE TRIVIA: Named a Reebok Florida Phenom by Florida Football Magazine prior to the 2008 season, but did not play because of an ACL/MCL injury.

### **CAREER GAMES/STARTS: 0/0** 2009 - Redshirted.

HIGH SCHOOL - Second-team Class 3A All-State by Florida Sports Writers Association as iunior • Reebok Florida Phenom by Florida Football Magazine prior to 2008 season • Named to Florida Postseason Top 100 by Miami Herald • Did not play his senior season due to ACL/MCL injury • Registered 74 tackles, 28 tackles for loss, 11 sacks, four forced fumbles and five blocked kicks in his final season of high school action as junior • Booker High captured district championship that season.

# COACH AT BOOKER HIGH SCHOOL - Fred Gilm-

BORN - Sept. 15, 1990.





Sophomore Linebacker

### 5-11 | 223 | Cordova | Marketing

### John Grant JESSEN

**TENNESSEE TRIVIA**: Led the Memphis metro area with 26 rushing touchdowns during his junior season.

# CAREER GAMES/STARTS: 0/0 2009 – Redshirted.

**2008** – Squad member. Appeared in Tennessee's 37-21 junior varsity win over Hargrave (Va.) Military Academy.

HIGH SCHOOL - Named Tennessee's 2007 Mr. Football (back) for Div. II-Class A • Two-time All-State by Tennessee Sports Writers Association, and named 2007 All-State by Tennessee Football Coaches Association • Twice named Best of Preps by Commercial Appeal • Paced St. George's to perfect 12-0 season in 2007 and Div. II-A state championship win over SBEC • Rushed that season for 25 touchdowns and more than 1,000 yards • Tops in Memphis metro area as junior in 2006 with 26 touchdowns while rushing for more than 1,000 yards • Led St. George's to 9-2 record and berth in Div. II-A state title game • Shooting guard in basketball, helping team to state runner-up finish as junior • Also played centerfield and catcher in baseball.

**COACH AT ST. GEORGE'S SCHOOL** – Ken Netherland.

BORN - Aug. 20, 1989.

### **40 Austin Johnson**



Junior Linebacker

# 6-2 | 231 | 2L | Hickory, N.C. Communication Studies

### **Austin Thomas JOHNSON**

**TENNESSEE TRIVIA**: Switched to linebacker during the off-season and earned UT's Andy Spiva Award as the team's defensive surprise player of 2010 spring practice period. He spent his first two Big Orange seasons at fullback.

### **CAREER GAMES/STARTS: 18/0**

**2009 – Games/Starts: 12/0** • Helped lead the way for Montario Hardesty to rush for more than 1,300 yards • Also caught six passes for 68 yards • Included was 38-yard touchdown reception on game's second play versus South Carolina • Added one rush for two yards, and one tackle on special teams.

**2008 – Games/Starts:** 6/0 • Made collegiate debut against UAB • Appeared in five of last six games • Contributed on special teams and fullback responsibilities • Named to VolScholar Honor Roll.

**HIGH SCHOOL** – Enrolled at UT in January 2008 and participated in spring drills • All-State in 2006 and 2007 • Three-time All-Conference linebacker. including final two seasons as conference Defensive Player of the Year • Team MVP junior year • 2007 Shrine Bowl participant and captain of North Carolina squad against South Carolina all-stars • 2007 Carolina Panthers Community Captain for success on the field, in the classroom and throughout the community • Started three years at linebacker and two at fullback • Finished with 580 career tackles • Had 160 tackles as sophomore, 211 as junior and 210 senior year • As senior, rushed 108 times for 692 yards and 18 touchdowns and had 35 receptions for 470 yards • Also excelled in baseball • National Honor Society and Beta Club member • His father, Mike, started football career at Kentucky before completing eligibility at UT-Martin • Older brother, Tyler, played linebacker at Wingate in Div. II South Atlantic Conference.

# **COACH AT HICKORY HIGH SCHOOL** – John Worley.

**BORN** - June 16, 1989.

### **SUPERLATIVES**

•2009 Academic All-SEC •2008 Academic All-SEC





# 6-0 | 195 | 3L | Oklahoma City, Okla. Sociology: Criminal Justice

Career ■ Rushir		ts				
	_		NET		AVG	
YEAR	G	ATT	YDS			
2007	9	8	58		6.4	2 20-LSU 39-LSU
2008	11	23		5.5		, . ,
2009	12	2	7	3.5	0.6	0 8-Miss 8-Miss
Totals	32	33	191	5.8	6.0	3 55-Ky 67-Ky
■ Receiv	ing					
			NET	AVG	AVG	HIGH
YEAR	G	REC	YDS			
2007			111		12.3	
2008			323			4 43-NIU 68-Ga
2009		46	680	14.8	56.7	4 51-Ga 113-Ky
Totals	32	87 1	1,114	12.8	34.8	9 51-Ga 113-Ký
■ Punt R	eturi	ns				
			NET	AVG	AVG	HIGH
YEAR	G	RET	YDS	RET	GM	TD LONG YDS
2007	9	0	0			0
2008	11	15	150	10.0	13.6	0 40-Aub 68-Aub
2009	12	0	0			0
Totals	32	15	150	10.0	4.7	0 40-Aub68-Aub
■ Kickof	f Ret	urns				
			NET	AVG	AVG	HIGH
YEAR	G	RET	YDS	RET	GM	TD LONG YDS
2007	9	0	0			0
2008	11		115	38.3	10.5	0 43-UCLA 76-UCLA
2009	12	0	0			0
Totals	32	3	115	38 3	3.6	0.43-UCLA76-UCLA

### **Gerald Ramon JONES**

**TENNESSEE TRIVIA**: Tennessee's Enters 2010 as Vols' active leader in both receptions (87) and receiving yards (1,114), and tied with Denarius Moore for active touchdown lead (9). Also shared Tennessee's 2010 Big Lick Award presented to players who consistently perform with the most physical toughness.


# The Volunteers

### **CAREER GAMES/STARTS: 32/15**

2009 - Games/Starts: 12/8 • Dynamic playmaker led Vols in both receptions (46) and receiving yards (680) • Overcame preseason injury that limited him to just three receptions during first four games • Then tallied seven catches for 75 yards against Auburn, followed by five-catch, 105-yard outing against Georgia • Scored two TDs against Bulldogs, including career long 51-yarder • Second 100-yard game came in regular season finale at Kentucky, a career high 113 yards on five catches • Key reception in overtime versus the Wildcats set up game-winning touchdown run by Montario Hardesty on next play • Ranked seventh among SEC receptions leaders (3.8 pg) and 10th in receiving yards per game (56.7) • Entered 2009 season with just 41 career catches.

2008 - Games/Starts: 11/7 · Combined for 323 yards receiving, 150 via punt return, 126 rushing and 115 on kickoff returns • Led Vols with 30 catches and four receiving touchdowns • Added one rushing TD to finish just behind Montario Hardesty for combined team honors with five • Scored twice on just three catches against UAB · Career highs with five catches against both Florida and Wyoming • Other touchdowns came against Georgia, Wyoming and Kentucky • Best breakaway run was career long 55-yarder against Wildcats • That play led to collegiate best 67 rushing yards on just five attempts, which, in turn, helped him earn SEC Special Teams Player of the Week • Rushed 23 times, almost exclusively from "G-Gun" quarterback position • Seventh among SEC punt return leaders with 10.0-yard average on 15 attempts • Added three kickoff returns for 38.3-yard average that led the team • Missed Alabama game because of injury • Longest receiving play of career was 43-yarder against Northern IIlinois • Caught four passes for collegiate best 68 yards at Georgia.

2007 – Games/Starts: 9/0 • Impacted final three games by displaying his versatility • Caught first TD pass in initial overtime of Kentucky game • Added key reception for first down in third overtime to set up another Vols score • In SEC Championship Game, rushed twice for 39 yards from quarterback position • In Outback Bowl, added second career rushing TD in Outback Bowl • Also had season-high 34 receiving yards vs. Wisconsin • Finished season with 58 rushing yards and two



scores on eight attempts, along with 11 catches for 111 yards and score • Caught first career pass at Alabama as part of two-catch, 27-yard day • Rushed for 20 yards and touchdown in Louisiana-Lafayette game.

HIGH SCHOOL - 2006 Gatorade Player of the Year in Oklahoma • Ranked as nation's No. 22 overall player by Tom Lemming and No. 13 in Big 12 Region by G&W Recruiting Report • Rushed for 1,202 yards and 11 touchdowns while also completing 87-of-152 passes for 1,561 yards and 21 touchdowns as senior • Also recorded 39, two sacks and an interception in senior season • Rushed for more than 1,900 yards and 24 touchdowns and passed for more than 850 yards and 10 touchdowns as junior • Tallied four interceptions as junior on defense • Helped Millwood to 12-1 record in 2006 • Member of Millwood High Concert Choir and his own church choir • Starter on Class 3A state basketball championship team as iunior in 2005.

**COACH AT MILLWOOD HIGH SCHOOL** – Keith Bell.

**BORN** – Aug. 10, 1989.

### **SUPERLATIVES**

•2008 SEC Special Teams Player of Week (Dec. 1)

DEC VDC TD

# GAME-BY-GAME STATISTICS ■ Rushing & Receiving

ATT VDS TD

Southern Miss.         0	2007	ATT	YDS	TD	REC	YDS	TD
South Carolina         0         0         1         20         0           La-Lafayette         2         20         1         2         10         0           Arkansas         1         -2         0         0         0         0           Vanderbilt         0         0         0         1         0         0           at Kentucky         0         0         0         2         20         1           LSU (SEC Champ.)         2         39         0         0         0         0           2007 Totals         8         58         2         11         111         1           2008         ATT YDS         TD         REC YDS         TD           at UCLA         2         11         0         4         40         0           UAB         0         0         0         3         39         2         1         14         0           UAB         0         0         0         3         39         2         1         0         0         0         0         0         0         0         0         0         0         0         0         0		0	0	0	0	0	0
LaLafayette 2 20 1 2 10 0 Arkansas 1 -2 0 0 0 0 0 0 Vanderbilt 0 0 0 0 1 0 0  LSU (SEC Champ.) 2 39 0 0 0 0 0 Wisconsin (Bowl) 3 1 1 3 34 0  2007 Totals 8 58 2 11 111 11 1  2008 ATT YDS TD REC YDS TD  at UCLA 2 11 0 4 40 0  UAB 0 0 0 0 3 39 2 Florida 4 18 0 5 40 0  At Auburn 4 25 0 1 14 0  Northern Illinois 1 2 0 2 50 0  at Georgia 1 -8 0 4 68 1  Mississippi State 0 0 0 0 2 13 0  Wyoming 0 0 0 5 37 1  at Vanderbilt 6 11 0 1 7 0  Kentucky 5 67 1 3 15 0  2008 Totals 23 126 1 30 323 4  2009 ATT YDS TD REC YDS TD  At Florida 0 0 0 0 5 37 1  at Florida 0 0 0 0 5 37 1  at Florida 0 0 0 0 5 37 1  at Vanderbilt 6 11 0 1 7 0  Kentucky 5 67 1 3 15 0  2008 Totals 23 126 1 30 323 4  2009 ATT YDS TD REC YDS TD  Auburn 0 0 0 0 7 75 0  Georgia 0 0 0 7 75 0  Georgia 0 0 0 7 72 1  South Carolina 0 0 0 2 2 33 0  Memphis 0 0 0 4 97 1  at Mississippi 1 8 0 5 48 0  Vanderbilt 0 0 0 3 4 97 1  at Mississippi 1 8 0 5 48 0  Vanderbilt 0 0 0 3 4 8 0  At Memphis 0 0 0 3 4 8 0  At Kentucky 0 0 0 5 5 70 0	at Alabama	0	0	0	2	27	0
Arkansas 1 -2 0 0 0 0 0 Vanderbilt 0 0 0 0 1 0 0 at Kentucky 0 0 0 0 2 20 1 LSU (SEC Champ.) 2 39 0 0 0 0 0 Wisconsin (Bowl) 3 1 1 3 34 0 2007 Totals 8 58 2 11 111 11 1  2008 ATT YDS TD REC YDS TD at UCLA 2 11 0 4 40 0 UAB 0 0 0 0 3 39 2 Florida 4 18 0 5 40 0 at Auburn 4 25 0 1 1 4 0 Northern Illinois 1 2 0 2 50 0 at Georgia 1 -8 0 4 68 1 Mississippi State 0 0 0 0 2 13 0 Wyoming 0 0 0 5 37 1 at Vanderbilt 6 11 0 1 7 0 Kentucky 5 67 1 3 15 0 2008 Totals 23 126 1 30 323 4  2009 ATT YDS TD REC YDS TD AUCLA 0 0 0 0 0 0 0 Auburn 0 0 0 0 7 75 0 Georgia 0 0 0 7 72 1 South Carolina 0 0 0 2 2 3 0 Auburn 0 0 0 7 75 0 Georgia 0 0 0 0 5 105 2 Auburn 0 0 0 0 7 72 1 South Carolina 0 0 0 2 2 3 0 Memphis 0 0 0 4 97 1 at Mississippi 1 8 0 5 48 0 Wanderbilt 0 0 0 3 4 8 0 Auburn 0 0 0 5 5 48 0 Memphis 0 0 0 5 48 0 Vanderbilt 0 0 0 5 113 0	South Carolina	-	0	0	-	20	0
Vanderbilt 0 0 0 0 1 0 0 at Kentucky 0 0 0 0 2 20 1 LSU (SEC Champ.) 2 39 0 0 0 0 0 0 0 0 0 0 0 0 0 0 0 0 0 0	LaLafayette	2	20	1	2	10	0
at Kentucky 0 0 0 0 2 20 1 LSU (SEC Champ.) 2 39 0 0 0 0 0 0  Wisconsin (Bowl) 3 1 1 3 34 0  2007 Totals 8 58 2 111 1111 1  2008 ATT YDS TD REC YDS TD  at UCLA 2 11 0 4 40 0  UAB 0 0 0 3 39 2  Florida 4 18 0 5 40 0  at Auburn 4 25 0 1 14 0  Mississippi State 0 0 0 0 2 25 0  Mississippi State 0 0 0 0 2 13 0  Wyoming 0 0 0 5 37 1  at Vanderbilt 6 11 0 1 7 0  Kentucky 5 67 1 3 15 0  2008 Totals 23 126 1 30 323 4  2009 ATT YDS TD REC YDS TD  UCLA 0 0 0 0 5 37 1  at Vanderbilt 6 11 0 1 7 0  Auburn 0 0 0 0 2 25 0  Ohio 0 0 0 0 5 37 1  at Alabama 0 0 0 0 7 75 0  Georgia 0 0 0 0 7 75 0  Georgia 0 0 0 0 7 75 0  Georgia 0 0 0 0 7 72 1  South Carolina 0 0 0 4 97 1  at Mississippi 1 8 0 5 48 0  Memphis 0 0 0 4 97 1  at Mississippi 1 8 0 5 48 0  Vanderbilt 0 0 0 4 97 1  at Mississippi 1 8 0 5 48 0  Vanderbilt 0 0 0 3 48 0  at Kentucky 0 0 0 5 113 00  Va. Tech (bowl) 1 -1 0 5 70 0	Arkansas	1	-2	0	0	0	0
LSU (SEC Champ.) 2 39 0 0 0 0 0 Wisconsin (Bowl) 3 1 1 3 34 0 2007 Totals 8 58 2 11 111 11 1 2 2008 ATT YDS TD REC YDS TD at UCLA 2 11 0 4 40 0 0 4 40 0 0 4 40 0 0 4 40 0 0 4 40 0 0 4 40 0 0 0 4 40 0 0 0 0 6 1 1 4 0 0 0 0 0 0 0 0 0 0 0 0 0 0 0 0 0	Vanderbilt	0	0	0	1	0	0
Wisconsin (Bowl)         3         1         1         3         34         0           2007 Totals         8         58         2         11         1111         1           2008         ATT YDS         TD         REC YDS         TD           at UCLA         2         11         0         4         40         0           UAB         0         0         0         3         39         2           Florida         4         18         0         5         40         0           at Auburn         4         25         0         1         14         0         0           Northern Illinois         1         2         0         2         50         0         0         at Georgia         1         -8         0         4         68         1         Mississippi State         0<		-	0	0	2	20	1
2007 Totals         8 58         2         11 111         1           2008         ATT YDS         TD         REC YDS         TD           at UCLA         2 11         0         4 40         0           UAB         0 0         0         3 39         2           Florida         4 18         0         5 40         0           at Auburn         4 25         0         1 14         0           Northern Illinois         1 2 0         2 50         0	LSU (SEC Champ.)		39	0	_	0	0
2008         ATT YDS         TD         REC YDS         TD           at UCLA         2         11         0         4         40         0           Florida         4         18         0         5         40         0           at Auburn         4         25         0         1         14         0           Northern Illinois         1         2         0         2         50         0           at Georgia         1         -8         0         4         68         1           Mississispipi State         0		3	1	1	3	34	0
at UCLA	2007 Totals	8	58	2	11	111	1
UAB 0 0 0 0 3 3 39 2 Florida 4 18 0 5 40 0 at Auburn 4 25 0 1 14 0 Northern Illinois 1 2 0 2 5 50 0 at Georgia 1 -8 0 4 68 1 Mississippi State 0 0 0 0 0 0 0 0 at South Carolina 0 0 0 5 3 37 1 at Vanderbilt 6 11 0 1 7 0 Kentucky 5 67 1 3 15 0 2008 Totals 23 126 1 30 323 4  2009 ATT YDS TD REC YDS TD UCLA 0 0 0 0 0 0 0 0 at Florida 0 0 0 0 2 25 0 Ohio 0 0 1 4 0 0 Auburn 0 0 0 7 75 0 Georgia 0 0 0 7 75 0 Georgia 0 0 0 7 72 1 South Carolina 0 0 0 4 97 1 at Mississippi 1 8 0 5 48 0 Vanderbilt 0 0 0 3 48 0 at Kentucky 0 0 0 5 113 0		ATT	YDS	TD	REC	YDS	TD
Florida 4 18 0 5 40 0 at Auburn 4 25 0 1 1 14 0 Northern Illinois 1 2 0 2 50 0 at Georgia 1 -8 0 4 68 1 Mississippi State 0 0 0 0 2 13 0 0 at South Carolina 0 0 0 2 13 0 0 0 0 5 37 1 at Vanderbilt 6 11 0 1 7 0 Kentucky 5 67 1 3 15 0 2008 Totals 23 126 1 30 323 4 2009 ATT YDS TD REC YDS TD UCLA 0 0 0 0 0 0 0 0 at Florida 0 0 0 2 2 25 0 0 0 0 0 0 0 0 0 0 0 0 0	at UCLA	2	11	0	4	40	0
at Auburn 4 25 0 1 14 0 Northern Illinois 1 2 0 2 50 0 at Georgia 1 -8 0 4 68 1 Mississippi State 0 0 0 0 2 13 0 Wyoming 0 0 0 5 37 1 at Vanderbilt 6 11 0 1 7 0 Kentucky 5 67 1 3 15 0 2008 Totals 23 126 1 30 323 4  2009 ATT YDS TD REC YDS TD UCLA 0 0 0 0 0 2 25 0 Ohio 0 0 0 1 4 0 0 Auburn 0 0 0 7 75 0 Georgia 0 0 0 7 75 0 Georgia 1 0 0 0 7 72 1 South Carolina 0 0 0 2 23 0 Memphis 0 0 0 4 97 1 at Mississippi 1 8 0 5 48 0 Vanderbilt 0 0 0 5 13 8 0 Vanderbilt 0 0 0 5 48 0 Vanderbilt 0 0 0 5 113 0 Van Kentucky 0 0 0 5 113 0 Va.Tech (bowl) 1 -1 0 5 70 0		0	0	0			_
Northern Illinois         1         2         0         2         50         0           at Georgia         1         -8         0         4         68         1           Mississippi State         0         0         0         0         0         0           at South Carolina         0         0         0         5         37         1           at Vanderbilt         6         11         0         1         7         0           Kentucky         5         67         1         3         15         0           2008 Totals         23         126         1         30         323         4           2009         ATT YDS         TD         REC YDS         TD           UCLA         0         0         0         0         0         0           at Florida         0         0         0         0         0         0         0           Ohio         0         0         0         0         7         75         0           Georgia         0         0         0         0         7         72         1           South Carolina         0				0	-	40	0
at Georgia 1 -8 0 4 68 1 Mississippi State 0 0 0 0 0 0 0 0 at South Carolina 0 0 0 5 3 37 1 at Vanderbilt 6 11 0 1 7 0 Kentucky 5 67 1 3 15 0 2008 Totals 23 126 1 30 323 4  2009 ATT YDS TD REC YDS TD UCLA 0 0 0 0 0 0 0 0 at Florida 0 0 0 0 2 25 0 Ohio 0 0 1 4 4 0 Auburn 0 0 0 0 7 75 0 Georgia 0 0 0 7 75 0 Georgia 0 0 0 7 75 10 South Carolina 0 0 0 2 25 10 Auburn 0 0 0 7 75 10 Georgia 0 0 0 7 75 10 South Carolina 0 0 0 4 97 1 at Mississippi 1 8 0 5 48 0 Vanderbilt 0 0 0 3 48 0 at Kentucky 0 0 0 5 113 0 Va.Tech (bowl) 1 -1 0 5 70 0	at Auburn	4	25	0	-	14	0
Mississippi State 0 0 0 0 0 0 0 1 3 0 0 1 3 0 0 0 1 4 0 0 0 0 0 0 0 0 0 0 0 0 0 0 0	Northern Illinois	1	2	0		50	0
at South Carolina 0 0 0 2 13 0 0 Wyoming 0 0 0 5 37 1 at Vanderbilt 6 11 0 1 7 0 Kentucky 5 67 1 3 15 0 2008 Totals 23 126 1 30 323 4 2009 ATT YDS TD REC YDS TD UCLA 0 0 0 0 0 0 0 0 at Florida 0 0 0 0 2 2 25 0 Ohio 0 0 0 1 4 0 0 0 0 0 0 0 0 0 0 0 0 0 0 0	at Georgia	1	-8	0	4	68	1
Wyoming at Vanderbilt         0         0         5         37         1           at Vanderbilt         6         11         0         1         7         0           Kentucky         5         67         1         3         15         0           2008 Totals         23         126         1         30         323         4           2009         ATT         YDS         TD         REC         YDS         TD           UCLA         0         0         0         0         0         0         0           at Florida         0         0         0         0         1         4         0         0         0         1         4         0         0         0         1         4         0         0         0         7         75         0         0         0         1         4         0         0         0         7         75         0         0         0         7         75         0         0         0         7         75         0         0         0         7         72         1         1         0         0         0         7         72		0	0	0	-	0	0
at Vanderbilt 6 11 0 1 7 0 Kentucky 5 67 1 3 15 0 2008 Totals 23 126 1 30 323 4  2009 ATT YDS TD REC YDS TD UCLA 0 0 0 0 0 0 0 at Florida 0 0 0 0 2 25 0 Ohio 0 0 0 1 4 0 Auburn 0 0 0 0 7 75 0 Georgia 0 0 0 7 75 0 Georgia 0 0 0 7 72 1 South Carolina 0 0 0 2 23 0 Memphis 0 0 0 4 97 1 at Mississippi 1 8 0 5 48 0 Vanderbilt 0 0 0 3 48 0 at Kentucky 0 0 0 5 113 0 Va.Tech (bowl) 1 -1 0 5 70 0		-	0	0			0
Kentucky         5         67         1         3         15         0           2008 Totals         23         126         1         30         323         4           2009         ATT YDS         TD         REC YDS         TD           UCLA         0         0         0         0         0         0         0         0         0         0         0         0         0         0         0         0         0         0         0         1         4         0         0         0         0         7         75         0         0         0         0         7         75         0         0         0         0         0         7         72         1         3         1         4         0 <th< td=""><td></td><td>0</td><td>0</td><td>0</td><td>5</td><td>37</td><td>1</td></th<>		0	0	0	5	37	1
2008 Totals         23 126         1         30 323         4           2009         ATT YDS         TD         REC YDS         TD           UCLA         0         0         0         0         0           at Florida         0         0         0         2         25         0           Ohio         0         0         0         1         4         0           Auburn         0         0         0         7         75         0           Georgia         0         0         0         5         105         2           at Alabama         0         0         0         7         72         1           South Carolina         0         0         0         2         23         0           Memphis         0         0         0         4         97         1           at Mississippi         1         8         0         5         48         0           Vanderbilt         0         0         0         3         48         0           at Kentucky         0         0         5         70         0           Va. Tech (bowl)	at Vanderbilt	-	11	0	-	•	0
2009         ATT YDS         TD         REC YDS         TD           UCLA         0         0         0         0         0         0         0         at Florida         0         0         0         0         0         0         0         1         4         0         0         0         0         7         75         0         0         0         7         75         0         0         0         5         105         2         at Alabama         0         0         0         7         72         1         5         5         4         97         1         at Memphis         0         0         0         2         23         0         0         4         97         1         at Mississippi         1         8         0         5         48         0         0         3         48         0         4         97         1         3         4         0         0         3         48         0         0         0         3         48         0         0         0         0         5         13         0         0         0         5         13         0         0         0		5	67	1	3		0
UCLA 0 0 0 0 0 0 0 0 at Florida 0 0 0 0 0 2 25 0 0 0 0 0 0 1 4 0 0 0 0 0 0 0 0 0 0 0 0	2008 Totals	23	126	1	30	323	4
at Florida 0 0 0 0 2 25 0 Ohio 0 0 0 0 1 4 0 Auburn 0 0 0 0 7 75 0 Georgia 0 0 0 5 105 2 at Alabama 0 0 0 7 72 1 South Carolina 0 0 0 2 23 0 Memphis 0 0 0 2 23 0 Memphis 0 0 0 4 97 1 at Mississippi 1 8 0 5 48 0 Vanderbilt 0 0 0 3 48 0 at Kentucky 0 0 0 5 113 0 Va.Tech (bowl) 1 -1 0 5 70 0	2000 101413		0				
Ohio         0         0         0         1         4         0           Auburn         0         0         0         0         7         75         0           Georgia         0         0         0         5         105         2           at Alabama         0         0         0         7         72         1           South Carolina         0         0         0         2         23         0           Memphis         0         0         0         4         97         1           at Mississippi         1         8         0         5         48         0           Vanderbilt         0         0         0         3         48         0           at Kentucky         0         0         0         5         113         0           Va. Tech (bowl)         1         -1         0         5         70         0	2009			TD	REC	YDS	TD
Auburn 0 0 0 0 7 75 0 Georgia 0 0 0 5 105 2 at Alabama 0 0 7 72 1 South Carolina 0 0 0 2 23 0 Memphis 0 0 0 4 97 1 at Mississippi 1 8 0 5 48 0 Vanderbilt 0 0 0 3 48 0 at Kentucky 0 0 0 5 113 0 Va.Tech (bowl) 1 -1 0 5 70	<b>2009</b> UCLA	ATT	YDS				
Georgia         0         0         0         5         105         2           at Alabama         0         0         0         7         72         1           South Carolina         0         0         0         2         23         0           Memphis         0         0         0         4         97         1           at Mississippi         1         8         0         5         48         0           Vanderbilt         0         0         0         3         48         0           at Kentucky         0         0         0         5         113         0           Va. Tech (bowl)         1         -1         0         5         70         0	<b>2009</b> UCLA	<b>ATT</b> 0	<b>YDS</b> 0	0	0	0	0
at Alabama 0 0 0 7 72 1 South Carolina 0 0 0 2 23 0 Memphis 0 0 0 4 97 1 at Mississippi 1 8 0 5 48 0 Vanderbilt 0 0 0 3 48 0 at Kentucky 0 0 0 5 113 0 Va.Tech (bowl) 1 -1 0 5 70 0	<b>2009</b> UCLA at Florida Ohio	<b>ATT</b> 0 0	<b>YDS</b> 0 0	0	0 2	0 25 4	0
South Carolina         0         0         0         2         23         0           Memphis         0         0         0         4         97         1           at Mississippi         1         8         0         5         48         0           Vanderbilt         0         0         0         3         48         0           at Kentucky         0         0         0         5         113         0           Va.Tech (bowl)         1         -1         0         5         70         0	2009 UCLA at Florida Ohio Auburn	<b>ATT</b> 0 0 0	YDS 0 0 0	0 0 0	0 2 1 7	0 25 4 75	0 0
Memphis         0         0         0         4         97         1           at Mississippi         1         8         0         5         48         0           Vanderbilt         0         0         0         3         48         0           at Kentucky         0         0         0         5         113         0           Va.Tech (bowl)         1         -1         0         5         70         0	2009 UCLA at Florida Ohio Auburn Georgia	<b>ATT</b> 0 0 0 0	YDS 0 0 0	0 0 0	0 2 1 7 5	0 25 4 75	0 0 0
at Mississippi 1 8 0 5 48 0 Vanderbilt 0 0 0 3 48 0 at Kentucky 0 0 0 5 113 0 Va.Tech (bowl) 1 -1 0 5 70 0	2009 UCLA at Florida Ohio Auburn Georgia at Alabama	0 0 0 0	YDS 0 0 0 0	0 0 0 0	0 2 1 7 5	0 25 4 75 105 72	0 0 0 0 0
Vanderbilt 0 0 0 3 48 0 at Kentucky 0 0 0 5 113 0 Va. Tech (bowl) 1 -1 0 5 70 0	2009 UCLA at Florida Ohio Auburn Georgia at Alabama South Carolina	0 0 0 0 0	YDS 0 0 0 0 0 0 0 0	0 0 0 0 0	0 2 1 7 5	0 25 4 75 105 72 23	0 0 0 0 2 1
at Kentucky 0 0 0 5 113 0 Va. Tech (bowl) 1 -1 0 5 70 0	2009 UCLA at Florida Ohio Auburn Georgia at Alabama South Carolina Memphis	0 0 0 0 0 0	YDS 0 0 0 0 0 0 0 0 0 0 0	0 0 0 0 0	0 2 1 7 5 7 2	0 25 4 75 105 72 23 97	0 0 0 0 2 1 0
Va. Tech (bowl) 1 -1 0 5 70 0	2009 UCLA at Florida Ohio Auburn Georgia at Alabama South Carolina Memphis at Mississippi	0 0 0 0 0 0	YDS 0 0 0 0 0 0 0 0 0 0 0 0 0 0 0 0 0 0 0	0 0 0 0 0 0	0 2 1 7 5 7 2 4	0 25 4 75 105 72 23 97	0 0 0 0 2 1 0
	2009 UCLA at Florida Ohio Auburn Georgia at Alabama South Carolina Memphis at Mississippi Vanderbilt	0 0 0 0 0 0 0 0	YDS 0 0 0 0 0 0 0 0 0 0 0 8 0 0	0 0 0 0 0 0 0	0 2 1 7 5 7 2 4 5	0 25 4 75 105 72 23 97 48 48	0 0 0 0 2 1 0 1 0
2009 Totals 2 7 0 46 680 4	2009 UCLA at Florida Ohio Auburn Georgia at Alabama South Carolina Memphis at Mississippi Vanderbilt at Kentucky	0 0 0 0 0 0 0 0	YDS 0 0 0 0 0 0 0 0 0 0 0 8 0 0	0 0 0 0 0 0 0	0 2 1 7 5 7 2 4 5 3	0 25 4 75 105 72 23 97 48 48 113	0 0 0 0 2 1 0 1 0
	2009 UCLA at Florida Ohio Auburn Georgia at Alabama South Carolina Memphis at Mississippi Vanderbilt at Kentucky Va. Tech (bowl)	0 0 0 0 0 0 0 0 0	YDS 0 0 0 0 0 0 0 0 0 0 0 0 0 0 0 0 0 0 0	0 0 0 0 0 0 0 0	0 2 1 7 5 7 2 4 5 3 5 5	0 25 4 75 105 72 23 97 48 48 113 70	0 0 0 0 2 1 0 1 0

### ■ Punt Returns & Kickoff Returns

2008	RET	YDS	TD	RET	YDS	TD
at UCLA	1	33	0	2	76	0
UAB	1	6	0	0	0	0
Florida	1	3	0	0	0	0
at Auburn	5	68	0	0	0	0
Northern Illinois	4	22	0	0	0	0
at Georgia	0	0	0	0	0	0
Mississippi State	1	2	0	0	0	0
at South Carolina	0	0	0	0	0	0
Wyoming	0	0	0	0	0	0
at Vanderbilt	1	2	0	0	0	0
Kentucky	1	14	0	1	39	0
2008 Totals	15	150	0	3	115	0

### **46 Charles Karlosky**



Senior Linebacker

### 6-2 | 218 | Cookeville | Management

### **Charles Richard KARLOSKY**

**TENNESSEE TRIVIA**: Named a member of the 2009 Academic All-SEC team.

### **CAREER GAMES/STARTS: 0/0**

2009 - Squad member.

**2008** – Squad member. Made two tackles in Tennessee's 37-21 junior varsity win over Hargrave (Va.) Military Academy.

2007 - Sat out as transfer from Tennessee Tech.

**TENNESSEE TECH** – Squad member for 2006 season.

**HIGH SCHOOL** – Helped Cookeville to combined record of 22-4 over last two seasons, both times reaching state quarterfinals • Three-year starter at tight end and also played linebacker • Scored two touchdowns in game vs. Lincoln County • Played two years of basketball.

# **COACH AT TENNESSEE TECH UNIVERSITY** – Mike Hennigan.

**COACH AT COOKEVILLE HIGH SCHOOL** – Jerry Joslin.

**BORN** - Aug. 19, 1987.

### **SUPERLATIVES**

• 2009 Academic All-SEC





### 6-1 | 222 | 1L | Memphis | Arts & Sciences

# Career Stats Defense

Linebacker

YEAR G UT AT TT YDS YDS FF YDS PD YDS TKLE
2009 9 14 10 24 0/0 1.5/1 0 0 3 1/8 6-2x

### **Gregory KING**

**TENNESSEE TRIVIA:** Nephew of Lamont Green, who was team captain of 1998 Florida State team Tennessee defeated in the BCS National Championship Game.

### **CAREER GAMES/STARTS: 9/2**

2009 – Games/Starts: 9/2 • Saw action in nine games, making two starts, at demanding middle linebacker spot before missing final two contests because of injury • Finished season with 24 tackles • Grabbed interception against South Carolina that gave Vols possession near midfield • Tennessee scored on ensuing drive • Game highs of six tackles against both Ohio and Vanderbilt • Had 1½ tackles for loss.

HIGH SCHOOL - Class 4A Tennessee Sports Writers All-State Team • Named No. 9 overall prospect in Tennessee by Knoxville News-Sentinel prior to 2008 season • Posted 130 tackles with four sacks and four forced fumbles as senior • Notched 70 tackles, 10 sacks and four forced fumbles as junior.

**COACH AT MELROSE HIGH SCHOOL** – Hubbard Alexander.

**BORN** - Nov. 2, 1990.

### **GAME-BY-GAME STATISTICS**

■ Defense

				SKS/	TFL/		FR/		INT/
2009	UT	ΑT	TT	YDS	YDS	FF	YDS	PD	YDS
Western Ky.	0	0	0	0	0	0	0	0	0
at Florida	1	0	1	0	1/1	0	0	0	0
Ohio	4	2	6	0	0	0	0	1	0
Auburn	0	1	1	0	0	0	0	0	0
at Alabama	0	1	1	0	0	0	0	0	0
South Carolina	0	1	1	0	0	0	0	1	1/8
Memphis	2	2	4	0	0.5/0	0	0	0	0
at Mississippi	2	2	4	0	0	0	0	0	0
Vanderbilt	5	1	6	0	0	0	0	1	0
2009 Totals	14	10	24	0	1.5/1	0	0	3	1/8

# 19 Nick Lamaison

Sophomore Quarterback

### 6-1 | 214 | Covina, Calif. | Psychology

### **Nicholas Adam LAMAISON**

**TENNESSEE TRIVIA**: Earned 2008 All-America first team honors by JC Athletic Bureau.

### CAREER GAMES/STARTS: 0/0

2009 - Redshirted.

JUNIOR COLLEGE – 2008 All-America by JC Athletic Bureau • California Region 3 Offensive Player of the Year • Completed 246-of-385 for 3,479 yards and 36 TDs against eight interceptions while leading Mt. San Antonio to 12-2 mark and berth in state title game • Twice named Central Conference Player of the Week • Threw for 298 yards and four TDs against Golden West College; passed for another 324 yards and four more scores -- all in first half -- against Victor Valley.

**COACH AT MT. SAN ANTONIO COLLEGE** – Robert Jastrab.

**COACH AT SOUTH HILLS HIGH SCHOOL** – James Escarcega.

**BORN** - May 24, 1989.

### **34 Herman Lathers**



6-0 | 217 | 1L | Baton Rouge, La. Sport Management

# Career Stats ■ Defense

Linebacker

 YEAR
 G
 UT
 AT
 TT
 YDS
 YDS
 FYDS
 PD
 YDS
 TKLE

 2009
 13
 28
 24
 52
 0/0
 2.5/9
 0
 0
 0
 0/0
 12-2x

### **Herman LATHERS**

**TENNESSEE TRIVIA:** Already been named to the Academic All-SEC and SEC Freshman Academic Honor Roll teams after just two years on campus.

### **CAREER GAMES/STARTS: 13/5**

2009 – Games/Starts: 13/5 • Claimed starting role at middle linebacker for season's final five games and turned in Freshman All-SEC performance • Replaced injured Savion Frazier after Frazier had taken over for injured Nick Reveiz • Made most of his opportunity by compiling 43 of his season's 52 tackles in those five starts • Finished fifth on team in tackles with 52 • Turned in standout late-season performances against Vanderbilt and in Chick-fil-A Bowl against Virginia Tech, registering 12 tackles in each contest • Also contributed 1½ tackles for loss against Hokies • Added seven-tackle performance at Mississippi and six-tackle effort at Kentucky.

2008 - Redshirted.

HIGH SCHOOL – Named All-State, All-Metro and All-District 5-5A as senior in 2007 • Most Valuable Interior Player in U.S. Army Red Stick Bowl Game following senior season • Baton Rouge Advocate Second Dozen • PrepStar All-Region • Tallied 114 tackles with 18 tackles-for-loss and five sacks

during senior year • Also had two interceptions • As junior at Istrouma High School, had 96 tackles and 14 sacks • Played two years at Istrouma in Baton Rouge before finishing at Scotlandville.

### COACH AT SCOTLANDVILLE HIGH SCHOOL -

Richard Oliver.

**BORN** - Dec. 23, 1989.

### **SUPERLATIVES**

• 2009 Freshman All-SEC Coaches and Sporting News

CVC/ TEL/

- 2009 Academic All-SEC
- 2008 SEC Freshman Academic Honor Roll

# GAME-BY-GAME STATISTICS ■ Defense

				3N3/	IFL/		FK/		IIV I /
2009	UT	ΑT	TT	YDS	YDS	FF	YDS	PD	YDS
Western Ky.	1	0	1	0	0	0	0	0	0
UCLA	0	0	0	0	0	0	0	0	0
at Florida	0	0	0	0	0	0	0	0	0
Ohio	0	0	0	0	0	0	0	0	0
Auburn	0	2	2	0	0	0	0	0	0
Georgia	1	0	1	0	0	0	0	0	0
at Alabama	1	2	3	0	0	0	0	0	0
South Carolina	1	1	2	0	0	0	0	0	0
Memphis	3	3	6	0	0	0	0	0	0
at Mississippi	2	5	7	0	1/5	0	0	0	0
Vanderbilt	9	3	12	0	0	0	0	0	0
at Kentucky	2	4	6	0	0	0	0	0	0
Va. Tech (bowl)	8	4	12	0	1.5/4	0	0	0	0
2009 Totals	28	24	52	0	2.5/9	0	0	0	0



### 6-1 | 236 | Nashville | Sport Management

### **Benjamin Stone LEHNING**

Tight End

**TENNESSEE TRIVIA**: Helped David Lipscomb High School to consecutive Class 3A state championship game berths and combined 26-4 record his last two seasons.

# The Volunteers

### **CAREER GAMES/STARTS - 0/0**

2009 - Squad member.

**2008** – Squad member. Caught two passes for 27 yards, including 14-yard TD, during 37-21 junior varsity win over Hargrave (Va.) Military.

2007 - Redshirted.

HIGH SCHOOL – Named 2006 All-Region and second team All-State • Helped David Lipscomb advance to Class 3A state championship game in both 2005 and 2006 • Mustangs went combined 26-4 those two campaigns • Lettered three seasons, spending time at defensive end, tight end, linebacker and punter • Played several positions in baseball and specialized in 200M and discus for track and field squad • His great-uncle, Ken Waddell, lettered for Vols as wingback in 1959 and 1960.

COACH AT DAVID LIPSCOMB HIGH SCHOOL – Glenn McAdams.

**BORN** – Feb. 24, 1989.

# 67 Caleb Leonard

Freshman Offensive Guard

### 6-3 | 265 | Knoxville | Arts & Sciences

### Caleb Edward LEONARD

**TENNESSEE TRIVIA**: Named 2009 Male High School Athlete of the Year by the Greater Knox-ville Sports Hall of Fame.

CAREER GAMES/STARTS – 0/0 2009 – Redshirted.

**2009** – Redshirted

**HIGH SCHOOL** – Twice named All-State as offensive guard by Tennessee Sports Writers Asso-

ciation • Two-Time Region Lineman of the Year, All-PrepXtra by Knoxville News Sentinel and All-Knoxville Interscholastic League (KIL) • Four-year starter • Played on offensive line as senior and junior after spending time at defensive end first two seasons • State champion wrestler in 2009 heavyweight division, winning 4-2 with dramatic overtime takedown • 2009 KIL Wrestler of the Year and three-time All-KIL • Two-time region champion.

COACH AT HALLS HIGH SCHOOL – Kevin Julian. BORN – July 2, 1990.

### **26 Daniel Lincoln**



Senior Placekicker

# 6-0 | 210 | 3L | Ocala, Fla. Graduate Public Administration

# Career Stats Exicking YEAR G FG FGA PCT PAT PTS 0-29 30-39 40-49 50+ LONG 2007 14 21 29 72.4 52-53 115 9-11 5-6 7-10 0-2 48-5C 2008 10 10 18 55.6 22-22 52 3-3 5-9 2-3 0-3 47-2x 2009 9 10 16 62.5 33-34 63 6-6 3-6 6-1 107-109 230 18-20 13-19 10-19 0-3 49-0h

### **Daniel Ridgway LINCOLN**

**TENNESSEE TRIVIA:** Already sixth on UT's career field goal chart with 41 made entering his senior season. He needs 11 field goals to tie John Becksvoort for fifth place.

### **CAREER GAMES/STARTS - 33/33**

2009 – Games/Starts: 9/9 · Started season 8-of-10 on field goals before injury slowed former Freshman All-America · Finished season 10-of-16 · Season long of 49 yards came against Ohio · Had three field goals against Bobcats · Connected on 33-34 extra point attempts and scored 63 points · Named to CoSIDA Academic All-District IV second team.

**2008 – Games/Starts: 10/10 •** Connected on 10-of-18 field goals and all 22 PATs • Booted 47-yarders at UCLA and Auburn for season bests • Made two field goals in a game versus Auburn, Northern Illinois, Mississippi State and Vanderbilt • Also connected against Alabama with 31-yarder.

2007 - Games/Starts: 14/14 · Named to Football Writers All-America team after making 21 field goals and scoring 115 points during his freshman season • Selected All-SEC first team by Rivals.com and second team by both league coaches and Associated Press • 115 points scored was UT kicking record and trails only Gene McEver (130 in 1929) and Reggie Cobb (120 in 1987) Third in SEC with 1.5 field goals made per game Also fifth in SEC with 8.2-point scoring average Connected on 21-of-29 (72.4) field goals • Hit first eight attempts to set best career start in UT history • Previously, Carlos Reveiz (1985) and Ricky Townsend (1972) had the UT's best starts after beginning 6-of-6 on made field goals • Finished with third most field goals made in UT season history • In first collegiate game knocked home 41-yard FG and all four of PAT attempts at Cal Hit all three FG attempts against Southern Miss, including 47-varder • Returned to home state and hit both field goal attempts at Florida • Connected on a pair of field goals (29,39) against Arkansas State • Saw consecutive-made streak end with first attempt against Mississippi State, but bounced back to hit next four attempts (47,29,26,43) against Bulldogs • Knocked down career-long 48-yarder to send South Carolina game to OT • Then added game-winning 27yard FG in OT against Gamecocks • Named SEC Special Teams Player of the Week for that effort • Knocked home 2-of-3 attempts against Vanderbilt, including game-winning 33-yarder in fourth guarter • Hit 1-of-2 FGs and all five extra point attempts at Kentucky • Named to both Academic All-SEC and Academic All-District IV squads.

HIGH SCHOOL – Nominated to play in 2006 Florida Jersey All-Star Game • Three times named All-State, All-Region, All-District, All-Area and All-County • Made 5-of-6 field goals and averaged 45.3 yards per punt as senior • Added 4-of-5 field goals and all 29 PATs in 2004 as junior • During first two years at Westport High School, made

9-of-11 field goals and 38-of-39 PATs • Longest field goal made was 55 yards • Also three-year starter at linebacker and safety • Class president three years and National Honor Society member • Lettered in track and field, weightlifting and baseball.

**COACH AT FOREST HIGH SCHOOL** – Wayne Yancev.

**BORN** - Sept. 24, 1987.

### **SUPERLATIVES**

- 2009 Academic All-District IV CoSIDA (2nd)
- 2009 Academic All-SEC
- 2008 Academic All-SEC
- 2007 All-America Football Writers
- 2007 Freshman All-America Rivals.com (2nd) and Collegefootballnews.com (hon. mention)
- 2007 All-SEC Rivals.com, Associated Press (2nd) and Coaches (2nd)
- 2007 Freshman All-SEC Coaches, Rivals.com and Sporting News
- 2007 Groza Award Semifinalist
- 2007 SEC Special Teams Player of Week (Oct 27)
- 2007 Academic All-District IV CoSIDA
- 2007 Academic All-SEC
- 2006 SEC Freshman Academic Honor Roll

# GAME-BY-GAME STATISTICS ■ Kicking

FG-FGA	SEQUENCE
1-1	(41)
3-3	(38), (36), (47)
2-2	(28), (22)
2-2	(29), (39)
0-0	
4-5	26, (47), (29), (26), (43)
1-1	(45)
2-3	51, (48), (27)
1-1	(24)
2-3	(25), (28), 41
2-3	41, (33), (33)
1-2	47, (45)
0-2	30, 51
0-1	29b
21-29	Long-48 SC
FG-FGA	SEQUENCE
	•
FG-FGA	SEQUENCE
<b>FG-FGA</b> 1-4	SEQUENCE
<b>FG-FGA</b> 1-4 0-0	<b>SEQUENCE</b> 51, 55, (47), 34
FG-FGA 1-4 0-0 2-2	<b>SEQUENCE</b> 51, 55, (47), 34 (47), (35)
FG-FGA 1-4 0-0 2-2 2-3	<b>SEQUENCE</b> 51, 55, (47), 34 (47), (35)
FG-FGA 1-4 0-0 2-2 2-3 0-0	<b>SEQUENCE</b> 51, 55, (47), 34 (47), (35) (36), (34), 32
FG-FGA 1-4 0-0 2-2 2-3 0-0 2-3	<b>SEQUENCE</b> 51, 55, (47), 34 (47), (35) (36), (34), 32 (36), (28), 34
FG-FGA 1-4 0-0 2-2 2-3 0-0 2-3 1-3	<b>SEQUENCE</b> 51, 55, (47), 34 (47), (35) (36), (34), 32 (36), (28), 34
	3-3 2-2 2-2 0-0 4-5 1-1 2-3 1-1 2-3 2-3 1-2



Kentucky	0-1	31
Totals	10-18	Long-47 2x
2009	FG-FGA	SEQUENCE
Western Ky.	0-0	
UCLA	2-2	(31) (28)
at Florida	2-2	(24) (20)
Ohio	2-3	(38) 46 (49)
Auburn	1-2	39 (26)
Georgia	1-1	(30)
at Alabama	1-4	(24) 47, 43b, 44b
Memphis	0-0	
at Mississippi	1-2	(27) 45b
Totals	10-16	Long-49 Ohio

### 85 T.J. Marrs



Deep Snapper

5-10 | 206 | Bluefield, Va. | Logistics

### **Timothy Jacob MARRS**

**TENNESSEE TRIVIA**: Was the third out of four family members to serve as deep snapper for the Graham High School football team.

### **CAREER GAMES/STARTS: 0/0**

2009 - Squad member.

**2008** – Squad member. Handled deep snapping duties and added two tackles in Tennessee's 37-21 junior varsity win over Hargrave (Va.) Military Academy.

2007 - Redshirted.

**HIGH SCHOOL** – 2006 All-State, All-Region IV and All-Southwest District at linebacker • Pre-

sented with Bill Dudley Award as Graham's top footballer after compiling 110 tackles that season • Invited to play in Virginia East-West All-Star Game as deep snapper and linebacker, but did not compete because of summer enrollment at UT • Third out of four family members to serve as deep snapper at Graham • Lettered four seasons as linebacker, tight end and deep snapper • Coached by his uncle, Doug Marrs • Also member of baseball and track and field squads.

**COACH AT GRAHAM HIGH SCHOOL** – Doug Marrs.

**BORN** - Oct. 4, 1988.

### **SUPERLATIVES**

• 2008 Academic All-SEC



### 6-3 | 251 | 3L | Cincinnati, Ohio Communication Studies

**Career Stats** 

■ Def	en	se									
					SKS/	TFL/		FR/		INT/	HIGH
YEAR	G	UT	ΑT	TT	YDS	YDS	FF	YDS	PD	YDS	TKLE
2007	8	2	5	7	0/0	0/0	0	0	0	0/0	2-3x
2008	12	13	5	18	1/3	2/9	1	0	0	0/0	3-2x
2009	13	20	18	38	3.5/324	1.5/33	2	0	3	0/0	7-Miss
Totale	22	25	20	63	1 5/256	5/42	2	0	2	0/0	7-Micc



### **Benjamin Joseph MARTIN**

**TENNESSEE TRIVIA**: Finished second among 2009 Vols defensive players in both sacks (3½) and forced fumbles (2).

### **CAREER GAMES/STARTS: 33/11**

2009 – Games/Starts: 13/11 • Hard work paid off for prototype defensive end, leading to 38 tackles and uncanny big-play ability • Compiled 3½ sacks for minus-32 yards • Started season's final 11 games • Best tackle day was career-high seven at Mississippi • Ended season with four tackles in Chick-fil-A Bowl against Virginia Tech • Forced fumbles came against Memphis and Kentucky • Play against Memphis led to Vols TD four plays later • Solo sacks came against Western Kentucky, Florida and Memphis for combined 29 yards in losses • Sack against Gators was for Vols season best 14-yard loss • Added half-sack at Ole Miss • Three pass deflections tied for fourth on team.

2008 – Games/Starts: 12/0 • Speed rusher finished fourth on team with six quarterback hurries • Appeared in every game as backup on defensive line • Recorded 18 tackles -- highest total among all reserve defensive linemen • Recorded first career sack at Auburn • Had careerhigh three tackles in consecutive weeks against Alabama and South Carolina • Forced fumble against Mississippi State.

2007 – Games/Starts: 8/0 · Bounced back from minor preseason injury that delayed playing debut until mid-September · Appeared in all but three of season's final 11 regular season games · Contributed two tackles each against Arkansas State, Georgia and Louisiana-Lafayette · Excellent leaping ability led to his becoming kick-blocking specialist.

HIGH SCHOOL – Parade All-America as 2006 linebacker • State's No. 1 overall prospect by Rivals.com and Scout.com • Gatorade Player of the Year in Ohio • All-League Player of the Year as senior • First-team All-State a senior and second-team All-State as junior • Two-time All-Region, All-League and All-City • Co-Defensive Lineman of the Year as a junior • Totaled 112 tackles with 14 tackles-for-loss and eight sacks as senior linebacker • Against Elder in 2006, earned 20 tackles and two sacks • As junior, tallied 71 tackles with 15 tackles-for-loss, 14 sacks, three forced fumbles

**HONORS** 

and 15 quarterback hurries while playing mostly defensive end • Three-year starter on defense Two-year starter on basketball team.

COACH AT LA SALLE HIGH SCHOOL - Tom

**BORN** - March 22, 1988.

### **SUPERLATIVES**

• 2009 SEC Good Works Team

### **GAME-BY-GAME STATISTICS** ■ Defense

				SKS/	TFL/		FR/		INT/
2007	UT	ΑT	TT	YDS	YDS	FF	YDS	PD	YDS
at Florida	1	0	1	0	0	0	0	0	0
Arkansas State	1	1	2	0	0	0	0	0	0
Georgia	0	2	2	0	0	0	0	0	0
at Alabama	0	0	0	0	0	0	0	0	0
LaLafayette	0	2	2	0	0	0	0	0	0
Arkansas	0	0	0	0	0	0	0	0	0
at Kentucky	0	0	0	0	0	0	0	0	0
LSU (SEC)	0	0	0	0	0	0	0	0	0
2007 Totals	2	5	7	0	0	0	0	0	0

				SKS/	TFL/		FR/		INT/
2008	UT	ΑT	TT	YDS	YDS	FF	YDS	PD	YDS
at UCLA	0	0	0	0	0	0	0	0	0
UAB	1	0	1	0	0	0	0	0	0
Florida	1	1	2	0	0	0	0	0	0
at Auburn	2	0	2	1/3	1/3	0	0	0	0
Northern III.	0	0	0	0	0	0	0	0	0
at Georgia	2	0	2	0	0	0	0	0	0
Mississippi St.	2	0	2	0	0	1	0	0	0
Alabama	2	1	3	0	1/6	0	0	0	0
at S. Carolina	2	1	3	0	0	0	0	0	0
Wyoming	1	1	2	0	0	0	0	0	0
at Vanderbilt	0	0	0	0	0	0	0	0	0
Kentucky	0	1	1	0	0	0	0	0	0
2008 Totals	13	5	18	1/3	2/9	1	0	0	0

				SKS/	TFL/		FR/		INT/
2009	UT	ΑT	TT	YDS	YDS	FF	YDS	PD	YDS
Western Ky.	1	0	1	1/7	1/7	0	0	1	0
UCLA	0	1	1	0	0	0	0	0	0
at Florida	1	1	2	1/14	1/14	0	0	1	0
Ohio	3	1	4	0	1/1	0	0	0	0
Auburn	0	1	1	0	0	0	0	0	0
Georgia	0	3	3	0	0	0	0	0	0
at Alabama	1	3	4	0	0	0	0	0	0
South Carolina	1	1	2	0	0	0	0	0	0
Memphis	1	2	3	1/8	1/8	1	0	0	0
at Mississippi	4	3	7	0.5/3	0.5/3	0	0	0	0
Vanderbilt	1	2	3	0	0	0	0	0	0
at Kentucky	3	0	3	0	0	1	0	1	0
Va. Tech (bowl)	4	0	4	0	0	0	0	0	0
2009 Totals	20	18	38	3.5/32	4.5/33	2	0	3	0

### **5 Ted Meline**



Freshman **Wide Receiver** 

6-2 | 183 | Miami, Fla. | Arts & Sciences

### **Theodore Erby MELINE**

TENNESSEE TRIVIA: Invited to participate in the 2010 Offense-Defense All-American Bowl in Myrtle Beach, S.C.

### **CAREER GAMES/STARTS: 0/0**

HIGH SCHOOL - Enrolled at UT in January and participated in spring drills • Invited to participate in 2010 Offense-Defense All-American Bowl in Myrtle Beach, S.C. • Earned All-Broward County honors in 2008 for 4-7 team after averaging 18 yards per catch • Appeared in only five games as senior for North Miami Senior High School • Finished with 487 receiving yards and 32.2 per catch · Also averaged 15 yards per rushing attempt while battling injuries • Played junior season at Westlake High School in Davie, Fla.

COACH AT NORTH MIAMI SENIOR HIGH **SCHOOL** - Leonard Graham. **BORN** - Jan. 28, 1991.

### **80 Corey Miller**



Freshman **Defensive End** 

### 6-3 | 255 | Wellford, S.C. **Sport Management**

### **Corey Verdell MILLER**

**TENNESSEE TRIVIA:** Selected to play in the U.S. Army All-American Bowl, named Class 4A All-State first-team and participated in Shrine Bowl of the Carolinas as a senior.

### **CAREER GAMES/STARTS: 0/0**

HIGH SCHOOL - Enrolled at UT in January and participated in spring drills • Ranked as No. 3 weakside defensive end in nation and No. 2 overall prospect in South Carolina by Rivals.com • Ranked as No. 10 overall defensive end by Scout. com • Member of PrepStar Top 150 Dream Team • Selected to play in U.S. Army All-American Bowl · Named Class 4A All-State first-team and participated in Shrine Bowl of the Carolinas as senior Named USA Today Pre-Season All-America as senior • Received All-Area, All-Region and secondteam All-State honors as junior • During senior season, totaled 146 tackles and 18 sacks • Added 119 tackles, 19 tackles-for-loss, 34 guarterback hurries and eight sacks as junior • Registered 109 tackles and four sacks as sophomore • Finished four-year career with 388 total tackles and 38 sacks · Helped lead Byrnes to state championships during his sophomore and junior seasons with combined overall record of 29-1 • Team advanced to state runner-up finish his senior season and 13-2 record • Also played basketball during freshman and sophomore seasons.

**COACH AT BYRNES HIGH SCHOOL** – Chris Miller. **BORN** - Nov. 4, 1991.

# 9 Matt Milton

The Volumteers

Freshman **Wide Receiver** 

### 6-5 | 220 | Mascoutah, III. **Sport Management**

### **Matthew D. MILTON**

TENNESSEE TRIVIA: In his very first play taking direct snaps from the "wildcat" position, he rushed for 76 yards and a TD against Waterloo High. He finished that game with 267 rushing yards and three touchdowns on just 10 carries, scoring on runs of 76, 67 and 36 yards.

### **CAREER GAMES/STARTS: 0/0**

**HIGH SCHOOL** – Practiced with Vols during mid-December lead in to Chick-fil-A Bowl, then enrolled at UT in January and participated in spring drills • No. 6 prospect in Illinois by Rivals, and No. 20 wide receiver in nation by Scout.com • Prep-Star Magazine All-Region • Shared Small-School Football Player of the Year honors from Belleville (III.) News-Democrat • Rushed for 1,309 yards and 20 TDs as senior, while catching 14 passes for 232 yards • In addition to receiving duties, also took direct snaps in "wildcat" position • On first play at that position, rushed 76 yards for TD against Waterloo • Finished Waterloo game with 267 rushing yards and three touchdowns on just 10 carries, scoring on runs of 76, 67 and 36 • Also rushed for 240 yards and three touchdowns against Triad and 226 yards and three TDs against Civic Memorial • In playoff loss to Rochester, rolled up 182 yards rushing with three TDs, including 67-yard run and 97-yard kickoff return • Caught 40 passes as junior for 797 yards and nine touchdowns.

**COACH AT MASCOUTAH HIGH SCHOOL – Scott** Battas.

**BORN** – Sept. 3, 1991.





# 6-0 | 230 | 1L | Stone Mountain, Ga. Entrepreneurship Management

# Career Stats ■ Defense

Linebacker

 YEAR
 G
 UT
 AT
 TT
 YDS
 FF YDS
 PD YDS
 TKLE

 2009
 8
 5
 4
 9
 0.00
 1/3
 0
 0
 0
 0
 0
 0.00
 5-Ohio

### **Kameron Nigel MITCHELL-THORNTON**

**TENNESSEE TRIVIA:** Named All-State by Atlanta Journal Constitution and Georgia Sports Writers Association in 2008.

### **CAREER GAMES/STARTS: 8/0**

**2009 – Games/Starts: 8/0 •** Finished freshman season with nine tackles, including one for lost yardage • Tackle for loss came against Western Kentucky and helped force Hilltoppers punt • Game-high five tackles against Ohio.

HIGH SCHOOL – Enrolled at UT in January 2009 and participated in spring drills • Selected to Georgia 150 by Atlanta Journal Constitution • Selected to play in GACA North-South All-Star Game • Selected 2008 Region 5-2A Defensive Player of Year • Earned All-Region and All-DeKalb County honors three times • Named to All-State second team in 2007 • Posted 119 total tackles, 10 TFL and two sacks as senior • Also picked off three passes and returned two for touchdowns • Notched 102 total tackles, 12 TFL and six sacks as junior while forcing four fumbles • Led team to region crown his senior season • Named to Stephenson's Honor Roll all four years.

**COACH AT STEPHENSON HIGH SCHOOL** – Ronald Gartrell.

**BORN** - Sept. 26, 1990.

### GAME-BY-GAME STATISTICS

■ Defense

				SKS/	TFL/		FR/		INT/
2009	UT	ΑT	TT	YDS	YDS	FF	YDS	PD	YDS
Western Ky.	2	0	2	0	1/3	0	0	0	0
UCLA	0	0	0	0	0	0	0	0	0
at Florida	0	0	0	0	0	0	0	0	0
Ohio	2	3	5	0	0	0	0	0	0
Georgia	0	0	0	0	0	0	0	0	0
Memphis	0	1	1	0	0	0	0	0	0
Vanderbilt	0	0	0	0	0	0	0	0	0
Va. Tech (bowl)	1	0	1	0	0	0	0	0	0
2009 Totals	5	4	9	0	1/3	0	0	0	0



# 6 Denarius Moore

Senior Wide Receiver

### 6-1 | 194 | 3L | Tatum, Texas Sociology: Criminal Justice

**Career Stats** ■ Receiving NET AVG AVG HIGH G REC YDS REC GM TD LONG 2007 14 212 15.1 15.1 0 40-Wis 86-Wis 12 24.6 22.6 2 63-Ky 65-NIU 2008 11 271 13 13.5 41.5 7 40-VT 76-Mem 40 540 65 1,023 15.7 26.2 9 63-Ky 86-Wis

### **■** Kickoff Returns

			NET	AVG	AVG		HIGH
YEAR	G	RET	YDS	RET	GM	TD LONG	YDS
2007	14	4	87	21.8	6.2	0 31-Cal	56-SM
2008	12	2	49	24.5	4.1	0 27-UAB	27-UAB
2009	13	1	25	25.0	1.9	0 25-Miss	25-Miss
Totals	39	7	161	23.0	4.1	0 31-Cal	56-SM

### **Denarius Earl MOORE**

**TENNESSEE TRIVIA**: Led 2009 Vols with seven receiving touchdowns, including scores in four of his last five games.

### **CAREER GAMES/STARTS: 39/7**

2009 – Games/Starts: 13/7 • Tennessee's best deep threat compiled 40 catches for 540 yards • Tied with Gerald Jones for active career touchdown lead with nine • Slow start to begin 2009 because of injuries, contributing only one catch in first three games • Then had 39 receptions over final 10 contests • Best outing came against Memphis, with seven catches for 76 yards and two touchdowns • Scooped ball inches from ground on 11-yard touchdown grab versus Vanderbilt • Contributed nifty 21-yard end around at Kentucky • Added four catches for 67 yards and one TD in Chick-fil-A Bowl against Virginia Tech.

2008 – Games/Starts: 12/0 • Owned UT's three longest receptions of season • Finished with 11 catches and 271 yards for per catch average of 24.6 — best on team by nearly 12 yards • Two receiving TDs were second most • Three catches for season-best 65 yards and one touchdown against Northern Illinois • Set up Vols' first score against Georgia with 60-yard grab • Caught 45-yarder against Mississippi State • Capped season vs. Kentucky with 63-yard TD from Jonathan Crompton — UT's longest pass play of 2008.

2007 – Games/Starts: 14/0 · Selected to Coaches Freshman All-SEC team · Caught passes in eight different games · Also returned four kickoffs for 21.8-yard average · Made first appearance as true freshman in season opener at California · Caught one pass for nine yards and returned one kickoff for 31 yards · Returned three kickoffs for 56 yards against Southern Mississippi · Biggest regular season outing was four-catch effort for 36 yards against Louisiana-Lafayette · Added 16-yard catch vs. LSU in SEC title game · Saved best of 2007 for last, catching four passes for careerhigh 86 yards in bowl win over Wisconsin.

HIGH SCHOOL – PrepStar All-America • Twice named Class 2A Texas sportswriters first-team All-State as kick returner • Second-team Reebok Super Team as defensive back • All-District as senior and junior • As senior, caught 32 passes for 501 yards and rushed 27 times for more than 200 yards • As junior, totaled 27 receptions for 423 yards and eight touchdowns • Also tallied 287 yards on ground on 22 carries with two touchdowns • Texas state high school champion in 110M hurdles (13.73) as junior in 2006 • Also set school record in 110M hurdles • Starting point guard on basketball team while averaging 20.1 points per game.

**COACH AT TATUM HIGH SCHOOL** – Andy Evans. **BORN** – Dec. 9, 1988.

### **SUPERLATIVES**

• 2007 Freshman All-SEC Coaches

# The Volumieers

### **GAME-BY-GAME STATISTICS** ■ Receiving & Kickoff Returns

2007	DEC	YDS		DET	VDC		
at California	REC 1	9	<b>TD</b>	RET 1	31	<b>TD</b>	
Southern Miss.	1	2	0	5	56	0	
at Florida	0	0	0	0	0	0	
Arkansas State	1	13	0	0	0	0	
	1	34	0	0	0	0	
Georgia at Mississippi St.	0	34 0	0	0	0	0	
at Alabama	1	16	0	0	0	0	
	0		-	-	0	-	
South Carolina	4	0	0	0	0	0	
LaLafayette		36	•	0	•	0	
Arkansas Vanderbilt	0	0	0	0	0	0	
	0	-	0	0	0	0	
at Kentucky	0	0	•	0	•	0	
LSU (SEC Champ.)		16	0	0	0	0	
Wisconsin (Bowl)	4	86	0	0	0	0	
2007 Totals	14	212	0	4	87	0	
2008	REC	YDS	TD	RET	VDS	TD	
at UCLA	0	0	0	0	0	0	
UAB	1	12	0	1	27	0	
Florida	1	13	0	0	-0	0	
at Auburn	0	0	0	0	0	0	
Northern Illinois	3	65	1	0	0	0	
at Georgia	1	60	0	0	0	0	
Mississippi State	1	45	0	0	0	0	
Alabama	1	-3	0	0	0	0	
at South Carolina	0	-3	0	0	0	0	
Wyoming	1	14	0	0	0	0	
at Vanderbilt	1	2	0	0	0	0	
Kentucky	1	63	1	1	22	0	
2008 Totals	11	<b>271</b>	2	2	49	0	
2000 Iotais	• • •	271	-	-	7,	٠	
2009	REC	YDS	TD	RET	YDS	TD	
Western Ky.	1	4	0	0	0	0	
UCLA	0	0	0	0	0	0	
at Florida	0	0	0	0	0	0	
Ohio	4	47	0	0	0	0	
Auburn	3	44	1	0	0	0	
Georgia	4	73	1	0	0	0	
at Alabama	4	73	0	0	0	0	
South Carolina	3	34	0	0	0	0	
Memphis	7	76	2	0	0	0	
at Mississippi	5	69	1	1	25	0	
Vanderbilt	4	35	1	0	0	0	
at Kentucky	1	18	0	0	0	0	

1 25

Va. Tech (bowl)

2009 Totals

# 3 Darren Myles Jr.



Sophomore **Defensive Back** 

6-1 | 190 | 1L | Atlanta, Ga. | Arts & Sciences

Care ■ Def			ats								
					SKS/	TFL/		FR/		INT/	HIGH
YEAR	G	UT	AT	TT	YDS	YDS	FF	YDS	PD	YDS	TKLE
2009	7	6	1	7	0/0	1/1	0	0	1	0/0	4-Mem

### Darren Roland MYLES Jr.

TENNESSEE TRIVIA: Shared Tennessee's 2010 Fourth Quarter Award presented to players who compete with the intangible values that provide the foundation of the UT Football Program: attitude, discipline, toughness, effort and team.

### **CAREER GAMES/STARTS: 7/0**

2009 - Games/Starts: 7/0 · Seven tackles on year including one for lost yardage • Tackle for loss came against Memphis and lone pass-breakup was in win over Georgia • Contributed gamehigh four tackles in that contest • Appeared in all four quarters of games against Western Kentucky, Ohio and Auburn.

HIGH SCHOOL - National consensus top-10 rated safety by ESPN, Scout and Rivals • Selected to play in Under Armour All-America game • Named to Mobile Press Register's Super Southeast 120, Orlando Sentinel's All Southern Team and Atlanta Journal-Constitution Super Southern 100 Selected SuperPrep and Under Armour All-America • Named to Class AAA All-State team as senior and junior • Most Valuable Defensive Back on his high school team as sophomore and Most Valuable Player as senior and junior • Posted 90 tackles, five forced fumbles, 16 pass break-ups and one interception as senior • Also rushed for

450 yards and 10 touchdowns while catching 45 passes for 505 yards and five scores on offense Recorded 60 tackles, six interceptions and 10 pass breakups as junior • Played basketball at Carver as freshman and sophomore and also competed in track and field • Coached in high school by his father, Darren Myles, who played running back at Purdue.

COACH AT CARVER HIGH SCHOOL - Darren Myles.

**BORN** - Dec. 19, 1990.

### 35 Robert Nelson



Freshman Linebacker

5-11 | 200 | Stone Mountain, Ga. **Arts & Sciences** 

### **Robert NELSON**

TENNESSEE TRIVIA: Twice was named to the Atlanta Journal-Constitution's All-State team.

### **CAREER GAMES/STARTS: 0/0** 2009 - Redshirted.

HIGH SCHOOL - Twice named to Atlanta Journal-Constitution All-State team • Amassed 383 stops and 24 sacks for his high school career • Accumulated 151 tackles during senior campaign • Posted 176 tackles, 25 tackles for loss and 18 sacks as junior • Also member of Stone Mountain's basketball team.

### **COACH AT STONE MOUNTAIN HIGH SCHOOL-**Charles Reeves.

**BORN** – April 15, 1991.

# 27 David Oku

Sophomore Tailback

### 5-10 | 195 | 1L | Midwest City, Okla. Nutrition

Career Stats ■ Rushing										
YEAR	_	ATT			GM	TD LONG	HIGH			
2009	. 13	23	94	4.1	7.2	2 16-WKy	42-WKy			
■ Recei	ving		NET	AV.G	ΛVG		шсп			

YEAR	G	REC	YDS	REC	GM	TD	LONG	YDS
2009	13	2	13	6.5	1.0	0	8-Ohio	8-Ohio

■ Kickoff Keturns										
				NET	AVG	AVG	HIGH			
	YEAR	G	RET	YDS	RET	GM	TD LONG YDS			
	2009	13	33	863	26.2	66.4	0 69-Mem 149-Miss			

### **David Trevon OKU**

**TENNESSEE TRIVIA**: Established UT records in 2009 with 33 kickoff returns for 863 yards, breaking the old marks of 28 and 698, respectively. Willie Gault's school records of 28 returns for 662 yards were set in the early 1980s before Dennis Rogan in 2008 tied the returns mark of 28 and set the then return yardage record of 698.

### **CAREER GAMES/STARTS: 13/0**

2009 - Games/Starts: 13/0 · Stalwart on special teams set UT records for both kickoff returns (33) and kickoff return yardage (863) • Finished with 165 more yards than the previous record (698) set one season earlier by Dennis Rogan • Already seventh on UT career kickoff return yardage chart, 991 yards behind all-time leader Willie Gault • His 26.2-yard average ranked second among SEC freshmen by just 0.1 behind Mississippi's Warren Norman and was fourth among major college freshmen • Finished sixth overall in

SEC and 25th nationally • Provided spark in backfield as well with 94 rushing yards on 23 carries for season • His two rushing touchdowns came on eight carries (42 yards) against Western Kentucky • Best return days were 149 yards at Ole Miss and 122 against Memphis.

**HIGH SCHOOL** – Rated No. 1 overall all-purpose back in 2009 class by Rivals.com • Also selected as No. 3 prospect in Oklahoma following 2008 season • Ranked No. 9 among all running backs nationally by Scout.com • Named SuperPrep All-America • Named All-State by Tulsa World as senior and junior • Career totals are 5,802 rushing yards and 72 touchdowns • Carried for 1,905 yards and 23 touchdowns while leading Carl Albert High to Oklahoma 5A state championship game during senior season • Carried 182 times for 1,628 yards and 20 touchdowns as junior.

**COACH AT CARL ALBERT HIGH SCHOOL – Garv** Rose.

**BORN** – Oct. 10, 1990.

### **GAME-BY-GAME STATISTICS** ■ Receiving & Kickoff Returns

2007	REC	YDS	TD	RET	YDS	TD
Western Ky.	8	42	2	1	21	0
UCLA	0	0	0	0	0	0
at Florida	0	0	0	0	0	0
Ohio	4	47	0	0	0	0
Auburn	3	44	1	0	0	0
Georgia	4	73	1	0	0	0
at Alabama	4	73	0	0	0	0
South Carolina	3	34	0	0	0	0
Memphis	7	76	2	0	0	0
at Mississippi	5	69	1	1	25	0
Vanderbilt	4	35	1	0	0	0
at Kentucky	1	18	0	0	0	0
Va. Tech (bowl)	4	67	1	0	0	0
2009 Totals	40	540	7	1	25	0

### 12 Naz Oliver



Freshman **Defensive Back** 

5-11 | 183 | Jersey City, N.J. | Arts & Sciences

### **Nyshier Taimei OLIVER**

TENNESSEE TRIVIA: Selected Hudson County Player of the Year by The (Newark) Star Ledger as a junior after rushing for 1,407 yards and 23 touchdowns in 2007.

### CAREER GAMES/STARTS: 0/0 2009 - Redshirted.

HIGH SCHOOL - Named No. 9 overall recruit in Northeast by SuperPrep Magazine • First team All-County and third team All-State as senior • Hudson County Player of the Year by The Star Ledger as junior after rushing for 1,407 yards and 23 touchdowns that season • Also standout in track and field.

COACH AT ST. PETER'S PREP SCHOOL - Rich Hansen.

**BORN** - March 1, 1991.

### 73 Chase Phillips



Freshman **Offensive Guard** 

### 6-3 | 275 | Knoxville | Psychology

### **Chase Reeve PHILLIPS**

TENNESSEE TRIVIA: Fulfilling lifelong dream of playing for Vols after having grown up 15 minutes from Neyland Stadium.

### **CAREER GAMES/STARTS: 0/0**

2009 - Redshirted.

**HIGH SCHOOL** – Started all four years at South Doyle ... First two were at offensive guard before moving to offensive tackle positions as junior and senior ... Helped Cherokees to key senior season wins over rivals Knoxville Central and Seymour ... Twice named preseason All-State and Academic All-State ... Also played basketball as freshman and senior.

### **COACH AT SOUTH DOYLE HIGH SCHOOL - Erik** Hutchins.

**BORN** - June 20, 1990.

### 28 Tauren Poole



**Iunior** Tailback

### 5-11 | 213 | 2L | Toccoa, Ga. Sport Management

### **Career Stats** ■ Rushina NET AVG AVG G ATT YDS ATT GM TD LONG YEAR 12 2008 3.9 7.2 0 19-UAB 44-Wvo 2009 13 10 85 8.5 6.5 0 34-WKy 62-WKy 25 32 171 5.3 6.8 0 34-WKy 62-WKy Totals ■ Receiving NET AVG AVG YEAR G REC YDS REC GM TD LONG YDS 2008 1 -1 13 **25** 9.0 0.7 0 9-Van 9-Van Totals 4.0 0.3 0 9-Van 9-Van

### **Tauren Chasmaine POOLE**

TENNESSEE TRIVIA: Shared Tennessee's 2010 Fourth Ouarter Award presented to players who compete with the intangible values that provide the foundation of the UT Football Program: attitude, discipline, toughness, effort and team.

### **CAREER GAMES/STARTS: 25/0**

2009 - Games/Starts: 13/0 · Though time on offense was limited, found ways to contribute via special teams • Still managed to total 86 rushing yards on 12 carries • Had 62 of those yards on five attempts in opener • Season-long carry of 34 yards came against Western Kentucky • Closed strongly as well, carrying three times for nifty 15 yards in Chick-fil-A Bowl against Virginia Tech.

2008 - Games/Starts: 12/0 · Saw majority of action on special teams and as backup tailback · Recorded four special teams tackles · Rushed nine times for 43 yards against UAB • Had careerhighs in attempts (11) and yards (44) against Wyoming • Also caught his first collegiate pass in

that game against the Cowboys.

HIGH SCHOOL - Enrolled at UT in January 2008 and participated in spring drills • Twice named player of the year by various media outlets, including Anderson (S.C.) Independent-Mail in 2007 • Set school career rushing (5,519) and touchdown (79) records during four-year career • Rushed for 5,413 of those record-setting yards during final three varsity seasons • Finished with 2,138 rushing yards during senior campaign, 1,925 yards as junior and 1,350 rushing yards sophomore season • Helped Stephens County to three consecutive region titles • His high school coach, Travis Noland, previously was former Vols quarterback Jonathan Crompton's high school coach in Waynesville, N.C. • Member of Academic All-State team.

### **COACH AT STEPHENS COUNTY HIGH SCHOOL**

- Travis Noland.

**BORN** – Oct. 19, 1989.

### **SUPERLATIVES**

- 2009 Academic All-SEC
- 2008 Academic All-SEC

# GAME-BY-GAME STATISTICS ■ Rushing

2008	ATT	YDS	TD
at UCLA	0	0	0
UAB	9	43	0
Florida	0	0	0
at Auburn	0	0	0
Northern Illinois	0	0	0
at Georgia	0	0	0
Mississippi State	2	-1	0
Alabama	0	0	0
at South Carolina	a 0	0	0
Wyoming	11	44	0
at Vanderbilt	0	0	0
Kentucky	0	0	0
2008 Totals	22	86	0
2009	ATT	YDS	TD
Western Ky.	5	62	0
Western Ky.	5	62	0
Western Ky. UCLA	5	62 0	0
Western Ky. UCLA at Florida	5 0 0	62 0 0	0 0
Western Ky. UCLA at Florida Ohio	5 0 0	62 0 0	0 0 0 0
Western Ky. UCLA at Florida Ohio Auburn	5 0 0 0	62 0 0 0	0 0 0 0
Western Ky. UCLA at Florida Ohio Auburn Georgia	5 0 0 0 0 2	62 0 0 0 0 8	0 0 0 0 0
Western Ky. UCLA at Florida Ohio Auburn Georgia at Alabama	5 0 0 0 0 2	62 0 0 0 0 8 0	0 0 0 0 0
Western Ky. UCLA at Florida Ohio Auburn Georgia at Alabama South Carolina	5 0 0 0 0 2 0	62 0 0 0 8 0	0 0 0 0 0 0
Western Ky. UCLA at Florida Ohio Auburn Georgia at Alabama South Carolina Memphis	5 0 0 0 0 2 0 0	62 0 0 0 0 8 0	0 0 0 0 0 0 0
Western Ky. UCLA at Florida Ohio Auburn Georgia at Alabama South Carolina Memphis at Mississippi Vanderbilt at Kentucky	5 0 0 0 0 2 0 0 0	62 0 0 0 0 8 0 0	0 0 0 0 0 0
Western Ky. UCLA at Florida Ohio Auburn Georgia at Alabama South Carolina Memphis at Mississippi Vanderbilt at Kentucky Va. Tech (bowl)	5 0 0 0 0 2 0 0 0	62 0 0 0 0 8 0 0 0	0 0 0 0 0 0 0
Western Ky. UCLA at Florida Ohio Auburn Georgia at Alabama South Carolina Memphis at Mississippi Vanderbilt at Kentucky	5 0 0 0 0 2 0 0 0 0	62 0 0 0 0 8 0 0 0 0	0 0 0 0 0 0 0

# 77 Cody Pope

Junior Center

6-6 | 290 | Julian, Calif. | Grad. Agriculture Leadership, Education & Communication

### **Ethan F.W. Cody POPE**

**TENNESSEE TRIVIA**: Enters this season having just completed his undergraduate degree in political science. And though he is known for his surfing prowess and vegetarian diet, he shared Tennessee's 2010 John Stucky Off-Season Award presented to the players who demonstrate the best physical and mental conditioning during the off-season program.

### **CAREER GAMES/STARTS: 4/0**

**2009** – **Games/Starts: 3/0** • Saw playing time against Western Kentucky, Georgia and Memphis • Moved to center position after season's end.

**2008** – **Games/Starts:** 1/0 • Made collegiate playing debut against Mississippi State • Spent reserve time during season at both center and tight end.

2007 - Redshirted.

HIGH SCHOOL – Named first-team 2005 All-California Interscholastic Federation San Diego Section by San Diego Union Tribune after totaling more than 70 knockdown blocks from offensive line position • Added 78 tackles and nine sacks on defense as team went 8-4 senior year • Finished with 40 tackles and seven sacks as junior for 10-2 squad • Advanced to semifinal playoff round both seasons • Three-year starter on defensive line • Two-year basketball starter • Competed in shot put and discus for track and field team.

COACH AT CATHEDRAL CATHOLIC HIGH SCHOOL – Sean Doyle. BORN – Nov. 29, 1987.

### **SUPERLATIVES**

2008 Academic All-SEC

### **29 Stephaun Raines**



Junior Defensive Back

### 5-10 | 182 | 1L | Dalton, Ga. | Psychology

# Career Stats ■ Defense

 YEAR
 G
 UT
 AT
 TT
 YDS
 YDS
 FF YDS
 PD YDS
 TKLE

 2009
 12
 6
 4
 10
 0/0
 0/0
 0
 0
 0
 0
 0
 0
 0
 0
 0
 0
 0
 0
 0
 0
 0
 0
 0
 0
 0
 0
 0
 0
 0
 0
 0
 0
 0
 0
 0
 0
 0
 0
 0
 0
 0
 0
 0
 0
 0
 0
 0
 0
 0
 0
 0
 0
 0
 0
 0
 0
 0
 0
 0
 0
 0
 0
 0
 0
 0
 0
 0
 0
 0
 0
 0
 0
 0
 0
 0
 0
 0
 0
 0
 0
 0
 0
 0
 0
 0
 0
 0
 0
 0
 0
 0
 0
 0

### **Stephaun Bershaud RAINES**

**TENNESSEE TRIVIA**: Named to Chattanooga Times Free Press 2005 All-North Georgia team.

### **CAREER GAMES/STARTS: 12/0**

**2009 – Games/Starts: 12/0 •** Appeared in all 12 regular season games, totaling 10 tackles • Highlight of his first UT campaign was open field tackle against Vanderbilt receiver late in fourth quarter • Commodore wideout caught swing pass but could not shake Raines, who made hard-charging open field tackle to prevent possible touchdown at 5-yard line • Defense then held Vanderbilt to field goal on drive.

**2008 – Games/Starts: 0/0 •** Started in defensive secondary during junior varsity win over Hargrave (Va.) Military Academy • Finished game with three tackles.

**HIGH SCHOOL** – Class 4A All-State as senior • Two-time All-Area and All-TriState • As senior in 2005, accounted for more than 1,700 all-purpose

yards and 15 touchdowns • Caught 41 passes for 704 yards and seven touchdowns to go with 947 rushing yards and eight touchdowns • As junior, caught 49 passes for 912 yards and eight touchdowns • Also in 2004, carried ball 12 times for 187 yards and three rushing TDs • Three-year high school starter at wide receiver • Offensive captain and offensive MVP senior season • Also started at defensive back as soph-omore in 2003 • Three-year letter-winner in track and field • Events included 100M, 200M, 4x100M and 4x400M • Top times were 10.6 for 100M and 22.7 for 200M • Originally signed with Tennessee in 2006 • Redshirted 2007 season at Coffeyville (Kan.) Community College.

THING VOLUMBER'S

COACH AT COFFEYVILLE COMMUNITY COL-LEGE – Jeff Leiker.

**COACH AT DALTON HIGH SCHOOL** – Ronnie McClurg.

**BORN** – June 16, 1988.

### **GAME-BY-GAME STATISTICS**

### ■ Defense

				SKS/	TFL/		FR/		INT/
2009	UT	ΑT	TT	YDS	YDS	FF '	YDS	PD	YDS
Western Ky.	0	1	1	0	0	0	0	0	0
UCLA	1	0	1	0	0	0	0	0	0
at Florida	1	0	1	0	0	0	0	0	0
Ohio	0	0	0	0	0	0	0	0	0
Auburn	0	0	0	0	0	0	0	0	0
Georgia	0	0	0	0	0	0	0	0	0
at Alabama	0	0	0	0	0	0	0	0	0
South Carolina	0	0	0	0	0	0	0	0	0
Memphis	2	1	3	0	0	0	0	0	0
at Mississippi	0	0	0	0	0	0	0	0	0
Vanderbilt	2	2	4	0	0	0	0	0	0
at Kentucky	0	0	0	0	0	0	0	0	0
2009 Totals	6	4	10	0	0	0	0	0	0





### 5-10 | 224 | 3L | Farragut **Graduate Sport Studies**

Career Stats  Defense											
					SKS/	TFL/		FR/		INT/	HIGH
YEAR	G	UT	AT	TT	YDS	YDS	FF	YDS	PD	YDS	TKLE
2007	14	10	5	15	0/0	0/0	0	1/0	0	0/0	2-4x
2008	12	9	9	18	0/0	0/0	0	0	0	0/0	4-NIU
2009	4	11	16	27	0/0	4.5/9	0	0	0	0/0	9-UCLA
Totals	30	30	30	60	0/0	4.5/9	0	1/0	0	0/0	9-UCLA

### **Nicholas Fuad REVEIZ**

**TENNESSEE TRIVIA**: Top two field goal seasons in UT history owned by his father, Fuad, 27 in 1982, and uncle, Carlos, 24 in 1985. Fuad finished with UT career best 71 made FGs and played 11 years in NFL. Also enters this season having just completed his undergraduate degree in enterprise management.

### **CAREER GAMES/STARTS: 30/5**

2009: Games/Starts: 4/4 · Former walk-on earned scholarship in 2009 and also starting middle linebacker spot • Capped those accomplishments by being elected team captain • First former walk-on team captain since J.J. McCleskey in 1992 • Local product's season cut short by injury in fourth game • Owned 27 tackles to that point with 41/2 tackles for loss • Team high nine tackles versus UCLA and tied for team lead with eight against Ohio before injury • Added 11/2 TFLs against Ohio • Two of four stops at Florida were for lost yardage.

2008 - Games/Starts: 12/1 · Special teams standout tied for team lead with 10 tackles • Made first career start at linebacker against Northern Illinois, recording career-high four tackles • Finished with at least one tackle in every game but two • Contributed three tackles against UAB · Recorded multiple tackles against UCLA, UAB, NIU, Mississippi State and Kentucky.

2007 - Games/Starts: 14/0 · Vols leader in special teams tackles with 15, including 10 solo stops • Two tackles each against South Carolina and in consecutive games versus Vanderbilt, Kentucky and LSU • Had fumble recovery against Southern Mississippi • Also responded with 20-yard kickoff return against Arkansas State.

2006 - Redshirted.

HIGH SCHOOL - Class 5A All-State in 2005 and Mr. Football finalist at lineman position • All-PrepXtra linebacker by Knoxville News Sentinel and All-Knoxville Interscholastic League after tallying more than 130 tackles • Team finished 10-3 and advanced to state quarterfinals • Junior year saw 151 tackles, including 16 for lost yardage, en route to playoff appearance • Participated in Tennessee-Kentucky All-Star Game in Chattanooga • Also two-time state and region wrestling champion in 215-pound class.

**COACH AT FARRAGUT HIGH SCHOOL - Eddie** Courtney.

BORN - March 29, 1988.

### **SUPERLATIVES**


- 2009 Academic All-SEC
- 2008 Academic All-SEC
- 2007 Academic All-SEC

### **GAME-BY-GAME STATISTICS** ■ Defense

				SKS/	TFL/		FR/	- 11	NT/
2007	UT	ΑT	TT	YDS	YDS	FF	YDS	PD Y	/DS
at California	0	0	0	0	0	0	0	0	0
Southern Miss.	1	0	1	0	0	0	1/0	0	0
at Florida	1	0	1	0	0	0	0	0	0
Arkansas State	0	1	1	0	0	0	0	0	0
Georgia	0	0	0	0	0	0	0	0	0
at Mississippi S	t. 1	0	1	0	0	0	0	0	0
at Alabama	0	1	1	0	0	0	0	0	0
South Carolina	2	0	2	0	0	0	0	0	0
LaLafayette	0	0	0	0	0	0	0	0	0
Arkansas	1	0	1	0	0	0	0	0	0
Vanderbilt	1	1	2	0	0	0	0	0	0
at Kentucky	1	1	2	0	0	0	0	0	0
LSU (SEC Cham	ıp.)1	1	2	0	0	0	0	0	0
Wisconsin (Bov	vl) 1	0	1	0	0	0	0	0	0
2007 Totals	10	5	15	0	0	0	1/0	0	0

				SKS/	TFL/		FR/		INT/
2008	UT	ΑT	TT	YDS	YDS	FF	YDS	PD	YDS
at UCLA	2	0	2	0	0	0	0	0	0
UAB	1	2	3	0	0	0	0	0	0
Florida	0	1	1	0	0	0	0	0	0
at Auburn	1	0	1	0	0	0	0	0	0
Northern Illino	ois 2	2	4	0	0	0	0	0	0
at Georgia	0	0	0	0	0	0	0	0	0
Mississippi Sta	te 0	2	2	0	0	0	0	0	0
Alabama	0	0	0	0	0	0	0	0	0
at South Carol	ina0	1	1	0	0	0	0	0	0
Wyoming	1	0	1	0	0	0	0	0	0
at Vanderbilt	0	1	1	0	0	0	0	0	0
Kentucky	2	0	2	0	0	0	0	0	0
2008 Totals	9	9	18	0	0	0	0	0	0
				cvc/	TEL /		ED/		INIT/

				SKS/	TFL/		FR/		INT/
2009	UT	ΑT	TT	YDS	YDS	FF	YDS	PD	YDS
Western Ky.	1	5	6	0	0.5/1	0	0	0	0
UCLA	2	7	9	0	0.5/2	0	0	0	0
at Florida	4	0	4	0	2/3	0	0	0	0
Ohio	4	4	8	0	1.5/3	0	0	0	0
2009 Totals	11	16	27	0	4.5/9	0	0	0	0





### 5-9 | 218 | 1L | Farragut **Communication Studies**

■ Defense												
					SKS/	TFL/		FR/		INT/	HIGH	
YEAR	G	UT	ΑT	TT	YDS	YDS	FF	YDS	PD	YDS	TKLE	
2009	12	4	3	7	0/0	0/0	1	0	0	0/0	4-Mem	

### Shane Colin REVEIZ

TENNESSEE TRIVIA: His father, Fuad, is a Vols legend who played 11 seasons in the NFL. Fuad now appears as host on DIY Network's "Weekend Remodeling."

### **CAREER GAMES/STARTS: 12/0**

2009 - Games/Starts: 12/0 · Steady performer who appeared in all but one game • Began as special teams performer but moved into reserve linebacking role by late season • Compiled seven tackles on season with five coming on special teams • Hard hit against Memphis player on kickoff return forced fumble that Vols recovered • Result was touchdown six plays later.

2008 - Games/Starts: 0/0 • Appeared as reserve in Tennessee's junior varsity win over Hargrave (Va.) Military Academy.

2007 - Redshirted.

**HIGH SCHOOL** – Earned 2006 All-State honors from Tennessee Sports Writers Association after registering more than 150 tackles from linebacker position • Played in Tennessee-Kentucky All-Star Game in Lexington, Ky. • Compiled 120 tackles as junior • Helped Farragut to state quarterfinals both of those seasons • Served as foot-

ball and wrestling captain • Finished fourth in state in 215-pound wrestling weight class • Also region champion as 189-pound sophomore.

**COACH AT FARRAGUT HIGH SCHOOL** - Eddie Courtney.

**BORN** – April 17, 1989.





6-2 | 285 | Evensville | Science Education

### **Kevin Russell REVIS**

Freshman

**Offensive Guard** 

**TENNESSEE TRIVIA**: Finalist for Tennessee Mr. Football Award in Class 5A and played in the Toyota East-West All-Star Game.

**CAREER GAMES/STARTS: 0/0** 2009 - Redshirted.

**HIGH SCHOOL** – Named to News Sentinel's Top 20 Prospects in Tennessee following 2008 season • Finalist for Tennessee Mr. Football • Played in Toyota East-West All-Star Game • All-State first team by both Tennessee coaches and sportswriters • All-Region 4-4A and All-Chattanooga Area · Also earned Region 4-4A Offensive Lineman of the Year • Chattanooga Times-Free Press Best of Preps first team • Graded at 98 percent with 48 pancake blocks for 2008 • Helped team to Region 4 title and championship state quarterfinals berth his senior season • Qualified for state tournament as heavyweight wrestler in junior season • Named Preseason Academic All-State in 2008.


COACH AT RHEA COUNTY HIGH SCHOOL - Jason Fitzgerald.

**BORN** - May 19, 1991.

### **SUPERLATIVES**

• 2009 SEC Freshman Academic Honor Roll

### **47 Chip Rhome**



Iunior Placekicker/Punter

### 6-3 | 200 | Christiana | Wildlife & Fisheries

### **Chip RHOME**

TENNESSEE TRIVIA: Inaugural recipient in 2006 of the Harold "Cotton" Clark Spirit Award, presented by the Middle Tennessee Chapter of the National Football Foundation and Hall of Fame to the Mid-State student who exemplifies the highest qualities of sportsmanship.

**CAREER GAMES/STARTS: 10/0** 2009 - Squad member.

2008 - Sat out as transfer from Austin Peay.

2007 - Games/Starts: 10/0 · - Accepted full scholarship offer and handled kickoff duties for Governors during true freshman season.

HIGH SCHOOL - All-Region Specialist MVP • Inaugural recipient in 2006 of Harold "Cotton" Clark Spirit Award, presented by Middle Tennessee Chapter of National Football Foundation and Hall of Fame to Mid-State student who exemplifies highest qualities of sportsmanship • Award named for that chapter's longtime executive secretary • Handed all kicking responsibilities for three varsity seasons • Longest field goal was 48 yards as sophomore • Played soccer three seasons • Sophomore soccer team advanced to Class AAA state semifinals.

### **COACH AT AUSTIN PEAY STATE UNIVERSITY -**Rick Christophel.

**COACH AT BLACKMON HIGH SCHOOL** – Bobby Wells.

**BORN** - Nov. 12, 1988.

### 83 Zach Rogers



Sophomore **Wide Receiver** 

### 6-0 | 178 | 1L | Nashville | Finance

### **Career Stats** ■ Receiving

NET AVG AVG **G REC YDS REC GM TD LONG YDS** 12 3 19 6.3 1.6 0 11-WKy 11-WKy

### **Zachery Knight ROGERS**

**TENNESSEE TRIVIA:** Brother of former Vols wide receiver Austin Rogers, who played here from 2005-09. Won state track and field championships in four events during senior year of high school and was named The Tennessean's Boys Track Athlete of the Year for 2008.

### **CAREER GAMES/STARTS: 12/0**

2009 - Games/Starts: 12/0 · Saw action in 12 games with three catches for 19 yards • Seasonlong reception of 11 yards came in his Vols debut versus Western Kentucky • Also quality member of special teams unit.

**HIGH SCHOOL** – Rated as No. 9 overall prospect in Tennessee by Rivals.com • Named to Knoxville News-Sentinel's Top 20 Prospects in Tennessee list following 2008 season • 2008 Mr. Football Back in Class 3A classification • Played in Toyota East-West All-Star Game • Twice named All-State by Tennessee Football Coaches and Tennessee Sports Writers associations • Region 5-3A Player of the Year • Earned Middle Tennessee's National Football Foundation Scholar Athlete Award as senior • Caught 14 passes for 369 yards and six touchdowns while rushing 59 times for 671 yards and nine touchdowns during senior season • Selected first-team All-Region as junior while helping David Lipscomb High to Class 3A state

championship • Caught 29 passes that year for 688 yards and eight touchdowns to go with 44 rushes for 465 yards and five touchdowns • Set school track and field records in six events.

COACH AT DAVID LIPSCOMB HIGH SCHOOL -Glenn McAdams.

**BORN** - Nov. 22, 1990.

### 75 JerQuari Schofield



Freshman **Offensive Guard** 

### 6-6 | 331 | Aiken, S.C. | Arts & Sciences

### JerQuari Demetri SCHOFIELD

TENNESSEE TRIVIA: Member of the South Carolina All-Star squad that played North Carolina in the Shrine Bowl.

### **CAREER GAMES/STARTS: 0/0**

2009 - Redshirted.

**HIGH SCHOOL** – Rated No. 11 overall prospect in South Carolina by Rivals.com • Selected to Sweet 16 Dream Team by Augusta (Ga.) Chronicle • Selected to play in Shrine Bowl for South Carolina • Named All-Area by Augusta Chronicle and Aiken Standard • Graded out at 91 percent as senior and 72 percent as junior • Posted 31 tackles in two seasons of limited play on defense.

**COACH AT SOUTH AIKEN HIGH SCHOOL - Rob**ert Wrightenberry.

**BORN** – May 6, 1991.





Senior
Offensive Guard

6-4 | 331 | 2L | Lafayette, La. Graduate Agriculture Leadership, Education & Communication

Jarrod Brayson SHAW TENNESSEE TRIVIA: Earned the first three starts of his collegiate career during 2009 season.

### **CAREER GAMES/STARTS: 10/3**

**2009 – Games/Starts: 8/3** • Earned first three collegiate starts at left tackle • Starts came against Western Kentucky, UCLA and at Florida • Saw action in eight games, with stints at the guard and tackle positions.

**2008 – Games/Starts: 2/0 •** Made appearances against UAB and Mississippi State • Became valuable reserve as season progressed.

2007 - Squad member.

2006 - Redshirted.

**HIGH SCHOOL** – Class 4A All-State in 2005 along with being named All-Acadiana and All-Parish • Two-time All-District • Tallied 85 tackles with eight sacks, four forced fumbles and four fumble recoveries as senior • Had 10 tackles and three sacks against Comeaux • Also played tight end on goal-line situations • As junior, finished with 98 tackles, 7½ sacks and one interception • That team lost in state title game to cap 13-2 season • Played basketball first two years.

**COACH AT NORTHSIDE HIGH SCHOOL –** Vince Derouon.

**BORN** – Jan. 7, 1988.

### 7 Mandela Shaw



Junior Defensive Back

### 6-0 | 193 | Memphis | Accounting

### Mandela L. SHAW

**TENNESSEE TRIVIA**: Graduated eighth in his class at East High School, and later interned for U.S. Rep. Harold Ford Jr., in Washington. He also already has his real estate license.

### **CAREER GAMES/STARTS: 0/0**

2009 - Squad member.

2008 - Squad member.

2007 - Redshirted.

HIGH SCHOOL – Played football in only his senior season at East High • Started at defensive end and also played tight end • Mid-season hand injury caused him to miss four games • Also played football as freshman at Bartlett High • Played three years of basketball – two at Bartlett before transferring, and as junior at East • Graduated No. 8 in his class at East • Attended summer prep school program at Georgetown University • While in nation's capital, spent time as intern for U.S. Rep. Harold Ford Jr. • Also attended summer program at Phillips Exeter Academy in Exeter, N.H.

**COACH AT EAST HIGH SCHOOL** – Marcus Wimberly.

BORN - Dec. 29, 1988.

### 2 Matt Simms



6-3 | 217 | Franklin Lakes, N.J.

Quarterback

# Political Science Career Stats

■ Passing

| ATT- INT/ | PASS | AVG. | QB | TOT AVG. HI PASS | YEAR | G | CMP | TD | PCT | YDS | GM | RATE | OFF | GM | YDS | 2008\* | 2 10-4 1/0 | 40.0 | 39 | 18.0 | 70.76 | 34 | 17.0 | 39-Pitt | \*Plaved at Louisville.

### **Matthew William SIMMS**

**TENNESSEE TRIVIA**: Son of Super Bowl champion quarterback Phil Simms and the younger brother of Chris Simms, who currently plays for the Tennessee Titans.

### **CAREER GAMES/STARTS: 2/0**

**JUNIOR COLLEGE** – Enrolled at UT in January and participated in spring drills • Appeared in 10 games for El Camino (Calif.) Community College, completing 159-of-269 (59.1 percent) passes for 2,204 yards with 17 TDs against 12 interceptions • Helped El Camino to fourth straight league title.

**2008 – Games/Starts: 2/0** • Played at Louisville, completing 4-of-10 passes against Pittsburgh for 39 yards with an interception • Also participated briefly against Middle Tennessee.

HIGH SCHOOL – Ranked eighth-best player in New Jersey • Selected to PrepStar Magazine's All-Region team • Participated in U.S. Army All-American Bowl, completing 4-of-7 passes for 30 yards • First team All-State by Associated Press as junior • During three-year career, passed for more than 6,000 yards and 60 touchdowns • Threw for more than 2,000 yards and 20 touchdowns as senior in leading Don Bosco to state title and perfect 12-0 record • Threw for 118 yards and TD in state championship win over St. Peter's • Passed for

2,744 yards and 30 touchdowns during junior season. leading Don Bosco to state title game.

COACH AT EL CAMINO COMMUNITY COLLEGE

John Featherstone.

COACH AT DON BOSCO PREPATORY HIGH SCHOOL – Greg Toal. BORN – Sept. 27, 1988.



Defensive End

### 6-2 | 248 | Ooltewah | Marketing

### **Jacques Davon SMITH**

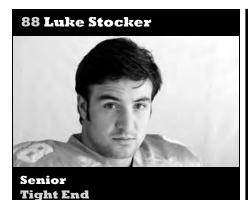
**TENNESSEE TRIVIA:** Shared UT's 2010 Big Lick Award presented to players who consistently perform with the most physical toughness.

### **CAREER GAMES/STARTS: 0/0**

**HIGH SCHOOL** – Enrolled at UT in January and participated in spring drills • Chattanooga Times Free Press 2009 Best of Preps City Defensive Player of the Year • Knoxville News Sentinel's No. 1 prospect in Tennessee • Rivals.com All-America team, No. 1 prospect in Tennessee and No. 6 weakside defensive end in nation • No. 8 defensive end in nation by Scout.com • PrepStar Top 150 Dream Team • Participated in 2010 U.S. Army All-America Bowl • First-team All-State and Class AAA lineman of the year in Tennessee as senior and junior • Named to USA Today All-USA first team • Two-time All-Region and Region 2 Defensive Player of the Year • Contributed 79 tackles, 21 tackles-for-loss, 9½ sacks, four forced fumbles and two fumble recoveries as senior • Tallied 80 tackles, 28 tackles-for-loss and 13 sacks as junior.

**COACH AT OOLTEWAH HIGH SCHOOL** – Benny Monroe.

**BORN** – Dec. 31, 1991.



#### 6-6 | 253 | 3L | Berea, Ky. Recreation & Leisure Studies

Career Stats ■ Receiving											
				NET	AVG	AVG			HIGH		
	YEAR	G	REC	YDS	REC	GM	TD	LONG	YDS		
	2007	14	4	11	2.8	0.8	1	6-ULL	6-ULL		
	2008	12	13	139	10.7	11.6	0	26-Ala	30-Ala		
	2009	13	29	389	13.4	29.9	5	40-Aub	78-Ky		
	Totals	39	46	539	11.7	13.8	6	40-Aub	78-Ký		

#### **Lucas Aaron STOCKER**

**TENNESSEE TRIVIA**: Enters this season having just completed his undergraduate degree in sport management and has begun work on a second degree in recreation and leisure studies. Also shared Tennessee's 2010 Fourth Quarter Award presented to players who compete with the intangible values that provide the foundation of the UT Football Program: attitude, discipline, toughness, effort and team.

#### **CAREER GAMES/STARTS: 39/25**

2009 – Games/Starts: 13/13 • Finished with 29 catches for 389 yards • Second on team with five TDs • One of five Vols with at least 20 catches • Started season with two receptions against Western Kentucky, both for touchdowns • One of two catches versus Auburn went for careerlong 40 yards • Set then-career highs with four receptions for 68 yards against Georgia • Started stretch of four games with score against Memphis • Three catches for 60 yards against Tigers • Career-high five catches against Vanderbilt for 47 yards and TD • Saved best game statistically for regular season finale, with five catches for 78 yards and touchdown against his home state school of Kentucky.

2008 – Games/Starts: 12/12 • Emerged from crowded depth chart to lead tight end position with 13 catches for 139 yards • Started all 12 games for Vols, including debut assignment against UCLA in Rose Bowl • Career high three catches against Florida for 25 yards • Also had 25-yard reception at Georgia • Career high in yards (30) came against Alabama on two catches • Included was 26-yard catch and run versus Crimson Tide • At least one catch in season's first six games and in nine different games overall.

**2007 – Games/Starts: 14/0** • Appeared in every game as part of Vols' deep tight-end playing rotation • One reception against Arkansas State, then followed that with catches in consecutive games against Alabama, South Carolina and Louisiana-Lafayette • First career touchdown came against Crimson Tide.

2006 - Redshirted.

HIGH SCHOOL – 2006 Class of the Commonwealth • 2005 All-State and two-time All-Conference • Played in Kentucky-Tennessee All-Star Game • As senior, caught 36 passes for 560 yards and five touchdowns • Also made 48 tackles on defensive line, including 21 for lost yardage and 14 sacks • Caught 38 passes for 328 yards and one TD as junior • Added 17 tackles for loss • Three-year starter • Honor student and standout basketball player • Averaged 17 points as junior forward, making All-District and All-Region • Academic All-State in football and basketball.

#### COACH AT MADISON SOUTHERN HIGH SCHOOL – Doug Carter. BORN – July 17, 1988.

# GAME-BY-GAME STATISTICS ■ Receiving

2007	ATT	YDS	TD
at California	0	0	0
Southern Miss.	0	0	0
at Florida	0	0	0
Arkansas State	1	1	0
Georgia	0	0	0
at Mississippi St.	0	0	0
at Alabama	1	3	1
South Carolina	1	1	0
LaLafayette	1	6	0
Arkansas	0	0	0
Vanderbilt	0	0	0
at Kentucky	0	0	0
LSU (SEC Champ.	) 0	0	0

Wisconsin (Bowl)	0	0	0
2007 Totals	4	11	1
2008	ATT	YDS	TD
nt UCLA	1	11	0
JAB	2	16	0
lorida	3	25	0
at Auburn	1	8	0
Northern Illinois	1	5	0
nt Georgia	1	25	0
Mississippi State	0	0	0
Alabama	2	30	0
nt South Carolina	1	8	0
Vyoming	1	11	0
nt Vanderbilt	0	0	0
Kentucky	0	0	0
2008 Totals	13	139	0
2009	ATT	YDS	TD
		<b>YDS</b> 23	
Western Ky.	2		<b>TD</b> 2 0
Western Ky. JCLA		23	2
Vestern Ky. JCLA at Florida	2 2	23 10	2
Western Ky. JCLA at Florida Dhio	2 2 0	23 10 0	2 0 0
Western Ky. JCLA at Florida Dhio Auburn	2 2 0 0	23 10 0 0	2 0 0 0
Western Ky. JCLA at Florida Dhio Auburn Georgia	2 2 0 0 2	23 10 0 0 46	2 0 0 0
Western Ky. JCLA at Florida Dhio Auburn Georgia at Alabama	2 2 0 0 2 4	23 10 0 0 46 68	2 0 0 0 0
Western Ky. JCLA at Florida Dhio Auburn Georgia at Alabama Gouth Carolina	2 0 0 2 4 3	23 10 0 0 46 68 33	2 0 0 0 0 0
Western Ky. JCLA  It Florida Dhio Auburn Georgia  It Alabama South Carolina Memphis	2 0 0 2 4 3 1 3	23 10 0 0 46 68 33 5	2 0 0 0 0 0 0
Western Ky. JCLA  It Florida Dhio Auburn Georgia It Alabama South Carolina Memphis It Mississippi	2 2 0 0 2 4 3 1 3 0 5	23 10 0 0 46 68 33 5	2 0 0 0 0 0 0 0
Western Ky. JCLA at Florida Dhio Auburn Georgia at Alabama South Carolina Memphis at Mississippi Anderbilt at Kentucky	2 2 0 0 2 4 3 1 3 0 5	23 10 0 46 68 33 5 60 0 47 78	2 0 0 0 0 0 0 0
Western Ky. JCLA tr Florida Dhio Auburn Georgia tr Alabama South Carolina Memphis at Mississippi /anderbilt tr Kentucky /a. Tech (bowl)	2 2 0 0 2 4 3 1 3 0 5 5	23 10 0 0 46 68 33 5 60 0 47	2 0 0 0 0 0 0 0 0 1 0
Western Ky. JCLA at Florida Dhio Auburn Georgia at Alabama south Carolina Memphis at Mississippi /anderbilt at Kentucky /a. Tech (bowl)	2 2 0 0 2 4 3 1 3 0 5	23 10 0 46 68 33 5 60 0 47 78	2 0 0 0 0 0 0 0 0 1 0



# **♥ The Volumteers**



Junior Linebacker

#### 5-10 | 219 | 1L | Titusville, Fla. Hotel, Restaurant & Tourism Management

#### **Jacob Mark STOREY**

**TENNESSEE TRIVIA**: In addition to being an avid surfer, this multi-sport athlete competed in the pole vault for his high school track and field squad as a freshman and sophomore, played baseball his junior campaign and then took up tennis as a senior.

#### **CAREER GAMES/STARTS: 9/0**

**2009 – Games/Starts: 9/0 •** Found home on special teams and played in final nine regular season games, making three tackles.

**2008** – Squad member. Contributed five tackles and one pass breakup in Tennessee's 37-21 junior varsity win over Hargrave (Va.) Military Academy.

2007 - Redshirted.

**HIGH SCHOOL** – Twice named All-Conference in his four varsity seasons ... Played safety as sophomore, linebacker as junior ... Twice qualified for state wrestling tournament ... Com-peted in heavyweight class as junior and was 215-pounder as senior ... Won region heavyweight title as junior ... All-Conference as senior ... 2006 Brevard County Male Student-Athlete of the Year.

# **COACH AT ASTRONAUT HIGH SCHOOL** – Randy Hallock.

**BORN** – Jan. 18, 1989

#### **SUPERLATIVES**

• 2008 Academic All-SEC



# 98 Rae Sykes



**Iunior Defensive Tackle** 

#### 6-4 | 270 | Alcoa | Psychology

#### Rae SYKES

TENNESSEE TRIVIA: Named first team All-State three times during his high school football career and played for three consecutive state championship teams.

**CAREER GAMES/STARTS: 1/0** 2009 - Games/Starts: 1/0 · Made his collegiate debut against Western Kentucky.

JUNIOR COLLEGE - Enrolled at Tennessee in January 2009 and participated in spring drills • Did not play in his two seasons at Coffeyville (Kan.) Community College due to injury.

**HIGH SCHOOL** – Three times named first-team All-State (2004-06) • Preseason All-America prior to senior season • All-Region and All-County four consecutive years and three-time All-District as a senior, junior and sophomore • As senior, tallied more than 70 tackles with 10 sacks • As junior, totaled 70 tackles and eight sacks • As sophomore, totaled 132 tackles and 10 sacks • Tallied 15 tackles and four sacks in state championship game as sophomore • Contributed to three straight state championship teams from 2004-06 • Fouryear starter in football • Honored as team captain as senior • Two-year letterman in basketball and one-year starter for Tornadoes • Originally signed with Tennessee in 2007 but did not qualify.

COACH AT COFFEYVILLE COMMUNITY COL-**LEGE** - Darian Dulin.

**COACH AT ALCOA HIGH SCHOOL – Gary Rankin. BORN** - April 20, 1989.

# 10 Marsalis Teague



Sophomore **Wide Receiver** 

#### 5-10 | 178 | 1L | Paris | Sport Management

#### **Marsalis Terrell TEAGUE**

TENNESSEE TRIVIA: Started and caught a touchdown pass in his first collegiate game, finishing with six receptions for 86 yards against Western Kentucky.

#### **CAREER GAMES/STARTS: 13/5**

2009 - Games/Starts: 13/5 · Freshman playmaker had six catches for 86 yards and TD in season opener versus Western Kentucky • Started first four games of collegiate career in place of injured Gerald Jones • Second scoring catch of year came against Georgia on 5-yard reception • Added two catches for 27 yards against Memphis • Finished season with 13 catches for 147 yards.

HIGH SCHOOL - Rated No. 4 prospect in Tennessee by Rivals.com • Named to Mobile Press Register's Super Southeast 120, Orlando Sentinel's All Southern Team and Atlanta Journal-Constitution Super Southern 100 • Selected SuperPrep All-America · Named to Knoxville News-Sentinel's Top 20 Prospects in Tennessee list following 2008 season • Class 4A Tennessee Mr. Football Back and Gatorade Tennessee Football Player of the Year in 2008 • MVP of Toyota All-Star Classic • Named All-Midstate as junior • Rushed for 1,270 yards and 18 touchdowns while passing for 1,055 yards with 15 scores as senior • Finished his junior season with 1,616 yards passing for 17 touchdowns, and 1,530 yards rushing for 16 TDs.

COACH AT HENRY COUNTY HIGH SCHOOL -Joe Gaddis.

BORN - May 12, 1991.

#### GAME-BY-GAME STATISTICS ■ Receiving

2009	ATT	YDS	TD
Western Ky.	6	86	1
UCLA	0	0	0
at Florida	0	0	0
Ohio	1	9	0
Auburn	0	0	0
Georgia	1	5	1
at Alabama	2	17	0
South Carolina	0	0	0
Memphis	2	27	0
at Mississippi	0	0	0
Vanderbilt	1	3	0
at Kentucky	0	0	0
Va. Tech (bowl)	0	0	0
2009 Totals	13	147	2

## 71 Dallas Thomas



Sophomore **Offensive Tackle** 

#### 6-5 | 295 | 1L | Baton Rouge, La. Sociology: Criminal Justice

#### **Dallas Treymell THOMAS**

TENNESSEE TRIVIA: Earned Harvey Robinson Award as Tennessee's offensive surprise player of the 2010 spring practice period.

#### **CAREER GAMES/STARTS: 13/0**

2009 - Games/Starts: 13/0 · Made most of his opportunity on special teams to appear in all 13 games • Worked exclusively with field-goal and extra-point units.

HIGH SCHOOL - First team Class 4A All-State as senior • All-District as junior and senior • First team all-state as junior • The Shreveport Times No. 12-ranked prospect in Louisiana • Louisiana All Super Dozen Team as a senior • Played in U.S. Army Red Stick Bowl in Baton Rouge, La., following senior season • Did not allow any sacks during his junior and senior high school seasons . Offensive line grades were 98 percent as senior and 92 percent as junior.

#### COACH AT SCOTLANDVILLE HIGH SCHOOL -Richard Oliver.

**BORN** - Oct. 30, 1989.



Senior Center

### 6-3 | 293 | 1L | Olive Branch, Miss. Sport Management

#### Victor THOMAS Jr.

TENNESSEE TRIVIA: Enters this season having just completed his undergraduate degree in legal studies and has begun work on a second degree in sport management. Made the move to offensive line during spring drills.

#### **CAREER GAMES/STARTS: 14/0**

2009 - Games/Starts: 5/0 · Appeared in five games as part of defensive line rotation • Most extensive playing time came against Western Kentucky and Ohio • Tackles this year against **UCLA** and Memphis.

2008 - Games/Starts: 7/0 · Saw action in seven games as backup on defensive line but did not record a tackle • Made appearances against UCLA, UAB, Northern Illinois, Georgia, Mississippi State, Alabama and Wyoming.

2007 - Games/Starts: 2/0 · Played in two games, including key SEC win over Georgia • Teamed for assisted quarterback sack against Louisiana-Lafayette in other appearance.


2006 - Redshirted.

HIGH SCHOOL - Named All-Region and twice selected All-County • As senior, totaled 44 tack-

les including 6½ sacks • Tallied 40-plus tackles in 2004 • Three-year starter on defensive line while also starting at left tackle as senior • Team finished senior campaign with 12-2 record and lost North Half Championship to South Panola • Lost in first round of playoffs after 10-1 regular season as junior • Three-year participant in track and field, specializing in shot put.

#### **COACH AT OLIVE BRANCH HIGH SCHOOL - Ja**mie Mitchell.

**BORN** - Feb. 26, 1988.



# **42 LaMarcus Thompson**



Senior Linebacker

#### 6-1 | 228 | 3L | Lithonia, Ga. **Political Science**

Career Stats ■ Defense													
					SKS/	TFL/		FR/		INT/	HIGH		
YEAR	G	UT	ΑT	TT	YDS	YDS	FF	YDS	PD	YDS	TKLE		
2007	14	5	5	10	0/0	0/0	0	0	0	0/0	2-3x		
2008	12	5	5	10	0/0	0/0	1	0	0	0/0	3-MSU		
2009	11	25	10	35	1/9	7/33	1	2/0	0	0/0	7-Fla		
Totals	37	35	20	55	1/9	7/33	2	2/0	0	0/0	7-Fla		

#### LaMarcus Alexander THOMPSON

TENNESSEE TRIVIA: Enters this season having just completed his undergraduate degree in political science. Also shared Tennessee's 2010 Fourth Quarter Award presented to players who compete with the intangible values that provide the foundation of the UT Football Program: attitude, discipline, toughness, effort and team.

#### **CAREER GAMES/STARTS: 37/11**

2009 - Games/Starts: 11/11 · Tied for third on team with seven tackles for lost yardage, despite missing two games because of injuries • Those big plays accounted for minus-33 yards, tying for Vols' second best • Finished with 35 tackles • Recorded sack against Western Kentucky • Also forced and recovered fumble against Hilltoppers · Second fumble recovery came against Kentucky, leading to field goal • Best tackle effort was career-high seven at Florida • Also had four or more stops against WKU, Vanderbilt, Kentucky and Virginia Tech • Four tackles and one quarterback pressure against Hokies.

2008 - Games/Starts: 12/0 · Special teams standout tied for team-lead with 10 tackles •

Had career-high three tackles against Mississippi State • Recorded multiple tackles against UAB, MSU, Alabama and Vanderbilt • Passed 40 credit

2007 - Games/Starts: 14/0 · Played in every game as special teams regular • Tied for fourth on team with 10 special teams tackles • Contributed two tackles each against Southern Mississippi, Louisiana-Lafayette and in comeback win over Vanderbilt.

2006 - Redshirted.

HIGH SCHOOL - Two-time All-State and All-DeKalb/Rockdale County • Redan MVP for 2004 • Tallied 120 tackles with 11 sacks and eight forced fumbles in 2005 • Had 21 tackles versus rival Stephenson, with three tackles for loss and one forced fumble • Added 19 tackles, including two sacks, against Lithonia • Had 22 tackles versus Tri-Cities as junior • Four-year starter with two years at linebacker and two on defensive line • Also started at fullback as senior • Two-time captain • Lettered two years in track, clocking a 4.52 time in 40-yard dash • An avid golfer, he served as a three-year captain for his high school golf team.

COACH AT REDAN HIGH SCHOOL - Ronnie Fleetwood.

**BORN** – Sept. 8, 1987.

at Auburn

#### **GAME-BY-GAME STATISTICS** ■ Defense

				SKS/	TFL/	FR/		R/ INT/	
2007	UT	ΑT	TT	YDS	YDS	FF Y	/DS	PD Y	'DS
at California	0	0	0	0	0	0	0	0	0
Southern Miss.	. 0	2	2	0	0	0	0	0	0
at Florida	0	0	0	0	0	0	0	0	0
Arkansas State	0	0	0	0	0	0	0	0	0
Georgia	0	0	0	0	0	0	0	0	0
at Mississippi S	t. 1	0	1	0	0	0	0	0	0
at Alabama	1	0	1	0	0	0	0	0	0
South Carolina	1	0	1	0	0	0	0	0	0
LaLafayette	1	1	2	0	0	0	0	0	0
Arkansas	0	0	0	0	0	0	0	0	0
Vanderbilt	0	2	2	0	0	0	0	0	0
at Kentucky	0	0	0	0	0	0	0	0	0
LSU (SEC)	0	0	0	0	0	0	0	0	0
Wis. (bowl)	1	0	1	0	0	0	0	0	0
2007 Totals	5	5	10	0	0	0	0	0	0
				SKS/	TFL/		FR/	II	NT/
2008	UT	ΑT	TT	YDS	YDS	FF \	/DS	PD Y	'DS
at UCLA	1	0	1	0	0	0	0	0	0
UAB	1	1	2	0	0	0	0	0	0
Florida	0	0	0	0	0	0	0	0	0

Northern III.	0	0	0	0	0	0	0	0	-
at Georgia	0	0	0	0	0	0	0	0	-
Mississippi St.	2	1	3	0	0	0	0	0	
Alabama	1	1	2	0	0	1	0	0	-
at S. Carolina	0	0	0	0	0	0	0	0	-
Wyoming	0	0	0	0	0	0	0	0	-
at Vanderbilt	0	2	2	0	0	0	0	0	-
Kentucky	0	0	0	0	0	0	0	0	-
2008 Totals	5	5	10	0	0	1	0	0	(

				SKS/	IFL/		FK/		IN I /
2009	UT	ΑT	TT	YDS	YDS	FF	YDS	PD	YDS
Western Ky.	5	0	5	0	0	0	0	0	0
UCLA	2	1	3	0	0	0	0	0	0
at Florida	5	2	7	0	0	0	0	0	0
Auburn	2	1	3	0	0	0	0	0	0
Georgia	2	0	2	0	0	0	0	0	0
at Alabama	1	0	1	0	0	0	0	0	0
South Carolina	0	0	0	0	0	0	0	0	0
Memphis	1	1	2	0	0	0	0	0	0
at Mississippi	2	2	4	0	0	0	0	0	0
at Kentucky	2	2	4	0	0	0	0	0	0
Va. Tech (bowl)	3	1	4	0	0	0	0	0	0
2009 Totals	25	10	35	1/9	7/33	1	2/0	0	0



#### 5-11 | 221 | 2L | Charlotte, N.C. | Psychology

Career Stats ■ Defense												
					SKS/	TFL/		FR/		INT/	HIGH	
YEAR	G	UT	ΑT	TT	YDS	YDS	FF	YDS	PD	YDS	TKLE	
2008	7	0	3	3	0/0	0/0	0	0	0	0/0	1-3x	
2009	10	1	0	1	0/0	0/0	0	0	0	0/0	1-UCLA	
Totals	17	1	3	4	0/0	0/0	0	0	0	0/0	1-4x	

#### Darvi Andre VEREEN Jr.

TENNESSEE TRIVIA: Earned 2008 Freshman All-SEC selection by league coaches for his work in secondary and on special teams.

#### CAREER GAMES/STARTS: 17/0

2009 - Games/Starts: 10/0 · Saw action mostly on special teams • Primary role came on punt returns.

2008 - Games/Starts: 7/0 · Provided depth at linebacker position as season progressed • Finished season with three tackles, all on special teams • Had stops against Mississippi State, Alabama and Kentucky.

2007 - Redshirted.

HIGH SCHOOL - PrepStar All-Atlantic Region · CBSsportsline.com All-Region first-team · All-Charlotte second-team by Charlotte Observer • Three-time All-Conference and twice named All-County • All-Area Offensive Player of the Year in 2006 • Gridiron Great Award for 2005 and 2006 by WSOC-TV • Finished senior season with Mecklenburg County season rushing record 2,603 yards to go with 31 touchdowns • Despite missing four games to injury as junior, rushed for 1,201 yards and 16 touchdowns with 6.4-yard average • Four-year letterman and three-year starter • Team captain as junior and senior • Also starter on 2005 state basketball championship team and 2006 state runner-up • Four-year basketball letterman and two-year starter • Averaged more than 16 points per game at small forward position • Named All-County in track and field as junior and regional finalist in 100M dash as sophomore • Top-times in track included 10.4 in 100M and 21.30 in 200M • Honor Roll in 2005 and 2006 Served as page in North Carolina House of Representatives in 2005.

COACH AT NORTH MECKLENBURG HIGH **SCHOOL** – Glenn Padgett. **BORN** - Jan. 22, 1989.

#### **SUPERLATIVES**

2008 Freshman All-SEC Coaches

## 23 Prentiss Waggner



Sophomore **Defensive Back** 

#### 6-2 | 181 | 1L | Clinton, La. | Psychology

#### **Career Stats** ■ Defense

SKS/ TFL/ YEAR GUT AT TT YDS YDS FF YDS PD YDS 2009 13 4 2 6 0/0 0/0 0 0 0/0 5-Miss

#### **Prentiss Pierre WAGGNER**

**TENNESSEE TRIVIA:** Made his first two collegiate starts in 2009 against Memphis and Mississippi.

#### **CAREER GAMES/STARTS: 13/2**

2009 - Games/Starts: 13/2 · Started at free safety versus Memphis and Mississippi and appeared in every game • Contributed five of his six tackles at Ole Miss • Added one tackle against Memphis.

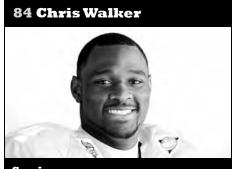
2008 - Redshirted.

HIGH SCHOOL - Louisiana Football Coaches Association All-State wide receiver and defensive back as senior • Defensive MVP as senior in 2007 • Finalist for Warrick Dunn Award presented to most outstanding player in Baton Rouge area • PrepStar All-Region • Named Class 2A All-State, Louisiana Class 2A MVP, All-Metro and All-District as junior in 2006 • Earned outstanding defensive player award for 2006 by Louisiana Sports Writers Association • All-District as sophomore in 2005 • Finished with 45 tackles and nine interceptions, while adding 873 receiving yards and 15 touchdowns in 2007 • Caught 31 balls for 795 yards and 13 touchdowns, with 70 tackles, 16 interceptions and 14 pass break-ups on defense in 2006 • In 2005, caught 23 passes for 458 yards and five touchdowns, while adding one interception and five pass breakups • As freshman in 2004, brought

in 18 passes for 328 yards and two touch-downs · Four-year starter in football · Holds school records with 26 career interceptions and 16 season interceptions (2006) • Three-year starter at guard in basketball • Led team in assists, averaging more than 10 per game • Led basketball team in assists as junior, averaging 11 per game • Earned second-team All-District honors in basketball as junior • Three-year letterman in track and field • Qualified for state championships in 200m (4th place), 4x200m (4th) and 4x400m (4th) as junior • Personal best time of 22.0 in 200m.

**COACH AT CLINTON HIGH SCHOOL** - Robert Signater.

**BORN** - June 28, 1990.



Senior **Defensive End** 

6-3 | 245 | 3L | Memphis **Communication Studies** 



# Career Stats Defense

					SKS/	TFL/		FR/		INT/	HIGH	
YEAR	G	UT	ΑT	TT	YDS	YDS	FF	YDS	PD	YDS	TKLE	
2007	14	2	1	3	0/0	0/0	0	0	0	0/0	3-ULL	
2008	11	13	2	15	3/19	4/22	2	0	0	0/0	4-Van	
2009	12	23	19	42	6/43	8.5/50	1	0	3	2/7	7-Fla	
Totals	37	38	22	60	9/62	12.5/72	3	0	3	2/7	7-Fla	

#### **Christopher Tyrell WALKER**

**TENNESSEE TRIVIA**: Led the 2009 Vols in sacks and tied for the team lead in interceptions. He carried one of those picks back for a touchdown against Ohio.

#### **CAREER GAMES/STARTS: 37/12**

2009 - Games/Starts: 12/12 · Battled injuries throughout season but paced Vols in sacks and tied for team lead in interceptions · None was bigger than pick-six versus Ohio • Walker intercepted screen pass at 7-yard line and waltzed into end zone • Led Vols with six sacks and second on team with 81/2 tackles for loss, accounting for team-leading 50 yards in losses • Also had interception versus Georgia • Two sacks each against Western Kentucky and Florida • Added 11/2 sacks against Memphis and contributed on half-sack at Mississippi • Career high seven tackles against Gators • Six stops in Chick-fil-A Bowl and five apiece against Alabama and Western Kentucky • Finished season with 42 tackles • Earned Andy Spiva Award as Vols' most improved player during spring practice.

2008 – Games/Starts: 11/0 • Rising star had 15 tackles in reserve duty • Played in every game except Wyoming contest • Finished strong, including career-high four tackles at Vanderbilt • Registered three stops against both UAB and Mississippi State • Also made two tackles at Auburn • Forced fumbles against UAB and Vandy.

**2007 – Games/Starts: 14/0 •** Special teams performer appeared in all 14 games • Finished with three tackles while working his way into defensive end rotation • All three tackles came during extended minutes against Louisiana-Lafayette.

**HIGH SCHOOL** – PrepStar All-America • Twice named Tennessee sportswriters first-team All-State for Division II • Memphis Commercial Appeal Best of Preps Private School Team • Finalist for Division II Mr. Football Award • Two-time AllConference and All-Region • As senior, tallied 85 tackles including eight for loss and three sacks • During junior season, totaled 83 tackles, 11 tackles for lost yardage, four sacks, two interceptions and nine forced fumbles • Had 53 tackles as sophomore, with two for loss and one fumble recovery • Also standout on basketball court and named one of city's top 20 players by Memphis Commercial Appeal • Averaged 18 points per game and led city in rebounding • Four-year basketball starter and three-year starter in football • Father, Albert, played linebacker at North Alabama and entered training camp with Dallas Cowboys before injuries stalled playing career.

COACH AT CHRISTIAN BROTHERS HIGH SCHOOL – Kevin Locastro. BORN – Jan. 10, 1989.

# GAME-BY-GAME STATISTICS Defense

				SKS/	TFL/		FR/	- 1	NT/
2007	UT	ΑT	TT	YDS	YDS	FF	YDS	PD Y	,
at California	0	0	0	0	0	0	0	0	0
Southern Miss.	0	0	0	0	0	0	0	0	0
at Florida	0	0	0	0	0	0	0	0	0
Arkansas State	0	0	0	0	0	0	0	0	0
Georgia	0	0	0	0	0	0	0	0	0
at Mississippi S	t. 0	0	0	0	0	0	0	0	0
at Alabama	0	0	0	0	0	0	0	0	0
South Carolina	0	0	0	0	0	0	0	0	0
LaLafayette	2	1	3	0	0	0	0	0	0
Arkansas	0	0	0	0	0	0	0	0	0
Vanderbilt	0	0	0	0	0	0	0	0	0
at Kentucky	0	0	0	0	0	0	0	0	0
LSU (SEC)	0	0	0	0	0	0	0	0	0
Wis. (bowl)	0	0	0	0	0	0	0	0	0
2007 Totals	2	1	3	0	0	0	0	0	0

				SKS/	TFL/	FR/		II.	NT/
2008	UT	ΑT	TT	YDS	YDS	FF Y	/DS	PD Y	'DS
at UCLA	1	0	1	0	0	0	0	0	0
UAB	3	0	3	0	0	1	0	0	0
Florida	0	0	0	0	0	0	0	0	0
at Auburn	1	1	2	1/7	1/7	0	0	0	0
Northern III.	1	0	1	0	0	0	0	0	0
at Georgia	0	0	0	0	0	0	0	0	0
Mississippi St.	3	0	3	1/3	2/6	0	0	0	0
Alabama	0	0	0	0	0	0	0	0	0
at S. Carolina	0	0	0	0	0	0	0	0	0
at Vanderbilt	4	0	4	1/9	1/9	1	0	0	0
Kentucky	0	1	1	0	0	0	0	0	0
2008 Totals	13	2	15	3/19	4/22	2	0	0	0

				3N3/	IFL/		rk/		IIV I /	
2009	UT	ΑT	TT	YDS	YDS	FF \	/DS	PD	YDS	
Western Ky.	2	3	5	2/20	2.5/21	0	0	0	0	
UCLA	1	1	2	0	0	1	0	0	0	
at Florida	5	2	7	2/9	2/9	0	0	0	0	
Ohio	1	0	1	0	1/3	0	0	1	1/7	
Auburn	0	2	2	0	0	0	0	1	0	
Georgia	1	3	4	0	0	0	0	1	1/0	

at Alabama Memphis at Mississippi Vanderbilt 0 0 at Kentucky Va. Tech (bowl) 6 2009 Totals 23 19 42 6/43 8.5/50 South Carolina 0 Memphis at Mississippi at Kentucky 2 4 0 Va. Tech (bowl) 3 1 4 0 0 0 2009 Totals 25 10 35 1/9 7/33 1 2/0

#### **58 Marlon Walls**



Sophomore Defensive Tackle

6-3 | 278 | 1L | Olive Branch, Miss. Arts & Sciences

# Career Stats Defense

 YEAR
 G
 UT
 AT
 TT
 YDS
 FF
 YDS
 PD
 YDS
 TKLE

 2009
 7
 2
 0
 2
 0/0
 0/0
 0
 0
 0
 0
 0
 2-Mem

#### **Marlon Lee WALLS**

**TENNESSEE TRIVIA**: Three-sport athlete combined for 24 sacks over his last two high school football seasons.

#### **CAREER GAMES/STARTS: 7/0**

**2009 – Games/Starts: 7/0 •** Missed most of fall camp but still saw action at defensive tackle spot in seven games, including Chick-fil-A Bowl against Virginia Tech • Bluff City-area product made first two tackles of collegiate career against Memphis.

**HIGH SCHOOL** – Ranked No. 5 among prep school prospects by Rivals.com • Originally signed with Tennessee in February 2008, but played 2008 season at Hargrave (Va.) Military Academy • During game against Tennessee JVs

at Neyland Stadium, led defensive front with five tackles including shared TFL • Region Defensive MVP as senior at Olive Branch High in 2007 • Selected Shelby-Metro's No. 2 Most Wanted Prospect by Memphis Commercial Appeal • Named Liberty Bowl Best of Preps • 2007 Player of the Year by Memphis Touchdown Club • Named first-team All-State and All-Region as senior • Also earned Region 1-5A Defensive MVP Honors · Named Team Mississippi captain in Alabama-Mississippi All-Star Classic • As a senior in 2007 at Olive Branch High School, set a school record with 11 sacks to go along with 127 tackles, five forced fumbles and three fumble recoveries . As a junior in 2006 at Wooddale High School in Memphis, finished with 92 total tackles and 13 sacks on defense • On offense, totaled 15 catches with five touchdowns at tight end • Three-year starter at defensive end and linebacker • Named team captain as a senior • Participated on the

COACH AT HARGRAVE MILITARY ACADEMY – Robert Prunty.

basketball team as a junior and sophomore •

Competed in track as a junior, participating in

the 400m, 4x200m and 4x400m.

**COACH AT OLIVE BRANCH HIGH SCHOOL –** Scott Samsel.

**BORN** - April 9, 1990.





Sophomore Tight End

#### 6-3 | 234 | Northville, Mich. Journalism & Electronic Media

#### **Matthew Joseph WEGZYN**

TENNESSEE TRIVIA: Member of an elite high school a cappella singing group called "Backbeat" that won the Michigan state championship, earned him All-State honors and led to appearances in New York City and Toronto.

#### **CAREER GAMES/STARTS: 0/0** 2009 - Squad member.

2008 - Redshirted.

**HIGH SCHOOL** – Started two seasons at both tight end and defensive end · As senior, played nearly every down on offense, defense and special teams · Also blocked as junior for one of state's top kickoff return units that averaged 40 yards per attempt • Sophomore wrist injury cut short promising baseball career • Member of state champion high school 8-man a cappella singing group called "Backbeat," as well as an elite large choir group • "Backbeat" toured twice in New York City and once in Toronto • Has appeared in brief acting roles on Fox, PBS and VH1 · Also played on competitive dodgeball team through his junior year of high school.

#### **COACH AT NORTHVILLE HIGH SCHOOL - Rvan** Hockman.

BORN - Jan. 30, 1990.

## 22 Rod Wilks



Sophomore **Defensive Back** 

#### 6-0 | 211 | 1L | Smyrna | Arts & Sciences

#### **Rodriguez Martell WILKS**

TENNESSEE TRIVIA: Helped Smyrna High School win back-to-back state football championships in Tennessee highest classification. The brother of former Vols defensive back Marsalous Johnson.

#### **CAREER GAMES/STARTS: 13/0**

2009 - Games/Starts: 13/0 · Saw action in all 13 games • Had one catch from wide receiver position for nifty 33-yard gain against Memphis • Adaptable to both offensive and defensive sides of ball.

2008 - Redshirted.

HIGH SCHOOL - First team All-State as a senior and junior • Mr. Football Back of the Year Class 5A in 2007 • Named All-Midstate Football Player of the Year by The Tennessean • PrepStar All-Region • Member All-Region as a junior and senior · BlueCross Bowl Defensive MVP in 2007 state championship game • No. 2 prospect on Knoxville News Sentinel Top 25 · As senior in 2007, caught 77 passes for 1,170 yards and 20 touchdowns · Also had punt and kickoff return for touchdown • Had 62 tackles and six interceptions as cornerback • 77 receptions was Smyrna high school season record • Most career touchdowns in Smyrna history • Four-year starter • Team captain and Team MVP of Smyrna High.

COACH AT SMYRNA HIGH SCHOOL - Phillip Shadowens.

**BORN** - Nov. 12, 1988.

## **57 Gerald Williams**



Senior **Defensive End** 

#### 6-3 | 250 | 2L | Lauderdale Lakes, Fla. Africana Studies

#### **Career Stats ■** Defense

					SKS/	TFL/		FR/		INT/	HIGH
YEAR	G	UT	ΑT	TT	YDS	YDS	FF	YDS	PD	YDS	TKLE
2008	10	8	4	12	0/0	0.5/2	0	0	1	0/0	5-SC
2009	13	9	6	15	0/0	0.5/3	0	1/0	3	0/0	4-Aub
Totals	23	17	10	27	0/0	1/5	0	1/0	4	0/0	5-SC

# Gerald Lee Deangelo WILLIAMS Jr.

TENNESSEE TRIVIA: Key member of 2007 City College of San Francisco team, named junior college national champions by J.C. Grid-Wire.

#### **CAREER GAMES/STARTS: 23/2**

2009 - Games/Starts: 13/2 · Played to his strengths and finished with 41/2 big plays among 15 total tackles • Was key defensive end reserve when not in starting lineup • Started season's first two games against Western Kentucky and UCLA · Recovered fumble versus UCLA to stop Bruins drive • Added season-high four tackles against Auburn • Also had three tipped passes at line scrimmage, including two against Georgia.

2008 - Games/Starts: 10/0 · Became steady performer as season progressed, as evidenced by his five tackles at South Carolina • Also had multiple stops against Auburn and Alabama • Added one pass deflection against Northern Illinois and shared tackle for loss against Gamecocks.

JUNIOR COLLEGE - Finished 2007 with 146 tackles and six forced fumbles for City College of San Francisco • Led school to its fifth junior college national title • Defeated Sierra 24-10 in Hawaiian

Punch Bowl for Northern California crown • Then rallied past Mount San Antonio 31-28 for California juco title • CCSF finished 12-1 in 2007 • In 2006 at Fork Union (Va.) Military, had 96 tackles and two forced fumbles.

**HIGH SCHOOL** – Atlanta Journal-Constitution's Super Southern 100 • First-team All-Broward County Defense by Miami Herald • As high school senior in 2004, totaled 115 tackles with 15 tackles-for-loss, nine sacks and three interceptions • Finished with 132 tackles, six sacks and four interceptions as junior, 105 tackles and two interceptions as sophomore, and 98 tackles and two interceptions as freshman • Had 23 tackles, 25-yard interception return for TD and two sacks against Dillard • Against Miramar, had 20 tackles and 89yard interception return for TD • Four-year starter at linebacker • Also played basketball, averaging 14 points and 12 rebounds per game senior year • Originally signed with Tennessee in 2005.

# **COACH AT CITY COLLEGE OF SAN FRANCISCO**

- George Rush.

**COACH AT BOYD ANDERSON HIGH SCHOOL -**Spence McCray.


**BORN** - Sept. 27, 1986.

#### **GAME-BY-GAME STATISTICS**

Defense									
				SKS/	TFL/		FR/		INT/
2008	UT	ΑT	TT	YDS	YDS	FF	YDS	PD	YDS
UAB	0	0	0	0	0	0	0	0	0
at Auburn	2	0	2	0	0	0	0	0	0
Northern III.	0	0	0	0	0	0	0	1	0
at Georgia	0	0	0	0	0	0	0	0	0
Mississippi St.	0	1	1	0	0	0	0	0	0
Alabama	1	1	2	0	0	0	0	0	0
at S. Carolina	3	2	5	0	0.5/2	0	0	0	0
Wyoming	1	0	1	0	0	0	0	0	0
at Vanderbilt	0	0	0	0	0	0	0	0	0
Kentucky	1	0	1	0	0	0	0	0	0
2008 Totals	8	4	12	0	0.5/2	0	0	1	0

				SKS/	TFL/		FR/		INT
2009	UT	ΑT	TT	YDS	YDS	FF	YDS	PD	YD:
Western Ky.	3	0	3	0	0	0	0	0	(
UCLA	1	0	1	0	0	0	1/0	0	(
at Florida	1	2	3	0	0	0	0	0	(
Ohio	0	1	1	0	0	0	0	0	(
Auburn	2	2	4	0	0.5/3	0	0	1	(
Georgia	0	0	0	0	0	0	0	2	(
at Alabama	0	0	0	0	0	0	0	0	(
South Carolina	1	0	1	0	0	0	0	0	(
Memphis	0	0	0	0	0	0	0	0	(
at Mississippi	0	0	0	0	0	0	0	0	(
Vanderbilt	0	0	0	0	0	0	0	0	(
at Kentucky	0	0	0	0	0	0	0	0	(
Va. Tech (bowl)	1	1	2	0	0	0	0	0	(
2000 T-4-1-	_	_	4-	_	0.5/3	_	4 /0	-	

# The Volumieers



6-1 | 214 | Alpharetta, Ga.

Tailback

#### **Toney Dewayne WILLIAMS**

**TENNESSEE TRIVIA**: Enrolled at UT in January 2009 and made VolScholar Honor Roll his very first semester. Also had very impressive initial spring practice in 2009 before redshirting his first season.

# CAREER GAMES/STARTS: 0/0 2009 – Redshirted.

**HIGH SCHOOL** – Enrolled at UT in January 2009 and participated in spring drills • Rated No. 4 among fullbacks in 2009 class by Scout.com • Invited to Under Armour All-America Game following 2008 season • Named to Georgia 150 and Super Southern 100 by Atlanta Journal Constitution • Selected Georgia Class 5A Player of the Year in 2008 while leading Milton HS to state playoffs for first time in nine season • Named Georgia Sports Writers Association All-State and All-Fulton County as senior • Rushed for 1,945 yards and scored 26 touchdowns as senior • Ran for 785 yards and seven touchdowns as junior while grabbing 22 catches for 240 yards • Scored seven touchdowns in Milton's 2008 season-opening win • Enrolled at Tennessee in January.

**COACH AT MILTON HIGH SCHOOL** – Scott Walker.

BORN - Oct. 24, 1990.

# **26 Tyler Wills**



Freshman Defensive Back

#### 5-11 | 179 | Russellville | Arts & Sciences

#### **Tyler Cody WILLS**

**TENNESSEE TRIVIA**: Earned All-Conference high school honors in both football and baseball.

# CAREER GAMES/STARTS: 0/0 2009 – Redshirted.

**HIGH SCHOOL** – Named to All-Conference team as senior after compiling seven interceptions and 60 tackles from defensive back position • Team finished 9-3 and advanced to second round of playoffs • Started three years • Also played wide receiver on team that set school total offense record • As junior, had three interceptions and 35 tackles • Also selected All-Conference center fielder as senior after leading league with 34 stolen bases • Captured conference title in 110M hurdles in addition to competing in high jump.

#### **COACH AT MORRISTOWN EAST HIGH SCHOOL**

– Dewayne Hatcher.

**BORN** – May 23, 1991.

# 18 Tyler Wolf



Senior
Defensive Back

#### 5-11 | 202 | 1L | Cookeville Graduate Sport Psychology

# Career Stats Defense SKS/ TFL/ FR/ INT/ HIGH YEAR G UT AT TT YDS YDS FF YDS PD YDS TKLE 2007 0

#### **Tyler Fields WOLF**

**TENNESSEE TRIVIA**: Enters this fall having just completed his undergraduate degree in marketing. And his father's side of the family has owned Tennessee football season tickets since the 1930s, part of the reason Tyler chose the Vols over several scholarship offers elsewhere.

#### **CAREER GAMES/STARTS: 12/0**

**2009 – Games/Starts: 12/0** • Standout on special teams who was second to Eric Berry with 10 tackles via punt or kickoff coverage • Moved into key role as free safety reserve by late season and saw game action • Best tackle games were three against Memphis and two at Alabama.

**2008** – Squad member. Intercepted a thirdquarter pass and returned it 71 yards to set up a Tennessee touchdown in the Vols' 37-21 junior varsity win over Hargrave (Va.) Military Academy.

2007 – Squad member.

2006 - Redshirted.

**HIGH SCHOOL –** All-State and All-Midstate as se-

nior • Region 3-5A MVP and Upper Cumberland District Offensive MVP • Helped Cookeville to combined record of 22-4 over last two seasons, both times reaching state quarterfinals • Played in Tennessee-Kentucky All-Star Game alongside current teammate Nick Reveiz • Compiled 1,700 all-purpose yards and scored 29 touchdowns while making seven interceptions on defense • Also had seven interceptions as junior • Played cornerback, tailback, wide receiver and safety during his career • Three-year letterman at point guard in basketball, and lettered two years in track and field as specialist in 100M, 200M, 4x100M and 4x200M events.

# COACH AT COOKEVILLE HIGH SCHOOL – Jerry Joslin.

**BORN** - Sept. 14, 1987.

**SUPERLATIVES** 

- 2009 Academic All-SEC
- 2008 Academic All-SEC
- 2007 Academic All-SEC

## GAME-BY-GAME STATISTICS

#### ■ Defense

				SKS/	TFL/		FR/		INT/
2009	UT	ΑT	TT	YDS	YDS	FF	YDS	PD	YDS
Western Ky.	0	0	0	0	0	0	0	0	0
UCLA	0	0	0	0	0	0	0	0	0
Ohio	1	0	1	0	0	0	0	0	0
Auburn	0	1	1	0	0	0	0	0	0
Georgia	1	0	1	0	0	0	0	0	0
at Alabama	1	1	2	0	0	0	0	0	0
South Carolina	0	0	0	0	0	0	0	0	0
Memphis	0	3	3	0	0	0	0	0	0
at Mississippi	1	0	1	0	0	0	0	0	0
Vanderbilt	0	0	0	0	0	0	0	0	0
at Kentucky	0	1	1	0	0	0	0	0	0
Va. Tech (bowl)	0	0	0	0	0	0	0	0	0
2009 Totals	4	6	10	0	0	0	0	0	0

#### **Brent Brewer**

Athlete | 6-2 | 205

Tyrone, Ga. (Sandy Creek HS)

- Honors: Ranked as three-star prospect by both Rivals.com and Scout.com in 2006 • Rated that year among nation's top 100 baseball players by Perfect Game USA.
- Stats: As baseball senior at Sandy Creek, batted .497 with 7 home runs, 30 RBI and 12 stolen bases • Batted career .240 with 17 home runs and 103 stolen bases in 427 minor league baseball games as a shortstop/outfielder.
- Misc: Played professional baseball last four years in Milwaukee Brewers organization, most recently for Huntsville in Class AA Southern League • Originally signed to play football at Florida State in 2006 before opting for baseball • Selected by Brewers in second round (60th overall) of 2006 MLB Draft • Coach at Sandy Creek High School: Chip Walker.

#### **Iohn Brown**

Defensive Lineman | 6-2 | 285

Lakeland, Fla. (Northeast Mississippi CC)

- Honors: Rated as the No. 33 overall junior college prospect in the nation by Rivals.com • Ranked as a five-star prospect by Scout.com as a high school senior in 2007 • Rated state's No. 1 prospect by FlaVarsity.com • Rated No. 3 nationally among defensive tackles by ESPN.com and No. 5 by Scout.com • Selected to PrepStar Magazine's All-Region team • Twice named to Florida Class 5A All-Star first team • Lakeland Ledger's 2006 Defensive Player of the Year.
- Stats: Paced Northeast Mississippi Community College with 80 total tackles in 2009 • 45 of those tackles were solos, with 35 assists • Added 3.5 sacks in 2009 • Finished senior year at Lakeland High School with more than 94 total tackles (53 solo), including 18 for lost vards and 11.5 sacks • As a junior, collected 93 tackles, four sacks and two fumble recoveries.
- Misc: Originally signed with Florida in 2007 after helping Lakeland to 45 straight victories and three straight Class 5A state championships • USA Today also voted Lakeland its national champion in 2006 and 2007 • Coach at Lakeland High School: Bill Castle • Coach at Northeast Mississippi Community College: Ricky Smither.

#### **Dave Clark**

Defensive Back | 6-2 | 190

Baton Rouge, La. (Independence [Kan.] CC)

- Honors: Ranked as the No. 39 overall junior college prospect by Rivals.com • Earned Second-Team All-Conference honors as a freshman in 2008 • Honored as First-Team All-State as a high school senior at Capitol Senior High School in Baton Rouge, La., in 2006 • Earned a two-star ranking by Rivals.com as a high school senior.
- Stats: Tallied 50 tackles, two interceptions and two forced fumbles and seven pass breakups as a freshman at Independence in 2008 • Totaled 57 tackles, 7 interceptions, and 13 pass break-ups as a high school senior • Amassed 72 tackles, 10 tackles-for-loss and two sacks as a junior.
- Misc: Redshirted 2009 because of a summer injury after entering the preseason as a junior college All-America choice • Coach at Independence Community College: Steve Carson • Coach at Capitol Senior High School: Chad Germany.

#### **Greg Clark**

Defensive Lineman | 6-3 | 300

Warner Robins, Ga. (Northside HS)

- Honors: Named Northside High School's Best Defensive
- Stats: Recorded 34 solo tackles, 21 assists and nine tackles for lost yardage • Defensive unit held five opponents under 200 total yards.
- Misc: Helped Northside High School to 13-2 record this year and berth in Georgia's Class AAAAA state championship game • Senior team captain • Three-year starter • Coach at Northside High School: Conrad Nix.

#### **Raigues Crump**

Linebacker | 6-2 | 215

Birmingham, Ala. (Minor HS)

- Honors: Named to Birmingham News All-West Metro and All-State teams as defensive lineman.
- Stats: Finished senior year with 108 tackles (75 solo), including 28 for lost yardage and eight sacks • Also forced five fumbles and blocked two punts · Forced key fumble during win over then fourth-ranked Jess Lanier High that led to touchdown • As a junior in 2008, totaled 82 tackles, 18 tacklesfor-loss and nine sacks.
- Misc: Helped Minor High School to second round of 2009 Class 6A playoffs • Led team as starter to 25-10 record over three prep seasons • Earned track and field All-Metro honors in javelin as freshman and in 100M hurdles as sophomore • Eagle Scout • Coach at Minor High School: Randy Cook.

#### **Matt Darr**

Punter | 6-2 | 215

**Bakersfield, Calif. (Frontier HS)** 

- Honors: Played in the U.S. Army All-American Bowl Named to MaxPreps All-America first team ... Rated as nation's No. 1 punting prospect by punting expert Chris Sailer.
- Stats: Averaged 42.9 yards per punt as senior with career long of 71 • Added 96 tackles from linebacker position, including team-high 79 solo • Handled placekicking duties, with 35 of 60 kickoffs resulting in touchbacks • Made 34 PATs and 11 field goals in senior season • As junior, averaged 46.3 yards per punt with 93 tackles...
- Misc: Helped team to 11-2 record as senior Also excelled in shot put and discus, and led Frontier High to team state championship in 2009 • Two-time defending state champion in shot put, with career-best throw of 63-9.75 in 2010 state event • Also won state discus title as junior with toss of 192-0 · For combined efforts in football and track, named finalist for MaxPreps National Athlete of the Year. Coach at Frontier High School: Rich Cornford.

#### **Marcques Dixon**

Athlete | 5-10 | 195

Decatur, Ga. (Southwest DeKalb HS)

- Honors: Rated as the No. 57 prospect in Georgia and No. 63 overall athlete by Rivals.com • Ranked as the No. 80 cornerback in the nation by Scout.com • Selected to PrepStar Magazine's All-Region team • Atlanta Journal-Constitution Top 50 • Georgia Class AAAA All-State return specialist.
- Stats: Totaled 40 tackles and two interceptions as a senior in 2009 • Also in 2009, caught 25 passes for over 700 yards receiving and four touchdowns • Added four kickoff returns, two punt returns and one interception for touchdown as a senior • Finished with 41 tackles and four interceptions as a sophomore in 2007.
- Misc: Competed in the DeKalb County All-Star Bowl in 2010 • Coach at Southwest DeKalb High School: Buck Godfrey.

#### **Zach Fulton**

Offensive Lineman | 6-5 | 315

Homewood, III. (Homewood-Flossmoor HS)

- Honors: Rated as No 11 prospect in Illinois and No. 14 overall offensive guard by Rivals.com • Ranked as the No. 14 overall offensive guard by Scout.com • Selected to PrepStar Magazine's All-Region team • Named All-Conference as a senior in
- Misc: Younger brother of current Tampa Bay Buccaneers lineman Xavier Fulton • Coach at Homewood-Flossmoor High School: Kenny Smith.

#### **Darin Gooch**

Center | 6-3 | 305

Reno, Nev. (Butte JC)

- Honors: First team 2008 All-State, All-Region and All-Con-
- Misc: Started all 11 games at center and helped Butte to 8-3 record in 2009 that included Premier West Bank Bowl win over Sierra College • As senior at Reno's McQueen High School, sparked Lancers to perfect 14-0 season • Year was capped with 13-12 victory in Class 4A state championship game • Squad was 13-2 and state runner-up in junior year · Also wrestled in high school, winning California Class 4A Northern Region title in 215-pound division • Coach at Butte Junior College: Jeff Jordan • Coach at Robert McQueen High School: Ken Dalton.

#### **Justin Hunter**

Wide Receiver | 6-4 | 183

Virginia Beach, Va. (Ocean Lakes HS)

- Honors: Virginia High School Coaches AAA All-State Earned spot on Rivals 100 list as the No 75 overall prospect in the nation by Rivals.com • Also rated as the No. 3 prospect in Virginia and No. 8 overall wide receiver by Rivals.com • Rated as the No. 11 wide receiver by Scout.com • Participated in the Under Armour All-America Game.
- Stats: Tallied 46 receptions for 714 yards and nine touchdowns as a senior in 2009 • As a junior in 2008, caught 34 passes for 545 yards and 13 TDs.
- Misc: Plans on participating in track and field at Tennessee under jumps coach Jerome Romain • Won long jump at junior portion of 2010 USA Outdoor Championships with leap of 25-10 3/4 and qualified for IAAF World Junior Championships ... Track & Field News rates him nation's No. 3 long jumper (25-3¾), No. 7 high jumper (7-2) and No. 14 triple jumper (49-5) • Won Virginia Class AAA state championship in the high jump and long jump as a junior • Place second in state triple jump, ninth in 300M hurdles and ran a leg on Ocean Lakes' third-place 4x100 M relay team • Also competed on the basketball team at Ocean Lakes • Coach at Ocean Lakes High School: Chris Scott.

#### **Martaze Jackson**

Linebacker | 6-2 | 225

Demopolis, Ala. (Demopolis HS)

- Honors: Rated as the No. 131 defensive end prospect by Scout.com • Named honorable mention all-state as a senior in 2009 • Honored as a West Alabama 5A All-Star as a senior • Also All-County • Named Defensive Lineman MVP at U.S. Army All-America Junior Combine in 2008.
- Stats: Combined for 26 quarterback sacks and 22 quarterback hurries over his last two seasons • As a senior, 26 of his 38 total tackles went for lost yardage • 11 of those were sacks and he also forced three fumbles • Amassed 54 tackles, 17 sacks and eight tackles-for-loss as a junior in 2008.
- Misc: Helped Demopolis to 12-3 record in 2009 and Alabama Class 5A state championship • Coach at Demopolis High School: Tom Causey.

#### **Eddrick Loften**

Defensive Back | 6-0 | 200

Irving, Texas (Nimitz HS)

- Honors: Named to the Rivals250 List as the No. 173 prospect in the nation by Rivals.com • Rated as the No. 25 prospect in Texas and the No. 4 overall safety by Rivals.com • Ranked as the No. 32 safety by Scout.com • Earned All-District Honors as a senior in 2009 and junior in 2008.
- Stats: Totaled 128 tackles (35 solos), four interceptions, 10 pass-break-ups and one fumble recovery as a senior • As a junior, tallied 88 tackles, six interceptions, six sacks, five passbreak-ups and one fumble recovery • As a sophomore in 2007, registered 122 tackles and three interceptions • As a freshman in 2006, amassed 88 tackles and three interceptions.
- Misc: Four-year starter in the secondary at Nimitz Coach at Nimitz High School: Steve Hohenberger.

#### **Nash Nance**

Quarterback | 6-3 | 215

Calhoun, Ga. (Calhoun HS)

- Honors: Class AA All-State quarterback by Georgia Sportswriters • Named All-Area by both Chattanooga Times Free Press and Rome News Tribune.
- Stats: As a senior in 2009, completed 203-of-297 passes for 3,017 yards and 29 touchdowns against only eight interceptions • Also carried 78 times for an additional 359 yards, a 4.3vard average • As junior at Darlington High School, threw for 700 yards and rushed for another 600.
- Misc: High school teammate of UT signee Da'Rick Rogers at both Calhoun and Darlington high schools • Helped Calhoun to 14-1 finish in 2009 and berth in Class AA state championship game • Competed three years in basketball and two in track and field (400M) • Placed fifth individually in 2009 Class AA state golf championship • National Honor Society member and Fellowship of Christian Athletes huddle leader • Coach at Calhoun High School: Hal Lamb.

#### **Rajion Neal**

Running Back | 5-11 | 215

Tyrone, Ga. (Sandy Creek HS)

- Honors: Associated Press All-State and Class AAAA Offensive Player of the Year • Ranked as the No. 9 Tailback in the nation and No. 151 overall prospect on the Rivals250 list by Rivals.com • Also rated as the No. 11 prospect in Georgia • Named the No. 31 running back by Scout.com • Atlanta Journal-Constitution Top 50 • Georgia Sportswriters Class AAAA State Offensive Player of the Year • All-Region 5-AAAA by the coaches.
- Stats: Ran for 166 yards and one touchdown in 2009 state title game win over Clarke Central • Rushed for 242 yards and two touchdowns on 29 carries against rival Starr's Mill • Added 159 rushing yards and three TDs along with 110 return yards in victory over Thomas County.
- Misc: Helped lead Sandy Creek to Class AAAA state championship in 2009 over Clarke Central • Coach at Sandy Creek High School: Chip Walker.

#### **Margues Pair**

Offensive Lineman | 6-6 | 275 Sumter, S.C. (Sumter HS)

- Honors: Named the No. 16 prospect in South Carolina and No. 49 offensive tackle by Rivals.com • Rated as the No. 80 offensive tackle by Scout.com • Selected to PrepStar Magazine's All-Region team • Participated in South Carolina's North-South All-Star Game.
- Misc: Helped Sumter to 2009 Region VI-4A championship and 10-3 record • Sumter finished as Class 4A state runner-up in 2008 • Competes as a center on basketball team • Coach at Sumter High School: Paul Sorrells.

#### Michael Palardy

Placekicker/Punter | 6-0 | 170

Coral Springs, Fla. (St. Thomas Aguinas HS)

- Honors: Rated as the No. 2 overall, No. 3 most versatile and No. 5 most accurate kicker by Rivals.com • Ranked as the No. 1 overall kicker by Scout.com • EA Sports All-America first team • Participated in the 2010 U.S. Army All-American Game • Honored as FSWA first-team all-state as a senior in 2009 and FSWA third-team all-state as a junior in 2008 • Earned 2009 All-State honors by SunStateFootball.com • Named All-County as a se-
- Stats: Left-footer averaged better than 47.0 yards per punt as senior and all but five of his 43 kickoffs went for touchbacks • Added seven field goals in 2009 • As a junior, was 76-of-78 on extra points and 98-percent of kickoffs were touchbacks.
- Misc: Helped lead St. Thomas Aguinas to 5A state championship in 2008 • Coach at St. Thomas Aguinas High School: George Smith.

#### John Propst

Linebacker, 6-1, 220

Hoover, Ala. (Hoover HS)

- Honors: Alabama Sportswriters Class 6A All-State Rated as the No. 25 overall inside linebacker and No. 35 prospect in Alabama by Rivals.com • Ranked as the No. 39 overall inside linebacker by Scout.com • Participated in the 2009 Alabama/ Mississippi All-Star Classic.
- Stats: Totaled over 160 tackles and six sacks as a senior in 2009 • Tallied 174 tackles, 19 tackles-for-loss, six sacks and one interception as a junior in 2008 • Finished career with 490 tackles, 31 tackles-for-loss, over 15 sacks, and 17 quarterback pres-
- Misc: Helped lead Hoover to the 6A Alabama State Championship in 2009 • Coach at Hoover High School: Josh Niblett.

#### **Mychal Rivera**

Tight End, 6-4, 240

Valencia, Calif. (College of the Canyons)

- Honors: Ranked as the No. 39 overall tight end and No. 94 overall prospect in California as a high school senior in 2007 by Rivals.com • Scout.com rated him the No. 76 overall prospect in California out of high school.
- Stats: Caught 35 passes for 330 yards and three touchdowns in 2009 • As a high school senior, had 21 receptions for 210 yards • Caught passes in seven of eight games played • Scored three touchdowns.
- Misc: Originally signed with Oregon in 2008 Helped Birmingham High School to 2007 West Valley League title with a 13-1 record, as well as a fourth-place finish in the final state rankings and a second consecutive City Championship Sectional title • Coach at College of the Canyons: Garett Tujague • Coach at Birmingham Senior High School: Osorio Arnold.

#### Da'Rick Rogers

Wide Receiver, 6-3, 215

Calhoun, Ga. (Calhoun HS)

- Honors: Ranked as a five-star prospect by Scout.com as a high school senior in 2007 • Atlanta Journal Constitution's All-Classifications Player of the Year and Super 11 selection • Class AA Offensive Player of the Year by Georgia Sportswriters • Played in the 2010 Under Armour All-America Game • Named as the top athlete in the Under Armour All-America Game by Rivals.com • Named to 2010 Parade All-America Team.
- Stats: In five career playoff games, compiled 707 receiving yards and 15 touchdowns • Set a Georgia state record with 1.641 receiving yards as a senior in 2009 • Also caught 84 passes for 22 touchdowns as a senior • As a junior in 2008, tallied 66 receptions for 1,300 yards and 11 touchdowns.
- Misc: High school teammate of UT signee Nash Nance at both Calhoun and Darlington high schools • Helped Calhoun to 14-1 finish in 2009 and berth in Class AA state championship game • Coach at Calhoun High School: Hal Lamb.

#### **Dontavis Sapp**

Defensive Back, 6-3, 205

Valdosta, Ga. (Valdosta HS)

- Honors: Earned All-Region 1-5A first team honors as a senior in 2009 • Honored as Region 1-5A second team as a junior in 2008 • Awarded Golden Cat Award at Valdosta for leadership on and off the field.
- **Stats:** As a senior, totaled 56 tackles and two interceptions · As a junior, caught 19 passes for 259 yards and two touch-
- Misc: Team finished 8-4 in 2009 and advanced to playoffs Also a standout on the basketball court for Valdosta • Helped lead basketball team to a Region 1-5A Championship and 28-2 record as a junior • Given Coach's Award after junior season for leadership and contributions on the hardwood • Coach at Valdosta High School: Rick Tomberlin.

#### **James Stone**

Offensive Lineman, 6-4, 295

Nashville (Maplewood HS)

- Honors: Tennessee AA Lineman of the Year Tennessee Sports Writers All-State first team • Tennessee Class 2A Mr. Football Lineman • All-Mid-State and member of the Tennessean's Dandy Dozen • Ranked as the No. 4 prospect in Tennessee and the No. 7 offensive guard in the nation by Rivals.com • Rated as the No. 32 offensive tackle in the nation by Scout.com · Competed in the 2010 Under Armour All-America Game.
- Stats: As a junior, amassed 52 tackles, 12 tackles-for-loss, eight sacks and three fumble recoveries primarily at defensive
- Misc: Recipient of the prestigious William Hume Award as Metro Nashville's Top High School Scholar-Athlete • Coach at Maplewood High School: Ralph Thompson.

# **Vols Play by the Rules**

**4** 2010 Sigmees

Compliance with NCAA rules is one of the highest priorities for the University of Tennessee and our athletics department. As a member of the NCAA, the University of Tennessee is respon-

sible for the actions of its boosters and fans. Even the best intentions may violate NCAA rules. We need your help in observing all SEC and NCAA regulations. Boosters and fans

must be careful of their interaction with prospective

and current student-athletes. Therefore, we encourage our boosters and fans to "Ask Before You Act" by contacting the Compliance Office staff: Associate Athletics Director for Compliance Brad Bertani (865-974-3871), Assistant Athletics Director for Compliance Todd Dooley (865-974-9696), or Director of Compliance Kevin Avery (865-974-3308).

#### Representatives of Athletics Interest, "Boosters"

There are many ways an individual can be classified as a Representative of Tennessee's Athletics Interests. You are a "representative of The University of Tennessee's athletics interests," if you have: been involved in a booster club; made financial contributions to the athletics program or booster organizations; provided benefits to an enrolled studentathlete; assisted in the recruitment of prospective student-athletes; or been involved in the promotion of UT athletics. Please note that once you have been identified as a representative of UT athletics interests, you retain that identity indefinitely.

#### **Recruiting, Extra Benefits and Inducements**

Only coaches and athletics department staff members can be involved in the recruiting process. All "athletics representatives" who are not employees of UT are prohibited from contacting a prospect by telephone, letter or in-person, onor off-campus, for the purpose of encouraging participation in athletics at UT. It is not permissible for prospects, student-athletes or their relatives and friends to receive any extra benefits or special arrangements from a booster. Extra benefits include, but are not limited to: cash or loans in any amount; co-signing or arranging a loan; providing gifts of any kind (e.g., clothing, airline tickets or holiday cards); providing special discounts for goods and services; use of an automobile.





**118** Total 2009 Statistics

**124** 2009 Game Reviews

2009 Season Review

# When Adversity Called, the Vols Answered

A season isn't made in one game, but one game can reflect a body of work over the course of a season. For Tennessee, that game was the regular season finale at Kentucky.

By then, the Vols were bowl eligible and facing the potential to guarantee a winning season. That's when Tennessee's stars shined their brightest in the cool Lexington air.

Tailback Montario Hardesty's 20-yard scamper for the gamewinning touchdown in overtime capped a career-high night with 179 yards on 39 carries. It followed the previous week's game against Vanderbilt when the senior had 171 yards. He had five 100-yard games and finished the regular season with 1,306 yards, only the school's fifth tailback to break 1,300 yards in a season.

Senior quarterback Jonathan Crompton was another example. By the time the whistle blew to cap off Tennessee's season, Crompton was second in the Southeastern Conference in touchdowns (26) on the year and third in the league in passing yards (2,565). His touchdown passes ranked fourth on UT's all-time list of guarterbacks for a single season behind familiar names like Manning, Ainge and Clausen, and ahead of Shuler.

Defensively, that one game told the same story. The Vols shut down the Wildcats late in regulation and held them to the gametying field goal, a textbook bend-but-don't-break stand by Tennessee that had been seen time and time again in 2009 when the stakes were high.

Tennessee finished the season 7-6, an improvement from the previous campaign thanks to the dedication of senior leadership. Josh Pate UTSports.com



Marsalis Teague was one of three true freshmen to score a touchdown in the Vols' 63-7 season-opening romp over Western Kentucky.



### **Team Statistics**

· cam statistics	UT	OPP
SCORING	381	289
Points Per Game	29.3	22.2
FIRST DOWNS	272	230
Rushing	122	117
Passing	136	102
Penalty	14	11
RUSHING YARDAGE	2043	1944
Yards gained rushing	2302	2260
Yards lost rushing	259	316
Rushing Attempts	477	459
Average Per Rush	4.3	4.2
Average Per Game	157.2	149.5
TDs Rushing	19	20
PASSING YARDAGE	2942	2200
Comp-Att-Int	233-401-14	220-393-10
Average Per Attempt	7.3	5.6
Average Per Completion	12.6	10.0
Average Per Game	226.3	169.2
TDs Passing	28	5
TOTAL OFFENSE	4985	4144
Total Plays	878	852
Average Per Play	5.7	4.9
Average Per Game	383.5	318.8
KICK RETURNS: NOYARDS	57-1369	64-1450
Average Per Return	24.0	22.7
PUNT RETURNS: NOYARDS	12-112	26-267
Average Per Return	9.3	10.3
INT RETURNS: NOYARDS	10-86	14-159
Average Per Return	8.6	11.4
FUMBLES-LOST	16-7	28-14
PENALTIES-YARDS	63-516	67-566
Average Per Game	39.7	43.5
PUNTS-YARDS	56-2313	61-2643
Average Per Punt	41.3	43.3
Net punt average	34.4	38.5
TIME OF POSSESSION/GAME	30:27	29:33
3RD-DOWN CONVERSIONS	70/176	66/184
3rd-Down Pct	40%	36%
4TH-DOWN CONVERSIONS	13/25	5/13
4th-Down Pct	52%	38%
SACKS BY-YARDS	21-153	18-142
MISC. YARDS (BLOCKED FG R		0
TOUCHDOWNS SCORED	49	29
Field Goals-Attempts	13-21	28-33
PAT-Attempts	46-47	29-29
ON-SIDE KICKS	1-1	0-1
ATTENDANCE	793,760	315,309
Games/Avg Per Game	8/99,220	4/78,827
Neutral Site Games	-	1/73,777

Score by Quarters										
•	1st	2nd	3rd	4th	OT	Total				
Tennessee	79	148	65	83	6	381				
Opponents	67	86	80	56	0	289				

# 2009 Scoreboard (7-6, 4-4 SEC)

Date	Opponent (rank)	TV	Site	Time/Result	Attend.			
Sept. 5	Western Kentucky	SEC	Knoxville	W 63-7	98,761			
Sept. 12	UCLA	ESPN	Knoxville	L 15-19	102,239			
Sept. 19	*at Florida (1/1)	CBS	Gainesville	L 13-23	90,894			
Sept. 26	Ohio	VideoSeat PPV	Knoxville	W 34-23	95,535			
Oct. 3	*Auburn	ESPN	Knoxville	L 22-26	102,941			
Oct. 10	*Georgia	SEC	Knoxville	W 45-19	103,261			
Oct. 24	*at Alabama (1/2)	CBS	Tuscaloosa	L 10-12	92,012			
Oct. 31	*South Carolina (21/21)	ESPN	Knoxville	W 31-13	96,263			
Nov. 7	Memphis (H.C.)	ESPNU	Knoxville	W 56-28	94,636			
Nov. 14	*at Mississippi	CBS	Oxford	L 17-42	61,422			
Nov. 21	*Vanderbilt	ESPNU	Knoxville	W 31-16	100,124			
Nov. 28	*at Kentucky	ESPNU	Lexington	W 30-24 ot	70,981			
Dec. 31	#Virginia Tech (12/12)	ESPN	Atlanta	L 14-37	73,777			
Rankings listed (AP/USA Today) HC-Homecoming *-SEC Game #-Chick-fil-A Bowl (Georgia Dome)								

## Rushing

,,,,,,,									
Name	GP	Att	Gain	Loss	Net	Avg	TD	Long	Avg/G
Montario Hardesty	13	282	1413	68	1345	4.8	13	43	103.5
Bryce Brown	12	101	476	16	460	4.6	3	37	38.3
David Oku	13	23	99	5	94	4.1	2	16	7.2
Tauren Poole	13	10	86	1	85	8.5	0	34	6.5
Nu'Keese Richardson	9	6	65	7	58	9.7	0	41	6.4
Denarius Moore	13	3	29	6	23	7.7	0	21	1.8
Zach Rogers	12	1	15	0	15	15.0	0	15	1.2
Gerald Jones	12	2	8	1	7	3.5	0	8	0.6
Marsalis Teague	13	1	6	0	6	6.0	0	6	0.5
Kevin Cooper	13	1	3	0	3	3.0	0	3	0.2
Austin Johnson	12	1	2	0	2	2.0	0	2	0.2
Quintin Hancock	10	1	0	1	-1	-1.0	0	0	-0.1
Bram Cannon	12	1	0	2	-2	-2.0	0	0	-0.2
Jonathan Crompton	13	44	100	152	-52	-1.2	1	13	-4.0
Totals	13	477	2302	259	2043	4.3	19	43	157.2
Opponent	13	459	2260	316	1944	4.2	20	71	149.5
sing									
Name	GP	Effic	Comp	-Att-Int	Pct	Yds	TD	Lng	Avg/G
Jonathan Crompton	13	136.02			58.3	2800	27	51	215.4
Nick Stephens	3	170.98		9-13-1	69.2	142	1	33	47.3
Gerald Jones	12	0.00		0-1-0	0.0	0	0	0	0.0
Montario Hardesty	13	0.00		0-1-0	0.0	0	0	0	0.0
Team	-			0-2-0		0	0	0	
Totals	13	135.79	233-	-401-14	58.1	2942	28	51	226.3
Opponents	13	102.11	220-	-393-10	56.0	2200	5	63	169.2
	Name Montario Hardesty Bryce Brown David Oku Tauren Poole Nu'Keese Richardson Denarius Moore Zach Rogers Gerald Jones Marsalis Teague Kevin Cooper Austin Johnson Quintin Hancock Bram Cannon Jonathan Crompton Totals Opponent SSing Name Jonathan Crompton Nick Stephens Gerald Jones Montario Hardesty Team Totals	Name         GP           Montario Hardesty         13           Bryce Brown         12           David Oku         13           Tauren Poole         13           Nu'Keese Richardson         9           Denarius Moore         13           Zach Rogers         12           Gerald Jones         12           Marsalis Teague         13           Kevin Cooper         13           Austin Johnson         12           Quintin Hancock         10           Bram Cannon         12           Jonathan Crompton         13           Totals         13           Opponent         13           Sing         Reg           Jonathan Crompton         13           Nick Stephens         3           Gerald Jones         12           Montario Hardesty         13           Team         -           Totals         13	Name         GP         Att           Montario Hardesty         13         282           Bryce Brown         12         101           David Oku         13         23           Tauren Poole         13         10           Nu'Keses Richardson         9         6           Denarius Moore         13         3           Zach Rogers         12         1           Gerald Jones         12         2           Marsalis Teague         13         1           Kevin Cooper         13         1           Austin Johnson         12         1           Quintin Hancock         10         1           Bram Cannon         12         1           Jonathan Crompton         13         44           Totals         13         459           SSING         S         Effic           Name         GP         Effic           Jonathan Crompton         13         136.02           Nick Stephens         3         170.98           Gerald Jones         12         0.00           Montario Hardesty         13         0.00           Totals         13         135.79 </td <td>Name         GP         Att         Gain           Montario Hardesty         13         282         1413           Bryce Brown         12         101         476           David Oku         13         23         99           Tauren Poole         13         10         86           Nu'Keese Richardson         9         6         65           Denarius Moore         13         3         29           Zach Rogers         12         1         15           Gerald Jones         12         2         8           Marsalis Teague         13         1         3           Kevin Cooper         13         1         3           Austin Johnson         12         1         2           Quintin Hancock         10         1         0           Bram Cannon         12         1         0           Jonathan Crompton         13         477         2302           Opponent         13         459         2260           Sing           Name         GP         Effic         Comp           Jonathan Crompton         13         136.02         224</td> <td>Name         GP         Att         Gain Loss           Montario Hardesty         13         282         1413         68           Bryce Brown         12         101         476         16           David Oku         13         23         99         5           Tauren Poole         13         10         86         1           Nu'Keese Richardson         9         6         65         7           Denarius Moore         13         3         29         6           Zach Rogers         12         1         15         0           Gerald Jones         12         2         8         1           Marsalis Teague         13         1         3         0           Kevin Cooper         13         1         3         0           Austin Johnson         12         1         2         0           Quintin Hancock         10         1         0         1           Bram Cannon         12         1         0         2           Jonathan Crompton         13         477         2302         259           Opponent         13         459         2260         316     <td>Name         GP         Att         Gain         Loss         Net           Montario Hardesty         13         282         1413         68         1345           Bryce Brown         12         101         476         16         460           David Oku         13         23         99         5         94           Tauren Poole         13         10         86         1         85           Nu'Keese Richardson         9         6         65         7         58           Denarius Moore         13         3         29         6         23           Zach Rogers         12         1         15         0         15           Gerald Jones         12         2         8         1         7           Marsalis Teague         13         1         3         0         3           Kevin Cooper         13         1         3         0         3           Austin Johnson         12         1         2         0         2           Quintin Hancock         10         1         0         1         -1           Bram Cannon         12         1         0         2<td>Name         GP         Att         Gain         Loss         Net         Avg           Montario Hardesty         13         282         1413         68         1345         4.8           Bryce Brown         12         101         476         16         460         4.6           David Oku         13         23         99         5         94         4.1           Tauren Poole         13         10         86         1         85         8.5           Nu'Keese Richardson         9         6         65         7         58         9.7           Denarius Moore         13         3         29         6         23         7.7           Zach Rogers         12         1         15         0         15         15.0           Gerald Jones         12         2         8         1         7         3.5           Marsalis Teague         13         1         3         0         3         3.0           Kevin Cooper         13         1         2         0         2         2.0           Quintin Hancock         10         1         0         1         -1         -1         -1<td>Name         GP         Att         Gain         Loss         Net         Avg         TD           Montario Hardesty         13         282         1413         68         1345         4.8         13           Bryce Brown         12         101         476         16         460         4.6         3           David Oku         13         23         99         5         94         4.1         2           Tauren Poole         13         10         86         1         85         8.5         0           Nu'Keese Richardson         9         6         65         7         58         9.7         0           Denarius Moore         13         3         29         6         23         7.7         0           Zeach Rogers         12         1         15         0         15         15.0         0           Gerald Jones         12         2         8         1         7         3.5         0           Marsalis Teague         13         1         3         0         3         3.0         0           Kevin Cooper         13         1         3         0         3         3.</td><td>Name         GP         Att         Gain         Loss         Net         Avg         TD         Long           Montario Hardesty         13         282         1413         68         1345         4.8         13         43           Bryce Brown         12         101         476         16         460         4.6         3         37           David Oku         13         23         99         5         94         4.1         2         16           Tauren Poole         13         10         86         1         85         8.5         0         34           Nu'Keese Richardson         9         6         65         7         58         9.7         0         41           Denarius Moore         13         3         29         6         23         7.7         0         21           Zach Rogers         12         1         15         0         15         15.0         0         15           Gerald Jones         12         2         8         1         7         3.5         0         8           Kevin Cooper         13         1         3         0         3         3.0</td></td></td></td>	Name         GP         Att         Gain           Montario Hardesty         13         282         1413           Bryce Brown         12         101         476           David Oku         13         23         99           Tauren Poole         13         10         86           Nu'Keese Richardson         9         6         65           Denarius Moore         13         3         29           Zach Rogers         12         1         15           Gerald Jones         12         2         8           Marsalis Teague         13         1         3           Kevin Cooper         13         1         3           Austin Johnson         12         1         2           Quintin Hancock         10         1         0           Bram Cannon         12         1         0           Jonathan Crompton         13         477         2302           Opponent         13         459         2260           Sing           Name         GP         Effic         Comp           Jonathan Crompton         13         136.02         224	Name         GP         Att         Gain Loss           Montario Hardesty         13         282         1413         68           Bryce Brown         12         101         476         16           David Oku         13         23         99         5           Tauren Poole         13         10         86         1           Nu'Keese Richardson         9         6         65         7           Denarius Moore         13         3         29         6           Zach Rogers         12         1         15         0           Gerald Jones         12         2         8         1           Marsalis Teague         13         1         3         0           Kevin Cooper         13         1         3         0           Austin Johnson         12         1         2         0           Quintin Hancock         10         1         0         1           Bram Cannon         12         1         0         2           Jonathan Crompton         13         477         2302         259           Opponent         13         459         2260         316 <td>Name         GP         Att         Gain         Loss         Net           Montario Hardesty         13         282         1413         68         1345           Bryce Brown         12         101         476         16         460           David Oku         13         23         99         5         94           Tauren Poole         13         10         86         1         85           Nu'Keese Richardson         9         6         65         7         58           Denarius Moore         13         3         29         6         23           Zach Rogers         12         1         15         0         15           Gerald Jones         12         2         8         1         7           Marsalis Teague         13         1         3         0         3           Kevin Cooper         13         1         3         0         3           Austin Johnson         12         1         2         0         2           Quintin Hancock         10         1         0         1         -1           Bram Cannon         12         1         0         2<td>Name         GP         Att         Gain         Loss         Net         Avg           Montario Hardesty         13         282         1413         68         1345         4.8           Bryce Brown         12         101         476         16         460         4.6           David Oku         13         23         99         5         94         4.1           Tauren Poole         13         10         86         1         85         8.5           Nu'Keese Richardson         9         6         65         7         58         9.7           Denarius Moore         13         3         29         6         23         7.7           Zach Rogers         12         1         15         0         15         15.0           Gerald Jones         12         2         8         1         7         3.5           Marsalis Teague         13         1         3         0         3         3.0           Kevin Cooper         13         1         2         0         2         2.0           Quintin Hancock         10         1         0         1         -1         -1         -1<td>Name         GP         Att         Gain         Loss         Net         Avg         TD           Montario Hardesty         13         282         1413         68         1345         4.8         13           Bryce Brown         12         101         476         16         460         4.6         3           David Oku         13         23         99         5         94         4.1         2           Tauren Poole         13         10         86         1         85         8.5         0           Nu'Keese Richardson         9         6         65         7         58         9.7         0           Denarius Moore         13         3         29         6         23         7.7         0           Zeach Rogers         12         1         15         0         15         15.0         0           Gerald Jones         12         2         8         1         7         3.5         0           Marsalis Teague         13         1         3         0         3         3.0         0           Kevin Cooper         13         1         3         0         3         3.</td><td>Name         GP         Att         Gain         Loss         Net         Avg         TD         Long           Montario Hardesty         13         282         1413         68         1345         4.8         13         43           Bryce Brown         12         101         476         16         460         4.6         3         37           David Oku         13         23         99         5         94         4.1         2         16           Tauren Poole         13         10         86         1         85         8.5         0         34           Nu'Keese Richardson         9         6         65         7         58         9.7         0         41           Denarius Moore         13         3         29         6         23         7.7         0         21           Zach Rogers         12         1         15         0         15         15.0         0         15           Gerald Jones         12         2         8         1         7         3.5         0         8           Kevin Cooper         13         1         3         0         3         3.0</td></td></td>	Name         GP         Att         Gain         Loss         Net           Montario Hardesty         13         282         1413         68         1345           Bryce Brown         12         101         476         16         460           David Oku         13         23         99         5         94           Tauren Poole         13         10         86         1         85           Nu'Keese Richardson         9         6         65         7         58           Denarius Moore         13         3         29         6         23           Zach Rogers         12         1         15         0         15           Gerald Jones         12         2         8         1         7           Marsalis Teague         13         1         3         0         3           Kevin Cooper         13         1         3         0         3           Austin Johnson         12         1         2         0         2           Quintin Hancock         10         1         0         1         -1           Bram Cannon         12         1         0         2 <td>Name         GP         Att         Gain         Loss         Net         Avg           Montario Hardesty         13         282         1413         68         1345         4.8           Bryce Brown         12         101         476         16         460         4.6           David Oku         13         23         99         5         94         4.1           Tauren Poole         13         10         86         1         85         8.5           Nu'Keese Richardson         9         6         65         7         58         9.7           Denarius Moore         13         3         29         6         23         7.7           Zach Rogers         12         1         15         0         15         15.0           Gerald Jones         12         2         8         1         7         3.5           Marsalis Teague         13         1         3         0         3         3.0           Kevin Cooper         13         1         2         0         2         2.0           Quintin Hancock         10         1         0         1         -1         -1         -1<td>Name         GP         Att         Gain         Loss         Net         Avg         TD           Montario Hardesty         13         282         1413         68         1345         4.8         13           Bryce Brown         12         101         476         16         460         4.6         3           David Oku         13         23         99         5         94         4.1         2           Tauren Poole         13         10         86         1         85         8.5         0           Nu'Keese Richardson         9         6         65         7         58         9.7         0           Denarius Moore         13         3         29         6         23         7.7         0           Zeach Rogers         12         1         15         0         15         15.0         0           Gerald Jones         12         2         8         1         7         3.5         0           Marsalis Teague         13         1         3         0         3         3.0         0           Kevin Cooper         13         1         3         0         3         3.</td><td>Name         GP         Att         Gain         Loss         Net         Avg         TD         Long           Montario Hardesty         13         282         1413         68         1345         4.8         13         43           Bryce Brown         12         101         476         16         460         4.6         3         37           David Oku         13         23         99         5         94         4.1         2         16           Tauren Poole         13         10         86         1         85         8.5         0         34           Nu'Keese Richardson         9         6         65         7         58         9.7         0         41           Denarius Moore         13         3         29         6         23         7.7         0         21           Zach Rogers         12         1         15         0         15         15.0         0         15           Gerald Jones         12         2         8         1         7         3.5         0         8           Kevin Cooper         13         1         3         0         3         3.0</td></td>	Name         GP         Att         Gain         Loss         Net         Avg           Montario Hardesty         13         282         1413         68         1345         4.8           Bryce Brown         12         101         476         16         460         4.6           David Oku         13         23         99         5         94         4.1           Tauren Poole         13         10         86         1         85         8.5           Nu'Keese Richardson         9         6         65         7         58         9.7           Denarius Moore         13         3         29         6         23         7.7           Zach Rogers         12         1         15         0         15         15.0           Gerald Jones         12         2         8         1         7         3.5           Marsalis Teague         13         1         3         0         3         3.0           Kevin Cooper         13         1         2         0         2         2.0           Quintin Hancock         10         1         0         1         -1         -1         -1 <td>Name         GP         Att         Gain         Loss         Net         Avg         TD           Montario Hardesty         13         282         1413         68         1345         4.8         13           Bryce Brown         12         101         476         16         460         4.6         3           David Oku         13         23         99         5         94         4.1         2           Tauren Poole         13         10         86         1         85         8.5         0           Nu'Keese Richardson         9         6         65         7         58         9.7         0           Denarius Moore         13         3         29         6         23         7.7         0           Zeach Rogers         12         1         15         0         15         15.0         0           Gerald Jones         12         2         8         1         7         3.5         0           Marsalis Teague         13         1         3         0         3         3.0         0           Kevin Cooper         13         1         3         0         3         3.</td> <td>Name         GP         Att         Gain         Loss         Net         Avg         TD         Long           Montario Hardesty         13         282         1413         68         1345         4.8         13         43           Bryce Brown         12         101         476         16         460         4.6         3         37           David Oku         13         23         99         5         94         4.1         2         16           Tauren Poole         13         10         86         1         85         8.5         0         34           Nu'Keese Richardson         9         6         65         7         58         9.7         0         41           Denarius Moore         13         3         29         6         23         7.7         0         21           Zach Rogers         12         1         15         0         15         15.0         0         15           Gerald Jones         12         2         8         1         7         3.5         0         8           Kevin Cooper         13         1         3         0         3         3.0</td>	Name         GP         Att         Gain         Loss         Net         Avg         TD           Montario Hardesty         13         282         1413         68         1345         4.8         13           Bryce Brown         12         101         476         16         460         4.6         3           David Oku         13         23         99         5         94         4.1         2           Tauren Poole         13         10         86         1         85         8.5         0           Nu'Keese Richardson         9         6         65         7         58         9.7         0           Denarius Moore         13         3         29         6         23         7.7         0           Zeach Rogers         12         1         15         0         15         15.0         0           Gerald Jones         12         2         8         1         7         3.5         0           Marsalis Teague         13         1         3         0         3         3.0         0           Kevin Cooper         13         1         3         0         3         3.	Name         GP         Att         Gain         Loss         Net         Avg         TD         Long           Montario Hardesty         13         282         1413         68         1345         4.8         13         43           Bryce Brown         12         101         476         16         460         4.6         3         37           David Oku         13         23         99         5         94         4.1         2         16           Tauren Poole         13         10         86         1         85         8.5         0         34           Nu'Keese Richardson         9         6         65         7         58         9.7         0         41           Denarius Moore         13         3         29         6         23         7.7         0         21           Zach Rogers         12         1         15         0         15         15.0         0         15           Gerald Jones         12         2         8         1         7         3.5         0         8           Kevin Cooper         13         1         3         0         3         3.0

## Receiving

	9							
	Name	GP	No.	Yds	Avg	TD	Long	Avg/G
4	Gerald Jones	12	46	680	14.8	4	51	56.7
6	Denarius Moore	13	40	540	13.5	7	40	41.5
88	Luke Stocker	13	29	389	13.4	5	40	29.9
87	Quintin Hancock	10	27	298	11.0	2	33	29.8
2	Montario Hardesty	13	25	302	12.1	1	47	23.2
10	Marsalis Teague	13	13	147	11.3	2	24	11.3
45	Kevin Cooper	13	12	110	9.2	1	23	8.5
11	Bryce Brown	12	10	137	13.7	1	34	11.4
7	Nu'Keese Richardson	9	8	102	12.8	1	27	11.3
1	Brandon Warren	5	7	54	7.7	2	13	10.8
40	Austin Johnson	12	6	68	11.3	1	38	5.7
80	Jeff Cottam	13	3	41	13.7	1	21	3.2
83	Zach Rogers	12	3	19	6.3	0	11	1.6
27	David Oku	13	2	13	6.5	0	8	1.0
22	Rod Wilks	13	1	33	33.0	0	33	2.5
28	Tauren Poole	13	1	9	9.0	0	9	0.7
	Totals	13	233	2942	12.6	28	51	226.3
	Opponents	13	220	2200	10.0	5	63	169.2

### **Total Offense**

. Ottai Oilciist	-					
Name	GP	Plays	Rush	Pass	Total	Avg/G
Jonathan Crompton	13	428	-52	2800	2748	211.4
Montario Hardesty	13	283	1345	0	1345	103.5
Bryce Brown	12	101	460	0	460	38.3
Nick Stephens	3	13	0	142	142	47.3
David Oku	13	23	94	0	94	7.2
Tauren Poole	13	10	85	0	85	6.5
Nu'Keese Richardson	9	6	58	0	58	6.4
Denarius Moore	13	3	23	0	23	1.8
Zach Rogers	12	1	15	0	15	1.2
Gerald Jones	12	3	7	0	7	0.6
Marsalis Teague	13	1	6	0	6	0.5
Kevin Cooper	13	1	3	0	3	0.2
Austin Johnson	12	1	2	0	2	0.2
Quintin Hancock	10	1	-1	0	-1	-0.1
Bram Cannon	12	1	-2	0	-2	-0.2
Totals	13	878	2043	2942	4985	383.5
Opponents	13	852	1944	2200	4144	318.8

## **Punt Returns**

Name	No.	Yds	Avg	TD	Long
Nu'Keese Richardson	6	66	11.0	0	21
Dennis Rogan	6	46	7.7	0	23
Totals	12	112	9.3	0	23
Opponents	26	267	10.3	0	24

#### **Kickoff Returns**

Micholi Mctailis					
Name	No.	Yds	Avg	TD	Long
David Oku	33	863	26.2	0	69
Nu'Keese Richardson	13	292	22.5	0	37
Eric Berry	4	100	25.0	0	31
Dennis Rogan	2	52	26.0	0	24
Bryce Brown	2	19	9.5	0	19
Sam Edgmon	2	18	9.0	0	10
Denarius Moore	1	25	25.0	0	25
Total	57	1369	24.0	0	69
Opponents	64	1450	22.7	2	100

# **Fumble Returns**

	140.	I US	avy	ID	Lulig
Totals	5	98	19.6	0	46
Opponents	1	13	13.0	0	13

### **Punting**

Name	No.	Yds	Avg	Lg	TB	FC	120	50+	Blkd
Chad Cunningham	55	2313	42.1	58	6	9	12	12	1
Totals	56	2313	41.3	58	6	8	12	12	1
Opponents	61	2643	43.3	64	9	15	13	13	0

### Interceptions

Opponents	14	159	11.4	2	56
Totals	10	86	8.6	2	29
Dennis Rogan	1	0		0	0
Brent Vinson	1	7	7.0	0	7
Greg King	1	8	8.0	0	8
Janzen Jackson	1	29	29.0	0	29
Chris Walker	2	7	3.5	1	7
Eric Berry	2	7	3.5	0	7
Wes Brown	2	28	14.0	1	25
Name	NO.	ras	Avg	Iυ	Long

Field Goals									
	FGM-FGA	Pct.	1-19	20-29	30-39	40-49	50+	Lg	Blk
Daniel Lincoln	10-16	62.5	0-0	6-6	3-4	1-6	0-0	49	3
Devin Mathis	2-2	100.0	0-0	1-1	1-1	0-0	0-0	30	0
Chad Cunningham	1-3	33.3	0-0	0-0	1-1	0-2	0-0	39	1
FG SEQ Lincoln (31	(28) (24) (20)	(38) 46 (49	9) 39 (26) (	30) (24) 47	, 43b, 44b	(27) 45b; N	∕lathis	(25)	(30);

Cunningham -- 40b (39) 49. Numbers in parentheses indicate field goal was made. b--Blocked.

#### Scoring

Opponents	29	28-33	29-29	0-0	0	0-0	0	1	289
Totals	49	13-21	46-47	0-0	0	0-0	0	1	381
Team	0	0	0-0	0-0	0	0-0	0	1	2
Chris Walker	1	0-0	0-0	0-0	0	0-0	0	0	6
Nu'Keese Richardson	1	0-0	0-0	0-0	0	0-0	0	0	6
Austin Johnson	1	0-0	0-0	0-0	0	0-0	0	0	6
Jonathan Crompton	1	0-0	0-0	0-0	0	0-0	0	0	6
Jeff Cottam	1	0-0	0-0	0-0	0	0-0	0	0	6
Kevin Cooper	1	0-0	0-0	0-0	0	0-0	0	0	6
Wes Brown	1	0-0	0-0	0-0	0	0-0	0	0	6
Chad Cunningham	0	1-3	4-4	0-0	0	0-0	0	0	7
Brandon Warren	2	0-0	0-0	0-0	0	0-0	0	0	12
Marsalis Teague	2	0-0	0-0	0-0	0	0-0	0	0	12
David Oku	2	0-0	0-0	0-0	0	0-0	0	0	12
Quintin Hancock	2	0-0	0-0	0-0	0	0-0	0	0	12
Devis Mathis	0	2-2	9-9	0-0	0	0-0	0	0	15
Gerald Jones	4	0-0	0-0	0-0	0	0-0	0	0	24
Bryce Brown	4	0-0	0-0	0-0	0	0-0	0	0	24
Luke Stocker	5	0-0	0-0	0-0	0	0-0	0	0	30
Denarius Moore	7	0-0	0-0	0-0	0	0-0	0	0	42
Daniel Lincoln	0	10-16	33-34	0-0	0	0-0	0	0	63
Montario Hardesty	14	0-0	0-0	0-0	0	0-0	0	0	84
	TD	FGs	Kick	Rush	Rcv	Pass	DXP	Saf	Pts
				PAI	PAI	PAI	PAI		

All Purpose								
•	GP	Rush	Rec	PR	KR	IR	Tot	Avg/G
Montario Hardesty	13	1345	302	0	0	0	1647	126.7
David Oku	13	94	13	0	863	0	970	74.6
Gerald Jones	12	7	680	0	0	0	687	57.2
Bryce Brown	12	460	137	0	19	0	616	51.3
Denarius Moore	13	23	540	0	25	0	588	45.2
Nu'Keese Richardson	9	58	102	66	292	0	518	57.6
Luke Stocker	13	0	389	0	0	0	389	29.9
Quintin Hancock	10	-1	298	0	0	0	297	29.7
Marsalis Teague	13	6	147	0	0	0	153	11.8
Kevin Cooper	13	3	110	0	0	0	113	8.7
Eric Berry	13	0	0	0	100	7	107	8.2
Dennis Rogan	12	0	0	46	52	0	98	8.2
Tauren Poole	13	85	9	0	0	0	94	7.2
Austin Johnson	12	2	68	0	0	0	70	5.8
Brandon Warren	5	0	54	0	0	0	54	10.8
Jeff Cottam	13	0	41	0	0	0	41	3.2
Zach Rogers	12	15	19	0	0	0	34	2.8
Rod Wilks	13	0	33	0	0	0	33	2.5
Janzen Jackson	10	0	0	0	0	29	29	2.9
Wes Brown	12	0	0	0	0	28	28	2.3
Sam Edgmon	11	0	0	0	18	0	18	1.6
Greg King	9	0	0	0	0	8	8	0.9
Brent Vinson	9	0	0	0	0	7	7	0.8
Chris Walker	12	0	0	0	0	7	7	0.6
Bram Cannon	12	-2	0	0	0	0	-2	-0.2
Jonathan Crompton	13	-52	0	0	0	0	-52	-4.0
Totals	13	2043	2942	112	1369	86	6552	504.0
Opponents	13	1944	2200	267	1450	159	6020	463.1

Defensive St	atis	tica	l Le	ade	rs							
Player	GP	T	AT	TT	TFL	Sack	Int	PBU	PD	QE	BH FR	FF
Rico McCoy	13	72	47	119	3-14	0.5-5		5	5	2		5
Eric Berry	13	56	31	87	7-21		2-7	7	9	3	2-48	1
Dan Williams	13	36	34	70	9-31	2.5-21				9	1-0	
Dennis Rogan	12	42	27	69	4.5-17	1-2	1-0	6	7		3-42	1
Herman Lathers	13	28	24	52	2.5-9							
Chris Walker	12	23	19	42	8.5-50	6-43	2-7	1	3	3		1
Art Evans	12	24	15	39	1-1			3	3			1
Ben Martin	13	20	18	38	4.5-33	3.5-32		3	3	2		2
Savion Frazier	8	19	19	38	4-12	1-3		1	1	3	1-0	
Janzen Jackson	10	26	11	37	1-11	1-11	1-29	3	4		1-8	1
L.Thompson	11	25	10	35	7-33	1-9				1	2-0	1
Nick Reveiz	4	11	16	27	4.5-9					1		
Greg King	9	14	10	24	1.5-1		1-8	2	3			
Wes Brown	12	10	10	20	5-26	2.5-19	2-28		2	3	1-0	1
Montori Hughes	13	10	10	20	2-12			1	1	1		1
Gerald Williams	13	9	6	15	0.5-3			3	3	5	1-0	
Willie Bohannon	13	7	7	14	2-12	1-7				1	1-0	1
Brent Vinson	9	8	3	11			1-7	2	3	1		
Stephaun Raines	12	6	4	10								
Tyler Wolf	12	4	6	10								
Anthony Anderson	12	7	2	9				3	3			1
Marsalous Johnson	9	5	4	9	1-1	1-1		3	3	1		
N.Mitchell-Thornton	8	5	4	9	1-3					1		
Chad Cunningham	13	5	2	7								
Darren Myles Jr.	7	6	1	7	1-1			1	1			
Shane Reveiz	12	4	3	7						1		1
Prentiss Waggner	13	4	2	6								
Derrick Furlow	13	4	1	5								
Mike Edwards	8	1	4	5								
Denarius Moore	13	4	0	4								
Andre Mathis	5	1	3	4								
Tauren Poole	13	2	2	4							1-0	
Morgan Cox	13	1	2	3								
C.J. Fleming	4	2	1	3				1	1			
Luke Stocker	13	0	3	3								
Steven Fowlkes	3	1	2	3	0.5-2							
Nu'Keese Richardson	9	2	1	3								
Cory Eichholtz	7	2	1	3								
Jaké Storey	8	2	1	3								
Victor Thomas	5	1	1	2								
Marsalis Teague	13	1	1	2								
Rod Wilks	13	1	1	2								
Marlon Walls	7	2	0	2								
Jacques McClendon	13	2	0	2								
Daryl Vereen	10	1	0	1								
Jeff Cottam	13	1	0	1								
Austin Johnson	12	1	0	1								
Kevin Cooper	13	0	1	1								
Quintin Hancock	10	1	0	1								
Montario Hardesty	13	1	0	1								
Totals	13	520	370	890	71-302	21-153	10-86	45	55	37	14-98	18

\*Quarterback hurries is not an official NCAA statistic.

**Defensive Big Play Leaders** Eric Berry 19, Dennis Rogan 15.5, Rico McCoy 13, Chris Walker 12.5, LaMarcus Thompson 10, Dan Williams 10, Ben Martin 9.5, Wes Brown 9, Janzen Jackson 7, Savion Frazier 6, Art Evans 5, Greg King 4.5, Nick Reveiz 4.5, Gerald Williams 4.5.

13 502 424 926 72-279 18-142 14-159 56 70 24 7-13 10

#### **Red Zone Statistics**

	Poss.	טו	ru	10	MLG	Downs	rime	10%	Score%
Tennessee	53	36	11	1	2	2	1	67.9	88.7
Opponents	44	20	19	1	2	1	0	45.5	88.6
*The Red Zone denotes UT	's possessions	inside the	20-yard	line (inc	ludes O	Γ)			

#### Kickoffs

Opponents

	No.	TB	RET	OB	FC
Chad Cunningham	71	4	63	2	2
Devin Mathis	1	0	1	0	0
Totals	72	4	64	2	2

# **Special Teams Tackles**

Player	Т	ΑT	TT
Eric Berry	9	5	14
Tyler Wolf	4	6	10
Chad Cunningham	5	2	7
Janzen Jackson	5	1	6
Shane Reveiz	4	1	5
Dennis Rogan	2	3	5
Savion Frazier	3	1	4
Derrick Furlow	3	1	4
Anthony Anderson	2	2	4
Tauren Poole	2	2	4

## **Points Off Takeaways**

	Takeaways	Pts. Off
Tennessee	24	138
Opponents	21	56

#### **SEC/NCAA Statistics**

#### **■** Team Rankings

Category	Stat	SEC	NCAA
Scoring Offense	29.3	6	43
Total Offense	383.5	6	60
Rushing Offense	157.2	9	43
Passing Offense	226.3	3	46
Passing Efficiency	135.79	5	39
1st Downs	20.9	3	36t
3rd-Down Conversions	39.8	4	59
Sacks Allowed	1.38	4	33t
Scoring Defense	22.2	6	38
Total Defense	318.8	5	22
Rushing Defense	149.5	8	65
Passing Defense	169.2	5	12
Passing Efficiency Defense	102.13	4	12
Sacks by	1.62	8t	87t
Net Punting	34.4	9	87
Punt Returns	9.3	7	56
Kickoff Returns	24.0	3	20
Interceptions (Total)	10	10t	76t
Penalty Yards	39.7	2	8
Turnover Margin	0.23	6	46

#### ■ Individual Rankings

Category	Name	Stat	SEC I	NCAA
Rushing/Game	Hardesty	103.5	4	23
Passing Efficiency	Crompton	136.02	7	41
Tot. Off./Game	Jonathan	211.4	4	57
Rec-Game	Jones	3.8	7	-
Rec. Yards-Game	Jones	56.7	10	96
Punting-Avg.	Cunningha	m 42.1	4	39
Kickoff Returns	Oku	26.2	6	25
All Purpose/Game	Hardesty	126.7	7	49t
Sacks/Game	Walker	0.50	7	69t
Tackles	McCoy	9.2	3	29t
t-tie				



# Offensive Superlative Statistics —

Rushing											Field Goals				
(Att-Yds-TD)	B.Brown	Cooper	Crompton	Jones	Hardesty	A.Johnson	Moore	Oku	Poole	Z.Rogers	(FG-FGA)	Cunningham	Lincoln	Mathis	Seq. (Made)-Miss
WESTERN KY.	11-104-1	0-0-0	1-4-0	DNP	18-160-1	0-0-0	0-0-0	8-42-2	5-62-0	0-0-0	WESTERN KY.				
UCLA	11-34-0	0-0-0	7-(-8)-0	0-0-0	26-89-1	0-0-0	0-0-0	0-0-0	0-0-0	0-0-0	UCLA		2-2		(31) (28)
at Florida	8-21-0	0-0-0	3-6-0	0-0-0	20-96-1	0-0-0	1-(-6)-0	0-0-0	0-0-0	DNP	at Florida		2-2		(24) (20)
OHIO	13-56-0	0-0-0	4-(-18)-0	0-0-0	20-140-1	0-0-0	0-0-0	0-0-0	0-0-0	0-0-0	OHIO		2-3		(38) 46 (49)
AUBURN	3-14-0	0-0-0	4-6-0	0-0-0	21-90-1	DNP	0-0-0	0-0-0	0-0-0	0-0-0	AUBURN		1-2		39 (26)
GEORGIA	9-21-1	0-0-0	0-0-0	0-0-0	20-97-1	1-2-0	0-0-0	3-8-0	2-8-0	1-15-0	GEORGIA		1-1		(30)
at Alabama	11-35-0	0-0-0	4-(-15)-0	0-0-0	18-48-0	0-0-0	0-0-0	1-2-0	0-0-0	0-0-0	at Alabama		1-4		(24) 47, 43b, 44b
S. CAROLINA	9-60-0	0-0-0	3-3-0	0-0-0	23-121-2	0-0-0	0-0-0	4-16-0	0-0-0	0-0-0	S. CAROLINA	1-2			40b (39)
MEMPHIS	11-55-1	0-0-0	3-1-1	0-0-0	13-60-0	0-0-0	0-0-0	6-21-0	0-0-0	0-0-0	MEMPHIS				
at Mississippi	6-34-0	0-0-0	3-(-3)-0	1-8-0	14-55-0	0-0-0	0-0-0	1-5-0	0-0-0	0-0-0	at Mississippi		1-2		(27) 45b
VANDERBILT	6-18-0	1-3-0	1-9-0	0-0-0	32-171-1	0-0-0	0-0-0	0-0-0	0-0-0	0-0-0	VANDERBILT			1-1	(25)
at Kentucky	3-8-0	0-0-0	4-18-0	0-0-0	39-179-3	0-0-0	1-21-0	0-0-0	0-0-0	0-0-0	at Kentucky	0-1		1-1	49 (30)
Virginia Tech (Bowl)	DNP	0-0-0	7-(-55)-0	1-(-1)-0	18-39-1	0-0-0	1-8-0	0-0-0	3-15-0	0-0-0	Virginia Tech (Bowl)				
Totals	101-460-3	1-3-0	4-(-52)-1	2-7-0	282-1345-13	3 1-2-0	3-23-0	23-94-2	10-85-0	1-15-0		1-3	10-16	2-2	

Receiving														
(No-Yds-TD)	B.Brown	Cooper	Cottam	Hancock	Hardesty	<b>A.Johnson</b>	Jones	Moore	Oku	Poole	Z.Rogers	Stocker	Teague	Wilks
WESTERN KY.	0-0-0	2-25-0	0-0-0	5-65-1	1-2-0	1-8-0	DNP	1-4-0	0-0-0	0-0-0	1-11-0	2-23-2	6-86-1	0-0-0
UCLA	2-8-0	1-1-0	0-0-0	5-58-0	1-3-0	0-0-0	0-0-0	0-0-0	0-0-0	0-0-0	1-6-0	2-10-0	0-0-0	0-0-0
at Florida	3-34-0	2-16-0	1-4-0	1-5-0	1-4-0	0-0-0	2-25-0	0-0-0	1-5-0	0-0-0	DNP	0-0-0	0-0-0	0-0-0
OHIO	2-60-1	2-31-0	0-0-0	DNP	2-29-0	0-0-0	1-4-0	4-47-0	1-8-0	0-0-0	0-0-0	0-0-0	1-9-0	0-0-0
AUBURN	1-3-0	0-0-0	0-0-0	4-35-0	3-56-1	DNP	7-75-0	3-44-1	0-0-0	0-0-0	0-0-0	2-46-0	0-0-0	0-0-0
GEORGIA	0-0-0	2-8-0	0-0-0	2-31-0	0-0-0	1-12-0	5-105-2	4-73-1	0-0-0	0-0-0	0-0-0	4-68-0	1-5-1	0-0-0
at Alabama	0-0-0	0-0-0	0-0-0	DNP	4-66-0	1-4-0	7-72-1	4-73-0	0-0-0	0-0-0	0-0-0	3-33-0	2-17-0	0-0-0
S. CAROLINA	0-0-0	2-7-1	1-21-0	DNP	1-12-0	1-38-1	2-23-0	3-34-0	0-0-0	0-0-0	1-2-0	1-5-0	0-0-0	0-0-0
MEMPHIS	1-21-0	0-0-0	0-0-0	3-45-1	2-16-0	0-0-0	4-97-1	7-76-2	0-0-0	0-0-0	0-0-0	3-60-1	2-27-0	1-33-0
at Mississippi	0-0-0	0-0-0	1-16-1	4-26-0	3-11-0	2-6-0	5-48-0	5-69-1	0-0-0	0-0-0	0-0-0	0-0-0	0-0-0	0-0-0
VANDERBILT	1-11-0	1-22-0	0-0-0	3-33-0	1-13-0	0-0-0	3-48-0	4-35-1	0-0-0	1-9-0	0-0-0	5-47-1	1-3-0	0-0-0
Kentucky	0-0-0	0-0-0	0-0-0	0-0-0	2-11-0	0-0-0	5-113-0	1-18-0	0-0-0	0-0-0	0-0-0	5-78-1	0-0-0	0-0-0
Virginia Tech (Bowl)	DNP	0-0-0	0-0-0	0-0-0	4-79-0	0-0-0	5-70-0	4-67-1	0-0-0	0-0-0	0-0-0	2-19-0	0-0-0	0-0-0
Totals	10-137-1	12-110-1	3-41-1	27-298-2	25-302-1	6-68-1	46-680-4	40-540-7	2-13-0	1-9-0	3-19-0	29-389-5	13-147-2	1-33-0

<b>Punt Returns</b>		Kickoff Retu	rns					
(No-Yds-Avg)	Rogan	(No-Yds-Avg)	Berry	B.Brown	Edgmon	Moore	Oku	Rogan
WESTERN KY.	1-5-5.0	WESTERN KY.	0-0-0.0	0-0-0.0	0-0-0.0	0-0-0.0	1-21-21.0	1-19-19.0
UCLA	0-0-0.0	UCLA	0-0-0.0	0-0-0.0	0-0-0.0	0-0-0.0	3-68-22.7	1-9-9.0
at Florida	0-0-0.0	at Florida	0-0-0.0	0-0-0.0	0-0-0.0	0-0-0.0	5-79-15.8	0-24-na
OHIO	DNP	OHIO	0-0-0.0	0-0-0.0	0-0-0.0	0-0-0.0	1-19-19.0	DNP
AUBURN	0-0-0.0	AUBURN	0-0-0.0	0-0-0.0	0-0-0.0	0-0-0.0	3-86-28.7	0-0-0.0
GEORGIA	1-(-4)-()	GEORGIA	0-0-0.0	0-0-0.0	0-0-0.0	0-0-0.0	0-0-0.0	0-0-0.0
at Alabama	1-23-23.0	at Alabama	0-0-0.0	0-0-0.0	0-0-0.0	0-0-0.0	3-90-30.0	0-0-0.0
S. CAROLINA	0-0-0.0	S. CAROLINA	0-0-0.0	0-0-0.0	0-0-0.0	0-0-0.0	3-62-20.7	0-0-0.0
MEMPHIS	1-0-0.0	MEMPHIS	0-0-0.0	0-0-0.0	1-10-10.0	0-0-0.0	3-122-40.7	0-0-0.0
at Mississippi	1-17-17.0	at Mississippi	0-0-0.0	0-0-0.0	0-0-0.0	1-25-25.0	5-149-29.8	0-0-0.0
VANDERBILT	1-5-5.0	VANDERBILT	0-0-0.0	2-19-9.5	0-0-0.0	0-0-0.0	3-84-28.0	0-0-0.0
at Kentucky	0-0-0.0	at Kentucky	2-49-24.5	0-0-0.0	1-8-8.0	0-0-0.0	0-0-0.0	0-0-0.0
Virginia Tech (Bowl)	0-0-0.0	Virginia Tech (Bowl)	2-51-25.5	DNP	0-0-0.0	0-0-0.0	3-83-27.7	0-0-0.0
Totals	6-46-7.7	Totals	4-100-25.0	2-19-9.5	2-18-9.0	1-25-25.0	33-863-26.2	2-52-26.0

Dassing		
Passing (C-A-I-Yds-TD)	Crompton	Stephens
WESTERN KY.	21-28-2-233-5	4-4-0-44-0
UCLA	13-26-3-93-0	DNP
at Florida	11-19-2-93-0	DNP
OHIO	17-34-1-222-2	DNP
AUBURN	20-43-0-259-2	DNP
GEORGIA	20-27-1-310-4	0-0-0-0
at Alabama	21-36-1-265-1	DNP
S. CAROLINA	12-24-0-142-2	DNP
MEMPHIS	21-27-0-331-5	5-9-1-98-1
at Mississippi	20-37-0-176-2	DNP
VANDERBILT	20-34-1-221-2	DNP
at Kentucky	13-23-1-220-1	DNP
Virginia Tech (Bowl)	15-26-1-235-1	DNP
Totals	224-384-13-2800-27	9-13-1-142-1

Punting	
(No-Yds-Avg)	Cunningham
WESTERN KY.	0-0-0.0
UCLA	3-149-49.7
at Florida	3-118-39.3
OHIO	5-181-36.2
AUBURN	8-334-41.8
GEORGIA	4-179-44.8
at Alabama	5-185-37.0
S. CAROLINA	7-313-44.7
MEMPHIS	1-38-38.0
at Mississippi	5-193-38.6
VANDERBILT	3-138-46.0
at Kentucky	5-229-45.8
Virginia Tech (Bowl)	6-256-42.7
	55-2313-42.1

# Came-by-Came Statistics

Detensive	Front	LT-AT	-11
Game	Boh	annon	W.I

Game	Bohannon	W.Brown	Fowlkes	Hughes	Martin	Thomas	Walker	Walls	D.Williams	G.Williams
WESTERN KY.	0-0-0	1-0-1	0-1-1	1-0-1	1-0-1	0-0-0	2-3-5	DNP	0-2-2	3-0-3
UCLA	1-1-2	0-0-0	DNP	1-1-2	0-1-1	0-1-1	1-1-2	DNP	4-4-8	1-0-1
at Florida	0-0-0	1-1-2	DNP	1-0-1	1-1-2	DNP	5-2-7	DNP	3-1-4	1-2-3
OHIO	0-2-2	DNP	DNP	0-0-0	3-1-4	0-0-0	1-0-1	DNP	0-3-3	0-1-1
AUBURN	0-0-0	0-3-3	DNP	1-2-3	0-1-1	0-0-0	0-2-2	DNP	2-5-7	2-2-4
GEORGIA	0-1-1	1-0-1	DNP	1-0-1	0-3-3	DNP	1-3-4	DNP	3-2-5	0-0-0
at Alabama	0-0-0	1-3-4	DNP	0-2-2	1-3-4	DNP	1-4-5	0-0-0	2-4-6	0-0-0
S. CAROLINA	3-0-3	0-0-0	DNP	1-1-2	1-1-2	DNP	DNP	0-0-0	4-0-4	1-0-1
MEMPHIS	2-1-3	0-1-1	1-1-2	1-3-4	1-2-3	1-0-1	2-1-3	2-0-2	2-2-4	0-0-0
at Mississippi	0-1-1	1-0-1	0-0-0	1-1-2	4-3-7	DNP	2-2-4	0-0-0	4-5-9	0-0-0
VANDERBILT	0-0-0	1-2-3	DNP	0-0-0	1-2-3	DNP	1-0-1	0-0-0	4-0-4	0-0-0
at Kentucky	0-1-1	4-0-4	DNP	2-0-2	3-0-3	DNP	1-1-2	0-0-0	2-3-5	0-0-0
Virginia Tech (Bowl)	1-0-1	0-0-0	DNP	0-0-0	4-0-4	DNP	6-0-6	0-0-0	6-3-9	1-1-2
Totals	7-7-14	10-10-20	1-2-3	10-10-20	20-18-38	1-1-2	23-19-42	2-0-2	36-34-70	9-6-15

#### Linebackers [T-AT-TT]

Game	Frazier	King	Lathers	McCoy	Mitc-Thrntn	N.Reveiz	S.Reveiz	Thompson
WESTERN KY.	4-2-6	0-0-0	1-0-1	2-3-5	2-0-2	1-5-6	0-0-0	5-0-5
UCLA	0-0-0	DNP	0-0-0	1-6-7	0-0-0	2-7-9	0-0-0	2-1-3
at Florida	0-0-0	1-0-1	0-0-0	4-4-8	0-0-0	4-0-4	DNP	5-2-7
OHIO	0-0-0	4-2-6	0-0-0	5-3-8	2-3-5	4-4-8	0-0-0	DNP
AUBURN	7-4-11	0-1-1	0-2-2	10-6-16	DNP	DNP	0-0-0	2-1-3
GEORGIA	3-4-7	DNP	1-0-1	7-2-9	0-0-0	DNP	0-0-0	2-0-2
at Alabama	1-6-7	0-1-1	1-2-3	6-6-12	DNP	DNP	0-0-0	1-0-1
S. CAROLINA	4-3-7	0-1-1	1-1-2	8-2-10	DNP	DNP	0-0-0	0-0-0
MEMPHIS	DNP	2-2-4	3-3-6	0-1-1	0-1-1	DNP	2-2-4	1-1-2
at Mississippi	DNP	2-2-4	2-5-7	6-2-8	DNP	DNP	0-0-0	2-2-4
VANDERBILT	DNP	5-1-6	9-3-12	10-5-15	0-0-0	DNP	1-1-2	DNP
at Kentucky	DNP	DNP	2-4-6	10-3-13	DNP	DNP	1-0-1	2-2-4
Virginia Tech (Bowl)	DNP	DNP	8-4-12	3-4-7	1-0-1	DNP	0-0-0	3-1-4
Totals	19-19-38	14-10-24	28-24-52	72-47-119	5-4-9	11-16-27	4-3-7	25-10-35

#### Secondary [T-AT-TT]\*

Game	Anderson	Berry	Evans	Jackson	M.Johnson	Myles	Raines	Rogan	Vinson	Waggner	Wolf
WESTERN KY.	1-1-2	1-2-3	0-0-0	0-0-0	0-1-1	1-0-1	0-1-1	2-0-2	2-0-2	0-0-0	0-0-0
UCLA	0-0-0	7-3-10	1-3-4	1-1-2	DNP	DNP	1-0-1	5-0-5	0-0-0	0-0-0	0-0-0
at Florida	0-0-0	9-2-11	2-1-3	5-1-6	0-0-0	0-0-0	1-0-1	2-3-5	1-0-1	0-0-0	DNP
OHIO	0-0-0	3-4-7	3-2-5	3-1-4	1-0-1	1-0-1	0-0-0	DNP	2-2-4	0-0-0	1-0-1
AUBURN	DNP	11-3-14	2-3-5	3-2-5	0-0-0	1-0-1	0-0-0	4-5-9	DNP	0-0-0	0-1-1
GEORGIA	0-0-0	4-1-5	4-0-4	3-2-5	1-1-2	0-0-0	0-0-0	4-2-6	DNP	0-0-0	1-0-1
at Alabama	0-0-0	2-3-5	1-1-2	2-2-4	0-1-1	0-0-0	0-0-0	5-1-6	DNP	0-0-0	1-1-2
S. CAROLINA	0-0-0	1-1-2	3-0-3	7-0-7	2-1-3	DNP	0-0-0	4-1-5	0-0-0	0-0-0	0-0-0
MEMPHIS	4-0-4	3-2-5	4-0-4	DNP	DNP	3-1-4	2-1-3	2-2-4	2-1-3	0-1-1	0-3-3
at Mississippi	0-0-0	3-5-8	0-3-3	DNP	DNP	DNP	0-0-0	5-3-8	0-0-0	4-1-5	1-0-1
VANDERBILT	1-0-1	5-0-5	1-1-2	DNP	DNP	DNP	2-2-4	2-4-6	0-0-0	0-0-0	0-0-0
at Kentucky	0-1-1	5-3-8	DNP	2-0-2	1-0-1	DNP	0-0-0	3-4-7	1-0-1	0-0-0	0-1-1
Virginia Tech (Bowl)	1-0-1	2-2-4	3-1-4	0-2-2	0-0-0	DNP	DNP	4-2-6	DNP	0-0-0	0-0-0
Totals	7-2-9	56-31-87	24-15-39	26-11-37	5-4-9	6-1-7	6-4-10	42-27-69	8-3-11	4-2-6	4-6-10

<sup>\*</sup>C.J. Fleming had three tackles (two solo, one assisted) against Memphis. Daryl Vereen had one solo tackle against UCLA.

# **Defensive Big Play Scoreboard**

#### ■ Tackles for Loss (71)

D.Williams 9 -- (WKY 0.5, OHIO 0.5, GA 1, SC 1, MEM 1.5, MISS 2, VAN 2, VT 0.5). Walker 8.5 -- (WKY 2.5, FLA 2, OHIO 1, MEM 1.5, MISS 0.5, VAN 1). Berry 6 -- (UCLA 1, FLA 2, OHIO 0.5, AUB 1, ALA 0.5, KY 1). Thompson 6 -- (WKY 3, AUB 1, GA 1, ALA 1). W.Brown 5 -- (WKY 1, AUB 0.5, MEM 0.5, MISS 1, VAN 1, KY 1). Martin 4.5 -- (WKY 1, FLA 1, OHIO 1, MEM 1, MISS 0.5). N.Reveiz 4.5 -- (WKY 0.5, UCLA 0.5, FLA 2, OHIO 1.5). Rogan 4.5 -- (UCLA 1, GA 1, ALA 1, MISS 1, VT 0.5). Frazier 4 -- (WKY 1, AUB 1, GA 1, SC 1). McCoy 3 -- (WKY 1, UCLA 0.5, OHIO 0.5, ALA 0.5, VT 0.5). Lathers 2.5 -- (MISS 1, VT 1.5). Bohannon 2 (UCLA 1, SC 1). Hughes 2 -- (UCLA 1, AUB 1). King 1.5 -- (FLA 1, MEM 0.5). Evans 1 -- (GA 1). Jackson 1 -- (KY 1). M.Johnson 1 -- (SC 1). Mitchell-Thornton 1 -- (WKY 1). Myles Jr. 1 -- (MEM 1). Fowlkes 0.5 -- (WKY 0.5). G.Williams 0.5 -- (AUB 0.5).

#### ■ Sacks (21)

Walker 6 -- (WKY 2, FLA 2, MEM 1.5, MISS 0.5). Martin 3.5 -- (WKY 1, FLA 1, MEM 1, MISS 0.5). W.Brown 2.5 -- (WKY 1, MEM 0.5, VAN 1). Williams 2.5 -- (SC 1, VAN 1, VT 0.5). Bohannon 1 -- (UCLA 1). Frazier 1 -- (SC 1). Jackson 1 -- (KY 1). M.Johnson 1 -- (SC 1). Rogan 1 -- (UCLA 1). Thompson 1 -- (WKY 1). McCoy 0.5 -- (VT 0.5).

#### ■ Fumbles Forced (18)

McCoy 5 -- (OHIO 1, AUB 1, SC 2, KY 1). Martin 2 -- (MEM 1, KY 1). Anderson 1 -- (MEM 1). Berry 1 -- (ALA 1). Bohannon 1 -- (UCLA 1). W.Brown 1 -- (KY 1). Evans 1 -- (GA 1). Hughes 1 -- (FLA 1). Jackson 1 -- (SC 1). S.Reveiz 1 -- (MEM 1). Rogan 1 -- (UCLA 1). Thompson 1 -- (WKY 1). Walker 1 -- (UCLA 1).

#### ■ Fumbles Recovered (14)

Rogan 3 -- (FLA 1, ALA 1, SC 1). Berry 2 -- (GA 1, MEM 1). Thompson 2 -- (WKY 1, KY 1). Bohannon 1 -- (KY 1). W.Brown 1 -- (SC 1). Frazier 1 -- (WKY 1). Jackson 1 -- (OHIO 1). Poole 1 -- (MEM 1). D.Williams 1 -- (SC 1). G.Williams 1 -- (UCLA 1).

■ Passes Broken Up (45) Berry 7 -- (WKY 1, AUB 1, GA 2, ALA 2, KY 1). Rogan 6 -- (AUB 1, ALA 2, MEM 2, KY 1). McCoy 5 -- (UCLA 1, OHIO 1, AUB 1, GA 1, SC 1). Anderson 3 -- (MEM 2, VAN 1). Evans 3 -- (GA 1, SC 1, MEM 1). Jackson 3 -- (FLA 1, SC 2). M.Johnson 3 -- (ALA 1, SC 1, KY 1). Martin 3 -- (WKY 1, FLA 1, KY 1). G.Williams 3 -- (AUB 1, GA 2). King 2 -- (OHIO 1, VAN 1). Vinson 2 -- (OHIO 2). Fleming 1 -- (MEM 1). Frazier 1 -- (SC 1). Hughes 1 -- (VT 1). Myles Jr. 1 -- (GA 1). Walker 1 -- (AUB 1).

#### ■ Interceptions (10)

Berry 2 -- (FLA 1, MEM 1). W.Brown 2 -- (MISS 1, VAN 1). Walker 2 -- (OHIO 1, GA 1). Jackson 1 -- (VT 1). King 1 -- (SC 1). Rogan 1 -- (GA 1). Vinson 1 -- (WKY 1).

#### ■ QB Hurries (37)

D.Williams 9 -- (FLA 1, OHIO 1, AUB 1, GA 2, ALA 1, SC 3). G.Williams 5 -- (WKY 1, UCLA 1, OHIO 2, SC 1). Berry 3 -- (UCLA 1, ALA 1, SC 1). Frazier 3 -- (AUB 2, SC 1). W.Brown 3 -- (WKY 1, VAN 1, KY 1). Martin 2 -- (SC 2). McCoy 2 -- (OHIO 1, GA 1). Walker 2 -- (AUB 1, MEM 1). Bohannon 1 -- (SC 1). Hughes 1 -- (OHIO 1). M.Johnson 1 -- (SC 1). Mitchell-Thornton 1 -- (OHIO 1). N.Reveiz 1 -- (OHIO 1). S.Reveiz 1 -- (VAN 1). Thompson 1 -- (VT 1). Vinson 1 -- (OHIO 1).



# 2009 Team Game-by-Game/Starters

# **Team Totals Game-by-Game**

		1st	Rushing	Passing	<b>Total Offense</b>	Punts	Fumbles	Penalties	KO Ret.	Punt Ret.	Int. Ret.	3rd-Dn	Time of
	Score	Downs	(No-Yds-TD)	(C-A-I-Yds-TD)	(Ply-Yds-TD)	No-Avg	No-Lost	No-Yds	No-Yds	No-Yds	No-Yds	Convs.	Poss.
TENNESSEE	63	34	44-380-4	25-32-2-277-5	76-657	0-0.0	3-1	6-45	2-40	4-35	1-7	7-9	32:59
Western Ky.	7	6	30-34-1	9-16-1-49-0	46-83	9-44.8	3-2	9-74	8-177	0-0	2-3	1-11	27:01
TENNESSEE	15	16	44-115-1	13-26-3-93-0	70-208	3-49.7	1-1	2-10	4-77	1-6	0-0	4-15	31:38
UCLA	19	12	36-85-0	11-23-0-101-1	59-186	4-47.0	6-1	9-70	3-52	2-32	3-30	3-14	28:22
TENNESSEE	13	13	32-117-1	11-19-2-93-0	51-210	3-39.3	1-0	3-40	5-103	0-0	1-0	5-12	27:20
Florida	23	20	44-208-2	14-19-1-115-0	63-323	1-55.0	1-1	4-25	3-97	0-0	2-0	8-13	32:40
TENNESSEE	34	24	39-177-1	17-34-1-222-2	73-399	5-36.2	3-1	3-19	5-95	1-21	1-7	5-14	31:00
Ohio	23	15	17-21-0	30-52-1-319-1	69-340	5-35.6	2-1	4-39	6-221	3-14	1-10	7-18	29:00
TENNESSEE	22	19	29-151-1	20-44-0-259-2	73-410	8-41.8	1-1	4-30	7-176	1-9	0-0	4-17	25:14
Auburn	26	24	48-224-1	20-35-0-235-1	83-459	6-42.5	2-0	3-35	4-140	2-9	0-0	6-17	34:46
TENNESSEE	45	24	37-162-2	20-27-1-310-4	64-472	5-35.8	2-0	7-47	2-54	1-(-4)	2-0	5-11	34:05
Georgia	19	13	22-89-0	20-40-2-152-0	62-241	6-49.8	2-1	9-79	7-181	3-31	1-28	3-13	25:55
TENNESSEE	10	20	36-74-0	21-37-1-265-1	73-339	5-37.0	0-0	8-68	5-142	1-23	0-0	6-15	32:18
Alabama	12	16	30-136-0	18-29-0-120-0	59-256	3-44.0	1-1	1-10	1-30	2-33	1-11	5-14	27:42
TENNESSEE	31	15	40-199-2	12-24-0-142-2	64-341	7-44.7	1-0	6-40	3-62	0-0	1-8	3-14	33:25
South Carolina	13	19	20-65-0	25-50-1-300-1	70-365	6-42.5	3-3	4-35	6-78	3-37	0-0	4-15	26:35
TENNESSEE	56	29	33-137-2	26-38-1-429-6	71-566	1-38.0	1-1	7-50	5-152	1-0	1-7	8-13	32:03
Memphis	28	27	43-210-4	20-32-1-193-0	75-403	4-42.8	5-2	3-20	9-151	1-5	1-1	4-11	27:57
TENNESSEE	17	18	25-99-0	20-37-0-176-2	62-275	5-38.6	0-0	2-20	6-174	1-17	1-3	4-13	25:49
Mississippi	42	26	50-359-6	13-20-1-133-0	70-492	3-42.7	0-0	4-35	3-63	3-8	0-0	7-13	34:11
TENNESSEE	31	24	40-201-1	20-34-1-221-2	74-422	3-46.0	0-0	9-95	5-103	1-5	1-25	8-16	30:20
Vanderbilt	16	20	33-123-0	19-35-1-174-1	68-297	4-39.5	0-0	6-50	6-92	3-38	1-11	5-15	29:40
TENNESSEE	30	22	47-226-3	13-23-1-220-1	70-446	5-45.8	1-1	2-24	3-57	0-0	0-0	7-15	33:10
Kentucky	24	13	38-161-2	11-25-0-100-0	63-261	7-42.3	3-2	6-64	5-111	1-18	1-56	5-16	26:50
TENNESSEE	14	14	31-5-1	15-26-1-235-1	57-240	6-42.7	2-1	4-28	5-134	0-0	1-29	4-11	26:25
Virginia Tech	37	19	48-229-4	10-17-1-209-0	65-438	3-41.7	0-0	5-30	3-57	3-42	1-9	8-14	33:35

# **Game-by-Game Starters**

#### ■ Offense

	TE	LT	LG	c	RG	RT	WR	WR	QB	TB	FB	PK
WESTERN KY.	Stocker	Scott	Richard	Cd.Sullins	McClendon	Shaw	Teague	Hancock	Crompton	Hardesty	Cooper	Lincoln
UCLA	Stocker	Scott	Richard	Cd.Sullins	McClendon	Shaw	Teague	Hancock	Crompton	Hardesty	Cooper	Lincoln
at Florida	Stocker	Scott	Richard	Cd.Sullins	McClendon	Shaw	Teague	Hancock	Crompton	Hardesty	Cooper	Lincoln
OHIO	Stocker	Scott	Cr.Sullins	Cd.Sullins	McClendon	Douglas	Teague	Richardson	Crompton	Hardesty	Cooper	Lincoln
AUBURN	Stocker	Scott	Cr.Sullins	Cd.Sullins	McClendon	Douglas	Jones	Hancock	Richardson	Hardesty	Cooper	Lincoln
GEORGIA	Stocker	Scott	Cr.Sullins	Cd.Sullins	McClendon	Douglas	Jones	Hancock	Crompton	Hardesty	Moore (WR)	Lincoln
at Alabama	Stocker	Scott	Cr.Sullins	Cd.Sullins	McClendon	Douglas	Jones	Moore	Crompton	Hardesty	Cooper	Lincoln
SOUTH CAROLINA	Stocker	Scott	Cr.Sullins	Cd.Sullins	McClendon	Douglas	Jones	Moore	Crompton	Hardesty	Teague (WR)	Cunningham
MEMPHIS	Stocker	Scott	Cr.Sullins	Cd.Sullins	McClendon	Douglas	Jones	Moore	Crompton	Hardesty	Cooper	Lincoln
at Mississippi	Stocker	Scott	Cr.Sullins	Cd.Sullins	McClendon	Douglas	Jones	Moore	Crompton	Hardesty	Hancock (WR)	Lincoln
VANDERBILT	Stocker	Scott	Cr.Sullins	Cd.Sullins	McClendon	Douglas	Jones	Hancock	Crompton	Hardesty	Cottam (TE)	Mathis
at Kentucky	Stocker	Scott	Cr.Sullins	Cd.Sullins	McClendon	Douglas	Jones	Moore	Crompton	Hardesty	Cooper	Mathis
Virginia Tech (Bowl)	Stocker	Scott	Cr.Sullins	Cd.Sullins	McClendon	Douglas	Hancock	Moore	Crompton	Hardesty	Cooper	Mathis

#### ■ Defense

	LE	LT	RT	RE	SLB	MLB	WLB	LCB	RCB	SS	FS	P
WESTERN KY.	<b>G.Williams</b>	W.Brown	D.Williams	Walker	Thompson	N.Reveiz	McCoy	<b>M.Johnson</b>	Evans	Berry	Rogan	Cunningham
UCLA	G.Williams	W.Brown	D.Williams	Walker	Thompson	N.Reveiz	McCoy	Rogan	Evans	Berry	Jackson	Cunningham
at Florida	Martin	W.Brown	D.Williams	Walker	Thompson	N.Reveiz	McCoy	Rogan	Evans	Berry	Jackson	Cunningham
OHIO	Martin	Mathis	D.Williams	Walker	King	N.Reveiz	McCoy	Vinson	Evans	Berry	Jackson	Cunningham
AUBURN	Martin	W.Brown	D.Williams	Walker	Thompson	Frazier	McCoy	Rogan	Evans	Berry	Jackson	Cunningham
GEORGIA	Martin	W.Brown	D.Williams	Walker	Thompson	Frazier	McCoy	Rogan	Evans	Berry	Jackson	Cunningham
at Alabama	Martin	W.Brown	D.Williams	Walker	Thompson	Frazier	McCoy	Rogan	Evans	Berry	Jackson	Cunningham
SOUTH CAROLINA	Martin	W.Brown	D.Williams	Bohannon	Thompson	Frazier	McCoy	Rogan	Evans	Berry	Jackson	Cunningham
MEMPHIS	Martin	W.Brown	D.Williams	Walker	Thompson	Lathers	McCoy	Rogan	Evans	Berry	Waggner	Cunningham
at Mississippi	Martin	W.Brown	D.Williams	Walker	Thompson	Lathers	McCoy	Rogan	Evans	Berry	Waggner	Cunningham
VANDERBILT	Martin	W.Brown	D.Williams	Walker	King	Lathers	McCoy	Anderson	Evans	Berry	Rogan	Cunningham
at Kentucky	Martin	W.Brown	D.Williams	Walker	Thompson	Lathers	McCoy	Rogan	M.Johnson	Berry	Jackson	Cunningham
Virginia Tech (Bowl)	Martin	W.Brown	D.Williams	Walker	Thompson	Lathers	McCoy	Rogan	Evans	Berry	Jackson	Cunningham

# **Starting Experience**

■ Defense						
	'06	'07	'08	'09	Tot	Strk
Anthony Anderson, DB				1	1	-
Eric Berry, DB		14	12	13	39	39
Willie Bohannon, DE				1	1	-
Wes Brown, DT			12	12	24	9
Art Evans, DB				12	12	1
Savion Frazier, LB				4	4	-
Janzen Jackson, DB				9	9	2
Marsalous Johnson, DB		7	2	2	11	-
Greg King, LB				2	2	-
Herman Lathers, LB				5	5	5
Ben Martin, DE				11	11	11
Rico McCoy, LB	2	13	12	13	40	40
Nick Reveiz, LB			1	4	5	-
Dennis Rogan, DB			12	12	24	9
LaMarcus Thompson, L	В.			11	11	2
Brent Vinson, DB		10		1	11	-
Prentiss Waggner, DB				2	2	-
Chris Walker, DE				12	12	5
Dan Williams, DT		10	9	13	32	14
Gerald Williams, DE				2	2	-
Totals	2	54	60	143	259	
■ Offense						
	<b>'06</b>	<b>'07</b>	'08	'09	Tot	Strk
Kevin Cooper, FB			10	9	19	2
Jeff Cottam, TE		6	2	1	9	-

#### Jonathan Crompton, QB 1 Aaron Douglas, OT Quintin Hancock, WR . . . 1 8 Montario Hardesty, TB 5 . 1 13 19 13 Gerald Jones, WR . . 7 8 Jacques McClendon, OG 1 6 6 13 26 13 Josh McNeil, C 9 14 12 Denarius Moore, WR Vladimir Richard, OG . . 6 3 . 14 12 13 39 39 Chris Scott, OT Jarrod Shaw, OT Nick Stephens, QB Luke Stocker, TE Cody Sullins, C Cory Sullins, OG Marsalis Teague, WR 16 40 82 143 281 Totals

#### **■** Special Teams

•	'06	'07	'08	'09	Tot	Strk
Chad Cunningham, P		1	5	13	19	13
Daniel Lincoln, PK		14	10	9	33	-
Devin Mathis, PK				3	3	3
Totals		15	15	25	55	

# Came-by-Came Statistics/Superlatives

# Team Superlatives

Tennessee Hig		
Category	Stat	Opponent
Points Scored	63	Western Kentucky
Low	10	Alabama
First Downs	34	Western Kentucky
Low	13	Florida
Rushing Attempts	47	Kentucky
Low	25	Mississippi
Rushing Yards	380	Western Kentucky
Low	5	Virginia Tech
Rushing TDs	4	Western Kentucky
Low	0	Alabama & Mississippi
Passes Attempted	44	Auburn
Low	19	Florida
Passes Completed	26	Memphis
Low	11	Florida
Had Intercepted	3	UCLA
Low	0	Auburn, South Carolina &
		Mississippi
Passing Yards	429	Memphis
Low	93	UCLA & Florida
Passing TDs	6	Memphis
Low	0	UCLA & Florida
Total Offensive Plays	76	Western Kentucky
Low	51	Florida
Total Offensive Yards	657	Western Kentucky
Low	208	UCLA
Fumbles	3	Western Kentucky & Ohio
Low	0	Alabama, Mississippi
		& Vanderbilt
Fumbles Lost	1	Seven times
Low	0	Six times
Penalties	9	Vanderbilt
Low	2	UCLA, Mississippi &
		Kentucky
Penalty Yards	95	Vanderbilt
Low	10	UCLA
QB Sacks by	5	Western Kentucky
Low	0	Five times
•	-	

Opponent Highs and Lows								
Category	Stat	Opponent						
Points Scored	42	Mississippi						
Low	7	Western Kentucky						
First Downs	27	Memphis						
Low	6	Western Kentucky						
Rushing Attempts	50	Mississippi						
Low	17	Ohio						
Rushing Yards	359	Mississippi						
Low	21	Ohio						
Rushing TDs	6	Mississippi						
Low	0	Six teams						
Passes Attempted	52	Ohio						
Low	16	Western Kentucky						
Passes Completed	30	Ohio						
Low	9	Western Kentucky						
Had Intercepted	2	Georgia						
Low	0	UCLA, Auburn, Alabama						
		& Kentucky						
Passing Yards	319	Ohio						
Low	49	Western Kentucky						
Passing TDs	1	Five teams						
Low	0	Eight teams						
Total Offensive Plays	83	Auburn						
Low	46	Western Kentucky						
Total Offensive Yards	492	Mississippi						
Low	83	Western Kentucky						
Fumbles	6	UCLA						
Low	0	Mississippi, Vanderbilt &						
		Virginia Tech						
Fumbles Lost	3	South Carolina						
Low	0	Auburn, Mississippi,						
		Vanderbilt & Virginia Tech						
Penalties	9	Western Kentucky, UCLA &						
		Georgia						
Low	1	Alabama						
Penalty Yards	79	Georgia						
Low	10	Alabama						
QB Sacks by	6	Virginia Tech						
Low	0	Western Kentucky, Auburn						
		& Georgia						

## **Records Set or Tied During the 2009 Season**

#### ■ Individual Season

#### **Kickoff Returns**

Returns -33, David Oku, 2009 (Old: 28, Willie Gault 1981; Dennis Rogan 2008)

Yards -863, David Oku, 2009 (Old: 698, Dennis Rogan, 2008)

#### ■ Career

#### Interceptions

Yards - 494, Eric Berry (2007-09) (Old: 487, Eric Berry, 2007-08)

#### **Games Played**

Games Played (by position player) - 51, Wes Brown (2006-09), Rico McCoy (2006-09) Jonathan Hefney (2004-07)

# **Individual Superlatives**

The Best by a	Val	
The Best by a		
Rushing Attempts	39	Hardesty vs. Kentucky
Net Rushing Yards	179	Hardesty vs. Kentucky
Rushing TDs	3	Hardesty vs. Kentucky
Pass Attempts	43	Crompton vs. Auburn
Pass Completions	21	Crompton vs. Western Ky.,
		Alabama & Memphis
Had Intercepted	3	Crompton vs. UCLA
Pass Yards	331	Crompton vs. Memphis
Pass TDs	5	Crompton vs. Western
		Kentucky & Memphis
Total Offense Plays	47	Crompton vs. Auburn
Total Offense Yards	332	Crompton vs. Memphis
Receptions	7	Jones vs. Auburn & Ala.;
		Moore vs. Memphis
Receiving Yards	113	Jones vs. Kentucky
Receiving TDs	2	Stocker vs. Western Ky.;
		Jones vs. Georgia;
		& Moore vs. Memphis
Points Scored	18	Hardesty vs. Kentucky
Touchdowns	3	Hardesty vs. Kentucky
Field Goals (Made)	2	Lincoln vs. UCLA, Florida &
		Ohio
PATs (Made)	9	Lincoln vs. Western Ky.
Punts	8	Cunningham vs. Auburn
Punt Av. (min. 3)	49.7	Cunningham vs. UCLA
Punt Returns	3	Richardson vs. Western Ky.
Punt Return Yards	30	Richardson vs. Western Ky.
Kickoff Returns	5	Oku vs. Florida & Miississippi
Kickoff Return Yards	149	Oku vs. Mississippi
Total Tackles	16	McCoy vs. Auburn
Solo Tackles	11	Berry vs. Auburn
TFL	3	Thompson vs. Western Ky.
Sacks	2	Walker vs. Western Ky &
		Florida
Interceptions	1	10 players

#### **Tennessee's Long Plays** 43 Hardesty vs. Western Kv. (TD)

		riaraesty vsi rrestein tyr (12)
Passing	51	Crompton to Jones
		vs. Georgia (TD)
Field Goal	49	Lincoln vs. Ohio
Punt	58	Cunningham at Alabama
Punt Return	23	Rogan at Alabama
Kickoff Return	69	Oku vs. Memphis
Interception Return	29	Jackson vs. Virginia Tech
Fumble Return	46	Berry vs. Georgia

Interception Ret. Yds 29 Jackson vs. Virginia Tech

Rushing Attempts	25	B.Tate, Auburn;
		D.McCluster, Miss.; &
		R.Williams, Va. Tech
Net Rushing Yards	282	Dexter McCluster, Miss.
Rushing TDs	4	Dexter McCluster, Miss.
Pass Attempts	52	Theo Scott, Ohio
Pass Completions	30	Theo Scott, Ohio
Had Intercepted	2	Joe Cox, Georgia
Pass Yards	319	Theo Scott, Ohio
Pass TDs	1	Five players
Total Offense Plays	56	Stephen Garcia, S. Carol
Total Offense Yards	309	Theo Scott, Ohio
Receptions	8	LaVon Brazill, Ohio;
		& A.J. Green, Ga.
Receiving Yards	120	Jarrett Boykin, Va. Tech
Receiving TDs	1	Five players
Points Scored	24	Dexter McCluster, Miss.
Touchdowns	4	Dexter McCluster, Miss.
Field Goals	4	Kai Forbath, UCLA;
		Wes Byrum, Auburn; &
		Leigh Tiffin, Ala.
PATs	6	Joshua Shene, Miss.
Punts	9	Jeremy Moore, Western
Punt Av. (min. 3)	49.8	Drew Butler, Georgia
Punt Returns	3	Five players
Punt Return Yards	42	Jayron Hosley, Va. Tech
Kickoff Returns	6	Chris Garrett, Ohio
Kickoff Return Yards	221	Chris Garrett, Ohio
Total Tackles	16	Micah Johnson, Kentuck
Solo Tackles	10	Micah Johnson, Kentucl
TFL	4	Brian Price, UCLA
Sacks	2	Brian Price, UCLA;
	2	& Nekos Brown, Va. Tecl Rahim Moore, UCLA

## **Opponent's Long Plays**

Rushing	71	Dexter McCluster, Miss. (TD)
Passing	63	Taylor to Boykin, Va. Tech
Field Goal	52	Blair Walsh, Georgia
Punt	64	Jeff Locke, UCLA
Punt Return	24	Javier Arenas, Alabama
Kickoff Return	100	Brandon Boykink, Ga. (TD)
Interception Return	56	Sam Maxwell, Kentucky (TD)
Fumble Return	13	John Garrett, Western Ky.

Interception Return Yds 56 Sam Maxwell, Kentucky



#### Game 1 | Sept. 5, 2009

Tennessee 0 28 7 28 - 63 0 0 7 0 - 7 WKU

KNOXVILLE - A slow start to Lane Kiffin's first game as head coach exploded in the final three guarters of a 63-7 win against Western Kentucky in Nevland Stadium.

After two early turnovers, UT's offense got going in the second guarter, and guarterback Jonathan Crompton finished with 21-of-28 passing for 233 yards and a career-best five touchdowns.

Tailback Bryce Brown capped a 10-play drive early in the second guarter with a 2-vard touchdown run to make the score 7-0.

After LaMarcus Thompson recovered a fumble on Western Kentucky's next play from scrimmage, Crompton hit senior tight end Luke Stocker for a 17-yard catch-and-run touchdown to go up 14-0.

Quintin Hancock caught the next one from 9 yards, and Brandon Warren hauled in a 4-yard touchdown, giving the Vols a 28-0 halftime lead.

The Vols racked up 380 rushing yards with Montario Hardesty and Brown each surpassing the 100-yard mark. And UT's 63 points dwarfed its biggest output of 35 points against UAB last season. Ditto for its 657 vards of total offense.

UT's defense had a stellar day of its own. Western Kentucky finished with 83 yards of total offense and committed three turnovers.

#### SCORING SUMMARY

2nd UT Brown 2 run (Lincoln kick).

UT Stocker 17 pass from Crompton (Lincoln kick). UT Hancock 9 pass from Crompton (Lincoln kick).

UT Warren 4 pass from Crompton (Lincoln kick).

UT Hardesty 43 run (Lincoln kick). WKU Rainey 19 run (Tinius kick).

UT Stocker 6 pass from Crompton (Lincoln kick).

UT Teague 6 pass from Crompton (Lincoln kick).

UT Oku 2 run (Lincoln kick).

UT Oku 1 run (Lincoln kick).

TEAM STAT	WK	U	UT				
First Downs				6	34		
Rushes-Yard	s		30-3	4	44-	380	
Passing Yard	ls		4	9		277	
Passes (C-A-I	)		9-16-	1	25-3	32-2	
Total Offensi		s	4	6		76	
Total Offense	e ´		8	3		657	
Fumbles-Lost			3-	2	3-1		
Penalties-Yards			9-7	4	6-45		
Punts-Average			9-44.	8		0-0	
Time of Poss	Time of Possession			1	32:59		
Third-Down	Conver	sions	1 of 1	1	7 of 9		
Fourth-Dow	n Conve	ersions	0 of	1	0 of 1		
Sacks By-Yar	ds		0-	0	5-41		
		TEN	NESSEE				
Rushing	Att	Gain	Lost	Net	TD	Lg	
Hardesty	18	160		160	1	43	
B. Brown	11	104		104	1	34	
Passing	Att	Comp	Int	Yds	TD	Lg	
	20	24	_	222	-	20	

Fumbles-Lost			3-		3-1						
Penalties-Yard		9-7		6-45							
Punts-Averag		9-44.	8	0-0							
Time of Posse	ssion		27:0	1	32	2:59					
Third-Down C	onver	sions	1 of 1	1	7	of 9					
Fourth-Down	Conve	ersions	0 of	1	0	of 1					
Sacks By-Yard			0-			5-41					
Suchs by Ture	.5		·	•							
TENNESSEE											
Rushing	Att	Gain	Lost	Net	TD	Lg					
Hardesty	18	160		160	1	43					
B. Brown	11	104		104	1	34					
Passing	Att	Comp	Int	Yds	TD	Lg					
Crompton	28	21	2	233	5	28					
Receiving	No	Yds	TD	Lg							
Teague	6	86	1	24							
Hancock	5	65	1	28							
	V	VESTERN	KENTU	CKY							
Rushing	Att	Gain	Lost	Net	TD	Lg					
Rainey	8	54	13	41	1	19					
Passing	Att	Comp	Int	Yds	TD	Lg					
Smith	13	8		44		12					
Receiving	No	Yds	TD	Lg							
Doyle	4	10		<b>-9</b>							
,											

#### Game 2 | Sept. 12, 2009

Tennessee 10 0 0 5 - 15 UCLA 0 - 19

KNOXVILLE - The Volunteers committed four turnovers but still came within three yards of taking a last-minute lead in a 19-15 loss to UCLA at Nevland Stadium.

Tennessee's defense held UCLA to just 186 yards of total offense. The defense was also responsible for a short field that led to the Vols' only touchdown of the game, an 11-vard run by Montario Hardesty in the first quarter.

The offense was out of sync most of the day, although the running game picked up steam during a 17-play, 69-yard field goal drive midway through the fourth quarter.

A week after tossing five touchdowns against Western Kentucky, quarterback Jonathan Crompton completed 13 of his 26 passes for 93 yards with three interceptions. And a fumbled exchange between center Cody Sullins and Crompton led to UCLA's only touchdown of the day-and started a string of four straight UT possessions that ended in turnovers.

But despite the turnovers and troubles moving the ball, Tennessee still had two plays from the UCLA 3-yard line to take the lead in the final minutes but was halted just short of the goal line. The Vols had one more offensive opportunity after Dennis Rogan tackled UCLA quarterback Kevin Prince for a safety with 1:41 remaining.

#### SCORING SUMMARY

1st UCLA Forbath 26 field goal.

UT Lincoln 31 field goal.

UT Hardesty 11 run (Lincoln kick).

2nd UCLA Moline 12 pass from Prince (Forbath kick).

3rd UCLA Forbath 39 field goal.

UCLA Forbath 31 field goal.

UCLA Forbath 47 field goal.

4th UT Lincoln 28 field goal.

UT Rogan safety.

Passing

Receiving

Prince

Paulsen

Att Comp

11

Yds

22

23

No

TEAM STATS	;		UCL	Α		UT	
First Downs			1	2	16		
Rushes-Yards	;		36-85		44-115		
Passing Yards	s		10	1	93		
Passes (C-A-I)			11-23-	0	13-2	6-3	
Total Offensi		S	5	9		70	
Total Offense			18	6		208	
Fumbles-Los	t		6-	-1		1-1	
Penalties-Yar	ds		9-7	0	2	-10	
Punts-Averac	ie .		4-47	.0	3-4	19.7	
Time of Posse			28:2	2	31	:38	
Third-Down (	Conver	sions	3 of 14		4 of 16		
Fourth-Down	Fourth-Down Conversions			0 of 0		2 of 4	
Sacks By-Yard	Sacks By-Yards		3-18			2-9	
Í							
			NESSEE				
Rushing	Att	Gain	Lost	Net	TD	Lg	
Hardesty	26	97	8	89	1	13	
B. Brown	11	38	4	34		11	
Passing	Att	Comp	Int	Yds	TD	Lg	
Crompton	26	13	3	93		26	
Receiving	No	Yds	TD	Lg			
Hancock	5	58		26			
Stocker	2	10		9			
		_	CLA				
Rushing	Att	Gain	Lost	Net	TD	Lg	
Franklin	17	81	1	80		24	

Int Yds

TD

101

**Lg** 

TD **Lg** 

#### Game 3 | Sept. 19, 2009

3 3 0 7 - 13 Tennessee Florida 3 10 10 0 - 23

GAINESVILLE, Fla. - The Tennessee Volunteers--who lost their previous two games against Florida by a combined margin of 63 points and entered the 2009 game as 30-point underdogs-gave themselves something to build on despite a 23-13 loss at Ben Hill Griffin Stadium.

In the first half, Tennessee kept pace with the Gators' offense. The Vols had 126 vards in the first 30 minutes to Florida's 133. And Tennessee had control of the ball longer than the Gators by a full minute.

The Vols ran the ball 32 times, compared to just 19 passes, After the Vols began the second half with an interception, the defense gave up a 47-yard field goal drive and a 13-play, 69-yard touchdown drive that put the Gators up 23-6. However, one thing the Vols didn't do was quit.

On Florida's next possession, defensive tackle Montori Hughes forced a fumble that Dennis Rogan recovered. And the Vols offensewhich failed to produce a first down in the third quarter--came to life on a drive that ended with an 18-yard touchdown run by Montario Hardesty with 8:11 remaining.

Hardesty once again led the rushing game with 96 yards. Quarterback Jonathan Crompton completed 11-of-19 passes for 93 yards and a pair of interceptions.

Eric Berry led the Vols for the second time in 2009 with 11 tackles. He also snagged his first interception of 2009 on a diving grab.

#### SCORING SUMMARY

1st UF Sturgis 37 field goal.

UT Lincoln 24 field goal.

UF Tebow 1 run (Sturgis kick).

UT Lincoln 20 field goal.

UF Sturgis 29 field goal.

3rd UF Sturgis 35 field goal. UF Demps 7 run (Sturgis kick).

4th UT Hardesty 17 run (Lincoln kick).

TEAM STATS	UT	UF
First Downs	13	20
Rushes-Yards	32-117	44-208
Passing Yards	93	115
Passes (C-A-I)	11-19-2	14-19-1
Total Offensive Plays	51	63
Total Offense	210	323
Fumbles-Lost	1-0	1-1
Penalties-Yards	3-40	4-25
Punts-Average	3-39.3	1-55.0
Time of Possession	26:12	32:40
Third-Down Conversions	5 of 12	8 of 13
Fourth-Down Conversions	0 of 1	1 of 1
Sacks By-Yards	3-23	1-2
TEN	NESSEE	
Rushing Att Gain	Lost Net	TD Lg

		TEN	NESSEE			
Rushing	Att	Gain	Lost	Net	TD	Lg
Hardesty	20	99	3	96	1	20
B. Brown	8	25	4	21		13
Passing	Att	Comp	Int	Yds	TD	Lg
Crompton	19	11	2	93		21
Receiving	No	Yds	TD	Lg		
B. Brown	3	34		21		
Jones	2	25		17		
		FLC	ORIDA			
Rushing	Att	Gain	Lost	Net	TD	Lg
Tebow	24	105	29	76	1	15
Passing	Att	Comp	Int	Yds	TD	Lg
Tebow	19	14	1	115		18
Receiving	No	Yds	TD	Lg		
Hernandez	4	26		18		

#### Game 4 | Sept. 26, 2009

Tennessee 14 10 7 3 - 34 Ohio 3 3 3 - 23

KNOXVILLE - Jonathan Crompton threw for two touchdowns and Tennessee beat Ohio 34-23 on a wet Saturday night at Neyland

Crompton threw a 26-yard screen pass to Bryce Brown to give the Vols a 31-20 lead with 2:38 in the third guarter and lobbed a 3-yard scoring strike to Brandon Warren in the first.

The Vols relied on their stable of tough tailbacks in their first three games to protect the unsteady passing game with mixed results. Against the Bobcats, Tennessee rushed for 177 yards while Crompton completed 17 of 34 passes for 222 yards.

By the end of the game, Montario Hardesty had run 20 times for 140 yards and an 11-yard touchdown and had increased his career total to 1,531 yards rushing. Brown added 56 yards rushing and caught two passes for 60 yards, including a 34-yard catch on the second play of the game.

Tennessee, which entered the game ranked fifth in total defense in the FBS, held the Bobcats to only 21 yards rushing on 17 carries. Chris Walker picked off Scott's pass at the Ohio 7 and returned it for a touchdown to give the Vols the lead for good.

#### SCORING SUMMARY

1st UT Hardesty 11 run (Lincoln kick).

OHIO Garrett 95 kickoff return (Weller kick).

OHIO Brazill 2 pass from Scott (Weller kick).

UT Warren 3 pass from Crompton (Lincoln kick). 2nd UT Walker 7 interception return (Lincoln kick).

OHIO Weller 36 field goal.

UT Lincoln 38 field goal.

OHIO Weller 18 field goal.

UT Brown 26 pass from Crompton (Lincoln kick).

OHIO Weller 31 field goal.

UT Lincoln 49 field goal.

TEAM STATS	;		ОНІ	0		UT	
First Downs			1	15		24	
Rushes-Yards	;		17-2	21	39-	177	
Passing Yards	s		31	19		222	
Passes (C-A-I)			30-52	-1	17-3	34-1	
Total Offension	ve Play	s	6	59		73	
<b>Total Offense</b>			34	10		399	
Fumbles-Lost	t		2	-1		3-1	
Penalties-Yar	ds		4-3	39	3-19		
Punts-Average			5-35.6		5-36.2		
Time of Possession		28:52		31:08			
Third-Down Conversions			7 of 18		5 of 14		
Fourth-Down		ersions	0 of 1		1 of 1		
Sacks By-Yard	ds		2-2	22		0-0	
		TEN	NESSEE				
Rushing	Att	Gain	Lost	Net	TD	Lg	
Hardesty	20	140		140	1	22	
B. Brown	13	59	3	56		11	
Passing	Att	Comp	Int	Yds	TD	Lg	
Crompton	34	17	1	222	2	34	
Receiving	No	Yds	TD	Lg			
Moore	4	47		25			
Warren	3	24	1	11			

Crompton	34	17	1	222	2	34	
Receiving	No	Yds	TD	Lg			
Moore	4	47		25			
Warren	3	24	1	11			
		0	HIO				
Rushing	Att	Gain	Lost	Net	TD	Lg	
Harden	7	21	2	19		13	
Passing	Att	Comp	Int	Yds	TD	Lg	
Scott	52	30	1	319	1	59	
Receiving	No	Yds	TD	Lg			
Brazill	8	92	1	59			

REVIEW

#### Game 5 | Oct. 3. 2009

Tennessee	0	6	0 16	<b>- 22</b>
Auburn	6	7	3 10	<b>- 26</b>

**KNOXVILLE** - Chris Todd threw for 218 yards and a touchdown, and Ben Tate ran for 128 yards and a score to help the Tigers beat Tennessee 26-22 at Nevland Stadium.

Auburn met some resistance early from Tennessee's defense. However, the Tigers slowly wore it down as they held the ball nearly 10 minutes longer than the Vols.

Tennessee made the score look closer when Jonathan Crompton threw a 32-yard touchdown pass to Denarius Moore as the clock expired to cut the final margin to 26-22.

The Vols defense forced the Tigers to punt six times and limited them to field goals by Wes Byrum on four drives. The Auburn offense entered the game averaging 45.3 points and 526.3 yards.

Tennessee's offense couldn't stay on the field. The Vols went three-and-out three times in the first half. The Vols converted only four of 17 third downs.

By the middle of the second quarter, Auburn managed to take advantage of the weary Vols defense and drove 87 yards in 2:32. Tate scored on an 11-yard run to put the Tigers up 13-0. Todd connected with Terrell Zachery on an 11-yard touchdown pass to give them a 23-6 lead.

#### SCORING SUMMARY

1st AU Byrum 29 field goal. AU Byrum 43 field goal.

2nd AU Tate 11 run (Byrum kick).

UT Hardesty 1 run (Lincoln kick blocked).

UI Haluesty i full (Lincolli kici

3rd UA Byrum 19 field goal.

Fannin

4th UA Zachery 11 pass from Todd (Byrum kick).

UT Hardesty 31 pass from Crompton (Lincoln kick).

UT Lincoln 26 field goal.

AU Byrum 22 field goal.

UT Moore 32 pass from Crompton.

TEAM STATS	•		A	-	UT		
First Downs			_	4		19	
Rushes-Yards			48-22		29-		
Passing Yards			23	-		259	
Passes (C-A-I)			20-35-	0	20-4	4-0	
Total Offensiv		S	8	3		73	
Total Offense			45	9		410	
Fumbles-Lost	t		2-	0		1-1	
Penalties-Yar	ds		3-3	5	3	-30	
Punts-Averag	je		6-42	5	8-4	11.8	
Time of Posse	ession		34:4	6	25	5:14	
Third-Down (	Conver	sions	4 of 17				
Fourth-Down	Conve	ersions 0 of 0			3 of 3		
Sacks By-Yard	ls		0-0			0-0	
· ·							
		TENI	NESSEE				
Rushing	Att	TENI Gain	NESSEE Lost	Net	TD	Lg	
Rushing Hardesty	<b>Att</b> 21			<b>Net</b> 90	<b>TD</b>	<b>Lg</b> 21	
		Gain	Lost				
Hardesty	21	<b>Gain</b> 97	Lost	90		21 41	
Hardesty Richardson	21	<b>Gain</b> 97 41	<b>Lost</b> 7	90 41	1	21	
Hardesty Richardson <b>Passing</b>	21 1 <b>Att</b>	<b>Gain</b> 97 41 <b>Comp</b>	<b>Lost</b> 7	90 41 <b>Yds</b>	1  <b>TD</b>	21 41 <b>Lg</b>	
Hardesty Richardson Passing Crompton	21 1 <b>Att</b> 32	<b>Gain</b> 97 41 <b>Comp</b> 19	7  Int	90 41 <b>Yds</b> 259	1  <b>TD</b>	21 41 <b>Lg</b>	
Hardesty Richardson Passing Crompton Receiving	21 1 Att 32 No	Gain 97 41 Comp 19 Yds	7  Int	90 41 <b>Yds</b> 259 <b>Lg</b>	1  <b>TD</b>	21 41 <b>Lg</b>	
Hardesty Richardson Passing Crompton Receiving Jones	21 1 Att 32 No 7	Gain 97 41 Comp 19 Yds 75 35	7  Int	90 41 <b>Yds</b> 259 <b>Lg</b> 25	1  <b>TD</b>	21 41 <b>Lg</b>	
Hardesty Richardson Passing Crompton Receiving Jones Hancock Rushing	21 1 Att 32 No 7 4	Gain 97 41 Comp 19 Yds 75 35 AU Gain	Lost 7 Int TD BURN Lost	90 41 <b>Yds</b> 259 <b>Lg</b> 25 18	1 TD 2	21 41 <b>Lg</b> 40	
Hardesty Richardson Passing Crompton Receiving Jones Hancock Rushing Tate	21 1 Att 32 No 7 4	Gain 97 41 Comp 19 Yds 75 35 AU	Lost 7 Int TD BURN	90 41 <b>Yds</b> 259 <b>Lg</b> 25 18	1  <b>TD</b> 2	21 41 <b>Lg</b> 40	
Hardesty Richardson Passing Crompton Receiving Jones Hancock Rushing	21 1 Att 32 No 7 4	Gain 97 41 Comp 19 Yds 75 35 AU Gain	Lost 7 Int TD BURN Lost	90 41 <b>Yds</b> 259 <b>Lg</b> 25 18	1 TD 2	21 41 <b>Lg</b> 40	

25

#### Game 6 | Oct. 10, 2009

Tennessee 0 21 17 7 - 45 Georgia 0 12 7 0 - 19

KNOXVILLE - Tennessee coach Lane Kiffin didn't defeat Florida as promised. He did deliver on another guarantee with a 45-19 win over the Georgia Bulldogs.

The first-year coach got help from Jonathan Crompton, who passed for a career-high 310 yards and threw four touchdowns.

It was Kiffin's first Southeastern Conference victory and kept the Volunteers from going 0-3 in the league for a second season in a row. Georgia dropped to 3-3 for the first time under coach Mark Richt.

The Vols' passing game had faltered at times this season, with Crompton struggling with his accuracy and his receivers often dropping passes when he was on target. But by halftime, Crompton had already thrown for 205 yards and three touchdowns. He finished 20-for-27.

Georgia's offense never reached the red zone, and the Tennessee defense held it to 241 yards compared with the Vols' 472.

Crompton was 4-for-4 for 67 yards on a drive late in the first half, finding Marsalis Teague on a 5-yard touchdown pass for a 21-10 lead with 2:40 left. He also connected with Gerald Jones on a 51-yard score. He had a season-best 105 yards receiving and two touchdowns.

#### SCORING SUMMARY

**2nd** UT Jones 6 pass from Crompton (Lincoln kick).

GA Boykin 100 kickoff return (Walsh kick).

UT Moore 33 pass from Crompton (Lincoln kick).

GA Walsh 52 field goal.

UT Teague 5 pass from Crompton (Lincoln kick).

GA Team safety.

rd UT Lincoln 30 field goal.

GA Rambo 28 interception return (Walsh kick).

UT Hardesty 39 run (Lincoln kick).

UT Jones 51 pass from Crompton (Lincoln kick).

th UT Brown 1 run (Lincoln kick).

TEAM STATS	UGA	UT
First Downs	13	24
Rushes-Yards	22-89	37-162
Passing Yards	152	310
Passes (C-A-I)	20-40-2	20-27-1
Total Offensive Plays	62	64
Total Offense	241	472
Fumbles-Lost	2-1	2-0
Penalties-Yards	9-79	7-47
Punts-Average	6-49.8	5-35.8
Time of Possession	25:55	34:05
Third-Down Conversions	3 of 13	5 of 11
Fourth-Down Conversions	0 of 2	0 of 0
Sacks By-Yards	0-0	0-0

IENNESSEE										
Rushing	Att	Gain	Lost	Net	TD	Lg				
Hardesty	20	101	4	97	1	39				
B. Brown	9	21		21	1	9				
Passing	Att	Comp	Int	Yds	TD	Lg				
Crompton	27	20	1	310	4	51				
Receiving	No	Yds	TD	Lg						
Jones	5	105	2	51						
Moore	4	73	1	33						
		GEO	ORGIA							
Rushing	Att	Gain	Lost	Net	TD	Lg				
Thomas	3	30		30		13				
Passing	Att	Comp	Int	Yds	TD	Lg				
Cox	34	19	2	146		21				
Receiving	No	Yds	TD	Lg						
Green	8	60		21						



■ Gerald Jones and the rest of the Tennessee offense put on a statistical show against Georgia at Neyland Stadium. Jones caught five passes for 105 yards and two touchdowns. Jonathan Crompton had 310 passing yards.

#### Game 7 | Oct. 24, 2009

Tennessee	0	3	0	7	-	10
Alabama	3	6	0	3		12

2009 Came Reviews

**TUSCALOOSA**, **Ala.** - Terrence Cody blocked a 44-yard field-goal attempt on the final play—his second block of the fourth quarter—and Alabama escaped with a 12-10 victory over rival Tennessee.

Leigh Tiffin had four field goals—including a 50-yarder and a 49-yarder—to provide all Alabama's points.

Tennessee kept alive its hopes for coach Lane Kiffin's first huge victory with Eric Berry's fumble recovery and Jonathan Crompton's 11-yard touchdown pass to Gerald Jones with 1:19 left. Then Tennessee's Denarius Moore recovered the onside kick at the Vols' 41 with no time outs remaining.

Crompton hit Jones on a 14-yarder before UT was pushed back by a false start. On second down, Crompton hit Luke Stocker for a 23-yard gain to get the Vols into position for the potential game-winning kick.

Tiffin's 49-yarder with 6:31 left had barely cleared the uprights for the 12-3 lead and, it turns out, the decisive points. That came after Cody batted Lincoln's 43-yard field goal attempt.

Tennessee would get new life when Tide running back Mark Ingram lost the first fumble of his career in 322 touches, giving the Vols the ball back at the Bama 43. All-America safety Eric Berry jarred the ball loose as Ingram was going down, and then recovered it.

Alabama was held without an offensive touchdown for the first time since 2007.

#### SCORING SUMMARY

1st UA Tiffin 38 field goal.
2nd UT Lincoln 24 field goal.
UA Tiffin 50 field goal.
UA Tiffin 50 field goal.
UA Tiffin 49 field goal.
UT Jones 11 pass from Crompton

TEAM STATS	;		U	т		UA
First Downs			2	20	16	
Rushes-Yards			36-7	4	30-136	
Passing Yards	5		26	55	120	
Passes (C-A-I)			21-37-	-1	18-2	9-0
Total Offensiv	e Play	s	7	'2		59
Total Offense			34	11		256
Fumbles-Lost	t		0-	-0		1-1
Penalties-Yar	ds		8-6	8	1	-10
Punts-Averag	je		5-37	.0	3-4	14.0
Time of Posse	ession		32:1	8	27	7:42
Third-Down (	Conver	sions	6 of 1	5	5 o	f 14
Fourth-Down	Conve	ersions	2 of	2	0 of 1	
Sacks By-Yard	ls		0-0		2-19	
			NESSEE			
Rushing	Att	Gain	Lost	Net	TD	Lg
Hardesty	18	55	7	48		8
B. Brown	11	39	4	35		9
Passing	Att	Comp	Int	Yds	TD	Lg
Crompton	36	21	1	265	1	31
Receiving	No	Yds	TD	Lg		
Jones	7	72	1	15		
Moore	4	73	BAMA	31		
December of				NI-4		
Rushing	<b>Att</b> 18	Gain 99	Lost	Net 99	TD	<b>Lg</b> 25
Ingram	Att		Int	Yds	TD	
Passing McElroy	29	Comp 18	int	120	טו	<b>Lg</b> 19
Receiving	No.	Yds	TD			19
Jones	7	54	טו	<b>Lg</b> 14		
JOHES	,	34		14		

Game 8 | Oct. 31, 2009

Tennessee 14 7 7 3 - 31 S. Carolina 0 3 10 0 = 13

KNOXVILLE - Decked out in black jerseys for the first time since adopting orange tops in 1922, Tennessee turned three South Carolina fumbles into touchdowns and beat the No. 21 Gamecocks 31-13.

Jonathan Crompton threw two touchdowns, Monatrio Hardesty ran for two more and Rico McCoy forced a pair of fumbles.

South Carolina fumbled on its first two drives. Tennessee finished the game with no turnovers.

For the Gamecocks, Justice Cunningham coughed up the first fumble on the third play of the game, and 42 seconds later, Crompton hit Austin Johnson on a 38-yard touchdown toss. Crompton completed 12 of 24 passes for 142 yards.

On the second play of the following drive, Kenny Miles lost the first fumble of his career, and Tennessee answered with a 14-yard run by Hardesty, who finished with 121 yards rushing.

With Daniel Lincoln sidelined by a quadriceps injury, Chad Cunningham took over field goal duties. Devin Taylor blocked Cunningham's first attempt, a 40-varder in the first guarter. His second attempt, a 39-yarder with 4:23 left in the game, was good.


Up 14-0 early in the second quarter, Vols head coach Lane Kiffin opted to go for it on fourth-and-goal at the 2-vard line. Crompton found Kevin Cooper, who stumbled into the end zone.

#### SCORING SUMMARY

- UT Johnson 38 pass from Crompton (Cunningham kick). UT Hardesty 14 run (Cunningham kick).
- 2nd UT Cooper 2 pass from Crompton (Cunningham kick). SC Lanning 47 field goal.
- SC Lanning 32 field goal.
- - UT Hardesty 7 run (Cunningham kick). SC Brown 31 pass from Garcia (Lanning kick)
- UT Cunningham 39 field goal.

TEAM STATS	sc	UT
First Downs	19	15
Rushes-Yards	20-65	40-199
Passing Yards	300	142
Passes (C-A-I)	25-50-1	12-24-0
Total Offensive Plays	70	64
Total Offense	365	341
Fumbles-Lost	3-3	1-0
Penalties-Yards	4-35	6-40
Punts-Average	6-42.5	7-44.7
Time of Possession	26:35	33:25
Third-Down Conversions	4 of 15	3 of 14
Fourth-Down Conversions	1 of 2	1 of 1
Sacks By-Yards	1-8	3-11

		TEN	NESSEE			
Rushing	Att	Gain	Lost	Net	TD	Lg
Hardesty	23	123	2	121	2	23
B. Brown	9	60		60		37
Passing	Att	Comp	Int	Yds	TD	Lg
Crompton	24	12		142	2	38
Receiving	No	Yds	TD	Lg		
Moore	3	34		13		
Jones	2	23		12		
		SOUTH	CAROLII	AV		
Rushing	Att	Gain	Lost	Net	TD	Lg
Miles	8	49	5	44		23
Passing	Att	Comp	Int	Yds	TD	Lg
Garcia	50	25	1	300	1	31
Receiving	No	Yds	TD	Lg		
Miles	5	44		12		



■ Jonathan Crompton threw a pair of touchdown passes in the Vols' win against the Gamecocks. In part because they were playing on Halloween night, the Vols wore black uniforms for the first time in nearly 90 years.

#### Game 9 | Nov. 7, 2009 | Homecoming

Tennessee 14 28 14 0 - 56 Memphis 0 7 14 7 - 28

KNOXVILLE - Jonathan Crompton surpassed his career high with 331 yards in Tennessee's 56-28 homecoming victory over Memphis at Nevland Stadium.

He tied his career high of five touchdown passes with a 16-yard connection to Denarius Moore to make it 49-7. The senior signalcaller finished 21-for-27 and with no interceptions.

David Oku took the opening kickoff 69 yards, and Bryce Brown scored on a 1-vard run 2 minutes later.

Memphis drove 93 vards in its 2-minute offense and scored on a 36-yard run by Marcus Hightower to cut UT's lead to 35-7 with 58 seconds left in the half. The Vols responded with a 55-yard touchdown drive

Crompton had his selection of scoring targets in Moore, Gerald Jones, Luke Stocker, Quintin Hancock and Nu'Keese Richardson. Jones finished with 97 yards on four catches.

Tennessee's Eric Berry, the SEC's career interception return leader, inched closer to the NCAA career record when he picked off Hudgens and returned the ball 7 yards. At game's end, Berry had 494 career return yards, 5 yards shy of Florida State's Terrell Buckley.

#### SCORING SUMMARY

- 1st UT Brown 1 run (Lincoln kick).
- UT Jones 17 pass from Crompton (Lincoln kick).
- 2nd UT Stocker 23 pass from Crompton (Lincoln kick).
  - UT Hancock 4 pass from Crompton (Lincoln kick).
  - UT Richardson 14 pass from Crompton (Lincoln kick).
  - MEM Hightower 36 run (Reagan kick).
  - UT Crompton 1 run (Lincoln kick).
- UT Moore 16 pass from Crompton (Lincoln kick). MEM Steele 1 run (Reagan kick).

  - MEM Steele 3 run (Reagan kick). UT Moore 14 pass from Stephens (Reagan kick).
- MEM Hudgens 1 run (Reagan kick).

TEAM STATS	MEM	UT
First Downs	27	29
Rushes-Yards	44-209	33-137
Passing Yards	194	429
Passes (C-A-I)	19-31-1	26-38-1
Total Offensive Plays	75	71
Total Offense	403	566
Fumbles-Lost	5-2	1-1
Penalties-Yards	3-20	7-50
Punts-Average	4-42.8	1-38.0
Time of Possession	27:57	32:03
Third-Down Conversions	4 of 11	8 of 13
Fourth-Down Conversions	1 of 2	3 of 4
Sacks By-Yards	1-4	3-24

		TENI	NESSEE				
Rushing	Att	Gain	Lost	Net	TD	Lg	
Hardesty	13	60		60		14	
B. Brown	11	56	1	55	1	12	
Passing	Att	Comp	Int	Yds	TD	Lg	
Crompton	27	21		331	5	37	
Receiving	No	Yds	TD	Lg			
Moore	7	76	2	16			
Jones	4	97	1	37			
		MEI	MPHIS				
Rushing	Att	Gain	Lost	Net	TD	Lg	
Steele	21	147	3	144	2	21	
Passing	Att	Comp	Int	Yds	TD	Lg	
Hudgens	31	19	1	194		28	
Receiving	No	Yds	TD	Lg			
Raker	5	57		14			

#### Game 10 | Nov. 14, 2009

7 7 3 0 - 17 Tennessee Mississippi 14 7 7 14 - 42

**OXFORD, Miss.** - Ole Miss running back Dexter McCluster rushed for 282 yards and finished with 324 all-purpose yards, setting two Mississippi records, and the Rebels ran over Tennessee 42-17.

McCluster broke the Rebels' single-game rushing record of 242 and the all-purpose mark of 317 yards. Ole Miss--off to its best start since 2003-clinched bowl eligibility for the second straight year.

McCluster scored his first touchdown just 1:31 into the game and added another with 1:20 left in the opening quarter. His 32-vard scamper came in the third quarter and Ole Miss opened the fourth guarter with McCluster's 71-yarder.

Brandon Bolden added 46 rushing yards and two touchdowns for the Rebels, who finished with 492 yards of total offense, including 359 on the ground.

Jonathan Crompton finished 20 of 37 for 176 yards and two Tennessee touchdowns. He hit Jeff Cottam with a 16-yard TD in the first quarter and Denarius Moore with a 25-yarder in the second quarter.

But the Vols' offense never got on track, gaining just 275 yards overall, 99 on the ground. Their only other score was a 27-yard field goal by Daniel Lincoln in the third guarter. Running back Montario Hardesty was limited to 55 yards but passed 2,000 rushing yards in his career.

#### SCORING SUMMARY

- 1st UM McCluster 15 run (Shene kick).
- UT Cottam 16 pass from Crompton (Lincoln kick). UM McCluster 23 run (Shene kick).
- UT Moore 25 pass from Crompton (Lincoln kick).
- UM McCluster 32 run (Shene kick).
- UT Lincoln 27 field goal.

Passing

Receiving

Snead

Hodge

Att Comp

13

Yds

20

No

- UM Bolden 1 run (Shene kick).
- UM McCluster 71 run (Shene kick).
- UM Bolden 4 run (Shene kick).

TEAM STATS			u	т		UM
First Downs			-	8		26
Rushes-Yards	:		25-9	-	50-	359
Passing Yards			17	-		133
Passes (C-A-I)			20-37-	-	13-2	
Total Offensi		ς		52	.52	70
Total Offense		-	27	15		492
Fumbles-Lost			0-	_		0-0
Penalties-Yar			2-2	-	4	-35
Punts-Average	ie.		5-38	.6		12.7
Time of Posse			25:4			3:33
Third-Down (		sions	4 of 1	3	7.0	f 13
Fourth-Down	Conve	ersions	0 of	2	1	of 1
Sacks By-Yard	ds		1-			1-8
		TEN	NESSEE			
Rushing	Att	Gain	Lost	Net	TD	Lg
Hardesty	14	71	16	55		23
B. Brown	6	34		34		11
Passing	Att	Comp	Int	Yds	TD	Lg
Crompton	37	20		176	2	25
Receiving	No	Yds	TD	Lg		
Moore	5	69	1	25		
Jones	5	48		14		
			ISSIPPI			
Rushing	Att	Gain	Lost	Net	TD	Lg
McCluster	25	283	1	282	4	71

Int Yds

TD

133

**Lg** 

**Lg** 18

TD

# 2009 Came Reviews

#### Game 11 | Nov. 21, 2009

Tennessee 10 14 0 7 - 31 3 7 3 3 - 16 Vanderbilt

KNOXVILLE - The Volunteers beat in-state rival Vanderbilt 31-16 playing with a third-string linebacker, a walk-on outside linebacker and walk-on placekicker Devin Mathis.

Tennessee entered halftime with the momentum, but Vanderbilt had plenty of chances to take advantage of a Vols defense fielding inexperience players and guys like senior linebacker Rico McCoy, determined to play despite having an injured knee.

Vanderbilt had a chance to tie the game before halftime but stalled on fourth-and-2 with 51 seconds left. Instead, Tennessee drove for a guick touchdown to go up 24-10. Jonathan Crompton's 16-yard TD pass to Luke Stocker capped the drive.

Montario Hardesty ran for a career-high 171 yards and a touchdown

Crompton's third-quarter interception ended a streak of 142 straight pass attempts without one, one shy of Casey Clausen's school record of 143.

Tennessee called on Mathis for the first time for kicking duties. He hit a 25-yard field goal and connected on four extra point attempts.

Tennessee finished its senior day in style when senior defensive tackle Wes Brown intercepted Adams' pass and ran 25 yards for a touchdown with 3 seconds left.

#### SCORING SUMMARY

1st UT Hardesty 5 run (Mathis kick).

UT Mathis 25 field goal.

VU Fowler 31 field goal.

2nd VU Rensburg 2 pass from Adams (Fowler kick). UT Moore 11 pass from Crompton (Mathis kick).

UT Stocker 16 pass from Crompton (Mathis kick).

3rd VU Fowler 27 field goal.

VU Fowler 32 field goal.

UT Brown 25 interception return (Mathis kick).

TEAM STATS	;		v	U		UT
First Downs			2	0		24
Rushes-Yards			33-12	3	40-	201
Passing Yards	5		17	4		221
Passes (C-A-I)			19-35-	1	20-3	4-1
Total Offension		s	6	8		74
Total Offense			29	7		422
Fumbles-Lost	t		0-	0		0-0
Penalties-Yar	ds		6-5	0	ç	-95
Punts-Average	je		4-39	.5	3-4	16.0
Time of Posse	ession		29:4	0	30	):20
Third-Down (	Conver	sions	5 of 1	5	8 0	f 16
Fourth-Down	Conve	ersions	0 of	1	1	of 3
Sacks By-Yard	ls		0-	0	2	!-19
			NESSEE			
Rushing	Att	Gain	Lost	Net	TD	Lg
Hardesty	32	175	4	171	1	24
B. Brown	6	18		18		. 4
Passing	Att	Comp	Int	Yds	TD	Lg
Crompton	34	20	1	221	2	22
Receiving Stocker	No	Yds	<b>TD</b>	<b>Lg</b> 16		
	5 4	47	1			
Moore	4	35 VANI	DERBILT	11		
Rushing	Att	Gain	Lost	Net	TD	Lg
Norman	17	77	4	73	יוו	20
Passing	Att	Comp	Int	Yds	TD	Lg
Adams	35	19	1	174	1	32
Receiving	No	Yds	ΤĎ	Lg		32
Barden	5	67		32		
Daracii		-07		32		

#### Game 12 | Nov. 28, 2009

Tennessee 7 7 10 0 6 - 30 Kentucky 14 7 0 3 0 - 24

LEXINGTON, Ky. - Montario Hardesty ripped off a 20-yard touchdown run in overtime to lead the Tennessee Volunteers to a 30-24 win over the Kentucky Wildcats in an SEC showdown at Commonwealth Stadium.

Hardesty's overtime score capped a monster performance in which he carried the ball 39 times for a career-high 179 vards and three scores. Jonathan Crompton orchestrated the Vols offense, completing 13-of-23 attempts for 220 yards and a touchdown.

The Wildcats defense opened up the scoring when Sam Maxwell picked off a Crompton pass and returned it 56 yards for a touchdown to give his team a 7-0 lead. Tennessee responded on the ensuing possession as Hardesty sprinted nine yards for a touchdown.

The Vols took a 24-21 lead in the closing minute of the third quarter when Devin Mathis drilled a 30-yard field goal.

Kentucky managed to tie the game and send it into overtime late in the fourth quarter when Lones Seiber kicked a 23-yard field goal to make it a 24-24 contest at the end of regulation.

The overtime period saw Kentucky go on offense first, but a missed field goal by Seiber left the door open for Tennessee. Hardesty responded immediately with a 20-yard touchdown run to give his team the six-point victory.

#### SCORING SUMMARY

1st UK Maxwell 56 interception return (Seiber kick). UT Hardesty 9 run (Mathis kick).

UK Cobb 17 run (Seiber kick).

2nd UT Hardesty 13 run (Mathis kick).

UK Locke 1 run (Seiber kick).

3rd UT Stocker 16 pass from Crompton (Mathis kick).

UT Mathis 30 field goal.

UK Seiber 23 field goal. OT UT Hardesty 20 run.

TEAM STATS	UT	UK
First Downs	22	13
Rushes-Yards	47-226	38-161
Passing Yards	220	100
Passes (C-A-I)	13-23-1	11-25-0
Total Offensive Plays	70	63
Total Offense	446	261
Fumbles-Lost	1-1	3-2
Penalties-Yards	2-24	6-64
Punts-Average	5-45.8	7-42.3
Time of Possession	32:37	27:23
Third-Down Conversions	7 of 15	5 of 16
Fourth-Down Conversions	0 of 1	1 of 1
Sacks By-Yards	1-11	1-6
· ·		

		TENI	NESSEE				
Rushing	Att	Gain	Lost	Net	TD	Lg	
Hardesty	39	188	9	179	3	20	
Moore	1	21		21		21	
Passing	Att	Comp	Int	Yds	TD	Lg	
Crompton	23	13	1	220	1	39	
Receiving	No	Yds	TD	Lg			
Jones	5	113		39			
Stocker	5	78	1	30			
		KEN	TUCKY				
Rushing	Att	Gain	Lost	Net	TD	Lg	
Cobb	18	101		101	1	17	
Passing	Att	Comp	Int	Yds	TD	Lg	
Newton	22	10		69		15	
Receiving	No	Yds	TD	Lg			
Cobb	4	24		9			



■ Montario Hardesty had a career day in his final regular-season game as a Vol, running for 179 yards and three touchdowns against Kentucky. He reached the end zone in overtime on a 20-yard run to cap Tennessee's 30-24 victory.

Game 13 | Dec. 31, 2009 | Chick-fil-A Bowl

Tennessee 0 14 0 0 - 14 Virginia Tech 7 10 7 13 - 37

ATLANTA - Ryan Williams isn't keeping track of his records.

"Someone eventually will break them anyway," Virginia Tech's fantastic redshirt freshman running back said.

Probably, but in just one season, Williams has already made quite an impression.

He capped a brilliant debut season with a record-setting game. running for two touchdowns to power No. 12 Virginia Tech past Tennessee 37-14 in the Chick-fil-A Bowl on Thursday night.

Williams, a redshirt freshman, had 117 yards rushing to become Virginia Tech's single-season rushing leader with 1,655 yards.

Tennessee's star running back, Montario Hardesty, could not keep up with Williams. The Volunteers' senior had 18 carries for 39 yards and a touchdown.

"We got gassed; we got tired," said Tennessee defensive end Chris Walker. "You could tell especially on defense we weren't making plays. Ryan Williams is a really great player."

Tennessee was hurt by two turnovers which led to 10 points for Virginia Tech, and a dropped pass that cost the Vols a touchdown.

"For whatever reason, we didn't play well today," Tennessee coach Lane Kiffin said. "I was surprised we weren't able to run the hall better."

#### SCORING SUMMARY

1st VT Williams 1 run (Waldron kick).

2nd VT Williams 3 run (Waldron kick).

UT Hardesty 4 run (Mathis kick).

UT Moore 2 pass from Crompton (Mathis kick).

VT Waldron 21 field goal.

3rd VT Taylor 1 run (Waldron kick).

VT Waldron 46 field goal.

VT Wilson 3 run (Waldron kick). VT Waldron 22 field goal.

TEAM STATS	VT	UT
First Downs	19	14
Rushes-Yards	48-229	31-5
Passing Yards	209	235
Passes (C-A-I)	10-17-1	15-26-1
Total Offensive Plays	65	57
Total Offense	438	240
Fumbles-Lost	0-0	2-1
Penalties-Yards	5-30	4-28
Punts-Average	3-41.7	6-42.7
Time of Possession	33:35	26:25
Third-Down Conversions	8 of 14	4 of 11
Fourth-Down Conversions	0 of 0	0 of 1
Sacks By-Yards	6-55	1-9

		TEN	NESSEE			
Rushing	Att	Gain	Lost	Net	TD	Lg
Hardesty	18	47	8	39	1	10
Poole	3	15	0	15	0	8
Passing	Att	Comp	Int	Yds	TD	Lg
Crompton	26	15	1	235	1	47
Receiving	No	Yds	TD	Lg		
Jones	5	70	0	20		
Hardesty	4	79	0	47		
•		VIRGII	VIA TECH	1		
Rushing	Att	Gain	Lost	Net	TD	Lg
Williams	25	124	7	117	2	32
Passing	Att	Comp	Int	Yds	TD	Lg
Crompton	17	10	1	209	0	63
Receiving	No	Yds	TD	Lg		
Boykin	4	120	0	63		
•						

# Honogs

**130** All-Americas

**131** National Awards

**132** Regional/SEC Awards

**135** Academic Honors

**138** All-Star Games

**139** Post-Collegiate Awards

# 2009 Awards

■ All America

**Eric Berry**, SS AFCA, *The Sporting News*, Associated Press, FWAA, Walter Camp, NCAA Consensus

**Dan Williams**, DT Associated Press (3rd)

■ Freshman All-America

**Aaron Douglas**, OT The Sporting News

■ All-SEC

 Eric Berry, SS
 Coaches, Associated Press

 Dan Williams, DT
 Coaches (2nd), Associated Press

 Montario Hardesty, TB
 Coaches (2nd), Associated Press (2nd)

 Rico McCoy, LB
 Coaches (2nd), Associated Press (2nd)

 Chris Scott, OT
 Coaches (2nd), Associated Press (2nd)

■ Freshman All-SEC

Aaron Douglas, OT Coaches Herman Lathers, LB Coaches



# And the Award Goes To....

**Eric Berry** completed his final season at Tennessee by earning national recognition from nearly everyone. His 2009 honors included:

- All-America
- All-SEC
- Jim Thorpe Award Winner
- Bronko Nagurski Award Finalist
- Lott Trophy Finalist
- Southeast Defensive Back of the Year

(Touchdown Club of Atlanta)

- Amateur Male Athlete of the Year (Tennessee Sports Hall of Fame)
- Player of the Year (Tennessee Sports Writers Association)
- Sports Illustrated College Football Safety of the Decade





## All-Americas

	Name	Pos.	Award Organizations
	Gene McEver	НВ	UP, NEA, NANA, NCAA
	Bobby Dodd	QB	NEA, Rice
1931	Herman Hickman	G	Rice
1933	Beattie Feathers	HB	NANA, Rice, INS, NEA, AAB, Lib, NCAA
1938	Bowden Wyatt	End	AAB, INS, Rice, NCAA
	George Cafego	HB	NEA, Lib
	Bob Suffridge	G	UP
1939	George Cafego	НВ	UP, INS, TSN, NWM, NCAA
	Ed Molinski	G	AP, NEA, Rice, AAB, Lib, NCAA
	Bob Suffridge	G	UP, INS, TSN, NWM
	Abe Shires	Т	INS
1940	Bob Suffridge	G	AP, UP, INS, Rice, NEA, TSN, Lib, AAB, NWM,
			NCAA
	Bob Foxx	НВ	INS
	Ed Molinski	G	TSN
1944	Bob Dobelstein	G	NY SUN
	Dick Huffman	T	AP, Rice, AAB, FWAA, Coaches, NCAA
	Ted Daffer	G	AFCA
1,50	Bud Sherrod	End	NEA
1951	Hank Lauricella	HB	AP, UP, NEA, INS, CP, FWAA, TSN, AFCA, AAB,
.,,,,	Traint Education		NY NEWS, NCAA
	Ted Daffer	G	INS, NEA, NY News
	Bill Pearman	T	AP, NEA, FWAA, NY News
1952	John Michels	G	AP, UP, TSN, NEA, FWAA, AAB, NY News,
			NCAA
	Doug Atkins	Т	INS, AAB, NY NEWS
1954	Darris McCord	Т	FWAA
1956	Johnny Majors	НВ	AP, UP, INS, FEA, FWAA, AFCA, TSN, NY News,
	, ,		NCAA
	Kyle (Buddy) Cruze	End	FWAA
1957	Bill Johnson	G	NEA, FWAA
1963	Steve DeLong	G	FWAA, FbN
1964	Steve DeLong	G	AP, NEA, FWAA, NY NEWS, TSN, FbN, Time
1965	Frank Emanuel	LB	AP, NEA, FWAA, TSN, FbN, Time, NCAA
1966	Paul Naumoff	LB	AP, UPI, FWAA, COACHES, FbN, NCAA
	Austin Denney	End	NEA
	Ron Widby	Р	TSN
	Bob Johnson	C	FbN
1967	Bob Johnson	C	AP, UPI, NEA, FWAA, Coaches, Camp, Time,
			TSN, NY News, NCAA
	Albert Dorsey	Back	UPI, NY News, FbN
	Richmond Flowers	WB	FbN
1968	Charles Rosenfelder	G	AP, UPI, CP, FWAA, Coaches, NEA, NY News,
			Camp, NCAA
	Steve Kiner	LB	AP, CP, FWAA, FbN, NCAA
	Jim Weatherford	Back	Coaches
1969	Steve Kiner	LB	AP, UPI, NEA, CP, FWAA, Coaches, FbN,
	<b>-</b> 1	_	NY News, TSN, Camp, Time, NCAA
	Chip Kell	G	AP, UPI, CP, FWAA, Coaches, FbN, NY News,
			Camp, NCAA
1070	Jack Reynolds	LB	FbN
1970	Chip Kell	G	AP, UPI, NEA, CP, FWAA, Coaches, FbN,
			CAMP, NCAA

1970	Jackie Walker	LB	NEA, FbN
1971	Bobby Majors	Back	AP, UPI, FWAA, TSN, FbN, CP, Coaches,
			Camp, NEA, NCAA
	Jackie Walker	LB	UPI, FWAA, Camp, CP, FbN
1972	Conrad Graham	Back	UPI, FbN
	Ricky Townsend	PK	FWAA
40=0	Jamie Rotella	LB	FbN, Coaches, UPI
19/3	Eddie Brown	Back	FbN
1075	Ricky Townsend	PK	FWAA
	Larry Seivers	WR WR	FbN, AP, FWAA, NCAA
	Larry Seivers Roland James	W N Back	AP, UPI, NEA, Coaches, TSN, Camp, NCAA UPI, Coaches, TSN, FWAA, NEA, Camp, FbN,
1979	noidilu Jailles	Dack	FbN,NCAA
1982	Willie Gault	WR	NEA, FWAA
1702	Jimmy Colquitt	P	Gannett
1983	Reggie White	DT	AP, UPI, TSN, CAMP, Gannett, FWAA, FbN,
1,703	neggie Wille	<b>D</b> 1	Coaches, NCAA
	Jimmy Colquitt	Р	Camp
1984	Bill Mayo	G	UPI, CAMP, FbN, NCAA
	Tim McGee	WR	AP, Coaches, NEA, Gannett, Scripps, NCAA
	Chris White	DB	Scripps
1987	Harry Galbreath	G	TSN
1988	Keith DeLong	LB	AP, TSN, Gannett
1989	Eric Still	G	AP, CAMP, FWAA, Coaches, TSN, UPI,
			Scripps, NCAA
1990	Antone Davis	OT	AP, UPI, Camp, Coaches, FWAA, Scripps,
			FbN, TSN, NCAA
	Dale Carter	DB/KR	TSN
1991	Dale Carter	DB	AP, UPI, FWAA, Camp, Scripps, FbN, Gannett,
	Carl Dieleane	WD	NCAA
1002	Carl Pickens	WR	Coaches, FbN, Scripps, Gannett
	John Becksvoort	PK DE	FWAA, Scripps
1997	Leonard Little Peyton Manning	QB	Camp AP, Camp, Scripps, FWAA, AFCA, FbN,
	region manning	QВ	NCAA
1998	Al Wilson	LB	AP, FWAA, AFCA, NCAA
	Cosey Coleman	OG	AP, Camp, FWAA, FbN, Coaches, NCAA
1,,,,	Deon Grant	DB	Camp, FbN, TSN, Coaches, NCAA
	Raynoch Thompson	LB	AP, Coaches
2000	John Henderson	DT	AP, FWAA, TSN, FbN, NCAA
2001	John Henderson	DT	AP, FWAA, Coaches, Camp, TSN, FbN, NCAA
	Travis Stephens	RB	AP, FWAA
2003	Dustin Colquitt	Р	AP, FWAA, Camp, TSN, NCAA
2004	Kevin Burnett	LB	Coaches
	Jesse Mahelona	DT	TSN
	Michael Munoz	OT	AP, Coaches, NCAA
2006	Robert Meachem	WR	FWAA, TSN
	Arron Sears	OT	Camp, Coaches
	Daniel Lincoln	PK	FWAA
	Eric Berry	DB	Camp, Coaches, AP, FWAA, TSN, NCAA
2009	Eric Berry	DB	Camp, Coaches , AP, FWAA, TSN, NCAA

# Notes to Know

#### **Guide to the List**

This roster consists only of those players who were first-team selections on one or more of the All-America teams selected for the national audience and received nationwide circulation. Not included are numerous players who may have received mentions on second or third teams and others who were selected by newspapers or agencies with circulations not primarily national. The legend below lists those teams recognized by the NCAA that were national media or organizations:

AAB — All America Board (1924-55); AP — Associated Press (1925-Present); Camp — Walter Camp Football Foundation (1967-Present); CP — Central Press (1963-70); Coaches — American Football Coaches Assn. (1945-Present); FbN — Football News (1963-Present); FWAA — Football Writers Assn. of America (1913-Present); Gannett — Gannett News Service; INS — International News Service (1913-57); Lib— Liberty Magazine (1924-41); NWM — Newsweek Magazine (1937-42); NANA — North American Newspaper Alliance (1927-37); NEA — Newspaper Enterprise Assn. (1924-73); NY News — New York Daily News; TSN — The Sporting News (1934-Present); Rice — Grantland Rice (1925-47); Time — Time Magazine; UP — United Press (1925-58); UPI — United Press International (1958-95); Scripps — Scripps Howard Newspapers; NCAA — NCAA Consensus (1889-Present).

#### By the Numbers

Tennessee's individual All-America selections, who have been recognized a total of 88 times.

Three-time All-America selection: guard Bob Suffridge in 1938, 1939 and 1940. Thirteen (13) other Vols have earned All-America honors twice during their careers.

Vols who have earned consensus NCAA All-America honors.

Most consecutive years with All-America selections from 1963-73. In those years, Tennessee had 25 total selections.

Most All-Americas in one season, an accomplisment that has occured two times: 1939 and 1966.

#### Consider This...

- Tennessee has had one father-son combination All-America selection in Steve DeLong (1963-64) and Keith DeLong (1988). Tennessee has had one brother combination, Johnny Majors (1956) and Bobby Majors (1971).
- Two of Tennessee's All-Americas later became head coaches at their alma mater: Bowden Wyatt (1938) in 1955 and Johnny Majors (1956) in 1977.
- Three of Tennessee's All-America selections made All-America in other sports. All-America punter Ron Widby (1966) was a basketball All-America in 1967. Former Olympian and wide receiver Willie Gault (1982) was a track and field All-America in 1981-83. Richmond Flowers (1967) earned track and field All-America honors in 1968-69.
- All-America selections Bill Johnson (1957), Bob Johnson (1967) and Peyton Manning (1997) also earned Academic All-America honors the same season.

REVIEW

# ATT-Americas/National Awards

#### AFCA Asst. Coach of the Year

Presented to the assistant coach who excels in community service, commitment to the student-athlete, on-field coaching success and AFCA professional organization involvement. The award has been presented since 1997:

2006 John Chavis

#### **Bronko Nagurski Trophy**

Presented to the defensive player of the year as selected by the Football Writers Association of America in conjuction with the Charlotte Touchdown Club. The first selection was made in 1993.

1998 Al Wilson (Finalist)

**2000** John Henderson (Finalist)

2009 Eric Berry (Finalist)

#### **Broyles Award**

Presented annually by the Little Rock, Ark., Major Sports Association to the nation's top college football assistant coach. The award was first given in 1996.

**1998** David Cutcliffe (Offensive Coordinator/QBs)

#### **Butkus Award**

Presented to the nation's top linebacker by the Downtown Athletic Club of Orlando, Fla. First selection was in 1985.

1988 Keith DeLong (Finalist)

**1998** Al Wilson (Semifinalist)

1999 Raynoch Thompson (Finalist)

2000 Eric Westmoreland (Semifinalist)

2004 Kevin Burnett (Semifinalist)

#### **Chuck Bednarik Award**

Presented to the nation's top college defensive player in honor of Chuck Bednarik, College and Pro Football Hall of Famer. Award presented by the Maxwell Football Club of Philadelphia. The award was first given in 1995.

**2004** Kevin Burnett (Semifinalist)

**2008** Eric Berry (Semifinalist)

## **Davey O'Brien Award**

Awarded annually to the nation's top quarterback by the Davey O'Brien Foundation of Fort Worth, Texas, since 1977. Three finalists are chosen for the award each year.

**1993** Heath Shuler (Finalist)

**1995** Peyton Manning (Finalist)

1997 Peyton Manning

**2006** Erik Ainge (Semifinalist)

## **Doak Walker Running Back Award**

Presented to the nation's best collegiate running back by the SMU Athletic Forum. First selection was in 1990.

2001 Travis Stephens (Finalist)

#### Fred Biletnikoff Receiver Award

Honoring the outstanding collegiate wide receiver presented since 1994 by the Football Writers Association of America.

**1996** Joey Kent (Semifinalist)

2001 Kelley Washington (Semifinalist)

**2006** Robert Meachem (Semifinalist)

#### **Heisman Trophy**

The Heisman Trophy was established in 1935 by the Downtown Athletic Club in New York to honor the nation's most outstanding college football player.

Four Tennessee players have finished runner-up in the national balloting: Hank Lauricella (1951), Johnny Majors (1956), Heath Shuler (1993) and Peyton Manning (1997). UT's top finishers in the Heisman Trophy race:

1938 George Cafego—Tailback (7th)

1939 George Cafego—Tailback (4th)

**1940** Bob Suffridge—Guard (6th)

**1951** Hank Lauricella—Tailback (2nd)

**1956** Johnny Majors—Tailback (2nd)

1964 Steve DeLong—Middle Guard (8th)

1967 Dewey Warren—Quarterback (8th)

**1967** Bob Johnson—Center (6th)

**1969** Steve Kiner—Linebacker (9th)

**1973** Condredge Holloway—Quarterback (14th)

**1976** Larry Seivers—Wide Receiver (12th)

1993 Heath Shuler—Quarterback (2nd)

**1995** Peyton Manning—Quarterback (6th)

1996 Peyton Manning—Quarterback (8th)

1997 Peyton Manning—Quarterback (2nd)

#### Jim Thorpe Award

Presented annually to the nation's best defensive back by the Jim Thorpe Association, Oklahoma City, Okla. First selection was in 1986.

**1999** Deon Grant (Finalist)

**1999** Dwayne Goodrich (Semifinalist)

**2000** Andre Lott (Semifinalist)

**2004** Jason Allen (Semifinalist)

2008 Eric Berry (Finalist)

**2009** Eric Berry

## **John Mackey Tight End Award**

Presented by the Nassau County Sports Commission to the nation's most outstanding tight end. The award was first presented in 2000.

2002 Jason Witten (Semifinalist)

## John Unitas Golden Arm Award

Since 1987, awarded annually to the nation's top senior quarterback by the John Unitas Golden Arm Educational Foundation of Louisville, Ky.

**1997** Peyton Manning

#### Lombardi Award

Presented to the Nation's Lineman of the Year by the Rotary Club of Houston. First selection was made in 1970.

**1970** Chip Kell (Finalist)

1983 Reggie White (Finalist)

2001 John Henderson (Semifinalist)

2005 Jesse Mahelona (Semifinalist)

#### Lou Groza Place-Kicker Award

Presented since 1992 to the nation's top collegiate placekicker. Sponsored by the Palm Beach County Sports Authority in conjunction with the Orange Bowl Committee. The award is named after NFL Hall of Famer Lou Groza.

1995 Jeff Hall (Semifinalist)

2000 Alex Walls (Finalist)

2006 James Wilhoit (Semifinalist)

2007 Daniel Lincoln (Semifinalist)

#### Manning Award

Presented since 2004 to the nation's top Division 1A quarterback adjudged by the Sugar Bowl Committee to be the best in the United States. The award is named in honor of Archie Manning and his sons Peyton and Eli, each an All-America selection during their college career.

**2006** Erik Ainge (Semifinalist)

#### **Maxwell Award**

Presented to the nation's top college football player by the Maxwell Football Club of Philadelphia. The award was first given in 1937.

1997 Peyton Manning—Quarterback

#### **National Coach of the Year**

Awarded annually by the American Football Coaches Association, the Football Writers Association of America, Maxwell Football Club and *The Sporting News*.

**1956** Bowden Wyatt (AFCA)

**1998** Phillip Fulmer (AFCA, FWAA, Maxwell, TSN)

## **Outland Trophy**

Awarded to the nation's outstanding interior lineman (Center, Guard, Tackle) as selected by the Football Writers Association of America. The first selection was made in 1946.

**1964** Steve DeLong

2000 John Henderson

2001 John Henderson (Finalist)

## Randy Moss Return Man Award

Presented since 2006 to the nation's top return specialist at the Division I level. The award is voted on by NCAA Sports Information Directors

**2006** Jonathan Hefney (Semifinalist)

#### **Ray Guy Punting Award**

Presented since 2000 by the Greater Augusta Sports Council honoring the nation's most outstanding collegiate punter.

2000 David Leaverton (Semifinalist)

2002 Dustin Colquitt (Finalist)

2003 Dustin Colquitt (Finalist)

2004 Dustin Colquitt (Semifinalist)

#### Ronnie Lott Trophy

Named for Ronnie Lott, a two time All-America for USC and College Football Hall of Fame Inductee, awarded annually to college football's Defensive IMPACT Player of the Year. The award was established in 2004.


**2007** Jonathan Hefney (Semifinalist)

**2009** Eric Berry (Finalist)

#### **Sullivan Award**

Named for James E. Sullivan, the founder of the Amateur Athletic Union, awarded annually to the nation's top amateur athlete. The award is based on qualities of leadership, character, sportsmanship and the ideas of amateurism. The award was established in 1930.

**1998** Peyton Manning (Quarterback)



■ Peyton Manning, shown here accepting the Sullivan Award, won three other National Quarterback Awards in 1997 plus the Draddy Award, the Academic Heisman.



# Regional and Conference Awards

#### Touchdown Club of Atlanta Awards

Originated in 1938 with the selection of the Southeast Player of the Year. Since 1945 a back and lineman have been chosen as co-recipients. Beginning in 1980 both an offensive and defensive lineman and back have been selected.

#### ■ Players

**1940** Bob Suffridge (Guard)

**1956** Johnny Majors (Tailback)

Lee North (Center)

Reggie White (Defensive Tackle)

Bill Mayo (Offensive Guard)

Dale Jones (Linebacker)

Dale Carter (Defensive Back)

Peyton Manning (Quarterback)

1998 Al Wilson (Linebacker)

Deon Grant (Defensive Back)

**2006** Arron Sears (Offensive Tackle)

**2008** Eric Berry (Defensive Back)

2009 Eric Berry (Defensive Back)

#### ■ Coach

1998 Phillip Fulmer

## **Birmingham Monday Morning Quarterback Club Awards**

Originated in 1942 with the selection of the SEC's most outstanding back and lineman.

#### ■ Most Outstanding Lineman

1950 Ted Daffer (Guard)

**1964** Steve DeLong (Guard)

**1967** Bob Johnson (Center)

1970 Chip Kell (Guard)

Willie Gault (Wide Receiver)

Reggie White (Tackle)

**1989** Eric Still (Guard)

1990 Antone Davis (Tackle)

**1996** Joey Kent (Wide Receiver)

1998 Al Wilson (Linebacker)

#### ■ Most Outstanding Back

1951 Hank Lauricella (Tailback)

**1956** Johnny Majors (Tailback)

**1997** Peyton Manning (Quarterback)

2000 Travis Henry (Tailback)

#### **Birmingham Touchdown Club Awards**

Originated in 1976 with selection of the outstanding senior football player in the Southeastern Conference. Expanded to include selection of assistant coach of the

#### ■ Outstanding Senior

**1983** Reggie White (Defensive Tackle)

1990 Tony Thompson (Back)

1991 Andv Kellv (Ouarterback)

**1997** Peyton Manning (Quarterback)

**1998** Al Wilson (Linebacker)

#### ■ Assistant Coach of the Year

**1983** Larry Marmie (Defensive Coordinator)

**1985** Ken Donahue (Defensive Coordinator)

**1987** Walt Harris (Offensive Coordinator)

1993 David Cutcliffe (Offensive Coordinator)

#### **Jacobs Blocking Trophy**

Since 1935 this award has been given annually by the family of Dr. W.P. Jacobs of Clinton, S.C., to the outstanding blocker in the Southeastern Conference based on a poll of the coaches.

1938 Sam Bartholomew (Blocking Back)

1939 Sam Bartholomew (Blocking Back)

Billy Bevis (Blocking Back)

1945 Billy Bevis (Blocking Back)

1951 Jimmy Hahn (Blocking Back)

1952 John Michels (Guard)

1956 Stockton Adkins (Blocking Back)

Stockton Adkins (Blocking Back)

1959 Jim Cartwright (Blocking Back)

Jim Cartwright (Blocking Back)

**1965** Hal Wantland (Wingback)

**1967** Bob Johnson (Center)

1969 Chip Kell (Guard)

1970 Chip Kell (Guard)

**1987** Harry Galbreath (Guard)

1989 Eric Still (Guard)

1990 Antone Davis (Tackle)

2006 Arron Sears (Tackle)

#### **SEC Player of the Year**

Each year since 1933 the coaches of the Southeastern Conference select the most valuable player in a poll. Note: Formerly conducted by The Nashville Banner from 1933 to 1997. Currently the award is presented by the SEC office.

1933 Beattie Feathers (Back)

1938 George Cafego (Back)

Bob Foxx (Back)

1955 Johnny Majors (Back)

1956 Johnny Majors (Back)

Reggie White (Defensive Tackle)

Heath Shuler (Quarterback)

1997 Peyton Manning (Quarterback)

**2008** Eric Berry (Defensive Back)

#### SEC Coach of the Year

The Southeastern Conference Coach of the Year awards have been chosen by three organizations since 1935. The Nashville Banner award was chosen by the league coaches from 1935-97 and is currently presented by the SEC office. United Press International chose a coach of the year from 1960-90. The Associated Press has chosen a league coach of the year since 1946.

1936 Robert R. Neyland (Coaches)

Robert R. Neyland (Coaches)

**1944** John Barnhill (Coaches)

Robert R. Neyland (Coaches)

Robert R. Neyland (AP)

Bowden Wyatt (AP, Coaches)

Doug Dickey (Coaches)

1967 Doug Dickey (AP, UPI & Coaches)

Johnny Majors (AP, UPI & Coaches)

Phillip Fulmer (AP, Coaches)


#### SEC Athlete of the Year

1976-77 Larry Seivers (Football)

1994-95 Todd Helton (Baseball) 1997-98 Peyton Manning (Football)



■ Defensive back Eric Berry won back-to-back Touchdown Club of Atlanta awards as the DB of the Year.



■ Arron Sears was the recipient of the Jacobs Blocking Trophy in 2006, becoming the 18th selection from UT.



■ Quarterback and baseball All-America Todd Helton was the SEC Athlete of the Year in 1994-95.

# Regional Awards AII - SEC

#### **All-Southeastern Conference**

1933-Present first team only


AP 19. <b>Year</b>	33-present; Coaches 1 <b>Name</b>	<b>Pos.</b>	
1 <b>93</b> 3	Beattie Feathers	Back	Award Org.
1933			AP AP
1024	Sheriff Maples Murray Warmath	Center Guard	AP
1934			
1936	Phil Dickens	Back	AP
1938	George Cafego	Back	AP
	Bob Suffridge	Guard	AP
	Bowden Wyatt	End	AP
1939	George Cafego	Back	AP
	Bob Foxx	Back	AP
	Ed Molinski	Guard	AP
	James Rike	Center	AP
	Abe Shires	Tackle	AP
1940	Bob Foxx	Back	AP
	Abe Shires	Tackle	AP
	Bob Suffridge	Guard	AP
1941	Don Edmiston	Tackle	AP
1942	Al Hust	End	AP
1944	Bob Dobelstein	Guard	AP
	Buster Stephens	Back	AP
1945	Bob Dobelstein	Guard	AP
1946	Dick Huffman	Tackle	AP
1948	Norman Meseroll	Tackle	AP
1949	Bud Sherrod	End	AP
1950	Ted Daffer	Guard	AP, UPI
	Hank Lauricella	Back	UPI
	Bud Sherrod	End	AP
1951	Doug Atkins	Tackle	AP
	Ted Daffer	Guard	AP, UPI
	Hank Lauricella	Back	AP, UPI
	John Michels	Guard	AP
	Bill Pearman	Tackle	AP, UPI
	Bert Rechichar	Back	AP
1952	Doug Atkins	End	AP, UPI
1932	Mack Franklin	End	AP AP
	Francis Holohan	Guard	AP
		Back	
	Andy Kozar John Michels	васк Guard	AP, UPI AP, UPI
1953	Bob Fisher	Tackle	UPI
1954	Darris McCord	Tackle	UPI
1734		Back	
1955	Tom Tracy Johnny Majors	Back	AP, UPI AP, UPI
1956		End	AP, UPI
1930	John Gordy	Tackle	AP, UPI
	Johnny Majors	Back	AP, UPI
1957	Bobby Gordon	Back	AP, UPI
1937	Bill Johnson	Guard	AP, UPI
1959	Joe Schaffer	Tackle	AP, UPI
1961	Mike Lucci	Center	AP, OPI
1963			AP, UPI
	Steve DeLong Steve DeLong	Guard Guard	AP, UPI
1964 1965	Frank Emanuel	Linebacker	AP, UPI AP, UPI
כטכו			AP, UPI AP, UPI
1066	Bobby Frazier	End Tight End	
1966	Austin Denney	Tight End	UPI AD
	Bob Johnson	Center	AP
	lalama, Milla		۸D
	Johnny Mills Paul Naumoff	Wide Receiver Linebacker	AP AP, UPI

ı	1967	John Boynton	Tackle	AP, UPI
ı	.,,,	Albert Dorsey	Defensive Back	AP, UPI
		Bob Johnson	Center	AP, UPI
		Charles Rosenfelder	Guard	AP
	1968		Tight End	UPI
	.,,,,	Chip Kell	Center	AP
		Steve Kiner	Linebacker	AP, UPI
		Richard Pickens	Fullback	AP
		Charles Rosenfelder	Guard	AP, UPI
		Jim Weatherford	Defensive Back	UPI
	1969		Tight End	UPI
	1505	Chip Kell	Guard	AP, UPI
		Steve Kiner	Linebacker	AP, UPI
		Jack Reynolds	Linebacker	AP
		Curt Watson	Fullback	AP, UPI
		Frank Yanossy	Def. Tackle	UPI
	1970	Mike Bevans	Center	AP
	1,570	Chip Kell	Guard	AP, UPI
		Bobby Majors	Defensive Back	AP, UPI
		Tim Priest	Defensive Back	UPI
		Jackie Walker	Linebacker	AP, UPI
		Curt Watson	Fullback	AP, UPI
	1971	George Hunt	Placekicker	AP
	.,,,	Ray Nettles	Linebacker	AP
		Bobby Majors	Defensive Back	AP, UPI
		Jackie Walker	Linebacker	UPI
		Curt Watson	Fullback	UPI
	1972	Bill Emendorfer	Guard	AP, UPI
1		Conrad Graham	Defensive Back	AP, UPI
		Jamie Rotella	Linebacker	AP, UPI
ı		Ricky Townsend	Placekicker	AP
ı		John Wagster	Defensive Tackle	AP
ı	1973	Eddie Brown	Defensive Back	AP, UPI
ı		Condredge Holloway	Quarterback	AP, UPI
	1974	Neil Clabo	Punter	AP
		Mickey Marvin	Guard	UPI
		Stanley Morgan	Running Back	UPI
	1975	Mickey Marvin	Guard	UPI
		Mike Mauck	Defensive Back	AP
ı		Ron McCartney	Defensive End	UPI
ı		Larry Seivers	Wide Receiver	AP, UPI
ı		Andy Spiva	Linebacker	AP
	1976	3 1	Punter	AP
		Mickey Marvin	Guard	UPI
		Stanley Morgan	Wide Receiver	UPI
		Larry Seivers	Wide Receiver	AP, UPI
		Andy Spiva	Linebacker	AP, UPI
	1977	Craig Colquitt	Punter	AP
		Robert Shaw	Center	UPI
	1978	Roland James	Defensive Back	AP, UPI
		Robert Shaw	Center	AP
1	1979	Reggie Harper	Tight End	AP
		Roland James	Defensive Back	AP, UPI
		Craig Puki	Linebacker	UPI
		Jimmy Streater	Quarterback	UPI
	1980	Tim Irwin	Tackle	AP, UPI
		Jim Noonan	Middle Guard	AP, UPI
		Lee North	Center	UPI
	1981	Lee North	Center	AP, UPI
	1982	Willie Gault	Wide Receiver	AP, UPI

Placekicker

Fuad Reveiz

# ➤ Three-Time All-SEC



Chip Kell Center/Guard 1968, 69, 70



**Curt Watson** Fullback 1969, 70, 71



**Mickey Marvin** Guard 1974, 75, 76



Jeff Hall Placekicker 1995, 96, 98

1983 Johnnie Jones   Bunning Back   AP, UPI   Guents   Guard   UPI   Gens   Guard   UPI   Gens   Guard   UPI   Gens   Guard   AP, UPI   Goaches   Garlos Reveiz   Claris Reveiz   Cl	1,700	,05,70	1707,70,7	'		, , 5, , 6	.,,,,,,,,	
Glenn Streno Reggie White Defensive Tackle AP, UPI Reggie White Defensive Tackle Bill Mayo Guard AP, UPI, Coaches Bill Mayo Tony Robinson Quarterback AP Coaches Dale Jones Linebacker AP, UPI, Coaches Bruce Wilkerson Tackle Bruce Wilkerson Tackle AP, UPI, Coaches Bruce Wilkerson Tackle UPI Coaches Bruce Wilkerson Tackle AP, UPI, Coaches Bruce Wilkerson Tackle UPI Coaches Mark Hovanic Defensive Back AP, UPI, Coaches Eric Still Guard AP, UPI, Coaches AP, UPI, Coaches Charles McRae Carl Pickens Wide Receiver AP, UPI, Coaches AP, UPI, Coaches AP, UPI, Coaches AP, UPI, Coaches Daryil Hardy Linebacker AP, UPI, Coaches Darwin Walker Defensive Guard AP, Coac	1983				1992	,		,
Reggie White   Defensive Tackle   AP, UPI		,		-	1003			
1984 Johnnie Jones Bill Mayo Guard AP, UPI, Coaches AP, UPI, Coaches Tony Robinson Quarterback AP Coaches Tony Robinson Quarterback AP Coaches Tim McGee Carlos Reveiz Placekicker AP, UPI, Coaches Bruce Wilkerson Tackle AP, UPI, Coaches Bruce Wilkerson Tackle UPI, Coaches Bruce Wilkerson Tackle UPI, Coaches Mark Hovanic Defensive Back AP Defensive Back Coaches Back Carl Pickens Wide Receiver AP Defensive Back Defens					1773			
Bill Mayo Tony Robinson Quarterback AP, UPI, Coaches Tony Robinson Quarterback AP AP, UPI, Coaches Bruce Wilkerson Tackle AP, UPI, Coaches UPI Coaches AP Bruce Wilkerson Tackle AP, UPI, Coaches UPI Coaches AP Bruce Wilkerson Terry Fair Defensive Back AP, Coaches Terry Fair Defensive Back AP, Coaches AP, UPI, Coaches AP, UPI	100/					, ,		
Tony Robinson   Quarterback   AP	1704		,				• • • • • • • • • • • • • • • • • • • •	,
1985 Dale Jones Tim McGee Wide Receiver AP, Coaches Carlos Reveiz Chris White Bruce Wilkerson Tackle Bruce Wilkerson Tackle UPI, Coaches Mark Hovanic Terry McDaniel Defensive Back Keith DeLong Eric Still Guard AP, UPI, Coaches Marion Hobby Eric Still Guard AP, UPI, Coaches AP, UPI, Coaches AP, UPI, Coaches AP, UPI, Coaches Brice Wilkerson Tackle UPI, Coaches AP, UPI, Coaches AP, UPI, Coaches Bruce Wilkerson Tackle UPI, Coaches AP, UPI, Coaches Bruce Wilkerson Tackle UPI, Coaches AP, UPI, Coaches Mark Hovanic Terry McDaniel Defensive Back AP Defensive Back AP Defensive Back AP JUPI, Coaches Eric Still Guard AP, UPI, Coaches Marion Hobby Defensive End AP, UPI, Coaches AP, UPI, Co					1004			,
Tim McGee Wide Receiver AP, UPI, Coaches Carlos Reveiz Placekicker AP, UPI, Coaches Chris White Defensive Back AP, UPI, Coaches Bruce Wilkerson Tackle UPI, Coaches Defensive Tackle UPI Defensive Tackle UPI Defensive Tackle UPI Defensive Back AP UPI, Coaches Eric Still Guard Coaches Interval Defensive Back AP, UPI, Coaches Warion Hobby Defensive End AP, UPI, Coaches Eric Still Guard Coaches Interval Defensive End AP, UPI, Coaches Eric Still Guard AP, UPI, Coaches Interval Defensive End AP, UPI, UPI, UPI, UPI, UPI, UPI, UPI, UP	1005		4					
Carlos Reveiz Chris White Defensive Back AP, UPI, Coaches Bruce Wilkerson Tackle AP, UPI, Coaches Bruce Wilkerson Tackle UPI, Coaches Mark Hovanic Terry McDaniel Defensive Back AP, UPI, Coaches Eric Still Guard Coaches Terry McDaniel Defensive Back AP, UPI, Coaches Eric Still Guard Coaches Terry Fair Joey Kent Wide Receiver AP, Coaches Leonard Little Defensive End AP Terry Fair Defensive Back Coaches Leonard Little Defensive Back AP, UPI, Coaches Trey Fair Defensive Back AP, UPI, Coaches AP, UPI, Coaches Trey Fair Defensive Back AP, UPI, Coaches AP, UPI, Coaches Trey Fair Defensive Back AP, UPI, Coaches Trey Fair Defensive Back AP, UPI, Coaches AP, UPI, Coaches Trey Fair Defensive Back AP, UPI, Coaches AP, UPI, Coaches Trey Fair Defensive Back AP, UPI, Coaches AP, UPI, Coaches Trey Fair Defensive Back AP, UPI, Coaches AP, UPI, Coaches AP, UPI, Coaches Darwin Walker Defensive Back AP, UPI, Coaches AP, UPI, Coaches AP, UPI, Coaches Darwin Walker Defensive Back Coaches Darwin Walker Defensive Back Coaches Defensive Back AP, Coaches Defensive Back AP, Coaches Defensive Back Coaches Defensive Back AP, Coaches Defensiv	1703				1993			
Chris White Bruce Wilkerson Tackle AP, UPI, Coaches Bruce Wilkerson Tackle AP, UPI, Coaches Bruce Wilkerson Tackle Defensive Back AP, UPI, Coaches Bruce Wilkerson Tackle UPI, Coaches Bruce Wilkerson Tackle UPI, Coaches Bruce Wilkerson Tackle UPI, Coaches Mark Hovanic Terry McDaniel Defensive Back AP Defensive Back AP, UPI, Coaches Defensive Back Carl Pickens Darryl Hardy Linebacker Defensive Back Chris Mims Defensive Back Carl Pickens Wide Receiver AP, Coaches AP, Coaches Defensive Back Carl Pickens Wide Receiver AP, Coaches AP, Coaches AP, UPI, Coaches Defensive Back Carl Pickens Wide Receiver AP, Coaches AP, UPI, Coaches Defensive Back AP, UPI, Coaches Defensive Back AP, Coa								,
Bruce Wilkerson   Tackle   AP, UPI, Coaches   Bruce Wilkerson   Tackle   UPI, Coaches   Bruce Wilkerson   Tackle   UPI, Coaches   UPI, Coaches   Jeff Smith   Center   Coaches   Jeff Smith   Jeff Smit						,		
1986   Dale Jones   Linebacker   UPI, Coaches   Bruce Wilkerson   Tackle   UPI, Coaches   UPI, Coaches   Jeff Smith   Center   Coaches   Jeff Hall   Placekicker   AP, Coaches   Jeff Smith   Center   Coaches   Jeff Smith   Center   Coaches   Jeff Smith   J						,		,
Bruce Wilkerson Tackle UPI, Coaches 1987 Harry Galbreath Guard AP, UPI, Coaches	1006					,	• • • • • • • • • • • • • • • • • • • •	
1987 Harry Galbreath Mark Hovanic Defensive Tackle Terry McDaniel Defensive Back AP   UPI, Coaches Eric Still Guard Coaches Eric Still Guard Coaches Marion Hobby Defensive End AP, UPI, Coaches Eric Still Guard AP, UPI, Coaches Daele Carter Defensive Back AP, UPI, Coaches Carl Pickens Wide Receiver AP, UPI, Coaches Tony Thompson Running Back AP, UPI, Coaches Darryl Hardy Linebacker Coaches Darryl Hardy Linebacker Coaches Chris Mims Defensive Back Carl Pickens Wide Receiver AP, Coaches Chris Mims Defensive End AP Coaches Carl Pickens Wide Receiver AP, Coaches Darryl Hardy Linebacker Coaches Chris Mims Defensive Back Carl Pickens Wide Receiver AP, Coaches Darryl Hardy Linebacker Coaches Chris Mims Defensive Back Carl Pickens Wide Receiver AP, Coaches Darryl Hardy Linebacker Coaches Chris Mims Defensive End AP Coaches Darryl Hardy Linebacker AP, Coaches Darryl Hardy Linebacker Coaches Carl Pickens Wide Receiver AP, Coaches Darryl Hardy Linebacker AP, Coaches	1986							
Mark Hovanic Terry McDanielDefensive Tackle Defensive BackUPI Defensive BackJeff Hall Joey Kent Leonard LittlePlacekicker Wide ReceiverCoaches AP, Coaches Leonard LittleCoaches Leonard LittleCoaches Defensive EndAP, Coaches AP, Coaches1989 Marion Hobby Eric Still Chuck Webb Aphania Antone Davis Charles McRae Carl Pickens Joey Chapman Antone Davis Charles McRae Carl Pickens Darryl Hardy Jeremy Lincoln Chris Mims Chris Mims Carl PickensAP, DPI, Coaches AP, Coaches Darnyl Hardy Jeremy Lincoln Chris Mims AP Carl Pickens Defensive Back AP, Coaches AP, Coaches AP, Coaches AP, Coaches AP, Coaches AP, Coaches AP, Coaches AP, Coaches Darnyl Hardy Jeremy Lincoln Chris Mims AP Carl Pickens Defensive Back AP, Coaches AP, Coaches Coaches AP, Coaches AP, Coaches Defensive Back AP, Coaches Defensive Back AP, Coaches Deon Grant AP, Coaches Defensive Back AP, Coaches Deon Grant Defensive Back AP, Coaches AP, Coaches Deon Grant Defensive Back AP, Coaches AP, Coaches AP, Coaches AP, Coaches Deon Grant Defensive Back AP, Coaches AP, Coaches AP, Coaches AP, Coaches AP, Coaches Deon Grant Defensive Back AP, Coaches AP, Coaches AP, Coaches AP, Coaches AP, Coaches AP, Coaches AP, Coaches AP, Coaches AP, Coaches<	1007				1006			
Terry McDaniel   Defensive Back   AP	1987	,			1996			
1988 Keith DeLong   Linebacker   AP, UPI, Coaches   Eric Still   Guard   Coaches     1989   Antone Davis   Guard   Coaches   UPI, Coaches   Kent Elmore   Punter   UPI, Coaches   Eric Still   Guard   AP, UPI, Coaches   AP, UPI, UPI, UPI, UPI, UPI, UPI, UPI, UP								
Price Still   Guard   Coaches	1000					,		,
Terry Fair   Defensive Back   Coaches   Leonard Little   Defensive Back   AP, Coaches   Marion Hobby   Defensive End   AP, UPI, Coaches   Eric Still   Guard   AP, UPI, Coaches   Chuck Webb   Running Back   AP, Coaches   AP, UPI, UPI, UPI, UPI, UPI, UPI, UPI, UP	1988				1007			
Kent Elmore Marion HobbyPunter Defensive End Guard Chuck WebbUPI, Coaches AP, UPI, Coaches AP, UPI, Coaches AP, CoachesLeonard Little Peyton Manning Marcus Nash Trey Teague Al WilsonDefensive End AP, CoachesAP AP, Coaches1990Dale Carter Joey Chapman Antone Davis Charles McRae Carl Pickens Dale CarterDefensive Back TackleAP, UPI, Coaches AP, UPI, Coaches AP, UPI, Coaches AP, UPI, Coaches AP, UPI, Coaches AP, UPI, Coaches Tony ThompsonAP, UPI, Coaches AP, UPI, Coaches AP, UPI, Coaches AP, UPI, CoachesTinebacker AP, UPI, Coaches AP, UPI, Coaches AP, UPI, CoachesDefensive Tackle AP Defensive Tackle AP Defensive Tackle AP CoachesAP, Coaches1991Dale Carter Tony ThompsonDefensive Back Darryl Hardy Jeremy Lincoln Defensive Back Chris Mims Chris MimsDefensive Back Defensive End AP, CoachesCoaches Deon GrantDefensive Back Defensive Back Defensive Back AP, CoachesChris Mims Tom Myslinski Carl PickensGuard AP, CoachesAP, Coaches AP, CoachesDeon Grant Tee Martin Raynoch ThompsonDefensive AP, Coaches AP, Coaches	1000				1997			
Marion Hobby Eric Still Guard AP, UPI, Coaches Eric Still Guard AP, UPI, Coaches Chuck Webb Running Back AP, Coaches  1990 Dale Carter Defensive Back AP, UPI, Coaches Joey Chapman Punter UPI Antone Davis Tackle AP, UPI, Coaches Charles McRae Tackle Coaches Tony Thompson Running Back AP, UPI, Coaches Tony Thompson Running Back AP, UPI, Coaches Darryl Hardy Linebacker Coaches Darryl Hardy Linebacker Coaches Chris Mims Defensive Back Chris Mims Defensive End AP AP, Coaches Carl Pickens Wide Receiver AP, Coaches AP, Coaches Darwin Walker Defensive Guard AP, Coaches Darwin Goodrich Defensive Back Coaches Dwayne Goodrich Defensive Back Coaches Deon Grant Defensive Back AP, Coaches Tee Martin Quarterback AP, Coaches Raynoch Thompson Linebacker AP, Coaches Deon Grant Defensive Back AP, Coaches Tee Martin Quarterback AP, Coaches Raynoch Thompson Linebacker AP, Coaches AP, Coaches Deon Grant Defensive Back AP, Coaches AP, Coaches Carl Pickens Wide Receiver AP, Coaches AP, Coaches AP, Coaches AP, Coaches Carl Pickens Wide Receiver AP, Coaches AP, Coac	1989					,		
Eric Still Guard AP, UPI, Coaches Chuck Webb Running Back AP, Coaches 1990 Dale Carter Defensive Back Joey Chapman Punter Antone Davis Tackle AP, UPI, Coaches Charles McRae Tackle Coaches Carl Pickens Wide Receiver AP, UPI, Coaches Tony Thompson Running Back AP, UPI, Coaches Darryl Hardy Linebacker Coaches Chris Mims Defensive Back Coaches Carl Pickens Wide Receiver AP, Coaches Darryl Hardy Linebacker Coaches Chris Mims Defensive Back Coaches Carl Pickens Wide Receiver AP, Coaches Darryl Hardy Linebacker Coaches Chris Mims Defensive Back Coaches Carl Pickens Wide Receiver AP, Coaches Darryl Hardy Linebacker Coaches Chris Mims Defensive Back Coaches Chris Mims Defensive End AP Trey Teague Center AP AP, UPI, Coaches Raynoch Thompson Linebacker AP, Coaches Darwin Walker Defensive Guard AP, Coaches Shaun Ellis Defensive Back Coaches Dwayne Goodrich Defensive Back AP, Coaches Tee Martin Quarterback AP, Coaches Tee Martin Quarterback AP, Coaches Raynoch Thompson Linebacker AP, Coaches Tee Martin Quarterback AP, Coaches AP, Coaches Raynoch Thompson Linebacker AP, Coaches Deon Grant Defensive Back AP, Coaches Tee Martin Quarterback AP, Coaches AP, Coaches AP, Coaches Trey Teague Al Wilson Linebacker Coaches AP, Coaches AP, Coaches AP, Coaches AP, Coaches AP, Coaches AP, Coaches Trey Teague AI Wilson Linebacker AP, Coaches AP, Coaches AP, Coaches AP, Coaches AP, Coaches AP, Coaches Darvin Walker Defensive Guard AP, Coaches Defensive Back AP, Coaches Defensive Back AP, Coaches Deon Grant Defensive AP, Coaches AP, Coaches Trey Teague AI Wilson Linebacker AP AP, Coaches				'				
Chuck WebbRunning BackAP, Coaches1990Dale CarterDefensive BackAP, UPI, CoachesJoey ChapmanPunterUPIAntone DavisTackleAP, UPI, CoachesCharles McRaeTackleCoachesCarl PickensWide ReceiverAP, UPI, CoachesTony ThompsonRunning BackAP, UPI, CoachesDale CarterDefensive BackAP, UPI, CoachesDaryl HardyLinebackerAP, CoachesJeremy LincolnDefensive BackCoachesChris MimsDefensive EndAPTom MyslinskiGuardAP, CoachesCarl PickensWide ReceiverAP, Coaches		•				,		,
1990     Dale Carter Joey Chapman Antone Davis     Defensive Back Tackle     AP, UPI, Coaches UPI     AP, UPI, Coaches Coaches     AP, UPI, Coaches Raynoch Thompson Darwin Walker     AP, Coaches Defensive Tackle AP, Coaches       Carl Pickens Tony Thompson     Running Back Running Back AP, UPI, Coaches     AP, UPI, Coaches AP, UPI, Coaches     AP, UPI, Coaches AP, UPI, Coaches     AP, UPI, Coaches AI Wilson     Linebacker Defensive Tackle AP     AP, Coaches       1991     Dale Carter Darle Side     Defensive Back AP, Coaches     AP, Coaches Coaches     Toaches Shaun Ellis Devayne Goodrich     AP, Coaches Devayne Goodrich     Defensive Back AP, Coaches     AP, Coaches Deon Grant     AP, Coaches AP, Coaches       Tom Myslinski Carl Pickens     Guard AP, Coaches     AP, Coaches AP, Coaches     Tee Martin Raynoch Thompson     Quarterback AP, Coaches     AP, Coaches								
Joey Chapman Punter UPI Antone Davis Tackle AP, UPI, Coaches Charles McRae Carl Pickens Wide Receiver AP, UPI, Coaches Tony Thompson Running Back AP, UPI, Coaches Darryl Hardy Linebacker Coaches Jeremy Lincoln Defensive Back Chris Mims Defensive End AP Tom Myslinski Guard AP, Coaches Carl Pickens Wide Receiver AP, UPI, Coaches Darwin Walker Defensive Tackle AP Darwin Walker Defensive Tackle AP Darwin Walker Defensive Tackle AP Darwin Walker Defensive Guard AP, Coaches Shaun Ellis Defensive End AP, Coaches Dwayne Goodrich Defensive Back Coaches Deon Grant Defensive Back AP, Coaches Tee Martin Quarterback AP, Coaches Raynoch Thompson Linebacker AP, Coaches Deon Grant Defensive Back AP, Coaches Tee Martin Quarterback AP, Coaches Raynoch Thompson Linebacker AP, Coaches Linebacker AP, Coaches Dwayne Goodrich Defensive Back AP, Coaches Deon Grant Defensive Back AP, Coaches Linebacker AP, Coaches Deon Grant Defensive Back AP, Coaches Linebacker AP, Coaches L						, ,		
Antone Davis Tackle AP, UPI, Coaches Charles McRae Tackle Coaches Carl Pickens Wide Receiver AP, UPI, Coaches Tony Thompson Running Back AP, UPI, Coaches Darryl Hardy Linebacker Coaches Jeremy Lincoln Defensive Back Chris Mims Defensive End AP Tom Myslinski Guard AP, Coaches Carl Pickens Wide Receiver AP, Coaches Tony Thompson Running Back AP, UPI, Coaches AP, Coa	1990							
Charles McRae Carl Pickens Tony Thompson Running Back AP, UPI, Coaches Tony Thompson Dafensive Back Jeremy Lincoln Chris Mims Tom Myslinski Carl Pickens Wide Receiver AP, Coaches AP, UPI, Coaches AP, Coaches Darwin Walker AP, Coaches AP, Coaches AP, Coaches Defensive Guard AP, Coaches Defensive Back AP, Coaches AP, Coaches Defensive Back AP, Coaches Defensive Tackle AP, Coaches AP, Coaches Defensive Guard AP, Coaches Defensive Back AP, Coaches		, ,			1998	,		
Carl Pickens Tony ThompsonWide Receiver Running BackAP, UPI, Coaches AP, UPI, CoachesDarwin WalkerDefensive Tackle AI WilsonAPAP1991Dale CarterDefensive Back Darryl HardyAP, Coaches1999Cosey ColemanOffensive Guard Shaun EllisAP, CoachesJeremy Lincoln Chris MimsDefensive Back Defensive EndCoachesDwayne Goodrich Defensive Back Deon GrantDefensive Back Defensive Back Defensive BackCoachesTom Myslinski Carl PickensGuard Wide ReceiverAP, CoachesTee Martin Raynoch ThompsonQuarterback LinebackerAP, Coaches								,
Tony Thompson Running Back AP, UPI, Coaches  1991 Dale Carter Defensive Back AP, Coaches Darryl Hardy Linebacker Coaches Jeremy Lincoln Defensive Back Coaches Chris Mims Defensive End AP Tom Myslinski Guard AP, Coaches Carl Pickens Wide Receiver AP, Coaches  AP, Coaches AI Wilson Linebacker AP, Coaches Shaun Ellis Defensive End AP, Coaches Dwayne Goodrich Defensive Back Coaches Deon Grant Defensive Back AP, Coaches Tee Martin Quarterback AP, Coaches Raynoch Thompson Linebacker AP, Coaches						,		,
1991 Dale Carter     Defensive Back Linebacker     AP, Coaches       Darryl Hardy     Linebacker     Coaches       Jeremy Lincoln     Defensive Back Coaches     Defensive Back Coaches       Chris Mims     Defensive End AP, Coaches       Tom Myslinski Carl Pickens     Guard AP, Coaches       AP, Coaches     Deon Grant Defensive Back Defensive Back AP, Coaches       Tee Martin Quarterback AP, Coaches       Raynoch Thompson Linebacker     AP, Coaches								
Darryl Hardy Linebacker Coaches Shaun Ellis Defensive End AP, Coaches Jeremy Lincoln Defensive Back Coaches Dwayne Goodrich Defensive Back Coaches Chris Mims Defensive End AP Deon Grant Defensive Back AP, Coaches Tom Myslinski Guard AP, Coaches Tee Martin Quarterback AP, Coaches Carl Pickens Wide Receiver AP, Coaches Raynoch Thompson Linebacker AP, Coaches								,
Jeremy Lincoln Defensive Back Coaches Chris Mims Defensive End AP Tom Myslinski Guard AP, Coaches Carl Pickens Wide Receiver AP, Coaches Dwayne Goodrich Defensive Back Coaches Deon Grant Defensive Back AP, Coaches Tee Martin Quarterback AP, Coaches Raynoch Thompson Linebacker AP, Coaches	1991				1999	,		,
Chris Mims Defensive End AP Deon Grant Defensive Back AP, Coaches Tom Myslinski Guard AP, Coaches Tee Martin Quarterback AP, Coaches Carl Pickens Wide Receiver AP, Coaches Raynoch Thompson Linebacker AP, Coaches		Darryl Hardy				Shaun Ellis		,
Tom Myslinski Guard AP, Coaches Tee Martin Quarterback AP, Coaches Carl Pickens Wide Receiver AP, Coaches Raynoch Thompson Linebacker AP, Coaches		Jeremy Lincoln	Defensive Back	Coaches		Dwayne Goodrich	Defensive Back	Coaches
Carl Pickens Wide Receiver AP, Coaches Raynoch Thompson Linebacker AP, Coaches		Chris Mims	Defensive End	AP		Deon Grant	Defensive Back	AP, Coaches
,		Tom Myslinski	Guard	AP, Coaches		Tee Martin	Quarterback	AP, Coaches
Chuck Smith Defensive End AP Darwin Walker Defensive Tackle AP, Coaches		Carl Pickens	Wide Receiver	AP, Coaches		Raynoch Thompson	Linebacker	AP, Coaches
		Chuck Smith	Defensive End	AP	ı	Darwin Walker	Defensive Tackle	AP, Coaches



#### All-Southeastern Conference

Continued Year Name Pos. Award Org. 2000 John Henderson Defensive Tackle AP, Coaches Tailback AP, Coaches Travis Henry Will Overstreet Defensive End Placekicker AP, Coaches Alex Walls Eric Westmoreland Linebacker Coaches 2001 John Henderson Defensive Tackle AP, Coaches Defensive Back Coaches Andre Lott Will Overstreet Defensive End Coaches AP, Coaches Travis Stephens Tailback Fred Weary Offensive Guard AP, Coaches 2002 Rashad Baker Defensive Back Coaches Defensive Back Julian Battle Coaches Will Ofenheusle Offensive Tackle AP Jason Witten Tight End AP, Coaches 2003 Dustin Colquitt Punter AP, Coaches Scott Wells Center Coaches 2004 Jason Allen Defensive Back Coaches Kevin Burnett Linebacker AP, Coaches Jesse Mahelona Defensive Tackle Michael Munoz Offensive Lineman AP 2005 Arron Sears Offensive Tackle AP, Coaches 2006 Britton Colquitt Punter AP. Coaches Turk McBride Defensive Tackle AP AP, Coaches Wide Receiver Robert Meachem Offensive Tackle Arron Sears AP, Coaches James Wilhoit Placekicker AP, Coaches 2007 Jonathan Hefney Defensive Back Coaches Linebacker AP, Coaches Jerod Mayo Anthony Partker Offensive Guard AP, Coaches 2008 Robert Ayers Coaches Defensive End Eric Berry Defensive Back AP, Coaches

#### All-Southeastern Conference Freshman

Defensive Back


Defensive Tackle AP

AP, Coaches

1986-Present first team only Knoxville News Sentinel 1986-2004; Coaches 1999-Present; Sporting News 2005-Present

Miloxville News Sentiner 1900 2004, Couches 1999 Tresent,						
Sporti	Sporting News 2005-Present					
Year Name		Pos.	Award Org.			
1986	Terrence Cleveland	Wide Receiver				
	Milton Gordon	Linebacker				
	Thomas Woods	Return Specialist				
1987	Kelly Days	Defensive Back				
	Alvin Harper	Wide Receiver				
	Charles McRae	Defensive Line				
	Robbin Perry	Offensive Line				
1988	Shazzon Bradley	Defensive Line				
	Earnest Fields	Linebacker				
	John Fisher	Offensive Line				
	Chip McCallum	Placekicker				
1989	Carl Pickens	Defensive Back				
	Chuck Webb	Running Back				
1990	Joey Chapman	Punter				
1991	John Becksvoort	Placekicker				
	James Stewart	Running Back				
	Aaron Hayden	Running Back				

# SEC Freshman of the Year



**Peyton Manning** Quarterback SEC 1994 Freshman of the Year



**Jamal Lewis**Running Back
SEC 1997 Freshman of the Year

1992	Jeff Smith	Offensive Line	
	Bubba Miller	Offensive Line	
	Jason Parker	Defensive Back	
	Shawn Summers	Return Specialist	
1993	Raymond Austin	Defensive Back	
	Leland Taylor	Defensive Line	
1994	Terry Fair	Defensive Back	
	Peyton Manning	Quarterback	
	Robert Poole	Offensive Line	
1995	Ron Green	Defensive Line	
	Jeff Hall	Placekicker	
1996	Billy Ratliff	Defensive Tackle	
	Spencer Riley	Offensive Guard	
1997	Cosey Coleman	Offensive Tackle	
	Jamal Lewis	Running Back	
1999	Albert Haynesworth	Def. Tackle	Coaches, KNS
	Leonard Scott	K.ick Returner	KNS
2000	Rashad Baker	Defensive Back	Coaches, KNS
	Casey Clausen	Quarterback	KNS
	Michael Munoz	Offensive Tackle	Coaches, KNS
	Scott Wells	Center	Coaches
2001	Dustin Colquitt	Punter	Coaches, KNS
	Kelley Washington	Wide Receiver	Coaches, KNS
2002	Parys Haralson	Defensive End	KNS
2003	Corey Campbell	Defensive Back	Coaches, KNS
	Arron Sears	Offensive Tackle	Coaches, KNS
	Antwan Stewart	Defensive Back	KNS

	Jayson Swain	Wide Reciever	KNS
	James Wilhoit	Place Kicker	Coaches, KNS
2004	Erik Ainge	Quarterback	Coaches, KNS
	Roshaun Fellows	Defensive Back	Coaches, KNS
	Jonathan Hefney	Defensive Back	Coaches, KNS
2005	Arian Foster	Running Back	Coaches
	Ramon Foster	Offensive Guard	Coaches
	Demetrice Morley	Defensive Back	SN
2006	LaMarcus Coker	Running Back	Coaches, SN
	Rico McCoy	Linebacker	Coaches
	Josh McNeil	Offensive Line	Coaches, SN
2007	Eric Berry	Defensive Back	Coaches, SN
	Daniel Lincoln	Placekicker	Coaches, SN
	Denarius Moore	Wide Reciever	Coaches
2008	Daryl Vereen	Linebacker	Coaches
2009	Aaron Douglas	Offensive Tackle	Coaches, SN
	Herman Lathers	Linebacker	Coaches, SN

**Bold** indicates SEC Freshman of the Year selection

# **All-Southern Honors**

■ Conference awards given from 1900-1932. Tennessee was one of the founding members of the Southeastern Conference in 1932. From 1921-1932, the Vols were a member of the Southern Conference.

		_
Year	Name	Pos.
1900	Bill Newman	Back
1902	Nash Buckingham	Back
	Joey Beane	End
1907	Walker Leach	Back
	N.W. Dougherty	Guard
	Roscoe Word	Tackle
1908	Walker Leach	Back
	N.W. Dougherty	Guard
1913	Mush Kerr	Guard
1914	Alonzo Carroll	End
	Farmer Kelly	Tackle
	Mush Kerr	Guard
	Russ Lindsay	Back
1915	Graham Vowell	End
1916	Graham Vowell	End
	Morris Vowell	Tackle
	W. O. Lowe	Guard
	Lloyd Wolfe	End
1919	W.O. Lowe	Tackle
1920	Buck Hatcher	Tackle
1921	Graham Vowell	End
	Roe Campbell	Back
1922	Tarzan Holt	End
	Roe Campbell	Back
	Roy Striegel	Guard
	Rufe Clayton	Back
1924	Roe Campbell	Back
1925	J.G. Lowe	End
1926	John Barnhill	Guard
1927	John Barnhill	Guard
	Dick Dodson	Back
	Dave McArthur	Tackle
1928	Gene McEver	Back
1929	Gene McEver	Back
	Bobby Dodd	Back
	Paul Hug	End
	Fritz Brandt	End
1930	Bobby Dodd	Back
	Harry Thayer	Guard
	Buddy Hackman	Back
1931	Herman Hickman	Guard
	Ray Saunders	Tackle
	Gene McEver	Back
1932	Beattie Feathers	Back
	Van Rayburn	End
	•	

2009 Eric Berry

Dan Williams

# **↓ AII-SEC/Academic Honors**

#### ESPN the Magazine Academic All-Americas®

College Sports Information Directors of America (CoSIDA) selects the Academic All-America® teams. To be nominated, the student-athlete must be a starter or important reserve with at least a 3.20 cumulative grade point average (on a 4.0 scale) for his career. No athlete is eligible until he has reached sophomore athletic and academic standing at his current institution.

CoSIDA chooses All-District and both first and second team All-America teams. Selections below are first team unless otherwise noted.

- 1956 Charles Rader, Tackle, Chemistry, A-
- 1957 Bill Johnson, Guard, Bus. Admin., B+
- 1965 Mack Gentry, Tackle, Bus. Admin., B+
- 1967 Bob Johnson, Center, Ind. Engr., B+
- 1970 Tim Priest, Defensive Back, Pre. Law, B+
- 1980 Tim Irwin, Tackle, Pre. Law, B+
- 1982 Mike Terry, Defensive End, Bus. Admin., A+
- 1989 Eric Still, Offensive Guard, Transportation, B+, All-America (2nd); All-District IV
- 1996 Jeff Hall, Place Kicker, Marketing, 3.31, All-District IV Peyton Manning, Quarterback, Speech Communication, 3.51, All-America (2nd); All-District IV
- **1997** Peyton Manning, Quarterback, Sports Mgmt., 3.50 GPA All-America; All-District IV
- 2000 David Leaverton, Punter, Marketing, 3.53, All-District IV
- **2001** Will Bartholomew, Fullback, Finance, 3.53, All-District IV
  - Will Overstreet, Defensive End, Finance, 3.46, All-America (2nd); All-District IV
- 2002 Michael Munoz, Offensive Tackle, Political Science, 3.61, All-District IV (2nd)
- 2005 Rob Smith, Offensive Guard, Sociology, Criminal Justice, 3.44 All-District IV (2nd)
- 2006 Erik Ainge, Quarterback, Political Science, 3.43 All-District IV (2nd) James Wilhoit, Placekicker, Sport Studies (M.S.), 3.80 All-District IV, All-America (2nd)
- 2007 Daniel Lincoln, Placekicker, Business Admin., 3.49 All-District IV Austin Rogers, Wide Reciever, Finance, 3.28 All-District IV
- **2009** Daniel Lincoln, Placekicker, Enterprise Management, 3.31 All-District (2nd)
  - Cody Sullins, Center, Communication Studies, 4.00 All-District (2nd)

#### McWhorter Scholar-Athletes of the Year

Each year the SEC, in conjunction with the Alltel Corporation, provides the league's male and female H. Boyd McWhorter Scholar-Athlete Award winners with a \$10,000 post-graduate scholarhip. The award recipients are chosen by a committee of Faculty Athletics Representatives from the 12 SEC institutions. The award is named for former SEC Commissioner H. Boyd McWhorter.

- **1985-86** John Young (Football)
- 1992-93 Lang Wiseman (Basketball)
- **2008-09** Christine Magnuson (Swimming)
- 2009-10 Pheobe Wright (Track & Field)

## The All-Time Academic



■ Bob Johnson was named to the Academic All-America® All-Time Team announced July 1, 1997, at the College Sports Information Directors of America (CoSIDA) convention in New Orleans by NBC sportscaster Dick Enberg.

Johnson, a two-time All-America center for the Vols (1966-67), was also named Academic All-America in 1967. He was inducted into the College Football Hall of Fame in 1989 and was captain of the Vols' 1967 SEC Championship team.

#### NASDAO Scholar-Athlete Award

The Nasdaq presents the nation's top scholar-athlete \$5,000 in scholarship money for the school's general scholarship fund.

**1997** Peyton Manning, Quarterback, Speech Communication

#### NACDA Preseason Games Post-Graduate Scholar-Athlete Award

The National Association of College Directors of Athletics began its post-graduate awards program in 1989-90. The award consists of a \$5,000 scholarship for post-graduate studies at the institution of the honoree's choice. Funding for the awards program is through the NACDA Foundation.

**1990** Charles McRae (Football)

**1998** Peyton Manning (Football)

## The NCAA Top VIII Scholar Athlete Awards

The NCAA Today's Top VIII, selected by the NCAA Honors Committee, recognizes distinguished student-athletes from the preceding calendar year for athletics, academic achievement, character and leadership.

1997 Peyton Manning, Quarterback, Speech Communication

# **Woody Hayes National Scholar Athlete**

The Woody Hayes National Scholar Athlete Awards are presented by the University and Northwest Sertoma Club of Columbus, Ohio. Six winners are selected each year, two men and women from each of the three divisions of the NCAA.

2005 Michael Munoz, Offensive Tackle

#### American Honda Scholar-Athlete Program

The Honda Scholar-Athlete program recognizes nine NCAA Division I college football players for their outstanding performance on the field and in the classroom. American Honda donates \$3,000 to the general scholarship fund of each player's school on their behalf. Also, Honda names a Scholar-Athlete of the Year and a \$10,000 donation is made to the university's general scholarship fund.

**1996** Peyton Manning, Quarterback

**1997** Peyton Manning, Quarterback

(National Scholar-Athlete of the Year)

#### **NCAA Post-Graduate Scholarship Awards**

The NCAA annually awards 174 post-graduate scholarships to student-athletes who excel academically and athletically and who are in their last year of intercollegiate athletic competition. In addition to the 35 football honorees, the NCAA awards grants to 32 basketball players (16 each for men and women) and 107 student-athletes participating in sports other than football and basketball in which the NCAA conducts championships.

**1971** Football—Don Dembo, Guard, Pre-Medicine

1971 Football—Tim Priest, Defensive Back, Pre-Medicine

1973 Baseball—Bobby Tucker, Outfielder, Business Administration

1977 Football—Mike Mauck, Defensive Back, Pre-Dental

**1980** Football—Tim Irwin, Tackle, Pre-Law

1983 Track—Steve Poe, Decathlon, Liberal Arts

1988 Swimming—Mark Jechura, Freestyle, Aerospace Engineering

1993 Basketball—Lang Wiseman, Guard, Finance

1997 Football—Peyton Manning, Quarterback, Speech Communication


1999 Swimming—Adam Engle, Freestyle, Electrical Engineering

**2001** Swimming—Zane DeWitz, Butterfly, Psychology

2001 Track—Joe Dickson, Steeplechase, Psychology

2003 Swimming—Greg Simpson, Freestyle, Marketing

**2006** Swimming—Tyler Gustafson, Freestyle, Logistics and Transportation



■ Former Vol Tim Irwin was elected Judge of the Juvenile Court for Knox County in 2006. He was an NCAA Post-Graduate Scholarship Award winner in 1980.



#### The National Football Foundation Scholar Athlete

The National Football Foundation recognizes student-athletes each year by its awards committee to receive a post-graduate fellowship from the Foundation. Each scholar-athlete chosen will receive an \$18,000 base scholarship for post-graduate study. The top scholar-athlete will receive the prestigious Draddy Award.

**1959** Neyle Sollee, Fullback, Engineering

**1967** Bob Johnson, Center, Engineering

1970 Don Denbo, Guard, Pre-Medicine

1976 Mike Mauck, Defensive Back, Pre-Dental

1997 Peyton Manning, Quarterback, Speech Comm. (Draddy Award)

2004 Michael Munoz, Offensive Tackle, Public Admin. (Draddy Award)

#### William V. Campbell Scholar-Athlete Award

Since 1995, the National Football Foundation and Hall of Fame honors student athletes weekly with \$10,000 donated in their names to the university's general scholarship fund. From the weekly winners the NFF chooses four finalists as top scholar athletes and each will receive an additional \$25,000. One of the finalists will be presented the William V. Campbell award as the nation's top scholar athlete as chosen by the NFF Awards Committee. The NFF presents a \$100,000 endowment to the general scholarship fund of the Campbell winner's school.

**1995** Scott Galyon, Linebacker, Marketing/Education

1997 Peyton Manning, Quarterback, Speech Comm. (Draddy Award)

**1999** Benson Scott, Holder, College Scholars

2004 Michael Munoz, Offensive Tackle, Public Admin. (Draddy Award)



■ Michael Munoz is shown receiving the 2004 Vincent dePaul Draddy Trophy presented to the top scholarship athlete by the National Football Foundation and Hall of Fame. Munoz was the sixth Vol to earn a NFF scholarship and joins Peyton Manning as the only Draddy winners.

#### **AFCA Academic Achievement Awards**

The American Football Coaches Association Awards have been presented annually by the Touchdown Club of Memphis to schools with a graduation rate of over 70 percent of its football team. The College Football Association presented the award from 1981-97.

 1989
 Tennessee
 1998
 Tennessee

 1991
 Tennessee
 1999
 Tennessee

1993 Tennessee

#### **AFCA Good Works Team**

The American Football Coaches Association Good Works Teams honors those who show exceptional dedication to community service and to the betterment of communities in which they live. The College Football Association presented the awards from 1992-96.

1995	Bubba Miller, C/G	2000	David Leaverton,
1996	Peyton Manning, QB	2003	Kevin Burnett, LB
1997	Peyton Manning, QB	2006	James Wilhoit, PK
1998	Jeff Hall, PK	2007	Jerod Mayo, LB

#### **Herman Hickman Scholarship**

Brent Watson—Football

Established by UT alumni and friends in 1958 following the death of Herman Hickman, Tennessee All-America and Hall of Fame member. Hickman, who played at Tennessee from 1929-31, served as assistant coach at Wake Forest, NC State and Army before becoming head coach at Yale. This graduate scholarship is awarded to varsity athletes in the field of their choice. The recipient currently receives a minimum of \$1,000 per semester.

1002.04	Warna Calanana Faathall	1001.00	Chialianhadan Fastball
1963-64	Wayne Coleman—Football Norbert Ackermann—Football	1981-82	Chip Linebarier—Football
1965-66		1982-83	Chip Linebarier—Football
1966-67	Norbert Ackermann—Football	1983-84	Mike Adler—Baseball
	John Burpo—Baseball	1984-85	Bob Weldon—Swimming
1967-68	Roger Neiswender—Track	1986-87	David Moon—Football
1968-69	Lee Ruch—Tennis	1989-90	Adam Epstein—Football
1969-70	)	1990-91	Adam Epstein—Football
1970-71	Vic Dingus—Football	1992-93	Eric Riffer—Football
	Jeff Gabel—Track	1993-94	Eric Riffer—Football
1971-72	Jeff Gabel—Track		Tony Thompson—Football
	Steve Wold—Football	1994-95	Scott Fontis—Swimming
	Don McLeary—Football	1995-96	Scott Fontis—Swimming
1972-73	David Wamer—Track	1996-97	Scott Fontis—Swimming
1973-74	Tim Priest—Football	1997-98	Ricky Busquets—Swimming
	Phillip Fulmer—Football	1998-99	Tony Cosey—Track
1974-75	Robert Van Malder—Tennis	2001-02	Russell Johnson—Track
	Rick Bowers—Track	2002-03	John Finlayson—Football
1975-76	Hal Bibee—Baseball		Gabi Chereches—Swimming
	David Allen—Football	2003-04	Gabi Chereches—Swimming
1976-77	David Allen—Football	2005-06	Will Overstreet—Football
	Bill Emendorfer—Football	2006-07	Will Curtiss—Baseball
1977-78	David Allen—Football	2007-08	Jake Finlayson—Football
	Bill Emendorfer—Football		Chris Robinson—Golf
1979-80	Walter Vredeveld—Swimming	2008-09	C.J. Fayton—Football
	Scott Genther—Track	2009-10	Jarod Parrish—Football
	Chip Linebarier—Football		
1980-81	Chip Linebarier—Football		
10000	Criip Eiricbarici —i Ootbali		



■ Marianela D'Aprile, an honors graduate from Westview High School in Martin, Tenn., was named 2010 recipient of the Peyton Manning Scholarship. She was the 10th in-state winner in the program's 13 years.

#### **Peyton Manning Scholarship**

The University of Tennessee honors former Vol quarterback Peyton Manning each year by presenting a scholarship to a first-year student who will participate in UT's Honors program. The scholarship is funded from gifts to the University garnered from Manning's academic awards, the UT Athletic Department's corporate matching grants program and other private gifts.

Manning's four-year career at UT (1994-97) produced a number of awards that generated \$165,000 in scholarship funds. Among the awards were the Burger King-Vincent dePaul Draddy National Scholar Athlete of the Year, the Davey O'Brien Foundation Award and the American Honda Scholar-Athlete of the Year.

The Manning Scholarship covers the costs of tuition, room and board for a male or female student. The award is granted to a first-year student on the basis of academic achievement, leadership and community service.

1998-99	Jay Stephen Burns (Bulls Gap)
1999-2000	Rebekah Ann Capps (Nashville)
2000-01	Hampton Andrew Holcomb Jr. (Memphis)
2001-02	Kimberly Anne Campbell (Union City)
2002-03	Rachel Lauren Mathews (Knoxville)
2003-04	Bradford Andrew Russell (Charlotte, N.C.)
2004-05	Michael Austen Clapp (Greensboro, N.C.)
2005-06	Jessica Nicole Jarrell (Mosheim)
2006-07	Nora Sue Hutchison (Maynardville)
2007-08	Kara Leann Seat (Nashville)
2008-09	Elizabeth Joyce Tiller (Tuscaloosa, Ala.)
2009-10	Joseph Hunter Tipton (Maryville)
2010-11	Marianela D'Aprile (Martin)

# ✓ Æcademic Æwards

David Sands, RB, Physics, 1996

# **SEC Academic Honor Roll**

#### A

Stockton Adkins, FB, Agriculture, 1957 Erik Ainge, QB, Political Science, 2005, 06,07 Mikki Allen, DB, Exercise Science, 1997, 98 Murray Armstrong, E, Pre-Medicine, 1958

#### В

Grey Barker, RB, Biology, 1994, 1995
Brett Barnes, LB, Communication Studies, 2008
Will Bartholomew, RB, Finance, 1998, 99, 2000, 01
John Becksvoort, PK, Liberal Arts, 1992
David Bennett, DB, Psychology, 1992
Chris Benson, WR, Industrial Engineer., 1988, 89
Bradley Blaylock, P, Sport Management, 2001
Shane Bonham, DT, Exercise Physiology, 1993
Eddie Brown, HB, Agriculture, 1973
Jake Brown, DS, Sport Management, 2007, 08
Jonathan Brown, DE, Liberal Arts, 1997
Wes Brown, DE, Communications, 2007
Kevin Burnett, LB, Sport Man., 2002, 03, 04

#### C

Bram Cannon, H, Arts & Sciences, 2006 Bo Campbell, RB, Business Marketing, 1995 Eric Campbell, DB, Exercise Science, 1998, 99, 2000 Josh Campbell, C, Wildlife, 1996, 1997, 98 Marcus Carr, TE, Exercise Science, 1997, 98, 99 Jon Catanzano, DB, Retail & Consumer Sci., 2004, 05 Peter Chang, DB, Marketing, 2003, 04, 05 Rick Clausen, QB, Recreation & Leisure Studies, 2005 B.J. Coleman, OB, Communication Studies, 2008 Jim Bob Cooter, QB, Sport Man., 2003, 04, 05, 06 Brad Cottam, TE, Sport Man., 2005, 07 Jeff Cottam, TE, Enterprise Man., 2006, 07, 08 Geoff Courtney, WR, Sport Management, 2007 Morgan Cox, DS, Finance, 2006, 07, 08 Jonathan Crompton, QB, Communications, 2007 Andrew Crossley, DB, Biochemistry, 2000, 01, 02, 03

#### L

Jed Dance, LB, General Business, 1986
Stephen Darville, C, Sport Man, 2005, 06, 07, 08
Charles Davis, DB, Political Science, 1986
Kelly Days, DB, Business, 1987
Keith DeLong, LB, Business, 1987
Don Denbo, G, Pre-Medicine, 1969, 1970
Dylan Dickey, QB, Finance, 2005, 06, 07
Vic Dingus, E, Chemical Engineering, 1967, 69
Bill Duff, DT, Criminal Justice, 1994
Guillaume Dumont, OG, Biochemistry, 2002, 03
Alan Duncan, PK, Agriculture, 1979, 1980

#### Ε

Doug Edgar, WR, Mecanical Engineering, 2005, 06 Shaun Ellis, DE, Undecided, 1997 Kent Elmore, P, Finance, 1989 Justin Emert, OG, Political Science, 1996, 97, 98 Lee England, WR, Biology, 1988, 89 Adam Epstein, PK, Classics/Pre-Law, 1988 Jason Epstein, PK, Political Science, 1992

#### F

Dale Fair, RB, Engineering, 1974 Kris Fant, WR, Economics, 2006

# 2009 SEC Academic Honor Roll (19)

■ Tennessee has had 151 athletes named to the SEC Academic Honor Roll in the last six seasons. In three of those six years. Tennessee led the league in scholar athletes.

Name	Yr.	GPA	MAJOR
Ben Bartholomew	So.	3.18	Marketing
Wes Brown	Sr.	3.17	Recreation and Leisure Management
Jeff Cottam	Sr.	3.50	Sport Management
Morgan Cox	Sr.	3.50	Sport Management
Jonathan Crompton	Sr.	3.38	Recreation and Leisure Management
Chad Cunningham	Jr.	3.50	Sport Management
Derrick Furlow	Sr.	3.00	Sport Management
Nick Guess	Jr.	3.22	Marketing
Austin Johnson	So.	3.16	Communication Studies
Charles Karlosky	Jr.	3.08	Enterprise Management
Herman Lathers	Fr.	3.16	Sport Management
Daniel Lincoln	Jr.	3.31	Enterprise Management
Jacques McClendon	Sr.	3.63	Sport Management
Tauren Poole	So.	3.16	Sport Management
Nick Reveiz	Jr.	3.10	Enterprise Management
Austin Rogers	Sr.	3.36	M.S Political Science
Cody Sullins	Sr.	4.00	Communication Studies
Cory Sullins	Sr.	4.00	Communication Studies
Tyler Wolf	Sr.	3,24	Logistics and Transportation: Marketing

Jeff Farrington, QB, Theatre, 2005 C.J. Fayton, WR, Sport Management, 2003, 05 Jake Finlayson, TE, Civil Engineering, 2004, 05 John Finlayson, TE, Econ. & Bus. 1998, 99, 2000, 01 Armandos Fisher, LB, Pre-Vet-Medicine, 1991 Jeremy Fitzgerald, RB, Agricul. Educ., 1997 Maurice Fitzgerald, DB, Business, 1998 Brent Freeman, DB, Journalism & Electronic Media, 2006,07, 08

Sammy Frogg, P, Business Admin., 1998, 99, 2000 Charles Fulton, HB, Business Admin., 1965, 67 Ryan Fusco, PK, Finance, 2004

#### G

Greg Gaines, DB, Marketing, 1978
Omar Gaither, LB, Sport Management, 2005
Scott Galyon, LB, Business Marketing, 1993, 94, 95
Richie Gandy, OT, Sport Management 2002, 04
Mack Gentry, T, Business Admn, 1965
Adam Gillem, OL, Exercise Science, 2004, 05, 06, 07
Jason Grant, DE, Finance, 1997
Ben Greene, DB, Legal Studies, 2005
Bill Grimes, WR, Sport Management, 2006
Wayne Grubb, G, Education, 1960
Matt Gurdak, WR, Sport Management, 2002

#### н

Troy Hale, WR, University Studies, 1985, 86 Jeff Hall, PK, Marketing, 1995, 96, 97, 98 Parys Haralson, DE, Sociology, Criminal Justice, 2005 Bo Hardegree, QB, Exercise Science, 2004, 05, 06 Kyle Haren, LB, Business, 1991 Kip Hartman, WR, Exercise Science, 2000, 03 John Henderson, H, Sport Management, 2002, 03, 04 Chris Hightower, PK, Sport Management, 2000 Ryan Hill, FB, Biological Sciences, 2005, 06, 07, 08 Chris Hogue, PK, Sport Management, 1996, 97 Mark Holland, C, Human Performance, 1993 Josh Houston, WR, Logistics & Trans., 1998, 99, 2000 Chip Howard, W, Business Administration, 1972 Bill Hurst, P, Business Administration, 1997 Tom Hutton, P, Marketing, 1992, 93, 94

Mark Ingram, C, Sport Management, 1995, 96 Tim Irwin, T, Pre-Law, 1979, 80 Dusty Ishii, DB, Public Relations, 2001, 02, 03

#### J

Andre James, LB, Arts & Sciences, 1998
Mike Jester, Liberal Arts, 1979
Austin Johnson, FB, Communication Studies, 2008
Bill Johnson, T, Business Administration, 1957
Bob Johnson, C, Industrial Engineering, 1966, 67
Inquoris Johnson, DB, Sports Psychology (M.S.), 2008
Eli Jones, PK, Biochemistry, 1999, 2000, 01
Stanley Jones, DB, Electrical Engr., 1986

#### K

Ryan Karl, LB, Exercise Science, 2005 Andy Kerr, PK, Animal Science, 2001, 02, 03 Taka Koyano, K, Enterprise Management, 2008

# L

Brad Lampley, OG, Broadcasting, 1995, 96, 97 Eric Lane, RB, Public Administration, 1996 Jason Layman, OT, Psychology, 1994 David Leaverton, P, Marketing, 1997, 98, 99, 2000 Roderick Lewis, DB, Psychology, 1990 David Ligon, OG, Finance, 2005 Daniel Lincoln, PK, Business, 2007, 08 Chip Linebarier, DB, Liberal Arts, 1977 Charles Longmire, WR, Physical Education, 1990 Logan Love, Sport Management, 2007

#### М

Casey Mabry, DT, Broadcasting, 1999 Peyton Manning, QB, Sports Admin., 1995, 96, 97 Tyler Maples, WR, Exercise Science, 2008 T.J. Marrs, DS, Logistics: Operations, 2008 Bill Martin, DS, Agricultural Economics, 2004, 05 Craig Martin, C, Education, 1991 Joey Mathews, QB, Sociology, 1999, 2000, 01 Devin Mathis, PK, Spanish and World Business, 2008 Bruce Mattox, G, Business Administration, 1961, 62 Mike Mauck, DB, Education, 1975 Cameron Mayo, C, Sport Management, 2005, 06 Jerod Mayo, Sport Management, 2007 Kevin Mays, OG, Marketing Education, 1994 Johnny McAdams, DT, Education, 1984 Brett McBrayer, TE, Industrial Engineering, 1988 Jacques McClendon, OL, Economics, 2007, 08 Tyler McCurry, DT, Arts & Sciences, 2004 Terry McDaniel, CB, Human Services, 1987 Charles McRae, OT, History, 1990 Adam Miles, DS, Journalism, 2004 Cleon Mitchell, RB, Business, 1992 David Moon, T, Finance, 1984 Steve Mugleston, LB, Public Relations, 2003 Michael Munoz, OT, Public Admin., 2002, 03, 04 Adam Myers-White, LB, Exercise Man., 2006, 07, 08 Tom Myslinski, G Zoology/Pre-Med., 1988, 91

#### N

Ralph Nelson, OT, Public Relations, 1993 Tony Nelson, DB, Social Work, 1986 Philip Newman, PK, Sport Management, 2002, 03

#### 0

Will Ofenheusle, OG, Business, 2001 Antoine Ott-Terrell, WR, Biology, 2006 Will Overstreet, DE, Finance, 1999, 2000, 01

#### Ρ

Jarod Parrish, DB, Exercise Science, 2006, 07
Pete Panuska, RB, Food Administration, 1986
Greg Phillips, T, Engineering, 1974
Scott Pfeffier, TE, Psychology, 1995
Josh Plemons, QB, Exercise Science, 1998, 99, 2000
Matt Poe, DB, Criminal Justice, 1994
Tauren Poole, TB, Sport Management, 2008
Cody Pope, OG, Political Science, 2008
Jason Price, H, Marketing, 1995, 96
Peerless Price, WR, Business, 1996, 97
Tim Priest, HB, Liberal Arts, 1968, 70, 71

#### ŀ

Charles Rader, T, Chemistry, 1954, 55, 56
Josh Ray, WR, Finance, 2007
Seth Reagan, P, Finance, 2000, 01, 02
Chris Regan, WR, Sport Management, 2007
Jason Respert, C, Sport Management, 2004
Nick Reveiz, LB, Enterprise Management, 2007, 08
Ray Robinson, C, Industrial Engineering, 1988

Austin Rogers, WR, Finance, 2006, 07, 08 Jamie Rotella, LB, Business Admn., 1972 David Rudder. OB, Pre-Dentistry, 1978

Randy Sanders, QB, Liberal Arts, 1985, 86, 87, 88

#### S

Craig Sanford, P, Sport Management, 1997 John Sartelle, TE, Organismal Biology, 1994 Benson Scott, H, College Scholars Program, 1996, 97, Brad Sharp, FB, Political Science, 2003 Kevin Shipley, TE, Journalism & Electronic Media, 2005 Heath Shuler, QB, Marketing, 1993 Nilo Silvan, WR, Liberal Arts, 1993 Daniel Slutsky, P. Exercise Science, 2008 Heath Smargiasso, DB, Biology, 1994, 95 Jeff Smith, OG, Sociology, 1993 Rob Smith, OG, Sociology, Crim. Justice, 2003, 04, 05 Thomas Stallworth, LB, Sport Mgmt., 2001 Bobby Starks, WR, Business, 1998 Eric Still, OG, General Business, 1986, 87, 88, 89 Jacob Storey, LB, Enterprise Management, 2008 Owen Sullenger, WR, Psychology, 1996 Cody Sullins, OG, Finance, 2006, 07, 08 Cory Sullins, OL, Finance, 2006, 07, 08

#### Т

Richard Templeton, P, Finance, 1995 Mike Terry, DE, Business Admin., 1981, 82 Brent Thomas, DS, Sport Management, 2000 Brett Thomason, FB, Enterprise Management, 2008 Robert Todd, OT, Sociology, 1990, 91, 92 Josh Tucker, OG, Mechanical Engineering, 1997, 98, 99

#### U

Mark Upton, OT, Mechanical Engineering, 1993, 94, 95

#### V

Burney Veazey, QB, Economics, 1998, 99, 2000 lan Vinson, DB, Language & World Bus./Spanish, 2003, 04, 05

#### Todd Vinson, TB, Arts & Sciences, 2003, 06

#### w

Sam Wantland, OG, History, 2003, 04, 05 Preston Warren, DB, Political Science, 1988 Brent Watson, T. Liberal Arts, 1976, 77 Ben Weisensel, OL, Business, 2006 Kevin Wendleboe, PK, Sport Management, 1990, 91 Chris West, DT, Animal Sci., Human Dev., 1996 Lance Wheaton, OB, Exercise Physiology, 1994 Steve White, DE, Psychology, 1995 James Wilhoit, PK, Speech Comm., 2003, 04, 05, 06 Robert Williams, FB, Political Science, 2004, 05 Tyler Williams, OG, Broadcasting, 2002, 03, 04 Jason Witten, TE, Sport Management, 2002 Tyler Wolf, DB, Logistics & Transportation, 2007, 08 Casey Woods, WR, Psychology, 2004, 05, 06, 07 Brian Word, LB, Speech Comm., 2001, 02 Justin Wright, TB, Sport Management, 2008

#### XYZ

Paul Yatkowski, DT, Exercise Physiology, 1993 Kelly Ziegler, LB, Exercise Physiology, 1987



# Postseason All-Star Games

Lubbock, Texas

1962 Pat Augustine

Am	erica	n B	owl
	CIICA		~~.

Amei	American bowi				
Tampa,	Fla.				
1969	Charles Rosenfelder				
	Jim Weatherford				
1970	Steve Kiner				
	Jack Reynolds				
	Frank Yanossy				
1972	George Hunt				
1974	Haskel Stanback				
	Eddie Brown				
1975	Jim Watts				
1976	Steve Poole				

**Blue-Gray Game** Montgomery, Ala. 1941 Ray Graves Johnny Butler Art Brandau 1942 R.A. Long 1944 Art Brandau Earle Brown Denver Crawford 1945 Denver Crawford 1947 Denver Crawford Ray Drost 1948 Jim Powell 1953 Bill Barbish Mack Franklin **Bob Fisher** Darris McCord Jimmy Wade Tommy Potts Carl Smith Ray Moss Joe Schaffer 1960 Cotton Letner Bill Majors 1960 1961 Mike Lucci 1962 John Hudson Dick Evey Mallon Faircloth Whit Canale 1964 1965 Hal Wantland 1971 George Hunt

Tommy West

Steve Poole

Joe Gallagher

Brent Watson

Charlton Webb

Danny Spradlin

Brian Ingram

Clyde Duncan

Fuad Reveiz

Jeff Francis

**Kevin Simons** 

Mark Studaway

1976

1977

1978

1980

1981

1984

1989

## Coaches' **All-America Game**

1965	Hal Wantland
1966	Frank Emanuel
	Bob Petrella
1967	Paul Naumoff
1968	Walter Chadwick
	Bob Johnson
1969	Charles Rosenfelder
1969	Jim Weatherford
1972	George Hunt
	Ray Nettles
	Curt Watson

Conrad Graham

Jamie Rotella

1976 Ron McCartney

College All-Star	
Gam	e
Chicag	0
1934	Beattie Feathers
1938	Bowden Wyatt
1940	George Cafego
1941	Marshall Abe Shires
	Bob Suffridge
1943	R.A. Long
	Billy Meek
1946	Earle Brown
1948	Denver Crawford
1951	Jim Hill
	J.W. Sherrill
	Bud Sherrod
	Jack Stroud
1952	Hank Lauricella
	Bill Pearman
	Bert Rechichar
1953	Andy Kozar
	John Michels
1955	Darris McCord
1957	Bobby Gordon
	John Gordy
1962	Mike Lucci
1964	Dick Evey
1965	Steve DeLong
1966	Frank Emanuel
1967	Paul Naumoff
1968	Bob Johnson
1970	Jack Reynolds

1973

1975

1976

Jamie Rotella

Ron McCartney

Neil Clabo

#### Texas vs. The Nation

El Paso,	Texas
2007	James Wilhoit
2008	Chris Brown
	Xavier Mitchell
	Antonio Reynolds
2009	Demonte Bolden
	DeAngelo Willingham
2010	Jonathan Crompton
	Vladimir Richard

## **East-West Shrine** Game

San Francisco and Palo Al	lto,
Calif.; Houston and San A	٩n-
tonio	
1932 Gene McEver	
Hamaan Hidunan	

	Herman Hickman
1934	Beattie Feathers
1946	Bob Dobelstein
1964	Steve DeLong
1965	Frank Emanuel
1976	Ron McCartney
1977	Mickey Marvin
	Andy Spiva
1979	Robert Shaw
1980	Craig Puki

	Brad White
1982	Anthony Hancoc
1983	Mike Miller
1985	Johnnie Jones
1986	Eric Swanson
1988	John Bruhin
	Terry McDaniel
	171

Bill Marren

1981 Tim Irwin

icity wicbariici
Kent Elmore
Tracy Hayworth
Roland Poles
Tom Myslinski
Scott Galyon
DeRon Jenkins
Jason Layman
Jonathan Brown
Robert Poole

1998	Jonathan Brown
	Robert Poole
1999	Jeff Hall
2001	David Leaverton
2003	Omari Hand
2004	Rashad Baker
	Casey Clausen
	Gibril Wilson

	Gibrii Wilson
2005	Jason Respert
2006	Jason Hall
2007	Jayson Swain
2008	Jonathan Hefney
2009	Ramon Foster
2010	Chris Scott

#### Coaches Johnny Majors 1981 Johnny Majors 1987 Phillip Fulmer 1996

Phillip Fulmer

# **Gridiron Classic**

Orlando, Fla.		
1999	Jeremaine Copeland	
	Jarvis Reado	
2000	Fred White	
2001	David Martin	
2002	Reggie Coleman	
	Dominique Steveson	
2003	Keyon Whiteside	
2004	Troy Fleming (MVP)	
	Anthony Herrera	
2005	Victor McClure	

## Las Vegas All-American Classic

AII-A	illericali Ciassi
Las Veg	jas
2004	Robert Peace
	Constantin Ritzmann
	Chavis Smith
2005	Corey Larkins
	Derrick Tinslev

#### **Hula Bowl** Honolulu and Wailu

1953

1972

1975

1982

1983

1984

1985

1986

1991

Charles McRae

Antone Davis

ılu and Wailuku, Hawaii	
Hank Lauricella	١.
John Michels	-
Jackie Walker	
Cond. Holloway (MVP)	
Robert Pulliam	
Stanley Morgan	
Larry Seivers	
Charlton Webb	
Jimmy Streater	
Roland James	
Reggie Harper	
Lee North	
Willie Gault	
Reggie White	'
Reggie McKenzie	
Bill Mayo	
Jeff Smith	
Tim McGee	
Joey Clinkscales	
Dale Jones	
Harry Galbreath	l
Anthony Miller	l

1990

	Alvin Harper
	Anthony Morgan
1996	Shane Burton
	Bubba Miller
1997	Raymond Austin
1999	Jeff Hall
2000	Josh Tucker
2001	DeAngelo Lloyd
2002	Bernard Jackson
2004	Jabari Greer
	Mark Jones
2005	Tony Brown
	Jabari Davis
	Jason Respert
2006	Omar Gaither
2007	Marvin Mitchell
	Bret Smith
2008	J.T. Mapu
Coache	S
1975	Bill Battle

# King All-Am

1977

1986

1991

2000

Class	SÍC
San Jos	se, Calif.; Tallahassee, F
1990	Tracy Hayworth
	Thomas Woods
1991	Harlan Davis
	Mark Moore

# **Japan Bowl**

Tokyo	
1977	Stanley Morgan
	Larry Seivers
1980	Craig Puki
	Steve Davis
1981	Tim Irwin
	Brad White
1984	Reggie White (MVP)
1985	Jim Dunkin
	Johnnie Jones
	Raleigh McKenzie
	Reggie McKenzie
1986	Tommy Sims
	Chris White
1987	Bruce Wilkerson
	Charles Davis
	Carlos Reveiz
1988	Terry McDaniel
1989	Keith DeLong
	Jeff Francis
	Kevin Simons

Marion Hobby

Eric Still

	_	
Alvin Harper	1991	Antone Davis
Anthony Morgan	1992	John Fisher
Shane Burton		Andy Kelly
Bubba Miller		Tom Myslinski
Raymond Austin	1993	J. J. McĆleskey
Jeff Hall		Mike Stowell
Josh Tucker	Coache	es
DeAngelo Lloyd	1981	Johnny Majors
Bernard Jackson	1985	Johnny Majors
Jabari Greer	1992	Johnny Majors
Mark Jones		, ,
Tony Brown		
Jabari Davis	Naut	h-South Shrine
Jason Respert		
Omar Gaither	Gam	e
Marvin Mitchell	Miami	
Bret Smith	1955	Charles Coffey
J.T. Mapu	1961	Glenn Glass
es ·	1971	Bobby Majors
Bill Battle		Ray Nettles
Johnny Majors		Curt Watson
Johnny Majors	1979	Charlton Webb
Johnny Majors	Coache	
Phillip Fulmer	1971	Bill Battle
All-America	Nort	h-South Shrine
-:-	<b>I</b> ~	_

# rine Game

Pontiac, Mich. 1976 David Brady

#### Olympia Gold Bowl San Diego, Calif **1982** Anthony Hancock

# **Magnolia Gridiron All-Star Football** Classic

Jackson, Miss. 2006 Chris Hannon

# **North-South All-Star** Classic

Houston 2007 Cory Anderson

Senior Bowl				
Mobile,	Ala.			
1951	Bud Sherrod			
1952	Ted Daffer			
	Hank Lauricella			
	Bill Pearman			
	Gordon Polofsky			
1954	Mack Franklin			
1955	Darris McCord			
1957	Buddy Cruze			
1937	John Gordy			
	Johnny Majors			
1050	Bill Anderson			
1958	Carl Smith			
1959	Lebron Shields			
1960				
1962	Mike Lucci			
1963	John Hudson			
1964	Dick Evey			
	Mallon Faircloth			
1965	Steve DeLong (MVP)			
1966	Frank Emanuel			
1967	Johnny Mills			
	Paul Naumoff			
1968	John Boynton			
	Bob Johnson			
	Dewey Warren			
1969	Charles Rosenfelder			
1970	Steve Kiner			
	Jack Reynolds			
1971	Chip Kell			
	Tim Priest			
1972	Ray Nettles			
	Bobby Majors			
	Curt Watson			
1973	Jamie Rotella			
	Conrad Graham			
1974	Eddie Brown			
1977	Andy Spiva			
1979	Robert Shaw			
1980	Roland James			
1981	Danny Spradlin			
1982	Brian İngram			
	Lee North			
1983	Darryal Wilson			
1984	Mark Studaway			
1985	Bill Mayo			
	Carl Zander			
1986	Eric Swanson			
1,500	Daryl Dickey			
1988	Anthony Miller			
1,700	John Bruhin			
1989	Keith DeLong			
1707	Jeff Francis			
1990	Marion Hobby			
1990				
	Eric Still			

Tony Thompson

**Bernard Dafney** 

Alvin Harper (MVP)

Vince Moore

Dale Carter

		Chris Mims
		Chuck Smith
	1993	Jeremy Lincoln Todd Kelly
	1994	Charlie Garner (MVP)
		Cory Fleming
	1995	Kevin Mays
		James Stewart
		Billy Williams
	1996	DeRon Jenkins
		Jason Layman Jeff Smith
	1997	Jay Graham
		Tyrone Hines
		Joey Kent
	1998	Jonathan Brown
		Terry Fair
		Leonard Little
2)		Tori Noel Trey Teague
P)	1999	Shawn Bryson
	1,,,,	Jeremaine Copeland
		Steve Johnson
		Peerless Price
		Al Wilson
	2000	Chad Clifton
r		Dwayne Goodrich Tee Martin
		Spencer Riley
		Raynoch Thompson
		Darwin Walker
	2001	David Leaverton
		Cedrick Wilson
		Eric Westmoreland
	2002	Will Bartholomew
		Andre Lott Will Overstreet
		Travis Stephens
		Fred Weary
	2003	Julian Battle
		Rashad Moore
	2004	Scott Wells
	2005	Dustin Colquitt
	2006	Cedric Houston Cody Douglas
	2000	Parys Haralson
		Jesse Mahelona
		Albert Toeaina
	2007	Arron Sears
		Jonathan Wade
	2008	Erik Ainge (MVP)
	2009	Brad Cottam  Robert Avers (MVP)
	2009	Robert Ayers (MVP) Arian Foster
		Anthony Parker
	2010	Morgan Cox
		Chris Scott
		Dan Williams

# **▼ Post-Collegiate Awards**

#### **Professional Halls of Fame**

#### • Pro Football Hall of Fame Canton, Ohio

Doug Atkins, DE (Elected 1982) Reggie White, DT (Elected 2006)

#### • Canadian Football Hall of Fame

Hamilton, Ontario Dick Huffman, DT (Elected 1987) Condredge Holloway, QB (Elected 1999) Ray Nettles, LB (Elected 2005)

#### **National Awards**

#### • NCAA Silver Anniversary Award

Selected by NCAA honoring men who have led distinguished professional careers after illustrious college athletic careers 25 year ago.

1950-52 Andy Kozar, FB (Selected 1977) 1965-67 Bob Johnson, C

Selected 1993)

1971-74 John Trembley, Freestyle (Selected 2000)

#### Silver Anniversary All-America

Selected by Sports Illustrated honoring successful men who played college football 25 years ago. 1933-35 C.C. Humphreys, End (Selected 1960) 1938-40 Ed Cifers, End (Selected 1965)

#### • TD Club of New York Award

This award is presented by the Touchdown Club of New York to the individual who has made a contribution of permanent value to the sport of football.

Herman Hickman, G (Selected 1956)

#### **All-Time Teams**

#### • All-Time All-America (FWAA)

Selected by the Football Writers Association of America for the centennial year of college football in 1969.

#### Modern Era (1920-68)

1938-40 Bob Suffridge, Guard

# • Southeast Area All-Time Team (FWAA)

Selected by the Football Writers Association of America for the centennial year of college football.

#### Early Era (1869-1919)

1906-09 Nathan Dougherty, Guard **Modern Era (1920-69)** 

1938-40 Bob Suffridge, Guard 1929-31 Herman Hickman Guard

#### • All-Time SEC Team (1933-82)

The All-Time SEC team for the first 50 years (1933-82) was selected by the SEC Skywriters in 1982.

1938-40 Bob Suffridge, Guard 1950-52 Doug Atkins, Tackle 1967-69 Jack Reynolds, Linebacker

# • Quarter Century All-SEC Team (1950-74)

Selected by a poll of sports writers for the Birmingham Quarterback Club. Selections were made in December 1975.

#### Player of the Quarter Century

1950-52 Doug Atkins, Tackle

#### **Other Team Members**

1954-56 Johnny Majors, Back 1949-51 Ted Daffer, Guard 1965-67 Bob Johnson, Center 1969-71 George Hunt, Placekicker

# College Football Foundation and Hall of Fame



Gene McEver HB (1928-29, 31) Bristol, Va. Elected 1954



Beattie Feathers HB (1931-33) Bristol, Va. Elected 1955



Robert R. Neyland Coach (1926-52) Greenville, Texas Elected 1956



Herman Hickman
G (1929-31)
Johnson City
Elected 1959
Blected 1959
Elected 1959
Elected 2959
Elected 1959 (Player)
Elected 1959 (Coach)



Bob Suffridge G (1938-40) Knoxville Elected 1961



Nathan Dougherty G (1906-09) Scott County, Va. Elected 1967



George Cafego TB (1937-39) Scarbro, W. Va. Elected 1969



Bowden Wyatt End (1936-38) Kingston Elected 1972 (Player) 1997 (Coach)



Hank Lauricella TB (1949-51) Harahan, La. Elected 1981



Doug Atkins End (1950-52) Humboldt Elected 1985



Johnny Majors TB (1954-56) Huntland Elected 1987



Bob Johnson C (1965-67) Cleveland Elected 1989



Ed Molinkski G (1938-40) Massillon, Ohio Elected 1990



Steve DelongJohnG (1962-64)OG (Norfolk, Va.PhilaElected 1993Elec



John Michels OG (1950-52) Philadelphia, Pa. Elected 1996



Steve Kiner LB (1967-69) Tampa, Fla. Elected 1999



Reggie White DT (1980-83) Chattanooga Elected 2002



**Doug Dickey** Coach (1964-69) Vermillion, S.D. Elected 2003 (Coach)



Frank Emmanuel LB (1963-65) Newport News, Va. Elected 2004




Chip Kell OG (1968-70) Decatur, Ga. Elected 2006

#### Joe Steffy Elected 1987

sides in Newburgh, N.Y.

Editor's Note: Tennessee is proud to lay partial claim to another Hall of Fame inductee. Steffy, who gained fame on some of the legendary Army teams of the 1940s, lettered as a freshman at Tennessee in 1944 before his transfer to West Point. Steffy, who came to UT from Chattanooga, re-








# **Wins by Starting Quarterbacks**

Name (Years)	Overall	Pct.	Home	Road	Neutral
Peyton Manning (1994-97)	39-6-0	.867	22-2-0	13-3-0	4-1-0
Casey Clausen (2000-03)	34-10-0	.773	18-5-0	14-1-0	2-4-0
Erik Ainge (2004-07)	27-10-0	.730	15-4-0	11-4-0	1-2-0
Andy Kelly (1988-91)	24-5-2	.790	14-2-0	8-2-1	2-1-1
Condredge Holloway (1972-74)	23-9-2	.705	13-3-1	6-5-1	4-1-0
Tee Martin (1996-99)	22-3-0	.880	13-0-0	7-2-0	2-1-0
Bobby Scott (1968-70)	20-3-0	.869	11-0-0	7-2-0	2-1-0
Jeff Francis (1985-88)	20-12-1	.621	10-7-1	7-5-0	3-0-0
Heath Shuler (1991-93)	19-5-0	.792	11-2-0	7-2-0	1-1-0
Dewey Warren (1965-67)	19-6-0	.760	9-2-0	6-3-0	4-1-0
Alan Cockrell (1981-83)	17-8-1	.673	11-4-0	4-3-1	2-1-0
Jimmy Streater (1977-79)	13-12-2	.646	11-5-1	2-7-0	0-1-0
Randy Wallace (1974-76)	12-10-0	.545	8-6-0	4-4-0	0-0-0
Bubba Wyche (1967-68)	10-2-1	.807	6-0-1	4-1-0	0-1-0
Tony Robinson (1983-85)	10-5-1	.656	6-2-1	4-2-0	0-1-0
Jonathan Crompton (2006-09)	10-9-0	.526	8-3-0	2-5-0	0-1-0

Note: Quarterback not listed as position prior to 1964.



■ Vol quarterback Peyton Manning holds most of UT's total offense and passing records and has the most wins by a starting QB with 39.

#### **Individual Game**

Plays (Rushing and Passing)—70, Peyton Manning vs.

Yards (Rushing and Passing)—508, Peyton Manning vs. Kentucky 1997

Yards per Play (Min. 10 plays)—17.5, George Canale vs. Chattanooga 1962 (10 rushes for 175 yards)

#### **Individual Season**

Plays (Rushing and Passing)—535, Erik Ainge 2007 Yards (Rushing and Passing)—3,789, Peyton Manning

Yards per Play (Min. 100 plays)—7.6, Hank Lauricella 1951 (162 for 1,233 yards); (Min. 400 plays)—7.48, Peyton Manning 1996 (422 for 3,156 yards); (Min. 500 plays)—7.20, Peyton Manning 1997 (526 for 3,789 yards)

#### **Individual Career**

Plays (Rushing and Passing)—1,534, Peyton Manning 1994-

Yards (Rushing and Passing)—11,020, Peyton Manning

Yards per Play—(Min. 300 plays) 7.18, Peyton Manning 1994-97 (1,534 for 11,020 yards); (Min. 600 plays) 7.18, Peyton Manning 1994-97 (1,534 for 11,020 yards)

# **Game Total Plays**

Name	Opponent	Year
Peyton Manning	Florida	1996
Casey Clausen	Clemson*	2004
Andy Kelly	Notre Dame	1990
A.J. Suggs	Louisiana State	2000
Andy Kelly	Florida	1991
	Peyton Manning Casey Clausen Andy Kelly A.J. Suggs	Peyton Manning Florida Casey Clausen Clemson* Andy Kelly Notre Dame A.J. Suggs Louisiana State

Plays	Name	Opponent	Year
62	Bubba Wyche	Auburn	1968
59	Andy Kelly	Colorado	1990
56	Peyton Manning	Florida	1997
55	Peyton Manning	So. Mississippi	1997
55	Peyton Manning	UCLA	1997
55	Casey Clausen	Florida	2002
_			
	e Total Yards		.,
Yds.	Name	Opponent	Year
508	Peyton Manning	Kentucky	1997
475	Peyton Manning	Florida	1996
417	Tony Robinson	UCLA	1985
416	Peyton Manning	Northwestern*	1996
409	Peyton Manning	So. Mississippi	1997
407	Andy Kelly	Notre Dame	1990
389	Tony Robinson	Florida	1984
386	Casey Clausen	Clemson*	2004
386	Andy Kelly	Florida	1991
383	Andy Kelly	Auburn	1991
379	Casey Clausen	Michigan*	2001
376	Erik Ainge	Kentucky	2007
375	Peyton Manning	Auburn	1997
375	Bobby Scott	Florida	1970
*Bowl	game		
3,00	0-Yard Seasons		
Year	Name (Class)	Pos.	PlaysYds.
1997	Peyton Manning (Sr.	.) QB	5263,789
2007	Erik Ainge (Sr.)	QB	5353,490
1996	Peyton Manning (Jr.	) QB	3223,156
-	0-Yard Seasons		
Year	Name (Class)	Pos.	PlaysYds.
1995	Peyton Manning (So	, -	4212,960
2001	Casey Clausen (So.)	QB	4182,933
2003	Casey Clausen (Sr.)	QB	4762,923
2006	Erik Ainge (Jr.)	QB	3742,887
1991	Andy Kelly (Sr.)	QB	4182,819
2009	Jonathan Crompton	r (Sr.) QB	4282,748
1999	Tee Martin (Sr.)	QB	3862,634
1998	Tee Martin (Jr.)	QB	3702,451
1993	Heath Shuler (Jr.)	QB	3312,426
2002	Casey Clausen (Jr.)	QB	3712,290
1988	Jeff Francis (Sr.)	QB	4112,289
1990	Andy Kelly (Jr.)	QB	3422,259
1984	Tony Robinson (Jr.)	QB	3312,089
1978	•		
19/0	Jimmy Streater (Jr.)	QB	3442,011

1,500-Yard Seasons				
Year	Name (Class)	Pos.	PlaysYds.	
1992	Heath Shuler (So.)	QB	3291,998	
1982	Alan Cockrell (So.)	QB	3471,963	
1986	Jeff Francis (So.)	QB	2711,855	
1970	Bobby Scott (Sr.)	QB	3031,786	
1966	Dewey Warren (Jr.)	QB	2991,757	
1983	Alan Cockrell (Jr.)	QB	2851,661	
1979	Jimmy Streater (Sr.)	QB	2431,633	
1987	Jeff Francis (Jr.)	QB	2441,582	
1973	Condredge Holloway (Jr.)	QB	2821,582	
1975	Randy Wallace (Jr.)	QB	2771,529	
1968	Bubba Wyche (Sr.)	QB	341-1,502	
1700	bubba wyche (51.)	QD	341 1,302	
1,00	0-Yard Seasons			
Year	Name (Class)	Pos.	PlaysYds.	
1969	Bobby Scott (Jr.)	QB	2811,475	
2001	Travis Stephens (Sr.)	TB	2911,464	
1995	Jay Graham (Jr.)	TB	2721,438	
2000	Casey Clausen (Fr.)	QB	2341,431	
2004	Erik Ainge (Fr.)	QB	2251,423	
1974	Condredge Holloway (Jr.)	QB	2331,413	
2005	Rick Clausen (Sr.)	QB	2341,411	
1987	Reggie Cobb (Fr.)	TB	2501,395	
1997	Jamal Lewis (Fr.)	TB	2331,374	
2009	Montario Hardesty (Sr.)	TB	283-1,345	
1981	Steve Alatorre (Sr.)	QB	2371,330	
1990	Tony Thompson (Sr.)	TB	2241,327	
1985	Tony Robinson (Sr.)	QB	1871,321	
2000	Travis Henry (Sr.)	TB	2531,314	
1976	Randy Wallace (Sr.)	QB	2441,295	
1984	Johnnie Jones (Sr.)	TB	2291,290	
1989	Andy Kelly (So.)	QB	1881,266	
1989	Chuck Webb (Fr.)	TB	2091,236	
1951	Hank Lauricella (Sr.)	TB	1621,233	
2007	Arian Foster (Jr.)	TB	245-1,193	
1985	Daryl Dickey (Sr.)	QB	1601,165	
1993	Charlie Garner (Sr.)	TB	1591,161	
1963	Mallon Faircloth (Sr.)	TB	2121,161	
1977	Jimmy Streater (So.)	QB	2411,139	
1955	Johnny Majors (Jr.)	TB	2481,133	
1953	Jimmy Wade (Sr.)	TB	2211,126	
1983	Johnnie Jones (Jr.)	TB	1911,116	
1994	Peyton Manning (Fr.)	QB	1651,115	
2004	Gerald Riggs Jr. (Jr.)	TB	1931,107	
1956	Johnny Majors (Sr.)	TB	1671,101	
1972	Condredge Holloway (Jr.)	QB	2431,073	
1967				
190/	Dewey Warren (Sr.)	QB	1771,053	

## **▼Total Offense**

#### **Career Yards**

1. Peyton Manning, QE	3 (1994-97), Nev	v Orleans, La.			
,	Plays	Rush		Pass	Total
1994	165	-26		1,141	1,115
1995	421	6		2,954	2,960
1996	422	-131		3,287	3,156
1997	526	-30		3,819	3,789
TOTALS	1,534	-181		11,201	11,020
2. Casey Clausen, QB	•			, .	,
	Plays	Rush		Pass	Total
2000	234	-42		1,473	1,431
2001	418	-36		2,969	2,933
2002	371	-7		2,297	2,290
2003	476	-45		2,968	2,923
TOTALS	1,499	-130		9,707	9,577
3. Erik Ainge, QB (2004		o. Ore.			,,,
51 <u>2</u> 1	Plays	Rush		Pass	Total
2004	214	-29		1,452	1423
2005	169	-64		737	673
2006	374	-102		2,989	2,887
2007	535	-32		3,522	3,490
TOTALS	1,292	-227		8,700	8,473
4. Andy Kelly, QB (198	-			,	,
, ,	Plays	Rush		Pass	Total
1988	34	-15		98	83
1989	188	-33		1,299	1,266
1990	342	18		2,241	2,259
1991	418	60		2,759	2,819
TOTALS	982	30		6,397	6,427
5. Jeff Francis, QB (198	85-88), Mt. Pros	spect, III.			
	Plays	Rush		Pass	Total
1985	30	2		172	174
1986	271	-91		1,946	1,855
1987	244	70		1,512	1,582
1988	411	52		2,237	2,289
TOTALS	956	33		5,867	5,900
Others		Plays	Rush	Pass	Total
6. Tee Martin, 1996-	.99	792	614	4,592	5,206
7. Jimmy Streater, 1	976-79	836	1,374	3,433	4,807
8. Heath Shuler, 199	91-93	671	383	4,089	4,472
9. Jonathan Crompt		730	-16	4,187	4,171
10. Condredge Hollo	way, 1972-74	758	966	3,102	4,068
11. Alan Cockrell, 198	31-83	684	-16	3,823	3,807
12. Bobby Scott, 196	8-70	671	209	3,371	3,580
13. Tony Robinson, 1	982-85	545	195	3,332	3,527
14. Dewey Warren, 1	965-67	602	162	3,357	3,519
15. Randy Wallace, 19		598	572	2,536	3,108
	7-2000	557	3,078		3,078



Casey Clausen



Erik Ainge



Andy Kelly



Jeff Francis

#### Year-By-Year Leaders

1950 1951 1952 1953 1954 1955 1956 1957 1958	Hank Lauricella Hank Lauricella Andy Kozar Jimmy Wade Tom Tracy Johnny Majors	575 881 660 675 794	364 352 —	939 1,233 660	
1952 1953 1954 1955 1956 1957 1958	Andy Kozar Jimmy Wade Tom Tracy Johnny Majors	660 675	_	,	
1953 1954 1955 1956 1957 1958	Jimmy Wade Tom Tracy Johnny Majors	675	_	660	
1954 1955 1956 1957 1958	Tom Tracy Johnny Majors				
1955 1956 1957 1958	Johnny Majors	704	451	1,126	
1956 1957 1958	, ,		_	794	
1957 1958	Independent Madeur	657	476	1,133	
1958	Johnny Majors	549	552	1,101	
	Bobby Gordon	526	260	786	
4050	Bill Majors	294	215	509	
1959	Gene Etter	196	298	494	
1960	Glenn Glass	478	167	645	
1961	Mallon Faircloth	475	460	935	
1962	Mallon Faircloth	376	261	637	
1963	Mallon Faircloth	652	509	1,161	
1964	Art Galiffa	20	338	358	
1965	Dewey Warren	121	588	709	
1966	Dewey Warren	41	1,716	1,757	
1967	Dewey Warren	<u></u>	1,053	1,053	
1968	Bubba Wyche	-37	1,539	1,502	
1969	Bobby Scott	123	1,352	1,475	
1970	Bobby Scott	89	1,697	1,786	16
1971	Curt Watson	766	1,057	766	7
1972	Condredge Holloway	266	807	1,073	10
1973	Condredge Holloway	433	1,149	1,582	14
1974	Condredge Holloway	267	1,146	1,413	12
1975	Randy Wallace	211	1,318	1,529	12
1976	Randy Wallace	249	1,046	1,295	11
1977	Jimmy Streater	397	742	1,139	11.
1978	Jimmy Streater	593	1,418	2,011	18.
1979	Jimmy Streater	377	1,256	1,633	18
1980	Steve Alatorre	216	747	963	9
1981	Steve Alatorre	159	1,171	1,330	13:
1982	Alan Cockrell	-58	2,021	1,963	178
1983	Alan Cockrell	-22	1,683	1,661	15
1984	Tony Robinson	126	1,963	2,089	20
1985	Tony Robinson	75	1,246	1,321	26
1986	Jeff Francis	-91	1,946	1,855	16
1987	Jeff Francis	70	1,512	1,582	17:
1988	Jeff Francis	52	2,237	2,289	20
1989	Andy Kelly	-33	1,299	1,266	120
1990	Andy Kelly	18	2,241	2,259	18
1991	Andy Kelly	60	2,759	2,819	25
1992	Heath Shuler	286	1,712	1,998	18
1993	Heath Shuler	73	2,353	2,427	22
1994	Peyton Manning	-26	1,141	1,115	11
1995	Peyton Manning	6	2,954	2,960	269
1996	Peyton Manning	-131	3,287	3,156	286
1997	Peyton Manning	-30	3,819	3,789	31.
1998	Tee Martin	287	2,164	2,451	20
1999	Tee Martin	317	2,317	2,634	23
2000	Casey Clausen	-42	1,473	1,431	15
2001	Casey Clausen	-36	2,969	2,933	24
2001		-30 -7			208
	Casey Clausen Casey Clausen	-7 -45	2,297 2,968	2,290 2,923	20
2003	•			,	
2004	Erik Ainge	-29	1,452	1,423	158
2005	Rick Clausen	-30	1,441	1,411	150
2006	Erik Ainge	-102	2,989	2,887	240
2007	Erik Ainge	-32	3,522	3,490	249
2008	Jonathan Crompton	27	889	916	114
2009	Jonathan Crompton compiling per-game avera	-52	2,800	2,748	21





■ Travis Henry holds the school record with 3,078 career rushing yards.

#### **Individual Game**

Attempts—41, Johnnie Jones vs. Rutgers 1983; Travis Stephens vs. Arkansas 2001

Yards—294, Chuck Webb vs. Mississippi 1989

Yards per Attempt (Min. 8 atts.)—18.2, LaMarcus Coker vs. Marshall 2006 (8 for 146 yards)

Touchdowns—4, Bob Lund vs. Vanderbilt 1945; Harold Payne vs. Washington & Lee 1951; Hubert Simpson vs. Notre Dame 1979; Tony Thompson vs. Vanderbilt 1990; James Stewart vs. Georgia 1994

Consecutive Attempts—\*16, William Howard vs. Mississippi 1986

**Longest Gain**—99, Kelsey Finch vs. Florida 1977

#### **Individual Season**

Attempts—291, Travis Stephens 2001

Yards—1464, Travis Stephens 2001

Yards per Attempt (Min. 65 atts.)—7.9, Hank Lauricella 1951 (111 for 881 yards)

**100-Yard Games**—10, Jay Graham 1995

Touchdowns—18, Gene McEver 1929

Consecutive Games with Rushing TD-7, three times, most recent: Arian Foster 2007 (10 TDs)

Touchdowns by Quarterback—11, Heath Shuler 1992

#### Individual Career

Attempts—650, Arian Foster 2005-08 **Yards**—3.078. Travis Henry 1997-2000

Yards per Attempt (Min. 250 atts.)—6.67, Charlie Garner 1992-93 (313 for 2,089 yards)

**100-Yard Games**—15, Travis Henry 1997-2000

Touchdowns—37, Gene McEver 1928-31

Consecutive Games with Rushing TD-8, Jimmy Wade, Oct. 24, 1953-Sept. 25, 1954 (11 TDs)

Touchdowns by Quarterback—16, Tee Martin 1996-99

#### **100-Yard Game Statistics**

Career: Most 100-yard games: 15, Henry 1997-2000; 14, Graham 1993-96; 13, Lewis 1997-99; 13, Jones 1981-84; 10, Cobb 1987-89, Stewart 1991-94

Season: Most 100-yard games: 11, Graham 1995; 7, Stephens 2001 and Lewis 1997

Consecutive 100-yard Games: 9, Graham 1995, 6, Jones 1984, 5, Foster 2005, 5, Webb 1989.

#### **Multiple 100-yard Rushers**

3 rushers (1) — Vanderbilt, 1991 (Stewart 145, Hayden 115, Phillips 107).

2 rushers (13) — Louisiana-Lafayette, 2007 (Creer 109, Foster 100) Louisiana Tech, 2004 (Houston 161, Riggs 118), Vanderbilt, 1994 (Stewart 121, Graham 121), Georgia, 1994 (Stewart 211, Hayden 113), South Carolina, 1993 (Stewart 114, Garner 105), Louisville, 1991 (Hayden 109, Stewart 101), Colorado State, 1975 (Wallace 128, Gayles 105), Georgia Tech, 1973 (Careathers 125, Rudder 105), Auburn, 1970 (Watson 142, McLeary 119), Georgia, 1969 (Watson 197, McLeary 100), Tennessee Tech, Alabama, 1952 (Wade 153, Kozar 124), 1951 (Lauricella 109, Byrd 104), Mississippi, 1951 (Kozar 127, Ernsberger 102)

#### Game Attempts

Att	Name	Opponent	Year
41	Travis Stephens	Arkansas	2001
41	Johnnie Jones	Rutgers	1983
40	Arian Foster	Vanderbilt	2005
39	Montario Hardesty	Kentucky	2009
39	Jay Graham	Vanderbilt	1995
38	James Stewart	Mississippi	1991
37	Travis Henry	Florida	2000
36	Jamal Lewis	Vanderbilt	1997
35	Chuck Webb	Mississippi	1989
35	Hubert Simpson	Kentucky	1979
34	Travis Stephens	LSU	2001
34	William Howard	Mississippi State	1986
33	Travis Stephens	Alabama	2001
33	Tony Thompson	Vanderbilt	1989
33	Bill Majors	Vanderbilt	1958
33	Travis Henry	Vanderbilt	2000
32	Montario Hardesty	Vanderbilt	2009
32	Cedric Houston	Mississippi State	2002
32	Travis Henry	Arkansas	1998
32	Bobby Gordon	Texas A&M*	1957

#### **Game Yards**

Yards	Name	Opponent	Year
294	Chuck Webb	Mississippi	1989
250	Chuck Webb	Arkansas*	1990
248	Tony Thompson	Mississippi State	1990
248	Johnnie Jones	Vanderbilt	1983
236	Tony Thompson	Vanderbilt	1990
234	Johnnie Jones	Rutgers	1983
232	Jamal Lewis	Georgia	1997
226	Travis Stephens	Florida	2001
225	Reggie Cobb	Auburn	1989
223	Arian Foster	Vanderbilt	2005
215	James Stewart	Mississippi	1991
214	Travis Henry	Arkansas	2000
211	Jay Graham	Vanderbilt	1995
211	James Stewart	Georgia	1994
206	Travis Stephens	Arkansas	2001
205	Jamal Lewis	South Carolina	1997
203	Johnnie Jones	Washington State	1984
201	Stanley Morgan	Hawaii	1975

#### \* Bowl game

#### **Season Attempts**

Name, Year	Attempts	Year
Travis Stephens	291	2001
Montario Hardesty	282	2009
Jay Graham	272	1995
Travis Henry	253	2000
Arian Foster	245	2007
Reggie Cobb	237	1987
Jamal Lewis	232	1997
Johnnie Jones	229	1984
Tony Thompson	219	1990
Chuck Webb	209	1989
Curt Watson	193	1971

#### **Season Yards**

Name, Year	Attempts	Yards	Avg.	Year
Travis Stephens	291	1,464	5.0	2001
Jay Graham	272	1,438	5.3	1995
Jamal Lewis	232	1,364	5.9	1997
Montario Hardesty	282	1,345	4.8	2009
Travis Henry	253	1,314	5.2	2000
Johnnie Jones	229	1,290	5.6	1984
Tony Thompson	219	1,261	5.8	1990
Chuck Webb	209	1,236	5.9	1989
Reggie Cobb	237	1,197	5.1	1987
Arian Foster	245	1,193	4.9	2007
Charlie Garner	159	1,161	7.3	1993
Johnnie Jones	191	1,116	5.8	1983
Gerald Riggs Jr.	193	1,107	5.7	2004
James Stewart	170	1,028	6.1	1994
Cedric Houston	181	1,005	5.6	2004

#### **Career Attempts**

Name, Years	Attempts	Years
Arian Foster	650	2005-08
Montario Hardesty	560	2005-09
Travis Henry	556	1997-2000
Jay Graham	540	1993-96
James Stewart	531	1991-94
Curt Watson	529	1969-71
Johnnie Jones	517	1981-84
Cedric Houston	501	2001-04
Travis Stephens	488	1997-2001
Jamal Lewis	487	1997-99
Reggie Cobb	445	1987-89
James Berry	419	1978-81

#### Longest Plays

.viiy	estriays		
ards	Name	Opponent	Year
9	Kelsey Finch	Florida	1977
1	Dick Ďodson	Transylvania	1927
9	LaMarcus Coker	Marshall	2006
7	LaMarcus Coker	Vanderbilt	2006
7	Dick Dorsey	Virginia Tech	1933
2*	Steve Wold	Vanderbilt	1969
1	Travis Henry	Kansas State	2001
1	Hank Lauricella	Tennessee Tech	1950
0	Tony Thompson	Mississippi State	1990
0	Jimmy Streater	California	1977
0	Stanley Morgan	Kentucky	1975
0	John Majors	Mississippi State	1954
0	Travis Stephens	Kentucky	2000
0	Gerald Riggs Jr.	Auburn (SEC)	2004

\*Non-scoring play


#### **Career Yards**

Careerra	iius				
1. Travis He		2000), Frostproof,			
	Att.	Yards	Avg.	TDs	LP
1997	2	4	2.0	0	5-Texas Tech
1998	176	970	5.5	7	36-Vanderbilt
1999	125	790	6.3	8	63-Vanderbilt
2000	253	1,314	5.3	11	60-Vanderbilt
TOTALS	556	3,078	5.5	26	63-Vanderbilt
2 Arian Fost	t <b>er,</b> RB (2005-08	3), San Diego, Cali	f.		
	Att.	Yards	Avg.	TDs	LP
2005	183	879	4.8	5	66-Vanderbilt
2006	91	322	3.5	5	69-California
2007	245	1,193	4.9	12	59-Arkansas
2008	131	570	4.4	1	41-UCLA
TOTALS	650	2.964	4.6	23	69-California
3. James Ste	wart, RB (1991	-94), Morristown			
	Átt.	Yards	Avg.	TDs	LP
1991	190	939	4.9	8	30-Mississippi
1992	85	386	4.5	7	30-USL
1993	86	537	6.2	9	52-S. Carolina
1994	170	1,028	6.1	11	71-Georgia
TOTALS	531	2,890	5.4	35	71-Georgia
4. Johnnie J	ones, RB (1981-	84), Munford			
	Att.	Yards	Avg.	TDs	LP
1981	4	25	6.3	0	18-Colorado State
1982	93	421	4.5	4	42-Vanderbilt
1983	191	1,116	5.8	5	70-Vanderbilt
1984	229	1,290	5.6	10	61-Memphis State
TOTALS	517	2,852	5.5	19	70-Vanderbilt
5. Jamal Lev	<b>vis,</b> RB (1997-99				
	Att.	Yards	Avg.	TDs	LP
1997	232	1,364	5.9	7	65-S. Carolina
1998	73	497	6.8	3	67-Auburn
1999	182	816	4.5	7	70-S. Carolina
TOTALS	487	2,677	5.5	17	70-S. Carolina

Others	Att.	Yds.	Avg.	TDs
6. Cedric Houston, 2001-04	501	2,634	5.4	17
7. Jay Graham, 1993-96	540	2,609	4.8	25
8. Montario Hardesty, 2005-09	560	2,391	4.3	26
9. Curt Watson, 1969-71	529	2,364	4.5	22
10. Reggie Cobb, 1987-89	445	2,360	5.3	26
11. Travis Stephens, 1997-01	488	2,336	4.8	21
12. Charlie Garner, 1992-93	313	2,091	6.7	10
13. Aaron Hayden, 1991-94	393	2,061	5.2	12
14. Stanley Morgan, 1973-76	353	1,952	5.5	28
15. Gerald Riggs Jr., 2002-05	383	1,893	4.9	10
16. Beattie Feathers, 1931-33	309	1,888	7.2	27
17. Andy Kozar, 1950-52	350	1,837	5.2	27
18. Tony Thompson, 1986-90	336	1,759	5.2	20
19. Haskel Stanback, 1971-73	391	1,730	4.4	20
20. James Berry, 1978-81	419	1,721	4.1	18
21. William Howard, 1984-87	398	1,711	4.3	21
22. Keith Davis, 1985-88	322	1,704	5.3	10




Arian Foster





Johnnie Jones




Jamal Lewis

#### **Year-By-Year Leaders**

<b>Year</b> 1950	<b>Name</b> Andy Kozar	<b>Att.</b> 106	<b>Net</b> 543	TDs 9	<b>Avg.</b> 5.1	*Per gm.
1950	Hank Lauricella	111	881	8	7.9	
1952	Andy Kozar	122	660	7	5.4	
1953	Jimmy Wade	158	675	12	4.3	
1954	Tom Tracy	116	794	4	6.8	
1955	Johnny Majors	183	657	6	3.6	
1956	Tommy Bronson	105	562	8	5.4	
1957	Bobby Gordon	167	526	7	3.2	
1958	Bill Majors	148	294	2	1.9	
1959	Glenn Glass	75	261	4	3.5	
1960	Glenn Glass	90	478	8	5.3	
1961	Mallon Faircloth	123	475	6	3.9	
1962	George Canale	79	455	4	5.8	
1963	Mallon Faircloth	137	652	3	4.8	
1964	Stan Mitchell	94	325	1	3.5	
1965	Walter Chadwick	101	470	5	4.7	
1966	Charlie Fulton	109	463	2	4.2	
1967	Walter Chadwick	144	645	11	4.5	
1968	Richard Pickens	133	736	2	5.5	
1969	Curt Watson	146	807	6	5.5	
1970	Curt Watson	190	791	7	4.3	79.1
1971	Curt Watson	193	766	9	4.0	76.6
1972	Haskel Stanback	183	890	13	4.9	89.0
1973	Haskel Stanback	165	682	7	4.1	62.0
1974	Stanley Morgan	128	723	11	5.6	65.7
1975	Stanley Morgan	133	809	8	6.1	73.5
1976	Bobby Emmons	75	462	3	6.2	42.0
1977	Kelsey Finch	154	770	8	5.0	70.0
1978	Jimmy Streater	146	593	10	4.1	53.9
1979	Hubert Simpson	157	792	6	5.0	72.0
1980	James Berry	131	543	7	4.1	49.3
1981	James Berry	129	500	6	3.9	55.5
1982	Chuck Coleman	113	600	5	5.3	54.5
1983	Johnnie Jones	191	1116	5	5.8	111.6
1984	Johnnie Jones	229	1290	10	5.6	117.2
1985	Keith Davis	141	684	2	4.9	68.4
1986	William Howard	177	787	14	4.4	98.4
1987	Reggie Cobb	237	1197	17	5.1	99.8
1988	Reggie Cobb	118	547	3	4.6	68.4
1989	Chuck Webb	209	1236	12	5.9	123.6
1990	Tony Thompson	219	1261	16	5.8	105.1
1991	James Stewart	190	939	8	4.9	85.4
1992	Charlie Garner	154	928	2	6.0	84.4
1993	Charlie Garner	159	1161	8	7.3	116.1
1994	James Stewart	170	1028	11	6.1	93.5
1995	Jay Graham	272	1438	12	5.3	130.7
1996	Jay Graham	179	797	11	4.6	72.5
1997	Jamal Lewis	232	1364	7	5.9	113.6
1998	Travis Henry	176	970	7	5.5	80.8
1999	Jamal Lewis	182	816	7	4.5	81.6
2000	Travis Henry	253	1314	11	5.2	119.5
2001	Travis Stephens	291	1464	10	5.0	122.0
2002	Cedric Houston	153	779	6	5.1	64.9
2003	Cedric Houston	149	744	2	5.0	62.0
2004	Gerald Riggs Jr.	193	1107	6	5.7	85.2
2005	Arian Foster	183	879	5	4.8	79.9
2006	LaMarcus Coker	108	696	5	6.4	63.3
2007	Arian Foster	245	1193	12	4.9	85.2
	Arian Foster	131	570	1	4.4	51.8
2008	711101111 05101					
2008 2009	Montario Hardesty	282	1,345	13	4.8	103.5





■ Erik Ainge set season records for attempts and completions in 2007.

#### **Individual Game**

Attempts—65, Peyton Manning vs. Florida 1996 Completions—37, Peyton Manning vs. Florida 1996; A.J Suggs vs. LSU 2000

**Interceptions**—4, Bobby Scott vs. Auburn 1970; Jeff Francis vs. Alabama 1987; Peyton Manning vs. Florida 1996; Erik Ainge vs. Auburn 2004

Completion Percentage (Min. 10 atts.)—95.8, Tee Martin vs. South Carolina 1998 (23 of 24)

Consecutive Completions—\*23, Tee Martin vs. South Carolina 1998

Yards—523, Peyton Manning vs. Kentucky 1997

Most Yards One Half—305, Jonathan Crompton vs. Mem-

Touchdown Passes—7, Erik Ainge vs. Kentucky 2007 **Longest Gain**—90, Casey Clausen to Mark Jones vs. Georgia

#### **Individual Season**

Attempts—519, Erik Ainge 2007 Completions—325, Erik Ainge 2007

Interceptions—16, Jimmy Streater 1979

Completion Percentage (Min. 100 atts.)—64.9, Daryl Dickey 1985 (85 of 131); (Min. 200 atts.)—64.6, Heath Shuler 1993 (184 of 285); (Min. 300 atts.)—67.0, Erik Ainge 2006 (233 of 348); (Min. 400 atts.)—62.6, Erik Ainge 2007 (325 of 519)

Lowest Interception Percentage (Min. 100 atts.)—0.76, Daryl Dickey 1985 (1 in 131); (Min. 200 atts.)—1.05, Peyton Manning 1995 (4 in 380); (Min. 300 atts.)—1.05, Peyton Manning 1995 (4 in 380); (Min. 400 atts.)—1.93, Erik Ainge 2007 (10 in 519)

Yards—3,819, Peyton Manning 1997

Touchdown Passes—36, Peyton Manning 1997

Consecutive Games Throwing TD Pass-12, Heath Shuler 1993 Consecutive Completions—\*24, Tee Martin 1998 (1 vs. Alabama, 23 vs. South Carolina)

Consecutive Attempts Without Interception—143, Casey Clausen 2003

#### **Individual Career**

Attempts—1,381, Peyton Manning 1994-97

**Completions**—863, Peyton Manning 1994-97

Completion Percentage—(Min. 100 atts.) 63.0, Daryl Dickey 1981-85 (102 of 162); (Min. 400 atts.) 62.5, Peyton Manning 1994-97 (863 of 1,381); (Min. 500 atts.) 62.5, Peyton Manning 1994-97 (863 of 1,381); (Min. 750 atts.) 62.5, Peyton Manning 1994-97 (863 of 1,381)

Yards—11,201, Peyton Manning 1994-97

Touchdown Passes—89, Peyton Manning 1994-97

Consecutive Games Throwing TD Pass —18, Heath Shuler, Oct. 17, 1992-Jan. 1, 1994

Interceptions - 38, Andy Kelly 1988-91

Lowest Interception Percentage—(Min. 150 atts.) 1.23, Daryl Dickey 1981-85 (2 in 162); (Min. 400 atts.) 2.34, Heath Shuler 1991-93 (12 in 513); (Min. 500 atts.) 2.34, Heath Shuler 1991-93 (12 in 513); (Min. 750 atts.) 2.39, Peyton Manning 1994-97 (33 in 1,381)

#### Game Attempts

Name vs. Opp., Year	Attempts
Peyton Manning vs. Florida, 1996	65
Andy Kelly vs. Notre Dame, 1990	60
A.J. Suggs vs. LSU, 2000 (ot)	59
Andy Kelly vs. Florida, 1991	56
Casey Clausen vs. Clemson, 2004*	55
Andy Kelly vs. Colorado, 1990	55
Peyton Manning vs. Southern Miss., 1997	53
Peyton Manning vs. Florida, 1997	51
Peyton Manning vs. UCLA, 1997	49
Erik Ainge vs. California, 2007	47
Casey Clausen vs. Auburn, 2003	47
Erik Ainge vs. Alabama, 2006	46
Peyton Manning vs. Arkansas, 1995	46

Erik Ainge vs. Kentucky, 2007	45
Bubba Wyche vs. Auburn, 1968	45

#### **Game Completions**

Name vs. Opp., Year	Completions
Peyton Manning vs. Florida, 1996	37
A.J. Suggs vs. LSU, 2000 (ot)	37
Peyton Manning vs. Arkansas, 1995	35
Peyton Manning vs. Southern Miss., 199	7 35
Andy Kelly vs. Notre Dame, 1990	35
Andy Kelly vs. Colorado, 1990	33
Andy Kelly vs. Florida, 1991	33
Erik Ainge vs. California, 2007	32
Casey Clausen vs. Clemson, 2004*	31
Peyton Manning vs. Georgia, 1997	31
Peyton Manning vs. Georgia, 1996	31
Casey Clausen vs. Florida, 2002	30
Casey Clausen vs. Auburn, 2003	30

#### Game Yards (360 or more)

Name vs. Opp., Year	Yards
Peyton Manning vs. Kentucky, 1997	523
Peyton Manning vs. Florida, 1996	492
Peyton Manning vs. Northwestern, 1997*	408
Peyton Manning vs. Southern Mississippi, 1997	399
Andy Kelly vs. Notre Dame, 1990	399
Erik Ainge vs. Kentucky, 2007	397
Casey Clausen vs. Michigan, 2001*	393
Andy Kelly vs. Florida, 1991	392
Tony Robinson vs. UCLA, 1985	387
Bobby Scott vs. Florida, 1970	385
Casey Clausen vs. Clemson, 2004*	384
Peyton Manning vs. Arkansas, 1995	384
Peyton Manning vs. Auburn, 1997	373
Peyton Manning vs. Georgia, 1996	371
Tony Robinson vs. Florida, 1984	371
Andy Kelly vs. Colorado, 1990	368
Peyton Manning vs. South Carolina, 1996	362
Casey Clausen vs. Kentucky, 2000 * Bowl game	362
•	

#### **Season Attempts** Name Vear

ivallie, i ear	Attempts
Erik Ainge, 2007	519
Peyton Manning, 1997	477
Casey Clausen, 2003	412
Jonathan Crompton, 2009	384
Peyton Manning, 1996	380
Peyton Manning, 1995	380
Andy Kelly, 1991	361
Casey Clausen, 2001	354
Erik Ainge, 2006	348
Jeff Francis, 1988	314
Casey Clausen, 2002	310
Tee Martin, 1999	305

Season Completions	
Name, Year	Completions
Erik Ainge, 2007	325
Peyton Manning, 1997	287
Peyton Manning, 1995	244
Peyton Manning, 1996	243
Erik Ainge, 2006	233
Casey Clausen, 2003	233

228

227

224

194

#### **Season Yards**

Andy Kelly, 1991

Casey Clausen, 2001

Casev Clausen, 2002

Jonathan Crompton, 2009

Season Completions

Name, Year	Yards
Peyton Manning, 1997	3,819
Erik Ainge, 2007	3,522
Peyton Manning, 1996	3,287
Erik Ainge, 2006	2,989
Casey Clausen, 2001	2,969
Casey Clausen, 2003	2,968
Peyton Manning, 1995	2,954
Jonathan Crompton, 2009	2,800
Andy Kelly, 1991	2,759
Heath Shuler, 1993	2,353

#### Career Attempts

Name, Years	Attempts
Peyton Manning, 1994-97	1,381
Casey Clausen, 2000-03	1,270
Erik Ainge, 2004-07	1,210
Andy Kelly, 1988-91	846
Jeff Francis, 1985-88	768
Jonathan Crompton, 2006-09	629
Tee Martin, 1996-99	588
Alan Cockrell, 1981-83	568
Heath Shuler, 1991-93	513
Bobby Scott, 1968-70	498

#### **Career Completions**

Attomate

Completions
863
775
733
514
476
348
326
317
316
258

#### **Career Yards**

1. Peyton i	<b>/lanning,</b> OB (	(1994-97), New (	Orleans. La.		
,	Att.	Comp.	Pct.	Yards	TDs
1994	144	89	61.8	1,141	11
1995	380	244	64.2	2,954	22
1996	380	243	63.9	3,287	20
1997	477	287	60.2	3,819	36
TOTALS	1,381	863	62.5	11,201	89
2. Casey Cl	ausen, QB (20 Att.	000-03), Northrid	ge, Calif. <b>Pct.</b>	Yards	TDs
2000	194	121	64.2	1,473	15
2001	354	227	64.1	2,969	22
2002	310	194	62.6	2,297	11
2003	412	233	56.6	2,968	27
TOTALS	1,270	775	61.0	9,707	75
3 Frik Aine	OR (2004-0	07), Hillsboro, Or	Δ		
J. LIIK AIII	Att.	Comp.	Pct.	Yards	TDs
2004	198	109	55.1	1,452	17
2005	145	66	45.5	737	5
2006	348	233	67.0	2,989	19
2007	519	325	62.9	3,522	31
TOTALS	1210	733	60.6	8,700	72
				-,	
4. Andy Ke	<b>lly,</b> QB (1988-	91), Dayton			
	Att.	Comp.	Pct.	Yards	TDs
1988	25	15	60.0	98	0
1989	156	92	59.0	1,299	7
1990	304	179	58.9	2,241	14
1991	361	228	63.2	2,759	15
				,	
TOTALS	846	514	60.8	6,397	36
TOTALS	846		60.8	,	
TOTALS	846	514	60.8	,	
TOTALS  5. Jeff Fran  1985	846 cis, QB (1985- Att. 20	<b>514</b> 88), Mt. Prospec <b>Comp.</b> 14	60.8 t, III. Pct. 70.0	<b>6,397 Yards</b> 172	<b>TDs</b>
<b>5. Jeff Fran</b> 1985 1986	846 cis, QB (1985- Att. 20 233	514 -88), Mt. Prospec Comp. 14 150	60.8 t, III. Pct. 70.0 64.4	<b>Yards</b> 172 1,946	<b>TDs</b> 1 9
TOTALS  5. Jeff Fran  1985	<b>846</b> cis, QB (1985- Att. 20	<b>514</b> 88), Mt. Prospec <b>Comp.</b> 14	60.8 t, III. Pct. 70.0	<b>6,397 Yards</b> 172	<b>TDs</b>
TOTALS  5. Jeff Fran  1985 1986 1987 1988	846 cis, QB (1985- Att. 20 233 201 314	514 88), Mt. Prospec Comp. 14 150 121 191	60.8 t, III. Pct. 70.0 64.4 60.2 60.8	<b>Yards</b> 172 1,946 1,512 2,237	<b>TDs</b> 1 9 8 13
<b>5. Jeff Fran</b> 1985 1986 1987	846 cis, QB (1985- Att. 20 233 201	514 88), Mt. Prospec Comp. 14 150 121	60.8 t, III. Pct. 70.0 64.4 60.2	<b>Yards</b> 172 1,946 1,512	<b>TDs</b> 1 9 8
TOTALS  5. Jeff Fran  1985 1986 1987 1988 TOTALS  Others	846 cis, QB (1985- Att. 20 233 201 314 768 Att.	514 88), Mt. Prospec Comp. 14 150 121 191 476 Comp.	60.8 t, III. Pct. 70.0 64.4 60.2 60.8	<b>Yards</b> 172 1,946 1,512 2,237	<b>TDs</b> 1 9 8 13
TOTALS  5. Jeff Fran  1985 1986 1987 1988 TOTALS  Others	846 cis, QB (1985- Att. 20 233 201 314 768 Att. tin, QB (1996-9	514 88), Mt. Prospec Comp. 14 150 121 191 476 Comp. 99), Mobile, Ala.	60.8 t, III. Pct. 70.0 64.4 60.2 60.8 62.0	Yards 172 1,946 1,512 2,237 5,867 Yds.	36  TDs  1 9 8 13 31  TDs
TOTALS  5. Jeff Fran  1985 1986 1987 1988 TOTALS  Others 6. Tee Mar	846 cis, QB (1985- Att. 20 233 201 314 768 Att. tin, QB (1996-588	514 88), Mt. Prospec Comp. 14 150 121 191 476  Comp. 99), Mobile, Ala. 326	60.8 t, III. Pct. 70.0 64.4 60.2 60.8 62.0 Pct.	6,397  Yards 172 1,946 1,512 2,237 5,867  Yds. 4,592	TDs 1 9 8 13 31
TOTALS  5. Jeff Fran  1985 1986 1987 1988 TOTALS  Others 6. Tee Mar	846 cis, QB (1985- Att. 20 233 201 314 768 Att. tin, QB (1996-588	514 88), Mt. Prospec Comp. 14 150 121 191 476 Comp. 99), Mobile, Ala.	60.8 t, III. Pct. 70.0 64.4 60.2 60.8 62.0 Pct.	6,397  Yards 172 1,946 1,512 2,237 5,867  Yds. 4,592	36  TDs  1 9 8 13 31  TDs
TOTALS  5. Jeff Fran  1985 1986 1987 1988 TOTALS  Others 6. Tee Mar  7. Jonatha	846 cis, QB (1985- Att. 20 233 201 314 768 Att. tin, QB (1996-5 588 n Crompton, C 629 huler, QB (199	514 -88), Mt. Prospec Comp	60.8 t, III. Pct. 70.0 64.4 60.2 60.8 62.0 Pct. 55.4 synesville, N.C 55.3 y, N.C.	6,397  Yards 172 1,946 1,512 2,237 5,867  Yds.  4,592 4,187	36  TDs 1 9 8 13 31  TDs 32 36
TOTALS  5. Jeff Fran  1985 1986 1987 1988 TOTALS  Others 6. Tee Mar  7. Jonatha 8. Heath St	846 cis, QB (1985- Att. 20 233 201 314 768 Att. tin, QB (1996-6 629 huler, QB (199 513	514 -88), Mt. Prospec Comp	60.8 t, III. Pct. 70.0 64.4 60.2 60.8 62.0 Pct. 55.4 synesville, N.C 55.3 sy, N.C. 61.6	Yards 172 1,946 1,512 2,237 5,867 Yds. 4,592	36  TDs 1 9 8 13 31  TDs 32
TOTALS  5. Jeff Fran  1985 1986 1987 1988 TOTALS  Others 6. Tee Mar  7. Jonatha 8. Heath St	846 cis, QB (1985- Att. 20 233 201 314 768 Att. tin, QB (1996-6 629 huler, QB (199 513	514 -88), Mt. Prospec Comp	60.8 t, III. Pct. 70.0 64.4 60.2 60.8 62.0 Pct. 55.4 synesville, N.C 55.3 sy, N.C. 61.6	6,397  Yards 172 1,946 1,512 2,237 5,867  Yds.  4,592 4,187	36  TDs 1 9 8 13 31  TDs 32 36
TOTALS  5. Jeff Fran  1985 1986 1987 1988 TOTALS  Others 6. Tee Mar 7. Jonatha 8. Heath St 9. Alan Coo	846 cis, QB (1985- Att. 20 233 201 314 768 Att. tin, QB (1996-588 n Crompton, C 629 huler, QB (199 513 ckrell, QB (198 568 streater, QB (19	514  .88), Mt. Prospec Comp.  14 150 121 191 476  Comp.  99), Mobile, Ala. 326 QB (2006-09), Wa 348 1-93), Bryson Cit 316 .1-83), Joplin, Mc 317 976-79), Sylva, N	60.8 t, III. Pct. 70.0 64.4 60.2 60.8 62.0 Pct. 55.4 synesville, N.C 55.3 yy, N.C. 61.6 o.	Yards 172 1,946 1,512 2,237 5,867  Yds. 4,592 4,187 4,088 3,823	36  TDs 1 9 8 13 31  TDs 32 36 36 26
1985 1986 1987 1988 TOTALS  Others 6. Tee Mar 7. Jonatha 8. Heath Sl 9. Alan Coo	846 cis, QB (1985- Att. 20 233 201 314 768  Att. tin, QB (1996-588 n Crompton, C 629 huler, QB (199 513 ckrell, QB (198 568 streater, QB (194 467	514 -88), Mt. Prospec Comp.  14 -150 -121 -191 -476  Comp. 99), Mobile, Ala326 -28 (2006-09), Wa -348 -1-93), Bryson Cit -316 -1-83), Joplin, Mc -317 -976-79), Sylva, N -241	60.8 t, III. Pct. 70.0 64.4 60.2 60.8 62.0 Pct. 55.4 synesville, N.C. 55.3 y, N.C. 61.6 o. 55.8 .C. 51.6	Yards 172 1,946 1,512 2,237 5,867  Yds. 4,592 4,187 4,088	36  TDs 1 9 8 13 31  TDs 32 36 36
1985 1986 1987 1988 TOTALS  Others 6. Tee Mar 7. Jonatha 8. Heath Sl 9. Alan Coo	846 cis, QB (1985- Att. 20 233 201 314 768  Att. tin, QB (1996-588 n Crompton, C 629 huler, QB (199 513 ckrell, QB (198 568 streater, QB (194 467	514  .88), Mt. Prospec Comp.  14 150 121 191 476  Comp.  99), Mobile, Ala. 326 QB (2006-09), Wa 348 1-93), Bryson Cit 316 .1-83), Joplin, Mc 317 976-79), Sylva, N	60.8 t, III. Pct. 70.0 64.4 60.2 60.8 62.0 Pct. 55.4 synesville, N.C. 55.3 y, N.C. 61.6 o. 55.8 .C. 51.6	Yards 172 1,946 1,512 2,237 5,867  Yds. 4,592 4,187 4,088 3,823	36  TDs 1 9 8 13 31  TDs 32 36 36 26
1985 1986 1987 1988 TOTALS  Others 6. Tee Mar 7. Jonatha 8. Heath Sl 9. Alan Coo 10. Jimmy S	846 cis, QB (1985- Att. 20 233 201 314 768  Att. tin, QB (1996-658 n Crompton, C629 huler, QB (199 513 ckrell, QB (198 558 streater, QB (198 650t, QB (1968 498	514 -88), Mt. Prospec Comp. 14 150 121 191 476  Comp. 99), Mobile, Ala. 326 QB (2006-09), Wa 348 1-93), Bryson Cit 316 -1-83), Joplin, Mc 317 976-79), Sylva, N 241 3-70), Rossville, C	60.8 t, III. Pct. 70.0 64.4 60.2 60.8 62.0 Pct. 55.4 synesville, N.C. 55.3 y, N.C. 61.6 o. 55.8 .C. 47.4	Yards 172 1,946 1,512 2,237 5,867  Yds. 4,592 4,187 4,088 3,823 3,433	36  TDs 1 9 8 13 31  TDs 32 36 36 26 17
1985 1986 1987 1988 TOTALS  Others 6. Tee Mar 7. Jonatha 8. Heath Sl 9. Alan Coo 10. Jimmy S	846 cis, QB (1985- Att. 20 233 201 314 768  Att. tin, QB (1996-658 n Crompton, C629 huler, QB (199 513 ckrell, QB (198 558 streater, QB (198 650t, QB (1968 498	514 -88), Mt. Prospec Comp. 14 150 121 191 476  Comp. 99), Mobile, Ala. 326 QB (2006-09), Wa 348 1-93), Bryson Cit 316 -1-83), Joplin, Mo 317 976-79), Sylva, N 241 3-70), Rossville, C 236	60.8 t, III. Pct. 70.0 64.4 60.2 60.8 62.0 Pct. 55.4 synesville, N.C. 55.3 y, N.C. 61.6 o. 55.8 .C. 47.4	Yards 172 1,946 1,512 2,237 5,867  Yds. 4,592 4,187 4,088 3,823 3,433	36  TDs 1 9 8 13 31  TDs 32 36 36 26 17
TOTALS  5. Jeff Fran  1985 1986 1987 1988 TOTALS  Others 6. Tee Mar  7. Jonatha 8. Heath St 9. Alan Coo  10. Jimmy S  11. Bobby S  12. Dewey N	846 cis, QB (1985-Att. 20 233 201 314 768 Att. tin, QB (1996-629 huler, QB (1996-629 huler, QB (198 568 streater, QB (1964 407 cott, QB (1968 498 Warren, QB (1940)	514  -88), Mt. Prospectomp.  14  150  121  191  476  Comp.  99), Mobile, Ala. 326  QB (2006-09), Wa 348  1-93), Bryson Cit 316  -1-83), Joplin, Mc 317  976-79), Sylva, N 241  3-70), Rossville, C 236  965-67), Savanna	60.8 t, III. Pct. 70.0 64.4 60.2 60.8 62.0 Pct. 55.4 synesville, N.C. 55.3 y, N.C. 61.6 o. 55.8 i.C. 47.4 ah, Ga. 58.6	Yards 172 1,946 1,512 2,237 5,867  Yds. 4,592 4,187 4,088 3,823 3,433 3,371	36  TDs 1 9 8 13 31  TDs 32 36 36 26 17 32
TOTALS  5. Jeff Fran  1985 1986 1987 1988 TOTALS  Others 6. Tee Mar  7. Jonatha 8. Heath St 9. Alan Coo  10. Jimmy S  11. Bobby S  12. Dewey N	846 cis, QB (1985-Att. 20 233 201 314 768 Att. tin, QB (1996-629 huler, QB (1996-629 huler, QB (198 568 streater, QB (1964 407 cott, QB (1968 498 Warren, QB (1940)	514  88), Mt. Prospectomp. 14 150 121 191 476  Comp. 99), Mobile, Ala. 326 QB (2006-09), Wa 348 1-93), Bryson Cit 316 1-83), Joplin, Mc 317 976-79), Sylva, N 241 3-70), Rossville, C 236 965-67), Savanna 258	60.8 t, III. Pct. 70.0 64.4 60.2 60.8 62.0 Pct. 55.4 synesville, N.C. 55.3 y, N.C. 61.6 o. 55.8 i.C. 47.4 ah, Ga. 58.6	Yards 172 1,946 1,512 2,237 5,867  Yds. 4,592 4,187 4,088 3,823 3,433 3,371	36  TDs 1 9 8 13 31  TDs 32 36 36 26 17 32

Consecutive Games Throwing TD Pass	Consecutive	Games	Throwing	TD Pass
------------------------------------	-------------	-------	----------	---------

Gm.	Name	Dates
18	Heath Shuler	Oct. 17, 1992-Jan. 1, 1994
13	Tony Robinson	Sept. 29, 1984-Oct. 12, 1985
12	Casey Clausen	Nov. 3, 2001-Oct. 5, 2002
11	Peyton Manning	Jan. 1-Nov. 23, 1996
11	Erik Ainge	Sept. 5, 2004-Sept. 17, 2005
10	Andy Kelly	Nov. 10, 1990-Oct. 12, 1991

#### **Consecutive Attempts Without an Interception**

Att.	Name	Year
143	Casey Clausen	2003
142	Jonathan Crompton	2009
136	Erik Ainge	2006
132	Peyton Manning	1995
118	Erik Ainge	2007
106	Daryl Dickey	1985
106	Nick Stephens	2008

#### **Consecutive Completions**

Name, Game	Date
Tee Martin vs. Alabama/at S. Carolina	10/24-31/98
Erik Ainge vs. Air Force	9/9/06
Jeff Francis vs. Indiana (Peach)	1/2/88
Casey Clausen vs. Kentucky	11/18/00
Peyton Manning vs. Kentucky	11/22/97
Heath Shuler vs. Louisville	11/16/93
	Tee Martin vs. Alabama/at S. Carolina Erik Ainge vs. Air Force Jeff Francis vs. Indiana (Peach) Casey Clausen vs. Kentucky Peyton Manning vs. Kentucky

#### **Most Passing Yards in One Half**

Yds.	Name	Opp./Year (Half)
305	Jonathan Crompton	Memphis 2009 (1st)
285	Peyton Manning	Northwestern 1997 (1st)
282	Bobby Scott	Florida 1970 (1st)
278	Peyton Manning	Kentucky 1997 (1st)
278	Jeff Francis	Alabama 1987 (1st)

#### **Longest Plays**

Yds.	Players (QB to Receiver)	Opp./Year					
90	Casey Clausen to Mark Jones	Georgia 2003					
87	Andy Kelly to Carl Pickens	Auburn 1991					
85	Alan Cockrell to Clyde Duncan	Vanderbilt 1983					
85	Jimmy Streater to Anthony Hancock	Vanderbilt 1979					
84	Erik Ainge to Robert Meachem	Memphis 2006					
84	Andy Kelly to Anthony Morgan	Arkansas 1990					
82	Andy Kelly to Alvin Harper	Auburn 1990					
82	Bobby Scott to Lester McClain	Memphis St. 1969					
*81	Condredge Holloway to Tommy West	Vanderbilt 1974					
80	Erik Ainge to Robert Meachem	California 2006					
80	Casey Clausen to Donte Stallworth	Vanderbilt 2001					
80	Peyton Manning to Peerless Price	Kentucky 1996					
80	Peyton Manning to Joey Kent	Alabama 1995					
80	Steve Alatorre to Willie Gault	Vanderbilt 1981					
80	Alan Cockrell to Lenny Taylor	Alabama 1983					
80	Alan Cockrell to Clyde Duncan	Alabama 1983					
*N/	***************************************						


<sup>\*</sup>Non-scoring play

Year-	-By-Y	ear	Leaders

Year	Name	Att.	Comp.	Int.	Pct.	TD	Yds.	Avg.*
1950	Hank Lauricella	72	23	7	31.9	5	364	
1951	Hank Lauricella	51	24	5	47.1	5	352	
1952	Pat Shires	38	15	3	39.5	4	252	
1953	Jimmy Wade	63	25	7	39.7	5	451	
1954	Johnny Majors	24	8	4	33.3	0	107	
1955	Johnny Majors	65	36	5	55.4	5	476	
1956	Johnny Majors	59	36	3	61.0	5	552	
1957	Bobby Gordon	40	20	7	50.0	2	260	
1958	Bill Majors	25	17	1	68.0	2	215	
1959	Gene Étter	36	22	4	61.1	3	298	
1960	Glenn Glass	26	11	2	42.3	2	167	
1961	Mallon Faircloth	52	31	0	59.6	8	460	
1962	Bobby Morton	40	20	0	50.0	3	305	
1963	Mallon Faircloth	75	31	6	41.3	3	509	
1964	Art Galiffa	59	29	4	49.2	1	338	
1965	Dewey Warren	79	44	4	55.7	3	588	
1966	Dewey Warren	229	136	7	59.0	18	1,716	
1967	Dewey Warren	132	78	5	59.1	6	1,053	
1968	Bubba Wyche	237	134	7	56.1	14	1,539	
1969	Bobby Scott	191	92	9	48.2	14	1,352	
1970	Bobby Scott	252	118	15	46.9	14	1,697	154.3
1971	Jim Maxwell	102	46	8	45.0	1	544	49.5
1972	Condredge Holloway	120	73	3	60.8	3	807	80.7
1973	Condredge Holloway	154	89	4	57.8	10	1,149	104.5
1974	Condredge Holloway	133	76	5	57.1	5	1,146	104.2
1975	Randy Wallace	145	72	11	49.7	8	1,318	109.8
1976	Randy Wallace	130	68	6	52.4	4	1,046	95.1
1977	Jimmy Streater	105	59	4	56.2	4	742	74.2
1978	Jimmy Streater	198	101	10	51.0	4	1,418	128.9
1979	Jimmy Streater	161	80	16	49.7	9	1,256	139.5
1980	Steve Alatorre	119	58	10	48.7	5	747	74.7
1981	Steve Alatorre	154	81	10	52.6	8	1,171	117.1
1982 1983	Alan Cockrell	294 243	174 128	15 10	59.2 52.7	12 13	2,021	183.7 153.0
1983	Alan Cockrell Tony Robinson	243 253	128	9	52.7 61.1	14	1,683	196.3
1985	Tony Robinson	143	91	7	63.6	8	1,963 1,246	249.2
1986	Jeff Francis	233	150	6	64.4	9	1,246	176.9
1987	Jeff Francis	201	121	8	60.2	8	1,512	168.0
1988	Jeff Francis	314	191	11	60.8	13	2,237	203.3
1989	Andy Kelly	156	92	9	59.0	7	1,299	129.9
1990	Andy Kelly	304	179	14	58.9	14	2,241	186.8
1991	Andy Kelly	361	228	15	63.1	15	2,759	250.8
1992	Heath Shuler	224	130	4	58.0	10	1,712	155.6
1993	Heath Shuler	285	184	8	64.6	25	2,353	213.9
1994	Peyton Manning	144	89	6	61.8	11	1,141	114.1
1995	Peyton Manning	380	244	4	64.2	22	2,954	268.5
1996	Peyton Manning	380	243	12	63.9	20	3,287	298.8
1997	Peyton Manning	477	287	11	60.2	36	3,819	318.3
1998	Tee Martin	267	153	6	57.3	19	2,164	180.3
1999	Tee Martin	305	165	9	54.1	12	2,317	210.6
2000	Casey Clausen	194	121	6	62.4	15	1,473	163.7
2001	Casey Clausen	354	227	9	64.1	22	2,969	247.4
2002	Casey Clausen	310	194	7	62.6	11	2,297	208.8
2003	Casey Clausen	412	233	9	56.6	27	2,968	228.3
2004	Erik Ainge	198	109	9	55.1	17	1,452	161.3
2005	Rick Clausen	209	120	6	57.4	6	1,441	160.1
2006	Erik Ainge	348	233	9	67.0	19	2,989	240.6
2007	Erik Ainge	519	325	10	62.9	31	3,522	251.6
2008	Jonathan Crompton	167	86	5	51.5	4	889	111.1
2009	Jonathan Crompton	384	224	13	58.3	27	2,800	215.4

\*NCAA began compiling per-game averages in 1970.

#### Receiving



■ The extraordinary Joey Kent is near the top of almost all the Vols statistical categories for receivers. The Huntsville, Ala., native hauled in 183 receptions during his four seasons at UT.

#### **Individual Game**

Receptions—13, Carl Pickens vs. Notre Dame 1990; Joey Kent vs. Arkansas 1995

Yards—256, Kelley Washington vs. LSU 2001

Touchdowns—3, Jim Powell vs. Mississippi 1946; Carl Pickens vs. Kentucky 1990; Billy Williams vs. Florida 1993; Marcus Nash vs. Kentucky 1997; Cedrick Wilson vs. Arkansas 2000; Donte' Stallworth vs. Memphis 2001 and Kentucky 2001; Chris Hannon vs. Mississippi State 2003

#### Individual Season

Receptions—76, Marcus Nash 1997

Receptions by Tight End—41, Chris Brown 2007

Yards—1,298, Robert Meachem 2006

Yards by Tight End—493, Jason Witten (2002)

Touchdowns—13, Marcus Nash 1997

Consecutive Games with TD Reception—6, Joey Kent 1995 (8 TDs)

**Touchdowns by Tight End**—7, Austin Denney (1966)

#### **Individual Career**

Receptions—183, Joev Kent 1993-96

Receptions by Tight End—98, Reggie Harper 1977-80

Yards—2,814, Joey Kent 1993-96

Yards by Tight End—1,141, Reggie Harper 1977-80

Touchdowns—25, Joey Kent 1993-96

Consecutive Games with TD Reception—6, Cory Fleming, Jan. 1-Oct. 2, 1993 (9 TDs); Joey Kent 1995 (8 TDs)

Touchdowns by Tight End—9, Austin Denney 1965-66; Ken DeLong 1967-69

#### Most 100-Yard Games

Career: 15, Joey Kent, 1993-96; 11, Marcus Nash, 1994-97 Season: 8, Joey Kent, 1996; 7, Marcus Nash, 1997; 6, Robert Meachem, 2006; 5, Tim McGee, 1985; 5, Carl Pickens, 1990 Consecutive: 7, Joey Kent, 1996

#### Multiple 100-Yard Receivers, Game

Two receivers (16): UCLA 1975 (Seivers 145, West 107); Alabama 1983 (Duncan 137, Taylor 109); UCLA 1985 (McGee 142, Clinkscales 106); Colorado 1990 (Pickens 141, Harper 115); Arkansas 1993 (Faulkner 106, Fleming 101); Alabama 1995 (Kent 117, Nash 100); Northwestern 1997 (Kent 122, Price 110); Georgia 1996 (Kent 110, Nash 106); Florida 1996 (Price 161, Kent 107); UCLA 1996 (Nash 135, Kent 114); UNLV 1996 (Kent 151, Nash 103); Auburn 1997 (Price 161, Nash 126); Kentucky 1997 (Nash 195, Lewis 105); Southern Mississippi 1997 (Copeland 137, Nash 110); Michigan 2002 (Citrus Bowl) (Witten 125, Stallworth 119); Southern Misssissippi 2007 (Taylor 118, Rogers 112)

#### **Career Receptions**

1. Joey Kent, WR (1993-96), Huntsville, Ala.

			·u·us	
199	93	10	209	5
199	94	36	470	4
199	95	69	1,055	9
199	96	68	1,080	7
TO	TALS	183	2,814	25
Otl	ners	No.	Yds.	TDs
2.	Marcus Nash, 1994-97	177	2,447	20
3.	Cedrick Wilson, 1997-2000	159	2,137	24
4.	Peerless Price, 1995-98	147	2,298	19
5.	Jayson Swain, 2003-06	126	1,721	10
6.	Robert Meachem, 2004-06	125	2,140	17
7.	Thomas Woods, 1986-89	124	1,615	7
8.	Tim McGee, 1982-85	123	2,042	15
9.	Larry Seivers, 1973-76	117	1,924	8
10.	Lucas Taylor, 2005-08	113	1,433	6
11.	Craig Faulkner, 1990-93	110	1,705	9
12.	Carl Pickens, 1989-91	109	1,875	13
13.	Anthony Hancock, 1978-81	106	1,826	12
14.	Jeremaine Copeland, 1995-98	103	1,361	10
15.	Alvin Harper, 1987-90	102	1,547	16
16.	Richmond Flowers, 1966-68	101	1,172	9

Career Receiving Yards								
Nam	ie, Years	No.	Yds.	Avg.				
1. Jo	ey Kent, 1993-96	183	2,814	15.4				
2. Ma	arcus Nash, 1994-97	177	2,447	13.8				
3. Pe	erless Price, 1995-98	147	2,298	15.6				
4. Ro	bert Meachem, 2004-06	125	2,140	17.1				
5. Ce	drick Wilson, 1997-2000	159	2,137	13.4				
6.Tin	n McGhee, 1982-85	123	2,042	16.6				
Gan	ne Receptions							
No.	Name "	Op	р	Year				
13	Joey Kent	Arl	kansas	1995				
13	13 Carl Pickens		tre Dame	1990				
12 Alvin Harper			ish. State	1988				
12	David Martin	LSU		2000				
11	Kelley Washington	LS	U	2001				

So. Miss.

Kentucky

Auburn

Kentucky

Clemson

1997

1988

1966

1969

1976

Jeremaine Copeland

Thomas Woods

Johnny Mills

Larry Seivers

Gary Kreis

11

11

11

11

Yards TDs

11	Anthony Hancock	Wisconsin	1981
Gam	e Yardage		
Yds	Player	Opp.	Year
256	Kelley Washington	LSU	2001
225	Johnny Mills	Kentucky	1967
217	Willie Gault	Vanderbilt	1981
201	Carl Pickens	Kentucky	1990
201	Stanley Morgan	TCU	1976
199	Peerless Price	FSU	1998
197	Kelley Washington	Rutgers	2002
196	Anthony Hancock	Wisconsin	1981
195	Marcus Nash	Kentucky	1997
190	Tim McGhee	Vanderbilt	1984

Season Receptions						
No.	Name .	Yards	Year			
76	Marcus Nash	1,170	1977			
73	Lucas Taylor	1,000	2007			
71	Robert Meachem	1,298	2006			
69	Joey Kent	1,055	1995			
68	Joey Kent	1,080	1996			
64	Kelley Washington	1,010	2001			
62	Cedrick Wilson	681	2000			
61	Peerless Price	920	1998			
58	Jeremaine Copeland	732	1997			
58	Thomas Woods	689	1988			
57	Cedrick Wilson	827	1999			
_	37 I					

57	Cedrick Wilson	827	1999				
Seas	Season Yardage						
No.	Name	Rec.	Year				
1,298	Robert Meachem	71	2006				
1,170	Marcus Nash	76	1997				
1,080	Joey Kent	68	1996				
1,055	Joey Kent	69	1995				
1,010	Kelley Washington	64	2001				
1,000	Lucas Taylor	73	2007				
947	Tim McGhee	50	1985				
920	Peerless Price	61	1998				
917	Carl Pickens	53	1990				
877	Carl Pickens	49	1991				

Year-	Year-By-Year Leaders								
Year	Name	No.	YPG	Yds.	TDs	Avg.			
1950	Bert Rechichar	9		205	2	22.8			
1951	John Davis	8		160	1	20.0			
1952	John Davis	14		297	5	21.2			
1953	Jerry Hyde	8		173	3	21.6			
1954	Hugh Garner	5		57	0	10.1			
1955	Buddy Cruze	12		232	4	19.3			
1956	Buddy Cruze	20		357	2	17.9			
1957	Tommy Potts	10		123	1	12.3			
1958	Murray Armstrong	14		195	1	13.9			
1959	Cotton Letner	8		92	8	11.5			
1960	Ken Waddell	8		60	1	7.5			
1961	Hubert McClain	11		149	1	13.5			
1962	John Bill Hudson	15		259	3	17.3			
1963	Buddy Fisher	12		242	2	20.2			
1964	Hal Wantland	21		284	1	13.5			
1965	Johnny Mills	23		328	0	14.3			
1966	Johnny Mills	48		725	4	15.1			
1967	Richmond Flowers	41		585	4	14.3			
1968	Ken DeLong	34		393	3	11.6			
1969	Gary Kreis	38		609	5	16.0			
1970	Joe Thompson	37	3.4	502	4	13.6			
1971	Joe Thompson	15	1.4	247	1	16.5			
1972	Emmon Love	20	1.8	280	1	14.0			
1973	Stanley Morgan	22	2.0	511	4	23.2			
1974	Larry Seivers	25	2.3	347	2	13.9			
1975	Larry Seivers	41	3.7	840	4	20.5			
1976	Larry Seivers	51	4.6	737	2	14.5			
1977	Reggie Harper	30	3.0	331	1	11.0			
1978	Reggie Harper	31	3.1	356	1	11.5			
1979	Anthony Hancock	34	3.1	687	4	20.2			
1980	Anthony Hancock	33	3.0	580	2	17.6			
1981	Anthony Hancock	32	4.0	437	5	13.7			
1982	Willie Gault	50	4.5	668	4	13.4			
1983	Clyde Duncan	33	3.0	640	6	19.4			
1984	Tim McGee	54	4.9	809	6	15.0			
1985	Tim McGee	50	4.5 3.4	947	7 3	18.9			
1986 1987	Joey Clinkscales Thomas Woods	37 26	2.2	511 335	0	13.8 12.9			
1988	Thomas Woods	58	5.3	689	5	11.9			
1989	Thomas Woods	34		511	2	15.0			
1990	Carl Pickens	53	3.1 4.8	917	6	17.3			
1991	Carl Pickens	49	4.5	877	5	17.3			
1992	Cory Fleming	40	3.6	490	2	12.3			
1993	Craig Faulkner	40	3.6	680	6	17.0			
1994	Joey Kent	36	3.3	470	4	13.1			
1995	Joey Kent	69	6.3	1,055	9	15.3			
1996	Joey Kent	68	6.2	1,080	7	15.9			
1997	Marcus Nash	76	6.3	1,170	13	15.4			
1998	Peerless Price	61	5.1	920	10	15.1			
1999	Cedrick Wilson	57	5.2	827	4	14.5			
2000	Cedrick Wilson	62	5.6	681	12	11.0			
2001	Kelley Washington	64	5.3	1,010	5	15.8			
2002	Jason Witten	39	3.0	493	5	12.6			
2003	James Banks	42	3.2	621	6	14.8			
2004	Tony Brown	31	2.4	388	3	12.5			
2005	Robert Meachem	29	2.6	383	2	13.2			
2006	Robert Meachem	71	5.5	1,298	11	18.3			
2007	Lucas Taylor	73	5.2	1,000	5	13.7			
2008	Gerald Jones	30	2.7	323	4	29.4			
2009	Gerald Jones	46	3.8	680	4	56.7			
*NICAA L		ama au	raaac in	1070					

\*NCAA began compiling per-game averages in 1970.

## All-Purpose

#### Year-By-Year Leaders

Year	Player	Plays	Rush	Rec	KOR	PR	IR	Tota
1950	Bert Rechichar	59	126	205	40	349	95	815
1951	Hank Lauricella	117	881	_	116	_	_	997
1952	Andy Kozar	122	660	_		_	_	660
1953	Jimmy Wade	183	675	_	159	235	59	1,128
1954	Tom Tracy	124	794	9	99	_	_	902
1955	Johnny Majors	209	657	_	128	234	_	1,019
1956	Johnny Majors	124	549	_	135	86	_	770
1957	Bobby Gordon	198	526	_	271	231	12	1,040
1958	Bill Majors	173	294	_	252	108	_	654
1959	Bill Majors	133	232	_	135	175	62	604
1960	Glenn Glass	102	225	_	61	81	_	620
1961	Mallon Faircloth	135	475	_ _ _	142	50	_	667
1962	Mallon Faircloth	169	376	_	230	191	59	856
1963	Mallon Faircloth	156	652	_	248	136	_	1,036
1964	Hal Wantland	137	222	284	224	33	_	763
1965	Walter Chadwick	120	470	92	228	_	_	790
1966	Johnny Mills	48	_	725	_	_	_	725
1967	Walter Chadwick	158	645	178	22	_	_	845
1968	Richard Pickens	145	736	96	19	_	_	851
1969	Curt Watson	150	807	28	_	_	_	835
1970	Curt Watson	196	791	54	_	_	_	845
1971	Curt Watson	199	766	30	17	_	_	813
1972	Haskel Stanback	201	890	57	109	_	_	1,056
1973	Stanley Morgan	38	32	511	309	_	_	852
1974	Stanley Morgan	180	723	234	375	255	_	1,587
1975	Stanley Morgan	159	809	13	63	284	_	1,169
1976	Stanley Morgan	135	388	317	136	193	_	1,034
1977	Kelsey Finch	162	770	76	34	_	_	880
1978	Hubert Simpson	117	524	102	13	_	_	639
1979	Hubert Simpson	168	792	75	_	_	_	867
1980	Willie Gault	61	20	240	662	103	_	1,025
1981	Willie Gault	84	16	479	606	381	_	1,482
1982	Willie Gault	95	4	668	549	145	_	1,366
1983	Johnnie Jones	197	1,116	67	_	_	_	1,183
1984	Johnnie Jones	242	1,290	86	_	_	_	1,376
1985	Tim McGee	59	_	947	17	18	_	982
1986	Anthony Miller	72	64	667	522	_	_	1,253
1987	Reggie Cobb	266	1,197	198	326	_	_	1,721
1988	Anthony Morgan	38	20	138	580	_	_	738
1989	Chuck Webb	209	1,236	_	_	_	_	1,236
1990	Tony Thompson	224	1,261	66	_	_	_	1,327
1991	James Stewart	208	939	106	_	_	_	1,045
1992	Charlie Garner	159	928	25	_	_	_	953
1993	Charlie Garner	177	1,161	81	139	_	_	1,381
1994	James Stewart	187	1,028	147	_	_		1,175
1995	Jay Graham	292	1,438	160	_	_	_	1,598
1996	Joey Kent	69	3	1,080	_	_	_	1,083
1997	Jamal Lewis	255	1,364	275	_	_	_	1,639
1998	Peerless Price	79	25	920	389	-3	_	1,331
1999	Jamal Lewis	192	816	193	_	_	_	1,009
2000	Travis Henry	266	1,314	65	_	_	_	1,379
2001	Travis Stephens	310	1,464	169	_	_		1,633
2002	Cedric Houston	153	779	55	_	_	_	834
2003	Mark Jones	65	65	556	_	303	51	975
2004	Gerald Riggs Jr.	206	1,107	37	92			1,236
2005	Arian Foster	199	879	148	37	_	_	1,064
2006	Robert Meachem	77	3	1,298	12	16	_	1,329
2007	Arian Foster	287	1,193	340	117	_	_	1,650
2008	Dennis Rogan	42	_	_	698	62	38	798
2009	Montario Hardesty	307	1,345	302	_	_	_	1,647
								,

#### Caucau Vauda

Career Yar	ds								
1. Stanley Mo	organ, WR/Ti	3 (1973-76),	Easley, S	S.C.					
Year	Plays	Rush	Rec	KOR	PR	IR	Total		
1973	38	32	511	309		_	852		
1974	180	723	234	375	255	_	1,587		
1975 1976	159 135	809 388	13 317	63 136	284 193		1,169 1,034		
TOTALS	512	1, <b>952</b>	1,075	883	732	_	4,642		
TOTALS	312	1,552	1,073	003	132		7,072		
Others			Plays	Rush	Rec	KOR	PR	IR	Total
	ult, 1979-82		252	40	1,482	1,854	659	_	4,035
	ster, 2005-08		740	2,964	742	174	_	_	3,880
	ewart, 1991-		585	2,890	463	_	_	_	3,353
	enry, 1997-20		577 526	3,078	98 484	_	_	_	3,176
	wis, 1997-99 Jones, 1981-		543	2,677 2,852	220		_	_	3,161 3,072
	obb, 1987-8		494	2,360	360	326	_	_	3,046
	ouston, 2001		540	2,634	369	J20 			3,003
	Price, 1995-9		177	127	2,289	480	4	_	2,900
	afego, 1937		335	1,589		391	883	_	2,863
	ens, 1989-91		161	11	1,875	777	135	50	2,848
	am, 1993-96		540	2,609	233	_	_	_	2,842
14. Joey Ken	t, 1993-96		185	-6	2,814	_	_	_	2,808
	Hardesty, 2	005-09	598	2,391	405	_	_	_	2,796
Season Ya	ude .								
Name, Year	ius		Plays	Rush	Rec	KOR	PR	IR	Total
1. Reggie Cob	h 1987		266	1,197	198	326	- r n	- IN	1,721
2. Arian Foste			287	1,193	340	117	_	_	1,650
3. Montario H		9	307	1,345	302	_	_	_	1,647
4. Jamal Lewi	s, 1997		255	1,364	275	_	_	_	1,639
5. Travis Step			310	1,464	169	_	_	_	1,633
6. Jay Grahan			292	1,438	160	_	_	_	1,598
7. Stanley Mo			180	723	234	375	255	_	1,587
8. Willie Gault 9. Charlie Gar			84 177	16 1,161	479 81	606 139	381	_	1,482 1,381
10. Travis Hen			266	1,314	65	-	_	_	1,379
	_								
Game Yard			Dlave	Duck	Dog	KOR	PR	IR	Total
Name (Opp. ) 1. Chuck Web		ni 80)	Plays 35	Rush 294	Rec	NON	PK	IK	294
2. Willie Gault			16	5	174	23	23	_	273
3. Willie Gault			6	_	217	_	51	_	268
	r (Vanderbilt	,	44	223	45	_	_	_	268
5. Stanley Mo			17	201	_	_	63	_	264
6. Kelley Wasl			11	_	256	_	_	_	256
7. Tony Thom			23	248	5	_	_	_	253
8. Chuck Web	b (Arkansas	90)	35	250	_	_	_	_	250
9. Johnnie Joi	nes (Vanderb	oilt 83)	30	248	_	_	_	_	248
10. Jamal Lev	vis (Georgia	97)	25	232	15	_	_	_	247
11. Reggie Co			23	225	18	_	_	_	243
	nes (Rutger:	,	42	234	9	_	_	_	243
13. Peerless P			6		199	43	_	_	242
14. Travis Ste			21	226	11	_	_	_	237
15. Tony Tho	iiihsou (sau	iuerbiit 90)	31	236	_	_	_	_	236



■ Versatile Stanley Morgan (1973-76) heads the list of career all-purpose yardage leaders with 4,642 yards. Morgan is the only Vol to amass over 1,000 yards receiving and rushing in his career.

#### **Individual Game**

**Plays**—44, Arian Foster vs. Vanderbilt 2005 Yards—294, Chuck Webb vs. Mississippi 1989

#### **Individual Season**

Plays—310, Travis Stephens 2001 Yards—1,721, Reggie Cobb 1987

#### **Individual Career**

**Plays**—740, Arian Foster, 2005-08 **Yards**—4,642, Stanley Morgan 1973-76

#### Punt Returns :



■ Bobby Majors left Tennessee in 1971 as the career leader in punt returns and yards. He also holds every single season punt return record except for average.

#### Individual Game

Returns—7, Jerry Smith vs. Auburn 1964; Bobby Majors vs. Georgia 1969 and South Carolina 1970; Eddie Brown vs. Wake Forest 1972; Terry Fair vs. Vanderbilt 1996 and Auburn 1997; Eric Parker vs. Vanderbilt 1999 and Syracuse 2001; Dennis Rogan vs. South Carolina 2008

Yards—157, Terry Fair vs. Auburn 1997

**Touchdowns**—1, by several

**Longest Return**—100, Bert Rechichar vs. Washington & Lee 1950

#### **Individual Season**

Returns—42, Bobby Majors 1971; Eddie Brown 1972 Yards—457, Bobby Majors 1969

Average (Min. 1.2 per game)—\*25.9, Bill Blackstock 1951 (12 for 311 yards)

Touchdowns—2, Bobby Majors 1969 and 1971; Eddie Brown 1973; Stanley Morgan 1975; Terry Fair 1996

#### **Individual Career**

Returns—117, Bobby Majors 1969-71

Yards—1,163, Bobby Majors 1969-71

Average (Min. 50)—14.7, Bert Rechichar 1949-51 (55 for 808 yards)

Touchdowns—4, Bobby Majors 1969-71

Longest	Returns
---------	---------

Longes	LICCULLIS		
Distance	Name	Opponent	Year
100	Bert Rechichar	Washington & Lee	1950
95	Jimmy Elmore	Carson-Newman	1926
90	Harold Payne	Duke	1949
89	Roland James	Vanderbilt	1979
86	Terry Fair	Arkansas	1996
86	Terry Fair	UCLA	1996
86	Bill Bone	Emory & Henry	1924
85	Eddie Brown	Georgia	1973
85	Buist Warren	Mississippi	1938
85	George Canale	North Carolina	1960
82	Thomas Woods	Washington State	1988
80	Bob Brengle	North Carolina	1954
79	Johnny Majors	Chattanooga	1954
78	Eddie Brown	Vanderbilt	1973
78	Walter Slater	North Carolina	1946
77	Shawn Summers	Cincinnati	1992
75	Deke Brackett	NY Charity	1931

#### Season Average (Min. 10 returns)

Name, Year	Avg.
Bill Blackstock, 1951	+25.9
Walter Slater, 1941	+20.4
Nilo Silvan, 1994	18.1
George Canale, 1960	17.6
Bert Rechichar, 1950	17.5
Mark Jones, 2003	15.1

#### **Season Returns** Name, Year Bobby Maiors 1971

Bobby Majors, 1971	42
Eddie Brown, 1972	42
Bobby Majors, 1970	38
Bobby Majors, 1969	37
Hal Littleford, 1948	36
Eric Parker, 2000	35
Eddie Brown, 1973	31
Willie Gault, 1981	31
Shawn Summers, 1992	30

#### **Season Yards** Name, Year

Bobby Majors, 1969 Hal Littleford, 1948 Bobby Majors, 1971 Eddie Brown, 1972 Terry Fair, 1996 Eric Parker, 1999 Willie Gault, 1981 Dale Carter, 1990 Stanley Morgan, 1974 Eddie Brown, 1973 Eric Parker, 2000

#### Bill Blackstock, 1951 Career Average (Min. 30 returns)

Bert Rechichar, 1950

Shawn Summers, 1992

Name, Years Burt Rechichar, 1949-51 Terry Fair, 1994-97 Bobby Brengle, 1952-54 George Canale, 1960-62 Johnny Majors, 1954-56

#### **Career Returns** Name, Years

Bobby Majors, 1969-71 Eric Parker, 1998-2001 Shawn Summers, 1992-95 Hal Littleford, 1947-49 Willie Gault, 1979-82 Jerry Smith, 1964-66 Eddie Brown, 1971-73 Stanley Morgan, 1973-76 Jonathan Hefney, 2004-07 Thomas Woods, 1986-89 Bert Rechichar, 1949-50

#### **Career Yards**

No.

Name, Years Bobby Majors, 1969-71 Shawn Summers, 1992-95 Eric Parker, 1998-2001 George Cafego, 1937-39 Hal Littleford, 1947-49 Stanley Morgan, 1973-76 Bert Rechichar, 1949-51 Eddie Brown, 1971-73 Terry Fair, 1994-97 Willie Gault, 1979-82

+ NCAA statistical champion

#### I Year-By-Year Leaders

	i eai	-by-rear Leaue	:13		
Yards	Year	Name	Returns	Yds	Avg
457	1950	Bert Rechichar	20	349	17.5
448	1951	Bill Blackstock	12	311	+25.9
437	1952	Bobby Brengle	24	241	10.0
429	1953	Jimmy Wade	18	235	13.0
400	1954	Bobby Brengle	14	192	13.7
387	1955	Johnny Majors	21	234	11.1
	1956	Johnny Majors	10	86	8.6
381	1957	Bobby Gordon	22	231	10.5
381	1958	Bill Majors	15	108	7.2
375	1959	Bill Majors	22	175	8.0
359	1960	George Canale	10	176	17.6
352	1961	George Canale	14	108	7.8
349	1962	Mallon Faircloth	20	191	9.6
342	1963	Mallon Faircloth	12	136	11.3
311	1964	Jerry Smith	24	193	8.0
311	1965	Jerry Smith	27	262	9.7
	1966	Jerry Smith	23	148	6.4
	1967	Bill Baker	21	232	11.0
	1968	Bill Baker	29	305	10.5
Avg.	1969	Bobby Majors	37	457	12.1
14.7	1970	Bobby Majors	38	269	7.0
14.1	1971	Bobby Majors	42	437	10.1
13.2	1972	Eddie Brown	42	429	10.2
	1973	Eddie Brown	31	359	11.6
12.4	1974	Stanley Morgan	29	375	12.9
12.2	1975	Stanley Morgan	20	284	14.2
	1976	Stanley Morgan	25	193	7.7
	1977	Jeff Moore	12	32	2.7
No.	1978	Robert Malone	11	117	10.6
117	1979	Roland James	19	243	12.8
103	1980	Willie Gault	21	103	4.9
0/	1981	Willie Gault	31	381	12.3

#### Andre Creamer 74 Thomas Woods 67 1989 **Thomas Woods** 60 1990 Dale Carter 55

Willie Gault

Tim McGee

Andre Creamer

Andre Creamer

Thomas Woods

84

79

78

74

74

Yards

1,163

942

920

883

880

852

808

788

745

1982

1983

1984

1985

1986

1991	Dale Carter	24	141
1992	Shawn Summers	30	342
1993	Shawn Summers	18	255
1994	Nilo Silvan	15	272
1995	Shawn Summers	18	171
1996	Terry Fair	29	400
1997	Terry Fair	19	272
1998	Eric Parker	17	116
1999	Eric Parker	41	387
2000	Fric Parker	35	352

10.1 2001 Rashad Baker 26 237 2002 Mark Jones 26 240 2003 Mark Jones 20 303 15.1 2004 Jonathan Hefney 23 115 5.0 2005 Jonathan Hefney 13 149 11.5 17 206 2006 Jonathan Hefney 12.1 Dennis Rogan 17 165 2007 9.7 Gerald Jones 15 150 10.0

6

20

21

12

22

18

17

18

14

29

145

192

117

149

203

120

185

126

46

7.3

9.1

9.8

6.8

11.3

7.1

10.3

9.0

13.1

5.9 11.4

14.2

18.1

9.5 13.8

14.3

6.8

9.4

9.1

9.2

7.7

+NCAA statistical champion

Dennis Rogan

2008

2009

RECORDS

#### Year-Ry-Year Leaders

Year-	-By-Year Leader:	S		
Year	Name	Returns	Yds	Avg
1950	Jimmy Hahn	7	165	23.6
1951	Hank Lauricella	6	116	19.3
1952	Ed Godzak	4	124	31.0
1953	Jimmy Wade	7	159	22.7
1954	Tom Tracy	5	99	19.8
1955	Johnny Majors	5	128	25.6
1956	Johnny Majors	6 9	135	22.5
1957 1958	Bobby Gordon	10	271 252	30.1 25.2
1959	Bill Majors Bill Majors	6	135	22.5
1960	Gene Etter	6	146	24.3
1961	Glenn Glass	4	186	46.5
1962	Mallon Faircloth	9	230	24.4
1963	Mallon Faircloth	7	248	35.4
1964	Hal Wantland	10	224	22.4
1965	Walter Chadwick	10	228	22.8
1966	Richmond Flowers	7	151	21.6
1967	Richmond Flowers	8	173	21.6
1968	Lanny Pearce	9	206	22.9
1969	Richard Callaway	8	146	18.0
1970	Lester McClain	8	168	21.0
1971	Bobby Majors	8	245	30.1
1972	Haskel Stanback	7	109	15.6
1973	Stanley Morgan	14	309	22.1
1974	Paul Careathers	18	375	20.8
1975	Jeff Moore	19	333	17.5
1976 1977	Stanley Morgan	6 14	136	22.7 26.9
1977	Gary Moore Robert Malone	15	376 293	19.5
1979	Gary Moore	13 17	363	21.4
1980	Willie Gault	24	662	27.6
1981	Willie Gault	28	606	21.6
1982	Willie Gault	23	549	23.9
1983	Randall Morris	15	447	29.8
1984	Wesley Pryor	9	201	22.3
1985	Pete Panuska	11	218	19.8
1986	Anthony Miller	24	522	21.7
1987	Reggie Cobb	16	326	20.4
1988	Anthony Morgan	24	580	24.2
1989	Carl Pickens	26	594	22.8
1990	Dale Carter	17	507	+29.8
1991	Dale Carter	27	623	23.1
1992	Ronald Davis	27	579	21.4
1993 1994	Billy Williams Billy Williams	13 17	369 353	28.4 20.8
1994	Shawn Summers	12	269	20.6
1996	Mark Levine	17	431	25.4
1997	Dwayne Goodrich	13	282	21.7
1998	Peerless Price	14	389	27.8
1999	Leonard Scott	20	540	27.0
2000	Leonard Scott	27	636	23.6
2001	Leonard Scott	25	552	20.9
2002	Corey Larkins	26	611	23.5
2003	Corey Larkins	19	387	20.4
2004	Corey Larkins	14	241	17.2
2005	Lucas Taylor	19	428	22.5
2006	LaMarcus Coker	9	180	20.0
2007	LaMarcus Coker	21	560	26.7
2008	Dennis Rogan	28	698	24.9
2009	David Oku	33	863	26.2
+NCAA	statistical champion			

#### **Longest Returns**

•			
Distance	Name	Opponent	Year
100	Leonard Scott	Georgia	1999
100	Peerless Price	Alabama	1998
100	Pete Panuska	Maryland*	1984
100	Willie Gault	Pittsburgh	1980
98	Gene McEver	Alabama	1928
98	Henry Krouse	North Carolina	1934
98	Gary Moore	Auburn	1979
96	Willie Gault	LSU	1982
94	<b>Buddy Hackman</b>	Wash. & Lee	1928
94	Mallon Faircloth	Chattanooga	1963
94	Willie Gault	Vanderbilt	1980
93	Glenn Glass	Vanderbilt	1961
93	Carl Pickens	LSU	1989
92	Willie Gault	Kentucky	1980
91	Dale Carter	Florida	1990
91	<b>Buster Stephens</b>	Kentucky	1944
90	Gene McEver	Centre	1929
*Bowl gam	ie		

#### Season Average (Min. 10 returns)

Name, Year	Avg
Dale Carter, 1990	29.82
Randall Morris, 1983	29.80
Dennis Rogan, 2007	29.5
Billy Williams, 1993	28.4
Peerless Price, 1998	27.8

#### **Season Returns**

Name, Year	No
David Oku, 2009	33
Dennis Rogan, 2008	28
Willie Gault, 1981	28
Dale Carter, 1991	2
Ronald Davis, 1992	2
Leonard Scott, 2000	2
Carl Pickens, 1989	20
Corey Larkins, 2002	20
Leonard Scott, 2001	2
Willie Gault, 1980	24
Anthony Miller, 1986	24
Anthony Morgan, 1988	24

Season rarus	
Name, Year	Yards
David Oku, 2009	863
Dennis Rogan, 2008	698
Willie Gault, 1980	662
Leonard Scott, 2000	636
Dale Carter, 1991	623
Corey Larkins, 2002	611
Willie Gault, 1981	606
Carl Pickens, 1989	594
Anthony Morgan, 1988	580
Ronald Davis, 1992	579
LaMarcus Coker, 2007	560

#### Career Average

(Min. 20 returns)	
Name, Years	Avg.
Mallon Faircloth, 1961-63	28.2
Dennis Rogan, 2007-09	25.8
Dale Carter, 1990-91	25.7
LaMarcus Coker, 2006-07	24.7
Gary Moore, 1977-79	24.3
Billy Williams, 1993-94	24.1

#### **Career Returns**

lame, Years	No
Villie Gault, 1979-82	7
eonard Scott, 1999-2002	7
Corey Larkins, 2001-04	6
Dennis Rogan, 2007-09	4
Dale Carter, 1990-91	4
Gary Moore, 1977-79	4
tanley Morgan, 1973-76	3
Inthony Morgan, 1988-90	3
Cark Pickens, 1989-91	3.
aMarcus Coker, 2006-07	3
illy Williams, 1993-94	3

#### **Career Yards**

Career raius	
Name, Years	Yards
Willie Gault, 1979-82	1,854
Leonard Scott, 1999-2002	1,788
Corey Larkins, 2001-04	1,307
Dennis Rogan, 2007-09	1,133
Dale Carter, 1990-91	1,130
Gary Moore, 1977-79	996
Anthony Morgan, 1988-90	862
Carl Pickens, 1989-91	777
Stanley Morgan, 1973-76	763
LaMarcus Coker, 2006-07	740
Billy Williams, 1993-94	722
Mark Levine, 1995-97	639
Mallon Faircloth, 1961-63	620
Lucas Taylor, 2005-Pres.	546
Anthony Miller, 1986	522
Dale Carter, 1990	507

+ NCAA statistical champion



**Efickoff** Returns

■ Willie Gault holds career and season marks for kick returns and yards. Gault also is tied for the longest kickoff return in history with his 100-yard return against Pittsburgh in 1980.

#### **Individual Game**

Returns—7, Willie Gault vs. Southern California 1981 Yards—207, LaMarcus Coker vs. Florida 2007

**Touchdowns**—1, by several

Longest Return—100, Willie Gault vs. Pittsburgh 1980; Pete Panuska vs. Maryland 1984; Peerless Price vs. Alabama 1998; Leonard Scott vs. Georgia 1999

#### **Individual Season**

Returns—33, David Oku, 2009 Yards—863, David Oku, 2009 Touchdowns—\*3, Willie Gault 1980

#### **Individual Career**

Returns—78, Willie Gault 1979-82 Yards—1854, Willie Gault 1979-82

**Average (Min. 12)**—32.6, George Cafego 1937-39 (12 for 391 yards) Touchdowns—4, Willie Gault 1979-82



#### **Total Kick Returns**

#### **Year-By-Year Leaders**

#### ■ Kickoff Return and Punt Yards Combined

		Punt	KOR	
Year	Name	Yards	Yards	Total
1970	Bobby Majors	269	0	269
1971	Bobby Majors	437	245	682
1972	Eddie Brown	429	16	445
1973	Eddie Brown	359	43	402
1974	Stanley Morgan	375	255	630
1975	Stanley Morgan	284	63	347
1976	Stanley Morgan	193	136	329
1977	Gary Moore	0	376	376
1978	Robert Malone	117	293	410
1979	Gary Moore	0	363	363
1980	Willie Gault	103	662	765
1981	Willie Gault	381	606	987
1982	Willie Gault	145	549	694
1983	Randall Morris	0	477	477
1984	Wesley Pryor	0	201	201
1985	Pete Panuska	0	218	218
1986	Anthony Miller	0	522	522
1987	Terence Cleveland	14	329	343
1988	Anthony Morgan	0	580	580
1989	Carl Pickens	46	594	640
1990	Dale Carter	381	507	888
1991	Dale Carter	141	623	764
1992	Ronald Davis	0	579	579
1993	Billy Williams	15	369	384
1994	Nilo Silvan	272	340	612
1995	Shawn Summers	171	269	440
1996	Terry Fair	400	57	457
1997	Terry Fair	272	30	302
1998	Peerless Price	-3	389	386
1999	Leonard Scott	0	540	540
2000	Leonard Scott	0	636	636
2001	Leonard Scott	0	522	522
2002	Corey Larkins	44	611	655
2003	Corey Larkins	0	387	387
2004	Corey Larkins	1	241	242
2005	Lucas Taylor	80	428	508
2006	Jonathan Hefney	206	32	238
2007	LaMarcus Coker	0	560	560
2008	Dennis Rogan	62	698	760
2009	David Oku	0	863	863

#### **Individual Game**

Returns—10, Willie Gault vs. Memphis State 1981 Yards—210, Dale Carter vs. Kentucky 1990

Touchdowns—1, by several

#### **Individual Season**

Returns—59, Willie Gault 1981 Yards—987, Willie Gault 1981

Touchdowns—3, Willie Gault 1980

#### **Individual Career**

Returns—156, Willie Gault 1979-82 Yards—2,513, Willie Gault 1979-82

Average (Min. 60)—16.8, George Cafego 1937-39 (76 for

1,274 yards)

Touchdowns—5, Willie Gault 1979-82

#### **Career Total Kick Returns**

TOTALS 78

659

1. Willie	Gault, WR (	(1979-82), Gr	iffin, Ga.				
	Punts		КО		Total		
	No.	Yds.	No.	Yds.	No.	Yds.	Avg.
1979	6	30	3	37	9	67	7.4
1980	21	103	24	662	45	765	17.0
1981	31	381	28	606	59	987	16.7
1982	20	145	23	549	43	694	16.1

1854

156

78

2,513

16.1

ı									
			Punt	s	ко		Tota	al	
l	Oth	ners	No.	Yds.	No.	Yds.	No.	Yds.	Avg
l	2.	Leonard Scott, 1999-2002	_	_	77	1,788	77	1,788	23.2
l	3.	Dale Carter, 1990-91	53	522	44	1,130	97	1,652	17.0
l	4.	Stanley Morgan, 1973-76	74	852	37	763	111	1,615	14.5
l	5.	Bobby Majors, 1969-71	117	1,163	16	367	133	1,530	11.5
l	6.	Dennis Rogan, 2007-Pres.	30	227	42	1,081	72	1,308	18.2
l		Shawn Summers, 1992-95	84	942	16	366	100	1,308	13.
l	8.	Corey Larkins, 2001-04	_	_	63	1,307	63	1,307	20.7
l	9.	George Cafego, 1937-39	64	883	12	391	76	1,274	16.8
l	10.	Hal Littleford, 1947-49	79	880	14	310	93	1,190	12.8
l	11.	Bert Rechichar, 1949-51	55	808	8	195	63	1,003	15.9
ı	12.	Thomas Woods, 1986-89	60	656	16	344	76	1.000	11.8

#### **Season Kick Returns**

		Punts	5	KO		Tota	al	
N	ame, Year	No.	Yds.	No.	Yds.	No.	Yds.	Avg
1	. Willie Gault, 1981	31	381	28	606	59	987	16.7
2	. Dale Carter, 1990	29	381	17	507	46	888	19.3
3	. David Oku, 2009	_	_	33	863	33	863	26.2
4	. Willie Gault, 1980	21	103	24	662	45	765	17.0
5	. Dale Carter, 1991	24	141	27	623	51	764	15.0
6	. Dennis Rogan, 2008	13	62	28	698	41	760	18.5
7	. Willie Gault, 1982	20	145	23	549	46	694	15.
8	. Bobby Majors, 1971	42	437	8	245	50	682	13.6
9	. Corey Larkins, 2002	3	44	26	611	29	655	22.6
1	0. Carl Pickens, 1989	4	46	26	594	30	640	21.3

#### **Career Points**

#### 1. Jeff Hall, PK (1995-98), Winchester

	TD	PAT	FG	PTS	
1995	0	47	16	95	
1996	0	47	10	77	
1997	0	47	16	95	
1998	0	47	19	104	
TOTALS	0	188	61	371	
Others	TD	PAT	FG	Pts.	
2. James Wilhoit, 2003-06	0	148	59	325	
3. John Becksvoort, 1991-94	0	161	52	317	
4. Fuad Reveiz, 1981-84	0	101	71	314	
5. Alex Walls, 1999-2002	0	133	53	292	
6. Gene McEver, 1928-31	44	12	0	276	
7. Stanley Morgan, 1973-76	39	1	0	236	
8. James Stewart, 1991-94	39	0	0	234	
9. George Hunt, 1969-71	0	107	32	203	
10. Beattie Feathers, 1931-33	33	0	0	198	



■ Gene McEver became the Vols' first All-America selection in 1929. The Bristol, Va., native also holds the Tennessee record for most points in a single game with 30 against South Carolina that same year.

#### **Individual Game**

Points—30, Gene McEver vs. South Carolina 1929

(Modern) 24, Bob Lund vs. Vanderbilt 1945; Harold Payne vs. Washington & Lee 1951; Hubert Simpson vs. Notre Dame 1979; Tony Thompson vs. Vanderbilt 1990; James Stewart vs. Georgia 1994; Jamal Lewis vs. Kentucky 1997

Points by Kicking—17, Alan Duncan vs. Kentucky 1978 (5-6 FG, 2-2 PAT); Fuad Reveiz vs. Memphis State 1982 (5-5 FG, 2-2 PAT); Alex Walls vs. Wyoming 2002 (4-4 FG, 5-5 PAT) Touchdowns—5, Gene McEver vs. South Carolina 1929;

(Modern) 4, Bob Lund vs. Vanderbilt 1945; Harold Payne vs. Washington & Lee 1951; Hubert Simpson vs. Notre Dame 1979; Tony Thompson vs. Vanderbilt 1990; James Stewart vs. Georgia 1994; Jamal Lewis vs. Kentucky 1997

Point-After-Touchdowns Attempted—10, Alex Walls vs. La.-Monroe 2000

Point-After-Touchdowns Made—10, Alex Walls vs. La.-Monroe 2000

Percentage PATs Made—100.0, Alex Walls vs. La.-Monroe 2000 (10 of 10)

**Two-Point Conversions Attempted**—2, Six times. Most recent: Cedric Houston vs. Kentucky

Two-Point Conversions Made—2, Kenny Jones vs. Alabama 1982; Thomas Woods vs. Ala-

Blocked Extra Point Return—1, Floyd Miley vs. Mississippi 1990 (97 yards)

Field Goals Attempted—6, Alan Duncan vs. Kentucky 1978

Longest Field Goal Made—60, Fuad Reveiz vs. Georgia Tech 1982

Longest Field Goal Attempted—63, Fuad Reveiz vs Washington State 1984

Field Goals Made—5, Alan Duncan vs. Kentucky 1978; Fuad Reveiz vs. Memphis State and Kentucky 1982; Alex Walls vs. Florida 2000



■ One of the most prolific placekickers in Tennessee history, Fuad Reveiz kicked a UT record 60-yard field goal in 1982 against Georgia Tech. He is the father of current Vols Nick and Shane.

#### **Individual Season**

Points—+130, Gene McEver 1929

Points by Kicking—115, Daniel Lincoln, 2007

Touchdowns—+21, Gene McEver 1929

Points-After-Touchdowns Attempted—59, John Becksvoort 1993

Point-After-Touchdowns Made—59, John Becksvoort

Percentage PATs Made (Min. 35 atts.)—100.0, John Becksvoort 1993 (59 of 59); Greg Burke 1990 (50 of 50); James Wilhoit 2003 (41 of 41); John Becksvoort 1994 (39 of 39); Alex Walls 2000 and 2001 (both 39 of 39); Greg Burke 1989 (36 of 36); John Becksvoort 1992 (35 of 35)

Two-Point Conversions Attempted—3, Hal Wantland 1964; Condredge Holloway 1973 and 1974

Two-Point Conversions Made—2, Bobby Morton 1962; Condredge Holloway 1973; Larry Seivers 1974; Tommy West 1974; Mike Gayles 1975; Kenny Jones 1982; Thomas Woods 1987; Alvin Harper 1987

Field Goals Attempted—31, Fuad Reveiz 1982

Field Goals Made—27, Fuad Reveiz 1982

Field Goals Made (Freshman)—21, Daniel Lincoln, 2007

Field-Goal Percentage— (Min. 10 atts.) 92.0, John Becksvoort 1993 (12 of 13); (Min. 20 atts.) 90.0, Alex Walls 2000 (18 of 20); (Min. 30 atts.) 87.1, Fuad Reveiz 1982 (27 of 31)

Field-Goal Percentage (Freshman)—(Min. 5 made) .727, Alex Walls 1999

Consecutive Field Goals Made—18, Fuad Reveiz 1984

#### Individual Career

Points—371, Jeff Hall 1995-98

Touchdowns—44, Gene McEver 1928-31

Consecutive Games with TD—11, Travis Stephens, Nov. 4, 2000-Nov. 3, 2001 (12 rush, 1 rec)

**Point-After-Touchdowns Attemped**—194, Jeff Hall 1995-98 Point-After-Touchdowns Made—188, Jeff Hall 1995-98 Point-After-Touchdown Percentage (Min. 100 atts.)—

100.0, John Becksvoort 1991-94 (161 of 161)

Consecutive Point-After-Touchdowns Made—161, John Becksvoort 1991-94

Two-Point Conversions Attempted—8, Condredge Holloway 1972-74

Two-Point Conversions Made—3, Bobby Morton 1960-63; Condredge Holloway 1972-74

Field Goals Attempted—95, Fuad Reveiz 1981-84

Field Goals Made—71, Fuad Reveiz 1981-84

Field-Goal Percentage—(Min. 50 made) 77.9, Alex Walls 1999-2002 (53 of 68); (Min. 70 made) 74.7, Fuad Reveiz 1981-84 (71 of 95)

\*SEC Scoring Champion **‡Tied for SEC Scoring Champion** +NCAA Champion

#### **Game Points**

■ By Touchdown				
No.	Name	Opponent, Year (Scoring)		
30	Gene McEver	South Carolina, 1929 (5 TD)		
24	Bob Lund	Vanderbilt, 1945 (4 TD)		
24	Herky Payne	Wash. & Lee, 1951 (4 TD)		
24	Hubert Simpson	Notre Dame, 1979 (4 TD)		
24	Tony Thompson	Vanderbilt, 1990 (4 TD)		
24	James Stewart	Georgia, 1994 (4 TD)		
24	Jamal Lewis	Kentucky, 1997 (4 TD)		

#### ■ By Kicking

17	Alan Duncan	Kentucky, 1978 (5 FG, 2PAT)
17	Fuad Reveiz	Memphis, 1982 (5 FG, 2PAT)
17	Alex Walls	Wyoming 2002, (4 FG, 5PAT)

#### **Longest Field Goals**

Yds.	Name	Opponent	Year
60	Fuad Reveiz	Georgia Tech	1982
57	Jimmy Gaylor	Kentucky	1977
55	Fuad Reveiz	Kentucky	1982
55	Alan Duncan	Georgia Tech	1980
55	Carlos Reveiz	Georgia Tech	1985
54	Fuad Reveiz	Memphis State	1982
54	Karl Kremser	Alabama	1968
53	John Becksvoort	Arkansas	1992
53	Jeff Hall	Oklahoma State	1995
53	Carlos Reveiz	Texas-El Paso	1986
53	Alan Duncan	Duke	1978
53	George Shuford	Alabama	1961
53	Buck Hatcher	Sewanee	1920
52	Fuad Reveiz	Mississippi	1982
52	Fuad Reveiz	Memphis State	1982
52	Fuad Reveiz	Louisiana State	1982
52	Fuad Reveiz	Iowa State	1982
52	Fuad Reveiz	Maryland (Sun)	1984
52	Carlos Reveiz	Wake Forest	1985
51	James Wilhoit	Florida	2006
51	James Wilhoit	Georgia	2004
51	James Wilhoit	Florida	2003

Dtc	Namo/Voar	TDe DAT	EG
Seas	on Points		
50	George Hunt	Auburn	1971
50	Fuad Reveiz	Kentucky	1982
50	John Becksvoort	Penn St. (Citrus)	1994
50	Jeff Hall	Kentucky	1995
50	James Wilhoit	Florida	2004
51	Fuad Reveiz	Memphis State	1981
51	George Hunt	Mississippi State	1971
51	Carlos Reveiz	Georgia Tech	1985
51	Phil Reich	Auburn	1987
51	Greg Burke	Alabama	1990
51	John Becksvoort	Louisiana Tech	1993
51	Alex Walls	South Carolina	1999
51	Alex Walls	LSU (SEC Champ)	2001

Jeas	Jeason i onits					
Pts.	Name/Year	TDs	PAT	FG		
130+	Gene McEver, 1929	21	4-4	0-0		
120*	Reggie Cobb, 1987	20	0-0	0-0		
115	Daniel Lincoln, 2007	0	52-53	21-29		
107	Greg Burke, 1990	0	50-50	19-29		
104*	Jeff Hall, 1998	0	47-47	19-24		
102*	Carlos Reveiz, 1985	0	30-30	24-28		
101	Fuad Reveiz, 1982	0	20-20	27-31		
96	Tony Thompson, 1990	16	0-0	0-0		
96	James Wilhoit, 2006	0	42-43	18-22		
95	Jeff Hall, 1997	0	47-49	16-22		
95	Jeff Hall, 1995	0	47-49	16-25		
95*	John Becksvoort, 1993	0	59-59	12-13		
* SEC S	* SEC Scoring Champion					
+NCAA	+NCAA Scoring Champion					

#### **Season Field Goals**

27	Faud Reveiz	1982
24	Carlos Reveiz	1985
21	Daniel Lincoln	2007
20	Faud Reveiz	1984
9	Jeff Hall	1998
9	Greg Burke	1990

#### **Season Field Goal Percentage**

.923	(12-13)	John Becksvoort	1993
.900	(18-20)	Alex Walls	2000
.871	(27-31)	Fuad Reveiz	1982
.870	(20-23)	Fuad Reveiz	1984
.867	(13-15)	Greg Burke	1989

#### **Career Field Goals**


Faud Reveiz	1981-84
Jeff Hall	1995-98
James Wilhoit	2003-06
Alex Walls	1999-2001
John Becksvort	1991-93
	Jeff Hall James Wilhoit Alex Walls

#### **Career Field Goal Percentage**

.779 (53-68)	Alex Walls	1999-2002
.747 (71-95)	Fuad Reveiz	1981-84
.727 (32-44)	Greg Burke	1989-90
.723 (34-47)	Carlos Reveiz	1984-86
.720 (59-82)	James Wilhoit	2003-06

Year-	By-Year Leaders				
Year	Name	TDs	FGs	PAT	Tota
1950	Andy Kozar	11	0	0	6
1951	Herky Payne	14	0	0	8
1952	Andy Kozar	7	0	0	4
1953	Jimmy Wade	12	0	0	7.
1954	Tom Tracy	4	0	7	3
1955	Johnny Majors	6	0	0	3
1956	Tommy Bronson	8	0	0	4
1957	Bobby Gordon	9	0	0	5
1958	Bill Majors, Carl Smith,	_	^	•	
1050	Murray Armstrong	2	0	0	1.
1959 1960	Gene Etter Glenn Glass	4	0	3	2
1961	Mallon Faircloth	6	0	0	3
1962	George Shuford	0	3	16	2
1963	Hal Wantland, Stan Mitchell	U	,	10	
1703	Mallon Faircloth	4	0	0	2
1964	Hal Wantland	5	0	1	3
1965	David Leake	1	4	21	3
1966	Austin Denney	7	0	0	4
1967	Walter Chadwick	11	0	0	6
1968	Karl Kremser	0	6	28	4
1969	George Hunt	0	10	35	6
1970	George Hunt	0	10	42	7
1971	George Hunt	0	12	30	6
1972	Haskel Stanback	13	0	0	7
1973	Ricky Townsend	0	11	27	6
1974	Stanley Morgan	14	0	0	8
1975	Stanley Morgan	10	0	0	6
1976	Stanley Morgan	11	0	1	6
1977	Kelsey Finch	9	0	1	5
1978	Alan Duncan Alan Duncan	0	13	26	6
1979 1980	Alan Duncan	0	10	33 28	6 5
1981	Fuad Reveiz	0	o 7	25	4
1982	Fuad Reveiz	0	27	20	10
1983	Fuad Reveiz	0	17	27	7
1984	Fuad Reveiz	0	20	29	8
1985	Carlos Reveiz	0	24	30	10
1986	William Howard	14	0	1	8
1987	Reggie Cobb	20	0	0	12
1988	Thomas Woods,	6	0	0	3
	Chip McCallum	0	7	15	3
1989	Greg Burke	0	13	36	7
1990	Greg Burke	0	19	50	10
1991	John Becksvoort	0	15	28	7
1992	John Becksvoort	0	16	35	8
1993	John Becksvoort	0	12	59	9
1994	James Stewart	14	0	0	8
1995	Jeff Hall	0	16	47	9
1996	Jeff Hall	0	10	47	7
1997	Jeff Hall Jeff Hall	0	16	47	9 10
1998 1999	Alex Walls	0	19 8	47 35	5
2000	Alex Walls	0		20	9
2000	Alex Walls	0	18 15	39 39	8
2002	Jabari Davis	10	0	0	6
2003	James Wilhoit	0	17	41	9
2003	James Wilhoit	0	10	44	7
2005	James Wilhoit	0	14	21	6
2006	James Wilhoit	0	18	42	9
2007	Daniel Lincoln	0	21	52	11
2008	Daniel Lincoln	0	10	22	5
2009	Montario Hardesty	14	0	0	8

#### **Punting**



■ Jimmy Colquitt (far right) is UT's leader in career punting average, season punting average and game punting average. His uncle, Craig (middle right), and two cousins, Dustin(far left) and Britton (in uniform), also are among UT's all-time punting leaders.

#### **Individual Game**

Punts—14, Craig Colquitt vs. Kentucky 1976 Average (Min. 5)—53.0, Jimmy Colquitt vs. LSU 1982 and Auburn 1983 (both 5 punts for 265 yards) Longest Punt—100, A. H. Douglas vs. Clemson 1902 Longest Punt (Modern)--81, Kent Elmore vs. Vanderbilt 1988

#### **Individual Season**

Punts—79, Craig Colquitt 1975 Yards---3,183, Craig Colquitt 1975

Average (Min. 25)—46.9, Jimmy Colquitt 1982 (45 for 2,110 yards)

#### Individual Career

Punts—240, Dustin Colquitt 2001-04 Yards—10,216, Dustin Colquitt 2001-04 Average (Min. 75 Punts)—43.9, Jimmy Colquitt 1981-84 (201 for 8,816 yards)

Game Punts					
No.	Name	Opponent	Year		
14	Craig Colquitt	Kentucky	1976		
13	Herman Weaver	Georgia	1968		
12	Hal Littleford	North Carolina	1948		
11	Neil Clabo	Auburn	1973		
11	Neil Clabo	Auburn	1974		
11	Jimmy Colquitt	Kentucky	1983		

#### Game Punting Average (Min. 5 punts)

Avg.	Name	Opponent	Year
53.0	Jimmy Colquitt	Auburn	1983
53.0	Jimmy Colquitt	Louisiana State	1982
52.3	Chris Hogue	Nebraska (Orange)	1997
52.0	Craig Colquitt	Oregon State	1977
51.7	Dustin Colquitt	South Carolina	2003
51.6	Tom Hutton	UCLA	1991
51.0	Jimmy Colquitt	Georgia Tech	1981

#### **Longest Punts**

_			
Distance	Name	Opponent	Year
100	*A.H. Douglas	Clemson	1902
81	Kent Elmore	Vanderbilt	1988
79	Ed Palmer	Alabama	1934
79	Johnny Butler	Alabama	1940
78	Chris Hogue	Nebraska (Orange)	1997
78	Neil Clabo	Kentucky	1973
76	Beattie Feathers	Florida	1933
76	Hank Lauricella	Alabama	1951
75	Hank Lauricella	Mississippi	1950
74	Joey Chapman	Pacific	1990
74	Bill Majors	Auburn	1958
74	Bobby Gordon	Vanderbilt	1956

<sup>\*</sup>Field was 110 yards long.

#### Season Punting (Min. 40 punts)

			_
Name, Year	No.	Yds.	Avg.
1. Jimmy Colquitt, 1982	46	2,156	46.9
2. Dustin Colquitt, 2003	68	3,081	45.3
3. Craig Colquitt, 1977	66	2,969	45.0
4. Britton Colquitt, 2006	46	2,066	44.9
5. Kent Elmore, 1988	41	1,818	44.3
6. Jimmy Colquitt, 1981	58	2,543	43.8
7. Ron Widby, 1966	48	2,104	+43.8
8. Dustin Colquitt, 2002	65	2,833	43.6
9. Neil Clabo, 1973	56	2,439	43.6
10. Britton Colquitt, 2008	42	1,821	43.4
+ NCAA statistical champion			

#### Career Punting

1. Jimmy	lle		
	No.	Yds.	Avg.
1981	58	2,543	43.8
1982	46	2,156	46.9
1983	58	2,437	42.0
1984	39	1,680	43.1
TOTALS	201	8,816	43.9

Others	No.	Yds.	Avg.
2. Britton Colquitt, 2005-08	209	8,897	42.569
3. Dustin Colquitt, 2001-04	240	10,216	42.566
4. Craig Colquitt, 1975-77	204	8,662	42.5
5. Ron Widby, 1964-66	142	6,002	42.3
6. Kent Elmore, 1986-88	86	3,631	42.2
7. Neil Clabo, 1972-74	179	7,468	41.7
8. Tom Hutton, 1991-94	180	7,329	40.7
9. David Leaverton, 1997-2000	180	7,313	40.6
10. Bob Garmon, 1984-87	133	5,398	40.6
11. George Canale, 1960-62	111	4,497	40.5
12. Herman Weaver, 1967-69	181	7,263	40.1



■ In 1966, Ron Widby became UT's first All-America punter. He also earned All-America honors in basketball and is UT's last four-sport letterman.

Year-By	-Year Leaders			
Year	Name	No.	Yds.	Avg.
1950	Hank Lauricella	63	2,292	36.4
1951	Hank Lauricella	43	1,494	34.7
1952	Pat Shires	54	1,911	35.4
1953	Jimmy Wade	36	1,115	30.9
1954	Bobby Brengle	30	1,275	42.5
1955 1956	Johnny Majors	39 26	1,511	38.7
1950	Johnny Majors Bobby Gordon	40	1,119 1,707	43.0 42.7
1958	Bill Majors	49	1,739	35.5
1959	Gene Etter	38	1,592	41.9
1960	Bill Majors	30	1,166	38.9
1961	George Canale	32	1,195	37.3
1962	George Canale	53	2,218	41.8
1963	Jackie Cotton	29	995	34.3
1964	Ron Widby	74	3,042	41.1
1965	Jackie Cotton	43	1,526	35.5
1966	Ron Widby	38		+43.8
1967	Herman Weaver	54	2,080	38.5
1968	Herman Weaver	74	2,986	40.4
1969	Herman Weaver	53	2,197	41.2
1970	Bobby Majors	61	2,230	36.3
1971 1972	Bobby Majors Neil Clabo	67 59	2,549	38.0 38.5
1972	Neil Clabo	56	2,272 2,439	36.5 43.6
1974	Neil Clabo	64	2,757	43.1
1975	Craig Colquitt	79	3,183	40.3
1976	Craig Colquitt	59	2,510	42.3
1977	Craig Colquitt	66	2,969	45.0
1978	Dale Schneitman	57	2,296	40.3
1979	John Warren	52	2,106	40.5
1980	John Warren	58	2,327	40.1
1981	Jimmy Colquitt	58	2,543	43.8
1982	Jimmy Colquitt	46	2,156	46.9
1983 1984	Jimmy Colquitt	58	2,437	42.0
1985	Jimmy Colquitt Bob Garmon	39 53	1,680 2,074	43.1 39.1
1986	Bob Garmon	43	1,810	42.1
1987	Bob Garmon	35	1,440	41.1
1988	Kent Elmore	41	1,818	44.3
1989	Kent Elmore	43	1,727	40.2
1990	Joey Chapman	45	1,885	41.9
1991	Tom Hutton	32	1,341	41.9
1992	Tom Hutton	64	2,632	41.4
1993	Tom Hutton	40	1,584	39.2
1994	Tom Hutton	44	1,772	40.3
1995	Larry Binion	42	1,509	35.9
1996 1997	Larry Binion Chris Hogue	49 42	1,961 1,665	40.0 39.4
1998	David Leaverton	56	2,178	38.9
1999	David Leaverton	57	2,427	42.6
2000	David Leaverton	59	2,415	40.9
2001	Dustin Colquitt	51	2,020	39.6
2002	Dustin Colquitt	65	2,833	43.6
2003	Dustin Colquitt	68	3,081	45.3
2004	Dustin Colquitt	56	2,282	40.8
2005	Britton Colquitt	59	2,431	41.2
2006	Britton Colquitt	46	2,066	44.9
2007	Britton Colquitt	62	2,579	41.6
2008	Britton Colquitt	42	1,821	43.4
2009 LNCAA stati	Chad Cunningham	55	2,313	42.1

+NCAA statistical champion.

## ¶ Interceptions

Year-By-Year Leaders				
Year	Name			
1950	Bert Rechichar			
1951	Jimmy Wade			
1952	Hugh Garner			

i eai-b	y-rear Leau	612		
Year	Name	No.	Per game*	Yds.
1950	Bert Rechichar	7		95
1951	Jimmy Wade	2		49
1952	Hugh Garner	2 2		43 64
1953 1954	Bobby Brengle Pat Oleksiak	6		99
1955	Lon Herzbrun	3		36
1956	Bobby Urbano	2		92
1957	Bobby Gordon	2		12
1958	Ray Brann	2		40
1959	Jim Cartwright	4		118
1960	Bill Majors	2		78
1961	Mike Lucci	3		56
1962	Mallon Faircloth	5		59
1963	Hal Wantland	3		45
1964	Tom Fisher	3		35
1965	Bob Petrella	4		87
1966	Harold Stancell	3		33
1967 1968	Mike Jones	7 9		150 53
1969	Bill Young Tim Priest	7		116
1970 1971	Bobby Majors Conrad Graham	10 5	0.91 0.46	177 148
1971	Conrad Graham	5 7	0.46	72
1973	Eddie Brown	5	0.46	105
1974	Hank Walter	3	0.30	31
1975	Eddy Powers	4	0.40	43
1976	Thomas Rowsey	4	0.36	81
	Russ Williams	4	0.36	57
1977	Thomas Rowsey	3	0.33	31
1978	Roland James	7	0.70	126
1979	Danny Martin	5	0.45	39
1980	Danny Martin	2	0.18	26
	Greg Gaines	2	0.18	8
1981	Bill Bates	4	0.36	0
1982	Carlton Peoples	5 4	0.45	27
1983 1984	Charles Davis Charles Davis	2	0.36 0.25	37 37
1985	Chris White	9+	0.23	168
1986	Charles Davis	4	0.40	97
1987	Kelly Ziegler	3	0.25	28
1988	Preston Warren	5	0.45	115
1989	Carl Pickens	4	0.36	50
1990	Dale Carter	5	0.42	106
1991	Dale Carter	4	0.36	37
1992	Jason Parker	4	0.36	55
1993	DeRon Jenkins	5	0.46	13
1994	Ronald Davis	2	0.28	0
1995	DeRon Jenkins	4	0.36	33
1996	Terry Fair	4 5	0.40	94
1997 1998	Terry Fair Deon Grant	5	0.42 0.42	1 79
1999	Deon Grant	9+	0.42	+167
2000	Steven Marsh	2	0.18	17
2000	Rashad Baker	4	0.18	82
2002	Rashad Baker	3	0.45	0
2003	Gibril Wilson	3	0.30	1
2004	Corey Campbell	4	0.31	1
2005	Jonathan Hefney	3	0.27	63
2006	Jonathan Hefney	5	0.38	75
2007	Eric Berry	5	0.36	222
2008	Eric Berry	7	0.58	265
2009	Wes Brown	2	0.17	28
	atistical leader;	ama averages :	n 1070	
NCAA DEG	gan compiling per-g	juine averages ii	119/0.	

#### **Longest Interception Returns**

Yds	Name	Opponent	Year
100	Ray Martin	Louisville	1953
99	Morris Vowell	Sewanee	1916
96	Eric Berry	Florida	2007
96	Art Reynolds	Memphis State	1972
90	Shaun Ellis	Auburn	1998
90	Roland James	Mississippi	1978
84	Roger Urbano	Maryland	1956
83	Danny Jeffries	South Carolina	1971
79	Charles Vaughan	Vanderbilt	1933
78	Jabari Greer	Kansas St.	2000
76	John Bill Hudson	Kentucky	1962
75	Walter Slater	Boston College	1946
*74	Eddie Brown	Kansas	1973
72	Eddie Brown	South Carolina	1971
71	Gordon Turnage	Tulsa	1971
*71	Mike Jones	Kentucky	1967
70	Antonio Reynolds	LaLafayette	2007
70	Cotton Letner	Vanderbilt	1960
70	Elvin Butcher	Mississippi	1926

#### **Season Interceptions**

No.	Name, Year	Yds.	TDs
10	Bobby Majors, 1970	177	0
9	Deon Grant, 1999	167	1
9	+Chris White, 1985	168	1
9	Tim Priest, 1970	174	0
9	Bill Young, 1968	53	0
9	J.W. Sherrill, 1949	55	0
7	Eric Berry, 2008	265	2
7	Roland James, 1978	126	1
7	Conrad Graham, 1972	72	1
7	Tim Priest, 1969	116	1
7	Mike Jones, 1967	150	0
7	Bert Rechichar, 1950	95	1
+NCA	A statistical champion		

#### Season Return Yardage

Yds.	Name	Year
265	Eric Berry	2008
222	Eric Berry	2007
177	Bobby Majors	1970
174	Tim Priest	1970
168	Chris White	1985

<ol> <li>Tim Priest, DB (1968-70), H</li> </ol>	untingd	on	
	No.	Yds.	TDs
1968	2	15	0
1969	7	116	1
1970	9	174	0
TOTALS	18	305	1
Others	No.	Yds	. TD:
2. Mike Jones, 1967-69	16	305	
3. Conrad Graham, 1970-72	15	293	3
Bill Young, 1966-69	15	158	
5 Eric Berry, 2007-09	14	494	3
6. Deon Grant, 1997-99	14	246	
7. Bobby Majors, 1969-71	13	236	(
Charles Davis, 1983-86	13	194	
DeRon Jenkins, 1992-95	13	51	(
10. Dwayne Goodrich, 1996-99	12	134	
Terry Fair, 1994-97	12	119	(
12. Jackie Walker, 1969-71	11	281	į
Rashad Baker, 2000-03	11	109	(
14. J.W. Sherrill, 1948-50	10	177	(
Eddie Brown, 1971-73	10	244	
Roland James, 1976-79	10	189	
Jason Parker, 1992-96	10	132	(
Jonathan Hefney, 2004-07	10	139	(

#### **Career Return Yardage**

Yds.	Name	Year			
494	Eric Berry	2007-09			
305	Tim Priest	1968-70			
305	Mike Jones	1967-69			
293	Conrad Graham	1970-72			
281	Jackie Walker	1969-71			
246	Deon Gran	1997-99			
244	Eddie Brown	1971-73			
236	Bobby Majors	1969-71			

#### Longest Fumble Return for TD

Distance	Name	Opponent	Yea		
*107	John Caldwell	Sewanee	190		
96	Darrin Miller	lowa	198		
87	Carl Johnson	Kentucky	197		
81	Julian Battle	Notre Dame	200		
76	Conrad Graham	Penn State	197		
75	Clarence McCollum	North Carolina	190		

\*Field was 110 yards long.

#### Longest Blocked FG Return for TD

Distance	Name	Opponent	Year	
95	James Elmore	Carson-Newman	1926	
90	Tyrone Hines	South Carolina	1995	
85	Floyd Miley	Notre Dame	1991	

#### **Career Interceptions** 1 Tim Priest DR (1968-70) Huntingdon

		No.	Yds.	TDs	
196	8	2	15	0	
196	9	7	116	1	
197	0	9	174	0	
TO	ΓALS	18	305	1	
Oth	iers	No	. Yd	le.	TDs
2.		16	. 1u		נטו 1
	Mike Jones, 1967-69				
3.	Conrad Graham, 1970-72	15	29:		3
_	Bill Young, 1966-69	15	15		1
5	Eric Berry, 2007-09	14	49	4	3
6.	Deon Grant, 1997-99	14	24	6	1
7.	Bobby Majors, 1969-71	13	23	б	0
	Charles Davis, 1983-86	13	19	4	1
	DeRon Jenkins, 1992-95	13	51		0
10.	Dwayne Goodrich, 1996-99	12	13	4	2
	Terry Fair, 1994-97	12	119	9	0
12.	Jackie Walker, 1969-71	11	28	1	5
	Rashad Baker, 2000-03	11	10	9	0
14.	J.W. Sherrill, 1948-50	10	17	7	0
	Eddie Brown, 1971-73	10	24	4	1
	Roland James, 1976-79	10	189	9	1
	Jason Parker, 1992-96	10	13:	2	0
	Jonathan Hefney, 2004-07	10	13		0

#### Current Vol Network color commentator Tim Priest snared a UT record 18 interceptions during his career.

#### Individual Game

Interceptions—3, Bob Lund vs. North Carolina 1948; J.W. Sherrill vs. Kentucky 1949; Albert Dorsey vs. Alabama 1967; Bill Young vs. Rice 1968; Tim Priest vs. Alabama 1970; Chris White vs. UCLA 1985; Preston Warren vs. Boston College 1988; Deon Grant vs. Auburn 1999

Yards—100, Ray Martin vs. Louisville 1953

**Touchdowns**—1, by several

Longest Return—100, Ray Martin vs. Louisville 1953 Longest In-Air Fumble Return—107, J. A. Caldwell vs. Se-

wanee 1905

#### **Individual Season**

Interceptions—10, Bobby Majors 1970

Yards—265, Eric Berry, 2008

Touchdowns—2, Bud Sherrod 1949; Jim Cartwright 1959; Jackie Walker 1970 and 1971; Preston Warren 1988

#### Individual Career

Interceptions—18, Tim Priest 1968-70 Yards—494, Eric Berry, 2007-09 Touchdowns—\*5, Jackie Walker 1969-71







■ One of Tennessee's most prolific linebackers, Andy Spiva ranks near the top in many of the defensive statistical categories.

#### **Individual Game**

Total Hits—28, Tom Fisher vs. Auburn 1964 (21 tackles, 7 as-

Primary Tackles—21, Tom Fisher vs. Auburn 1964 Assists—13, Lavoisier Fisher vs. Auburn 1984

Sacks—4, Reggie White vs. Citadel 1983

Fumbles Forced—3, Al Wilson vs. Florida 1998

Fumbles Recovered—2, by 12 players, most recent Eric Westmoreland vs. Wyoming 1999

#### **Individual Season**

**Total Hits**—194, Andy Spiva 1976 (134 tackles, 60 assists) **Primary Tackles**—134, Andy Spiva 1976

Assists—90. Jamie Rotella 1972

Tackles for Loss—25, Leonard Little 1995 (14 TFLs, 11 sacks) Tackles for Loss (Excluding Sacks)—14, Leonard Little 1995 Sacks—15, Reggie White 1983

Quarterback Pressures (from 1995)—21, Steve White 1995; Parvs Haralson 2004

Fumbles Forced—7, Andy Spiva 1975

Fumbles Recovered—5, Greg Gaines 1980

#### Individual Career

Total Hits—547, Andy Spiva 1973-76 (354 tackles, 193 assists) **Primary Tackles**—354, Andy Spiva 1973-76

Assists—193, Andy Spiva 1973-76

Tackles for Loss—53, Leonard Little 1995-97 (25 TFLs, 28 sacks)

Tackles for Loss (Excluding Sacks)—34, Eric Westmoreland 1996, 1998-2000

Sacks—32, Reggie White 1980-83

Quarterback Pressures (from 1995)—49, Will Overstreet

Fumbles Forced—14, Andy Spiva 1973-76

Fumbles Recovered—8, Conrad Graham 1970-72; Scott Galyon 1992-95

#### **Game Records**

#### ■ Primary Tackles

21	Tom Fisher vs. Auburn	1964
19	Keith DeLong vs. Alabama	1988
19	Greg Jones vs. Vanderbilt	1977
18	Darryl Hardy vs. Alabama	1989
17	Kelly Ziegler vs. Boston College	1987
17	Greg Jones vs. Alabama	1976
16	Lemont Holt Jeffers vs. Alabama	1981

#### ■ Tackle Assists

13	Lavoisier Fisher vs. Auburn	1984
13	Carl Zander vs. Pittsburgh	1983
13	Alvin Toles vs. Mississippi	1983
13	Danny Jenkins vs. California	1977
12	Mike Cofer vs. Georgia	1981

#### ■ Total Hits

28	Tom Fisher vs. Auburn	1964
25	Greg Jones vs. Vanderbilt	1977
25	Greg Jones vs. Alabama	1976
25	Andy Spiva vs. Vanderbilt	1975
24	Kelly Ziegler vs. Boston College	1987
24	Lemont Holt Jeffers vs. Auburn	1981
24	Andy Spiva vs. Kentucky	1976
23	Keith DeLong vs. Alabama	1988
22	Andy Spiva vs. Florida	1976
22	Ray Nettles vs. Alabama	1971

#### **■ Quarterback Sacks**

Reggie White vs. Citadel, 1983

Jerod Mayo vs. California 2006; Kevin Simon vs. Marshall 2003; Eric Westmoreland vs. Kentucky 2000; John Henderson vs. Kentucky 1999; Shaun Ellis vs. Wyoming 1999; Darwin Walker vs. Wyoming 1999; Corey Terry vs. Syracuse 1998; Leonard Little vs. Mississippi 1996; Leonard Little vs. South Carolina 1996; Shane Bonham vs. Arkansas 1992; Chuck Smith vs. Louisville 1991; Mark Hovanic vs. Florida 1985; Dennis Wolfe vs. Texas Christian 1976; David Page vs. Clemson 1974.

#### **■** Caused Fumbles

- Al Wilson vs. Florida, 1998
- Held by nine, last by DeAngelo Willingham vs. South Carolina, 2007.

Others: Carlton Peoples vs. Duke, 1982: Charles Benton vs. Memphis State, 1984; Darrin Miller vs. Alabama, 1985; Armandos Fisher vs. South Carolina, 1993; Leonard Little vs. Mississippi, 1996; Billy Ratliff vs. Alabama, 1997; Brandon Johnson vs. UNLV, 2004; Parys Haralson vs. Kentucky 2005

#### ■ Recovered Fumbles

Held by 12, last set by Eric Westmoreland vs. Wyoming, 1999.

Others: Jackie Walker vs. Kentucky, 1971; Nick Carmichael vs. Kentucky, 1973; Eddy Powers vs. Mississippi, 1975; Randy Verner vs. Utah, 1975; Greg Jones vs. Memphis State, 1976; Greg Gaines vs. Virginia, 1980; Reggie McKenzie vs. Memphis State, 1984; Jason Parker vs. Kentucky, 1992; John Emery vs. South Carolina, 1993; Jason Parker vs. Georgia, 1993; Raynoch Thompson vs. Florida,

#### **Season Records** ■ Primary Tackles

	. ,	
134	Ándy Spiva	1976
118	Tom Fisher	1964
117	Keith DeLong	1988
111	Russ Williams	1975
111	Steve Poole	1974
110	Greg Jones	1976
108	Ray Nettles	1971
108	Andy Spiva	1974
105	Art Reynolds	1973
104	Jim Noonan	1977
102	Carl Zander	1984
100	Jamie Rotella	1972
100	Andy Spiva	1975

■ Tackle Assists			
90	Jamie Rotella	1972	
76	Carl Johnson	1972	
71	Steve Poole	1974	
70	Bobby Majors	1971	
67	David Campbell	1973	
66	Ray Nettles	1971	
66	John Wagster	1971	
65	Andy Spiva	1975	
65	Carl Zander	1984	

#### ■ Total Hite

■ lotal Hits			
Andy Spiva	1976		
Jamie Rotella	1972		
Steve Poole	1974		
Ray Nettles	1971		
Carl Zander	1984		
Andy Spiva	1975		
Tom Fisher	1964		
Russ Williams	1975		
Andy Spiva	1974		
Keith DeLong	1988		
	Andy Spiva Jamie Rotella Steve Poole Ray Nettles Carl Zander Andy Spiva Tom Fisher Russ Williams Andy Spiva		

#### ■ Total Tackles for Loss

25	(11 sacks, 14 TFL)	Leonard Little	1995
24	(15 sacks, 9 TFL)	Reggie White	1983
21	(11 sacks, 10 TFL)	Todd Kelly	1992
21	(12 sacks, 9 TFL)	John Henderson	2000
19.5	(8.5 sacks, 11 TFL)	Shaun Ellis	1999
18.5	(5 sacks, 13.5 TFL)	Jesse Mahelona	2004
17.5	(9.5 sacks, 8 TFL)	Anthony Sessions	2000
16	(9 sacks, 7 TFL)	Steve White	1995
15.5	(7.5 sacks, 8 TFL)	James Wilson	1993

#### ■ Quarterback Sacks

15	Reggie White	1983
13.5	Jonathan Brown	1997

12 11	John Henderson Todd Kelly	2000 1992
11	Leonard Little	1995
10	Ronnie McCartney	1975

#### ■ Tackles for Loss (Sacks not included)

14	Leonard Little	1995
13.5	Jesse Mahelona	2004
13	Greg Jones	1976
12	Marion Hobby	1989
11	Eric Westmoreland	1998
11	Shaun Ellis	1999
11	Tyrone Hines	1996
11	Andy Spiva	1976

#### ■ Quarterback Pressures (From 1995)

21	Parys Haralson	2004
21	Steve White	1995
20	Albert Haynesworth	200
18	Leonard Little	1995
17	Shane Burton	1995
17	Will Overstreet	2000
17	Omari Hand	2002

#### ■ Caused Fumbles

7	Andy Spiva	1975
5	Rico McCoy	2009
5	Al Wilson	1998
5	Corey Terry	1998
5	Dale Jones	1985
5	Danny Spradlin	1980
5	Steve Davis	1979

#### ■ Recovered Fumbles

5	Greg Gaines	198
4	Held by eight, last by	
	Dwayne Goodrich	199
	Others:	
	Conrad Graham 1970	
	Danny Jenkins 1977	
	Brian Ingram 1979	
	Earnest Fields 1990	
	Jeremy Lincoln 1990	
	DeRon Jenkins 1993	
	Scott Galyon 1994	

#### ■ Passes Defensed (Since 1976)

17	Jonathan Wade (131 Do, 4 hvi)	200
	Deon Grant (8 PBU, 9 INT)	1999
15	Jabari Greer (14 PBU, 1 INT)	2002
	Gibril Wilson (12 PBU, 3 INT)	2003
14	Roshaun Fellows (11 PBU, 3 INT)	2004
	Rashad Baker (10 PBU, 4 INT)	200
	Terry Fair (9 PBU, 5 INT)	199
13	Eric Berry (6 PBU, 7 INT)	2008
	Jabari Greer (12 PBU, 1 INT)	200
	Jason Allen (11 PBU, 2 INT)	200
12	Rashad Baker (7 PBU, 5 INT)	2002

Ionathan Wade (13 PRU 4 INT)

11

10

10

10

## ■ Defensive Totals

Year-B	y-Year	Leaders
--------	--------	---------

	,			
		T	AT	TT
1970*	Jackie Walker	82	42	124
1971	Ray Nettles	108	66	174
1972	Jamie Rotella	100	90	190
1973	Art Reynolds	105	50	155
1974	Steve Poole	111	71	182
1975	Andy Spiva	100	65	165
1976	Andy Spiva	134	60	194
1977	Jim Noonan	104	46	150
1978	Craig Puki	88	43	131
1979	Craig Puki	87	35	122
1980	Danny Spradlin	67	58	125
1981	Lemont Holt Jeffers	70	63	133
1982	Joe Cofer	62	45	107
1983	Alvin Toles	72	63	135
1984	Carl Zander	102	65	167
1985	Kelly Ziegler	83	18	101
1986	Kelly Ziegler	61	38	99
1987	Keith DeLong	87	38	125
1988	Keith DeLong	117	42	159
1989	Darryl Hardy	85	25	110
1990	Earnest Fields	93	47	140
1991	Earnest Fields	74	42	116
1992	Reggie Ingram	59	26	85
	Ben Talley	53	32	85
1993	Ben Talley	56	31	87
1994	Scott Galyon	67	26	93
1995	Scott Galyon	62	29	91
1996	Tyrone Hines	78	32	110
1997	Leonard Little	59	28	87
1998	Raynoch Thompson	62	27	89
1999	Raynoch Thompson	51	36	87
2000	Eric Westmoreland	56	27	83
2001	Eddie Moore	58	23	81
2002	Keyon Whiteside	79	40	119
2003	Kevin Simon	79	36	115
2004	Jason Allen	88	35	123
2005	Kevin Simon	40	48	88
2006	Marvin Mitchell	77	27	104
2007	Jerod Mayo	80	60	140
2008	Ellix Wilson	47	42	89
2009	Rico McCoy	72	47	119

<sup>\*</sup> Defensive totals became official statistics in 1970

T-Primary Tackle; AT-Assisted Tackle; TT-Total Tackles

Ca	reer Records			
Tot	tals Hits (From 197	0)		
1. A	ndy Spiva, LB (1973-76	i), Cha	mblee, Ga. AT	TT
197: 197: 197: 197: <b>TOT</b>	3 4 5 6	12 108 100 134 <b>354</b>	13 55 65 60 <b>193</b>	25 163 165 194 <b>547</b>
Oth	ers			
2. 3. 4. 5. 6. 7. 8. 9. 10.	Jamie Rotella, 1970-72 Earnest Fields, 1987-9 Greg Jones, 1974-77 Craig Puki, 1975-79 Jim Noonan, 1976-80 Kelly Ziegler, 1983-87 Rico McCoy, 2006-09 Dale Jones, 1983-86 Steve Poole, 1973-75 Russ Williams, 1974-77 Carl Zander, 1981-84	7		413 407 377 358 355 353 350 350 349 332 332
13.	Keith DeLong, 1985-88	3		330
	mary Tackles			
1. 2. 3. 4. 5. 6. 7. 9.	Andy Spiva, 1973-76 Greg Jones, 1974-77 Earnest Fields, 1987-9 Kelly Ziegler, 1983-87 Jim Noonan, 1976-80 Craig Puki, 1975-79 Dale Jones, 1983-86 Keith DeLong, 1985-84 Jamie Rotella, 1970-72 Darryl Hardy, 1988-91 Jonathan Hefney, 200	3		354 269 258 254 241 239 233 233 232 227 227
	kle Assists			
1. 2. 3. 4. 5. 6. 7. 8. 9.	Andy Spiva, 1973-76 Jamie Rotella, 1970-72 Rico McCoy, 2006-09 Earnest Fields, 1987-9 Carl Zander, 1981-84 John Wagster, 1970-73 Steve Poole, 1973-75 Russ Williams, 1974-77 Ronnie McCartney, 19 Lemont Holt Jeffers, 19	1 2 7 73-75		193 181 163 149 147 138 131 126 121 120
	tal Tackles for Loss			
1.	Leonard Little, 1995-9 (28 sacks, 25 TFL) Reggie White, 1980-83 (32 sacks, 19 TFL)			53 51

Eric Westmoreland, 1996, 98-2000

40

(6 sacks, 34 TFL)



■ In part because of a stingy defense led by Parys Haralson, the Vols defeated Miami (Fla.) 10-6 in the Orange Bowl on Nov. 8, 2003-- snapping the 'Canes 26-game home winning streak.

	Oldinge bowl oil Nov. 0, 2005	snupping the	curics	20 game nome winim
4.	Dale Jones, 1983-86		Cau	used Fumbles
	(15.5 sacks, 24 TFL)	39.5	1.	Andy Spiva, 1973-76
5.	John Henderson, 1998-2001		2.	Dale Jones, 1983-86
	(205 sacks, 18 TFL)	38.5	3.	Jim Noonan, 1976-80
6.	Todd Kelly, 1989-92			Russ Williams, 1974-77
	(22.5 sacks, 14 TFL)	36.5		Shon Walker, 1988-91
Qua	arterback Sacks		Red	covered Fumbles
1.	Reggie White, 1980-83	32	1.	Conrad Graham, 1970-72
2.	Leonard Little, 1995-97	28	1	Scott Galyon, 1992-95
3.	Jonathan Brown, 1994-97	25	3.	Greg Jones, 1974-77
4.	Todd Kelly, 1989-92	22.5	4.	Chris Wampler, 1979-82
5.	Parys Haralson, 2002-05	21		Brian Ingram, 1977-81
6.	James Wilson, 1989-93	20.5		Greg Gaines, 1978-80
	John Henderson, 1998-01	20.5		Bill Bates, 1979-82
8.	Steve White, 1992-95	20		Jeremy Lincoln, 1987-90
	,			Earnest Fields, 1987-91
Qua	arterback Pressures (From 19	95)		Jason Parker, 1992-96
1.	Will Overstreet, 1998-2001	49		Leonard Little, 1995-97
2.	Parys Haralson, 2002-05	44		Dwayne Goodrich, 1996-99
3.	Leonard Little, 1995-97	42		Dirayine dobaineily 1990 9.
	Corey Terry, 1996-98	38	Pas	sses Defensed (Since 1
5.	Darwin Walker, 1997-99	33	1	
	Shaun Ellis, 1997-99	32	1.	Jabari Greer, 2000-03
7.	Albert Haynesworth, 1999-01	31	2.	Dwayne Goodrich, 1996-9
	•			Preston Warren, 1987-90
Tac	kles for Loss (Sacks not include	ded)	4.	Jonathan Hefney, 2004-07
	Eric Westmoreland, 1996, 98-2000	34	1	Rashad Baker, 2000-03
2.	Al Wilson, 1995-98	27	6.	Eric Berry, 2007-09
3.	Leonard Little, 1995-97	25	7.	Terry Fair, 1994-97
4.	Ben Talley, 1991-94	24	8.	Deon Grant, 1997-99
5.	Andy Spiva, 1973-76	23	9.	Jonathan Wade, 2002-06
	· N · B · · · · · · · · · · · · · ·		10.	Andre Lott, 1998-2001
			11.	Jason Allen, 2002-05
			1	Dayma and Ayratin 1002 00

#### 95-97 , 1996-99

as	ses Detensea (Since 19/6)			
		PBU	INT	PD
١.	Jabari Greer, 2000-03	33	2	35
2.	Dwayne Goodrich, 1996-99	22	12	34
	Preston Warren, 1987-90	26	8	34
ŀ.	Jonathan Hefney, 2004-07	22	10	32
	Rashad Baker, 2000-03	21	11	32
j.	Eric Berry, 2007-09	17	14	31
7.	Terry Fair, 1994-97	19	11	30
3.	Deon Grant, 1997-99	14	14	28
).	Jonathan Wade, 2002-06	19	6	25
).	Andre Lott, 1998-2001	22	2	24
١.	Jason Allen, 2002-05	18	4	22
	Raymond Austin, 1993-96	14	8	22

## T

#### Team Offense



■ During a 52-50 4-OT win at Kentucky in 2007, the Vols set a single-game record for touchdowns with seven.

#### **Game** (From 1944)

#### ■ Rushing

Attempts—75, Kentucky 1980 Yards—513, Washington & Lee 1951 Yards per Attempt—10.7, Tenn. Tech 1951 (44 for 469 yards) Touchdowns—8, Washington & Lee 1951

#### ■ Passing

Attempts—65, Florida 1996
Completions—37, Florida 1996; LSU 2000
Consecutive Completions—\*23, South Carolina 1998
Interceptions—5, Duke 1949; Auburn 2004
Completion Percentage—(Min. 10 atts.) \*96.0, South Carolina 1998 (24 of 25); (Min. 40 atts.) 77.5, Georgia 1997 (31 of 40)
Yards—545, Kentucky 1997
Touchdowns—7. Kentucky 2007

#### **■** Total Offense

Plays (Rushing and Passing)—95, Mississippi State 1991 Yards (Rushing and Passing)—695, Kentucky 1997 Yards per Play—10.9, Kentucky 2000 (54 for 590 yards)

#### ■ Punting

Punts—14, Alabama 1944; Georgia 1968; Kentucky 1976

Yards—627, Georgia 1968

**Average (Min. 5)**—53.0, Vanderbilt 1956; LSU 1982; Auburn 1983 (all 5 for 265 vards)

#### ■ Punt Returns

**Returns**—10, Tennessee Tech 1947 **Yards**—192, Chattanooga 1951

#### ■ Kickoff Returns

**Returns**—9, Florida, 2007; Alabama 1987 **Yards**—260, Florida, 2007 (9 returns)

#### ■ Scoring (From 1937)

Points—70, La.-Monroe 2000 Points, Quarter—35, Arkansas 2000 Points, Half—49, La.-Monroe 2000

Points by Kicking—17, Kentucky 1978 (5-6 FG, 2-2 PAT); Memphis St 1982 (5-5 FG, 2-2 PAT); Wyoming 2002 (4-4 FG, 5-5 PAT)

Touchdowns—10, Tennessee Tech 1951; La.-Monroe 2000 Point-After-Touchdowns Made—10, La.-Monroe 2000 Two-Point Conversions Made—2, Clemson 1974; Alabama 1982; Alabama 1987; UCLA 1994; LSU 2000

Field Goals Made—5, Kentucky 1978; Memphis State 1982; Kentucky 1982; Florida 2000

#### ■ Miscellaneous

First Downs—35, Georgia 1997

First Downs, Rushing—24, Wofford 1952

First Downs, Passing—21, Florida 1996; Southern Mississippi 1997
Time of Possession—42:11, Kentucky 1980
Penalties—15, Florida 1999
Penalty Yards—155, Mississippi State 1954 (12 penalties)
Fewest Penalties—0, Mississippi State 1990; LSU 2007
Fewest Penalty Yards—0, Mississippi State 1990; LSU 2007
Fumbles—8, Alabama 1949, Chattanooga 1949; Santa Barbara 1971; Mississippi 1975; Mississippi 1977; Kentucky

Fumbles Lost—6, Alabama 1963; Santa Barbara 1971

#### Season (From 1937)

1981: Florida 2002

#### ■ Rushing

Attempts—593 in 1976
Yards—3,068 in 1951
Yards per Attempt—5.9 in 1993
Touchdowns—40 in 1951
Yards per Game—306.8 in 1951

#### ■ Passing

Attempts—534 in 2007
Completions—333 in 2007
Consecutive Completions—\*24 in 1998
Interceptions—20 in 1979
Fewest Interceptions—4 in 1992 and 1995
Completion Percentage—65.0 in 1993 (208 of 320)

Yards—3,981 in 1997 Touchdowns—37 in 1997 Yards per Game—331.8 in 1997

#### ■ Total Offense

Plays (Rushing and Passing)—993 in 2007 Yards (Rushing and Passing)—5,794 in 1997 Yards per Play—6.9 in 1993 Yards per Game—482.8 in 1997

#### ■ Punting

**Punts**—139 in 1937

**Punts per Game**—\*13.9 in 1937 (139 in 10 games) **Average**—45.1 in 1982

#### **■** Interceptions

Interceptions—36 in 1970 Fewest Interceptions (Modern)—6 in 1957

#### ■ Punt Returns

**Returns**—68 in 1939 and 1940 **Yards**—974 in 1940

#### **■** Kickoff Returns

**Returns**—60 in 2007 **Yards**—1,462 in 2007

#### ■ Scoring (From 1937)

**Points**—471 in 1993 **Points per Game**—42.8 in 1993 (471 in 11 games)

Touchdowns—62 in 1993 Field Goals Made—27 in 1982

Point-After-Touchdowns Made—59 in 1993

Consecutive Point-After-Touchdowns Made—168 from Sept. 28, 1991, to Sept. 16, 1995)

**Two-Point Conversions Attempted**—8 in 1974 **Two-Point Conversions Made**—5 in 1974

#### ■ Miscellaneous

First Downs—300 in 1997 First Downs, Rushing—150 in 1987 First Downs, Passing—177 in 1997 Penalties—95 in 2002 Penalty Yards—884 in 2003 Fumbles—50 in 1977

Fumbles Lost—31 in 1971
Fewest Fumbles—13 in 1990 and 2004
Fewest Fumbles Lost—3 in 1990

#### **Individual Career Games Played**

Games Played—52, Dustin Colquitt 2001-04; Games Played (Position Player)—51, Wes Brown 2006-09; Rico McCoy 2006-09; Jonathan Hefney 2004-07

Games Started—51, Dustin Colquitt 2001-04 (Punter)
Games Started (Position Player)—50, Jonathan Hefney

Games Started (Position Player)—50, Jonathan Hefne 2004-07 (51 games played)

**Consecutive Games Started**—50, Jeff Hall 1995-98; Jonathan Hefney, 2004-07

Wins as Starting Quarterback—39, Peyton Manning 1994-97 (45 games)

#### **Largest Margin Overcome to Win**

#### ■ Game

25 — Tennessee vs. Vanderbilt, Nov. 28, 1987 (trailed 28-3 in 2nd qtr., won 38-36)

24 — Tennessee at Notre Dame, Nov. 9, 1991 (trailed 31-7 in 2nd qtr., won 35-34)

21 — Tennessee at Kentucky, Nov. 17, 2001 (trailed 21-0 in 2nd qtr., won 38-35)

21 — Tennessee at LSU, Sept. 26, 2005 (trailed 21-0 in 3rd qtr., won 30-27 ot)

18 — Tennessee vs. Arkansas, Nov. 14, 1998 (trailed 21-3 in 2nd qtr., won 28-24)

#### ■ Second Half

21 — Tennessee at LSU, Sept. 26, 2005 (trailed 21-0 in 3rd qtr., won 30-27 ot)

17 — Tennessee at Notre Dame, Nov. 9, 1991 (trailed 31-14 in 3rd qtr., won 35-34)

16 — Tennessee vs. Virginia, Jan. 1, 1991, Sugar Bowl (trailed 16-0 in 3rd qtr., won 23-22)

15 — Tennessee at Kentucky, Nov. 18, 1995 (trailed 24-9 in 3rd qtr., won 34-31)

#### **■** Fourth Quarter

17 — Tennessee at LSU, Sept. 26, 2005 (trailed 24-7, won 30-27 ot)

15 — Tennessee vs. Vanderbilt, Nov. 17, 2007 (trailed 24-9, won 25-24)

14 — Tennessee vs. Alabama, Oct. 20, 1984 (trailed 27-13, won 28-27)

\*14 — Tennessee vs. Colorado, Aug. 26, 1990, Pigskin Classic (trailed 31-17, tied 31-31)

### Largest Lead Relinquished in Loss ■ Game

21 — Tennessee vs. Maryland, Dec. 22, 1984, Sun Bowl (led 21-0 in 3rd qtr., lost 28-27)

\*19 — Tennessee at Auburn, Sept. 29, 1990 (led 19-0 in 2nd qtr., tied 26-26)

\*16 — Tennessee vs. UCLA, Sept. 14, 1985 (led 26-10 in 4th qtr., tied 26-26)

16 — Tennessee at Florida, Sept. 16, 1995 (led 30-14 in 2nd qtr., lost 62-37)

15 — Tennessee vs. Georgia, Sept. 6, 1980 (led 15-0 in 3rd qtr., lost 16-15)

#### ■ Second Half

21 — Tennessee vs. Maryland, Dec. 22, 1984, Sun Bowl (led 21-0 in 3rd qtr., lost 28-27)

\*17 — Tennessee at Auburn, Sept. 29, 1990 (led 26-9 in 4th atr., tied 26-26)

\*16 — Tennessee vs. UCLA, Sept. 14, 1985 (led 26-10 in 4th qtr., tied 26-26)

15 — Tennessee vs. Georgia, Sept. 6, 1980 (led 15-0 in 3rd qtr., lost 16-15)

#### **■** Fourth Quarter

\*17 — Tennessee at Auburn, Sept. 29, 1990 (led 26-9, tied 26-26)

\*16 — Tennessee vs. UCLA, Sept. 14, 1985 (led 26-10, tied 26-26)

14 — Tennessee vs. Army, Oct. 11, 1986 (led 21-7, lost 25-21) \* Tie game.

## **◀ Team Defense**

#### **Game** (From 1946)

#### **■** Rushing

Fewest Attempts Allowed—14 vs. Georgia 1994

Fewest Yards Allowed—Minus-15 vs. Auburn 1997; Minus-13 vs. Florida 1998; Minus-9 vs. Wofford 1952; Minus-8 vs. Citadel 1983; Minus-6 vs. Tennessee Tech 1947; Minus-1 vs. Memphis State 1992

Fewest Yards per Attempt Allowed—Minus-0.71 vs. Auburn 1997 (21 for minus-15); Minus-0.43 vs. Florida 1998 (30 for minus-13); Minus-0.38 vs. Wofford 1952 (24 for minus-9); Minus-0.30 vs. Citadel 1983 (27 for minus-8); Minus-0.24 vs. Tennessee Tech 1947 (25 for minus-6); Minus-0.04 vs. Memphis State 1992 (28 for minus-1); Minus-0.03 vs. Vanderbilt 1996 (30 for minus-1)

#### ■ Pass Defense

Fewest Attempts Allowed—\*0 vs. Georgia Tech 1977

Fewest Completions Allowed—0 vs. Mississippi State 1950 (1 att.); Vanderbilt 1952 (6 atts.); Georgia Tech 1977 (0 atts.)

Lowest Completion Percentage Allowed (Min. 10 atts.)— 15.4 vs. Chattanooga 1947 (2 of 13)

Fewest Yards Allowed—Minus-3 vs. Kentucky 1946 (1 comp.)

#### ■ Total Defense

Fewest Plays (Rushing and Passing) Allowed—33 vs. Vanderbilt 1946

Fewest Yards (Rushing and Passing Allowed—13 vs. Vanderbilt 1952

Fewest Yards per Play Allowed—0.3 vs. Vanderbilt 1952 (43 for 13 yards)

#### ■ Punting

Punts Forced—15 vs. Duke 1946

Lowest Average (Min. 5)—24.8 vs. Chattanooga 1946 (8 for 198 yards)

Punts Blocked—2 vs. Kentucky 1986; La.-Monroe 2000

#### **■** Interceptions

Interceptions—8 vs. Alabama 1970

Yards—214 vs. South Carolina 1971 (5 int.)

**Touchdowns**—2 vs. Florida 1970; South Carolina 1971; Penn State 1971; Hawaii 1972

#### ■ Miscellaneous

**Defensive Extra Point**—Floyd Miley 97-yard return vs. Mississippi 1990

Fewest First Downs Allowed—2 vs. Kentucky 1946, Vanderbilt 1946. Wofford 1952

Fumbles Forced—9 vs. Kentucky 1950; Mississippi State 1955 Fumbles Recovered—8 vs. Kentucky 1950

Field Goals Blocked—2 vs. Notre Dame 1991; Alabama 2003 Punt Blocked—2 vs. Kentucky 1986; Louisana-Monroe 2000 Sacks—13 vs. Wyoming 1999

\*Modern NCAA record.

+NCAA statistical champions

Season (From 1937)

#### ■ Rushina

Fewest Attempts Allowed—231 in 1945 (7 games); 338 in 2000 (11 games)

Fewest Yards Allowed—385 in 1945 Fewest Touchdowns Allowed—0 in 1939 Lowest Yards per Attempt Allowed—1.7 in 1945 Lowest Yards per Game Allowed—55.0 in 1945

#### ■ Passing

Fewest Attempts Allowed—109 in 1937

Fewest Completions Allowed—44 in 1937

**Lowest Completion Percentage Allowed**—37.9 in 1952

Fewest Yards Allowed—392 in 1939

Fewest Touchdowns Allowed—0 in 1939

Lowest Yards per Game Allowed—39.2 in 1939

Most Sacks—50 in 2000

Most Passes Broken Up—72 in 2001

Most Quarterback Pressures—108 in 2998

#### ■ Total Defense

Fewest Plays (Rushing and Passing) Allowed—368 in 1945 Fewest Yards (Rushing and Passing) Allowed—1,023 in 1939

Fewest Yards per Play Allowed—2.2 in 1939 Fewest Yards per Game Allowed—102.3 in 1939

#### ■ Punting

Punts Forced—123 in 1940 Lowest Average—32.9 in 1940; 1961 Most Punts Blocked—6 in 1940; 1949

#### ■ Interceptions

Interceptions—36 in 1970

Yards—\*782 in 1971

**Average per Return**—\*31.3 in 1971 (25 for 782)

Touchdowns—\*7 in 1971

#### **■** Punt Returns

Lowest Average Allowed—3.67 in 2004

#### **■** Kickoff Returns

Lowest Average Allowed—13.6 in 1950

#### ■ Scoring Defense

Fewest Points Allowed—\*0 in 1939

Fewest Rushing and Passing Touchdowns Allowed—\*0 in 1939

Consecutive Shutouts—\*17 from Nov. 5, 1938, to Oct. 12,

Consecutive Quarters Opponents Held Scoreless—\*71 from Oct. 29, 1938 (2nd quarter vs. LSU), to Oct. 19, 1940 (2nd quarter vs. Alabama)

Most Points Allowed—382 in 2007

■ Fumble Recoveries	8- 1988, 1978	50- 2007	31- 1973, 1972
29-1950	6- 2008, 1986	46- 1993	29- 1988
25-1954	3- 1983	45- 2009, 2004	27- 1974
24-1979, 1952		44- 1996	25- 1987
23- 1980, 1955, 1951	■ Interceptions	42- 2006	23- 1984
22-1985, 1953	36- 1970	37- 1994	22- 1986
21- 1990, 1971, 1970, 1956	30- 1969	36- 2008	21- 1985
19- 1998, 1969, 1968, 1949,	28- 1967	35- 1985	
1948	26- 1949	33- 1991	■ Quarterback Sacks
18-1977, 1974, 1961	25- 1971	32- 1988	50- 2000
17-1982, 1975, 1962, 1959	24- 1990	29- 1977	47- 1997
16- 1994, 1993, 1960, 1958	23- 1968, 1950	25- 1978	42- 1999, 1995
15- 1996, 1991, 1972, 1963	22- 1985	22- 1992	40- 1992
14- 2009, 2000, 1976	21- 1999, 1972	21- 1984	39- 1991
13- 2002, 1992, 1966, 1964,	20- 1951	20- 1986	38- 1993, 1970
1947	19- 966, 1965, 1946	19- 1983	34- 2001
12- 2004, 1987, 1984, 1981,	18- 1993, 1979	16- 1979, 1976	33- 2005, 2004
1973, 1957, 1946	17- 2008, 1975	11- 1982	31- 1998
11- 2005, 1997, 1967, 1965	16- 2007, 2006, 2004, 1998,	9- 1981	30- 1996, 1994, 1990, 198
10-2001, 1988	1995, 1982, 1976, 1962, 1954,	6- 1980	29- 2002
9- 2007	1953	0 1300	28- 2003
8- 1989	15- 2003, 1989, 1973	■ Tackles for Loss	26- 1979, 1973
7- 2003, 1999, 1995	14- 1996, 1987, 1981, 1978,	(Sacks not included)	25- 1987, 1985, 1971
6- 1978	1956, 1955	83- 1996	24- 2007, 1989
5- 1983	13- 1997, 1991, 1986, 1960,	74- 1998	23- 2008, 1974
4- 2006, 1986	1959	71-2006	22- 1981
3- 2008	12- 2002, 2001, 1980, 1963,	69- 1976	21- 2009, 1986, 1978
3 2000	1961, 1948	68- 1999	18- 1972
■ Caused Fumbles	11- 1992, 1988, 1984, 1974,	64- 2003, 2000	17- 2006, 1977
29- 1979	1947	59- 2004	16- 1982, 1980, 1975
27- 1980	10- 2009, 1977	58- 1995	14- 1988, 1984, 1976
24- 1975	9- 2005, 2000, 1994, 1983,	57- 1993	14-1300, 1304, 1370
23- 1998	1964, 1952	56- 2008	■ Quarterback Pressure
23- 1996 22- 1997, 1976, 1971	7- 1958	55- 1997	108- 1998
22- 1997, 1976, 1971 20- 1994	6- 1957	54- 2005, 1992	98- 1997
19- 1994 19- 1990	0-1937	52- 2007, 1994	84- 2000, 1995
19- 1990 18- 2009, 1985	■ Pass Breakups	51-2002, 2990	80- 2004, 2001
17- 2009, 1965 17- 2005	72- 2001	50- 2009, 2001	79- 1999
17- 2005 16- 1995, 1992, 1977	66- 2003, 2002	48- 1991	79- 1999 76- 1996
15- 1995, 1992, 1977 15- 2004, 1982, 1981, 1972	64- 2000	46- 1991	63- 2005
			62- 2003
14- 1996, 1993, 1991, 1974	60- 1998, 1987	45- 1983	
13- 2002, 1970	57- 2005, 1999 56- 1997	41-1970	57- 2006
12-2000		39- 1989, 1971	53- 2002
11- 2007, 2003, 2001, 1999,	55- 1990	36-1980	49- 2008
1989, 1987, 1984	53- 1989	35-1982	37- 2009
10- 1973	51- 1995	33- 1981	33- 2007

#### ■ Miscellaneous

Fewest First Downs Allowed—55 in 1945 (7 games)
Fewest First Downs per Game Allowed—6.0 in 1939 (60 in

ewest First Downs per Game Allowed—6.0 in 1939 (60 in 1939)

**Opponent Penalties**—92 in 2004

Opponent Penalty Yards—759 in 1988

Opponent Fumbles—48 in 1940; 1953

Fumbles Forced—29 (1979) Fumbles Recovered—28 in 1950

Punto Placked 6 1040 9 1040

Punts Blocked—6 1940 & 1949

**Turnovers Forced**—\*57 in 1970 (36 int., 21 fumbles)

Turnover margin—Plus-1.916 in 1990 (Plus-23 in 12 games)

Tackles for Loss—114 in 2000 (64 TFLs, 50 sacks)
Tackles for Loss (Excluding Sacks)—83 in 1996

Sacks—50 in 2000

Passes Broken Up—72 in 2001 Quarterback Pressures—108 in 1998



Offense Year-by-Year	ı
----------------------	---

		1st	Total	Total	Rush	Rush	Rush	Pass	Pass	Pass		Pass			Punt	Punt	ко
Year	G	Downs	Off.	Points	Att.	Yds.	TD	Cmp.	Att.	Yds.	Pct.	TD	Int.	Punts	Avg.	Ret.	Ret.
1950	11	148	3,289	335		2,710	31	39	106	579	36.8	11	10	70	35.9	561	
1951	10	159	3,685	373	533	3,068	40	41	96	617	42.7	11	9	52	34.6	800	320
1952	10	153	2,809	259	544	2,318	25	33	85	491	38.8	11	6	68	35.2	505	253
1953	11	139	2,812	240	472	2,202	27	34	83	610	41.0	7	10	67	32.6	470	506
1954	10	104	2,308	105	452	2,202	11	25	86	273	29.1	3	16	65	37.4	408	415
												9					
1955	10	134	2,622	188	458	1,941	18	46	96	681	47.9		8	59	38.9	368	446
1956	10	151	3,093	286	454	2,273	30	54	100	820	54	7	6	64	40.5	266	322
1957	10	119	2,044	161	478	1,664	18	32	74	380	43.2	2	9	67	39.3	383	478
1958	10	77	1,340	77	384	854	7	46	87	486	52.9	3	5	94	37.3	166	544
1959	10	101	1,640	112	420	1,168	9	40	77	472	51.9	3	8	85	37.8	414	466
1960	10	106	2,248	209	398	1,806	17	36	85	442	42.4	7	8	63	40.3	444	554
1961	10	128	2,452	221	436	1,832	15	42	84	620	50.0	10	4	53	35.3	284	608
1962	10	129	2,490	179	407	1,687	14	52	133	804	39.1	8	9	58	41.8	294	564
1963	10	138	2,807	168	449	1,987	15	52	149	820	34.9	7	10	58	34.7	374	570
1964	10	85	1,520	80	377	839	6	53	115	681	46.1	2	8	77	39.8	256	463
1965	10	137	2,548	193	447	1,535	16	73	141	1,013	51.8	7	9	63	37.8	277	332
1966	10	183	3,245	222	429	1,431	10	143	247	1,814	52.0	19	8	49	43.4	229	352
1967	10	196	3,654	259	508	1,933	20	129	222	1,712	58.6	12	10	54	38.5	262	455
1968	10	191	3,400	248	506	1,539	15	160	294	1,861	54.0	18	9	74	40.4	481	455
1969	10	185	3,523	315	517	2,023	22	106	223	1,500	47.5	13	11	53	41.2	457	455
1970	11	237	4,361	336	563	2,365	22	142	318	1,996	44.6	18	18	61	36.3	295	444
1971	11	168	3,102	256	564	2,151	19	71	179	951	39.6	3	16	69	38.0	437	441
1972	11	189	3,444	273	536	2,146	21	105	187	1,298	56.2	9	10	61	38.4	448	351
1973	11	192	3,704	272	510	2,142	17	111	200	1,562	55.5	14	7	56	43.6	359	661
1974	11	182	3,628	204	574	2,260	18	93	171	1,368	54.4	6	6	64	43.1	375	640
1975	11	197	3,889	253	570	2,203	21	102	211	1,686	48.3	12	13	79	40.3	337	463
1976	11	208	3,655	237	593	2,203	28	83	166	1,267	50.0	4	8	60	41.5	193	444
1970													9				
	11	179	3,220	229	527	1,998	21	96	196	1,222	48.2	6		66	44.7	60	751
1978	11	203	3,951	251	540	2,281	22	123	233	1,670	52.8	7	14	60	38.4	238	678
1979	11	215	3,985	289	563	2,388	25	104	210	1,597	49.5	10	20	52	40.5	295	590
1980	11	187	3,229	256	527	1,888	21	101	196	1,341	51.5	9	14	58	40.1	146	729
1981	11	179	3,240	216	501	1,779	16	116	228	1,461	50.9	11	12	69	42.6	411	664
1982	11	189	3,626	259	437	1,577	12	178	303	2,049	58.7	12	15	58	45.1	150	712
1983	11	200	4,125	252	514	2,319	14	134	256	1,806	52.3	14	11	58	42.0	330	547
1984	11	240	4,418	300	482	2,261	19	173	283	2,157	61.1	14	10	42	41.8	286	469
1985	11	207	4,233	290	464	1,654	11	190	297	2,579	64.0	19	11	60	37.5	186	395
1986	11	217	4,067	272	470	1,823	21	170	266	2,244	63.9	11	7	48	41.8	372	784
1987	12	261	4,871	395	573	2,652	36	166	285	2,219	58.2	12	14	38	40.2	281	938
1988	11	218	3,815	212	453	1,480	11	206	340	2,335	60.6	13	11	53	42.2	207	892
1989	11	239	4,493	315	582	2,701	27	125	210	1,792	59.5	9	10	50	39.1	172	838
1990	12	242	4,933	442	507	2,468	33	193	339	2,465	56.9	16	17	50	41.4	455	1,023
1991	11	266	5,145	335	512	2,332	20	231	366	2,813	63.1	16	15	38	39.6	247	757
1992	11	206	4,272	309	527	2,352	25	148	259	1,947	57.1	11	4	65	41.0	410	674
1993	11	258	5,286	471	442	2,621	27	208	320	2,665	65.0	31	9	42	39.2	453	661
1994	11	242	4,560	318	537	2,543	25	164	271	2,017	60.5	15	11	45	39.4	455	783
1995	11	280	5,003	411	442	1,972	26	250	391	3,031	63.9	22	4	43	35.1	324	752
1996	11	247	4,780	389	396	1,384	24	255	399	3,396	63.9	20	12	49	40.0	520	697
1997	12	300	5,794	411	398	1,813	13	296	492	3,981	60.2	37	12	50	38.9	388	656
1998	12	234	4,786	408	517	2,536	27	157	275	2,250	57.1	27	7	57	38.6	208	779
1999	11	219	4,468	348	459	2,104	30	168	313	2,364	53.7	12	10	57	42.6	405	662
2000	11	223	4,105	359	439	1,790	20	212	354	2,315	59.9	21	11	61	40.4	452	926
2001	12	228	4,829	355	453	1,849	19	230	360	2,980	63.9	22	9	55	38.9	394	722
2001	13	243	4,592	296	517	1,957	19	218	356	2,635	61.2	14	7	68	42.4	435	855
2002	13	243	4,834	365	463	1,800	16	238	422	3,034	56.4	27	15	71	44.8	531	558
2003	13	276	5,193	278	320	2,418	21	210	376	2,775	55.9	27	15	59	40.5	200	511
2004		196	3,589	276	399	2,410 1,411	10	186	356		52.2	11	13	59	41.2	226	732
	11 12									2,178							
2006	13	249	4,842	362	382	1,404	17 10	265	415	3,438	63.9	24	11	47 65	44.7	239	594
2007	14	293	5,621	455	459	1,946	19	333	534	3,675	62.4	33	12	65	41.6	302	1,462
2008	12	172	3,225	208	409	1,475	14	153	309	1,750	49.5	8	9	69	40.9	212	1,037
2009	13	272	4,985	381	477	2,043	19	233	401	2,942	58.1	28	14	56	41.3	112	1,369

## ■ Defense Year+by-Year

.,	_	1st	Total	Total	Rush	Rush	Rush	Pass	Pass	Pass		Pass			Punt	Punt	КО
Year	<b>G</b>	Downs	Off.	Points	Att.	Yds	<b>TD</b> 7	Cmp.	Att.	Yds.	Pct.	TD	Int.	Punt	Avg.	Ret. Yds.	Ret. Yds.
1950 1951	11 10	144 131	2,360 2,240	71 88	 430	1,611 1,077	9	70 90	168 191	749 1,163	41.0 47.1	3 4	23 16	83 90	38.2 36.0	190 144	
1952	10	94	1,667	63	462	1,077	6	44	116	531	37.9	3	10	92	34.7	197	995
1953	11	174	2,905	153	543	2,311	20	59	148	594	39.9	2	16	65	34.6	294	771
1954	10	157	2,918	164	498	2,017	11	60	132	901	45.5	11	13	59	35.2	314	593
1955	10	122	2,215	92	452	1,493	10	54	128	722	42.2	3	14	55	35.3	190	590
1956	10	134	2,426	75	487	1,628	10	69	164	798	42.1	1	14	66	35.7	315	902
1957	10	100	1,847	75	465	1,346	8	49	109	501	45.0	3	6	73	35.2	415	541
1958	10	131	2,495	122	482	1,717	13	57	129	778	44.2	3	8	75	34.2	364	426
1959	10	136	2,439	118	476	1,771	12	56	119	668	47.1	4	13	70	36.9	517	464
1960	10	129	2,178	79	477	1,640	7	58	130	538	44.6	2	14	66	34.3	355	836
1961	10	153	2,771	149	454	1,595	12	87	184	1,176	47.2	6	14	51	32.9	260	792
1962 1963	10 10	146 135	2,848 2,357	134 121	413 410	1,427 1,182	7 6	115 116	232 215	1,421 1,175	49.6 50.3	9 8	16 12	54 66	36.3 38.2	356 235	731 603
1964	10	129	2,337	121	441	1,162	10	89	169	1,030	52.7	3	9	68	38.5	277	505
1965	10	148	2,456	92	453	1,170	9	112	239	1,286	46.2	2	17	68	39.5	207	668
1966	10	124	2,099	87	400	1,153	5	76	186	946	40.5	3	16	68	39.7	252	609
1967	10	154	2,532	115	402	1,072	10	135	291	1,460	46.4	4	26	59	40.2	158	722
1968	10	148	2,577	110	371	933	6	139	347	1,644	40.0	7	23	80	40.7	218	720
1969	10	178	3,204	165	466	1,324	11	152	288	1,880	50.3	11	30	63	38.6	182	919
1970	11	168	2,935	103	428	972	6	174	358	1,963	48.6	4	36	77	37.4	46	1,074
1971	11	155	2,712	108	496	1,300	6	133	287	1,412	47.0	7	23	87	37.2	202	857
1972	11	142	2,539	83	525	1,635	6	85	213	904	39.9	4	21	79	38.4	261	710
1973	11	196	3,607	219	566	2,118	21	115	226	1,489	50.9	8	15	67	39.6	273	746
1974	11	205	3,858	178	587	2,503	15	106	193	1,355	54.9	8	11	69	37.4	231	740
1975	11	195	3,807	193	654	2,545	19 17	106	213	1,262	49.2	4 5	17	68	37.6	245 239	957
1976 1977	11 11	211 203	3,778 3,631	162 229	601 626	2,451 2,564	17 22	87 78	178 179	1,327 1,067	48.2 43.1	6	16 10	52 61	39.1 38.6	144	596 546
1978	11	183	3,622	209	545	2,190	18	103	213	1,432	48.4	7	14	72	39.2	181	531
1979	11	223	3,975	208	600	2,609	21	98	204	1,366	48.0	6	18	51	39.3	78	620
1980	11	183	3,371	189	537	1,875	17	110	215	1,496	51.1	4	12	67	38.0	122	718
1981	11	221	4,300	244	553	2,367	19	133	261	1,933	49.8	12	14	63	39.3	106	390
1982	11	244	4,573	211	537	2,234	14	166	304	2,339	54.6	10	16	55	40.2	178	634
1983	11	168	3,069	142	433	1,231	8	178	323	1,838	55.1	5	9	82	41.1	186	436
1984	11	207	4,004	248	526	2,256	19	133	251	1,748	53.0	11	11	51	43.8	98	836
1985	11	194	3,880	133	430	1,730	8	156	299	1,650	52.2	8	22	62	40.3	192	976
1986	11	197	3,801	235	546	2,553	22	99	203	1,248	48.8	7	13	51	40.9	269	1,140
1987 1988	12 11	214	4,005	224	490 439	1,759	12 20	180 184	368	2,246	48.9	12	14	56 54	39.4	181 227	762 600
1989	11	216 210	4,336 3,865	286 190	368	1,921 1,180	8	231	308 402	2,415 2,685	59.7 57.5	16 12	11 15	53	39.7 37.4	87	963
1990	12	201	3,791	198	522	2,054	9	163	336	1,737	48.5	12	24	72	38.9	359	1,204
1991	11	166	3,154	221	435	1,527	14	119	244	1,627	48.8	10	13	63	42.0	138	837
1992	11	186	3,429	173	460	1,516	8	137	250	1,913	54.8	12	11	73	41.6	335	939
1993	11	186	3,395	144	433	1,290	8	167	347	2,105	48.1	7	18	67	38.9	77	1,222
1994	11	193	3,667	185	429	1,627	12	174	309	2,040	56.3	8	9	63	40.6	125	824
1995	11	198	3,526	214	392	1,243	12	210	375	2,283	56.0	17	16	63	38.8	97	1,159
1996	11	145	2,602	157	423	1,168	4	134	285	1,434	47.0	12	14	82	42.0	142	1,069
1997	12	208	4,017	244	382	1,119	11	229	418	2,898	54.8	11	13	74	39.1	235	1,059
1998	12 11	203	3,636	173	420	1,127	5 3	213	406	2,509	52.5 54.7	12 15	16 21	68 74	40.6	283	969
1999 2000	11	178 212	2,289 3,239	163 212	364 338	986 817	<u>3</u> 	188 196	344 366	2,364 2,422	54.7 53.6	15 17	<u>21</u> 9	76	39.4 37.9	159 176	966 926
2000	12	202	3,643	234	384	1,024	8	210	394	2,422	53.3	17	12	68	42.4	211	1,077
2002	13	210	3,703	227	491	1,672	12	170	349	2,013	48.7	9	12	71	42.3	294	803
2003	13	243	4,217	239	490	1,798	16	230	414	2,419	55.6	10	15	84	38.1	420	807
2004	13	255	4,633	295	451	1,560	15	254	418	3,073	60.8	19	16	71	41.4	88	767
2005	11	183	3,280	205	356	906	8	218	364	2,373	59.9	9	9	62	40.4	332	449
2006	13	231	4,258	254	469	1,907	12	190	331	2,351	57.4	16	16	56	40.6	254	657
2007	14	300	5,646	382	454	2,305	15	291	491	3,341	59.3	25	16	67	40.9	236	1,629
2008	12	195	3,162	201	444	1,237	6	186	332	1,925	56.0	8	17	64	41.3	251	820
2009	13	230	4,144	289	459	1,944	20	220	393	2,200	56.0	5	10	61	43.3	267	1,450



<b>All-Time Coachir</b>	ng Records		
Coach	Years	Record	Pct.
Student coached	1891-93, 1896-97	1211-0	.522
J.A. Pierce	1899-1900	9-4-1	.654
George Kelley	1901	3-3-2	.500
H.F. Fisher	1902-03	10-7-0	.588
S.D. Crawford	1904	3-5-1	.389
J.D. DePree	1905-06	4-11-3	.305
George Levene	1907-09	15-10-3	.589
Andrew A. (Alex) Stone	1910	3-5-1	.389
Z.G. Clevenger	1911-15	26-15-2	.628
John R. Bender	1916-1920	18-5-4	.741
M.B. Banks	1921-25	27-15-3	.633
Robert. R. Neyland	1926-34, 36-40, 46-52	173-31-12	.829
W.H. Britton	1935	4-5-0	.444
John Barnhill	1941-45	32-5-2	.846
Harvey Robinson	1953-54	10-10-1	.500
Bowden Wyatt	1955-62	49-29-4	.622
Jim McDonald	1963	5-5-0	.500
Doug Dickey	1964-69	46-15-4	.738
Bill Battle	1970-76	59-22-2	.723
Johnny Majors	1977-92	116-62-8	.645
Phillip Fulmer	1992-2008	152-52-0	.745
Lane Kiffin	2009	7-6-0	.538
	113 years	783-333-53	.692

#### Pre-Conference Years (1891-95)

Year	Record	Coach	Captain
1891	0-1-0	None	H.K. Denlinger
1892	2-5-0	None	Charles Moore
1893	2-4-0	None	H.A. Ijams
*Tennessee d	id not field	d a team from 1894-95.	

## Southern Intercollegiate Athletic Association (1896-1920)

(1896-	1920)		
Year	Record	Coach	Captain
1896	4-0-0	None	Strang Nicklin
1897	4-1-0	None	James A. Baird
1898	No team	Spanish Americ	can War
1899	6-2-0	J.A. Pierce	William L. Terry
1900	3-2-1	J.A. Pierce	Bill Newman
1901	3-3-2	George Kelley	C.E. Holopeter
1902	6-2-0	H.F. Fisher	Nash Buckingham
1903	4-5-0	H.F. Fisher	T.B. Green
1904	3-5-1	S.D. Crawford	Roscoe Word
1905	3-5-1	J.D. DePree	Roscoe Word
1906	1-6-2	J.D. DePree	Roscoe Word/E.D. Proctor
1907	7-2-1	George Levene	Roscoe Word
1908	7-2-0	George Levene	Walker Leach
1909	1-6-2	George Levene	Nathan Dougherty
1910	3-5-1	Alex Stone	W.C. Johnson
1911	3-4-2	Z.G. Clevenger	H.C. Branch
1912	4-4-0	Z.G. Clevenger	C.H. Fonde
1913	6-3-0	Z.G. Clevenger	Sam Hayley
1914	9-0-0	Z.G. Clevenger	Farmer Kelly
1915	4-4-0	Z.G. Clevenger	E.A. McLean
1916	8-0-0	John R. Bender	J.G. Vowell
1917	No team	World War I	
1918	No team	World War I	

'ear	Record	Coach	Captain
919	3-3-3	John R. Bender	W.D. Lowe
920	7-2-0	John R. Bender	Buck Hatcher

Southern	Conte	rence (1921-32)	
Year	Record	Coach	Captain
1921	6-2-1	M.B. Banks	Hal Blair
1922	8-2-0	M.B. Banks	Roy Striegel
1923	5-4-1	M.B. Banks	Tarzan Holt
1924	3-5-0	M.B. Banks	J.G. Lowe
1925	5-2-1	M.B. Banks	J.G. Lowe
1926	8-1-0	Gen. Robert R. Neyland	Billy Harkness
1927	8-0-1	Gen. Robert R. Neyland	John Barnhill
1928	9-0-1	Gen. Robert R. Neyland	Roy Witt
1929	9-0-1	Gen. Robert R. Neyland	Howard Johnson
1930	9-1-0	Gen. Robert R. Neyland	Harry Thayer
1931	9-0-1	Gen. Robert R. Neyland	Eugene Mayer
1932	9-0-1	Gen. Robert R. Neyland	Malcolm Aitken



■ Gen. Robert R. Neyland spent 21 seasons on The Hill, amassing a 173-31-12 (.829) record. Inducted in 1956.

Sout	Southeastern Conference (1933-91)					
Year	Overall	Conference	Finish	Coach	Captain	
1933	7-3-0	5-2-0	4th	Gen. Robert R. Neyla	and Talmadge Maples	
1934	8-2-0	5-1-0	3rd	Gen. Robert R. Neyla	and Raplh Hatley	
1935	4-5-0	2-3-0	T-9th	W.H. Britton	Toby Palmer	
1936	6-2-2	3-1-2	4th	Gen. Robert R. Neyla	and DeWitt Weaver	
1937	6-3-1	4-3-0	7th	Gen. Robert R. Neyla	and Joe Black Hayes	
1938	11-0-0	7-0-0	1st	Gen. Robert R. Ney		
1939	10-1-1	6-0-0	T-1st	Gen. Robert R. Ney	land Sam Bartholomew	
1940	10-1-0	5-0-0	1st	Gen. Robert R. Ney	land Norbert Ackerman	
1941	8-2-0	3-1-0	2nd	John Barnhill	Ray Graves	
1942	9-1-1	4-1-0	T-2nd	John Barnhill	Al Hust	
1943	No team-	- World War II				
1944	7-1-1	5-0-1	2nd	John Barnhill	Bob Dobelstein	
1945	8-1-1	3-1-0	2nd	John Barnhill	Billy Bevis	
1946	9-2-0	5-0-0	1st	Gen. Robert R. Ney		
1947	5-5-0	2-3-0	T-9th	Gen. Robert R. Neyla		
1948	4-4-2	2-3-1	8th	Gen. Robert R. Neyla		
1949	7-2-1	4-1-1	3rd	Gen. Robert R. Neyla	. ,	
					Hal Littleford	
1950	11-1-0	4-1-0	2nd	Gen. Robert R. Neyla		
1951	10-1-0	5-0-0	T-1st	Gen. Robert R. Ney	land Bert Rechichar	
1952	8-2-1	5-0-1	2nd	Gen. Robert R. Neyla	and Jim Haslam	
1953	6-4-1	3-2-1	7th	Harvey Robinson	Mack Franklin	
1954	4-6-0	1-5-0	T-11th	Harvey Robinson	Darris McCord	
1955	6-3-1	3-2-1	4th	Bowden Wyatt	Jim Beutel	
1956	10-1-0	6-0-0	1st	Bowden Wyatt	John Gordy	
1957	8-3-0	4-3-0	5th	Bowden Wyatt	Bill Anderson, Bill Johnson	
1958	4-6-0	4-3-0	5th	Bowden Wyatt	Bobby Urbano	
1959	5-4-1	3-4-1	8th	Bowden Wyatt	Joe Schaffer	
1960	6-2-2	3-2-2	T-5th	Bowden Wyatt	Mike LaSorsa	
1961	6-4-0	4-3-0	T-4th	Bowden Wyatt	Mike Lucci	
1962	4-6-0	2-6-0	10th	Bowden Wyatt	Pat Augustine	
1963	5-5-0	3-5-0	8th	Jim McDonald	Buddy Fisher	
1964	4-5-1	1-5-1	10th	Doug Dickey	Steve DeLong	
1965	8-1-2	3-1-2	T-3rd	Doug Dickey	Hal Wantland, Paul Naumoff	
1966	8-3-0	4-2-0	5th	Doug Dickey	Austen Denny	
1967	9-2-0	6-0-0	1st	Doug Dickey	Bob Johnson	

Year	Overall	Conference	Finish	Coach	Captain
1968	8-2-1	4-1-1	2nd	Doug Dickey	Dick Williams
1969	9-2-0	5-1-0	1st	Doug Dickey	Bill Young
1970	11-1-0	4-1-0	2nd	Bill Battle	Tim Priest
1971	10-2-0	4-2-0	T-4th	Bill Battle	Jackie Walker
1972	10-2-0	4-2-0	4th	Bill Battle	Jamie Rotella
1973	8-4-0	3-3-0	4th	Bill Battle	Eddie Brown
1974	7-3-2	2-3-1	T-7th	Bill Battle	Condredge Holloway, Jim Watts
1975	7-5-0	3-3-0	5th	Bill Battle	Ron McCartney
1976	6-5-0	2-4-0	8th	Bill Battle	Larry Seivers, Andy Spiva
1977	4-7-0	1-5-0	8th	Johnny Majors	Pert Jenkins, Greg Jones,
					Brent Watson
1978	5-5-1	3-3-0	T-4th	Johnny Majors	Robert Shaw, Dennis Wolfe
1979	7-5-0	3-3-0	T-5th	Johnny Majors	Robert James, Craig Puki,
					Jimmy Streater
1980	5-6-0	3-3-0	6th	Johnny Majors	Jim Noonan
1981	8-4-0	3-3-0	T-4th	Johnny Majors	James Berry, L. Holt Jeffers,
					Lee North
1982	6-5-1	3-2-1	5th	Johnny Majors	Mike L. Cofer
1983	9-3-0	4-2-0	T-3rd	Johnny Majors	Reggie White
1984	7-4-1	3-3-0	T-5th	Johnny Majors	Johnnie Jones, Carl Zander
1985	9-1-2	5-1-0	1st	Johnny Majors	
			a.1		Chris White
1986	7-5-0	3-3-0	6th	Johnny Majors	Joey Clinkscales, Dale Jones,
400=			2.1		Bruce Wilkerson
1987	10-2-1	4-1-1	3rd	Johnny Majors	Harry Galbreath, Kelly Ziegler
1988	5-6-0	3-4-0	T-6th	Johnny Majors	Keith DeLong,
					Nate Middlebrooks
1989	11-1-0	6-1-0	T-1st	Johnny Majors	
1990	9-2-2	5-1-1	1st	Johnny Majors	, .
1991	9-3-0	5-2-0	3rd	Johnny Majors	Earnest Fields, John Fisher

## **◀ Year-by-Year Results**







■ Doug Dickey, inducted in 2003.

#### Southeastern Conference Divisional Play (1992-Present) SEC Championship Coach Captain Overall Conf. 5-3-0 3rd-East Johnny Majors/Phillip Fulmer Todd Kelly, J.J. McCleskey 1992 9-3-0 10-2-0 7-1-0 T-1st-East Phillip Fulmer Craig Faulkner, Cory Fleming, Horace Morris, James Wilson 1994 8-4-0 5-3-0 2nd-East Phillip Fulmer Kevin Mays, Ben Talley Scott Gaylon, Jason Layman, Bubba Miller 11-1-0 7-1-0 2nd-Fast Phillip Fulmer 7-1 2nd-East Phillip Fulmer Raymond Austin, Jay Graham 10-2 1997 11-2 7-1 1st/1st-East W, 30-29 vs. Auburn Phillip Fulmer Leonard Little, Peyton Manning W, 24-14 vs. Miss. St. Phillip Fulmer Shawn Bryson, Jeff Hall, 1998 13-0 8-0 1st/1st-East Mercedes Hamilton, Al Wilson 2nd-East Phillip Fulmer Chad Clifton, Dwayne Goodrich, 6-2 Tee Martin, Billy Ratliff, Spencer Riley, Darwin Walker 2000 5-3 Phillip Fulmer David Leaverton, Eric Westmoreland, T-2nd-East Cedrick Wilson Phillip Fulmer 7-1 2nd/1st-East L. 21-30 vs. LSU Will Bartholomew, John Henderson Andrew Lott, Will Overstreet, Fred Weary 2002 3rd-East Phillip Fulmer Omari Hand, Eddie Moore Will Ofenheusle 2003 10-3 T-1st-Fast Phillip Fulmer Casey Clausen, Kevin Burnett, Michael Munoz, Rashad Baker, Scott Wells, Constantin Ritzmann 2004 10-3 7-1 2nd/1st-East L, 28-38 vs. Auburn Phillip Fulmer Michael Munoz, Parys Haralson, Jason Respert, Tony Brown, Kevin Burnett, Jason Allen 3-5 T-4th-East Phillip Fulmer Jason Allen, Rick Clausen, Cody Douglas, Parys Haralson, Jesse Mahelona, Rob Smith 5-3 2nd-East Phillip Fulmer Justin Harrell, Turk McBride, Marvin Mitchell, Jayson Swain, Arron Sears 2007 6-2 2nd/1st-East L, 14-21 vs. LSU Phillip Fulmer Game Captains 3-5 5th-East Phillip Fulmer Robert Ayers, Eric Berry, Ramon Foster, Montario Hardesty, Lucas Taylor, Ellix Wilson T-2nd-Fast Lane Kiffin Eric Berry, Jonathan Crompton, Montario Hardesty, Nick Reveiz

#### All-time record: 783-333-53 SEC Record: 315-162-19

\*In 1996 the NCAA established an overtime period, eliminating the tie as a possible outcome. **Bold** indicates SEC Championship

#### **General Robert Reese Neyland**



The history and tradition of Tennessee football began under the tutelage of Gen. Robert Reese Neyland, a member of the College Football Hall of Fame. Neyland came to Tennessee as an ROTC instructor and backfield coach in 1925 and was named head football coach in 1926. From that date, Tennessee was in the college football business to stay.

Neyland's 1939 Vol team was the last to shut out each of its regular season opponents. Over the course of his career, 112 of his 216 opponents failed to score against his Tennessee teams. Tennessee still holds an NCAA record for holding opponents scoreless 71 consecutive quarters.

Neyland's teams won Southern Conference Championships in 1927 and 1932, piling up undefeated streaks of 33 and 28 games along the way, and SEC Championships in 1938, 1939, 1940, 1946 and 1951. In addition Neyland-coached teams won four national championships. The Vols were consensus national champions in 1951, won the Dunkel, Litkenhous, Boand, Houlgate and Poling National Championships in 1938, the Dunkel and Williamson crowns in 1940 and the DeVold and Dunkel crowns in 1950.

It was Gene McEver who kicked off the Neyland era with his 98-yard return of the open-

ing kickoff in the 1928 Alabama game, a game the underdog Vols won 15-13. Each of his succeeding eras would be highlighted by similar big plays: Johnny Butler's 56-yard run against Alabama in 1939 and Lauricella's 75-yard run against Texas in the 1951 Cotton Bowl.

Neyland's 21-year record at Tennessee was 173 wins, 31 losses and 12 ties. Neyland, who came to Tennessee as an Army captain and left as a brigadier general, brought one of the most efficient single-wing offenses in the country to go with an unyielding defense. He was brought to the head coaching position by Dean Nathan Dougherty with a simple injunction: "Do something about the series with Vanderbilt."

After Neyland's death in 1962, the University established the Robert R. Neyland Scholarship, academic scholarships awarded to non-athletes, many of whom are National Merit Scholars. The endowment for these scholarships now exceeds \$1.5 million and 124 students have been the beneficiary of the awards.

The thoroughfare behind the stadium's South end, once called the river road, is now named Neyland Drive. More recently, the Vol football complex on campus was named for Neyland and Knoxville businessman B. Ray Thompson.



Records vs. Opponents



■ Tennessee beat Alabama seven-consecutive times from 1995-2001. No other school has ever bested the Tide in seven straight meetings. The Vols kicked off this tear with a 41-14 victory over Alabama at Legion Field in Birmingham. Peyton Manning scored on a naked bootleg to give the Vols a 21-0 advantage at the end of the first quarter.

	First	Last					First	Last			
Opponent	Game	Game	W	L	T	Opponent	Game	Game	W	L	T
Air Force	1970	2006	2	0	0	Dayton	1941	1955	4	0	0
Akron	1989	1989	1	0	0	1 - Duke	1893	2003	14	13	2
Alabama	1901	2009	38	47	7	East Carolina	1995	1995	1	0	0
UAB	1998	2008	3	0	0	Emory & Henry	1920	1925	5	0	0
American Univ.	1905	1906	2	0	1	Florida	1916	2009	19	20	0
Arkansas	1907	2007	13	3	0	Florida State	1958	1998	1	1	0
Army	1923	1986	5	2	1	Fordham	1934	1942	1	1	0
Asheville Athletes	1893	1893	1	0	0	Fresno State	2003	2003	1	0	0
Athens	1913	1913	1	0	0	Furman	1941	1942	2	0	0
Auburn	1900	2009	21	27	3	George Wash.	1933	1933	1	0	0
Baylor	1956	1956	0	1	0	Georgetown (Ky.)	1900	1923	3	0	0
Boston College	1940	1992	8	2	0	Georgia	1899	2009	21	16	2
Bristol A.C.	1897	1897	1	0	0	Georgia Tech	1902	1987	24	17	2
California	1977	2007	2	2	0	Hawaii	1972	1975	2	0	0
UC Santa Barbara	1971	1971	1	0	0	Houston	1953	1998	2	1	0
Camp Benning	1922	1922	1	0	0	Howard	1910	1941	2	0	0
Carson-Newman	1903	1931	12	0	0	Indiana	1987	1987	1	0	0
Central University	1896	1896	1	0	0	lowa	1982	1987	1	1	0
Centre	1905	1935	10	3	2	Iowa State	1982	1982	1	0	0
Chattanooga A.C.	1892	1896	2	0	0	Kansas	1973	1974	2	0	0
Cincinnati	1904	1992	4	1	0	Kansas State	2000	2000	0	1	0
The Citadel	1938	1983	3	0	0	2 - Kentucky	1893	2009	73	23	9
Clemson	1901	2003	11	6	2	King	1897	1914	7	0	0
Colorado	1990	1990	0	0	1	Louisiana-Lafeyette	1992	2007	2	0	0
Colorado State	1975	1989	4	0	0	Louisiana-Monroe	2000	2000	1	0	0
Cumberland (Ky.)	1896	1897	2	0	0	LSU	1925	2007	20	7	3
Cumberland (Tenn.)	1915	1915	1	0	0	Louisiana Tech	1993	2004	2	0	0
Dartmouth	1921	1921	0	1	0	Louisville	1914	1993	5	0	0
Davidson	1913	1913	1	0	0	Marshall	2003	2006	2	0	0

	First	Last			
Opponent	Game	Game	W	L	1
Maryland	1951	2002	5	3	(
Maryville	1892	1936	25	1	1
5 - Memphis	1968	2009	21	1	(
Mercer	1912	1940	2	1	(
Miami (Fla.)	1985	2003	2	1	(
Michigan	2001	2001	1	0	(
Middle Tennessee	2002	2002	1	0	(
Minnesota	1986	1986	1	0	(
Mississippi	1902	2009	43	19	1
4 - Mississippi St.	1907	2008	28	15	1
Mooney School	1910	1911	2	0	(
Nashville	1901	1904	2	1	1
Nebraska	1997	1999	0	2	(
UNLV	1996	2004	2	0	(
New Mexico	1983	1986	2	0	(
New York Univ.	1931	1931	1	0	(
North Carolina	1893	1961	20	10	1
N.C. State	1911	1939	1	1	(
North Texas State	1975	1975	0	1	(
Northern Illinois	2008	2008	1	0	(
Northwestern	1996	1996	1	0	(
Notre Dame	1978	2005	4	4	(
Ohio	2009	2009	1	0	(
Ohio State	1995	1995	1	0	(
Oklahoma	1938	1967	1	1	(
Oklahoma State	1995	1995	1	0	(
Oregon State	1977	1978	1	0	1
Pacific	1990	1990	1	0	(
Penn State	1971	2006	2	3	(
Pittsburgh	1980	1983	0	2	(
Purdue	1979	1979	0	1	(
Rhodes	1911	1940	3	0	(
Rice	1946	1968	2	1	(
Richmond	1963	1963	1	0	(



■ Neyland Stadium hosted its first night game Sept. 16, 1972. The seventh-ranked Volunteers defeated No. 6 Penn State 28-21 before a sell-out crowd of 70,166.

Rutgers	1979	2002	3	1	0
Sewanee	1891	1939	12	10	0
South Carolina	1903	2009	22	4	2

	First	Last			
Opponent	Game	Game	W	L	T
Southern California	1939	1981	0	4	0
Southern Meth.	1970	1970	1	0	0
Southern Miss.	1950	2007	5	0	0
Syracuse	1966	2001	3	0	0
Tampa	1960	1967	2	0	0
Temple	1944	1990	2	0	0
3 - UT-Chattanooga	1899	1969	37	2	2
Tenn. Med. School	1911	1912	1	0	1
Tenn. Military Inst.	1907	1907	1	0	0
Tenn. School Deaf	1905	1905	1	0	0
Tenn.Tech	1947	1951	5	0	0
Texas	1950	1968	1	2	0
Texas A&M	1957	2004	2	0	0
Texas Christian	1973	1976	2	0	0
UTEP	1986	1990	2	0	0
Texas Tech	1973	1997	1	1	0
2 - Transylvania	1899	1927	4	1	0
Tulane	1923	1967	4	1	0
Tulsa	1942	1974	5	0	0
Tusculum	1915	1919	3	0	0
UCLA	1965	2009	7	6	2
Utah	1975	1984	3	0	0
Vanderbilt	1892	2009	71	27	5
Villanova	1945	1945	1	0	0
Virginia	1927	1990	3	1	0
Virginia Military	1923	1923	0	1	0
Virginia Tech	1896	2009	5	3	0
Wake Forest	1892	1985	6	3	0
Washington & Lee	1899	1951	5	0	0
Washington State	1980	1994	4	1	0
Western Kentucky	2009	2009	1	0	0
Wichita State	1981	1981	1	0	0
William & Mary	1945	1945	1	0	0
Wisconsin	1981	2007	2	0	0
Wofford	1952	1952	1	0	0
Wyoming	1999	2008	2	1	0
Opponents	1891	2009	783	333	53

Footnote 1—The present-day Duke was known as Trinity College from 1859-1924.

Footnote 2—The present-day Kentucky was known as Kentucky A&M from 1878-1907 and Kentucky State from 1908-1916. Kentucky should not be confused with Transylvania, which was known as Kentucky University from 1878-1909. Tennessee had games with Kentucky University in 1899 and 1901.

Footnote 3—The present-day UT-Chattanooga was known from 1889-1906 as Grant and from 1907-1969 as Chattanooga. Tennessee had games with Grant in 1900, 1904 and 1905, and played numerous games with Chattanooga between 1908-66. Tennessee played UT-Chattanooga in 1969.

Footnote 4—The present-day Mississippi State was known until 1932 as Mississippi A&M. Tennessee played A&M several times before 1932, with the first game being played in 1907.

Footnote 5—The present-day Memphis was known as Memphis State from 1912-93.

RECORDS

#### **Pre-Conference Years**

1891 — 0-1-0

Opponent Date Result Nov. 21 Sewanee Chattanooga L, 0-24



■ The 1892 Vols earned UT's first gridiron win on Oct. 15 of that year, beating Maryville College 25-0.

1892 —	2-5-0		
Date	Opponent	Site	Result
Oct. 15	Maryville	Maryville	W, 25-0
Oct. 21	Vanderbilt	Nashville	L, 4-22
Oct. 24	Sewanee	Sewanee	L, 0-54
Nov. 2	Sewanee	Knoxville	L, 0-10
Nov. 12	Chattanooga A.C.	Chattanooga	W, 16-6
Nov. 17	Vanderbilt	Knoxville	L, 0-12
Nov. 24	Wake Forest	Knoxville	L, 6-10
			51-114

1893 —	2-4-0		
Date	Opponent	Site	Result
Oct. 21	Kentucky A&M	Knoxville	L, 0-56
Nov. 3	Wake Forest	Winston-Salem	L, 0-64
Nov. 4	<sup>1</sup> Trinity	Durham	L, 0-70
Nov. 7	North Carolina	Chapel Hill	L, 0-60
Nov. 18	Maryville	Knoxville	W, 32-0
Nov. 30	Asheville Ath.	Knoxville	W, 12-6
			44-256

#### 1894 and 1895 — No Official Team

In October 1894, the Athletic Association resolved to drop varsity football and look forward to baseball in the spring. After the humiliating 1893 season (two wins and four imposing defeats), only two athletes willing to admit they had played on the 1893 team returned to campus in 1894. To complicate matters further, the practice field, located just west of the main entrance to the Hill, was being graded and improved.

Soon after this decision, W.B. Stokely, a UT senior who transferred from Wake Forest, persuaded a group of students to form a team. Stokely, who was elected captain, gave encouragement and direction to the other players. Even though the institution chose not to be represented officially on the gridiron, Stokely and his unofficial team kept football interest alive during this period when almost certainly it otherwise would have been allowed to lapse completely.

These unofficial games, referred to as "The Lost Years" are not included in NCAA statistics or in official University of Tennessee won-lost records.

<b>1894 Date</b> Nov. 3 Nov. 10 Nov. 29 Dec. 7	Opponent Maryville Knoxville A.C. Knoxville YMCA Carson Newman	Site Knoxville Knoxville Knoxville Jefferson City	Result T, 0-0 T, 8-8 W, 12-4 W, 18-0
1895 Date Oct. 19 Nov. 2 Nov. 4 Nov. 14 Nov. 28	Opponent Knoxville YMCA Maryville Bingham School Fort McPherson Saint Alban's	Site Knoxville Knoxville Asheville Atlanta Bristol	Result W, 4-0 T, 6-6 W, 12-0 L, 0-28 L, 0-38
Nov. 30	Tenn. Medical Unit	Knoxville	W, 40-0

#### **Southern Intercollegiate Athletic Association (1896-1920)**

1896 — 4-0-0				
Date	Opponent	Site	Result	
Oct. 22	Williamsburg Inst.	Knoxville	W, 10-6	
Oct. 24	Chattanooga A.C.	Chattanooga	W, 4-0	
Nov. 14	Virginia Tech	Knoxville	W, 6-4	
Nov. 26	Central University	Knoxville	W, 30-0	
			50-10	

1897 — 4-1-0					
Date	Opponent	Site	Result		
Oct. 15	King	Knoxville	W, 28-0		
Oct. 23	Williamsburg Inst.	Knoxville	W, 6-0		
Nov. 8	North Carolina	Knoxville	L, 0-16		
Nov. 25	Virginia Tech	Roanoke	W, 18-0		
Nov. 26	Bristol A.C.	Bristol	W, 12-0		
			64-16		

#### 1898 — No team, Spanish-American War



#### J.A. PIERCE (1899-1900)

After UT went five seasons without a coach, Pierce, a graduate of LaFayette, became the first full-time coach to be hired by the Athletic Association. His record in two seasons set the tone for winning football at Tennessee. Coaching record: 9-4-1.

1899 — 6-2-0					
Date	Opponent	Site	Result		
Oct. 11	King	Knoxville	W, 11-5		
Oct. 21	Virginia Tech	Knoxville	L, 0-5		
Oct. 28	Sewanee	Sewanee	L, 0-51		
Nov. 4	<sup>2</sup> Kentucky A&M	Knoxville	W, 12-0		
Nov. 11	Georgia	Knoxville	W, 5-0		
Nov. 23	Washington & Lee	Knoxville	W, 11-0		
Nov. 30	<sup>2</sup> Kentucky Univ.	Knoxville	W, 41-0		
Dec. 25	³Grant ´	Chattanooga	W, 6-0		
		-	86-61		

#### 1900 - 3-2-1

Date	Opponent	Site	Result
Oct. 10	King	Knoxville	W, 22-0
Oct. 22	Vanderbilt	Nashville	T, 0-0
Nov. 1	North Carolina	Knoxville	L, 5-22
Nov. 10	Auburn	Birmingham	L, 0-23
Nov. 27	Grant	Knoxville	W, 28-0
Dec. 1	Georgetown	Knoxville	W, 12-6
	-		67-51



#### **GEORGE KELLEY (1901)**

He was the first of two former Princeton players to become head coach. Although his coaching assignment only lasted one year, he brought an excellent background to the job and was considered an outstanding man in coaching the fundamentals. Coaching record: 3-3-2.

1901 — 3-3-2					
Date	Opponent	Site	Result		
Oct. 12	King	Knoxville	W, 8-0		
Oct. 19	Clemson	Knoxville	T, 6-6		
Oct. 26	Nashville	Nashville	L, 5-16		
Nov. 2	Kentucky Univ.	Knoxville	L, 0-6		
Nov. 9	Vanderbilt	Nashville	L, 0-22		
Nov. 16	Georgetown	Knoxville	W, 12-0		
Nov. 23	Kentucky A&M	Knoxville	W, 5-0		
Nov. 28	Alabamá	Birmingham	T, 6-6		
		J	42-56		



1002 - 6-2-0

#### H.F. FISHER (1902-03)

The second Princeton man, Fisher followed Kelley and compiled a 6-2 record in 1902 and coached the first Vol team to defeat Sewanee, a feat which showed great improvement in Tennessee football. Coaching record: 10-7-0.

1902 —	0-2-0		
Date	Opponent	Site	Result
Oct. 11	King	Knoxville	W, 12-0
Oct. 21	Maryville	Knoxville	W, 34-0
Oct. 25	Vanderbilt	Knoxville	L, 5-12
Nov. 1	Sewanee	Knoxville	W, 6-0
Nov. 7	Nashville	Nashville	W, 10-0
Nov. 15	Mississippi	Memphis	W, 11-10
Nov. 22	Georgia Tech	Atlanta	W, 10-6
Nov. 27	Clemson	Knoxville	L, 0-11
			88-39
1903 —	4-5-0		
Date	Opponent	Site	Result
Oct. 3	Maryville	Knoxville	W, 17-0
Oct. 10	Carson-Newman	Knoxville	W, 38-0
Oct. 17	Vanderbilt	Nashville	L, 0-40
Oct. 29	South Carolina	Columbia	L, 0-24
Oct. 31	Nashville	Nashville	W, 10-0
Nov. 7	Georgia	Knoxville	L, 0-5

Nov. 14	Sewanee	Knoxville	L, 0-17
Nov. 21	Georgia Tech	Knoxville	W, 11-0
Nov. 26	Alabama	Birmingham	L, 0-24
		•	76-110

All-ulime Results



#### **S.D. CRAWFORD (1904)**

The fourth Vol coach and one of only six coaches in Vol history to serve for only one season. His 1904 unit was the first team to defeat Alabama.

Coaching record: 3-5-1.

1904 — 3-5-1					
Date	Opponent	Site	Result		
Oct. 1	Maryville	Knoxville	17-0		
Oct. 15	Nashville	Knoxville	0-0		
Oct. 22	Georgia Tech	Atlanta	0-2		
Oct. 29	Sewanee	Knoxville	0-12		
Nov. 5	Vanderbilt	Nashville	0-22		
Nov. 12	Clemson	Knoxville	0-6		
Nov. 16	Cincinnati	Knoxville	0-35		
Nov. 19	Grant	Chattanooga	23-0		
Nov. 24	Alabama	Birmingham	5-0		
		-	45-77		



■ In 1904, S.D. Crawford's Tennessee squad outlasted Jack Leavenworth's Alabama team to earn a 5-0 win. Although the team had a losing record, they boast the distinction of earning UT's first-ever victory over the Crimson Tide.





#### J.D. DEPREE (1905-06)

A graduate of Michigan, Depree served two seasons as coach. He was the only coach of the 1905 team. In 1906, Roscoe Word, a three-time captain, assisted him. Coaching record: 4-11-3.

1905 — 3-5-1					
Date	Opponent	Site	Result		
Sept. 30	Tenn. School Deaf	Knoxville	W, 16-6		
Oct. 7	American Univ.	Knoxville	W, 104-0		
Oct. 14	Clemson	Clemson	T, 5-5		
Oct. 21	Vanderbilt	Knoxville	L, 0-45		
Oct. 28	Sewanee	Sewanee	L, 6-11		
Nov. 4	Georgia Tech	Atlanta	L, 0-45		
Nov. 18	Centre	Knoxville	W, 31-5		
Nov. 30	Alabama	Birmingham	L, 0-29		
Dec. 3	Grant	Chattanooga	L, 0-5		
		•	162-151		

1906 — 1-6-2					
Date	Opponent	Site	Result		
Oct. 6	American Univ.	Knoxville	W, 10-0		
Oct. 13	Maryville	Knoxville	L, 0-11		
Oct. 20	Centre	Knoxville	L, 0-6		
Oct. 25	American Univ.	Harriman	T, 5-5		
Nov. 3	Sewanee	Knoxville	L, 0-17		
Nov. 10	Kentucky A&M	Lexington	L, 0-21		
Nov. 19	Clemson	Clemson	L, 0-16		
Nov. 21	Georgia	Athens	T, 0-0		
Nov. 29	Alabama	Birmingham	L, 0-51		
		•	15-127		



#### **GEORGE LEVENE (1907-09)**

The former Pennsylvania player became the first coach to win seven games in a season; putting seven-victory campaigns back-to-back in 1907 and 1908. However, the 1909 team recorded a dismal record and his winning percentage suffered.

Coaching record: 15-10-3.

190/ — /-2-1					
Date	Opponent	Site	Result		
Oct. 5	Tenn. Military Inst.	Knoxville	W, 30-0		
Oct. 12	Georgia	Athens	W, 15-0		
Oct. 19	Georgia Tech	Atlanta	L, 4-6		
Oct. 21	Clemson	Clemson	W, 4-0		
Oct. 26	Maryville	Knoxville	W, 34-0		
Nov. 2	<sup>3</sup> Chattanooga	Knoxville	W, 57-0		
Nov. 9	Kentucky A&M	Knoxville	T, 0-0		
Nov. 16	<sup>4</sup> Mississippi A&M	Memphis	W, 11-4		
Nov. 18	Arkansas	Little Rock	W, 14-2		
Nov. 28	Alabama	Birmingham	L, 0-5		
			169-17		

1908 — 7-2-0					
Date	Opponent	Site	Result		
Oct. 3	North Carolina	Knoxville	W, 12-0		
Oct. 10	Maryville	Knoxville	W, 39-5		
Oct. 17	Kentucky State	Knoxville	W, 7-0		
Oct. 24	Georgia	Knoxville	W, 10-0		
Oct. 31	Georgia Tech	Atlanta	W, 6-5		
Nov. 7	Vanderbilt	Nashville	L, 9-16		
Nov. 14	Clemson	Knoxville	W, 6-5		
Nov. 21	Chattanooga	Knoxville	W, 35-6		
Nov. 26	Alabama	Birmingham	L, 0-4		
			124-41		

1909 — 1-6-2						
Date	Opponent	Site	Result			
Oct. 2	Centre	Knoxville	T, 0-0			
Oct. 9	North Carolina	Knoxville	L, 0-3			
Oct. 16	Kentucky State	Lexington	L, 0-17			
Oct. 23	Georgia	Knoxville	L, 0-3			
Oct. 30	Georgia Tech	Knoxville	L, 0-29			
Nov. 6	Vanderbilt	Nashville	L, 0-51			
Nov. 13	Alabama	Knoxville	L, 0-10			
Nov. 20	Chattanooga	Chattanooga	T, 0-0			
Nov. 25	Transylvania	Knoxville	W, 11-0			
			11-113			



#### ANDREW A. STONE (1910)

Stone was the seventh coach in 11 years of football. His regime marked the end of the short-term coaching assignments for several years to come. Coaching record: 3-5-1.

1910 — 3-5-1						
Date	Opponent	Site	Result			
Oct. 1	Centre	Knoxville	L, 2-17			
Oct. 8	Mooney School	Knoxville	W, 7-0			
Oct. 15	Vanderbilt	Nashville	L, 0-18			
Oct. 22	Georgia	Athens	L, 5-35			
Oct. 29	Howard	Birmingham	W, 17-0			
Oct. 31	Mississippi A&M	Starkville	L, 0-48			
Nov. 5	Kentucky State	Knoxville	L, 0-10			
Nov. 12	Maryville	Knoxville	W, 13-0			
Nov. 19	Chattanooga	Knoxville	T, 6-6			
	•		50-134			



#### **Z.G. CLEVENGER (1911-15)**

The former Indiana player coached the 1914 team to the SIAA championship and the first defeat of Vanderbilt in Vol history, a feat only one other coach accomplished until the Neyland era. His employment of the straight T formation produced a fine record. He returned to Indiana in 1923 and remained until retirement.

Coaching record: 26-15-2.

1911 — 3-4-2 Date Opponent Site Result Oct. 7 Mooney School Knoxville W, 27-0

Date	Opponent	Site	Result
Oct. 14	Georgia Tech	Atlanta	L, 0-24
Oct. 21	Maryville	Knoxville	W, 22-5
Oct. 28	North Carolina State	e Raleigh	L, 0-16
Nov. 4	Centre	Knoxville	T, 0-0
Nov. 11	Virginia Tech	Blacksburg	L, 11-36
Nov. 18	Southwestern	Knoxville	W, 22-0
Nov. 25	Tenn. Med.School	Memphis	T, 0-0
Nov. 30	Kentucky State	Lexington	L, 0-12
			82-93

1912 —	4-4-0		
Date	Opponent	Site	Result
Oct. 5	King	Knoxville	W, 101-0
Oct. 12	Maryville	Knoxville	W, 38-0
Oct. 19	Tenn. Med. School	Memphis	W, 62-0
Oct. 26	Sewanee	Chattanooga	L, 6-33
Nov. 2	Centre	Knoxville	W, 67-0
Nov. 9	Mercer	Macon	L, 14-27
Nov. 16	Kentucky State	Knoxville	L, 6-13
Nov. 28	Alabama	Birmingham	L, 0-7
		•	294-80

1913 —	- 6-3-0		
Date	Opponent	Site	Result
Sept. 27	Carson-Newman	Knoxville	W, 58-0
Oct. 4	Athens	Knoxville	W, 95-0
Oct. 11	Maryville	Knoxville	W, 75-0
Oct. 18	Sewanee	Chattanooga	L, 6-17
Oct. 25	Davidson	Knoxville	W, 9-0
Nov. 1	Chattanooga	Knoxville	W, 21-0
Nov. 8	Vanderbilt	Nashville	L, 6-7
Nov. 14	Alabama	Tuscaloosa	L, 0-6
Nov. 27	Kentucky State	Lexington	W, 13-7
	•	•	283-37

1914 — 9-0-0 — SIAA CHAMPIONS						
Date	Opponent	Site	Result			
Sept. 26	Carson-Newman	Knoxville	W, 89-0			
Oct. 3	King	Knoxville	W, 55-3			
Oct. 10	Clemson	Knoxville	W, 27-0			
Oct. 17	Louisville	Louisville	W, 66-0			
Oct. 24	Alabama	Knoxville	W, 17-7			
Oct. 31	Chattanooga	Knoxville	W, 67-0			
Nov. 7	Vanderbilt	Nashville	W, 16-14			
Nov. 14	Sewanee	Chattanooga	W, 14-7			
Nov. 26	Kentucky State	Knoxville	W, 23-6			
			374-37			



■ Zora Clevenger led the 1914 Vols to their second ever undefeated season and an SIAA championship. Tennessee also earned its first victory over cross-state rival Vanderbilt, 16-14, in Nashville.

ı	1915 —	4-4-0		
ı	Date	Opponent	Site	Result
ı	Sept. 25	Carson-Newman	Knoxville	W, 101-0
ı	Oct. 2	Tusculum	Knoxville	W, 21-0
ı	Oct. 9	Clemson	Knoxville	L, 0-3
ı	Oct. 16	Centre	Knoxville	W, 80-0
ı	Oct. 23	Cumberland	Knoxville	W, 101-0
ı	Oct. 30	Vanderbilt	Nashville	L, 0-35
ı	Nov. 13	Mississippi A&M	Knoxville	L, 0-14
ı	Nov. 25	Kentucky State	Lexington	L, 0-6
ı			-	303-58



#### JOHN R. BENDER (1916-20)

A Nebraska player in 1905, he came to Tennessee from Kansas State and installed the short punt formation. His tour of coaching was interrupted by the war in 1917-18. However, he regrouped the 1920 unit to post a 7-2 mark. Coaching record: 18-5-4.

1916 — 8-0-1					
Date	Opponent	Site	Result		
Sept. 30	Tusculum	Knoxville	33-0		
Oct. 7	Maryville	Knoxville	32-6		
Oct. 14	Clemson	Clemson	14-0		
Oct. 21	South Carolina	Knoxville	26-0		
Oct. 28	Florida	Tampa	24-0		
Nov. 4	Chattanooga	Chattanooga	12-7		
Nov. 11	Vanderbilt (HC)	Knoxville	10-6		
Nov. 18	Sewanee	Chattanooga	17-0		
Nov. 30	Kentucky State	Knoxville	0-0		
I	•		168-19		

#### 1917-1918 — No team — WORLD WAR I

The University of Tennessee Athletic Council, chaired by Professor Nathan W. Dougherty, officially suspended varsity football during the World War I years of 1917 and 1918 because the majority of the players were called into military service. In addition, Coach John R. Bender was enlisted as an instructor at Camp John Sevier in Greenville, S.C.

During this period without varsity football, two unofficial teams were formed from Army recruits and students. One team represented a training unit called the Fighting Mechanics and another the Student Army Training Corps (SATC).

1917			
Date	Opponent	Site	Result
Nov. 3	11th U.S. Infantry	Knoxville	L, 6-21
Nov. 10	Batt. B Va. Field Art.	Chattanooga	L, 0-35
Nov. 16	Camp Gordon	Atlanta	L, 0-38
1918			
Date	Opponent	Site	Result
Nov. 2	Sewanee	Knoxville	L, 0-68
Nov. 9	Vanderbilt	Nashville	L, 0-76
Nov. 16	Maryville	Knoxville	W, 9-7
Nov. 23	Milligan	Knoxville	W, 32-0
Nov. 28	Tenn. Military Inst.	Knoxville	W, 46-0

RECORDS

#### 1919 — 3-3-3 Date Opponent Site Result Knoxville 29-6 Sept. 27 Tusculum Maryville 32-2 Oct. 3 Knoxville Oct. 11 Vanderbilt Nashville 3-3 Knoxville 0-6 Oct. 18 Mississippi A&M Oct. 25 Clemson Clemson 0-14 North Carolina (HC) Knoxville 0-0 Nov. 1 South Carolina Columbia Nov. 8 6-6 Knoxville Nov. 15 Cincinnati 33-12 Lexington 0-13 Nov. 27 Kentucky

1920 —	7-2-0		
Date	Opponent	Site	Result
Sept. 25	Emory & Henry	Knoxville	45-0
Oct. 2	Maryville	Knoxville	47-0
Oct. 9	Vanderbilt	Knoxville	0-20
Oct. 16	Chattanooga	Chattanooga	35-0
Oct. 23	Clemson	Knoxville	26-0
Oct. 30	Mississippi A&M	Starkville	7-13
Nov. 6	Transylvania	Knoxville	49-0
Nov. 13	Sewanee	Chattanooga	20-0
Nov. 25	Kentucky	Knoxville	14-7
	,		243-40

#### **Southern Conference (1921-32)**



#### M.B. BANKS (1921-25)

With Banks came the beginning of the Southern Conference. A former Syracuse player who coached at Duke before joining the Vols, he installed a variety of offenses but preferred the winged-T. He became ill in 1925 and gave up the Vol reins to take the Central High School job.

Coaching record: 27-15-3.

1	n	1	1	_	•	2	1	
1	ч	,	1	_	h.	.,	-1	

	<b>-</b>		
Date	Opponent	Site	Result
Sept. 24	*Emory & Henry	Knoxville	W, 27-0
Oct. 1	Maryville	Maryville	W, 7-0
Oct. 8	Chattanooga	Knoxville	W, 21-0
Oct. 15	Dartmouth	Hanover	L, 3-14
Oct. 22	Florida	Knoxville	W, 9-0
Oct. 29	Vanderbilt	Nashville	L, 0-14
Nov. 5	Mississippi A&M	Memphis	W, 14-7
Nov. 12	Sewanee	Knoxville	W, 21-0
Nov. 24	Kentucky	Lexington	T, 0-0
*First gan	ne played on Shields-	Watkins Field	102-35

1922 — 8-2-0						
Date	Opponent	Site	Result			
Sept. 23	*Emory & Henry	Knoxville	W, 50-0			
Sept. 30	Carson-Newman	Knoxville	W, 32-7			
Oct. 7	Maryville	Knoxville	W, 21-0			
Oct. 14	Camp Benning	Columbus	W, 15-0			
Oct. 21	Georgia	Athens	L, 3-7			
Oct. 28	Mississippi	Knoxville	W, 49-0			
Nov. 4	Vanderbilt	Knoxville	L, 6-14			
Nov. 11	Mississippi A&M	Memphis	W, 31-3			
Nov. 18	Sewanee	Chattanooga	W, 18-7			

Nov. 30 Kentucky Knoxville W. 14-7 \*First game Vols wore Orange jerseys 239-45



■ Shields-Watkins Field, circa 1921. Tennessee debuted at its current home in a 27-0 win over Emory & Henry. A year later, the Vols first donned the Orange and White against the Wasps in the 1922 season opener.

5-4-1

103-62

1723 — J-T-1						
Date	Opponent	Site	Result			
Sept. 29	Army	West Point	L, 0-41			
Oct. 6	Maryville	Knoxville	T, 14-14			
Oct. 13	Georgetown	Knoxville	W, 13-6			
Oct. 20	Georgia	Knoxville	L, 0-17			
Oct. 27	Mississippi A&M	Memphis	W, 7-3			
Nov. 3	Tulane	Knoxville	W, 13-2			
Nov. 10	Vanderbilt	Nashville	L, 7-51			
Nov. 17	Va. Military Inst.	Knoxville	L, 0-33			
Nov. 24	Mississippi	Knoxville	W, 10-0			
Nov. 29	Kentucky	Lexington	W, 18-0			
		-	82-167			

924	_	3-	5-0

Date	Opponent	Site	resuit
Oct. 4	Emory & Henry	Knoxville	W, 27-0
Oct. 11	Maryville	Knoxville	W, 28-10
Oct. 18	Carson-Newman	Knoxville	W, 13-0
Oct. 24	Mississippi A&M	Memphis	L, 2-7
Nov. 1	Georgia	Athens	L, 0-33
Nov. 8	Centre	Knoxville	L, 0-32
Nov. 15	Tulane	New Orleans	L, 7-26
Nov. 27	Kentucky	Knoxville	L, 6-27
			83-135

1925 — 5-2-1						
Date	Opponent	Site	Result			
Oct. 3	Emory & Henry	Knoxville	W, 51-0			
Oct. 10	Maryville	Knoxville	W, 13-0			
Oct. 17	Vanderbilt	Nashville	L, 7-34			
Oct. 24	Louisiana State	Knoxville	T, 0-0			
Oct. 31	Georgia	Knoxville	W, 12-7			
Nov. 7	Centre	Danville	W, 12-0			
Nov. 14	Miss. A&M (HC)	Knoxville	W, 14-9			
Nov. 26	Kentucky	Lexington	L, 20-23			
	,	_	129-73			

# SEASON OF 1925



#### **R.R. NEYLAND** (1926-34)

With Captain Neyland came one of the most efficient single wing offenses in the nation. In his first period as Vol head coach he won the Southern Conference championships in 1927 and 1932 and had undefeated strings of 33 and 28 games, along with 14 consecutive victories. Coaching record: 76-7-5.

#### 1926 — 8-1-0

Date	Opponent	Site	Result
Sept. 25	Carson-Newman	Knoxville	W, 13-0
Oct. 2	North Carolina	Knoxville	W, 34-0
Oct. 9	Louisiana State	Baton Rouge	W, 14-7
Oct. 15	Maryville	Knoxville	W, 6-0
Oct. 23	Centre	Knoxville	W, 30-7
Oct. 30	Mississippi A&M	Starkville	W, 33-0
Nov. 6	Sewanee (HC)	Knoxville	W, 12-0
Nov. 13	Vanderbilt	Nashville	L, 3-20
Nov. 25	Kentucky	Knoxville	W, 6-0
	·		151-34

#### 1927 — 8-0-1 — Southern Conf. Champions

ı	Date	Opponent	Site	Result
ı	Sept. 24	Carson-Newman	Knoxville	W, 33-0
ı	Oct. 1	North Carolina	Chapel Hill	W, 26-0
ı	Oct. 8	Maryville	Knoxville	W, 7-0
ı	Oct. 15	Mississippi	Knoxville	W, 21-7
ı	Oct. 22	Transylvania	Knoxville	W, 57-0
ı	Oct. 29	Virginia	Knoxville	W, 42-0
ı	Nov. 5	Sewanee	Knoxville	W, 32-12
ı	Nov. 12	Vanderbilt (HC)	Knoxville	T, 7-7
ı	Nov. 24	Kentucky	Lexington	W, 20-0
ı				245-26

#### 1928 — 9-0-1

ı	Date	Opponent	Site	Result
ı	Sept. 29	Maryville	Knoxville	W, 41-0
ı	Oct. 6	Centre	Knoxville	W, 41-7
ı	Oct. 13	Mississippi	Knoxville	W, 13-12
ı	Oct. 20	Alabama	Tuscaloosa	W, 15-13
ı	Oct. 27	Wash. & Lee (HC)	Knoxville	W, 26-7
ı	Nov. 3	Carson-Newman	Knoxville	W, 57-0
ı	Nov. 10	Sewanee	Knoxville	W, 37-0
ı	Nov. 17	Vanderbilt	Nashville	W, 6-0

Date Nov. 29 Dec. 8	<b>Opponent</b> Kentucky Florida	<b>Site</b> Knoxville Knoxville	<b>Result</b> T, 0-0 W, 13-12 <b>249-51</b>
1929 <b>—</b>	9-0-1		
Date	Opponent	Site	Result
Sept. 28	Centre	Knoxville	W, 40-6
Oct. 5	Chattanooga	Chattanooga	W, 20-0
Oct. 12	Mississippi	Knoxville	W, 52-7
Oct. 19	Alabama (HC)	Knoxville	W, 6-0
Oct. 26	Washington & Lee	Roanoke	W, 39-0
Nov. 2	Auburn	Knoxville	W, 27-0
Nov. 9	Carson-Newman	Knoxville	W, 73-0
Nov. 16	Vanderbilt	Knoxville	W, 13-0
Nov. 28	Kentucky	Lexington	T, 6-6
Dec. 7	South Carolina	Knoxville	W, 54-0
			330-19

_	_	_	_		_	_	
1	y	3	0	_	9.	. 1	

Date	Opponent	Site	Result
Sept. 27	Maryville	Knoxville	W, 54-0
Oct. 4	Centre	Knoxville	W, 18-0
Oct. 11	Mississippi	Knoxville	W, 27-0
Oct. 18	Alabama	Tuscaloosa	L, 6-18
Oct. 25	North Carolina (HC)	Knoxville	W, 9-7
Nov. 1	Clemson	Knoxville	W, 27-0
Nov. 8	Carson-Newman	Knoxville	W, 34-0
Nov. 15	Vanderbilt	Nashville	W, 13-0
Nov. 27	Kentucky	Knoxville	W, 8-0
Dec. 6	Florida	Jacksonville	W, 13-6
			209-31

#### 1931 — 9-0-1

Opponent	Site	Kesult				
Maryville	Knoxville	W, 33-0				
Clemson	Knoxville	W, 44-0				
Mississippi	Knoxville	W, 38-0				
Alabama (HC)	Knoxville	W, 25-0				
North Carolina	Chapel Hill	W, 7-0				
Duke	Knoxville	W, 25-2				
Carson-Newman	Knoxville	W, 31-0				
Vanderbilt	Knoxville	W, 21-7				
Kentucky	Lexington	T, 6-6				
New York Charity Game						
New York Universit	y New York	W, 13-0				
	,	243-15				
	Maryville Clemson Mississippi Alabama (HC) North Carolina Duke Carson-Newman Vanderbilt Kentucky <b>New York C</b>	Maryville Knoxville Clemson Knoxville Mississippi Knoxville Alabama (HC) Knoxville North Carolina Chapel Hill Duke Knoxville Carson-Newman Knoxville Vanderbilt Knoxville Kentucky Lexington				

#### 1932 — 9-0-1 — Southern Conf. Champions

Date	Opponent	Site	Result	
Sept. 24	Chattanooga	Chattanooga	13-0 W	
Oct. 1	Mississippi	Knoxville	33-0 W	
Oct. 8	North Carolina	Knoxville	20-7 W	
Oct. 15	Alabama	Birmingham	7-3 W	
Oct. 22	Maryville	Knoxville	60-0 W	
Oct. 29	Duke (HC)	Knoxville	16-13 W	
Nov. 5	Mississippi A&M	Knoxville	31-0 W	
Nov. 12	Vanderbilt	Nashville	0-0 T	
Nov. 24	Kentucky	Knoxville	26-0 W	
Dec. 3	Florida	Jacksonville	32-13 W	
			238-36	



#### Southeastern Conference (1933-Present) 1933 — 7-3-0

				AP Rank	
Date	Opponent	Site	TV	UT/Opp	Result
Sept. 30	Virginia Tech	Knoxville			W, 27-0
Oct. 7	Mississippi State	Knoxville			W, 20-0
Oct. 14	Duke	Durham			L, 2-10
Oct. 21	Alabama (HC)	Knoxville			L, 6-12
Oct. 28	Florida	Knoxville			W, 13-6
Nov. 4	Geo. Washington	Washington, D.C.			W, 13-0
Nov. 11	Mississippi	Knoxville			W, 35-6
Nov. 18	Vanderbilt	Knoxville			W, 33-6
Nov. 30	Kentucky	Lexington			W, 27-0
Dec. 9	LSU	Baton Rouge			L, 0-7
	SEC 5-2 (4th)				176-47

#### 1934 — 8-2-0

				AP Rank	
Date	Opponent	Site	TV	UT/Opp	Result
Sept. 29	Centre	Knoxville			W, 32-0
Oct. 5	North Carolina	Chapel Hill			W, 19-7
Oct. 13	Mississippi	Knoxville			W, 27-0
Oct. 20	Alabama	Birmingham			L, 6-13
Oct. 27	Duke (HC)	Knoxville			W, 14-6
Nov. 3	Fordham	New York			L, 12-13
Nov. 10	Mississippi State	Knoxville			W, 14-0
Nov. 17	Vanderbilt	Nashville			W, 13-6
Nov. 29	Kentucky	Knoxville			W, 19-0
Dec. 8	LSU	Knoxville			W, 19-13
	SEC 5-1 (3rd)				175-58



#### W.H. BRITTON (1935)

An end coach and scout on Neyland's staff since 1926, he was elevated to head coach for one season while Neyland was called to active duty in the Panama Canal Zone. Upon Neyland's return he continued his duties as end coach and scout until 1947. Coaching record: 4-5-0.

#### 1935 — 4-5-0

				AP Rank	
Date	Opponent	Site	TV	UT/Opp	Result
Sept. 28	Southwestern	Knoxville			W, 20-0
Oct. 5	North Carolina	Knoxville			L, 13-38
Oct. 12	Auburn	Birmingham			W, 13-6
Oct. 19	Alabama (HC)	Knoxville			L, 0-25
Oct. 26	Centre	Knoxville			W, 25-14
Nov. 2	Duke	Durham			L, 6-19
Nov. 9	Mississippi	Memphis			W, 14-13
Nov. 16	Vanderbilt	Knoxville			L, 7-13
Nov. 28	Kentucky	Lexington			L, 0-27
	SEC 2-3 (Tie 9th)	-			98-155



#### R.R. NEYLAND (1936-40)

Upon his return from active Army duty, Major Neyland quickly began to rebuild the team with solid freshmen units in 1936-37 which produced undefeated teams in 1938, 1939, and 1940. The 1939 team is the last team in NCAA history to be unscored upon in regular season play. His teams compiled a 22-game winning streak. Coaching record: 43-7-3.

1	9	3	6	_	6	. 7.	-2

				AP Kank	
Date	Opponent	Site	TV	UT/Opp	Result
Sept. 26	Chattanooga	Knoxville			W, 13-0
Oct. 3	North Carolina	Chapel Hill			L, 6-14
Oct. 10	Auburn	Knoxville			L, 0-6
Oct. 17	Alabama	Birmingham			T, 0-0
Oct. 24	Duke (HC)	Knoxville		/2	W, 15-13
Oct. 31	Georgia	Athens			W, 46-0
Nov. 7	Maryville	Knoxville			W, 34-0
Nov. 14	Vanderbilt	Nashville			W, 26-13
Nov. 26	Kentucky	Knoxville		17/	W, 7-6
Dec. 5	Mississippi	Memphis		17/	T, 0-0
	SEC 3-1-2 (4th) -	17th AP			147-52

#### 1937 — 6-3-1

				AP Rank	
Date	Opponent	Site	TV	UT/Opp	Result
Sept. 25	Wake Forest	Knoxville			W, 32-0
Oct. 2	Virginia Tech	Knoxville			W, 27-0
Oct. 9	Duke	Durham			T, 0-0
Oct. 16	Alabama	Knoxville			L, 7-14
Oct. 23	Sewanee	Knoxville			W, 32-0
Oct. 30	Georgia	Knoxville			W, 32-0
Nov. 6	Auburn	Birmingham		7/	L, 7-20
Nov. 13	Vanderbilt (HC)	Knoxville			L, 7-13
Nov. 25	Kentucky	Lexington			W, 13-0
Dec. 4	Mississippi	Memphis			W, 32-0
	SEC 4-3 (7th)				189-47

## 1938 — 11-0-0 — National Champions — Dunkel, Litkenhous, Boand, Houlgate, Poling—SEC Champions

Date	Opponent	Site	TV	UT/Opp	Result
Sept. 24	Sewanee	Knoxville			W, 26-3
Oct. 1	Clemson	Knoxville			W, 20-7
Oct. 8	Auburn	Knoxville			W, 7-0
Oct. 15	Alabama	Birmingham			W, 13-0
Oct. 22	The Citadel	Knoxville		8/	W, 44-0
Oct. 29	LSU (HC)	Knoxville		8/	W, 14-6
Nov. 5	Chattanooga	Knoxville		6/	W, 45-0
Nov. 12	Vanderbilt	Nashville		4/	W, 14-0
Nov. 24	Kentucky	Knoxville		4/	W, 46-0
Dec. 3	Mississippi	Memphis		4/	W, 47-0
		Orange Bowl			
Jan. 2	Oklahoma	Miami		2/4	W, 17-0
	SEC 7-0 (1st) - 2nd /	AP .			293-16

#### 1939 — 10-1-0 — SEC Champions

				AF Nalik	
Date	Opponent	Site	TV	UT/Opp	Result
Sept. 29	North Carolina St.	Raleigh			W, 13-0
Oct. 7	Sewanee	Knoxville			W, 40-0
Oct. 14	Chattanooga	Chattanooga			W, 28-0
Oct. 21	Alabama (HC)	Knoxville		5/8	W, 21-0
Oct. 28	Mercer	Knoxville		1/	W, 17-0

				AP Rank			
Date	Opponent	Site	TV	UT/Opp	Result		
Nov. 4	LSU	Baton Rouge		1/18	W, 20-0		
Nov. 11	The Citadel	Knoxville		1/	W, 34-0		
Nov. 18	Vanderbilt	Knoxville		1/	W, 13-0		
Nov. 30	Kentucky	Lexington		4/	W, 19-0		
Dec. 9	Auburn	Knoxville		2/	W, 7-0		
Rose Bowl							
Jan. 1	Southern Cal	Pasadena		2/3	L, 0-14		
SEC 6-0 (Tie 1st) - 2nd AP					212-14		

## 1940 — 10-1-0 — National Champions— Dunkel, Williamson —SEC Champions

				AP Rank	
Date	Opponent	Site	TV	UT/Opp	Result
Sept. 28	Mercer	Knoxville			W, 49-0
Oct. 5	Duke	Knoxville			W, 13-0
Oct. 12	Chattanooga	Knoxville			W, 53-0
Oct. 19	Alabama	Birmingham		5/	W, 27-12
Oct. 26	Florida	Knoxville		5/	W, 14-0
Nov. 2	LSU	Knoxville		7/	W, 28-0
Nov. 9	Southwestern	Memphis		5/	W, 41-0
Nov. 16	Virginia	Knoxville		5/	W, 41-14
Nov. 23	Kentucky (HC)	Knoxville		6/	W, 33-0
Nov. 30	Vanderbilt	Nashville		6/	W, 20-0
		Sugar Bowl			
Jan. 1	Boston College	New Orleans		4/5	L, 13-19
	SEC 5-0 (1st) - 4th	h AP			332-45



■ Gen. Neyland discusses the Vols play against Boston College in the 1941 Sugar Bowl along with Buist Warren (21) and Bob Foxx (77). Tennessee lost a nailbiter, 13-19, to the Golden Eagles.



#### JOHN BARNHILL (1941-45)

When war again interrupted Neyland's coaching career, Barnhill, a former Vol player and coach under Neyland, was named as head coach. He compiled an outstanding record and upon Neyland's return in 1946 he accepted the head coaching position at Arkansas where he also served as athletic director.

Coaching record: 32-5-2.

#### 1941 — 8-2-1

				AP Rank	
Date	Opponent	Site	TV	UT/Opp	Result
Sept. 20	Furman	Knoxville			W, 32-6
Oct. 4	Duke	Durham			L, 0-19
Oct. 11	Davton	Knoxville			W. 26-0

				AP Rank	
Date	Opponent	Site	TV	UT/Oppl	ResultOct.
18	Alabama	Knoxville			L, 2-9
Oct. 25	Cincinnati	Knoxville			W, 21-6
Nov. 1	LSU	Baton Rouge			W, 13-6
Nov. 8	Howard	Knoxville			W, 28-6
Nov. 15	Boston College	Boston		/18	W, 14-7
Nov. 22	Kentucky	Lexington			W, 20-7
Nov. 29	Vanderbilt (HC)	Knoxville		/12	W, 26-7
	SEC 3-1 (2nd) - 18th AP				182-73

#### 1942 — 9-1-1

Date	Opponent	Site	TV	UT/Opp	Result
Sept. 26	South Carolina	Columbia			T, 0-0
Oct. 3	Fordham	Knoxville			W, 40-14
Oct. 10	Dayton	Knoxville			W, 34-6
Oct. 17	Alabama	Birmingham		15t/4	L, 0-8
Oct. 24	Furman	Knoxville		17t/	W, 52-7
Oct. 31	LSU	Knoxville		20/19	W, 26-0
Nov. 7	Cincinnati	Knoxville		13/	W, 34-12
Nov. 14	Mississippi	Memphis		11/	W, 14-0
Nov. 21	Kentucky (HC)	Knoxville		11/	W, 26-0
Nov. 28	Vanderbilt	Nashville		10/	W, 19-7
		Sugar Bowl			
Jan. 1	Tulsa	New Orleans		7/4	W, 14-7
	SEC 4-1 (Tie 2nd)	- 7th AP			259-61

AP Rank

AD Dank

#### 1943 — No Team WORLD WAR II

#### 1944 — 7-1-1

				AP Rank					
Date	Opponent	Site	TV	UT/Opp	Result				
Sept. 30	Kentucky	Knoxville			W, 26-13				
Oct. 7	Mississippi	Memphis			W, 20-7				
Oct. 14	Florida	Knoxville		15/	W, 40-0				
Oct. 21	Alabama	Knoxville		17/	T, 0-0				
Oct. 28	Clemson	Knoxville		19t/	W, 26-7				
Nov. 4	*LSU N	Baton Rouge		16/	W, 13-0				
Nov. 18	Temple (HC)	Knoxville		17/	W, 27-14				
Nov. 25	Kentucky	Lexington		15/	W, 21-7				
		Rose Bowl							
Jan. 1	Southern Cal	Pasadena		12/7	L, 0-25				
	SEC 5-0-1 (2nd)	- 12th AP			173-73				
*Tenness	*Tennessee's first night game								

#### 1945 — 8-1-0

				AP Kank	i
Date	Opponent	Site	TV	UT/Opp	ResultSept.
29	Wake Forest	Knoxville			W, 7-6
Oct. 6	William & Mary	Knoxville			W, 48-13
Oct. 13	Chattanooga	Knoxville		18/	W, 30-0
Oct. 20	Alabama	Birmingham		/6	L, 7-25
Oct. 27	Villanova	Knoxville			W, 33-2
Nov. 3	North Carolina	Knoxville			W, 20-6
Nov. 10	Mississippi	Memphis			W, 34-0
Nov. 24	Kentucky	Lexington		14/	W, 14-0
Dec. 1	Vanderbilt (HC)	Knoxville		17/	W, 45-0
	SEC 3-1 (2nd) - 1	4th AP			238-52

RECORDS



#### R.R. NEYLAND (1946-52)

General Neyland's retirement from military service enabled him to devote full time to coaching and building one of the most powerful programs in the nation. He produced the national championship team in 1951 and took the Vols to three straight major bowl appearances. Poor health in 1952 forced his retirement to athletic director, a position he held until his death in 1962. He was elected to the Hall of Fame in 1956. His record for this period was 54-17-4. Coaching record: 173-31-12.

#### 1946 — 9-2-0 — SEC Champions

				AP Rank	
Date	Opponent	Site	TV	UT/Opp	Result
Sept. 28	Georgia Tech	Knoxville			W, 13-9
Oct. 5	Duke	Durham			W, 12-7
Oct. 12	Chattanooga	Knoxville		8t/	W, 47-7
Oct. 19	Alabama (HC)	Knoxville		9/7	W, 12-0
Oct. 26	Wake Forest	Knoxville		4/	L, 6-19
Nov. 2	North Carolina	Knoxville		10/9	W, 20-14
Nov. 9	Mississippi	Memphis		7/	W, 18-14
Nov. 16	Boston College	Chestnut Hill		8/	W, 33-13
Nov. 23	Kentucky	Knoxville		7/	W, 7-0
Nov. 30	Vanderbilt	Nashville		8/	W, 7-6
		Orange Bowl			
Jan. 1	Rice	Miami		7/10	L, 0-8
	SEC 5-0 (Tie 1st) -	7th AP			175-97

#### 1947 — 5-5**-**0

				AP Kank	
Date	Opponent	Site	TV	UT/Opp	Result
Sept. 27	Georgia Tech	Atlanta			L, 0-27
Oct. 4	Duke (HC)	Knoxville			L, 7-19
Oct. 11	Chattanooga	Knoxville			W, 26-7
Oct. 18	Alabama	Birmingham			L, 0-10
Oct. 25	Tennessee Tech	Knoxville			W, 49-0
Nov. 1	North Carolina	Chapel Hill			L, 6-20
Nov. 8	Mississippi	Memphis			L, 13-43
Nov. 15	Boston College	Knoxville			W, 38-13
Nov. 22	Kentucky	Lexington			W, 13-6
Nov. 29	Vanderbilt	Knoxville			W, 12-7
	SEC 2-3 (Tie 9th)			164-159	

#### 1948 — 4-4-2

				AP Rank				
Date	Opponent	Site	TV	UT/Opp	Result			
Sept. 25	Mississippi State	Knoxville			L, 6-21			
Oct. 2	Duke	Durham			T, 7-7			
Oct. 9	Chattanooga	Knoxville		20/	W, 26-0			
Oct. 16	Alabama (HC)	Knoxville			W, 21-6			
Oct. 23	Tennessee Tech	Knoxville			W, 41-0			
Oct. 30	North Carolina	Knoxville		/3	L, 7-14			
Nov. 6	Georgia Tech	Atlanta		/6	W, 13-6			
Nov. 13	Mississippi	Memphis		18/	L, 13-16			
Nov. 20	Kentucky	Knoxville			T, 0-0			
Nov. 27	Vanderbilt	Nashville		/15	L, 6-28			
	SEC 2-3-1 (8th)				140-98			
1949 — 7-2-1								

			AP Rank			
Date	Opponent	Site	TV	UT/Opp	Result	
Sept. 24	Mississippi State	Knoxville			W, 10-0	
Oct. 1	Duke	Knoxville			L, 7-21	
Oct. 8	Chattanooga	Knoxville			W, 39-7	
Oct. 15	Alabama	Birmingham			T, 7-7	

				AP Rank	
Date	Opponent	Site	TV	UT/OppResultOct.	
22	Tennessee Tech	Knoxville			W, 36-6
Oct. 29	North Carolina	Chapel Hill		/13	W, 35-6
Nov. 5	Georgia Tech (HC)	Knoxville		14/	L, 13-30
Nov. 12	Mississippi	Memphis			W, 35-7
Nov. 19	Kentucky	Lexington		/11	W, 6-0
Nov. 26	Vanderbilt	Knoxville		18/	W, 26-20
	SEC 4-1-1 (3rd) - 1	7th AP			214-104

## 1950 — 11-1-0 — National Champions — Dunkel

Date	Opponent	Site	TV	UT/Opp	Result
Sept. 23	Miss. Southern	Knoxville		4/	W, 56-0
Sept. 30	Mississippi State	Starkville		4/	L, 0-7
Oct. 7	Duke	Durham		/14	W, 28-7
Oct. 14	Chattanooga	Knoxville		14/	W, 41-0
Oct. 21	Alabama	Knoxville		18/	W, 14-9
Oct. 28	Wash. & Lee	Knoxville		8/	W, 27-20
Nov. 4	N. Carolina (HC)	Knoxville		11/	W, 16-0
Nov. 11	Tennessee Tech	Knoxville		11/	W, 48-14
Nov. 18	Mississippi	Knoxville		9/	W, 35-0
Nov. 25	Kentucky	Knoxville		9/3	W, 7-0
Dec. 2	Vanderbilt	Nashville		4/	W, 43-0
		Cotton Bowl			
Jan. 1	Texas	Dallas		4/3	W, 20-14
	SEC 4-1 (2nd) - 4tl	h AP			335-71
DOMESTIC:	THE RESERVE AND ADDRESS OF THE PARTY AND ADDRE	A THE RESERVE AND ADDRESS OF THE PARTY OF TH	marca.	THE STREET	Charles and Charles



■ Led by left end Bud Sherrod (33), the Vols press the kicking game and try to block an Alabama field goal attempt. Tennessee beat the Tide 14-9 at Neyland Stadium in 1950.

#### 1951 — 10-1-0 — National Champions — Consensus **SEC Champions**

				AP Kank				
Date	Opponent	Site	TV	UT/Opp	Result			
Sept. 29	Mississippi State	Knoxville		1/	W, 14-0			
Oct. 6	Duke	Knoxville		3/16	W, 26-0			
Oct. 13	Chattanooga	Knoxville		3/	W, 42-13			
Oct. 20	Alabama	Birmingham	*CBS	2/	W, 27-13			
Oct. 27	Tennessee Tech	Knoxville		1/	W, 68-0			
Nov. 3	North Carolina	Chapel Hill		1/	W, 27-0			
Nov. 10	Wash. & Lee	Knoxville		1/	W, 60-14			
Nov. 17	Mississippi	Oxford		2/	W, 46-21			
Nov. 24	Kentucky	Lexington		1/9	W, 28-0			
Dec. 1	Vanderbilt (HC)	Knoxville		1/	W, 35-27			
Sugar Bowl								
Jan. 1	Maryland	New Orleans		1/3	L, 13-28			
SEC 5-0 (Tie 1st) - 1st AP 386-116								
*First Ten	*First Tennessee game televised (Local Birmingham CBS affiliate)							



■ No. 4 Tennessee takes the field in the 1951 Cotton Bowl. The Big Orange beat the third-ranked Texas Longhorns 20-14 to finish off the season with an 11-1 record.

#### 1952 — 8-2-1

Date	Opponent	Site	TV	UT/Opp	Result
Sept. 27	Mississippi State	Memphis		6/	W, 14-7
Oct. 4	Duke	Durham		11/10	L, 0-7
Oct. 11	Chattanooga	Knoxville			W, 26-6
Oct. 18	Alabama	Knoxville		/18	W, 20-0
Oct. 25	Wofford	Knoxville		13/	W, 50-0
Nov. 1	North Carolina	Knoxville		12/	W, 41-14
Nov. 8	LSU	Baton Rouge		8/	W, 22-3
Nov. 15	Florida (HC)	Knoxville		7/18	W, 26-12
Nov. 22	Kentucky	Knoxville		7/	T, 14-14
Nov. 29	Vanderbilt	Nashville		9/	W, 46-0
Cotton Bowl					
Jan. 1	Texas	Dallas	NBC	8/10	L, 0-16
	SEC 5-0-1 (2nd) - 8th AP				259-79



#### HARVEY ROBINSON (1953-54)

AP Rank

A tailback on General Neyland's teams of the early Thirties and a member of Neyland's staff from 1946, he accepted the head coaching position for two years following the General's retirement. He went to Florida as an assistant coach and then returned to UT in 1960 as a member of Bowden Wyatt's staff. Coaching record: 10-10-1.

#### 1953 — 6-4-1

				AP Rank	
Date	Opponent	Site	TV	UT/Opp	Result
Sept. 26	Mississippi State	Knoxville		17/	L, 0-26
Oct. 3	Duke	Knoxville			L, 7-21
Oct. 10	Chattanooga	Knoxville			W, 40-7
Oct. 17	Alabama	Birmingham	NBC		T, 0-0
Oct. 24	Louisville	Knoxville			W, 59-6
Oct. 31	North Carolina	Chapel Hill			W, 20-6
Nov. 7	LSU (HC)	Knoxville			W, 32-14
Nov. 14	Florida	Gainesville		18/	W, 9-7
Nov. 21	Kentucky	Lexington		/13	L, 21-27
Nov. 28	Vanderbilt	Knoxville			W, 33-6
Dec. 5	Houston	Houston			L, 19-33
	SEC 3-2-1 (7th)				240-153

#### 1954 — 4-6-0

Date	Opponent	Site	TV	UT/Opp	Result
Sept. 25	Mississippi State	Memphis			W, 19-7
Oct. 2	Duke	Durham		/7	L, 6-7
Oct. 9	Chattanooga	Knoxville			W, 20-14
Oct. 16	Alabama	Knoxville			L, 0-27
Oct. 23	Dayton	Knoxville			W, 14-7
Oct. 30	North Carolina	Knoxville			W, 26-20
Nov. 6	Georgia Tech	Atlanta			L, 7-28
Nov. 13	Florida (HC)	Knoxville			L, 0-14
Nov. 20	Kentucky	Knoxville			L, 13-14
Nov. 27	Vanderbilt	Nashville			L, 0-26
	SEC 1-5 (Tie 11th	)			105-164

All-rime Results

AP Rank



#### **BOWDEN WYATT (1955-62)**

A legendary player at Tennessee, he returned as head coach after winning championships at Wyoming and Arkansas. In his second season with the Vols, he was voted national coach of the year in recognition for guiding the Orange to the SEC championship. He remained as coach for eight years. Coaching record: 49-29-4.

#### 1955 — 6-3-1

				AP Rank		
Date	Opponent	Site	TV	UT/Opp	Result	
Sept. 24	Mississippi State	Knoxville			L, 7-13	
Oct. 1	Duke	Knoxville		/16	L, 0-21	
Oct. 8	Chattanooga	Knoxville			W, 13-0	
Oct. 15	Alabama	Birmingham			W, 20-0	
Oct. 22	Dayton	Knoxville			W, 53-7	
Oct. 29	North Carolina	Chapel Hill			W, 48-7	
Nov. 5	Georgia Tech (HC)	Knoxville		/8	T, 7-7	
Nov. 12	Florida	Gainesville			W, 20-0	
Nov. 19	Kentucky	Lexington		17/	L, 0-23	
Nov. 26	Vanderbilt	Knoxville		/19	W, 20-14	
	SEC 3-2-1 (4th)				188-92	

#### 1956 — 10-1-0 — SEC Champions

				AF NAIIK	
Date	Opponent	Site	TV	UT/Opp	Result
Sept. 29	Auburn	Birmingham			W, 35-7
Oct. 6	Duke	Durham		9/	W, 33-20
Oct. 13	Chattanooga	Knoxville		6/	W, 42-20
Oct. 20	Alabama	Knoxville		7/	W, 24-0
Oct. 27	Maryland	Knoxville		4/	W, 34-7
Nov. 3	North Carolina (HC)	Knoxville		3/	W, 20-0
Nov. 10	Georgia Tech	Atlanta		3/2	W, 6-0
Nov. 17	Mississippi	Knoxville		1/19	W, 27-7
Nov. 24	Kentucky	Knoxville		2/	W, 20-7
Dec. 1	Vanderbilt	Nashville		2/	W, 27-7
Sugar Bo	wl				
Jan. 1	Baylor	New Orleans	ABC	2/13	L, 7-13
	SEC 6-0 (1st) - 2nd	d AP			275-88



1	95	7 -	_	R-	3-	n

				AT NAIIN	
Date	Opponent	Site	TV	UT/Opp	Result
Sept. 28	Auburn	Knoxville		8/	L, 0-7
Oct. 5	Mississippi State	Knoxville			W, 14-9
Oct. 12	Chattanooga	Knoxville		19/	W, 28-13
Oct. 19	Alabama	Birmingham			W, 14-0
Oct. 26	Maryland	College Park			W, 16-0
Nov. 2	North Carolina	Chapel Hill		17/	W, 35-0
Nov. 9	Ga. Tech (HC)	Knoxville		9/18	W, 21-6
Nov. 16	Mississippi	Memphis		7/8	L, 7-14
Nov. 23	Kentucky	Lexington		12/	L, 6-20
Nov. 30	Vanderbilt	Knoxville		18/	W, 20-6
		<b>Gator Bowl</b>			
Dec. 28	Texas A&M	Jacksonville	ABC	13/9	W, 3-0
SEC 4-3 (5th) - 13th AP					164-75

AP Rank


AD Dank

#### 1958 — 4-6-0

			AP Kank	
Opponent	Site	TV	UT/Opp	Result
Auburn	Birmingham	NBC	/3	L, 0-13
Mississippi State	Memphis		/11	W, 13-8
Georgia Tech	Atlanta			L, 7-21
Alabama	Knoxville			W, 14-7
Florida State	Knoxville			L, 0-10
North Carolina	Knoxville		/17	L, 7-21
Chattanooga	Knoxville			L, 6-14
Mississippi (HC)	Knoxville		/7	W, 18-16
Kentucky	Knoxville			L, 2-6
Vanderbilt	Nashville		/15	W, 10-6
SEC 4-3 (5th)				77-122
	Auburn Mississippi State Georgia Tech Alabama Florida State North Carolina Chattanooga Mississippi (HC) Kentucky Vanderbilt	Auburn Birmingham Mississipi State Georgia Tech Atlanta Alabama Knoxville Florida State Knoxville Chattanooga Knoxville Mississippi (HC) Knoxville Vanderbilt Nashville	Auburn Birmingham NBC Mississippi State Georgia Tech Alahama Knoxville Florida State Knoxville Chattanooga Knoxville Mississippi (HC) Kentucky Knoxville Vanderbilt Nashville	Opponent Auburn         Site Birmingham Birmingham Mississippi State Georgia Tech Alabama Florida State North Carolina Chattanooga Mississippi (HC) Kentucky         Memphis Memphis Knoxville Knoxville Knoxville Knoxville Knoxville Knoxville Vanderbilt         TV         UT/Opp IIIIIIIIIIIIIIIIIIIIIIIIIIIIIIIIIII

#### 1959 — 5-4-1

				AP Kank	
Date	Opponent	Site	TV	UT/Opp	Result
Sept. 26	Auburn	Knoxville		/3	W, 3-0
Oct. 3	Mississippi State	Knoxville		9/	W, 22-6
Oct. 10	Georgia Tech	Knoxville		8/3	L, 7-14
Oct. 17	Alabama	Birmingham		14/	T, 7-7
Oct. 24	Chattanooga	Knoxville			W, 23-0
Oct 31	North Carolina	Chapel Hill		20/	W, 29-7
Nov. 7	LSU (HC)	Knoxville		13/1	W, 14-13
Nov. 14	Mississippi	Memphis		9/	L, 7-37
Nov. 21	Kentucky	Lexington		20/	L, 0-20
Nov. 28	Vanderbilt	Knoxville			L, 0-14
	SEC 3-4-1 (8th)				112-118



■ Charles Severance (14), Bill Majors (44) and Wayne Grubb (61) came up with "The Stop," against LSU on homecoming in 1959. The Big Orange trio tackled the Tigers' Billy Cannon short of converting a fourth and six on LSU's last possession, preserving the Vols' 14-13 win.

#### 1960 — 6-2-2

				AP Rank	
Date	Opponent	Site	TV	UT/Opp	Result
Sept. 24	Auburn	Birmingham			W, 10-3
Oct. 1	Mississippi State	Memphis		11/	T, 0-0
Oct. 8	Tampa	Knoxville			W, 62-7
Oct. 15	Alabama	Knoxville		/15	W, 20-7
Oct. 22	Chattanooga	Knoxville		12/	W, 35-0
Oct. 29	North Carolina	Knoxville		11/	W, 27-14
Nov. 5	Georgia Tech	Atlanta		8/	L, 7-14
Nov. 12	Mississippi (HC)	Knoxville		14/4	L, 3-24
Nov. 19	Kentucky	Knoxville			T, 10-10
Nov. 26	Vanderbilt	Nashville			W, 35-0
	SEC 3-2-2 (Tie 5th	h)			209-79

#### 1961 — 6-4-0

				AF NAIIK	
Date	Opponent	Site	TV	UT/Opp	Result
Sept. 30	Auburn	Knoxville			L, 21-24
Oct. 7	Mississippi St. (HC)	Knoxville			W, 17-3
Oct. 14	Tulsa	Knoxville			W, 52-6
Oct. 21	Alabama	Birmingham	ABC	/5	L, 3-34
Oct. 28	Chattanooga	Knoxville			W, 20-7
Nov. 4	North Carolina	Chapel Hill			L, 21-22
Nov. 11	Georgia Tech	Knoxville		/9	W, 10-6
Nov. 18	Mississippi	Memphis		/6	L, 10-24
Nov. 25	Kentucky	Lexington			W, 26-16
Dec. 2	Vanderbilt	Knoxville			W, 41-7
SEC 4-3 (1	Tie 4th)				221-149



#### JIM McDONALD (1963)

After serving since 1955 as an assistant to Bowden Wyatt, this one-time Ohio State football and basketball star was elevated to the head coach position in the summer of 1963 and served for one season. He then remained on the athletic staff as assistant athletic director. Coaching record: 5-5.

AP Rank

#### 1963 — 5-5-0

Opponent	Site	TV	UT/Opp	Result
Richmond	Knoxville			W, 34-6
Auburn	Knoxville			W, 19-23
Mississippi State	Knoxville			L, 0-7
Georgia Tech (HC)	Knoxville			L, 7-23
Alabama	Birmingham		/9	L, 0-35
Chattanooga	Knoxville			W, 49-7
Tulane	New Orleans			W, 26-0
Mississippi	Memphis		/3	L, 0-20
Kentucky	Lexington			W, 19-0
Vanderbilt	Knoxville			W, 14-0
SEC 3-5 (8th)				168-121
	Richmond Auburn Mississippi State Georgia Tech (HC) Alabama Chattanooga Tulane Mississippi Kentucky Vanderbilt	Richmond Knoxville Auburn Knoxville Mississippi State Georgia Tech (HC) Alabama Birmingham Chattanooga Knoxville Tulane New Orleans Mississippi Memphis Kentucky Lexington Vanderbilt Knoxville	Richmond Knoxville Auburn Knoxville Mississippi State Georgia Tech (HC) Knoxville Alabama Birmingham Chattanooga Knoxville Tulane New Orleans Mississippi Memphis Kentucky Lexington Vanderbilt Knoxville	Richmond Knoxville Auburn Knoxville Mississippi State Georgia Tech (HC) Alabama Birmingham/9 Chattanooga Knoxville Tulane New Orleans Mississippi Memphis -/3 Kentucky Lexington Vanderbilt Knoxville



#### **DOUG DICKEY (1964-69)**

He was hired off the staff of the University of Arkansas to head up the job of rebuilding Tennessee's football fortunes and succeeded in leading the Vols to SEC championships in 1967 and 1969. The former Florida quarterback returned to his alma mater as head coach following the 1969 season. Coaching record: 46-15-4.

1964 — 4-5-1

				AP Rank	
Date	Opponent	Site	TV	UT/Opp	Result
Sept. 19	Chattanooga	Knoxville			W, 10-6
Sept. 26	Auburn	Birmingham		/8	L, 0-3

Oct. 3	Mississippi State N	Memphis			W, 14-1
Oct. 10	Boston College	Knoxville			W, 16-1
Oct. 17	Alabama	Knoxville		/3	L, 8-1
Oct. 24	LSU	Baton Rouge	NBC	/7	T, 3-
Nov. 7	Georgia Tech	Atlanta		/7	W, 22-1
Nov. 14	Mississippi (HC)	Knoxville			L, 0-3
Nov. 21	Kentucky	Knoxville			L, 7-1
Nov. 28	Vanderbilt	Nashville			L, 0-
	SEC 1-5-1 (10th)				80-12

#### 1965 — 8-1-2

l					AP Rank	
l	Date	Opponent	Site	TV	UT/Opp	Resul
l	Sept. 18	Army	Knoxville			W, 21-0
l	Sept. 25	Auburn	Knoxville			T, 13-13
l	Oct. 9	South Carolina (HC)	Knoxville			W, 24-3
l	Oct. 16	Alabama	Birmingham			T, 7-7
l	Oct. 23	Houston	Knoxville			W, 17-8
l	Nov. 6	Georgia Tech	Knoxville		/7	W, 21-7
l	Nov. 13	Mississippi	Memphis	NBC	8/	L, 13-14
l	Nov. 20	Kentucky	Lexington			W, 19-3
l	Nov. 27	Vanderbilt	Knoxville		9/	W, 21-3
l	Dec. 4	UCLA	Memphis		7/5	W, 37-34
l			Bluebonnet Bowl			
l	Dec. 18	Tulsa	Houston	NBC	7/	W, 27-6
l	SEC 3-1-2	2 (Tie 3rd) - 10th Al	P			220-98

#### 1966 — 8-3-0

				AP Rank	
Date	Opponent	Site	TV	UT/Opp	Result
Sept. 24	Auburn	Birmingham			W, 28-0
Oct. 1	Rice	Knoxville		10/	W, 23-3
Oct. 8	Georgia Tech	Atlanta	ABC	8/9	L, 3-6
Oct. 15	Alabama	Knoxville		/3	L, 10-11
Oct. 22	South Carolina	Knoxville			W, 29-17
Oct. 29	Army	Memphis			W, 38-7
Nov. 5	Chattanooga	Knoxville		10/	W, 28-10
Nov. 12	Mississippi (HC)	Knoxville		10/	L, 7-14
Nov. 19	Kentucky	Knoxville	ABC		W, 28-19
Nov. 26	Vanderbilt	Nashville			W, 28-0
		Gator Bowl			
Dec. 31	Syracuse	Jacksonville	ABC		W, 18-12
	SEC 4-2 (5th)				240-99

#### 1967 — 9-2-0 — National Champions — Litkenhous — **SEC Champions**

				AP Rank	
Date	Opponent	Site	TV	UT/Opp	Result
Sept. 16	UCLA N	Los Angeles		9/8	L, 16-20
Sept. 30	Auburn	Knoxville			W, 27-13
Oct. 14	Georgia Tech	Knoxville	ABC		W, 24-13
Oct. 21	Alabama	Birmingham		7/6	W, 24-13
Oct. 28	LSU	Knoxville		4/	W, 17-14
Nov. 4	Tampa	Tampa		3/	W, 38-0
Nov. 11	Tulane (HC)	Knoxville		2/	W, 35-14
Nov. 18	Mississippi	Memphis		2/	W, 20-7
Nov. 25	Kentucky	Lexington		2/	W, 17-7
Dec. 2	Vanderbilt	Knoxville		2/	W, 41-14
		Orange Bowl			
Jan. 1	Oklahoma N	Miami	NBC	2/3	L, 24-26
	SEC 6-0 (1st) - 2nd	AP			283-141

#### 1968 — 8-2-1

ı					AP Kank	
l	Date	Opponent	Site	TV	UT/Opp	Resul
l	Sept. 14	*Georgia	Knoxville	ABC	9/	T, 17-17
l	Sept. 28	Memphis St.	Knoxville		16/	W, 24-17
l	Oct. 5	Rice N	Houston		15/	W, 52-0
l	Oct. 12	Georgia Tech	Atlanta		10/	W, 24-7
l	Oct. 19	Alabama	Knoxville	ABC	8/	W, 10-9
l	Nov. 2	UCLA (HC)	Knoxville		5/	W, 42-18
l	Nov. 9	Auburn N	Birmingham		5/	L, 14-28
l	Nov. 16	Mississippi	Knoxville		11/	W, 31-0
l	Nov. 23	Kentucky	Knoxville		8/	W, 24-7
l	Nov. 30	Vanderbilt	Nashville		7/	W, 10-7

AD Dank

		Cotton Bow	ıl		
lan. 1	Texas	Dallas	CBS	8/5	L, 13-36
	SEC 4-1-1 (2	nd) - 13th AP			261-146
First a	ame played on	Fartan Turf in Nevlan	nd Stadium		

1969 — 9-2-0 — SEC Champions								
			AP Rank					
Date	Opponent	Site	TV	UT/Opp	Result			
Sept. 20	3TNChattanooga	Knoxville		15/	W, 31-0			
Sept. 27	Auburn	Knoxville	ABC	19/17	W, 45-19			
Oct. 4	Memphis St. N	Memphis		10/	W, 55-16			
Oct. 11	Georgia Tech	Knoxville		10/	W, 26-8			
Oct. 18	Alabama	Birmingham		7/20	W, 41-14			
Nov. 1	Georgia	Athens		3/11	W, 17-3			
Nov. 8	South Carolina (HC)	Knoxville		3/	W, 29-14			
Nov. 15	Mississippi	Jackson		3/18	L, 0-38			
Nov. 22	Kentucky	Lexington		9/	W, 31-26			
Nov. 29	Vanderbilt	Knoxville		10/	W, 40-27			
		Gator Bowl						
Dec. 27	Florida	Jacksonville	NBC	11/14	L, 13-14			
	SEC 5-1 (1st) - 15t	h AP			328-179			



BILL BATTLE (1970-76)
The youngest head coach in the nation when he took over the Vol reins at age 28. Battle molded three teams that ranked in the top 10 nationally and took the Vols to five straight Coaching record: 59-22-2.

#### 1970 — 11-1-0

				AP Rank	
Date	Opponent	Site	TV	UT/Opp	Result
Sept. 19	SMU	Knoxville			W, 28-3
Sept. 26	Auburn	Birmingham		17/	L, 23-36
Oct. 3	Army	Knoxville			W, 48-3
Oct. 10	Georgia Tech	Atlanta		20/13	W, 17-6
Oct. 17	Alabama	Knoxville		14/	W, 24-0
Oct. 24	Florida	Knoxville	ABC	11/	W, 38-7
Oct. 31	Wake Forest	Memphis		9/	W, 41-7
Nov. 7	South Carolina	Columbia		8/	W, 20-18
Nov. 21	Kentucky (HC)	Knoxville		8/	W, 45-0
Nov. 28	Vanderbilt	Nashville		7/	W, 24-6
Dec. 5	UCLA	Knoxville		5/	W, 28-17
		Sugar Bowl			
Jan. 1	Air Force	New Orleans	ABC	4/11	W, 34-13
	SEC 4-1 (2nd) - 4th	AP			370-116

#### 1971 — 10-2-0

			AP	Rank	
Date	Opponent	Site	TV	UT/Opp	Result
Sept. 18	UCSB	Knoxville		8/	W, 48-6
Sept. 25	Auburn	Knoxville	ABC	9/5	L, 9-10
Oct. 2	Florida N	Gainesville		12/	W, 20-13
Oct. 9	Georgia Tech	Knoxville		13/	W, 10-6
Oct. 16	Alabama	Birmingham		14/4	L, 15-32
Oct. 23	Mississippi State	Memphis		18/	W, 10-7
Oct. 30	Tulsa	Knoxville		16/	W, 38-3
Nov. 6	S. Carolina (HC)	Knoxville		11/	W, 35-6
Nov. 20	Kentucky	Lexington		11/	W, 21-7
Nov. 27	Vanderbilt	Knoxville		11/	W, 19-7
Dec. 4	Penn State	Knoxville	ABC	12/5	W, 31-11
		Liberty Bowl			
Dec. 20	Arkansas N	Memphis	ABC	9/18	W, 14-13
	SEC 4-2 (Tie 4th)	- 9th AP			270-121

RECORDS

## VOLMANAC

#### 1972 — 10-2-0 AP Rank Date Opponent TV UT/Opp Result Sept. 9 Georgia Tech Atlanta 15/--W, 34-3 Sept. 16 \*Penn State N Knoxville 7/6 Sept. 23 Wake Forest

W, 28-21 Knoxville 5/--W, 45-6 Sept. 30 Auburn Birmingham L, 6-10 Oct. 7 Memphis State Memphis 10/--W, 38-7 Oct. 21 Alabama Knoxville 10/3 L, 10-17 W, 34-2 Oct. 28 Hawaii Knoxville 14/--Nov. 4 Georgia Athens W, 14-0 Nov. 18 Mississippi (HC) Knoxville 13/--W, 17-0 12/--W, 17-7 Nov. 25 Kentucky Knoxville Dec. 2 Vanderbilt Nashville 12/--W, 30-10 Astro Bluebonnet Bowl MIZ 11/10 W, 24-17 Dec. 30 LSU N Houston SEC 4-2 (4th) - 8th AP 297-100

\*First night game played in Neyland Stadium

#### 1973 — 8-4-0

				AP Rank	
Date	Opponent	Site	TV	UT/Opp	Result
Sept. 15	Duke N	Knoxville		9/	W, 21-17
Sept. 22	Army	West Point		10/	W, 37-18
Sept. 29	Auburn	Knoxville		9/11	W, 21-0
Oct. 6	Kansas	Memphis		9/	W, 28-27
Oct. 13	Georgia Tech	Knoxville		8/	W, 20-14
Oct. 20	Alabama	Birmingham	ABC	10/2	L, 21-42
Oct. 27	Texas Christian	Knoxville		14/	W, 39-7
Nov. 3	Georgia (HC)	Knoxville		11/	L, 31-35
Nov. 17	Mississippi	Jackson	ABC	16/	L, 18-28
Nov. 24	Kentucky	Lexington			W, 16-14
Dec. 1	Vanderbilt	Knoxville		19/	W, 20-17
		<b>Gator Bowl</b>			
Dec. 29	Texas Tech N	Jacksonville	ABC	20/11	L, 19-28
	SEC 3-3 (4th) - 19	th AP			291-247

#### 1974 — 7-3-2

				AP Rank	
Date	Opponent	Site	TV	UT/Opp	Result
Sept. 7	UCLA	Knoxville	ABC	16/12	T, 17-17
Sept. 21	Kansas N	Knoxville		17t/	W, 17-3
Sept. 28	Auburn	Auburn		14/	L, 0-21
Oct. 5	Tulsa	Knoxville			W, 17-10
Oct. 12	LSU N	Baton Rouge			L, 10-20
Oct. 19	Alabama	Knoxville		/4	L, 6-28
Oct. 26	Clemson	Knoxville			W, 29-28
Nov. 9	Memphis St.	Knoxville			W, 34-6
Nov. 16	Mississippi	Memphis			W, 29-17
Nov. 23	Kentucky (HC)	Knoxville			W, 24-7
Nov. 30	Vanderbilt	Nashville			T, 21-21
		Liberty Bowl			
Dec. 16	Maryland N	Memphis	ABC	/10	W, 7-3
	SEC 2-3-1 (Tie 7tl	h) - 20th AP			211-181

#### 1975 — 7-5-0

				AP Rank	
Date	Opponent	Site	TV	UT/Opp	Result
Sept. 13	Maryland N	Knoxville		20/14	W, 26-8
Sept. 20	UCLA	Los Angeles	ABC	10/12	L, 28-34
Sept. 27	Auburn	Knoxville		16/	W, 21-17
Oct. 11	Louisiana State	Knoxville		19/	W, 24-10
Oct. 18	Alabama	Birmingham		16/6	L, 7-30
Oct. 25	North Texas St.	Knoxville			L, 14-21
Nov. 1	Colorado State	Knoxville			W, 28-7
Nov. 8	Utah (HC)	Knoxville			W, 40-7
Nov. 15	Mississippi	Memphis			L, 6-23
Nov. 22	Kentucky	Lexington			W, 17-13
Nov. 29	Vanderbilt	Knoxville			L, 14-17
Dec. 6	Hawaii N	Honolulu			W, 28-6
	SEC 3-3 (5th)				253-193

#### 1976 — 6-5-0

			AP Rank	
Opponent	Site	TV	UT/Opp	Result
Duke N	Knoxville			L, 18-21
Texas Christian N	Knoxville			W, 31-0
Auburn	Birmingham	ABC		L, 28-38
Clemson	Knoxville			W, 21-19
Georgia Tech	Atlanta			W, 42-7
Alabama	Knoxville	ABC	/20	L, 13-20
Florida	Knoxville		/11	L, 18-20
Memphis St.	Memphis			W, 21-14
Mississippi (HC)	Knoxville			W, 32-6
Kentucky	Knoxville			L, 0-7
Vanderbilt	Nashville			W, 13-10
SEC 2-4 (8th)				237-162
	Duke N Texas Christian N Auburn Clemson Georgia Tech Alabama Florida Memphis St. Mississippi (HC) Kentucky Vanderbilt	Duke N Knoxville Texas Christian N Knoxville Auburn Birmingham Clemson Knoxville Georgia Tech Atlanta Alabama Knoxville Memphis St. Memphis Mississippi (HC) Knoxville Vanderbilt Nashville	Duke N Knoxville Texas Christian N Knoxville Auburn Birmingham ABC Clemson Knoxville Georgia Tech Atlanta Alabama Knoxville Memphis St. Memphis Mississippi (HC) Knoxville Kentucky Knoxville Vanderbilt Nashville	Opponent Duke N     Site Knoxville     TV     UT/Opp       Texas Christian N Auburn     Knoxville       Auburn     Birmingham Birmingham     ABC     ABC       Clemson     Knoxville     ABC     -/20       Alabama     Knoxville     ABC     -/11       Memphis St. Mississippi (HC)     Memphis Knoxville     Knoxville       Kentucky     Knoxville     Vanderbit       Vanderbit     Nashville



#### JOHNNY MAJORS (1977-92)

Vol All-America tailback in the mid-1950s. Majors returned to his alma mater as the University's 19th head coach after guiding Pittsburgh to the national championship in 1976. Coaching record: 116-62-8.

#### 1977 — 4-7-0

	17//	7/0				
l					AP Rank	
l	Date	Opponent	Site	TV	UT/Opp	Result
l	Sept. 10	California N	Knoxville			L, 17-27
l	Sept. 17	Boston College N	Knoxville			W, 24-18
l	Sept. 24	Auburn	Knoxville			L, 12-14
l	Oct. 1	Oregon State	Knoxville			W, 41-10
l	Oct. 8	Georgia Tech	Knoxville			L, 8-24
l	Oct. 15	Alabama	Birmingham		/4	L, 10-24
l	Oct. 22	Florida	Gainesville		/19	L, 17-27
l	Nov. 5	Memphis St. (HC)	Knoxville			W, 27-14
l	Nov. 12	Mississippi	Memphis			L, 14-43
l	Nov. 19	Kentucky	Lexington		/7	L, 17-21
l	Nov. 26	Vanderbilt	Knoxville			W, 42-7
		SEC 1-5 (8th)				229-229

#### 1978 — 5-5-1

				AP Rank	
Date	Opponent	Site	TV	UT/Opp	Result
Sept. 16	UCLA N	Knoxville		/9	L, 0-13
Sept. 23	Oregon State N	Knoxville			T, 13-13
Sept. 30	Auburn	Birmingham	ABC		L, 10-29
Oct. 7	Army	Knoxville			W, 31-13
Oct. 21	Alabama	Knoxville		/4	L, 17-30
Oct. 28	Mississippi State	Memphis			L, 21-34
Nov. 4	Duke	Knoxville			W, 34-0
Nov. 11	Notre Dame	South Bend		/14	L, 14-31
Nov. 18	Mississippi (HC)	Knoxville			W, 41-17
Nov. 25	Kentucky	Knoxville			W, 29-14
Dec. 2	Vanderbilt	Nashville			W, 41-15
	SEC 3-3 (Tie 4th)				251-209

#### 1979 — 7-5-0

				AP Kank	
Date	Opponent	Site	TV	UT/Opp	Result
Sept. 15	Boston College N	Chestnut Hill			W, 28-16
Sept. 22	Utah N	Knoxville			W, 51-18
Sept. 29	Auburn	Knoxville			W, 35-17
Oct. 6	Mississippi State	Memphis		19/	L, 9-28
Oct. 13	Georgia Tech	Knoxville			W, 31-0
Oct. 20	Alabama	Birmingham		18/1	L, 17-27
Nov. 3	Rutgers (HC)	Knoxville		17/	L, 7-13
Nov. 10	Notre Dame	Knoxville		/13	W, 40-18
Nov. 17	Mississippi	Jackson		19/	L, 20-44
Nov. 24	Kentucky	Lexington			W, 20-17
Dec. 1	Vanderbilt	Knoxville			W, 31-10

AD Donk

#### **Bluebonnet Bowl** Dec. 31 Purdue N MIZ --/12 L, 22-27 Houston SEC 3-3 (Tie 5th) 311-235

1980 —	- 5-6-0				
				AP Rank	
Date	Opponent	Site	TV	UT/Opp	Result
Sept. 6	Georgia N	Knoxville		/16	L, 15-16
Sept. 13	Southern Cal N	Knoxville		/5	L, 17-20
Sept. 20	Washington State	Knoxville			W, 35-23
Sept. 27	Auburn	Auburn		/18	W, 42-0
Oct. 11	Georgia Tech	Atlanta			W, 23-10
Oct. 18	Alabama	Knoxville	ABC	/1	L, 0-27
Oct. 25	Pittsburgh	Knoxville		/12	L, 6-30
Nov. 1	Virginia (HC)	Knoxville			L, 13-16
Nov. 15	Mississippi	Memphis			L, 9-20
Nov. 22	Kentucky	Knoxville			W, 45-14
Nov. 29	Vanderbilt	Nashville			W, 51-13
	SEC 3-3 (6th)				256-189

#### 1981 — 8-4-0

1701	0 7 0				
				AP Rank	
Date	Opponent	Site	TV	UT/Opp	Result
Sept. 5	Georgia	Athens		/10	L, 0-44
Sept. 12	Southern Cal N	Los Angeles		/5	L, 7-43
Sept. 19	Colorado State N	Knoxville			W, 42-0
Sept. 26	Auburn	Knoxville			W, 10-7
Oct. 10	Georgia Tech	Knoxville			W, 10-7
Oct. 17	Alabama	Birmingham		/15	L, 19-38
Oct. 24	Memphis St.	Memphis			W, 28-9
Nov. 7	Wichita St. (HC)	Knoxville			W, 24-21
Nov. 14	Mississippi	Knoxville			W, 28-20
Nov. 21	Kentucky	Lexington			L, 10-21
Nov. 28	Vanderbilt	Knoxville			W, 38-34
	G	iarden State Bowl			
Dec. 13	Wisconsin	E. Rutherford	MIZ		W, 28-21
	SEC 3-3 (Tie 4th)			24	14-265

#### 1982 — 6-5-1

				AP Rank	
Date	Opponent	Site	TV	UT/Opp	Result
Sept. 4	Duke N	Knoxville			L, 24-25
Sept. 11	Iowa State N	Knoxville			W, 23-21
Sept. 25	Auburn	Auburn			L, 14-24
Oct. 2	Washington St.	Knoxville			W, 10-3
Oct. 9	LSU N	Baton Rouge		/18	T, 24-24
Oct. 16	Alabama	Knoxville		/2	W, 35-28
Oct. 23	Georgia Tech	Atlanta	ABC		L, 21-31
Nov. 6	Memphis St. (HC)	Knoxville			W, 29-3
Nov. 13	Mississippi	Jackson			W, 30-17
Nov. 20	Kentucky	Knoxville			W, 28-7
Nov. 27	Vanderbilt	Nashville			L, 21-28
		Peach Bowl			
Dec. 31	lowa	Atlanta	CBS		L, 22-28
	SEC 3-2-1 (5th)				281-239
1002	020				

#### 1983 — 9-3-0

ı	_	_			AP Rank	
ı	Date	Opponent	Site	ΤV	UT/Opp	Result
ı	Sept. 3	Pittsburgh N	Knoxville			L, 3-13
ı	Sept. 10	New Mexico N	Knoxville			W, 31-6
ı	Sept. 24	Auburn	Knoxville		/11	L, 14-37
ı	Oct. 1	The Citadel	Memphis			W, 45-6
ı	Oct. 8	LSU N	Knoxville	TBS		W, 20-6
ı	Oct. 15	Alabama	Birmingham		/11	W, 41-34
ı	Oct. 22	Georgia Tech	Knoxville			W, 37-3
ı	Oct. 29	Rutgers	East Rutherford			W, 7-0
ı	Nov. 12	Mississippi N (HC)	Knoxville	TBS		L, 10-13
ı	Nov. 19	Kentucky	Lexington	CBS		W, 10-0
ı	Nov. 26	Vanderbilt	Knoxville	CBS		W, 34-24
ı		F	lorida Citrus Bowl			
ı	Dec. 17	Maryland N	Orlando	MIZ	/16t	W, 30-23
ı		SEC 4-2 (Tie 3rd)				282-165

#### 1984 — 7-4-1

ı					AP Kank	
l	Date	Opponent	Site	TV	UT/Opp	Result
l	Sept. 1	Washington St. N	Knoxville			W, 34-27
l	Sept. 15	Utah N	Knoxville			W, 27-21
l	Sept. 22	Army	Knoxville			T, 24-24
l	Sept. 29	Auburn	Auburn	TBS	/20	L, 10-29
l	Oct. 13	Florida	Knoxville		/18	L, 30-43
l	Oct. 20	Alabama	Knoxville			W, 28-27
l	Oct. 27	Georgia Tech	Atlanta			W, 24-21
l	Nov. 10	Memphis St. (HC)	Knoxville			W, 41-9
l	Nov. 17	Mississippi	Jackson			W, 41-17
l	Nov. 24	Kentucky	Knoxville			L, 12-17
	Dec. 1	Vanderbilt	Nashville Sun Bowl	TBS		W, 29-13
l	Dec. 22	Maryland	El Paso	CBS	/12	L, 27-28
		SEC 3-3 (Tie 5th)				327-276
ı						

All-lime Results

AD Dank

#### 1985 — 9-1-2 — SEC Champions

				AP Kank	
Date	Opponent	Site	TV	UT/Opp	Result
Sept. 14	UČLA	Knoxville	ABC	/10	T, 26-26
Sept. 28	Auburn	Knoxville	ABC	/1	W, 38-20
Oct. 5	Wake Forest	Knoxville		16/	W, 31-29
Oct. 12	Florida	Gainesville		14/7	L, 10-17
Oct. 19	Alabama	Birmingham	TBS	20/15	W, 16-14
Oct. 26	Georgia Tech N	Knoxville	ESPN	16/	T, 6-6
Nov. 2	Rutgers (HC)	Knoxville		19/	W, 40-0
Nov. 9	Memphis St.	Memphis		19/	W, 17-7
Nov. 16	Mississippi	Knoxville	TBS	18/	W, 34-14
Nov. 23	Kentucky	Lexington	TBS	16/	W, 42-0
Nov. 30	Vanderbilt	Knoxville	TBS	10/	W, 30-0
		Sugar Bowl			
Jan. 1	Miami (Fla.) N	New Orleans	ABC	8/2	W, 35-7
	SEC 5-1 (1st) - 4th	AP			325-140



■ Quarterback Daryl Dickey led the eighth-ranked Vols to a dominating 35-7 win over No. 2 Miami.

#### 1986 — 7-5-0

				AP Rank	
Date	Opponent	Site	TV	UT/Opp	Result
Sept. 6	New Mexico N	Knoxville		10/	W, 35-21
Sept. 13	Mississippi State	Knoxville	TBS	8/	L, 23-27
Sept. 27	Auburn	Auburn	ABC	/8	L, 8-34
Oct. 4	Texas-El Paso	Knoxville			W, 26-16
Oct. 11	Army	Knoxville			L, 21-25
Oct. 18	Alabama	Knoxville	ABC	/2	L, 28-56
Oct. 25	Georgia Tech N	Atlanta	TBS		L, 13-14
Nov. 8	Memphis St. (HC)	Knoxville			W, 33-3
Nov. 15	Mississippi	Jackson	TBS	/20	W, 22-10
Nov. 22	Kentucky	Knoxville			W, 28-9
Nov. 29	Vanderbilt	Nashville			W, 35-20
Liberty B	owl				
Dec. 29	Minnesota N	Memphis	RAY		W, 21-14
	SEC 3-3 (6th)	·			293-249



1	۵	Q	7	_	1	Λ.	຺າ	_1	
	7	o	•	_		v	-4	- 1	

				AP Rank	
Date	Opponent	Site	TV	UT/Opp	Result
Aug. 30	*lowa	E.Rutherford	ABC	17/16	W, 23-22
Sept. 5	Colorado State N	Knoxville		17/	W, 49-3
Sept. 12	Mississippi State	Starkville	TBS	14/	W, 38-10
Sept. 26	Auburn	Knoxville	TBS	11/3	T, 20-20
Oct. 3	California	Knoxville	TBS	10/	W, 38-12
Oct. 17	Alabama N	Birmingham	ESPN	8/	L, 22-41
Oct. 24	Georgia Tech	Knoxville		13/	W, 29-15
Oct. 31	Boston College	Chestnut Hill	GAI	13/	L, 18-20
Nov. 7	Louisville	Knoxville		19/	W, 41-10
Nov. 14	Mississippi (HC)	Knoxville		18/	W, 55-13
Nov. 21	Kentucky	Lexington		15/	W, 24-22
Nov. 28	Vanderbilt	Knoxville		16/	W, 38-36
Peach Bo	wl				
Jan. 2	Indiana	Atlanta	MIZ	17/	W, 27-22
	SEC 4-1-1 (3rd) - 1	4th AP			422-246
*Kickoff C	lassic V				

#### 1988 — 5-6-0

				AP Rank	
Date	Opponent	Site	TV	UT/Opp	Result
Sept. 3	Georgia N	Athens	ESPN	18/12	L, 17-28
Sept. 10	Duke N	Knoxville			L, 26-31
Sept. 17	LSU	Knoxville	TBS	/9	L, 9-34
Sept. 24	Auburn	Auburn	CBS	/4	L, 6-38
Oct. 1	Washington State	Knoxville			L, 24-52
Oct. 15	Alabama	Knoxville		/20	L, 20-28
Oct. 22	Memphis St.	Memphis			W, 38-25
Nov. 5	Boston Col. (HC)	Knoxville			W, 10-7
Nov. 12	Mississippi	Oxford			W, 20-12
Nov. 19	Kentucky	Knoxville			W, 28-24
Nov. 26	Vanderbilt	Nashville			W, 14-6
SEC 3-4 (	Tie 6th)				212-286

1989 —11-1-0— SEC Champions								
		•		<b>AP Rank</b>				
Date	Opponent	Site	TV	UT/Opp	Result			
Sept. 2	Colorado State N	Knoxville			W, 17-14			
Sept. 9	UCLA N	Pasadena	PPV	/6	W, 24-6			
Sept. 16	Duke N	Knoxville		17/	W, 28-6			
Sept. 30	Auburn	Knoxville	CBS	12/4	W, 21-14			
Oct. 7	Georgia N (HC)	Knoxville	ESPN	6/	W, 17-14			
Oct. 21	Alabama	Birmingham	CBS	6/10	L, 30-47			
Oct. 28	LSU	Baton Rouge	TBS	11/	W, 45-39			
Nov. 11	Akron	Knoxville		11/	W, 52-9			
Nov. 18	Mississippi	Knoxville	PPV	9/	W, 33-21			
Nov. 25	Kentucky	Lexington	ESPN	8/	W, 31-10			
Dec. 2	Vanderbilt	Knoxville	TBS	8/	W, 17-10			
		Cotton Bowl						
Jan. 1	Arkansas	Dallas	CBS	8/10	W, 31-27			
	SEC 6-1 (Tie 1st) -	5th AP			346-217			

#### 1990 — 9-2-2 — SEC Champions

		•		AP Rank	
Date	Opponent	Site	TV	UT/Opp	Result
Aug. 26	*Colorado	Anaheim	NBC	8/5	T, 31-31
Sept. 1	Pacific N	Knoxville	PPV	8/	W, 55-7
Sept. 8	Mississippi State	Starkville	TBS	8/	W, 40-7
Sept. 15	Texas-El Paso	Knoxville		7/	W, 56-0
Sept. 29	Auburn N	Auburn	ESPN	5/3	T, 26-26
Oct. 13	Florida N (HC)	Knoxville	ESPN	5/9	W, 45-3
Oct. 20	Alabama	Knoxville	ESPN	3/	L, 6-9
Nov. 3	Temple	Knoxville	PPV	11/	W, 41-20
Nov. 10	Notre Dame	Knoxville	CBS	9/1	L, 29-34
Nov. 17	Mississippi	Memphis	CBS	14/15	W. 22-13

Nov. 24	Kentucky	Knoxville	TBS	14/	W, 42-28				
Dec. 1	Vanderbilt	Nashville	PPV	12/	W, 49-20				
	Sugar Bowl								
Jan. 1	Virginia N	New Orleans	ABC	10/	W, 23-22				
	465-220								
*Piaskin	Classic I								



■ Tony Thompson (24) scored the winning touchdown with 31 seconds remaining, defeating Virginia 23-22, in the 1991 Sugar Bowl.

1991	<b>— 9-3-0</b>	0
------	----------------	---

.,,,	, , ,				
				AP Rank	
Date	Opponent	Site	TV	UT/Opp	Result
Sept. 5	Louisville N	Louisville	ESPN	11/	W, 28-11
Sept. 14	UCLA	Knoxville	TBS	11/21	W, 30-16
Sept. 21	Mississippi State	Knoxville	TBS	6/23	W, 26-24
Sept. 28	Auburn N	Knoxville	ESPN	5/13	W, 30-21
Oct. 12	Florida N	Gainesville	ESPN	4/10	L, 18-35
Oct. 19	Alabama	Birmingham	ABC	8/14	L, 19-24
Nov. 2	Memphis St. (HC)	Knoxville	PPV	14/	W, 52-24
Nov. 9	Notre Dame	South Bend	NBC	13/5	W, 35-34
Nov. 16	Mississippi	Knoxville	PPV	10/	W, 36-25
Nov. 23	Kentucky	Lexington	TBS	10/	W, 16-7
Nov. 30	Vanderbilt	Knoxville	SPS	9/	W, 45-0
		Fiesta Bowl			
Jan. 1	Penn State	Tempe	NBC	10/6	L, 17-42
	SEC 5-2 (3rd) - 14	th AP			352-263

#### 1992 — 9-3-0

				AF NAIIK	
Date	Opponent	Site	TV	UT/Opp	Result
Sept. 5	S'western La. N	Knoxville		22/	W, 38-3
Sept. 12	Georgia	Athens	ABC	20/14	W, 34-31
Sept. 19	Florida	Knoxville	ABC	14/4	W, 31-14
Sept. 26	Cincinnati (HC)	Knoxville	PPV	8/	W, 40-0
Oct. 3	LSU N	Baton Rouge	ESPN	7/	W, 20-0
Oct. 10	Arkansas	Knoxville	JP	4/	L, 24-25
Oct. 17	Alabama	Knoxville	ABC	13/4	L, 10-17
Oct. 31	South Carolina	Columbia	JP	16/	L, 23-24
Nov. 14	Memphis St.	Memphis	PPV	23/	W, 26-21
Nov. 21	Kentucky	Knoxville		20/	W, 34-13
Nov. 28	Vanderbilt	Nashville	PPV	18/	W, 29-25
		Hall of Fame Bowl			
Jan. 1	Boston College	Tampa	ESPN	17/16	W, 38-23
	SEC 5-3 (3rd East	) - 12th AP			347-196

AP Rank

EDITOR'S NOTE: The first three games of 1992 were credited to the coaching record of Phillip Fulmer, the other eight regular-season games to the record of Johnny Majors. Fulmer was officially named head coach Nov. 29, and the 1993 Hall of Fame Bowl game was added to his record.



#### **PHILLIP FULMER (1992-2008)**

After serving as an assistant coach at UT for 14 seasons, the former Vol offensive line standout was named the 20th head coach at the close of the 1992 season. The Winchester, Tenn., native presided over one of the brightest times in Big Orange History, including a four-year span when the Vols boasted a 45-5 record, culminating in the 1998 BCS National Championship. Coaching record: 152-52-1.

AP Rank

#### 1993 — 10-2-0

Date	Opponent	Site	TV	UT/Opp	Result			
Sept. 4	Louisiana Tech N	Knoxville	PPV	10/	W, 50-0			
Sept. 11	Georgia N	Knoxville	ESPN	8/22	W, 38-6			
Sept. 18	Florida	Gainesville	ABC	5/9	L, 34-41			
Sept. 25	LSU	Knoxville	JP	11/	W, 42-20			
Oct. 2	Duke (HC)	Knoxville	PPV	11/	W, 52-19			
Oct. 9	Arkansas	Little Rock	JP	11/	W, 28-14			
Oct. 16	Alabama*	Birmingham	ABC	10/2	T, 17-17			
Oct. 30	South Carolina	Knoxville	JP	8/	W, 55-3			
Nov. 6	Louisville	Knoxville	ABC	7/13	W, 45-10			
Nov. 20	Kentucky	Lexington	ESPN	7/	W, 48-0			
Nov. 27	Vanderbilt	Knoxville	JP	6/	W, 62-14			
Florida Citrus Bowl								
Jan. 1	Penn State	Orlando	ABC	6/13	L, 13-31			
SEC 7-1 (Tie 1st East) - 12th AP 484-175								
*Game later forfeited to Tennessee as a result of NCAA sanctions.								

#### 1994 — 8-4-0

0-4-0				
			AP Rank	
Opponent	Site	TV	UT/Opp	Result
UCLA	Pasadena	ABC	13/14	L, 23-25
Georgia N	Athens	ESPN	19/23	W, 41-23
Florida N	Knoxville	ESPN	15/1	L, 0-31
Mississippi State	Starkville	JP	23/	L, 21-24
Washington St. (HC)	Knoxville		/17	W, 10-9
Arkansas	Knoxville	PPV		W, 38-21
Alabama N	Knoxville	ESPN	/10	L, 13-17
South Carolina	Columbia			W, 31-22
5Memphis	Knoxville			W, 24-13
Kentucky	Knoxville	JP		W, 52-0
Vanderbilt	Nashville	JP		W, 65-0
	Gator Bowl			
Virginia Tech N	Gainesville	TBS	/17	W, 45-23
SEC 5-3 (2nd East)	- 22nd AP			363-208
	Opponent UCLA Georgia N Florida N Mississippi State Washington St. (HC) Arkansas Alabama N South Carolina Memphis Kentucky Vanderbilt Virginia Tech N	Opponent Site UCLA Pasadena Georgia N Athens Florida N Knoxville Mississippi State Washington St. (HC) Arkansas Knoxville Alabama N Knoxville South Carolina Oclumbia Memphis Knoxville Kentucky Vanderbilt Nashville Gator Bowl	Opponent         Site         TV           UCLA         Pasadena         ABC           Georgia N         Athens         ESPN           Florida N         Knoxville         ESPN           Mississispipi State         Starkville         JP           Washington St. (HC)         Knoxville         PV           Arkansas         Knoxville         PV           Alabama N         Knoxville         ESPN           South Carolina         Columbia         Memphis           Kentucky         Knoxville         JP           Vanderbilt         Knoxville         JP           Gator Bowl         Virginia Tech N         Gainesville         TBS	Opponent         Site         TV         UT/Opp           UCLA         Pasadena         ABC         13/14           Georgia N         Athens         ESPN         19/23           Florida N         Knoxville         ESPN         15/1           Mississispipi State         Starkville         JP         23/-           Washington St. (HC)         Knoxville         PV         -/17           Arkansas         Knoxville         PV         -/10           Alabama N         Knoxville         ESPN         -/10           South Carolina         Columbia         Memphis         Knoxville         JP           Kentucky         Knoxville         JP         Vanderbilt         Mashville         JP           Vanderbilt         Bashville         JP         Vanderbilt         South Carolina         Gainesville         South Carolina         South Carolina <td< td=""></td<>

#### 1995 — 11-1-0

				AP Rank	
Date	Opponent	Site	TV	UT/Opp	Result
Sept. 2	East Carolina N	Knoxville	PPV	8/	W, 27-7
Sept. 9	Georgia N	Knoxville	ESPN	8/	W, 30-27
Sept. 16	Florida	Gainesville	ABC	8/4	L, 37-62
Sept. 23	Mississippi State	Knoxville	ABC	15/	W, 52-14
Sept. 30	Oklahoma St. (HC)	Knoxville	PPV	12/	W, 31-0
Oct. 7	Arkansas	Fayetteville	PPV	10/18	W, 49-31
Oct. 14	Alabama N	Birmingham	ESPN	6/12	W, 41-14
Oct. 28	South Carolina	Knoxville	JP	5/	W, 56-21
Nov. 4	Southern Miss	Knoxville	PPV	5/	W, 42-0
Nov. 18	Kentucky	Lexington	JP	4/	W, 34-31
Nov. 25	Vanderbilt	Knoxville	JP	5/	W, 12-7
Florida Cit	trus Bowl				
Jan. 1	Ohio State	Orlando	ABC	4t/4t	W, 20-14
	SEC 7-1 (2nd East)	- 3rd AP			431-228

EDITOR'S NOTE: The NCAA officially established overtime period format, which abolished the tie as a viable conclusion to a game beginning with the 1996 football season.

#### 1996 — 10-2

				AP Kank	
Date	Opponent	Site	TV	UT/Opp	Result
Aug. 31	UNLV N	Knoxville	PPV	2/	W, 62-3
Sept. 7	UCLA N	Knoxville	CBS	2/	W, 35-20
Sept. 21	Florida	Knoxville	CBS	2/4	L, 29-35
Oct. 3	Mississippi N	Memphis	ESPN	9/	W, 41-3
Oct. 12	Georgia N	Athens	ESPN	7/	W, 29-17
Oct. 26	Alabama	Knoxville	CBS	6/7	W, 20-13
Nov. 2	South Carolina	Columbia	JP	6/	W, 31-14
Nov. 9	Memphis	Memphis	CBS	6/	L, 17-21
Nov. 16	Arkansas (HC)	Knoxville	JP	12/	W, 55-14
Nov. 23	Kentucky	Knoxville	CBS	9/	W, 56-10
Nov. 30	Vanderbilt N	Nashville	ESPN	9/	W, 14-7
		Florida Citrus Bov	vl		
Jan. 1	Northwestern	Orlando	ABC	9/11	W, 48-28
	SEC 7-1 (2nd Eas	st)-9th AP			437-185

1997 — 11-2 SEC Champions						
		•		AP Rank		
Date	Opponent	Site	TV	UT/Opp	Result	
Aug. 30	Texas Tech N	Knoxville	ESPN	5/	W, 52-17	
Sept. 6	UCLA	Pasadena	ABC	3/	W, 30-24	
Sept. 20	Florida	Gainesville	CBS	4/2	L, 20-33	
Oct. 4	Mississippi	Knoxville	CBS	9/	W, 31-17	
Oct. 11	Georgia	Knoxville	CBS	9/13	W, 38-13	
Oct. 18	Alabama N	Birmingham	ESPN	9/	W, 38-21	
Nov. 1	South Carolina	Knoxville	JP	8/	W, 22-7	
Nov. 8	Southern Miss. (HC)	Knoxville	PPV	8/24	W, 44-20	
Nov. 15	Arkansas N	Little Rock	ESPN2	5/	W, 30-22	
Nov. 22	Kentucky	Lexington	ESPN2	5/	W, 59-31	
Nov. 29	Vanderbilt	Knoxville	CBS	3/	W, 17-10	
	SEC C	hampionship G	ame			
Dec. 6	Auburn N	Atlanta	ABC	3/11	W, 30-29	
		Orange Bowl				
Jan. 2	Nebraska N	Miami	CBS	3/2	L, 17-42	
	SEC 7-1 (1st/1st Ea	st) - 7th AP			428-286	

#### 1998 — 13-0 — National Champions — NCAA Consensus **SEC Champions**

				AP Kank	
Date	Opponent	Site	TV	UT/Opp	Result
Sept. 5	Syracuse	Syracuse	ESPN	10/17	W, 34-33
Sept. 19	*Florida N	Knoxville	CBS	6/2 W,	20-17, OT
Sept. 26	Houston N	Knoxville	PPV	4/	W, 42-7
Oct. 3	Auburn	Auburn	CBS	3/	W, 17-9
Oct. 10	Georgia	Athens	CBS	4/7	W, 22-3
Oct. 24	Alabama	Knoxville	CBS	3/	W, 35-18
Oct. 31	South Carolina	Columbia	JP	3/	W, 49-14
Nov. 7	UAB (HC)	Knoxville	PPV	2/	W, 37-13
Nov. 14	Arkansas	Knoxville	CBS	1/10	W, 28-24
Nov. 21	Kentucky	Knoxville	CBS	1/	W, 59-21
Nov. 28	Vanderbilt	Nashville	ESPN2	1/	W, 41-0
SEC Cham	pionship Game				
Dec. 5	Mississippi St. N	Atlanta	ABC	1/23	W, 24-14
Fiesta Bow	/l				
Jan. 4	Florida State N	Tempe	ABC	1/2	W, 23-16
	SEC 8-0 (1st/1st Ea	st) - 1st AP			431-189
First overtime game in Neyland Stadium and for Tennessee					

RECORDS





■ In the words of legendary Vol Network broadcaster John Ward, "pandemonium reigns," as sixth-ranked Tennessee defeated No. 2 Florida 20-17 in Neyland Stadium's first overtime game. The Gators' potential game-tying field goal attempt missed wide left.

1999 —	- 9-3				
				AP Rank	
Date	Opponent	Site	TV	UT/Opp	Result
Sept. 4	Wyoming N	Knoxville	ESPN2	2/	W, 42-17
Sept. 18	Florida N	Gainesville	CBS	2/4t	L, 21-23
Sept. 25	Memphis (HC)	Knoxville	PPV	7/	W, 17-16
Oct. 2	Auburn N	Knoxville	ESPN	7/	W, 24-0
Oct. 9	Georgia N	Knoxville	ESPN	6/10	W, 37-20
Oct. 23	Alabama	Tuscaloosa	CBS	5/10	W, 21-7
Oct. 30	South Carolina	Knoxville	PPV	4/	W, 30-7
Nov. 6	Notre Dame N	Knoxville	ESPN	4/24	W, 38-14
Nov. 13	Arkansas	Fayetteville	JP	3/	L, 24-28
Nov. 20	Kentucky	Lexington	JP	7/	W, 56-21
Nov. 27	Vanderbilt	Knoxville	CBS	6/	W, 38-10
		Fiesta Bowl			
Jan. 2	Nebraska N	Tempe	ABC	6/3	L, 21-31
	SEC 6-2 (2nd East	) - 9th AP			369-194

2000	0 7				
				AP Rank	
Date	Opponent	Site	TV	UT/Opp	Result
Sept. 2	Southern Miss N	Knoxville	ESPN	13/22	W, 19-16
Sept. 16	Florida	Knoxville	CBS	11/6	L, 23-27
Sept. 23	LaMonroe (HC)	Knoxville	PPV	13/	W, 70-3
Sept. 30	LSU N	Baton Rouge	ESPN	11/ L,	31-38, OT
Oct. 7	Georgia N	Athens	ESPN	21/19	L, 10-21
Oct. 21	Alabama	Knoxville	CBS		W, 20-10
Oct. 28	South Carolina	Columbia	JP	/17	W, 17-14
Nov. 4	Memphis	Memphis	Fox		W, 19-17
Nov. 11	Arkansas	Knoxville	JP		W, 63-20
Nov. 18	Kentucky	Knoxville	JP		W, 59-20
Nov. 25	Vanderbilt	Nashville	JP	25/	W, 28-26
		Cotton Bowl			
Jan. 1	Kansas State	Dallas	Fox	21/11	L, 21-35
	SEC 5-3 (Tie 2nd I	East) - 25th AP			380-247

2000 — 8-4

- 11-2				
			<b>AP Rank</b>	
Opponent	Site	TV	UT/Opp	Result
Syracuse	Knoxville	ESPN2	8/	W, 33-9
Arkansas N	Fayetteville	ESPN2	8/	W, 13-3
LSU N	Knoxville	ESPN	7/14	W, 26-18
Georgia	Knoxville	CBS	6/	L, 24-26
Alabama	Tuscaloosa	CBS	11/	W, 35-24
South Carolina N	Knoxville	ESPN2	9/12	W, 17-10
Notre Dame	South Bend	NBC	7/	W, 28-18
Memphis (HC)	Knoxville	PPV	6/	W, 49-28
	Opponent Syracuse Arkansas N LSU N Georgia Alabama South Carolina N Notre Dame	Opponent Site Syracuse Knoxville Arkansas N Fayetteville LSU N Knoxville Georgia Knoxville Alabama Tuscaloosa South Carolina N Knoxville Notre Dame South Bend	Opponent         Site         TV           Syracuse         Knoxville         ESPN2           Arkansas N         Fayetteville         ESPN2           LSU N         Knoxville         ESPN           Georgia         Knoxville         CBS           Alabama         Tuscaloosa         CBS           South Carolina N         Knoxville         ESPN2           Notre Dame         South Bend         NBC	Opponent     Site     TV     JY/Opp       Syracuse     Knoxville     ESPN2     8/-       Arkansas N     Fayetteville     ESPN2     8/-       LSU N     Knoxville     ESPN     7/14       Georgia     Knoxville     CBS     6/-       Alabama     Tuscaloosa     CBS     1/-       South Carolina N     Knoxville     ESPN2     9/12       Notre Dame     South Bend     NBC     7/-

Nov. 17	Kentucky	Lexington	JP	6/	W, 38-35
Nov. 24	Vanderbilt	Knoxville	CBS	7/	W, 38-0
Dec. 1	Florida	Gainesville	CBS	5/2	W, 34-32
DCC. I		hampionship Ga		3/2	W, 37 32
Dec. 8	LSUN	Atlanta	CBS	2/21	L, 20-31
DCC. 0		orida Citrus Bowl		2/21	L, 20 31
Jan. 1	Michigan	Orlando	ABC	8/17	W, 45-17
Julii. 1	SEC 7-1 (2nd/1st E		ADC	0/17	400-251
	J				
2002 —	8-5				
				AP Rank	
Date	Opponent	Site	TV	UT/Opp	Result
Aug. 31	Wyoming	Nashville Knoxville	ESPN2 PPV	4/ 4/	W, 47-7
Sept. 7	Middle Tenn. N			.,	W, 26-3
Sept. 21	Florida	Knoxville	CBS PPV	4/10	L, 13-30
Sept. 28	Rutgers N	Knoxville		11/	W, 35-14
Oct. 5 Oct. 12	Arkansas N Georgia	Knoxville Athens	ESPN CBS		41-38,60T
	Alabama N	Knoxville	ESPN	10/6 16/19	L, 13-18
Oct. 26	South Carolina	Columbia	CBS	25/	L, 14-34
Nov. 2					W, 18-10
Nov. 9	Miami (Fla.) (HC)	Knoxville	CBS	/1	L, 3-26
Nov. 16	Mississippi State	Starkville	JP JP		W, 35-17
Nov. 23	Vanderbilt	Nashville	JP		W, 24-0
Nov. 30	Kentucky	Knoxville	JP		W, 24-0
Dec. 31	Manuland N	Peach Bowl Atlanta	ESPN	/20	1 2 20
Dec. 31	Maryland N	Atlanta	ESPIN	/20	L, 3-30
	SEC 5-3 (3rd East)				296-227
2003 —	10-3				
				AP Rank	
Date	Opponent	Site	TV	UT/Opp	Result
	_''				
Aug. 30	Fresno State	Knoxville	ESPN2	12/	W, 24-6
Sept. 6	Marshall	Knoxville	ESPN2	12/ 12/	W, 24-6 W, 34-24
Sept. 6 Sept. 20	Marshall Florida	Knoxville Gainesville	ESPN2 CBS	12/ 12/ 12/17	W, 24-6 W, 34-24 W, 24-10
Sept. 6 Sept. 20 Sept. 27	Marshall Florida South Carolina N	Knoxville Gainesville Knoxville	ESPN2 CBS ESPN	12/ 12/ 12/17 8/ V	W, 24-6 W, 34-24 W, 24-10 V,23-20,OT
Sept. 6 Sept. 20 Sept. 27 Oct. 4	Marshall Florida South Carolina N Auburn N	Knoxville Gainesville Knoxville Auburn	ESPN2 CBS ESPN ESPN	12/ 12/ 12/17 8/ V 7/	W, 24-6 W, 34-24 W, 24-10 V,23-20,OT L, 21-28
Sept. 6 Sept. 20 Sept. 27 Oct. 4 Oct. 11	Marshall Florida South Carolina N Auburn N Georgia N	Knoxville Gainesville Knoxville Auburn Knoxville	ESPN2 CBS ESPN ESPN ESPN2	12/ 12/ 12/17 8/ V 7/ 13/8	W, 24-6 W, 34-24 W, 24-10 V,23-20,OT L, 21-28 L, 14-41
Sept. 6 Sept. 20 Sept. 27 Oct. 4 Oct. 11 Oct. 25	Marshall Florida South Carolina N Auburn N Georgia N Alabama	Knoxville Gainesville Knoxville Auburn Knoxville Tuscaloosa	ESPN2 CBS ESPN ESPN ESPN2 CBS	12/ 12/ 12/17 8/ V 7/ 13/8 22/W,	W, 24-6 W, 34-24 W, 24-10 V,23-20,OT L, 21-28 L, 14-41 51-43, 5OT
Sept. 6 Sept. 20 Sept. 27 Oct. 4 Oct. 11 Oct. 25 Nov. 1	Marshall Florida South Carolina N Auburn N Georgia N Alabama Duke (HC)	Knoxville Gainesville Knoxville Auburn Knoxville Tuscaloosa Knoxville	ESPN2 CBS ESPN ESPN ESPN2 CBS PPV	12/ 12/ 12/17 8/ V 7/ 13/8 22/W,	W, 24-6 W, 34-24 W, 24-10 V,23-20,OT L, 21-28 L, 14-41 51-43, 5OT W, 23-6
Sept. 6 Sept. 20 Sept. 27 Oct. 4 Oct. 11 Oct. 25 Nov. 1 Nov. 8	Marshall Florida South Carolina N Auburn N Georgia N Alabama Duke (HC) Miami (Fla.)	Knoxville Gainesville Knoxville Auburn Knoxville Tuscaloosa Knoxville Miami	ESPN2 CBS ESPN ESPN ESPN2 CBS PPV ABC	12/ 12/ 12/17 8/ V 7/ 13/8 22/W, 19/ 18/6	W, 24-6 W, 34-24 W, 24-10 V,23-20,OT L, 21-28 L, 14-41 51-43, 5OT W, 23-6 W, 10-6
Sept. 6 Sept. 20 Sept. 27 Oct. 4 Oct. 11 Oct. 25 Nov. 1 Nov. 8 Nov. 15	Marshall Florida South Carolina N Auburn N Georgia N Alabama Duke (HC) Miami (Fla.) Mississippi State	Knoxville Gainesville Knoxville Auburn Knoxville Tuscaloosa Knoxville Miami Knoxville	ESPN2 CBS ESPN ESPN2 CBS PPV ABC JP	12/ 12/ 12/17 8/ V 7/ 13/8 22/W, 19/ 18/6 9/-	W, 24-6 W, 34-24 W, 24-10 V,23-20,OT L, 21-28 L, 14-41 51-43,5OT W, 23-6 W, 10-6 W, 59-21
Sept. 6 Sept. 20 Sept. 27 Oct. 4 Oct. 11 Oct. 25 Nov. 1 Nov. 8 Nov. 15 Nov. 22	Marshall Florida South Carolina N Auburn N Georgia N Alabama Duke (HC) Miami (Fla.) Mississippi State Vanderbilt	Knoxville Gainesville Knoxville Auburn Knoxville Tuscaloosa Knoxville Miami Knoxville Knoxville	ESPN2 CBS ESPN ESPN2 CBS PPV ABC JP PPV	12/ 12/ 12/17 8/ V 7/ 13/8 22/W, 19/ 18/6 9/- 9/	W, 24-6 W, 34-24 W, 24-10 V,23-20,OT L, 21-28 L, 14-41 51-43,5OT W, 23-6 W, 10-6 W, 59-21 W, 48-0
Sept. 6 Sept. 20 Sept. 27 Oct. 4 Oct. 11 Oct. 25 Nov. 1 Nov. 8 Nov. 15	Marshall Florida South Carolina N Auburn N Georgia N Alabama Duke (HC) Miami (Fla.) Mississippi State	Knoxville Gainesville Knoxville Auburn Knoxville Tuscaloosa Knoxville Miami Knoxville Knoxville Knoxville Lexington	ESPN2 CBS ESPN ESPN2 CBS PPV ABC JP	12/ 12/ 12/17 8/ V 7/ 13/8 22/W, 19/ 18/6 9/-	W, 24-6 W, 34-24 W, 24-10 V,23-20,OT L, 21-28 L, 14-41 51-43,5OT W, 23-6 W, 10-6 W, 59-21
Sept. 6 Sept. 20 Sept. 27 Oct. 4 Oct. 11 Oct. 25 Nov. 1 Nov. 8 Nov. 15 Nov. 22 Nov. 29	Marshall Florida South Carolina N Auburn N Georgia N Alabama Duke (HC) Miami (Fla.) Mississippi State Vanderbilt Kentucky	Knoxville Gainesville Knoxville Auburn Knoxville Tuscaloosa Knoxville Miami Knoxville Knoxville Lexington Peach Bowl	ESPN2 CBS ESPN ESPN2 CBS PPV ABC JP PPV JP	12/ 12/ 12/17 8/ V 7/ 13/8 22/W, 19/ 18/6 9/- 9/	W, 24-6 W, 34-24 W, 24-10 V, 23-20,OT L, 21-28 L, 14-41 51-43, 50T W, 23-6 W, 10-6 W, 59-21 W, 48-0 W, 20-7
Sept. 6 Sept. 20 Sept. 27 Oct. 4 Oct. 11 Oct. 25 Nov. 1 Nov. 8 Nov. 15 Nov. 22	Marshall Florida South Carolina N Auburn N Georgia N Alabama Duke (HC) Miami (Fla.) Mississippi State Vanderbilt Kentucky	Knoxville Gainesville Knoxville Auburn Knoxville Tuscaloosa Knoxville Miami Knoxville Knoxville Lexington Peach Bowl Atlanta	ESPN2 CBS ESPN ESPN2 CBS PPV ABC JP PPV	12/ 12/ 12/17 8/ V 7/ 13/8 22/W, 19/ 18/6 9/- 9/	W, 24-6 W, 34-24 W, 24-10 V,23-20,OT L, 21-28 L, 14-41 51-43,5OT W, 23-6 W, 10-6 W, 59-21 W, 48-0
Sept. 6 Sept. 20 Sept. 27 Oct. 4 Oct. 11 Oct. 25 Nov. 1 Nov. 8 Nov. 15 Nov. 22 Nov. 29	Marshall Florida South Carolina N Auburn N Georgia N Alabama Duke (HC) Miami (Fla.) Mississippi State Vanderbilt Kentucky Clemson N SEC 6-2 (Tie 1st Ea	Knoxville Gainesville Knoxville Auburn Knoxville Tuscaloosa Knoxville Miami Knoxville Knoxville Lexington Peach Bowl Atlanta	ESPN2 CBS ESPN ESPN2 CBS PPV ABC JP PPV JP	12/ 12/ 12/17 8/ V 7/ 13/8 22/W, 19/ 18/6 9/- 9/	W, 24-6 W, 34-24 W, 24-10 V,23-20,OT L, 21-28 L, 14-41 51-43, 5OT W, 23-6 W, 10-6 W, 59-21 W, 48-0 W, 20-7 L, 14-27
Sept. 6 Sept. 20 Sept. 27 Oct. 4 Oct. 11 Oct. 25 Nov. 1 Nov. 8 Nov. 15 Nov. 22 Nov. 29	Marshall Florida South Carolina N Auburn N Georgia N Alabama Duke (HC) Miami (Fla.) Mississippi State Vanderbilt Kentucky Clemson N SEC 6-2 (Tie 1st Ea	Knoxville Gainesville Knoxville Auburn Knoxville Tuscaloosa Knoxville Miami Knoxville Knoxville Lexington Peach Bowl Atlanta	ESPN2 CBS ESPN ESPN2 CBS PPV ABC JP PPV JP	12/ 12/ 12/17 8/ V 7/ 13/8 22/-W, 19/ 18/6 9/- 9/ 7/	W, 24-6 W, 34-24 W, 24-10 V,23-20,OT L, 21-28 L, 14-41 51-43, 5OT W, 23-6 W, 10-6 W, 59-21 W, 48-0 W, 20-7 L, 14-27
Sept. 6 Sept. 20 Sept. 27 Oct. 4 Oct. 11 Oct. 25 Nov. 1 Nov. 8 Nov. 15 Nov. 22 Nov. 29 Jan. 2	Marshall Florida South Carolina N Auburn N Georgia N Alabama Duke (HC) Miami (Fla.) Mississippi State Vanderbilt Kentucky Clemson N SEC 6-2 (Tie 1st Ea	Knoxville Gainesville Knoxville Auburn Knoxville Tuscaloosa Knoxville Miami Knoxville Knoxville Lexington Peach Bowl Atlanta st) - 15th AP	ESPN2 CBS ESPN ESPN2 CBS PPV ABC JP PPV JP	12/ 12/ 12/17 8/ V 7/ 13/8 22/W, 19/ 18/6 9/- 9/ 7/ 6/	W, 24-6 W, 34-24 W, 24-10 V, 23-20, OT L, 21-28 L, 14-41 51-43, 50T W, 23-6 W, 10-6 W, 59-21 W, 48-0 W, 20-7 L, 14-27 <b>365-239</b>
Sept. 6 Sept. 20 Sept. 27 Oct. 4 Oct. 11 Oct. 25 Nov. 1 Nov. 8 Nov. 15 Nov. 22 Nov. 29 Jan. 2	Marshall Florida South Carolina N Auburn N Georgia N Alabama Duke (HC) Miami (Fla.) Mississippi State Vanderbilt Kentucky  Clemson N SEC 6-2 (Tie 1st Ea	Knoxville Gainesville Knoxville Auburn Knoxville Tuscaloosa Knoxville Miami Knoxville Knoxville Lexington Peach Bowl Atlanta st) - 15th AP	ESPN2 CBS ESPN ESPN2 CBS PPV ABC JP PPV JP ESPN	12/ 12/ 12/17 8/ V 7/ 13/8 22/W, 19/ 18/6 9/- 9/ 7/ 6/  AP Rank UT/Opp	W, 24-6 W, 34-24 W, 24-10 W, 22-20, OT L, 21-28 L, 14-41 51-43, SOT W, 23-6 W, 59-21 W, 48-0 W, 20-7 L, 14-27 <b>365-239</b>
Sept. 6 Sept. 20 Sept. 27 Oct. 4 Oct. 11 Oct. 25 Nov. 1 Nov. 8 Nov. 15 Nov. 22 Nov. 29 Jan. 2	Marshall Florida South Carolina N Auburn N Georgia N Alabama Duke (HC) Miami (Fla.) Mississippi State Vanderbilt Kentucky Clemson N SEC 6-2 (Tie 1st Ea 10-3 Opponent UNLV N	Knoxville Gainesville Knoxville Auburn Knoxville Tuscaloosa Knoxville Miami Knoxville Knoxville Lexington Peach Bowl Atlanta st) - 15th AP	ESPN2 CBS ESPN ESPN2 CBS PPV ABC JP PPV JP	12/ 12/ 12/17 8/ V 7/ 13/8 22/W, 19/ 18/6 9/- 9/ 7/ 6/	W, 24-6 W, 34-24 W, 24-10 W, 23-20,OT L, 21-28 L, 14-41 51-43, 50T W, 23-6 W, 10-6 W, 59-21 W, 48-0 W, 20-7 L, 14-27 <b>365-239</b> <b>Result</b> W, 42-17
Sept. 6 Sept. 20 Sept. 27 Oct. 4 Oct. 11 Oct. 25 Nov. 1 Nov. 8 Nov. 15 Nov. 22 Nov. 29 Jan. 2	Marshall Florida South Carolina N Auburn N Georgia N Alabama Duke (HC) Miami (Fla.) Mississippi State Vanderbilt Kentucky Clemson N SEC 6-2 (Tie 1st Ea  10-3 Opponent UNLV N Florida N	Knoxville Gainesville Knoxville Auburn Knoxville Tuscaloosa Knoxville Miami Knoxville Knoxville Lexington Peach Bowl Atlanta st) - 15th AP	ESPN2 CBS ESPN ESPN2 CBS PPV ABC JP PPV JP ESPN	12/ 12/ 12/17 8/ V 7/ 13/8 22/W, 19/ 18/6 9/- 9/ 7/ 6/  AP Rank UT/Opp 14/- 13/11	W, 24-6 W, 34-24 W, 24-10 V, 23-20, OT L, 21-28 L, 14-41 51-43, 5OT W, 23-6 W, 10-6 W, 59-21 W, 48-0 W, 20-7 L, 14-27 <b>365-239</b> Result W, 42-17 W, 30-28
Sept. 6 Sept. 20 Sept. 27 Oct. 4 Oct. 11 Oct. 25 Nov. 1 Nov. 8 Nov. 15 Nov. 22 Nov. 29 Jan. 2	Marshall Florida South Carolina N Auburn N Georgia N Alabama Duke (HC) Miami (Fla.) Mississippi State Vanderbilt Kentucky Clemson N SEC 6-2 (Tie 1st Ea 10-3 Opponent UNLV N	Knoxville Gainesville Knoxville Auburn Knoxville Tuscaloosa Knoxville Knoxville Knoxville Lexington Peach Bowl Atlanta st) - 15th AP  Site Knoxville Knoxville	ESPN2 CBS ESPN ESPN ESPN2 CBS PPV ABC JP PPV JP ESPN  TV ESPN CBS	12/ 12/1- 12/1- 12/1- 8/ V 7/ 13/8 22/-W, 19/- 18/6 9/- 9/ 7/ 6/  AP Rank UT/Opp 14/	W, 24-6 W, 34-24 W, 24-10 V, 23-20, DT L, 21-28 L, 14-41 51-43, SOT W, 23-6 W, 10-6 W, 59-21 W, 48-0 W, 20-7 L, 14-27 <b>365-239</b> Result W, 42-17 W, 30-28 W, 42-17
Sept. 6 Sept. 20 Sept. 27 Oct. 4 Oct. 11 Oct. 25 Nov. 1 Nov. 8 Nov. 15 Nov. 22 Nov. 29 Jan. 2 2004 —  Date Sept. 5 Sept. 18 Sept. 25 Oct. 2	Marshall Florida South Carolina N Auburn N Georgia N Alabama Duke (HC) Miami (Fla.) Mississippi State Vanderbilt Kentucky  Clemson N SEC 6-2 (Tie 1st Ea  10-3  Opponent UNLY N Florida N La. Tech N (HC) Auburn N	Knoxville Gainesville Knoxville Auburn Knoxville Tuscaloosa Knoxville Miami Knoxville Knoxville Lexington Peach Bowl Atlanta st) - 15th AP  Site Knoxville Knoxville Knoxville Knoxville Knoxville Knoxville Knoxville Knoxville	ESPN2 CBS ESPN ESPN ESPN2 CBS PPV ABC JP PPV JP ESPN  TV ESPN CBS PPV ESPN	12/ 12/1- 12/1- 12/1- 12/17 8/ V 7/ 13/8 22/-W, 19/ 18/6 9/- 9/ 7/ 6/  AP Rank UT/Opp 14/- 13/11 11/ 10/8	W, 24-6 W, 34-24 W, 24-10 W, 24-10 V, 23-20, OT L, 21-28 L, 14-41 51-43, SOT W, 23-6 W, 59-21 W, 48-0 W, 20-7 L, 14-27 <b>365-239</b> Result W, 42-17 W, 30-28 W, 42-17 L, 10-34
Sept. 6 Sept. 20 Sept. 27 Oct. 4 Oct. 11 Oct. 25 Nov. 1 Nov. 22 Nov. 29 Jan. 2 2004 — Date Sept. 5 Sept. 18 Sept. 25 Oct. 9	Marshall Florida South Carolina N Auburn N Georgia N Alabama Duke (HC) Miami (Fla.) Mississippi State Vanderbilt Kentucky  Clemson N SEC 6-2 (Tie 1st Ea  10-3  Opponent UNLY N Florida N La. Tech N (HC) Auburn N Georgia	Knoxville Gainesville Knoxville Auburn Knoxville Tuscaloosa Knoxville Miami Knoxville Lexington Peach Bowl Atlanta st) - 15th AP  Site Knoxville	ESPN2 CBS ESPN ESPN2 CBS PPV ABC JP PPV JP ESPN  TV ESPN CBS CBS PV ESPN CBS CBS	12/- 12/- 12/- 12/- 12/- 8/- 7/- 13/- 18/6 9/- 9/- 9/- 6/- AP Rank UT/Opp 14/- 13/11 11/- 10/8 17/3	W, 24-6 W, 34-24 W, 24-10 L, 21-28 L, 14-41 51-43,50T W, 23-6 W, 10-6 W, 59-21 W, 48-0 W, 20-7 S65-239 Result W, 42-17 W, 42-17 U, 10-28 W, 42-17 L, 10-28 W, 42-17 L, 10-34 W, 19-14
Sept. 6 Sept. 20 Sept. 27 Oct. 4 Oct. 11 Oct. 25 Nov. 1 Nov. 8 Nov. 15 Nov. 22 Nov. 29 Jan. 2 2004 —  Date Sept. 5 Sept. 5 Sept. 18 Sept. 25 Oct. 2 Oct. 9 Oct. 16	Marshall Florida South Carolina N Auburn N Georgia N Alabama Duke (HC) Miami (Fla.) Mississippi State Vanderbilt Kentucky Clemson N SEC 6-2 (Tie 1st Ea  10-3 Opponent UNLV N Florida N La. Tech N (HC) Auburn N Georgia Mississippi N	Knoxville Gainesville Knoxville Auburn Knoxville Tuscaloosa Knoxville Miami Knoxville Knoxville Lexington Peach Bowl Atlanta st) - 15th AP  Site Knoxville	ESPN2 CBS ESPN ESPNS ESPN2 CBS JP PPV JP ESPN  TV ESPN CBS ESPN CBS ESPN2	12/ 12/17 8/ 12/17 8/ 13/8 7/ 13/8 22/W, 19/ 18/6 9/- 9/ 7/ 6/  AP Rank UT/Opp 14/ 13/11 11/ 10/8 17/3 13/	W, 24-6 W, 34-24 W, 24-10 W, 23-20,0T L, 21-28 L, 14-41 51-43,50T W, 10-6 W, 59-21 W, 48-0 W, 20-7 L, 14-27 <b>365-239</b> Result W, 42-17 W, 30-28 W, 42-17 L, 10-34 W, 59-21 U, 42-17 W, 42-17
Sept. 6 Sept. 20 Sept. 27 Oct. 4 Oct. 11 Oct. 25 Nov. 1 Nov. 8 Nov. 22 Nov. 29 Jan. 2 2004 — Date Sept. 5 Sept. 18 Sept. 25 Oct. 2 Oct. 16 Oct. 23	Marshall Florida South Carolina N Auburn N Georgia N Alabama Duke (HC) Miami (Fla.) Mississippi State Vanderbilt Kentucky  Clemson N SEC 6-2 (Tie 1st Ea  10-3  Opponent UNLY N Florida N La. Tech N (HC) Auburn N Georgia	Knoxville Gainesville Knoxville Auburn Knoxville Tuscaloosa Knoxville Miami Knoxville Lexington Peach Bowl Atlanta st) - 15th AP  Site Knoxville	ESPN2 CBS ESPN ESPN2 CBS PPV ABC JP PPV JP ESPN  TV ESPN CBS CBS PV ESPN CBS CBS	12/- 12/- 12/- 12/- 12/- 8/- 7/- 13/- 18/6 9/- 9/- 9/- 6/- AP Rank UT/Opp 14/- 13/11 11/- 10/8 17/3	W, 24-6 W, 34-24 W, 24-10 V, 23-20, 0T L, 21-28 L, 14-41 51-43, 50T W, 23-6 W, 10-6 W, 59-21 W, 48-0 W, 20-7 L, 14-27 <b>365-239</b> Result W, 42-17 L, 10-34 W, 19-14 W, 21-17 V, 11-13
Sept. 6 Sept. 20 Sept. 27 Oct. 4 Oct. 11 Oct. 25 Nov. 1 Nov. 8 Nov. 15 Nov. 22 Nov. 29 Jan. 2 2004 —  Date Sept. 5 Sept. 18 Sept. 25 Oct. 2 Oct. 2 Oct. 20 Oct. 30	Marshall Florida South Carolina N Auburn N Georgia N Alabama Duke (HC) Miami (Fla.) Mississippi State Vanderbilt Kentucky  Clemson N SEC 6-2 (Tie 1st Ea  10-3  Opponent UNLV N La. Tech N (HC) Auburn N Georgia Mississippi N Alabama	Knoxville Gainesville Knoxville Auburn Knoxville Tuscaloosa Knoxville Miami Knoxville Knoxville Knoxville Lexington Peach Bowl Atlanta st) - 15th AP  Site Knoxville Athens Oxford Knoxville	ESPN2 CBS ESPN ESPN ESPN2 CBS PPV ABC JP PPV JP ESPN ESPN CBS PPV CBS ESPN CBS	12/ 12/17 8/ V 7/ 13/8 22/W, 19/ 18/6 9/- 9/ 7/ 6/  AP Rank UT/Opp 14/- 13/11 11/ 10/8 17/3 13/ 11/	W, 24-6 W, 34-24 W, 24-10 W, 24-10 W, 22-20, OT L, 21-28 L, 14-41 51-43, 50T W, 23-6 W, 59-21 W, 48-0 W, 20-7 L, 14-27 365-239  Result W, 42-17 W, 30-28 W, 42-17 L, 10-34 W, 19-14 W, 21-17 W, 17-13 W, 43-29
Sept. 6 Sept. 20 Sept. 27 Oct. 4 Oct. 11 Oct. 25 Nov. 1 Nov. 8 Nov. 22 Nov. 29 Jan. 2 2004 — Date Sept. 5 Sept. 18 Sept. 25 Oct. 2 Oct. 16 Oct. 23	Marshall Florida South Carolina N Auburn N Georgia N Alabama Duke (HC) Mississippi State Vanderbilt Kentucky  Clemson N SEC 6-2 (Tie 1st Ea  10-3  Opponent UNLY N Florida N La. Tech N (HC) Auburn N Georgia Mississippi N Alabama South Carolina	Knoxville Gainesville Knoxville Auburn Knoxville Tuscaloosa Knoxville Miami Knoxville Knoxville Lexington Peach Bowl Atlanta st) - 15th AP  Site Knoxville Columbia	ESPN2 CBS ESPN ESPN ESPN ESPN CBS PPV ABC JP JP ESPN ESPN ESPN CBS PPV ESPN CBS PPV ESPN CBS JP	12/ 12/1- 12/1- 12/1- 12/1- 12/17 8/ V 7/ 13/8 22/-W, 19/ 18/6 9/- 9/ 7/ 6/  AP Rank UT/Opp 14/ 13/11 11/ 10/8 17/3 13/ 11/ 11/	W, 24-6 W, 34-24 W, 24-10 V, 23-20, 0T L, 21-28 L, 14-41 51-43, 50T W, 23-6 W, 10-6 W, 59-21 W, 48-0 W, 20-7 L, 14-27 <b>365-239</b> Result W, 42-17 L, 10-34 W, 19-14 W, 21-17 V, 11-13

Knoxville

Atlanta

Dallas

SEC 7-1 (2nd/1st East) - 13th AP

**SEC Championship Game** 

Cotton Bowl

15/

15/3

Fox 15/22

W, 37-31

L, 28-38

W, 38-7

378-295

Nov. 27 Kentucky

Jan. 1

Auburn N

Texas A&M

2005 —	- 5-6				
				AP Rank	
Date	Opponent	Site	TV	UT/Opp	Result
Sept. 3	UAB	Knoxville	JP	3/	W, 17-10
Sept. 17	Florida N	Gainesville	CBS	5/6	L, 7-16
Sept. 26	LSU N	Baton Rouge	ESPN2	10/4W,	30-27, OT
Oct. 1	Mississippi	Knoxville	JP	10/	W, 27-10
Oct. 8	Georgia	Knoxville	CBS	8/5	L, 14-27
Oct. 22	Alabama	Tuscaloosa	CBS	17/5	L, 3-6
Oct. 29	South Carolina N	Knoxville	ESPN2	23/	L, 15-16
Nov. 5	Notre Dame	South Bend	NBC	/8	L, 21-41
Nov. 12	Memphis (HC)	Knoxville	PPV		W, 20-16
Nov. 19	Vanderbilt	Knoxville	JP		L, 24-28
Nov. 26	Kentucky	Lexington	JP		W, 27-8
	SEC 3-5 (Tie 4th E	ast)			205-205

2006 — 9-4						
				AP Rank		
Date	Opponent	Site	TV	UT/Opp	Result	
Sept. 2	California	Knoxville	ESPN	23/9	W, 35-18	
Sept. 9	Air Force	Knoxville	PPV	11/	W, 31-30	
Sept. 16	Florida N	Knoxville	CBS	13/7	L, 20-21	
Sept. 23	Marshall (HC)	Knoxville	PPV	15/	W, 33-7	
Sept. 30	Memphis	Memphis	ESPN	15/	W, 41-7	
Oct. 7	Georgia N	Athens	ESPN	13/10	W, 51-33	
Oct. 21	Alabama	Knoxville	CBS	7/	W, 16-13	
Oct. 28	South Carolina N	Columbia	ESPN	8/	W, 31-24	
Nov. 4	LSU	Knoxville	CBS	8/13	L, 24-28	
Nov. 11	Arkansas N	Fayetteville	ESPN2	13/11	L, 14-31	
Nov. 18	Vanderbilt	Nashville	LFN	22/	W, 39-10	
Nov. 25	Kentucky	Knoxville	LFN	19/	W, 17-12	
		Outback Bowl				
Jan. 1	Penn State	Tampa	ESPN	17/	L, 10-20	
	SEC 5-3 (2nd East	) - 25th AP			362-254	

2007 —	- 10-4				
				AP Rank	
Date	Opponent	Site	TV	UT/Opp	Result
Sept. 1	California N	Berkeley	ABC	15/12	L, 31-45
Sept. 8	Southern Miss N	Knoxville	PPV	23/	W, 39-19
Sept. 15	Florida	Gainesville	CBS	22/5	L, 20-59
Sept. 22	Arkansas State N	Knoxville	PPV	/	W, 48-27
Oct. 6	Georgia	Knoxville	CBS	/12	W, 35-14
Oct. 13	Miss. St.	Starkville	PPV	25/	W, 33-21
Oct. 20	Alabama	Tuscaloosa	LFN	20/	L, 17-41
Oct. 27	South Carolina N	Knoxville	ESPN	24/15W	, 27-24, (OT)
Nov. 3	Louisiana-Lafayette	Knoxville	PPV	24/	W, 59-7
Nov. 10	Arkansas	Knoxville	LFN	22/	W, 34-13
Nov. 17	Vanderbilt	Knoxville	PPV	19/	W, 25-24
Nov. 24	Kentucky	Lexington	CBS	19/W,	52-50,(4OT)
	SEC	Championship Ga	ame		
Dec. 1	LSU	Atlanta	CBS	14/5	L, 14-21
		Outback Bowl			
Jan. 1	Wisconsin	Tampa	ESPN	16/18	W, 21-17
	SEC 6-2 (1st East)	- 12th AP			455-382

2007

10.4

2008 —	- 5-7				
				AP Rank	
Date	Opponent	Site	TV	UT/Opp	Result
Sept. 1	UCLA N	Pasedena	ESPN	18/ L	, 24-27, OT
Sept. 13	UAB	Knoxville	Raycom	ı/	W, 35-3
Sept. 20	Florida	Knoxville	CBS	/4	L, 6-30
Sept.27	Auburn	Auburn	CBS	/15	L, 12-14
Oct. 4	Northern Illinois	Knoxville	PPV	/	W, 13-9
Oct. 11	Georgia	Athens	CBS	/10	L, 14-26
Oct. 18	Mississippi State N	Knoxville	PPV	/	W, 34-3
Oct. 25	Alabama N	Knoxville	ESPN	/2	L, 9-29
Nov. 1	South Carolina N	Columbia	ESPN2	/	L, 6-27
Nov. 8	Wyoming (HC)	Knoxville	PPV	/	L, 7-13



#### LANE KIFFIN (2009)

The son of NFL defensive guru Monte Kiffin and a former national championship offensive coordinator at Southern California, Lane Kiffin occupied the head coaching reins at UT in 2009. Coaching record: 7-6.

•	ሰሰ	•	-

				<b>AP Rank</b>	
Date	Opponent	Site	TV	UT/Opp	Result
Sept. 5	Western Kentucky	Knoxville	SEC	/	W, 63-7
Sept. 12	UCLA	Knoxville	ESPN	/	L, 15-19
Sept. 19	Florida	Gainesville	CBS	/1	L, 13-23
Sept. 26	Ohio	Knoxville	PPV	/	W, 34-23
Oct. 3	Auburn N	Knoxville	ESPN	/	L, 22-26
Oct. 10	Georgia	Knoxville	SEC	/	W, 45-19
Oct. 24	Alabama	Tuscaloosa	CBS	/1	L, 10-12
Oct. 31	South Carolina N	Knoxville	ESPN	/21	W, 31-13
Nov. 7	Memphis (HC) N	Knoxville	ESPNU	/	W, 56-28
Nov. 14	Mississippi	Oxford	CBS	/	L, 17-42
Nov. 21	Vanderbilt N	Knoxville	ESPNU	/	W, 31-16
Nov. 28	Kentucky N	Lexington	ESPNU	/ (OT)	W, 30-24
		Chick-fil-A Bowl			
Dec. 31	Virginia Tech N	Atlanta	ESPN	/12	L, 14-37
	SEC 4-4 (Tie 2nd E	ast)			381-289

N-Night game Championships (HC)—Homecoming OT—Overtime game TV—Televised game: Networks displayed are CBS, NBC, ABC,

ESPN, ESPN2, JP (Jefferson Pilot), Fox, LFN (Lincoln Financial Network)MIZ (Mizlou Network), RAY (Raycom Network), TBS (Turner Sports), GAI (Great American Independent Football Network), SPS (Sports South), SEC (SEC Network), PPV (PayPerView, Host Communications).

Footnote 1-The present day Duke University was known as Trinity College from 1859-1924. Tennessee had a game with Trinity College in 1893.

Footnote 2-The present day University of Kentucky was known as Kentucky A&M from 1878-1907 and Kentucky State from 1908-1916. UK should not be confused with Transylvania University which was known as Kentucky University from 1878-1909. Tennessee had games with Kentucky University in 1899 and 1901.

**Footnote 3**-The present day University of Tennessee at Chattanooga was known from 1889-1906 as Grant University and from 1907-1969 as the University of Chattanooga. Tennessee has games with Grant in 1899, 1900, 1904 and 1905 and played numerous games with Chattanooga between 1907-1966. Tennessee played Tennessee-Chattanooga in 1969.

Footnote 4-The present day Mississippi State University was known until 1932 as Mississippi A&M. Tennessee played Mississippi A&M several times before 1932 with the first game being played in 1907.

Footnote 5-The present day University of Memphis was known as Memphis State from 1912-1993.

# - Volmanac

**176** Neyland Stadium

**177** Vols in the Pros

**182** Bowl History

**184** National Polls

**186** Lettermen

**195** Starting Lineups

**198** All-Time Staff

**200** Administration & Athletic Staff

**206** Media Information

#### ■ Rocky Top

Felice and Boudleaux Bryant's "Rocky Top" — written in 10 minutes at the Gatlinburg Inn in 1967 — has captured the fancy of Vol fans everywhere and is a much-requested and much-played song at UT sporting events. First performed as part of a halftime country music show at the 1972 Tennessee-Alabama game, the song is now so beloved that long-time UT band director W.J. Julian said that not playing it would cause a mutiny among Vol fans.

#### ■ The Power T

The famed letter "T" debuted on Tennessee's helmets in 1964 as Doug Dickey assumed the coaching reins. Johnny Majors had the 'T' slightly redesigned when he was named head coach in 1977. Dickey also brought another Tennessee tradition to life when he started the Vols running through a giant "T' formed by the band.

#### ■ Pride of the Southland Band

UT's band was organized immediately after the Civil War. Since then, enrollment in the band program has grown to more than 400 students. Director of Bands, Dr. Gary Sousa, heads up a program that has maintained a long-standing reputation as one of the nation's finest musical organizations. The band first marched in a 6-0 victory over Sewanee in 1902. In 1969 "The Pride" formed and opened the "T" against Army in another Vol victory.



#### ■ Orange and White

The colors Orange and White were selected by Charles Moore, a member of the first football team in 1891, and later were approved by a vote of the student body. The colors were those of the common American daisy which grew in profusion on The Hill. Tennessee players did not appear in the now-famous Orange jerseys until the season opening game in 1922.

The Tennessee students voted to select a live coonhound mascot to represent the school in 1953. The late Rev. Bill Brooks entered his prize-winning Bluetick Coonhound, "Brooks' Blue Smokey," in the selection contest. At halftime of the Mississippi State game that season, the dogs were introduced over the loudspeaker and the student body cheered for their favorite, with "Blue Smokey" responding to the fans with a bark of his own to secure the victory. The Smokey lineage — nine dogs in all — has stayed under the care of either Rev. Brooks' or his wife's family ever since. Smokey is famous for leading the Vols out of the giant "T" prior to each home game. Smokey IX has been serving since the 2004 season.

Former Vol broadcaster George Mooney found a quicker way to get to Neyland Stadium in 1962 other than fighting the Knoxville traffic. Mooney navigated his little runabout down the Tennessee River to the stadium and spawned what would later become the "Vol Navy." Tennessee and Washington are the only institutions with football stadiums adjacent to bodies of water.

The unique design accompanied coach Doug Dickey's arrival in 1964 when the Vols played Boston College. The colorful and popular end zones were a part of Tennessee football until 1968 when the natural sod was dug out and artificial turf was put in its place. The tradition was reinstated with the new artificial turf in 1989 and has continued with the transformation to natural grass in 1994. The checkerboard end zones also now appear at Thompson-Boling Arena.



#### **Neyland Stadium**



#### **Neyland Stadium/Shields-Watkins Field**

The present day Neyland Stadium, Shields-Watkins Field had its beginning in 1919. Col. W.S. Shields, president of Knoxville's City National Bank and a UT trustee, provided the initial capital to prepare and equip an athletic field. Thus, when the field was completed in March 1921 it was called Shields-Watkins field, in honor of the donor and his wife. Alice Watkins-Shields.

The stadium, apart from the field it grew to enclose, came to bear its own distinguished name: Neyland Stadium. It was named for the man most responsible for the growth and development of Tennessee's proud football tradition. General Robert R. Neyland served as head coach from 1926 to 1952, with two interruptions for military service. After retiring from the coaching ranks, Neyland was athletic director until his death in 1962. He was the guiding force behind additions to the stadium's capacity, and is the one most responsible for the winning tradition that Volunteers fans have come to expect over the years.

#### **Largest Collegiate Football Stadiums**

1. Beaver Stadium	107,282
Penn State	
2. Michigan Stadium	106,201
Michigan	
3. Neyland Stadium	102,45
Tennessee	
4. Ohio Stadium	102,329
Ohio State	
5. Bryant-Denny Stadium	101,000
Alabama	
6. Darrell K. Royal Texas Memorial Stadium	100,119
Texas	
7. L.A. Memorial Coliseum	93,607
Southern California	
8. Sanford Stadium	92,746
Georgia	
9. Tiger Stadium	92,400
LSU	
10. Rose Bowl	92,340
UCLA	

#### **Neyland Stadium Additions**

Year	Addition	Seating Capacity
1921	West Stands (17 rows, 3,200 seats)	3,200
1926	East Stands (17 rows, 3,600 seats)	6,800
1930	West Stands (42 rows, 11,060 seats)	17,860
1934	Section X (1,500 seats)	19,360
1938	East Stands (44 rows, 12,030 seats)	31,390
1948	South Stands (horseshoe, 15,000 seats)	46,390
1962	West Upper Deck (Press Box, 5,137 seats)	51,527
1966	North Stands (End Zone, 5,595 seats)	57,122
1968	East Upper Deck (7,307 seats)	64,429
1972	South Upper Deck (6,221 seats)	70,650
1976	Southeast Upper Deck (9,600 seats)	79,250
1980	North Stands (bowl 16,944, net gain 10,499 seats)	89,749
1987	West Executive Suites (42 suites, 1,361 seats)	91,110
1990	Student Seating Adjustment (792 seats)	91,902
1996	North Upper Deck (10,642 seats)	102,544
1997	ADA Seating Adjustment (310 seats)	102,854
2000	East Executive Suites (78 suites, 1,250 seats)	104,079

#### ■ Neyland Stadium Master Plan Renovations

In November 2004, the Tennessee athletics department unveled its master plan for Neyland Stadium to serve as a longterm solution for the issues currently facing the home of the Vols and to prepare the stadium for the next 75 years. The master plan was created in a phased approach. Each phase is independent to ensure that funding is available for each phase before it begins. There are additional phases still to be completed.

2006 Phase I: East-Side Club (425 seats)

2008 Phase II: West-Side Club (425 seats)/Press Box

2010 Phase III: West Side Terrace (1,800 seats)/Gate 21 Plaza Stadium Capacity: 102,455

#### Notes to Know

■ Stadium Capacity: 102,455

■ Stadium Attendance Record: 109.061 Sept. 18, 2004/Tennessee 30, Florida 28

#### **Neyland Firsts**

■ First Game as Sheilds-Watkins Field: Sept. 24, 1921

Tennessee 27, Emory & Henry 0

■ Dedication Game as Neyland Stadium: Oct. 20, 1962

Alabama 27, Tennessee 7

■ First Game on Artificial Turf:

Sept. 14, 1968 Tennessee 17, Georgia 17

■ Final Game on Artificial Turf:

Tennessee 62, Vanderbilt 14

Nov. 27, 1993

■ First Night Game:

Sept. 16, 1972 Tennessee 28, Penn State 21

■ First Game on Restored Grass (Tifway 419, Bermuda Hybrid):

Sept. 17, 1994 Florida 31, Tennessee 0

#### All About Success

- Tennessee Success at Home: In 88 seasons, the Vols are 428-106-17 at home, a winning percentage of .792.
- Consecutive Home Wins: 30, beginning Dec. 8, 1928, with a 13-12 win against Florida and ending Oct. 21, 1933, with a 12-6 loss to Alabama.
- Consecutive Home Games Without a Loss: 55, beginning Oct. 3, 1925, with a

51-0 victory against Emory & Henry, and ending Oct. 21, 1933 with a 12-6 loss to Alabama.

- Consecutive Home Losses: 4, beginning Nov. 13, 1954, with a 14-0 loss to FLorida and ending Oct. 8, 1955, with a 13-0 win against Chattanooga; beginning Sept. 10, 1988, with a 31-26 loss to Duke and ending Nov. 5, 1988, with a 10-7 win against Boston College.
- Winning Seasons: Tennessee has had 78 winning seasons in 88 years at Shields-Watkins Field, including 36 undefeated years at home. The last team to go undefeated at home was the 2007 squad, which was 7-0 at Nevland Stadium.

## ▼ Vols In The Pros

The following is a list of former Tennessee athletes who have played actively at least one season with a professional football club. Names listed are only of players who were on the teams' official roster and does not necessarily include all years in which a player may have been on the practice squad. Information for this listing was compiled by the Sports Information Office with the aid of the official media guides of all teams and the Encyclopedia of Football. Additions and corrections are requested.

#### 2010 NFL Draft Picks/ Free Agent Signees

Berry, Eric (2009), DB: (Draft-1st Round), Kansas City Chiefs

Cox, Morgan (2009), LS: (Free Agent), Baltimore

Crompton, Jonathon (2009), QB: (Draft-5th Round), San Diego Chargers

Hardesty, Montario (2009), RB: (Draft-2nd Round), Cleveland Browns

McClendon, Jacques (2009), OG: (Draft-4th Round), Indianapolis Colts

McCoy, Rico (2009), LB: (Free Agent), Tampa Bay

Rogan, Dennis (2009), DB: (Free Agent), Tampa Bay Buccaneers

Scott, Chris (2009), OT: (Draft-5th Round), Pitts burgh Steelers

Williams, Dan (2009), DT: (Draft-1st Round), Arizona Cardinals

\*Allen, Jason (2005), Defensive Back: (2006 Draft - 1st Round), Miami Dolphins (NFL) 2006-Present.

Allen, Mikki (1999), Defensive Back: (2000 Free Agent), San Francisco 49ers (NFL) 2000; Amsterdam Admirals (EU) 2001.

Amsler, Greg (1990), Running Back: (1991 Draft - 8th Round), Phoenix Cardinals (NFL) 1991 (Injured Reserve).

Anderson, Bill (1957), Back: (1958 Draft - 3rd Round), Washington Redskins (NFL) 1958-63; Green Bay Packers (NFL) 1965-66.

\*Ainge, Erik (2007), Quarterback: (2008 Draft - 5th Round), New York Jets (NFL) 2008-Present

Athas, Pete (1969 Freshman), Defensive Back: (1970 Draft - 10th Round), Dallas Cowboys (NFL) 1970; New York Giants (NFL) 1971-75; Cleveland Browns (NFL) 1975; Minnesota Vikings (NFL) 1975; New Orleans Saints (NFL) 1976.

Atkins, Doug (1952), Defensive Tackle: (1953 Draft - 1st Round), Cleveland Browns (NFL) 1953-54; Chicago Bears (NFL) 1955-66; New Orleans Saints (NFL) 1967-69.

\*Ayers, Robert (2008), Defensive End: (2009 Draft - 1st Round), Denver Broncos (NFL) 2009-Present

Austin, Raymond (1996) Defensive Back: (1997 Draft - 5th Round), New York Jets (NFL) 1997; Chigago Bears 1998-2000.

Bailey, Howard (1934), Tackle: Philadelphia Eagles (NFL) 1935.

Baker, Rashad (2003), Defensive Back (2004 Free Agent), Buffalo Bills (NFL) 2004-05; New England Patriots (NFL) 2006-07; Oakland Raiders (NFL) 2008; Philadelphia Eagles (NFL) 2009.



■ Robert Ayers
Denver Broncos



■ Kevin Burnett
San Diego Chargers



**■** Chad Clifton

Green Bay Packers

Barbish, Bill (1953), Back: (1954 Draft - 8th Round - Cleveland), Toronto Argonauts (CFL) 1954.

Bartholomew, Sam (1939), Back: (1940 Draft - 11th Round - Washington), Philadelphia Eagles (NFL) 1941.

Bates, Bill (1982), Defensive Back: (1983 Free Agent), Dallas Cowboys (NFL) 1983-97.

Battle, Julian (2002), Defensive Back: (2003 Draft - 3rd Round), Kansas City (NFL) 2003-05; Washington Redskins (NFL) 2006; Calgary Stampeders (CFL) 2007-08.

Beard, Ed (1961), Linebacker: (1964 Draft - 14th Round), San Francisco 49ers (NFL) 1965-73.

\*Bolden, Demonte' (2008), Defensive Tackle: (2009 Free Agent) Hamilton Tiger-Cats (CFL) 2009-Present Bonham, Shane (1993), Defensive Tackle: (1994 Draft - 3rd Round) Detroit Lions (NFL) 1994-97; San Francisco 49ers (NFL) 1998; Indianapolis Colts (NFL)

Boynton, John (1967), Tackle: (1968 Draft - 7th Round), Miami Dolphins (AFL) 1969.



■ Shaun Ellis

New York Jets

Brandau, Art (1942), Center: (1945 Draft - 8th Round), Pittsburgh Steelers (NFL) 1945-46.

Brown, Chris (2007), Tight End: (2008 Free Agent), Jacksonville Jaguars (NFL) 2007 (Practice Squad); Miami Dolphins (NFL) 2008-09.

Brown, Eddie (1973), Defensive Back: (1974 Draft - 8th Round), Cleveland Browns (NFL) 1974-75; Washington Redskins (NFL) 1975-77; Los Angeles Rams (NFL) 1978-79; Chicago Blitz (USFL) 1983; Arizona Wranglers (USFL) 1984.

Brown, Jonathan (1997), Defensive End: (1998 Draft - 3rd Round) Green Bay Packers (NFL) 1998; Denver Broncos (NFL) 1999; Berlin Thunder (EU) 2000; St. Louis Rams (NFL) 2001-02; Amsterdam Admirals (EU) 2003; Toronto Argonauts (CFL), 2004-Present.

Bruhin, John (1987), Offensive Guard: (1988 Draft - 4th Round), Tampa Bay Bucaneers (NFL) 1988-1991.

Brown, Tony (2004), Wide Reciever: (2005 Free Agent), Seattle Seahawks (NFL) 2005.

Bryson, Shawn (1998), Running Back: (1999 Draft - 3rd Round), Buffalo Bills (NFL) 1999-2002; Detroit Lions (NFL) 2003-06. Burnett, Kevin,(2004), Linebacker: (2005 Draft - 2nd Round), Dallas Cowboys (NFL) 2005-08; San Diego Chargers (NFL) 2009-Present.

Burton, Shane (1995), Defensive Tackle: (1996 Draft - 5th Round), Miami Dolphins (NFL) 1996-98; Chicago Bears (NFL) 1999; New York Jets 2000-01; Carolina Panthers (NFL) 2002-03.

Butler, Johnny (1941), Back: (1942 Draft - 5th Round -Pittsburgh), Philadelphia Eagles (NFL) 1943, 1945; Pittsburgh Steelers (NFL) 1943-44; Brooklyn Tigers (NFL) 1944; Boston Yanks (NFL) 1944-45; Chicago Cardinals (NFL) 1944.

Cafego, George (1939), Back: (1940 Draft - 1st Round - Chicago Cardinals), Brooklyn Dodgers (NFL) 1940, 1943; Washington Redskins (NFL) 1943; Boston Yanks (NFL) 1944.

Canale, Whit (1964), Defensive End: (1965 Draft - 17th Round - Pittsburgh), Miami Dolphins (AFL) 1966; Boston Patriots (AFL) 1968.

Carter, Dale (1991), Defensive Back: (1992 Draft - 1st Round), Kansas City Chiefs (NFL) 1992-98; Denver Broncos 1999-2000; Minnesota Vikings (NFL) 2001; New Orleans Saints (NFL) 2002-03; Baltimore Ravens (NFL) 2004-05.

Chadwick, Walter (1967), Running Back: (1968 Draft - 6th Round - Green Bay), Winnipeg Blue Bombers (CFL) 1968.

Cifers, Bobby (1942), Quarterback: (1944 Draft - 2nd Round), Detroit Lions (NFL) 1944-46; Pittsburgh Steelers (NFL) 1947-48; Green Bay Packers (NFL) 1949.

Cifers, Ed (1940), End: (1941 Draft - 6th Round), Washington Redskins (NFL) 1941-42, 1946; Chicago Bears (NFL) 1947-48.

Clabo, Neil (1974), Punter: (1975 Draft - 10th Round), Minnesota Vikings (NFL) 1975-77.

Clausen, Casey (2003), Quarterback: (2004 Free Agent), Amsterdam Admirals (EU) 2005

Clay, Boyd (1939), Tackle: (1940 Draft - 11th Round), Cleveland Rams (NFL) 1940-42, 1944.

\*Clifton, Chad (1999), Offensive Tackle: (2000 Draft -2nd Round), Green Bay Packers (NFL) 2000-Present.

Clinkscales, Joey (1986), Wide Receiver: (1987 Draft - 9th Round), Pittsburgh Steelers (NFL) 1987-88; Tampa Bay Buccaneers (NFL) 1988.

Cofer, Mike L. (1982), Defensive End: (1983 Draft - 3rd Round), Detroit Lions (NFL) 1983-1992.

Cobb, Reggie (1989), Running Back: (1990 Draft - 2nd Round), Tampa Bay Buccaneers (NFL) 1990-93, Green Bay Packers (NFL) 1994; Jacksonville Jaguars (NFL) 1995; New York Jets (NFL) 1996-97.

Coleman, Cosey (1999), Offensive Guard: (2000 Draft - 2nd Round), Tampa Bay Buccaneers (NFL) 2000-04; Cleveland Browns (NFL) 2005-06.

Coleman, Reggie (2001), Offensive Tackle: (2002 Draft - 6th Round) Washington Redskins (NFL) 2002

\*Colquitt, Britton (2008), Punter: (2009 Free Agent) Denver Broncos (NFL) 2009-Present.



- Colquitt, Craig (1977), Punter: (1978 Draft 3rd Round), Pittsburgh Steelers (NFL) 1978-1984.
- \*Colquitt, Dustin (2004), Punter: (2005 Draft 3rd Round), Kansas City Chiefs (NFL) 2005-Present.

Colquitt, Jimmy (1984), Punter: (1985 Free Agent), Seattle Seahawks (NFL) 1985.

- Cooper, Richard (1987), Defensive Lineman: (1989) Free Agent), New Orleans Saints (NFL) 1989-95; Philadelphia Eagles (NFL) 1996-98.
- \*Copeland, Jeremaine (1998), Wide Receiver: (2000 Free Agent), Barcelona Dragons (EU) 2000; Montreal Alouettes (CFL) 2001-04; Calgary Stampede (CFL) 2005-09; Toronto Argonauts (CFL) 2010.
- \*Cottam, Brad (2007), Tight End: (2008 NFL Draft-3rd Round), Kansas City Chiefs (NFL) 2008-Pres.
- Crawford, Denver (1947), Tackle: (1947 Draft 13th Round - Green Bay), New York Yankees (AAC) 1948. Crosby, Phillip (1999), Fullback: (2000 Free Agent), Buffalo Bills (NFL) 2000-03.
- Daffer, Ted (1951), End: (1952 Draft 21st Round), Chicago Bears (NFL) 1954.
- Dafney, Bernard (1991), Offensive Tackle: (1992 Draft - 9th Round), Houston Oilers (NFL) 1992; Minnesota Vikings (NFL) 1993-95; Arizona Cardinals (NFL) 1995; Pittsburgh Steelers (NFL) 1996-97; Carolina Panthers (NFL) 1998.
- Daniels, Terry (1981), Defensive Back: (1981 Draft -10th Round - Washington), New Jersey Generals (USFL) 1983-85.
- Danychuk, Bill (1964), Guard: Hamilton Tigercats (CFL) 1965-76.
- Davis, Antone (1990), Offensive Tackle: (1991 Draft -1st Round - Green Bay), Philadelphia Eagles (NFL) 1991-95; Atlanta Falcons (NFL) 1996-97
- Davis, Harlan (1990), Defensive Back: (1991 Draft 5th Round), Seattle Seahawks (NFL) 1991.
- Davis, Ron (1994) Defensive Back: (1995 Draft 2nd Round), Atlanta Falcons (NFL) 1995; Green Bay Packers (NFL) 1997-Present.
- DeLong, Keith (1988), Linebacker: (1989 Draft 1st Round), San Francisco 49ers (NFL) 1989-1993.
- DeLong, Steve (1964), Defensive End: (1965 Draft 1st Round - Chicago (NFL)/San Diego (AFL)), San Diego Chargers (AFL) 1965-69 (NFL) 1970-71; Chicago Bears (NFL) 1972.
- DeLucca, Jerry (1955), Guard: Toronto Argonauts (CFL) 1958; Philadelphia Eagles (NFL) 1959; Boston Patriots (AFL) 1960-61, 63-64; Buffalo Bills (AFL) 1962-63.
- Denney, Austin (1966), End: (1967 Draft 11th Round - Dallas (NFL)/2nd Round New York Jets (AFL)), Chicago Bears (NFL) 1967-69; Buffalo Bills (NFL) 1970-71.
- Dickerson, Mondre (2003), Defensive Line: (2003 Free Agent), Tampa Bay Storm (AFL) 2006; Grand Rapids Rampage (AFL) 2007; Columbus Destroyers (AFL) 2008.
- Dobelstein, Bob (1945), Guard: (1945 Draft 2nd Round - Chicago Cardinals), New York Giants (NFL) 1946-48: Los Angeles Dons (AAC) 1949.
- Douglas, Cody (2005), Offensive Guard (2006 Free Agent) Houston Texans (NFL) 2006; Cologne Centurions (EU) 2007.
- Douglas, David (1985), Offensive Tackle: (1986 Draft -8th Round), Cincinnati Bengals (NFL) 1986-88; New England Patriots (NFL) 1989-90.

#### **UT's 43 NFL First-Round Draft Choices**

Draft Name

Draft	Name	Picked	Team
1940	George Cafego, TB	1st	Chicago Cardinals
1952	Bert Rechichar, DB	10th	Cleveland Browns
1953	Doug Atkins, DT	11th	Cleveland Browns
1964	Dick Evey, DT	14th	Chicago Bears
1965	Steve DeLong, G	6th	San Diego Chargers
1968	Bob Johnson, C	2nd	Cincinnati Bengals
1970	Jack Reynolds, LB	22nd	Los Angeles Rams
1977	Stanley Morgan, WR	25th	New England Patriots
1979	Robert Shaw, C	27th	Dallas Cowboys
1980	Roland James, DB	14th	New England Patriots
1982	Anthony Hancock, WR	11th	Kansas City Chiefs
1983	Willie Gault, WR	18th	Chicago Bears
1984	Reggie White, DT	4th	Philadelphia Eagles
	Clyde Duncan, WR	17th	St. Louis Cardinals
1985	Alvin Toles, LB	24th	New Orleans Saints
1986	Tim McGee, WR	21st	Cincinnati Bengals
1988	Terry McDaniel, DB	9th	Los Angeles Raiders
	Anthony Miller, WR	15th	San Diego Chargers
1989	Keith DeLong, LB	28th	San Francisco 49ers
1991	Charles McRae, OT	7th	Tampa Bay Buccaneers
	Antone Davis, OT	8th	Philadelphia Eagles
	Alvin Harper, WR	12th	Dallas Cowboys

Diait	Name	rickeu	ream		
1992	Dale Carter, DB	20th	Kansas City Chiefs		
	Chris Mims, DE	23rd	San Diego Chargers		
1993	Todd Kelly, DE	27th	San Francisco 49ers		
1994	Heath Shuler, QB	3rd	Washington Redskins		
1995	James Stewart, TB	19th	Jacksonville Jaguars		
1998	Peyton Manning, QB	1st	Indianapolis Colts		
	Terry Fair, DB	20th	Detroit Lions		
	Marcus Nash, WR	30th	Denver Broncos		
1999	Al Wilson, LB	31st	Denver Broncos		
2000	Jamal Lewis, TB	5th	Baltimore Ravens		
	Shaun Ellis, DE	12th	New York Jets		
2002	John Henderson, DT	9th	Jacksonville Jaguars		
	Donte' Stallworth, WR	13th	New Orleans Saints		
	Albert Haynesworth, DT	15th	Tennessee Titans		
2006	Jason Allen, DB	16th	Miami Dolphins		
2007	Justin Harrell, DT	16th	Green Bay Packers		
	Robert Meachem, WR	27th	New Orleans Saints		
2008	Jerod Mayo, LB	10th	New England Patriots		
2009	Robert Ayers, DE	18th	Denver Broncos		
2010	Eric Berry, DB	5th	Kansas City Chiefs		
	Dan Williams, DT	26th	Arizona Cardinals		
Bold Indicates No. 1 Overall Pick					

Picked Team



■ George Cafego

Chicago Cardinals (1940 #1 Overall Draft Pick)

Duff, Bill (1998), Defensive Tackle: (1999 Free Agent), Cleveland Browns (NFL) 1999; Berlin Thunder (EU) 2000-01. Duncan, Alan (1980), Place Kicker: (1981 Draft - 7th Round), Philadelphia Eagles (NFL); Memphis Showboats (USFL) 1984-85.

Duncan, Clyde (1983), Wide Receiver: (1984 Draft - 1st Round), St. Louis Cardinals (NFL) 1984-85.

\*Ellis, Shaun (1999), Defensive End: (2000 Draft - 1st Round), New York Jets (NFL) 2000-Present.

Emanuel, Frank (1965), Linebacker: (1966 Draft - 4th Round - Philadelphia (NFL)/3rd Round - Miami (AFL), Miami Dolphins (AFL) 1966-69; New Orleans Saints (NFL) 1970.



■ Pevton Manning

Indianapolis Colts (1998 #1 Overall Draft Pick)

Evev, Dick (1963), Tackle: (1964 Draft - 1st Round -Chicago (NFL)/2nd Round Buffalo (AFL)), Chicago Bears (NFL) 1964-69; Los Angeles Rams (NFL) 1970; Detroit Lions (NFL) 1971.

Fair, Terry (1997) Defensive Back: (1998 Draft - 1st Round) Detroit Lions (NFL) 1998-2001; Carolina Panthers (NFL) 2002; Pittsburgh Steelers (NFL) 2003-04; St. Louis Rams (NFL) 2005.

Feathers, Beattie (1933), Halfback: Chicago Bears (NFL) 1934-37; Brooklyn Dodgers (NFL) 1938-39; Green Bay Packers (NFL) 1940.

Fields, Earnest (1991), Linebacker: (1994 Free Agent) Baltimore CFL Club (CFL) 1994

Fleming, Cory (1993), Wide Receiver: (1994 Draft - 3rd Round) San Francisco 49ers (NFL); Dallas Cowboys (NFL) 1994-95; Oakland Raiders (NFL) 2000.

- Fleming, Troy (2003), Running Back: (2004 Draft 6th Round) Tennessee Titans (NFL) 2004-06.
- Flowers, Richmond (1968), Safety: (1969 Draft 2nd Round), Dallas Cowboys (NFL) 1969-71; New York Giants (NFL) 1971-73; Shreveport Steamers (WFL) 1974-75.
- \*Foster, Arian (2008), Running Back: (2009 Free Agent), Houston Texans (NFL) 2009-Present.
- \*Foster, Ramon (2008), Defensive Tackle: (2009 Free Agent), Pittsburgh Steelers (NFL) 2009-Present.
- Francis, Jeff (1988), Quarterback: (1989 Draft 6th Round), Los Angeles Raiders (NFL) 1989; Cleveland Browns (NFL) 1990-1991.
- \*Franklin, Aubrayo (2002), Defensive Tackle: (2003) Draft - 5th Round), Baltimore Ravens (NFL) 2003-06: Frankfurt Galaxy (EU) 2004: San Francisco 49ers (NFL) 2007-09.
- Frost, Ken (1960), Tackle: Dallas Cowboys (NFL) 1961-62. Fulton, Charlie (1967), Back: (1968 Draft - 16th Round -Boston), Edmonton Eskimos (CFL) 1968-69.
- Gaffney, Jim (1942), Back: (1944 Draft 13th Round), Washington Redskins (NFL) 1945-46.
- Gaines, Corey (1997), Defensive Back: (2001 Free Agent), Frankfurt Galaxy (EU) 2001.
- Gaines, Greg (1980), Defensive Back: (1980 Free Agent), Seattle Seahawks (NFL) 1981-1988.
- Gaines, Teddy (2001), Defensive Back: (2002 Draft 7th Rd San Francisco), Rhein Fire (EU) 2003; Montreal Alouettes (CFL) 2004.
- \*Gaither, Omar (2005), Linebacker: (2006 Draft 5th Round), Philadelphia Eagles (NFL) 2006-Present.
- Galbreath, Harry (1987), Offensive Guard: (1988 Draft - 8th Round), Miami Dolphins (NFL) 1988-92; Green Bay Packers (NFL) 1993-95; New York Jets (NFL)
- Galyon, Scott (1995), Linebacker: (1996 Draft 6th Round), New York Giants (NFL) 1996-99; Miami Dolphins (NFL) 2000-2002.
- Garner, Charlie (1993), Running Back: (1994 Draft 2nd Round) Philadelphia Eagles (NFL) 1994-98; San Francisco 49ers (NFL) 1999-2000; Oakland Raiders (NFL) 2001-03; Tampa Bay Buccaneers (NFL) 2004-2005.
- Gault, Willie (1982), Wide Receiver: (1983 Draft 1st Round), Chicago Bears (NFL) 1983-87; Los Angeles Raiders (NFL) 1988-93.
- Glass, Glenn (1961), Back: (1962 Draft 2nd Round -Buffalo (AFL)/17th Round - Chicago (NFL)), Pittsburgh Steelers (NFL) 1962-63; Philadelphia Eagles (NFL) 1964-65; Atlanta Falcons (NFL) 1966; Denver Broncos (AFL) 1966.
- Goodrich, Dwayne (1999), Defensive Back: (2000 Draft - 2nd Round), Dallas Cowboys (NFL) 2001-02.
- Gordon, Bobby (1957), Back: (1958 Draft 6th Round), Chicago Cardinals (NFL) 1958; Houston Oliers (AFL) 1960
- Gordy, John (1956), Tackle: (1957 Draft 2nd Round), Detroit Lions (NFL) 1957, 1959-67.
- Graddy, Sam (1986), Wide Receiver: (1987 Free Agent), Denver Broncos (NFL) 1987-88; Los Angeles Raiders (NFL) 1989-92.
- Graham, Conrad (1972), Defensive Back: (1973 Draft -8th Round), Chicago Bears (NFL) 1973.

# Vols In The Pros

- Graham, Jay (1996), Running Back: (1997 Draft 3rd Round), Baltimore Ravens (NFL) 1997-99; Seattle Seahawks (NFL) 2001; Montreal Alouettes (CFL) 2003.
- \*Grant, Deon (1999), Defensive Back: (2000 Draft 2nd Round), Carolina Panthers (NFL) 2000-03; Jacksonville Jaguars (NFL) 2004-06; Seattle Seahawks (NFL) 2007-09: New York Giants (NFL) 2010.
- Graves, Ray (1941), Center: (1942 Draft 7th Round), Philadelphia Eagles (NFL) 1942-43, 1946; Pittsburgh Steelers (NFL) 1943.
- \*Greer, Jabari (2003), Defensive Back: (2004 Free Agent), Buffalo Bills (NFL) 2004-08; New Orleans Saints (NFL) 2009-Present.
- Hall, Jason (2005), Defensive End: (2006 Free Agent), Cologne Centurions (EU) 2007.
- Hall, Jeff (1998), Placekicker: (2000 Free Agent), St. Louis Rams (NFL) 2000.
- Hamilton, Mercedes (1998), Offensive Guard: (1999) Free Agent), Berlin Thunder (EU) 1999.
- Hancock, Anthony (1981), Wide Receiver: (1982 Draft - 1st Round), Kansas City Chiefs (NFL) 1982-86; Buffalo Bills (NFL) 1988 (Injured Reserve).
- Hand, Omari (2002), Defensive End: (2003 Free Agent), San Diego Chargers (NFL) 2003-05; Amsterdam Admirals (EU) 2005.
- Hannon, Chris (2005), Wide Receiver (2006 Free Agent), Kansas City Chiefs (NFL) 2006; Detroit Lions (NFL) 2007-08; Miami Dolphins (NFL) 2008; San Fransisco 49ers (NFL) 2008.
- \*Haralson, Parys (2005), Defensive End (2006 Draft - 5th Round), San Francisco 49ers (NFL) 2006-Present.
- \*Harrell, Justin (2006), Defensive Tackle: (2007 Draft-1st Round), Green Bay Packers (NFL) 2007-Present.
- Hardy, Darryl (1991), Linebacker: (1992 Draft 10th Round), Atlanta Falcons (NFL) 1992-93 (Practice Squad); Arizona Cardinals (NFL) 1994 (Practice Squad); Dallas Cowboys (NFL) 1995-96; Seattle Seahawks (NFL) 1997-98.
- Harper, Alvin (1990), Wide Receiver: (1991 Draft 1st Round), Dallas Cowboys (NFL) 1991-94; Tampa Bay Buccaneers (NFL) 1995-96; Washington Redskins (NFL) 1997; New Orleans Saints (NFL) 1997.
- Hayden, Aaron (1994), Running Back: (1995 Draft 4th Round), San Diego Chargers (NFL) 1995-96; Green Bay Packers (NFL) 1997-98; Philadelphia Eagles (NFL) 1999-2000.
- \*Haynesworth, Albert (2001), Defensive Tackle: (2002 Draft - 1st Round), Tennessee Titans (NFL) 2002-08; Washington Redskins (NFL) 2009-Present.
- Hayworth, Tracy (1989), Defensive End: (1990 Draft - 7th Round), Detroit Lions (NFL) 1990-95; Atlanta Falcons (NFL) 1996.
- \*Hefney, Jonathan (2007), Safety: (2009 Free Agent) Winnipeg Blue Bombers (CFL) 2009; Detroit Lions (NFL) 2010.
- \*Henderson, John (2001), Defensive Tackle: (2002 Draft - 1st Round), Jacksonville Jaquars (NFL) 2002-09; Oakland Raiders (NFL) 2010.
- Henry, Travis (2000), Tailback: (2001 Draft 2nd Round) Buffalo Bills (NFL) 2001-04; Tennessee Titans (NFL) 2005-06; Denver Broncos (NFL) 2007-08.

- \*Herrera, Anthony (2003), Offensive Line: (2004 Free Agent) Minnesota Vikings (NFL) 2004-Present.
- Hickman, Herman (1931), Guard: Brooklyn Dodgers (NFL) 1932-34.
- Hill, Jim (1950), Back: (1951 Draft 15th Round), Detroit Lions (NFL) 1951-52; Pittsburgh Steelers (NFL)
- Hillman, Bill (1946), Back: (1947 Draft 25th Round), Detroit Lions (NFL) 1947.
- Hobby, Marion (1989), Defensive End: (1990 Draft 3rd Round - Minnesota), New England Patroits (NFL) 1990-1993
- Holloway, Condredge (1974), Quarterback: (1975 Draft - 12th Round - New England), Ottawa Rough Riders (CFL) 1975-1980; Toronto Argonauts (CFL) 1981-1986; British Columbia Lions (CFL) 1987.
- Houston, Cedric, (2004), Running Backs: (2005 Draft -6th Round), New York Jets (NFL) 2005-06.
- Howard, Joey (1987), Offensive Tackle: (1988 Draft -9th Round), San Diego Chargers (NFL) 1988-1990.
- Howard, William (1987), Running Back: (1988 Draft 5th Round), Tampa Bay Buccaneers (NFL) 1988-89.
- Hubbell, Franklin (Bud) (1946), End-Tackle: (1947 Draft - 9th Round - Miami (AAFC)), Los Angeles Rams (NFL) 1947-49.
- Huffman, Dick (1946), Tackle: (1945 Draft 7th Round - Cleveland), Los Angeles Rams (NFL) 1947-50; Winnipeg Blue Bombers (CFL) 1951-55; Calgary Stampeders (CFL) 1956-57.
- Hunt, George (1971), Kicker: (1972 Draft 5th Round), Cleveland Browns (NFL) 1972 Taxi Squad; Baltimore Colts (NFL) 1973; New York Giants (NFL) 1975.
- Hust, Al (1942) End: (1943 Draft 3rd Round), Chicago Cardinals (NFL) 1946.
- Hutton, Tom (1994), Punter: (1995 Free Agent) Philadelphia Eagles (NFL) 1995-98; Miami Dolphins (NFL) 1999.
- Ingram, Brian (1981), Defensive End: (1982 Draft 4th Round), New England Patriots (NFL) 1982-86; San Diego Chargers 1987.
- Irwin, Tim (1980), Offensive Tackle: (1981 Draft 3rd Round), Minnesota Vikings (NFL) 1981-1993; Tampa Bay Buccaneers (NFL) 1994; Miami Dolphins (NFL) 1994.
- Jackson, Bernard (2001) Defensive End: (2002 Free Agent), Washington Redskins (NFL) 2002.
- James, Roland (1979), Defensive Back: (1980 Draft 1st Round), New England Patriots (NFL) 1980-90..
- Jeffers, Lemont Holt (1981), Linebacker: (1981 Draft - 6th Round - Washington), Memphis Showboats (USFL) 1984-85; New Jersey Generals (USFL) 1985; Montreal Alouettes (CFL) 1985-86; Calgary Stampeders (CFL) 1987-1990.
- Jenkins, DeRon (1995), Defensive Back: (1996 Draft -2nd Round), Baltimore Ravens (NFL) 1996-99; San Diego Chargers (NFL) 2000; Tennessee Titans (NFL) 2001; Carolina Panthers (NFL) 2002.
- Johnson, Bob (1967), Center: (1968 Draft 1st Round), Cincinnati Bengals (AFL) 1968-69 (NFL) 1970-78.
- Johnson, Carl (1972), Defensive End: (1973 Draft 10th Round), Dallas Cowboys (NFL) 1973 (Taxi Squad).

- Johnson, Steve (1998), Defensive Back: (1999 Draft -6th Round - Seattle), Green Bay Packers (NFL) 1999-2000; Amsterdam Admirals (EU) 2000.
- Johnson, Tom (1972), Center: Jacksonville Sharks (WFL) 1974; San Antonio Wings (WFL) 1975.
- Jones, Dale (1986), Linebacker: (1987 Draft 10th Round), Dallas Cowboys (NFL) 1987.
- Jones, Johnnie (1984), Running Back: (1985 Draft 5th Round - Seattle), Hamilton Tiger-Cats (CFL) 1987-
- \*Jones, Mark (2003), Wide Receiver: (2004 Draft 7th Round), New York Giants (NFL) 2004; Tampa Bay Buccanears (NFL) 2005-07, Carolina Panthers (NFL) 2008: Tennessee Titans (NFL) 2009.
- Kell, Chip (1970), Guard: (1971 Draft 17th Round San Diego), Edmonton Eskimos (CFL) 1971-72.
- Kelly, Andy (1991), Quarterback: (1992 Free Agent -Green Bay Packers): Rhein Fire (WLAF) 1995-96.
- Kelly, Todd (1992), Defensive End (1993 Draft 1st Round), San Francisco 49ers (NFL) 1993-95; Cincinnati Bengals (NFL) 1995-96; Atlanta Falcons
- Kent, Joey (1996), Wide Receiver: (1997 Draft 2nd Round), Tennessee Oilers (NFL) 1997-98; Tennessee Titans (NFL) 1999-2000; Minnesota Vikings (NFL) 2000-01.
- Killian, Gene (1973), Guard: (1974 Draft 16th Round), Dallas Cowboys (NFL) 1974.
- Kiner, Steve (1969), Linebacker: (1970 Draft 3rd Round), Dallas Cowbovs (NFL) 1970; New England Patriots (NFL) 1971, 1973; Washington Redskins (NFL) 1972-73 (Taxi Squad); Houston Oilers (NFL) 1973-78.
- Knight, Steve (1982), Offensive Guard: (1983 Free Agent) Indianapolis Colts (NFL) 1987-88.
- Kremser, Karl (1968), Kicker: (1969 Draft 5th Round), Miami Dolphins (AFL) 1969 (NFL) 1970; Green Bay Packers (NFL) 1971-72 (Taxi Squad); Baltimore Colts (NFL) 1973 (Taxi Squad).
- Lane, Eric (1996), Running Back: (1997 Free Agent), New York Giants (NFL) 1997-98; Atlanta Falcons (NFL) 1999.
- Lauricella, Hank (1951), Back: (1952 Draft 17th Round - Detroit), Dallas Texans (NFL) 1952.
- Layman, Jason (1995), Offensive Guard: (1996 Draft -2nd Round), Houston Oilers (NFL) 1996; Tennessee Oilers (NFL) 1997-98; Tennessee Titans 1999-2002.
- Leachman, Lamar (1955), Center: (1955 Draft 30th Round - Cleveland), Calgary Stampeders (CFL) 1956.
- Leak, C.J. (2005) Tight End (2006 Free Agent) Buffalo Bills, (2006 Practice Squad).
- Letner, Cotton (1960), Linebacker: Buffalo Bills (AFL)
- \*Lewis, Jamal (1999), Running Back: (2000 Draft 1st Round), Baltimore Ravens (NFL) 2000-06; Cleveland Browns (NFL) 2007-09.
- Lincoln, Jeremy (1991), Defensive Back: (1992 Draft -3rd Round), Chicago Bears (NFL) 1992-95; St. Louis Rams (NFL) 1996: Seattle Seahawks (NFL) 1997: New York Giants (NFL) 1998-99; Detroit Lions (NFL)

- Lipscomb, Paul (1942), Tackle: Green Bay Packers (NFL) 1945-49; Washington Redskins (NFL) 1950-54; Chicago Bears (NFL) 1954.
- \*Little, Leonard (1997), Defensive End: (1998 Draft -3rd Round), St. Louis Rams (NFL) 1998-2009.
- Lloyd, DeAngelo (2000), Defensive End: (2000 Free Agent), Frankfort Galaxy (EU) 2001; Berlin Thunder
- Long, R.A. (1946), Back: Boston Yanks (NFL) 1947.
- Lott, Andre (2001), Defensive Back: (2002 Draft 5th Round), Washington Redskins (NFL) 2002-05; Pittsburgh Steelers (NFL) 2006.
- Lucci, Mike (1961), Linebacker: (1961 Draft 5th Round - Cleveland (NFL)/20th Round - Los Angeles Chargers (AFL)), Cleveland Browns (NFL) 1962-64; Detroit Lions (NFL) 1965-73.
- Mahelona, Jesse (2005), Defensive Tackle: (2006 Draft - 5th Round), Tennessee Titans (NFL) 2006.
- Majors, Bill (1960), Back: (1961 Draft 12th Round -Philadelphia (NFL)/9th Round - Buffalo (AFL)), Buffalo Bills (AFL) 1961.
- Majors, Bob (1971), Defensive Back: (1972 Draft 3rd Round - Philadelphia), Cleveland Browns (NFL) 1972-73; Memphis Southmen (WFL) 1974.
- \*Manning, Peyton (1997) Quarterback: (1998 Draft -1st Round), Indianapolis Colts (NFL) 1998-Present.
- Maples, Talmadge (1933), Center: Cincinnati Reds (NFL) 1934.
- Marsh, Stephen (2002) Defensive Back: (2004 Free Agent) Edmonton Eskimos (CFL) 2004-07.
- Martin, David (2001), Tight End: (2001 Draft 6th Round), Green Bay Packers (NFL) 2001-06; Miami Dolphins (NFL) 2007-09.
- Martin, Tee (1999) Quarterback: (2000 Draft 5th Round), Pittsburgh Steelers (NFL) 2000-2002; Rhein Fire (EU) 2002; Oakland Raiders (NFL) 2003-04; Winnipeg Bluebombers (CFL) 2005.
- Marvin, Mickey (1976), Offensive Guard: (1977 Draft - 4th Round), Oakland Raiders (NFL) 1977-81; Los Angeles Raiders (NFL) 1982-87.
- Maxwell, Jim (1971), Ouarterback: (1972 Free Agent), Philadelphia Eagles (NFL) 1972-73 (Taxi Squad).
- \*Mayo, Jerod (2007), Linebacker: (2008 NFL Draft 1st Round), New England Patriots (NFL) 2008-Present.
- \*McBride, Turk (2006), Defensive Tackle; (2007 Draft-2nd Round), Kansas City Chiefs (NFL) 2007-09; Detroit Lions (NFL) 2010.
- McCartney, Ron (1975), Defensive End: (1976 Draft - 2nd Round), Los Angeles Rams (NFL) 1976 (Taxi Squad); Atlanta Falcons (NFL) 1977-79.
- McCleskey, J.J. (1992), Wide Receiver: (1993 Free Agent); New Orleans Saints (NFL) 1993-1996; Arizona Cardinals (NFL) 1997-2000.
- McCord, Darris (1954), Tackle: (1955 Draft 3rd Round), Detroit Lions (NFL) 1955-67.
- McCullough, Andy (1997) Wide Receiver: (1998 Draft - 7th Round) New Orleans Saints (NFL) 1998: Frankfurt Galaxy (EU) 1999: Arizona Cardinals (NFL) 1999-2000; Frankfurt Galaxy (EU) 2001; Oakland Raiders (NFL) 2001-02.
- McDaniel, Terry (1987), Defensive Back: (1988 Draft - 1st Round). Los Angeles Raiders (NFL) 1988-96; Oakland Raiders (NFL) 1996.



- \*McDaniel, Tony (2005), Defensive Tackle: (2006 Free Agent), Jacksonville Jaguars (NFL) 2006-08; Miami Dolphins (NFL) 2009-Present.
- McGee, Tim (1985), Wide Receiver: (1986 Draft 1st Round), Cincinnati Bengals (NFL) 1986-1992; Washington Redskins (NFL) 1993, Cincinnati Bengals (NFL) 1994-96.
- McKenzie, Raleigh (1984), Center: (1985 Draft 11th Round), Washington Redskins (NFL) 1986-94; Philadelphia Eagles (NFL) 1995-96; San Diego Chargers (NFL) 1997-98; Green Bay Packers 1999-2000.
- McKenzie, Reggie (1984), Linebacker: (1985 Draft -10th Round), Los Angeles Raiders (NFL) 1985-88; Phoenix Cardinals (NFL) 1989-90; Montreal (Canada) Machine (WLAF) 1992.
- McRae, Charles (1990), Offensive Tackle: (1990 Draft 1st Round), Tampa Bay Buccaneers (NFL) 1991-1995; Oakland Raiders (NFL) 1996.
- \*Meachem, Robert (2006), Wide Reciever: (2007 Draft - 1st Round), New Orleans Saints (NFL), 2007-Present.
- Michels, John (1952), Guard: (1953 Draft 25th Round), Philadelphia Eagles (NFL) 1953, 1956; Winnipeg Blue Bombers (CFL) 1957.
- Miles, Willie (2002), Defensive Back: (2005 Free Agent), British Columbia Lions (CFL) 2005.
- Miller, Anthony (1987), Wide Receiver: (1988 Draft 1st Round), San Diego Chargers (NFL) 1988-93; Denver Broncos (NFL) 1994-1996; Dallas Cowboys (NFL) 1997.
- Miller, Bubba (1995), Offensive Guard: (1996 Free Agent), Philadelphia Eagles (NFL) 1996-2001; New Orleans Saints (NFL) 2002.
- Miller, Darrin (1987), Outside Linebacker: (1988 Free Agent), Seattle Seahawks (NFL) 1988-1989.
- Miller, Mike (1982), Wide Receiver: (1983 Draft 4th Round - Green Bay), New York Giants (NFL) 1983; Edmonton Eskimos (CFL) 1984.
- Mims, Chris (1991), Defensive End: (1992 Draft 1st Round), San Diego Chargers (NFL) 1992-96; Washington Redskins (NFL) 1997; San Diego Chargers (NFL) 1998-99; Chicago Bears (NFL) 2000.
- \*Mitchell, Marvin (2006), Linebacker: (2007 Draft 7th Round), New Orleans Saints (NFL) 2007-Present.
- Mitchell, Stan (1965), Back: (1966 Draft 8th Round Washington), Miami Dolphins (AFL) 1966-69 (NFL) 1970.
- \*Mitchell, Xavier (2007), Defensive End: (2009 Free Agent), British Columbia Lions (CFL) 2009.
- Moore, Eddie (2002), Linebacker: (2003 Draft 2nd Round), Miami Dolphins (NFL) 2003-06.
- Moore, Jeff (1978), Wide Receiver: (1979 Draft 3rd Round), Los Angeles Rams (NFL) 1979-81.
- Moore, Mark (1990), Defensive Tackle: (1991 Free Agent), Team Dallas (WL) 1992.
- Moore, Rashad (2002), Defensive Tackle: (2003 Draft 6th Round), Seattle Seahawks (NFL) 2003-05; New York Jets (NFL) 2006; New England Patriots (NFL) 2007.
- Morgan, Anthony (1990), Wide Receiver: (1991 Draft -5th Round), Chicago Bears (NFL) 1991-1993; Green Bay Packers (NFL) 1994-97.

- Morgan, Stanley (1976), Wide Receiver: (1977 Draft 1st Round), New England Patriots (NFL) 1977-89; Indianapolis Colts (NFL) 1990.
- Morris, Randall (1983), Running Back: (1984 Draft 10th Round), Seattle Seahawks (NFL) 1984-1988.
- Myslinski, Tom (1991), Offensive Guard: (1992 Draft 4th Round Dallas), Washington Redskins (NFL) 1992; Buffalo Bills (NFL) 1993; Chicago Bears (NFL) 1993-94; Jacksonville Jaguars (NFL) 1995-96; Pittsburgh Steelers (NFL) 1997; Indianapolis Colts (NFL) 1998; Dallas Cowboys (NFL) 1999; Pittsburgh Steelers (NFL) 2000-02.
- Naumoff, Paul (1966), Linebacker: (1967 Draft 3rd Round), Detroit Lions (NFL) 1967-78.
- Nash, Marcus (1997) Wide Receiver: (1998 Draft 1st Round) Denver Broncos (NFL) 1998-99; Baltimore Ravens (NFL) 2000; Winnipeg Blue Bombers (CFL) 2002.
- Nettles, Ray (1971), Linebacker: (1972 Draft 6th Round - Miami), British Columbia Lions (CFL) 1972-76; Toronto Argonauts (CFL) 1977; Hamilton Tiger-Cats (CFL) 1978.



■ Robert Meachem

**New Orleans Saints** 

- Nickla, Ed (1952), End: Toronto Argonauts (CFL) 1954; Chicago Bears (NFL) 1959.
- Noel, Tori (1997) Defensive Back: (1998 Free Agent) Barcelona Dragons (EU) 1998; Denver Broncos (NFL) 1999.
- North, Lee (1981), Center: (1981 Free Agent), Tampa Bay Bandits (USFL) 1984-85.
- Oleksiak, Pat (1954), Tailback: (1955 Draft 18th Round Detroit), Winnipeg Blue Bombers (CFL) 1955.
- Overstreet, Will (2001), Defensive End: (2002 Draft 3rd Round), Atlanta Falcons (NFL) 2002-03.
- Parker, Eric (2001) Wide Receiver: (2002 Free Agent), San Diego Chargers (NFL) 2002-07.
- Parker, Jason (1996), Defensive Back: (1997 Free Agent), Rhein Fire (EU) 1997-1999.
- Peoples, Carlton (1982), Defensive Back: (1983 Free Agent), Memphis Showboats (USFL) 1984; Chicago Blitz (USFL) 1984.
- Petrella, Bob (1965), Defensive Back: (1966 Draft 12th Round - Minnesota (NFL)/8th Round - Miami (AFL)), Miami Dolphins (AFL) 1966-69 (NFL) 1970-71.

- Pickens, Carl (1991), Wide Receiver: (1992 Draft 2nd Round), Cincinnati Bengals (NFL) 1992-99; Tennessee Titans (NFL) 2000.
- Polofsky, Gordon (1951), Fullback: (1952 Draft 5th Round - Los Angeles Rams), Chicago Cardinals (NFL) 1952-54.
- Poole, Steve (1975), Linebacker: New York Jets (NFL) 1976.
- Price, Peerless (1998), Wide Receiver: (1999 Draft 2nd Round), Buffalo Bills (NFL) 1999-2002; Atlanta Falcons (NFL) 2003-04; Dallas Cowboys (NFL) 2005; Buffalo Bills (NFL) 2006-2007.
- Puki, Craig (1979), Linebacker: (1980 Draft 3rd Round), San Francisco 49ers (NFL) 1980-81; St. Louis Cardinals (NFL) 1982, 1983 (Injured Reserve).
- Ratliffe, Leslie (1995), Offensive Tackle: (1996 Draft 7th Round Denver Broncos), Scottish Claymores (WL) 1997; Rhein Fire (EU) 1997-98; Calgary Stampede (CFL) 2000.
- Rayburn, Virgil (1932), End: Brooklyn Dodgers (NFL)



■ Jerod Mayo

**New England Patriots** 

- Rechichar, Bert (1951), Back: (1952 Draft 1st Round), Cleveland Browns (NFL) 1952; Baltimore Colts (NFL) 1953-59; Pittsburgh Steelers (NFL) 1960; New York Jets (AFL) 1961.
- Reese, Lloyd (1941), Fullback: Chicago Bears (NFL) 1946: Detroit Lions (NFL) 1947.
- Reveiz, Fuad (1984), Placekicker: (1985 Draft 7th Round), Miami Dolphins (NFL) 1985-89; Minnesota Vikings (NFL) 1990-95.
- Reynolds, Art (1973), Linebacker: Charlotte Hornets (WFL) 1974.
- Reynolds, Jack (1969), Linebacker: (1970 Draft 1st Round), Los Angeles Rams (NFL) 1970-80; San Francisco 49ers (NFL) 1981-1984.
- Riggs Jr., Gerald (2005), Running Back: (2006 Free Agent), Rhein Fire (EU) 2007.
- Ritzmann, Constantin (2003), Defensive End: (2004 Free Agent), Buffalo Bills (NFL) 2004; Atlanta Falcons (NFL) 2005; Berlin Thunder (EU) 2007.
- Robinson, Larry (1973), Basketball; (1973 Free Agent), Back: Dallas Cowboys (NFL) 1973.
- Rose, Roy (1935), End: (1936 Draft 4th Round), New York Giants (NFL) 1936.

- Rotella, Jamie (1972), Linebacker: (1973 Draft 3rd Round - Baltimore), Hamilton Tiger-Cats (CFL) 1973-74.
- Rudder, Bill (1973), Fullback: (1974 Draft 3rd Round -San Diego), Chicago Fire (WFL) 1973; Birmingham Vulcans (WFL) 1975.
- Russas, Al (1948), End: (1949 Draft 10th Round Buffalo (AFL)/13th Round Detroit (NFL)), Detroit Lions (NFL) 1949.
- Ryan, Pat (1977), Quarterback: (1978 Draft 11th Round), New York Jets (NFL) 1978-89; Philadelphia Eagles (NFL) 1991.
- Sanderson, Dale (1983), Center: (1985 CFL Draft 4th Round) Hamilton Tiger-Cats (CFL) 1985-97.
- Schaffer, Joe (1959), Tackle: (1960 Draft), Buffalo Bills (AFL) 1960.
- Scott, Bobby (1970), Quarterback: (1971 Draft 14th Round), New Orleans Saints (NFL) 1971-72 (Taxi Squad) 1973-82; New Jersey Generals (USFL) 1983; Chicago Blitz (USFL) 1983.
- Sears, Arron (2006), Offensive Tackle: (2007 Draft 2nd Round), Tampa Bay Buccaneers (NFL) 2007-09.
- Sekanovich, Dan (1953), End: Montreal Alouettes (CFL) 1955; Ottawa Rough Riders (CFL) 1956.
- Shaw, Robert (1978), Center: (1979 Draft 1st Round), Dallas Cowboys (NFL) 1979-82.
- Sherrod, Bud (1950), End: (1951 Draft 17th Round), New York Giants (NFL) 1952.
- Shields, Lebron (1959), Tackle: (1959 Draft 22nd Round - Detroit (NFL)/1960 Expansion Draft - Denver (AFL)/1961 Expansion Draft - Minnesota (NFL), Baltimore Colts (NFL) 1960; Minnesota Vikings (NFL) 1961; Toronto Argonauts (CFL) 1962.
- Shires, Marshall (Abe) (1940), Tackle: (1941 Draft 2nd Round - Cleveland Browns); Philadelphia Eagles (NFL) 1945.
- Shuler, Heath (1993), Quarterback: (1994 Draft 1st Round), Washington Redskins (NFL) 1994-96; New Orleans Saints (NFL) 1997-98.
- Silvan, Nilo (1995), Wide Receiver: (1996 Draft 6th Round), Tampa Bay Buccaneers (NFL) 1996-97.
- Simmons, Tony (1984), Defensive Tackle: (1985 Draft - 12th Round), San Diego Chargers (NFL) 1985-87; British Columbia Lions (CFL) 1990; Saskatchewan Roughriders (CFL) 1991.
- Simonetti, Len (1941), Tackle: Cleveland Browns (AAC) 1946-48.
- Simons, Kevin (1988), Offensive Lineman: (1989 Free Agent), Cincinnati Bengals (NFL) 1989; New York/ New Jersey Knights (WL) 1991.
- Simonton, Claud (1971), End: Jacksonville Sharks (WFL) 1974; Chicago Winds (WFL) 1975; Phildelphia Bell (WFL) 1975.
- Simpson, Hubert (1978), Running Back: (1979 Draft 10th Round Cincinnati), Toronto Argonauts (CFL) 1981. Sims, Tommy (1985), Defensive Back: (1986 Draft 7th
- Round), Indianapolis Colts (NFL) 1986. Singer, Curt (1983), Offensive Lineman: (1984 Draft -6th Round), Washington Redskins (NFL) 1984; Seat-
- tle Seahawks (NFL) 1986-88; New York Jets (NFL) 1989. Slater, Walter (1946), Back: (1946 Draft - 3rd Round - Philadelphia/1947 Draft 13th Round - San Francisco (AAFC)), Pittsburgh Steelers (NFL) 1947.

- Smith, Carl (1958), Fullback: (1959 Draft 9th Round Detroit), Buffalo Bills (AFL) 1960.
- Smith, Chuck (1991), Defensive End: (1992 Draft 2nd Round), Atlanta Falcons (NFL) 1992-99; Carolina Panthers (NFL) 2000-2001.
- Smith, Daryle (1986), Offensive Lineman: (1987 Free Agent), Dallas Cowboys (NFL) 1987-88; Cleveland Browns (NFL) 1989; Philadelphia Eagles (NFL) 1990-92; Toronto Argonauts (CFL) 1993; Sacramento (CFL) 1994; San Antonio Texans (CFL) 1995; Winnipeg Blue Bombers (CFL) 1996.
- Smith, Jeff (1995), Offensive Guard: (1996 Draft 7th Round - Kansas City), Scottish Claymores (WL) 1997; Kansas City Chiefs (NFL) 1997-2000; Jacksonville Jaguars (NFL) 2001; Tennessee Titans (NFL) 2002.
- Smith, Rob (2005), Offensive Guard: (2006 Free Agent), Cleveland Browns (NFL) 2006-2007.
- Smith, Roy (1950), Tackle: Ottawa Roughriders (CFL) 1953-54.
- Spiva, Andy (1976), Linebacker: (1977 Draft 5th Round St. Louis), Atlanta Falcons (NFL) 1977-78.
- Spradlin, Danny (1980), Linebacker: (1981 Draft 5th Round), Dallas Cowboys (NFL) 1981-82; Tampa Bay Buccaneers (NFL) 1983-84; St. Louis Cardinals (NFL) 1985.
- \*Stallworth, Donte' (2001), Wide Receiver: (2002 Draft - 1st Round), New Orleans Saints (NFL) 2002-05; Philadelphia Eagles (NFL) 2006; New England Patriots (NFL) 2007; Cleveland Browns (NFL) 2008; Baltimore Ravens (NFL) 2010.
- Stanback, Haskel (1973), Tailback: (1974 Draft 5th Round - Cincinnati), Atlanta Falcons (NFL) 1974-79.
- Stephens, Travis (2001), Running Back: (2002 Draft 4th Round), Tampa Bay Buccanneers (NFL) 2002-03; Houston Texans (NFL) 2003; Amsterdam Admirals (EU) 2004.
- Stevenson, Dominique (2001), Linebacker: (2002 Draft 7th Round), Buffalo Bills (NFL) 2002-03, Washington Redskins (NFL) 2004.
- Stewart, James (1994), Running Back: (1995 Draft 1st Round), Jacksonville Jaguars (NFL) 1995-99; Detroit Lions (NFL) 2000-03.
- Still, Eric (1989), Offensive Tackle: (1990 Draft 4th Round - Houston), Frankfurt (Germany) Galaxy (WL) 1991-92.
- Stowell, Mike (1992), Offensive Guard: (1994 Free Agent), Shreveport Pirates (CFL) 1994-95.
- Stratton, Mike (1961), Linebacker: (1962 Draft 13th Round), Buffalo Bills (AFL) 1962-69 (NFL) 1970-73; San Diego Chargers (NFL) 1973.
- Streater, Jimmy (1979), Quarterback: (1980 Free Agent), Toronto Argonauts (CFL) 1980-81.
- Stroud, Jack (1950), Tackle: (1951 Draft 5th Round), New York Giants (NFL) 1953-64.
- Studaway, Mark (1983), Tackle: (1984 Draft 4th Round), Houston Oilers (NFL) 1984; Tampa Bay Buccaneers (NFL) 1985.
- Suffridge, Bob (1940), Guard: (1941 Draft 6th Round Pittsburgh), Philadelphia Eagles (NFL) 1941-45.
- Swanson, Eric (1985), Wide Receiver: (1986 Draft 7th Round), St. Louis Cardinals (NFL) 1986.

- Talley, Ben (1994) Defensive End: (1995 Draft 4th Round), New York Giants (NFL) 1995-97; Atlanta Falcons (NFL) 1998-1999.
- Tarrant, James (1942), Back: Miami Seahawks (AAC) 1946. Taylor, Lucas (2008), Wide Receiver: (2009 Free Agent), Denver Broncos (NFL) 2009.
- Teague, Trey (1997) Center: (1998 Draft 7th Round)
  Denver Broncos (NFL) 1998-2001; Buffalo Bills
  2002-05: New York Jets (NFL) 2006.
- Terry, Corey (1998) Defensive End: (1999 Draft 7th Round - Indianapolis) Jacksonville Jaguars (NFL) 1999-2000.
- Thayer, Harry (1930), Guard: Portmouth Spartans (NFL) 1933.
- Thomas, Dave (1993), Defensive Back: (1993 Draft 7th Round), Dallas Cowboys (NFL) 1993-94; Jacksonville Jaguars (NFL) 1995-99; New York Giants 2000-01.
- Thompson, Raynoch (1999), Linebacker: (2000 Draft 2nd Round), Arizona Cardinals (NFL) 2000-04; Green Bay Packers (NFL) 2005.



### ■ Scott Wells

**Green Bay Packers** 

- Toeaina, Albert (2005), Offensive Tackle: (2006 Free Agent), Rhein Fire (EU) 2007.
- Toles, Alvin (1984), Linebacker: (1985 Draft 1st Round), New Orleans Saints (NFL) 1985-89.
- Townsend, Ricky (1974), Place Kicker: (1975 Draft 13th Round New York Giants), Memphis Southmen (WFL) 1975.
- Tracy, Tom (1954), Back: (1956 Draft 5th Round Detroit), Ottawa Rough Riders (CFL) 1955-56; Detroit Lions (NFL) 1956-57; Pittsburgh Steelers (NFL) 1958-63; Washington Redskins (NFL) 1963-64.
- Tucker, Josh (1999), Offensive Tackle: (2001 Free Agent), Frankfurt Galaxy (EU) 2001.
- Turnbow, Jesse (1977), Defensive Tackle: (1978 Draft 8th Round), Cleveland Browns (NFL) 1978.
- Valbuena, Gary (1973), Quarterback: (1974 Draft 10th Round - Miami), Southern California Sun (WFL) 1974; San Antonio Wings (WFL) 1975; Miami Dolphins (NFL) 1976 (Taxi Squad).
- Vaughan, Charles (1934), Back: Detroit Lions (NFL) 1935; Chicago Cardinals (NFL) 1936.

- Veal, Demetrin (2002), Defensive End: (2003 Draft 7th Round), Atlanta Falcons (NFL) 2003; Denver Broncos (NFL) 2004-2006. Tennessee Titans (NFL) 2007.
- \*Wade, Jonathan (2006), Defensive Back: (2007 Draft-3rd Round), St. Louis Rams (NFL) 2007-09; Detroit Lions (NFL) 2010.
- Walker, Darwin (1999), Defensive Tackle: (2000 Draft 3rd Round), Philadelphia Eagles (NFL) 2000-06; Buffalo Bills (NFL) 2007; Chicago Bears (NFL) 2007; Carolina Panthers (NFL) 2008-09.
- Walker, Shon (1991), Linebacker: Toronto Argonauts (CFL) 1992.
- Wampler, Chris (1982), Defensive Tackle: (1983 Free Agent), Jacksonville Bulls (USFL) 1984-85.
- Wantland, Hal (1965), Back: (1966 Draft 16th Round Washington), Miami Dolphins (AFL) 1966.
- Warren, Buist (1940), Back: Philadelphia Eagles (NFL) 1945. Warren, Dewey (1967), Quarterback: (1968 Draft - 6th Round), Cincinnati Bengals (AFL) 1968.
- Warren, John (1982), Punter: (1983 Free Agent), Dallas Cowboys (NFL) 1983-84.



### **■** Jason Witten

**Dallas Cowboys** 

- \*Washington, Kelley (2002), Wide Receiver: (2003 Draft 3rd Round), Cincinnati Bengals (NFL) 2003-06; New England Patriots (NFL) 2007-08; Baltimore Rayens (NFL) 2009.
- Watson, Brent (1977), Offensive Guard: (1978 Draft 10th Round Cleveland), Montreal Alouettes (CFL) 1978. Weary, Fred (2001), Offensive Guard: (2002 Draft 3rd Round), Houston Texans (NFL) 2002-07.
- Weatherford, Jim (1968), Defensive Back: (1969 Draft 15th Round), Atlanta Falcons (NFL) 1969.
- Weaver, Herman (1969), Punter: (1970 Draft 9th Round), Detroit Lions (NFL) 1970-76; Seattle Seahawks (NFL) 1977-80; Michigan Panthers (USFL) 1983.
- Webb, Chuck (1990), Running Back: (1991 Draft 3rd Round), Green Bay Packers (NFL) 1991.
- \*Wells, Scott (2003), Center: (2004 NFL Draft 7th Round), Green Bay Packers (NFL) 2004-Present.
- West, Hodges (Burr) (1940), Tackle: Philadelphia Eagles (NFL) 1941.
- Westmoreland, Eric (2000), Linebacker: (2001 Draft 3rd Round), Jacksonville Jaguars (NFL) 2001-03; Cleveland Browns (NFL) 2004-06.

White, Brad (1980), Defensive Tackle: (1981 Draft - 12th Round), Tampa Bay Buccaneers (NFL) 1981-83: Indianapolis Colts (NFL) 1984-85.

Vols In The Pros

- White, Reggie (1983), Defensive Tackle: (1984 Draft Supplemental 1st Round), Memphis Showboats (USFL) 1984-85; Philadelphia Eagles (NFL) 1985-1992; Green Bay Packers (NFL) 1993-98.
- White, Steve (1995), Defensive End: (1996 Draft 6th Round - Philadelphia), Tampa Bay Buccaneers (NFL) 1996-2001; New York Jets (NFL) 2002.
- Whiteside, Keyon (2002), Linebacker: (2003 Draft 5th Round), Indianapolis Colts (NFL) 2003-05.
- Widby, Ron (1966), Punter: (1968 Free Agent), Dallas Cowboys (NFL) 1968-71; Green Bay Packers (NFL) 1972-74.
- Wilkerson, Bruce (1986), Offensive Lineman: (1987 Draft - 2nd Round), Los Angeles Raiders (NFL) 1987-1994; Jacksonville Jaguars (NFL) 1995; Green Bay Packers (NFL) 1996-97; Oakland Raiders (NFL) 1998.
- Williams, Billy (1994), Wide Receiver: (1997 Free Agent), Frankfurt Galaxy (EU) 1997; Saskatchewan Roughriders (CFL) 1997.
- \*Willingham, DeAngelo (2008), Defensive Back: (2009 Free Agent), Tampa Bay Buccaneers (NFL) 2009; Cincinnati Bengals (NFL) 2010.
- Wilson, AI (1998), Linebacker: (1999 Draft 1st Round), Denver Broncos (NFL) 1999-06.
- Wilson, Cedrick (2000), Wide Receiver: (2001 Draft 6th Round), San Francisco 49ers (NFL) 2001-04; Pittsburg Steelers (NFL) 2005-2007.
- Wilson, Darryal (1982), Wide Receiver: (1983 Draft 2nd Round), New England Patriots (NFL) 1983-84.
- \*Wilson, Gibril (2004), Defensive Back: (2004 Draft - 5th Round), New York Giants (NFL) 2004-2007; Oakland Raiders (NFL) 2008; Miami Dolphins (NFL) 2009; Cincinnati Bengals (NFL) 2010.
- Wilson, James (1993) Defensive End: (1994 Free Agent), Detroit Lions (NFL) 1994-96; Rhein Fire (EU) 1997-Present.
- \*Witten, Jason (2002), Tight End: (2003 Draft 3rd Round), Dallas Cowboys (NFL) 2003-Present.
- Woods, Thomas (1989), Wide Receiver: (1990 Draft -8th Round - Miami), Barcelona (Spain) Dragons (WL) 1991-92.
- Wyche, Bubba (1968), Quarterback: Saskatchewan Rough Riders (CFL) 1969, 1971-72; Detroit Wheel (WFL) 1974; Shreveport Steamers (WFL) 1975.
- Yatkowski, Paul (1993), Defensive Tackle: (1994 Free Agent - New York Jets), Ottawa Rough Riders (CFL) 1994-96; British Columbia Lions (CFL) 1997.
- \*Young, Eric (2008), Offensive Tackle: (2009 Free Agent), St. Louis Rams (NFL) 2009-Present.
- Zander, Carl (1984), Linebacker: (1985 Draft 2nd Round), Cincinnati Bengals (NFL) 1985-91.

#### \*Active Players as of June 2010


- NFL National Football League
- CFL Canadian Football League
- EU NFL Europe
- WL World League of American Football (1991-93; 96-97)
- AFL American Football League (1960-69)
- USFL United States Football League (1983-85)
- WFL World Football League (1974-75)
- AAC All-American Conference (1946-49)



## First Bowl -- An Unofficial Victory

It didn't count, at least according to NCAA statisticians, but Tennessee's first postseason bowl appearance came in the 1931 Charity Bowl game at Yankee Stadium.

The game was one of a number of contests played during the Great Depression (mainly in 1931) to raise money for relief



of the unemployed in response to the President's Committee on Mobilization of Relief Resources.

## **Bowl Leaders**

### **NCAA Bowl Appearance Leaders**

1.	Alabama	57
2.	Texas	49
3.	Tennessee	48
	Southern California	48
5.	Nebraska	46
6.	Georgia	45
7.	Oklahoma	43
	Penn State	42
9.	LSU	41
	Ohio State	41
11.	Michigan	39
12.	Florida State	38
	Georgia Tech	38
14.	Arkansas	37
	Florida	37

#### **NCAA Bowl Wins Leaders**

1.	Alabama	32
	Southern California	32
3.	Penn State	27
4.	Georgia	26
5.	Tennessee	25
	Texas	25
	Oklahoma	25
8.	Nebraska	24
9.	Georgia Tech	22
10.	LSU	21
	Mississippi	21
	Florida State	21
13.	Auburn	20
14.	Michigan	19
	Ohio State	19

## Tennessee Bowl History Paved With Opportunity, **Big Plays and National Championship Scenarios**

When bowl matchmakers begin the mental calculations leading toward their annual holiday events, Tennessee is one of a select group of universities that always receives thoughtful consideration.

Traditionally, the Vols consistently provide an exciting bowlgame spectacle with high-powered offense and grudging defense. But that's just one of many reasons Tennessee is a bowl promoter's dream.

UT's other irresistible lure is its legions of fans, a collection of devoted supporters who bathe a neutral bowl site in a sea of orange worthy of a game at Neyland Stadium. The Vol faithful are good travelers who arrive at the game site early and make themselves seen and heard until they leave town.

Tennessee has appeared in 47 bowl games, of which a couple stand out as particularly memorable because of the bearing they had on producing two of the school's national championships.

In the early years of wire service polls, the national champion was selected at the end of the regular season. Bowl results were not part of the evaluation process. But Tennessee's Cotton Bowl victory over Texas after the 1950 season was invaluable in paving the way for the crown UT claimed in 1951.

The 20-14 upset of the Longhorns in Dallas on New Year's

Day made the Vols the team to beat going into the next season. When the curtain fell on the 1951 campaign, Tennessee had ridden the momentum of its Cotton Bowl triumph to the national title as awarded by both wire service polls.

Forty-seven years later, a bowl game was crucial to another UT national championship claim. In the first officially sanctioned Bowl Championship Series title game, the Vols met Florida State in a matchup of the two top-ranked teams at the close of the season.

Led by the passing of quarterback Tee Martin, the Vols capped an undefeated season by turning back the Seminoles, 23-16, before a capacity crowd at the Tostitos Fiesta Bowl in Tempe, Ariz. National championship pandemonium reigned throughout the night at any place Vol fans were gathered.

The significance of bowl games is in the eye of the individual, however, so you can pick among more than two dozen UT victories for your favorites. Certainly some of the other leaders would include: 1939 Orange Bowl (Vols 17, Oklahoma 0), 1965 Bluebonnet Bowl (Vols 27, Tulsa 6), 1971 Liberty Bowl (Vols 14, Arkansas 13), 1986 Sugar Bowl (Vols 35, Miami 7), 1990 Cotton Bowl (Vols 31, Arkansas 27), 1996 Citrus Bowl (Vols 20, Ohio State 14), 2002 Citrus Bowl (Vols 45, Michigan 17) and 2005 Cotton Bowl (Vols 38, Texas A&M 7).



■ Blocking back/quarterback Buist Warren (left) skirts right end against the Sooners as the No. 2 Vols won UT's first official bowl game 17-0 versus Oklahoma in the 1939 Orange Bowl in Miami.

## **Top Bowl Performances**

■ Ru	■ Rushing				
Yards	Player	Bowl	Opponent		
250	Chuck Webb	1990 Cotton	Arkansas		
180	Travis Henry	2001 Cotton	Kansas State		
154	Jay Graham	1996 Citrus	Ohio State		
154	Johnnie Jones	1983 Citrus	Maryland		
151	Tony Thompson	1991 Sugar	Virginia		
146	Reggie Cobb	1998 Peach	Indiana		
131	Hank Lauricella	1951 Cotton	Texas		
121	Curt Watson	1969 Gator	Florida		

■ Passing				
Yards	Player	Bowl	Opponent	
408	Peyton Manning	1997 Citrus	Northwestern	
393	Casey Clausen	2002 Citrus	Michigan	
384	Casey Clausen	2004 Peach	Clemson	
365	Erik Ainge	2008 Outback	Wisconsin	
315	Steve Alatorre	1981 Garden St.	Wisconsin	
288	Bobby Scott	1971 Sugar	Air Force	
278	Tee Martin	1999 Fiesta	Florida State	
273	Andy Kelly	1992 Fiesta	Penn State	
273	Andy Kelly	1991 Sugar	Virginia	

■ Re			
Yards	Player	Bowl	Opponent
199	Peerless Price	1999 Fiesta	Florida State
196	Anthony Hancock	1981 Garden St.	Wisconsin
125	Jason Witten	2002 Citrus	Michigan
122	Joey Kent	1997 Citrus	Northwestern
119	Donté Stallworth	2002 Citrus	Michigan
110	Peerless Price	1997 Citrus	Northwestern
109	Joey Kent	1996 Citrus	Ohio State
108	Donté Stallworth	2000 Fiesta	Nebraska

■ Total Offense				
Yards	Player	Bowl	Opponent	
416	Peyton Manning	1997 Citrus	Northwestern	
386	Casey Clausen	2004 Peach	Clemson	
379	Casey Clausen	2002 Citrus	Michigan	
367	Erik Ainge	2008 Outback	Wisconsin	
297	Tee Martin	1999 Fiesta	Florida State	
290	Steve Alatorre	1981 Garden St.	Wisconsin	

■ All-Purpose Yardage				
Yards	Player	Bowl	Opponent	
250	Chuck Webb	1990 Cotton	Arkansas	
242	Peerless Price	1999 Fiesta	Florida State	
205	Anthony Hancock	1981 Garden St.	Wisconsin	
191	Travis Henry	2001 Cotton	Kansas State	
190	Donté Stallworth	2002 Citrus	Michigan	

■Ta	■ Tackles				
Num	. Player	Bowl	Opponent		
20	Carl Zander	1984 Sun	Maryland		
16	Reggie McKenzie	1984 Sun	Maryland		
15	Jack Reynolds	1969 Cotton	Texas		
14	Rey Nettles	1971 Liberty	Arkansas		
14	Carl Zander	1981 Garden State	Wisconsin		
14	Dale Jones	1983 Citrus	Maryland		

#### 1939 ORANGE BOWL

vs. Oklahoma (W) 17-0

#### 1940 ROSE BOWL

vs. Southern California (L) 0-14

#### 1941 SUGAR BOWL

vs. Boston College (L) 13-19

### 1943 SUGAR BOWL

vs. Tulsa (W) 14-7

#### 1945 ROSE BOWL

vs. Southern California (L) 0-25

#### 1947 ORANGE BOWL

vs. Rice (L) 0-8

#### 1951 COTTON BOWL

vs. Texas (W) 20-14 Andy Kozar (RB) Outstanding Back Bud Sherrod (End) Outstanding Lineman

#### 1952 SUGAR BOWL

vs. Maryland (L) 13-28

#### 1953 COTTON BOWL

vs. Texas (L) 0-16

#### 1957 SUGAR BOWL

vs. Baylor (L) 7-13

#### 1957 GATOR BOWL

vs. Texas A&M (W) 3-0

Bobby Gordon (RB) Most Outstanding Player

#### 1965 BLUEBONNET BOWL

vs. Tulsa (W) 27-6 Dewey Warren (QB) Offensive MVP Frank Emanuel (LB) Defensive MVP

#### 1966 GATOR BOWL

vs. Syracuse (W) 18-12 Dewey Warren (QB) Most Outstanding Player

#### 1968 ORANGE BOWL

vs. Oklahoma (L) 24-26

#### 1969 COTTON BOWL

vs. Texas (L) 13-36

#### 1969 GATOR BOWL

vs. Florida (L) 13-14 Curt Watson (RB) Most Outstanding Player

#### 1971 SUGAR BOWL

vs. Air Force (W) 34-13
Bobby Scott (QB) Most Outstanding Player

#### 1971 LIBERTY BOWL

vs. Arkansas (W) 14-13

#### 1972 BLUEBONNET BOWL

vs. Louisiana State (W) 24-17 Condredge Holloway (QB) Offensive MVP Carl Johnson (DE) Defensive MVP

#### 1973 GATOR BOWL

vs. Texas Tech (L) 19-28 Haskel Stanback (RB) Most Outstanding Player

#### 1974 LIBERTY BOWL

vs. Maryland (W) 7-3
Mike Gayles (RB) Outstanding Offensive Player

#### 1979 BLUEBONNET BOWL

vs. Purdue (L) 22-27 Roland James (DB) Defensive MVP

#### 1981 GARDEN STATE BOWL

vs. Wisconsin (W) 28-21 Steve Alatorre (QB) Most Valuable Player

#### 1982 PEACH BOWL

vs. Iowa (L) 22-28 Alan Cockrell (QB) Most Valuable Player

#### 1983 FLORIDA CITRUS BOWL

vs. Maryland (W) 30-23 Johnnie Jones (RB) Most Valuable Player Alvin Toles (LB) Outstanding Defensive Player

#### 1984 SUN BOWL

vs. Maryland (L) 27-28 Carl Zander (LB) MVP (Lineman)

#### 1986 SUGAR BOWL

vs. Miami (Fla.) (W) 35-7 Daryl Dickey (QB) Most Outstanding Player

#### 1986 LIBERTY BOWL

vs. Minnesota (W) 21-14 Jeff Francis (QB) Most Valuable Player Joey Clinkscales (WR) Outstanding Offensive Player Dale Jones (LB) Outstanding Defensive Player

#### 1988 PEACH BOWL

vs. Indiana (W) 27-22 Reggie Cobb (RB) Most Valuable Player

#### 1990 COTTON BOWL

vs. Arkansas (W) 31-27 Chuck Webb (RB) Outstanding Offensive Player Carl Pickens (DB) Outstanding Defensive Player

#### 1991 SUGAR BOWL

vs. Virginia (W) 23-22 Andy Kelly (QB) Most Outstanding Player

#### 1992 FIESTA BOWL

vs. Penn State (L) 17-42

### 1993 HALL OF FAME BOWL

vs. Boston College (W) 38-23 Heath Shuler (QB) Most Valuable Player

#### 1994 FLORIDA CITRUS BOWL

vs. Penn State (L) 13-31 Raymond Austin (DB) Outstanding Defensive Player

#### 1994 GATOR BOWL

vs. Virginia Tech (W) 45-23 James Stewart (RB) Most Outstanding Player

#### 1996 FLORIDA CITRUS BOWL

vs. Ohio State (W) 20-14 Jay Graham (RB) Most Valuable Player Leonard Little (DE) Outstanding Defensive Player

#### 1997 FLORIDA CITRUS BOWL

vs. Northwestern (W) 48-28 Peyton Manning (QB) Most Valuable Player Tyrone Hines (LB) Outstanding Defensive Player

#### 1998 ORANGE BOWL

vs. Nebraska (L) 17-42 Jamal Lewis (RB) UT Most Valuable Player

#### 1999 FIESTA BOWL

vs. Florida State (W) 23-16 Peerless Price (WR) Offensive MVP Dwayne Goodrich (DB) Defensive MVP

#### 2000 FIESTA BOWL

vs. Nebraska (L) 21-31 Tee Martin (QB) UT Most Valuable Player

### 2001 COTTON BOWL

vs. Kansas State (L) 21-35

#### 2002 FLORIDA CITRUS BOWL

vs. Michigan (W) 45-17 Casey Clausen (QB) Most Valuable Player John Henderson (DT) Outstanding Defensive Player

#### 2002 PEACH BOWL

vs. Maryland (L) 3-30

#### 2004 PEACH BOWL

vs. Clemson (L) 14-27

#### 2005 COTTON BOWL

vs. Texas A&M (W) 38-7 Rick Clausen (QB) Offensive MVP Justin Harrell (DT) Defensive MVP

#### 2007 OUTBACK BOWL


vs. Penn State (L) 10-20

#### 2008 OUTBACK BOWL

vs. Wisconsin (W) 21-17 Erik Ainge (QB) Most Valuable Player

#### 2009 CHICK-FIL-A BOWL

vs. Virginia Tech (L) 14-27



Bowl History

■ Erik Ainge was named the 2008 Outback Bowl MVP after throwing for 365 yards and two touchdowns in a 21-14 victory over Wisconsin.

## **Bowl Quick Facts**

- 48 Bowl Games: Ranks 3rd all-time
- All-Time Bowl Record: 25-23 (5th-wins)
   Consecutive Bowl Seasons: 16 (1989-2004)

BOWL (Years)	W-L
Bluebonnet (1965-72-79)	2-1
Cotton (1951-53-69-90-2001-05)	3-3
Fiesta (1992-99-2000)	1-2
Florida Citrus (1983-94-96-97-2002)	4-1
Garden State (1981)	1-0
Gator (1957-66-69-73-94)	3-2
Liberty (1971-74-86)	3-0
Orange (1939-47-68-98)	1-3
Outback/Hall of Fame (1993, 2007, 2008)	2-1
Chick-fil-A/Peach (1982-88-2002-04-09)	1-4
Rose (1940-45)	0-2
Sugar (1941-43-52-57-71-86-91)	4-3
Sun (1984)	0-1
Totals	25-23



Since the inception of wire service polls, Tennessee has frequently placed among the nation's leaders in the national rankings. The Associated Press poll, which began in 1936, the United Press International poll, running from 1950 until 1991, and the CNN-USA Today poll lasting from 1982 until 1997, when it became the ESPN/USA Today poll, all reflect the lofty standings of the Vols in the eyes of coaches, sports writers and broadcasters. Tennessee won the 1951 and 1998 national championships in all polls and finished No. 2 in 1938, 1939, 1956, 1967 and 1995. The Vols have been awarded other national championships as determined by different points and ratings systems in effect at the time. UT earned national titles in 1938 and 1940 according to both the Dunkel and Litkenhous Systems. The Vols were named national champs in 1950 by Dunkel and in 1967 by Litkenhous. The 1951 title was also honored by both the Litkenhous and Williamson Systems.

## Tennessee as No. 1

Tennessee ended the 1951 and 1998 seasons ranked No. 1 in the major wire service polls. The 1998 Vols were crowned national champion by the Associated Press and ESPN/USA Today-Coaches poll, while the 1951 Vols were honored by both the AP and UPI polls. In addition, the Vols have held down the nation's top spot on 15 different occasions in the history of the weekly Associated Press poll and have a 15-0 mark in those games. UT's next game results after an AP No. 1 ranking are listed below.

Poll Date	Next Game Result
Oct. 24, 1939	Tennessee 17, Mercer 0 (Oct. 28)
Oct. 31, 1939	Tennessee 20, Louisiana State 0 (Nov. 4)
Nov. 7, 1939	Tennessee 34, The Citadel 0 (Nov. 11)
Nov. 14, 1939	Tennessee 13, Vanderbilt 0 (Nov. 18)
Oct. 23, 1951	Tennessee 68, Tennessee Tech 0 (Oct. 27)
Oct. 30, 1951	Tennessee 27, North Carolina 0 (Nov. 3)
Nov. 11, 1951	Tennessee 46, Mississippi 21 (Nov. 17)
Nov. 20, 1951	Tennessee 28, Kentucky 0 (Nov. 24)
Nov. 27, 1951	Tennessee 35, Vanderbilt 27 (Dec. 1)
Dec. 4, 1951	Final Poll
Nov. 13, 1956	Tennessee 27, Mississippi 7 (Nov. 17)
Nov. 9, 1998	Tennessee 28, Arkansas 24 (Nov. 14)
Nov. 15, 1998	Tennessee 59, Kentucky 21 (Nov. 21)
Nov. 22, 1998	Tennessee 41, Vanderbilt 0 (Nov. 28)
Nov. 29, 1998	Tennessee 24, Mississippi State 14 (Dec. 5)
Dec. 6, 1998	Tennessee 23, Florida State 16 (Jan. 4, 1999)
Jan. 5, 1999	Final Poll

## **Tennessee Poll Facts**

- AP No. 1 Finishes: 2 Coaches' Poll No. 1 Finishes: 2
- AP No. 2 Finishes: 4 Coaches' Poll No. 2 Finishes: 3
- AP Top 5 Finishes: 13 Coaches' Poll Top 5 Finishes: 10
- AP Top 10 Finishes: 23 Coaches' Poll Top 10 Finishes: 18
- **25** AP Top 25 Finishes: 42 Coaches' Poll Top 25 Finishes: 35

#### In a Row...

- Consecutive Top 25 AP Finishes: 11
- Consecutive Top 25 Coaches' Poll Top 5 Finishes: 13

## Tennessee vs. No. 1

In its 100 plus-year history, Tennessee has been involved in 10 contests in which the Vols' opponent was ranked No. 1 in the country.

UT has a 2-8 all-time record when playing the nation's top-ranked team. The most recent home game between Tennessee and the No. 1 rated team was against Miami (Fla.) Nov. 9, 2002, in Knoxville.

The Vols' two victories against a No. 1 team have come against Southeastern Conference foes.

Tennessee, ranked No. 13, edged Louisiana State 14-13 Nov. 7, 1959, in Knoxville, to knock the Tigers out of the top spot.

On Sept. 28, 1985, the Vols, 0-0-1 and unranked at the time, soundly defeated top-rated Auburn 38-20 in Knoxville. The 1985 Vols went on to win the SEC Championship and finish No. 4 nationally in all polls.

Date	Winner		Loser	
Nov. 7, 1959	(13) Tennessee	14	(1) Louisiana St.	13
Oct. 20, 1979	(1) Alabama	27	(NR) Tennessee	17
Oct. 18, 1980	(1) Alabama	27	(NR) Tennessee	0
Sept. 28, 1985	(NR) Tennessee	38	(1) Auburn	20
Nov. 10, 1990	(1) Notre Dame	34	(9) Tennessee	29
Sept. 17, 1994	(1) Florida	31	(14) Tennessee	0
Sept. 20, 1997	(1) Florida	33	(4) Tennessee	20
Nov. 9, 2002	(1) Miami (Fla.)	26	(NR) Tennessee	3
Sept. 19, 2009	(1) Florida	23	(NR) Tennessee	13
Oct. 24, 2009	(1) Alabama	12	(NR) Tennessee	10

( ) - national ranking

## Tennessee in the Final Polls

#### **■1936**

Season Record - 6-2-2 Final Poll Rank - No. 17 (AP)

#### ■ 1938

Season Record - 11-0 (National/SEC Champions) Final Poll Rank - No. 2 (AP) Orange Bowl (Oklahoma, W, 17-0)

#### **■1939**

Season Record - 10-1 (SEC Champions) Final Poll Rank - No. 2 (AP) Rose Bowl (Southern California, L, 0-14)

#### **■1940**

Season Record - 10-1 (National/SEC Champions) Final Poll Rank - No. 4 (AP) Sugar Bowl (Boston College, L, 13-19)

#### **1941**

Season Record - 8-2 Final Poll Rank - No. 18 (AP)

#### **■ 1942**

Season Record - 9-1-1 Final Poll Rank - No. 7 (AP) Sugar Bowl (Tulsa, W, 14-7)

#### **■ 1944**

Season Record - 7-1-1 Final Poll Rank - No. 12 (AP) Rose Bowl (Southern California, L, 0-25)

#### **1945**

Season Record - 8-1 Final Poll Rank - No. 14 (AP)

#### **1946**

Season Record - 9-2 (SEC Champions) Final Poll Rank - No. 7 (AP) Orange Bowl (Rice, L, 8-0)

#### **■1949**

Season Record - 7-2-1 Final Poll Rank - No. 17

#### **1950**

Season Record - 11-1 (National Champions) Final Poll Rank - No. 3 (UPI), No. 4 (AP) Cotton Bowl (Texas, W, 20-14)

#### **1951**

Season Record - 10-1 (NCAA/SEC Champions) Final Poll Rank - No. 1 (AP, UPI) Sugar Bowl (Maryland, L, 28-13)

<sup>\*</sup> Coaches voted in the UPI poll until 1991, when they began voting in the CNN-USA Today poll. It became ESPN/USA Today poll in 1997.

# | National Polls

#### **■ 1952**

Season Record - 8-2-1 Final Poll Rank - No. 8 (AP, UPI) Cotton Bowl (Texas, L, 0-16)

#### **1956**

Season Record - 10-1 (SEC Champions) Final Poll Rank - No. 2 (AP, UPI) Sugar Bowl (Baylor, L, 7-13)

#### **■ 1957**

Season Record - 8-3 Final Poll Rank - No. 13 (AP), No. 16 (UPI) Gator Bowl - (Texas A&M, W, 3-0)

#### **1960**

Season Record - 6-2-2 Final Poll Rank - No. 19 (UPI)

#### **■ 1965**

Season Record - 8-1-2 Final Poll Rank - No. 10 (AP, UPI) Bluebonnet Bowl (Tulsa, W, 27-6)

#### **1966**

Season Record - 8-3 Final Poll Rank - No. 14 (UPI) Gator Bowl (Syracuse, W, 18-12)

#### **■1967**

Season Record - 9-2 (National/SEC Champions) Final Poll Rank - No. 2 (AP, UPI) Orange Bowl (Oklahoma, L, 24-26)

#### **1968**

Season Record - 8-2-1 Final Poll Rank - No. 7 (UPI), No. 13 (AP) Cotton Bowl (Texas, L, 36-13)

#### **■1969**

Season Record - 9-2 (SEC Champions) Final Bowl Rank - No. 11 (UPI), No. 15 (AP) Gator Bowl (Florida, L, 13-14)

### **■1970**

Season Record - 11-1 Final Poll Rank - No. 4 (AP, UPI) Sugar Bowl (Air Force, W, 34-13)

#### **■ 1971**

Season Record - 10-2 Final Poll Rank - No. 9 (AP, UPI) Liberty Bowl (Arkansas, W, 14-13)

#### ■1972

Season Record - 10-2 Final Poll Rank - No. 8 (AP), No. 11 (UPI) Astro Bluebonnet Bowl (Louisiana State, W, 24-17)

#### **■ 1973**

Season Record - 8-4 Final Bowl Rank - No. 19 (AP) Gator Bowl (Texas Tech, L, 19-28)

#### **■1974**

Season Record - 7-3-2 Final Poll Rank - No. 15 (UPI), No. 20 (AP) Liberty Bowl (Maryland, W. 7-3)

#### **■ 1983**

Season Record - 9-3 Final Poll Rank - No. 17 (CNN-USA Today) Florida Citrus Bowl (Maryland, W, 30-23)

#### **■ 1985**

Season Record - 9-1-2 (SEC Champions) Final Poll Rank - No. 4 (AP, UPI) Sugar Bowl (Miami, W, 35-7)

#### **1987**

Season Record - 10-2-1 Final Bowl Rank - No. 13 (UPI), No. 14 (AP) Peach Bowl (Indiana, W. 27-22)

### **■1989**

Season Record - 11-1 (SEC Champions) Final Poll Rank - No. 5 (AP, UPI, CNN-USA Today) Cotton Bowl (Arkansas, W, 31-27)

#### **1990**

Season Record - 9-2-2 (SEC Champions) Final Poll Rank - No. 7 (UPI, CNN-USA Today), No. 8 (AP) Sugar Bowl (Virginia, W, 23-22)

#### **■**1991

Season Record - 9-3 Final Poll Rank - No. 14 (AP), No. 15 (UPI, CNN-USA Today) Fiesta Bowl (Penn State, L, 42-17)

#### **■1992**

Season Record - 9-3 Final Poll Rank - No. 12 (AP, CNN-USA Today) Hall of Fame Bowl (Boston College, W, 38-23)

#### **■ 1993**

Season Record - 10-2 Final Poll Rank - No. 11 (CNN-USA Today), No. 12 (AP) Florida Citrus Bowl (Penn State, L, 31-13)

#### **■**1994

Season Record - 8-4 Final Poll Rank - No. 18 (UPI), No. 22 (AP) Gator Bowl (Virginia Tech, W, 45-23)

#### **1995**

Season Record - 11-1 Final Poll Rank - No. 2 (CNN-USA Today), No. 3 (AP) Florida Citrus Bowl (Ohio State, W, 20-14)

#### **■1996**

Season Record - 10-2 Final Poll Rank - No. 9 (AP, CNN-USA Today) Florida Citrus Bowl (Northwestern, W. 48-28)

#### **■1997**

Season Record - 11-2 (SEC Champions) Final Poll Rank - No. 7 (AP), No. 8 (ESPN-USA Today) Orange Bowl (Nebraska, L, 17-42)

#### **■1998**

Season Record - 13-0 (National/SEC Champions) Final Poll Rank - No. 1 (AP, ESPN-USA Today) Fiesta Bowl (Florida State, W, 23-16)

#### **1999**

Season Record - 9-3 Final Poll Rank - No. 9 (AP, ESPN-USA Today) Fiesta Bowl (Nebraska, L. 31-21)

#### **2000**

Season Record - 8-4 Final Poll Rank - No. 25 (AP) Cotton Bowl (Kansas State, L, 35-21)

#### **2001**

Season Record - 11-2 Final Poll Rank - No. 4 (AP, ESPN-USA Today) Florida Citrus Bowl (Michigan, W, 45-17)

#### **2003**

Season Record - 10-3 Final Poll Rank - No. 15 (AP), No. 16 (ESPN-USA Today) Peach Bowl (Clemson, L, 27-14)

#### **2004**

Season Record - 10-3 Final Poll Rank - No. 13 (AP), No. 15 (ESPN-USA Today) Cotton Bowl (Texas A&M, W, 38-7)

#### **2006**

Season Record - 9-4 Final Poll Rank - No. 25 (AP), No. 23 (USA-Today/ Coaches) Outback Bowl (Penn State, L, 20-10)

#### **2007**

Season Record - 10-4 Final Poll Rank - No. 12 (AP), No. 12 (USA-Today/ Coaches) Outback Bowl (Wisconsin, W, 21-17)

## ▶ Last Time in the **National Polls**

Throughout its history, the University of Tennessee football program has been a regular member of the Associated Press and, more recently, the ESPN/USA Today Coaches polls.

Below is a listing of the last time the Vols were ranked in a particular position in each poll.

Tennessee's last No. 1 ranking came at the end of the 1998 football season after Tennessee's 23-16 win over Florida State in the Tostitos Fiesta Bowl Jan. 4, 1999.

The win garnered Tennessee the undisputed national championship thanks in part to the advent of the Bowl Championship Series, which matched the top two teams in the land in a fight for the national title.

Rank	Associated Press	Coaches ESPN/USAToday
1st	Final 1998	Final 1998
2nd	Dec. 2, 2001	Dec. 2, 2001
3rd	Preseason 2005	Preseason 2005
4th	Aug. 26, 2002	Sept. 11, 2005
5th	Sept. 11, 2005	Preseason 2002
6th	Sept. 4, 2005	Nov. 18, 2001
7th	Oct. 15, 2006	Oct. 2, 2005
8th	Oct. 29, 2006	Oct. 29, 2006
9th	Oct. 31, 2004	Oct. 22, 2006
10th	Sept. 25, 2005	Sept. 29, 2002
11th	Sept. 5, 2006	Sept. 18, 2005
12th	Final 2007	Final 2007
13th	Nov. 5, 2006	Oct. 17, 2004
14th	Nov. 25, 2007	Oct. 1, 2006
15th	Preseason 2007	Nov. 25, 2007
16th	Dec. 2, 2007	Nov. 14, 2004
17th	Dec. 3, 2006	Sept. 12, 2006
18th	Preseason 2008	Preseason 2008
19th	Nov. 18, 2007	Nov. 18, 2007
20th	Oct. 14, 2007	Nov. 16, 1992
21st	Oct. 12, 2003	Nov. 19, 2006
22nd	Nov. 4, 2007	Oct. 14, 2007
23rd	Preseason 2006	Final 2006
24th	Oct. 28, 2007	Nov. 4, 2007
25th	Oct. 7, 2007	Oct. 23, 2005
NR	Sept. 7, 2008	Sept. 7, 2008





### Tennessee Lettermen's T-Club

The University of Tennessee Lettermen's T-Club is open to any person who has been awarded a varsity letter in any NCAA sanctioned sport at UT and is interested in the purposes of the organization. All members who have paid their annual dues should be known as an active member with rights and privileges according to the bylaws.

The Athletic Department, under Mike Hamilton, has made it a top priority to create a warm atmosphere for former Vol athletes on those happy occasions when they return to campus for a visit.

And now, they have a place to congregate in majestic opulence on Saturdays before Tennessee football games. The Lauricella Center for Letterwinners, which opened in the fall of 2008, is located in the northwest corner of Neyland Stadium and constitutes the perfect gathering place. The Center is open two hours before kickoff to lettermen and their guests each home game.

The business office for the Lettermen's "T" Club is located in Thompson-Boling Arena.

#### Lettermen's T-Club

P.O. Box 47 Knoxville, TN 37901-0047 (865) 974-9054 T-club@utk.edu



Condredge Holloway **Executive Director** 



Zibbie Kerin Director

Abernathy, George (Owl) T., C, 1926, 27, Pulaski Ackermann, Norbert J. Sr., C, 1939, 40 (Capt.), Louisville, Ky.

Ackermann, Norbert J. Jr., C. 1963, 64, Chamblee, Ga.

Adams, Mark, TE, 1988, 89, 90, 91, Virginia Beach, Va.

Adams, Ralph, G, 1952, Lawrenceburg Adkins, Stockton, BB, 1955, 56, 57, Union City Aguillard, Kyle, TE, 1977, 78, 79, Port Neches, Texas

Aiello, Sam, OB, 1982, Huntington Beach, Calif. Aiken, Malcolm, T, 1930, 31, 32 (Capt.), Memphis Ainge, Erik, QB, 2004, 05, 06, 07, Hillsboro, Ore. Aitchison, Bret, DE, 1979, Boise, Idaho Akin, Brent, OG, 1978 (Service), Florence, Ala. Alatorre, Steve, QB, 1980, 81, Cypress, Calif. Alexander, Frank, E, 1950, 51, 52, Murphy, N.C. Alexander, Roger, DE, 1998, Paterson, N.J. Alexander, W.C., Sub., 1900 Allen, David C., DB, 1970, 71, 72, Athens, Ga. Allen, Mikki, DB, 1996, 97, 98, 99, Murfreesboro Allen, Jason, DB, 2002, 03, 04 (Capt.), 05

(Capt.), Muscle Shoals, Ala. Allen, Jimmy, TE, 1970, Vincennes, Ind. Allen, John H., RHB, 1929, 30, 31, Elizabethton Alley, E.H. (Herc), RE, 1927, 28, Chattanooga Alston, Chris, C, 1992, Hopkins, S.C. Amonette, Jason, P, 1993 (Service), Nashville Amsler, Greg. RB, 1986, 88, 89, 90, Chatham, N.J. Anderson, Anthony, DB, 2009, Knoxville Anderson, Bill, WB, 1955, 56, 57 (Capt.), Bradenton, Fla. Anderson, Charlie, DE, 1974, 75, 76, Florence, Ala. Anderson, Cory, FB, 2003, 04, 05, 06 Knoxville Anderson, Malcolm S., B, 1932, 33, 34, Tullahoma Anderson, Wendell, RB, 1980 (Service), Knoxville Andridge, Bob (Breezer), HB, 1938, 39, 40, Knoxville Applewhite, J.M., LHB, 1911

Asumnu, Stanley, WR, 2006 (Service), Houston, Texas Arbo, Billy, WR, 1975, 76, 77, 78, Knoxville Archibald, Doug, LB, 1964, 65, 66, Sarasota, Fla. Armstrong, Carlton, RB, 1979, 80, 81, Nashville Armstrong, Jack, BB/QB, 1946, 47, 48, Lenoir City Armstrong, Murray, RE, 1956, 57, 58, Somerville Asbury, E.J., G, 1944, 45, Kenvir, Ky. Aszman, Jim, P. 1986, Cleveland Atchley, Randy, OG, 1984 (Service), Seymour

Atherton, Myles, RB, 1998 (Service), Brandon, Miss. Atkins, Doug, T. 1950, 51, 52, Humboldt Augustine, Pat, RE, 1959, 61, 62 (Capt.), Loretto Austelle, Alfred, T, 1934, Cowan Austin, Raymond, DB, 1993, 94, 95, 96, (Capt.)

Lawton, Okla.

Autry, Keith, OG, 1974, Louisville, Ky. Ayres, Robert, DE 2005, 06, 07, 08 (Capt.) Clio, S.C. Avmett, Julian, C. 1902, 03, Pulaski

## TTTATTTTTTTTT

Bacon, J.B., RE, 1899 Bacon, Pryor E., HB, 1938, 39, Chattanooga Bailey, Carey, DT, 1988, 89, 90, 91, Morgan-

Bailey, Howard H., T, 1932, 33, 34, Knoxville Bailey, John (Skeeter) W., HB, 1938, Portland Baird, Doug, OG, 1987, 88, 89, 90, Waverly Baird, James A., LT, 1896, 97 (Capt.) Baird, Robert R., RT, 1896, 97 Baker, Bill, WB, 1966, 67, 68, Jasper Baker, Carey, RB, 1990, McEwen Baker, Charles F., RG, 1947, 48, 49, Knoxville Baker, Charles B., RT, 1960, Chattanooga Baker, Rashad, DB, 2000, 01, 02, 03 (Capt.), Camden, N.J.

Baker, W.G., FB, 1906, 07, 08, Rockwood Baldini, Ralph, G, 1961, Horseheads, N.Y. Balitsaris, George, FB, 1946, 47, 48, Pittsburgh, Pa. Balitsaris, Mike, E, 1939, 40, 41, Pittsburgh, Pa. Balthis, R.F., Sub., 1901

Balthrop, Joe, OT, 1969, 70, 71, Clarksville Bandemier, Bill, LB, 1973, Bolingbrook, Ill. Banks, James, QB/WR, 2002, 03, Indianapolis, Ind. Banks, Randy, DB, 1990, Knoxville Baracca, Marty, FB, 1960, 61, Blairsville, Pa. Barbish, Bill (Moose), QB, 1951, 52, 53, Cleve-

land, Ohio Barker, Grey, RB, 1995, Humboldt Barksdale, Val, DB, 1977, 78, 79, 80, Harriman Barnes, Brett, LB, 2008 (Service) Knoxville Barnes, William (Billy), E, 1937, 38, 39, Memphis

Barnes, W.O, Sub., 1896 Barnhill, John H., G, 1925, 26, 27 (Capt.), Savannah Barnum, Greg, C, 1999, Killeen, Texas Barron, David, OLB, 1974, 75, 76, 77, Atlanta, Ga. Bartholomew, Ben, FB, 2008, Nashville Bartholomew, Sam. BB, 1937, 38, 39 (Capt.).

Hillsboro, W.Va. Bartholomew, Will, RB, 1998, 99, 00, 01 (Capt.) Nashville

Bass, Ben, T, 1969, Nashville Bass, Vernon, DB, 1984, 85, 86, Gallatin Bates, Bill, DB, 1979, 80, 81, 82, Knoxville Bates, Jim, LB, 1966, 67, Oxford, Mich. Bates, William M., RE, 1893 Batey, Jack S., E, 1924, Lewisburg Battle, Julian, DB, 2001, 02, Royal Palm Beach, Fla. Baucom, Tom. DT. 1967, 68, 69, Nashville Baugh, William M., Sub., 1893 Bayer, J.T., RG, 1909 Bayer, S.D., LT, 1913, 14, 15, Cumberland City

Bayless, John D., QB, 1931, 32, 33, Hinsdale, Ill. Beard, Ed, BB, 1961, Norfolk, Va. Beavers, Brent, DE, 1997, Tazewell, Va. Becker, Hubert, TB, 1947, Tamaque, Pa. Beckler, David, E, 1970, Cleveland

Becksvoort, John, PK, 1991, 92, 93, 94, Chattanooga Beene, F.R., RHB, 1906 Beene, Jones C. Jr., LE, 1901, 02, 03, 04, 05

Beene, L. Phillip, T, 1928, 29, 30, Jasper

Beene, Patton, RHB, 1901, 02 Begnaud, Shane, DB, 1993, 95, 97, Lafeyette, La. Behrens, John, SE, 1975, 76 (Service), Fairfax, Va. Bell, C.A., FB, 1897 Bell, J.D., Sub., 1897 Bell, L.L., RE, 1896 Bellis, Leonard, E. 1945, Philadelphia, Pa. Bellmont, L.T., RHB, 1904 Bennett, Andy, TB, 1969, 71, Tampa, Fla. Bennett, David, DB, 1989, 90, 91, 92, Germantown Bennett, Fred, MG, 1984, 85, 86, Prichard, Ala. Bennett, William R. (Bill), BB, 1956, 57, Elizabethtown, Ky. Bennett, Tom L., DE, 1969, 70, 71, Somerville Benson, Chris, WR, 1989, Ames, Iowa Benton, Charles, DB, 1983, 84, 85, 86, Spring City Bergmeier, Ron, WB, 1947, 48, 49, St. Louis, Mo. Berkhan, Rick, RB, 1977 (Service), Atlanta, Ga. Bernard, George R., FB, 1893 Beron, Billy, TE, 1994, 95, 96, River Ridge, La. Berry, Eric, DB, 2007, 08 (Capt.), 09 (Capt.) Fairburn, Ga.

Berry, James, RB, 1978, 79, 80, 81 (Capt.), Natchez, Miss. Beutel, Jim, BB, 1954, 55 (Capt.), North Tonawanda, N.Y.

Bevans, Mike, C, 1968, 69, 70, Donelson Bevis, William (Billy), B, 1942, 44, 45 (Capt.), Marianna, Fla. Bibee, M. Bert, C, 1932, 33, Jacksboro Bible, Alvah, T, 1970 (Service), Corbin, Ky. Biggers, Kurston, RB, 1999, 00, Nashville Binion, Larry, P, 1995, 96, Mesa, Ariz. Bird, Terry, OT, 1964, 65, 66, Elizabethtown, Ky. Blackstock, William (Bill), QB, 1951, Knoxville Blair, Hal Edward, HB, 1919, 20, 21 (Capt.) Blair, Reuben Moore, LE, 1919, Fayetteville Blake, Tom, T, 1945, Middletown, Ohio Blankenship, Warren, C, 1959, 60, 61, Huntingdon Blaylock, Brad, P, 2001 (Service) Cincinnati, Ohio Blessing, Hugh 1944 Bohannon, WIllie, DE, 2009, Mobile, Ala.

Bolden, Demonte', DT, 2006, 07, 08 Chattanooga Bolton, Chris, LB, 1977, 78, 79, 80, Atlanta, Ga. Bond Robert U., T, 1924, Lenoir City Bone, William (Bill), QB, 1923, 24, Memphis Bonham, Shane, DT, 1992, 93, Fairbanks, Alaska Booker, Ronnie, MG, 1982, Knoxville Bordinger, Don, G, 1951, Williamsport, Pa. Borgognone, Dirk, PK, 1987, Reno, Nev. Boring, Frank (Boomer), T, 1949, 50, 51, Alcoa Boulware, Robert, DB, 2002, 03, 04, Charlotte, N.C. Bourches, Joe E., Sub., 1893 Bourkard, Harrison O., G. 1934, 35, Knoxville Bourne, T.P., Sub., 1900 Bowman, Larry, TE, 1974, Knoxville

Boyd, Samuel B., HB, 1893 Boynton, John, OT, 1965, 66, 67, Pikeville Brackett, H.B. (Deke), OB, 1931, 32, 33, Knoxville Brackney, Rick, DB, 1989 (Service), Knoxville Bradford, Jim B., C, 1919, 20, Memphis Brady, David, OT, 1973, 74, 75, 76, Merritt, Island, Fla. Bradley, Shazzon, DT, 1988, 89, 90, 91, Athens Branch, Rufus C., QB, 1910, 11 (Capt.) 12 Brandau, Arthur A., C. 1942, Baltimore, Md. Brandt, Frederic (Fritz) P., E, 1928, 29, 30, Erwin Brann, Ray O., C, 1958, Knoxville

Braswell, James, DB, 1996, Maryville Breeding, Ken, RE, 1960, 61, Kingsport Brengle, Bobby, TB, 1952, 53, 54, Spring City Bridges, Greg, DB, 1980, Knoxville Bridges, Hal, G, 1956, Chattanooga Briggs, Jesse, RB, 1977, Memphis Brimfield, William, OT, 2009, Norway, S.C. Briscoe, Josh, WR, 2005, 06, 07, 08 Shelby, N.C. Brixey, Tom, LT, 1948, 49, Tullahoma Bronson, Tom, LB, 1987, Brooksville, Fla. Bronson, Tommy E., FB, 1955, 56, 57, Gainesville, Fla. Brooks, Daniel, LB, 2003, 04, Jackson Broome, W. Lloyd, FB, 1938, 40, Knoxville Broug, J.L., LT, 1900, 01 Brown, Bob, G, 1960, Lawrenceburg Brown, Bryce, RB, 2009, Witchita, Kan. Brown, C.D., HB, 1892 Brown, Chris, TE, 2004, 05, 06, 07, Destrehan, La. Brown, Earle W., G, 1939, 45, Knoxville Brown, Eddie, DB, 1971, 72, 73 (Capt.) Guild Brown, Eric, LB, 1996, 97, Edmond, Okla. Brown, Fred (Bo), E. 1923, 24, 25, Cleveland Brown, Herbert T., G, 1928, 29, 30, Nashville Brown, Jake, DS, 2008 (Service), Conway, S.C. Brown, James P., RT, 1892, 93 Brown, Jonathan, DE, 1994, 95, 96, 97, Tulsa,

Brown, Kenny, LT, 1960, 61, 62, Gallatin Brown, Laron, WR, 1983, Dayton, Ohio Brown, Richard, DT, 1984, 85, Riviera Beach,

Brown, Terry, DB, 1983, 84, 85, 86, Macon, Ga. Brown, Tony, WR, 2001, 02, 03, 04 (Capt.), Lauderdale Lakes, Fla.

Brown, Travis, DB, 1998 (Service), Memphis Brown, Victor, DB, 1992, 93, Savannah, Ga. Brown, W.C., Sub., 1906

Brown, W.P., LT, 1908

Brown, Wes, DE, 2006, 07, 08, 09, Athens, Ala. Browne, David, C, 1968, 69, 70, Birmingham, Ala. Brozowski, John, T, 1969 (Service), Allentown, Pa. Bruhin, John, OG, 1985, 86, 87, Knoxville Brunson, Mario, RB, 1990, 91, 92, 93, Portsmouth, Va. Bryan, C.L., QB, 1899

Bryson, G.G., HB, 1899

Bryson, Shawn, RB, 1995, 96, 97, 98, (Capt.)

Franklin, N.C. Bryson, William J., FB, 1940, Asheville, N.C. Buckingham, H.L., C, 1910 Buckingham, T.N. (Nash), FB, 1901, 02 (Capt.) Bullard, Ralph, OT, 1974, 75, 76, 77, Atlanta, Ga. Burdette, A.M., Sub., 1906, 07 Burdette, George M., G, 1923, 24, 25, Lenoir City Burgess, Robert E., G., 1927, Knoxville Burke, Greg, PK, 1989, 90, Key Biscayne, Fla. Burklow, Sammy, FB, 1956, 57, 58, Hazard, Kv. Burnett, Jon, DE, 1973, Knoxville Burnett, Kevin, LB, 2000, 01, 03 (Capt.), 04 (Capt.)

Carson, Calif. Burnham, Bruce, G, 1954, 55, 56, Danvers, Mass. Burns, Mark, LB, 1979, 80, 81, Hunstville, Ala.

Burton, Lee Otis, DT, 1978, Americus, Ga. Burton, Shane, DT, 1992, 93, 94, 95, Catawba, N.C. Bush, Wayne, TB, 1962, 63, Nashville

Butcher, Elvin, C, 1925, 26, 27 Butler, Dan, T, 1951, 53, Norfolk, Va. Butler, Ed, TE, 1999, 00, 01, Huntsville, Ala. Butler, Johnny W., QB, 1939, 40, 41, Knoxville Buxton, Buck, DT, 1996, 97, Girard, Ga. Bybee, Joe T., E. 1927 Byrd, Ray, FB, 1951, 52, Knoxville

## TTT CTT

Cafego, George QB, 1937, 38, 39, Scarbro, W.Va. Caldwell, Chan, E, 1945, 46, 47, Knoxville Caldwell, J.A., RE, 1902, 03, 04, 05 Caldwell, J.H. Jr., LHB, 1903, 04, 05 Caldwell, Lamar, LB, 1970, 71, 72, Memphis Caldwell, Mike, OT, 1972, 73, 74, Birmingham, Ala. Callahan, P.H., B, 1914

Callaway, Richard, TB, 1967, 68, 69, Eau Gullie, Fla. Callaway, Tom, MM, 1967, 68, 69, Welch, W.Va. Cameron, Bill, DT, 1963, 64, 65, Raeford, N.C. Cameron, A.D. (Scotty), HB, 1912, 14, 15, Chicago, III.

Campbell, Bo, RB, 1995, Franklin Campbell, Corey, DB, 2003, 04, 05, Spring, Texas Campbell, David, DE, 1971, 72, 73, Nashville Campbell, Earl, G, 1950, 51, 52, Elizabethton Campbell, Eric, DB, 2000 (Service), Franklin Campbell, Josh, DS, 1998 (Service), Knoxville Campbell, Kenneth, RB, 1990, 91, Chattanooga Campbell, M.R., T, 1896, 99, Tullahoma Campbell, L. Roe, QB, 1920, 21, 22, 24, Greeneville Campbell, Tony, LB, 2000, 01, Athens, Ga. Canale, Frank, WB, 1962, Memphis Canale, George, TB, 1960, 61, 62, Memphis Canale, Whit, WB, 1962, 64, Memphis Canini, Pat, FB, 1963, Columbus, Ohio Cannon, Bram, H, 2008, 09, Memphis Cannon, Gary, KS, 1960, 61, Ft. Lauderdale, Fla. Cannon, R.L., HB, 1892

Cannon, Sinclair, DB, 2005, 06, 07, Greer, S.C. Cantrell, Craig, LB, 1979, Knoxville Cantrell, Edd M., E, 1953, 54, 55, 56, Sparta Careathers, Paul, RB, 1972, 73, 74, Lafeyette, Ga.

Carmichael, Nick, DB, 1971, 72, 73, Atlanta, Ga. Carpenter, Don, DB, 1969, 70, Providence, R.I. Carr, Hilrey, FB, 1956, Livingston Carr, Marcus, TE, 1999 (Service), Kingsport Carroll, Alonzo M. Jr. (Goat), LE, 1911, 12, 13, 14 Carroll, Steve, DT, 1967, 68, 69, Chattanooga Carter, Al, TB, 1955, 56, 57, Sarasota, Fla. Carter, Dale, DB, 1990, 91, Oxford, Ga. Carter, George, E, 1950, Farmville, Va. Carter, Howard, DT, 1976 (Service), Murfreesboro Carter, J.W., FB, 1959, 60, 61, Wise, Va. Carter, Tony, OLB, 1984 (Service), Nashville Carter, Vince, WR, 1984, 85, 86, Nashville Cartwright, Jim, BB, 1958, 59, 60, Athens Casteel, Mike, DT, 1980, 81, 82, Maryville Catanzano, Jon, DB, 2005 (Service) Murrysville, Pa. Cates, Clifton B., LT, 1914, 15 Chadnock, John, G, 1944, 45, Steubenville, Ohio Chadwell, James J., T, 1942, Kingsport

Chadwick, Dennis, WR, 1970, 71, 72, Decatur, Ga. Chadwick, Walter, TB, 1965, 66, 67, Decatur, Ga. Chambers, Harold, RT, 1960, Danville, Ky. Champion, Toby, OG, 1998, 99, 00, Humboldt Chancey, Ralph E., FB, 1946, 47, 48, 49 (Capt.), Cleveland Chancey, Steve, FB, 1971, 72, 73, Knoxville Chandler, Allen E., C. 1942, Johnson City Chandler, H.C., HB, 1913 Chang, Peter, DB, 2005 (Service) Syracuse, Ind. Chapman, D.C., QB, 1896 Chapman, Joey, PK, 1990, 91, 92, 93, Franklin Chapman, Ray M., C, 1953, LaFollette Chauvin, Christian, PK, 2001 (Service) Metairie, La. Chavis, John, DT, 1977, 78, Dillon, S.C. Christian, Bill, DT, 1977, 79, Indiana, Pa. Christmas, E.K., 1924, Morristown Cifers, Ed, E, 1938, 39, 40, Kingsport Cifers, Robert G., HB, 1941, 42, Kingsport Cissell, Don, RT, 1959, 60, Louisville, Ky. Clabo, Neil, P, 1972, 73, 74, Knoxville Clabo, Phil, OT, 1973, 74, 75, Knoxville Clark, Vince, DB, 1982, 83, 84, Del Ray Beach, Fla. Clausen, Casey, QB, 2000, 01, 02, 03 (Capt.), Northridge, Calif.

Clausen, Rick, QB, 2004, 05 (Capt.), Thousand Oaks, Calif.

Claxton, J.O. (Jim), C, 1932, 33, 34, Knoxville Clay, Boyd, T, 1937, 38, 39, Old Hickory Clayton, Rufus, QB, 1922, Corydon, Iowa Clemmens, Bob B., HB, 1921, Maryville Clemmer, James H., E. 1930, 31, Benton Cleveland, Terence, WR, 1986, 87, 88, 89, Sweetwater Clifton, Chad, OT, 1996, 97, 98, 99 (Capt.), Martin Clinkscales, Joey, WR, 1984, 85, 86 (Capt.), Knoxville Cloninger, Bob O., C, 1952, 53, Chattanooga Cobb. Reggie, RB. 1987, 88, Knoxville Cochran, E.R., LE, 1906 Cockrell, Alan, QB, 1981, 82, 83, Joplin, Mo. Cody, J.R., C, 1907, Arlington Cofer, Joe, DB, 1982, 83, 84, Knoxville Cofer, Mike E., TE, 1979, 80, 81, Chamblee, Ga.

Cofer, Mike L., DE, 1979, 80, 81, 82 (Capt.), Knoxville Coffey, Bryan, DB, 1985, Shalimar, Fla. Coffey, Charles, G, 1953, 54, 55, Shelbyville Coffman, Leonard, FB, 1937, 38, 39, Greeneville Coggins, Roger, BB/QB, 1948, 49, Portsmouth, Va. Coker, LaMarcus, TB, 2006 Antioch Cole, Bill, DB, 1973, 74, 75, Church Hill

Cole, Jeff, OLB, 1983 (Service), Carthage Cole, Harry A., RT, 1910

Coleman, B.J., QB, 2008, Chattanooga Coleman, Chuck, RB, 1981, 82, 83, Louisville, Ky. Coleman, Cosey, OT, 1997, 98, 99, Clarkston, Ga. Coleman, Jimmy L., E, 1938, 39, 40, St. Albans, W.Va. Coleman, Jeff, DT, 1995, 96, 97, 98, Gaffney, S.C. Coleman, Lee, DT, 1969, Raleigh, N.C.

Coleman, Reggie, OT, 1999, 00, 01, Jonesboro, Ark. Coleman, Wayne A., BB, 1960, 61, 62, Miami, Fla. Colhoun, Adams, Sub., 1897

Collier, Harris T., C, 1893 Colquitt, Britton, P, 2005, 06, 07, 08 Knoxville Colquitt, Craig, P, 1975, 76, 77, Knoxville Colquitt, Dustin, P, 2001, 02, 03, 04, Knoxville Colquitt, Jerry, QB, 1991, 92, 93, 94, Oak Ridge Colquitt, Jimmy, P, 1981, 82, 83, 84, Knoxville Colston, Travis, LB, 1999, 00, Marshville, N.C. Combs, Lewis, RB, 1982 (Service), Bluff City Cone, Steve, OG, 1973, 74, Lawrenceburg Connelly, Robert C., 1941 Cook, John, TE, 1982, 83, 84, Knoxville Cook, Xavier, DB, 1982, Memphis Cooper, Kenneth, RB, 1981, 82, 83, 84, Huntsville, Ala. Cooper, Kevin, FB, 2008, 09, Chattanooga Cooper, Richard, DT, 1984, 85, 87, Memphis Cooper, W.C., LHB, 1948, 49, 50, Knoxville Cooter, Jim Bob, QB, 2006 Fayetteville Copeland, Jeremaine, WR, 1995, 96, 97, 98, Harriman Corby, Graff, WR, 1996, 97, Knoxville Cornick, T.R., RT, 1899 Costello, Mike, C, 1959, Springfield, Ohio Cottam, Brad, TE, 2004, 05, 06, 07, Germantown Cottam, Jeff, TE, 2006, 07, 08, 09, Germantown Cotton, Jackie, MM, 1963, 64, 65, Memphis Cottrell, C.B., Sub., 1907 Covington, C. L., LE, 1903 Cox. J.T., RT, 1901, 02 Cox. John B. 1891, 92 Cox, Morgan, DS, 2007, 08, 09, Collierville Cox, William G. 1929, 31, RE, Sevierville Cozart, Joe, DB, 1981, 82, Sweetwater Craig, George P., B, 1933, 34, 35 Craig, T.E., RT, 1899, Sherman, Texas Crain, Michael, DE, 2007 (Service) Jacksonville, Fla. Crawford, Denver, T, 1942, 46, 47 (Capt.), Kingsport Crawford, Edwin S., T. 1934, 35 Crawford, Frank J., T, 1935, 36, 37 Crawford, S.D., QB, 1901, 02 Creamer, Andre, DB, 1984, 85, 86, 87, Baltimore, Md. Creer, Lenon, RB, 2007, 08 Tatum, Tex. Crompton, Jonathan, OB, 2006, 07, 08, 09 (Capt.), Waynesville, N.C. Crosby, Phillip, RB, 1997, 98, 99, Bessemer City, N.C. Cross, Roy L., E, 1942, 45, Knoxville Crossley, Andrew, FB, 2003 (Service), Talbott Crowson, Larry, OB, 1951, Sheffield, Ala. Crutchfield, Todd 1987, ILB, (Service), Charleston, W.Va. Cruze, Kyle (Buddy), E, 1955, 56, Knoxville Cummins, Charles L. Sr., LE, 1919, 21, Fayetteville Cummins, Charles L. Jr., LE, 1949, Hartsville Cunningham, Chad, KS, 2007, 08, 09, Dawsonville, Ga. Cunningham, Mike, OG, 1976, 77, Knoxville Cunningham, Rory, OG, 1980, Mableton, Ga.

Cvetnick, John, FB, 1954, Century, W.Va.

Daffer, Ted, G, 1949, 50, 51, Norfolk, Va. Dafney, Bernard, OT, 1990, 91, Los Angeles, Calif. Dalton, Benny, DB, 1968, 69, Walland Dalton, Bob, RG, 1961, 62, 63, Walland Dalton, Ray, LE, 1962, Franklin Dalton, Terry, SE, 1966, 67, 68, Goodlettsville Daniels, Terry, DB, 1979, 80, 81, Miami, Fla. Daniels, Tim, OG, 1979, Massilon, Ohio Danychuk, Bill, T, 1964, Lachine, Quebec, Canada Darden, Brian, RB, 1996, 97, Vicksburg, Miss. Darty, Landon, LE, 1955, 56, 57, Carbon Hill, Ala.

Darville, Steven, DT, 2008 (Service) Rome, Ga. Davis, Antone, OT, 1987, 88, 89, 90, Fort Valley, Ga. Davis, Bob, C, 1949, 50, 51, Bluefield, W.Va. Davis, Charles, DB, 1983, 84, 85, 86, New Paltz, N.Y. Davis, Dorian, LB, 2006, 07, Iowa City, Iowa Davis, Harlan, WR, 1990, Metarie, La. Davis, Jabari, TB, 2001, 02, 03, 04, Stone Mountain, Ga. Davis, John (Tex), E, 1951, 52, Bogata, Texas Davis, Keith, RB, 1985, 86, 87, 88, Nashville Davis, Kevin, DE, 1974, 75, 76, Rome, N.Y. Davis, Ronald, DB, 1991, 92, 93, 94, Bartlett Davis, Steve L., DE, 1977, 78, 79, Knoxville Davis, Vando, RB, 1986, 87, 88, Wilmington, Del. Dawson, D.A., RHB, 1912, 13 Days, Kelly, DB, 1987, 88, 89, 90, Dayton, Ohio Deaver, Everett E. H., G, 1924, Knoxville Decker, James Quinn, FB, 1928, 29, 30, Nashville DeFillippo, Joe, RB, 1975 (Service), Lancaster, Ohio DeHart, Dick, QB, 1966 (Service), Bridgeport, Conn. DeLong, Keith, ILB, 1985, 86, 87, 88 (Capt.), Lawrence, Kan.

DeLong, Ken, TE, 1967, 68, 69, Norfolk, Va. DeLong, Steve, G, 1962, 63, 64 (Capt.), Norfolk, Va. DeLucca, Jerry, TE, 1954, 55, Peabody, Mass. Demastus, Mike, C, 1974, 75 (Service), Murfreesboro DeMelfi, Joe, C, 1962, Berwick, Pa. Denbo, Don, OG, 1968, 69, 70, Pulaski Denlinger, H.K., 1891, HB, (Capt.) Denney, Austin, TE, 1965, 66 (Capt.) Nashville Denson, Keith, DB, 1988, 89, Orville, Ohio Derryberry, F. Woodrow, B. 1935, 36, Columbia Derryberry, O. Merton, LE, 1930, 31, Columbia Derryberry, W. Everett, HB, 1925, 27, Columbia Derwin, Jim, TB, 1963, Wyandotte, Okla. Dickens, Phil W., B, 1934, 35, 36, Hartsville Dickerson, Calvin, MG, 1981, Memphis Dickerson, Mondre, DT, 2002, 03, Memphis Dickey, Daryl, QB, 1984, 85, Gainseville, Fla. Dietzen, Walter N., HB, 1919, 20, 21, South Pittsburg

Dilemme, Bill, RB, 1991, Longwood, Fla. Dinges, D.C., LG, 1907 Dingus, Vic, DE, 1967, 68, 69, Kingsport Diogu, Eric, TE, 1996, 97, 98, Garland, Texas Disney, Theodore E. (Ty), HB, 1929, 30, 31, Greenville Disspayne, Elmer, E, 1939, Nashville Ditmore, Frank M., E, 1934, 35, Etowah Ditmore, J.M., RT, 1958, Clarksville Doak, Alf, T, 1920, Tusculum Dobelstein, Bob, G, 1942, 44 (Capt.) 45, Bridgeport, Conn.

Dobelstein, Russ, LT, 1944, 45, 46, Bridgeport, Conn. Dockery, Rex, LT, 1963, Cleveland Dodd, Robert Lee (Bobby), QB, 1928, 29, 30, Kingsport Dodson, Richard B., FB, 1925, 26, 27 Donahue, Ken, T. 1949, 50, Corryton Donaldson, R.C., C. 1896 Donaldson, W.J., LE, 1906 Donelson, A.J. Jr., LHB, 1911, 12 Doolin, Phil, DE, 1973, Rome, Ga. Dorsey, Albert, HB, 1965, 67, Tampa, Fla. Dorsey, Richard T., B, 1932, 33, 34, Memphis

Dotson, Dewayne, DE, 1989, 90, Hendersonville

Dougherty, Joe Q., T, 1933, 35, 36, Gate City, Va.

Dougherty, Nathan W., RT, 1906, 07, 08, 09 (Capt.), Powell Station Douglas, A.H., LHB, 1901, 02 Douglas, Aaron, OT, 2009, Maryville Douglas, Cody, OT, 2002, 03, 04, 05 (Capt.), La Margue, Texas Douglas, David, OT, 1984, 85, Spring City Douglas, Steve, DT, 1983, 84, Spring City Downey, Pat, BB, 1962, 63, Montgomery, Ala. Drost, Ray, G, 1942, 46, 47, Scranton, Pa. Drummond, Keith, E, 1954, 55, Mt. Pleasant, Texas Drummonds, Ronnie, DE, 1968, 69, 70, Knoxville Dudley, Bubba, QB, 1969, Nashville Duff, Bill, DT, 1994, 95, 96, 97, Delran, N.J. Dumont, Guillaume, OG, 2003 (Service), St. Hubert, Ouebec Duncan, Alan, PK, 1978, 79, 80, Norris Duncan, Clark, DB, 1977, 78, 80, Erwin

Duncan, Clyde, WR, 1981, 82, 83, Oxen Hill, Md.

Duncan, Edwin Cheek, HB, 1936, 37, 38, Decaturville

Dunkin, Jim, OLB, 1983, 84, Bakersfield, Calif.

Dutton, Cliff, WR, 1992, Sykesville, Mo.

Duvall, Jim, TE, 1975, 76, 77, Tullahoma

Earl, Richard, OT, 1970, 71, 72, Petersburg, Va. Eblen, R. Hooper, B. 1935 Edgmon, Sam, FB, 2009, Pulaski Edmiston, Don (Speedy), T, 1939, 40, 41, Midland, Fla. Edmonds, Derrick, DB. 1996, 97, 98, 99.

Tampa, Fla. Edmonds, H.M., RHB, 1896, 97, 1900, York, Ala. Edmonds, Oscar 1944, Knoxville Edwards, Anthony, DE, 1969, 70, 71, Kingsport Edwards, Skip, DB, 1964, 66, Ocala, Fla. Eichholtz, Bill, WR, 1984, Knoxville Eicholtz, Cory, DB, 2009, Knoxville Eldred, Ralph E., E, 1936, 37, 38 Elkas, Ray, LG, 1948, 49, Pawtucket, R.I. Elkins, L.E., Sub., 1910 Elliott, Frank S., T, 1925, 27 Ellis, Carl, T, 1963, 64, Mulberry, Fla. Ellis, Dick, T, 1967, Tullahoma Ellis, J.B., G, 1931, 32, 33, Halls Ellis, Shaun, DE, 1997, 98, 99, Anderson, S.C. Ellspermann, Steve, C. 1966 (Service), Ocala, Fla. Elmore, James W., HB, 1925, 26, 27, Knoxville Elmore, Kent, P, 1988, 89, Apopka, Fla. Emanuel, Frank, LB, 1963, 64, 65, Newport News, Va. Embry, Jim, LB, 1974, Louisville, Ky. Emendorfer, Bill, OG, 1970, 71, 72, Cleveland Emert, Justin, OT, 1998 (Service), Rockford Emery, John, DE, 1993, 94, Norco, La. Emmons, Bobby, RB, 1976, 77, 78, Fayetteville Emory, Bill, LHB, 1915, 16 Emory, David, BB, 1957, Knoxville England, Lee, WR, 1987, 88, 89, Gallatin Ensley, Jerry, WB, 1960, 61, 62, Chandler, N.C. Epperson, Harry G., B, 1935, 36 Epps, Cortney, WR, 1994, Dallas, Texas Epstein, Adam, PK, 1988, East Amherst, N.Y.

Epstein, Jason, KS, 1992 (Service), East Amherst, N.Y.

Ernsberger, Dick, FB, 1949, 50, 51, Mansfield, Ohio

Etter, Gene, TB, 1958, 59, 60, Chattanooga Evans, Art, DB, 2008, 09, Lakeland, Fla. Evans, Joe, OB, 1919, 20

Evey, Dick, RT, 1961, 62, 63, Springfield, Ohio

Fagan, Jomo, WR, 2002, 03, 04, Plantation, Fla. Fair, Dale, FB, 1974, Elizabethton Fair, Terry, DB, 1994, 95, 96, 97, Phoenix, Ariz. Faircloth, Mallon, TB, 1961, 62, 63, Cordele, Ga. Fairfield, C.D., Sub., 1897, Oak Grove Falco, Joe, DT, 1963, 64, Bridgeport, Conn. Farmer, Joel, C, 1983, 84, 85, Knoxville Farrar, Scot, OT, 1976, 77, Manchester Faulkner, Craig, WR, 1990, 91, 92, 93 (Capt.). Richmond, Ky.

Faust, Hugh D., QB, 1930, Knoxville Fayton, C.J., WR, 2002, 03, 04, 05, Virginia Beach, Va. Feathers, Beattie, B, 1931, 32, 33, Bristol, Va. Fellows, Roshaun, DB, 2004, 05, Warren, Ark. Felty, Gene, C, 1949, 50, Bristol Fender, M.W., FB, 1912 Ferris, Charles E., RT, 1892 Fielden, Alan, RE, 47, 48, 49, Knoxville Fields, Brad, DT, 1979 (Service), Ashland City Fields, Earnest, LB, 1988, 89, 90, 91 (Capt.),

Filson, Dave, LB, 1968, 69, Nashville Finch, Kelsey, RB, 1976, 77, 78, Sheffield,

Finlayson, Jake, TE, 2002, 03, 05, Selmer Finlayson, John, TE, 1998, 99, 00, 01 Selmer Finney, James I., C, 1928, 29 Fisher, Armandos, LB, 1993, East St. Louis,

Fisher, Bob, T, 1951, 52, 53, Cleveland, Ohio Fisher, Buddy, RE, 1961, 62, 63 (Capt.), Maxwell, Va. Fisher, James C., RT, 1892, 93 Fisher, Jody, C, 1941, 42, Bluefield, W. Va.

Fisher, John, C, 1988, 89, 90, 91 (Capt.), Milan Fisher, Lavoisier, ILB, 1982, 83, 84, 85, Nash-

Fisher, Tom, LB, 1964, 65, Brooksville, Fla. Fisher, Walter, DE, 2006, 07, 08, Nashville Fitchpatrick, Tim. WR, 1973, 74, 75, Doraville, Ga.

Fitzgerald, Jeremy, RB, 1997, Dayton Fitzgerald, Maurice (Buck), DB, 1998, 99, 00, 01, Nashville

Fleming, Cory, WR, 1990, 91, 92, 93 (Capt.), Nash-

Fleming, Troy, FB, 2000, 01, 02, 03, Franklin Fletcher, Mark, DB, 1988, 89, 90, 91, Cincinnati, Ohio Flora, Charles, E, 1949, 50, Danville, Va. Flowers, George, HB, 1924, Covington Flowers, Richmond, WB, 1966, 67, 68, Montgomery, Ala.

Foley, Kevin, RB, 1996, Gatlinburg

## **Retired Numbers**

The 2005 ceremonies to retire the jerseys of Doug Atkins (91), Peyton Manning (16) and Reggie White (92) brought the list of retired jersey numbers at Tennessee to seven. This includes the four former Vol players, Clyde (Ig) Fuson (62), Rudy Klarer (49), Bill Nowling (32), and Willis Tucker (61), who died in World War II and had their jerseys retired in 1946. Ceremonies were held during the 2006 UT-Air Force game to officially memorialize those four players kills in World War II.



## **Peyton Manning** Ceremony Oct. 29, 2005

Manning is the most decorated athlete in UT history. He left Tennessee as the SEC's all-time leading passer with 11,201 yards, setting 42 passing records during his Vols career that included two NCAA, seven SEC and 33 UT marks.

Off the field, Manning won the Draddy Award as National Scholar-Athlete of the Year in 1997 and graduated in three years with a degree in speech communications. He graduated with the highest grade-point average (3.61) in his field.

During his pro career, Manning has earned Pro Bowl honors 10 times in his 12 seasons played and garnered an NFL-record four MVP awards (2004, 05, 08, 09), Manning has led the Colts to two Super Bowl appearances (XLI & XLIV) including XLI MVP honors following a 29-17 triumph over the Chicago

He threw an NFL-record 49 touchdown passes in 2004 and already has 366 for his career. Manning's career total of 50,128 passing yards stands fourth on the NFL all-time list.

#### ■ Retiring Jersevs

In 2005, Tennessee instituted criteria to retire additional numbers. Those criteria include, but are not limited to: candidates must be recognized as good citizens and have a minimum of five years between the candidate's UT football career and consideration of this honor. A candidate must have achieved three of the following five collegiate honors: induction into the National Football Foundation and College Hall of Fame, Southeastern Conference (SEC) Player of the Year, Consensus All-America, Heisman Trophy winner, and have won one of the following general athletic/academic or non-position specific awards: Sullivan Award, SEC Athlete of the Year (all sports) or Draddy Award.



**92** Reggie White Ceremony Oct. 1, 2005

White, who died Dec. 26, 2004, at the age of 43, collected a school-record 32 sacks in his four years with the Vols to establish himself as the most prolific pass rusher in Tennessee history. Fifteen of those sacks came in his senior year of 1983, a campaign former Vols head coach Phillip Fulmer called the "most individually dominant season I've ever seen."

Known as the "Minister of Defense." White went on to a 17-year pro football career, retiring as the NFL's all-time sack leader with 198. He was elected to the College Football Hall of Fame in 2002. He graduated from Tennessee in 1990.



**Doug Atkins** Ceremony Nov. 19, 2005

Doug Atkins is considered by many to be the greatest defensive end in football history. After originally signing with UT on a basketball scholarship, Atkins went on to gridiron All-America status in 1952, was the only player to be unanimously named to the All-SEC Quarter Century Team (1950-74) and was selected SEC Player of the Quarter Century. Atkins retired with the most NFL games played (205) by a defensive lineman. The Vols went 29-3-1 with Atkins on the field and won the 1951 national championship.

■ Four Vols who died during World War II had their jerseys retired in 1946. Ceremonies were held in 2006.



**62** Clyde (lg) rusuii (Marcii 11, 1923 — Dec. 4, 1944), a native Clyde (Ig) Fuson (March of Middlesboro, Ky., and fullback on the 1942 team, shared playing time with Nowling. Ig had a younger brother, Herschel (Ug) Fuson, who was a freshman on the 1942 team.



**49** Rudy Klarer (March 9, 1923 — Jan. 6, 1945) was a reserve guard in 1941 and starter in 1942, from Louisville, Ky.



**32 Bill Nowling** (Aug. 8, 1920 — Aug. 9, 1944), a fullback 1940-42, from St. Petersburg, Fla., was a three-year starter.



Willis Tucker (May 10, 1918 — Nov. 28, 1944), a graduate of Knoxville High School, earned a Vol football letter in 1940 and was a sprint star on the track team.

Folsom, Derrick, LB, 1989, Valdosta, Ga. Fonde, C.H., RHB, 1910, 11, 12 (Capt.) Ford, Chester, RB, 1994, 95, 96, Danville, Ky. Ford, Glenn, RB, 1979, 80, Greensboro, N.C. Foster, Arian, RB, 2005, 06, 07, 08, San Diego,

Foster, Clifton, DB, 1983 (Service), Alexandria, Va. Foster, Ramon, G, 2005, 06, 07, 08 (Capt.), Henning Fowler, W. S. (Monk), WB, 1947, Phillips, Texas Fox, D.N., LT, 1904, Knoxville Fox, R.E., LHB, 1904, Knoxville Foxall, Joe, LG, 1960, 61, 62, Nashville Foxx, Bob, HB, 1938, 39, 40, Knoxville Foxx, Frank, RB, 1976, 77, 78, Knoxville Francis, Hugh, HB, 1919 Francis, J.H., Sub., 1910 Francis, Jeff, QB, 1985, 86, 87, 88, Mt. Prospect, III. Francis, John, T, 1941, 46, 47, Knoxville Frank, Milton, G, 1931, 32, 33, Nashville Franklin, Aubrayo, DT, 2001, 02, Johnson City Franklin, Cov. RG, 1958, Madisonville Franklin, John, T. 1930, 31, 32, Covington Franklin, L.D. 1908, 09 Franklin, Mack, E, 1951, 52, 53 (Capt.), Madisonville Franklin, Robbie, OG, 1964, 65, 66, Knoxville Frazier, Bobby, DE, 1963, 64, 65, Bartow, Fla. Frazier, Savion, LB, 2007, 08, 09, Woodbridge,

Freeman, Brent, DB, 2008 (Service), Suwannee, Ga. Freeman, Dewayne, WR, 1992, Hagerstown, Md. French, F.D., RG, 1900, Marvville Frere, Rob, DT, 1970, 71, 72, Annandale, Va. Frere, Ron, OT, 1972 (Service), Annandale, Va. Frogg, Michael, C, 2006, 07, Kingston Frogg, Sammy, P, 2000, Kingston Frost, Ken, LT, 1959, 60, Brentwood Frost, Tim. DB, 1992, Scottdale, Ga. Fuhler, Tom, DT, 1990, 91, Crystal Lake, III. Fuller, Ben F., G, 1927, 28, 29, Dyersburg Fuller, C.J., QB, 1902, 03, Memphis Fulmer, Phillip, OG, 1969, 70, 71, Winchester Fulton, Charles, TB, 1965, 66, 67, Memphis Fulton, Robert W., T, 1935, 36 Furlow, Derrick, DB, 2009, Atlanta, Ga. Furnas, Doug, RB, 1981, 82, Commerce, Okla. Furnas, Mike, OG, 1982, 83, Commerce, Okla. Fusco, Ryan, PK (Service) 2005, Memphis Fuson, Clyde (Ig), FB, 1942, Middlesboro, Ky.

Gaffney, James T., HB, 1941, 42, Cumberland, Md. Gaines, Antonio, DB, 2004, 05, 06, 08, Covington Gaines, Cory, DB, 1995, 96, 97, Baton Rouge, La. Gaines, Greg, DB, 1978, 80, Nashville Gaines, Teddy, DB, 1998, 99, 00, 01, Kingsport Gaither, Omar, LB, 2002, 03, 04, 05, Charlotte, N.C. Galbreath, Harry, OG, 1984, 85, 86, 87 (Capt.), Clarksville Galiffa, Art, QB, 1964, 66, Donora, Pa. Gallagher, Joe, OG, 1973, 74, 75, 76, Chester, Pa. Galyon, Scott, LB, 1992, 93, 94, 95 (Capt.), Seymour Gamble, A.M., RG, 1899 Gamble, R.M., E/OB, 1901, 02

Gammage, Elliott, OT, 1965, 66, 67, Cedartown Ga. Gandy, Richie, OT, 2004, 05, Darlington, S.C. Gann, Gene, BB, 1960, 61, Tuscaloosa, Ala. Garmon, Bob, P, 1985, 86, 87, Birmingham, Ala. Garner, Charlie, RB, 1992, 93, Falls Church, Va. Grim, W.H., E. 1904 Garner, Hugh, WB, 1952, 53, 54, LaFollette Gault, Willie, WR, 1979, 80, 81, 82, Griffin, Ga. Gauze, J.W., C, 1911 Gayles, Mike, FB, 1974, 75, 76, Cincinnati, Ohio

Gaylor, Jim, PK, 1975, 76, 77, Nashville Gearing, Paul, LT, 1946, 47, 48, 49, Manongahela, Pa. Gebhardt, W.T., RT, 1892

Geisler, J.V., RE, 1911, 12 Gentry, Mack, DT, 1964, 65, 66, Knoxville Gerardi, Greg, OT, 1990, Irvine, Calif. Getteys, P.W., RHB, 1902

Gettys, R.E., HB, 1899 Gibson, Brent, C, 1993, 94, 95, 96, Canton, N.C. Giddens, Clarence E., C, 1934, 35

Gillem, Adam, DE, 2007 (Service), Knoxville Gillespie, Charles, OT, 1979, 82, Spring City Gilliam, Jim, DS, 1991, Gallatin Glascott, Bob, FB, 1956, Philadelphia, Pa.

Glass, Glenn, TB, 1959, 60, 61, Clewiston, Fla. Gleaves, Bob, BB, 1956, Shelbyville Glover, Jimmy, MM, 1965, 66, 67, Lafayette Godzak, Ed, WB, 1952, Webster, Pa.

Gold, Bill, FB, 1941, 42, 46, Brockton, Mass. Golden, Tad, DB, 1998, 99, 00, 01, Lithonia, Ga. Gonce, J.W., G, 1903

Gooch, Mike, OT, 1965, 67, 68, Florence, Ala. Gooden, Bernard, OG, 1999, 00, Bradenton, Fla. Goodin, Chad, C, 1989, Englewood Goodin, Matt, DT, 1998 Englewood

Goodrich, Dwayne, DB, 1996, 97, 98, 99, (Capt.) Oak Lawn, III.

Goodrich, Guinn B., G, 1932, 33, Nashville Gordon, Bobby, TB, 1955, 56, 57, Pulaski Gordon, Milton, ILB, 1986, Jacksonville, Fla. Gordon, Rodney, OT, 1990, 91, 92, Toledo, Ohio Gordy, John, T, 1954, 55, 56 (Capt.), Nashville Gowdy, Jerry, LE, 1962, 63, North Charleston, S.C. Graddy, Sam, WR, 1985, 86, Atlanta, Ga. Graham, Bobby, WR, 1999, 00, 01, Statesville, N.C. Graham, Conrad, DB, 1970, 71, 72, Winston-Salem, N.C. Graham, J.H., LG, 1910 Graham, Jay, RB, 1993, 94, 95, 96 (Capt.), Concord, N.C.

Graham, Joe, OG, 1964, 67, Fayetteville Grant, Deon, DB, 1997, 98, 99, Augusta, Ga. Grant, Jason, DE, 1997 (Service). Brentwood Grant, Stan, DB, 1976, Boise, Idaho Granzow, Judd, LB, 1998, 99, Granada Hills, Calif. Gratz, Bobby, OG, 1963, 64, 65, Morristown Graves, Samuel Ray, C, 1940, 41 (Capt.), Knoxville Gravitt, Mitchell, TE, 1973, Hixson Grav, Glenn, RE, 1963, 64, 65, Augusta, Ga. Green, Louis A., RT, 1926, Gallatin Green, T.B., LG, 1900, 01, 02, 03 (Capt.)

Green, Ron, DT, 1995, 96, 97, 98, Severna Park, Md. Greene, Ben, DB, 2004, 05, 06, Jonesboro, Ga. Greenwood, B. J., Sub., 1912 Greer, Jabari, DB, 2000, 01, 02, 03, Jackson

Greer, R.A., HB, 1899 Gregory, Kevin, DS, 1997, 98, 99, Union, S.C.

Griesbach, Bob, LB, 1952, Portsmouth, Va. Griffin, Gerald, DB, 1996, 97, 98, 99, Murfreesboro Griffith, Dave, LHB, 1952, 53, Oak Ridge Grim, Joe, RE, 1901, 02, 03 Grimes, Bill, WR, 2006 (Service), Douglasville, Ga. Grizzard, Kenneth, C., 1921, 22, Clarksville Grubb, Jim, WB, 1956, 57, Oak Ridge Grubb, Wayne, RG, 1958, 59, 60, Athens Gruble, John, E. 1947, 48, 49, 50, Mt. Airv, N.C. Gudalis, Bill, C, 1958, Sykesville, Pa. Gudger, V.L., LHB, 1902, 03, Asheville, N.C. Gunn, Carlton, LB, 1979, Tampa, Fla. Gunther, J.A., LG, 1906 Gurdak, Matt, WR, 2002 (service), Buckhannon, W. Va. Gust, Ron, E. 1952, 53, 54, North Tonawanda, N.Y.

Hackman, J.S., LHB, (Buddy) 1928, 29, 30, Nashville Hagy, Everett, Sub., 1896 Hahn, Jimmy C., MG, 1966, 67, (service 1968), Gainesville, Fla.

Hahn, Jimmy R., QB, 1949, 50, 51, Newport News, Va. Hair, Sammy, DE, 1972, 73, 74, Dalton, Ga. Hale, Jerronne, WR, 2002 (service), Morristown Hale, Troy, WR, 1985, DeSoto, Texas Hall, Jason, DT/DE, 2002, 03, 04, 05, Marietta, Ga. Hall, Jeff, PK, 1995, 96, 97, 98 (Capt.), Winchester Hambaugh, P.C., LT, 1915, 16, Clarksville Hamilton, H.T., RG, 1900

Hamilton, Mercedes, OG, 1995, 96, 97, 98 (Capt.), Waynesboro, Ga.

Hammond, Bill, RT, 1962, 63, Kingsport Hampton, Anthony, LB, 1994, 95, 97, Englewood, N.J. Hancock, Anthony, WR, 1978, 79, 80, 81, Cleveland, Ohio

Hancock, Quintin, WR, 2007, 08, 09, St. Augustine, Fla. Hand, Omari, DE, 1999, 00, 01, 02 (Capt.), Tal-

lahassee, Fla. Hannah, Carl, LE, 1956, Lafayette, Ga. Hannon, Chris, WR, 2002, 03, 04, 05, Sarasota, Fla. Haralson, Parys, DE, 2002, 03, 04 (Capt.), 05

(Capt.), Flora, Miss. Hardegree, Bo, OB, 2006 (Service), Jackson Hardesty, Montario, TB, 2006, 07, 08 (Capt.), 09

(Capt.), New Bern, N.C. Hardy, Darryl, LB, 1988, 89, 90, 91, Cincinnati, Ohio

Haren, Kyle, LB, 1991, Chattanooga Hargiss, Joseph E., RG, 1893 Harkleroad, Clay, OG, 1964, Kingsport Harkleroad, Rod, C, 1966 (Service), Knoxville Harkness, W.S. (Bill), QB, 1923, 24, 25, 26 (Capt.), Jellico Harp, Thomas (Red), B, 1935, 36, 37, Pineville, Ky. Harper, Alvin, WR, 1987, 88, 89, 90, Frostproof, Fla. Harper, Daryl, WR, 1980, 81, Memphis

Harper, Reggie, TE, 1977, 78, 79, 80, Hartsville Harrell, Justin, DT, 2003, 04, 05, 06 (Capt.), Martin Harris, Chris, DB, 1993 (Service), Maryville Harrison, Jim, QB, 1979 (Service), Lakeland, Fla. Hartman, Kip, WR, 2003 (Service), Mt. Pleasant, Mich. Haslam, Jim, T, 1950, 51, 52 (Capt.), St. Petersburg, Fla. Hatcher, Adolphus H. (Buck), T, 1915, 16, 19, 20 (Capt.) Hatcher, Bill, HB, 1923, Favetteville Hatcher, O.C., FB, 1916 Hatley, Ralph L., G, 1932, 33, 34 (Capt.), Jackson Hawkins, David, LB, 1983 (Service), Knoxville Hayden, Aaron, RB, 1991, 92, 93, 94, Detroit, Mich. Hayden, Jerrod, LB, 1997, Louisville, Ky. Hayes, Joe Black, G, 1935, 36, 37 (Capt.), Murfreesboro Hayley, Samuel B., T, 1911, 12, 13 (Capt.), Jackson Haynes, Samuel H., LE, 1893 Havnesworth, Albert, DT, 1999, 00, 01, Hartsville, S.C. Hays, Robert L., C, 1891 Hayworth, Tracy, DE, 1986, 87, 88, 89, Decherd Heard, Scott 1984, C, (Service), Athens Heath, Chris, DB, 2002, 03, Hattiesburg, Miss. Heath, Ricky, DB, 1973, Atlanta, Ga. Hefney, Jonathan, DB, 2004, 05, 06, 07, Rock Hill, S.C. Helton, L.T., C, 1960, 62, Morristown Helton, Todd, QB, 1993, 94, Knoxville Henderson, John C., H/P, 2003, 04, Germantown Henderson, John N., DT, 1999, 00, 01 (Capt.) Nashville Henderson, Joseph Ray (Possum), G, 1916, 19, Knoxville Henderson, Sam, RB, 1982, 83, 85, South Bend, Ind. Hendricks, Gerald S., E, 1936, 37, 38 Hendrix, Tim, TE, 1983, 84, 85, 86, DeSoto, Texas Henry, Duan, ILB, 1982, Newport Henry, Travis, RB, 1997, 98, 99, 00, Frostproof, Fla. Hensley, Steven, WR, 2009 (Service), Coalfield Hensley, Tom, T, 1952, 53, Knoxville Henson, Tavio, DB, 1989, 90, 91, 92, Severn, Md. Henton, Sterling, QB, 1987, 89, 90, Passiac, N.J. Herndon, L. Houston, E, 1927, 28, 29, Lexington Herrera, Anthony, OG, 2000, 01, 02, 03, Naples, Fla. Herring, Melvin G., HB, 1936, 37 Herrmann, Gary, T, 1951, Davenport, Iowa Herzbrun, Lon, RG, 1955, 56, 57, Washington, D.C. Heydrick, Paul D., HB, 1929, Charleston, W.Va. Hibbard, Bob, WB, 1954, 55, 56, Midland, Pa. Hibbett, Johnny, OG, 1983, 84, 85, 86, Mt. Juliet Hickman, Herman, RG, 1929, 30, 31, Johnson City Hicks, Bob, C, 1947, Hazelton, Pa. Hidinger, Lee, LB, 1973, 74, 75, Memphis Higginbotham, Roger, DT, 1974, Oak Ridge Hightower, Chris, PK, 2000 (Service), Weaverville, N.C. Hill, Claude, FB, 1946, 47, 48, Nashville Hill, Gavlon, OG, 1970, 71, 72, Brownsville Hill, Jimmy, QB, 1948, 49, 50, Maryville Hill, Ryan, FB, 2008 (Service), Kingston Hillman, Bill, WB, 1942, 46, Kane, Pa. Hines, Tyrone, LB, 1994, 95, 96, Brownsville Hite-Smith, Van O., LG, 1896 Hobby, Marion, DE, 1986, 87, 88, 89 (Capt.),

Irondale, Ala. Hodge, Bonnie, HB, 1937 Hogue, Chris, PK/P, 1996, 97, Memphis Holbert, David, FB, 2004, 05, 06, 08 (Service), Nashville Holland, Mark, C, 1992, 93, 94, Sale Creek Hollopeter, C. E., HB, 1899, 1900, 01 (Capt.) Holloway, Condredge, QB, 1972, 73, 74 (Capt.), Hunstville, Ala.

Holloway, Jerry, OT, 1967, 68, Memphis Holohan, Francis, G. 1950, 51, 52, Niagara Falls, N.Y. Holsclaw, Claude, B. 1944, Elizabethton Holt, Laird, E, 1929, 30, 31, Franklin Holt, Ricky, OLB, 1981, 82, 83, Tifton, Ga.

Holt, Robert (Tarzan), FB, 1920, 21, 22, 23 (Capt.) Honea, Ken, BB, 1961, 62, 63, Chattanooga Hood, Merlyn, WR, 1970, 71, East Moline, III. Hooser, P. Hobart (Hobe), G, 1927 Horn, David, TE, 1992, 93, 94, 95, Jonesboro, Ga. Horne, Kevin, DB, 1998 (Service), Tucker, Ga. Horner, Amos J., FB, 1927, 28 Hough, Joe, QB/DB, 1976, 77, Oklahoma City, Okla. Houston, Cedric, TB, 2001, 02, 03, 04, Clarendon, Ark. Houston, Josh, WR, 2000, Kingston Hovanic, Mark, DT, 1985, 86, 87, Yorktown, Va. Howard, Anthony, DT, 1985, 86, Berkeley, Calif. Howard, Chip, WR, 1971, 72, 73, Knoxville Howard, Ermel, RG,1946, 47, 48, Matawan, W.Va. Howard, Joey, DT, 1986, 87, Springfield, Ohio Howard, William, RB, 1984, 85, 86, 87, Lima, Ohio Howe, Bubba, C, 1954, 55, 56, Memphis Howell, Frank, DT, 1970, 71, Columbia Hubbard, Bill, G, 1953, 54, Lynchburg, Va. Hubbard, Hal, OB, 1951, 52, 53, Lynchburg, Va. Hubbell, Franklin S. (Bud), E, 1941, 42, 46, Bridgeport, Conn.

Hubbell, Webster E., T, 1941, Bridgeport, Conn. Hubbuck, Carl, G, 1937 Huddleston, Ben, E, 1946, 47, Chattanooga Hudson, John Bill, LE, 1960, 61, 62, Jefferson City Hueser, Vernon, C. 1946, 47, 48, Marcus, Iowa Huff, Avery, TE, 1980, New Market Huffman, Dick, T, 1942, 46, Charleston, W.Va. Hug, Paul N., E, 1928, 29, 30, Kingsport Hughes, Montori, DT, 2009, Murfreesboro Humphreys, Cecil C. (Sonny), E, 1933, 34, 35, Paris Hundley, Elmo E. T, 1927 Huneycutt, Ralph, C, 1947, 48, 49, Appalachia, Va. Hunt, Brian, MG, 1985, 86, 87, DeSoto, Texas

Hunt, George, KS, 1969, 70, 71, Clearwater, Fla. Hunter, George L., E, 1936, 37, 38, Somerset, Ky. Hurley, Leonard F., T, 1920, 21, 22 Hurst, Bill, P, 1998 (Service), Brentwood Husband, Tom, C, 1958, 60, Nashville Hust, Al, E, 1940, 41, 42 (Capt.), Cleveland, Ohio

Hust, Emil R., E, 1939, 41, Cleveland, Ohio Hutchinson, Byron, T, 1942, St. Petersburg, Fla. Hutton, Tom, P, 1991, 92, 93, 94, Memphis Hyde, Jerry, RHB, 1951, 52, 53, Fort Wayne, Ind.

Ijams, Howard A., QB, 1891, 92, 93 (Capt.) Inglett, Paul, LG, 1959, 60, Augusta, Ga. Ingram, Brian, DE, 1977, 78, 79, Memphis Ingram, Mark, C, 1995, 96, Sneads Ferry, N.C. Ingram, Phil, WR, 1978, 79, Nashville Ingram, Reggie, LB, 1990, 91, 92, 93, Memphis Irwin, Tim, OT, 1978, 79, 80, Knoxville Ishii, Dusty, DB, 2003, Huntington Beach, Calif.

## $\mathbf{T}$

Jackson, Bernard, DE, 1998, 99, 00, 01, Louisville, Ky. Jackson, Howard, RT, 1956, 57, 58, Kingston Jackson, Janzen, DB, 2009, Lake Charles, La. Jackson, Leonard, MG, 1980, 81, Macon, Ga.

Jakobik, Jack, DB, 1991, 92, Nashville James, Andre, LB, 1998, 99, 00, 01, Harmony,

**Pattermen** 

James, David, OG, 1980, 81, 82, Cincinnati,

James, Roland, DB, 1976, 77, 78, 79 (Capt.), Jamestown, Ohio

Janes, Palmer, E, 1919, 20, 21, Memphis Jared, W. Bennett, LHB, 1915 Jarnagin, F. W., C, 1899, 1900, 01, Jefferson City Jarvis, Ron, FB, 1965, 66, 67, Rochester, N.Y. Jasper, Bill, C, 1949, 50, 51, Somerset, Ky. Jeffers, Lemont Holt, DE, 1978, 79, 80, 81

(Capt.), Hampton, Va. Jeffries, Danny, DB, 1970, 71, 72, Dyersburg Jellicorse, Reggie, C, 1964, 65, Morristown Jenkins, Danny, DT, 1975, 76, 77 (Capt.), Elizabethton Jenkins, DeRon, DB, 1992, 93, 94, 95, St. Louis, Mo. Jenkins, Lee, DB, 1980, 81, 82, Atlanta, Ga. Jernigan, Tom, DB,1967, 68, Union City Jester, Mike, OG, 1978, 79, Cincinnati, Ohio Jester Nick, LB, 1992, 93, 94, 96, Delray Beach, Fla. Johnson, Austin, FB, 2008, 09, Hickory, N.C. Johnson, Bill, RG, 1955, 56, 57 (Capt.), Sparta Johnson, Bob, C, 1965, 66, 67 (Capt.), Cleveland Johnson, Brandon, DB, 2003, Tulsa, Okla. Johnson, Carl, DE, 1970, 71, 72, Palatka, Fla. Johnson, David, DT, 1987, 88, Dayton Johnson, Frank, LE, 1905 Johnson, Greg, LB, 1993, 94, 95, 96, Nashville Johnson, Harold, OB, 1948, 49, 50, Jackson Johnson, Howard, T, 1926, 27, 28 (Capt.), Knoxville

Johnson, Inquoris, DB, 2004, 05, 06, Atlanta, Ga. Johnson, L.B. (Farmer), T, 1926, 27, 28, Clarksburg, Ohio Johnson, Marsalous, DB, 2006, 07, 08, 09, Smyrna Johnson, Neil, TE, 1998, 99, Nashville Johnson, Paul, C, 1973, 74, 75, Cleveland Johnson, Ramone, OT, 2008, Chicago, III. Johnson, Shawn, LB, 1996, 97, Louisville, Ky. Johnson, Steve, DB, 1994, 95, 97, 98, Powder Springs, Ga.

Johnson, Steven, P, 1993 (Service), Knoxville Johnson, Tom, T, 1963, Stillwater, Okla. Johnson, Tom D., C, 1970, 71, 72, Cleveland Johnson, W.C., E, 1906, 07, 08, 09, 10 (Capt.), Memphis Johnston, James G., T, 1928, 29, Knoxville Jolley, Jack, C, 1979, 80, Simpsonville, S.C. Jones, Dale, OLB, 1983, 84, 85, 86 (Capt.), Cleveland Jones, Eli, WR, 2001 (Service), Salem, Mo. Jones, Frank D., G, 1926, Morristown Jones, Gerald, WR, 2007, 08, 09, Oklahoma City, Okla. Jones, Greg, LB, 1974, 75, 76, 77 (Capt.), Bristol Jones, Greg R., DT, 2002, 03, Jonesboro, Ark. Jones, Johnnie, RB, 1982, 83, 84 (Capt.), Mumford Jones, Kendrick, WR, 1991, 92, 93, 94, Collierville Jones, Kenny, TE, 1978, 79, 81, 82, Nashville Jones, Marc, RB, 1989, 90, Syracuse, N.Y. Jones, Mark, WR/DB, 2000, 01, 02, 03, Wallingford, Pa. Jones, Mike E., MM, 1967, 68, 69, Nashville Jones, Mike S., T, 1971, Kingsport Jones, Montrell, WR, 2001, 02, Louisville, Ky. Jones, Philip E., G. 1923, 24, Knoxville Jones, Sam W., E, 1923, 24, 26, Nashville Jones, Steven, OT, 2007, Brentwood



Jones, Wilbert, DB, 1978, 79, 80, Brownsville, Jordan, Dick, E. 1942, 46, McCall Creek, Miss. Julian, Jason, WR/S, 1988, 89, 90, 91, Knoxville Jumper, Tommy, G, 1950, Chattanooga

Karl, Ryan, LB, 2004, 05, 06, 07, Franklin Kaseta, Vince, E. 1949, 50, 51, Brockton, Mass. Keener, Samuel, RHB, 1906 Keever, Wade, B, 1934, Johnson City Kefauver, Estes, G,1922, 23, Madisonville Kell, Chip, OG, 1968, 69, 70, Decatur, Ga. Keller, John, OG, 1968, 69, 70, Bristol Kelley, Mike, OLB, 1986, 87, 88, Chattanooga Kelly, Andy, QB, 1988, 89, 90, 91, Dayton Kelly, Farmer, RT, 1911, 12, 13, 14 (Capt.) Kelly, Todd, DE, 1989, 90, 91, 92 (Capt.), Hampton, Va.

Kelly, Van W., C, 1936, 37 Kemp, Austin, LB, 1997, 98, Brentwood Kemp. C.M., LG, 1915 Kemp, Ricardo, DB, 2006, 07, Warren, Ark. Kendrick, Edward, DT, 1999, 00, 02, Macon, Ga. Kennedy, Edwin M., LE, 1919, Knoxville Kent, Jermaine, WR, 2001 (Service), Huntsville, Ala. Kent, Joey, WR, 1993, 94, 95, 96, Huntsville, Ala. Kern, R.A., RG, 1905

Kerney, Neal, RB, 1994 (Service), Kingsport Kerr, Andy, PK, 2003 (Service), Maryville Kerr, R.V., LB, 1911, 12, 13, 14, Savannah Kesterton, T.O., LT, 1909 Kidd, George, LB, 1992, 93, 94, 95, Milan Kile, Jack, LG, 1959, Sweetwater Killian, Gene, OT, 1971, 72, 73, Tampa, Fla.

Kilpatrick, Brent, WR, 1994 (Service), Greenback Kimbro, Bryan, OLB, 1985, 86, 87, 88, Dickson Kimbrough, Charles, OLB, 1985, 86, 87, Mobile, Ala.

Kincaid, Bill, C, 1956, Lafollette Kiner, Steve, LB, 1967, 68, 69, Tampa, Fla. King, Craig, LB, 1994, 95, 96, Asheville, N.C. King, Greg, LB, 2009, Memphis King, Harry F., T, 1922, 23, 24, Knoxville King, William B., HB, 1941, Knoxville Kipp, S.S., LHB, 1909

Kirk, Todd, C, 1985, 86, 87, Pennington Gap, Va. Kirkland, Aaron, TE, 2002, Fayetteville, N.C. Klarer, Rudolph (Rudy), G. 1941, 42, Louisville, Kv. Kline, Cedric, LB, 1986, 87, 88, 89, Loudon Kluge, Steve, MG, 1979, 80, 81, 82, Staunton, Va. Knappe, E.C., LG, 1900 Knight, Steve, OG, 1981, 82, 83, Abingdon, Va.

Kohlhase, Charles E., FB, 1929, 30, 31, Knoxville Koleas, George L., G, 1935, 36 Kolenik, Vic, E, 1951, 52, Leechburg, Pa.

Kolinsky, Frank, RT, 1955, 56, 57, McKees-Rocks, Pa. Kozar, Andy, FB, 1950, 51, 52, St. Michael, Pa. Krause, Dick, LT, 1958, Augusta, Ga. Kreis, Gary, E, 1967, 68, 69, Oliver Springs Kremser, Karl, KS, 1967, 68, Levittown, Pa. Krouse, Henry W., B, 1932, 34, 35, Memphis Kyler, Greg, WR, 1995, Baltimore, Md.

# TTTTTT

Labach, Joe E., HB, 1893 Lacore, John O., LG, 1893 LaCoste, Kelley, DE, 1967, Baton Rouge, La. Lambert, Ken, DE, 1971, 72, Jacksonville, Fla. Lampley, Brad, OT, 1996, Louisville, Ky. Lane, Eric, RB, 1993, 94, 95, 96, East Orange, N.J. Lane, Hunter, E. 1919, 20, 21, 22, Buntyn Lanter, Bill, C, 1956, 57, Oak Ridge LaSorsa, Mike, LE, 1958, 59, 60 (Capt.), Hudson Falls, N.Y.

Larkins, Corey, TB, 2001, 02, 03, 04, Opelika, Ala. Lassiter, Robert, WR, 1970, 72, 73, Bethpage Latham, F.S. Jr., LE, 1909, 10 Lathers, Herman, LB, 2009, Baton Rouge, La. Lathrop, Herbert A., LT, 1891

Lauricella, Hank, TB, 1949, 50, 51, New Orleans, La. Lavin, Robert, HB, 1924, Knoxville

Law, Allen 1944 Lawder, Rynd, Jr., RE, 1893

Layman, Jason, OT, 1992, 93, 94, 95 (Capt.), Sevierville

Leach, J. Walker, LHB, 1905, 06, 07, 08 (Capt.) Leach, Sonny, E, 1970, 71, 72, Raleigh, N.C. Leachman, Lamar, C, 1952, 53, 55, Cartersville, Ga. Leak, C.J., QB, 2002, 03, 04, Charlotte, N.C. Leake, David, QB, 1963, 64, 65, Memphis Leake, Don, LE, 1958, 59, 60, Memphis Leaverton, David, P, 1998, 99, 00, (Capt.) Mid-

Ledford, Dennis Marshall, T, 1941, Knoxville Lee, Alan, OG, 1974, Oak Ridge Leffler, Willie T., G. 1936, 37 Lenoir, Patrick, OT, 1988, 89, 90, 91, Germantown Letner, Cotton, RE, 1958, 59, 60, Ten Mile Levine, Mark, RB, 1995, 96, 97, Dallas, Texas Levine, Sam, G, 1936, 37

Lewis, Jamal, RB, 1997, 98, 99, Atlanta, Ga. Lewis, Roderick, DB, 1990, 91, Mobile, Ala. Ligon, David, OG, 2004, 05, 06, Germantown Lincoln, Daniel, PK, 2007, 08, 09, Ocala, Fla. Lincoln, Jeremy, DB, 1987, 88, 90, 91, Toledo, Ohio Lindsay, Charles, T, 1919, 21, Knoxville Lindsay, Robert M. (Rus), FB, 1911, 12, 13, 14 Linebarier, Chip, DB, 1976, 77, 78, Memphis

Lippe, William T., B, 1934, 35 Lipscomb, Paul, T, 1942, Centralia, III. Lis, Stan, QB, 1952, Philadelphia, Pa.

Little, Joseph P. (Joe), C. 1936, 37, 38, Sparta Little, Leonard, DE/LB, 1995, 96, 97 (Capt.), Asheville, N.C.

Littleford, Hal, TB, 1947, 48, 49 (Capt.), Bristol Lloyd, DeAngelo, DE, 1997, 98, 99, 00, Charlotte, N.C. Lloyd, Owen C., E, 1941, 42, Montgomery, W.Va. Locke, Eric, WR, 2000, Murfreesboro Lockett, W.E., Sub., 1911 Logan, J.G., QB, 1899, 1900, Knoxville

Logan, Kim, OLB, 1975, 76, 77, Birmingham, Ala. Logan, Nicholas E., LE, 1893

Long, R.A., BB, 1942, 45, 46, Trenton Longmire, Charlie, WR, 1990, Andersonville Longmire, Wayne, LT, 1900, 01 Lothrop, D. B., RHB, 1915 Lott, Andre, DB, 1998, 99, 00, 01 (Capt.), Memphis Loucks, J. C., QB, 1906, 07, 08 Loudermilk, Robert, PK, 1999, Memphis Love, Emmon, WR, 1971, 72, 73, Oak Ridge Lovingood, Frank, T, 1934 Lowe, Andy, HB, 1916, 21 Lowe, J.G., E, 1922, 23, 24 (Capt.) 25 (Capt.),

Fountain City Lowe, Jim, OT, 1963, 65, South Fulton, Ky. Lowe, Theodore, LT, 1927, Fountain City Lowe, W.O. (Chink), RT, 1914, 15, 16, 19 (Capt.), Knoxville Lowe, Wes, DB, 1989, Nashvile Lucci, Mike, C, 1960, 61 (Capt.), Ambridge, Pa. Luck, James K., FB, 1915, 16 Lukowski, Joe, LG, 1957, 58, 59, Riverhead, N.Y. Lund, Bob, WB, 1945, 46, 47, 48, Knoxville Luttrell, Bill, T, 1938, 39, 40, Knoxville Lyman, Elbert J., RE, 1896, 1900 Lynch, Brian 1997, P. (Service), Nashville Lvnn, Alan, C. 1979, McMinnville Lyons, Vernon, G, 1950, 51, Norfolk, Va.

Madden, L.J., Sub., 1911 Mahelona, Jesse, DT, 2004, 05 (Capt.), Kailua-Kona, Hawaii

Mainous, Beau, DB, 1987, 88, Germantown Maiure, Joe, LHB, 1950, 51, 52, New Kennsington, Pa.

Major, Mark, FB, 1944, 45, 46, 47, Knoxville Majors, Bill, TB, 1958, 59, 60, Sewanee Majors, Bobby, DB, 1969, 70, 71, Sewanee Majors, John, TB, 1954, 55, 56, Huntland Malone, Robert, WR, 1976, 78, Huntsville, Ala. Maloney, Frank, FB, 1896, 97 Mankin, Carr, LG, 1892 Manning, John, B, 1944, 45, Elizabethton

Manning, Peyton, QB, 1994, 95, 96, 97 (Capt.), New Orleans, La.

Maples, Talmadge R. (Sheriff), C, 1931, 32, 33 (Capt.), Knoxville

Mapu, J.T., DT, 2002, 03, 06, 07, Kahuku, Hawaii

Marfield, George R., LE, 1892 Marino, Rick, LB, 1966, 67, 68, Memphis Mark, Alton S., E. 1931, 32, 33, Easton, Pa. Markloff, Dave, RHB, 1949, Philadelphia, Pa. Marquart, Cliff, LT, 1959, 60, 61, Lousville, Ky. Marren, Bill, OG, 1977, 78, 79, 80, Saddle Brook, N.J. Marsh, Steven, DB, 1999, 00, 01, 02, Wingate, N.C. Martin, Ben, DE, 2007, 08, 09, Cincinnati, Ohio Martin, Bill, DS, 2005 (Service) Goodlettsville Martin, Craig, C, 1990, 91, Newport Martin, Danny, DB, 1979, 80, McMinnville Martin, David, WR, 1997, 98, 99, 00, Norfolk, Va. Martin, Fred, E, 1963, 64, Hagerstown, Md. Martin, Ray, RHB, 1951, 52, Danville, Va. Martin, Tee, QB, 1996, 97, 98, 99 (Capt.), Mobile, Ala. Marvin, Mickey, OG, 1973, 74, 75, 76, Hender-

sonville, N.C.

## By The Numbers

Tennessee has had 220 All-Southeastern Conference (SEC) first-team selections since the conference was formed in 1933 and 87 All-America (AA) selections since Gene McEver was first chosen in 1929. Following are the jersey numbers of the Vols' All-SEC and All-America selections.

Leonard Little, DE/LB 1996, 97 (SEC) 1997 (AA)

Jason Witten, TE 2002 (SEC) Kevin Burnett, LB 2004 (AA, SEC)

- Montario Hardesty, RB 2009 (SEC) Robert Meachem, WR 2006 (AA, SEC)
- Fuad Reveiz, PK 1982, 84 (SEC) Jeff Hall, PK 1995, 96, 97, 98 (SEC)
- Rico McCoy, LB 2009 (SEC)
- Jimmy Streater, QB 1979 (SEC)
- Condredge Holloway, QB 1973 (SEC) Chris White, DB 1985 (AA, SEC) Deon Grant, DB 1999 (AA, SEC) Jerod Mayo, LB 2007 (SEC)

George Hunt, PK 1971 (SEC)

- Mike Mauck, DB 1975 (SEC) Tony Robinson, QB 1984 (SEC) John Becksvoort, PK 1993 (AA, SEC)
- Ron Widby, P 1966 (AA) Joey Kent, WR 1995, 96 (SEC)
- Cory Fleming, WR 1993 (SEC) Marcus Nash, WR 1997 (SEC)
- Terry Fair, DB 1996, 97 (SEC)
- Roland James, DB 1978, 79 (SEC) 1979 (AA) Julian Battle, DB 2002 (SEC) Eric Berry, DB 2008, 09 (AA, SEC)
- Carl Pickens, WR 1990, 91 (SEC),1991 (AA)
- Number retired in honor of Peyton Manning Peyton Manning, QB 1995, 97 (SEC), 1997 (AA) Rashad Baker, DB 2002 (SEC)
- Bobby Dodd, QB 1930 (AA) Phil Dickens, RB 1936 (SEC) Tee Martin, QB 1999 (SEC)
- 18 Craig Colquitt, P 1976, 77 (SEC) Kent Elmore, P 1989 (SEC) Dale Carter, DB 1990, 91 (AA, SEC) DeRon Jenkins, DB 1995 (SEC) Jason Allen, DB, 2004 (SEC)
- 19 Alex Walls, PK, 2000 (SEC)
- Dick Huffman, DT 1946 (AA, SEC) Bert Rechichar, B 1951 (SEC) Joev Chapman, P 1990 (SEC) Travis Henry, RB, 2000 (SEC)
- 21 Mack Franklin, E 1952 (SEC) Stanley Morgan, RB 1974, 76 (SEC) Jimmy Colquitt, P 1982, 83 (AA) Heath Shuler, QB 1993 (SEC)

- Richmond Flowers, WB, 1967 (AA) Ricky Townsend, PK 1972 (SEC), 1972, 73 (AA)
- Earnest Fields, LB 1991 (SEC) Dwayne Goodrich, DB 1999 (SEC)
- Al Hust, End 1942 (SEC)
- Tony Thompson, RB 1990 (SEC) Eddie Brown, DB 1973 (AA, SEC) Jeremy Lincoln, DB 1991 (SEC) James Wilhoit, PK 2006 (SEC)
- Murray Warmath, G 1934 (SEC) Albert Dorsey, DB 1967 (AA, SEC) Tim Priest, DB 1970 (SEC) Willie Gault, WR 1982 (AA, SEC)
- Daniel Lincoln, PK 2007 (AA) Hank Lauricella, TB 1951 (AA, SEC) Al Wilson, LB 1997, 98 (SEC), 1998 (AA)
- Gene McEver, TB 1929 (AA)
- 30 Jim Weatherford, DB 1968 (AA, SEC) Andre Lott, DB 2001 (SEC)
- Curt Watson, RB 1969, 70, 71 (SEC)
- Number Retired in Honor of Bill Nowling
- Bud Sherrod, E 1949, 50 (SEC) 1950 (AA) Tom Tracy, RB 1954 (SEC) Johnnie Jones, RB 1983, 84 (SEC) Keith DeLong, LB 1988 (AA, SEC)
- Jonathan Hefney, DB 2007 (SEC) Richard Pickens, RB 1968 (SEC) Travis Stephens, RB 2001 (AA, SEC)

35

40

- 36 Ed Molinski, G 1939 (SEC), 1939, 40 (AA)
- Bowden Wyatt, E 1938 (AA, SEC) Conrad Graham, DB 1972 (AA, SEC)
- John Michels, G 1951, 52 (SEC), 1952 (AA) 39
- 42 Bob Suffridge, G 1938, 40 (SEC), 1938, 39, 40 (AA) Eric Westmoreland, LB 2000 (SEC)
- Bobby Majors, DB 1970, 71 (SEC) 1971 (AA) Neil Clabo, P 1974 (SEC) Craig Puki, LB 1979 (SEC)
- Chuck Webb, RB 1989 (SEC) Herman Hickman, G 1931 (AA) Johnny Majors, TB 1955, 56 (SEC), 1956 (AA) Carl Zander, LB 1984 (SEC)
- Sheriff Maples, C 1933 (SEC) Raynoch Thompson, LB 1998, 99 (SEC), 1999 (AA)
- Bobby Gordon, TB 1957 (SEC) Dustin Colquitt, P 2003 (AA, SEC) Britton Colquitt, P 2006 (SEC)
- Beattie Feathers, TB 1933 (AA, SEC)
- Number Retired in Honor of RUDY KLARER

#### taller men Massey, R.H., RHB, 1910 McKinney, Roger, DB, 1970, Tampa, Fla. Mathews, Joey, QB, 1999, 00, 01, Sevierville McLean, Evan A., C, 1912, 13, 14, 15 (Capt.), Knoxville Don Edmiston, T 1941 (SEC) **76** John Gordy, T 1956 (SEC)

- Frank Emanuel, LB 1965 (AA, SEC) Paul Naumoff, LB 1966 (AA, SEC) Chip Kell, G 1968, 69, 70 (SEC) 1969, 70 (AA) Andy Spiva, LB 1975, 76 (SEC) Tom Myslinski, G 1991 (SEC) 51 Mike Bevans, C 1970 (SEC) 52 Jackie Walker, LB 1970, 71 (AA, SEC) Cosey Coleman, G 1998, 99 (SEC), 1999 (AA) Glenn Streno, C 1983 (SEC) Abe Shires, T 1939, 40 (SEC) 1939 (AA) Francis Holohan, G 1952 (SEC) Bob Johnson, C 1966, 67 (AA, SEC) Dale Jones, DE 1985, 86 (SEC) Mike Lucci, LB 1961 (SEC)
- Jesse Mahelona, DT, 2004 (AA, SEC) Dan Williams, DT 2009 (SEC) 56 Robert Shaw, C 1977, 78 (SEC)
- Chuck Smith, DE 1991 (SEC) Steve Kiner, LB 1968, 69 (AA, SEC) Jamie Rotella, LB 1972 (AA, SEC) Ron McCartney, DE 1975 (SEC)
- Ray Nettles, LB 1971 (SEC) 58 Todd Kelly, DE 1992 (SEC) Darwin Walker, DT 1998, 99 (SEC)
- 59 Mark Hovanic, DT 1987 (SEC) Mike Stowell, G 1992 (SEC)

60

- Bill Pearman, T 1951 (AA, SEC) Jim Noonan, MG 1980 (SEC) Number retired in honor of Willis Tucker 61
- 62 Number Retired in Honor of Clyde Fuson
- 63 Bob Dobelstein, G 1944, 45 (SEC), 1944 (AA) James Rike, C 1939 (SEC)
- Jack Reynolds, LB 1969 (AA, SEC) Bill Emendorfer, G 1972 (SEC) Scott Wells, C, 2003 (SEC)
- **65** Steve DeLong, MG 1963, 64 (AA, SEC) Charles Rosenfelder, G 1967, 68 (SEC), 1968 (AA)
- Bill Johnson, G 1957 (AA, SEC) Jason Layman, T 1993, 95 (SEC)
- Ted Daffer, G 1950, 51 (AA, SEC) John Wagster, DT 1972 (SEC) Mickey Marvin, G 1974, 75, 76 (SEC) Bill Mayo, G 1983, 84 (SEC) 1984 (AA) Kevin Mays, G 1994 (SEC) Chad Clifton, T 1998 (SEC)
- 68 Bruce Wilkerson, T 1985, 86 (SEC)
- Trey Teague, C 1997 (SEC) Fred Weary, OG 2001 (SEC)
- 71 Darris McCord, DT 1954 (AA)
- 72 George Cafego, TB 1938, 39 (AA, SEC)
- Lee North, C 1980, 81 (SEC) Will Ofenheusle, OT 2002 (SEC)
- 74 Jeff Smith, G 1994, 95 (SEC)
- John Boynton, T 1967 (SEC) Anthony Parker, OG 2007 (SEC)

- Harry Galbreath, G 1987 (AA, SEC) Arron Sears, T 2005,06 (SEC) 2006 (AA) 77 Bob Foxx, HB 1939, 40 (SEC) 1940 (AA) Buster Stephens, RB 1944 (SEC) Michael Munoz, OT, 2004 (AA, SEC)
- Tim Irwin, T 1980 (SEC) Antone Davis, T 1989, 90 (SEC) 1990 (AA)
- 79 Joe Schaffer, T 1959 (SEC) Frank Yanossy, DT 1969 (SEC) Eric Still, G 1988, 89 (SEC) 1989 (AA) 80 Chris Scott, OT 2009 (SEC)
- 81 82 Ken DeLong, TE 1968, 69 (SEC) 83 Mark Adams, TE 1991 (SEC) Norman Meseroll T, 1948 (SEC) Austin Denney, TE 1966 (AA, SEC)
- Johnny Mills, WR 1966 (SEC) Reggie Harper, TE 1979 (SEC) Andy Kozar, FB 1952 (SEC)
- Buddy Cruze, E 1956 (SEC, AA) Terry McDaniel, DB 1987 (SEC) Darryl Hardy, LB 1991 (SEC)
- Bobby Frazier, DE 1965 (SEC) Tim McGee, WR 1985 (AA, SEC)
- Larry Seivers, WR 1975, 76 (AA, SEC)
- 90 Marion Hobby, DE 1989 (SEC) Will Overstreet, DE, 2000, 01 (SEC) Turk McBride, DT 2006 (SEC)
- Number retired in honor of Doug Atkins Doug Atkins, DT 1951, 52 (SEC) 1952 (AA) Jonathan Brown, DE 1997 (SEC) Robert Ayers, DE, 2008 (SEC)
- Number retired in honor of Reggie White Reggie White, DT 1983 (AA, SEC) Carlos Reveiz, PK 1985 (SEC)
- Chris Mims, DE 1991 (SEC) Shaun Ellis, DE 1999 (SEC) 94

95

96

99

97 98 John Henderson, DT 2000, 01 (AA, SEC) Mathis, Andre, LB, 2006, 08, Erie, Pa. Matthews, John, OT, 1981, 82, 83, Memphis Mattox, Bruce, LG, 1961, 62, Bassett, Va. Mauck, Mike, DB, 1974, 75, 76, Radford, Va. Mauriello, Bob, TB, 1966, Whittier, Calif. Maxwell, Jim, QB, 1970, 71, Nashville May, W.E. (Bill), QB, 1913, 14, 15 Mayer, Eugene S., C, 1930, 31 (Capt.), Chattanooga Mayes, J.C., HB, 1908, Farmington Mayes, Vin, G, 1966 (Service), Stamford, Conn. Mayo, Bill, OG, 1981, 82, 83, 84, Dalton, Ga. Mayo, Jerod, LB, 2005, 06, 07, Hampton, Va. Mayock, Dick, T, 1952, Philadelphia, Pa. Mays, Kevin, OG, 1991, 92, 93, 94 (Capt.), Kingston McAdams, Johnny, DT, 1981, 84, Lexington McAllester, Sam J., FB, 1903, 04, Chattanooga McAllister, W.L., QB, 1909 McArthur, Dave E., T, 1925, 26, 27 McBraver, Brett, TE, 1987, 88, Maryville McBride, Junior, WR, 1981, Zanesville, Ohio McBride, Turk, DE, 2003, 04, 05, 06 (Capt.), Camden, N.J.

McCabe, Willis, QB, 1919, Memphis McCallum, Chip, KS, 1988, 89, Marietta, Ga. McCarren, William, HB, 1936, 37, 38 McCartney, Ronnie, DE, 1973, 74, 75 (Capt.), Charleston, W.Va.

McClain, Hubert, WB, 1961, Waynesboro McClain, Lester, WB, 1968, 69, 70, Nashville McClendon, Jacques, OG, 2006, 07, 08, 09, Cleveland

McClennon, John, RB, 1982, Cookeville McCleskey, J.J., WR, 1989, 90, 91, 92, (Capt.), Knoxville McCluna, C.J. (Mar.) 1904 McClure, Victor, TE, 2002, 03, 04, Hixson McClure, W.K. (Bill), RE, 1912, 13, 15 McCollum, Clarence H., FB, 1907, 08

McCord, Darris, T, 1952, 53, 54 (Capt.), Franklin

McCoy, Rico, LB, 2006, 07, 08, 09, Washington D.C.

McConnell, E.M., Sub., 1900

McCroskey, Clemmons, RB, 1989, 90, Shelbyville McCroskey, Frank, G, 1952, 53, Sevierville McCullough, Andy, WR, 1994, 95, 96, 97, Dayton, Ohio McDaniel, Terry, DB, 1984, 85, 86, 87, Saginaw, Mich. McDaniel, Tony, DT, 2003, 04, 05, Columbia, S.C. McDaniel, Victor, DB, 1983, Griffin, Ga. McDonald, Jim, DE, 1966, 67, 68, Knoxville McDougal, Ed, QB, 1974 (Service), Coral Gables, Fla. McEver, Gene, HB, 1928, 29, 31, Bristol, Va. McFadden, Bud, G, 1955, Philadelphia, Pa. McGee, Tim, WR, 1983, 84, 85 (Capt.), Cleveland, Ohio McGeehan, Chick, E, 1968, Eddystone, Pa. McGlothin, Bill, LB, 1970, 71, 72, Portland McGlothlin, Matt. DT. 2003, 05, 06, Richlands, Va. McGuire, Kennard, WR, 1986, 87, Memphis McGuire, R.L., RG, 1910, 11, 12, Norton, N.C.

McGruder, Lynn, DT, 2000, Las Vegas, Nev.

McKeen, E. Allyn, E, 1925, 26, 27, Memphis

McKenzie, Raleigh, C, 1982, 83, 84, Knoxville

McKelvy, Jerry, G, 1965, Cambden

Mitchell, Xavier, DE, 2004, 05, 06, 07, Long Beach, Miss. Mitchell-Thornton, Nigel, LB, 2009, Stone Mtn., Ga. Mixon, Manley, DE, 1968, 69, 70, Nashville Moeller, Gene, LB, 1951, 52, Davenport, Iowa Mohrman, Mike, DT, 1972, 73, 74, Boise, Idaho Molaskey, Ron, G, 1965, Sharon, Pa. Molck, Ricky, OT, 1971, 72, Memphis Molinski, Ed, G, 1938, 39, 40, Massillon, Ohio McKenzie, Nevin, LB, 2007, 08, San Antonio, Tex. Mondelli, Jim, MM, 1967, 68, Nashville Mooers, Charles A., FB, 1891 McKenzie, Reggie, OLB 1981, 82, 83, 84, Knoxville Moon, David, OT, 1984, Meridianville, Ala.

McLeary, Don, TB, 1968, 69, 70, Jackson McMaken, Troy, WR, 1999 (Service), Antioch McMeans, Neal, DE, 1966, 67, 68, Gate City, Va. McMichael, Jeff, LB, 1981, 82, Knoxville McNamara, Jim, OG, 1966, Dayton, Ohio McNeil, Josh, C, 2006, 07, 08, 09 (Service), Collins, Miss. McPherson, C.L., E, 1932, Knoxville McQuady, Claude, G, 1945, Louisville, Ky. McRae, Charles, OT, 1987, 88, 89, 90, Clinton McRee, Kenny, G, 1945, Milan McSpadden Malcolm, B, 1914 McWilliams, John, T, 1954, Philadelphia, Pa. Meachem, Robert, WR, 2004, 05, 06, Tulsa, Okla. Meek, Bill, QB, 1940, 41, 42, Birmingham, Ala. Melas, Alex 1966, MG, (Service), New York, N.Y. Melton, Gary, OT, 1966, 67, Maryville Meneses, Oscar B, 1944, Yeadon, Pa. Merritt, J.B. 1968, E, (Service), Greenville, S.C. Meseroll, Norman, RT, 1946, 47, 48, 49, New Brunswick, N.J.

Messimer, Jesse, ILB, 1984, Graysville Meyer, Charles, QB, 1951, Cincinnati, Ohio Michels, John, G, 1950, 51, 52, Philadelphia, Pa. Middlebrooks, Nate, TE, 1986, 87, 88 (Capt.), Chattanooga

Middleton, Albert, B, 1932, New Britain, Conn. Milam, Kevin, TB, 1970, Memphis Milchin, Jerry, C, 1961, 62, 63, Bluefield, W.Va. Miles, Adam, DS, 2002, 03, 04, 05, Hendersonville Miles, Willie, DB, 1998, 99, 00, 02, Ft. Worth, Texas Miley, Floyd, DB, 1988, 89, 90, 91, Fort Lauderdale, Fla. Miller, Anthony, WR, 1986, 87, Pasadena, Calif. Miller, Ben, C, 1944, 45, Chattanooga Miller, Bubba, C, 1992, 93, 94, 95 (Capt.), Franklin Miller, Darrin, ILB, 1984, 85, 86, 87, Flemington, N.J. Miller, Jim, RB, 1983, 84, 85, 86, Nashville Miller, Michael, WR, 1980, 81, 82, Flint, Mich. Mills, Joe, OG, 1973, 74, Greenville, S.C. Mills, Johnny, E, 1964, 65, 66, Elizabethton Milner, Orvis, BB/QB, 1946, 47, Knoxville Mims, Chris, DE, 1990, 91, Los Angeles, Calif. Miner, Jim, RE, 1947, 48, 49, Mentor, Ohio Mitchell, Charles T., BB, 1941, 42, 43, St. Albans, W.Va. Mitchell, Cleon, RB, 1993, Lauderdale Lakes, Fla. Mitchell, D.K., C, 1931, Knoxville Mitchell, Jason, LB, 2002, 03, 04, 05, Abbeville, La. Mitchell, Marvin, LB, 2002, 03, 05, 06 (Capt.), Norfolk, Va.

Mitchell, Stan, FB, 1963, 64, 65, Sparta Mitchell, Steve, DE, 1971, 72, 73, Sparta Moore, Charles C. Jr., RG, 1891, 92 (Capt.) Moore, Denarius, WR, 2007,08, 09, Tatum, Tex. Moore, Dustin, TE, 1995, 96, Greeneville Moore, Eddie, LB, 1999, 00, 01, 02 (Capt.), South Pittsburg Moore, Gary, RB, 1977, 78, 79, Decatur Moore, Jeff, WR, 1975, 76, 77, 78, Memphis

Moore, Mark, DT, 1988, 89, Charleston, W.Va. Moore, Owen Bud, HB, 1926 Moore, Rashad, DT, 1999, 00, 01, 02, Huntsville, Ala. Moore, Terry, RB, 1972, 73, 74, 75, Clinton Moore, Vincent, WR, 1987, 89, 90, Memphis

Moran, Charley B., HB, 1897 Morel, Bobby, MG, 1964, 65, 66, College Grove Morgan, Anthony, WR, 1988, 89, 90, Cleveland, Ohio Morgan, Ed, RHB, 1950, 51, 52, Hendersonville, N.C. Morgan, Stanley, WB, 1973, 74, 75, 76, Easley, S.C. Morley, Demetrice, DB, 2005, 06, 08, Miami, Fla. Morris, Horace, DE, 1991, 92, 93 (Capt.), Miami, Fla. Morris, B.Y., C, 1922, 23, Cedar Hill Morris, Randall, RB, 1980, 81, 82, 83, Long Beach, Calif. Morris, W.W., RT, 1915, 16 Morrow, Russ, C, 1944, 45, St. Louis, Mo.

Morton, Bobby, TB, 1962, 63, Murfreesboro Morton, Robert, DE, 1975, Richmond, Ky. Moses, Fred J., B, 1933, 34, 35, Knoxville Moss, Ray, C, 1956, 57, 58, Chattanooga Mugleston, Steve, LB, 2003, (Service), Knoxville Mulloy, Richard, E, 1939, 40, 41, Louisville, Ky. Munoz, Michael, OT, 2000, 02, 03 (Capt.), 04

(Capt.), Mason, Ohio Munro, Colin, T, 1951, 53, Aurora, Ill. Murdic, Jon, DB, 1972, 73, 74, Franklin Murphy, David, HB, 1966, 67, Columbia Murphy, John, TE, 1975, 76, 77, Jackson Murrell, W.J., RG, 1911 Murrell, William, G. 1936 Murriel, Martin, DB, 1977, 78, Knoxville Mutter, Mitch, C, 1967, Johnson City Myers, Andy, G, 1950, 51, 52, Knoxville Myers, James A. (Jim), G, 1941, 42, 46, Madison, W.Va. Myers, Jason 1997, DS, (Service), Huntingdon Myers-White, Adam, LB, 2005, 06, 07, 08, Hamilton, Ohio

Myles, Jr., Darren, DB, 2009, Atlanta, Ga. Myslinski, Tom, OG, 1988, 89, 90, 91, Rome, N.Y.

# тт Т Т

Nails, Brett, WR, 1985 (Service), Bolivar Nash, Marcus, WR, 1994, 95, 96, 97, Tulsa, Okla. Naumoff, Paul, LB, 1964, 65, 66 (Capt.), Columbus, Ohio

Neal, G.F., Sub., 1896

Neal, Karlton, DE, 2001, 02, 03, 04, Chicago, Ill. Needham, Kenneth L. (Shorty), G, 1933, 34, 35,

Neff, Herbert Artie, HB, 1922, 23, 24, 25, South Pittsburg Nelson, Lance, LB, 1990, Wichata, Kans. Nelson, Ralph, OG, 1993, Kingsport Nelson, Tony, DB, 1986, 87, 88, Knoxville



Nettles, Ray, LB, 1969, 70, 71, Jacksonville, Fla. Newman, Fred, FB, 1939, 40, Knoxville Newman, Philip, KS, PK, 2002, 03, (Service) Marietta, Ga.

Newman, W.M., FB/LG, 1896, 99, 1900 (Capt.), Knoxville

Newsome, Scott, DS, 2002, 03, 04, Jacksonville, Fla. Neyland, Bob Jr., RHB, 1952, 53, Knoxville Nichols, Jack, FB, 1960, 61, Loudon Nicholson, Jacob H. (Jake), E, 1920, 21, Chattanooga Nickla, Ed, E, 1951, 52, Long Island, N.Y. Nicklin, Strang, HB, 1896 (Capt.) 97 Noe, Richie, LB, 1992, Lake City Noel, Henry W., G, 1940, 41, Greeneville Noel, Tori, DB, 1993, 95, 96, 97, Memphis Noonan, Jim, MG, 1976, 77, 78, 80 (Capt.), Dyersburg

North, Lee, C, 1978, 79, 80, 81 (Capt.), Tucker, Ga.

Nowling, William E., FB, 1940, 41, 42, St. Petersburg, Fla.

## ттОттт

Ofenheusle, Will, OT, 1999, 00, 01, 02 (Capt.), Martin Oku, David, RB, 2009, Midwest City, Okla. Olasimbo, Roy, TB, 2007 (Service), Riverdale, Ga. Oldham, Donnie, LB, 1977, Castalian Springs Oleksiak, Pat, TB, 1952, 54, Hempstead, N.Y. Olmstead, H.S., RT, 1899 Olszewski, Jeff, QB, 1979, 80, 81, Parma, Ohio O'Neal, Art, C, 1963, Alexandria, Va. O'Neal, Kenny, WR, 2007, San Ramon, Calif. Orr, Bunny, FB, 1959, 60, 61, Bolivar Overbey, Beasley, HB, 1920 Overholt, Bobby, LE, 1957, Knoxville Overstreet, Will, DE, 1998, 99, 00, 01 (Capt.), Jackson, Miss.

Overton, Mike, C, 1973, 74, 75, 76, Commerce, Ga. Owens, O.J, DB, 2001, 03, New London, N.C.

## тттРтт

Pafford, R.W., LG, 1904, 05, Mt. Juliet Page, David, DT, 1973, 74, 75, Franklin Paidousis, Mike, T, 1944, 45, 46, Steubenville, Ohio Palmer, Edwin C., B, 1933, 34, 35 (Capt.), Shelbyville Panuska, Pete, RB, 1984, 85, 86, Brick, N.J. Parker, Anthony, OG, 2005, 06, 07, 08, Jonesboro, Ga. Parker, Eric, WR, 1998, 99, 00, 01, Shorewood, III. Parker, Jason, DB, 1992, 93, 94, 96, Garland, Texas Parker, S.Y., FB, 1903, 04, 05 Parman, D.C. 1910, Franklin Parrish, Doug, DB, 1979, 80, 81, 82, Americus, Ga. Parrish, Jarod, DB, 2003, 04, 06, 07, Summerville, Ga. Parsons, David, DB, 1974, 75, 76, Murfreesboro Partin, Maxwell R., WB, 1941, 45, 46, Jacksonville, Fla. Patterson, Bobby, TB, 1967, 69, Nashville Patterson, Don, RG, 1958, 59, 60, Ringgold, Ga. Patterson, Jack, FB, 1963, 64, 65, Nashville Patterson, Ryan, DT, 1990, 92, 93, Jenks, Okla. Paty, John M., TB, 1962, 63, 64, Knoxville Paty, John W., B, 1934, 35

Payne, Harold (Herky), TB, 1949, 50, 51, Pensacola, Fla. Peace, Robert, LB, 2000, 01, 02, 03, Ruston, La. Pearce, Lanny, TB, 1968, Stone Mountain, Ga. Pearman, Bill, T, 1947, 49, 50, 51, Charlotte, N.C. Pedersen, Arnold, LG, 1962, 63, Bridgeport, Conn. Peebles, Antron, TE, 1996, 97, 98, Murfreesboro Peel, Ike, HB, 1939, 40, 41, Dyersburg Peery, Arnall, RHB, 1906, 07, 08, 09, Spring Hill Penland, J.D., RG, 1910 Peoples, Carlton, DB, 1979, 80, 81, 82, Memphis Peppers, Victor, DB, 1984, 85, 86, 87, Albany, N.Y. Perkins, Marion, FB, 1936, 37 Perry, Robbin, OT, 1987, Brentwood Persinger, Tim, T, 1969, Johnson City Peterson, Trey, OG, 1993, 94, 95, New Smyrna Beach, Fla. Petrella, Bob, DB, 1963, 64, 65, Philadelphia, Pa. Petruzzi, Leo, QB, 1932, 33, Smithport, Pa. Pfeiffer, Scott, TE, 1993, 94, 95, St. Louis, Mo. Phillips, Ed, G, 1963, Tellico Plains Phillips, Frederick H., Sub., 1893 Phillips, Greg, OG, 1975, 76, Huntsville, Ala. Phillips, Jimmie R., HB, 1920, 22, South Pittsburgh Phillips, Marvin, RE, 1958, 59, 60, Union City Phillips, Mose, RB, 1991, 92, 93, 94, Nashville Phillips, Vernon, RB, 1980, Fort Pierce, Fla. Pick, Jack M., C, 1934, 35 Pickens, Carl, WR, 1989, 90, 91, Murphy, N.C. Pickens, Richard, FB, 1966, 67, 68, Knoxville Pickle, Joe, LB, 1983 (Service), Knoxville Pierce, Phil. OB, 1969, 70, 71, Athens Pierce, W.W., Sub., 1899 Pike, Patrick (Buddy), E, 1944, 45, 46, North Fork, W.Va. Pillow, Ronnie, LB, 1994, 95, 96, Columbia Pinner, Sam, C, 1996, 97, Memphis Plemons, Josh, OB, 2000, Kingston Poe, Jon, LB, 2003, 04, 05, Covington Poe, Matt 1994, DB, (Service), Nashville Poles, Roland, RB, 1987, 88, 89, 90, Caledonia, N.Y. Poley, David, DE, 1973, 74, Memphis Polofsky, Gordon, FB, 1949, 50, 51, Crankston, R.I. Poole, Robert, OT, 1994, 95, 96, 97, Birmingham, Ala. Poole, Steve, LB, 1973, 74, 75, Ft. Oglethorpe, Ga. Poole, Tauren, TB, 2008, 09, Toccoa, Ga. Pope, Jackie, TB, 1960, Oak Ridge Porter, James W., E, 1934, 36 Porter, Steve, C, 1976, 77, 78, Murray, Ky. Potts, Tommy, RE, 1956, 57, 58, Wellston, Ohio Pounders, Louis E., E, 1932, 33, 34, Memphis Powe, Roc, RB, 1991, Mobile, Ala. Powell, Don, HB, 1923, Memphis Powell, Jeff, RB, 1985, Nashville Powell, Jim, LE, 1942, 46, 47, 48 (Capt.), Miami, Fla. Powell, John, G, 1951, 52, 53, Mt. Pleasant Powers, Eddy, DB, 1975, 76, 77, Clarksville Powers, Rick, LB, 1976, 77, Homewood, Ala. Powers, William K., HB, 1919 Pratt, Troy, DB, 1996, Lafayette, La. Price, Jason, QB/H, 1995, 96, Knoxville Price, Mike, WB, 1966, 67, 68 (Service), Knoxville

Price, Peerless, WR, 1995, 96, 97, 98, Dayton, Ohio

Priest, Tim, DB, 1968, 69, 70 (Capt.), Huntingdon

Price, Royal, G, 1942, 46, 47, Johnstown, Pa.

Priest, Tom, FB, 1953, 55, Miami, Fla.

Prigmore, Quincy, RB, 1992, 93, 94, 95, Cleveland Pritchard, Ken, LE, 1962, 63, Charleston, Miss. Proctor, E.B., C, 1904, 05, 06 (Capt.) Proctor, J.B., TB, 1946, 47, 48, Nashville Pruett, Kenneth, FB, 1949, 50, Knoxville Prugh, Chuck, C, 2004, Maryville Pryor, Wesley, WR, 1983, 85, 86, DeSoto, Texas Puki, Craig, LB, 1975, 76, 78, 79 (Capt.), Seattle, Wash. Pulliam, Robert, DT, 1972, 73, 74, Salisbury, N.C.

Quillen, Ford, BB, 1958, Gate City, Va.

# Rabenstein, Russ, DB, 1973, 74, 75, Atlanta, Ga.

Rader, Charles, T, 1954, 55, 56, Greeneville Ragsdale, T. M., RG, 1905, 06 Raines, Stephaun, DB, 2009, Dalton, Ga. Rainey, Horace (Red), HB, 1913, 14 Rakestraw, Wes, ILB, 1985, Cleveland Ransey, Allen C., C, 1936, 37, Gallatin Ramseur, Chris, LB, 1997, 98, Maiden, N.C. Ramsey, R.W., FB, 1909 Ransom, Lester, DB, 2005 (Service) Oakland, Calif. Rapien, Mike, TE, 1988, 89, 90, Cincinnati, Ohio Ratliff, Billy, DT, 1996, 97, 98, 99 (Capt.), Magnolia, Miss. Ratliffe, Leslie, OT, 1992, 93, 94, Newport, Ark. Raulston, C.S., OB, 1909 Rayburn, Virgil H., E, 1930, 31, 32, Dyersburg Reado, Jarvis, OT, 1995, 97, 98, Marrero, La. Reagan, Seth, H, 2000, 01, 02, Knoxville Rechichar, Bert, WB, 1949, 50, 51 (capt.), Belle Vernon, Pa. Redding, Jack, 1944, Pulaski Reed, C.H., LT, 1892 Reed, Justin, TE, 2003, 04, 05, Punta Gorda, Fla. Reeder, Claude S., Sub., 1906 Reeves, Von, TE, 1988, 89, 90, 91, Knoxville Regen, Dick 1944 Register, Arch, T, 1921 Reich, Phil, PK, 1987, Fort Lauderdale, Fla. Reid, Junior, RB, 1977, 78, 80, Humboldt Reineke, Charles W., QB, 1928, 29, 30, Wheeling, W.Va. Respert, Jason, C/OG, 2000, 02, 03, 04 (Capt.), Warner Robins, Ga. Reveiz, Carlos, PK, 1985, 86, Miami, Fla. Reveiz, Fuad, PK, 1981, 82, 83, 84, Miami, Fla. Reveiz, Nick, LB, 2007, 08, 09 (Capt.), Farragut Reveiz, Shane, LB, 2009, Farragut Reviere, Dee, LB, 1976, 77, 78, Greeneville

Revill, William, FB, 2002, 03, Albany, Ga.

Reynolds, Antonio, DE, 2004, 05, 06, 07, Akron, Ohio

Reynolds, Art, LB, 1971, 72, 73, Cincinnati, Ohio

Reynolds, Jack, LB, 1967, 68, 69, Cincinnati, Ohio

Reyes, Orlando, DT, 1986, Miami, Fla.

Reynolds, Mike, G, 1964, Athens

Rhea, Charles McClung, LE, 1891

Rice, Charles P., HB, 1925, 26

Rice, E.B., LE, 1909, Knoxville

Rice, Alvin, E, 1937

Rice, J.C., RG, 1897

Richard, Vladimir, OG, 2007, 08, 09, Sunrise, Fla. Richards, Larry, RG, 1960, 61, 62, Oak Ridge Richards, Willie, LB, 1992, Griffin, Ga. Richardson, Jim, TE, 1973, 74, Jackson Richardson, W. A, T, 1903, 04 Ridley, Reggie, OT, 2001 (Service), Nashville Riffer, Eric, LB, 1990, 91, Oklahoma City, Okla. Riggs, Gerald, TB, 2002, 03, 04, 05, Chattanooga Rike, Jim, C, 1938, 39, Somerville Riley, Spencer, OG, 1996, 97, 98, 99 (Capt.), New Market Ring, J.J., RT, 1906, 09, Franklin Ring, N.S. (Ned), LG, 1915, 16 Ritchey, Jim, T, 1954, Rossville, Ga. Ritzmann, Constantin, DE, 1999, 00, 01, 03 (Capt.), Berlin, Germany Roach, Gary, QB, 1975, Raytown, Mo. Roberts, Louis T., C, 1928, 29, 30, Fulton, Ky. Robertson, Sam, LB, 1963, 64, 65, Chattanooga Robinson, Antonio, DE, 1993, Memphis Robinson, Charles, E. 1956, Etowah Robinson, Diron, C. 1995, 96, 97, 98, Oklahoma City, Okla. Robinson, Edwin G., LT, 1893 Robinson, Fred, HB, 1923, 24, Evensville Robinson, Harvey L., QB, 1931, 32, Weaverville, N.C. Robinson, Ray, C, 1985, 86, 87, 88, Woodbury Robinson, Steve, OT, 1968, 69, 70, Franklin Robinson, Tom, G/C, 1923, 24, 25, Nashville Robinson, Tony, QB, 1983, 84, 85, Tallahassee, Fla. Robinson, Tyrone, OLB, 1985, 86, Bridgeport, Ala. Robison, Charles W., G, 1916, 19, 20, Franklin Rodgers, Kacy, DE, 1988, 89, 90, 91, Humboldt Roe, Joe, C, 1957, Franklin, Ky. Rogan, C.B., RG, 1896, 97 Rogan, Dennis, DB, 2007, 08, 09, Knoxville Rogers, Austin, WR, 2005, 07, 08, 09 (Service), Nashville Rogers, E.N., RE, 1908, 09 Rogers, Zach, WR, 2009, Nashville Rollins, John, RB, 1987, 88, Knoxville Romine, Dave, G, 1940, Beckley, W.Va. Rose, Roy Eugene, E, 1933, 34, 35, Sharonville, Ohio Rosenfelder, Charles, OG, 1966, 67, 68, Humboldt Ross, G.W., Sub., 1897 Rotella, Al, T, 1942, 46, 47, Patterson, N.J. Rotella, Jamie, LB, 1970, 71, 72 (Capt.), Verona, N.J. Rotroff, Roger, E, 1951, 52, 53, Glendale, Ohio Rowan, Billy Joe, WB, 1946, 47, Hunstville, Ala. Rowe, Gary, DB, 1974, 75, 76, Valdosta, Ga. Rowsey, Thomas, DB, 1975, 76, 77, Camden Rubin, W.P., Sub., 1911 Rudder, Bill, FB, 1971, 72, 73, Winchester Rudder, David, QB, 1978, 79, Knoxville Rumsey, Tim, C, 1979, 80, 81, 82, Jamestown, N.C. Rushin, Don, BB, 1954, Fort Wayne, Ind. Russas, Al. RE, 1946, 47, 48, Providence, R.I. Russell, Don, G. 1919

Ruth, Rodney, WR, 1992, Severn, Md.

Ryan, Pat, QB, 1977, Oklahoma City, Okla.

# ттт 5 тт т

Sabato, Al, QB, 1942, Cincinnati, Ohio Sadler, Ken, RB, 1958, 59, Livingston Saint Preux, Ovince, DE, 2002, 04, Immokalee, Fla. Sanders, Jesse, LB, 1992, 93, 94, 95, Sebring, Fla. Sanders, Randy, QB, 1985, 86, 87, 88, Morristown Sanders, William, T, 1937 Sanderson, Dale, C. 1983, Hamilton, Ont., Canada Sanderson, Ken. WR, 1976, 77, 78, Knoxville Sandlin, Bobby, WB, 1956, 57, 58, Lake City, Fla. Sanford, Craig, PK, 1997 (Service), Hermitage Sartelle, John, TE, 1993, 94, 95, 96, Memphis Satterfield, Larry, OT, 1972, 73, 74, Maryville Saunders, W. Raymond, LT, 1929, 30, 31, Nashville Saxton, N.L., OB, 1907, 08 Scandrett, David. OLB, 1982, 83, Kennesaw, Ga. Schaeffer, Brent, QB, 2004, Deerfield Beach, Fla. Schaffer, Joe, RT, 1957, 58, 59 (Capt.), Cincinnati, Ohio Schenk, C.G., LE, 1900, Knoxville Schleiden, Roy 1944 Schneitman, Dale, P, 1978, 79 (Service), Knoxville Schoenle, Bill, OG, 1991, Williamsville, N.Y. Scholes, Charles, C. 1954, Paris Schultz, Don, LG, 1958, Cheswick, Pa. Schwanger Ted, FB, 1952, 53, Sandusky, Ohio Schwartzinger, Jimmy, WB, 1940, 41, Paterson, N.J. Scott, Benson, H, 1997, 98, 99, Knoxville Scott, Bob, OG, 1953, 54, 55, Cleveland Scott, Bobby, QB, 1968, 69, 70, Rossville, Ga. Scott, Chris, OT, 2006, 07, 08, 09, Riverdale, Ga. Scott, Leonard, WR, 1999, 00, 01, 02, Zachary, La. Scott, Robby, MG, 1983, 84, 85, 86, Decatur Sears, Arron, OT, 2003, 04, 05, 06 (Capt.), Russellville, Ala. Seivers, Larry, SE, 1974, 75, 76 (Capt.), Clinton Sekanovich, Dan, E, 1951, 52, 53, Hazelton, Pa. Sells, Jack, H, 1983, 84, Cookeville Session, Steve, DB, 1991, 92, Natchez, Miss. Sessions, Anthony, LB, 1999, 00, Bonaire, Ga. Severance, Charles, WB, 1959, 60, Knoxville Sewell, Tim, DB, 1995, 96, 97, 98, Columbia Sexton, Scott, WR, 1994 (Service), Knoxville Shafer, Bo. LT, 1956, 57, 58, Knoxville Shaffer, David, OT, 1971, 72, 73, Oak Ridge Shannon, H.I., C, 1908, 09, Tampa, Fla. Sharp, Brad, FB, 2003 (Service), Newcomb Sharp, Sam J., B, 1935 Sharpe, W.P., LT, 1900 Shaw, Jarod, OT, 2008, 09, Lafayette, La. Shaw, Robert, C, 1975, 76, 77, 78 (Capt.), Marietta, Ga. Shaw, William H., RHB, 1904, 05 Shelby, A.G., HB, 1916 Sherrill, J.W., RHB, 1948, 49, 50, Norfolk, Va. Sherrod, Horace (Bud), E, 1947, 48, 49, 50, Knoxville Shields, David, TB, 1961, Alderson, W.Va. Shields, Lebron, LT, 1958, 59, Lafayette, Ga. Shires, Marshall (Abe), T, 1938, 39, 40, Alderson, W.Va. Shires, Pat. LHB, 1950, 52, 53, Hinton, W.Va. Shofner, Austin C., T. 1936 Shoulders, William, RT, 1915, 16 Showalter, Nick, MM, 1966, 67, 68, Kingsport

Shuford, George, KS, 1962, Chattanooga Shuler, Benjie, WR, 1993, 95, 96, 97, Bryson City, N.C. Shuler, Heath, QB, 1991, 92, 93, Bryson City, N.C. Shull, F.E., E. 1930, 31, 32, Erwin Silberman, Dow 1934, 35 Silcox, J.H., LG, 1902 Silvan, Nilo, WR, 1992, 93, 94, Covington, La. Silvey, George, TB, 1968, 70, 71, Nashville Simerly A.E., C, 1902 Simionetti, Leonard, T, 1940, 41, New Philadelphia, Ohio

Simmonds, R.M., QB, 1915 Simmons, Tony, DT, 1982, 83, 84, Oakland, Calif. Simon, Kevin, LB, 2002, 03, 05, Walnut Creek, Calif. Simons, Kevin, OT, 1985, 86, 87, 88, Miami, Fla. Simonton, Claud, DE, 1970, 71, 72, Covington Simpson, Hubert, RB, 1976, 78, 79, Athens Sims, Burt L., LE, 1892

Sims, Tommy, DB, 1982, 83, 84, 85 (Capt.), Americus, Ga. Singer, Curt, OT, 1980, 81, 82, 83, Aliquippa, Pa. Sivert, Jim, QB/BB, 1949, Gate City, Va. Sizemore, Bernie, FB, 1949, 50, Princeton, W.Va. Slack, Tom, QB/BB, 1948, Knoxville Slater, Walter, TB, 1941, 42, 46 (Capt.), Providence, R.I. Sloan, Ira, T. 1920, 21, Madisonville Smalls, Terriea, DT, 2002, 03, Pineville, S.C. Smargiasso, Heath, DB, 1994, 95, New Washington, Pa. Smartt, Leon, LG, 1958, 59, 60, Hixson Smelcher, Jim, LT, 1955, 56, 57, Lake City Smith, Alfred E., LT, 1892 Smith, Billy, RG, 1961, Cookeville Smith, Boyd M., B, 1932, Knoxville Smith, Bret, WR, 2003, 04, 05, 06, Warren, Ark. Smith. C.H., RG, 1899

Smith, Carl E., FB, 1956, 57, 58, Washington Court House, Ohio

Smith, Chavis, DT/OG, 2000, 01, 02, 03, Forest City, N.C. Smith, Chuck, DE, 1990, 91, Athens, Ga. Smith, Daryle, OT, 1984, 85, 86, Knoxville Smith, Geric, LB, 1995 (Service), Hermitage Smith, Gordon E., G, 1931, 32, 33, Paris Smith, H.W., LE, 1896, 97 Smith, Jeff, TE, 1981, 82, 84, 85, Milan Smith, Jeff, OG, 1992, 93, 94, 95, Decatur Smith, Jerry, DB, 1964, 65, 66, Thomasville, N.C. Smith, Jimmie F., HB/QB, 1920, 21, 22, 23 Smith, Kenny, DT, 1997, South Pittsburg Smith, Larry, OG, 1989, Milan Smith, Mike 1973, 75, DT, (Service), Marietta, Ga. Smith, Onterrio, RB, 1999, Sacramento, Calif. Smith, Rob, OG, 2002, 04, 05 (Capt.), Fort Thomas, Ky. Smith, Roy (Looney), T, 1947, 48, 49, 50, Knoxville Smith, Thomas, G, 1938, 39, Bristol, Va. Smith, Tracy, DB, 1990, 91, 92, Jonesboro, Ga. Smith, Wavne, LB, 1968, 69, Nashville Smithers, Bob, WB, 1956, Silver Springs, Md. Sneed, Robert, QB, 1936, 37, 38 Sneed, W. Bush, HB, 1923, Nashville Snipes, Herman 1931 Snowden, Robert B., T, 1919 Sollee, Neyle, FB, 1958, 59, Jacksonville, Fla. Sorrells, Frank G., RE, 1913, 14, 15, Fayetteville Spain, Wayne, DB, 1969, 70, Jackson

Sparks, Scott, DB, 1987, 88, Maryville

Spence, J.W., RT, 1906

Spence, Shirley E. 1891 Spiva, Andy, LB, 1973, 74, 75, 76 (Capt.), Chamblee, Ga.

Spivey, Brian, C, 1989, 90, 91, 92, Jefferson City Spivey, Jeremy, LB, 1992, Nashville Spoone, Bill, E, 1953, Morristown Spradlin, Danny, LB, 1977, 78, 79, 80, Maryville Stacev, Dan, DS, 2000, 01, Nashville Stafford, Tim, C, 1986, 87, Louisville Staley, Maurice, WR, 1994, 95, Charlotte, N.C.

Stallworth, Donte', WR, 1999, 00, 01, Sacramento, Calif. Stallworth, Thomas, LB, 2001, Lithonia, Ga. Stanback, Haskel, TB, 1971, 72, 73, Kannapolis, N.C. Stancell, Harold, DB, 1964, 65, 66, Knoxville Stansell, Ken, DT, 1972, Chattanooga Stapleton, Clayton, G, 1941, 46, 47, Fleming, Ky. Starling, Marcus, WR, 1977, 78, Dalton, Ga.

Steffy, Joe, G, 1944, Chattanooga Steiner, Max, G, 1938, 39, 40, Bluefield, W.Va. Stephens, Buster, B, 1944, 45, Knoxville Stephens, Don, WB, 1958, Oak Ridge Stephens, Nick, OB, 2008, Flower Mound, Texas

Stephens, Travis, RB, 1997, 98, 00, 01, Clarksville Stephenson, Casey, B, 1944, 45, Mayfield, Ky. Stephenson, Dave, C, 1946, Charleston, W.Va. Stephenson, Guy, C, 1922, Centerville

Stevenson, Dominique, LB, 1998, 99, 00, 01, Gaffney, S.C.

Stewart, Antwan, DB, 2003, 05, 06, Dumfries, Va. Stewart, Bo, T, 1944, Chattanooga Stewart, Branndon, QB, 1994, Stephenville, Texas Stewart, Clifton, OG, 1967, 68, Chesapeake, Va. Stewart, Howard L., G. 1931, 32, 33, Lebanon Stewart, James, RB, 1991, 92, 93, 94, Morristown Stewart, Lyonel, LB, 1975, 77, 78, Knoxville Still, Eric, OG, 1986, 87, 88, 89 (Capt.), Germantown Still, J. Ralph, T. 1930, 31, Cleveland

Stocker, Luke, TE, 2007, 08, 09, Berea, Ky. Stokes, Charles, T, 1950, 51, Graceville, Fla. Stolarick, Robert, DS, 2000, Germantown Stone, Cory, DT, 1993, 94, Memphis Storey, Jake, LB, 2009, Titusville, Fla. Stottlemyer, Dave, C, 1955, 56, 57, Sarasota, Fla. Stowell, Mike, OT, 1989, 90, 91, 92, Meridan, Idaho

Stowers, Donnie, OG, 1977 (Service), Largo, Fla. Stratton, Mike, LE, 1959, 60, 61, Tellico Plains Streater, Jimmy, QB, 1977, 78, 79 (Capt.), Sylva, N.C. Streno, Glenn, C. 1981, 82, 83, Pittsburgh, Pa. Striegel, Roy B. (Pap), G, 1919, 20, 21, 22 (Capt.), Perryville

Stroud, Jack, T, 1947, 48, 49, 50 (Capt.), Cleveland, Ohio

Stuart, Mark, LT, 1910 Stuart, Phil, OT, 1985, 86, 87, 88, Johnson City Studaway, Mark, DT, 1979, 80, 81, 83, Memphis Stupar, Francis, RE, 1949, Munhall, Pa. Suffridge, Robert (Bob), G. 1938, 39, 40, Knoxville Suggs, A.J., QB, 2000, Powder Springs, Ga. Suh, Eric, RB, 1997 (service), Chattanooga Sullenger, Owen, WR, 1996, Boca Raton, Fla. Sullins, Cody, C, 2007, 08, 09, Cottontown Sullins, Corv. OG, 2008, 09, Cottontown Sullivan, Jimmy, FB, 1962, 64, Signal Mountain Sullivan, Ned, LB, 1961, 62, 63, Franklin

Summers, Shawn, DB, 1992, 93, 94, 95, Oak Ridge Sumpter, Nate, RB, 1977, 79, Myrtle Beach, S.C. Surlas, J.J., DT, 1989, 90, 91, 92, Mt. Pleasant, Pa. Suttle, Chevette, DB, 1980, Lafavette, Ga. Sutton, Phil, OT, 1978, 79, Birmingham, Ala. Swafford, J.H., RT, 1908 Swain, Jayson, WR, 2003, 04, 05, 06 (Capt.),

Huntsville, Ala. Swanson, Eric, WR, 1984, 85, San Bernardino, Calif.

Sweeney, Terry, WB, 1953, Lawrence, Mass. Symonds, Brad, DB, 1994 (service), South Windsor, Conn.

Szawara, Al, FB, 1976, LaPorte, Ind.

Tade, Herbert, C. 1935 Talbot, Joe, T. 1923, Nashville Talley, Ben, LB, 1991, 92, 93, 94 (Capt.), Griffin, Ga. Tanara, Al, E, 1962, 63, 64, Spring City, Pa. Tanner, Don, LG, 1949, Willoughby, Ohio Tanner, Larry, T, 1939, Miami, Fla. Tansil, Vernon G., E, 1934, 35 Tardy, Drew, WR, 2006 (Service), Huntington, W. Va. Tarwater, A. B., RE, 1897, Inskip Taylor, Frank, DT, 2003 (Service), Union, N.J. Taylor, Leland, DT, 1993, 94, Louisville, Ky. Taylor, Lenny, WR, 1981, 82, 83, Miami, Fla. Taylor, Lucas, WR, 2005, 06, 07, 08 (Capt.), Carencro, La. Taylor, R.L., RG, (Bob) 1912, 13, 14, 15 Taylor, W.H., RG, 1901 Teague, Marsalis, WR, 2009, Paris

Teague, Trey, C, 1994, 95, 96, 97, Jackson Tedford, Gene, WB, 1963, Charleston, Miss. Teel, Jerry, TE, 1991, Lenora, Kans.

Templeton, Conrad C., G, 1929, 30, Fayetteville Templeton, Rick, P, 1995 (Service), LaVergne Terry, Corey, DE, 1996, 97, 98, Warrenton, N.C. Terry, Mike, DE, 1979, 81, 82, Atlanta, Ga. Terry, William L., LE, 1899 (capt.)

Thaver, Harry J. (Hobo), G. 1928, 29, 30 (Capt.), Charleston, W.Va.

Theiler, Gary, E, 1969, 70, 71, Louisville, Ky. Thomas, Alfred, G, 1937, 38, 39, Milwaukee, Wisc. Thomas, Bobby, E. 1971, Brownsville Thomas, Brent, DS, 2000 (Service), Louisville, Ky. Thomas, Dallas, OT, 2009, Baton Rouge, La. Thomas, Dave, DB, 1990, Miami, Fla. Thomas, Houston, LB, 1987, 88, 89, Pikeville Thomas, Jimmy, DB, 1967, 68, 69, Lake Butler, Fla. Thomas, Victor, DT, 2008, Olive Branch, Miss. Thomason, Brett, FB, 2008 (Service), Dalton, Ga. Thomason, R.F. (Tommy), RHB, 1912, 13, 14, 15 Thompson, Joe, WR, 1969, 70, 71, Savannah Thompson, Johnny, LB, 1970, 72, Niota Thompson, LaMarcus, LB, 2007, 08, 09, Lithonia, Ga. Thompson, Raynoch, LB, 1997, 98, 99, New Orleans, La. Thompson, Tony, RB, 1988, 89, 90, (Capt.) Lake Wales, Fla.

Thompson, Van, QB, 1939, 40, Jackson Thornton, D.B., DT, 1903, 04, 05

Brownsville Tidwell, Blane, DT, 1976, Clarksville Tilson, Paul, LT, 1959, 61, 62, Maryville Tinsley, Derrick, RB/WR, 2001, 02, 03, 04, Marietta, Ga. Toles, Alvin, ILB, 1981, 82, 83, 84, Forsyth, Ga. Todd, Robert, TE, 1991, 92, Germantown Toeaina, Albert, OT, 2004, 05, Antioch, Calif. Tomlinson, Billy, TB, 1963, 64, 65, Nashville Tompkins, F.M., FB, 1910, 11 Townes, Tim, DB, 1970, 71, 72, Knoxville Townsend, Ricky, PK, 1972, 73, 74, Dalton, Ga. Traa, Michael, DB, 1997, Sarasota, Fla. Tracy, Tom, FB, 1953, 54, Birmingham, Mich. Treece, Chris, DB, 1987, Murfreesboro Tripp, Arthur M., RG, 1926, 27, 28 Tritapoe, Phillip, DE, 2008 (Service), Kingsport Trott, Stan, WR, 1970, 71, 72, Montgomery, Ala. Trupovnieks, Jani, OT, 1980, 81, Hopedale, Ohio

Thornton, Matthew, KS, 1989 (Service),

Truss, Shawn, DE, 1989, Middletown, Ohio Tucker, Glen, OT, 1976, 77, Douglas, Ga. Tucker, Homer, DB, 1988, Knoxville Tucker, Josh, OT, 1996, 97, 98, 99, Asheville, N.C. Tucker, Willis, C. 1940, Knoxville Tudor, D. Vincent, QB, 1927, 28, Plainview, Texas Tullis, Jeff, DT, 1989, 90, 91, 92, Cape Girardeau, Mo. Turnage, Gordon, DB, 1969, 71, 72, Thomasville, N.C. Turnbow, Jesse, DT, 1975, 77, Cincinnati, Ohio Turner, James, LB, 2004, 05, Augusta, Ark. Twifold, H.H., HB, 1916

# 

Upton, Mark, OT, 1993, Soddy Daisy Upton, Todd, OG, 1983, 84, Alcoa Urbano, Bobby, RG, 1956, 57, 58 (Capt.), North Tonawanda, N.Y.

Urbano, Roger, E, 1954, 55, 56, North Tonawanda, N.Y. Urubek, Steve, C, 1971, 72, 73, Chicago, III. Ussery, Bob, T, 1952, 53, Raleigh, N.C.

Valbuena, Garv. OB, 1972, 73, Fountain Valley, Calif. Vaughan, Charles W. (Pug), B, 1932, 33, 34, Knoxville Veazey, Burney, WR, 1998, 99, 00, Southhaven, Miss. Veal, Demetrin, DE, 2001, 02, Paramount, Calif. Venable, Sam A., G, 1932, Knoxville Vereen, Daryl, LB, 2008, 09, Charlotte, N.C. Verner, Randy, WR, 1974, 1975, Dallas, Texas Vest, Roger, C, 1951, 52, Detroit, Mich. Via, Mike, OLB, 1986 (service), Milan Vick, Warren, E, 1941, Sweetwater Vinson, Brent, DB, 2007, 08, Hampton, Va. Vinson, Ian, DB/PK, 2006 (Service), Germantown Vinson, Todd, TB/P, 2006 (Service), Germantown Vituccio, Gary, DE, 1965, McKees Rocks, Pa. Vowell, J. Graham, LE, 1914, 15, 16 (Capt.) 21, Martin Vowell, Morris A., RT, 1913, 14, 15, 16, Matin Vowell, Richie, C. 1924, Martin Vugrin, James, RG, 1946, 47, 48, 49, Lansford, Pa.

# ттт**W**ттт

Lettermen

Waddell, Ken, WB, 1959, 60, Nashville Wade, Jimmy, TB, 1951, 52, 53, 54, Lynchburg, Va. Wade, John, DE/TE, 1979, Nashville Wade, Jonathan, WR/DB, 2002, 04, 05, 06, Shreveport, La.

Waff, Wayne, WB, 1962, Portsmouth, Va. Waggner, Prentiss, DB, 2009, Clinton, La. Wagster, John, DT, 1970, 71, 72, Campbellsville, Ky. Walker, Chris, DE, 2007, 08, 09, Memphis Walker, Darwin, DT, 1997, 98, 99 (Capt.), Walterboro, S.C.

Walker, David, ILB, 1987, Knoxville Walker, Jackie, LB, 1969, 70, 71 (Capt.), Knoxville Walker, Jeff, OG, 1975, Oak Ridge Walker, Shon, LB, 1988, 89, 90, 91, College Park, Ga. Wallace, Randy, QB, 1974, 75, 76, Jacksonville, Fla. Wallen, Joe, FB, 1936, 38, 39, Portland Walls, Alex, PK, 1999, 00, 01, 02, Bristol, Va. Walls, Marlon, DT, 2009, Olive Branch, Miss. Walter, Hank, LB, 1972, 73, 74, Knoxville Walters, John M., LT, 1906, 07, 08, 09 Wampler, Chris, DT, 1980, 81, 82, Lenoir City Wantland, Hal, WB, 1963, 64, 65 (Capt.), Columbia Ward, Ernie, DB, 1973, 74, 75, Memphis Wardlow, Antonio, DB, 2006, 07, Winston-Salem, N.C. Warmath, Murray, E, 1932, 33, 34, Humboldt Warner, E.T., Sub., 1896 Warren, Brandon, TE, 2008, Alcoa

Warren, Buist, QB, 1938, 39, 40, Miami, Fla. Warren, Dewey, QB, 1965, 66, 67, Savannah, Ga. Warren, James, OT, 1992, 93, Memphis Warren, John, PK, 1979, 80, 81, 82, Jesup, Ga. Warren, Phil, C, 1905

Warren, Preston, DB, 1987, 88, 89, 90, Knoxville Washington, Anthony, LB, 1976, Pensacola, Fla. Washington, Kelley, WR, 2001, 02, Stephens City, Va. Watkins, Arthur B., LT, 1897

Watkins, T.R., QB, 1903, 04 Watson, Brent, OT, 1974, 75, 76, 77 (Capt.), Twin Falls, Idaho

Watson, Curt, FB, 1969, 70, 71, Crossville Watts, Brad, OT, 1976, Englewood Watts, Jim, DB, 1972, 73, 74 (capt.), Jacksonville, Fla. Watts, Johnny, WB, 1977, 78, 79, Memphis Weary, Fred, OG, 1998, 99, 01, (Capt.) Montgomery, Ala.

Weatherford, Derrick, DT, 1965, 66, 67, Darlington, S.C. Weatherford, Jim, HB, 1966, 67, 68, Dalton, Ga. Weaver, DeWitt T., G, 1934, 35, 36 (Capt.) Weaver, Herman, KS, 1967, 68, 69, Villa Rica, Ga. Weaver, Mark, PK, 2002 (service), Moorpark, Calif. Webb, Charlton, OG, 1975, 77, 78, Salem, Va. Webb, Chuck, RB, 1989, 90, Toledo, Ohio Webb, Danny, TB, 1958, Maryville Weber, Nick, HB, 1939, 40, Mansfield, Ohio Webster, Chris, OG, 1977, Cincinnati, Ohio Wegener, Albert B., HB, 1892, 93 Weisenberg, Andrew, RE, 1908, 09, Philadelphia, Pa. Weisensel, Ben, OL, 2008 (Service), Salisbury, N.C. Welch, F.W., LE, 1915



## **Head Football Managers**

1896 - Eugene R. Attkisson 1897 - Eugene R. Attkisson 1898 - No Team (Spanish-American War) 1899 - W. R. Harrison 1900 -1901 - Dan Kingman 1902 - H. B. Finch 1903 - J. S. Cooper 1904 - C. J. McClung 1905 - H. P. Grant 1906 - T. P. Summers 1907 - David Gaut 1908 - Harley Fowler 1909 - H. R. Newton 1910 - F. L. Phipps 1911 - Charles E. Craddock 1912 - A. J. Donelson, Jr. 1913 - Walter C. Whitaker, Jr. 1914 - T. Flem Hazen 1915 - S. M. Tunnel 1916 - David Getaz 1917 - No Team (World War I) 1918 - No Team (World War I) 1919 - T. N. Simpson 1920 - H. A. Schubert 1921 - Frank McCleneghan 1922 - Leland Hedgecock 1923 - Robert Watson 1924 - Wiley Corry Smith 1925 - William D. Pettway 1926 - John Galbreath 1927 - Robert Kennerly 1928 - Bob (Skeet) McClellan 1929 - Robert L. McClure 1930 - H.H. Clements 1931 - Howard Ford 1932 - Albert Brooks/Clark Dowling 1933 - Clark Dowling/Hector Flenniken 1934 - Glenn Sanderson 1935 - Jack Harris/Walter Hunt 1936 - Richard Frank 1937 - O. B. Winston 1938 - Tracy Prater 1939 - Robert (Dink) Eldridge 1940 - Robert (Dink) Eldridge 1941 - Willie Davis 1942 - Julian Andes 1943 - No Team (World War II) 1944 - Julian Andes 1945 - George Creaseu 1946 - Stewart Johnson 1947 - Ray Neal 1948 - Hagen Minnick

1953 - Dick Robinson 1954 - Dick Robinson 1955 - Jack Mullinix 1956 - Johnny Peay 1957 - Newt Parsons 1958 - Newt Parsons 1959 - Ted McCloud 1960 - Ray Childers 1961 - Casco Havely 1962 - Casco Havely/Ted McCloud 1963 - Casco Havely 1964 - Stanley Fugate 1965 - Stanley Fugate 1966 - Stanley Fugate 1967 - Tommy Baker 1968 - Tommy Baker 1969 - Tommy Baker 1970 - Tommy Baker 1971 - Pat Marsh 1972 - Larry Sellers 1973 - David Woodall 1974 - David Woodall 1975 - Steve Benton 1976 - David Woodall 1977 - David Woodall 1978 - Lew Belote 1979 - Lew Belote 1980 - Danny Burnley 1981 - Rusty Roberts 1982 - Rusty Roberts 1983 - Rusty Roberts 1984 - Gordon Whitener 1985 - Randy Miller 1986 - Jeff Fleming 1987 - Jeff Fleming 1988 - David Blackburn 1989 - David Blackburn 1990 - Johnny Hays 1991 - Johnny Hays 1992 - Heath Grider 1993 - Heath Grider 1994 - Clay Newman 1995 - Allan Knapp 1996 - Allan Knapp 1997 - Robin White 1998 - Larry Churchwell 1999 - Allen Sitzler 2000 - Allen Sitzler 2001 - Anthony (Chip) Godwin 2002 - Anthony (Chip) Godwin 2003 - Mat Kee 2004 - Tommy Phillips 2005 - Tommy Phillips 2006 - Tommy Phillips

2007 - Tommy Phillips

2008 - Chris Cutcliffe

2009- Chris Woolsey

Welch, Tim, DE, 1983, 84, 85, Knoxville Wells, Scott, C, 2000, 01, 02, 03 (Capt.), Spring Hill Wemlinger, Gary, T, 1969, Morristown Wendelboe, Kevin, KS, 1991, Clemmons, N.C. Wert, Lee K., HB, 1907 Wert, R.Y., Sub., 1900, 01 Werts, Edwin S., HB, 1891, 92 West, Hodges (Burr), T, 1938, 39, 40, Knoxville West, Ryan, DS, 2004, 05, 06, Brentwood West, Tommy, TE, 1973, 74, 75, Gainesville, Ga. Westmoreland, Eric, LB, 1996, 98, 99, 00 (Capt.), Jasper Wheaton, Lance, H/OB 1992, 93, 94, Kingston Wheeler, Ronnie, DE, 1973, 74, 75, Mableton, Ga. Whitaker, James A., HB, 1929 White, Brad, DT, 1978, 79, 80 (Capt.), Idaho Falls, Idaho White, Chris, DB, 1983, 84, 85 (Capt.), Cleveland White, Fred, DB, 1996, 97, 98, 99, Griffin, Ga. White, H. Benton, LE, 1907, 08 White, Lynn T., RG, 1892, 93 White, Reggie, DT, 1980, 81, 82, 83 (Capt.), Chattanooga White, Steve, LB, 1975, Kingsport White, Steve, DE, 1992, 93, 94, 95, Memphis White, W.C., Sub., 1921 Whitehead, Mike, MG, 1985, 86, 87, Americus, Ga. Whiteside, Kevon, LB, 1999, 00, 01, 02, Forest City, N.C. Whittle, Matt, RHB, 1905 Widby, Ron, P, 1964, 65, 66, Knoxville Wildman, Charles, T, 1944, 45, 46, 47, Bridgeport, Conn. Wilhoit, James, PK, 2003, 04, 05, 06, Hendersonville Wilkerson, Bruce, OT, 1983, 84, 85, 86 (Capt.), Philadelphia Wilkinson, Rick, DB, 1981, 83, Knoxville Wilks, Rod, WR, 2009, Smyrna Williams, Billy, WR, 1993, 94, Alcoa Williams, Bob, T, 1954, 55, Valdese, N.C. Williams, Cliff, G, 1956, Appleton, Wisc. Williams, Dan, DT, 2007, 08, 09, Memphis Williams, Dick, DT, 1966, 67, 68 (Capt.), Green-Williams, Gerald, LB, 2008, 09, Lauderdale Lakes, Fla. Williams, Ja'Kouri, RB, 2005, 06, 07, 08 Plaquemine, La. Williams, Jay, OG, 1977, 78, 79, 80, Nashville Williams, Johnny, MG, 1981, 82, 83, Knoxville Williams, Keldrick, TB, 2002, Montgomery, Ala. Williams, Martin, DT, 1988, 89, Charleston, S.C. Williams, Robert, FB, 2005 (Service) White Bluff Williams, Russ, DB, 1974, 75, 76, 77, Cincinnati, Ohio Williams, Todd, C, 1994, Dallas, Texas Williams, Tom, RT, 1960, 61, 62, Canton, N.C. Williams, Tony, OT, 1984, 85, Kingsport Williams, Tyler, OT, 2004 (Service), Cosby

Willingham, DeAngelo, DB, 2007, 08, Saint

Wilson, Al, LB, 1995, 96, 97, 98 (Capt.), Jackson

Wilson, Cedrick, WR, 1997, 98, 99, 00 (Capt.),

Wilson, Charles, RB, 1984, 85, 86, 87, Prichard, Ala.

Mathews, S.C.

Wilson, Ellix, LB, 2006, 07, 08 (Capt.), Memphis Wilson, Gibril, DB, 2002, 03, San Jose, Calif. Wilson, Darryal, WR, 1981, 82, Bristol, Va. Wilson, Dwight, OG, 1980, Thomasville, Ga. Wilson, Eddie, LB, 1971, 72, 73, Marietta, Ga. Wilson, Ellix, LB, 2006, 07, Memphis Wilson, James, DE, 1989, 91, 92, 93 (Capt.), Hampton, Va. Wilson, Nick, LB, 2003, 05, Knoxville Wilson, Rollin, HB, 1922, 24, Memphis Wilson, Will, TE, 2002 (Service), Columbia Winstead, Jid, LE, 1956, Rogersville Witherington, Sid, RB, 1973, Mumford Witherspoon, Carl, LB, 1971, 72, Knoxville Witt, Roy E., HB, 1926, 27, 28 (Capt.) Witten, Jason, TE, 2000, 01, 02, Elizabethton Wold, Steve, FB, 1968, 69, 70, Port Orange, Fla. Wolf, Tyler, DB, 2009, Cookeville Wolfe, Dennis, OLB, 1976, 77, 78 (Capt.), Gate City, Va. Wolfe, Lloyd S., RE, 1914, 15, 16 Wood, Caroll, E, 1945, St. Louis, Mo. Wood, James R., LG, 1891 Wood, Lee, WR, 1989, 90, Richmond, Va. Wood, Walter (Babe), QB, 1936, 37, 38, McMinnville Woodruff, George R. (Bob), T, 1936, 37, 38, Athens, Ga. Woods, Casey, WR/H, 2005, 06, 07, Starkville, Miss. Woods, Gerald, OG, 1963, 64, 65, Milan Woods, Thomas, WR, 1986, 87, 88, 89 (Capt.), Gallatin Woody, James, LB, 1968, 69, 70, Columbia Woofter, Jim, DT, 1974, 75, 76, New Cumberland, W.Va. Word, Brian, LB, 2002, Cleveland Word, Roscoe, LT, 1902, 03, 04 (Capt.) 05 (Capt.) 07 (Capt.) Wortham, C.L., Sub., 1900 Wright, Gary, PK, 1966, 67, Heflin, Ala. Wright, George, TB, 1957, 58, Sonora, Texas Wrightman, A.L., Sub., 1901 Wyatt, Bowden, E, 1936, 37, 38 (Capt.), Kingston Wyche, Bubba, QB, 1967, 68, Atlanta, Ga. Wynn, Herman D. (Breezy), B, 1931, 32, 33, Dublin, Ga. Wyrick, Charles, WB, 1960, 61, Harriman

Yancey, David, RB, 2004, 05, 06, Norfolk, Va. Yanossy, Frank, DT, 1967, 68, 69, Bradenville, Pa. Yarbrough, John, WR, 1973, 74, 75, Salisbury, N.C. Yatkowski, Paul, DT, 1992, 93, Winnipeg, Man., Young, Bill, DB, 1966, 68, 69 (Capt.), Knoxville

Young, Carroll, WB, 1956, 57, Dallas, Texas Young, Ed. B., HB, 1925, 26 Young, Eddie, E, 1955, Miami, Fla. Young, Eric, OT, 2005, 06, 07, Union, S.C. Young, J.R., LHB, 1910 Young, Jimmy, E, 1970, 71, 72, Franklin, Ky. Young, Sean, OT, 2000, 01, 02, 03, Cohutta, Ga.

Zander, Carl, ILB, 1981, 82, 83, 84 (Capt.), Mendham, N.J.

Zecchino, Nick, C, 1986, 87, 88, Cedar Grove, N.J. Ziegler, Kelly, ILB, 1984, 85, 86, 87 (Capt.), Miami, Fla. Zontini, Lawrence, WB, 1942, Charleston, W.Va. Zurcher, Kevin, WR, 1989, Knoxville Zvolerin, Bob, LT, 1963, Windber, Pa.

SERVICE AWARD—A service award is given upon the recommendations of the head coach to a senior athlete who has completed his eligibility and has been a squad member for at least three years without meeting the participation requirements for a varsity letter.

Please send any corrections, additions or deletions from this list to:

**Bud Ford, Sports Information Director** University of Tennessee P.O. Box 15016 Knoxville, Tenn. 37901

1949 - Joe Bender

1951 - Lee Starr

1950 - Nate Fourman

1952 - Arthur Marks

RECORDS

### LE - Alton Mark

LT - Milton Frank

LG - J.B. Ellis

C - Talmadge Maples

1933

RG - Gordon Smith

RT - Howard Bailey RE - Murray Warmath

BB - Deke Brackett

WB - Leo Petruzzi

TB - Beattie Feathers FB - Breezy Wynn/Malcom Anderson

## 1934

LE - Louis Pounders

LT - Alfred Austelle

LG- Ralph Hatley

C - Jim Claxton

RG - Murray Warmath

RT - Howard Bailey

RF - Gene Rose

BB - Henry Krouse WB - Edwin Palmer

TB - Charles Vaughan FB - George Craig

1935

LE - Sonny Humphries

LT - Edwin Crawford LG - Dewitt Weaver

C - Herbie Tade

RG - Joe Dougherty RT - Frank Crawford

RE - Gene Rose

BB - Fred Moses WB - Edwin Palmer

TB - Phil Dickens

FB - William Lippe

#### 1936

LE - James Porter LT - Frank Crawford

LG - Dewitt Weaver

C - Joe Little

RG - Joe Black Hayes

RT - Robert Fulton

RE - Ralph Eldred

BB - William McCarren

WB - Melvin Herring

TB - Phil Dickens

FB - Marion Perkins

#### 1937

LE - Bowden Wyatt LT - Bob Woodruff

LG - Willie Lefler

C - Joe Little

RG - Joe Black Hayes

RT - Frank Crawford

RE - Ralph Eldred

BB - William McCarren

WB - Edwin Duncan

TB - Walter Wood

FB - Marion Perkin

### 1938

LE - George Hunter

LT - Abe Shires

LG - Ed Molinski

C - Jim Rike RG - Bob Suffridge

RT - Boyd Clay

RE - Bowden Wyatt

BB - Sam Bartholomew

WB - Bob Foxx

TB - George Cafego FB - Leonard Coffman

### 1939

LE - Jimmy Coleman LT - Abe Shires

LG - Ed Molinski C - Jim Rike

RG - Bob Suffridge RT - Boyd Clay

RE - Ed Cifers BB - Sam Bartholomew

WB - Bob Foxx

TB - George Cafego FB - Leonard Coffman

1940 LE - Jimmy Coleman

LT - Marshall Shires LG - Ed Molinski

C - Norbert Ackermann

RG - Bob Suffridge

RT - Burr West RE - Ed Cifers

BB - Ike Peel

WB - Bob Foxx TB - Van Thompson FB - Bill Nowling

## 1941

LE - Mike Balitsaris LT - Leonard Simonetti

LG - Rudy Klarer

C - Ray Graves

RG - Henry Noel RT - Don Édmiston

RE - Al Hust

BB - Ike Peel WB - Jimmy Schwartzinger

TB - Johnny Butler FB - Bill Nowling

1942

LE - Al Hust

LT - Denver Crawford LG - Jimmy Myers

C - Jody Fisher RG - Royal Price

RT - Dick Huffman

RE - O.C. Lloyd

BB - Charles Mitchell WB - James Gaffney

TB - Robert Cifers

#### FR - Rill Nowling

1943 NO TEAM-WORLD WAR II

## 1944

LE - Roy Cross

LT - Russ Dobelstein LG - E.J. Asbury

C - Russ Morrow

RG - Bob Dobelstein

RT - Bo Stewart

RE - Patrick (Buddy) Pike

BB - Billy Bevis

WB - Casev Stephenson TB - Buster Stephens

FB - Mark Major

1945

LE - Charles Wildman

LT - Russ Dobelstein LG - Claude McOuady

C - Ben Miller RG - Bob Dobelstein

RT - Mike Paidousis

RE - Patrick (Buddy) Pike BB - Billy Bevis

WB - Casey Stephenson

TB - Buster Stephens FB - John Manning

#### 1946

LE - Franklin Hubbell LT - Dick Huffman

LG - Royal Price

C - Dave Stephenson RG - Ray Drost

RT - Denver Crawford RE - Dick Jordan BB - Charley Mitchell

WR - Rill Hillman TB - Walter Slater

#### FB - Mark Major 1947

LE - Chan Caldwell

LT - Charles Wildman LG - Clayton Stapleton

C - Ralph Huneycutt RG - Ray Drost

RT - Denver Crawford RE - Ben Huddleston

BB - Orvis Milner

WB - Bob Lund TB - Hal Littleford

#### FB - George Balitsaris 1948

LE - Jim Powell

LT - Jack Stroud LG - Ray John Elkas

C - Ralph Huneycutt RG - Charles Baker

RT - Norman Messeroll

RE - Al Russas BB - Jack Armstrong

WB - Bob Lund

TB - Hal Littleford

## FB - Ralph Chancey

1949 Offense

LE - Charles Cummins LT - Bill Pearman

LG - Rav Elkas

C - Bob Davis RG - Chaddy Baker

RT - Ken Donahue

RE - Jim Miner

BB - Jimmy Hahn

WB - Bert Rechichar TB - Hal Littleford

FB - Bernie Sizemore

Defense LE - Bud Sherrod

LT - Norman Messeroll LG - Ted Daffer RG - Jim Vugrin

RT - Jack Stroud RE - Allen Fielden LB - Gordon Polofsky

LB - Bill Jasper

HB - Jimmy Hill

HB - Bud Sherrill S - W.C Cooper

### 1950

Offense LE - John Gruble

LT - Jack Stroud

LG - Earl Campbell C - Bob Davis RG - John Michels

RT - Jim Haslam RE - Vince Kaseta

BB - Jimmy Hahn WB - Bert Rechichar

TB - Hank Lauricella FB - Dick Ernsberger/Andy Kozar

Defense E - Bud Sherrod

T - Roy Smith G - Ted Daffer

G - Francis Holohan T - Bill Pearman E - Doug Atkins

LB - Gordon Polofsky LB - Bill Jasper

HB - Jimmy Hill HB - J.W. Sherrill

#### S - Bert Rechichar 1951

Offense

LE - John Davis LT - Charley Stokes

LG - Vernon Lyons C - Bob Davis

RG - John Michels RT - Jim Haslam RE - Vince Kaseta

BB - Jimmy Hahn

WB - Bert Rechichar TB - Hank Lauricella FB - Andy Kozar/Dick Ernsberger

Defense LE - Mack Franklin

LT - Bob Fisher

LG - Ted Daffer RG - Francis Holohan

RT - Bill Pearman

RE - Doug Atkins LB - Bill Jasper

LB - Gordon Polofsky HB - Ray Martin

#### HB - Joe Maiure S - Bert Rechichar

1952 Offense LE - John Davis

LT - Dick Mayock LG - Earl Campbell

C - Roger Vest RG - John Michels

RT - Jim Haslam RF - Vic Kolenik BB - Harold Hubbard

WB - Ed Morgan TB - Pat Shires FB - Andy Kozar Defense

RG - Andy Meyers

LE - Mack Franklin LT - Bob Fisher LG - Francis Holohan RT - Doug Atkins

RE - Roger Rotroff LB - Bill Barbish

LB - Gene Moeller HB - Jerry Hyde

HB - Joe Maiure S - Bobby Brengle

## 1953

LE - Mack Franklin LT - Bob Fisher

LG - John Powell C - Lamar Leachman

RG - Bob Scott RT - Darris McCord RE - Roger Rotroff

BB - Bill Barbish WB - Jerry Hyde

TB - Jim Wade FB - Ted Schwanger

1954 LE - Roger Urbano

LT - Jerry DeLucca LG - Charles Coffey

C - Charles Scholes RG - Frank McCroskey RT - Darris McCord

RE - Edd Cantrell BB - Jim Beutel WB - Terry Sweeney TB - Johnny Majors

### FB - Tom Tracy

1955

LE - Buddy Cruze LT - Charles Rader

LG - Bruce Burnham C - Dave Stottlemyer RG - Charles Coffey

RT - John Gordy RE - Roger Urbano

BB - Jim Beutel WB - Bob Hibbard TB - Johnny Majors

FB - Tommy Bronson 1956

LE - Buddy Cruze LT - Charles Rader

LG - Bruce Burnham C - Bubba Howe

RG - Bill Johnson RT - John Gordy

RE - Roger Urbano BB - Stockton Adkins

WB - Bill Anderson TB - Johnny Majors FB - Tommy Bronson

## KS - Sammy Burklow

1957 LE - Landon Darty

LT - Jim Smelcher LG - Lon Herzbrun C - Dave Stottlemyer RG - Bill Johnson

RT - Frank Kolinsky RE - Murray Armstrong BB - Stockton Adkins WB - Bill Anderson

TB - Bobby Gordon FB - Tommy Bronson KS - Sammy Burklow

### 1958

LE - Mike LaSorsa

LT - Bo Shafer LG - Joe Lukowski

C - Ray Moss RG - Bobby Urbano

RT - Joe Schaffer RE - Tommy Potts BB - Jim Cartwright

WB - Bobby Sandlin TB - Bill Majors FB - Carl Smith KS - Sammy Burklow

#### 1959

LE - Mike LaSorsa LT - Lebron Shields LG - Joe Lukowski

C - Ray Moss RG - Wavne Grubb RT - Joe Schaffer RE - Cotton Letner

BB - Jim Cartwright WB - Ken Waddell TB - Bill Majors FB - Bunny Orr

#### KS - Cotton Letner 1960

LE - Mike LaSorsa LT - Don Cissell LG - Paul Inglett

C - Mike Lucci RG - Wavne Grubb RT - Ken Frost

RE - Cotton Letner BB - Jim Cartwright WB - Ken Waddell

TB - Glenn Glass

#### FB - J. W. Carter KS - Cotton Letner

1961 LE - Mike Stratton

LT - Kenny Brown LG - Ned Sullivan C - Mike Lucci

RG - Larry Richards RT - Paul Tilson

RE - Pat Augustine BB - Wayne Coleman WB - Hubert McClain TB - Mallon Faircloth

#### FB - J.W. Carter/Bunny Orr KS - Gary Cannon 1962

LE - John Bill Hudson LT - Kenny Brown LG - Larry Richards

C - L.T. Helton RG - Bob Dalton RT - Tom Williams RE - Pat Augustine BB - Wayne Coleman

WB - Wayne Waff

TB - Mallon Faircloth

KS - George Shufford

FB - George Canale

### 1964

1963

LE - Al Tanara

LT - Bob Zvolerin

LG - Ned Sullivan

C - Bert Ackermann

RG - Steve DeLona

RE - Buddy Fisher

BB - Ken Honea

WB - John Paty

TB - Mallon Faircloth

FB - Stan Mitchell

P - Jackie Cotton

KS - Fred Martin

RT - Dick Evey

Offense TE - Whit Canale LT - Gerald Woods

LG - Terry Bird C - Norbert Ackermann

RG - Robbie Franklin RT - Bill Cameron

SE - Paul Naumoff OB - Art Galiffa WB - Stan Mitchell

TB - Hal Wantland FB - Jack Patterson KS - Fred Martin

Defense LE - Glenn Gray LT - Joe Graham

MG - Steve DeLong RT - Carl Ellis RE - Bobby Frazier

MM - Doug Archibald LB - Frank Emanuel

LB - Tom Fisher CB - Harold Stancell CB - Jerry Smith

#### FS - Bob Petrella P - Ron Widby

1965 Offense TE - Austin Denney

LT - John Boynton LG - Gerald Woods C - Bob Johnson

RG - Bobby Gratz RT - Jim Lowe

#### SE - Johnny Mills WB - Hal Wantland OB - Charles Fulton TB - Walter Chadwick

FB - Stan Mitchell PK - David Leake Defense LE - Paul Naumoff

MG - Robbie Franklin RT - Bill Cameron RE - Bobby Frazier

LT - Mack Gentry

LB - Tom Fisher

FS - Bob Petrella

P - Ron Widby

LB - Frank Emanuel CB - Harold Stancell CB - Jerry Smith MM - Doug Archibald

### 1966

Offense TE - Austin Denney

Starting Lineups

LT - John Boynton LG - Charles Rosenfelder

RT - Terry Bird

WB - Richmond Flowers

OB - Dewey Warren TB - Charlie Fulton FB - Richard Pickens

KS - Gary Wright Defense

LE - Neal McMeans

RT - Derrick Weatherford

LB - Doug Archibald

CB - Jerry Smith

P - Ron Widby

1967

LT - Elliott Gammage LG - Joe Graham

RG - Charles Rosenfelder

WB - Richmond Flowers

TB - Walter Chadwick FB - Richard Pickens PK - Karl Kremser

LE - Neal McMeans

RT - Derrick Weatherford RE - Jim McDonald

LB - Steve Kiner LB - Jack Reynolds

LT - Mike Gooch LG - Don Denbo

RG - Charles Rosenfelder RT - Jerry Holloway

QB - Bubba Wyche TB - Richmond Flowers

Defense

LT - Dick Williams

C - Bob Johnson

RG - Elliott Gammage

SE - Johnny Mills

LT - Dick Williams MG - Bobby Morel

RF - Nick Showalter

LB - Paul Naumoff CB - Harold Stancell

MM - Jimmy Glover FS - Bill Young

Offense TE - Ken DeLong

C - Bob Johnson

RT - John Boynton SE - Terry Dalton

OB - Dewey Warren

Defense

LT - Dick Williams MG - Rick Marino

HB - Jim Weatherford HB - Albert Dorsey

#### MM - Jimmy Glover FS - Mike Jones

P - Herman Weaver 1968 Offense

TE - Ken DeLong

C - Chip Kell

SE - Gary Kreis WB - Bill Baker

FB - Richard Pickens PK - Karl Kremser

LE - Neal McMeans

RT - Frank Yanossy

2010 Volunteers Football

196



RE - Jim McDonald

LB - Steve Kiner

LB - Jack Reynolds

MG - Jimmy Hahn

CB - Jimmy Weatherford CB - Mike Jones

MM - Nick Showalter

FS - Bill Young

P - Herman Weaver

#### 1969

#### Offense

TE - Ken DeLong LT - Steve Robinson

LG - Don Denbo C - Mike Bevans

RG - Chip Kell

RT - Joe Balthrop

SE - Gary Kreis

WB - Lester McClain

QB - Bobby Scott

TB - Don McLeary

FB - Curt Watson

PK - George Hunt Defense

LE - Vic Dingus

LT - Frank Yanossy

RT - Steve Carroll RE - James Woody

LB - Steve Kiner

LB - Jack Reynolds

LB - Jackie Walker

CB - Benny Dalton

CB - Mike Jones

SS - Tim Priest FS - Bill Young

P - Herman Weaver

#### 1970

## Offense

TE - Gary Theiler LT - Steve Robinson

LG - Don Denbo

C - Mike Bevans

RG - Chip Kell

RT - Joe Balthrop

SE - Joe Thompson

WB - Lester McClain

QB - Bobby Scott

TB - Don McLeary

FB - Curt Watson

PK - George Hunt

Defense

LE - Manley Mixon

LT - Bill Emendorfer

RT - John Wagster

RE - Ronnie Drummonds

LB - Ray Nettles

LB - James Woody/Jamie Rotella

LB - Jackie Walker

CB - Conrad Graham

CB - David Allen

SS - Tim Priest

FS - Bobby Majors P - Bobby Majors

## 1971

Offense

TE - Gary Theiler

LT - Gavlon Hill

LG - Phillip Fulmer

C - Tom Johnson

RG - Bill Emendorfer

**UTSports.com** 

RT - Joe Balthrop

WB - Stan Trott QB - Jim Maxwell

TB - Bill Rudder

SE - Joe Thompson

FB - Curt Watson PK - George Hunt

Defense

LE - Ken Lambert

LT - Frank Howell RT - John Wagster

RE - Carl Johnson

LB - Ray Nettles LB - Jamie Rotella

LB - Jackie Walker

CB - Conrad Graham

CB - David Allen SS - Eddie Brown

FS - Bobby Majors P - Bobby Majors

#### 1972

Offense

TE - Sonny Leach LT - Gene Killian

LG - Gaylon Hill

C - Tom Johnson

RG - Bill Emendorfer RT - David Shaffer

SE - Emmon Love

QB - Condredge Holloway

WB - Jimmy Young TB - Haskel Stanback

FB - Steve Chancey

PK - Ricky Townsend

Defense

LE - Ken Lambert LT - Robert Pulliam

RT - John Wagster

RE - Carl Johnson

LB - Art Reynolds

LB - Eddie Wilson

I B - Jamie Rotella

CB - Conrad Graham

CB -David Allen

SS - Tim Townes FS - Eddie Brown

P - Neil Clab

### 1973

Offense

TE - Tommy West

LT - Steve Cone LG - Gene Killian

C - Steve Urubek

RG - Mickey Marvin RT - Larry Satterfield

SE - Emmon Love

QB - Condredge Holloway

TB - Haskel Stanback FB - Bill Rudder

WB - Chip Howard

PK - Ricky Townsend Defense

LE - Sammy Hair

LT - Robert Pulliam RT - Mike Smith

RE - David Campbell

I B - Eddie Wilson

LB - Art Revnolds LB - Hank Walter

CB - Nick Carmichael

CB - Russ Rabenstein SS - Eddie Brown

FS - Jim Watts P - Neil Clabo

1974

Offense

TE - Tommy West LT - Phil Clabo/David Brady

LG - Steve Cone

C - Paul Johnson RG - Mickey Marvin

RT - Larry Satterfield

SE - Larry Seivers QB - Condredge Holloway

TB - Stanley Morgan FB - Paul Careathers

WB - Tim Fitchpatrick PK - Ricky Townsend

Defense LE - Ron McCartney

LT - Robert Pulliam RT - David Page

RE - David Polev LB - Hank Walter

LB - Steve Poole LB - Andy Spiva

CB - Jim Watts CB - Jon Murdic

SS - Frnie Ward FS - Mike Mauck

P - Neil Clabo 1975

Offense TE - Tommy West

LT - Brent Watson LG - Joe Gallagher

C - Paul Johnson RG - Mickey Marvin

RT - David Brady SE - Larry Seivers

QB - Randy Wallace WB - John Yarbrough TB - Stanley Morgan

FB - Mike Gayles

PK - Jim Gaylor Defense

LE - Ron McCartney LT - Jim Woofter

RT - David Page RE - Kevin Davis

LB - Steve Poole LB - Russ Williams

LB - Andy Spiva

**CB** - David Parsons CB - Russ Rahenstein

SS - Ernie Ward FS - Mike Mauck

P - Craig Colquit 1976

Offense TE - John Murphy

LT - Brent Watson LG - Joe Gallagher

C - Robert Shaw RG - Mickey Marvin

RT - David Brady

SE - Larry Seivers QB - Randy Wallace WB - Stanley Morgan

TB - Mike Gayles FB - Bobby Emmons

LE - Charles Anderson

PK - Jim Gaylor

LT - Jim Woofter

Defense

RT - Danny Jenkins RE - Kevin Daivs

LB - Craig Puki

LB - Andy Spiva

LB - Greg Jones

CB - Thomas Rowsey CB - David Parsons

SS - Russ Williams FS - Roland James

P - Craig Colquitt 1977

Offense

TE - Reggie Harper LT - Ralph Bullard

LG - Charlton Webb C - Robert Shaw

RG - Jay Williams RT - Brent Watson SE - Jeff Moore

TB - Kelsey Finch FB - Nate Sumpter

QB - Jimmy Streater WB - Billy Arbo

PK - Jim Gaylor Defense LE - David Barron

LT - Johnny Chavis MG - Jim Noonan

RT - Danny Jenkins RE - Dennis Wolfe LB - Greg Jones

LB - Lyonel Stewart HB - Thomas Rowsey HB - Roland James

SS - Russ Williams FS - Val Barksdale P - Craig Colquitt

1978 Offense

TE - Reggie Harper LT - Phil Sutton LG - Charlton Webb

C - Robert Shaw RG - Bill Marren

RT - Jay Williams SE - Jeff Moore QB - Jimmy Streater

TB - Kelsey Finch FB - Frank Foxx

WB - Billy Arbo PK - Alan Duncan

Defense

LE - Steve Davis LT - Lee Otis Burton

MG - Jim Noonan RT - Brad White RE - Dennis Wolfe

LB - Danny Spradlin LB - Craig Puki CB - Roland James CB - Junior Reid

SS - Greg Gaines

FS - Clark Duncan P - Dale Schneitman

1979 Offense TE - Reggie Harper LT - Phil Sutton

LG - Bill Marren

RG - Mike Jester

C - Lee North

RT - Tim Irwin SE - Anthony Hancock

QB - Jimmy Streater WB - Phil Ingram

TB - James Berry FB - Hubert Simpson

PK - Alan Duncan Defense

LE - Steve Davis LT - Kenny Jones

MG - Steve Kluge RT - Brad White

RE - Brian Ingram LB - Danny Spradlin LB - Craig Puki

CB - Wilbert Jones CB - Danny Martin

SS - Bill Bates FS - Roland James

P - John Warren

1980 Offense

TE - Reggie Harper LT - Jay Williams

LG - Bill Marren C - Lee North

RG - Dwight Wilson RT - Tim Irwin SE - Willie Gault

OB - Steve Alatorre WB - Anthony Hancock **HB** - Terry Daniels FB - James Berry PK - Alan Duncan

Defense LE - Lemont Holt Jeffers LT - Brad White

MG - Jim Noonan RT - Reggie White RE - Mike "Stop" Cofer

LB - Danny Spradlin LB - Greg Gaines CB - Danny Martin CB - Wilbert Jones

SS - Bill Bates FS - Val Barksdale

P - John Warren 1981

Offense TE - Mike "Go" Cofer LT - Jani Trupovnieks

I.G - David James C - Lee North RG - Bill Mavo RT - John Matthews

SE - Mike Miller OB - Steve Alatorre FB - Alvin Toles

TB - James Berry WB - Anthony Hancock PK - Fuad Reveiz

Defense LE - Brian Ingram LT - Chris Wampler

MG - Leonard Jackson RT - Reggie White RE - Ricky Holt LL - Lemont Jeffers RL - Mike "Stop" Cofer

CB - Lee Jenkins

SS - Daryl Harper

**CB- Carlton Peoples** 

FS - Bill Bates

P - Jimmy Colquitt

1982

Offense TE - Kenny Jones LT - Curt Singer

LG - Mike Furnas C - Glenn Streno

RG - Bill Mayo RT - John Matthews

SE - Willie Gault OB - Alan Cockrell TB - Chuck Coleman

FB - Doug Furnas WB - Darryal Wilson PK - Fuad Reveiz

Defense LE - Mike Terry LT - Mike Casteel

MG - Steve Kluge RT - Reggie White

RE - Mike "Stop" Cofer LLB - Duan Henry RLB - Joe Cofer

CB - Lee Jenkins **CB - Carlton Peoples** SS - Bill Bates

FS - Joe Cozart P - Jimmy Colquitt

1983 Offense TE - John Cook

LT - Curt Singer LG - Mike Furnas C - Glenn Streno RG - Bill Mavo RT - Steve Knight

SE - Clyde Duncan OB - Alan Cockrell TB - Chuck Coleman FB - Randall Morris

WB - Lenny Taylor PK - Fuad Reveiz Defense

LOLB - Ricky Holt LT - Reggie White III B - Carl Zander MG - Johnny Williams

RILB - Alvin Toles RT - Mark Studaway ROLB - Dale Jones **CB- Tommy Sims** CB - Terry Brown

SS - Joe Cofer

FS - Charles Davis P - Jimmy Colquitt

1984 Offense TE - John Cook

LT - David Douglas LG - Bill Mavo C - Raleigh McKenzie RG - Bruce Wilkerson RT - David Moon

SE - Joey Clinkscales

OB - Tony Robinson

TB - Johnnie Jones

FB - Kenneth Cooper WB - Tim McGee PK - Fuad Reveiz

Defense

LOLB - Reggie McKenzie LT - Jim Dunkin

LILB - Carl Zander MG - Robby Scott

RILB - Joe Cofer RT - Tony Simmons

ROLB - Dale Jones

CB - Terry Brown CB - Tommy Sims

SS - Vince Ćlark FS - Charles Davis

P - Jimmy Colquitt 1985

Offense

TE - Jeff Smith

LT - Daryle Smith LG - Harry Galbreath

C - Todd Kirk RG - John Bruhin

RT - Bruce Wilkerson SE - Eric Swanson

QB - Tony Robinson/Daryl Dickey TB - Keith Davis FB - William Howard

MG - Richard Brown

SS - Chris White

P - Bob Garmon

FS - Charles Davis

WB - Tim McGee LT - Kevin Simons PK - Carlos Reveiz

Defense LOLB - Bryan Kimbro LT - Robby Scott

RT - Mark Hovanic **ROLB** - Dale Jones LILB - Kelly Ziegler

RILB - Darrin Miller CB - Tommy Sims PK - Chip McCallum CB - Terry Brown

1986 Offense TE - Tim Hendrix

LT - Daryle Smith LG - Harry Galbreath C - Todd Kirk RG - John Bruhin

RT - Bruce Wilkerson SE - Joey Clinkscales QB - Jeff Francis TB - Keith Davis

FB - Charles Wilson WB - Terence Cleveland PK - Carlos Reveiz

MG - Brian Hunt RT - Mark Hovanic **ROLB** - Dale Jones

LOLB - Bryan Kimbro

LT - Robby Scott

LILB - Kelly Ziealer

RILB - Darrin Miller

CB - Terry McDaniel

**CB** - Victor Peppers

SS - Charles Davis FS - Terry Brown P - Bob Garmon

Offense

Defense

TE - Nate Middlebrooks LT - Kevin Simons

1987

TB - Reggie Cobb FB - William Howard PK - Phil Reich

Defense LOLB - Mike Kelley

LG - Harry Galbreath

SE - Thomas Woods

WB - Terence Cleveland

C - Todd Kirk

RT - Eric Still

RG - John Bruhin

QB - Jeff Francis

LT - David Johnson

RT - Marion Hobby

LILB - Kelly Ziealer RILB - Keith DeLong

CB - Victor Peppers

P - Bob Garmon 1988

TE - Nate Middlebrooks

LG - Antone Davis C - Ray Robinson

RT - Phil Stuart SE - Thomas Woods

FB - John Rollins TB - Reggie Cobb

DT - Mark Moore MG - Shazzon Bradley

LILB - Earnest Fields

CB - Jeremy Lincoln SS - Cedric Kline

P - Kent Elmore

LG - Tom Myslinski

RT - Antone Davis SE - Thomas Woods

PK - Greg Burke Defense

RDT - Martin Williams

MG - Charles McRae

ROLB - Darrin Miller

CB - Terry McDaniel

SS - Cedric Kline FS - Kelly Days

Offense

RG - Eric Still

WB - Alvin Harper QB - Jeff Francis

Defense LOLB - Bryan Kimbro

DT - Marion Hobby ROLB - Tracy Hayworth

1989

Offense

C - John Fisher RG - Eric Still

FB - Roland Poles

MLB - Shazzon Bradley

RILB - Keith DeLong CB - Preston Warren

FS - Kelly Days

TE - Mark Adams LT - Charles McRae

WB - Terence Cleveland QB - Sterling Henton

LDE - Marion Hobby

RDE - Tracy Hayworth

LDT - Mark Moore

RLB - Darryl Hardy

LLB - Earnest Fields

CB - Preston Warren CB - Keith Denson

SS - Kelly Days

FS - Jason Julian

P - Kent Elmore

### 1990

FB - Marion Brunson

PK - John Becksvoort

TB - Charlie Garner

LDE - James Wilson

LDT - Jeff Tullis

RDT - J.J. Surlas

RDE - Todd Kelly

RLB - Ben Talley

CB - Tracy Smith

FS - Jason Parker

P - Tom Hutton

TE - David Horn

LG - Kevin Mavs

C - Bubba Miller

RG - Jeff Smith

RT - Leslie Ratliffe

SE - Cory Fleming

OB - Heath Shuler

FR - Mario Brunson

TB - Charlie Garner

Defense

PK - John Becksvoort

LDE -- James Wilson

LDT - Shane Bonham

RDT - Paul Yatkowski

RDE - Horace Morris

MLB - Reggie Ingram

CB - DeRon Jenkins

CB - Ronald Davis

SS - Victor Brown

FS - Jason Parker

1994

P - Tom Hutton

TE - David Horn

LG - Kevin Mavs

RG - Bubba Miller

RT - Leslie Ratliffe

FB - Mose Phillips

LDE - Ben Tallev

LDT - Cory Stone

RDT - Leland Taylor

RDE - Steve White

LLB - Jesse Sanders

MLB - Tyrone Hines

TB - James Stewart

PK - John Becksvoort

WB - Kendrick Jones

QB - Jerry Colquit/Peyton Manning

C - Jeff Smith

SE - Joev Kent

LT - Jason Layman

Offense

LLB - Scott Galyon

RLB - Ben Tallev

WB - Craig Faulkner

LT - Jason Layman

Offense

SS - J.J. McCleskey

1993

LLB - George Kidd

MLB - Reggie Ingram

CB - DeRon Jenkins

Defense

#### Offense

TE - Mark Adams

LT - Charles McRae

LG - Tom Myslinski

C - John Fisher

RG - Doug Baird

RT - Antone Davis SE - Carl Pickens

WB - Alvin Harper

OB - Andv Kelly FB - Roland Poles

TB - Chuck Webb/Tony

Thompson

PK - Greg Burke

#### Defense

LDE - Kacy Rodgers

LDT - Vince Moore RDT - Carey Bailey

RDT - Chuck Smith

LLB - Darryl Hardy

MLB - Shon Walker

RLB - Earnest Fields CB - Floyd Miley

CB - Jeremy Lincoln

SS - Mark Fletcher

FS - Dale Carter

P - Joey Chapman

#### 1991

#### Offense

TE - Mark Adams

LT - Bernard Dafney LG - Tom Myslinski

C - John Fisher

RG - Mike Stowell

RT - Patrick Lenoir

SE - Carl Pickens

WB - Craig Faulkner

QB - Andy Kelly

FB - Mario Brunson

TB - James Stewart PK - John Becksvoort

### Defense

LDE - Chris Mims

LDT - Shazzon Bradley

RDT - J.J. Surlas

RDE - Chuck Smith

LLB - Darryl Hardy MLB - Shon Walker

RLB - Earnest Fields

CB - Jeremy Lincoln

CB - Floyd Miley

SS - David Bennett

FS - Dale Carter

P - Tom Hutton

#### 1992 Offense

TE - Robert Todd

RG - Jeff Smith

RT - Rodney Gordon

WB - Craig Faulkner

SE - Cory Fleming

QB - Heath Shuler

LT - Mike Stowell RLB - Scott Galvon LG - Bubba Miller

CB - DeRon Jenkins C - Jeremy Spivey

CB - Terry Fair

Defense

SS - Raymond Austin

FS - Jason Parker

P - Tom Hutton

#### 1995

Offense TE - Scott Pfeiffer

LT - Jason Layman

LG - Trey Peterson

C - Jeff Smith

RG - Bubba Miller

RT - Robert Poole

WR - Marcus Nash

FL - Joey Kent

QB - Peyton Manning

FB - Chester Ford TB - Jay Graham

PK - Jeff Hall

#### Defense

LDE - Leonard Little LDT - Shane Burton

RDT - Billy Beron

RDE - Steve White

LLB - Jesse Sanders MLB - Tyrone Hines

RLB - Scott Galyon

CB - DeRon Jenkins

CB - Terry Fair

SS - Raymond Austin FS - Tori Noel

P - Larry Binion

### 1996

Offense TE - Dustin Moore

LT - Trev Teague

LG - Spencer Riley C - Brent Gibson

RG - Robert Poole

RT - Chad Clifton WR - Marcus Nash

FL - Joey Kent

QB - Peyton Manning

FB - Chester Ford

TB - Jay Graham

PK - Jeff Hall

#### Defense

LDE - Leonard Little

LDT - Bill Duff

RDT - Ron Green

RDE - Jonathan Brown

LLB - Al Wilson MLB - Tyrone Hines

RLB - Craig King

CB - Raymond Austin

CB - Terry Fair

SS - Tori Noel

FS - Jason Parker

## P - Larry Binion

## 1997

#### Offense

TE - Eric Dioau

LT - Chad Clifton LG - Spencer Riley

C - Trey Teague

RG - Mercedes Hamilton

RT - Cosey Coleman

WR - Marcus Nash WR - Peerless Price

QB - Peyton Manning

FB - Shawn Bryson TB - Jamal Lewis

PK - Jeff Hall

Defense LDE - Jonathan Brown LDT - Bill Duff

RDT - Ron Green

RDE - Corey Terry LLB - Al Wilson

MLB - Leonard Little

RLB - Raynoch Thompson CB - Dwayne Goodrich

CB - Terry Fair

SS - Tori Noel FS - Cory Gaines P - Chris Hoque

## 1998

### Offense

TE - Eric Dioqu

LT - Chad Clifton LG - Mercedes Hamilton

C - Spencer Riley RG - Cosey Coleman

RT - Jarvis Reado WR - Cedrick Wilson

WR - Peerless Price OB - Tee Martin

FB - Shawn Bryson TB - Jamal Lewis/Travis Henry

#### PK - Jeff Hall Defense

LDE - Shaun Ellis

LDT - Jeff Coleman RDT - Darwin Walker

RDE - Corey Terry LLB - Eric Westmoreland MLB - Al Wilson

RLB - Raynoch Thompson

CB - Dwavne Goodrich

CB - Steve Johnson

SS - Fred White FS - Deon Grant P - David Leaverton

#### 1999

Offense TE - John Finlayson

LT - Chad Clifton

LG - Fred Weary C - Spencer Rilev

RG - Cosey Coleman

RT - Josh Tucker

WR - Cedrick Wilson

WR - David Martin

QB - Tee Martin FB - Phillip Crosby TB - Jamal Lewis/Travis Henry

#### PK - Alex Walls

Defense

LDE - Shaun Ellis LDT - Billy Ratliff/John Henderson

RDT - Darwin Walker RDE - Will Overstreet

LLB - Eric Westmoreland

MLB - Dominique Stevenson

RLB - Raynoch Thompson CB - Dwayne Goodrich

CB - Andre Lott

SS - Fred White FS - Deon Grant P - David Leaverton

## 2000

Offense TE - John Finlayson

RG - Toby Champion

LT - Reggie Coleman LG - Anthony Herrera C - Fred Weary/Scott Wells RT - Michael Munoz WR - Cedrick Wilson

WR - Eric Parker

QB - Casey Clausen

FB - Will Bartholomew TB - Travis Henry

#### PK - Alex Walls Defense

LDE - DeAngelo Lloyd LDT - Edward Kendrick

RDT - John Henderson RDE - Will Overstreet

LLB - Eric Westmoreland MLB - Dominique Stevenson RLB - Anthony Sessions

CB - Willie Miles CB - Teddy Gaines

SS - Andre Lott FS - Rashad Baker

P - David Leaverton

#### 2001

Offense TE - John Finlayson

LT - Reggie Coleman

LG - Fred Weary

C - Scott Wells RG - Jason Respert/Chavis Smith

RT - Will Ofenheusle WR - Donte Stallworth

WR - Kelley Washington QB - Casey Clausen

FB - Will Bartholomew TB - Travis Stephens

PK - Alex Walls

Defense

LDE - Bernard Jackson LDT - John Henderson

RDT - Albert Haynesworth RDE - Will Overstreet

LLB - Eddie Moore

MLB - Dominique Stevenson RLB - Keyon Whiteside CB - Andre Lott

CB - Jabari Greer

SS - Julian Battle FS - Rashad Baker

#### P - Dustin Colquitt

2002 Offense

TE - Jason Witten LT - Michael Munoz

LG - Jason Respert C - Scott Wells

RG - Anthony Herrera RT - Will Ofenheusle

WR - Leonard Scott WR - Tony Brown

OB - Casev Clausen FB - Troy Fleming

TB - Cedric Houston PK - Alex Walls

Defense LDE - Omari Hand LDT - Rashad Moore

RDT - Aubrayo Franklin RDE - Demetrin Veal

LLB - Eddie Moore MLB - Robert Peace RLB - Kevin Burnett/Keyon Whiteside

CB - Willie Miles CB - Julian Battle SS - Gibril Wilson FS - Rashad Baker P - Dustin Colquitt

## 2003

Offense TE - Victor McClure

LT - Michael Munoz LG - Anthony Herrera

C - Scott Wells RG - Cody Douglas

RT - Sean Young WR -Mark Jones

WR -Tony Brown QB -Casey Clausen

FB - Troy Fleming TB - Cedric Houston PK - James Wilhoit

Defense LDE -Parys Haralson

LDT -J.T. Mapu RDT -Mondre Dickerson RDE -Constantin Ritzmann

SLB - Kevin Simon MLB - Robert Peace

WLB -Kevin Burnett LCB -Jabari Greer

RCB -Jason Allen SS - Gibril Wilson FS - Rashad Baker

#### P - Dustin Colquitt 2004

Offense TE - Victor McClure

LT - Michael Munoz LG - Rob Smith C - Jason Respert

RG - Cody Douglas RT - Arron Sears

WR -Tony Brown WR -Chris Hannon OB -Erik Ainae/Rick Clausen

FB - Cory Anderson TB - Cedric Houston

PK - James Wilhoit Defense LDE -Parys Haralson

LDT -Jesse Mahelona RDT - Justin Harrell RDE -Karlton Neal

SLB - Omar Gaither MI B - Jason Mitchell WLB -Kevin Burnett LCB -Roshaun Fellows

**RCB**-Jonathan Hefney SS - Corey Campbell FS - Jason Allen P - Dustin Colquitt

2005 Offense TE - Chris Brown

LT - Arron Sears LG - Rob Smith C - Richie Gandy/David Ligon RG - Cody Douglas

RT - Albert Toeaina WR - Chris Hannon WR - C.J. Fayton OB - Rick Clausen

FB - Cory Anderson TB - Gerald Riggs Jr./Arian Foster PK - James Wilhoit

#### Defense

LDE - Parys Haralson LDT - Justin Harrell

RDT - Jesse Mahelona RDE - Jason Hall

SLB - Omar Gaither

FS - Jonathan Hefney

2006

P - Britton Colquitt

TE - Chris Brown

TE - Brad Cottam

LT - Arron Sears

LG - David Ligon

RG - Anthony Parker

C - Josh McNeil

RT - Eric Young

QB - Erik Ainge

SLB - Rvan Karl

WLB -Jerod Mayo

Defense

WR - Jayson Swain

TB - LaMarcus Coker

PK - James Wilhoit

LDE - Xavier Mitchell

RDT - Matt McGlothlin

MLB - Marvin Mitchell

LCB - Jonathan Wade

SS - Demetrice Morley

FS - Jonathan Hefney

P - Britton Colquitt

TE - Jeff Cottam

C - Josh McNeil

RG - Chris Scott

RT - Ramon Foster

WR - Lucas Taylor

QB - Erik Ainge

Defense

TB - Arian Foster

PK - Daniel Lincoln

LDE - Xavier Mitchell

RDT - Dan Williams

SLB - Rvan Karl

SS - Eric Berry

MLB - Jerod Mayo

WLB - Rico McCoy

LCB - Brent Vinson

FS - Jonathan Hefney

P - Britton Colquitt

LDT - Demonte Bolden

RDE - Antonio Reynolds

RCB - DeAngelo Willingham

WR - Austin Rogers

TE - Chris Brown

LG - Anthony Parker

Offense

RDE - Antonio Reynolds

LDT - Justin Harrell/Turk McBride

RCB - Inquoris Johnson/Antwan Stewart

2007

LT - Eric Young/Chris Scott

WR - Robert Meachem

Offense

MLB - Kevin Simon WLB -Jason Mitchell

LCB - Jonathan Wade WR - Lucas Taylor RCB - Jason Allen/Inquoris Johnson WR - Gerald Jones SS - Antwan Stewart

**OB** - Jonathan Crompton

Starting Lineups

Offense

TE - Luke Stocker

LG - Vladimir Richard

RG - Anthony Parker

RT - Ramon Foster

LT - Chris Scott

C - Josh McNeil

2008

TB - Arian Foster FB - Kevin Cooper

#### PK - Daniel Lincoln Defense

LE - Wes Brown

LT - Demonte Bolden

RT - Dan Williams

RE - Robert Avers

SLB - Nevin McKenzie MLB - Ellix Wilson

WLB - Rico McCov LCB - DeAngelo Willingham

RCB - Dennis Rogan SS - Eric Berry

#### FS - Demetrice Morley P - Britton Colquitt

2009 Offense

TE - Luke Stocker LT - Chris Scott

LG - Cory Sullins C - Cody Sullins

RG - Jacques McClendon RT - Aaron Douglas

WR - Gerald Jones WR - Denarius Moore

OB - Jonathan Crompton TB - Montario Hardesty

FB - Kevin Cooper PK - Daniel Lincoln/Devin Mathis

Defense LE - Ben Martin

LT - Wes Brown RT - Dan Williams

MLB - Nick Reveiz/Herman Lathers

RE - Chris Walker SLB - LeMarcus Thompson

WLB - Rico McCov LCB - Dennis Rogan RCB - Art Evans

FS - Janzen Jackson

P - Chad Cunningham

SS - Eric Berry

season.

\*Players listed were starters for the majority of the games that

Italics indicates original starter injured during season.

## 2010 Volunteers Football 197



#### ■ Assistant Coaches

Adkins, Greg (Marshall 1989)—Tight Ends, Offensive Line, Recruiting Coordinator 2003-2004; Tight Ends, Director of Recruiting 2005. Offensive Line 2006-08.

Altizer, Scott (Furman 1993)—Senior Services Administrative Assistant/High School Relations 1999-2004; Coordinator Football Operations 2005-08; Director/Event Management 2009-Pres.

Amedee, Lynn (LSU 1963)—Quarterbacks 1979.

Anderson, Bill (Tennessee 1958)—Offensive Ends 1964.

Avezzano, Joe (Florida State 1965)—Offensive Line 1977-79.

Baggett, Charlie (Michigan St. 1976) — Asst. Head Coach, Wide Receivers 2010-Present

Bailey, John W. (Tennessee 1939)—Line 1955-63.

Baker, Bill (Tennessee 1969)—Offensive Ends 1976.

Barnhill, John H. (Tennessee 1928)—Freshmen 1931-34, Line 1935-40: Head Coach 1941-45.

Barry, Mike (Southern Illinois 1969)—Offensive Line 1998-2002.

Bates, Jim (Tennessee 1968)—Linebackers 1989.

Battle, William R. (Bill) (Alabama 1963)—Off. Ends 1966-69; Head Coach 1970-76.

Bennett, Buddy (South Carolina 1961)—Defensive Backs 1970.

Bevis, Bill (Tennessee 1945)—Backfield 1948-49.

Blackburn, David (Tennessee 1989)—Assistant Recruiting Coordinator 1993; Administrative Assistant 1994-98. Assistant AD Football Administration and Compliance 1999-2003; Asst. AD Administration 2004-08; Senior Associate AD/Administration and Football Operations 2009-Present.

Brackett, Deke (Tennessee 1934)—Assistant Freshmen 1934; Backfield 1935.

Bradley, Mark (Samford 1969)—Junior Varsity 1991; Tight Ends 1992-95: Offensive Line 1996-97: Tight Ends/Assistant Offensive Line 1998-2000.

Britton, William H. (Bill) (Army 1916)—Ends 1926-34; Head Coach 1935; Ends 1936-42, 1946.

Brooks, Dan (Western Carolina 1976)—Defensive Line 1994-98, 2003-Present; Defensive Line/Recruiting Coordinator 1999-2002, Defensive Line 2003-08.

Brown, Kippy (Memphis State 1977)—Receivers 1983-89; Assistant Head Coach/Receivers 1993-94; Receivers/Interim Head Coach 2009.

Bumpas, Dick (Arkansas 1971)—Inside Linebackers 1985-88.

Burney, Jacob (Tennessee-Chattanooga 1981)—Defensive Line 1993.

Cafego, George (Tennessee 1940)—Backfield & Kickers 1955-63; Scout & B Squad 1964-73; Kickers 1974-84.

Caldwell, Chan (Tennessee 1948)—Ends 1949-54.

Caldwell, Steve (Arkansas State 1977)—Defensive Ends/Special Teams 1995-2005; Defensive Ends 2006-08.

Capers, Dom (Mount Union 1972)—Defensive Backs 1980-81.

Catavolos, George (Purdue 1967)—Defensive Backs 1982-83.

Chancey, Ralph (Tennessee 1949)—Backfield 1950-63; Administrative Assistant 1979-88.

Chaney, Jim (Central Missouri State 1985) — Offensive Coordinator/ Running Backs 2009-Present.

Chavis, John (Tennessee 1979)—Graduate Assistant 1979; Defensive Line 1989: Linebackers 1990-94: Defensive Coordinator 1995-1998 Assistant Head Coach/Defensive Coordinator/Linebackers 1999-2004: Assoc. Head Coach/Defensive Coordinator/Linebackers

Clawson, Dave (Williams 1989)—Offensive Coordinator/Ouarterbacks 2008. Coe. Charlie (Kansas State 1973)—Receivers 1990: Running Backs 1991-92.

Coffey, Charles (Tennessee 1956)—Defensive Line 1963-65.

Conlin, Jon (Virginia Tech 1972)—Defensive Backs 1976.

Cool, W.C. (Cornell)—Line 1917.

Cornwell, Thomas H. (Washington & Jefferson)—Line 1920.

Cox. Bill (Florida State 1968)—Ouarterbacks 1977-78.

Creag. James (Colorado State 1997) — Offensive Line 2009.

Cutcliffe, David (Alabama 1976)—Part-time 1982; Tight Ends— 1983-88; Running Backs 1989; Quarterbacks 1990-91; Passing Game Coordinator / Ouarterbacks 1992; Offensive Coordinator/ Ouarterbacks 1993-94: Assistant Head Coach/Offensive Coordinator/Ouarterbacks 1995-98, 2006-07.

Davis, Bob (Tennessee 1952)—Freshmen 1966-68; Defensive Ends 1969; Scout Squad 1970; Freshmen 1971-73; Junior Varsity 1974-75; Administrative Assistant to Athletics Director 1976-85; Assistant AD/Operations 1986-88; Associate AD/Facilities 1989-2003.

**Dickey**, Gerry (Wichita State 1992)—Assistant A.D. Football Operations 2003-06.

**Dockery**, Rex (Tennessee 1964)—Freshmen 1970; Offensive Ends 1971.

Donahue, Ken (Tennessee 1951)—Assistant Head Coach/Line 1956-60: Defensive Coordinator 1985-1988.

**Drayton**, Stan (Alleghney 1993)—Running Backs 2008.

**Dunn**, Jimmy (Florida 1959)—Offensive Backs 1964-69.

Dyar, Jim (Houston 1967)—Defensive Line 1977-79.

Elliott, Jerry (Auburn 1957)—Defensive Line 1973-74; Offensive Ends 1974-75.

**Emanuel**, Frank (Tennessee 1965)—Defensive Ends 1979: Defensive Line 1980-81.

Faust, Hugh (Tennessee 1931)—Assistant Freshmen 1931-34; Freshmen 1935-50; Backfield 1941-42.

Foels, Mel (Bowling Green 1965)—Outside Linebackers 1984-88; Defensive Ends 1989.

Forrester, Ron (Arkansas 1955)—Ends 1958-59.

**Franklin**, Robbie (Tennessee 1967)—Defensive Ends/Junior Varsity 1976; Outside Linebackers 1977-78.

Fulmer, Phillip (Tennessee 1972)—Student Coach 1972-73; Offensive Line 1980-88: Offensive Coordinator/Offensive Line 1989-92: Head Coach 1992-2008.

Garner, Rodney (Auburn 1990)—Tight Ends 1996; Tight Ends/Offensive Tackles 1997.

Garza, Willie Mack (Texas 1993) — Defensive Backs 2009.

Gaut, David G. (Tennessee 1907)—Line 1908.

Gibson, Vince (Florida State 1955)—Linebackers 1964-66.

Gran, Eddie (California Lutheran 1987) — Running Backs/Special Teams 2009.

**Graves**, Ray (Tennessee 1942)—Line 1944-45.

Hall, Jack (Newbery 1950)—Assistant Freshmen 1969.

Hamilton, Ray (Oklahoma 1978)—Defensive Line 1992.

Harkness, W.S. (Bill) (Tennessee 1927)—Freshmen 1927-30.

Harris, Walt (Pacific 1968)—Offensive Coordinator 1983-87: Assistant Head Coach/Offensive Coordinator 1988.

Harrison, Bob (Kent State 1964)—Receivers 1977-1982.

Hatfield, Ken (Arkansas 1965)—Assistant Freshmen 1968; Freshmen 1969: Offensive Ends 1970.

Hatfield, Sid (Tennessee 1954)—Recruiter 1970-74.

**Haupt**. Dale (Wyoming 1954)—Assistant Freshmen 1960; Freshmen 1961-63.

Herzbrun, Lon (Tennessee 1958)—Linebackers 1969-76.

Hiestand, Harry (East Stroudsburg 1983)—Offensive Line 2010-Present

**Higdon**, Bill (Tennessee 1970)—Assistant Recruiter 1975; Recruiting Coordinator 1976: Recruiting Aide 1977-79: Recruiting Coordinator 1980-88: Administrative Assistant 1989: Senior Administrative Assistant 1990-92: Assistant Athletics Director/Game Management

Hildebrand, William (Mississippi State 1946)—Assistant Freshmen 1950.

Hinshaw, Darin (Central Florida 1993)—Ouarterbacks 2010-Present

Hitt, Dick (Mississippi College 1930)—Line 1955-60.

Hobt, A. Watt (Ohio State)—Line 1921, Backfield 1922-23; Freshmen 1924-25.

Hofher, Jim (Cornell 1972)—Quarterbacks 1989.

Hollifield, Herbert (Chattanooga 1950)—Recruiter 1963.

Holloway, Condredge (Tennessee 1991)—Asst. AD/Director of Player Relations 1998-2008: Asst. AD/Student Athlete Relations and Lettermen 2009-Pres

Hooser, Hobart (Tennessee 1928)—Line 1942.

Huggins, Lide (South Carolina 1964)—Offensive Ends 1972-73; Offensive Backs 1974-75.

Hust, AI (Tennessee 1943)—Ends 1947-54.

Idzik, John (Maryland 1951)—Assistant Freshmen 1950.

**Jackson**, Bobby (Howard 1963)—Offensive Backs 1977-79; Defensive Coordinator/Linebackers 1980-82.

Johnson, Harold (Tennessee 1950)—Assistant Freshman 1951 Johnson, L.B. (Farmer) (Tennessee 1929)—Line 1949-54.

Jones, Bob (Baylor 1957)—Offensive Ends 1965.

Jones, Larry (LSU 1955)—Defensive Coordinator, Defensive Line 1970, 1974-76.

Joseph, Terry (Northwestern State 1996)—Defensive Backs/Recruitina Coord, 2010-Pres.

Julies, John (Ball State 1974)—Junior Varsity 1978; Defensive Line 1979. Defensive Ends 1980-82.

Keane, Tim (Arkansas State 1968)—Defensive Backs 1990-92.

Kiffin, Monte (Nebraska 1963) — Defensive Coordinator 2009.

Kile, Jack (Tennessee 1962)—Freshmen Line 1962-65; Recruiter 1966-69.

Kirk, Jerry (East Tennessee State 1963)—Junior Varsity 1980-81; Admin. Aide 1983.

**Knotts**, Doug (Duke 1956)—Defensive Line 1966-69.

Kreiger, Earl C. (Ohio 1919)—Backfield 1920.

Lacewell, Larry (Arkansas 1959)—Defensive Coordinator 1990-91.

Lindsay, Charles (Tennessee 1921)—Freshman 1926.

Lowe, W.O. (Tennessee 1920)—Line 1922-23.

Lowery, Emmett (Purdue 1934)—Assistant End and Scout 1947-58.

Luke, Matt (Mississippi 2000)—Recruiting Coordinator/Tight Ends/ Offensive Line 2006-2007.

Madden, Joe (Maryland 1957)—Assistant Head Coach/Defensive Backs 1977-79.

Maddox, Bob (Frostburg State 1968)—Defensive Line 1992.

Majors, Bill (Tennessee 1961)—Assistant Freshmen 1963-64: Def. Backs 1964-65.

Majors, Johnny (Tennessee 1957)—Graduate Assistant 1957; Backfield 1958-59: Head Coach 1977-92.

Malone, Fred (Fisk 1964)—Offensive Line 1975-76.

Marmie, Larry (Eastern Kentucky 1965)—Defensive Coordinator, Inside Linebackers 1983-84: Defensive Coordinator 1992-94.

Marrone, Doug (Syracuse 1991)—Offensive Tackles/Tight Ends 2001

Marshall, Steve (Louisville 1980)—Offensive Line 1993-95.

Mathews, Doug (Vanderbilt 1970)—Offensive Backs 1980-88: Defensive Backs 1989/Defensive Coordinator 1989.

Mauer, John (Illinois 1926)—Ends 1939-40; Fresh. 1941-42; Ends 1944-46: 1961-63.

McCollum, Andy (Austin Peay 1981)—Linebackers 1995 (Spring).

McCorvey, Woody (Alabama State 1972)—Running Backs 1999-2003

McDonald, Jim (Ohio State 1939)—Linebackers 1955-62; Head Coach 1963; Assistant Athletic Director 1964-81.

McKinney, George (Arkansas 1962)—Freshman 1964-65; Defensive Backs 1966-69.

Michael, Jason (Western Kentucky 2002)—Tight Ends 2008.

Mingey, Tim (St. Joseph's [Ind.] 1972)—Recruiting Coordinator 1989-1990.

Murrell, William (Tennessee 1937)—Assistant Freshmen 1938-40; Line 1941, 1947.

Neyland, Robert R. (Army 1916)—Backfield 1925; Head Coach 1926-34, 1936-40, 1946-52; Athletics Director 1952-62.

Norris, Rex (East Texas State 1964)—Defensive Line 1990-91.

Oakes, B.F. (Illinois 1923)—Line 1924-25.

O'Neil, Bernard (Bunzy) (Tennessee 1943)—Freshmen 1952-56.

Orgeron, Ed. (Northwestern State 1984) — Assistant Head Coach/ Recruiting Coordinator/Defensive Line 2009.

Pace, Bill (Wichita State 1954)—Assistant Head/Quarterbacks 1980-81.

Parker, Henry Lee (Mississippi State 1948)—Administrative Assistant 1977-78.

Parker, Paul B. (Army 1916)—Line 1926-34.

Pearce, Leroy (Wyoming 1949)—Ends 1955-56.

**Pederson**, Steve (Nebraska 1980)—Recruiting Coordinator 1991-92; Associate Athletic Director/Football Operations 1993.

Peel, Ike (Tennessee 1941)—Assistant Freshmen 1942; Backfield 1945-48; Freshmen 1949-51; Backfield 1952-53.

Pendengrass, Brad (Tennessee 1998)—Director of Football Operations 2010-Pres.

Pontius, Miller (Michigan 1914)—Line 1914-15.

Price, Royal (Tennessee 1947)—Assistant Freshmen 1948.

Proctor, Bobby (Arkansas 1955)—Freshmen 1957-60.

Ramsey, Kevin (Indiana State 1984)—Defensive Backs 1995-98.

Rash, Charlie (Missouri 1959)—Offensive Line 1964-65.

Reaves, David (Appalachian State 2001) — Quarterbacks 2009.

Robinson, Harvey (Tennessee 1933)—Freshmen 1946-48; Backfield 1949-52; Head Coach 1953-54; Backfield 1960-63.

Rohe, Chuck (Mississippi Southern 1953)—Recruiter 1964-70.

Roper, Bobby (Arkansas 1966)—Linebackers 1977-79.

Roper, Kurt (Rice 1995)—Running Backs 2006-2007.

Russell, Eric (Idaho 1991)—Tight Ends/Special Teams 2010-Pres.

REVIEW

**√** ATT-Time Staffi

Sanders, Randy (Tennessee 1987)—Volunteer Coach 1989-90; Receivers 1991-92; Running Backs 1993; Running Backs/Recruiting Coordinator 1994-1998: Ouarter-backs/Offensive Coordinator 1999-2005.

Saunders, Al (San Jose State 1969)—Quarterbacks 1982.

Scott, Latrell (Hampton 2001)—Wide Recievers 2008.

Sedden, Charles (Ohio State)—Line 1919.

Sells, Jack (Tennessee 1985)—Tight Ends 1989-90.

Shaw, Bill (Florida State 1972)—Defensive Line 1982-84.

Shealy, Dal (Carson-Newman 1960)—Backfield 1976.

Shira, Charlie— Assistant Freshman 1951

Sines, John (Purdue 1938)—Freshmen Ends 1953-58.

**Slade**, Larry (Shepherd 1973)—Defensive Backs 1999-08.

Smith, Chuck (Tennessee 1992)—Defensive Line 2010-Pres.

Smith, Lovie (Tulsa 1979)—Defensive Backs 1993-94.

Steele, Kevin (Tennessee 1979)—Defensive Ends 1982; Defensive Backs 1987.

**Stephens**, Jimmy Ray (Florida, 1977)—Offensive Line 2002-05.

Stewart, Clifton (Tennessee 1969)—Assistant Freshmen 1971-72: Assistant Junior Varsity 1973-74.

Stiles, Wayne (Tennessee 1970)—Recruiter 1972-75.

**Sweatman**, Mike (Kansas 1968)—Outside Linebackers 1983.

Taylor, Trooper (Baylor 1992)— Running Backs 2004-05; Assistant Head Coach Player Development/Running Backs 2005; Wide Receivers 2006-07.

**Thompson**, Lance (Citadel 1987) — Linebackers 2009-Pres.

Trail, Ray (Arkansas 1963)—Offensive Line 1965-76.

VanDerzee, Kevin (State University of New York at Cortland 2000)-Director of High School Relations 2008.

Underwood, P.W. (Mississippi Southern 1957)—Linebackers 1967-68. Warmath, Murray (Tennessee 1935)—Ends 1935; Line 1936-39, 1946-48.

Warren, Dewey (Tennessee 1968)—Assistant Freshmen 1970-71.

Warwick, Bruce (Columbia College 1989)—Assistant A.D. Footbal Operations 2007-08.

Washington, Pat (Auburn 1986)—Wide Receivers 1995-2005.

West, Hodges (Burr) (Tennessee 1941)—Line 1948-54.

West, Tommy (Tennessee 1975)—Running Backs 1990.

White, W.C. (Tennessee 1922)—Line 1945.

Wilcox, Justin (Oregon 1999)—Defensive Coordinator 2010-Pres.

Wilson, Frank (Nicholls State 1997) — Wide Receivers 2009.

Woodruff, Robert (Tennessee 1939)—Line 1939, 1941, 1961-62: Athletics Director 1963-85.

Wright, Jim (Texas A&M 1958)—Offensive Backs 1970-73.

Wyant, Gary (Wichita State 1963)—Defensive Backs 1971-75; Assistant Athletics Director/Football Operations 1994-96; Associate Athletics Director/Football Operations 1997-98; Senior Associate Athletics Director 1998-Present.

Zook, Ron (Miami [Ohio] 1976)—Defensive Backs 1984-86.

#### **■** Athletics Directors

Barnhill, John H. (Tennessee 1928)—Freshman 1931-34, Line 1935-40; Head Coach 1941-45; Athletics Director 1941-45.

Dickey, Doug (Florida 1954)—Head Coach 1964-69; Athletics Director 1986-July 2003.

Hamilton, Mike (Clemson, 1985)—Athletics Director July 2003-Present.

Nevland, Robert R. (Army 1916)—Backfield 1925; Head Coach 1926-34, 1936-40, 1946-52; Athletic Directors 1926—34, 1936-

Parker, Paul B. (Army 1916)—Line 1926-34; Athletics Director 1935. Woodruff, Robert (Tennessee 1939)—Line 1939, 1941, 1961-62; Athletics Director 1963-85.

Wyatt, Bowden (Tennessee 1939)—Head Coach 1955-62, Acting Athletics Director March 1962-May 63.

#### **■** Team Trainers/Physicians

Baker, Lenox (Tennessee 1929)—Trainer 1925-28.

Barry, Billy (Carson Newman)—Assistant Trainer 1966-68

Bradshaw, Tom (Carson-Newman 1973)—Assistant Trainer 1975-76.

Brashear, Dr. Robert (Tennessee 1928)—Trainer 1929-37; Team Physician, 1941-42, 46-47.

Christofferson, John (Colorado 1994)—Assistant Trainer 1997-2000.

Clements, Keith (Fresno State 1993)—Assistant Trainer 2000-01; Head Trainer 2002-05.

Click, Moe (Tennessee 1983)—Assistant Trainer 1985-89; Associate Trainer 1992-96.

Dean, John (San Diego State 2000)—Assistant Trainer and Director of Rehabilitation 2006-Present.

**Duncanson**, Robb (Elmira College 1999)—Associate Trainer 2006-Present.

Faulkner, Dr. Frank (Tennessee Hospital)—Trainer 1928.

Forgey, J. M. (Dummy)—Assistant Trainer 1926-42.

Hill, Elmer Ike—Trainer 1942-44.

Iven, Dr, Val Gene (Oklahoma State 1985)—Team Physician 1994-2006

Kerin, Tim (Indiana [Pa.] 1969)—Trainer 1977-91. Klenck, Dr. Chris (Purdue 1995)—Team Physician 2007-Present.

McVeigh, Jason (Tennessee 1996)—Director of Rehabilitation 1999-2005. Head Trainer 2006-Present.

Mullins, Leroy (Eastern Kentucky)—Associate Trainer 1973-74. Newman, Chad (Tennessee 1994)—Assistant Trainer 1997-Present.

O'Neill, Kevin (Pittsburgh 1976)—Assistant Trainer 1977-79.

**O'Brien**, Mickey—Trainer 1938-41, 1945-72.

Powell, Dr. Rex—Team Physician 1938-40.

Rollo, Mike (Tennessee 1977)—Assistant Trainer 1978-1985; Associate Trainer 1986-1992; Trainer 1992-2000; Assistant Athletics Director/Sports Medicine 2001-02.

Rubright, Dr. Robert (Indiana) — Team Physician 1970-93 **Stansbury**, Dwight (Oregon State 1983)—Assistant Trainer 1989-92.

Wall, Tom (Tennessee 1969)—Assistant Trainer 1969-73; Trainer 1973-76. Whited, Jamie (Tennessee 1991)—Assistant Trainer 1993-96; As-

Wood, Jeff (Marshall 1984)—Assistant Trainer 2002-Present.

#### ■ Strength & Conditioning

sociate Trainer 1996-97.

Ausmus, Aaron (Tennssee 1998)—Director of Strength & Conditioning 2009 Bailey, Dan (Nebraska 1988)—Assistant Strength & Conditioning

Brown, Brian (Southern Mississippi)—Assistant Strength & Conditioning Coach 1999-2000.

Carlisle, Chris (Chadron State 1985)—Associate Head Strength & Conditioning Coach 1998-1999.

Ciano, Eric (Springfield 1996)—Associate Strength & Conditioning Coach 2002-03.

Coker, Ed (Tennessee)—Assistant Strength & Conditioning Coach 1986. Emery, Phil (Wayne State [Mich.])—Assistant Strength & Conditioning Coach 1987-90.

Galbreath, Harry (Tennessee)—Assistant Strength & Conditioning Coach 2007-Present.

Gortmaker, Steve (Oklahoma 1998)— Associate Strength & Conditioning Coach, 2009-Present.

Hobby, Marion (Tennessee 1989)—Assistant Strength & Conditioning Coach 1998; Associate Strength & Conditioning Coach 2004-Present.

Hamilton, Dan (Ohio State 2002)—Assistant Strength & Conditioning Coach 2006-Present.

Lehmann, Brian (Kansas State 2000)—Assistant Strenght & Conditioning Coach/Sports Nutritionist 2004-06.

Lindsey, Robert (Oklahoma State 1987)—Assistant Strength & Conditioning Coach 1991-94.

Long, Johnny (Southeastern Louisiana 1994)—Assistant Strength & Conditioning Coach 1996-99; Associate Head Strength & Conditioning Coach 1999-2002; Head Strength & Conditioning Coach

Moffitt, Tom (Tennessee Tech 1986)—Assistant Strength & Conditioning Coach 1994-95: Associate Strength & Conditioning Coach 1996.

Moore, Roderick (Morehouse 1997)—Assistant Strength & Conditioning Coach 2001-03: Associate Strength and Conditioning Coach 2004-2006.

Ollison, Tony (Arkansas 1991)—Assistant Strength & Conditioning Coach 1996. Pauletto, Bruno (Central Michigan 1978)—Strength Coach 1981-93.

Stewart, Chris (Western Carolina 1998)—Assistant Strength & Conditioning Coach 2001-2004; Associate Strength & Conditioning 2005-08.

Stucky, John (Kansas State 1970)—Director of Athletic Fitness 1994-96; Assistant Athletic Director/Physical Development 1997-2001.

Wills, Troy (East Tenn. St. 2003)—Assistant Strength & Conditioning Coach 2003-Pres.

Wylie, Bennie (Sam Houston State 1999)—Football Head Strength Coach 2010-Pres.

#### ■ Radio Network Announcers

Anderson, Bill (Tennessee 1958)—Color Announcer 1968-98. Foxx, Bob—Color Announcer 1952-67.

Francis, Jeff (Tennessee 1989)—Sideline Reporter 1999-2006. Kesling, Bob (Tennessee 1977)—Play-by-Play 1999-Present.

Mooney, George—Play-by-Play 1952-67.

Nelson, Lindsey (Tennessee 1941)—Play-by-Play 1949-50.

Priest, Tim (Tennessee 1971)—Color Announcer 1999-Present. Stout, Alan—Play-by-Play 1951.

Stowell, Mike (Tennessee 1993)—Sideline Reporter 2007-Present. Ward, John (Tennessee 1952)—Play-by-Play 1968-98.

## ■ Sports Information Staff

Ford, Harris D. (Bud) (Tennessee 1966)—Assistant Sports Information Director 1966-87; Sports Information Director 1987-89; Assistant Athletics Director/Sports Information 1989-99; Associate Athletics Director/Media Relations 2000-Present.

Goddard, Larry—Sports Information Director 1946-47.

Grim, David (Tennessee 1984)—Assistant Sports Information Director 1988-89; Associate Sports Information Director 1990-99; Internet Communications Director 2000-03.

Harris, Haywood S. (Tennessee 1951)—Sports Information Director 1961-87: Assistant Athletics Director/Media Relations 1987-89: Associate Athletics Director/Media Relations 1989-99; Historian

Joyner, Jack—Sports Information Director 1938-41.

Director 1996-Present.

Mann, Keith (Nebraska 1994)—Assistant Sports Information Director 2000. Manning, Charles A. (Gus) (Tennessee 1950)—Sports Information Director 1951-1960; Business Manager 1960-89; Senior Associate Athletic Director 1990-1996: Executive Assistant to the Athletic

Mattingly, Thomas J. (Tennessee 1970)—Assistant Sports Information Director 1987-89; Director of Special Publications 1990-2004.

Muir, Jeff (Arkansas 1993)—Assistant Sports Information Director 1997-99; Associate Sports Information Director 2000-2003; Internet Communications Associate Director 2004-09.

Musser, Tucker—Sports Information Director 1948-50.

**Nelson**, Lindsey (Tennessee 1941)—Sports Information Director 1951.

Painter, John (Tennessee 1988)—Associate Sports Information Director 2001-Present.

Pinkerton, Craig (Kansas State 1994)—Assistant Sports Information Director 2000; Associate Sports Information Director 2001-08.

Satkowiak, Tom (Tennessee 2002)—Assistant Sports Information Director 2005-08; Associate Sports Information Director 2009-Pres.

**Schriver**, Rob—Editor, Tennessee Volunteers Magazine 1978-79. Smith, B. Gibson—Editor, Tennessee Volunteers Magazine 1980-87. Whitworth, Mark H. (Asbury 1984)—Assistant Sports Information Director 1985-88.

## ■ Facilities, Equipment and Grounds Staff

Campbell, Bobby (Tennessee 1973)—Administrative Assistant/Facilities 1990-2003; Director Sports Surface Management 2004-09.

Carpenter, Lon—Equipment Manager 1953-66; Equipment Repair Mgr. 1967-71.

Frazier, Roger—Equipment Manager 1984-Present.

Hallums, Brad(Tennessee 2005)—Asst. Director/Facilities 2007-Pres-

Hoskins, John Deanie—Groundskeeper 1926-61.

Key, Cecil—Laundry Attendant 1963-65.

Martin, Jim—Laundry Attendant 1974-1991.

Parrott, Max (Tennessee 1984)—Equipment Attendant 1985-86; Asst. Equipment Manager 1987-Present.

**Roach**, Hayward—Grounds 1956-70; Groundskeeper 1971-91.

Roach, Myron—Groundskeeper 1992-Present.

**Rollo**, Mike (Tennessee 1977)—Assoc. Athletics Director/Facilities 2003-07.

**Shown**, Ernest—Grounds 1972-90; Stadium Supervisor 1991-2003. Sitzler, Allen (Tennessee 1999)—Asst. Equipment Manager 2007-Present.

**Sprague**, Gene—Equipment Manager 1967-83.

Shrieve, Chief—Equipment Manager 1946-53.

Wagner, Jim—Groundskeeper 1960-70.

Zurcher, Kevin (Tennessee 1997)—Asst. Director/Facilities 2004-Present: Director of Facilities 2007-Present.



## **Dr. Jan Simek Interim University President**

Dr. Jan Simek has been interim president of the University of Tennessee since July 1, 2009. Dr. Simek previously serves as acting president for four months and interim chancellor of UT Knoxville for one year.

In his current role, Dr. Simek serves as the chief executive officer of a statewide university system that includes the flagship campus in Knoxville, campuses in Chattanooga and Martin, the Health Science Center in Memphis, the Space Institute in Tullahoma, and statewide institutes of agriculture and public service.

As president, Dr. Simek serves as chairman of the UT-Battelle Board of Governors and as a member of the University of Tennessee Board of Trustees.

Most of Dr. Simek's academic career has been spent at UT Knoxville, where he has served in various academic and administrative posts with the campus over a 25-year period.

Dr. Simek previously served as interim chancellor of UT Knoxville for one year and before that was chief of staff to former Chancellor Loren Crabtree from 2005 to 2008.

Dr. Simek is an archaeologist who came to UT in 1984 as an assistant professor of anthropology. He is now a Distinguished Professor of Anthropology and has served as head of the Anthropology Department, the interim director of the School of Art and interim dean of the College of Architecture and Design.

Dr. Simek earned a bachelor's degree from the University of California at Santa Cruz and a master's and doctorate from the State University of New York in Binghamton.

He has carried out archaeological research in France, Italy, Croatia, California and Tennessee and received research funding from the National Science Foundation, the National Geographic Society and the French Ministry of Culture. He has held visiting faculty appointments at the University of Washington, the University of Bordeaux and the Autonomous University of Barce-Iona, Spain.

Dr. Simek and his wife, Mary Ann, live in Seymour, Tenn.

## The University of Tennessee 2010 Athletics Board



■ Front Row (L to R): Ann Furrow, Joan Cronan, Jan Simek, Dan Murphy, Jimmy Cheek, Mike Hamilton, Charlie Anderson. Middle Row (L to R): Scott Frey, Laura Nishida, Leslee Fisher, Joy DeSensi, Deborah Welsh, Gloria Tipton, Pete Kutz, David Millhorn. Back Row (L to R): Dave Ramsey, David Stevens, Terry Esper, John Koontz, Terry Neal, Rob Heller, Rusty Farrell, Bobby Gaylor, Heath Shuler, Crawford Gallimore, Jim Murphy, Bill Carroll, Susan Martin, Chris Simino.



Dr. Dan Murphy SEC/NCAA Faculty Representative



## **Notes on Hamilton**

**Born** Aug. 13, 1963, in Brevard, N.C.

**High School Education** Brevard High School.

**College Education** B.S. Accounting, Clemson University 1985, MBA, Clemson University 1988.

Professional Career NCNB Corp., Tampa, Fla., 1985-86; Clemson IPTAY Club, 1986-88; Assistant Director, Wake Forest Deacon Club, 1988-92; UT Assistant Athletics Director, Development, 1992-96; UT Associate Athletics Director, Development & Marketing, 1996-2002, UT Senior Associate Athletics Director, Development & Marketing, 2002-03; UT Director of Athletics, 2003-present.

Wife Elizabeth (Beth) Merrill Hamilton.

**Children** Madison, Matthew, Natnael Edward, Kiya Isaiah and McKinley Kalu.

# Mike Hamilton Director of Athletics

Mike Hamilton has a vision for leading the University of Tennessee to become the national standard of achievement in intercollegiate athletics.

Since Hamilton became Director of Athletics in 2003, Tennessee has placed in the top 20 of the Director's Cup five times (including a pair of top-10 finishes), brought home four national titles, 14 SEC or SEC divisional championships, and produced 156 All-Americas.

On the academic front, Tennessee has produced 10 first-team Academic All-Americas, two SEC Scholar Athletes of the Year, 975 Academic All-SEC honors and had 372 student-athletes earn degrees. In addition, 26 former student-athletes who left to pursue professional athletic careers have returned to finish their degrees through the Renewing Academic Commitment (RAC) program administered by the Thornton Athletics Student Life Center.

In the 2008-09 school year, 42.2 percent of student-athletes earned a 3.0 GPA in the fall with 50 percent earning that same mark in the spring. During the 2009 season, 11 UT football players competed as graduate students, while five are working toward a second degree.

Prior to being named athletics director, Hamilton spent 11 years in the UT athletics development office. During his stint there, the department saw donations rise from \$5 million in 1992 to \$19.5 million in 2003. Donations rose to \$42 million in 2008 and UT Athletics has implemented a zero-based budgeting model to create a reserve of more than \$9 million to ensure UT can continue to be one of a handful of athletics departments in the country receiving no funds from state subsidies or taxes.

As visionary of the Neyland Stadium Master Plan, unveiled in the fall of 2004, Hamilton is ensuring that Neyland Stadium will be around for generations of Vol fans to come. One key goal of the master plan, which is being completed in five phases, was to fund the renovations without overburdening the general fan primarily through the use of premium seat opportunities and targeted philanthropic gifts.

Now in Phase III, Neyland Stadium already has seen renovations to the concourses, concessions and restrooms in the west and northwest areas of the stadium as well as renovations to the locker room, the addition of a field level Lettermen's Room and new media center, brick work around the field level, renovated west side skyboxes and press level, and the addition of the East Club and West Club, which are primary funding models for the renovations. By the 2010 season, more than 60 percent of the stadium will be completely renovated.

In addition to the Neyland Stadium Master Plan, Hamilton also has overseen the creation of the Allan Jones Intercollegiate Aquatic Center, Regal Soccer Stadium, Lee Softball Stadium and Pratt Pavilion basketball practice facility. In addition, improvements have been made to Thompson-Boling Arena and Lindsey Nelson Stadium to ensure that UT has the best facilities to give its student-athletes and coaches the resources to compete for championships every season.

Administration

Under Hamilton's watch, Tennessee secured a partnership with IMG College worth a minimum of \$133 million between 2007 and 2022. This extension provided additional funding that allows Vol fans to enjoy a new HD video board at Neyland Stadium beginning with the 2009 season.

In addition to athletics facility upgrades, Hamilton has placed a focus on giving back to the school and the community through a variety of ways. For fiscal year 2009, the athletics department contributed more than \$6.26 million in direct cash support to the University.

The athletics department also provides indirect benefits to the University of more than \$24 million through athletics benefits to UT employees and students through: free or reduced rate tickets to sporting events; licensing revenue; player-of-the-game scholarships; use of football skyboxes for University purposes; as well as utilities' costs and maintenance expenses for athletics facilities, which are centrally funded for other campus units.

Hamilton joined UT as Assistant Athletics Director for Development in 1992 and worked his way up to Senior Associate Athletics Director for External Operations in 2002 before being named Director of Athletics.

Hamilton is married to the former Elizabeth Merrill, also from Brevard. They are parents of a daughter, Madison, and a son, Matthew, and the family recently welcomed three children – two sons, Natnael Edward, 7, and Kiya Isaiah, 4, and an infant daughter, McKinley Kalu – from Ethiopia.



Mike and Beth Hamilton holding McKinley Kalu and with other children (left to right), Natnael Edward, Madison, Matthew, and Kiya Isiah.

## Men's Senior Athletic Staff



**Bill Myers** Senior Assoc. AD -**Business Operations/** CFO



**David Blackburn** Senior Assoc. AD -Football/Administration



**Chris Fuller** Senior Assoc. AD -**External Operations** 



Joe Arnone Associate AD -**Ticket Operations** 



**Brad Bertani** Associate AD Compliance



Harris D. (Bud) Ford Associate AD -Media Relations



Francois Associate AD -Strategic Initiatives



**Mark Ingram** Associate AD -Development



**Tyler Johnson** Associate AD -**Business & Internal Affairs** 



**Carmen Tegano** Associate AD -Administration

Ticket Office



**David Elliott** Assistant AD -**Event Management** 



**Condredge Holloway** Asst. AD - Student Athlete Relations/Letterman

656-1200



**Greg Hulen** Assistant AD -Development



**Doug Kose** Assistant AD -Sales & Marketing



**Bob Kesling** Director -**Broadcasting** 

## **Athletic Staff Directory**

(Area Code 865) (Prefix 974-)

#### Administration. . 974-1224 . Mike Hamilton (1224) Director of Athletics. Senior Associate AD/CFO ... .. Bill Myers (6559) .. Chris Fuller (8106) Senior Associate AD-External Operations .. Assoc. AD - Strategic Initiatives ...... ...Desiree Reed-Francois (2924) Assoc. AD-Admin.. ..Carmen Tegano (2929) Asst. AD-Student-Athlete Relations.....Condredge Holloway (1236) ...Gus Manning (0005) Consultant to AD ... ..Rita Wilson (4886) AD Admin. Secretary ...... Secretaries.. ...Joy Bowlin, Nancy Cowan, Mary Jo Fox Business and Internal Affairs... 974-6715 Assoc. AD-Business/Internal Affairs..... ... Tyler Johnson (1219) ...Sandy Rucker Accounting .... Debbie Maxey, Valuri Reid, Ann Smith, Linda Chatham Cashiers.. .....Lynn Sykes, Juli Raines Compliance .... ... 974-3871 ... Brad Bertani (4043) Assoc. AD - Compliance ..... Asst. AD - Compliance .... . Todd Dooley Directors.. . Kevin Avery Admin. Services Asst. ... Janie Bean

Assoc. AD-Ticket Operations	Joe Arnone (0117)
Assoc. Director	Sarah Gray Mackin
AssistantsMary Unc	lerwood, Danny Burnley, Laura Bull,
	Jill Mayfield, Karen Seal
Event Management	974-1205
Asst. AD-Event Management	David Elliott (9276)
AssistantsScott	Altizer, Tara Brooks, Bill Whitesell
Development	974-1218
Assoc. AD-Development	Mark Ingram (9498),
Assoc. AD - Lady Vols Development	Dara Worrell (2861)
Asst. AD-Development	Greg Hulen
Dir. of Endowment & Capital Support	Jennifer Nelson
Dir. of Capital Support	Scott Carter
Assoc. Dir. Capital Support	Amanda Horvath
Dir. of Annual Giving	Megan Kain
Assoc. Dir. Development	Mikki Allen,Blake Johnson,
	Ryan Thompson
Asst. Dir. Development	Morgan Cyphers, Andrea Piercy,
	Adam Wilgus
Advancement Specialist	Caylee Casee, Tina Haun
	Hibben, Rebecca Hobbes-Clowers,
•	Lewis, Suzie Miller, Susan Shields
	, , , , , , , , , , , , , , , , , , , ,

	974-1734
Asst. AD-Sales & Marketing	Doug Kose
Asst. Marketing Director	Jimmy Delaney, Rocky Kundert
Admin. Assistant Marketing	Terri Hanson
Sports Medicine/Athlete Wellnes	s 974-1231
Head Athletic Trainer	Jason McVeigh
Associate Trainer	Rob Duncanson, Chad Newman
Assistant Trainer	John Dean, Jeff Wood
Team Physician	Dr. Chris Klenck
Nutritionist	Allison Maurer
Athletic Fitness	974-1221
	Bennie Wylie
	Steve Gortmaker
Assistant	. Herman Demmink, Dan Hamilton,
	Medgar Harrison, Troy Wills
Thorton Student Life Center	974-1250
	974-1250 Eric Brey
	Eric Brey
Director  External Communications	Eric Brey
Director	
Director	Eric Brey 974-9619 Bob Kesling (1122) Bud Ford (1212) Bob Messing (1828) Bud Ford (1828)
Director	Fric Brey  974-9619  Bob Kesling (1122)  Bud Ford (1212)  ionsDebby Jennings (8874)  Steve Early (584-7043)
Director	Eric Brey
Director	Eric Brey
Director	Eric Brey

acility Services	974-2977
Director of Facilities	Kevin Zurcher
Asst. Director	Brad Hallums
Dir. Sport Surface Management	Darren Seybold
Principal Secretary	Marzella Allen
ootball Office	07/1-123/
	Derek Dooley
Assistant Coaches	Charlie Baggett, Jim Chaney,
Harry Hiest	and, Darrin Hinshaw, Terry Joseph,
Eric Russell, Chuck Smi	ith, Lance Thompson, Justin Wilcox
Head Football Strength Coach	Bennie Wylie
Senior Assoc. AD-Football/Administ	ration David Blackburn
Director of Football Operations	Brad Pendengrass
Asst. Dir Football Operations	Heather Ervin
Coordinator Football Operations	Kyle Strongin
Coordinator Player Personnel	Steven Rubio
Director of On-Campus Recruiting.	Kris Ann Hawkins
EquipmentRog	er Frazier, Max Parrott, Alan Stizler
Coordinator Sports Technology	Joe Harrington
Asst. to the Head Coach	Adam Dicus
SecretariesAmanda Gilp	oin, Kim Milligan, Angela Schwinge

# ■ Winder/Spring Coaches

#### ■ Basketball



Bruce Pearl Head Coach



**Tony Jones** Assoc. Head Coach



**Steve Forbes** Assistant Coach



Jason Shay Assistant Coach



**Ken Johnson**Director of Operations



**Mark Pancratz** Asst. to Head Coach



**Houston Fancher** Video Coordinator

#### ■ Baseball



**Todd Raleigh** Head Coach



Jason Beverlin Assistant Coach



**Bradley LeCroy** Assistant Coach



**Nate Headley**Dir. of Operations




Sam Winterbotham Head Coach



**Chris Woodruff** Associate Coach

## **Directory** (Area Code 865) (Prefix 974-)



## ■ Golf



**Jim Kelson** Head Coach



Casey VanDamme Assistant Coach



John Trembley Head Coach



Joe Hendee Assistant Coach



**Dave Parrington**Diving Coach

## ■ Track & Field



**J.J. Clark**Director of Track & Field



**George Watts**Associate Head Coach



Norbert Elliott Assistant Coach



John Frazier Assistant Coach



Heather Van Norman Assistant Coach



Jerome Romain Assistant Coach



Head Coach.....

Director of Track & Field ..

Administrative Assistant..

Director of Operations ..

Track and Field...

**Brooke Novak**Director of Operations

... 974-1253

... 974-1265

..Brooke Novak

.Debbie Archdale

....J.J. Clark

.. Sam Winterbotham

### **■** Administrative Support



Marzella Allen Admin. Assistant -**Facilities** 



**Debbie Archdale** Admin. Assistant -Track & Field



**Kevin Avery** Director of Compliance



Janie Bean Admin. Specialist -Compliance



Joy Bowlin Admin. Specialist



**Robert Brady** Senior Technician -Timing/Scoreboards



Nancy Cowan Admin. Specialist - Golf



**Todd Dooley** Asst. AD - Compliance



Ken Duncan IT Specialist II



Mary Jo Fox Admin. Specialist



**Mark Gossett** Superintendent -**Golf Facility** 



Janice Harper Admin. Specialist -Basketball



**Eddie Howell** IT Specialist II



**Phillip Lawrence** Varsity Inn Manager Aramark Corp



**Gus Manning** Consultant to AD



**Thomas Moats** Director - IT Services



**Sherry Parker** Admin. Asst. - Baseball



Joy Postell-Gee **Spirit Coordinator** 



**Janet Reynolds** Admin. Assistant -Basketball



**Christine Scollay Aquatics Director** 



Joe Whitney Sports Psychologist



Rita Wilson Admin. Specialist -Director of Athletics



**David Woodall Contract Specialist** 

# **■** Development



**Dara Worrell** Assoc. AD - Development



Jennifer Nelson Director - Endowment and Capital Support



Scott Carter Director Capital Support



**Amanda Horvath** Assoc. Director -**Capital Support** 



Megan Kain Director Annual Giving



Mikki Allen Associate Director -Development



**Blake Johnson** Associate Director -Development



Development



Asst. Director -Development



**Andrea Piercy** Asst. Director -Development



**Adam Wilgus** Asst. Director -Development



**Caylee Casee** Advancement Specialist



**Tammy Hibben** Advancement Specialist



Tina Haun Advancement Specialist



Rebecca Hobbs-Clowers Advancement Specialst



**Linda Lewis** Advancement Specialist




Suzie Miller Advancement Specialist



**Susan Shields** Advancement Specialist

### **■** Event Management



Director - Event Management



**Tara Brooks** 



Bill Whitesell Director - Event Management Director - Event Management



**Angie Doyle** Admin. Specialist - Events



**■** Facilities Services

**Kevin Zurcher Director - Facilities** 



**Brad Hallums** Asst. Director - Facilities



**Darren Seybold** Director - Sports Surface Management



Support Staff

Jonathan Mary Admin. Specialist

## **■** Business Office



**Angie Boyd-Keck** Asst. AD-Business/ Internal Affairs



**Debbie Maxev** Financial Specialist



Sandy Rucker Admin. Support Asst.



Valuri Reid Admin. Support Assistant



Velma Allen Accounting Specialist



**Linda Chatham** Accounting Specialist



**Julie Raines** Accounting Specialist

■ Marketing



**Ann Smith** Accounting Specialist



Lynn Sykes Accounting Specialist

### ■ Ticket Office



Sara Gray Mackin Assoc. Director - Ticketing



**Danny Burnley** Asst. Ticket Manager



Mary Underwood Asst. Ticket Manager



Laura Bull Admin. Specialist



Jill Mayfield Admin. Specialist



Karen Seal Admin. Specialist

**Cameron Harris** 

Asst. SID - Baseball/

Volleyball



**Jimmy Delaney** Senior Director -Marketing



**Rocky Kundert** Assoc. Director -Marketing



Terri Hansen Admin. Specialist - Marketina

## **■ External Communications**



**Debby Jennings** Assoc. AD - Media Relations Women's Basketball



Susie Treis Admin. Assistant Media Relations




**John Painter** Director SID - Football

Ryan Bolinger

Admin. Specialist -

Broadcasting



**Tom Satkowiak** 

**Barry Rice** Director -TV Media/Video




**Eric Trainer** Director SID - Track & Field



**Link Hudson** Assoc. Director



**Brian Davis** Asst. SID - Softball/Soccer



**Mark Billingsby** Media Specialist



**Chris Echols** Assoc. Director -Internet Communications



Asst. Director -Internet Communications



**Elizabeth Olivier** Staff Photographer

## **Media Relations** =

## SEC Media Services

■ Media Relations Staff: For information on services provided by the SEC, call (205) 458-3000, or write to 2201 Richard Arrington Boulevard North, Birmingham, AL 35203. Staff Members: Charles Bloom (Assoc. Commissioner), Tammy Wilson (Assoc. Director), Craig Pinkerton (Assoc. Director/Basketball Contact), Chuck Dunlap (Associate Director), Ayanna Wakefield Charles Bloom (Assistant Director).



#### ■ Media Relations Office

FB Contact: Charles Bloom

Office: (205) 458-3000 E-mail: cbloom@sec.org

Associate MRD: Craig Pinkerton (cpinkerton@sec.org) Associate MRD: Tammy Wilson (twilson@sec.org) Associate MRD: Chuck Dunlap (cdunlap@sec.org) Assistant MRD: Avanna Wakefield (awakefield@ sec.org)

Web site: secsports.com

Overnight Address: 2201 Richard Arrington Blvd North; Birmingham, AL 35203-1103

■ Teleconference: The 12 SEC head football coaches will be featured twice a week on a teleconference from 11 a.m.-1 p.m. (Eastern) during the 2010 league season. The teleconference will be held each Wednesday beginning Wed., Sept. 1 through Wed., Nov. 24. Media representatives should contact the SEC Media Relations Department (205) 458-3000 for the confidential phone number. Each coach will appear on the teleconference for seven minutes, according to the following schedule:

11:00 a.m. ET	Les Miles, LSU
11:10 a.m.	Steve Spurrier, South Carolina
11:20 a.m.	Urban Meyer, Florida
11:30 a.m.	Bobby Johnson, Vanderbilt
11:40 a.m.	Derek Dooley, Tennessee
11:50 a.m.	Nick Saban, Alabama
12:00 a.m.	Bobby Petrino, Arkansas
12:10 a.m.	Houston Nutt, Mississippi
12:20 a.m.	Mark Richt, Georgia
12:30 p.m.	Dan Mullen, Mississippi State
12:40 p.m.	Gene Chizik, Auburn
12:50 p.m.	Joker Phillips, Kentucky

■ Internet Site: The SEC's Web site (www.secsports.com) contains up-to-date standings, statistics, game previews, notes and other information valuable to those following SEC football.

■ SEC Player of the Week: The SEC will name a Player of the Week throughout the 2010 season beginning in August, Nominations for the award are made by the league's Sports Information contacts and the honorees are selected by the SEC.

#### SEC Championship Game ■ The Basics

Dav: Dec. 4 Time: 4 p.m. ET Location: Georgia Dome in Atlanta

TV: CBS

#### ■ General Information

The Southeastern Conference's Eastern and Western Division winners will meet in Atlanta's Georgia Dome (capacity 71,500) to battle for the league championship and the right to represent the conference in the Bowl Championship Series. The 18th-annual title game is set for Dec. 4 and will be nationally televised by CBS Sports (4 p.m. Eastern).

The game is a result of conference expansion, which saw Arkansas and South Carolina become the first members added in SEC history.

The participants of the game are determined each year during the eight-game regular-season conference schedule as the teams with the best overall SEC winning percentage in each division.

#### 2010 SEC Bowl Schedule

Franklin Mortgage Music City Bowl	Dec. 30
AutoZone Liberty Bowl	Dec. 31
Gator Bowl	Jan. 1
Capital One Bowl	Jan. 1
Outback Bowl	Jan. 1
Allstate Sugar Bowl	Jan. 4
AT&T Cotton Bowl	Jan. 7
Papajohns.com Bowl	Jan. 8



#### 2010 BCS Bowl Schedule

Rose Bowl	Jan. 1
Tostitos Fiesta Bowl	Jan. 1
Orange Bowl	Jan. 3
Allstate Sugar Bowl	Jan. 4
BCS National Championship Game	Jan. 10

## ▶ Tennessee Media Services

- Credential Requests: To obtain season or singlegame credentials, fax request on company letterhead to Bud Ford at (865) 974-1269.
- Weekly Media Conferences: Coach Derek Dooley's press conferences are held Mondays of game week inside the Media Center in Neyland Stadium. The conferences start at noon Eastern time. Lunch is served as part of the media conferences. Player interviews, upon request, are held from 11:30 a.m. to 2 p.m.
- Head Coach Media Teleconferences: Coach Derek Dooley is available to media representatives for a weekly teleconference call Sunday at 5:30 p.m. Eastern time, including the open date weekend of Oct. 1. Media representatives needing further information should call the Tennessee Sports Information Office (865) 974-1212. Coach Dooley also is available Wednesdays at 11:40 a.m. Eastern time on the SEC coaches weekly teleconference. Media representatives needing further information should contact the SEC Media Relations Office at (205) 458-3000.
- Player Media Teleconferences: A Wednesday teleconference is conducted from 1:00 p.m. to 1:45 p.m. Eastern time featuring selected players per the requests of media representatives through the media relations office.

### **Neyland Game Day Information**

- Press Will Call is at Gate 21 on the northwest side beginning two hours before game time.
- Pregame media meal is served on Press Box fifth level and in the Stokely Family Media Center at field level.
- Press box media access is through Gate 15. Field access is through Gates 21A and 25.
- Press parking is in parking garage G-10 at the southwest end of the stadium.

#### **Directions to Neyland Stadium**

- From Airport: Turn toward Knoxville onto Alcoa Hwy. (U.S. Hwy. 129 North). After crossing Tennessee River bridge, exit right and then turn left onto Neyland Drive.
- From I-40 East: Follow I-40 to James White Parkway. Follow to Neyland Drive. (G-10 Garage can be entered off Nevland Drive.)
- From I-40 West: Follow I-40 to James White Parkway. Follow to Nevland Drive.
- From I-75 South: Follow I-75 to I-275, Follow I-275 to I-40. Take I-40 East to James White Parkway and follow to Neyland Drive. (G-10 Garage can be entered off Nevland Drive.)
- At Neyland Drive: Follow to Thompson-Boling Arena, Turn onto Lake Loudoun Boulevard, Turn right aty first light onto Phillip Fulmer Way. G-10 garage is on right after passing arena.

#### **Media Relations Staff**



#### **Bud Ford**

Associate AD - Media Relations Home: (865) 922-1657 Cell: (865) 567-6287 E-mail: bford@tennessee.edu



### John Painter

Associate SID/Football Home: (865) 379-8976 Cell: (865) 414-1143 E-mail: jpainter@tennessee.edu



#### **Debby Jennings**

Associate AD - Media Relations Home: (865) 690-8600 Cell: (865) 806-5671 E-mail: djennings@utk.edu

Associate SIDs: Tom Satkowiak, Eric Trainer Assistant SIDs: Brian Davis, Cameron Harris Graduate Assistants: Andrew Lentz, Josh Pate. Amanda Pruitt, Drew Rutherford **Intern:** Zach Stipe

Student Assistants: Donnie Conley, Hali Talbott **Administrative Assistant:** Susie Treis

#### Tennessee Media Relations Department

Room 255, Stokely Athletics Center Phone: (865) 974-1212; Fax: (865) 974-1269 Mailing Address: P.O. Box 15016 Knoxville, TN

Shipping Address: 1720 Volunteer Boulevard, Knoxville, TN 37996

### **Tennessee Ouick Facts**

Location: Knoxville, Tenn.

Founded: 1794 Enrollment: 27,107

Interim President: Dr. Jan Simek

SEC/NCAA Faculty Representative: Dr. Dan Murphy

Nickname: Volunteers or Vols **Colors:** Orange and White

Mascot: Smokey

**Band:** Pride of the Southland

Stadium (Capacity): Neyland Stadium (102,455)

# ▼ Vol Network

## Don't Miss a Second of the 2010 Action with the Vol Network

For more than 50 years, the Vol Network has served as the main communications link between University of Tennessee athletics and its fans. Since 1989 Host Communications operated the Vol Network and managed the media and marketing rights for University of Tennessee athletics.

In November of 2007 Host Communications became IMG College, a divison of IMG. IMG is recognized as the world's premier sports, entertainment and media company.

#### Vol Network Broadcast Team

Entering his 12th season, Bob Kesling is the play-by-play voice of Tennessee football on radio and the host of "Vol Calls" and "The Derek Dooley TV Show." He is a four-time recipient of the "Sportscaster of the Year" award for the state of Tennessee.

Former All-SEC defensive back Tim Priest serves as the Network's color analyst, and former Vol offensive lineman Mike Stowell (1989-92) returns for his fourth season as sideline reporter.

Studio host John Wilkerson hosts the popular "Kickoff Call-In Show" beginning 90 minutes before each game. Brent Hubbs and a team of Vol Network veterans contribute to the six-and-one-half hour network football broadcast.

#### Vol Calls

The Vol Network's weekly prime time call-in



show "Vol Calls" featuring Coach Derek Dooley airs statewide every Wednesday night from 8-9 p.m. ET / 7-8 p.m. CT. The show originates live from the Texas Roadhouse across from West Town Mall.

## **Big Orange Hotline**

The Vol Network's Monday night football review/preview show "Big Orange Hotline" featuring Bob Kesling and Pat Ryan debuts in 2010.

The show originates live from Dead End BBQ on Sutherland Avenue and is heard in most of the major markets in the state and airs from 8-9 p.m. ET / 7-8 p.m. CT.

### **Derek Dooley TV Show**

During the football season, the hour-long television program, the "Derek Dooley TV Show," will be aired throughout the state and southeast region.



UTSports.com, Tennessee's official men's athletic Web site, received a redesign in June 2010 and remains one of the most viewed collegiate sport sites. Here's just a little of what you can find on the site:

- Stories, stats and quotes from every game, every sport.
- Live video, scoring and blogs.
- In-depth stories, interviews and video highlights and features.
- Keep up with the insider perspective you'll only receive at UTSports. com.

## 2010 Air Times

## **Derek Dooley TV Show**

#### ■ Air Times/Market

Market	Station	Day/Time
Asheville, N.C.	WMYA	Sunday, 12:30 p.m. E
Chattanooga	WTVC	Sunday, Noon ET
Greenville, S.C.	WMYA	Sunday, 12:30 p.m. E
Jackson	E+TV6	Wednesday, 5 p.m. C
Knoxville	MyVLT2	Sunday, 9 a.m. ET
	WVLT	Sunday, 11 a.m. ET
	MyVLT2	Sunday, 9 p.m. ET
	MyVLT2	Tuesday, 10 p.m. ET
Memphis	WMC	Sunday, 11:30 p.m. C
Nashville	WZTV	Sunday, 10 a.m. CT
	WUXP	Sunday, 7 p.m. CT
Spartanburg, S.C.	WMYA	Sunday, 12:30 p.m. E
Tri-Cities	WJHL	Sunday, 11 a.m. ET
Southeast	SportSouth	Sunday, Noon ET

**Note:** Affiliates and time clearances are subject to change. Check local listings.

### **Big Orange Hotline**

Day: Mondays Time: 8-9 p.m. ET/7-8 p.m. CT

#### **Vol Calls**

**Day:** Wednesdays **Time:** 8-9 p.m. ET/7-8 p.m. CT

Place: Texas Roadhouse (near West Town Mall)

#### **Kickoff Call-In Show**

Day: Game Days

Time: 90 minutes before kickoff





**Steve Early** General Manager

#### 2010 Vol Radio Network

ZUIU VUI Na	alo Netw	OIK Francis
Market Athens	Station WAYA - FM	Frequency 93.9
Bolivar	WMOD - FM	93.9 96.7
Bristol	WOPI - AM	1490
Brownsville	WTBG - FM	95.3
Camden	WRJB - FM	98.3
Carthage	WUCZ - FM	104.1
Centerville	WNKX - FM	96.7
Chattanooga	WSKZ-FM	106.5
Clarksville	WJZM-AM	1400
Cleveland	WCLE - FM	104.1
Columbia	WKOM - FM	101.7
Columbia	WMCP - AM	1280
Cookeville	WGSQ - FM	94.7
Covington	WKBL - FM	93.5
Cowan	WZXY - AM	1440
Crossville	WOWF-FM	102.5
Dresden	WCDZ - FM	95.1
Dyersburg	WTRO - AM	1450
Elizabethton	WKPP - AM	1520
Erwin	WEMB - AM	1420
Fayetteville	WYTM - FM	105.5
Franklin	WAKM - AM	950
Greeneville	WGRV - AM	1340
Greeneville	WIKQ - FM	103.1
Jackson	WDXI - AM	1310
Jackson	WMXX - FM	103.1
Kingsport	WKPT - AM	1400
Johnson City	WKTP - AM	1590
Knoxville	WNOX - AM	990
Knoxville	WIVK - FM	107.7
Lafayette	WLCT-FM	102.1
LaFollette	WQLA - FM	104.9
Lawrenceburg	WDXE - FM	95.9
Lenoir City	WLIL - AM	730
Lewisburg	WJJM - AM	1490
Lewisburg	WJJM - FM	94.3
Lexington	WBFG - FM	96.5
Livingston	WLIV - AM	920
Livingston	WLIV - FM	104.7
Manchester	WFTZ - FM	101.5
Martin	WCMT - AM	1410
McMinnville	WKZA-FM	107.3/107.7
Memphis	WSMB-AM	680
Morristown	WCRK - AM	1150
Murphy, N.C.	WCVP - AM	600
Murfreesboro	WBOZ - FM	104.9
Nashville	WLAC - AM	1510
Nashville	WNRQ-FM	105.9
Newport	WLIK - AM	1270
Oneida	WBNT - FM	105.5
Paris	WTPR - AM	710
Paris	WTPR - FM	101.5
Parsons	WKJQ - FM	97.3
Portland	WQKR - AM	1270
Pulaski	WKSR- AM	1420
Pulaski	WKSR - FM	98.3
Ripley	WTRB - AM	1570
Savannah	WKWX - FM	93.5
Smithville	WJLE - AM	1480
Smithville	WJLE - FM	101.7
Tri-Cities	WQUT - FM	101.5
Union City	WENK - AM	1240
Waverly	WQMV - AM	1060
Wartburg	WECO - FM	101.3
Waynesville, N.C.	WMXF - AM	1400
Winchester	WCDT - AM	1340
Fans out of broadca	st range may lis	ten via inter-

Fans out of broadcast range may listen via internet or phone:

- Internet www.utsports.com
- XM/Sirius Satellite Radio
- TEAMLINE USA: 1-800-846-4700 ext. 5405



## **2010 SEC FOOTBALL SCHEDULE**



Date Team	Sept. 4	Sept. 11	Sept. 18	Sept. 25	Oct. 2	Oct. 9	Oct. 16	Oct. 23	Oct. 30	Nov. 6	Nov. 13	Nov. 20	Nov. 27
ALABAMA	SAN JOSE STATE Tuscaloosa	PENN STATE Tuscaloosa	<b>DUKE</b> Durham	ARKANSAS Fayetteville	<b>FLORIDA</b> Tuscaloosa	SOUTH CAROLINA Columbia	OLE MISS Tuscaloosa	TENNESSEE Knoxville		LSU Baton Rouge	MISSISSIPPI STATE Tuscaloosa	GEORGIA STATE Tuscaloosa (Nov. 18)	AUBURN Tuscaloosa (Nov. 26)
ARKANSAS	TENNESSEE TECH Fayetteville	LOUISIANA- MONROE Little Rock	GEORGIA Athens	ALABAMA Fayetteville		TEXAS A&M Arlington, Texas	AUBURN Auburn	OLE MISS Fayetteville	VANDERBILT Fayetteville	SOUTH CAROLINA Columbia	<b>UTEP</b> Fayetteville	MISSISSIPPI STATE Starkville	LSU Little Rock
AUBURN	ARKANSAS STATE Auburn	MISS. STATE Starkville (Sept. 9)	CLEMSON Auburn	SOUTH Carolina Auburn	LOUISIANA- MONROE Auburn	KENTUCKY Lexington	ARKANSAS Auburn	LSU Auburn	OLE MISS Oxford	CHATTANOOGA Auburn	<b>GEORGIA</b> Auburn		ALABAMA Tuscaloosa (Nov. 26)
FLORIDA	MIAMI (OHIO) Gainesville	SOUTH FLORIDA Gainesville	TENNESSEE Knoxville	KENTUCKY Gainesville	ALABAMA Tuscaloosa	LSU Gainesville	MISSISSIPPI STATE Gainesville		GEORGIA Jacksonville	VANDERBILT Nashville	SOUTH CAROLINA Gainesville	APPALACHIAN STATE Gainesville	FLORIDA STATE Tallahassee
GEORGIA	LOUISIANA- LAFAYETTE Athens	SOUTH CAROLINA Columbia	ARKANSAS Athens	MISSISSIPPI STATE Starkville	COLORADO Boulder	TENNESSEE Athens	VANDERBILT Athens	KENTUCKY Lexington	FLORIDA Jacksonville	IDAHO STATE Athens	AUBURN Auburn		GEORGIA TECH Athens
KENTUCKY	LOUISVILLE Louisville	WESTERN KENTUCKY Lexington	AKRON Lexington	FLORIDA Gainesville	OLE MISS Oxford	AUBURN Lexington	SOUTH CAROLINA Lexington	GEORGIA Lexington	MISSISSIPPI STATE Starkville	CHARLESTON SOUTHERN Lexington	VANDERBILT Lexington		TENNESSEE Knoxville
LSU	NORTH CAROLINA Atlanta	VANDERBILT Nashville	MISSISSIPPI STATE Baton Rouge	WEST VIRGINIA Baton Rouge	TENNESSEE Baton Rouge	FLORIDA Gainesville	McNEESE STATE Baton Rouge	AUBURN Auburn		ALABAMA Baton Rouge	LOUISIANA- MONROE Baton Rouge	OLE MISS Baton Rouge	ARKANSAS Little Rock
OLE MISS	JACKSONVILLE STATE Oxford	TULANE New Orleans	VANDERBILT Oxford	FRESNO STATE Oxford	KENTUCKY Oxford		ALABAMA Tuscaloosa	ARKANSAS Fayetteville	AUBURN Oxford	LOUISIANA- LAFAYETTE Oxford	TENNESSEE Knoxville	LSU Baton Rouge	MISS. STATE Oxford
MISS. State	MEMPHIS Starkville	AUBURN Starkville (Sept. 9)	<b>LSU</b> Baton Rouge	<b>GEORGIA</b> Starkville	ALCORN STATE Starkville	HOUSTON Houston	FLORIDA Gainesville	<b>UAB</b> Starkville	KENTUCKY Starkville		ALABAMA Tuscaloosa	ARKANSAS Starkville	OLE MISS Oxford
SOUTH Carolina	SOUTHERN MISS Columbia (Sept. 2)	GEORGIA Columbia	FURMAN Columbia	AUBURN Auburn		ALABAMA Columbia	KENTUCKY Lexington	VANDERBILT Nashville	TENNESSEE Columbia	ARKANSAS Columbia	FLORIDA Gainesville	TROY Columbia	CLEMSON Clemson
TENNESSEE	TENNESSEE- MARTIN Knoxville	OREGON Knoxville	FLORIDA Knoxville	UAB Knoxville	LSU Baton Rouge	GEORGIA Athens		ALABAMA Knoxville	SOUTH CAROLINA Columbia	MEMPHIS Memphis	OLE MISS Knoxville	VANDERBILT Nashville	KENTUCKY Knoxville
VANDERBILT	NORTHWESTERN Nashville	LSU Nashville	OLE MISS Oxford		CONNECTICUT Storrs	EASTERN MICHIGAN Nashville	GEORGIA Athens	SOUTH CAROLINA Nashville	ARKANSAS Fayetteville	FLORIDA Nashville	KENTUCKY Lexington	TENNESSEE Nashville	WAKE FOREST Nashville



2010 SEC CHAMPIONSHIP GAME ● DECEMBER 4 ● ATLANTA, GA.







