

# TEXAS RELOCATION REPORT

**2020 Edition** 

#### ABOUT THE TEXAS RELOCATION REPORT

The 2020 edition of the **Texas Relocation Report** is based on data from the <u>2018 American Community Survey</u> 5-Year Estimates by the U.S. Census Bureau as well as the <u>2019 U-Haul National Migration Trend Report</u>. The report analyzes county relocation data for the 40 largest demographic areas in Texas. Texas REALTORS® distributes insights about the Texas housing market each month, including quarterly market statistics, trends among home buyers and sellers, luxury home sales, international trends, and more. To view the *Texas Relocation Report* in its entirety, visit texas realestate.com.

#### **ABOUT TEXAS REALTORS®**

With more than 125,000 members, Texas REALTORS® is a professional membership organization that represents all aspects of real estate in Texas. In 2020, Texas REALTORS® is celebrating a century of shaping Texas by being the advocate for private property rights, maintaining the highest standards of professionalism, and providing its members with the tools to achieve success. Visit texas real estate.com to learn more.

#### MEDIA CONTACT

Hunter Dodson
Pierpont Communications
<a href="mailto:hdodson@piercom.com">hdodson@piercom.com</a>
512.448.4950



### **EXECUTIVE SUMMARY**

Texas ranked second in the nation for relocation activity in 2018, according to the 2020 edition of the *Texas Relocation Report* released today by Texas Realtors, which analyzes the latest migration data from the U.S. Census Bureau and U-Haul.

According to the report, Texas welcomed 563,945 new residents in 2018. This figure is more than the number of out-of-state residents who moved to Texas in 2017 (524,511). The net gain of out-of-state residents in Texas in 2018 increased 78.1% from 57,173 in 2017 to 101,805 residents in 2018.

Among U.S. states, the highest number of new Texans relocated from California (86,164), Florida (37,262), Louisiana (29,108), Oklahoma (24,590) and New York (21,509). The number of people who relocated from California to Texas increased by 36.4% compared to 2017. The Lone Star State also welcomed 201,559 new residents from outside the United States in 2018.

Texas ranked third in the United States for the number of residents moving out of state (462,140) in 2018. The most popular out-of-state relocation destinations for Texans were California (37,810), Oklahoma (31,551), Colorado (26,930), Florida (24,197) and Louisiana (23,588).

At the metropolitan statistical area (MSA) level, Los Angeles-Long Beach-Anaheim, New York-Newark-Jersey City and Chicago-Naperville-Elgin produced the highest volume of residents relocating to Texas. The Dallas-Fort Worth-Arlington MSA recorded the highest number of incoming residents from out-of-state (200,966), followed by Houston-The Woodlands-Sugar Land (176,110).

At the county level, Harris County (Houston) led the state with a net gain of 80,572 residents relocating from out of state, but four of the top 10 counties with the highest net gain of out-of-state residents were in North Texas (Dallas, Tarrant, Collin and Denton counties). Three of the top 10 counties were located in Central Texas (Travis, Williamson and Bell).



### STATEWIDE RELOCATION



Top 5 States For People Moving to Texas

Top States for People Moving to Texas

- 1. California 86,164
- 2. Florida 37,262
- 3. Louisiana 29,108
- 4. Oklahoma 24,590
- 5. New York 21,509



### 2020 TEXAS RELOCATION REPORT

BY THE NUMBERS



TEXAS RANKED SECOND IN THE UNITED STATES FOR RELOCATION ACTIVITY IN 2018



TEXAS WELCOMED 563,945 NEW RESIDENTS IN 2018 WITH A NET GAIN OF 101,805 RESIDENTS



FOR THE SIXTH YEAR IN A ROW, TEXAS GAINED MORE THAN HALF A MILLION NEW RESIDENTS



TEXAS RANKED THIRD FOR RESIDENTS MOVING OUT OF THE STATE

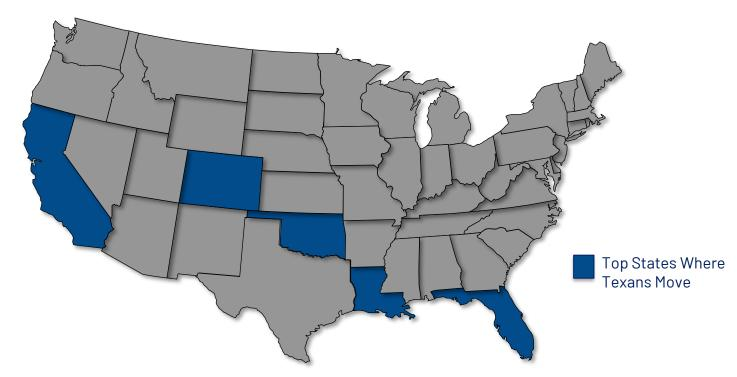


THE HIGHEST NUMBER OF NEW TEXANS RELOCATED FROM CALIFORNIA AND FLORIDA



TEXAS WAS RANKED AS U-HAUL'S NO. 2 "GROWTH STATE" DURING THIS REPORTING PERIOD

### STATEWIDE RELOCATION



#### **Top 5 States Where Texans are Moving**

- 1. California 37,810
- 2. Oklahoma 31,551
- 3. Colorado 26,930
- 4. Florida 24,197
- 5. Louisiana 23,588



4,325

### STATEWIDE RELOCATION

#### **COUNTY-LEVEL RELOCATION**

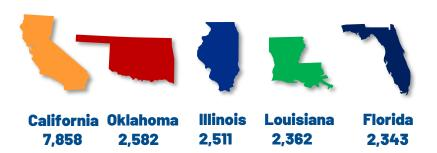
**Top Five States With People Relocating** to Harris County




6.748

6.803

**Top Five States With People Relocating to Dallas County** 





### STATEWIDE RELOCATION

#### **METRO-LEVEL RELOCATION**

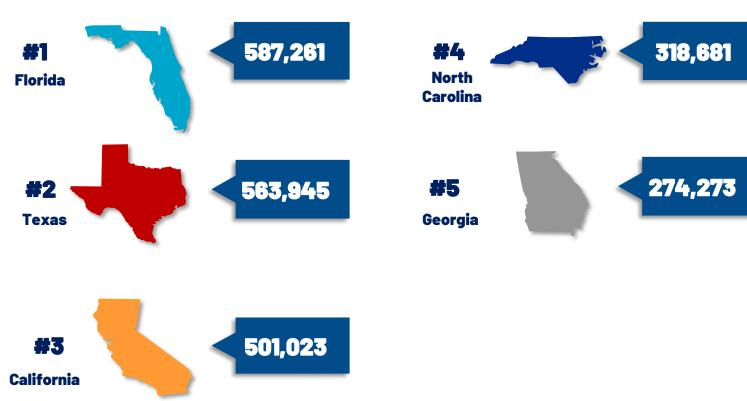
#### Top Three Out-Of-State MSAs for People Moving to the Largest Texas Cities





### STATE-TO-STATE RELOCATION

Top Five States for Relocation Based on Incoming Residents



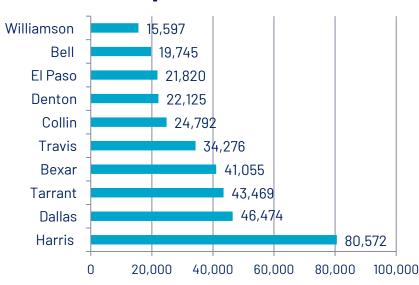


### COUNTY-TO-COUNTY RELOCATION

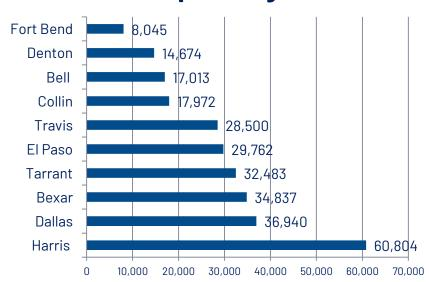
#### Of the top 10 Texas counties with the highest gains of out-of-state residents (inflow of people):

- •One is in the **Houston** area (No. 1 Harris)
- Four are in the **Dallas/Fort Worth/Arlington** area (No. 2 Dallas, No. 3 Tarrant, No. 6 Collin, No. 7 Denton)
- •Four are in the **Austin/Round Rock** and **San Antonio/New Braunfels** areas (No. 4 Bexar, No. 5 Travis, No. 9 Bell, No. 10 Williamson)

### Top 10 Texas Counties Largest Inflow of People From Out-Of-State



### Top 10 Texas Counties Largest Outflow of People Leaving Texas

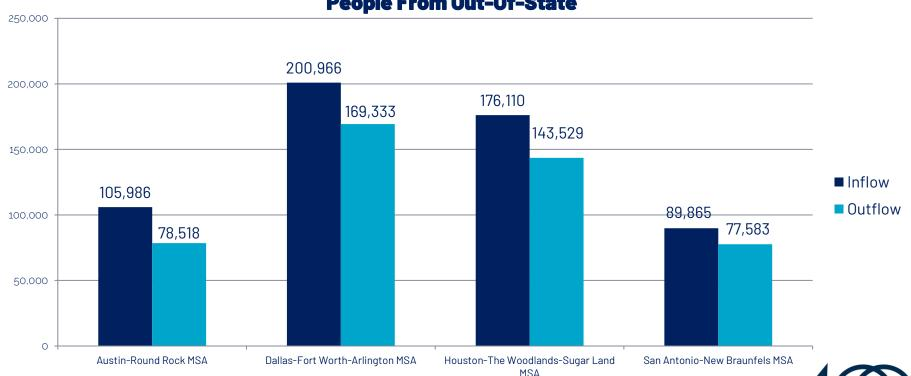




### **MSA-TO-MSA RELOCATION**

The four major Texas MSAs had the highest net gains of out-of-state residents among Texas MSAs during this reporting period:

### Top Four Texas MSAs for Inflow and Outflow of People From Out-Of-State



### **BELL COUNTY**

### DMA: Belton | Fort Hood | Killeen | Temple

No. 17 county for total inflow of residents from other Texas counties

No. 17 county for total outflow of residents moving to other Texas counties

No. 17 county for net inflow of Texas residents

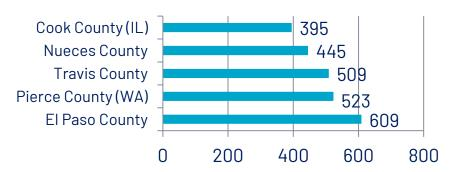
No. 9 county for total new residents from out of state

No. 8 county for total local residents leaving Texas

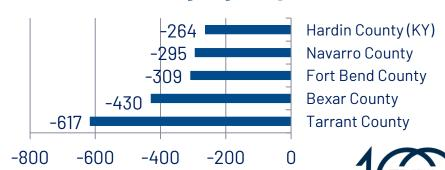
No. 11 county for net new residents from out of state

No. 11 county for new residents from outside the U.S.

# Top Five Incoming Counties – Bell County (By People)



# Top Five Outgoing Counties – Bell County (By People)



### **BEXAR COUNTY**

#### **DMA: San Antonio**

No. 6 county for total inflow of residents from other Texas counties

No. 5 county for total outflow of residents moving to other Texas counties

No. 25 county for net inflow of Texas residents

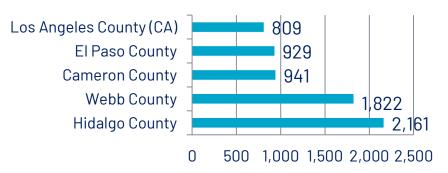
No. 4 county for total new residents from out of state

No. 3 county for total local residents leaving Texas

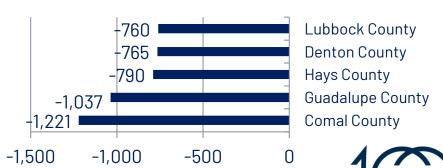
No. 7 county for net new residents from out of state

No. 4 county for new residents from outside the U.S.

# Top Five Incoming Counties – Bexar County (By People)



# Top Five Outgoing Counties – Bexar County (By People)



### **BOWIE COUNTY**

#### **DMA: Texarkana**

No. 40 county for total inflow of residents from other Texas counties

No. 40 county for total outflow of residents moving to other Texas counties

No. 28 county for net inflow of Texas residents

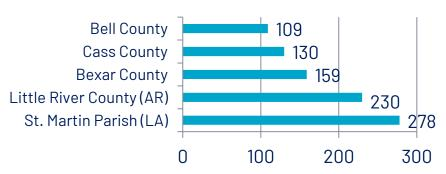
No. 28 county for total new residents from out of state

No. 18 county for total local residents leaving Texas

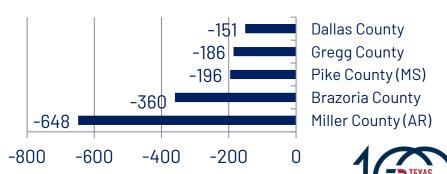
No. 37 county for net new residents from out of state

No. 39 county for new residents from outside the U.S.

# Top Five Incoming Counties – Bowie County (By People)



# Top Five Outgoing Counties – Bowie County (By People)



### **BRAZORIA COUNTY**

#### **DMA: Brazoria | Freeport**

No. 16 county for total inflow of residents from other Texas counties

No. 13 county for total outflow of residents moving to other Texas counties

No. 31 county for net inflow of Texas residents

No. 17 county for total new residents from out of state

No. 21 county for total local residents leaving Texas


No. 12 county for net new residents from out of state

No. 23 county for new residents from outside the U.S.

# Top Five Incoming Counties – Brazoria County (By People)



# Top Five Outgoing Counties – Brazoria County (By People)



### **BRAZOS COUNTY**

#### **DMA: Bryan-College Station**

No. 11 county for total inflow of residents from other Texas counties

No. 15 county for total outflow of residents moving to other Texas counties

No. 2 county for net inflow of Texas residents

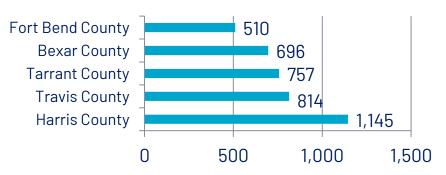
No. 21 county for total new residents from out of state

No. 17 county for total local residents leaving Texas

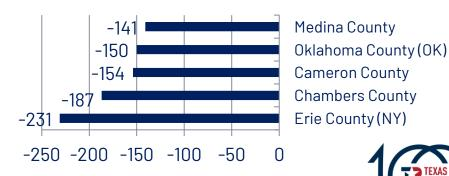
No. 35 county for net new residents from out of state

No. 15 county for new residents from outside the U.S.

# Top Five Incoming Counties – Brazos County (By People)



# Top Five Outgoing Counties – Brazos County (By People)



### **CAMERON COUNTY**

### DMA: Brownsville | Harlingen | South Padre Island

No. 37 county for total inflow of residents from other Texas counties

No. 23 county for total outflow of residents moving to other Texas counties

No. 35 county for net inflow of Texas residents

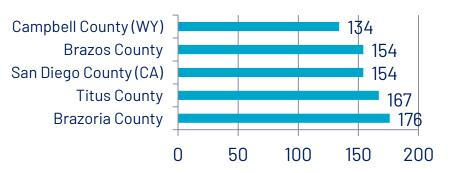
No. 33 county for total new residents from out of state

No. 20 county for total local residents leaving Texas

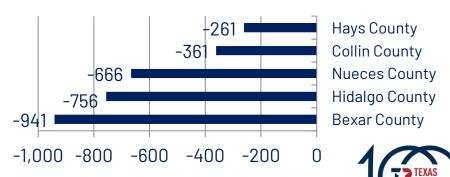
No. 39 county for net new residents from out of state

No. 16 county for new residents from outside the U.S.

# Top Five Incoming Counties – Cameron County (By People)



# Top Five Outgoing Counties – Cameron County (By People)



### **COLLIN COUNTY**

#### **DMA: Garland**

No. 7 county for total inflow of residents from other Texas counties

No. 6 county for total outflow of residents moving to other Texas counties

No. 29 county for net inflow of Texas residents

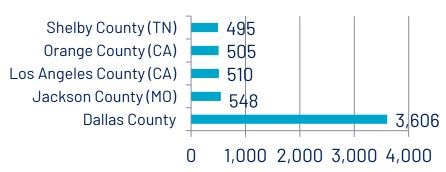
No. 6 county for total new residents from out of state

No. 7 county for total local residents leaving Texas

No. 6 county for net new residents from out of state

No. 8 county for new residents from outside the U.S.

# Top Five Incoming Counties – Collin County (By People)



### Top Five Outgoing Counties – Collin County (By People)



### **COMAL COUNTY**

#### **DMA: San Antonio**

No. 21 county for total inflow of residents from other Texas counties

No. 30 county for total outflow of residents moving to other Texas counties

No. 10 county for net inflow of Texas residents

No. 34 county for total new residents from out of state

No. 36 county for total local residents leaving Texas

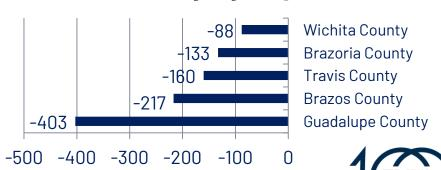
No. 26 county for net new residents from out of state

No. 30 county for new residents from outside the U.S.

# Top Five Incoming Counties – Comal County (By People)



### Top Five Outgoing Counties – Comal County (By People)



### **DALLAS COUNTY**

#### DMA: Dallas | Garland | Irving

No. 2 county for total inflow of residents from other Texas counties

No. 2 county for total outflow of residents moving to other Texas counties

No. 40 county for net inflow of Texas residents

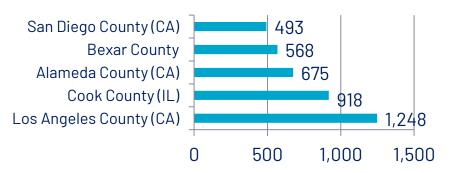
No. 2 county for total new residents from out of state

No. 2 county for total local residents leaving Texas

No. 3 county for net new residents from out of state

No. 2 county for new residents from outside the U.S.

# Top Five Incoming Counties - Dallas County (By People)



# Top Five Outgoing Counties – Dallas County (By People)



### **DENTON COUNTY**

#### **DMA: Fort Worth**

No. 4 county for total inflow of residents from other Texas counties

No. 7 county for total outflow of residents moving to other Texas counties

No. 1 county for net inflow of Texas residents

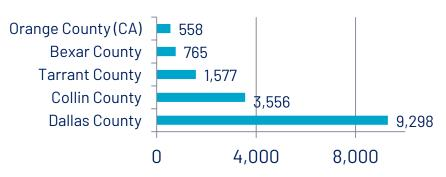
No. 7 county for total new residents from out of state

No. 9 county for total local residents leaving Texas

No. 5 county for net new residents from out of state

No. 9 county for new residents from outside the U.S.

# Top Five Incoming Counties – Denton County (By People)



# Top Five Outgoing Counties – Denton County (By People)



### **ECTOR COUNTY**

#### **DMA: Odessa**

No. 30 county for total inflow of residents from other Texas counties

No. 27 county for total outflow of residents moving to other Texas counties

No. 30 county for net inflow of Texas residents

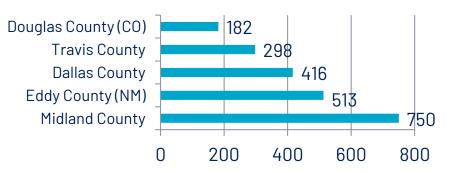
No. 30 county for total new residents from out of state

No. 32 county for total local residents leaving Texas

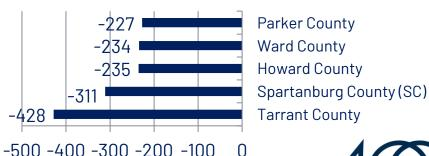
No. 28 county for net new residents from out of state

No. 17 county for new residents from outside the U.S.

# Top Five Incoming Counties – Ector County (By People)



# Top Five Outgoing Counties – Ector County (By People)





### **EL PASO COUNTY**

#### **DMA: El Paso**

No. 27 county for total inflow of residents from other Texas counties

No. 14 county for total outflow of residents moving to other Texas counties

No. 37 county for net inflow of Texas residents

No. 8 county for total new residents from out of state

No. 5 county for total local residents leaving Texas

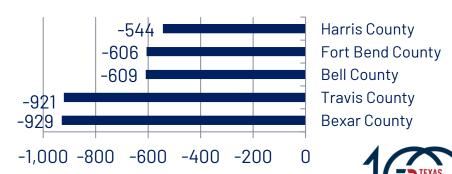
No. 40 county for net new residents from out of state

No. 6 county for new residents from outside the U.S.

# Top Five Incoming Counties – El Paso County (By People)



# Top Five Outgoing Counties – El Paso County (By People)



### **ELLIS COUNTY**

#### **DMA: Waxahachie**

No. 34 county for total inflow of residents from other Texas counties

No. 31 county for total outflow of residents moving to other Texas counties

No. 26 county for net inflow of Texas residents

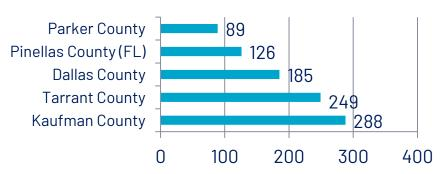
No. 38 county for total new residents from out of state

No. 37 county for total local residents leaving Texas

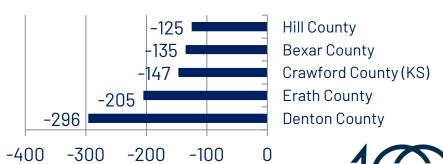
No. 33 county for net new residents from out of state

No. 34 county for new residents from outside the U.S.

# Top Five Incoming Counties – Ellis County (By People)



# Top Five Outgoing Counties – Ellis County (By People)



### **FORT BEND COUNTY**

#### **DMA: Fort Bend | Sugar Land**

No. 9 county for total inflow of residents from other Texas counties

No. 8 county for total outflow of residents moving to other Texas counties

No. 8 county for net inflow of Texas residents

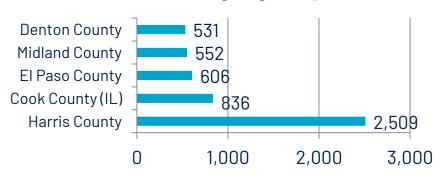
No. 11 county for total new residents from out of state

No. 10 county for total local residents leaving Texas

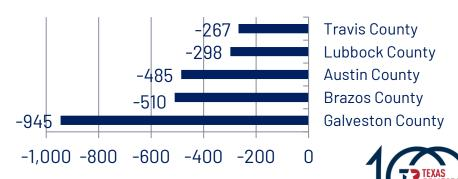
No. 10 county for net new residents from out of state

No. 7 county for new residents from outside the U.S.

# Top Five Incoming Counties – Fort Bend County (By People)



# Top Five Outgoing Counties – Fort Bend County (By People)



### **GALVESTON COUNTY**

#### **DMA: Galveston**

No. 14 county for total inflow of residents from other Texas counties

No. 16 county for total outflow of residents moving to other Texas counties

No. 7 county for net inflow of Texas residents

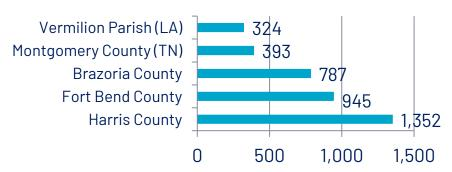
No. 18 county for total new residents from out of state

No. 19 county for total local residents leaving Texas

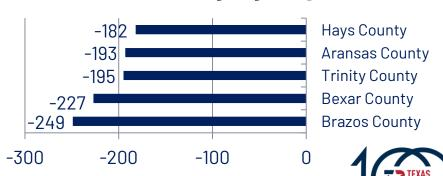
No. 15 county for net new residents from out of state

No. 18 county for new residents from outside the U.S.

# Top Five Incoming Counties – Galveston County (By People)



# Top Five Outgoing Counties – Galveston County (By People)



### **GRAYSON COUNTY**

#### **DMA: Sherman | Denison**

No. 35 county for total inflow of residents from other Texas counties

No. 39 county for total outflow of residents moving to other Texas counties

No. 12 county for net inflow of Texas residents

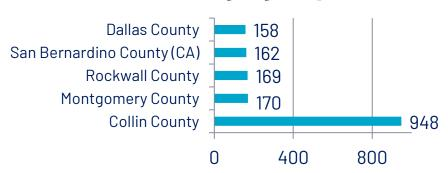
No. 31 county for total new residents from out of state

No. 34 county for total local residents leaving Texas

No. 24 county for net new residents from out of state

No. 35 county for new residents from outside the U.S.

# Top Five Incoming Counties – Galveston County (By People)



# Top Five Outgoing Counties – Galveston County (By People)



### **GREGG COUNTY**

#### **DMA: White Oak**

No. 32 county for total inflow of residents from other Texas counties

No. 36 county for total outflow of residents moving to other Texas counties

No. 13 county for net inflow of Texas residents

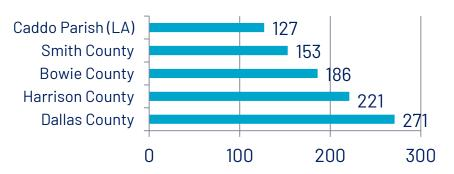
No. 36 county for total new residents from out of state

No. 35 county for total local residents leaving Texas

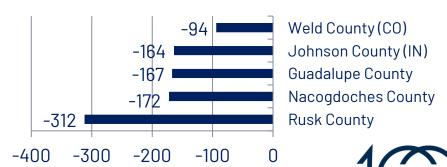
No. 31 county for net new residents from out of state

No. 33 county for new residents from outside the U.S.

#### Top Five Incoming Counties – Gregg County (By People)



#### Top Five Outgoing Counties – Gregg County (By People)



### **GUADALUPE COUNTY**

#### **DMA: Seguin**

No. 24 county for total inflow of residents from other Texas counties

No. 26 county for total outflow of residents moving to other Texas counties

No. 21 county for net inflow of Texas residents

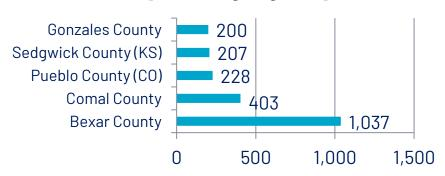
No. 24 county for total new residents from out of state

No. 30 county for total local residents leaving Texas

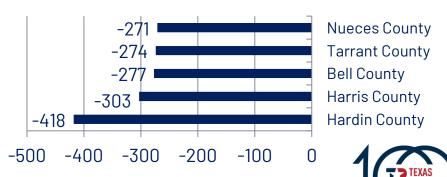
No. 17 county for net new residents from out of state

No. 32 county for new residents from outside the U.S.

# Top Five Incoming Counties – Guadalupe County (By People)



# Top Five Outgoing Counties – Guadalupe County (By People)



### HARRIS COUNTY

#### **DMA: Houston**

No. 1 county for total inflow of residents from other Texas counties

No. 1 county for total outflow of residents moving to other Texas counties

No. 39 county for net inflow of Texas residents

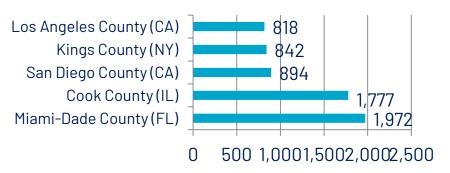
No. 1 county for total new residents from out of state

No. 1 county for total local residents leaving Texas

No. 1 county for net new residents from out of state

No. 1 county for new residents from outside the U.S.

# Top Five Incoming Counties – Harris County (By People)



# Top Five Outgoing Counties – Harris County (By People)



-5,0004,0003,0002,000-1,000



### **HAYS COUNTY**

#### **DMA: San Marcos**

No. 12 county for total inflow of residents from other Texas counties

No. 19 county for total outflow of residents moving to other Texas counties

No. 4 county for net inflow of Texas residents

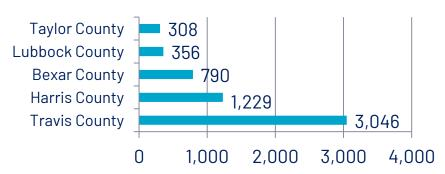
No. 26 county for total new residents from out of state

No. 27 county for total local residents leaving Texas

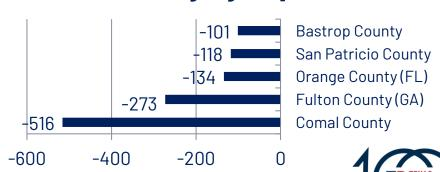
No. 21 county for net new residents from out of state

No. 22 county for new residents from outside the U.S.

# Top Five Incoming Counties – Hays County (By People)



### Top Five Outgoing Counties – Hays County (By People)



### **HIDALGO COUNTY**

#### **DMA: McAllen**

No. 20 county for total inflow of residents from other Texas counties

No. 11 county for total outflow of residents moving to other Texas counties

No. 36 county for net inflow of Texas residents

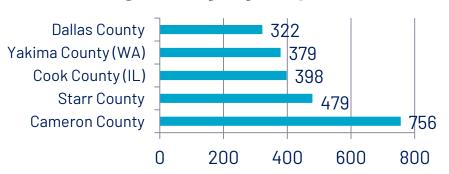
No. 15 county for total new residents from out of state

No. 14 county for total local residents leaving Texas

No. 34 county for net new residents from out of state

No. 10 county for new residents from outside the U.S.

# Top Five Incoming Counties – Hidalgo County (By People)



# Top Five Outgoing Counties – Hidalgo County (By People)





### **JEFFERSON COUNTY**

#### **DMA: Beaumont | Port Arthur**

No. 18 county for total inflow of residents from other Texas counties

No. 21 county for total outflow of residents moving to other Texas counties

No. 19 county for net inflow of Texas residents

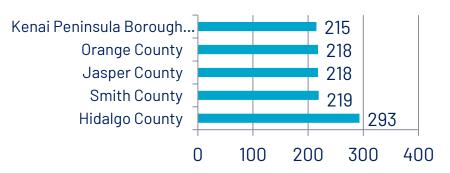
No. 23 county for total new residents from out of state

No. 28 county for total local residents leaving Texas

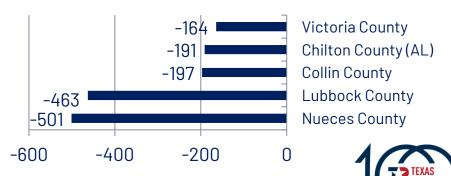
No. 19 county for net new residents from out of state

No. 27 county for new residents from outside the U.S.

# Top Five Incoming Counties – Jefferson County (By People)



# Top Five Outgoing Counties – Jefferson County (By People)



### **JOHNSON COUNTY**

#### **DMA: Cleburne**

No. 31 county for total inflow of residents from other Texas counties

No. 29 county for total outflow of residents moving to other Texas counties

No. 27 county for net inflow of Texas residents

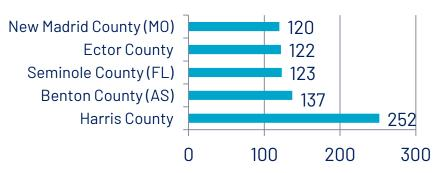
No. 37 county for total new residents from out of state

No. 29 county for total local residents leaving Texas

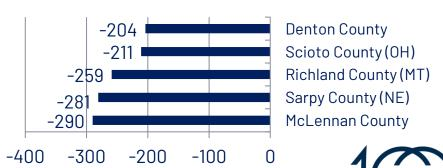
No. 38 county for net new residents from out of state

No. 40 county for new residents from outside the U.S.

# Top Five Incoming Counties – Johnson County (By People)



### Top Five Outgoing Counties – Johnson County (By People)



### **KAUFMAN COUNTY**

#### **DMA: Kaufman**

No. 25 county for total inflow of residents from other Texas counties

No. 34 county for total outflow of residents moving to other Texas counties

No. 11 county for net inflow of Texas residents

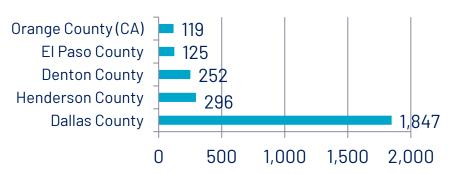
No. 39 county for total new residents from out of state

No. 39 county for total local residents leaving Texas

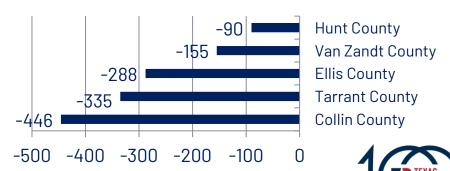
No. 27 county for net new residents from out of state

No. 37 county for new residents from outside the U.S.

# Top Five Incoming Counties – Kaufman County (By People)



# Top Five Outgoing Counties – Kaufman County (By People)



### **LUBBOCK COUNTY**

#### **DMA: Lubbock**

No. 13 county for total inflow of residents from other Texas counties

No. 12 county for total outflow of residents moving to other Texas counties

No. 5 county for net inflow of Texas residents

No. 16 county for total new residents from out of state

No. 15 county for total local residents leaving Texas

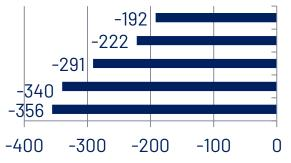
No. 30 county for net new residents from out of state

No. 19 county for new residents from outside the U.S.

# Top Five Incoming Counties – Lubbock County (By People)



# Top Five Outgoing Counties – Lubbock County (By People)



Fayette County (GA) Williamson County Hale County McLennan County Hays County



### MCLENNAN COUNTY

#### **DMA: Waco**

No. 19 county for total inflow of residents from other Texas counties

No. 20 county for total outflow of residents moving to other Texas counties

No. 22 county for net inflow of Texas residents

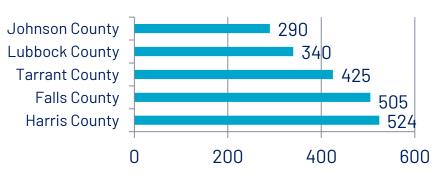
No. 20 county for total new residents from out of state

No. 26 county for total local residents leaving Texas

No. 16 county for net new residents from out of state

No. 25 county for new residents from outside the U.S.

# Top Five Incoming Counties – McLennan County (By People)



# Top Five Outgoing Counties – McLennan County (By People)



### MIDLAND COUNTY

#### **DMA: Midland | Odessa**

No. 26 county for total inflow of residents from other Texas counties

No. 22 county for total outflow of residents moving to other Texas counties

No. 32 county for net inflow of Texas residents

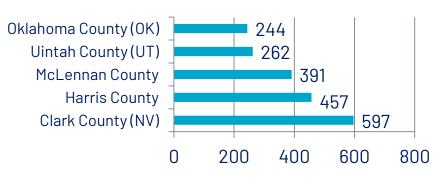
No. 22 county for total new residents from out of state

No. 24 county for total local residents leaving Texas

No. 20 county for net new residents from out of state

No. 21 county for new residents from outside the U.S.

# Top Five Incoming Counties – Midland County (By People)



## Top Five Outgoing Counties – Midland County (By People)



### **MONTGOMERY COUNTY**

#### **DMA: Conroe | Magnolia**

No. 10 county for total inflow of residents from other Texas counties

No. 10 county for total outflow of residents moving to other Texas counties

No. 6 county for net inflow of Texas residents

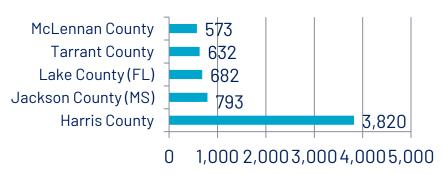
No. 12 county for total new residents from out of state

No. 12 county for total local residents leaving Texas

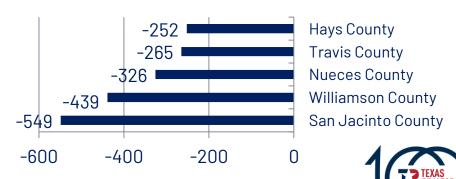
No. 9 county for net new residents from out of state

No. 12 county for new residents from outside the U.S.

# Top Five Incoming Counties – Montgomery County (By People)



## Top Five Outgoing Counties – Montgomery County (By People)



### **NUECES COUNTY**

#### **DMA: Corpus Christi**

No. 15 county for total inflow of residents from other Texas counties

No. 18 county for total outflow of residents moving to other Texas counties

No. 9 county for net inflow of Texas residents

No. 13 county for total new residents from out of state

No. 13 county for total local residents leaving Texas

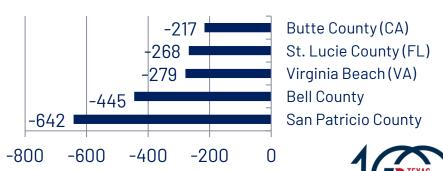
No. 29 county for net new residents from out of state

No. 20 county for new residents from outside the U.S.

## Top Five Incoming Counties – Nueces County (By People)



## Top Five Outgoing Counties – Nueces County (By People)



### **PARKER COUNTY**

#### **DMA: Weatherford**

No. 28 county for total inflow of residents from other Texas counties

No. 33 county for total outflow of residents moving to other Texas counties

No. 16 county for net inflow of Texas residents

No. 32 county for total new residents from out of state

No. 40 county for total local residents leaving Texas

No. 14 county for net new residents from out of state

No. 31 county for new residents from outside the U.S.

# Top Five Incoming Counties – Parker County (By People)



## Top Five Outgoing Counties – Parker County (By People)





### **POTTER COUNTY**

#### **DMA: Amarillo**

No. 33 county for total inflow of residents from other Texas counties

No. 24 county for total outflow of residents moving to other Texas counties

No. 33 county for net inflow of Texas residents

No. 35 county for total new residents from out of state

No. 25 county for total local residents leaving Texas

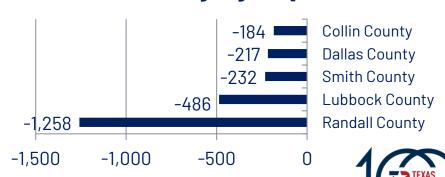
No. 36 county for net new residents from out of state

No. 28 county for new residents from outside the U.S.

## Top Five Incoming Counties - Potter County (By People)



## Top Five Outgoing Counties – Potter County (By People)



### RANDALL COUNTY

#### **DMA: Amarillo**

No. 23 county for total inflow of residents from other Texas counties

No. 28 county for total outflow of residents moving to other Texas counties

No. 18 county for net inflow of Texas residents

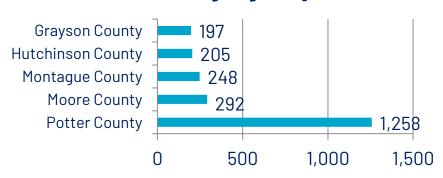
No. 29 county for total new residents from out of state

No. 33 county for total local residents leaving Texas

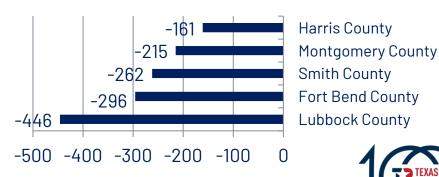
No. 25 county for net new residents from out of state

No. 38 county for new residents from outside the U.S.

# Top Five Incoming Counties – Randall County (By People)



# Top Five Outgoing Counties – Randall County (By People)



### **SMITH COUNTY**

#### **DMA: Tyler**

No. 22 county for total inflow of residents from other Texas counties

No. 25 county for total outflow of residents moving to other Texas counties

No. 20 county for net inflow of Texas residents

No. 25 county for total new residents from out of state

No. 31 county for total local residents leaving Texas

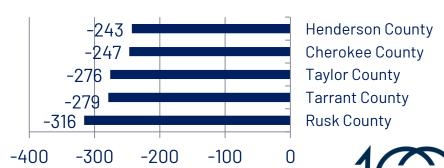
No. 18 county for net new residents from out of state

No. 29 county for new residents from outside the U.S.

# Top Five Incoming Counties – Smith County (By People)



## Top Five Outgoing Counties – Smith County (By People)



### **TARRANT COUNTY**

#### **DMA: Arlington | Fort Worth**

No. 3 county for total inflow of residents from other Texas counties

No. 3 county for total outflow of residents moving to other Texas counties

No. 14 county for net inflow of Texas residents

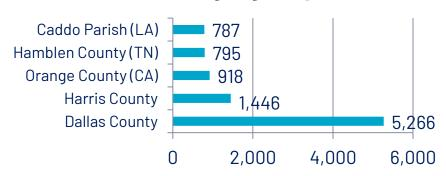
No. 3 county for total new residents from out of state

No. 4 county for total local residents leaving Texas

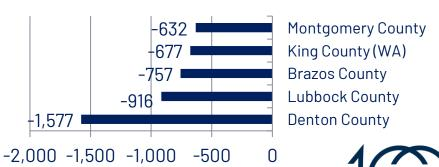
No. 2 county for net new residents from out of state

No. 3 county for new residents from outside the U.S.

# Top Five Incoming Counties – Tarrant County (By People)



# Top Five Outgoing Counties – Tarrant County (By People)



### **TAYLOR COUNTY**

#### **DMA: Abilene**

No. 29 county for total inflow of residents from other Texas counties

No. 32 county for total outflow of residents moving to other Texas counties

No. 23 county for net inflow of Texas residents

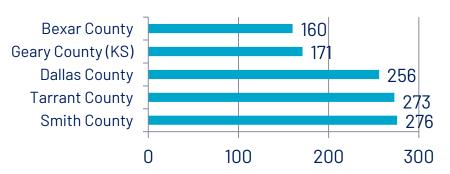
No. 27 county for total new residents from out of state

No. 22 county for total local residents leaving Texas

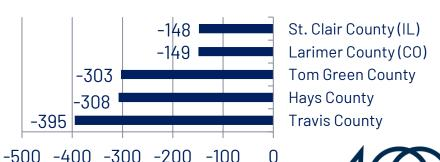
No. 23 county for net new residents from out of state

No. 24 county for new residents from outside the U.S.

# Top Five Incoming Counties – Taylor County (By People)



## Top Five Outgoing Counties – Taylor County (By People)



### **TOM GREEN COUNTY**

#### **DMA: San Angelo**

No. 38 county for total inflow of residents from other Texas counties

No. 37 county for total outflow of residents moving to other Texas counties

No. 24 county for net inflow of Texas residents

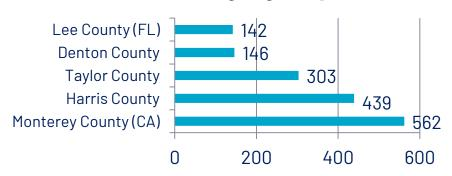
No. 19 county for total new residents from out of state

No. 23 county for total local residents leaving Texas

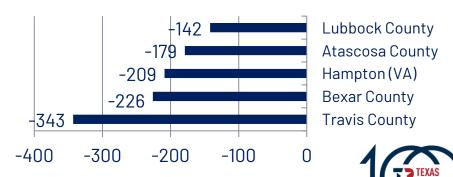
No. 13 county for net new residents from out of state

No. 36 county for new residents from outside the U.S.

# Top Five Incoming Counties – Tom Green County (By People)



# Top Five Outgoing Counties – Tom Green County (By People)



### **TRAVIS COUNTY**

#### **DMA: Austin**

No. 5 county for total inflow of residents from other Texas counties

No. 4 county for total outflow of residents moving to other Texas counties

No. 38 county for net inflow of Texas residents

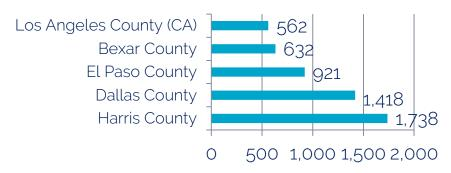
No. 5 county for total new residents from out of state

No. 6 county for total local residents leaving Texas

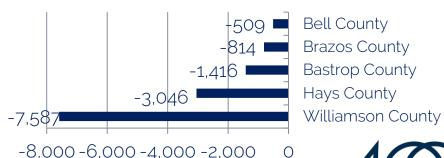
No. 8 county for net new residents from out of state

No. 5 county for new residents from outside the U.S.

# Top Five Incoming Counties – Travis County (By People)



# Top Five Outgoing Counties – Travis County (By People)





### WEBB COUNTY

#### **DMA: Laredo**

No. 39 county for total inflow of residents from other Texas counties

No. 35 county for total outflow of residents moving to other Texas counties

No. 34 county for net inflow of Texas residents

No. 40 county for total new residents from out of state

No. 38 county for total local residents leaving Texas

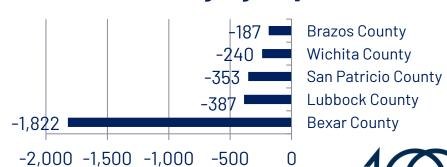
No. 32 county for net new residents from out of state

No. 14 county for new residents from outside the U.S.

# Top Five Incoming Counties – Webb County (By People)



## Top Five Outgoing Counties – Webb County (By People)



### **WICHITA COUNTY**

#### **DMA: Wichita**

No. 36 county for total inflow of residents from other Texas counties

No. 38 county for total outflow of residents moving to other Texas counties

No. 15 county for net inflow of Texas residents

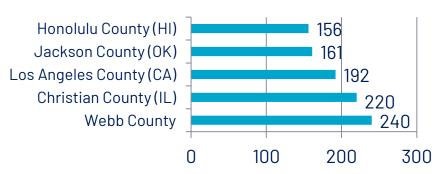
No. 14 county for total new residents from out of state

No. 16 county for total local residents leaving Texas

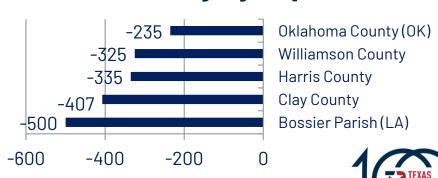
No. 22 county for net new residents from out of state

No. 26 county for new residents from outside the U.S.

## Top Five Incoming Counties – Wichita County (By People)



## Top Five Outgoing Counties – Wichita County (By People)



### **WILLIAMSON COUNTY**

#### **DMA: Round Rock**

No. 8 county for total inflow of residents from other Texas counties

No. 9 county for total outflow of residents moving to other Texas counties

No. 3 county for net inflow of Texas residents

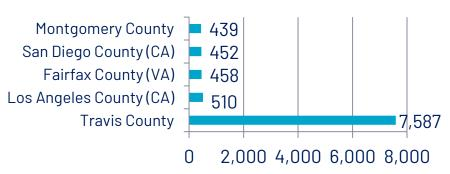
No. 10 county for total new residents from out of state

No. 11 county for total local residents leaving Texas

No. 4 county for net new residents from out of state

No. 13 county for new residents from outside the U.S.

# Top Five Incoming Counties – Williamson County (By People)



# Top Five Outgoing Counties – Williamson County (By People)

