

FEMA

Daily Operations Briefing

Monday, May 25, 2020

8:30 a.m. ET

National Current Operations & Monitoring



Significant Incidents or Threats:

- COVID-19
- Heavy rain and flash flooding possible Southern/Central Plains to Lower/Middle Mississippi Valley; south Florida
- Severe thunderstorms possible Southern Plains

Tropical Activity:

Eastern Pacific – Disturbance 1 – Medium (40%)

Declaration Activity: None

COVID-19 Update



<u>Situation:</u> FEMA and HHS continue leading the multiagency COVID-19 Response / Recovery efforts. 47,223 FEMA, DoD, HHS, VA, and CDC personnel deployed / activated; 3,037 (-13) FEMA employees deployed. Nationwide testing: 13,627,379 cumulative as of May 24.

Operational Task Forces:

Community Based Testing Sites:

- 209,167 samples collected at CBTS locations since Mar 20
- 317,424 tests processed by Private-Partnership Testing Sites since Apr 5

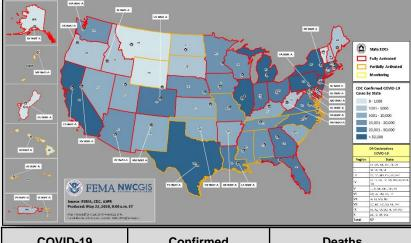
Lifelines Impacts:

Health & Medical

- Medical Care: NYC: Mortuary affairs mission ceased operations on May 24 Safety & Security
- TX: standing up 5 Task Forces to assist in preventing and mitigating outbreaks in meat and poultry packing plants that have not yet experienced any positive cases; coordinating virtual support from CDC/NIOSH and the University of Houston

Response

- Region VII RRCC is rostered; the NRCC and all remaining RRCCs remain activated
- 28 FEMA IMAT-A teams deployed (24 actual/ 4 virtual) to states/territories/tribal nations; LNOs deployed to 37 (21 actual / 16 virtual) states/territories/tribal nations
- 57 Major Disaster Declarations approved; All State / Territory EOCs activated



COVID-19	Confirmed	Deaths
United States	1,630,803	97,440
Worldwide	5,204,508	337,687

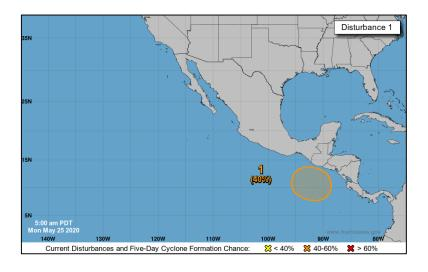
(FEMA SLB COVID-19, May 24)

Tropical Outlook – Eastern Pacific



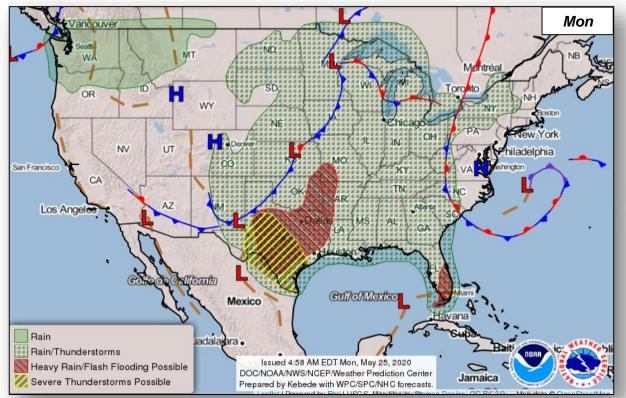
Disturbance 1 (as of 8:00 a.m. ET)

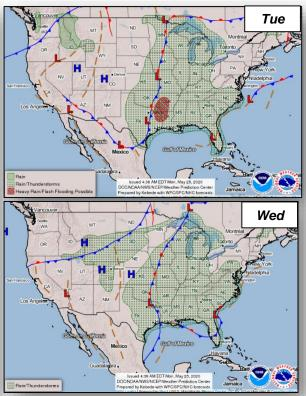
- Expected to form later this week a few hundred miles S of coasts of southern Mexico, Guatemala, and El Salvador
- Conditions appear favorable for some development while it moves little or drifts N through the end of the week
- Formation chance through 48 hours: Low (near 0%)
- Formation chance through 5 days: Medium (40%)



National Weather Forecast

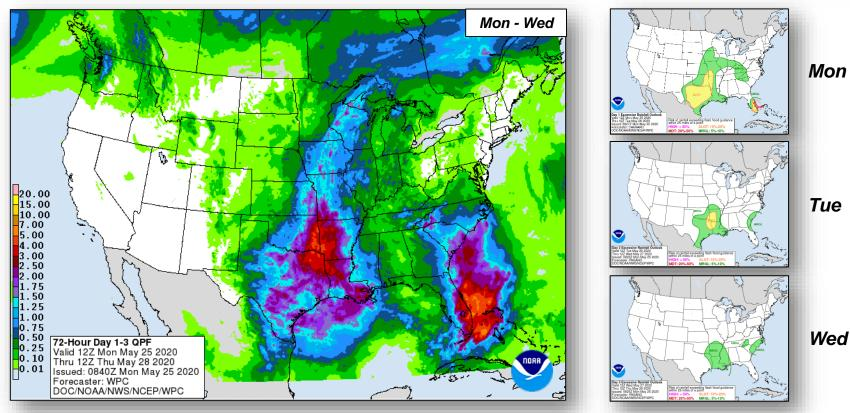






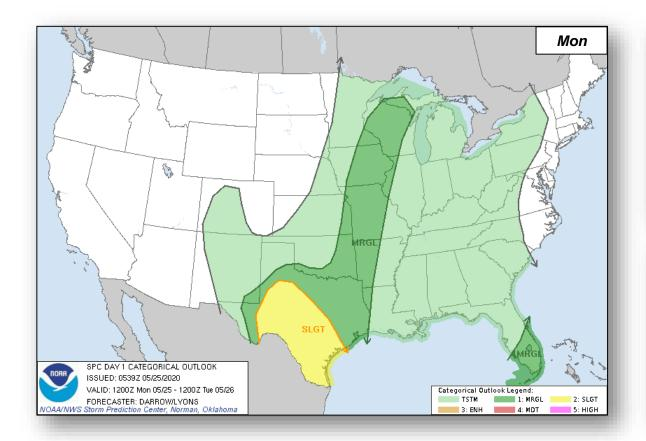
Precipitation & Excessive Rainfall

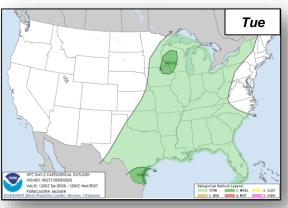


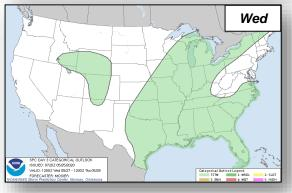


Severe Weather Outlook



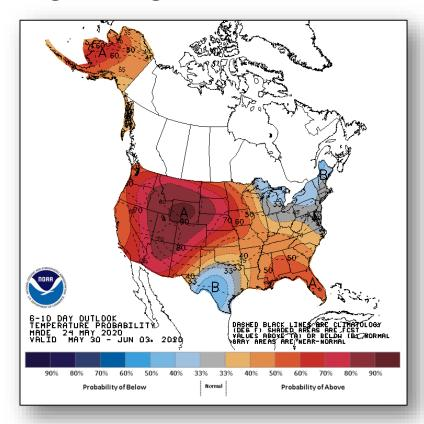




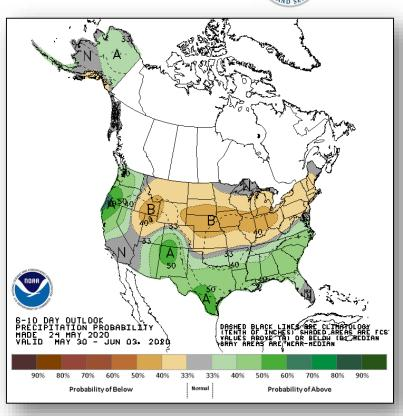


Long Range Outlooks – May 30-June 3





6-10 Day Temperature Probability




6-10 Day Precipitation Probability


Space Weather



	Space Weather Activity	Geomagnetic Storms	Solar Radiation	Radio Blackouts
Past 24 Hours	None	None	None	None
Next 24 Hours	None	None	None	None

For further information on NOAA Space Weather Scales refer to: http://www.swpc.noaa.gov/noaa-scales-explanation





Joint Preliminary Damage Assessments



State /	Front	IA/DA	Number o	Ctout Fuel			
Region	Location	Event	IA/PA	Requested	Complete	Start – End	
	Λ1	Severe Storms, Strong Winds, Tornadoes, and Hail	IA	0	0	N/A	
	AL	Apr 19	Requested Complete	5/15 – TBD			
IV	N40	Severe Storms, Flooding, Tornadoes, and Straight-line Winds	IA/PA Requested Complete Section Complete Section Complete Co	Storms, Flooding, Tornadoes, and Straight-line Winds IA 0	0	0	N/A
IV	MS	Apr 22-23		5/14 – TBD			
	TN	Severe Storms	IA	0	0	N/A	
	I IN		PA	22	2	5/14 – TBD	
\/	N.41	MI Dieden, Severe Wednier and Flooding	IA	1	0	5/26 – TBD	
V	V MI		PA	1	0	5/26 – TBD	
\/II	VII MO	MO Severe Storms May 3-4	IA	0	0	N/A	
VII			PA	19	0	5/14 – TBD	

COVID-19 Declaration Requests in Process – 1



State / Tribe / Territory – Incident Description	Туре	IA	PA	НМ	Requested
Poarch Band of Creek Indians – COVID-19 Pandemic	DR	Χ	Χ		May 15

Declaration Requests in Process – 3

State / Tribe / Territory – Incident Description	Туре	IA	PA	НМ	Requested
HI – Severe Storms and Flooding	DR		Х	Х	Apr 27
TX - Severe Storms, Straight-line Winds, and Tornadoes (Appeal)	DR		Х	Х	Apr 27
UT – Earthquake and Aftershocks	DR	Χ	Х	Χ	May 15

FEMA Common Operating Picture

0

41

9

5,833

5.240 / 39%

Unavailable

Deployed:

Available:

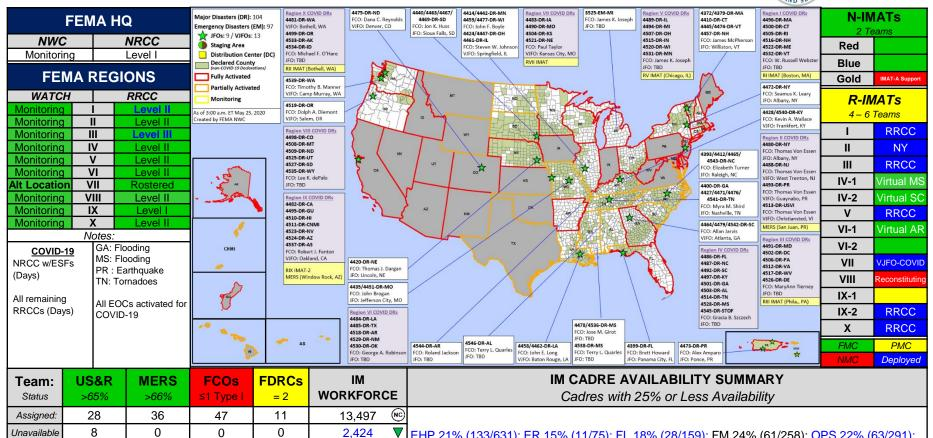
0

20

0(-1)

36 (+1)





EHP 21% (133/631); ER 15% (11/75); FL 18% (28/159); FM 24% (61/258); OPS 22% (63/291);

▼ PA 22% (685/3,088); PLAN 21% (86/415); SAF 16% (9/55)



FEMA's mission is helping people before, during, and after disasters.