

WEST BENGAL COVID-19 HEALTH BULLETIN - 11th JUNE 2020

| ٠. | |
|--------|--|
| | |
| S | |
| 2 | |
| STATUS | |
| 19 S | |
| 0 | |
| N N | |
| Ö | |

| S. No | Subject | Number |
|-------|---|--------------|
| 1 | Total COVID-19 Cases Confirmed till 10 th June | 9,328 |
| 2 | New COVID-19 Cases Confirmed on 11th June | 440 |
| 3 | Total COVID-19 Cases Confirmed till 11th June (1+2) | 9,768 |
| 4 | Total Discharged | 3,988 (+209) |
| 5 | Total Deaths as on 11th June* | 442 (+10) |
| 6 | Active COVID-19 Cases as on 11th June | 5,338 (+221) |
| 7 | Discharge Rate (4/3) | 40.82% |

Note: All figures updated till 9AM, 11th June

#Daily increase/decrease with respect to previous day is shown as (+/-)

*Complete analysis can be referred from **Section X**, (Page no. **5**)

| Ш |
|----------|
| |
| 덛 |
| APS |
| SNAPSHOT |
| NG |
| EST |
| \vdash |

| S. No | Subject | Number |
|-------|---|----------|
| 1 | Samples Tested till 10th June | 2,97,419 |
| 2 | Samples Tested on 11th June | 9,522 |
| 3 | Total Number of Samples Tested till 11th June (1+2) | 3,06,941 |
| 4 | Tests per Million population | 3,410 |
| 5 | % of Positive Cases out of Samples Tested | 3.18% |
| 6 | Total Testing Laboratories* | 44 |
| 7 | Testing Laboratories added this week | 2 |
| 8 | Testing Laboratories pending approval | 1 |

^{*}Detailed breakup of these laboratories is given in the following page

| ı | 1 | 1 | |
|---|---|---|--|
| U | Ц | Ц | |
| | | | |
| | | | |

INFRASTRUCTURE DETAILS

| S. No | Subject | Number |
|-------|--|--------|
| 1 | Total Number of Hospitals dedicated for treating COVID-19 | 69 |
| 2 | Total Number of Govt. Hospitals dedicated for treating COVID-19 | 16 |
| 3 | Total Number of Pvt. Hospitals requisitioned for treating COVID-19 | 53 |
| 4 | Total Number of earmarked COVID-19 Beds | 8,785 |
| 5 | % Occupancy in COVID Beds | 23.92% |
| 6 | Total ICU Beds in the COVID Hospitals | 920 |
| 7 | Total Number of Ventilators in the COVID Hospitals | 392 |

| г | \ / | |
|---|------------|--|
| ı | 1 | |
| П | · | |

QUARANTINE DETAILS

| Institutional Quarantine | | | | | | |
|---|---|----------|--|--|--|--|
| 1 Total Govt. Quarantine Centres | | | | | | |
| 2 | Total number of people in Govt. Quarantine Centres | 18,671 | | | | |
| 3 | Total number of people released from Govt. Quarantine Centres 75,612 | | | | | |
| Home Quarantine | | | | | | |
| 1 | Total Home Quarantined People | 2,71,014 | | | | |
| 2 | 2 Total number of people currently in Home Quarantine | | | | | |
| 3 | Total number of people released from Home Quarantine Centres 1,14,622 | | | | | |
| Quarantine for Migrant Returnees* | | | | | | |
| 1 | Total Quarantine Facilities | 11,385 | | | | |
| 2 Total number of returnees in Quarantine Centres 1,18,1 | | | | | | |
| 3 Total number of workers released from Quarantine Centres 1,14,829 | | | | | | |

^{*}State Govt has set-up special quarantine facilities for migrant workers returning via Shramik Trains



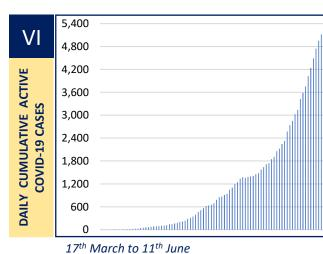
WEST BENGAL COVID-19 HEALTH BULLETIN - 11th JUNE 2020

| W |
|---|
| V |

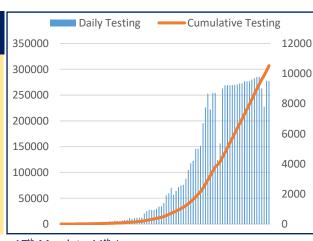
DISTRICT SNAPSHOT#

| 1 | 2 | 3 | 4 | 5 | 6 = 3-4-5 | 7 |
|-------|-------------------|-----------------------|-------------------------|--------------------|-----------------------|-----------------------|
| S. No | District | Total Cases | Total Discharged | Total Deaths | Total Active Cases | Last Reported Case |
| 1 | Alipurduar | 39 ⁺¹ | 7 | 0 | 32 ⁺¹ | 10-Jun |
| 2 | Coochbehar | 219 ⁺² | 69 ⁺² | 0 | 150 | 10-Jun |
| 3 | Darjeeling | 169 ⁺⁴¹ | 46 ⁺⁶ | 3 | 120 ⁺³⁵ | 10-Jun |
| 4 | Kalimpong | 35 ⁺¹² | 9 ⁺² | 1 | 25 ⁺¹⁰ | 10-Jun |
| 5 | Jalpaiguri | 135 ⁺³⁴ | 23 ⁺⁹ | 0 | 112 ⁺²⁵ | 10-Jun |
| 6 | Uttar Dinajpur | 214 ⁺⁵ | 197 | 0 | 17 ⁺⁵ | 10-Jun |
| 7 | Dakshin Dinajpur | 47 ⁺³ | 35 | 0 | 12 ⁺³ | 10-Jun |
| 8 | Malda | 243 ⁺⁸ | 144+23 | 0 | 99 ⁻¹⁵ | 10-Jun |
| 9 | Murshidabad | 155 ⁺⁶ | 103 | 3 | 49 ⁺⁶ | 10-Jun |
| 10 | Nadia | 162 ⁺¹³ | 75 ⁺¹ | 2 | 85 ⁺¹² | 10-Jun |
| 11 | Birbhum | 239 ⁺⁴ | 185 ⁺⁶ | 1 | 53 ⁻² | 10-Jun |
| 12 | Purulia | 83 | 63 ⁺²¹ | 0 | 20 ⁻²¹ | 8-Jun |
| 13 | Bankura | 171 ⁺¹⁸ | 43 | 0 | 128 ⁺¹⁸ | 10-Jun |
| 14 | Jhargram | 11 | 11 ⁺⁵ | 0 | 0 ⁻⁵ | 6-Jun |
| 15 | Paschim Medinipur | 215 ⁺⁶ | 62 | 1 | 152 ⁺⁶ | 10-Jun |
| 16 | Purba Medinipur | 178 ⁺⁷ | 81 ⁺¹ | 2 | 95 ⁺⁶ | 10-Jun |
| 17 | Purba Bardhaman | 127 | 105 ⁺² | 0 | 22 ⁻² | 9-Jun |
| 18 | Paschim Bardhaman | 99 ⁺⁹ | 44 | 2 | 53 ⁺⁹ | 10-Jun |
| 19 | Howrah | 1,568 ⁺⁴⁴ | 551 ⁺⁸ | 57 ⁺² | 960 ⁺³⁴ | 10-Jun |
| 20 | Hooghly | 666 ⁺¹⁷ | 201 | 12 | 453 ⁺¹⁷ | 10-Jun |
| 21 | North 24 Parganas | 1,325 ⁺⁶⁷ | 457 ⁺²⁶ | 65 ⁺² | 803 ⁺³⁹ | 10-Jun |
| 22 | South 24 Parganas | 357 ⁺²⁶ | 131 ⁺¹³ | 11 ⁺² | 215 ⁺¹¹ | 10-Jun |
| 23 | Kolkata | 3,245 ⁺¹¹⁷ | 1,303 ⁺⁸² | 279 ⁺⁴ | 1,663 ⁺³¹ | 10-Jun |
| 24 | Other State | 66 | 43 ⁺² | 3 | 20 ⁻² | 6-Jun |
| | TOTAL | 9,768 ⁺⁴⁴⁰ | 3,988 ⁺²⁰⁹ | 442 ⁺¹⁰ | 5,338 ⁺²²¹ | |

#District Wise data is subject to verification and may change #Daily increase/decrease with respect to previous day is in superscript as +/- (Eg: +4)







17th March to 11th June



WEST BENGAL COVID-19 HEALTH BULLETIN - 11th JUNE 2020

VIII

| c | | 225 | NOT /5500 | Regular Masks | | 6 1 | Sanitizer |
|---------|--|-----------|-----------|------------------|--------------------|---------------------------------------|-----------|
| S. No. | Unit Name | PPE | N95/FFP2 | Reusable Mask | Disposable Mask | Gloves | (In ltr.) |
| 1 | Alipurduar | 7,800 | 8,150 | 6,400 | 55,400 | 34,700 | 2,442.0 |
| 2 | Bankura | 12,250 | 10,200 | 17,600 | | - | 3,248.0 |
| 3 | Birbhum | 14,450 | 10,200 | 14,400 | 48,050 | 26,200 4,200 | |
| 4 | | 6,850 | | | 31,550 | · · · · · · · · · · · · · · · · · · · | 3,071.0 |
| 5 | Bishnupur HD Coochbehar | <u> </u> | 10,200 | 25,100 | 53,750 | 46,500 | 3,161.0 |
| | Dakshin Dinajpur | 15,100 | 8,250 | 15,700 | 18,100 | 4,700 | 1,304.0 |
| 6 7 | , | 6,900 | 5,050 | 14,500 | 36,100 | 32,700 | 2,571.0 |
| | Darjeeling | 11,250 | 10,350 | 18,900 | 22,200 | 6,700 | 3,398.0 |
| 8 | Diamond Harbour HD | 19,250 | 7,600 | 18,500 | 41,550 | 27,500 | 2,334.0 |
| 9 | Hooghly | 17,870 | 9,750 | 16,500 | 26,200 | 29,600 | 4,141.0 |
| 10 | Howrah | 36,450 | 24,500 | 26,280 | 54,050 | 65,200 | 3,131.0 |
| 11 | Jalpaiguri | 15,800 | 12,100 | 27,900 | 46,000 | 8,700 | 2,863.0 |
| 12 | Jhargram | 6,550 | 5,300 | 13,890 | 24,050 | 9,200 | 1,893.0 |
| 13 | Kalimpong | 7,650 | 8,300 | 12,000 | 26,050 | 6,200 | 2,670.5 |
| 14 | Malda | 12,600 | 9,200 | 17,000 | 37,100 | 51,700 | 4,501.0 |
| 15 | Murshidabad | 10,833 | 13,480 | 20,700 | 48,100 | 6,700 | 8,180.0 |
| 16 | Nadia | 25,570 | 9,740 | 24,800 | 53,050 | 50,200 | 3,131.0 |
| 17 | North 24 Parganas | 22,500 | 15,540 | 28,440 | 65,500 | 28,700 | 4,733.5 |
| 18 | Basirhat HD | 13,820 | 13,430 | 22,280 | 55,050 | 69,500 | 1,797.0 |
| 19 | Paschim Bardhaman | 13,150 | 8,900 | 10,580 | 18,000 | 38,400 | 1,257.0 |
| 20 | Paschim Medinipur | 8,150 | 12,800 | 18,590 | 39,050 | 41,200 | 2,735.0 |
| 21 | Purba Bardhaman | 18,150 | 12,100 | 19,800 | 45,050 | 49,200 | 3,393.0 |
| 22 | Purba Medinipur | 18,550 | 9,000 | 17,220 | 13,050 | 10,600 | 1,731.0 |
| 23 | Nandigram HD | 8,250 | 9,200 | 19,140 | 58,050 | 38,700 | 4,479.0 |
| 24 | Purulia | 17,950 | 10,000 | 26,200 | 50,550 | 40,700 | 4,371.0 |
| 25 | Rampurhat HD | 10,150 | 6,900 | 13,800 | 20,550 | 19,500 | 2,087.0 |
| 26 | South 24 Parganas | 12,750 | 8,800 | 16,900 | 29,050 | 17,200 | 1,641.0 |
| 27 | Uttar Dinajpur | 18,250 | 12,350 | 31,600 | 45,550 | 30,700 | 2,603.0 |
| 28 | Bankura S MC&H | 7,000 | 12,150 | 8,200 | 48,000 | 51,500 | 1,060.0 |
| 29 | Coochbehar MC&H | 6,300 | 4,400 | 8,600 | 23,000 | 25,000 | 1,592.0 |
| 30 | NB MC&H | 14,850 | 18,100 | 15,000 | 61,200 | 56,000 | 2,590.0 |
| 31 | Diamond Harbour MC&H | 8,300 | 7,000 | 8,600 | 44,000 | 55,500 | 1,298.0 |
| 32 | Malda MC&H | 8,300 | 13,800 | 8,100 | 64,000 | 71,500 | 1,718.0 |
| 33 | Murshidabad MC&H | 13,130 | 13,950 | 11,600 | 27,500 | 39,500 | 1,190.0 |
| 34 | Bardhaman MC&H | 10,400 | 11,600 | 16,500 | 50,000 | 46,500 | 1,698.0 |
| 35 | Medinipur MC&H | 14,700 | 14,300 | 21,600 | 73,500 | 49,500 | 2,998.0 |
| 36 | Purulia MC&H | 6,300 | 7,700 | 48,600 | 55,000 | 42,500 | 1,298.0 |
| 37 | Rampurhat MC&H | 9,900 | 7,900 | 13,600 | 25,500 | 12,500 | 4,298.0 |
| 38 | Raiganj MC&H | 6,100 | 5,400 | 8,100 | 18,000 | 11,500 | 890.0 |
| 39 | JNM MC&H | 8,000 | 8,500 | 14,000 | 33,000 | 9,500 | 1,072.0 |
| 40 | Sagar Dutta MC&H | 16,620 | 12,330 | 13,600 | 53,050 | 66,500 | 2,178.0 |
| 41 | ID & BG Hospital | 33,050 | 22,800 | 15,600 | 32,100 | 9,500 | 1,671.0 |
| 42 | RG Kar MCH | 22,350 | 21,500 | 14,800 | 99,050 | 96,700 | 2,507.0 |
| 43 | NRS MCH | 25,250 | 15,500 | 18,300 | 33,050 | 6,500 | 2,740.0 |
| 44 | IPGMER & SSKMH | 45,400 | 30,590 | 35,100 | 162,550 | 171,500 | 3,567.0 |
| 45 | Medical College, Kolkata | 43,450 | 32,000 | 15,800 | 74,050 | 119,500 | 2,512.0 |
| 46 | CNMCH | 24,350 | 16,800 | 18,150 | 72,500 | 7,500 | 2,272.0 |
| 47 | Other Govt Dept/Institutions | 165,226 | 130,540 | 110,558 | 312,426 | 335,052 | 21,748.3 |
| 48 | Stock in hand-In Transit | 429,443 | 19,990 | 188,231 | 1,589,982 | 494,358 | 55,025.9 |
| | TOTAL | 1,307,262 | 708,040 | 1,127,359 | 4,012,208 | 2,573,210 | 198,790.2 |
| *In add | ition to State supply, local procureme | | | · · · · · · | | - | |

^{*}In addition to State supply, local procurement is also done.



WEST BENGAL COVID-19 HEALTH BULLETIN - 11th JUNE 2020

IX

| S. No. | Name of Testing Lab | Samples Tested | Method of Testing | Functional WEF |
|--------|---------------------------------------|----------------|-------------------|-----------------|
| 1 | NICED | 30,928 | RT-PCR | Since Beginning |
| 2 | SSKM | 34,754 | RT-PCR | 17-Mar |
| 3 | Medinipur MCH | 28,651 | RT-PCR | 24-Mar |
| 4 | North Bengal MCH | 41,930 | RT-PCR | 29-Mar |
| 5 | School of Tropical Medicine | 17,787 | RT-PCR | 1-Apr |
| 6 | Apollo Hospital | 2,820 | RT-PCR | 6-Apr |
| 7 | Tata Medical Centre | 3,983 | RT-PCR | 6-Apr |
| 8 | Malda MCH | 24,684 | RT-PCR | 8-Apr |
| 9 | Dr. Lal Pathlab | 19,805 | RT-PCR | 17-Apr |
| 10 | Command Hospital | 1,909 | RT-PCR | 17-Apr |
| 11 | CNCI | 2,263 | RT-PCR | 22-Apr |
| 12 | RG Kar MCH | 20,337 | RT-PCR | 24-Apr |
| 13 | SURAKSHA | 12,504 | RT-PCR | 24-Apr |
| 14 | Murshidabad MCH | 12,790 | RT-PCR | 26-Apr |
| 15 | Peerless | 533 | RT-PCR | 30-Apr |
| 16 | Burdwan MCH | 8,902 | RT-PCR | 6-May |
| 17 | MCH Kolkata | 442 | RT-PCR | 8-May |
| 18 | NRS MCH | 5,385 | RT-PCR | 12-May |
| 19 | Sanaka Hospitals | 20,518 | RT-PCR | 12-May |
| 20 | Medica Hospital | 3,861 | RT-PCR | 15-May |
| 21 | Bankura MCH | 5,105 | RT-PCR | 22-May |
| 22 | Suri DH | 883 | RT-PCR | 22-May |
| 23 | COMJNM Kalyani | 44 | RT-PCR | 10-Jun |
| 24 | AMRI Salt Lake | 481 | CBNAAT | 1-May |
| 25 | CMRI | 285 | CBNAAT | 13-May |
| 26 | Raigunj MCH | 601 | TRUENAT | 17-May |
| 27 | AMRI Dhakuria | 710 | TRUENAT | 19-May |
| 28 | Asansol DH | 321 | TRUENAT | 19-May |
| 29 | Jhargram DH | 143 | TRUENAT | 19-May |
| 30 | Rampurhat MCH | 77 | TRUENAT | 19-May |
| 31 | CNMCH | 483 | TRUENAT | 20-May |
| 32 | Falakata SSH | 859 | TRUENAT | 20-May |
| 33 | DH GMCH | 14 | TRUENAT | 20-May |
| 34 | Balurghat DH | 372 | TRUENAT | 22-May |
| 35 | Serampore DH | 150 | TRUENAT | 25-May |
| 36 | Uluberia SSH | 121 | TRUENAT | 27-May |
| 37 | Jangipur SDH | 72 | TRUENAT | 27-May |
| 38 | Egra SDH | 45 | TRUENAT | 27-May |
| 39 | COMSDH | 110 | CBNAAT | 27-May |
| 40 | MR Bangur Hospital | 76 | TRUENAT | 28-May |
| 41 | Chanchal SDH | 25 | TRUENAT | 28-May |
| 42 | Biswa Bangla Krirangan COVID Hospital | 376 | TRUENAT | 31-May |
| 43 | Purulia Govt. MCH | 175 | TRUENAT | 3-Jun |
| 44 | Coochbehar GMCH | 21 | CBNAAT | 6-Jun |
| 45 | Metropolis Healthcare Ltd.* | 566 | RT-PCR | 30-May |
| 46 | Medinova (Vijaya Diagnostic)* | 40 | RT-PCR | 10-Jun |
| | TOTAL | 200.044 | | |

^{*}Metropolis Healthcare Ltd. and Medinova send samples to laboratories outside the state for testing

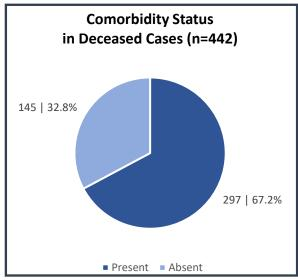
TOTAL

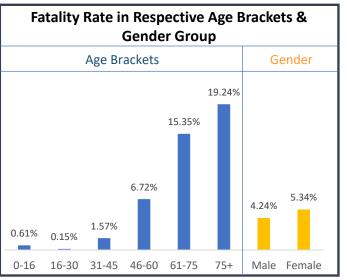
306,941

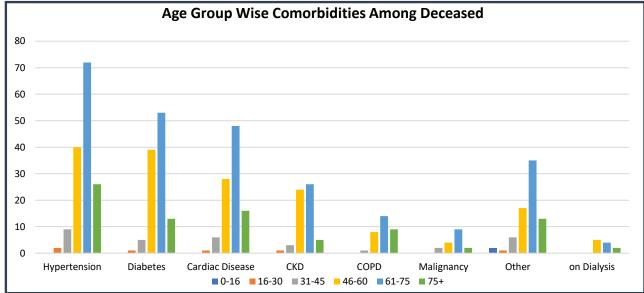


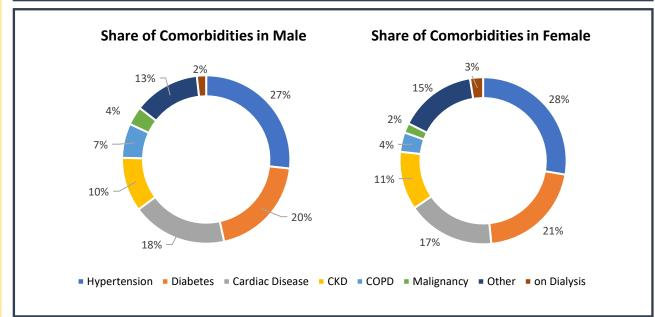
WEST BENGAL COVID-19 HEALTH BULLETIN - 11th JUNE 2020













WEST BENGAL COVID-19 HEALTH BULLETIN - 11th JUNE 2020

ΧI

EQUIPMENT SUPPLY

| S. No | Equipment | Ordered by State Govt. | Received Yesterday | Total Received by State Govt. | Order Pending |
|-------|----------------------------|---------------------------|-----------------------|-------------------------------|------------------|
| 1 | PPEs | 23.60 L | 16,000 | 12.36 L | 11.24 L |
| 2 | N95/FFP2 Masks | 37.50 L | 5,000 | 6.12 L | 31.38 L |
| 3 | Regular Masks | 49.50 L | 12,000 | 31.12 L | 18.38 L |
| 4 | Hand Sanitizers (In Ltrs.) | 2.01 L | 1,000 | 1.81 L | 20,000 |
| 5 | Gloves | 29.50 L | 30,000 | 22.60 L | 6.90 L |
| 6 | Thermal Guns | 20,000 | NIL | 20,000 | NIL |

XII

- Treatment is free for all patients in all Government Hospitals
- Govt has requisitioned private hospitals as COVID hospitals
- · Govt reimburses these hospitals at already notified rates
- Govt has instituted a Cabinet Committee for better management of the COVID-19 crisis, chaired by Dr. Amit Mitra, and co-chaired by Shri Partha Chatterjee
- Govt has notified Medical College and Hospital, Kolkata as a full-fledged tertiary level COVID Hospital
- Govt has also notified KPC Medical College & Hospital, Kolkata as the 69th dedicated COVID Hospital in the state for specialized COVID treatment

STATE GOVT.
NTERVENTIONS

In the background of the Covid-19 outbreak, the general public is advised to adhere to health advisories issued by the State Government. All the guidelines and orders relating to Covid-19 are posted on www.wbhealth.gov.in

For COVID related queries call

24/7 Helpline: 1800 313 444 222 (Toll free);

033 2341 2600

Control Room: 033 2357 3636 / 1083 / 1085

You can follow us on:

Facebook at: https://www.facebook.com/wbdhfw/

Twitter at: https://twitter.com/wbdhfw