

September 2020



INFINITY Q OFFERS ALTERNATIVE INVESTMENT STRATEGIES ORIGINALLY CREATED FOR THE FAMILY OFFICE OF DAVID BONDERMAN Infinity Q Capital Management was founded in 2014 to offer external investors access to the alternative investment strategies originally created for the \$2.3B family office of David Bonderman, founder of TPG Capital.

### Infinity Q Diversified Alpha Strategy:

- Starting in October 2014, Infinity Q started offering access to these alternative investment strategies to external investors
- Designed to provide solutions for three persistent investor dilemmas:
  - 1. Increased liquidity with reduced fees & expenses
  - 2. Positive returns uncorrelated to equity and fixed income markets
  - 3. Asymmetric return/risk profile
- Combines fundamental and quantitative disciplines in a global, multi-strategy approach that is dynamically adjusted to capture alpha while mitigating risks
- Has delivered strong returns (9.52%) with low correlation (-0.12) and low beta (-0.06) to the S&P 500 since inception

The Infinity Q Composite includes the Infinity Q Diversified Alpha Fund ("the Fund") and two investment vehicles managed by the same investment professionals who currently manage assets for Infinity Q. Infinity Q's portfolio manager previously managed assets for David Bonderman's family office under Wildcat Capital Management, LLC. The investment strategies of the Infinity Q Diversified Alpha Fund and the two investment vehicles managed through Wildcat which are included in the Infinity Q Composite are substantially similar. The performance presented is an asset-weighted blend of the Fund's performance, since inception on September 30, 2014, and the related performance since inception on August 1, 2012. The performance presented is net of management fees and expenses and reflects the reinvestment of dividends and other earnings.

Please see important disclosure information beginning on page 22. Past performance is not an indicator or guarantee of future results.



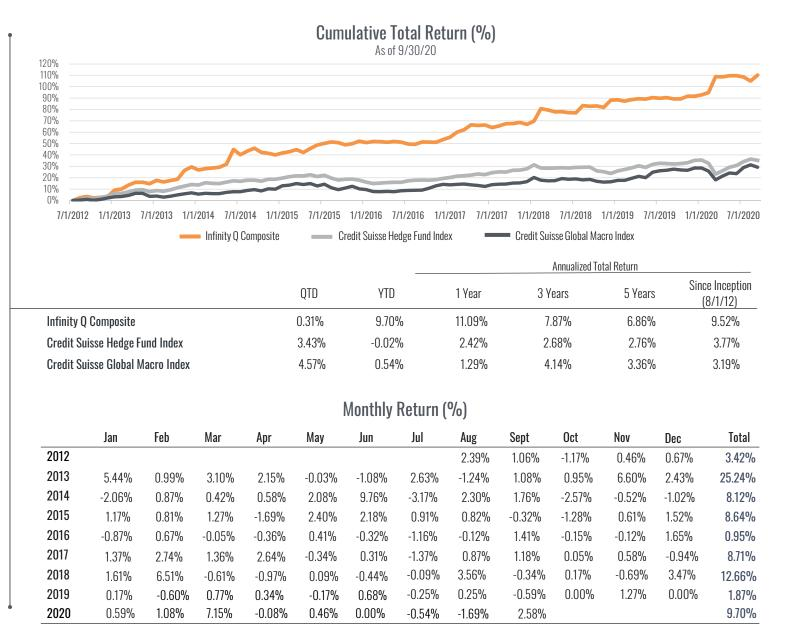


INFINITY Q IS THE NEXT CHAPTER IN A HISTORY OF INVESTMENT SUCCESS	<b>2011:</b> Len Potter founds Wildcat Capital Management, the family office for David Bonderman TPG Capital Founder		nent over \$1 ith over n invested in nry hedge	<b>2015:</b> Wildcat Ca Manageme over \$1.5 named 20 Office of t Institution Investor N	ent with B is 15 Family he Year by al	<b>2018:</b> Infinity Q w 2018 Lippe & 2018 HF Hedge Fund Performand Award*	r Award M US	<b>2020:</b> Infinity Q surpasses \$2bn in external AUM, wins 2020 Lipper Award	
	Velissari proprieta of highly uncorrel	<b>2012:</b> Len Potter and James Velissaris launch a proprietary portfolio of highly liquid, uncorrelated hedge fund strategies		<b>2014:</b> Infinity Q Capital Management is launched to offer the investment strategies managed by Wildcat to external investors		<b>2017:</b> Infinity Q launches a Volatility Alpha LP to offer investors uncorrelated alpha opportunities in volatility trading		2019: Infinity Q surpasses \$1bn in external AUM, wins 2019 Lipper Award & 2019 CTA Intelligence Best Options Strategy Award*	

## **History of Strong Performance**



INFINITY Q'S DIVERSIFIED ALPHA STRATEGY SEEKS TO DELIVER STRONG RETURNS WITH LOW EQUITY BETA



Please see important disclosure information beginning on page 22. Past performance is not an indicator or guarantee of future results.

## **Alpha Generation**



OUR DIVERSIFIEDSTRATEGY ISDESIGNED TODELIVERSIGNIFICANT ALPHATHAT ISUNCORRELATEDTO BROAD MARKETS

	Infinity Q Composite	Credit Suisse Hedge Fund Index	Credit Suisse Global Macro Index
Alpha (%)*	10.37	-0.12	-0.29
Return / Risk Ratio	1.39	0.80	0.65
Standard Deviation (%)	6.85	4.54	4.90
Max Drawdown (%)	-4.06	-9.13	-8.10
Up Capture %*	27.99	28.42	24.57
Down Capture %*	-21.32	29.73	25.95
Correlation*	-0.12	0.81	0.67
Beta*	-0.06	0.28	0.25
*Relative to S&P 500 TR USD Time Period: 8/1	/12 - 9/30/20		Source Data: Total Monthly Return

\*Relative to S&P 500 TR USD Time Period: 8/1/12 - 9/30/20

Source Data: Total, Monthly Return

		ſ	<sup>n</sup> orrolati	on Matrix	,						
	1	2	301161a(1	un maci i/ 4	5	6	7	8	9	10	11
1. Infinity Q Composite	1.00	2	U		Ū	Ū	,	0	0	10	
2. Credit Suisse Hedge Fund Index	-0.13	1.00									
3. Credit Suisse Global Macro Index	-0.14	0.86	1.00								
4. S&P 500 TR Index	-0.12	0.81	0.67	1.00							
5. Barclays U.S. Aggregate TR Index	-0.10	0.13	0.18	-0.03	1.00						
6. MSCI ACWI Ex USA NR USD	-0.14	0.84	0.68	0.96	0.02	1.00					
7. Bloomberg Commodity TR USD	-0.18	0.47	0.35	0.48	-0.09	0.55	1.00				
8. HFRI Equity Hedge (Total) Index	-0.14	0.88	0.69	0.92	0.00	0.95	0.59	1.00			
9. HFRI Event-Driven (Total) Index	-0.19	0.86	0.65	0.78	-0.04	0.83	0.59	0.92	1.00		
10. HFRI Relative Value (Total) Index	-0.24	0.87	0.69	0.73	0.09	0.79	0.60	0.87	0.96	1.00	
11. HFRI Macro (Total) Index	0.01	0.55	0.64	0.39	0.42	0.37	0.09	0.31	0.17	0.21	1.00
Time Period: 8/1/12 _ 9/30/20									Source Data	a: Total. Mor	thly Retur

Time Period: 8/1/12 - 9/30/20

Source Data: Total, Monthly Return

Please see important disclosure information beginning on page 22. Past performance is not an indicator or guarantee of future results.

# **Portfolio Manager Highlights**



Our Portfolio Management Team Has Extensive Experience in Alternative Investments

### Len Potter • Chairman, Infinity Q

CIO of Wildcat Capital Management Former Co-Head of Soros Private Equity 33 years experience

JD, Fordham University BA, Brandeis University

### James Velissaris - Chief Investment Officer, Infinity Q

Former Portfolio Manager at Wildcat Capital Management Led Quant Strategy Research at Arden Asset Management 14 years experience

MS, Columbia University BA, Harvard University

#### Scott Lindell • Chief Risk Officer, Infinity Q

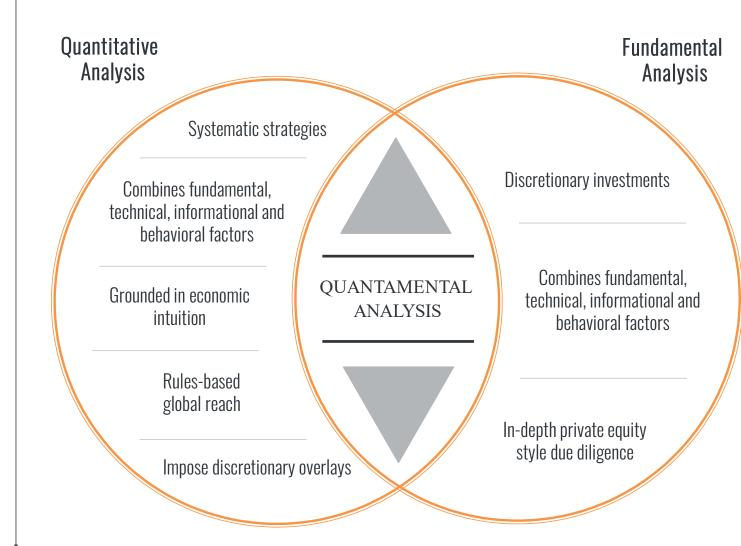
Former Head of Risk at Wildcat Capital Management Former Head of Risk Management at Arden Asset Management 17 years experience

MBA, Baruch College BS, University at Buffalo

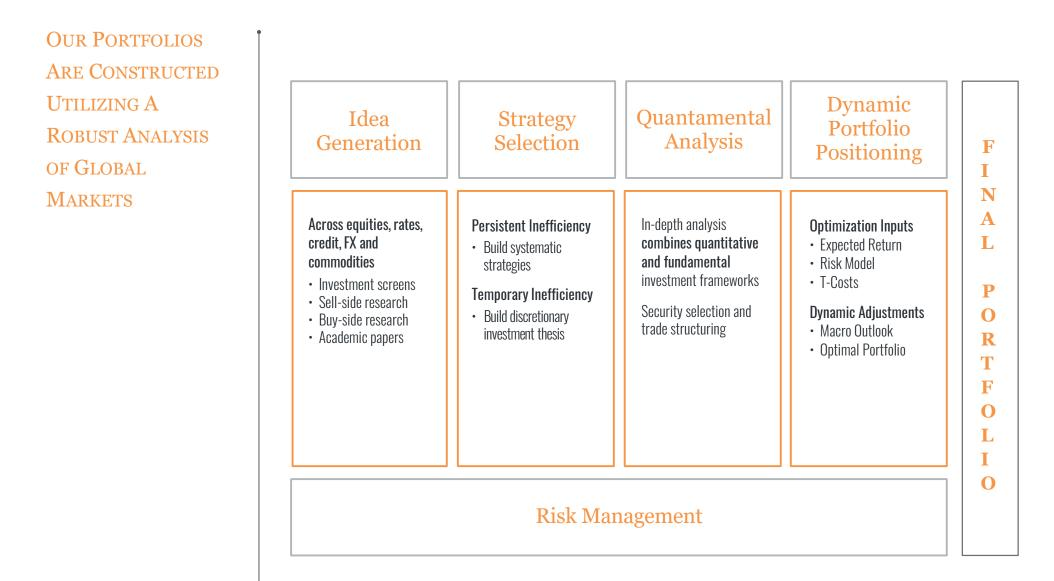
### **Investment Process**



PURPOSE: INFINITY Q'S "QUANTAMENTAL" APPROACH COMBINES THE DEPTH OF PRIVATE EQUITY WITH THE BREADTH OF QUANTITATIVE RESEARCH







### **Investment Strategies**



THE PORTFOLIO SEEKS OPPORTUNITIES ACROSS GLOBAL ASSET CLASSES WHERE WE ATTEMPT TO IDENTIFY MISPRICINGS AND ARBITRAGE OPPORTUNITIES



### Investment Strategies · Volatility



THE VOLATILITY STRATEGY SEEKS TO FORECAST REALIZED VOLATILITY ACROSS ASSET CLASSES TO IDENTIFY MISPRICINGS

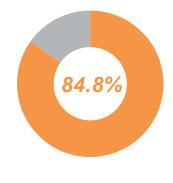
#### **Strategy Objective**

Provide non-directional relative value exposure to global volatility markets across equities, credit, FX and commodities

**Constraints** Limit risk by tightly constraining net long & short volatility positions

#### Examples:

Equity & FX Correlation, EM FX Convexity, Non-US vs. US Relative Value, Equity Dispersion, Implied vs. Realized dislocations, bank volatility risk transfer opportunities





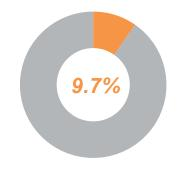
THE EQUITY L/S STRATEGY SEEKS TO UTILIZE VARIOUS FACTORS TO IDENTIFY LONG AND SHORT OPPORTUNITIES ACROSS GLOBAL STOCKS

#### **Strategy Objective**

Utilize fundamental, technical, behavioral and informational factors to identify long and short opportunities in global stocks and sectors/regions

**Constraints** Limit illiquidity and directional exposure

**Examples:** Healthcare Long/Short, Country Selection, Sector Selection





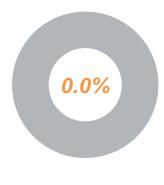
THE MANAGED FUTURES STRATEGY SEEKS TO EXPLOIT PRICE DIFFERENCES ACROSS CORRELATED SECURITIES

#### **Strategy Objective**

Take advantage of price differences in highly correlated or related securities with a focus on commodities and equities

**Constraints** Market neutral and impose leverage limits

**Examples:** Commodity Curve Timing, Curve Premium, Liquidity Arbitrage





THE GLOBAL MACRO STRATEGY SEEKS TO FORECAST PRICE MOVEMENTS BASED UPON A VARIETY OF MACROECONOMIC CONDITIONS AND EVENTS

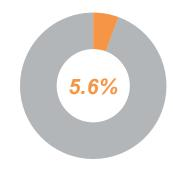
#### **Strategy Objective**

Identify macroeconomic and behavioral dislocations driving compelling themes across asset classes, regions, and sectors. Opportunistic trades with asymmetric return/risk expectations

**Constraints** Focus on liquid instruments and maintain low correlation to existing investments

#### **Examples**:

Tactical Portfolio Hedges, Discretionary Macro FX & other asymmetric trade opportunities





Appendix A: Team Bios





OUR TEAM DRIVES INNOVATION WITHIN AN INSTITUTIONAL INFRASTRUCTURE



\*Employee of Alaric Compliance





Len Potter Chairman	Len is the Chairman of Infinity Q Capital Management and also serves as the President and Chief Investment Officer of Wildcat Capital Management, LLC, which is David Bonderman's family office. From 2002 through 2009, Mr. Potter was Managing Director – Soros Private Equity at SFM where, from May 2005 through July 2009, Mr. Potter served as co-head of the Private Equity group and a member of the Private Equity Investment Committee. From September 1998 until joining SFM, Mr. Potter was a Managing Director of Alpine Consolidated LLC, a private merchant bank, and from April 1996 through September 1998, Mr. Potter founded and served as a Managing Director of Capstone Partners LLC, a private merchant bank. Prior to founding Capstone Partners, Mr. Potter was an attorney specializing in mergers, acquisitions and corporate finance at Morgan, Lewis & Bockius and Willkie Farr & Gallagher. Mr. Potter has a Bachelor of Arts degree from Brandeis University and a Juris Doctor degree from Fordham University School of Law.
James Velissaris Chief Investment Officer	James is the founder and Chief Investment Officer of Infinity Q Capital Management. He leads the Analytics, Research & Trading team at Infinity Q. His team has a core focus on identifying, researching and trading highly asymmetric investment opportunities across global asset classes. James was previously the portfolio manager for the Public Investments Portfolio of Wildcat Capital Management, which is David Bonderman's \$3 billion family office. At Wildcat Capital Management, James managed the uncorrelated investment strategies that built the foundation for the launch of Infinity Q Capital Management. Prior to Wildcat, James managed the quantitative investment strategies and conducted analysis on portfolio construction and asset allocation for Arden Asset Management. He began his career as an analyst at Goldman Sachs. He earned his AB in Economics from Harvard University and his MS in Operations Research with a concentration in Financial Engineering from Columbia University.
Scott Lindell Chief Risk Officer	Scott is the Chief Risk Officer, Chief Compliance Officer and Head of Portfolio Solutions at Infinity Q, responsible for monitoring portfolio risk exposures, enhancing the firm's risk analytics, providing portfolio solutions for clients, and ensuring compliance with the firm's policies, procedures, and regulatory guidelines. Previously, Scott served as the Head of Risk Management at Wildcat Capital Management, which is David Bonderman's family office. Prior to the family office, Scott was the Head of Risk Management at Arden Asset Management where he built out the infrastructure for the reporting and risk management of Arden's private funds and liquid alternatives initiatives, including the crafting and monitoring of investment guidelines. Scott also spent 5 years at JP Morgan Measurisk, a provider of risk-transparency and risk-measurement solutions for institutional investors and asset managers, where he was a Vice President with oversight for the firm's largest institutional clients. Scott began his career as a trader for Shonfeld Securities. He received his Bachelor of Science in Finance from the University at Buffalo in 2001 and an M.B.A. in Finance from Baruch College, Zicklin School of Business in 2005. He is a Chartered Alternative Investment Analyst (CAIA) and is a Certified Financial Risk Manager (FRM).





#### Shaun Rowatt, CFA Head of Business Development

Shaun is the Head of Business Development at Infinity Q, responsible for both the retail and institutional distribution efforts as well as investor relations for the firm's existing and prospective clients. Shaun spent the last 4 years at Bank of America Merrill Lynch, where he worked in the Cross-Asset Solutions and Equity Derivatives groups covering institutional clients including pensions, endowments, foundations & family offices in US & Canada. He was previously responsible for designing, marketing & distributing quantitative investment strategies at Societe Generale in New York, where he spent 3 years in the financial engineering team and 2 years in the institutional sales group. Shaun has a Bachelor of Art degree in Economics from Columbia University and is a CFA charterholder.

#### Scott Griffith Business Development

Scott is an Associate on the Business Development team responsible for executing sales strategy in the retail and institutional channel as well as stewarding client relationship management. Scott spent just under 3 years at J.P. Morgan Asset Management where he worked in the North America Institutional Sales group covering public and corporate pensions, endowments and foundations. Scott earned a B.B.A in Finance and Minor in Mathematics from the University of Michigan - Ross School of Business and graduated with High Distinction.

#### Hisham Abdulrrazek

Analytics, Research & Trading

Hisham is a Vice President on the Analytics, Research and Trading team at Infinity Q Capital Management. He previously worked on the Emerging Markets and Credit portfolio management team at PIMCO, where he analyzed relative value trades, volatility trades, and conducted macroeconomic research. Before joining PIMCO, he was a senior analyst on the portfolio management and research team at TD Asset Management. While at TD, he was responsible for structuring fixed income portfolios and also developed a systematic equity derivatives investment strategy that generated a Sharpe Ratio of 2.0 during his tenure. He began his career on the Algorithmic Trading desk at Barclays. Hisham has an M.S. from Carnegie Mellon University in Computational Finance and a B.S. in Systems Design Engineering from the University of Waterloo.





Samantha Lam Analytics, Research & Trading	Samantha is a Senior Associate on Analytics, Research and Trading team at Infinity Q Capital Management. She was previously a quantitative analyst at Dean Capital and a proprietary trading analyst at DBS Bank. She graduated from Princeton University Summa Cum Laude with a BA in economics and math and she completed her MS in Financial Engineering from Columbia University.
James Hwang Analytics, Research & Trading	James is an Associate on the Analytics, Research and Trading team at Infinity Q Capital Management. He was previously a quantitative analyst on the fixed income team at Travelers Insurance, specializing in performance attribution and risk analysis. He graduated from University of Notre Dame Cum Laude with a B.B.A in Finance and Applied Math and is a CFA charterholder.
<mark>Qichao He</mark> Risk Management	Qichao is an Associate on the risk management team at Infinity Q Capital Management focused on building and enhancing risk, compliance, and operations infrastructure across the firm. He was previously one of the founding members of the Liquidity Risk team at Morgan Stanley, where he spent the last 4 years on prime brokerage and secured funding stress test modeling. Qichao has an M.S. in Operations Research with a concentration in Financial Engineering from Columbia University and a B.S in Mathematics from University of Illinois at Urbana-Champaign.





Sean Robinson Senior Controller	Sean began his career at KPMG LLP as an auditor in the Financial Services sector before transitioning to AT&T as an assistant controller in the International Planning Division until 1997. He continued his career following graduate school as an investment banker at both Bank of America Securities LLC and Bank of Tokyo-Mitsubishi, Ltd. in the telecom and media & entertainment sectors. He left the investment banking sector to pursue opportunities in controllership and SEC reporting as both a Director of Finance and SOX 404 with Realogy Holdings Corp. (formerly Cendant). Afterwards, Sean worked at Citigroup Inc. from 2007 to 2016 holding various roles in venture capital, accounting policy, controllership in North America and global liquidity reporting. In late 2016 he started his own accounting consulting firm called Tebaja Consulting LLC. Sean earned his dual Bachelor's degrees in Accounting and Finance from Howard University in 1994 and his MBA in Corporate Accounting and Finance from the Simon School of Business at the University of Rochester in 1999. He is a Certified Public Accountant (CPA) and is a member of the Financial Executives International (FEI).
Sherri Conn Accounting	Sherri has served as Chief Financial Officer for Tarrant Management, the administrator for Wildcat Capital Management, since 2008. In this role, she is responsible for the development and execution of key financial and operational strategies, including direct oversight of finance, accounting, human resources, and risk management. Prior to joining Tarrant Management, Sherri spent 12 years with TPG Capital, LP where she held various management positions including financial control of U.S. corporate operations as well as fund administration and partnership accounting for several affiliated private equity funds across the Asia and Latin America platforms. She began her career at Ernst & Young in the audit group where she worked with a number of public and private clients. Sherri received a Bachelor's degree in Accounting from Texas A&M University, is a Certified Public Accountant and is a member of the American Institute of Certified Public Accountants.
Tracy Ray Accounting	Tracy is the Assistant Controller at Wildcat Capital Management. She previously worked at McGladrey, where she was an assurance manager. She was responsible for accounting, financial reporting, revenue recognition and internal controls. Tracy has a B.S. in Accounting from Central Washington University and is a member of the Dallas CPA Society.

## **Contact Information**



PLEASE CONTACT US WITH ANY QUESTIONS ABOUT OUR FIRM OR TO REQUEST FURTHER INFORMATION

> INFINITY Q CAPITAL MANAGEMENT, LLC INVESTOR RELATIONS 888 7th Avenue, Suite 3700 New York, NY 10106 P: (212) 468-5110 E: ir@infinity.com www.infinityq.com



**Disclosure Information** 

# **Disclosure Information**



These presentation materials (this "Presentation") provide certain information regarding a potential investment in a vehicle (the "Fund") or separately managed account (the "Account") managed (or to be managed) by Infinity Q. The information presented herein is believed accurate and is given only as of the date set forth on the cover and Infinity Q undertakes no obligation to update such information. This Presentation is provided for discussion purposes only, is only a summary of certain information, is not complete, does not contain certain material information about the Fund or Account, including important conflicts disclosures and risk factors, and is subject to change without notice.

This Presentation does not constitute an offer to sell or a solicitation of an offer to purchase shares of the Fund. Any such offer or solicitation shall only be made pursuant to—and subject to the terms and conditions contained in the Fund's disclosure documents — which qualifies in its entirety the information set forth herein. The Fund's disclosure documents should be read carefully prior to making an investment, as they contain additional information about the investment objectives, terms and conditions, tax information and risk disclosures pertaining to the Fund.

The Infinity Q Composite includes the Infinity Q Diversified Alpha Fund ("the Fund") and two investment vehicles managed by the same investment professionals who currently manage assets for Infinity Q. Infinity Q's portfolio manager previously managed assets for David Bonderman's family office under Wildcat Capital Management, LLC. The investment strategies of the Infinity Q Diversified Alpha Fund and the two investment vehicles managed through Wildcat which are included in the Infinity Q Composite are substantially similar. The performance presented is an asset-weighted blend of the Fund's performance, since inception on September 30, 2014, and the related performance since inception on August 1, 2012. The performance presented is net of management fees and expenses and reflects the reinvestment of dividends and other earnings.

References to indices, benchmarks or other measures of relative market performance over a specified period of time are provided for information only and do not imply that the Fund or Account will achieve similar results. The index composition may not reflect the manner in which a portfolio is constructed; unlike these indices and benchmarks, a Fund or Account's portfolio may contain options (including covered and uncovered puts and calls) and other derivative securities, futures and other commodity interests and currencies, and may include short sales of securities, margin trading, securities of smaller capitalization companies and types of securities that are different than those reflected in these indices and benchmarks, and may not be as diversified as these indi- ces and benchmarks. While Infinity Q seeks to design a portfolio which reflects appropriate risk and return features, portfolio characteristics may deviate from those of the benchmark. Indices are unmanaged and investors cannot invest directly in indices. The figures for the index reflect the reinvestment of dividends but do not reflect the deduction of any fees or expenses which would reduce returns.

An investment in the Fund or Account is not suitable for all investors. No assurance can be given that the investment objective for the Fund or the Account will be achieved or that investors will receive a return of their capital. Investment losses may occur from time to time. Nothing herein is intended to imply that a Fund's or Account's investment methodology may be considered "conservative," "safe," "risk free" or "risk averse." The Fund may employ leverage and other investment techniques that could increase the volatility of the Fund's performance and increase the Fund's risk of loss.

Certain information contained in this Presentation may represent or be based upon forward-looking statements. Due to various risks and uncertainties, actual events or results or the actual performance of a Fund or Account may differ materially from those reflected or contemplated in such forward-looking statements. The information contained herein represents management's current expectation of how a Fund or Account will continue to be operated in the near term; however, management's plans and policies in this respect may change in the future. In particular, (i) policies and approaches to portfolio monitoring, risk management, and asset allocation may change in the future without notice and (ii) economic, market and other conditions could cause the Fund or Account to deviate from stated investment objectives and guidelines.

The Thomson Reuters & REFINITV Lipper Fund Awards, granted annually, highlight funds and fund companies that have excelled in delivering consistently strong risk-adjusted performance relative to their peers. The Lipper Fund Awards are based on the Lipper Leader for Consistent Return rating, which is a risk-adjusted performance measure calculated over 36, 60 and 120 months. For more information, see <u>www.lipperfundawards.com</u>. Although Lipper makes reasonable efforts to ensure the accuracy and reliability of the data contained herein, the accuracy is not guaranteed by Lipper.

The HFM US Hedge Fund Performance Awards and the HFM CTA Intelligence US Awards are a recognition and reward for those hedge funds and hedge fund companies that have outperformed their peers over the past 12 months. To be considered for the Awards, a manager must submit an application to the organizer regarding their firm and programs for review. There are no fees charged by the organizer for a manager to participate in the selection process. From the manager applications submitted, up to 8 finalists are selected by the organizer for each category. Selection as a finalist is based on the criteria and process set forth below by the organizer and may not reflect the opinions of all investors and industry experts. Past consideration for such an award is not necessarily indicative of future qualifications.

The CTA US Performance Awards were open to US and Canadian based managers who met minimum criteria around Base of Operations, Strategy, Assets Under Management, and Track Record. Upon fulfilling the minimum requirements, fund managers will be judged by a panel of representatives from CTA Intelligence, leading institutional and private investors and industry experts. Each member of the judging panel will have an equal vote in choosing the winners in each category. Decisions should be unanimous, but a majority will suffice. Judging decisions will be based on performance, qualitative information and structural criteria. For more information, see <a href="https://hfm.global/ctaintelligence/news/the-winners-cta-intelligence-us-awards-2019/">https://hfm.global/ctaintelligence/news/the-winners-cta-intelligence-us-awards-2019/</a>

HFM US Hedge Fund Performance Awards were open to US and Canadian based managers who met minimum criteria around Base of Operations, Strategy, Assets Under Management, and Track Record. Upon fulfilling the minimum requirements, fund managers were judged by a panel of representatives from HFM, leading institutional and private investors and industry experts. Each member of the judging panel had an equal vote in choosing the winners in each category. The winners were chosen based on qualitative information, structural criteria and the funds that achieve the best returns, as long as they also achieve a Sharpe ratio within 25% of the best of the nominees. For more information, see <a href="https://hfm.global/events/hfm-us-hedge-fund-performance-awards-2018/">https://hfm.global/events/hfm-us-hedge-fund-performance-awards-2018/</a>.

PAST PERFORMANCE IS NOT AN INDICATOR OR GUARANTEE OF FUTURE RESULTS



PAST PERFORMANCE IS NOT AN INDICATOR OR GUARANTEE OF FUTURE RESULTS. THERE IS NO GUARANTEE THAT A FUND OR ACCOUNT WILL ACHIEVE COMPARABLE RESULTS TO THOSE SET FORTH IN THIS PRESENTATION OR THAT THEY WILL ACHIEVE THEIR INVESTMENT OBJECTIVES IN THE FUTURE.

The **Credit Suisse Hedge Fund Index** is an asset-weighted hedge fund index using the Credit Suisse Hedge Fund Database, which tracks approximately 9,000 funds and consists only of funds with a minimum of U.S. \$50 million under management, a 12-month track record, and audited financial statements. The Index is calculated and rebalanced on a monthly basis, reflecting performance net of all hedge fund component performance fees and expenses.

The Dow Jones Credit Suisse Global Macro Index is an asset-weighted hedge fund index derived from the TASS database of more than 5000 funds. The Global Macro managers carry long and short positions in any of the world's major capital or derivative markets.

The **Standard & Poor's 500 Total Return Index** is a total return index that reflects both changes in the prices of stocks in the S&P 500 Index as well as the reinvestment of the dividend income from its underlying stocks. The S&P 500 Index includes 500 stocks that are chosen on the basis of market size, liquidity, and industry grouping, among other factors, and is designed to act as a barometer for the overall U.S. stock market.

The MSCI ACWI Ex-US NR Index USD is a free float-adjusted market-capitalization weighted index designed to measure equity market performance in the global developed and emerging markets, excluding the US.

The **Barclays US Aggregate Bond Index TR USD** is a market-value weighted index generally representative of investment grade fixed-rate debt issues, including government, corporate, asset-backed and mort- gage-backed securities with maturities of at least one year.

The **Bloomberg Commodity Index TR USD** consists of exchange-traded futures on physical commodities and aims to provide broadly diversified representation of commodity markets as an asset class. The index represents 20 commodities which are weighted to account for economic significance and market liquidity.

The **HFRI Equity Hedge (Total) Inde**x is comprised of funds which utilize equity hedge strategies, as selected by Hedge Fund Research Inc. Equity Hedge strategies generally maintain positions both long and short in primarily equity and equity derivative securities.

The HFRI Event-Driven (Total) Index is comprised of funds which utilize event-driven strategies, as selected by Hedge Fund Research Inc. Event-Driven strategies generally maintain positions in companies currently or prospectively involved in corporate transactions of a wide variety including but not limited to mergers, restructurings, financial distress, tender offers, shareholder buybacks, debt exchanges, security issuance or other capital structure adjustments.

The **HFRI Macro (Total) Index** is comprised of funds which utilize macro strategies, as selected by Hedge Fund Research Inc. Macro strategies generally employ a broad range of strategies in which the investment process is predicated on movements in underlying economic variables and the impact these have on equity, fixed income, hard currency and commodity markets.

The **HFRI Relative Value (Total) Index** is comprised of funds which utilize relative value strategies, as selected by Hedge Fund Research Inc. Relative Value strategies generally maintain positions in which the investment thesis is predicated on realization of a valuation discrepancy in the relationship between multiple securities.

The HFRX Macro/CTA Index is comprised of managers that trade a broad range of strategies in which the investment process is predicated on movements in underlying economic variables and the impact these have on equity, fixed income, hard currency and commodity markets. Managers employ a variety of techniques, both discretionary and systematic analysis, combinations of top down and bottom up theses, quantita- tive and fundamental approaches and long and short term holding periods.

The **HFRX North America Index** is designed to reflect the performance of the North American region of the hedge fund universe. Regional Investment Focus is designed to reflect the primary focus of the Fund's strategic exposure, over various market cycles, independent of the investment manager's physical location or the domiciled registration location of the fund. Fund investing in North America typically have greater than 50% exposure in North America.