



Report No. 33: Week ending 1 Nov 2020

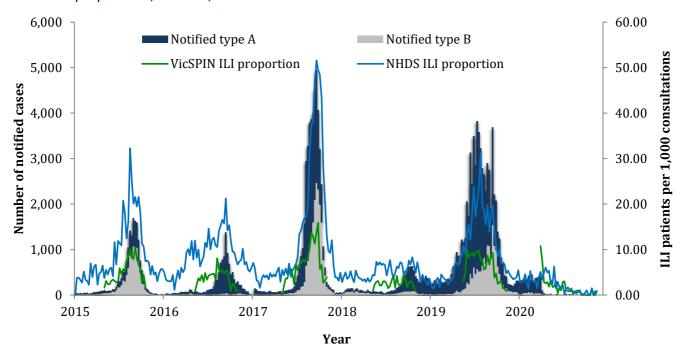
Overview: The 2020 influenza season so far

Influenza-like illness (ILI) for the 33rd reporting week is slightly higher than last week but continues to be well below the average activity threshold with 0.9 ILIs per 1000 patients seen

The number of notified cases of laboratory confirmed influenza is **93% lower** than the number notified by the same time in 2019. The majority of notified cases over the season have been **type A (88.5%)**, and type A cases are older than type B cases.

One swab was received from VicSPIN this week, the results of which are still pending.

Figure 1. Routinely notified influenza cases, VicSPIN and National Home Doctor Service (NHDS) ILI consultation proportions, Victoria, 2015 – 2020



National Home Doctor Service (Victoria)

- The ILI proportion for this week is 0.85 ILI cases per 1,000 patients seen (Figure 1).
- ILI activity is similar to last week and continues to be **well below** the average activity threshold range of 10-35 ILI cases per 1,000 patients seen.





Victorian Sentinel Practice Influenza Network

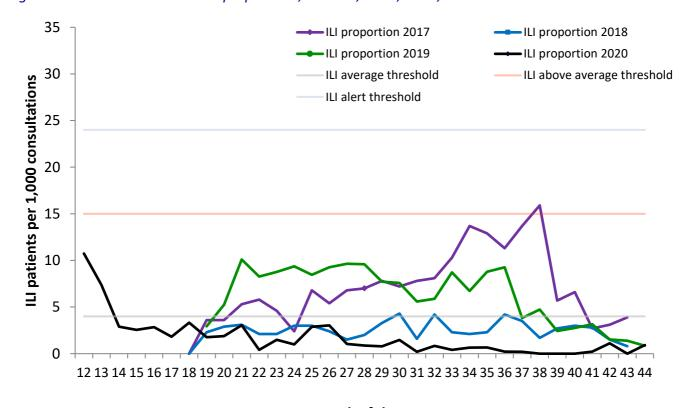
- The ILI proportion measured by VicSPIN is slightly higher than last week (with 4 ILIs compared to 0 the previous week) but continues to be well below the average activity threshold with 0.9 ILI cases per 1,000 patients seen. (Figures 1 & 2, and Table 1).
- One swab was received from VicSPIN this week with results still pending (Figure 3 and Table 1).

Table 1. Summary of reporting from general practice sentinel sites, week ending 1 November 2020

	Week	Year-to-date
Number (%) of general practitioners reporting	49 (96%)	
Total patients seen	4362	149,436
Total patients with ILI	4	236
Consultation rate for ILI (per 1,000 patients)	0.9	1.6
Number of specimens received	1*	126
Number (%) positive for influenza	0 (0%)	1 (0.8%)

^{*}Result still pending

Figure 2. VicSPIN ILI consultation proportions, Victoria, 2017, 2018, 2019 and 2020

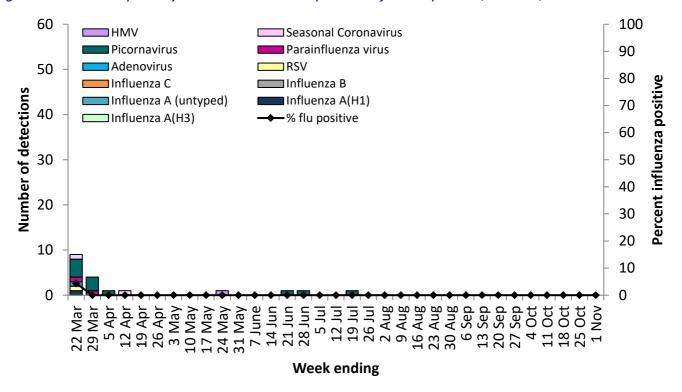


Week of the year





Figure 3. VicSPIN respiratory virus detections and percent influenza positive, Victoria, 2020



Observations from other influenza surveillance systems

Notified cases of laboratory confirmed influenza

- The number of notified cases of laboratory confirmed influenza is similar to last week with 3 cases.
- A total of 4,947 cases of laboratory confirmed influenza have been processed so far in 2020, a 93% decrease on the number notified by the same time in 2019 (Figure 1).
- Year to date, 88.5% of notified cases have been type A (14% of Type A cases are aged less than 10 years and 16% aged 65 years and over) and 11.5% have been type B (20% of Type B cases are aged less than 10 years and 7% aged 65 years and over).

World Health Organization Collaborating Centre for Reference and Research on Influenza

- The strains included in the 2020 influenza vaccine are: A/Brisbane/02/2018 (H1N1)pdm09-like virus; A/South Australia/34/2019 (H3N2)-like virus and B/Washington/02/2019-like (B/Victoria lineage) and B/Phuket/3073/2013-like (B/Yamagata lineage) virus. All seasonal influenza vaccines available for use in Australia in 2020 are quadrivalent vaccines (QIV).
- A total of 92 Victorian isolates have been strain-typed by the WHO to date: 31 as A/Brisbane/02/2018-Like; 45 as A/Brisbane/02/2018-Low Reactor; 5 as A/South Australia/34/2019-Like; 3 as A/South Australia/34/2019-Low Reactor; 7 as B/Washington/02/2019-Like and 1 as B/Phuket/3073/2013-Like.
- No isolates have shown resistance to zanamivir, however two isolates have shown resistance to oseltamivir, among the 323 Australian isolates tested so far in 2020.