

Pennsylvania's State System of
Higher Education
West Implementation
Plan Report
July 7, 2021

# **Table of Contents**

Exec	utive Summary	1
Back	ground	6
Act 5	0, Section 2002A, a.3 – Implementation Plan	10
1.	Description of the Proposal to Exercise Powers under Subsection a.1 of Act 50, Namely to Create, Expand, Consolidate, Transfer, or Affiliate an Institution	10
2.	Rationale, Goals, and Objectives of the Proposal to Exercise Powers under Subsection a.1	11
3.	Method for Evaluating Achievement of Goals and Objectives	13
4.	Relation of the Proposal to the Mission and Strategic Plan of the Institution and System as a Whole	14
5.	Impacts on Academic Programs, Non-Academic Units, and Accreditation	15
6.	Impacts on Students, Faculty, and Staff	23
7.	Impacts on the Community	27
8.	Impacts on Shared Governance	29
9.	Before and After Organizational Charts for All Impacted Institutions	30
10.	<ul> <li>Information included in the Chancellor's Report and Recommendation under Subsection a.2 of Act 5</li> <li>Namely the Financial Sustainability Analysis</li> </ul>	0, 32
11.	. Timeline for the Implementation Plan Post-April	34
12.	. Additional Considerations and Conclusion	39
Acror	nyms and Definitions	42
Act 5	0 Quarterly Report Alignment	44
Appe	ndices	46
Ар	pendix A: Implementation Planning Process	46
Ар	pendix B: 2021 Annual Accountability Report	49
Ар	pendix C: West Integration Financial Challenges	50
Ар	pendix D: Integrations Initiative Charters	60
Ар	pendix E: Working Group Charges	69
Ар	pendix F: Goals, Objectives, and Measurements	70
Ар	pendix G: Sources of Data, Documentation, and Leading Practices Reviewed	74
Ар	pendix H: Positioning Statement	75
Ар	pendix I.1: Academics WG Priority 1 Recommendations with Impacts	76
Ар	pendix I.2: Academics WG Program Array Report	78
Ар	pendix I.3: Online WG Priority 1 Recommendations with Impacts	105
Ар	pendix I.4: Online WG Virtual Campus (Global Online) Business Plan	108
Ар	pendix J: Act 50 Reporting on Property for Sale	134
Ар	pendix K.1: Enrollment Management WG Priority 1 Recommendations with Impacts	135
Ар	pendix K.2: Financial Aid WG Priority 1 Recommendations with Impacts	138

Appendix K.3.i: Regional Human Resources and Labor Relations WG Priority 1 Recommendations with	
Impacts	140
Appendix K.4: Donors/Alumni Relations/Foundations WG Priority 1 Recommendations with Impacts	147
Appendix K.5.i: Technology WG Priority 1 Recommendations with Impacts	149
Appendix K.5.ii: State System Technology WG Priority 1 Recommendations with Impacts	152
Appendix K.6: Communications and Marketing WG Priority 1 Recommendations with Impacts	153
Appendix K.7: Facilities and Infrastructure WG Priority 1 Recommendations with Impacts	155
Appendix K.8: Finance and Administration WG Priority 1 Recommendations with Impacts	159
Appendix K.9: Combined Human Resources and Labor Relations WG Priority 1 Recommendations with Impacts	161
Appendix L: Act 50 Reporting on Academic Programs	162
Appendix M: Combined Accreditation WG Priority 1 Recommendations with Impacts	163
Appendix N.1: Student Success and Retention WG Priority 1 Recommendations with Impacts	164
Appendix N.2: Student Affairs WG Priority 1 Recommendations with Impacts	167
Appendix N.3: Student Success and Retention WG and Student Affairs WG Priority 1 Recommendation Presentation	s 170
Appendix N.4: Athletics WG Priority 1 Recommendations with Impacts	183
Appendix O: Act 50 Reporting on Student Metrics and Analysis	185
Appendix P: Act 50 Reporting on Faculty	189
Appendix Q: Act 50 Reporting on Staff	190
Appendix R: Act 50 Reporting on Affiliated Entities' and Communities' Concerns	191
Appendix S: Institutional Governance and Leadership Priority 1 Recommendations with Impacts	192
Appendix T: Organizational Charts	194
Appendix U: October 2020 Board of Governors Report	196
Appendix V: Financial Sustainability Analysis	197
Appendix W: Critical Path Timeline	210
Appendix X: Implementation Costs	231
Appendix Y.1: Diligence on Possible System Trajectories	232
Appendix Y.2: System Cross-Subsidies and Their Impacts	239
Appendix Y.3: Integration Compared with Other Trajectories' Financial Projections	241
Appendix Z: June 30, 2021 BOG Presentation	242
Appendix A.A: Western Integration – Student Affairs Working Group Student Survey	243
Appendix A.B: Economic Impact Study	252
Appendix A.C: West Governance and Leadership Working Group Newly Integrated University COT Stru Recommendation	oture 253
Appendix A.D.1: Financial Updates	254
Appendix A.D.2: Administrative Savings Assumed From the Integrations and Assumptions Related to the Personnel Savings and Operating Savings.	e 259

Appendix A.D.3: Highlights of Major Changes Between April and June Projections	264
Appendix A.D.4: Highlights of the Third-Party Review of the Financial Projections and Assumptions	265
Appendix A.D.5: Short-term Deferred Maintenance	268
Appendix A.D.6: Summary of Implementation Outcomes	269

# **Executive Summary**

University integrations recommended here are a bold and innovative response to demographic, funding, and other challenges confronting higher education nationally and which are particularly acute in the Commonwealth of Pennsylvania. A major part of a more comprehensive System Redesign launched in 2016 by the Board of Governors (BOG or the Board) of Pennsylvania's State System of Higher Education (the State System or System), integrations provide a path for the State System's 14 universities to continue fulfilling their historic mission of providing affordable, high-quality public higher education for all Pennsylvanians well into the 21st century and serving as engines of economic development and social mobility.

The Board's consideration of these recommendations is permitted by Public School Code of 1949 – Omnibus Amendment Act of Jul. 1, 2020, P.L. 558, No. 50 (Act 50 of 2020 or Act 50). Signed into law in July 2020, Act 50 allows for the Board of Governors to develop policies and procedures by which it may create, expand, consolidate, transfer, or affiliate an institution, with some exceptions (reference BOG Policy 2020-03: Act 50 of 2020 Implementation Policy)<sup>1</sup>. The recommendation herein results in a consolidation that **does not close** any existing universities, but results in a State System comprised of ten accredited universities.

In ongoing consideration of the acute challenges confronted by the State System and in accordance with Act 50, the Board directed the Chancellor in July 2020 to conduct a review of the System's financial stability and develop a report and recommendation for potential university integrations. Upon consideration of that review in October 2020, the Board then, in accordance with Act 50, authorized the Chancellor to develop a proposed integration implementation plan. The implementation plan comprised within this document represents a comprehensive, collaborative, consistent, empathetic, and organized approach in accordance with Act 50 and with our institutional accreditor, Middle States Commission on Higher Education (MSCHE). Of all trajectories evaluated by the Board of Governors, this approach provides the best path to financially sustainable operations, and ensures we continue to provide an affordable, high-quality education at each of the System's universities.

The West integration proposes to integrate (which we believe corresponds to the statutory and MSCHE definitions of "consolidate;" for this report, we use the term "integrate") California University of Pennsylvania (Cal U), Clarion University of Pennsylvania (Clarion), and Edinboro University of Pennsylvania (Edinboro) (collectively, the West) into a single, integrated entity that retains the accreditation and degree-granting authority of one of the partner institutions.

The integrated university will have:

- A single president and leadership team with one reporting relationship to the Board of Governors through the Chancellor.
- A single faculty providing instruction in a single academic program array that leverages program, faculty, and facilities strengths at participating campuses and in which the majority of credentials, majors, minors, and areas of concentration is available to all students at each of the partner campuses through a combination of face-to-face and remote instruction. General education courses will be available on each campus through face-to-face instruction.
- An integrated enrollment management strategy and student-facing supports and services (including academic advising, financial aid, health and wellness counseling, library services, career counseling, etc.).
- A comprehensive range of fully online programs, integrating existing programs and including fully online undergraduate degree and degree-completion programs, providing quality affordable options that are not available in Pennsylvania (PA) (51,000 PA students annually enroll in an outof-state online education provider<sup>2</sup>).
- A robust student recruitment process with an expanding array of high schools, community colleges (only 15% of whose students attend a State System university after leaving community college),

<sup>&</sup>lt;sup>1</sup> https://www.legis.state.pa.us/cfdocs/legis/li/uconsCheck.cfm?yr=2020&sessInd=0&act=50

<sup>&</sup>lt;sup>2</sup> See Distance Education Enrollment Data at <a href="https://nc-sara.org/enrollment-reports">https://nc-sara.org/enrollment-reports</a>.

- and other education providers, including robust dual enrollment and transfer articulation agreements and associated student supports.
- Significantly expanded opportunities for adult students seeking to re-skill and up-skill through nondegree credentialing courses.
- Credentialing programs developed in close consultation with regional employers to ensure they
  have the skilled workforces they need as well as opportunities to re-skill and up-skill current
  employees.
- A process to select a new name, which will be determined in Summer 2021. Within the naming
  convention for the integrated university, we expect to incorporate the current location name for
  each partner institution and continue to leverage it in traditional ways, including with student
  recruitment, alumni and donor relations, branding, marketing, etc.

Students at each of the universities being considered for integration will:

- Have access to a comprehensive range of postsecondary degrees and credentials, including a wide range of majors, minors, and areas of concentration;
- Be able to participate in and benefit from the many advantages associated with a fully residential
  university experience, including through face-to-face engagement with faculty and student support
  staff, participation on athletic teams, in co-curricular activities, and in student clubs and
  organizations; and
- Experience improvements in educational outcomes (measured in terms of student retention and graduation rates).

Our shared and single-minded goal in integrating is to capture economies of scale and leverage our individual and collective strengths while increasing educational access and measures of success for all students, investing in new markets, and securing our mission of educational opportunity for our region far into the future – **doing more together than any one institution could do alone**. Based on the implementation plan, we expect the West integration to result in the creation of a student-focused, totally integrated university that becomes more sustainable, benefits the Commonwealth, and honors the identities of the three integrating universities, but is one university. With the Board's final approval, the integration will embark on implementing the recommendations herein.

Planning was conducted by more than 421 students, faculty, and staff through their participation in 17 working groups (WG) and 85 subgroups – each looking at a specific aspect of integration (e.g., leadership and governance, academic program array, student financial aid, technology integration). The process was governed by a leadership team, comprising the Chancellor and the presidents of Cal U, Clarion, and Edinboro, and a planning framework that focused working groups on:

- Establishing long-range goals for the functions under their consideration,
- Recommending how to achieve those goals in discrete phases, beginning with "Phase 1," "Priority
  One" work required for an integrated university to enroll its first cohort of students in August 2022,
  and
- Evaluating potential impacts of recommendations on various stakeholders, processes, technologies, finance, physical assets, and compliance and legal requirements.

The implementation planning process is described summarily in Appendix A.

As part of the Act 50 process, the implementation plan went through a public comment period that sought feedback through a variety of channels, including four public hearings, an online submission form and via email. To ensure transparency, comments have been made available on the PASSHE website (https://www.passhe.edu/publiccomment/Pages/default.aspx).

Feedback was grouped into three categories:

- Plan actionable Unique actionable comments that impact the plan; note that several comments had duplicative actions
- Non-plan actionable Comments that are already addressed in the plan and/or are specific enough to lead to an update in other documents such as FAQ, website information, or to be saved for consideration during implementation

Viewpoint comments – Comments about the overall plans, approach, or other

Details are available in new Appendix Z.

Plan actionable comments resulted in several adjustments to the Implementation Plan as follows:

- Section 5 Impacts on Academic Programs, Non-Academic Units and Accreditation
  - Academic curriculum is being adjusted to provide for phased curriculum development, review, and implementation with full implementation of integrated curriculum targeted by August 2024. This allows additional time for increased faculty engagement, program specific accreditation, and provides greater clarity to current students and prospective students about their paths to graduation. Associated milestones for key aspects of the plan will be adjusted in support of the phased-in curriculum development including, but not limited to, information technology and student recruitment and enrollment. Note that this change does not impact the Middle States submission process, appointment of integration leadership team, or start date of integrated entity.
  - Additional clarifications were added to address how the curriculum will be delivered, including through the use of online and other remote technologies, notably with regard to:
    - the relatively limited overall reliance on online modalities for residential students
    - the perception of Zoom and/or asynchronous online as the learning tool of choice given the recent experiences resulting from the rapid transition to remote learning due to the COVID-19 pandemic
    - investments that are planned in faculty and staff professional development and the technology environment as required to deliver the highest quality educational experiences, ensuring the broadest possible access and the best available student outcomes
- Section 6 Impacts on Students, Faculty and Staff
  - Within this section the results of two student surveys are provided, including a new survey conducted in June 2021 demonstrating that the integrated entity's reliance on online instruction is well within willingness and expectations of current and prospective students, and their parents. Details are available in Appendix A.A.
- Section 7 Impacts on the Community
  - O An updated economic impact analysis was conducted and added to the narrative and appendices. The analysis projects that the impact of the West integrations at \$758.6 million during fiscal year 2025-2026, representing an 8.1% increase over the combined three-university impact projected in fiscal 2022-2023, and an 11.7% increase over that calculated for 2019-2020. Details are available in Appendix A.B.
    - Analysis also shows contraction by 9.5% of economic impacts for the State System as whole between 2013-2014 and 2019-2020, owing largely to decreased student spending associated with the 14.7% decline in student enrollments during that period. (Change in the industry accepted multipliers also contribute to the decline)
    - Reduction in employee headcount over the period contributed to the decline, but only modestly.

- Section 8 Impacts on Shared Governance
  - Working group recommendations for the future councils of trustees were added to the narrative and <u>Appendix A.C</u>. Since legislative action would be required to implement some of the options that are shown, the plan recommends that should the Board move forward with the Western integration we would pursue the required legislative changes.
  - Additional clarifications related to the roles of affiliated entities were added.
- Section 9 Before and After Organizational Charts
  - Information was added as to when during the implementation detailed employee-level organizational charts would be available.
  - Language was added to address campus level leadership, notably with regard to the roles and responsibilities of the campus administrator (working title) a member of the president's leadership team located at a campus who combines an executive level function (e.g., VP Academic Affairs) with responsibility for relational, ceremonial, and other related functions at each of the partner campuses.
- Section 10 Financial Sustainability Analysis
  - Projections were updated based on the Board of Governor's tuition decision impacting FY 21/22, results of the additional federal COVID relief funds, incorporating further personnel savings efficiencies, and the inclusion of one-time debt relief for student housing programs. Additional information was provided as to when the West would achieve a positive operating margin, savings assumptions, and deferred maintenance.
  - A clearer articulation of the plan's overall goals and the key drivers that will result in their accomplishment.
  - Results of the updated financials and the third-party review of the projections are also included in the narrative and appendix.
  - o All updates are included in the narrative and Appendix A.D.
- Section 11 Timeline for Implementation Plan Post-April
  - Major milestones are identified focusing on those that will be completed in the first quarter of fiscal year 2021-2022
    - Detailed plan for phased-in curriculum development, review, and implementation developed.
    - Plan for the curriculum implementation impacts on supporting systems such as information technology, registration, financial aid, etc.
    - Middle States submission of Complex Substantive Change Request (full detail is available in Section 5 of this document).
    - Organization charts at the division level (academic organization charts were distributed to faculty for feedback and are currently under review)
    - Marketing and Branding strategy development.
- Section 12 Additional Considerations and Conclusion
  - Clarification that integration is not a substitute but a necessary complement to advocacy for greater state investment in the State System

The purpose of this plan is to guide the work to be conducted during the implementation. The implementation plan assumes the integrated university will begin operations in fiscal year 2022-2023 and will phase-in changes over a multiyear timeline with mission critical changes phased in first. If approved, status against plan will be provided to the Board of Governors and General Assembly on a quarterly basis. Detailed recommendations, evaluations of their impacts, and analysis are included within the appendices to this report. While this implementation planning report focuses on the Priority One recommendations for Phase 1 implementation, note that each of the working groups also identified Priority Two recommendations for implementation after the integrated university enrolls its first cohort of students in August 2022.

The implementation plan outlined in this report sets the stage for a transformed West integrated university that will be positioned to serve students, families, and the region for the future, enabling the continuation and expansion of high-quality, affordable educational opportunities that continue fulfilling the mission of the university and the System. This plan leverages the scale and resultant operational efficiencies achieved by combining the three universities, providing cost savings that allow us to reinvest in our students' success. It sets the stage for long-term viability focused on the students and regions these universities serve, while improving access to affordable, high-quality education that our students need to continue driving the regional and statewide economies. It is the beginning of the journey, and one, through the experience of building the work included here, that we have every confidence will be successful. With your support, we can, we must, and we will.

# **Background**

The integrated university is part of a broader System Redesign engaged by the Board in 2016 to ensure the State System's 14 universities continue their vital roles as engines of social mobility and economic development by delivering on their historic mission of offering a high-quality postsecondary education at the lowest possible cost to students.

That historic mission is amply documented in the State System's accountability report as submitted annually to the General Assembly as part of the appropriations process. The 2021 Annual Accountability Report, available in <a href="Appendix B">Appendix B</a>, shows the many contributions State System universities make to the Commonwealth of Pennsylvania as:

- Engines of workforce development (reference <u>Appendix B</u>, slides 10-12, Figures 2-4, and slides 16-18, Figures 8-12),
- Drivers of social and economic upward mobility (reference Appendix B, slide 19, Figure 13),
- Creators of jobs and drivers of regional economies (reference Appendix B, slide 9), and
- Net positive contributors to the Commonwealth's economy (reference <u>Appendix B</u>, slide 9, Figure 1).

But the State System is also confronted with challenges that exist across higher education nationally and are particularly acute in Pennsylvania. Over the past decade, the State System has lost 21% of its enrollments and, because it has not yet adjusted cost structures, and because the state is 48<sup>th</sup> in the nation in terms of public expenditure on higher education, it is severely challenged financially. Additionally, as enrollments contract, they struggle to offer the full range of programs required by their students and in their regions.

The challenges confronting the State System are also well-documented in the Annual Accountability Report in Appendix B (slides 21-30, 62-83), and in material presented to the State System Board of Governors at a workshop held on April 14, 2021 (Appendix C).

The Board of Governors' ability to consider integration as an option results from legislation passed by the Pennsylvania General Assembly on June 24, 2020, which the Governor subsequently signed into law (Act 50). Act 50 allows the State System Board of Governors to create, expand, consolidate, transfer, or affiliate an institution with some exceptions. Act 50 requires a robust and consultative process. A timeline for the work, in keeping with the requirements of Act 50, is outlined below:

- Conduct a review of the financial stability of State System universities, assuming the continuation of present operations and as impacted by potential integrations (July-October 2020)
- Develop implementation plan(s) for candidate integrations for Board approval (October 2020-April 2021)
- Submit proposed implementation plan(s) for public comment for a period not less than 60 days (May - June 2021)
- Submit implementation plan for final approval by the Board (July 2021)
- Integration effected (July 2022)

Based on this proposed timeline, activities associated with implementation would begin in July 2021. The implementation plan sets out a phased implementation schedule, with those deliverables required for core operations necessary to register and provide services for students for the Fall semester of 2022 being prioritized as Phase 1. The development and implementation of an integrated curriculum would begin in July 2021 upon Board approval of the plan and continue in phases for three years with full integration accomplished by Fall 2024. The approach (see section 5) enables significant faculty engagement, supports program-specific accreditation needs, and provides greater clarity to new and existing students about available degree paths and program options.

While this implementation planning report focuses on the Priority One recommendations for Phase 1 implementation, note that each of the working groups also identified Priority Two recommendations for post-implementation improvement.

### Implementation Plan Development Process

#### Implementation Plan Project Governance Structure

To effectively develop the implementation plan, an implementation planning governance structure was established. The implementation planning was governed by a University Leadership Team (ULT) composed of the Integration Lead President, Presidents of the integrating universities, Project Manager and Quality Manager, Chief Academic Officers (CAO), Vice Presidents (VP) of Finance and Administration (F&A) and designated functional Working Group Co-Leads of the integrating universities. The ULTs were responsible for leading decision-making processes, stakeholder engagement, and implementation planning activities; providing oversight and guidance for the working groups; and providing input to the single System Leadership Team (SLT). The SLT was composed of the Chancellor, Vice Chancellor and Chief Academic Officer, Executive Vice Chancellor, Deputy Chancellor, Strategic Advisor for Institutional Integration, and West and Northeast Integration Lead Presidents. The SLT was established to lead alignment between two regional work streams, stakeholder engagement, and implementation planning activities that required coordination; create and oversee development of implementation planning deliverables adopted by ULTs; and serve as the escalation point for ULT-identified risks, issues, and decisions.

For each of the functions within the scope of integration, parallel working groups were formed to conduct planning and make recommendations for each integration and, in a few cases, joint planning teams worked together on processes that involve external agencies (such as MSCHE, the US Department of Education [ED], the National Collegiate Athletic Association [NCAA], the Mid-American Conference, the Atlantic-10, the Collegiate Spring Football League, and the Pennsylvania State Athletic Conference [PSAC]). Each working group was guided by the System Integration Initiatives Charter, System Integration Working Groups Charter (Appendix D), and Individual Working Group Charges (Appendix E). Additionally, diversity, equity, and inclusion (DEI) experts engaged in reviewing working group deliverables to help inform recommendations to create environments that recognize differences, provide appropriate and equitable systems that foster positive outcomes for all students, and eliminate gaps that persist in relative performance of different student groups.

#### **Goals and Objectives**

To facilitate a data-driven, goal-based approach, the SLT in collaboration with the ULT identified aspirational goals for the integrated university. These goals were provided to the working groups for review and comment and were used to provide direction related to the future state recommendations. The goals and objectives have been and will continue to be communicated as part of updates to all stakeholders. Refer to Appendix F for detailed goals.

#### Recommendations, Impacts, and Timeline

The implementation plan was developed through a collaborative process that reviewed data, documentation, and leading practices to formulate recommendations related to academic and non-academic units. Data and documentation reviewed included program-level trend data for each institution such as student enrollments, faculty, facilities, and credentialing productivity; program and campus reputational data; regional workforce demand data (forecasted to 2026); NCAA reporting data; and higher education resources and compliance regulations. Refer to <a href="Appendix G">Appendix G</a> for a list of sources reviewed as part of the integration planning.

To focus the work efforts on mission-critical activities and gather appropriate data to inform the implementation plan, each working group utilized a standard template to define their Phase 1 or high-priority recommendations – that is, recommendations that would be implemented by August 2022 when planning anticipates that the integrated university would enroll its first cohort of students. This template included the potential impact of the recommendations on various stakeholders. Based on the working group recommendations and impacts, the implementation plan timeline was developed that depicts predecessors and dependencies. In addition to Phase 1 recommendations, working groups identified Phase 2 recommendations for continued improvement post-implementation. These recommendations, while not incorporated into the implementation plan or timeline, will be utilized post-integration as opportunities for continued transformation. As part of the implementation plan organization design work, change management and communications will be developed to align to the rollout of the final

organization. This will include, where appropriate, training and development as part of the implementation.

#### **Financial Sustainability Analysis**

Based on the working group recommendations, a financial analysis was conducted. The projected results reveal an integrated university that is able to improve its operating margin to positive, but is challenged in building back its reserves. Despite years of administrative cost reductions, there are two primary drivers for the projected results: the combination of debt service as compared to a percentage of revenue and the starting positions of Clarion and Edinboro entering the integration without reserves. While still financially fragile, the integration improves the sustainability in the West by allowing for additional efficiencies to be realized through operational structure changes and, more importantly, by providing students with an expanded program array and services that could not be achieved without integrating. (Appendix V provides original April submissions and Appendix A.D provides updated Financial Sustainability Analysis.)

#### Stakeholder Engagement

Stakeholders were a key part of the creation of the recommendations outlined in the implementation plan and were engaged across all levels – the individual campus level, the three integrating universities, and the six integrating universities. Engagement avenues included, but were not limited to: regular conference calls with the State System caucus of the General Assembly and joint legislative committee hearings; campus open forums with the Chancellor every semester at each of the 14 universities; State Wide Meet and Discuss (SWMD) (the faculty union labor relations meetings) and specially-convened meetings of all union leaders; regularly scheduled calls with leaders of the PA Councils of Trustees; and regular meetings with functional groups from the State System universities, including Presidents, Chief Financial Officers, Chief Academic Officers, Chief Student Affairs Officers, Strategic Enrollment Management Officers, and Chief Diversity Officers, where regular input was sought on System-level strategy, including university integrations. Additionally, the Chancellor briefed on a regular basis the Governor and his staff, the Pennsylvania Secretary of Education, and the Executive Committee of the Board of Governors.

Student participation in the integration planning process was critical and provided essential insights into students' needs and concerns, as well as pressure-testing of various options under consideration with respect to their impacts on the overall student experience. Student members were included on many working groups and will continue to be included on implementation teams as integration continues. A Student Advisory Board, composed of the student government president, student trustee, a student-athlete, and an underrepresented student leader from each of the three integrating universities, provided students with updates on the integration planning, shared key information and discussed the timeline of deliverables, and provided feedback to the West integration leadership on critical items. All three campuses' student government presidents and student association chairs also participated on select working groups, in addition to the System's regular interaction with the System-wide Board of Student Government Presidents.

Further, each working group for the West and Northeast integrations created a comprehensive consultation plan to support consideration of input and feedback from stakeholders. The consultation plans identified major stakeholders for each working group's functional area, how/when/what the working groups anticipated communicating with stakeholders, and who on the working group was the point of contact for each interface.

A System-level Advisory Group provided opportunity for the System-level leaders of stakeholder groups to share their insights and to periodically receive information regarding ongoing institutional integrations implementation planning work. Meetings have occurred ahead of presentations to the State System Board of Governors to inform the work ahead of consideration by the Board. The group includes leaders from the Board of Student Government Presidents, State System Faculty Council, Pennsylvania Association of Councils of Trustees, Commission of Presidents, all state-level unions, the State System Board of Governors, the Pennsylvania House and Senate, the Governor's Office, and the Pennsylvania Workforce Development Association.

Finally, comments received throughout the public comment period from all sources were reviewed on a weekly basis. Major themes and key recommendations have been included throughout this document.

The comments themselves are available via the <u>integrations public comment website</u> and a summary of their review and evaluation is contained with the June 30<sup>th</sup> BOG presentation in Appendix Z).

#### Diversity, Equity, and Inclusion

The integrated university aspires to be a collaborative community, committed to active attention to diversity, equity, and inclusion.

The following describes action taken during the development of the implementation plans.

- Included DEI expectations in all group charges
- Diversified working group and sub-group membership
- Included minority student leaders on the Student Advisory Board
- Obtained review of all recommendations by the West Chief Diversity Officers
- Shared findings of Chief Diversity Officers with Integration Leadership

There are many facets of the integration that require a DEI lens to be applied, recognizing that a holistic assessment of current programs and policies will be a critical component of lasting change. Active engagement with faculty, staff, and students throughout implementation will be critical to success. Additional actions include:

- Ensuring that perspectives around issues of DEI are included in planning and decision making in all units of the integrated university
- Understanding the barriers to DEI and using findings to guide plans for improving DEI
- Conducting an analysis of gaps in diversity of management ranks and addressing through new hires
- Exploring opportunities to identify, attract, and retain a diverse faculty and staff
- Developing policies and structures for continued dialogue and practice around issues of DEI
- Fostering a community of students, staff, faculty, and alumni that is knowledgeable about and exemplifies diversity, equity, and inclusion values
- Assessing current institutional barriers to inclusion
- Identifying, attracting, retaining, and graduating a diverse student body
- Studying the impact that policy changes, tuition and fee changes, and access to academic program array may have on marginalized communities
- Avoiding paths that negatively impact our first generation, underrepresented minority, women, and veteran students, employees, and other marginalized community members
- Developing policies and structures for continued dialogue and practice around issues of DEI
- Continuing the work of the President's DEI Task Force across all three West campuses

#### Implementation Plan Report Structure

The following aligns to each section required by Act 50, with supporting materials referenced within the appendices. This document and its appendices will be available as part of the public comment period required in accordance with Act 50.

# Act 50, Section 2002A, a.3 – Implementation Plan

# 1. Description of the Proposal to Exercise Powers under Subsection a.1 of Act 50, Namely to Create, Expand, Consolidate, Transfer, or Affiliate an Institution

The implementation plan as presented to the Board of Governors is for the consolidation of California University of Pennsylvania, Clarion University of Pennsylvania, and Edinboro University of Pennsylvania to form a single integrated, accredited institution. As part of the implementation plan, application for a Complex Substantive Change (CSC) must be made to the institutional accreditor MSCHE, and approval or notification processes followed for some program accreditors. In order to achieve the intended future state without submitting a new application for accreditation, MSCHE, in accordance with federal definitions, provides for a Complex Substantive Change process whereby the accreditation and degree-granting authority of one of the universities is retained, which will be labeled the "main" campus for administrative purposes, into which the other two are incorporated as other teaching locations. Accordingly, the integrated university will retain the accreditation and degree-granting authority of partner school Cal U, and Clarion and Edinboro will be incorporated within the scope of that accreditation and authority. Although this "main" campus is required by MSCHE and the US Department of Education, we wish to state clearly that each partner campus of the integrated university will operate as full and co-equal campuses in all other respects.

The MSCHE Complex Substantive Change process requires two submissions.

- First, a Complex Substantive Change Preliminary Review Form sets out the substantive change in a broad outline. Following a period of consultation with MSCHE staff and legal counsel, universities submit a Complex Substantive Change Request. The Request becomes the basis for peer review and, together with the peer reviewers' report, for MSCHE's action on the request. The Preliminary Review Form was originally scheduled for submission in early February 2021. Upon advice from MSCHE to submit only one set of the forms, either for the Northeast integration or the West integration, to give the second group of universities the advantage of MSCHE comments and advice on the first, it was determined that the West integration would submit the Preliminary Review Form first and the Northeast integration would submit only after MSCHE official response to the first CSC Preliminary Review.
- Forms were submitted by each of the universities in the West integration on February 22, 2021 and are available upon request. A request for additional information was received from MSCHE on May 13, 2021 and, per their instruction, a single response submitted on behalf of the three universities on May 26, 2021. MSCHE organized a call on June 1 to include integration leadership from PASSHE, policy staff from MSCHE, staff from PDE, and staff from the USDE to review key legal and organizational elements of the proposed integration, to clarify the roles of the accreditor and the state and federal agencies, and to provide clarification on the Complex Substantive Change process with MSCHE and the process with USDE relating to Title IV funding and OPEID numbers.
- Utilizing the information from these and informal consultations with MSCHE liaisons, the
  accreditation working group in the West is assembling the data, reports and planning
  documents necessary to compile and submit the second submission Complex Substantive
  Change Request in early September, 2021.

The integrated university will have a new name, which is yet to be determined. A process to select that new name is underway, with input from a wide range of stakeholder groups. Within the naming convention for the integrated university, we expect to incorporate the current location name for each partner location. The integrated university's name will be selected from options that have been market-tested for their appeal to our target audience(s). Recognizing that our existing campus names/brands have tremendous value, each campus's local identity and brand will be maintained, regardless of the final integrated university name.

# 2. Rationale, Goals, and Objectives of the Proposal to Exercise Powers under Subsection a.1

#### Rationale

A declining demographic and increasing competition from in-state and out-of-state institutions of higher education, compounded by stagnant state support and consequent increases in tuition, led to significant enrollment declines. Enrollment declines, in turn, resulted in unsustainable financial positions of several universities, including Cal U, Clarion, and Edinboro, and, by extension, of the System as a whole. Most concerning is the disproportionate negative impact on the enrollment of lower- and middle-income families, whom it is our particular mission as public universities to serve. (Refer to Appendix B, slide 27.) If the West integrating universities try to combat these downward pressures alone, and primarily by contracting to reduce costs of student services and programs, our mission to serve our students and their families is put at risk. Moreover, the educational opportunity of first generation, underrepresented minority, and low- and middle-income students and prospective students in our region would be put in jeopardy. Instead, the West integration proposes to combat the downward pressures and expand educational opportunity in our region, and our students' success, by integrating Cal U, Clarion, and Edinboro to form a single and larger institution. For more details on the priorities used to guide the integration planning, refer to the Integrations Initiative Charters in Appendix D.

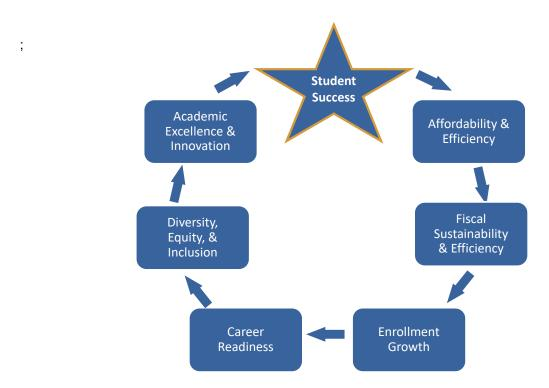
The challenges confronting the State System are also well documented in the Annual Accountability Report in Appendix B, and in material presented to the State System Board of Governors at its meeting in July 2020 in support of the Board's action to initiate the integration planning process as defined in Act 50.

The limited ability for the individual universities, without integrations, to provide the array of programs and student services while maintaining affordability is a driving force for this integration. As described in the Integrations Initiative Charters, we believe this approach will allow us to:

- Maintain or expand high-quality educational opportunities for students across Pennsylvania
- Improve and expand access, affordability, and success for all students
- Honor and engage local identity and key stakeholders (trustees, alumni, affiliates, donors, etc.)
- Meet regional economic and workforce needs
- Position institutions for growth, including in new markets
- Realize cost savings
- · Leverage talented faculty and staff

#### Goals and Objectives

Our shared and single-minded goal in integrating is to enable student success by capturing economies of scale and leveraging our individual strengths to increase educational access and measures of success for all students, invest in new markets, and secure our mission of educational opportunity for our region far into the future. This goal is reflected in detail in the Goals and Objectives (Appendix F) and the Integration Initiatives Charters (Appendix D). These documents were developed collaboratively, and embraced by the West integration as the touchstone of our work. The ultimate goals of the integration are as follows:



See Appendix F for detailed integration goals and objectives.

# 3. Method for Evaluating Achievement of Goals and Objectives

As part of overall System transparency and accountability, where applicable, status against goals and objectives will be included in overall metrics dashboards and will be provided as part of stakeholder and legislative updates. Additionally, <a href="Appendix F">Appendix F</a> includes the method for evaluating the achievement of goals and objectives. The Office of the Chancellor will incorporate these goals into the existing System-wide dashboard to enable consistent evaluation of integration goals and objectives.

# 4. Relation of the Proposal to the Mission and Strategic Plan of the Institution and System as a Whole

The current missions of the West integrating institutions and the System are:

- Cal U's mission: The mission of California University of Pennsylvania is to provide a high-quality, student-centered education that prepares an increasingly diverse community of lifelong learners to contribute responsibly and creatively to the regional, national, and global society, while serving as a resource to advance the region's cultural, social, and economic development.
- Clarion's mission: Clarion University of Pennsylvania provides transformative, lifelong learning opportunities through innovative, nationally recognized programs delivered in inclusive, student-centered environments.
- **Edinboro's mission:** The mission of Edinboro University of Pennsylvania is to develop students personally, intellectually, and professionally to become contributing citizens to the Commonwealth and beyond.
- **System mission:** The mission of the State System is to increase educational attainment in the Commonwealth; to prepare students at the undergraduate and graduate levels for professional and personal success in their lives; and to contribute to the economic, social, and cultural development of Pennsylvania's communities, the Commonwealth, and the nation.

At the heart of each of these missions is a student focus. The 14 State System universities strive to provide access to high-value, relevant educational experiences that prepare students in a timely manner for pathways to successful lives and careers. The West integration drafted a mission statement and strategic goals for the West integrated university with these priorities in mind.

The **draft** mission of the integrated university is to empower students to build meaningful lives through a broad array of accredited programs, career-focused learning, and an unwavering focus on student success. A comprehensive integrated institution provides accessible, affordable higher education on its three premier residential campuses in Western Pennsylvania and its global online virtual campus. Additionally, the recently drafted positioning statement (<u>Appendix H</u>) for the integrated university reinforces the commitment of the integrated university to:

- Provide students an affordable education in sync with their career and personal ambitions
- Support students in the pursuit of their educational and personal goals
- Contribute to the economic viability of the region and Commonwealth of Pennsylvania

The proposal aligns to the System's mission and its System Redesign efforts by strengthening the fiscal foundation, which allows for the continuation of access to affordable education for our students through the:

- Reinvention of higher education from a student-facing perspective
- Deepening of vibrant campus relationships with the community and region
- Growth of enrollments, service of new populations, and meeting of employer needs
- Support of financially sustainable operations to ensure our mission continues
- Harnessing of collective strengths of the integrating universities and leveraging of those strengths to best meet student needs
- Expansion of experiential learning opportunities, thereby strengthening career readiness

# 5. Impacts on Academic Programs, Non-Academic Units, and Accreditation

The West integration included 13 working groups (and four additional working groups that were combined with the Northeast integration project), which drafted Priority 1 recommendations and defined key activities that must be completed by July 2022 for the integrated university. Additionally, working groups identified the potential impacts of these recommendations within the following categories:

- People Student, faculty, staff, governance (e.g., trustees, organizations)
- **Process** Policy, procedures, contracts, partnerships
- Technology Systems and support
- Finance Required funding or cost savings as a result of the recommendation
- Physical Assets Re-purpose, upgrade, or disposal actions, as appropriate
- **Compliance and Legal** Federal, state, and local laws, regulations, and other requirements that would need to be changed to implement the recommendation
- Community Known community stakeholders impacted by the recommendation
- Benefits Anticipated benefits associated with the recommendation
- **Risk** Known risks associated with implementation of the recommendation

#### **Academic Programs**

**Academics:** The academics working group drafted an academic program array (the initial portfolio of majors, minors, and certificates) by determining key disciplinary areas for the integrated university through consideration of existing disciplinary strengths at the three universities, potential areas for growth, and degree pathways available to students. The integrated university's mission as a public, regional comprehensive university will be fulfilled through a focus on access to high-quality education aligned with workforce demand. Through its program array, the integrated university will provide students with opportunities for personal and professional advancement, beyond what would be available at any one of the three universities acting independently, in a financially sustainable manner. To reduce costs, not all programs will be duplicated at all locations.

The program array (Appendix I) aims to provide students with access to multiple areas of disciplinary study, building on the strengths of the individual campuses and remaining cognizant of the workforce needs in Western Pennsylvania and the Commonwealth. Beyond specifying program access and delivery at the residential campuses, the array also identifies program offerings for the virtual campus. Determinations regarding program inclusion or discontinuation, and delivery campus and modality, were based on program enrollments and faculty complement by discipline/program and by campus; facility characteristics by campus; workforce demand data for the Commonwealth and Western Pennsylvania; and program and campus reputational information, including specialized accreditations, as relevant.

Enrollments by disciplinary area at both the undergraduate and graduate levels support program offerings in several key areas based on the data presented. Business, education, health sciences, and sport and exercise sciences, among others, serve as major drivers for enrollment. These disciplines also represent opportunities for additional investment to generate further growth and to increase range of offerings. These program areas, and others, are expected to expand student access while supporting enrollment growth. Expectations of high workforce demand, high job growth, and high online student demand in the areas of health sciences, business, and education are supported by research. These disciplinary fields also represent areas of strong enrollment across the campuses of the integrated university. Growth in these disciplines will be further enhanced by a flexible delivery model that will expand access to specialized courses and faculty expertise. This program array is designed to appeal to a wide range of students – traditional first-time high school graduates, adult learners, transfer degree-completion students, and students wishing to advance their careers through additional credentialing.

Undergraduate disciplinary areas show that nine disciplinary fields account for nearly 75% of all enrollment across the three universities, with significant strength in the Health Sciences, Business and Education, as noted previously. Because these areas account for the majority of our current combined undergraduate enrollment, it is imperative that these programs are accessible and available to students at all three campuses. The presence of these programs at each campus will significantly minimize reliance on online delivery modalities for students in their major courses of study (the plan already ensures the general education curriculum is fully available face to face on each of the participating campuses).

In the area of **Health Sciences**, programs include multiple programs in nursing, speech and hearing sciences, pre-professional health sciences (e.g., pre-medicine), and multiple specialized areas such as radiological and rehabilitative sciences. In the area of **Business**, programs are offered from the associate's through master's degree levels and include multiple areas of specialty at the various campuses, including accounting, finance, management, marketing, and commercial real estate. Two campuses also host personal financial planning programs that are registered with the Certified Financial Planner® (CFP) Board of Standards, and all programs hold specialized accreditations. The integration of the universities will bring students greater access to the variety of specialized courses and focuses that would not have been otherwise available. All universities have their foundation as teacher colleges and continue to host well-enrolled programs in **Education**. All key areas from early childhood through middle and secondary education are offered with opportunities for field work and student teaching at school districts throughout Western Pennsylvania. All three of these broad disciplinary fields are also the lead areas for workforce demand both in Western Pennsylvania and for the Commonwealth as a whole.

The program array also supports accelerated pathways for students, allowing them to earn advanced degrees in less time and at a lower total cost than what is possible with sequential programs. Degree ladders from the associate to the master's, or the associate to the doctorate, will exist in several disciplinary areas. Additionally, the integrated university will support additional pathways to degree achievement at all levels and provide students with the workforce-ready credentials needed for their professional advancement.

The main recommendations regarding academics, including the online program, for the West integration are to develop a unified academic program array, including an online program array, that synthesizes and aligns existing programs, ensures the continuation and expansion of accelerated academic programs, and determines appropriate continuation of academic customs, traditions, and special programs. Beyond specifying program access and delivery at the residential campuses, this recommendation also identifies program offerings for the virtual campus. The curriculum will be delivered through a variety of learner-focused, content-appropriate modalities each of which has an evidence base pertaining to effectiveness having to do with student accessibility and outcomes. Those modalities include:

- **in-person** (which may include courses or sections delivered remotely or online, but which may be completed fully in-person),
- **synchronous and/or asynchronous online** (which may include Zoom or interactive video (ITV) sessions with students gathered at multiple locations or participating singly and which may be completed 100% online),
- **hybrid** (in which some elements of the program are designed for online learning and others for in-person), and
- **hyflex or multi-modal** (in which instruction is delivered face to face and, additionally, via synchronous or asynchronous remote technologies and in which students may participate using any or all of the modalities over the course of the semester).

Additionally, training and supports will be available to faculty, staff and students to ensure their facility with and success in these modalities. Along with additional investments in technology improvement, this will ensure the educational experience at our integrating universities is of the highest quality and delivered in a way that ensures the very best student experience is available while supporting student learning outcomes, assuring access (and accessibility) and opportunity to the diverse array of traditional and non-traditional students the integrated institution will serve.

As part of this array and the implementation plan, the West integration will need to develop a unified general education program, integrated program requirements and courses, cross-walk plans and/or teach-out plans to transition students from existing to integrated programs, and a plan for the integrated university's online offering, by developing online enrollment projections, determining the online organizational structure, and establishing a centralized coordination point for online students (e.g., records, registration, degree completion). The West integration also needs to develop a new administrative structure for the Academic Affairs division, coordinated registrar services, and a common calendar. The recommendations also include integrating library operations and providing consistent processes and procedures for faculty contractual committees.

The development and implementation of an integrated curriculum would begin in July 2021, upon Board approval of the plan, and continue in phases for three years, consistent with the approved academic program array. The approach enables significant faculty engagement, supports program-specific accreditation needs, and provides greater clarity to new and existing students about available degree paths and program options.

In each of the two subsequent years, newly integrated curricula will be launched each fall through fall 2024 according to a plan that will be fully developed by September 2021. Most graduate programs will be ready to launch in fall 2022. The integrated general education curriculum and most of the undergraduate curricula will be launched in fall of 2023. Integrated curricula for any remaining graduate and undergraduate programs will be launched fall 2024. The integrated curriculum for the entire program array, excepting new programs still to be developed, will thus be fully implemented in fall 2024.

Specifically, in academic year 2022-2023, continuing and new undergraduate students will enroll in the integrated university, by which their degrees will be granted, and will follow existing major and general education requirements at each location. Graduate students also will enroll in the integrated university, and most of them will follow integrated curricula developed during 2021-2022; a small number of graduate students may still follow existing curricula at each location, pending program accreditation approvals.

As the integrated curriculum for each program is developed and approved, the academic year prior to its implementation will be used to advise students and to load the requirements into the system. This orderly roll-out will provide more certainty for students about how they will complete their program requirements in the integrated university through the entire transition from three curricula to an integrated curriculum.

These recommendations will affect multiple stakeholder groups and have process, technology, financial, physical asset, and compliance impacts, primarily related to new or changing academic programs, student information system (SIS) implementation and updates, administrative and physical space streamlining efforts, state authorization reciprocity agreements (SARA), and customer relationship management (CRM) needs specific to the online program.

The Priority Two considerations include academic identity and initiative focuses, discipline-specific accreditations, student outcome assessment and evaluation plans, course development needs, marketing and communications considerations, Reserve Officer Training Corps programming, and establishment of corporate and educational partnerships and affiliations.

Refer to Appendix I for detailed recommendations from the academics and online working groups.

#### **Non-Academic Units**

Working groups involved in the West integration drafted recommendations and impacts for the following non-academic topics. (Note that student-related recommendations and impacts are included in Section 6 of this report.)

**Enrollment management:** The recommendations include developing a single strategic recruitment plan for the integrated entity with a unified recruitment travel plan, admissions collateral and recruitment materials, admissions criteria and policies, and an integrated admission staff training program. The West integration recommends promoting the academic program array and establishing a communication flow plan and point person to enhance communication efficiencies. Additionally,

implement an integrated scholarship review and award process, integrated SIS, a common application experience for all three campuses, a unified CRM system, and a common document scanning and indexing process. Finally, the recommendations include developing an inventory of all articulation agreements, academic affiliations, professional associations and memberships, discounts and/or partnerships, and other partner and community outreach organizations that enrollment management areas currently work with across the three campuses.

The recommendations will affect prospective students, parents, faculty, staff, parents, community and business partners, alumni, and high school and transfer counselors. The recommendations also have process, technology, and financial impacts, such as the ability to adopt leading recruitment and admissions practices; the available technology support for recruitment, admissions and partnerships decisions, workflows, and processes; investment costs to transition to, upgrade, or enhance the Common Application, SIS, and/or CRM; and enhanced tuition and fee revenue through enrollment growth and improved retention.

The Priority Two considerations include further expanding functionality and optimization of the CRM and SIS to support enrollment management work, accelerated programs and high school dual enrollment, websites and microsites, multi-channel communication messaging plans and resources, publications, payment portals, territory alignment, and processes related to admissions decisions, applications, and printing.

**Financial aid:** The financial aid recommendations are to obtain approval from ED for one Office of Postsecondary Education Identification (OPEID), develop a common calendar for aid awarding and disbursement, develop unified policies and procedures to complete all required financial aid tasks, and notify the Pennsylvania Higher Education Assistance Agency (PHEAA) of the integrated university.

These recommendations impact students, financial aid staff, finance and administration, faculty, staff, enrollment management, technology, and academic stakeholders. The recommendations may also require funding for implementation but are expected to result in cost savings opportunities after integration.

Human resources (HR) and labor relations (LR): The main recommendations include leveraging HR as a strategic partner; establishing an integrated and shared services benefits and payroll delivery structure; developing the non-academic organizational structure and integrated HR structure of the integrated university; implementing standard forms, procedures, processes and systems, including DEI policies, procedures, and training programs; and developing and implementing processes and systems for applicant tracking, student employment hiring, internal hiring and bidding, interviewing, post offers, a common HR information system (HRIS), and the HR service delivery system.

These recommendations impact multiple stakeholder groups, including students, faculty, staff, trustees and governance stakeholders, academic affairs and departments, shared services, technology groups, and search committees for faculty. The impacts extend to processes, technologies, finance, and compliance and legal considerations. The recommendations may affect areas such as contract processes, HR policies and workflows, hiring processes, appointment letters, new or upgraded technologies, system and/or software implementation, funding for new systems and technologies, cost savings through technology and process efficiencies and equal employment opportunity (EEO) requirements.

The Priority Two considerations include purchasing and implementing an HR service delivery system; developing a comprehensive learning development initiative; performing post integration evaluations of select topics; and standardizing forms, policies, procedures, processes, and trainings.

**Donors/alumni relations/foundations:** The integrated university recommendations are to continue fundraising by campus and donor intent upon integration approval, and to work with individual and integrated university leadership, to establish fundraising priorities (to include athletics, academic, student success, corporate, and private foundation fundraising and sponsorship opportunities) by campus and by the integrated university. Recommendations also include developing shared service strategies for alumni engagement, donor relations, stewardship, and advancement communications (e.g., determining which advancement services/tools to utilize).

These recommendations impact staff and community stakeholders, and extend to processes, technologies, and finances related to contract changes; strategies for alumni engagement, annual funds, athletics giving, and communications; scholarship agreements; and databases and technology platforms.

The Priority Two considerations include the further development of the advancement organizational structure; strategies to begin planning for a comprehensive campaign (which will honor donor intent and support all campuses as well as the integrated university); and to initiate conversations with affiliated entities on how they best continue to meet their missions in an integrated university setting.

Information Technology (IT): The IT recommendations regarding the regional SIS include migrating the legacy SIS and recruiting system to a regional SIS and adapting other SIS integrations. The recommendations also include designing and implementing the integrated university's IT infrastructure. Additionally, the recommendations include providing training and support for the integrated university's learning management system (LMS), instructional software services, instructional classroom, lab spaces, and related video services. Lastly, the recommendations for IT support include implementing a unified IT support for general IT services and academic and administrative applications and facilities.

The recommendations impact multiple stakeholders, including roles of personnel within the new IT prioritization structure and personnel training, and numerous processes and technologies. The recommendations will also result in financial impacts, including funding for new licenses, system implementations, and software, but should also result in cost savings with the retirement of legacy systems.

The Priority Two considerations include additional activities related to the Priority One recommendations above, and add considerations related to cybersecurity, IT operations and governance, and the implementation of an IT diversity initiative.

Communications and marketing: The recommendations focus on developing an early marketing campaign, a common tagline for existing logos, style guide/graphics standards, an internal communications strategy to inform stakeholders, and brand identities. Recommendations also include using a single vendor for recruitment mailings, a single website and hosting solution, and a single instance of the content management system (CMS). Finally, consider creating a Fall 2021 recruitment message and individual campus communication flows.

These recommendations impact current and prospective students, faculty, staff, alumni, and personnel using brand identities in communications and marketing materials. The impacts also relate to processes, technologies, and financial topics such as vendors, CMS and CRM changes, website hosting, communications, and market research related to brand identity.

The Priority Two considerations include annual market research; brand identity, including trademarks, service marks, repository of assets, athletics system, and brand integration; strategy updates and alignment such as licensing, merchandising, and messaging; staffing structures for communications and marketing; enhancements to communication platforms; consolidation of vendor contracts and communication channels and materials; plans for comprehensive marketing, student employment, and enrollment management tools; and a single events calendar, a website helpdesk, and a shared virtual tour or map.

Facilities and infrastructure: Facilities and infrastructure focus on maintenance of the physical plant. The recommendations include developing an after-hours response and dispatch, a work request system, a public bidding process, and classroom utilization patterns. The recommendations focus on establishing design and construction standards, a capital project document management process, a strategy for addressing maintenance issues, a capital project plan and schedule, a space utilization process, emergency preparedness processes, a standardized emergency notification system, and standardized, consolidated incident reporting. Finally, the recommendations include assessing which contracts can be combined for efficiencies and integrating and standardizing operational policies for police and access policies, procedures, and technologies.

The recommendations impact university, campus, and community stakeholders, and processes, technologies, finances, physical assets, legal compliance, accreditation compliance, and Clery Act (Clery) and Pennsylvania Uniform Crime Reporting system (UCR). Impacted processes may include emergency operations, notifications, incident reporting, policing, and identification card issuance. Technologies affected include software and systems regarding project and policy management, scheduling, and a common computerized maintenance management system (CMMS). Physical asset impacts occur in various ways, making long term planning and scheduling of projects and regular updates important. These technologies, processes, and physical asset impacts may require financial investments, but are intended to produce savings opportunities through efficiencies.

The Priority Two considerations include plan improvements, prioritized preventive and deferred maintenance plans, optimized support services, assessment of assets with potential public private partnerships, and improved security and safety considerations, including construction, training, and police evaluations.

Refer to Appendix J for Act 50-required reporting on property for sale.

Finance and administration: The recommendations include working to put in place the changes required to achieve optimal efficiencies in operations and personnel within the Finance and administration organization and in support of the integrated university to achieve financial performance metrics to attain System financial goals; accelerating integration of finance and administration via Shared Services and implementing respective Comprehensive Planning Process (CPP) action plans to attain pre-integration sustainability goals; developing realistic enrollment and budget projections for educational and general (E&G) and auxiliaries; expanding online program enrollments through enhanced support systems and expansion into new online markets; optimizing E&G capital assets, auxiliary assets, and personnel complement; developing a financial and student accounting structure and workflows in support of the SIS and SAP systems; and rationalizing and standardizing, where appropriate, the tuition and fee structure within the integrated university.

These recommendations impact all campus employees, students, parents, and the Council of Trustees, and processes related to housing, student activities, student government associations, student health, new E&G program interest, and student evaluations. The technological impacts are primarily related to SAP logins and billings across multiple campuses. Reuse or repurposing of physical assets may result in the reduction of facility, office space, and housing assets to aid in achieving cost savings impacts. Assets that can be optimized that are held in the Commonwealth's name may require legislative and Board of Governors' action to optimize the assets.

The Priority Two considerations include the development and evaluation of key performance indicators, a repository of accounting reporting requirements, and student service centers. Other recommendations include optimizing the organizational structures to allow for service centers with staff and vendors to provide needed services on a cost-efficient basis.

Refer to <u>Appendix K</u> for detailed recommendations from the non-academic unit working groups. Refer to <u>Appendix L</u> for Act 50-required academic program baseline data as of April 2021.

#### Accreditation

Cal U, Clarion, and Edinboro will be integrated into a single university under Cal U's accreditation and OPEID as the "main campus" (under MSCHE's definition) for this transaction. Cal U, Clarion, and Edinboro are currently accredited in good standing with MSCHE. The most recent reaffirmation of accreditation for Cal U was in 2015, Clarion in 2017, and Edinboro in 2015. All are approved for fully online delivery of academic programs and, with the exception of postsecondary credential levels from 1-2 and 2-4, all other credential levels for the three West universities are identical per the Credential Levels table below.

	Credential Levels (West Integration)									
	Post Sec. <1	Post Sec. 1-	Post Sec. 2-4	Assoc .	Bac	Post Bac. Cert.	Masters	P Master s Cert.	Doc. Prof. Practice	
Cal U	Χ	Χ		Χ	Χ	Χ	Χ	Χ	Χ	
Clarion	Χ		Χ	X	Χ	Χ	X	Χ	Χ	
Edinboro	Χ		Χ	Χ	X	Χ	Χ	Χ	Χ	

The main recommendations regarding accreditation are to submit the Complex Substantive Change Request to MSCHE and develop an institutional assessment plan that complies with MSCHE standards. These recommendations impact leadership, faculty, staff, strategic planning and assessment processes and related technologies, and costs per integration for the Complex Substantive Change Request. The Priority Two considerations include planning for an MSCHE site

visit within six months of the transaction, raising awareness of the accreditation cycle, and evaluating the institutional assessment cycle.

The Complex Substantive Change Preliminary Review Forms submitted by each of the West integration campuses are available upon request. Refer to <a href="#">Appendix M</a> for detailed recommendations from the accreditation working group.

## 6. Impacts on Students, Faculty, and Staff

#### **Students**

The integration re-imagines higher education from a student-centric perspective; combining three comprehensive public universities closely entwined with their Western Pennsylvania regions (Cal U, Clarion, and Edinboro) to create a stronger and more financially stable institution with an expanded capacity to enroll, retain, and graduate more students; support student success; and serve an increasingly diverse student population.

The West integrated university will provide students with the following benefits:

- Increased access to exemplary, affordable, and career-relevant higher education and a vibrant student experience on three residential campuses and a fully online "virtual campus." This will include a full complement of opportunities for students to continue to grow socially and emotionally outside the classroom. Students will continue to have a voice in the leadership of the campus and guide the experience and structure of their student governing bodies.
- Enhanced student ability to participate in expanded educational offerings (e.g., majors, minors and concentrations) and to obtain degrees in a manner not fiscally feasible for any one university independently
- A unified array of academic programs unbounded by campus borders, with coursework delivered in traditional on-campus settings; through remote, virtual, and/or multimodal learning; and/or 100% online.
- Institutional re-investment in academic excellence, student success, and the student experience made possible through cost efficiencies, economies of scale, and a much broader level of faculty expertise.

One of the primary goals of the integration is to make higher education more affordable. Specifically, one integration goal is to create degree pathways that reduce the total average cost of degree attainment by as much as 25%. This goal does not assume primarily a reduction in tuition, but incorporates opportunities such as reductions in time to degree attainment due to expanded course option availability, high school dual enrollments, and online enrollments, lower student fees, additional fundraising achievements, space utilization improvements, reduced operating expenditures, enhanced grant funding, more federal work study opportunities, working with community partners to reimburse student wages off campus and expanded use of open educational resources to reduce student costs for course materials.

Most importantly, the West integrated university draft plans and goals reflect a common focus of the three existing universities for building lives, building careers, achieving academic excellence, enhancing student-centered learning, and improved student success as defined by MSCHE (retention, completion, and post-graduation employment or further education).

Student affairs, success, and retention: The primary recommendations are focused on fostering the success and increasing the persistence of students. Priorities include the use of predictive analytics and holistic advising, early alert systems, shared student data management, and common first-year experience (FYE) and first-year seminar (FYS) structure. Additionally, the recommendations focus on ensuring equitable access to military and veteran resources, accommodations, internship offerings, tutoring, technology resources (e.g., rural access challenges), and career development coaching and support. Further, the recommendations include common access to critical student life resources such as health and wellness resources (including mental health and counseling), food pantries, housing, and dining and vending. The recommendations also include deploying common student governance structures and policies, including student behavioral intervention, student code of conduct and judicial procedures, and student government and clubs/organizations.

The recommendations impact stakeholders across the university community, including students, parents, faculty, and staff, union representatives, and external vendors and agencies. The recommendations may affect areas such as fee structures, contracts, student-related processes and structures, new or integrated technologies, and system and/or software implementation. There are

initial costs anticipated to implement some of the recommendations, while cost savings are expected in the long term. Finally, the impacts may extend to compliance and legal considerations.

As part of the development of the plan, and in addition to the various consultation paths and student inclusion during plan development, two surveys of current students were conducted. Refer to <a href="#">Appendix A.A.</a>.

In response to feedback during the public comment period, a second survey was conducted that included prospective students and parents in addition to current students (refer to <u>Appendix A.A</u> for detailed for the results of the second survey). A total of 1,360 people participated in the survey conducted June 2<sup>nd</sup> to June 19<sup>th</sup>:

- 546 were inquiries on file with the six institutions involved in the integration
- 509 were rising sophomores, juniors, and seniors at the six institutions involved in the integration plus Westchester and Millersville
- 305 were parents of high school juniors and seniors (no affiliation with PASSHE institutions)

For prospective students, the results showed that:

- 88% are willing to take some courses online to have access to a wider range of degrees/majors (58% are willing to take more than 25% of their courses online)
- 90% are willing to take some of their courses online in order to keep the price they pay the lowest (69% are willing to take more than 25% of their courses online)
- 91% are willing to take some of their courses online in order to earn their degree more quickly (62% are willing to take more than 25% of their courses online)

For current students, 90% or more are willing to take some courses online for any of three reasons tested (about 70% are willing to take more than 25% of their courses online for any of the three reasons).

Parents' results showed that 99% are comfortable with their child taking some courses online for any of the three reasons tested (about 80% are comfortable with their child taking more than 25% of their courses online).

Four modalities were also tested:

- You meet in a physical classroom with other students to participate together in online lectures and activities taught by a professor who is either online or live on another campus
- 2. You participate in live online lectures, discussions, and activities with other students and a faculty member from a location of your choice (e.g., home, dorm room)
- Lectures are pre-recorded and you interact with other students and faculty on a discussion board when it's convenient for you
- 4. Lectures are pre-recorded and you regularly participate in small group discussions and activities live online with other students and a faculty member

The survey results showed that Option 1 was most appealing to prospects and Option 4 was least appealing however Options 1-4 were almost equally appealing to parents and current students suggesting a wide variety of modalities should be offered.

The Priority Two considerations include further aligning and extending student support and campus services, such as supplemental instruction, microgrants, expanded health and counseling services, student leadership development, campus recreation, and housing technology and programs.

**Athletics:** The strong recommendation is to maintain current NCAA Division I and Division II sports at all integrating institutions and grow current team rosters as well as analyze the addition of new teams. There is a strong commitment at all integrating institutions, as well as the Pennsylvania State Athletic Conference, to maintain the current complement of teams at all integrating universities. Furthermore, the State System is also deeply committed to preserving and expand athletic opportunities for students at all integrating universities. A key objective of the proposed integration is to create

opportunities for enrollment growth at the integrating institutions; hence, preserving the complete complement of athletic teams at the integrating universities is critical to realizing this goal. The history, legacy, traditions, and campus vibrancy are critical to each of the integrating institutions. Athletics are at the core of these deeply rooted and honored local and regional traditions. Furthermore, today's and tomorrow's students are attracted to a vibrant campus environment and athletics is critical to creating this sought-after vibrancy. The athletic programs at the integrating universities account for approximately 12% of total undergraduate enrollment, and also support an additional 8% of athletic-related undergraduate enrollment. Our athletic programs are rich in diversity and have traditionally retained students more successfully than non-athlete student counterparts. Preserving and growing our diverse student body is critical to the success of the State System as well as our Commonwealth. The athletic programs can serve as best practices for other areas of the universities as we continue to focus on closing gap performance for our students of difference. The financial analysis of athletics confirms that athletics at all integrating institutions have a positive impact on the bottom line. We are committed to ensuring Title IX compliance for all women's and men's teams.

These recommendations impact students, student-athletes, community visitors, local high schools and towns, faculty, staff, alumni, coaches, athletic administration, HR, and financial aid stakeholders. Additionally, the recommendations have process, technology, finance, and legal impacts; software used to support scholarship offers and team scholarship limits, as well as the NCAA Compliance Assistance Software; and the expansion/allocation of additional funds for scholarships. The recommendations will require additional funding for recruiting, which in turn should increase enrollment and create a positive return on investment. We continue to work with the NCAA in our pursuit to maintain all athletic teams at the integrating institutions.

The Priority Two considerations include continued sports expansion, scholarship development, facility improvements, software alignment, policy alignment, operating budget reviews, defined roles and responsibilities, sport sponsorship, recruitment, and student-athlete retention.

**Student Government:** The recommendation is that each of the three universities maintain their current student government associations during the transitional years, allowing each organization to continue operating as separate affiliated entities, providing services to students within each of the campus locations while also continuing to analyze potential future alternatives to best serve the integrated university and its students as it transitions to its future state. The potential future structures include responsibilities and functions at the individual campuses as well as oversight and collaboration by one governing body as a whole.

Refer to <u>Appendix N</u> for detailed recommendations from the student success and retention, student affairs, and athletics working groups. Refer to <u>Appendix O</u> for enrollment projections, graduation outcomes, cost of tuition, room and board, and cost of attendance.

#### **Faculty and Staff**

The System, as part of the Board-approved University Sustainability Policy, embarked on plans to align operating expenses with annual revenue as well as achieve specified student to faculty ratios by July 2020. These efforts are currently underway, and the projected outcomes are the starting point for the implementation plan assumptions

In accordance with Act 195 any recommendations that impact collective bargaining agreements (CBAs)/memoranda of understanding will comply with applicable labor laws.

**Faculty:** Pursuant to Act 50 of 2020, as part of the implementation plan, a single academic organizational structure will be established for each integrated university by July 2022.

As part of the recommendations associated with the program array, student success, and the online initiatives, enrollment is anticipated to increase in the integrated years at 2% year-over-year. Based on the financial projection assumptions, if realized, the university will be able to **maintain faculty levels** with growth associated with the thresholds aligned to the online initiative. Refer to <a href="Appendix V">Appendix V</a> for the financial assumptions for this projection.

Refer to Appendix P for Act 50-required reporting on staffing.

**Staff:** As part of the implementation plan, a reorganization of the non-academic organizations will be conducted to create a single organization by July 2022.

As part of the recommendations associated with the program array, student success, and online initiatives, revenue and expenses were projected. The total estimated savings are outlined in the financial assumptions in <a href="https://example.com/appendix V">Appendix V</a>.

Given the efficiencies to be achieved, additional reductions are projected. An analysis of retirement eligibility and continued planning is occurring to achieve these results where possible through removal of vacancies and attrition while maintaining optimal functional capacity. Periodic adjustments to personnel may be required to meet institutional needs.

Refer to Appendix P and Appendix Q for Act 50-required reporting on staffing and on academic and non-academic data regarding the number of employees, location, reductions in workforce, reassignment to other universities, financial impacts of reductions, and student to faculty and non-faculty ratios.

Additional personnel related assumptions can be found in Appendix A.D.

## 7. Impacts on the Community

As noted earlier in this report, the implementation plan is to maintain vibrant, residential, instructional and co-curricular experiences including athletic programs at all three campus locations with the goal of growing both on-ground and online student enrollments through expansion of the program array and improved student supports – all of which enhance the student experience. Given this direction, the below articulates examples of aspects that will not change as part of the integration:

- The three existing campuses will retain their identities
- Athletics programs and events will remain available at all locations
- Cultural and community-facing events will remain available at all locations
- Campuses will maintain their residential character with students living on- and off-campus, and engaging in the full range of face-to-face instructional, co-curricular, and other experiences.
- Fully online programming will also be available but will be in addition to not a replacement for traditional on-ground experiences. Both student cohorts (residential on-ground, and fully online) are expected to grow as a result of integration.
- A complement of faculty and staff will work in person at the campus and living/engaging in the community as many of them do now
- Students will not see impacts to existing financial aid and scholarships
- Student supports will improve as evidence-based "high-impact practices" are integrated as a matter of priority
- Educational programming will be done in a manner that considers regional and community
  workforce needs, and partnerships will be sought and established with regional employers to
  ensure they have the educated workforce and employee up-skilling and re-skilling
  opportunities they require.
- Dual enrollment options for regional high-school students will continue to be a priority and the number of dual enrolled students is expected to grow
- Articulation agreements with community colleges and other educational partners will be streamlined and strengthened, and the number of community college and other transfer students is expected to grow
- Donors will continue to donate to the institution (campus) or program they choose, with all donor intent or restrictions remaining in place

Given these decision points, the campuses will continue to be strong pillars in their communities. The State System is among the top 30 largest employers in Pennsylvania based on 2019 second quarter data from the state Department of Labor and Industry<sup>3</sup>, and enrolled 95,802 students across the 14 universities as of Fall 2019<sup>4</sup>. The State System has a direct presence in 20 of the 67 counties of Pennsylvania, varying from urban to rural locations. As a result of a large geographic reach across the Commonwealth, the State System plays a key role in stimulating the economies of the counties in which each university resides. The State System directly impacts the regional economies by injecting millions of dollars into Pennsylvania's economy on local, county, and state levels. Additionally, the presence of the State System universities enhances workforce development and therefore impacts employment opportunities, not only for the students, but also for those who reside in the surrounding communities.<sup>5</sup>

As noted in the prior section, the plan is not projecting faculty staffing changes and minimally results in nonfaculty staffing changes. The 2015 Economic Impact Report was updated in response to requests during the public comment period. Refer to <a href="Appendix A.B">Appendix A.B</a> for the updated Economic Impact Report.

Specific to West integration, the results of the Economic and Employment Impact Study show that:

<sup>&</sup>lt;sup>3</sup> https://www.wtae.com/article/pennsylvania-largest-employers-1576875315/30299746#

<sup>&</sup>lt;sup>4</sup> https://www.passhe.edu/SystemData/Documents/Enrollment%20Trends%20Fall%202019%20-%20PRELIMINARY.pdf

<sup>5</sup> https://www.passhe.edu/SystemData/Documents/EconomicAndEmploymentImpactReport.pdf

- The total economic impact of the Western Integrated University is projected to be \$758.6 million during fiscal year 2025-2026. This represents an 8.1 percent increase over the combined threeuniversity impact projected in fiscal year 2022-2023.
- The change economic impact by spending category from the 2022-2023 fiscal year to the 2025-2026 fiscal year for the West University is as follows:
  - o Institutional Spending Impact: 8.9% increase
  - Faculty/Staff Spending Impact: 5.4% increase
  - Student Spending Impact: 9.2% increase
- The total model derived jobs supported by the West University is projected to increase by 194 jobs or 2.3% from fiscal year 2022-2023 to fiscal year 2025-2026.

The Impact Study also shows a 9.5% reduction in impact between 2013-2014 and 2019-2020, resulting largely from decline in student enrollments and consequent reduction in student spending. While this impact has nothing to do with integration, it is important to point out because it documents specific aspects of the community challenges that university integration is intended to address.

The three universities also have relationships with affiliated entities. Affiliated entities are defined according to Board policy as a private organization (typically classified as a 501(c)(3) nonprofit organization for federal tax purposes) that exists solely for the benefit of the university, including, but not limited to, foundations, alumni associations, and student associations. To be affiliated, the organization must: (1) be recognized as an affiliate through a Council of Trustees' resolution; (2) make financial contributions to the university or provide similar benefits on a regular basis, satisfactory to the president and Council of Trustees; and (3) provide an annual external audit report to the university on a timely basis.

Inasmuch as each existing campus will remain as part of the proposed integration, the implementation plan is not anticipating community and affiliate changes now; however, changes may occur in the future. Specific to foundations, donations will remain within the current affiliated entity, including any current donor restriction.

Refer to Appendix R for a list of affiliated entities.

## 8. Impacts on Shared Governance

The State System is committed to honoring the terms of its CBAs/memoranda of understanding with each of its bargaining units.

Integration will not impact the control (public) or ownership (Commonwealth of Pennsylvania) of the integrated institution. The integrated institution's governance will conform to the provisions of Act 188, including roles and responsibilities delineated for the Board of Governors and Council of Trustees.

The main recommendations regarding governance consider the composition and meeting schedule for the integrated university's Council(s) of Trustees; determine the integrated university's representation on the Pennsylvania Association of Councils of Trustees (PACT); review transitional leadership governance documents and proposed functional units, and student, faculty, and athletics governance structures; and review the strategic direction planning and current decision-making processes.

Refer to <u>Appendix S</u> for detailed recommendations from the institutional governance and leadership working group.

The roles and responsibilities of the Board of Governors is outlined within Act 188/50. As it relates to closing a university, the Board does not have statutory authority to close a university. As stated in the July 2020 analysis, closure results in not only negative impacts on the students and communities within Pennsylvania but also carries long term costs. The Board, through policy, may restrict an institution's ability to close a campus or teaching location.

The roles and responsibilities of the Council of Trustees were reviewed by the leadership and governance working group. Several options were considered in the West including:

- Single COT as currently defined (10 + 1) with Student Advisory Committee
- Single COT with more members (15 + 4 students)
- Single COT (15+4 students) with Campus Advisory Board

Of the above options, legislative action would be required for options 2 and 3. Refer to Appendix A.C for the option analysis.

Accordingly, should the Board approve the integration plan we would pursue the necessary legislative agenda.

In addition, the three universities also have relationships with affiliated entities managed at the university level. Affiliated entities are defined according to Board policy as a private organization (typically classified as a 501(c)(3) not-for-profit organization for federal tax purposes) that exists solely for the benefit of the university, including, but not limited to, foundations, alumni associations and student associations. To be affiliated, the organization must: (1) be recognized as an affiliate through a Council of Trustees' resolution; (2) make financial contributions to the university or provide similar benefits on a regular basis, satisfactory to the president and Council of Trustees; and (3) provide an annual external audit report to the university on a timely basis.

Because affiliates are independently structured entities, the Board has no authority to integrate them or alter their structure in any way. Additionally, the implementation plan neither requires nor anticipates changes made by the affiliate; though changes may occur in the future as they have in the past through the normal course of operations. Specific to foundations, donations will remain within the current affiliated entity, and all current donor restrictions will be maintained.

# 9. Before and After Organizational Charts for All Impacted Institutions

As part the implementation plan, organizational design focused on two phases.

During the 2021-2022 fiscal year, the three universities must continue operations as independently accredited universities while also working on the implementation plan to enable the opening of the integrated university at the start of the next fiscal and academic year (2022-2023).

The second phase of work will begin following Board approval, and will align staff with the detailed organization structure consisting of activities associated with labor relations, employee communications and change management.

In alignment with the integration goals and the submission to MSCHE, the before and after high-level organizational charts are presented in <a href="Appendix T">Appendix T</a>. The organizational charts were built to align to the goals of providing a robust program array to students through a combined faculty, supporting the recommendations from the working groups, and at the same time reducing duplication to drive savings for reinvestment in students. As the proposed implementation moves forward, staffing will be aligned within the organizational units with associated organizational changes and training conducted in accordance with the timelines. It is anticipated that some organizational changes may take place prior to July of 2022 for functions such as shared services while others may be phased in following July 2022.

The following provides additional clarification around the roles and responsibilities of the executive leadership that are contained within <u>Appendix T</u>.

#### President

The University President is responsible for articulating the University's vision, mission and values with internal and external stakeholders; supporting and enhancing the institution's academic mission and overall operations; building upon the existing traditions, distinctiveness and strengths of the campuses; approving and overseeing the overall university budget and operations; securing external funding support; working with the Board of Governors, Chancellor, elected officials, alumni, donors, and the broader community to advance the mission of the University; and developing and implementing strategic and tactical objectives.

#### **Chief of Staff**

The Chief of Staff is responsible for implementing strategic and tactical objectives of the Office of the President. This includes working across the institution to identify, facilitate and coordinate opportunities and initiatives which involve multiple units within and affiliated with the institution. The COS will assist the President in managing priorities to maximize relationships with the Council of Trustees, Foundation and Alumni Boards, donors, alumni, students, and other key groups and individuals. The COS will collaborate with faculty, staff and students to promote an inclusive and diverse campus community.

#### **Student Affairs**

The Senior Vice President for Student Affairs is the chief student affairs officer and advises the President on all matters pertaining to student life. This includes Auxiliary Services, Conference and Events, Residence Life and Housing, Judicial Affairs, Health and Wellness Services. This position maintains a visible profile both on campus and with external constituencies and engages with the faculty, students, alumni, and staff communities.

#### **Academic Affairs**

The Provost/Vice President for Academic Affairs is the chief academic officer of the university and provides vision and leadership in planning, developing and implementing the University's academic program programs to ensure the growth and quality of all educational offerings and academic support functions. This includes oversight of educational policy and academic programs, including program

review and improvement, accreditation, academic personnel decisions, program and curriculum development and the improvement of teaching and learning.

#### **Strategic Enrollment Management**

The Vice President of Strategic Enrollment facilitates the development and implementation of the University's strategic enrollment plan, promotes institution-wide recruitment and retention initiatives, and collaborates with faculty, staff, administration, student organizations, and community stakeholders. This includes oversight of admissions, financial aid, recruitment, veterans' affairs and student success.

#### **Administration and Fiscal Affairs**

The Vice President of Administration and Fiscal Affairs plans, organizes and directs operations in the areas of administrative services, emergency management, facilities, fiscal affairs, human resources, parking and transportation, technology and operational support, and public safety and security.

#### **Diversity, Equity and Inclusion**

The Vice President of Diversity, Equity and Inclusion will develop, implement and assess initiatives and programs that will provide focus and accountability for equity, inclusion and diversity across the University. This includes the office of social equity and Title IX, developing and overseeing a comprehensive, university-wide diversity plan, oversight of diversity activities across the campuses, and work with faculty and staff on practices that support inclusion and effective learning.

#### **Virtual and Global Education**

The Vice President for Virtual and Global Education will lead the planning, development and delivery of distance learning programs and courses, including online and blended learning. This includes working collaboratively with faculty and academic leaders to ensure a unified approach and high-quality teaching standards in the online teaching and learning environment to drive the development of digital learning initiatives and guide a growing portfolio of online programs.

#### **University Advancement**

The Vice President for University Advancement is the chief advancement and development officer for the university. This includes management and operation of university development, alumni relations, as well as community and donor relations. The Vice President for University Advancement is also responsible for providing leadership, broad policy guidance and direction to advance the University's mission through marketing and communications; printing and publications; and community and governmental relations.

#### **Campus Administrator**

The Campus Administrator (working title) is a member of the president's leadership team located at a campus outlined above who combines an executive level function (e.g., VP Academic Affairs) with responsibility for relational, ceremonial, and other related functions at each of the partner campuses.

The proposed organizational structure of the division of Academic Affairs in the integrated university was shared with faculty (June 23, 2021) for feedback as part of the implementation plan activities.

Based on the current timeline, it is anticipated that the proposed organization structure at the division levels for the remaining functions within the university will be shared in early August following the Board of Governors' meeting.

Work will continue on finalizing the organizations of the new university through the second quarter of 2021-2022 including change management activities.

# 10. Information included in the Chancellor's Report and Recommendation under Subsection a.2 of Act 50, Namely the Financial Sustainability Analysis

Pursuant to Act 50 and as part of the redesign effort, the Chancellor proposed to the State System Board of Governors at its July 2020 meeting to embark on a financial review, per Act 50, of potential integration of several State System universities, seeking through such integrations/consolidations to expand students' educational opportunity and ensure that affordable, career-relevant higher education remain available in a sustainable way across all regions of Pennsylvania.

In September 2020, the first phase of the financial review and recommendation was presented by the Chancellor pertaining to the institutional integrations overview and Phase 1. This recommendation moved from three combinations to two combinations based on the analysis. On October 14, 2020, in accordance with Act 50, the Chancellor presented to the Board the report and recommendations of the financial stability of any impacted institution. The report and recommendation were contained within the Board PowerPoint presentation with appendices and the Board affirmation. Upon receipt of the report and recommendation, which showed the benefits and opportunities of the two combinations of integrations, the Board affirmed the ongoing institutional integrations process and authorized the Chancellor to proceed with the development of appropriate implementation plans for review by the Board in 2021.

Appendix U comprises the October 2020 Board of Governors report and recommendation. Note that impacts on community and affiliates identified in the October report as part of the implementation planning process can be found in Section 7 of this report.

As part of the implementation plan, the financial analysis conducted in October was refined with new information associated with the working group recommendations (<u>Appendix V</u>). It is important to note that the financial projections are an iterative process and will be updated as part of the CPP in September. Adjustments associated with the Board of Governor's approved tuition freeze for fiscal year (FY) 2021-2022 and receipt of COVID-related federal relief funds as well as associated protections related to reserves are presented in <u>Appendix A.D.</u> Overall, program array, student success, and online recommendations resulted in a 2% year-over-year enrollment increase. This aligns to the goal associated with sustainability for enrollment.

While the COVID-19 related federal relief funds positively impacted fiscal year 2021-2022, two other factors impact the projections, the negative cash position for Clarion and Edinboro entering the integration and the high debt service as a percentage of revenue. Even the most financially stable, Cal U, is only marginally sustainable without integration, making the importance of integration even more pressing. To address the level of debt service and the impacts on the financial position, alternative funding sources have been identified in fiscal year 2021-2022 and fiscal year 2022-2023. Based on these assumptions, the projections are positive by fiscal year 2025-2026; however, the ability to invest in the physical plant is limited thus contributing to the increasing levels of deferred maintenance and the sustained long-term debt service is a continued issue to be managed.

Financial stability will be improved through alignment of costs with revenue and enrollment levels and the expansion of educational opportunities for all students from three physical campus locations and a virtual campus (global online division). Cost efficiencies will also improve through leveraging university strengths and sharing expertise and capability, including campus leadership, payroll, analytics, labor relations, procurement, human resources, technology, finance, facilities management, academic programs, and institutional effectiveness. These improved opportunities and efficiencies will improve the cost effectiveness of delivering the programs.

Financial stability and affordability will foster efforts to support and retain student success by enabling investments for university responsiveness with student/employer needs, an expansion of workforce-targeted academic programs, and student success services that will improve retention

and completion rates, including student populations from historically underserved, low-income, and rural communities, and students of color. Enrollment management will also expand recruitment efforts beyond traditional high school graduates to engage new student segments, including adults who need to re-skill and up-skill to maintain relevancy in the labor market through more affordable, fully online degree and degree-completion programs and through partnerships with employers to develop educational pathways that satisfy student and workforce needs.

Refer to Appendix V for April financial projections and additional data, including:

- Overview of the financial position contained within the financial statements
- Operating budgets and projections for the current year plus five years
- Administrative savings assumed from the integrations

Refer to Appendix A.D for updated financial projections and additional data, including:

- Updated overview of the financial position contained within the financial statements
- Updated operating budgets and projections for the current year plus five years
- Administrative savings assumed from the integrations and the assumptions related to the personnel savings and operating savings
- Highlights of major changes between April and June projections
- Results from the third party review of the financial projections and assumptions
- Short term deferred maintenance
- Summary of implementation outcomes

# 11. Timeline for the Implementation Plan Post-April

The implementation plan is built upon a timeline to launch the integrated university by July 2022 with a phased implementation for continuous improvement. The first visual below shows the student lifecycle which represents key items for prospective students, applicants, enrolled students, academics (i.e., returning students), graduation, and alumni giving.

Student	Student Lifecycle Activities			2021			]	2	022		I	2023+		
Student				Q2	Q3	Q4	Q1	Q2	Q3	Q4	Q1	Q2	Q3	Q4
	UG students inquire about admissions information for Fall 2022													
Prospect	Grad students inquire about admissions information for Fall 2022													
_	Student-athletes inquire about athletics and admissions recruitment information for Fall 2022													
	Students begin submitting their applications on a rolling basis													
Applicant	Students begin applying for scholarships													
	Students begin submitting their financial aid applications													
	Students receive admissions decisions for Fall 2022													
Admitted	Grad student receive financial aid offer letters													
	UG student receive financial aid offer letters													
	Student participate in orientation													
Enrolled	UG student deadline to submit housing deposits													
	New students register for Fall 2022 courses													
	Returning students register for Fall 2022 courses													
Academics	Students arrive on campus													
	Monitor retention and persistence													
Graduation	Graduation													
& Alumni	Alumni Engagement													

The table below shows the major work streams within the implementation plan. The implementation plan is built upon a timeline to launch the university by July 2022 with a phased implementation for continuous improvement. Refer to Appendix W for a detailed timeline of critical path items identified by working groups during the implementation planning phase.

Academic curriculum is being adjusted to provide for phased curriculum development review, and implementation, with full implementation of integrated curriculum targeted by August 2024. This allows additional time for increased faculty engagement, program specific accreditation, and most importantly improves the ability for new and current students to have clear paths to graduation.

The major upcoming activities to be completed over the first quarter of fiscal year 2021-2022 upon Board approval include the below. Based on the completion of these activities the timeline will be adjusted accordingly:

- Detailed plan for phased-in curriculum development and implementation and supporting technology integration plans
- Middle States submission of Complex Substantive Change Request (full detail is available in <u>Section 5</u> of this document)
- Organization charts at the division level (academic organization charts were distributed to faculty for feedback and are currently under review)
- Marketing and Branding strategy

Associated milestones for key aspects of the plan will be adjusted in support of the phased-in curriculum development and implementation, this includes, but is not limited to, information technology and student recruitment and enrollment.

INTEGRATION PILLARS	JAN – JUN 2021	JUL – DEC 2021	JAN – JUN 2022	JUL – DEC 2022+
Student Experience	<ul> <li>Scholarship options</li> <li>Introduce future students</li> <li>Tutoring services</li> <li>Support wellness</li> <li>Career Services</li> <li>Financial counseling</li> <li>Student fees</li> <li>Athletics program structure</li> <li>Common timeline/editorial calendar</li> <li>International services</li> <li>FYE and FYS</li> </ul>	<ul> <li>Scholarship options</li> <li>Athletics program structure</li> <li>Emergency/crisis</li> <li>DEI</li> <li>Marketing and communications</li> <li>Communication functions</li> <li>Intermediate website</li> <li>Brand identity</li> <li>Vendor contracts</li> </ul>	<ul> <li>Disability/accessibility services</li> <li>Testing resources and procedures</li> <li>Scholarships</li> <li>Academic Advisors</li> <li>Writing Center</li> <li>Admissions process for athletes</li> <li>Unified program array communication</li> <li>Student Code of Conduct/handbook</li> <li>Title IX compliance</li> <li>Publish catalog</li> </ul>	<ul> <li>Holistic advising</li> <li>DEI staff and affiliates</li> <li>Marketing campaign</li> <li>SIS changes</li> <li>Wellness support</li> <li>Media relations efforts</li> </ul>

INTEGRATION PILLARS	JAN – JUN 2021	JUL – DEC 2021	JAN – JUN 2022	JUL – DEC 2022+
Academics	<ul> <li>Integrated         academic         program array</li> <li>Academic         structure</li> <li>Common         academic         calendar</li> </ul>	<ul> <li>Academic program synthesis</li> <li>Virtual campus business model</li> <li>Recognitions and rankings</li> <li>Support services for virtual campus</li> </ul>	<ul> <li>Virtual campus academic readiness</li> <li>Academic catalog</li> </ul>	<ul> <li>SARA authorization for virtual campus</li> <li>Centers for Teaching and Learning</li> <li>Execute virtual learning RFP</li> </ul>
Institutional Accreditation	<ul> <li>Complex         Substantive         Change (CSC)         preliminary review     </li> </ul>	CSC request form	MSCHE board approval	MSCHE site visit
Regional SIS and Enrollment	<ul> <li>Determine ED requirements</li> <li>Common calendar</li> <li>Common admissions deadlines</li> <li>Technology platforms</li> </ul>	<ul> <li>Packaging and processing aid</li> <li>Class schedules</li> <li>Allocations/ modifications from ED</li> <li>Standardize scholarships</li> <li>Admissions communications</li> <li>Application launch</li> <li>Technology for Free Application on Federal Student Aid (FAFSA)</li> <li>Recruitment strategy</li> <li>Contracts/affiliation agreements</li> </ul>	<ul> <li>FAFSA and financial aid applications</li> <li>IT policy alignment</li> <li>Transcript development</li> <li>Data conversions</li> <li>Degree audit</li> <li>PHEAA requirements</li> <li>Bill and payment</li> </ul>	<ul> <li>Financial aid structure</li> <li>Financial aid disbursements</li> <li>FAFSA and financial aid eligibility</li> <li>Financial aid verification process</li> <li>Conversion to regional SIS</li> </ul>

INTEGRATION PILLARS	JAN – JUN 2021	JUL – DEC 2021	JAN – JUN 2022	JUL – DEC 2022+
Finance and Infrastructure	<ul> <li>Shared services model</li> <li>Purchasing processes</li> <li>Facilities management system</li> <li>Assess vendor contracts</li> </ul>	<ul> <li>Financial and enrollment projections</li> <li>Singular budgeting process</li> <li>Financial aid audit</li> </ul>	<ul> <li>Tuition and fee structures</li> <li>Foundations and Alumni Associations</li> <li>Student government associations impact</li> <li>Billing system</li> </ul>	<ul> <li>New SAP</li> <li>Single budget into SAP</li> <li>Content strategy</li> <li>Rating and lending agencies</li> <li>Prior year financial statement audit and Single Audit</li> </ul>
Human Resources			Integrated HR structure     Organizational structure	

Refer to  $\underline{\mathsf{Appendix}\ \mathsf{W}}$  for a detailed timeline of critical path items identified by working groups during the implementation planning phase.

In addition, the West integration submitted a preliminary timeline (included below with minor updates) as part of the MSCHE submission process, which is included within the critical path.

Critical Implementation Milestones	Estimated Date
Early notification of MSCHE	August 2020
Financial review	July - October 2020
State System Board of Governors affirmation of System Redesign direction	October 2020
Implementation planning process	October 2020 - April 2021
Creation and charge of implementation planning teams	October - November 2020
Early notification of Pennsylvania Department of Education	December 2020
Contact ED regarding any impact on Title IV	December 2020
State System Board of Governors interim review of implementation planning	January 2021
Submit CSC Preliminary Review Form to MSCHE VP	February 2021
State System Board preliminary approval of integration implementation plans	April 2021
Sixty-day public comment period	April - June 2021
State System Board final approval of integration implementation plans	July 2021
Submission of CSC request to MSCHE	September 2021
Implementation Phase 1	July 2021 - July 2022
MSCHE action	March 2022
Effective transaction date	July 1, 2022
MSCHE site visit	January - February 2023
MSCHE post-site visit Commission review and action	March 2023

#### 12. Additional Considerations and Conclusion

Based on the implementation plan, we expect the West integration to result in a student-focused, more sustainable integrated university that benefits the Commonwealth and honors the identities of the three integrating universities. Upon the Board's final approval, the integration will embark on the implementation plan to execute the recommendations herein.

While the integration shows a path forward, this path is still at risk. While university alignment is now actively underway through the Board's <u>University Financial Sustainability policy</u><sup>6</sup>, it is not enough. Long-term sustainability will require integration and a new partnership with the Commonwealth resulting in greater recurrent investment in the State System Universities and or its students.

Any implementation of this scale comes with risks. The below outlines the primary financial risks, which will need to be mitigated for long-term sustainability within the region for the students, families, and communities that we serve.

First, as noted in the financial section of this report, the starting position of the three universities is at risk (refer to Appendix C and Appendix V). Each university maintains an academic program array where revenues do not meet costs. Auxiliary operations and E&G run negative at two universities, with one barely breaking even. One time-funding for debt relief assists considerably in preserving the limited reserves in the West. The projections also show the limitations with the online net revenue contribution associated with labor costs. Finally, assuming appropriations were distributed solely by enrollment, projections show a required combined cross-subsidy of over \$11 million for the three universities within the integration (Appendix Y).

The financial projections shown in Appendix V are sensitive to assumptions having to do with enrollment growth, state funding, tuition actions, etc. The program array recommendations and the online initiative recommendations improve the position of the combined entity, which mitigates some of the risk when comparing scenarios of the individual universities without integration against integrated projections for net revenues (Appendix Y.3). The implementation plan recommendations and these scenarios also show integration as the only path forward in its ability to offer a more robust program array and student services.

Second, and equally important in the West, is the issue of the combined debt load as a proportion of revenues. Debt totals \$246 million (much of it in under-occupied residence halls), with \$22 million annual debt service which must be repaid irrespective of enrollment. The overall result is that the integrated university is unable to invest in the physical plant, thus exacerbating the approximate \$84 million in current deferred maintenance for near-term needs in E&G and auxiliary operations inclusive of athletics. Alleviating the financial pressures associated with the debt load requires an ongoing partnership with the Commonwealth. This could take many forms, including selected building acquisition and/or targeted support for debt service payments. Either would help improve net revenue and allow for investment in students and physical plant.

Finally, the financial projections assume no change in the distribution of state appropriated dollars, thus continuing cross-subsidies – cross-subsidies that other universities can no longer afford without impacting their students' success and their institutions' financial health. Alleviating the need for cross-subsidy in the West would require an additional \$11 million annually. Eliminating the need for cross-subsidy for the System as a whole would require \$46 million in annual appropriations.

Integration is the best path forward, as evident when comparing scenarios of the individual universities against integrated university projections for net revenues. Without integration, the ability to maintain the program array and invest in student success is limited, making the need for integration more pressing.

<sup>&</sup>lt;sup>6</sup> https://www.passhe.edu/inside/policies/BOG Policies/Policy%202019-01.pdf

#### Trajectories considered by the Board and their costs

It is important to note that prior to embarking on integrations, as part of due diligence, the System had meaningful discussions about the following possible actions concerning the future of the System (Appendix Y).

Trajectory Considered	Projected Cost(s)
Maintaining the three universities in their current operating models without implementation of the System sustainability policy	Between \$24 million to \$30 million in annual ongoing support, for a total of \$137 million for the five-year period.
Maintaining the three universities and requiring each to align cost with revenues	Between \$11 million to \$15 million in annual ongoing support, for a total of \$65 million for the five-year period.
under System sustainability policy, but not integrate	Requires additional targeted scholarships of between \$17 million to \$68 million to incentivize/maintain enrollments at two universities left with non-viable program arrays (as proven effective at Cheyney University with \$4.9 million annual investment in Keystone Scholarship).
Cease operations at selected universities	Requires legislative action and between \$100 million to \$287 million per university, for a total of \$660 million to offset closing costs.
Dissolve the relationships that make us a System, allowing universities to operate independently (e.g., as staterelated)	Increases cost of university operations, which take responsibility for shared functions (legal, labor relations, payroll), plus targeted investment in maintaining or closing most universities not capable of sustaining on enrollment-driven and existing state revenues.
Implementing the sustainability policy to align costs with	Standard ongoing support, projected to achieve balance by FY24.
revenues prior to integrating into a single accredited entity	West one-time start-up costs estimated at approximately \$14 million, aligned mostly to IT for the student information system changes and faculty stipends over the five-year period.
	Total one-time start-up costs, inclusive of support for both the integrations, estimated at \$29 million over the five-year period.

Closing selected universities and dissolving the System are neither desirable nor possible without legislative action. Of the remaining three trajectories, sequentially implementing the sustainability policy and integrating universities are the best path to financially sustainable operations that ensure affordable, high-quality education is available at each of the System's universities. Specifically:

- Only the integration plan allows for the ongoing investment necessary to support new academic programs, student supports, and growth into new student markets.
- Only the integration plan, through its deliberate focus on low-cost degree pathways, addresses student affordability issues outlined in <a href="Appendix C">Appendix C</a>. The data shows the System affordability advantage diminished from \$6,500 to \$1,500 per student per year between 2010 and 2019. To impact student affordability through state support requires investment totaling \$12 million annually for every \$1,000 reduction in net average student cost of attendance.

#### Conclusion

The implementation plan outlined in this report sets the stage for a transformed West integrated university that will be positioned to serve students, families, and the region for the future, enabling the continuation and expansion of high-quality, affordable educational opportunities that continue fulfilling the mission of the university and the System. This plan leverages the scale and resultant operational efficiencies achieved by combining the three universities, providing cost savings that allow us to reinvest in our students' success. It sets the stage for long-term viability focused on the students and regions these universities serve, while improving access to affordable, high-quality education that our students need to continue driving the regional and statewide economies. It is the beginning of the journey, and one, through the experience of building the work included here, that we have every confidence will be successful. With your support, we can, we must, and we will.

## **Acronyms and Definitions**

- AA: Associate of Arts
- AACSB: Advance Collegiate Schools of Business
- AAS: Associate in Applied Science
- ABET: Accreditation Board for Engineering and Technology
- Accr: Accreditation
- Act 50 or Act 50 of 2020: Public School Code of 1949 – Omnibus Amendment Act of Jul. 1, 2020, P.L. 558, No. 50
- AFSCME: American Federation of State, County, and Municipal Employees
- AMPT: Academic Master Planning Tool
- APSCUF: Association of Pennsylvania State College and University Faculties
- AS: Associate of Science
- ASN: Associate of Science in Nursing
- AY: Academic year
- BA: Bachelor of Arts
- BAS: Bachelor of Applied Science
- BFA: Bachelor of Fine Arts
- BIT: Behavioral Intervention Team
- BSAE: Bachelor of Science in Art Education
- BSBA: Bachelor of Science in Business Administration
- BSED: Bachelor of Science in Education
- BSW: Bachelor of Social Work
- BOG or Board: Board of Governors
- CA: Community Assistant
- Cal U: California University of Pennsylvania
- CAO: Chief Academic Officers
- CARES Act: Coronavirus Aid, Relief, and Economic Security Act
- CBA: Collective Bargaining Agreements
- CFP: Certified Financial Planner
- CIP: Classification of Instructional Program
- Clarion: Clarion University of Pennsylvania
- CLEP: College Level Examination Program
- Clery: Clery Act
- CMMS: Computerized maintenance management system

- CMS: Content management system
- CRRSAA: Coronavirus Response and Relief Supplemental Appropriations Act
- COA: Cost of Attendance
- COT: Council of Trustees
- CPP: Comprehensive Planning Process
- CRM: Customer relationship management
- CRNP: Certified Registered Nurse Practitioner
- CSC: Complex Substantive Change
- DCJ: Doctorate of Criminal Justice
- DEI: Diversity, equity, and inclusion
- DNP: Doctorate's in Nursing
- Donor/Alumni: Donors, Alumni Relations, and Foundations
- DPT: Doctor of Physical Therapy
- DSST: DANTES Subject Standardized Test
- E&G: Educational and general
- EAB: Education Advisory Board
- EADA: Department of Education Equity and Athletics Disclosure Act
- ED: US Department of Education
- EdD: Doctorate in Education
- Edinboro: Edinboro University of Pennsylvania
- EdS: Educational Specialist
- EEO: Equal employment opportunity
- EM: Enrollment Management
- EMSI: Economic Modeling Specialists Intl.
- ESRI: Environmental Systems
   Research Institution GIS mapping
   software
- F&A: Finance and Administration
- FAFSA: Free Application for Federal Student Aid
- FERPA: Family Educational Rights and Privacy Act
- FinAid: Financial Aid
- FTE: Full-Time Equivalent
- FY: Fiscal Year
- FYE: First-Year Experience
- FYS: First-Year Seminar
- GR or Grad: Graduate
- HEERF: Higher Education Emergency Relief Fund
- HR: Human resources

- HRIS: HR information system
- IT: Information Technology
- LMS: Learning Management System
- LR: Labor Relations
- MA: Master of Arts
- MACC: Masters of Accountancy Program
- MarComm: Marketing and Communication
- MBA: Master's in Business Administration
- MD: Maryland
- MEd: Master of Education
- MFA: Master of Fine Arts
- MM: Multi-modal
- MOU: Memorandum of Understanding
- MSCHE: Middle States Commission on Higher Education
- MSN: Master of Science in Nursing
- MSW: Master of Social Work
- NABITA: National Association for Behavioral Intervention and Threat Assessment
- NCAA: National Collegiate Athletic Association
- NE: Northeast region
- NJ: New Jersey
- NPC: National Panhellenic Conference
- NPHC: National Pan-Hellenic Council
- NY: New York
- OH: Ohio
- OOC: Office of the Chancellor
- OPEID: Office of Postsecondary Education Identification
- OPEIU: Office of Professional Employees International Union Healthcare Pennsylvania
- PA: Pennsylvania
- PACT: Pennsylvania Association of Councils of Trustees
- PD: Police Department
- PHEAA: Pennsylvania Higher Education Assistance Agency
- PIRSA: PA Intramural-Recreational Sports Association

- PK-12: Prekindergarten through Grade 12
- POA: Pennsylvania State System of Higher Education Officers Association
- POS: Point-of-sale
- PSAC: Pennsylvania State Athletic Conference
- PSECU: Pennsylvania State Employees Credit Union
- PSSU: Pennsylvania Social Services Union
- RA: Resident Assistant
- RFP: Request for Proposal
- RISE: Research Initiative for Scientific Enhancement
- RN: Registered Nurse
- SAI: Student Association
- SARA: State Authorization Reciprocity Agreements
- SCUPA: State College and University Professional Association
- SGA: Student Government Association
- SIS: Student information system
- SLT: System Leadership Team
- SPFPA: International Union, Security, Police and Fire Professionals of America
- State System or System: Pennsylvania's State System of Higher Education
- Support Services: Integration Support Services Group
- SWMD: State Wide Meet and Discuss
- TC: Transfer Certificate
- Tech: Technology
- UCR: Uniform Crime Reporting system
- UG and Ugrad: Undergraduate
- ULT: University Leadership Team
- UTECH: University Technology Services
- VP: Vice President
- WG: Working Group

# **Act 50 Quarterly Report Alignment**

The table below correlates the Act 50 requirements to the relevant appendix or appendices.

Act 50 Requirement	Appendix
(1) An overview of the financial position of the respective universities at the time of plan approval and the time of the report.	Appendix V: Financial Sustainability Analysis
(2) The operating budget and total budget for each university at the time of plan approval and at the time of the report.	Appendix V: Financial Sustainability Analysis
(3) The estimated amount of expenditures needed to support plan implementation at the time of plan approval and the cumulative amount of expenditures made to support plan implementation at the time of the report.	Appendix X: Implementation Costs
(4) The applicable organizational charts at the time of plan approval and at the time of the report.	Appendix T: Organizational Charts
(5) Full-time enrollments at the time of plan approval and at the time of the report.	Appendix O: Act 50 Reporting on Student Metrics and Analysis
(6) Graduation outcomes at the time of plan approval and at the item of the report.	Appendix O: Act 50 Reporting on Student Metrics and Analysis
(7) The cost of tuition, room and board and fees at the time of plan approval and at the time of the report.	Appendix O: Act 50 Reporting on Student Metrics and Analysis
(8) The average cost of attendance at the time of plan approval and at the time of the report.	Appendix O: Act 50 Reporting on Student Metrics and Analysis
(9) The number of faculty and non-faculty employees at the time of plan approval and at the time of the report.	Appendix P: Act 50 Reporting on Faculty Appendix Q: Act 50 Reporting on Staff
(10) The number of faculty and non-faculty employees by location at the time of plan approval and at the time of the report.	Appendix P: Act 50 Reporting on Faculty Appendix Q: Act 50 Reporting on Staff
(11) Each impact to faculty and non-faculty employee staffing, including, but not limited to, separations, reductions in force, reclassifications of job responsibilities or roles or reassignments to other universities within the system. The notification under this paragraph shall include an estimated financial impact for the current and subsequent two fiscal years.	Appendix P: Act 50 Reporting on Faculty Appendix Q: Act 50 Reporting on Staff

Act 50 Requirement	Appendix
(12) The faculty-to-student ratio and the faculty and non-faculty employee-to-student ratio at the time of plan approval and at the time of the report.	Appendix P: Act 50 Reporting on Faculty
(13) A list of academic programs that have been terminated or consolidated and an explanation of the reasons for termination or consolidation.	Appendix L: Act 50 Reporting on Academic Programs
(14) A list of new academic programs that have been approved and an explanation of the need for the programs.	Appendix L: Act 50 Reporting on Academic Programs
(15) The number of academic programs by location at the time of plan approval and at the time of the report.	Appendix L: Act 50 Reporting on Academic Programs
(16) A list of property that is for sale or has been sold and the value of the proceeds from the sale.	Appendix J: Act 50 Reporting on Property for Sale
(17) A list of administrative service consolidations and the value of savings resulting from the consolidations.	Appendix V: Financial Sustainability Analysis
(18) A list of outlining concerns related to the implementation of the plan on the community and affiliated organizations.	Appendix R: Act 50 Reporting on Affiliated Entities' and Communities' Concerns
(19) Any other information as requested by the chairpersons enumerated under this subsection.	N/A

## **Appendices**

# **Appendix A: Implementation Planning Process**

# **How Are We Pursuing Integration?**

#### JULY 2020 TO OCTOBER 2020

- Conduct review of financial impacts of potential integrations
- \* Act 50 report and recommendations presented to the BOG October 2020

#### OCTOBER 2020 TO APRIL 2021

Develop implementation plan(s)

# **APRIL 2021 TO JULY 2021**

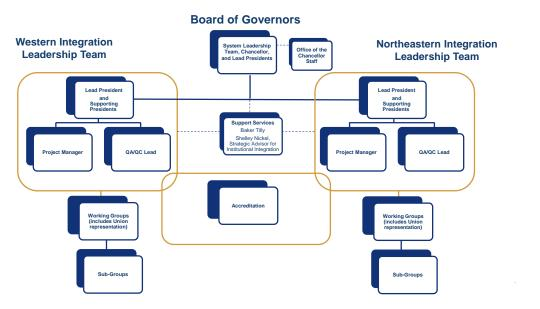
 Submit plan(s) for public comment (April 2021) and Board approval (July 2021)

# **JULY 2021 TO JULY 2022**

 Begin phased implementation plan with a Fall 2022 opening and continue development thereafter

1

# Implementation Planning Takes Place in the Regions...



2

# ...Through 29 Working Groups (and 215 Subgroups) **Focused on Key University Functions.**

Identified and populated initial working groups (WGs) with leads, co-leads, and subgroup members. Each WG has distinct charters and charges.

Pa	rallel Working Groups (One per Region)
1	Academics
2	Athletics
3	Communication and Marketing
4	Donors/Alumni Relations/Foundations
5	Enrollment Management
6	Facilities and Infrastructure
7	Finance and Administration
8	Human Resources and Labor Relations
9	Institutional Governance and Leadership
10	Technology

	Regional-Specific Working Groups									
	Western	Northeastern								
11 (	Online	14	Workforce Development and Non-degree Programs							
12 5	Student Affairs	15	Student Success, Services, and							
13 5	Student Success and Retention		Campus Life							
	Combined Working Groups									

	Combined Working Groups								
16	Accreditation								
17	Financial Aid								
18	State System Technology								
19	Human Resources and Labor Relations								

# Plus 215 Subgroups!

The Process Engages the Expertise of Our Stakeholder Groups...

WGs and subgroups were structured to meet the WG charges in accordance with a common framework that was customized in each region to ensure needed skills and expertise as well as constituency representation

# Western Integration As of 1/8/2021:

- 145 Managers
- 130 APSCUF Members
- 60 SCUPA Members
- 23 Coaches
- 21 AFSCME Members
- 13 Students (does not include advisory group)
- 11 Trustees
- 8 Affiliates (SAI, Foundation Members, PSECU Reps, Military, etc.)
- 4 Alumni (Non-Employee)
- 2 SPFPA Members
- 2 POA Members
- 1 OPEIU

421 total individuals serving on working groups and subgroups

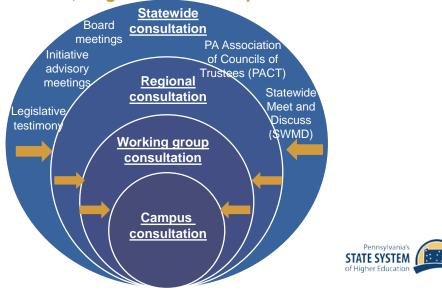
## **Northeastern Integration**

#### As of 1/8/20201:

- 166 Managers
- 279 APSCUF Members
- 10 Trustees
- 10 Affiliates (BU and LHU Foundation, BU CGA Affiliate)
- 38 SCUPA Members
- 1 SPFPA Members 1 OPEIU Member 9 Coaches
- 72 AFSCME Members
- 3 Trustee Students
- (Does not include nonemployee alumni or POA members)

589 total individuals serving on working groups and subgroups

# ...and Involves Extensive Consultation at Statewide, Regional. and Campus Levels.



# **Appendix B: 2021 Annual Accountability Report**

The 2021 Annual Accountability Report (i.e., Appropriations Request) was published on March 3, 2021, and includes information regarding the contributions State System universities make to the Commonwealth of Pennsylvania and the challenges confronting the State System. Refer to <a href="https://www.passhe.edu/Shared%20Documents/FINAL\_AppropsBook\_3Mar2021.pdf">https://www.passhe.edu/Shared%20Documents/FINAL\_AppropsBook\_3Mar2021.pdf</a>.

## **Appendix C: West Integration Financial Challenges**

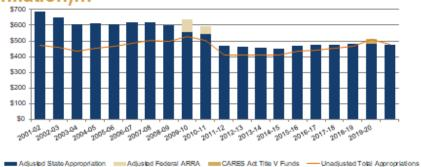
The following excerpt details the review of structural trends, impacts on the State System and university financial health, and State System trajectories.

# **Review of Structural Trends**

The challenges we are facing



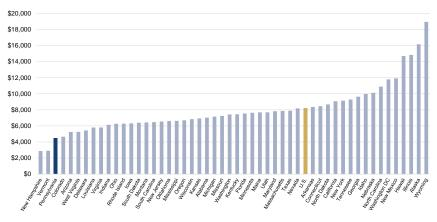
As State Funding Has Declined (annual state appropriations to State System adjusted for inflation)...



Although Pennsylvania has increased funding in recent years, current funding is down \$210 million (31%) since 2001, when adjusting for inflation.

"Inflation adjustment based on CPI-U through 2019-20, and 2020-21 inflation of 0.9% per Congressional Budget Office projection. Does not include CARES Act funding.

# **Educational Appropriations per FTE State Comparison**



At this funding level, Pennsylvania ranks 48<sup>th</sup> of 50 states in terms of educational appropriation per student FTE, representing a decline from FY 2018, where Pennsylvania was ranked 47<sup>th</sup> (Figure 17).

Pennsylvania is ranked 47<sup>th</sup> in net tuition per FTE, spending \$3,719 per student less than the 50-state average.

Source: State Higher Education Education Executive Officers Association FY 2019 State Higher Education Finance Report

5

# And the System Has Shifted Cost Burden to Students, Driving Up Price of Attendance

History of Price of Attendance with Average Federal, State, and Institutional Grants For Typical New In-State Undergraduate Living on Campus

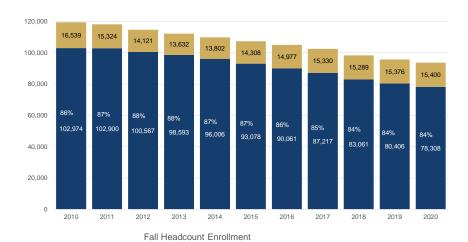


Growth in room and board costs outpaces tuition and fees.

Sources: Costs - Annual Data Collection, State System Data Wirefraces, Grantis: The Integrated Postsecondary Education Data System. Nation: Tuttim to the standard Indian os approved by the Soard of Governors. Room and Soard rates are swange of most common university rates. Average grants include Sealest, states, lock, and indicationing parties, suchesterings, and water-indications.



## **Driving Enrollment Down (by 21% since 2010)**

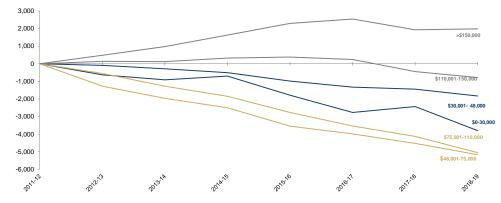


Decline is 27% without West Chester University, which has grown

■Undergraduate ■Graduate

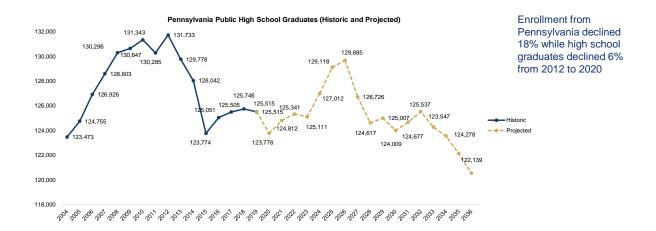
# Particularly Amongst Students from Low- and Middle-Income Families (the students public higher ed was created to serve)

#### Change in Fall In-State Degree/Certificate-seeking Undergraduate Headcount by Family Income Level For those who completed the FAFSA and received any aid

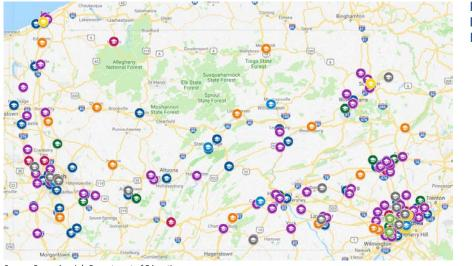


Source: Census Student and Annual Financial Aid Data Collection, State System Student Data Warehouse

# Demographic Trends Contribute But Account for Only A Fraction of the Loss (change in size of high-school-leaving population)



## So Does the Competitive Higher Ed marketplace



Source: Pennsylvania's Department of Education

#### Nearly 250 Institutions Offer Degrees in PA

- State Sytem
- Community Colleges
- State-Related
- Thaddeus Stevens
- Private State-Aided
- Private Colleges/Universities
- Theological Seminaries
- Private 2-Year Colleges
- Specialized Associate Degree Institutions
- Out-of-State Provider

8

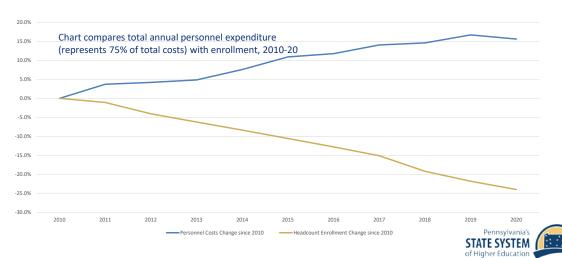
# But the Greatest Driver Appears to be Price (the State System's average net price of attendance is up 62.4% 2009-10 to 2018-19)

Average net Price (Cost of Attendance minus Average Grants)	2009-10	2010-11	2011-12	2012-13	2013-14	2014-15	2015-16	2016-17	2017-18		Percentage Change from 2009- 10 to 2018- 19
State System	\$12,807	\$14,078	\$15,342	\$16,304	\$16,333	\$17,696	\$18,482	\$19,763	\$20,270	\$20,799	62.4%
PA State Related	\$19,330	\$20,577	\$19,983	\$20,620	\$20,868	\$21,676	\$21,471	\$21,835	\$22,504	\$22,428	16.0%
PA 4 Year Privates	\$21,028	\$22,007	\$22,457	\$23,220	\$23,382	\$22,748	\$22,651	\$22,968	\$23,296	\$23,496	11.7%
National 4 Year Public	\$11,641	\$11,966	\$12,631	\$13,032	\$13,143	\$13,497	\$13,746	\$13,957	\$14,033	\$14,294	22.8%

The trend has significantly reduced State System universities' affordability advantage in PA.

C

# **Trends Are Devastating Financially. Fewer and Fewer Students Carry the Burden of Fixed and Growing Costs**



# Impacts on System and University Financial Health

The problem we are trying to solve



## **Annual Operating Margins Weaken**



\*Threshold goal is recommended by National Association of College and University Business Officers and is industry standard; calculation was slightly modified beginning 2014/15 based on KPMG methodology; prior data reflects Moody's methodology. The State System's goal\* is for each university to achieve a 3-year rolling average operating margin of at least 2-4%.

The operating margin has declined in all but the most recent year and is still overall less than the 2-4% goal.

In 2019-20, operating margins at 11 universities were below 2%, compared to 5 universities in 2015-

2019-20 reflects deposit of Coronavirus Aid, Relief, and Economic Security (CARES) Act Funds (June 2020) – funds which were already spoken for (and inadequate to meet COVIDrelated impacts.)

Source: SAP, Business Warehouse

## As Do Primary Reserve Ratios



The State System's goal\* is for each of its universities to have a reserve 3-year rolling average of 40%.

The ratio for the System overall has declined in recent years.

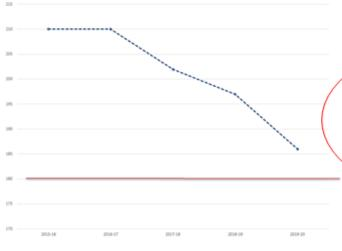
In 2019-20, 9 universities were below 40%, compared to 5 in 2015-16.

"Threshold goal recommended by the National Association of College and University Business Officers and is industry standard. Primary Reserve Ratio: Expendable financial resources (unrestricted plus temporary restricted) divided by annual operating requirements (total expenses).

Source SAP; Business Warehouse

#### 10

# And Minimum Reserve (days cash\* on hand)



The State System's goal\* is for universities to have reserves on hand for 180 days of operations.

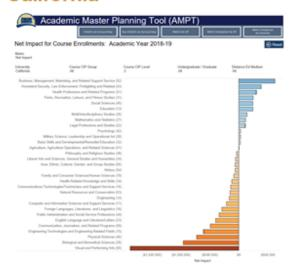
#### In 2019-20:

- 10 universities have lower minimum reserves than in 2015-16
- Half do not have 180 days reserves on hand
- Three have less than three months (90 days)

"Threshold goal recommended by the National Association of College and University Business Officers and is industry standard. Includes System loans, where applicable.

Source SAP; Business Warehouse

#### California



Net financial impact of academic program array (19/20)

Fall/Spring: (\$6.2M) ALL terms: (\$2.3M)

Fall Headcount Enrolment trend since 2010: -27%

Estimated Actual 6/30/20 6/30/22 Unrestricted net position: \$23.3M \$16.8M \$.6M Change in net position: +\$5.9M

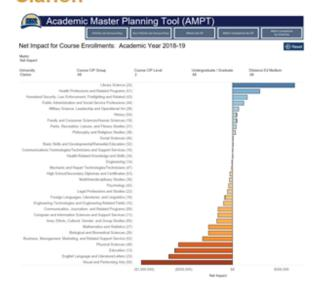
(From \$17.4M in 2015)

Total bond debt (6/30/20): \$137.9M Current FY 20/21 debt service for E&G:\$3.4M Current FY 20/21 debt service for Auxiliary: \$7.5M

Average occupancy of residence halls: 79.8% Auxiliary operations FY 18/19 (Pre-COVID): (\$1.6M)

2019/20 subsidy to other universities: \$1.0M

#### Clarion



Net financial impact of academic program array (19/20)

Fall/Spring: (\$3.6M) ALL terms: (\$3.3M)

Fall Headcount Enrolment trend since 2010: -39%

Actual Estimated 6/30/20 6/30/22 \$4.4M -8.3M Unrestricted net position: Change in net position: -\$18.2M -30.9M

(from \$22.5M)


Total bond debt (6/30/20): \$5.3M Current FY 20/21 debt service for E&G:\$102.6K Current FY 20/21 debt service for Auxiliary: \$810.9K\*

Average occupancy of residence halls: 79.5% Auxiliary operations FY 18/19 (Pre-COVID): \$158K

2019/20 subsidy from other universities: \$5.2M

\*affiliate also holds bond debt for housing which is backed through a master lease)

#### **Edinboro**



Net financial impact of academic program array (19/20)

Fall/Spring: (\$6.5M) ALL terms: (\$5.1M)

Fall Headcount Enrolment trend since 2010: -50%

Actual Estimated 6/30/20 6/30/22 Unrestricted net position: \$12.6M -\$13.7M Change in net position: -\$30.3M -\$56.6M (from \$42.9M in 2015)

Total bond debt (6/30/20): \$115.8M Current FY 20/21 debtservice for E&G: \$1.4M Current FY 20/21 debtservice for Auxiliary: \$8.9M Average occupancy of residence halls: 72.8% Auxiliary operations FY 18/19 (Pre-COVID): (\$6.5M)

2019/20 subsidy from other universities: \$5.1M

# System Trajectories Considered

System Redesign could have taken any number of paths, as laid out in the risk assessment framework presented to the Board of Governors at its meeting in July 2020



# Potential trajectories for System Redesign, as reviewed by Board 7/20

Trajectories	Potential Benefits	Associated Risk(s)
Dissolve the system; universities would fend for themselves; operate more like state-related	Eliminates financial pressures resulting from cross-subsidies and system loans; relaxes / eliminates non-compete constraints, e.g., academic programming, enrollment/recruitment	Requires legislative action  Shared activities (benefits, payroll, retirement) would have to be performed by each university, increasing costs; absent significant ongoing targeted state investments, selected universities are unlikely to succeed (see risks under "cease operations")
2. Cease operations at some universities	Eliminates universities operating at annual net loss and the financial drain on the system, which is required to cover losses	At minimum requires legislative action to buy down the closing costs that the system can't meet  Devastating socio-economic impact on regional economy, e.g., job loss, access to skilled workforce
3. Substantially increase state funding	Maintains affordable postsecondary pathways across all regions of PA, and critical engines of social mobility and economic devpt	Requires ongoing commitment from the State to fundamentally adjusted funding level with ongoing incremental growth
4. Maintain the current path - July 2202 (operate 14 independently accredited universities with terms of Board's sustainability policy)	Enables continuity of operations mitigating immediate need for transformational changes represented by integration, and options 1, 2, and 5	Absent significant ongoing increase in state appropriations, sustainability operations force reduction in program breadth, further depressing enrollments and place greater financial pressure on other system universities through use of system loans, cross subsidy
5. Pursue university integrations	Enable all universities sustainably to continue residential experiences for traditional students while maintaining their identities, expanding academic opportunities, improving student outcomes, serving new markets	Identified below and including ongoing state appropriation, debt level, labor costs, enrollments, etc.

## **Appendix D: Integrations Initiative Charters**

# System Redesign: Integrations Integrations Initiative Charter November 12, 2020

#### **Document Purpose**

This charter defines the purpose and organizational structure of the State System Redesign integrations initiative and outlines the roles of groups involved.

Act 50 requires the Board of Governors receive a report and recommendation from the Chancellor inclusive of an implementation plan. The components of this document align to the requirements of the Act and provide the structure to be used to complete the work and present to the Board of Governors.

#### Initiative Purpose, Rationale, Goals and Objectives, and Guiding Principles

#### **Integrations Initiative Overall Purpose and Rationale**

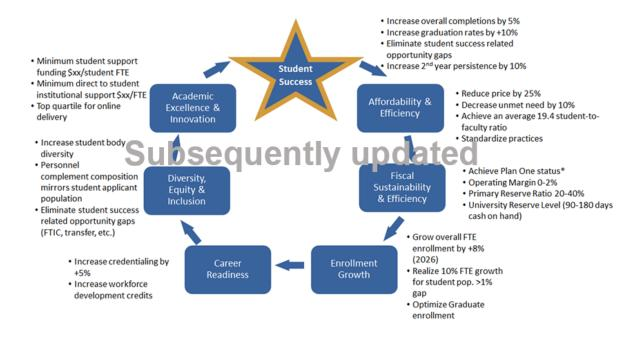
- Maintain or expand high-quality educational opportunities for students across Pennsylvania
- Improve and expand access, affordability, and success for all students
- Honor and engage local identity and key stakeholders (trustees, alumni, affiliates, donors, etc.)
- Meet regional economic and workforce needs
- Position institutions for growth, including in new markets
- Realize cost savings
- Leverage talented faculty and staff

#### **Selected Integrations Purpose and Rationale**

- Potential to Serve More Students, Grow into New Markets: The integrations will allow growth
  into adjacent markets by combining the capacities of integrating institutions, which enables them
  to compete in the marketplace more effectively than if they stand alone.
- Strong Regional Proximity: Integrated universities must be able to sustain face-to-face instruction with a "single" or integrated faculty and administration. While a great deal can be done remotely, students involved in residential education have an expectation for an on-campus experience. Regional proximity also leverages the universities' deep roots in their surrounding communities and, by working together, they can provide essential pathways into sustaining careers for people in those communities.
- Opportunity for Cost Savings and Program Alignment: Integration design will begin with a rigorous analysis of the academic program arrays, staffing structures, and potential cost savings that result from the integration process, thus enhancing financial sustainability.

#### **Goals and Objectives**

- Goals: Specific, desired future outcomes of the integration with measurable metrics for August 2022 and August 2026
- Objectives: Annual targets, action steps, and desired outcomes to achieve the goals



**Integration Guidelines** – Fundamental considerations to incorporate in all aspects of integration implementation planning to guide the recommendation and decision-making processes.

#### **Guiding Principles**

- Academic Excellence and Innovation Maintain or expand high-quality educational
  opportunities for students. Leverage talented faculty and staff. Establish robust program pathways
  among universities, schools, and community colleges.
- **Student Success** Provide access to high-value, relevant educational experiences that prepare students in a timely manner for pathways to successful lives and careers.
- Enrollment Growth Position institutions for growth, including in new markets.
- Affordability Consider affordability from the students' perspective and embrace pricing flexibility strategies.
- **Efficiency and Fiscal Sustainability** Provide students the full breadth of academic programming, while realizing greater regional efficiency and cost savings.
- Diversity, Equity, and Inclusion Create environments that recognize differences, and provide appropriate and equitable systems that foster positive outcomes for all students, and eliminate gaps that persist in relative performance of different student groups. Honor and engage local identity and key stakeholders.
- Career Readiness/Development to Meet Regional and Commonwealth Needs Meet regional and economic work force needs. Strengthen connections to workforce with pathways, experiential learning, career services, adult learning, and post-traditional.

#### **Organizational Methodology**

- Start with the end in mind.
- Innovate to unique, sustainable, and efficient solutions in all areas.
- Guide recommendations development using established goals and objectives around student success, affordability, and high-quality education.
- Recommend actions to create single, integrated universities with common or standard processes
  and approaches, tightly integrated functions with respect to people, organizations, systems,
  policies, and approaches, and, where appropriate, joint supporting functions between the newly
  integrated universities.

- Focus on the critical path to August 2022; identify other opportunities for a phased-in implementation approach.
- Design for long-term sustainability with cost savings/return on investment (over a ten-year time horizon and beyond).
- Consider all topics/areas; nothing is off-limits.
- Coordinate among integrating institutions to align processes and methods (where possible) to create synergies and identify opportunities.

#### **Expectations and Deliverables**

- Develop recommendations and suggestions to inform final leadership decision making.
- Where multiple views exist, bring forth alternatives and pros/cons.
- Represent your subject matter expertise, not your current university.
- Listen with respect to everyone's opinion and keep a sense of humor.
- Consider all ideas.
- All deliverables will be met by established deadlines.
- Engage and consult with key stakeholders and promote transparency.
- Confidentiality will be maintained in all working group discussions and understanding that decisions are not final until appropriate protocols are followed.
- Focus on data-informed decision making.
- Confirm existing information; assess if additional information is needed before creating something new. (Don't recreate the wheel.)
- Seek opportunities to identify and consider impact of recommendations on non-integrating universities.

#### Scope, Roles, and Responsibilities

#### **Scope and Assumptions**

- West Integration: California University of Pennsylvania, Clarion University, and Edinboro University
- Northeast Integration: Bloomsburg University, Lock Haven University, and Mansfield University
- **Assumptions** include that each integration entails:
  - One leadership team
  - o A single faculty and staff
  - A single program array
  - A unified enrollment management strategy
  - o A single, combined budget
  - o One reporting relationship through the Chancellor to the Board
  - A single accredited entity

#### **Key Roles and Responsibilities**

- System Leadership Team (SLT): Chancellor, Vice Chancellor and Chief Academic Officer, Executive Vice Chancellor, Deputy Chancellor, Strategic Advisor for Institutional Integration and West and Northeast Integration Lead Presidents
  - The Chancellor serves as the initiative sponsor; sets the strategic direction, objectives, and funding for integrations; approves integration plans for consideration by the Board of Governors, and serves as the "face" for the System for the integration effort
  - The Integration Lead Presidents collaborate with the Office of the Chancellor (OOC) staff to create and oversee development of integration planning deliverables from planning frameworks adopted by ULTs; and serve as the escalation point for ULT-identified risks, issues, and decisions

#### University Leadership Teams

- West Integration: West Integration Lead President, Presidents, Project Manager and Quality Manager, CAO, VP of Finance and Administration, and designated functional Working Group Co-Leads
- Northeast Integration: Northeast Integration Lead President, Presidents, Project Manager and Quality Manager, CAOs, VPFAs, and designated functional Working Group Leads/coleads
- ULTs provide input to the System Leadership Team in developing a planning framework and implementation approach; creating and overseeing implementation planning in each integration group, including populating, overseeing, and integrating deliverables produced by, and acting as the review/evaluation point for risks, issues, and recommendations generated by, underlying Working Groups; packaging and transmitting deliverables to the SLT; engaging with the SLT in resolving questions and issues arising therefrom
- Integration Support Services Group (Support Services): Strategic Advisor for Institutional Integration; Baker Tilly team members serving in advisory and support roles, including liaisons to Working Groups, Program Management Lead, Lead Engagement Partner, West and Northeast Project Managers, Project Management Senior Consultant, and subject matter experts
- Office of the Chancellor: In the integration process, staff from the Office of the Chancellor will:
  - Serve as a resource, in support of the integration work
  - Provide guidance about how options being considered integrate with and/or impact systemwide strategies, directions, and/or policies, and escalate issues as necessary to the system leadership team
  - o Ensure compliance with all applicable laws, policies, and contractual obligations
  - o Ensure consistency in messaging and approach where appropriate across integration teams

At the request of a working group's lead, OOC Staff may (but are not required to) participate in parallel and regional-specific working groups.

OOC staff may play a greater leadership role in combined working groups where they are established to consider issues with potential for specific, direct system impacts (e.g., technology, labor relations)

#### **Detailed Responsibilities**

The ULTs (West and Northeast) share identical roles and responsibilities. Each group is charged with undertaking a collaborative, consultative process for planning an effective integration design and implementation strategy for each of the three integrating university groups, forwarding these to the SLT for review and consideration by the Chancellor and ultimately consideration by the Board of Governors. This includes the following activities:

- Designating specific Working Groups to draft considerations to inform the integration design and implementation plan for key functional areas and overseeing the process of populating membership among the Working Groups, specifically:
  - Building a membership matrix that defines the organization of the Working Groups, including needed skillsets and subject matter expertise, constituencies represented, and number of representatives
  - Inviting nominations for Working Group leads/co-leads/members/subgroup members based on shared governance considerations, specifically requesting that stakeholder groups provide multiple nominees from which final appointments will be selected
  - Appointing co-leads for Working Groups to serve as the primary liaisons and representatives between the ULTs and Working Groups; the co-leads of the Working Groups are responsible for:
    - Building a subgroup membership matrix that specifies needed skillsets and subject matter expertise, constituencies represented, and number of representatives, to inform the ULT's invitation for subgroup nominations
    - Collaborating with the ULT to select subgroup members for Working Groups

- Leading the Working Groups to set the subgroup charges (aligned with the Working Group charges)
- Sharing information with both Working Group members and subgroup leads to enable updates to their constituencies
- Supporting adherence to the integration guiding principles, maintaining confidentiality, and providing representative, collaborative, constructive input
- Supporting Working Group leads by inviting nominations for subgroup members
- Sharing information to support Working Groups leads' ability to:
  - Provide updates to their Working Groups on the broader initiative plans and progress and
  - Support their Working Group members' in fulfilling their responsibilities to update their constituencies
- Establishing a tone at the top of positive support for the integration work and implementation plan
- Supporting Working Groups to adhere to the integration planning timeline and achieve assigned objectives
- Collaborating regularly with the other ULT to identify initiative efficiencies, align integration approaches, and leverage synergies among Working Groups
- Using Working Group recommendations to design a recommended detailed future state of the three integrating entities, including vision, mission, goals, objectives, organizational charts, academic program array, and communication and implementation plans
- Consulting with the SLT and collaborating with Support Services on initiative progress and communication plans
- Collaborating with the SLT's Communication Office to proactively prepare communications to stakeholders regarding the integration initiative and implementation planning
- Socializing the integration implementation plan with stakeholders and refining the plan as necessary

The SLT serves as the executive champion of the integration project, regularly coordinating with the West and Northeast ULTs to act as the final decision-making body. The SLT provides strategic direction and milestones, monitors progress, and considers benefits, opportunities, and synergies that can expand beyond the six institutions involved in the integration to the entire System. Specifically, the SLT supports the West and Northeast ULTs in adhering to the integration timeline and planning their respective groups' activities to achieve the purpose, goals, and objectives of the integrations, including assessing the design of the future state entities against the mission and strategic plan of the State System as a whole.

The Integration Support Services Group provides advisory support for the SLT and both ULTs. Specifically, Support Services will assist with:

- Maintaining overall initiative project plans and timelines
- Providing frameworks, tools, templates, and timelines to support the integration planning
- Drafting and/or advising on key initiative deliverables
- Providing higher education subject matter expertise upon request
- Facilitating planning and status meetings with the SLT and both ULTs
- Supporting regular meetings to review activities and progress
- As needed, facilitating working sessions with the SLT, ULTs, and other key stakeholders to design detailed future states of the integrating universities
- Supporting the analysis and assessment of various optimization scenarios, including required changes and impacts, and helping with subsequent updates to any necessary financial projections
- Supporting the creation of before and after organizational charts for the two ULTs
- Assembling implementation plans based on the future state, facilitating processes to obtain and incorporate feedback, and finalizing the implementation plan and timeline
- Supporting preparation for the Spring 2021 Board of Governors' meeting and public hearings

#### **Key Deliverables and Timelines**

The following deliverables will be drafted per Act 50:

- Integration Report and Recommendation including goals and objectives. The report will outline the recommendations from each of the Working Groups.
- Impact Analysis based on the recommendations, the impacts on students, faculty, staff, community and governance will be provided.
- Organization Analysis including before and after organization charts.
- Financial Projections based on recommendations and timelines to implement.
- Implementation plan which outlines the major tasks and associated timeframes to implement the integrated university by August 2022.

Due dates for the working group deliverables will be phased in based on both Act 50 and MSCHE requirements.

Upon approval by the SLT, the project timeline to complete the work per Act 50 will be located at the Integrations SharePoint site.

# System Redesign: Integrations Integration Working Groups Charter November 12, 2020

#### **Document Purpose**

This document defines the roles and responsibilities of integration Working Groups designated by the West and Northeast Integrations for the State System integration initiative. It articulates the purpose, goals, principles, scope, roles, and deliverables with which the Working Groups are charged.

#### **Purpose and Rationale of the Integrations**

See Overall Integrations Initiative Charter

#### **Goals and Objectives**

See Overall Integrations Initiative Charter

#### **Guiding Principles**

See Overall Integrations Initiative Charter

#### **Key Roles and Scope**

Parallel Working Groups - The following Working Groups will exist for each integration:

- Academics Working Group
- Athletics Working Group
- Communication and Marketing Working Group
- Donors/Alumni Relations/Foundations Working Group
- Enrollment Management Working Group
- Facilities and Infrastructure Working Group
- Finance and Administration Working Group
- Human Resources and Labor Relations Working Group
- Institutional Governance and Leadership Working Group
- Technology Working Group

#### Regional-Specific Working Groups – The following Working Groups will be unique:

- Online Working Group (West only)
- Workforce Development and Non-degree Programs Working Group (Northeast only)
- Student Affairs Working Group (West only)
- Student Success and Retention Working Group (West only)
- Student Success, Services, and Campus Life Working Group (Northeast only)

#### **Combined Working Groups** – The following Working Groups will be combined:

- Accreditation Working Group
- Financial Aid Working Group
- State System Technology Working Group
- Human Resources and Labor Relations Working Group

**Key Roles and Terminology:** The following outlines the governance structure overseeing the integration Working Group activities (see responsibilities outlined in the Overall Integrations Initiative Charter for the groups below) and key terminology:

- ULT West Integration Group: West Integration Lead President, Presidents, Project Manager and Quality Manager, CAO, VP of Finance and Administration, and designated Working Group Leads
- **ULT Northeast Integration Group:** Northeast Integration Lead President, Presidents, Project Manager and Quality Manager, CAOs, VPFAs, and designated Working Group Leads

- ULTs are responsible for identifying the specific Working Groups who will draft considerations for the integration and implementation plan for each key functional area, while engaging appropriate stakeholders throughout the process
- Specifically, the ULT is charged with:
  - Building a membership matrix that defines the organization of the Working Groups, including needed skillsets, subject matter expertise, constituencies represented, and number of representatives
  - Overseeing nominations for Working Group members/subgroup members based on shared governance considerations, specifically requesting that stakeholder groups provide multiple nominees from which final appointments will be selected
  - Appointing leads/co-leads for Working Groups to serve as the primary liaisons and representatives between the ULT and Working Groups
  - o Sharing information to support Working Groups leads' ability to:
    - Provide updates to their Working Groups on the broader initiative plans and progress and
    - Support their Working Group members' in fulfilling their responsibilities to consult with their stakeholder constituencies
- Individual Working Groups: Identified leaders per Working Group with relevant supporting Working Group members from each Integration's three institutions
  - Provides input to ULTs in developing the implementation approach; engages in planning and analysis in key functional planning areas (e.g., academic programming, student supports, leadership/governance, etc.); prepares deliverables for and transmits to ULT; engages iteratively with ULT, resolves questions and issues arising therefrom
- Integration Support Services: Strategic Advisor for Institutional Integration; Baker Tilly team
  members serving in advisory and support roles, including liaisons to Working Groups, Program
  Management Lead, Lead Engagement Partner, West and Northeast Project Managers, Project
  Management Senior Consultant, and subject matter experts
- Key terminology will be accumulated and shared on the Integrations project SharePoint site

#### **Working Group Roles and Responsibilities**

The Integration Working Groups for the two Integrations are charged with developing recommended integration plans for their key functional areas. These integration plans should include recommendations for concrete multi-year, measurable goals that align with the Integration Initiative goals and objectives.

Each Integration Working Group will be led by leads and co-leads. The leads and co-leads of the Working Groups are responsible for:

- Building a subgroup membership matrix that specifies needed skillsets and subject matter expertise, constituencies represented, and number of representatives, to inform the ULT's of the subgroup nominations
- Collaborating with the ULT to select/confirm subgroup members for Working Groups the Working Groups to set the subgroup charges (aligned with the Working Group charges)
- Sharing information with both Working Group members and subgroup leads to enable consultation with their constituencies
- Supporting adherence to the integration guiding principles, maintaining confidentiality, and providing representative, collaborative, constructive input

The Integration Working Groups may compose operational subgroups as needed to complete the work, and will be responsible for developing and communicating the charge of those specific subgroups and assigning subgroup members. Together, the Integration Working Groups and subgroups will address the following for their functional areas:

Incorporate the guiding principles into all decision-making processes and recommendations

- Draft considerations to inform the integration design and implementation plan that address the specific milestones, topics, and questions outlined in the Working Group charge for the specific functional area
- For all recommendations, Integration Working Groups should identify the impact of the recommendation based on the following categories with associated required changes, benefits, and risks:
  - People Student, faculty, staff, governance (e.g., trustees, organizations) individuals impacted by the change and any know required activities to support the change (classification, side letter changes, training etc.)
  - Process Policy, procedures, contracts, partnerships, etc. that support the current state which would have to be changed to support the recommendation
  - Technology Systems, support, applications that support the recommended changes and if any updates would be required
  - Finance Required funding to implement or lead to a cost savings
  - o Physical Assets Physical assets (buildings) that would be impacted by recommendations
  - Compliance and Legal Federal, state, and local laws, regulations, and other requirements that would need to be changed to implement the recommendation
  - Community Known community stakeholders impacted by the recommendation
  - Benefits Anticipated benefits associated with the recommendation linked to goals and objectives, if possible
  - o Risk Known risks associated with implementation of the recommendation

Support Services provides consultative support for the SLT, West and Northeast ULTs, and the Working Groups. Specifically, Support Services liaisons' interactions with the Working Groups include participating in and, as requested, facilitating Working Group meetings, supporting and reviewing draft deliverables from the Working Groups as needed, communicating opportunities to leverage successful practices used by other Working Groups, and providing advisory subject matter expertise for Working Group meetings as needed.

#### **Key Deliverable Templates and Timelines**

Deliverables should follow the defined review process outlined by the ULT for submission to the SLT. All deliverables should be worked on collaboratively on the Integrations project SharePoint site. Each recommendation from the deliverable should be provided into the overall recommendation spreadsheet, to include the following components:

- Item number
- Fiscal year task
- Required fiscal year implementation date
- Recommendation name
- Recommendation key components
- Key dependencies
- Date submitted Impacts:
  - People
  - o Process
  - Technology
  - o Finance
  - Physical Assets
  - o Community
  - Compliance and Legal
  - Benefits
  - o Risk

## **Appendix E: Working Group Charges**

Regional leadership teams drove the implementation planning in the Northeast and West regions by forming a total of 29 working groups: 10 parallel groups in each region, 5 region-specific groups, and 4 joint (cross-regional) groups, working together on issues that are common across the regions. Leadership drafted charges for each working group that included specific milestones, questions, and goals to be addressed by each working group specifically. These charges are available online:

https://www.passhe.edu/SystemRedesign/groups/Pages/default.aspx.

## **Appendix F: Goals, Objectives, and Measurements**

Initial goals and objectives for integrated universities for 2026 and beyond were presented to the Board of Governors in the February 2021 meeting. Simultaneously, working groups evolved aspirational goals and metrics to evaluate progress towards these goals, as described in the framework below.

These goals are aspirational and identify areas of potential focus as highlighted by working groups. In some cases, the suggested target may be a reach, but we believe these are the goals we should seek to achieve long-term. Both regions will use this framework to set specific annual targets and execution plans toward these outcomes.

Aspirational Goal	Objectives/Focus for Metrics/Targets	Measurements/Cumulative Impact (2026)
Student Success		
Achieve and maintain graduation rate	High-impact student success practices	<ul> <li>Improve 6-year graduation rate by 1% annually from average rate of integrating universities</li> </ul>
improvement of 1% annually over average of the integrating institutions	<ul> <li>Efficacy of advisement and interventions</li> <li>Early alerts</li> <li>Mental health/behavioral interventions</li> </ul>	<ul> <li>Retain 70% of students referred to behavioral intervention teams</li> <li>90% academic intervention success rate</li> </ul>
	Orientation program involvement	<ul> <li>99% of new students participate in orientation</li> </ul>
Eliminate opportunity gaps	Underrepresented students <sup>7</sup> enrollment and persistence	<ul> <li>Improve enrollment and persistence by 10%</li> </ul>
	Unrestricted retention funding	<ul> <li>Address financial-related retention issues for underrepresented students via grants</li> </ul>
Improve retention rates	Transfer student support	• 20% more retained transfer students
<ul> <li>Improve 2<sup>nd</sup> year student retention rate by 4% over baseline</li> <li>Achieve overall retention rate of 4% higher than integration average</li> </ul>	<ul> <li>High-impact student success practices (interventions only)</li> <li>Advising/coaching</li> <li>Coordinated behavioral interventions</li> </ul>	<ul> <li>Increase 2nd year retention by 1% annually from FY23 baseline results.</li> </ul>
	Participation in FYS	<ul> <li>100% new student participation</li> </ul>
	Participation in learning communities (if applicable)	<ul> <li>Increase at-risk student participation in learning communities by 20%</li> </ul>
Increase student	Mentorship program optimization	• 100% new student participation
involvement	Apprenticeship/internship opportunity expansion	<ul> <li>Increase participation by 10%</li> </ul>
	Co-curricular involvement	<ul> <li>Reach 60% Undergraduate (UG) participation in co-curricular opportunities</li> </ul>
<b>Enrollment Growth (by 2026)</b>		
Grow overall enrollment by 8%	Growth through expanded academic access and	<ul> <li>300-400 new students (each integration) or 1.5% enrollment growth</li> </ul>

<sup>&</sup>lt;sup>7</sup> Underrepresented students are defined as American Indian or Alaska Native, Black or African American, Hispanic, or two or more races.

	Objectives/Feers for	Massuramenta/Gumulativa Impact
Aspirational Goal	Objectives/Focus for Metrics/Targets	Measurements/Cumulative Impact (2026)
	programming and additional degree access (including optimization of graduate enrollment	Online growth
	Integrated recruitment/admissions strategies	<ul> <li>4% enrollment growth via new geographies and student populations</li> </ul>
	Strategic athletic programming	<ul> <li>4% total enrollment growth (each integration)</li> </ul>
	Dual enrollment prospect access	10% dual enrollment-related growth in regional market share
	Prospect yield improvement	3% total enrollment growth
	Underrepresented, PELL eligible, military, and adult learner enrollment <sup>8</sup>	• 2.0% growth per year (from baseline) in each population group, with a cumulative result of 8%
Realize 10% full-time equivalent (FTE) growth for student pop. >1% gap	Targeted scholarships (unmet need)	<ul> <li>2% growth in these populations</li> <li>Increase fundraising by 1-3% annually to mitigate the unmet need cliff based on average student unmet need benchmarks</li> </ul>
	Mentorship programs and alumni engagement	<ul> <li>Increase student enrollment for groups with a gap by 10%</li> </ul>
Career Readiness		
Increase credentialing by 5%	Certificate or professional credential offerings growth	5% more certificates awarded
	Career services use expansion	<ul> <li>15% more students use career services</li> </ul>
	Internship opportunities, participation, and funding	<ul> <li>15% more students complete internships</li> </ul>
Achieve 15% growth in career aligned pathways	Career and degree pathway identification within disciplinary focus areas	<ul> <li>Increase % of students completing defined degree or career pathways (e.g., Associate of Science in Nursing [ASN] to Registered Nurse [RN] to Master of Science in Nursing [MSN] over five to ten years)</li> </ul>
Affordability & Efficiency		
Create pathways to reduce	Overall retention and progression improvement - Success rate of students in gatekeeper courses	6% increase in retention (2024-2026)     - 12-15% increase in progression through gatekeeper courses
total cost of UG degree attainment by 25%9	Accelerated degrees and pathways expansion	<ul> <li>Increase participation in accelerated programming by 15%</li> </ul>
	Underrepresented student group performance gap elimination	6% reduction in performance gap

 <sup>8</sup> Strategies include new degree and career pathways listed in academics and career readiness.
 9 Price reduction will occur as a result of increases in retention, progression through gatekeeper courses, and participation in accelerated programming, in addition to reductions in performance gaps, student fees, and operational costs.

Aspirational Goal	Objectives/Focus for Metrics/Targets	Measurements/Cumulative Impact (2026)
	Room, board, and student fee structure review	• Reduce overall non-tuition costs by 3-5%
	Shared services and administrative efficiencies	Reduce operational costs by 20% and modify tuition as feasible
	Target program scholarship funding and opportunities enhancement	10% increase over baseline
Decrease unmet need by 10%	Athletic scholarship funding and opportunities expansion	10% increase over baseline
1070	Transfer scholarship funding and opportunities	7-10% increase over baseline
	Institutional need-based awards optimization	3% increase in available funding
Fiscal Sustainability & Efficie	ncy	
Achieve operating margin of 0 to 2%	Optimize administration/faculty/staff ratios Contract economies of scale Consolidated technology assets	<ul> <li>Improve overall operating margin to 2%</li> </ul>
I	Standardized practices to create efficiencies	
Increase university reserve level to 90-180 days cash on hand	Optimize billing and collection cycles and create reserves from increase on operating margins	<ul> <li>Improve cash reserve to 90-180 days cash on hand</li> </ul>
Incompany and the control of the con	Net tuition per student improvement	<ul> <li>Improve primary reserve ratio to within 20-40% threshold range</li> </ul>
Improve primary reserve ratio from 20 to 40%	Reduction in operating expense	
Tado 110111 20 to 4070	Manage debt to decrease working capital requirements	
Diversity, Equity, & Inclusion		
	Mentorship programs and alumni engagement	<ul> <li>Increase student retention for underrepresented groups by 10%</li> </ul>
Increase student body diversity (baseline 2022)	Flexible academic offerings, schedules and mini-courses targeted to specific career experiences (e.g., military, other)	<ul> <li>Improve retention of underrepresented students by 8%</li> </ul>
	Staff and faculty recruitment and retention strategy	<ul> <li>Faculty and staff composition mirrors student population at the system level</li> </ul>
Increase compositional diversity of	System-wide training for faculty search committees	% of new hire composition representing underrepresented      **Transition**  **Transition
underrepresented minority faculty and staff	Standards and procedural guidance for conducting searches	<ul><li>minorities</li><li>% of searches with a diverse pool of candidate</li></ul>
	Adopt best practices to foster diverse applicant pools	% of finalist lists with diverse pool of candidate
Academic Excellence & Innov	<i>r</i> ation	
Align academic programming with student and market demands	Continuum of stackable degrees and credentials within focus disciplinary areas	<ul> <li>Expand academic opportunities within top three disciplinary areas by 10-15%</li> </ul>

Aspirational Goal	Objectives/Focus for Metrics/Targets	Measurements/Cumulative Impact (2026)
	Adequate academic support spending	<ul> <li>Meet return on investment targets identified for academic support investments</li> </ul>
Achieve top-quartile satisfaction levels for online academic delivery	Technology support and access	<ul> <li>Adopt best practice standards for technology spent per student and faculty/staff FTE</li> </ul>
	Robust faculty and staff online and hybrid modality training	95% attend offered training

## Appendix G: Sources of Data, Documentation, and Leading Practices Reviewed

The working groups and regional integration project managers created and reviewed trackers of data requested and reviewed, including documentation reviewed and leading practices considered, that the groups leveraged when drafting Phase 1, high-priority recommendations and impacts. The primary sources of this information are listed below, but should not be considered an all-inclusive list:

- Article XX-A. The State System of Higher Education (Art. added Nov. 12, 1982, P.L.660, No.188), i.e., Act 188
- American Association of Collegiate Registrars and Admissions Officers
- American College Health Association
- Association of American College and Universities
- Board of Governors Policies, System Procedures, and System Commonalities Documents
- Boston College Center for International Higher Education
- Campus Master Plans
- Chronicle of Higher Education
- Council for Advancement and Support of Education Alumni Engagement Metrics and Industry Standards
- Deloitte Research Reports
- Department of Education Financial Aid Guidelines
- Education Advisory Board (EAB) Research and Reports
- EAB Student Centered Approach to Advising
- Education Resources Information Center
- Equity and Athletics Disclosure Act
- Federal Student Aid Handbook
- Gartner Global Research and Advisory Company
- Hanover Research
- Inside Higher Ed
- The Integrated Postsecondary Education Data System
- Journal of Education for Business
- National Alliance on Mental Health
- National Association for Behavioral Intervention and Threat Assessment (NABITA)
- National Association of Financial Aid Administrators
- National Intramural-Recreational Sports Association
- National Student Clearinghouse Institute
- National Panhellenic Conference (NPC)
- National Pan-Hellenic Council (NPHC)
- NCAA Membership Financial Reporting Reports
- NCAA Membership Reporting Reports
- Needs Assessment of Collegiate Food Insecurity In SW
- North American Interfraternity Conference
- Open Doors Institute of International Education
- Open Education Database
- PA Intramural-Recreational Sports Association
- System CPP Submissions
- PA: The Campus Cupboard Study
- Public Viewpoint Research conducted by Strada, Center for Consumer Insights
- Teachers Insurance and Annuity Association of America Institute
- The Brookings Institution
- Title IX Final Rule

## **Appendix H: Positioning Statement**

Integration re-imagines higher education from a student-centric perspective. Integrating three universities that are closely intertwined with their regions creates single, stronger institutions with an expanded capacity to serve an increasingly diverse student population. Integration increases access to exemplary and affordable higher education, leading to better lives for people of all ages and backgrounds. Our graduates play a preeminent role in strengthening our communities and helping to power the Commonwealth's ever-evolving economy. Integration will create an inclusive and dynamic campus community that embraces shared governance, collaboration, and continuous improvement in the interest of our students.

Integration builds on these core principles:

Empowering student success, access, and opportunity

- Undergraduate and graduate students will have multiple entry points to higher education, inperson and remotely, through a broad array of certificate and degree programs unbounded by campus borders.
- Students will have expansive opportunities to shape the future they envision by engaging in workbased learning experiences, leadership opportunities, and co-curricular activities aligned with their career goals and personal interests.
- Students will gain skills and confidence through hands-on, experiential learning opportunities that serve as pathways to sustaining careers, empowering them to participate meaningfully in the 21st century economy and contribute effectively to their communities.
- Students will be guided, supported, and mentored in pursuit of their educational and personal goals.
- All students will be welcomed into a diverse and inclusive community of learners where individual stories are recognized and valued.

#### Creating value

- Students can expect the integrated institution to seek cost savings for students while investing in academic excellence, the student experience, and student success.
- Students can anticipate a broader range of academic majors leading to enhanced career opportunities.
- Students who graduate with less debt have a head-start on building a secure and financially rewarding future.
- Students, their regions, and the Commonwealth all benefit from the collective energy of an engaged, diverse community of lifelong learners.

# Appendix I.1: Academics WG Priority 1 Recommendations with Impacts

The following Priority 1 recommendations were drafted by the West academics working group with the accompanying anticipated impacts:

Recommendation Name	Summary Recommendation Components/Description
Refine unified academic program array	Identify and execute metrics and rubric for determining the unified program array for the integrated university. Determine which programs will be on one, two, or three campuses, and/or online.
Synthesize and align existing academic programs	Implement plan (including a defined curriculum review process) and timeline to synthesize program curricula and accreditation across the new program array.
Ensure continuation and expansion of accelerated academic programs	Evaluate existing accelerated programs and apply to new curricula; determine new accelerated program opportunities based on cross-university synergies.
Develop cross-walk plans to transition students from existing academic programs to new programs	Curricular cross-walk and/or teach out plans will be developed for all programs to ensure a smooth transition for students to the newly structured academic programs.
Develop a new organizational structure for the Academic Affairs division	Propose college/departmental structure for integrated university.
Integrate library operations	Propose efficient operational structure for the university libraries, including organization, hours, and policies.  Determine library holdings, data bases, and technology needs.
Develop coordinated registrar services and common calendar	Develop calendar and common university catalog; develop coordinated registration rules and timelines, grading standards, forms and templates.
Synthesize academic policies	Evaluate all academic policies at the three universities and recommend a new uniform set of such policies for the integrated university.
Develop a unified General Education program for the integrated university	Determine institutional learning objectives and general education programs for associate and baccalaureate degree programs. Develop assessment model for general education.
Ensure consistent processes and procedures for faculty contractual committees	Suggest procedural issues/changes for contractual committee tenure, promotion, sabbatical, evaluation, and curriculum to be negotiated. If needed, develop timeline for phase-in of these procedures.
Determine appropriate continuation of academic customs, traditions, and special programs	Evaluate and recommend use of alternate work assignment; practice for faculty professional development; honors program structure; and academic customs for the integrated university.

**People:** The recommendations will likely impact the following stakeholders:

- Academic administration
- Students
- Faculty
- Staff
- Trustees
- Alumni
- The Keystone Library Network
- The PA Academic Library Consortium, Inc.

**Process:** Overall recommendations of this group enhance the academic pathways and modalities available to students across the three locations and the virtual campus. The recommendations specifically impact academic programs, new and existing academic affairs policies, contracts (e.g., for database providers and subscriptions for each library) and side letters, and faculty processes such as seniority, hiring processes, winter and summer pay, sabbaticals, promotions, tenure, and course evaluation. It also could impact academic affairs policies relative to new or transfer student eligibility. Many of these changes will require some form of consultation with the System, MSCHE, Association of Pennsylvania State College and University Faculties (APSCUF), and/or Department of Education. Additionally, the West integration will need to create a comprehensive cross-walk plan to ensure students currently enrolled at any of the existing universities are appropriately provided a path to complete their degrees at the integrated university. This plan should outline critical communication actions and a detailed assessment plan, in alignment with MSCHE guidance and requirements for successful design and implementation of these cross-walks for all impacted students and courses.

**Technology:** The recommendations primarily impact SIS, requiring updates to reflect new and revised programs and their respective cross-walks. The recommendations will also require updates to System API, university websites and applications, library technologies, registrar services, course audits and evaluation software, and course catalogs, transcripts, and grades.

**Finance:** Specificity on financial impacts will not be fully known until the program synthesis assessment process is completed. The recommendations are intended to result in: potential revenue from new and retained students given enhanced access, new programs/degree pathways, and increased availability of additional modalities; cost savings opportunities depending on program staffing requirements, integration of specialty accreditations, and the reduction in total departments and administrative leadership as three universities integrate to become one, integrated university. However, the integration recommendations will also result in some additional expenses related to distance education technology and resources to properly code cross-walks across the multiple academic programs by spring 2022.

**Physical Assets:** The recommendations may result in the reduction of buildings and departmental space on the three campuses through reallocation of existing space, fixtures, and technology.

#### Compliance and Legal: None

**Community:** The recommendations will likely impact stakeholders such as students, faculty, staff, employers, regional industries, community patrons, emeriti faculty, and alumni.

**Benefits:** A synthesized, efficient program array is intended to provide enhanced accessibility and expanded opportunities for students, such as more flexibility, the ability to take courses from multiple campuses, and access to an expanded pool of faculty expertise. In combination with the virtual campus, defined and competitive degree and career pathways are expanded for all students (e.g., 4-year residential student to adult learners seeking certificates). The recommendations also increase opportunities for faculty collaboration and sharing of diverse and complementary faculty expertise. The integrated program array may also reduce duplicated databases and improve efficiency and consistency through one set of policies that apply to all three campuses in the integrated university. The expanded program array will accommodate more access points.

**Risk:** Risks exist that students, specialty accreditors, alumni, and/or faculty may not approve or accept the new synthesized program structure and delivery modalities, which may impact enrollment, student retention, and/or alumni and/or community support. The integration of university leadership may impact the ability of chairs, deans, or academic leads to manage and perform contractual responsibilities across three campuses.

## Appendix I.2: Academics WG Program Array Report



#### **West Academic Program Array**

#### I. Background

For 150 years, Cal U, Clarion, and Edinboro have demonstrated resilience and adaptability, evolving to meet the changing needs of their regions and the Commonwealth of Pennsylvania.

Each university had its roots in a two-year normal school that became a state teacher's college before transitioning to a four-year institution, and then a comprehensive regional public university within the State System. All have proud traditions of offering transformative experiences to students from families of modest means, many of whom are the first in their families to go to college.

Since that common beginning, the three have continued to transform themselves, developing strengths in different disciplinary areas appropriate for their regions.

Cal U became known for industrial arts education. As technology advanced and marketplace demands changed, industrial arts education gave way to a focus on science and technology and the eventual creation of the Eberly College of Science and Technology in 1996. Today, Cal U has many Accreditation Board for Engineering and Technology (ABET)-accredited programs and will continue a focus on technology-related undergraduate and graduate degrees.

Clarion is the State System's pioneer in online learning. It boasts a world-class, Advance Collegiate Schools of Business (AACSB)-accredited College of Business and one of only three library science programs in the Commonwealth to be accredited by the American Library Association. Indeed, in 2021, Clarion's Master's in Library Science was ranked third nationally by intelligent.com. In addition, Clarion has a 60-year history of providing nursing education, beginning with an associate's degree and expanding to a joint Doctorate in Nursing Practice with Edinboro.

More than 100 years ago, Edinboro became a center for art education. That focus expanded over time with creation of nationally recognized programs in the studio and applied media arts, including animation. A campus community known for its grit and tenacity, Edinboro has also developed highly ranked programming in the helping professions, including nursing, social work, counseling and art therapy, to meet regional needs.

Given their roots in teacher preparation, all three universities have and will continue their well-respected education programs at both the undergraduate and graduate levels.

With their foundation in a shared history and a long tradition of adaptability, Cal U, Clarion, and Edinboro are poised for the next step – progression to one integrated university, with three physical campuses and a virtual campus. From the I-79, to the I-80 to the I-70 corridors, they will continue to provide access to comprehensive higher education at an affordable price to the students of the Commonwealth and beyond. By playing to individual campus strengths and capitalizing on the offerings of the partner institutions, the integrated university will provide a vast array of program options, greatly expanding opportunities for students.

#### **Summary of Rationale and Recommendations**

Key disciplinary areas for the integrated university were determined through consideration of existing disciplinary strengths at the three campuses, potential areas for growth, and degree pathways available to students. Its mission as a public, regional comprehensive university will be fulfilled through a focus on access to high-quality education aligned with workforce demand. Through its program array, the integrated university will provide students with opportunities for personal and professional advancement, beyond what would be currently available at any one of the three universities. To reduce costs, not all programs will be duplicated on all campuses.

Enrollments by disciplinary area at both the undergraduate and graduate levels support program offerings in several key areas based on the data we are presenting. Business, education, health sciences, and sport and exercise sciences, among others, serve as major drivers for enrollment. These disciplines also represent opportunities for additional investment to generate further growth and to increase range of offerings. Highlights for key program areas are shown below. The full program array by degree program, along with additional disciplinary areas that offer potential for investment and growth, are presented later.

#### **Key Disciplinary Areas – West Integration**

Health Sciences	Business	Education	Sport/Exercise Science
• Focus	• Focus	• Focus	• Focus
<ul> <li>✓ Career-linked programming in physical and mental health areas</li> </ul>	<ul> <li>✓ Comprehensive offerings with experiential emphasis and flexible delivery</li> </ul>	<ul> <li>✓ Nationally- ranked</li> <li>Prekindergarten through 12 [PK- 12] programs</li> <li>with flexible delivery</li> </ul>	✓ Comprehensive, high-demand programming through the doctorate
<ul> <li>Growth Areas</li> </ul>	<ul> <li>Growth Areas</li> </ul>		<ul><li>Pathways</li></ul>
<ul><li>✓ Art Therapy</li><li>✓ Counseling</li><li>✓ Speech- Language Pathology</li></ul>	<ul> <li>✓ Accounting</li> <li>✓ Intelligent Enterprise</li> <li>✓ Graduate Programming</li> </ul>	<ul> <li>Pathways</li> <li>✓ Community         College         Partnerships</li> <li>✓ Accelerated         programs to         graduate         education</li> </ul>	<ul> <li>✓ Accelerated programs across campuses</li> <li>✓ Flexible delivery to expand market access</li> </ul>

#### Enhanced access, flexible delivery model, and accelerated pathways

The highlighted program areas, and others, are expected to **expand student access** while supporting enrollment growth. Expectations of high workforce demand, high job growth (EAB, 2019) <sup>10</sup>, and high online student demand (EAB, 2020) <sup>11</sup> in the areas of health sciences, business, and education, are supported by research. These disciplinary fields also represent areas of strong enrollment across the campuses of the integrated university. Growth in these disciplines will be further enhanced by a **flexible delivery model** that will expand access to specialized courses and faculty expertise. This program array is designed to appeal to a wide range of students – traditional first-time high school graduates, adult learners, degree-completion students, and students wishing to advance their careers through additional credentialing.

The program array also supports **accelerated pathways** for students, allowing them to earn advanced degrees in less time and at a lower total cost than what is possible with sequential programs. Degree ladders from the associate to the master's, or the associate to the doctorate, will exist in several discipline areas. For example, a nursing education student can begin with an associate or bachelor's degree and continue to the master's (MSN) and the doctorate (DNP) levels. In addition, the MSN and DNP can be completed online to accommodate working adults. The Nursing career ladder is enhanced by an online RN-to-BSN degree-completion program, several certificate programs, and a unique combination of master's in nursing (MSN) and master's in business administration Master in Business Administration (MBA). Other health professions represented at the integrated university will include counseling, art therapy, speech and hearing science, medical imaging, physical therapy assistant, and veterinary assistant. Many of these include degree-completion programs, career ladders, and accelerated bachelor's-to-master's program opportunities.

Career ladders beginning with the associate degree and ending with the MBA or master's in accounting also will be offered from the integrated Business department. Students will be able to access programs in accounting, finance, financial planning, economics, management, commercial real estate, marketing, and business analytics in face-to-face or online modalities. This will represent an expansion of programming access to students beyond what is available at the individual universities. Accelerated bachelor's-to-MBA opportunities will also reduce time to the graduate credential for students from multiple undergraduate degree programs.

Education likewise offers career ladders and accelerated programs beginning with the associate degree and progressing to the doctorate (EdD). Undergraduate programs include early childhood/elementary education, middle level education, secondary education, and special education, including Autism and Deaf Education, with multiple opportunities for specialization in high-demand fields. Post-baccalaureate, teacher-certification programs will provide access to new career opportunities for returning students, as will master's degrees and advanced credentialing programs in school counseling, educational psychology, and educational leadership.

#### Access mission expansion

The integrated university's access mission will be supported through additional pathways to degree achievement at all levels and provide students with the workforce-ready credentials needed for their professional advancement. Here are just a few examples:

- Guaranteed seamless transfer of community college students, coupled with accelerated pathways to degree completion
- Expanded adoption of Open Education Resources to reduce student costs of attendance
- Aggressive promotion of prior learning assessment opportunities for adult students, to include College Level Examination Program (CLEP), Life Experience Portfolios, and competency exams, which will accelerate time-to-program completion across the university
- Expanded pathway affiliations with industry partners to guide cohorts of employees through inperson and online programs

<sup>&</sup>lt;sup>10</sup> https://eab.com/insights/daily-briefing/workplace/the-21-fastest-growing-jobs-for-the-next-5-years/

<sup>11</sup> https://eab.com/insights/blogs/adult-learner/online-undergraduate-programs-to-launch/

- Expanded partnerships with technical training providers to accelerate access to credential
  achievement at the integrated university
- Expanded micro-credential programming (certificates, certifications, industry-recognized badges)
  to be used as stand-alone credentials or to complement earned degrees; this initiative can be
  done efficiently in cooperation with the integrated university in the Northeast
- Further expansion of accelerated programs (3+2, 4+1) across multiple disciplines, beyond those discussed above, to provide students with a pathway to achieve advanced credentials in less time and at lower cost

#### II. Program Array Guiding Principles and Key Considerations

The program array aims to provide students with access to multiple areas of disciplinary study, building on the strengths of the individual campuses and cognizant of the workforce needs in Western Pennsylvania and the Commonwealth. Beyond specifying program access and delivery at the residential campuses, this recommendation also identifies program offerings for the virtual campus.

Determinations regarding program inclusion or discontinuation, and delivery campus and modality, were based on recommendations received from the program array sub-team within the West academics working group; program enrollments by discipline/program and campus; faculty complement by discipline/program and by campus; facility characteristics by campus; workforce demand data for the Commonwealth and Western Pennsylvania; and program and campus reputational information, including specialized accreditations, as relevant.

#### **Guiding Principles**

- 1. Create robust educational experiences in all programs with enhanced access points for students to grow enrollment, reduce cost to students, and retain well-prepared and qualified faculty.
- 2. Define streamlined academic administrative resources to serve the three partnering universities (i.e., administrative support primarily located on that campus, while faculty may contribute to a multi-campus academic program).
- 3. Identify academic areas of growth
  - Investment in growth dependent upon realization of efficiency
  - Focus on student and emerging market demand
  - Emphasize opportunities for career and degree pathways
- **4.** Improve efficiency of the academic array
  - Align course offerings with defined sustainability metrics
  - Design programs and course schedules to permit timely degree completion
  - Increase opportunities for students to take courses in the summer and/or winter to reduce time to completion, repeat deficient classes, enhance career opportunities, and complete pre-requisite courses
- **5.** Increase accessibility (i.e., for students, and to new student populations)
- 6. Align with goals of workforce development growth initiatives
- 7. Design program array that promotes diversity, equity, and inclusion

The program array was also based on the following assumptions:

#### **Assumptions for Program Array**

- Integrated university is the regional comprehensive entity
- Pursue multi-modal options where appropriate, to expand student access and obtain scale
- Verified potential for competitive market position (gap analysis conducted)
- Phased approach to executing optimal program array
- Transitional timeline up to 5 years to fully establish/evolve academic administrative approach and innovative academic programs of growth and for investment

#### III. Program Array Recommendations and Justification

The following emphasizes disciplinary areas to be highlighted as we describe that which is distinctive, unique, and important to the students and industries/employers within the region. Our analysis included consideration of both student and market demand in aligning our academic program array for the integrated university.

Data are presented separately to show undergraduate and graduate enrollments in the two-digit Classification of Instructional Program (CIP) disciplinary fields most prominent across the three universities comprising the integrated university.

Undergraduate disciplinary areas show that nine disciplinary fields account for nearly 75% of all enrollment across the three universities, with significant strength in the Health Sciences, Business, and Education, as noted previously. Because these areas account for the majority of our current combined undergraduate enrollment, it is imperative that these programs are accessible and available to students at all three campuses. In the area of Health Sciences, curricula in these areas includes multiple programs in nursing, speech and hearing sciences, pre-professional health sciences (e.g., pre-medicine), and multiple specialized areas such as radiological and rehabilitative sciences. In the area of Business, programs are offered from the associate's through master's degree levels and include multiple areas of specialty at the various campuses, including accounting, finance, management, marketing, and commercial real estate. Two campuses also host personal financial planning programs that are registered with the Certified Financial Planner® (CFP) Board of Standards, and all programs hold specialized accreditations. The integration of the universities will bring students greater access to the variety of specialized courses and focuses that would not have been otherwise available. All universities have their foundation as teacher colleges and continue to host well-enrolled programs in **Education**. All key areas from early childhood through middle and secondary education are offered with opportunities for field work and student teaching at school districts throughout Western Pennsylvania. All three of these broad disciplinary fields are also the lead areas for workforce demand both in Western Pennsylvania and for the Commonwealth as a whole.

#### **Undergraduate Enrollment in Top Disciplinary Fields**

Two- Digit CIP	Disciplinary Field (CIP) *	CAL U	CLARION	EDINBORO	Total
51	Health Professions and Related Programs	510	1,069	430	2,009
52	Business, Management, Marketing, and Related Support Services	622	503	337	1,462
13	Education**	313	298	337	948
50	Visual and Performing Arts	244	44	491	779
31	Parks, Recreation, Leisure, Fitness, and Kinesiology (focusing on programs in Sport Administration and Exercise Science)	411	150	182	743
43	Security and Protective Services	421	145	148	714
42	Psychology	232	160	186	578
26	Biological and Biomedical Sciences	246	204	114	564
45	Social Sciences	290	140	133	563
	SUBTOTAL TOP NINE UNDERGRADUATE DISCIPLINARY FIELDS				
	TOTAL HEADCOUNT FOR ALL UNDERGRADUATE DISCIPLINARY FIELDS (EXCLUDING UNDECLARED AND NON-DEGREE STUDENTS)				11,376
	PERCENTAGE OF H	EADCOUNT REF UNDERGRADU	_		74%

Data represent final freeze counts in Fall 2019.

Source: Data Warehouse, Student Data Submission

At the graduate level, Health Science and Education are principal sources of enrollment for the integrated university. The **Health Sciences** in particular includes accredited graduate programming in Nursing at both the master's and doctorate levels, speech language pathology at the master's level, mental health counseling, and art therapy. **Education** offerings include multiple accredited and Department of Education-recognized programs at the master's and doctorate levels, with programming options available in early childhood education, art education, health and physical education, teacher leadership, reading, and educational psychology, in addition to multiple areas for attainment of teacher certification in Pennsylvania.

Graduate strengths at the integrated university also include additional programs in **Social Work**, **Exercise Science and Sport Management**, **Library Science**, and **Business**. Together, the largest six graduate disciplines account for just under 90% of all graduate enrollment and represent key areas for investment for further growth in enrollment and net revenue for the integrated university.

<sup>\*</sup>Excludes majors that are non-degree and second majors.

<sup>\*\*</sup>Secondary Education majors are counted in their home discipline.

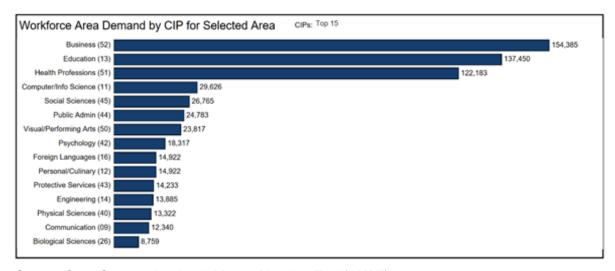
#### **Graduate Enrollment in Top Disciplinary Fields**

Two- Digit CIP	Disciplinary Field (CIP) *	CAL U	CLARION	EDINBORO	Total
13	Education**	758	116	597	1,471
51	Health Professions and Related Programs	274	278	153	705
44	Public Administration and Social Service Professions	68	0	335	403
31	Parks, Recreation, Leisure, Fitness, and Kinesiology (focusing on programs in Sport Administration and Exercise Science)	401	0	0	401
25	Library Science	0	386	0	386
52	Business, Management, Marketing, and Related Support Services	143	122	22	287
	SUBTOTAL TOP SIX GRADUATE DISCIPLINARY FIELDS				
	TOTAL HEADCOUNT FOR ALL GRADUATE DISCIPLINARY FIELDS				
	PERCENTAGE OF HEADCOUN	IT REPRESENTI		IX GRADUATE INARY FIELDS	88%

Data represent final freeze counts in Fall 2019.
\*Excludes majors that are non-degree and second majors.
\*\*Secondary Education majors are counted in their home discipline.
Source: Data Warehouse, Student Data Submission

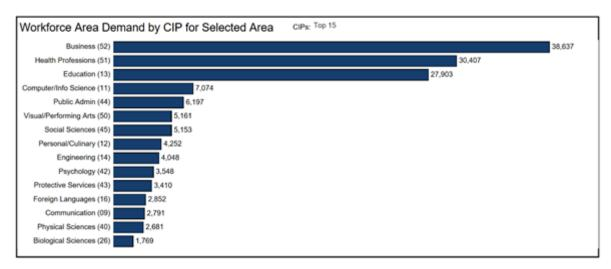
In addition, data are presented showing workforce demand for the largest 15 CIP disciplines. These data assist in identifying existing strengths at the integrated university as well as opportunities for future growth.

#### Workforce Demand by Discipline Area – Pennsylvania (Statewide)



Source: State System, Academic Master Planning Tool (AMPT)

#### Workforce Demand by Discipline Area - Western Pennsylvania



Source: State System, AMPT

Note: The Western Pennsylvania region includes Northwest, West Central, Tri-county, Southwest Corner, Westmoreland-Fayette, and Three Rivers Workforce Development Areas.

Strengths in undergraduate student demand, corresponding to areas of strong workforce demand, include programming in the applied media arts, communication, criminal justice, psychology, and various fields in the social sciences (e.g., Social Work). The data show potential for greater growth in many of these areas to match workforce demand.

In addition to the workforce data depicted above, <u>#Prepared4PA's Industry Competency Maps</u><sup>12</sup> were analyzed. <u>#Prepared4PA's website explains these competency maps are:</u>

<sup>12</sup> https://www.prepared4pa.org/compmaps%22%20/

- Designed to articulate employers' requirements for competencies and credentials for in-demand occupations that will inform training and education programs designed to help build our talent pipeline
- A part of #Prepared4PA's efforts to bring together employers and educators to align competencies and skills needed for successful transitions in the workforce
- To be used as a resource when building pilot programs to train workers, job seekers, and students to meet employers' workforce needs
- An output from #Prepared4PA's
  - Labor market data gathering and analysis
  - July 2020 survey of Pennsylvania's employers, workforce systems, chambers, higher education and others
  - September 2020 Regional Assemblies sessions
  - December 2020/January 2021 survey and feedback sessions with employers

For example, the Healthcare Competency Map indicates that the occupations with the highest demand for the West region (which includes Cal U, Clarion, and Edinboro) are as follows:

- Personal Care Aides/Nursing Assistants
- Registered Nurses = Licensed Practical and Licensed Vocational Nurses
- Mental Health and Substance Abuse Social Workers
- Medical Assistant

As an additional example, the Finance and Business Competency Map indicates that the occupations with the highest demand for the West Region (which includes Cal U, Clarion, and Edinboro) are as follows:

- Securities, Commodities, and Financial Services Sales Agents
- Insurance Sales Agents
- Financial Managers
- Loan Officers
- Market Research Analysts and Marketing Specialists

Such information provides additional supports for the continuation or expansion of degree programs, degree-completion programs, and online programs.

#### **The Virtual Campus**

The integrated university will have a special mission to host a virtual campus to build off of its existing strength in online undergraduate and graduate programming. The largest eight disciplinary fields for online course offerings are shown below for the integrated university. In many cases, these data represent a mix of undergraduate and graduate offerings, though graduate enrollments are dominant in many instances. In all cases, these areas will generate positive net revenues for the integrated university. An investment in further growth for these areas is recommended, particularly at the graduate level, to expand enrollment capacity and support the expansion of undergraduate online programming, consistent with the integrated university's access mission.

Student FTE and Financial Net Impact through Online Delivery

Two- Digit CIP	Disciplinary Field (CIP) *	Student FTE	Net Impact (\$)
13	Education**	1,029	3,549,549
51	Health Professions and Related Programs	706	1,584,107
52	Business, Management, Marketing, and Related Support Services	561	839,841
31	Parks, Recreation, Leisure, Fitness, and Kinesiology (focusing on programs in Sport Administration and Exercise Science)	452	756,543
44	Public Administration and Social Service Professions	385	1,689,265
45	Social Sciences	294	167,563
25	Library Science	281	964,918
43	Security and Protective Services	214	391,991
	SUBTOTAL TOP EIGHT DISCIPLINARY FIELDS	3,922	9,943,776
PERC	ENTAGE OF STUDENT FTE REPRESENTED BY TOP EIGHT DISCIPLINARY FIELDS	71%	

Data represent 100% online UG and Graduate (Grad) course enrollment, Fall 2019 through Summer 2020.

<sup>\*</sup> Does not include unassigned disciplinary CIP courses.
\*\*Secondary Education majors are counted in their home discipline.
Source: State System Functional Cost Analysis

#### **Academic Resource Organization**

Many disciplinary areas will be accessible to students across campuses. As the integrated university and its academic program array evolve over time, we will determine the optimal approach to structuring resources and administrative leadership to ensure a cohesive vison for enrollment growth, programming, assessment and accreditation, and development of partnerships. While student and faculty involvement in disciplinary areas of focus and related programs can be across campuses, our approach to allocating integrated resources will be toward meeting the needs of the students.

#### **Academic Program Accessibility**

The Academic Program Array is presented below by academic degree organized by broad disciplinary field. These groupings do not represent any college or department structure in the integrated university, as these structures have not yet been determined. The chart shows on which campus or campuses the degree programs will be offered along with delivery modality. Delivery modality is color-coded following the key to the right of the chart. Programs to be available fully through the virtual campus are shown in the last column. For instance, the BSBA in Accounting is shown to be offered on all three physical campuses through a combination of face-to-face and online delivery of courses. Likewise, the AS and BSBA Accounting degrees will be available fully online through the virtual campus.

Decisions regarding program location and delivery modality were determined using multiple factors, including existing student demand by campus, availability of faculty and facility resources, campus reputation in that discipline/major, program accreditation considerations, and amenability of a given discipline to delivery modalities.

Programs not included in the array need further discussion. Topics for further discussion and exploration are the viability of the degree based on current enrollments and cost, the ability to share curriculum across campuses, and the resources/enrollments needed to offer proposed concentrations under a major.

Disciplinary Field				
	Cal U	Clarion	Edinboro	Virtual
	Accounting (Bachelor of Science in Business Administration [BSBA])			Accounting (Associate of Science [AS] and BSBA; MS or Masters of Accountancy Program [MACC])
	Economics (BS or BSBA)			Economics (BSBA)
		Finance (BSBA)		Finance (BSBA)
Business	Hun	nan Resource Management (	BSBA)	
	Management (BSBA)			Business Administration (BSBA, MBA)
	Marketing (BSBA)			
	Financial Planning (BSBA)			
Business (AS)				Business (AS)

Disciplinary Field		West Program	Array and Accessibility	
	Cal U	Clarion	Edinboro	Virtual
			Intelligent Enterprise (BSBA)	Business Analytics (Grad Certificate)
		Real Estate (BSBA)		
	Early Childhood Education (AS, Bachelor of Science in Education [BSED])			Early Childhood Education (AS, BSED, and Master of Education [MEd]/Transfer Certificate [TC])
	Middle Level Education (BSED)			Middle Level English, English as a Second Language, Social Studies (TC)
	Secondary Education: Biology (BSED)			Science Ed (MEd and TC)
	Secondary Education: Mathematics (BSED)			Mathematics Ed (MEd and TC)
Education	Special Education: (BSED)			Special Education (MS or MEd)
	Seco			
	Sec			
	Secondary Education: Social Studies (BSED)			
	Secondary Educa	ation: Physics (BSED)		
	Technology Education (BSED)			Technology Education (MEd and TC)
				Applied Behavior Analysis (Cert. and Grad Cert.)
				Autism (Grad Cert.)

Disciplinary Field				
	Cal U	Clarion	Edinboro	Virtual
				Curriculum and/or Teacher Leadership (MEd and TC)
			Deaf Education (PK-12)	
			Art Education (Bachelor of Science in Art Education [BSAE])	Art Education (MA and TC)
			Health and Physical Education (BS)	Health and Physical Education (TC)
				Educational Leadership (MEd and TC) and (EdD)
				Educational Psychology (MEd and TC)
				English as a Second Language (TC)
				Reading Specialist (MEd and TC)
	School Counseling (MS)			School Counseling (MEd and TC)
	School Psychology (MS)		School Psychology (EdS)	School Psychology (MS, EdS)
	Health Sciences (BS), including pre-professional programs			Allied Health Leadership (BS)
Health Sciences	Speech, Hearing, ar	nd Language Sciences (BS a	nd Master of Arts [MA])	
	Medical Technology (BS)			
		Pre-Pharmacy (AS)		

Disciplinary Field	West Program Array and Accessibility					
	Cal U	Clarion	Edinboro	Virtual		
	Radiological Technology/Medical Imaging (AS)	Radiological Technology/Medical Imaging (BS)		Medical Imaging degree completion (BS)		
		Nursing	(BSN)	Nursing (MSN and DNP)		
		Nursing (ASN)	Accelerated Nursing (BSN)	Nursing (RN-BSN)		
				MSN/MBA Dual Degree		
				Family Nurse Practitioner (Grad Cert.)		
				Nursing Administration Leadership (Grad Cert.)		
			Art Therapy (BS)	Art Therapy (MS and Grad Cert.)		
				Addictive Disorders/Opioid (UG and Grad Cert.)		
	Clinical Mental Health Counseling (MS)			Clinical Mental Health Counseling (MS), Counseling (MA)		
				Head Injury/Concussion Management (UG and Grad Cert.)		
				Nutrition (Grad Cert.)		
	Physical Therapy Assistant (Associate					

Disciplinary Field	West Program Array and Accessibility							
	Cal U	Clarion	Edinboro	Virtual				
	in Applied Science [AAS])							
		Rehabilitative Sciences (BS)						
	Social Work (Bachelor of Social Work [BSW] and Master Social Work [MSW])		Social Work (BSW and MSW)	Social Work (BSW and MSW)				
	An	thropology (Bachelor of Arts	[BA])					
		English (BA)						
	Communication a							
		Criminal Justice (AS, BS, MA, DCJ)						
		History (BA)						
Humanities and Social Sciences								
		Political Science (BA)		Law and Public Policy (Grad Cert.)				
		Psychology (BS)						
		Sociology (BA)		Sociology (BA)				
				Applied Criminology, Behavioral Criminal Analysis (Grad Certs.)				

Disciplinary Field		West Pro	gram Array and Accessibility	
	Cal U	Clarion	Edinboro	Virtual
			'	Homeland Security (Grad Cert.)
			Communication Studies (MA)	Communication Studies (MA)
	Global Studies (BA)			
			Human Services (Associate in Arts [AA])	Human Services (AA)
		Paralegal (BA and BSBA)		Jurisprudence (BA)
				Legal Studies (MS)
				Arabic (Cert., BA, and MA)
				Conflict Management (Grad Cert.)
				Library Science (MSLS)
				Peace Studies (MA)
Inter/Multidisciplinary Programs	Integrat	ive (General) Studies (	(AA, AS, BA, BS)	Integrative (General) Studies (AA, AS, BA, BS)
		Sport Managemen	t (BS)	Sport Management (MS)
Sport and Exercise Science Program	Athletic Tra	ining (MS)		
		Exercise Science	(BS)	Exercise Science (BS, MS, & DHSc)

Disciplinary Field	West Program Array and Accessibility							
	Cal U	Clarion	Edinboro	Virtual				
	Aı	pplied Technology (AAS and	AET)	Technology Leadership /Management (Bachelor of Applied Science [BAS]/BS)				
		Biology (BS)						
		Chemistry (BS)						
		Computer Science (AS and	BS)	Cybersecurity (Grad Cert.)				
	Co	omputer Information Systems	Computer Information Systems (BS)					
STEM	Envi	ronmental and Climate Scier	nce (BS)					
		Mathematics (BS)		Data Science (Grad Cert.)				
	Molecula	r Biology (BS)						
	F	isheries and Wildlife Biology	(BS)					
	Geology (BS)		Geology (BS)					
				Applied Data Analytics (MS)				
	Digital Media Technology (AS and BS)							
	UAS/Drone Technology (AS)							

Disciplinary Field	West Program Array and Accessibility								
	Cal U	Clarion	Edinboro	Virtual					
	Computer Engineering Technology (AS, BS)								
	Electrical Engineering Technology (AAS and BS)								
	Mechatronics Engineering Technology (BS)								
	Phy	sics (BS)							
	Robotics Engineering Technology (AS)								
	Veterinary Technology (AS and BS)								
			Applied Media Art (Bachelor of Fine Arts [BFA])						
Visual and Performing			Art History (BA)						
Arts	Commercial Music Technology (BS)								
			Studio Arts (BFA and Master of Fine Arts [MFA])						

Disciplinary Field	West Program Array and Accessibility							
	Cal U	Clarion	Edinboro	Virtual				
	Theater (BA)							

#### **Areas with Growth Potential**

To identify growth opportunities in existing program areas as well as opportunities for new programs in both online and in-person venues, student demand and labor demand were analyzed for program areas by two- and six-digit CIP codes in Pennsylvania and the five contiguous states, including Maryland (MD), New Jersey (NJ), New York (NY), Ohio (OH), and West Virginia (WV). The table below indicates the areas of both high labor demand and high student demand. Student demand was defined by market saturation of existing face-to-face and/or online degree programs amongst the 625 colleges and universities in the six states. Some programs, such as animation and art therapy, exist in very few colleges and universities in the six-state region and also have projected double digit job growth. Some programs, such as auditing and accounting exist in more colleges and universities, but have the potential to grow because of the limited number of programs offered online.

High Student and Labor Demand Areas by CIP code in 6 state region (OH, MD, NJ, NY, PA, WV)

CIP Code	Academic Area	Student Demand	% of 4- year Colleges in the 6- State Region that Offer Degrees in this Academic Area	% of Degree Programs in this Academic Area Offered Online	Labor Demand	2029 Labor Demand	Projected Numeric Change from 2019	Projected % Growth from 2019
9.0000	Communication	High	44%	7%	High	1,244,401	99,264	9%
10.0304	Animation, interactive technology	High	3%	0%	High	26,796	5,841	28%
11.0000	Computer sciences	High	50%	11%	High	989,621	103,925	12%
13.0000	Education	High	43%	5%	High	2,492,401	2,588,641	4%
13.1321	Computer, technical education	High	0.3%	0%	High	390,727	10,470	3%
14.0000	Engineering	High	22%	4%	High	1,392,332	123,765	10%
14.1001	Electrical and Electronics Engineering	High	12%	5%	High	92,628	5,340	6%
15.0000	Engineering Technologies and Engineering-related fields	High	12%	12%	High	1,783,653	114,364	7%
16.0000	Foreign languages	High	33%	1%	High	519,949	40,909	9%
25.0000	Library Sciences	High	2%	62%	High	546,557	27,981	5%

CIP Code	Academic Area	Student Demand	% of 4- year Colleges in the 6- State Region that Offer Degrees in this Academic Area	% of Degree Programs in this Academic Area Offered Online	Labor Demand	2029 Labor Demand	Projected Numeric Change from 2019	Projected % Growth from 2019
26.0000	Biological Sciences	High	52%	5%	High	1,000,774	106,893	12%
31.0000	Leisure and Fitness Studies	High	26%	13%	High	1,589,436	94,618	6%
40.0000	Physical Sciences	High	42%	1%	High	527,692	35,304	7%
42.0000	Psychology	High	55%	10%	High	891,683	79,616	10%
43.0000	Protective services	High	32%	37%	High	2,390,051	132,560	6%
44.0000	Public Administration	High	30%	11%	High	2,384,784	218,353	10%
44.0701	Social Work	High	22%	14%	High	1,415,520	114,899	9%
45.0000	Social Sciences	High	50%	10%	High	1,093,991	110,863	11%
50.0000	Visual and Performing Arts	High	52%	7%	High	1,769,604	199,633	13%
50.0102	Digital Arts	High	4%	0%	High	805,385	66,196	9%
51.0000	Health	High	59%	44%	High	796,939	795,940	11%
51.0808	Veterinary Technician	High	5%	3%	High	43,230	5,972	16%
51.1508	Counseling	High	10%	9%	High	240,508	22,642	10%
51.2301	Art Therapy	High	2%	0%	High	15,104	1,216	9%
51.2308	Physical Therapist	High	10%	3%	High	154,232	13,020	9%
51.3805	Certified Registered Nurse Practitioner	High	7%	17%	High	786,743	78,142	11%
52.0000	Business	High	62%	49%	High	14,641,483	528,367	4%
52.0213	Organizational Leadership	High	8%	56%	High	749,491	74,066	11%
52.0304	Accounting and finance	High	3%	33%	High	1,195,297	68,424	6%

CIP Code	Academic Area	Student Demand	% of 4- year Colleges in the 6- State Region that Offer Degrees in this Academic Area	% of Degree Programs in this Academic Area Offered Online	Labor Demand	2029 Labor Demand	Projected Numeric Change from 2019	Projected % Growth from 2019
52.0303	Auditing and accounting	High	40%	17%	High	419,619	15,431	4%

Data retrieved from Economic Modeling Specialists Intl (EMSI) Economic Modeling database (January 2021)

Areas for program growth potential are summarized in the table below. In all cases, ranges for growth from conservative to best case are provided. These are based on current underperformance of enrollment relative to similar programs at other institutions, as well as expected workforce demand derived from estimates, although a full market and financial analysis will need to be performed in each case. In many of these cases, the investment necessary may include targeting marketing and recruitment initiatives, and an expansion of qualified faculty to maintain accreditation requirements. New program areas are identified based on the performance of similar programs at other institutions, perceived student demand based on national higher education analyses, and workforce demands.

	Program Areas Recommended For Growth and New Development									
Estimated Inception Year & Range of Growth Potential	Program Areas with Growth Potential	Estimated Inception Year & Growth Level	New Program Areas for Development							
FY23 – 50-75 students over 3 years	Accounting (BS and MS)	FY23 – 20 students over 3 years	Secondary Education/Business Education Secondary Education/Computer Science Education (BSED)							
FY23 – 50-100 students over 3 years	Art Therapy (BA)	FY23 – 40 students over 3 years	Cannabis Science (Certificate)							
FY23 – 30-50 students over 3 years	Art Therapy (MS)	FY24 – 20 students over 2 years	Animation (MFA/Online)							

	Program Areas Recommended For Growth and New Development									
Estimated Inception Year & Range of Growth Potential	Program Areas with Growth Potential	Estimated Inception Year & Growth Level	New Program Areas for Development							
FY23 – 50 students over 3 years	Counseling (MS)	FY24 – 40 students over 2 years	Organizational Leadership (BA/Online)							
FY23 – 60 students over 3 years	Social Work (BSW and MSW)	FY25 – 30 students over 2 years	Graphic and Interactive Design (MFA/Online)							
FY24 – 30 students over 3 years	Veterinary Technology (AS and BS)	FY25 – 60 students over 3 years	Certified Registered Nurse Practitioner (CRNP)							
		FY26 – 40 students over 3 years	Electrical Engineering (BS)							
		FY27 – 25 students over 2 years	Physical Therapy (DPT)							
		TBD	Specialized foreign languages in partnership with the Defense Language Institute							

The below criteria were or will be considered in all or in part based on the maturity level of the new program (e.g., conceptual versus in design versus in initial year of inception).

- Student demand
- Market demand
- Ease of implementation (e.g., size, accreditation requirements)
- Ability to leverage existing resources
- · Level of investment required
- Complementary to existing programs
- Expands a degree or career pathway
- Time to expected ROI (i.e., enrollment growth, fiscal sustainability, + contribution margin or distinctive reputation/draw)

Programs not included in the array are in need of further discussion and exploration of the viability of the degree based on current enrollments and cost, the ability to share curriculum across campuses, and the resources/enrollments needed to offer a program.

Existing programs recommended for further discussion include those in the following table.

#### **Existing programs under further consideration**

- Administrative Assistant (AAS)
- French
- Geography
- German
- Gerontology
- Mathematics (BA only)
- Parks and Recreation (BA)
- Psychology (BA only)
- Secondary Education: Earth Science

#### One-time required investments

Program Type	Program/ General	Investment Description	Estimated Amount	Year (e.g., year investment made)	ROI type (enrollment, net tuition revenue, other)	Program Maturity Year
Existing	Accounting	Additional faculty with terminal degrees in accounting. Advertising costs	\$300,000	FY 2023		
Existing	Art Therapy	Promotional costs and additional faculty FTE	\$300,000	FY 2023		
Existing	Counseling	Promotional costs and additional faculty FTE	\$200,000	FY 2023		
Existing	Social Work	Promotional costs and additional faculty FTE commensurate with program growth	\$200,000	FY 2023		
New	Secondary Education in Business Education and Computer Science Education.	Program promotion	\$20,000	FY 2023		
New	Cannabis Science certificate	Minimal investment in promotion and industry partnership	\$15,000	FY 2023		

Program Type	Program/ General	Investment Description	Estimated Amount	Year (e.g., year investment made)	ROI type (enrollment, net tuition revenue, other)	Program Maturity Year
		formation; small faculty investment				
New	Animation (MFA)	Promotion costs; additional faculty FTE commensurate with program growth	\$120,000	FY 2024		
New	Certified Registered Nurse Practitioner	PA Board of Nursing and Commission on Collegiate Nursing Education approval; specialized nurse faculty FTE	TBD	FY 2025		
New	Graphic and Interactive Design (MFA)	Promotional costs; additional faculty FTE commensurate with program growth, but may be available from Cal U	TBD	FY 2025		
New	Electrical Engineering	Faculty, staff, equipment, accreditation	\$1.2M	FY 2026		AY2030
New	Doctorate of Physical Therapy	Faculty, staff, equipment, accreditation	\$2.4M	FY 2026		AY 2030
New	Multi-Modal (MM) Delivery Technology	Conversion of classroom spaces on multiple campuses for MM delivery	\$240,000 (30 classrooms)	FY 2022		
New	Multi-Modal Faculty Professional Development	Development and delivery of specialized training in MM teaching	TBD	FY 2022		

Program Type	Program/ General	Investment Description	Estimated Amount	Year (e.g., year investment made)	ROI type (enrollment, net tuition revenue, other)	Program Maturity Year
		techniques for faculty				

### Appendix I.3: Online WG Priority 1 Recommendations with Impacts

The following Priority 1 recommendations were drafted by the West online working group with the accompanying anticipated impacts:

Recommendation Name	Summary Recommendation Components/Description
Inventory existing recognitions and rankings	Identify current recognitions and accolades (e.g., US News and World Report, Affordable Colleges Online, Military Friendly, Best Online Schools, etc.) to support identification of competitive advantages and strategic marketing.
Obtain SARA Authorization	Obtain SARA authorization for integrated university/virtual campus in order to offer online education across the United States.
Determine website model and implement CRM	Determine the website model for the virtual campus and work with Enrollment Management to implement CRM.
Refine and finalize online enrollment projections and financial pro-forma	Refine and finalize enrollment projections and a business plan for the virtual campus based on existing State System enrollment data and market research and analysis of competitors.
Design a one-stop shop/centralized coordination point for online student records, registration, and degree completion	Create a one-stop shop for applicants and matriculated students to apply, gain admissions, register, and manage academic performance and success in combination with the integrated university systems and services.
Finalize the online organizational structure and obtain required approvals	Finalize the online organizational structure of the virtual campus, inclusive of organizational and hierarchical reporting structures, identification of existing personnel assigned to the online division, identification of new staffing needs, and determination of physical location of the online division, and present to leadership for input and approval.
	Create a timeline for implementation after approval.
Inventory marketing and communications supports	Identify and assess current online marketing assets at each university.
Develop a marketing plan	Develop and execute a strategic marketing plan to attract and recruit students within targeted demographics for Fall 2022 admissions.
Resolve the online contract	Resolve the pending online contract.

**People:** The recommendations will likely impact the following stakeholders:

- Distance Education and Admissions personnel
- Finance and Administration
- Communications and Marketing
- Students
- Faculty
- Governance
- Staff
- Academics
- Enrollment Management
- Technology
- Distance education and technology personnel

**Process:** The recommendations impact compliance with federal and state laws, technology applications, and student support. The virtual campus must be monitored for compliance with federal laws and State System SARA procedures to offer online education across all 50 states. The virtual campus will need

technology applications (e.g., a CRM and CMS) to recruit and retain students. The virtual campus will also need additional resources to support students academically and emotionally throughout their experience to support persistence and completion.

- Federal law and State System SARA procedures must be monitored and complied with; otherwise, we risk being unable to offer online education in the 50 US states
- CMS for web. CRM for enrollment
- Best-in-class student service model
- RFP is at state level and status needs clarified

**Technology:** To be successful in an online environment the virtual campus will need to implement a customer relationship management system to support the recruitment and admission of students, and a content management system to support facilitation and delivery of curriculum as well as student services to support retention and persistence in combination with the integrated university's university-wide systems. The CRM must meet SARA requirements during recruitment and admissions as required by applicable regulations.

**Finance:** The recommendations are intended to provide ongoing net income and cash flow that can be allocated across the integrated university. However, investment and incremental costs are necessary to achieve growth necessary to increase net income and cash flow.

#### Increase in costs driven by increase in enrollment

- Direct and indirect faculty labor additional faculty are necessary to provide instruction to more enrolled students
- Administration and student support current administration FTEs within three universities can be utilized for current enrollment in the virtual campus, but new enrollment will require additional personnel in the following categories
  - Online Student Services (including Student Success Coaches)
  - Online Faculty Services
  - Online Program Marketing
  - Partnerships and Articulation
- o IT Personnel and IT applications expense
- o Library Science personnel
- o Other personnel related to academics (e.g., clerks and other personnel in program office)
- o Training related to faculty support to ensure high quality online delivery

#### Increase in costs required to achieve increase in enrollment

- Marketing
- Utilization of RFP partners
- Partnership costs related to outsourcing of marketing/partnerships, and student support (tutoring/student success coaches, market identification)

#### Other costs

 SARA authorization, perhaps some savings by integrated university; however, as enrollment increases so do SARA fees (they are enrollment driven)

#### Full extent of costs and revenue are being researched

**Physical Assets:** The recommendations may result in the necessity for a physical location of the virtual campus, either at one institution, or shared across the three institutions.

**Compliance and Legal:** The virtual campus will be required to comply with federal and state regulations, and maintain SARA authorization, in order to market and offer online courses in other states. The virtual campus will also need to comply with Title IV requirements governing financial aid. The virtual campus will likely need to comply with other areas under the Higher Education Act, as well as state regulations, depending on the finalization of the online structure and offerings.

**Community:** The recommendations will impact the key stakeholders previously identified, not only within the State System, but nationally, depending on the recruitment of students.

**Benefits:** The benefits of the recommendations, if implemented, can provide the expansion of the State System footprint and be able to attract students outside of the typical State System geography.

**Risk:** Several factors may impact the success of the virtual campus. First, the virtual campus must have the financial and people resources to support the recruitment and retention of students. Second, the virtual campus must acquire SARA authorization in order to conduct business. Third, technology applications such as a CRM and CMS must be in place to support the recruitment and retention of students; students must have a fully implemented and functional CRM and CMS to enroll, engage, and persist in an online learning environment. Last, the virtual campus must have a process in place to strategically market to and recruit students.

### Appendix I.4: Online WG Virtual Campus (Global Online) Business Plan

The Online Pro Forma contained in the slides below was replaced by the final version. The document in the April plan was a draft and not final. The data in the CPPs aligns to the final version.



# Pennsylvania's State System of Higher Education Integrated U – Global Online Business Plan

## **Executive summary – Business Plan**

- · Market Opportunity for Global Online is large and growing;
  - Global Online's Fall 2020 enrollment of ~5,100 accounts for ~4.3% of PA's online enrollment and ~1.0% of online enrollment in PA and surrounding states such as the District of Columbia, Maryland, Michigan, New York, Ohio, Pennsylvania, and West Virginia
  - The percentage of students enrolled in an exclusive distance program increased from 12.6% in 2012 to 16.6% in 2018 according to National Center for Education Statistics
- Global Online will focus on 5 key market segments, with special focus on online adult Learners and partnership opportunities
  within the Pennsylvania area and build on this competency to expand geographically the programs that do not already have a
  national reach
- · Global Online's in-state tuition is very competitive and near the lower end of peer institution's revenue per credit hour
- Global online will capitalize on defined market opportunity, forecasting to grow from ~5.5K enrollments in Fall 2022 to 15K in Fall 2027, primarily driven by growth within PA and surrounding states
- Global Online's "right to win" exists due to competitive pricing and great value/quality for this offering; quality differentiators
  include a highly qualified, caring, and committed faculty, robust accreditations and national rankings, career focused degrees with
  defined partnerships, student support processes, and others
- · Additionally, Global Online will drive growth through current well-known programs, nascent programs, and new programs
- Key considerations include investments into growth generation, academics and faculty, student success programs, and Systems and Technology – though Global Online projects to leverage systems and technology platforms available to the entire Integrated University, with minimal exceptions
- Global Online will require external support to successfully implement the business plan and the Working Group has identified a list of possible areas for assistance

## Global Online Fall 2020 vs. Fall 2022

#### Fall 2020 - 14 Universities with overlap in capabilities



- 1,571 graduate & 1,064 undergraduate online enrollments
- 21 graduate & 14 undergraduate online programs
- 272 faculty teaching at least 1 class/year online



- 770 graduate & 635 undergraduate online enrollments
- 13 graduate & 14 undergraduate online programs
- 180 faculty teaching at least 1 class/year online



- 1,054 graduate & 37 undergraduate online enrollments
- EDINBORO 17 graduate & 2 undergraduate online programs
  - 180 faculty teaching at least 1 class/year online





















All 14 Institutions maintain Grad Online in the short term Goal is to service Grads through a one-stop shop by 2026

Enrollment projected to be 5,000-5,500 in Fall 2022, and additional understanding of Global Online's role with the 9 go-forward sister institutions will drive understanding of needs of faculty and staff

## **Enrolled Students and Growth**

Global Online's Fall 2020 enrollment of ~5,100 accounts for ~4.3% of PA's online enrollment and ~1.0% of online enrollment in regionally; online programs have grown significantly before and after Covid-19

Enrollment in exclusively distance learning programs in 2018<sup>1</sup>

**U.S. exclusively online:** 2.3M undergrad – 932K graduate Additionally, 6.9M students took at least one distance learning course in 2018

#### Region<sup>2</sup>:

~495K undergrad AND graduate<sup>2</sup>

Pennsylvania exclusively online:

~117K undergrad AND graduate

55K students took at least 1 distance learning course in 2018-2019 in the PASSHE system

Integrated U (Fall 20)

1.7K undergrad
3.4K graduate

#### Additional distance learning information

- 65% (1,500K) of undergraduate and ~53% (495K) of graduate students enrolled in exclusively online programs located in the state which they reside
- 55% of exclusively distance learning undergraduate and graduate students enrolled in a public institution

#### Notes on growth

- The percentage of students enrolled in an exclusive distance program increased from 12.6% in 2012 to 16.6% in 2018
- In 2020, nearly all institutions moved in-person classes online, which is expected to accelerate growth in enrollment in exclusively distance learning programs

<sup>2 2018</sup> National percent of enrolled students taking exclusively distance courses of 16.6% multiplied by the State enrolment of total undergrad and postbaccalaureate information (National Student Clearinghouse data), breakout unavailable by degree type

<sup>2</sup> Includes District of Columbia, Maryland, Michigan, New York, Ohio, Pennsylvania, and West Virginia
Source: National Student Clearinghouse Research Center: Term Enrollment Estimates; National Center for Education Statistics; Distance Education Dashboard; Babson Survey Research Group; Interviews

## **Target Segments**

Global Online will focus on 5 key market segments, with special focus on online adult learners and partnership opportunities within the Pennsylvania area before expanding regionally and nationally

Adult learner – emphasis on undergrad but with significant grad growth too • Nationally 36M have left college without completing intended credential. These students have not reached their full potential in the labor market, and Global Online can provide a path to a degree and improved quality of life

Partnerships: Community colleges, military, and corporate

- Community College graduates and military personnel are a key pipeline that require partnerships like those established by SNHU and other competitors
- Key focus area will be ensuring ease of credit transfers (including life experience)

Pennsylvania focused expanding regionally and then nationally • Global Online marketing and partnership efforts will initially focus on "reclaiming" Western Pennsylvania and expanding brand marketing to all of Pennsylvania and surrounding states to ensure graduates have the skills and degrees needed for the regional workforce

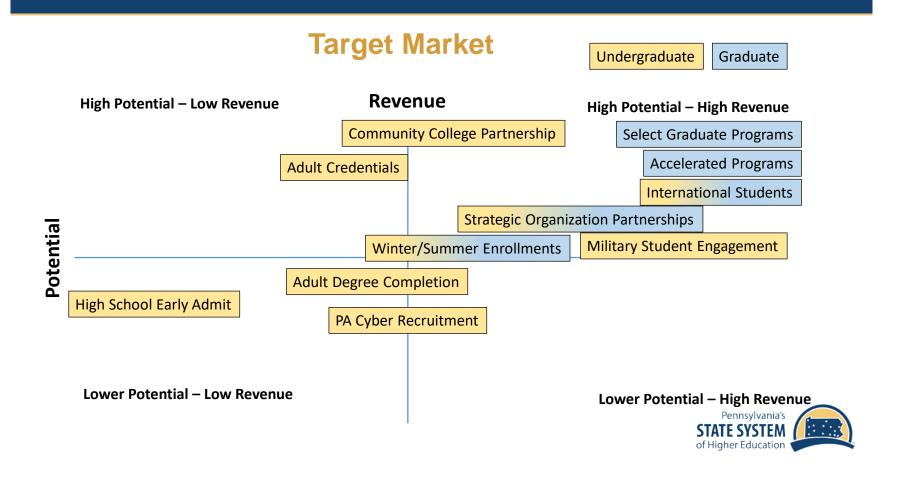
Engaging Integrated U students in summer/winter sessions & accelerated degrees

- Summer and Winter sessions provide additional profitability per course due to more educational opportunities
- Accelerated degree pathways enable students to jump-start a graduate degree

High school enrollments and dual degree

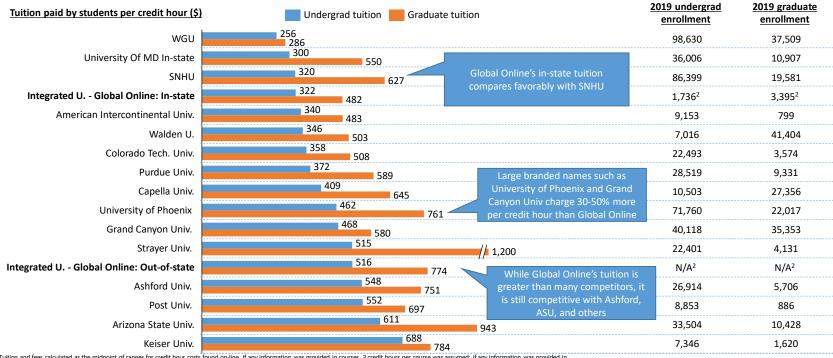
 While high school students typically receive large discounts (25% of prevailing tuition), which limits profitability, opportunity exists to reach large untapped market profitably if high school tuition rates can approximate prevailing tuition

1 Includes District of Columbia, Maryland, Michigan, New York, Ohio, Pennsylvania, and West Virginia Source: Inside Hire Head: Some college, no college



## **Cost to Student**

Global Online's in-state tuition is very competitive and near the lower end of universities assessed; out-of-state tuition compares favorably with Arizona State University



<sup>1</sup> Tuition and fees calculated as the midpoint of ranges for credit hour costs found on-line. If any information was provided in courses, 3 credit hours per course was assumed; if any information was provided in semesters, 15 hours per semester was assumed; integrated U's

<sup>2</sup> Includes both in-state and out-of-state enrollment, research in progress of breakout Source: Integrated U Secret Shopping calls and website research

## **USG (eCore) Case Study**

## While eCore's structure and programs differ from Global Online, analysis shows that investment in administration and student support is critical to an effective and profitable institution

Background: eCore was developed as a start up by the University of West Georgia. eCore collaboratively delivers online and virtual education within the University System of Georgia to 24 affiliate institutions; eCore delivers core undergraduate courses online when affiliate institutions are unable to offer all areas of the core courses online. eCore is one of the few collaborative programs that is sustained by its own tuition.

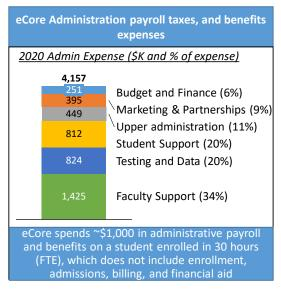
#### eCore vs. Global Online

- eCore does not offer full academic programs or degrees (though sister institution eMajor does) and employs few faculty members, and eCore provides a robust revenue sharing of \$42/credit
- University System of Georgia does not exist in an environment with a collective bargaining agreement
- Despite these differences, eCore's tuition and expense structure still provide an instructive guide to Global Online to understand faculty and administrative costs
- In the long term, Global Online could facilitate the development or internally run a similar collaborative program within PASSHE

1 Includes all online courses offered	

<sup>2</sup> E-textbooks are included in cost of tuition

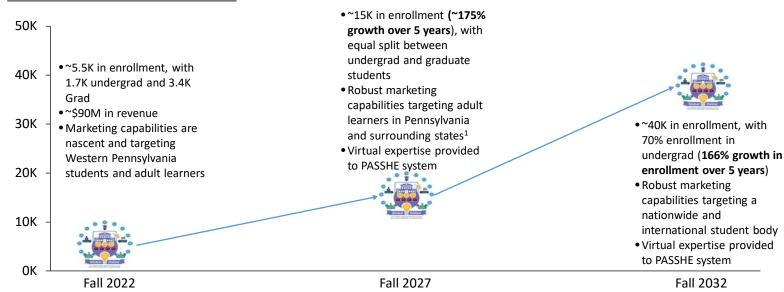
2020 Key cours	e and fac	ulty statistics
	<u>eCore</u>	<u>Global Online<sup>1</sup></u> (undergrad only)
Courses offered	1,295	1,093
Seat count	41,502	24,709
Tuition and fees/credit hour <sup>2</sup>	\$159	\$322
Avg. class size	32	22
Faculty expense and benefits/ credit hour	\$1,931	<i>\$4,588</i>



<sup>3</sup> Revenue is total revenue to the USG system and not only revenue to eCore Source: USG Ecore Factbook

Global Online projects to grow from ~5.5K enrollments in Fall 2022 to 15K in Fall 2027, primarily driven by growth within PA and surrounding states; long term growth objective is 40K by Fall 2032

#### Distance education enrollment in thousands



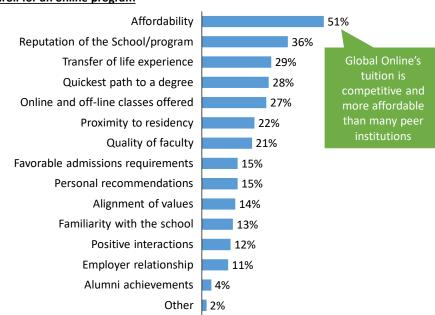
1 Includes District of Columbia, Maryland, Michigan, New York, Ohio, Pennsylvania, and West Virginia

Pennsylvania's **STATE SYSTEM**of Higher Education

## **Global Online Positioning of Quality**

Global Online quality differentiators align well with student's most important factors when choosing an online university

% of students listing factors as the most important when choosing a school to enroll for an online program



Highly qualified, committed and caring faculty

Diversity and ability to provide education to underserved populations

Accreditations and recognition

Career focused degree with defined partnerships

Student support, success, and engagement

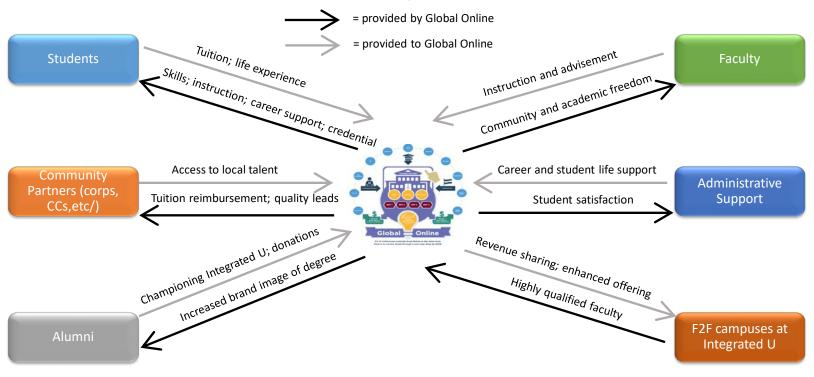
Specific online training in best practices

3 residential campuses — rich in tradition and history

Individualized assessment of life experiences

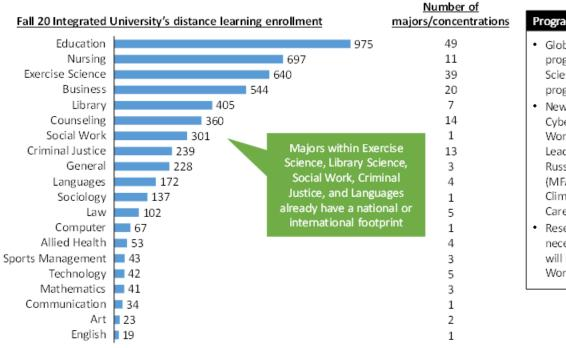
Source: Online College Students: Comprehensive Data on Demands and Preferences, Wiley Education Services

## Global Online as a Community Hub



## **Programmatic Footprint**

Global Online will drive growth through expansion of established programs, nascent programs, and new programs



#### Programarray – future state

- Global Online will drive growth from established programs such as Education, Nursing, Exercise Science, Business, and Library Science AND nascent programs such as English and Sports Management
- New programs may include Actuarial Science, Cybersecurity (Technology), Psychology, Social Work, Supply Chain Management, Organizational Leadership (Business), Mandarin, Korean, and Russian (Languages), Food Science, Animation (MFA), and Graphics & Interior Design (MFA), Climate Change and Sustainability, Industry and Career Certification, and others
- Research into cost of establishing programs is necessary to understand benefit of the growth and will require collaboration with the Academic Working Group

## **Key Considerations of Global Online**

Growth generation

- Achieving rapid online growth will require marketing and brand building investment. Peer institutions spend on average \$1,277 per enrolled student on U.S. marketing
- Expanding current partnerships and creating new partnerships with community colleges, local corporations, and professional organizations will be critical to success

Academics and faculty

- Faculty will design and own their instructional content
- Opportunities to mitigate faculty labor cost include increased winter and summer offerings, hiring additional temporary instructors
- Program arrays will match the needs of employers in Pennsylvania and nationally

Student success program and other administrative staffing

- Investment into online student success program is critical to creating a high-touch environment that feels like a campus experience and meets students' expectations
- Global online will be a high energy, fast, fluid, and flexible "one-stop shop" for online students, which requires appropriate staffing and systems to achieve

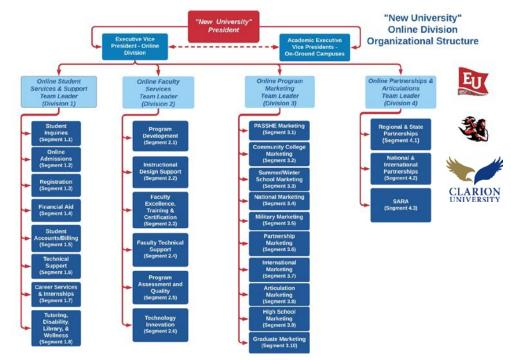
Systems and technology

• With minimal exceptions, Global Online will leverage systems and technology platforms available to entire Integrated University

In addition, robust revenue sharing program will need to be developed for the Integrated University and PASSHE

## **DRAFT Administrative Support and Student Success Org**

Multiple models exist to deliver support structure, but the support identified is critical to success



Internal BT benchmarks and expert interviews suggest that Online Student Services could require an additional 3 staff members/ 200 additional students. Additional research with external partners is required to finalize recommendations

Success Division	Start-Up Personnel	Personnel Growth
Online Student Services	30	One new staff member/200 new students
Faculty Services	20	One new staff member/300 new students
Online Division Marketing	20	One new staff member/300 new students
Partnerships and Articulations	12	One new staff member/400 new students

## **Ways Global Online Can Utilize External Support**

- Strategic plan for marketing undergraduate and graduate online programs; prospect to enrollment.
- Comprehensive training for Academic Success Coaches, including a model to evaluate success and identify challenges; enrollment to graduation.
- Review and provide feedback for each university regarding communication plan and responses received. What are acceptable messaging, timeline, responses, etc?
- Evaluation of all three university websites specific to online programming.
- What type of online academic supports should we be offering both in-house and what can be subcontracted?
- Guidance on the proposed structure of the Global Online Division and advisement on how it will change with growth. For example, personnel needs, organizational chart, budget...
- Understanding ability for faculty to provide content and RFP partners to build course. All rights to the content and course would be retained by the New U and faculty.
- Provide direction in the development of consistent course shell look and feel.
- Consultation in the development of corporate partnerships beyond our current ones.
- Consultation on developing a cohort vs. non-cohort model and related program starts; coupled with the desired length of courses for UG and GR.
- Develop a comprehensive "jump start" self-guided introduction to "how to learn and succeed online".
- Evaluate the current business plan, once it is available for public comment.
- Provide expertise for revenue sharing models and recommendations

## **Executive Summary – Pro Forma**

- Pro Forma outputs are currently in DRAFT mode, both internal and external validation of assumptions could materially shift outputs presented in the model
- Discussions today should focus on 3 questions:
  - o Do we believe the assumptions and outputs are viable?
  - o What additional information is necessary to add validity to the Pro Forma?
  - What other support models, staffing models, revenue sharing models and others could exist that the current Pro Forma does not capture (e.g. outsourced staffing model for tutoring)?
- Pro Forma created to understand what are the P&L impacts of Global Online as a standalone entity (even though many operating models and revenue structures can exist)
- Pro Forma currently forecasts Global Online enrollment to grow from 5K in Academic Year 2020 (Year Beginning in Fall 2019) to 6.1K in Academic Year 2023 (Fall 2022), 15K in Academic Year 2028 (Fall 2027, and 40K in Academic Year 2033 (Fall 2032)
- While the Pro Forma is a draft, it does indicate positive income in Academic Years 2020-2023
  - o However, unless annual growth in Global Online's tuition per credit hour match faculty and administrative staff expense annual growth, profitability will decline and in many scenarios become negative
  - Additionally, profitability as a % of revenue declines as Global Online shifts its population of enrollments to increased undergraduates. Though the market is bigger, and leading institutions such as Arizona State University have suggested this area is easier to grow into, this segment is currently less profitable for Global Online
- Opportunities exist to improve profitability, but many of these have important risks to consider (e.g. CBA negotiations)

## Sources of Data and Key Assumptions - Revenue

Online Revenue - Fall 19/20 assumptions (e.g. tuition per credit hour, average credits per course, average courses per semester type) informed by BI data of all online classes at the 3 integrating universities and are averages across the 3 integrating universities; enrollment numbers were calculated from internal count – these informed assumptions were calculated for semester type (e.g. spring/fall, summer, winter) and whether the class is a graduate or undergraduate class

- Revenue calculated as number of enrolled students \* average courses per semester type (e.g. Spring/Fall, Winter, Summer) \* average credit hours per course \* (Tuition/Credit Hour + Fees/Credit Hour + Appropriation/Credit Hour)
- Internships, capstone classes and distance learning classes with less than 5 people were excluded from revenue calculations
- State appropriations are included within revenues and are assumed to be collected the year tuition was earned
- Ratio of in-state to out-of-state students maintains the Fall 2020 ratio (~ 20% of credit hours were taken by out-of-state students)
- Data provided did not provide a breakdown if students enrolled in Online classes were enrolled in Online Only programs or F2F programs, so educated assumptions were made on the number of courses taken by an enrolled student (e.g. undergrad students assumed to take 10 courses/30 credits per Spring/Fall semester), and any additional seat count was allocated to F2F students
- Assumptions such as Online enrollment growth, F2F student growth, class size, and tuition/fee escalation can be adjusted throughout
  the model
- Tuition/Credit Hour is held flat in the first scenario presented in the model and grown at 2% in the second scenario
- 1% tuition discount assumed currently further research needed to understand if this is an accurate assumption

## Sources of Data and Key Assumptions – Direct Expenses

Direct Academic Expenses - Fall 19/20 assumptions (e.g. average class size, salary per credit hour) informed by BI data of all online classes at the 3 integrating universities and are averages across the 3 integrating universities; benefit rate calculated from research into salary structure of faculty – these informed assumptions were calculated for semester type (e.g. spring/fall, summer, winter) and whether the class is a graduate or undergraduate class

- Direct expense calculated as Seat count (Enrolled students both online and F2F multiplied by the number of classes taken per term) divided by average class size multiplied by average credit hours per class and multiplied by the salary and benefits of an instructor per credit hour
- Internships, capstone classes and distance learning classes with less than 5 people were excluded from direct expense calculations
- Direct expense does not include non-teaching faculty expense (included in Support Personnel)
- Model estimates the percent of classes taught by part time instructors, and the model will hire PT Instructors up to the CBA designated maximum of 25% of all FTEs while maintaining a minimum of 5%
- Instructional cost per seat of \$20 assumed to exist and remain unchanged
- New faculty hires are assumed to have the same expense per credit hour of current faculty
- Current assumption of faculty salary and benefit growth of 4% based on current understanding of the CBA and categorical raises

## Sources of Data and Key Assumptions - Operating Expense

#### **Support Personnel Expense**

- For Academic Years 20-22, current non-faculty expenses (excluding F2F only expenses such as Athletics or landscaping) across all 3 universities used to estimate online support structure costs through allocating the headcount of online enrolled students to the headcount of the 3 universities (~33%), and then assumed to remain the same based as a % of revenue
- For Academic Years 23+, where the business plan identifies personnel essential to the online model, personnel count is dictated in the *support* structure organization page within the business plan document. The current assumption is that Global Online will build this capability in-house.
- Additionally, non-faculty personnel expense that is shared by online and F2F programs (e.g. deans, librarians, accountants and finance professionals, etc.) were allocated based on a % of revenue for the remainder of all academic years
  - Non-faculty personnel expense also includes assumption for personnel synergies achieved during integration, but this assumption is currently set to 0%
- Non-teaching faculty expense is assumed to be 19% of direct labor expense based on research of PASSHE BI documents and university budgets **Marketing Expense**:
- External marketing spend assumed to be \$200 per enrolled student in Academic Year 2022 and will ramp to be in line with peer institutions of \$1,277
  per enrolled student by Academic Year 202
- Other Marketing costs included in identified support structure

#### IT Expense

• IT estimations provided by CTOs of Clarion and Cal U and include an estimate of systems and hardware cost as a % of revenue. These costs are expected to remain flat as a % of revenue during enrollment growth, as additional applications or modules will likely be necessary

#### External support

Current assumptions of external support are \$2M per year in Academic Year 22, 23, and 24. Further refinement of these costs will depend on how
extensive Global Online utilizes RFPs and future extensions of the RFPs

#### **Revenue Sharing**

No current revenue sharing assumptions are included in this pro-forma and estimates need to be validated with internal and external sources

## Pro Forma Review – Opportunities to Improve Profitability and Risks Associated

#### **Profitability levers**

- Increasing enrollment growth faster than "Goal" forecast
- Focusing on high impact programs
- Increasing tuition per credit hour
- Increasing average class size
- Reducing labor costs increase in part time faculty
- Reducing labor costs leveraging high volume classes
- Outsourcing administrative functions
- Achieving integration synergies
- Decreasing marketing spend per enrolled student
- Creating system and software efficiencies
- Others?



## Ways Global Online Can Utilize External Support

#### Forecast Revenue and Expenses (\$M)

							Academic	
	-						Year 25-26	
Total Revenue	\$106.2	\$106.9	\$106.9	\$106.9	\$106.9	\$106.9	\$106.9	\$106.9
Total Direct Expense	\$32.2	\$34.7	\$35.6	\$36.4	\$36.6	\$36.8	\$37.4	\$38.0
% of revenue	30%	33%	33%	34%	34%	34%	35%	36%
Contribution Margin	\$74.0	\$72.1	\$71.2	\$70.4	\$70.2	\$70.1	\$69.5	\$68.8
Indirect Personnel Salary & Benefits	\$42.1	\$39.4	\$40.0	\$40.7	\$41.2	\$41.7	\$42.3	\$42.9
Non-Personnel Expenses	\$21.3	\$21.6	\$20.1	\$20.3	\$20.5	\$20.7	\$20.9	\$21.1
Total Operating Expenses	\$63.4	\$60.9	\$60.2	\$61.1	\$61.7	\$62.4	\$63.2	\$64.0
Interest Expense	\$0.8	\$0.8	\$0.8	\$0.8	\$0.8	\$0.8	\$0.8	\$0.8
Net Income (ROI)	\$9.8	\$10.4	\$10.3	\$8.5	\$7.7	\$6.9	\$5.4	\$4.0
% of revenue	9.2%	9.7%	9.6%	8.0%	7.2%	6.4%	5.1%	3.7%
Earmarked Funds	\$9.8	\$10.4	\$10.4	\$10.4	\$10.4	\$10.4	\$10.4	\$10.4
Residual available for Integrated University		-	(\$0.1)	(\$1.8)	(\$2.7)	(\$3.5)	(\$4.9)	(\$6.4)

#### **Forecast Enrollment**

Total Enrollment:	5,077	5,132	5,132	5,132	5,132	5,132	5,132	5,132
Grad Enrollment	3,374	3,395	3,395	3,395	3,395	3,395	3,395	3,395
Undergrad Enrollment	1,703	1,737	1,737	1,737	1,737	1,737	1,737	1,737

### Key Takeaways

- Scenario includes no YoY growth after AY 20-21 (i.e., enrollment is held constant) and average class size increases by 2 students per class over a 3 year period)
- Increase in faculty expense, driven by annual salary increases, contribute to a consistent decline in overall profitability (reaching \$4.0M in AY 26-27) and profitability as a % of revenue (3.7% in AY 26-27)
- In this scenario, Global Online's net income will not be able to provide the same level of cash to other operating groups in the integrated university

## West Pro Forma Scenarios – Growth with Class Size Increase, No Pricing Increase

#### Forecast Revenue and Expenses (\$M)

		·						
	Academic / Year 19-20							
Total Revenue	\$106.2	\$106.9	\$107.5	\$119.0	\$132.6	\$148.7	\$169.1	\$193.7
Total Direct Expense	\$32.2	\$34.7	\$35.8	\$38.5	\$43.5	\$49.3	\$56.3	\$67.3
% of revenue	30%	33%	33%	32%	33%	33%	33%	35%
Contribution Margin	\$74.0	\$72.1	\$71.7	\$80.5	\$89.0	\$99.4	\$112.8	\$126.4
Indirect Personnel Salary & Benefits	\$42.1	\$39.4	\$40.1	\$44.4	\$49.6	\$55.8	\$63.4	\$73.1
Non-Personnel Expenses	\$21.3	\$21.6	\$24.3	\$27.7	\$32.0	\$35.6	\$42.6	\$48.9
Total Operating Expenses	\$63.4	\$60.9	\$64.4	\$72.1	\$81.6	\$91.5	\$106.0	\$122.0
Interest Expense	\$0.8	\$0.8	\$0.8	\$0.8	\$0.8	\$0.8	\$0.8	\$0.8
Net Income (ROI)	\$9.8	\$10.4	\$6.5	\$7.6	\$6.6	\$7.1	\$5.9	\$3.6
% of revenue	9.2%	9.7%	6.1%	6.4%	5.0%	4.8%	3.5%	1.9%
Earmarked Funds	\$9.8	\$10.4	\$10.4	\$10.4	\$10.4	\$10.4	\$10.4	\$10.4
Residual available for Integrated University	-	-	(\$3.9)	(\$2.8)	(\$3.7)	(\$3.3)	(\$4.5)	(\$6.7)

#### **Forecast Enrollment**

Total Enrollment:	5,077	5,132	5,188	6,146	7,300	8,694	10,384	12,439
Grad Enrollment	3,374	3,395	3,416	3,895	4,441	5,063	5,772	6,581
Undergrad Enrollment	1,703	1,737	1,772	2,251	2,859	3,631	4,612	5,858

### **Key Takeaways**

- Scenario includes 27% and 14% YoY growth in Undergrad and Grad enrollment, respectively, average class size increase of 5 students per class over 4 years and no price increase
- Increase in faculty expense, driven by annual salary increases, and investments in marketing contribute to a consistent decline in overall profitability (reaching \$3.6M in AY 26-27) and profitability as a % of revenue (1.9% in AY 26-27)
- In this scenario without pricing growth, Global Online's net income will perform similarly to the base case of maintaining current operations

## West Pro Forma Scenarios – Growth with Class Size Increase and 1% Price Increase

#### Forecast Revenue and Expenses (\$M)

	Academic .	Academic	Academic .	Academic	Academic	Academic	Academic	Academic
	Year 19-20`	/ear 20-21`	Year 21-22'	Year 22-23	Year 23-24'	Year 24-25	Year 25-26	Year 26-27
Total Revenue	\$106.2	\$106.9	\$107.5	\$121.6	\$136.6	\$154.6	\$177.5	\$205.3
Total Direct Expense	\$32.2	\$34.7	\$35.8	\$38.5	\$43.5	\$49.3	\$56.3	\$67.3
% of revenue	30%	33%	33%	32%	32%	32%	32%	33%
Contribution Margin	\$74.0	\$72.1	\$71.7	\$83.1	\$93.1	\$105.3	\$121.2	\$138.0
Indirect Personnel Salary & Benefits	\$42.1	\$39.4	\$40.1	\$44.5	\$49.8	\$56.1	\$63.7	\$73.5
Non-Personnel Expenses	\$21.3	\$21.6	\$24.3	\$27.9	\$32.4	\$36.1	\$43.4	\$49.9
Total Operating Expenses	\$63.4	\$60.9	\$64.4	\$72.4	\$82.1	\$92.2	\$107.1	\$123.4
Interest Expense	\$0.8	\$0.8	\$0.8	\$0.8	\$0.8	\$0.8	\$0.8	\$0.8
Net Income (ROI)	\$9.8	\$10.4	\$6.5	\$9.9	\$10.2	\$12.3	\$13.3	\$13.8
% of revenue	9.2%	9.7%	6.1%	8.1%	7.5%	8.0%	7.5%	6.7%
Earmarked Funds	\$9.8	\$10.4	\$10.4	\$10.4	\$10.4	\$10.4	\$10.4	\$10.4
Residual available for Integrated University	-	-	(\$3.9)	(\$0.5)	(\$0.2)	\$1.9	\$2.9	\$3.4

#### **Forecast Enrollment**

Total Enrollment:	5,077	5,132	5,188	6,146	7,300	8,694	10,384	12,439
Grad Enrollment	3,374	3,395	3,416	3,895	4,441	5,063	5,772	6,581
Undergrad Enrollment	1,703	1,737	1,772	2,251	2,859	3,631	4,612	5,858

### **Key Takeaways**

- Scenario includes 27% and 14% YoY growth in Undergrad and Grad enrollment, respectively, average class size increase of 5 students per class over 4 years and a 1% YoY tuition increase
- After a drop in net income in AY 21-22 and 22-23 driven by investment in marketing and utilizing external partners such as Arizona State University, net income forecasts to increase through AY 26-27 to \$13.8M
- This scenario does not include incremental appropriation revenue, but increases in incremental appropriation will increase profitability significantly
- Additionally, changes in faculty and indirect cost structure provide opportunity to improve profitability

## **Next Steps**

- 1. Business Plan Next Steps
  - 1. Enrolled Students in Market Establish overall growth in market
  - 2. Target Segments Understand size and growth of key target segments within PA, region, and nationally; also understand key attributes such as (this research will provide validity to growth assumptions and will likely be included in appendix pages...
    - 1. Preferences of each segment
    - 2. Program array needed to serve
    - 3. Likelihood of matriculation
  - 3. Cost to Students Develop methods/partnerships models
  - 4. to students to increase price competitiveness to out of state students
  - 5. Path to Global Leader in Distance Learning Understand profitability of undergrad students and likelihood to enroll for advanced degrees at PASSHE and other institutions
  - 6. Programmatic Footprint "Money Slide". We need to segment programs, leveraging programmatic array WG work and compiling market research as necessary. We also need to do this by grad and undergrad
    - 1. High growth High Profit Lots of money and energy
    - 2. Low Growth High Profit Sustain
    - 3. High growth low profit spend money and energy to convert to high profit
    - 4. Low Growth Low Profit Eliminate unless there are reputational reasons



## **Next Steps**

- 7. Student Success Org Identify methods to create model of support and identify best method for Global Online from a cost and quality perspective; Also, finalize what FTE headcount is necessary to provide level of quality anticipated in student success org.
- 8. Additional Items Key Risks and Mitigation Strategies
- 2. Pro Forma
  - 1. Appropriations Modify appropriations assumptions based on feedback from Finance (possibly with scenarios)
  - 2. Validate other model assumptions with Finance
  - 3. Include different scenarios of support models to understand cost/benefit of alternatives to building support org in-house
  - 4. Understand possible CBA levers and include within Pro-Forma for scenario testing
  - 5. Identification of how target market and growth impacts the pro-forma (including in-state vs. out of state growth rates)
  - 6. Handover pro forma to PASSHE personnel



University (Online Division)	2019 Spend Online* in Millions	UG % Online	UG Online Enroll	GR % Online	GR Online Enroll	Total Online Enroll	Spend per Headcount
University of Phoenix	\$142,509	99%	71,760	99%	22,017	93,777	\$1,520
Southern NH University	\$95,325	93%	86,399	95%	19,581	105,980	\$899
Ashford University	\$57,619	100%	26,914	100%	5,706	32,620	\$1,766
Western Governors University	\$54,593	100%	98,630	100%	37,509	136,139	\$401
Grand Canyon University	\$46,325	68%	40,118	95%	35,353	75,471	\$614
Capella University	\$43,928	100%	10,503	100%	27,356	37,859	\$1,160
Walden University	\$42,359	100%	7,016	100%	41,404	48,420	\$875
Colorado Technical University	\$35,134	96%	22,493	94%	3,574	26,067	\$1,348
Post University	\$34,270	91%	8,853	97%	886	9,739	\$3,519
Strayer University	\$33,998	88%	22,401	88%	4,131	26,532	\$1,281
Purdue University	\$27,477	99%	28,519	100%	9,331	37,850	\$726
University Of MD	\$26,735	78%	36,006	90%	10,907	46,913	\$570
American Intercontinental							
University	\$19,579	100%	9,153	100%	799	9,952	\$1,967
Independence University	\$17,608	100%	10,983	100%	245	11,228	\$1,568
Arizona State University	\$17,284	97%	33,504	99%	10,428	43,931	\$393
Keiser University	\$16,413	42%	7,346	78%	1,620	8,966	\$1,831
Average:	\$44,447	91%	32,537	96%	14,428	46,965	\$1,277

\* Spend data is 2019 full year nationwide spending for online education. Data is tracked by estimating spend across digital and traditional media based on rate card, so the numbers might not be exact, but should be directional (they can't take into consideration negotiated rates, for example).

- Spend by Zimmerman Agency, 2019

- Enrollment Data: IPEDS Fall 2019 Headcount



Source: Online College Students: Comprehensive Data on Demands and Preferences, Wiley Education Services

## Appendix J: Act 50 Reporting on Property for Sale

The table below reflects Act 50 reporting requirements related to property that is for sale or has been sold as of April 1, 2021.

Property for Sale	Estimated Value	Property Sold	Value of Sale Proceeds	Notes
Edinboro – Porreco Campus	\$2 - \$3 million	Y	\$3.2M	They are now preparing an Invitation for Bids to sell.  Bids were received and sale is in process with closing anticipated in September 2021
Clarion – various properties (~10 parcels adjacent to campus – properties are mostly single-family homes in poor condition or vacant lots that once had a single-family home)	\$680,000	N	N/A	Approved for disposal in 2018. At the time they requested approval, the combined value of the properties was estimated at \$680,000. From a current search of Realtor.com, there appear to be about 30 similar properties already listed for sale in Clarion and many appear to have been on the market for 1-2 years.

Administrative service consolidations resulted in savings, which are reflected in the financial projections in  $\frac{\text{Appendix V}}{\text{Appendix V}}$ .

## Appendix K.1: Enrollment Management WG Priority 1 Recommendations with Impacts

The following Priority 1 recommendations were drafted by the West enrollment management working group with the accompanying anticipated impacts:

Recommendation Name	Summary Recommendation Components/Description
Strategic recruitment plan	Develop a unified recruitment plan, including identification of geographic territories, student populations, and targets, student search, and name buys.
Integrated admission staff training	Execute an intensive training for the three admissions teams.
Academic program array promotion	Implement proactive outreach to prospective-enrolled students (for 2021 and 2022) regarding the academic array.
Common application process	Use the Common Application platform and system for all three locations of the integrated university. (Cal U and Edinboro are current members. Clarion needs to become a member.)
Integrated scholarship review and award process	Implement common scholarship award levels, naming conventions, and processes for offers to be made to admitted students.
Scanning and indexing documents	Implement document scanning and indexing capabilities at all three locations.
Unified CRM system including integration to regional SIS	Implement one CRM for all three locations.
Admissions collateral and recruitment materials	Assess admissions collateral material for each location. Review pros/cons of what is used in the communication flow and start to outline ideas for shared material for the upcoming year. Plan, build, and establish workflows, brochures, and outreach strategies.
Unified recruitment travel plan	Begin the development of a unified recruitment travel strategy and approach (e.g., review data, territories, primary/tertiary, marketing needs, etc.).
Communication flow plan	Develop a communication flow plan to identify an optimal approach to eliminate duplicate communications to students (e.g., only send communications from the student's primary campus of interest based on student preferences or academic program interests).
Communication point person	Explore pros/cons to having one point person to oversee the communication flow (e.g., distribute Clarion's communication on day X and Cal U's communication on day Y, etc.). Avoid overlap and oversaturation in the market.
Admissions criteria and policies	Determine unified admissions criteria and policies, including, but not limited to, test optional admission, freshman, transfer, international, graduate, online, honors college, and special admission criteria and policies.
Consolidate mailing vendors	Initiate contract conversations for all campuses to work with one print vendor. Base the scope of work on the optimal communication flow identified.
Articulation agreements	Inventory, detail, and rate agreements currently in existence across our three campuses and determine the steps necessary to transition agreements to the integrated university.
Academic affiliations	Inventory and categorize "non-articulation" affiliations across our three locations to include clinical sites, matriculation agreements,

Recommendation Name	Summary Recommendation Components/Description
	and others, and determine the steps necessary to transition agreements to the integrated university.
Professional associations and memberships	Inventory current enrollment management associations and memberships across our three campuses.
Discounts and/or partnerships	Inventory and detail all current special tuition rates and/or discounts across our three campuses and optimize the impacts of specialized rates.
Partner and community outreach	Identify other non-memberships and/or community-based organizations that enrollment management areas currently work with across our three campuses.

**People:** The recommendations will likely impact the following stakeholders:

- Prospective Students
- High School and Transfer Counselors
- Faculty and Staff
- Parents
- Community Partners
- Alumni
- Business Partners
- Other WG Staff

**Process:** The recommendations impact the ability to adopt leading recruitment and admissions practices and will optimize available technology to grow enrollment and promote the integration and academic program array with current and prospective students. Executing an integrated recruitment and admissions strategy will require investment and integration into regional SIS and regional customer relationship management systems. Until one CRM is implemented, all locations will maintain their current CRM. The migration to the regional SIS and CRM will require all recruitment and admissions approaches, policies, and management reports to be standardized across the three locations. It is assumed that the Common Application will be used by all three locations assuming approval for Clarion.

Outreach strategy assessment and process reengineering will be accomplished through a small working group with stakeholders from each campus reviewing existing communications and marketing strategies, material and other outreach tactics, and putting together recommendations. The adoption of unified approaches and processes will expand access to prospecting information for staff and faculty on all three locations and create a collaborative work environment within and beyond the enrollment management functions.

**Technology:** The recommendations primarily impact the available technology support for recruitment, admissions, and partnerships decisions, workflows, and processes. Recommendations have been made to migrate to one version of SIS and a unified CRM (targeted implementation is for Fall 2022 cohort admission) and other supporting technology (e.g., virtual tours, campus visit platforms).

It is envisioned that existing technology teams would support the implementation of the integrated platforms and that dedicated SIS and CRM IT/functional user implementation teams will be necessary. Contracts for all existing technology relationships, platforms, and applications will need to be updated for the integrated university upon integration and opportunities for special rates/discounts sought from each selected vendor. Extensions for any existing agreements that lapse prior to the integration will need to be pursued.

**Finance:** The recommendations are intended to result in enhanced tuition and fee revenue through enrollment growth and improved retention. Cost savings may result related to optimized recruitment travel territories, economies of scale and specialized rates from combined technology and equipment contracts (e.g., CRM, SIS, degree audit system), and unified vendor service contracts (e.g., mail buys, Common Application). The extent of cost savings will be determined by the procurement process.

One-time investments may be required for moving Clarion to the Common Application prior to integration, the need for scanning equipment, and required upgrades or enhancements to current SIS or CRM technology and/or implementation costs. It is anticipated that the integrated operating budget level would be sufficient unless additional recruitment resources are needed to ensure competitiveness.

Physical Assets: None

**Compliance and Legal:** The recommendations will comply with all State System guidelines and federal and state regulations and laws.

**Community:** The recommendations will likely impact stakeholders such as:

- Prospective Students
- High school and transfer counselors
- Parents
- Community Partners
- Alumni
- Business Partners

**Benefits:** A unified enrollment management strategy combined with a synthesized, efficient program array are intended to expand the pool of potential applicants and provide opportunities to enhance our competitive message both on-and-off campus to prospective students. A unified admission strategy (i.e., criteria, approach, and policies) will allow recruitment and enrollment of a broader geographic reach and more diverse student body. Integrated recruitment efforts will allow coverage for a broader geographic area. Standardized policies and procedures will allow for efficiency in operations, and an optimized and unified approach to leverage scholarship awards. From an operational perspective, shared resources, including technology, will reduce redundancy and related operational outlays.

Shared student information and customer relationship systems will aid in better decision-making through uniform reporting and dashboards, analytics-based enrollment projections, and opportunities to expand relevant access for purposes of student recruitment, support, and communication. By sharing these systems, costs also should decrease.

A cohesive communications and marketing strategy grounded in an intentional approach to messaging with our current and prospective students and a nimble approach to outreach and recruitment will allow increased competitiveness.

**Risk:** The execution of an integrated enrollment management strategy and implementation of unified recruitment and admissions operations could initially result in confusion in the market given that the recruitment cycle for the Fall 2022 student cohort requires messaging and activities of non-integrated institutions to be unified at the same time they are still admitting students for Fall 2021 and Spring 2022 as non-integrated institutions.

## Appendix K.2: Financial Aid WG Priority 1 Recommendations with Impacts

The following Priority 1 recommendations were drafted by the West financial aid working group with the accompanying anticipated impacts:

Recommendation Name	Summary Recommendation Components/Description
Obtain ED approval for one OPEID	Determine which OPEID will be used and outline timeline for application/submission to ED to coordinate with MSCHE Submission and implementation of a regional SIS or OneSIS.
Develop common calendar for aid awarding and disbursement	Develop one academic calendar and award year (processing/disbursements, etc.) calendar for all three campuses. Determine whether the integrated university will be a header or trailer institution.
Develop common policies and procedures (Cost of Attendance [COA], SAP, verification, scholarship awarding, etc.)	Develop unified policies and procedures to be able to complete all required financial aid tasks (consider "grandfathering" of prior policies/procedures).
Notify PHEAA of entity functioning	PHEAA must be notified a minimum of 30 days in advance of the entity functioning as the integrated university.
Third-party vendors	Address contracts (award notifications, verification processing, etc.). A scholarship awarding vendor and financial aid leveraging services will need to be determined for the integrated university.
Work study processing	Determine whether work-study will be handled by a software program, unified HR/Payroll office, Financial Aid office, or campus departments.

**People:** The recommendations will likely impact the following stakeholders:

- Financial aid staff
- Students
- Finance and administration
- Faculty and staff
- Enrollment management
- Technology
- Academics
- Human Resources department (work study)

**Process:** The recommendations primarily impact:

- Compliance with Department of Education
- Compliance in A-133 and Department of Education audits
- Potential for vendors needing approval from System legal

**Technology:** The recommendations primarily impact:

- Regional SIS timeline/implementation
- OneSIS/implementation

**Finance:** The recommendations will potentially require funding to implement with a proposed cost savings in the future. Subsequent to integration, cost savings opportunities are expected.

Physical Assets: None

Compliance and Legal: None

Community: None

**Benefits:** A synthesized, efficient financial aid function will provide additional opportunities for seamless experience for users (students, faculty, and staff) across all three locations.

**Risk:** Risks exist that the timeline for implementation of a regional SIS is extremely condensed and will require extensive resources (people, time, dollars) in order to meet July/August 2021 go-live date. Further, operating under combined OPEIDs creates the possibility for processing error; processes will need to be established to mitigate risk.

## Appendix K.3.i: Regional Human Resources and Labor Relations WG Priority 1 Recommendations with Impacts

The following Priority 1 recommendations were drafted by the West human resources and labor relations working group with the accompanying anticipated impacts:

December detice Name	Common Personne detien Common de l'Description
Recommendation Name	Summary Recommendation Components/Description
Establish integrated and shared services benefits delivery structure	Work with shared services team to develop plan and processes to move benefits administration, leave of absence, payroll administration, and workers compensation to shared service by June 1, 2022. Document processes that will need an on-campus presence. Include plan with HR service delivery system. Document any outliers that are campus-specific that will need to be addressed. Four shared services teams (Workers Compensation, Leave of Absence, Benefits and Payroll) are established to work on shared services with State System team members.
Establish integrated and shared services payroll delivery structure	Work with the shared services team to move payroll, including leave of absence administration, to shared services by June 2022. Document processes that will need an on-campus presence. Include plan with HR service delivery system. Four shared services teams (Workers Compensation, Leave of Absence, Benefits, and Payroll) are established to become shared services with State System team members.
Provide recommendations on the processes to develop the non-academic organizational structure of the integrated university from the department level on down.	Develop a consolidated compliment report by classification using standardized department names. Determine department-level support ratios compared to industry/professional standards. Develop recommendations on the process and timelines to staff departments, including leadership, non-represented and bargaining unit positions. Develop current staffing and classification matrix by department to determine differences at each location. Develop list of positions and classification levels where work is performed differently at each university for classification decisions and discussions with bargaining units. Develop matrix to determine which positions/duties can be performed remotely or require a campus presence. Provide this information as tools for Divisional Vice Presidents and work with them to develop organizational structures and new positions/work processes. Provide recommendations on non-represented salary decision making processes. Include diversity, equity and inclusion initiatives throughout recommendations.
	<ul> <li>Pre-integration staffing – Effective July 1, 2021, before any position is hired, establish an "integrated" position justification approval process to review if another campus department(s) has the capability to assist in the workload, if the work is able to be performed from another location, and if the position will be needed after integration.</li> <li>Department staffing structure – Decisions should be made after Director level positions are selected so they lead in the development of this process.</li> <li>Department Ratios – The integrated university leadership team work with department leaders, in consultation with</li> </ul>

Human Resources, to use support ratio data (provided in this report) as part of the process to determine department staffing/structure for the integrated university.  • Classification review – Review inventory of classification differences (included in this report) for the combined department's actual tasks that are performed by different classification/bargaining unit positions and work with Human Resources to develop solutions.  • Positions/tasks (remote vs on-campus) – Review this data in detail and work with university leadership and Human Resources to rethink current job descriptions based on the ability to create a more efficient operation as outlined in this report. This process will take time and involve detailed discussions at a variety of levels, but the department leaders will be the best suited to lead these changes.  • Department leadership – Work with department leaders will be the best suited to lead these changes.  • Department leadership job descriptions - Division leaders (VP/Senior VP) work with Human Resources to create updated job descriptions for department leader positions, which will be reviewed for classification by Human Resources  • Non-Represented and State College and University Professional Association (SCUPA) positions - Fill after department leadership positions are selected, as the leaders should lead this selection process.  • Job Descriptions—Work with Human Resources to create updated job descriptions for Non-Represented and State College and University Professional Association (SCUPA) positions - Fill after department leadership positions are selected, as the leaders should lead this selection process.  • Job Descriptions—Work with Human Resources to create updated job descriptions for Non-Represented and SCUPA positions, which will be reviewed for classification by Human Resources.  • All other bargaining unit positions - Fill after department leadership positions are selected, as the leaders should lead this selection process.  • Job Descriptions—Vork with Human Resources		
	Recommendation Name	report) as part of the process to determine department staffing/structure for the integrated university.  Classification review — Review inventory of classification differences (included in this report) for the combined department's actual tasks that are performed by different classification/bargaining unit positions and work with Human Resources to develop solutions.  Positions/tasks (remote vs on-campus) — Review this data in detail and work with university leadership and Human Resources to rethink current job descriptions based on the ability to create a more efficient operation as outlined in this report. This process will take time and involve detailed discussions at a variety of levels, but the department leaders will be the best suited to lead these changes.  Department leadership — Work with department leaders to complete the recommendations outlined in this report.  Department leadership job descriptions - Division leaders (VP/Senior VP) work with Human Resources to create updated job descriptions for department leader positions, which will be reviewed for classification by Human Resources  Non-Represented and State College and University Professional Association (SCUPA) positions - Fill after department leadership positions are selected, as the leaders should lead this selection process.  Job Descriptions -Work with Human Resources to create updated job descriptions for Non-Represented and SCUPA positions, which will be reviewed for classification by Human Resources.  All other bargaining unit positions - Fill after department leadership positions are selected, as the leaders should lead this selection process.  Job Descriptions - Work with Human Resources to create updated job descriptions for Non-Represented and SCUPA positions, which will be reviewed for classification by Human Resources. It is expected outside of American Federation of State, County, and Municipal Employees (AFSCME) Clerical there will be limited changes.  The process that will be used to make salary decisions (equity adjustments,

Recommendation Name	Summary Recommendation Components/Description
recommendation raine	<ul> <li>Development of specific classification and salary decision processes should be consistent across all areas where employees take on different roles.</li> <li>Because the entire organization will need to be reviewed and this may not be possible as offers to new positions are being made, it is recommended equity decisions be made after the organization is in place. An equity review of the organization should take place by May 2023 to ensure any adjustments are made effective July 1, 2023. The equity review should include an analysis of classification levels, age, race, sex, and length of service.</li> </ul>
Implement standard forms, procedures, processes, and systems	Create an inventory of existing forms, existing policies, and existing systems for HR used at each university grouped by standard (System) and university-specific. Establish team to review non-standard forms, policies, and procedures and develop a standard for each. Develop workflows for all processes at each university. Develop team to review process flow and develop standard flows for one university. Coordinate work with Shared Services group as processes are determined. Move forms to all electronic formats. System review would not include PeopleAdmin here as this is being looked at on its own.
Develop one DEI standard and implement standard DEI policies, procedures and compliance. This including related areas (Social Equity, Title IX, Title XII)	Implement one DEI model for all three locations. Create one set of policies and procedures for all three locations. Gather an inventory of all existing policies at each location and break down those that are standard (i.e., System policies) and those unique to locations. DEI team to review each of the non-standard policies and develop one policy recommendation for the integrated institution. Meet with university leadership to review expectations of DEI, Title IX, and Social Equity structure and develop recommendations based on that feedback. Evaluate on-campus vs remote functions related to DEI. Determine policies that are federally and state-mandated for DEI, social equity, Title VII, and Title IX and ensure these policies are in place for one university structure.
Implement standard DEI training programs	Implement standard trainings. Implement required trainings for search committees.
Applicant tracking system	Determine common applicant tracking system. Develop common posting and applicant review workflows. Work with DEI to ensure equity issues are addressed in model developed.
Student employment/graduate assistant hiring process	Determine process to be used to identify, post, and fill student employment positions across locations, including a central point of contact for questions related to student pre-employment. Evaluate current graduate assistant process at each university, determine HR's role, if any, and plan for integrated organization. The committee recommends that one process be instituted to utilize a single software program for easy viewing and opportunity for all positions to be seen by all work study and graduate assistantships. The recommendation is to utilize one software for both graduate assistantships and undergraduate student employment. Consistent and standard work study hours recommended with input from Academic Affairs. Policies must be updated for one central policy to address the maximum hours appropriate. Consistent wages/stipends and payment processes

Recommendation Name	Summary Recommendation Components/Description
Neconinentation Name	are recommended for all three institutions as there are currently differences at each. Consistent processes in eligibility for aid needs to be established. Consistent Financial Aid office approval and award practices must be established, with a focus on financial need first to assist in retention. Include more experiential learning pieces across all three locations related to the Research Initiative for Scientific Enhancement (RISE) program at Cal U.
Internal hiring/bidding processes	Combine in part with OS2 and OS 3; need to work with bargaining units to determine bidding process for internal postings. Two areas (with various issues within each area) will need to be addressed prior to integration of staff. One area is collective bargaining agreement issues regarding the posting and bidding of positions. These issues are being addressed at the System level since the resolution will need to be agreed to by bargaining units at the State level as it relates to integrating universities. The second area, which will need to be addressed by the three integrating universities is internal hiring processes, opportunities to apply for open positions that are outside of the confines of the CBA.  Tied to the second area may also be issues where new internal practices are desirable in order to accommodate staffing changes related to integration. For a period, it may make sense to enhance internal posting and hiring in order to properly align staff, eliminate over-staffing in some areas vs. others, and allow dissatisfied employees to move to other areas of the integrated university. It is necessary that the HR/LR co-leads work with a to-be-identified group from the campuses to discuss the needs related to internal hiring opportunities and to develop a policy that addresses the identified needs.
Interview process	Determine common process to be followed for applicant review, interview selection, and offer of employment process. Work with DEI subgroup to develop common process for training of search chairs and search members regarding diversity and non-bias. Develop DEI review and approval process of search related material and recommendations.
	Position Approval Process – the three universities have a similar approval process for position request, interview approval, and hiring approval. The sequencing is different in terms of the workflow. It will be necessary for the appropriate individuals across the three universities to meet to determine what departments need to be part of the approval process and what the sequencing of approval routing should be. The departments/individuals identified as having an approval role are: Hiring department chair, search committee, manager level above department chair (if not a vice president), vice president, budget office, human resources, social equity, and president. Note, not all three campuses include all of the above approvers. Regardless of the applicant-tracking vendor selected, it will be necessary that the routing and approval process be agreed to and common to all three locations. Finally, the determination of process for approval of posting, interviewing, and hiring will need the direct involvement of DEI/Social Equity to ensure all efforts related to employee diversity initiatives are addressed.

Recommendation Name	Summary Recommendation Components/Description
Post-offer process	Determine common process for offer of employment, background checks, and on-boarding (e.g., DocuSign and identification). Post-Offer Processes and Forms – A library of letters and forms used in the hiring, classification, promotion and transfer processes at each of the three campuses is in place on the SharePoint site. Based on the information collected, it is reasonable to assume that a best practices approach can be used to review all of the documents and develop common forms, letters, and processes to be followed for all hiring, classification, promotion and transfer actions. Decisions will need to be made, once a structure for the integrated university is established on what areas will process letters and forms and who will have signature authority for the various employment transactions.
Common HRIS/SAP system	Move the three locations to one SAP system under one organizational structure. Determine if a new organizational unit is needed or the three will be combined using an existing unit (select one campus and combine others to it). Determine if concurrent systems need to be utilized during startup. Determine timeframes for implementation and manual entries/workload that will be needed vs. automatic feeds. Determine audit plans.
Implement an HR service delivery system	Develop a process to allow employees to communicate with HR/LR staff across the integrated university, specifically related to benefits and payroll. Work with the Shared Services Group and System HR to evaluate and purchase a new system. Evaluate alternative processes if the purchase of a new system is not possible.
Determine integrated human resources structure	Create integrated HR structure consisting of a single leadership position, campus-based staff reporting to single leadership position, acting as a liaison to shared services and supporting campus leadership and shared services staff reporting to shared services organization.
Resolve all bargaining unit contract concerns, seniority issues, and local side letter issues with each bargaining unit	Work with State System labor relations and Academic group to develop comprehensive list of collective bargaining unit issues, local side letters, and local agreements. Support LR and negotiations team as they work through either SWMD or negotiations with each bargaining unit to address and obtain agreements for the integrated university.

**People:** The recommendations will likely impact the following stakeholders:

- Staff (i.e., DEI staff, HR staff, Student Financial Aid staff, Career Services staff)
- Faculty
- Students
- Student workers
- Academic departments
- Academic Affairs (Deans/Provost)
- Shared services
- Technology
- Search committees for faculty (defined by CBA)

**Process:** The recommendations impact the following processes:

 Hiring processes for each campus; diversity and equity plans; CBA provisions on employment processes

- Aid awarding policy and procedures; campus policies on student employment
- CBA provisions
- Any internal policies/procedures on posting and appointment of internal candidates
- · Appointment letters and internal procedures for appointment
- Work flows and HR policies will need to be changed

#### **Technology:** The recommendations primarily impact:

- New technology needed (i.e., new HR service delivery system)
- SAP and updates needed either the creation of an integrated university or the three campuses being integrated into an existing university
- Everfi
- Applicant Tracking Software
- Single student employment module
- Electronic Signatures
- Appointment document and forms processes

Finance: The recommendations are intended to result in cost-savings opportunities depending on:

- Funding for new HR service delivery system
- Cost of new applicant tracking software currently a recurring annual cost for each campus
- Cost of student employment system
- Cost for SAP changes

Physical Assets: None

Compliance and Legal: CBAs

Community: None

Benefits: A synthesized, efficient program array is intended to provide additional opportunities for:

- Standard process and efficiency in use of staff
- Consistent seniority application throughout one organization
- Compliance with contractual requirements
- Consistent DEI policies implemented
- Standard training across all three location
- Student employment focused on financial need and experiential learning opportunities with the goal of increasing retention; a uniform hiring procedure for integrated universities; utilization of software to identify more diverse candidates
- Opportunity to appoint staff internally and lessen each cost
- Common process for tracking and oversight of appointments
- One system is necessary to maximize staff productivity; move to one HR office for the integration
  - Eliminates risk of key dependencies by resource; Shared Services helps create capacity for HR department to focus on strategy and recruitment and retention
- Ability to communicate across three different locations
- Move to self-service where possible, better utilizing staff and leading to cost savings

**Risk:** The recommendations may provide or increase the following risks:

- Learning curve, remote delivery of services normally provided in person will create concerns with faculty and staff
- Losing qualified staff during and after the process
- Grievance/arbitration, legal action (or, effective management of multiple CBAs within a new organizational structure)
- Mistakes/missing critical processes missed during implementation workload and timeframe to complete
- Training for all employees using system during integration period

- Possible need to run concurrent systems at startup; possible workload issues for manual entry; system implementation issues affect all employees
- Training for all employees: moving employees from face-to-face and phone interaction to new
  portal will take time; moving HR/payroll staff to shared services and not providing a mechanism for
  employees to communicate with them will create service issues for employees, cause delays, and
  create issues for staff left on campus in HR
- Lack of detail on shared services plan and need to provide alternative approaches and lack of depth/knowledge gap as staff leave

# Appendix K.4: Donors/Alumni Relations/Foundations WG Priority 1 Recommendations with Impacts

The following Priority 1 recommendations were drafted by the West donors/alumni relations/foundations working group with the accompanying anticipated impacts:

Recommendation Name	Summary Recommendation Components/Description
Determine fundraising (leadership, major, planned, athletics, annual, corporate, foundation giving) priorities	Upon announcement of integration approval, begin working with integrated university leadership to develop fundraising priorities while also fundraising for initiatives at individual locations and fundraise as appropriate.
Initiate alumni engagement efforts	Upon announcement of integration approval, begin alumni engagement, stating benefits of integration for the integrated university, while also continuing to engage alumni from individual locations.
Determine advancement Services to be utilized	By August 2022, determine which advancement services (of the ones currently utilized by each of the three universities) will be utilized by the Advancement division of the integrated university. By August 2026, incorporate three individual alumni databases into one integrated alumni database.
Develop integrated fundraising, alumni, and advancement services	Existing staff at each of the three universities would be integrated into one Advancement organizational structure with some responsibilities shared among campuses and some responsibilities being specific to each individual campus, under an integrated strategy. Staff physical locations would be determined by August, 2022.
Begin exploration of and planning for the first integrated university capital campaign	Explore initial fundraising priorities for the integrated university's first capital campaign by August 2022. By August 2026, establish priorities, amounts, and case for first capital campaign for the integrated university.
Establish initial annual fund fundraising priorities	Establish initial annual fund fundraising priorities for the integrated university by August 2022. Establish an affinity giving strategy and determine which crowdfunding, text to donate, stewardship and calling center platforms to use for the integrated university by August 2022.
Establish initial athletics, corporate, and private foundation fundraising and sponsorship priorities	Based upon conversations with Athletics leadership, establish initial athletics fundraising and sponsorship priorities by August 2022. Establish priorities for corporate and private foundation support by August 2022.
Establish an alumni engagement strategy	By August 2022, establish an alumni engagement strategy for the integrated university for both face-to-face and digital programming.
Establish donor relations and stewardship strategy	By August 2022, establish an integrated donor relation, donor retention, and stewardship strategy for the integrated university.
Develop the processes to ensure the distribution of fundraised dollars from the respective foundations and alumni association assets to the financial aid office of the integrated university	With all fundraising, alumni engagement, and advancement services continuing to be the responsibility of each respective university and the integrated university Advancement staff, enter into discussions with board members and Foundation Executive Directors to provide a seamless transition for processes and services to ensure that fundraised assets are utilized for the benefit of the integrated university and its students.

Recommendation Name	Summary Recommendation Components/Description
Develop advancement communications	Beginning in early 2021, integrations talking points and messaging would need to be provided as soon as information is publicly made available.

**People:** The recommendations will likely impact staff, alumni, donors, and students.

**Process:** The recommendations impact contracts that would be negotiated, added, or cancelled in coordination with the West Procurement Working Group, including updates on alumni platforms. Alumni engagement strategy, annual fund strategy, and Athletics giving strategy will be created for priorities established. Additionally, scholarship agreements with respective university Foundations will need to be reviewed. In regards to databases and technology platforms, foundations will determine which financial database and other technology to utilize in conjunction with the integrated university Advancement Division's alumni database and staff will determine the best platforms and databases for the integrated university to utilize platforms and databases for which universities have existing contracts. Lastly, the communications strategy will be created by the integrated university's Communications and Marketing and Advancement teams.

**Technology:** The recommendations primarily impact:

- Advancement databases
- Alumni engagement platforms
- Crowdfunding
- · Texting to donate
- Calling center
- Stewardship platforms
- Integrated university and individual campus websites (as determined by integrated leadership)
- Foundation's financial database

**Finance:** The recommendations are intended to result in cost savings opportunities depending on the integration of these services.

Physical Assets: None

**Compliance and Legal:** Explore need to review current memoranda of understanding (MOU) with foundations.

**Community:** The recommendations will likely impact stakeholders such as:

- Alumni
- Donors, current and prospective
- Corporate leaders
- Trustees
- Foundation and Alumni Association board members
- Alumni affinity partners
- Business and community leaders
- Integrated university staff utilizing platforms and software

**Benefits:** A synthesized, efficient Advancement operation is intended to maximize opportunities to share staff expertise across campuses and to provide a full array of Advancement services to donors and alumni at each of the integrated universities.

**Risk:** Donors and alumni would need to be reassured that the integration would not negatively impact their previous, current, or future donations or engagement with their alma mater. This reassurance would occur through existing relationships between staff and donors/alumni, coupled with messaging from the integrated university's leadership and the integrated university's Communications team.

# Appendix K.5.i: Technology WG Priority 1 Recommendations with Impacts

The following Priority 1 recommendations were drafted by the West technology working group with the accompanying anticipated impacts:

As part of the phased curriculum approach, associated system implementation dates will be adjusted accordingly.

Recommendation Name	Summary Recommendation Components/Description
Recruitment system	Migrate to a common CRM for the integrated university.
Regional SIS	Migrate legacy SIS to a regional SIS for the integrated university for Fall 2022 operations.
Regional SIS core integrations	Convert core integrated systems with SIS for the integrated university for Fall 2022 (e.g., payments, FinAid, reporting)
Regional SIS common integrations	Identify required common integrations, select, and implement integration with the integrated university SIS for Fall 2022.
Regional SIS other integrations and interfaces	Assess, determine "combined vs. local", and adapt or implement other SIS integrations required for the integrated university for Fall 2022:
IT identity infrastructure for the integrated university	Design, configure, implement/convert the integrated university's IT identity infrastructure
IT server and network infrastructure	Design, configure, and implement/convert the integrated university's IT network and server infrastructure.
IT application and service infrastructure	Design, configure, implement/convert the integrated university's IT application and service infrastructure.
Instructional technology – LMS and instructional software	Implement, document, and provide training and support for the integrated university's LMS and instructional software services.
Instructional technology – general and specialized spaces and video	Implement, document, and provide training and support for the integrated university's instructional classroom/lab space and related video services.
IT support – general help desk	Implement unified support for the integrated university's general IT services.
IT support – academic and admin applications	Implement unified IT support for the integrated university's academic and administrative applications.
IT support - academic and admin facilities	Implement unified IT support for the integrated university's academic and administrative facilities.

**People:** The recommendations will likely impact the following stakeholders:

- Implementation Team (Functional + IT) project assignment, training, legacy operations backfill
- Staff and Faculty Training on CRM system and related integrated university processes
- Faculty, Staff, Students: Training on SIS system and related integrated university processes
- Staff Training on systems and related integrated university processes
- IT Support Team training on new model/tools
- Faculty, Staff, Students: Documentation review and/or training for revised integrated university IT services
- IT Transition Team project assignments to establish uniform support structure and implement any new services identified by Academic/Online

**Process/Technology:** The recommendations primarily impact the following processes and/or technologies:

Advancement

- Application load balancing
- Assessment
- Athletics Compliance
- Attendance tools for in-person and online classes
- AV and other specialized hardware/support standardization
- Bookstore
- Campus ID cards and point-of-sale (POS) payments
- Campus network operations
- CampusLogic
- Career Services
- Change control
- Cloud storage services
- Cognos
- Common active directory
- Common certificate service
- Common DNS namespace
- Common Single sign-on/identity provider/central authentication service
- Disaster recovery, resiliency, and backups
- Document Imaging
- Ellucian Banner, oracle database, oracle PeopleSoft
- Environmental systems research institution (ESRI) GIS mapping software
- Events and scheduling
- Faculty evaluations
- File/team services
- General account management
- Hardware standards
- Health Center
- Help desk ticketing system
- Housing
- Instructional and admin technology for cloud productivity software support
- Inventory systems
- IT policies
- Judicial
- Laerdal
- Meal plans
- MediaSite
- MFA
- Microsoft Office 365
- Network Security/Zero Trust Architecture
- New application and web site services
- Orientation
- Parking
- Password self-service reset
- Placement testing
- Project management
- Prospective student marketing
- Remote access services and virtual private network
- Scholarships
- Slate Technosolutions
- Student organizations
- Student pricing analytics
- Turning Point
- TurnItIn

- Virtual desktop infrastructure
- Voice services
- Wide Area network
- WideOrbit
- Zoom

Finance: The recommendations are intended to result in cost savings opportunities depending on:

- · Funding required to license and implement the integrated university's CRM
- Cost savings after legacy CRM retirement
- Funding required to license and implement the integrated university's SIS
- Cost savings after legacy SIS retirement
- Funding required to license and implement the integrated university's core integrated systems
- Funding required to license and/or implement the integrated university's common integrated systems
- Funding required to license and/or implement the integrated university's identity systems
- Funding required to license and/or implement the integrated university's unified systems

Physical Assets: None

Compliance and Legal: None

Community: None

**Benefits:** A synthesized, efficient program array is intended to provide additional opportunities for enrollment and student services.

Risk: Risks exist for enrollment, student services, and finances

# Appendix K.5.ii: State System Technology WG Priority 1 Recommendations with Impacts

The following Priority 1 recommendations were drafted by the State System technology working group with the accompanying anticipated impacts:

Recommendation Name	Summary Recommendation Components/Description
IT governance process	Establish an IT prioritization process/structure to be used in both the West and Northeast regions.
IT policy alignment	Identify and assess existing university IT Policies; prioritize focus areas and align high-priority policies.
Shared services utilization	Review how each of the integrating universities leverages existing shared services to ensure optimal utilization.

People: The recommendations will likely impact:

- Roles of personnel within the new IT prioritization structure
- Personnel as they may require re-training

**Process:** The recommendations, may impact new processes, which will need to be defined, and new IT policies, which will need to be aligned. Additionally, this could require new processes.

**Technology:** To be successful, the recommendations may require a single IT solution to house all IT projects/requests (although not necessarily required) and may require newly aligned policies to necessitate convergence of certain technology solutions. Both of these may require a transition to new solutions.

**Finance:** The recommendations will potentially impact the financial analysis being performed and/or the integrated university's fiscal position.

Physical Assets: None

Compliance and Legal: None

Community: None

**Benefits:** If implemented, the recommendations result in greater savings by utilizing existing shared services in the most optimal way.

**Risk:** The recommendations will be successful as long as policies are aligned prior to the integrated university's launch and IT is prioritized on necessary projects.

# Appendix K.6: Communications and Marketing WG Priority 1 Recommendations with Impacts

The following Priority 1 recommendations were drafted by the West communications and marketing working group with the accompanying anticipated impacts:

Recommendation Name	Summary Recommendation Components/Description
Early marketing campaign to introduce future students to the integrated university's plans	Create and deploy "Better Together" content in "interim" campus- based marketing materials (distributed starting February 2021). Promote project/integrated unit, but do not advertise the name or cost of the integrated university. Develop common messaging.
Brand/identity changes around existing logos (if recommended by marketing research)	Execute initial brand/identity changes (e.g., common tagline) if recommended and supported by market research.
Style guide/graphics standards for initial brand/identity changes (as recommended)	Utilize internal personnel to create style guides/graphics standards for brand/identity changes (e.g., tagline additions); tasks include creative development, approvals, distribution, and links on websites.
Brand identity for the integrated university/virtual campus	Develop new brand identities based on market research by an external partner; tasks include creative development, concept review, survey groups, and approval.
Develop an internal communications strategy to keep faculty, staff, and students informed	Continue collaboration among communications and marketing leadership and the System communications team to ensure we keep our respective internal audiences informed with consistent information. Ensure intentionality of tone, appropriate for the message.
Single vendor for campus(es) to lead recruitment mailings	Initiate conversations for all campuses to work with one print vendor. Create an enrollment communications flow for prospective students where individual campus messages go out (without overlapping other campuses).
Single website CMS and singular hosting solution	Move all websites into the same hosting solution and one CMS instance; we all use the same CMS, but currently in three separate instances.
Fall 2021 recruitment message	Grow the "Better Together" message and talk about the three campuses collaborating.
Fall 2022 recruitment message	Grow the "Better Together" message and talk about the three campuses collaborating.
Individual campus communication flow	Develop a separate campus communication flow after the student fills out a prospect form ("raises their hand").

**People:** The recommendations will likely impact the following stakeholders:

- Students, current and prospective
- Faculty
- Staff
- Alumni
- Personnel using brand identities in communications and marketing materials

**Process:** The recommendations impact requests for proposals and contracts with vendors for integrated print and mailing services. Update for an integrated CMS, for website hosting services, and to conduct market research related to the integrated university's name, brand, identity, and marketing strategy. Additionally, the recommendations require that the West integration develop a process to provide information for a point of entry and application push for the communication process after a student completes a prospect form.

**Technology:** The recommendations impact website hosting technologies and website CMS.

**Finance:** The recommendations result in financial impacts, including costs associated with initiating new vendors, moving to one CMS instance, and switching hosting solutions. The recommendations may also result in potential cost savings through the usage of one vendor serving multiple campuses and by leveraging one CMS contract.

Physical Assets: None

Compliance and Legal: None

Community: None

**Benefits:** The recommendations, if implemented, can provide clarity to students and stakeholders with questions about the integration, combat negative messaging from competitors, and help build trust, gain stakeholder buy-in, and retain talent and students, thereby allowing the West integration to be more competitive in the market. The recommendations can also retain and connect existing campus brands to the integrated university, building brand awareness and creating strong visual identities to anchor the new brand. Finally, the recommendations offer new efficiencies and cost savings such as efficiencies through one CMS and contract across three campuses, potentially more timely CMS updates and less aid needed from information technology support groups, elimination in redundancies of mailings/distributions to students, and targeting student applications based on categories of student interest.

**Risk:** Switching hosting solutions presents a risk of websites crashing or experiencing down time during the implementation. Brand confusion among the newly integrated and existing campuses is an additional risk.

# Appendix K.7: Facilities and Infrastructure WG Priority 1 Recommendations with Impacts

The following Priority 1 recommendations were drafted by the West facilities and infrastructure working group with the accompanying anticipated impacts:

Recommendation Name	Summary Recommendation Components/Description
Develop an after-hours response and dispatch	Develop a centralized call center that would receive and dispatch calls or develop a standard process for how these calls are handled.
Establish design and construction standards	Establish design and construction standards to maintain quality and consistency across projects and campuses.
Establish a capital project document management process	Establish standard practices and procedures for tracking and managing capital projects on all 3 campuses (a common PM software would greatly help this initiative)
Establish master planning	Establish a comprehensive unified Master Plan for the 3 campuses.
Establish maintenance methodologies across the campuses	Establish a standard for dealing with maintenance issues. Emergency Reactive, and Preventative. Who should be notified? Who should it be assigned to, and how often should it be done.
Consider combined contracts	Consider combining facilities and infrastructure contracts, where applicable. Areas to be considered are Elevator, Duct and Hood Cleaning, Pool Water Testing, Asbestos lead paint, and Mold Remediation. Bleacher Inspection.
Develop a work request system	Develop a Work Order system that is the same at each location. This would be an asset when sharing staff.
Establish capital project plan and schedule	Establish a list of capital projects to be completed over the next several years.
Establish space utilization process for offices for faculty and staff	Establish a unified system for room assignments (non-academic) - Offices.
Develop public bidding process	Update and clarify how the public bid process is coordinated between Facilities and the Purchasing Dept.
Develop classroom utilization patterns	Document how Education Space is currently scheduled and what spaces are included on each campus.
Establish space utilization process-education spaces (level 1 and level 2 classrooms/labs)	"What Exists" Establish system for managing classroom and lab spaces: Technology, furniture, occupant load, hours and days of usage.
Integrate ID card/access control system	Standardize access policies, procedures, and ID card technology and software.
Establish emergency preparedness processes	Establish a unified Emergency Operations Plan and incident management structure based on the National Incident Management System.
Establish a standardized emergency notification system	Establish a standardized emergency notification system between the three locations.
Establish standardized incident reporting	Establish standardized incident reporting procedure for employee and non-employee injuries and illnesses, property damage, and near-misses.
Consolidate incident reporting	Integration of report management software to enable UCR/Clery reporting for one entity.

Recommendation Name	Summary Recommendation Components/Description
Integrate and standardize operational policies	Integrate and standardize of operational policies for Police.

**People:** The recommendations will likely impact the following stakeholders:

- Students
- Staff
- Software end users
- Facilities PMs and administration
- Campus community

**Process:** The recommendations impact the knowledge and understanding of the new footprint of the integrated university and CMMS. If the individual campuses are already effectively managing projects, then policies, procedures, and contracts will have small to moderate impact and changes would have a positive impact on efficiency, cost saving, and management decision making. The bidding and scheduling processes should be updated to be more efficient and provide cost savings. Additionally, processes related to emergency operations, notifications, incident reporting, and policing (e.g., RMS policies, police reporting, evidence tracking, contracts) are critical for student and personnel safety. Access control should be monitored by the access policies and ID card issuance procedures.

**Technology:** The recommendations impact the need for a common number or link to after-hours calls to the appropriate call center. Additionally, the following software systems integration or addition would impact the efficiency and effectiveness of management and use:

- Project management software
- Scheduling software
- Policy management software
- ID card issuance software
- POS system
- Access control system
- Police records management system
- Common CMMS across the integrated university

Additionally, data has a large impact for information received from ID access cards (e.g., food services, access control systems) and the emergency notification system. Lastly, the integrated university can utilize the established standards for Level 1 and Level 2 classrooms implemented by Cal U to update periodically and implement consistently across campuses.

**Finance:** The recommendations are intended to result in cost-savings opportunities. Specifically, one system should be implemented across the integrated university, including project management software, scheduling software, and access control system (including standardizing ID card, software, POS system). The software implementation will require initial investment; however, this will lead to risk management reduction and overall cost savings. Additionally, the effective design and construction standards lead to efficiency and reduce life cycle costs of buildings and master planning necessary for the integrated university. An annual budget for technology is needed and ultimately the remaining recommendations will require funding as well. The recommendations are intended to result in cost savings opportunities.

**Physical Assets:** All physical assets are evaluated during integration and structures that require maintenance will be noted. Additionally, when regular updates (5-year) are done, it assures that assets are more effectively managed, whether upgraded, repurposed, or replaced. The recommendations impact physical assets in various ways, making long-term planning and scheduling of projects important. Additionally, University Technology Services (UTECH) will work with technology vendors for equipment and Facilities will support by implementing engineering/infrastructure requirements. Lastly, some components and systems should be upgraded, including the access control software and hardware that cannot be supported with the initiative.

**Compliance and Legal:** The recommendations will likely impact legal compliance and accreditation compliance, as well as Clery and UCR.

**Community:** The recommendations will likely impact stakeholders such as:

Current local contractors

- County emergency management agencies
- Local first responders
- Surrounding community police department

**Benefits:** The integrated university will standardize work expectations and project approaches to create efficiencies and a more seamless workflow. Through the integration, the integrated university will increase on-campus safety by utilizing new capabilities to transmit emergency notifications, utilize a control process that allows for door scheduling, and grant electronic access to buildings through one system from an off-site location. These capabilities, paired with improved planning and workflows, will allow the Facilities team to correct hazards in a timely manner, to ensure prompt medical treatment for injured employees, and to ensure property damage claims are properly processed.

The integrated university will enhance communication between departments, yielding in better records and documentation. Increased documentation will provide data to guide future decisions such as support for areas that need improvement. This emphasis on project management allows for better preparation, and more clarity around goals and objectives to yield better results, delivered more effectively and efficiently.

Integration will create financial benefits by ensuring infrastructure spending is done more effectively (i.e., each building system is evaluated separately and as part of the whole) and financial decisions are based on detailed assessments. Cost savings will also be realized through utility savings, contract consolidations, and reduced liability claims.

**Risk:** Risks exist related to the possibility building between locations and the capacity for contractors to supply the expected work in a timely manner across all campuses. Additional risks are related to the time commitment of populating the new CMMS and large technology expenditures can quickly become outdated or obsolete.

# Appendix K.8: Finance and Administration WG Priority 1 Recommendations with Impacts

The following Priority 1 recommendations were drafted by the West finance and administration working group with the accompanying anticipated impacts:

Recommendation Name	Summary Recommendation Components/Description
Achieve financial performance metrics	Attain System financial goals of: 1) meeting operating margin of 2-4%; 2) attaining a reserve margin ratio of 40%; and 3) meeting or exceeding reserve levels of 90-180 days cash on hand.
Attain pre-integration sustainability goals – before July 1, 2021	Accelerate integration of F&A via shared services and implement respective CPP action plans.
Attain pre-integration sustainability goals – after July 1, 2021	Accelerate integration of F&A via shared services and implement respective CPP action plans.
Develop realistic enrollment/budget projections to which VPs will commit and own	Create a common set of budget assumptions, approval process, and business workflows that result in realistic revenue and expense projections for E&G and Auxiliaries.
Optimize E&G and auxiliary assets and personnel complement	Match E&G capital assets to academic program array and enrollment projections, and match auxiliary assets to customer research and enrollment projections, as well as match personnel complement to the program array.
Identify the best path for regional SIS implementation/integration	Identify the best path for student information system integration/implementation to facilitate a smooth student lifecycle (admissions, registration, billing, and financial aid).
Develop financial and student accounting structure and workflows	Refine and finalize financial/accounting organization and reporting structure that supports each campus operation and athletic program administration to gain efficiencies through an integrated entity. Ensure that new budget items associated with the integrated university are linked to the budgeting process. Convert new billing system into the integrated university.
Optimize staff and vendor relationships	Refine and finalize a phased implementation of administrative departmental structures across the integrated universities that will encompass a common set of practices, procedures, and workflows with a goal of creating commonality between operations (e.g., budget office, accounting, student accounts, student service centers). Potentially add service centers, where appropriate.
Evolve tuition and fee structure	Rationalize and standardize, where appropriate, the tuition and fee structure within the integrated university.

**People:** The recommendations will likely impact the following stakeholders:

- Staff/all employees
- President
- COTs
- Potential customer service VPs
- Students and parents

**Process:** Optimizing the E&G and auxiliary assets and the personnel complement may require selling, leasing, or other alternative uses for said assets. We are suggesting that the VP overseeing the auxiliary assets be tasked with the annual evaluation of the auxiliary asset portfolio, comparing current capacity

and purpose with the future needs of our customers, the students. These assets will include, but may not be limited to, the following:

- Recreation centers
- Housing
- Health centers
- Student centers/activities
- Parking

**Technology:** The recommendations primarily impact Information Technology's need to facilitate Finance and Administration's personnel to have SAP logins, as well as SIS billing across multiple universities.

**Finance:** The recommendations are intended to result in cost savings opportunities depending on wages/benefits of individuals with increased responsibility and the cost to implement the regional SIS.

**Physical Assets:** The recommendations may result in the reduction of E&G and auxiliary facilities, office spaces at each university, and housing assets.

Compliance and Legal: Assets held in the Commonwealth name requires an extensive selling process.

Community: None

Benefits: The recommendations can provide the following benefits:

- Improved operating margin
- Improved primary reserve ratio
- Improved cash-on-hand reserve levels
- Cost savings from elimination of redundant positions
- Potential cost reductions in maintenance and custodial expenses, insurance costs, personnel costs

Risk: The following risks should be considered in evaluating the recommendations:

- Local resistance to asset demolition and repurpose
- Grievances and binding arbitration
- Employee retention
- Accuracy of customer service
- IT implementation roadblocks

# Appendix K.9: Combined Human Resources and Labor Relations WG Priority 1 Recommendations with Impacts

The following Priority 1 recommendations were drafted by the Northeast and West human resources and labor relations combined working group with the accompanying anticipated impacts:

Recommendation Name	Summary Recommendation Components/Description
HR as a strategic partner	Collaborate with integrated university leadership to implement the organizational structure. Provide ongoing strategic advisement focused on successful implementation and long-term support of the mission and goals of the integrated university.

**People:** The recommendations will likely impact the following stakeholders:

- Faculty/staff
- Governance
- Trustees

**Process:** HR shared services with the System Office in the areas of leave administration, workers compensation, payroll, and benefits

Technology: Employee on-line service delivery system

Finance: None

Physical Assets: None

**Compliance and Legal:** The recommendations primarily impact:

CBAs

• Employment laws

Community: None

**Benefits:** This is intended to provide additional opportunities for:

- An additional focus on recruitment and retention of employees and other strategic initiatives
- Potential cost savings
- Improving employee morale

Risk: None

### **Appendix L: Act 50 Reporting on Academic Programs**

The table below reflects Act 50 reporting requirements related to academic programs as of April 1, 2021. It reflects the number of academic programs by location at the time of plan approval and at the time of the report:

Number of Degree Programs by Location as of April 1, 2021						
University	University Undergraduate Graduate Total					
Cal U	82	28	110			
Clarion	64	12	76			
Edinboro	55	16	71			

Note: The above does not include concentrations, minors, and certificates.

# Appendix M: Combined Accreditation WG Priority 1 Recommendations with Impacts

The following Priority 1 recommendations were drafted by the Northeast and West combined accreditation working group with the accompanying anticipated impacts:

Recommendation Name	Summary Recommendation Components/Description
MSCHE accreditation through successful submission of Complex Substantive Change Preliminary review form	Prepare and submit a compelling description and rationale to MSCHE for consolidating three existing institutions under the accreditation and degree-granting authority of one of them, which initiates a process of guidance and consultation with MSCHE.
MSCHE approval of integration through successful Complex Substantive Change Request	Prepare and submit a comprehensive Complex Substantive Change Request to MSCHE outlining the intended impacts and benefits of the integrated institutions.

**People:** The recommendations related to the MSCHE-required process will likely impact leadership, faculty, and staff. The recommendations relative to the assessment plans and assurances within the documents will positively impact students and faculty.

**Process:** The recommendations impact submissions to MSCHE, existing system program review and academic program assessment peer review programs, and strategic planning and associated metrics.

**Technology:** The recommendations impact platform websites for the institution assessment plans, associated reporting tools, the university's survey capacity, and SIS.

Finance: None

Physical Assets: None

Compliance and Legal: None

**Community:** MSCHE approval of the Complex Substantive Change may be required before the integration teams can start recruiting at integrated institutions.

**Benefits:** The feedback from MSCHE on the Preliminary and Complex Substantive Change Reports will help the integration teams with their completion of additional requirements. The development of the institutional assessment plan will establish assessment for integrated entities, ensuring explanation for accreditation and continuous improvement.

Risk: Risks exist that MSCHE may impose additional reporting requirements.

# Appendix N.1: Student Success and Retention WG Priority 1 Recommendations with Impacts

The following Priority 1 recommendations were drafted by the West student success and retention working group with the accompanying anticipated impacts:

Recommendation Name	Summary Recommendation Components/Description
Streamline veterans' affairs program	Create accessible and equitable services for military and veteran students for all three in-person campus locations. Offerings should mirror or enhance Cal U's current model/office, and each in-person location should have a dedicated staff member to assist military/veteran students.
Develop single array of internship course descriptions and offerings	Offer a single array of internship courses and have one application and registration process.
Develop holistic FYE structure	Determine structure (centralized or decentralized) and objectives for FYE based on a holistic view (educational, career exploration, and life) that includes academic affairs, student affairs, and student support services.
Develop common FYS curriculum	Determine FYS curriculum (including number of credits and where courses reside) in collaboration with Academics, and how it will be assessed.
Design common FYS training and engagement program	Develop a selection process and training program for engaging faculty to teach FYS.
Develop process for students to enroll in FYS	Design process for students to enroll in FYS.
Investigate integrated mentor program	Develop student mentor program across all campuses if evidence determines retention impact of such a program.
Design common student onboarding experience	Develop a common onboarding process for students from the time they pay their admissions deposit through Welcome Week.
Integrate messaging for new student orientation and student welcome	Streamline/consolidate new student orientation and Welcome Week/Weekend to reflect the same message across locations.
Utilize common early alert system and centralized retention software	Determine early alert system platform and the process the locations will use (including training and education of faculty and staff).
Streamline intake/accommodation processes across campuses	Make streamlined accommodations available to students with disabilities across all locations. Create common processes for both face to face and online students, including follow-up process throughout each semester.
Streamline path to graduation for transfer students	Develop common transfer student experience and streamline path to graduation.
Design integrated career readiness/success pathways	Solidify guided career success pathway delivery models integrated with academics to best serve distinct student populations (on campus, remote, first-generation, non-traditional, transfer, etc.). Include career readiness and experiential learning components in all academic programs and assessment protocols.
Ensure equitable access to tutoring across all locations	Develop common online tutoring system and on-campus tutoring services for all locations. Design tutor training program across locations based on best practices.
Define advising and advising- support processes	Create an advising center and define professional advisor roles (for first and/or second year students).
Develop centralized outreach program for high-risk students	Develop centralized system for identifying high-risk students (first-generation, Pell eligible, etc.) and perform outreach.

Recommendation Name	Summary Recommendation Components/Description
Develop common testing procedures and related processes	Determine common tests, single testing platform with common cutoffs for testing (math and English), proctor access and training, and site certification (e.g., Counseling Ed. Education, etc.). Offer DANTES Subject Standardized Tests (DSST)/CLEP, make-up/course challenge, and standardized testing at all locations.
Determine shared data management platform/applications to support student success	Determine shared data management platform/applications for student data management, retention, learning management, and communication.
Establish, develop, and implement best practices in remote/online student success and support models	Establish comprehensive model of student success inclusive of online students/remote experience. This includes expanded access to support services (i.e., day/time availability of staff), digitally available "student success" information/resources, including personnel directory and online appointment scheduling system, and shared student success resources and content (e.g., workshops, video tutorials, etc.).
Ensure equitable access to technology resources (i.e., address the "digital divide," rural access issues)	Analyze and identify current issues related to equitable student, faculty, and staff access to technology hardware/software, high-speed internet and technology literacy. Conduct analysis at university, regional, and state level. Policy solutions should be formulated and proposed to PA government officials. University- and regional-specific solutions may be developed to address specific needs/gaps in equitable access.
Provide equitable access to individualized career development, coaching, and supports	Identify and establish adequate career center personnel and resources to serve each branch of the integrated university (including virtual campus). Conduct a needs audit; identify and address gaps in equity. Centralize career guidance and management platforms.

**People:** The recommendations will likely impact the following stakeholders:

- Students, including transfer students, students with disabilities and special needs, online students
- Staff
- Faculty
- IT managers
- Directors/coordinators of Office of Disability Services
- Registrar
- Union representatives
- Curriculum committee
- Testing companies
- Department Chairs

**Process:** Overall recommendations of this group integrate and enhance efforts across locations toward supporting and retaining students. The recommendations impact programs that directly support student success, including holistic advising (both academic and whole student advising considerations), accommodation services, tutoring, mentoring and career guidance, internship programming, military and veteran resources, testing and placement requirements (e.g., CLEP/DSST tests, standardized testing, Math and English placement), online student support, and early intervention (i.e., identifying and supporting at-risk students). This will require consistent policies and procedures across campus to ensure equity of access. It will also involve deploying common technology resources and platforms, such as for tutoring and mentoring. It may also involve establishing new administrative structures and/or refining roles and responsibilities, across locations or within each campus. Critical considerations include compliance with existing contracts, faculty loads, consolidating and/or revising agreements with vendors, recruiting and training staff, communications to key stakeholders (e.g., students, faculty, staff), and technology literacy and access (e.g., high-speed internet access in surrounding rural regions).

**Technology:** The recommendations primarily impact SIS, student attendance and data tracking software, and LMS for training and support. The recommendations will also require a common software system to aid with processes and procedures, website development and enhancement (such as for military and veteran students), common platforms for programs such as orientation, tutoring, advising, and career management, and consideration of current tools and systems.

**Finance:** The recommendations are intended to result in cost-savings opportunities, which will be dependent upon factors such as faculty course load, shared contracts and contract negotiations, online platform resources, and technology fees. Other factors will include actual enrollment and time to register.

**Physical Assets:** The recommendations may result in a physical space at each location for student-specific access centers; streamlining of physical space may also result as resources are consolidated across campuses.

**Compliance and Legal:** Contracts (e.g., software, systems, CLEP/DSST, and testing companies), academic and support services, secure systems, and online platforms for confidentiality requirements.

**Community:** The recommendations will likely impact stakeholders such as students, parents, faculty, staff, employers, alumni, and community outreach agencies.

Benefits: The recommendations are intended to provide additional opportunities for increases in military student enrollment, student support, student retention, success in classes, and student graduation completion. A well-defined FYE program is the first rung in an intentional, student-centered student success and retention program. A unified experience across locations will ensure an easier transition for students (whether attending another campus or engaging in transactions such as housing, scheduling, financial aid), and it facilitates common training and understanding of faculty and staff. High-risk students would be able to be identified and provided with targeted outreach/resources to help them be successful. Common processes would also help to ensure common language in policies and procedures to support students, including those with a disability. Common platforms and systems would enable more equitable access to programming (e.g., advising, tutoring, internships, and career pathways) and will enable easier navigation, data management, and accreditation reporting. Online hosting allows for dynamic content development and assessment of efficacy. Finally, integrated campuses are also economic drivers in their rural communities, and expansion of internet services in these areas has potential to improve the communities.

**Risk:** Risks exist related to FYS course offerings not meeting student needs, faculty willingness to teach the courses and use new systems/platforms, ensuring confidentially and securing digital information, preventing service interruptions, and duplicative efforts across locations.

# Appendix N.2: Student Affairs WG Priority 1 Recommendations with Impacts

The following Priority 1 recommendations were drafted by the West student affairs working group with the accompanying anticipated impacts:

. , ,	
Recommendation Name	Summary Recommendation Components/Description
Consolidate notification to ensure drug-free school compliance	Consolidate notification system into one comprehensive plan.
Ensure equitable access to all course materials	Move to one bookstore vendor with an online purchase option. Review and revise contracts with vendor. Determine all technology pieces related. Communicate book adoption process to faculty.
Clearly define student rate (fee structure) components	Decide student rate components for each individual campus and whether there will be a variance by location. Consider cost-saving options such as inclusive access programs for textbooks.
Provide dining and vending services on all individual campuses	Review current contracts status to determine operational status for Fall 2022. (Note: looking at systems, rate, and student services may be more important than aligning vendor.) Determine accounting expectation for a combined budget as well as the interface with the SIS.
Review all contracts related to auxiliary services	Assess contracts set to expire between now and August 2022; determine whether contracts should be renegotiated or eliminated.
Update all documentation to match the integrated university's name for dining and vending services on individual campuses	Review licensing, insurance, certifications for onsite operations; consider whether these need to be reissued with the integrated university's name.
Determine whether students will use one identification card at all campuses	Review systems that utilize the card system and assess and determine if there is an opportunity for consolidation in year one or in future years.
Operationalize federal work study community service program across campuses	Develop common practices for identifying work sites and posting positions, as well as a policies and procedures manual for awarding aid with timelines.
Operationalize food pantries/resource rooms at each campus	Develop Standard Operating Procedures for the services and ensure that each location's room is stocked to meet local student needs.
Determine student club and organization governance structure	Develop robust offering of student clubs and organizations, which includes a broad range of culturally diverse offerings, at each location, along with uniform policies/procedures for organization operations.
Develop common social fraternity and sorority life experiences	Provide common standards and opportunities to students across campuses; offer virtual options where possible/necessary. These opportunities should include Interfraternity Council/NPC/NPHC leadership opportunities and required educational programs for new members. Establish academic standards for eligibility for membership.
Develop common cultural student ambassador program	Offer cultural-related student ambassador/peer mentor program to provide advocacy, support and leadership opportunities for underrepresented groups. Include DEI training during student employee onboarding and in the continual professional development process.
Deploy common Student Code of Conduct	Develop a common Student Code of Conduct for use at all three campuses and for virtual students.

Recommendation Name	Summary Recommendation Components/Description
Develop common academic integrity and community standards	Develop common Academic Code and community standards for three campus and for virtual campus.
Develop common student conduct process and sanctioning	Develop one process for use by the three locations and for virtual learning. Develop uniform sanctioning for three locations while staying unique to services available both on and off campus.
Ensure Behavioral Intervention Team (BIT) plan and process in place for all three campuses	Ensure each campus has an operating BIT and plan for reports stemming from students, including virtual learners.
Develop a Counseling Center common scope of practice statement	Develop a Counseling Center common scope of practice statement that includes the three campuses.
Define case manager and Student Support Assistant (Case Management) role	Define the necessary duties and develop a universal role.
Determine housing costs and room rates	Determine if all locations will have a unified rate structure and market rates to incoming students.
Assess housing application availability for use in Fall 2022	Set dates and contracts for new Fall 2022 applications; review cancellation policy for contract; returning students will have to sign the new contract as well during Room Selection 2021.
Review policy and procedures for on campus housing	Review Policy and Procedures for on campus housing.
Streamline resident assistant programming and training	Combine Community Assistant/Resident Assistant training models, programming, and structures; expand training for three schools for cost efficient opportunities to enhance existing student supports.
Create one student activity fee for all campuses	Consider one fee structure, a common increase/decrease in fee, and/or transition to separate athletic fee from Student Athletic Fee.
Evaluate Student Association (SAI) structure and MOU	Consolidate to one SAI with staff on each campus and create one MOU.
Evaluate Student Government Association structure	Employing student input, determine structure for Student Government at the integrated university.
Evolve governing structure for Student Government Association (SGA)	One overarching governing body (Student Government) with three senates (comprised of officers of each Student Senate). Each senate coordinates campus issues: changes to SGA policies and procedures are reviewed and voted by the SGA. This creates a two-tiered governance structure to unite the three locations.
Ensure compliance with Accreditation Association for Ambulatory Health accreditation	Evaluate Non-Medicare Deemed Status v41 standard requirements across locations (Clarion ends 10/22; Edinboro ends 11/22) and determine appropriateness of continuing this accreditation.

**People:** The recommendations will likely impact the following stakeholders:

- Students, including graduate students, interns, students in work study programs
- Student Associations and board members
- Faculty, including counselors
- Staff, including Resident Life and administrative support
- Student Support Assistant's Health Services
- Campus recreation
- Enrollment Services
- Greek community
- Governing body advisors
- Council of Trustees members
- Contracted vendors and services

**Process:** Overall recommendations of this group integrate and enhance efforts across locations toward supporting students. The recommendations impact programs that directly enhance the student experience, including housing (including rates, selection process, residential resources, policies), student club and organization structure on each campus, Greek life, health and wellness resources (including mental health, counseling services), student fees (such as Student Activity Fee), student conduct and community expectations, and SGA structure and organization across the three locations.

**Technology:** The recommendations primarily impact OneSIS, position advertising platform, community service hours tracking platform, campus websites, financial aid interface, LMS, registration system, virtual programming and applications, student data and tracking systems (including for at-risk students). Additionally, there may be a need to consider systems/software that vary across campuses, such as dining, billing software, student club/organization management system, organizational management system, shared Power DMS, and electronic medical records systems.

**Finance:** The recommendations are intended to result in cost-savings opportunities depending on potential funding requirements for integrated/common systems (long-term savings expected), availability of vendors to service all three locations, licensing fees, and identification of sustainable funding sources (e.g., alumni, student activity fee, faculty/staff/community donations). Cost impacts may also be considered for systems that affect organizations such as Greek Life. There may be added costs in some cases where the impact may be longer term, such as support for work study positions or incentives for students to become ambassadors.

**Physical Assets:** The recommendations may result in the reduction of required office space and certain other physical locations. Additionally, other physical assets may be affected, such as physical signage/branding, vehicles, media equipment, and housing (e.g., Vulcan Village currently operated by a third party).

**Compliance and Legal:** The recommendations include considerations related to federal and state laws and regulations such as Act 188, Family Educational Rights and Privacy Act (FERPA), Clery, Title IX, PA Code 505, IRS Code, PA Bureau of Corporations and Charitable Organization, and Board policies. Additionally, these recommendations should consider compliance with current contracts and agreements (including MOUs), privacy, confidentiality, and record-keeping requirements.

**Community:** The recommendations will likely impact stakeholders such as students, faculty, staff, parents, external agencies (e.g., Department of Agriculture, community transit), and nonprofit organizations, Greek Life national headquarters, health providers, local housing landlords, and local emergency services (e.g., Emergency Medical Services).

**Benefits:** The recommendations are intended to provide additional opportunities for student success and retention, as well as diversity, equity, and inclusion initiatives by helping ensure that students' needs are being met. Additionally, the recommendations offer opportunities to strengthen the entire Greek community, increase student involvement in co- and extra-curricular activities (which positively impacts the student experience and retention), engage students across physical campuses, increase access and quality of wellness services (e.g., mental health providers), and streamline processes and decision-making (e.g., housing).

**Risk:** Risks exist related to potential non-compliance with federal and state laws and regulations (and associated fees), failing to spend the Community Service allotment jeopardizes eligibility to receive federal work study dollars, lack of national Greek community support for cross-physical campus membership, ensuring privacy and confidentiality as required, and creating common structures that do not fit the culture of all locations.

# Appendix N.3: Student Success and Retention WG and Student Affairs WG Priority 1 Recommendations Presentation

The following is the detailed presentation from the Student Success and Retention and Student Affairs working groups.



## Student Success and Retention & Student Affairs

Recommendations from the Student Success and Retention and Student Affairs Western Integration Working Groups



### Student Affairs WG Subgroups



- Auxiliary Services
- Campus Life
- · Campus Recreation
- · Dean of Students
- Mental Health Services
- Housing/Residence Life
- Student Associations
- Wellness

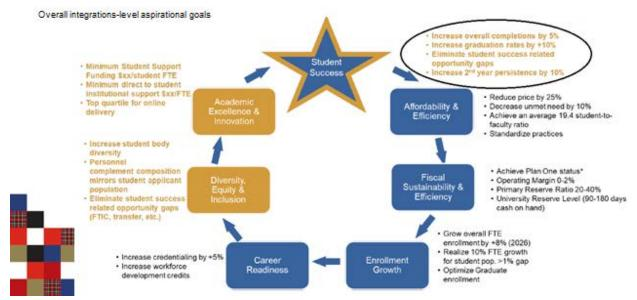






#### Introduction





### Introduction (continued)



What have universities that have increased their retention doing?

- Georgia State increased retention by 23% in 10 years
- Arizona State increased retention by 11% in 15 years
- University of Central Florida increased retention by 20% in 25 years



### Introduction (continued)



High-impact recommendations from the Student Success and Retention Working Group:

Year 1 - Predictive Analytics and Holistic Advising

Year 2 - First-Year Experience

Year 3 - Supplemental Instruction

Year 4 - Microgrants





### Year 1 - Early Alerts/Predictive Analytics



- Predictive analytics and early alert systems can boost!
   Spring retention by 15 percent
- Cal U Success to Date
  - 2020 of 500 colleges and universities, Cal U was in Hobson's Top 5 for raising the most tracking items
  - Fall 2020 highest single semester usage
- What might we expect moving forward?



Persistence Rates of First-Time, Full-Time, Bachelor's Degree Seeking Students



Tersistence reaces of this trime, tall-time, Dacrielor's Degree Seeking Stadents										
Fa	II 2010 Co	2011 Co	2012 Col	2013 Co	2014 Col	2015 Col	2016 Col	2017 Col	2018 Col	2019 Col
California	73.7%	78.0%	79.5%	76.6%	76.7%	72.3%	73.4%	71.4%	72.5%	70.0%
Clarion	70.2%	70.6%	75.7%	74.5%	73.7%	73.9%	74.1%	73.5%	74.7%	77.2%
Edinboro	73.9%	68.6%	72.3%	70.0%	69.8%	69.9%	66.0%	73.3%	71.3%	74.1%
System Average	73.8%	73.8%	74.6%	74.3%	73.2%	74.4%	72.4%	70.8%	74.1%	74.8%

### Year 1 - Holistic Advising



At EU, freshman who meet with their Academic Success Coordinator (equivalent to a Success Coach) are retained at a rate that is 19 percentage points higher than those who do not meet with their Coordinator during their freshman year (Fall 2019 Cohort).





Rather than looking at a student through just an academic lens, holistic advising is a developmental process that focuses on the whole student (Kardash, 2020).



HOLISTIC STUDENT SUPPORT

### Year 2 - First Year Experience

- Best practices
  - cross-disciplinary engagement
  - digital resources
  - community engagement
  - specialized advising
- o relationship building
  What has not worked in the past
  o professors not engaged in the mission
  o courses do not successfully present first-year transitional topics
  o limited resources, funding and approach
- CBA needs
- Staffing courses
   Faculty or staff?
  Intended/anticipated outcomes
   Increase second year retention by 10 percent



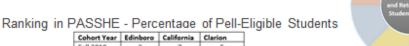


### Year 3 - Supplemental Instruction

- Targeted approach for all students
  - At-risk and "middle of the road", equal access
- Title III grant at Cal U
  - Staff member to lead
  - On-campus training for 25 faculty and staff
- Intended impact
  - September 2024 118 courses with DFW>25 percent at CalU
  - Carryover to Clarion, Edinboro and virtual with already trained staff, faculty and students



### Year 4 - Microgrants

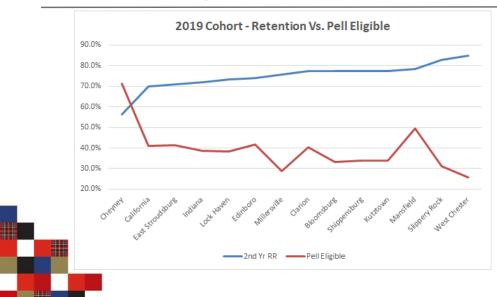


Cohort Year	Edinboro	California	Clarion
Fall 2010	3	7	5
Fall 2011	3	6	4
Fall 2012	2	6	4
Fall 2013	2	6	5
Fall 2014	2	6	5
Fall 2015	2	5	4
Fall 2016	2	4	5
Fall 2017	3	4	6
Fall 2018	3	4	6
Fall 2019	3	5	6



- Nationally, Pell Grant recipients are more likely to have unmet need than non-recipients (Kantrowitz, 2020).
- At EU, non-returners are more likely to be Pell-eligible (by 11 percentage points) and have an average unmetineed that is \$1,695.55 higher than returners (Fall 2019 cohort).
- At EU, 66% of students have unmet need that averages \$7,466.79 (Fall 2019 cohort).

### **Year 4 - Microgrants (continued)**





DRAFT

#### College Costs and Student Debt Figures for Pennsylvania Four-Year Colleges (2018-19)

	Total College Cost	Tuition and Fees	Bachelor's Degree Recipients	Percent of Graduates with Debt	Average Debt of Graduates	Share of Debt that is Nonfederal
Drexel University	\$70,223	\$53,244	3,441	67%	\$72,883	29%
Duquesne University	\$54,364	\$38,178	1,383	58%	\$44,243	40%
York College of Pennsylvania	\$34,550	\$20,100	849	80%	\$44,077	44%
Edinboro University of Pennsylvania	\$25,600	\$10,574	798	84%	\$42,694	18%
California University of Pennsylvania	\$26,644	\$11,108	1,345	87%	\$42,029	16%
Pennsylvania State University-Penn State Erie- <u>Behrend</u> College	\$33,396	\$15,198	829	71%	\$41,841	40%
University of Scranton	\$62,686	\$44,532	858	75%	\$41,570	40%
Indiana University of Pennsylvania-Main Campus	\$28,595	\$12,979	2,055	84%	\$41,222	31%
Kutztown University of Pennsylvania	\$27,890	\$10,802	1,593	84%	\$40,592	34%
Pennsylvania State University-Main Campus	\$36,652	\$18,454	10,893	52%	\$40,128	46%
Robert Morris University	\$48,220	\$30,300	922	76%	\$39,856	36%
Lehigh University	\$68,595	\$52,930	1,224	50%	\$39,609	47%
University of Pittsburgh-Pittsburgh Campus	\$33,503	\$19,080	4,713	61%	\$39,417	42%
Temple University	\$33,004	\$16,970	6,523	71%	\$38,634	37%
Bloomsburg University of Pennsylvania	\$25,052	\$10,958	1,880	83%	\$38,013	33%
Slippery Rock University of Pennsylvania	\$25,147	\$10,757	1,761	82%	\$37,450	32%
Shippensburg University of Pennsylvania	\$29,086	\$12,718	1,239	80%	\$37,130	37%
Villanova University	\$70,728	\$53,308	1,802	49%	\$36,716	40%
West Chester University of Pennsylvania	\$27,074	\$10,412	3,340	77%	\$36,469	32%
Clarion University of Pennsylvania	\$27,975	\$11,175	839	76%	\$35,054	27%
Millersville University of Pennsylvania	\$30,538	\$12,226	1,388	73%	\$32,815	44%
Carnegie Mellon University	\$72,283	\$55,465	1,509	52%	\$31,342	179
Bucknell University	\$72,750	\$56,092	864	46%	\$31,000	35%
University of Pennsylvania	\$74,408	\$55,584	2,931	22%	\$23,009	33%
East Stroudsburg University of Pennsylvania	\$26,964	\$11,502	1,267	36%	\$12,070	80%

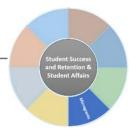


Table includes the 25 colleges in PA that awarded the greatest number of bachelor's degrees in 2018-19.

Average debt at graduation was \$39,027.

PA ranks secondhighest in the nation, only behind New Hampshire in student debt.

(The Institute for College Access & Success, 2020)



"Dropouts are nearly twice as likely as college grads to be unemployed, and they are four times more likely to default on student loans" (Kirp, 2019).



### Student Affairs WG Subgroups



- Auxiliary Services
- Campus Life
- Campus Recreation
- Dean of Students
- Mental Health Services
- · Housing/Residence Life
- Student Associations
- Wellness







### Mental Health Background Data:

- •1-4 students have a diagnosable Mental Health Issue (NAMI)
  -40% do not seek treatment
- •More than 40 percent of college students have felt more than an average amount of stress within the past 12 months (NAMI)
- •7% of college students have "seriously considered suicide" during the past year (NAMI, 2019)
- •Suicide is the 2<sup>nd</sup> leading cause of death on college campuses (ACHA, 2020)



Sources: National Alliance on Mental Illness (NAMI) & American College Health Association (ACHA)

## What Students Need:

- Students have emphasized the critical need for the following services and supports to be available on campus:
- · Mental health training for faculty, staff and students
- · Prevention programs
- · Peer-run, student mental health organizations
- Mental health information during campus tours, orientation, health classes and other campus-wide events
- Walk-in student Services, 24-hour crisis hotlines, ongoing individual counseling services, screening and evaluation services and comprehensive referrals to off-campus services and supports





Source: National Alliance on Mental Illness (NAMI)

# **Target Recommendations:**

3 Campuses and Online (Increasing Retention)



- Access to Mental Health Resources
- Behavior Intervention Teams
- Diversity, Equity, and Inclusion
- Resource Room and Food Pantries



# Fall 2020 Counseling Statistics

- •Total Clients: 282
- Number of counseling sessions: 1,518
- Outreach programming events: 82
- Most frequently reported symptoms:
  - Anxiety
  - Depression
  - Grief and Loss
  - Relationship Issues

Statistics include California, Clarion, and Edinboro



## Access to Mental Health Resources

- Defined Scope of Practice
- ·Campus Orientation Letter
- •Walk-In Model to decrease treatment delays/waitlist
- About one-third of institutions maintain a waitlist for individual therapy appointments
- •Average wait times for individual therapy appointments on campus is 2 3 weeks and longer during busier times of year, such as midterms and finals EAB Study
- •Shared Referral Strategies (Defined in the Scope of Practice)
- Case Management Models





# Access to Mental Health Resources



- -Treatment Specialties- Eating Disorders, Trauma, AOD (Alcohol and Other Drugs)
- -Electronic Medical Records
- -Support Groups- Virtual and In-person

#### Campus Wide Trainings

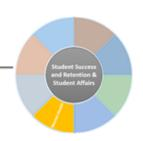
- -BIT (Behavioral Intervention Teams) presentations
- -Crisis exercises
- -Mental Health First Aid
- -QPR (Question, Persuade, Refer)



## **Behavior Intervention Teams**

- Uniform Referral Practices
- Shared Resources/Services
- Campus/Virtual Training Processes
- Uniform Death Protocol Team







# **Behavior Intervention Teams**







# CU Behavior Intervention Referrals 2015-2020

- 2015-2016- 86
- 2016-2017-95
- · 2017-2018- 158
- 2018-2019-135
- 2019-2020-171
- · 2020-2021-65 \*to date





# 2015-2018 CU Behavior Intervention Study

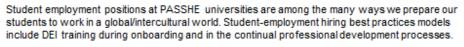
Student Success and Retention & Student Affairs

199 Unique Referrals between 2015-2018:

- · 85 graduated
- 91 did not complete many left due to withdrawing, grades and financial reasons
- · 23 students are still enrolled



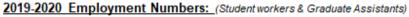
## Student Employment - Diversity, Equity and Inclusion





#### Training topics students need:

- Understanding unconscious bias
- Fostering a diverse & inclusive environment
- · Eyes Wide Open: dismantling stereotypes
- Intercultural Competence
- Queer & Trans Know & Grow
- · Better-Abled: Cultivating community -beyond accommodation
- · Religious Convictions: Differing Truths



3,103 (combined California, Clarion, Edinboro)



## **Food Pantries**



- 46% of students were housing insecure in the previous year
- · 17% of students were homeless in the previous year
- 56% of food insecure students are working
- 75% of food insecure students receive financial aid
- 43% of food insecure students have a meal plan

#### Benefits to having a pantry:

- Academic Success (performance, aid, retention, degree completion)
- · Reduces barriers and increases enrollment for returning adults
- Community and Campus Relationship
- Generates new philanthropic giving and creates opportunities to engage alumni



Sources: Needs Assessment of Collegiate Food Insecurity in SW Pennsylvania: The Campus Cupboard Study, 2018; #RealCollege 2020 survey

## **Food Pantries**

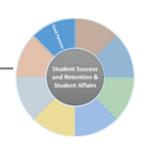
- 48% of students were food insecure in the prior 30 days
- 46% of students were housing insecure in the previous year
- · 17% of students were homeless in the previous year
- 56% of food insecure students are working
- · 75% of food insecure students receive financial aid
- 43% of food insecure students have a meal plan

#### Benefits to having a pantry:

- Academic Success (performance, aid, retention, degree completion)
- · Reduces barriers and increases enrollment for returning adults
- Community and Campus Relationship
- Generates new philanthropic giving and creates opportunities to engage alumni



Sources: Needs Assessment of Collegiate Food Insecurity in SW Pennsylvania: The Campus Cupboard Study, 2018; #RealCollege 2020 survey



# **Appendix N.4: Athletics WG Priority 1 Recommendations with Impacts**

The following Priority 1 recommendations were drafted by the West athletics working group with the accompanying anticipated impacts:

Recommendation Name	Summary Recommendation Components/Description
Identify sports offerings at each location	Identify the sports that will be offered/sponsored at each location based on their impact on the following: enrollment-recruiting-retention, diversity, Title IX compliance, academic/athletic success, community/alumni engagement, service, career placement, revenue generation, facilities, and alumni.
Evaluate the financial impact of sports offerings and athletic teams	Calculate the enrollment and financial impact of each sport offered, including determination of contribution margins, return on investment, and revenue gained or lost by location. Review processes of increasing roster sizes of existing teams. Estimate the contribution margin and return on investment for potential new sports offerings.
Determine conference and national affiliations	Identify the conference and national affiliation and divisions in which each location will participate. Consider the implications of recommended changes from NCAA requirements for Division I and Division II sports, and determine the requirements for conference membership at each divisional level.
Determine NCAA compliance and mandated reporting requirements.	Review reporting procedures for EADA and the NCAA, including NCAA-mandated reports. Define how courses are listed on transcripts, and coding in NCAA Eligibility Center. Determine procedures for transfer tracking for each location, tracking recruits per campus through admissions, and other mandated requirements on athletic programs
Develop and implement combined policies and procedures	Identify and/or establish consistent athletic applications/plans, policies, and procedures across locations, including but not limited to, course scheduling, definition of good academic standing, athletic training/medical coverage policies, and best practices.
Adhere to deadlines of the NCAA, PSAC, and other university contracts	Identify and adhere to deadlines, including coach renewals/non-renewals, competition/membership/applications, and scholarship contracts.
Identify leadership structure	Identify and/or confirm leadership, coaching, and support staff structure (including athletic training, faculty athletic representative, senior woman administrator).
Develop scholarship policy	Develop process for determining and allocating scholarships to each location for each sport, considering how scholarship funding is raised, how scholarships are packaged, and how sign-off procedures are established institutionally and through the NCAA.
Evaluate student opportunities at each campus	Determine the impact on student opportunities of having intercollegiate athletics at each of the three locations, including athletics, band, cheerleading, and academic majors that support athletics, such as sport management and athletic training. Coordinate with student-athlete advisory committee.
Develop budget for campus athletic departments	Determine the operating budget for each athletic department, including general and common policies and procedures related to travel and competition.
Evaluate Title IX impact	Determine how Title IX impacts sports at each location to optimize enrollment and team rosters.

**People:** The recommendations will likely impact the following stakeholders:

- Faculty
- Staff
- Alumni
- Students and student-athletes
- Athletic administration
- Coaches
- Athletic trainers
- Compliance officers

**Process:** Overall recommendations of this group impact the agreement with the NCAA and the integrated university structure, contract renewals, and policies and procedures. Policies and procedures impacts include athletic department operations, medical (athletic training), budgeting, scholarships, compliance, and academics. Additional impacts include job descriptions, scheduling limitations, and expectations for games, transportation, recruiting, the number of student-athletes in the program based on NCAA averages, EADA reporting, Title IX, sport offerings, participation, and future plans and projections.

**Technology:** The recommendations primarily impact the budgeting structure of the integrated university, the current NCAA software, athletics reporting software system, email addresses, academic transcripts, and updated policy manuals on each athletic department's website.

**Finance:** The recommendations are intended to result in increased enrollment and cost savings opportunities. Potential impacts include investment in additional sports.

**Physical assets:** The recommendations may result in potential equipment purchases or facility improvements depending on the sport proposed if additional sports are added.

**Compliance and Legal:** Potential impacts include changes to NCAA Sport Sponsorship and Demographics form, any new scholarship contract and terms, and Title IX.

**Community:** The recommendations will likely impact stakeholders such as community visitors, local high schools, alumni, corporate sponsors, and each campus community.

**Benefits:** The recommendations are expected to provide the following benefits:

- A synthesized, efficient athletic program array is intended to provide additional benefits, including increased enrollment and revenue.
- Aligning policies in relation to contracts will provide consistency across locations.
- Creating similar job descriptions for each position will provide efficiency and clarity when a job is posted.
- Having a clear process for identifying athletic aid that can be offered will provide a clear lens into the scholarships awarded.

Benefits include increased student enrollment driven by enrollment for "friends of athletes" or other programs or clubs.

**Risk:** The following risks should be considered in evaluating the recommendations:

- Recruitment and potential financial impacts
- NCAA-required approvals
- Athletic position variability across locations

# **Appendix O: Act 50 Reporting on Student Metrics and Analysis**

The tables below reflect Act 50 reporting requirements related to students as of April 1, 2021.

• Total full-time and part-time enrollments:

Spring 2021										
University	Full-Time	Part-Time	Total							
Cal U	4,129	2,325	6,454							
Clarion	2,777	1,325	4,102							
Edinboro	2,954	1,064	4,018							
Total	9,860	4,714	14,574							

• Graduation outcomes:

Fall 2016 Cohort									
University 4-Year 6-Year									
Cal U	34%	n/a							
Clarion	44%	n/a							
Edinboro	33%	n/a							
Average	37%								

• Cost of tuition, room and board, and fees:

	FY2020/21 Minimum, Maximum, and Most Common Price of Attendance											
University	In-	In-State	In-State		Room		Board					
	State UG Tuition*	Tech Fee	Mandatory Fees*	Min	Max	Most Common	Min	Max	Most Common			
Cal U	\$7,716	\$478	\$2,914	\$6,822	\$9,208	\$6,822	\$3,422	\$3,900	\$3,594			
Clarion	\$7,716	\$478	\$2,955	\$7,570	\$10,870	\$7,570	\$4,144	\$4,494	\$4,144			

Average	\$7,716	\$478	\$2,739	\$6,731	\$9,915	\$7,697	\$3,512	\$3,996	\$3,647
Edinboro	\$7,716	\$478	\$2,349	\$5,800	\$9,667	\$8,700	\$2,970	\$3,594	\$3,202

## • Average cost of attendance:

	In-State Undergraduate, Dependent 2020-2021 Preliminary												
University	Tuition & Fees	Room & Board, On- Campus	Room & Board, With Parents	Room & Board, Off- Campus	Other Expenses (Transp., Etc.), On- Campus	Other Expenses (Transp., Etc.), With Parents	Other Expenses (Transp., Etc.), Off- Campus	Books Supplies	Total COA, On- Campus	Total COA, With Parents	Total COA, Off- Campus		
Cal U	\$11,108	\$10,416	\$2,250	\$10,794	\$5,002	\$6,634	\$5,034	\$1,000	\$27,526	\$20,992	\$27,936		
Clarion	\$11,199	\$12,660	\$6,660	\$12,660	\$3,340	\$4,540	\$3,340	\$1,240	\$28,439	\$23,639	\$28,439		
Edinboro	\$10,543	\$11,540	\$8,660	\$11,540	\$3,300	\$3,900	\$3,300	\$1,300	\$26,683	\$24,403	\$26,683		
Average	\$10,950	\$11,539	\$5,857	\$11,665	\$3,881	\$5,025	\$3,891	\$1,180	\$27,549	\$23,011	\$27,686		

	Out-of-State Undergraduate, Dependent 2020-2021 Preliminary											
University	Tuition & Fees	Room & Board, On- Campus	Room & Board, With Parents	Room & Board, Off- Campus	Other Expenses (Transp., Etc.), On- Campus	Other Expenses (Transp., Etc.), With Parents	Other Expenses (Transp., Etc.), Off- Campus	Books Supplies	Total COA, On- Campus	Total COA, With Parents	Total COA, Off- Campus	
Cal U	\$15,726	\$10,416	\$2,250	\$10,794	\$5,340	\$7,272	\$5,372	\$1,000	\$32,482	\$26,248	\$32,892	
Clarion	\$16,078	\$12,660	\$6,660	\$12,660	\$3,580	\$4,540	\$3,580	\$1,240	\$33,558	\$28,518	\$33,558	
Edinboro	\$15,062	\$11,540	\$8,660	\$11,540	\$3,300	\$3,900	\$3,300	\$1,300	\$31,202	\$28,922	\$31,202	
Average	\$15,622	\$11,539	\$5,857	\$11,665	\$4,073	\$5,237	\$4,084	\$1,180	\$32,414	\$27,896	\$32,551	

	In-State Undergraduate, Independent 2020-2021 Preliminary												
University	Tuition & Fees	Room & Board, On- Campus	Room & Board, With Parents	Room & Board, Off- Campus	Other Expenses (Transp., Etc.), On- Campus	Other Expenses (Transp., Etc.), With Parents	Other Expenses (Transp., Etc.), Off- Campus	Books Supplies	Total COA, On- Campus	Total COA, With Parents	Total COA, Off- Campus		
Cal U	\$11,108	\$10,416	\$2,250	\$10,794	\$5,002	\$6,634	\$5,034	\$1,000	\$27,526	\$20,992	\$27,936		
Clarion	\$11,199	\$12,660	\$6,660	\$12,660	\$3,340	\$4,540	\$3,340	\$1,240	\$28,439	\$23,639	\$28,439		
Edinboro	\$10,543	\$11,540	\$8,660	\$11,540	\$3,300	\$3,600	\$3,300	\$1,300	\$26,683	\$24,103	\$26,683		
Average	\$10,950	\$11,539	\$5,857	\$11,665	\$3,881	\$4,925	\$3,891	\$1,180	\$27,549	\$22,911	\$27,686		

	Out-of-State Undergraduate, Independent 2020-2021 Preliminary												
University	Tuition & Fees	Room & Board, On- Campus	Room & Board, With Parents	Room & Board, Off- Campus	Other Expenses (Transp., Etc.), On- Campus	Other Expenses (Transp., Etc.), With Parents	Other Expenses (Transp., Etc.), Off- Campus	Books Supplies	Total COA, On- Campus	Total COA, With Parents	Total COA, Off- Campus		
Cal U	\$15,726	\$10,416	\$2,250	\$10,794	\$5,340	\$7,272	\$5,372	\$1,000	\$32,482	\$26,248	\$32,892		
Clarion	\$16,078	\$12,660	\$6,660	\$12,660	\$3,580	\$4,540	\$3,580	\$1,240	\$33,558	\$28,518	\$33,558		
Edinboro	\$15,062	\$11,540	\$8,660	\$11,540	\$3,300	\$3,600	\$3,300	\$1,300	\$31,202	\$28,622	\$31,202		
Average	\$15,622	\$11,539	\$5,857	\$11,665	\$4,073	\$5,137	\$4,084	\$1,180	\$32,414	\$27,796	\$32,551		

## Appendix P: Act 50 Reporting on Faculty

The tables below reflect Act 50 reporting requirements related to faculty as of April 1, 2021.

Number of faculty and non-faculty employees by location:

Annualized	2019-20 Stude	nt to Non-facul	Fall 2020 Stud	ent to Faculty I	Ratio	
University	Annualized FTE Student	Non-faculty Annualized FTE	Annualized FTE Student/Non -faculty Ratio	Fall FTE Enrollment	Fall Faculty FTE**	Fall FTE Student to Faculty Ratio
Cal U	6,215	388	16	5,336	285.9	18.7
Clarion	3,988	318	12.5	3,573	229.5	15.6
Edinboro	4,390	326	13.4	3,568	260.6	13.7
Overall Result	14,593	1,032	14.1	12,477	776	16.1

#### Notes:

#### **Annualized Student to Non-faculty FTE Ratio**

- Based on Fall Freeze and Intersession End of Term Student Enrollment Submissions (Active Data)
- All Non-faculty FTEs reflect those in non-APSCUF FTEs from UNRESTRICTED Funds, based on SAP Capacity Utilization (will not exceed 1.0), for employees in an active pay status
- Undergraduate FTE: UG Attempted Credits/30
- Graduate FTE: Grad Attempted Credits/24
- Annualized FTE Student to Non-faculty Ratio: Annualized FTE Students/Non-faculty Annualized FTE

#### **Fall Student to Faculty Ratio**

- Based on Fall Freeze Student Enrollment Submission (Active Data)
- All Faculty FTEs reflect those APSCUF only FTEs from UNRESTRICTED Funds, based on SAP Capacity Utilization (will not exceed 1.0), for employees in an active pay status
- Undergraduate FTE: UG Attempted Credits/15
- Graduate FTE: Grad Attempted Credits/12
- Fall FTE Student to Faculty Ratio: Fall FTE Students/Fall FTE Faculty

#### \*\*Faculty Sharing applied to Fall 2020

- Negative FTE associated to service-providing university; positive FTE associated to servicepurchasing university
- Source of Faculty Sharing FTE: CPP, Workforce tab (submitted by universities 9/4/2020)
- Annualized FTE Student to Non-faculty Ratio: Annualized FTE Students/Non-faculty Annualized FTE

University	Fall 2020 Faculty Sharing**
Cal U	-0.25
Clarion	0.25
Edinboro	-0.75

## Appendix Q: Act 50 Reporting on Staff

The tables below reflect Act 50 reporting requirements related to staff as of April 1, 2021.

• Number of employees by location:

	Employee Headcount											
University	Total Staff Headco unt	APSC UF	Total Non- faculty	AFSC ME	Non- repres ented	SCU PA	SPF PA & POA	Coa ches	OPEIU	PSSU	Physi cians	
Cal U	706	336	370	171	85	58	16	32	8			
Clarion	649	274	375	187	79	49	8	25	16	11		
Edinboro	569	300	269	128	73	25	11	23	6		3	
Total	1,924	910	1,014	486	237	132	35	80	30	11	3	

#### Notes:

- Includes total employee headcount for all active employees (will include those on various types of leave without pay, etc.)
- Excludes employees classified as Volunteers, Contractors or Other, as well as student employees
- Includes all groups (Permanent/Temporary, full-time/part-time/hourly)
- Total Non-faculty figures are the sum of all non-APSCUF units: AFSCME, Non-represented, SCUPA, International Union, Security, Police and Fire Professionals of America (SPFPA) and Pennsylvania State System of Higher Education Officers Association (POA), Coaches, Cheer Advisors, Office of Professional Employees International Union Healthcare Pennsylvania (OPEIU), Physicians
- Current Employee Complement for April 2021 (will be subject to retro-activity)

# Appendix R: Act 50 Reporting on Affiliated Entities' and Communities' Concerns

Via the public comment period, concerns from the community and affiliated entities will be documented and reported.

All comments and hearings are available online.

# Appendix S: Institutional Governance and Leadership Priority 1 Recommendations with Impacts

The following Priority 1 recommendations were drafted by the West institutional governance and leadership working group with the accompanying anticipated impacts:

Recommendation Name	Summary Recommendation Components/Description
Advise on the integrated university's Council of Trustees structure	Consult System legal regarding the integrated university's COT makeup, bylaws, officers, and terms.
Update the integrated university's Council of Trustees meeting schedule	Receive and review current calendar for COT meetings for Cal U, Clarion, and Edinboro. Create new meeting calendar for the integrated university, which includes dates and times. Determine location rotation for the integrated university, including virtual options.
Determine the integrated university's PACT representation	Determine PACT representation from the integrated university.
Review transitional leadership governance documents	Review proposed transitional leadership structure with HR. Review high-level overview document with core function of roles. Review job descriptions of each role.
Review proposed functional units	Review proposed functional units with HR for the integrated university.
Review current decision-making process	Review the current decision-making process at Cal U, Clarion, and Edinboro. Audit similarities and differences. Draft policy for the integrated university.
Review strategic direction planning process	Review current strategic planning process for Cal U, Clarion, and Edinboro. Create and review document for strategic planning process for the integrated university. Create and review proposed calendar for strategic planning process for the integrated university.
Review student governance structure	Review proposed student leadership and governance bodies' structure with Student Affairs.
Review faculty governance structure	Review proposed faculty leadership and governance bodies with Academic Affairs.
Review athletics governance structure	Review proposed Athletics structure with Athletics.

**People:** The recommendations will likely impact the following stakeholders:

- Students
- Faculty
- Staff
- State System
- Trustees at Cal U, Clarion, and Edinboro
- Board of Governors
- PACT
- Governor's Office and Legislature
- NCAA
- PSAC

**Process:** The recommendations impact bylaws.

Technology: None

Finance: None

Physical Assets: None

**Compliance and Legal:** The recommendations should adhere to Act 188.

#### Community:

- Cal U
- Clarion
- Edinboro
- Councils of Trustees

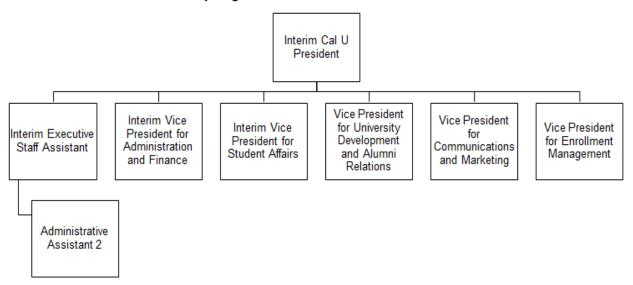
**Benefits:** A synthesized, efficient program array is intended to provide additional opportunities for a unified governing body, access to meetings (e.g., different locations, live-streamed), greater efficiencies for leadership, and increased enrollment by way of increased access for students and reduced cost of degree attainment.

**Risk:** Risks exist related to the morale from current leadership and campus communities (e.g., individuals prefer to attend in person), which could lead to negative feedback from local communities and current COT members. Additionally, there could be less representation at PACT from local universities if PACT only allows one member from the integrated university.

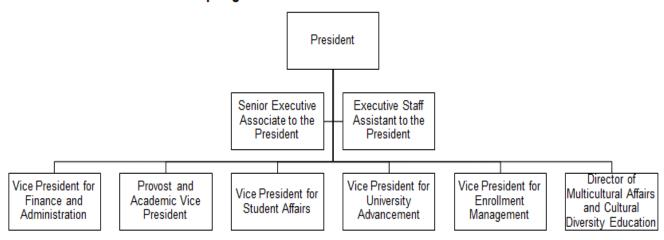
## **Appendix T: Organizational Charts**

Pre- and post-transaction university leadership organization charts were included in the CSC Preliminary Review Form and are provided below:

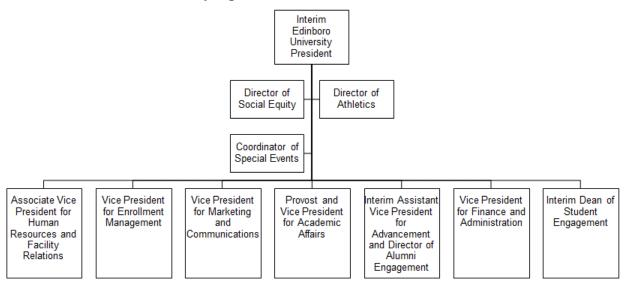
#### Pre-Transition Cal U Leadership Organization Chart

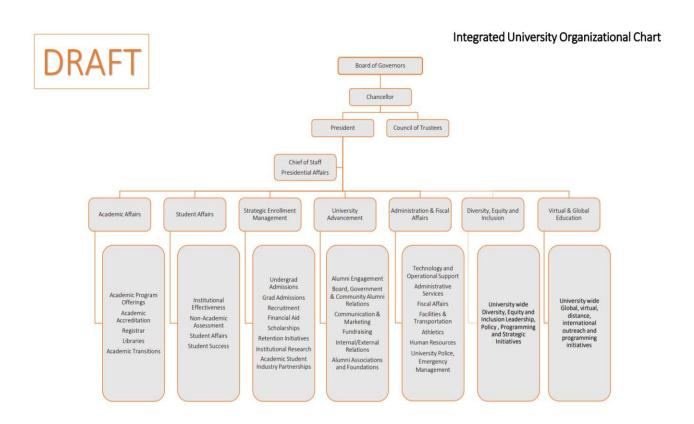


#### Pre-Transition Clarion Leadership Organization Chart



#### Pre-Transition Edinboro Leadership Organization Chart





## **Appendix U: October 2020 Board of Governors Report**

The full October 2020 Board of Governors Report – System Redesign, Institutional Integrations Update on Financial Review/Next Steps is available on:

 $\underline{\text{https://www.passhe.edu/SystemRedesign/Documents/University\%20Integrations\%20Financial\%20Review.pdf.}$ 

## **Appendix V: Financial Sustainability Analysis**

An overview of the financial position of each of the integrating universities is available within the financial statements published on the State System's website: Financial Statements | PA State System of Higher Education (passhe.edu).

The following slides were provided to the Board in advance of the April 2021 Board meeting. These slides focus on the financial analysis of the West integration and include:

- Operating budgets and projections for the current year plus five years (reference slides 10-12).
- Administrative savings assumed from the integrations (reference slide 9).

# **Proposed Implementation Plan Financial Analysis Update**

Per Act 50, information included in the report and recommendations from the October review of financial stability were updated for the proposed integrated universities, specifically:



Enrollment Projections



Financial Viability

Review of annualized FTE enrollment based on historical trends, demographic shifts, and institutional enrollment management initiatives were reviewed.

Enrollment was updated based on program array and student success working group recommendations as well as enrollment for the online initiative in the West.

Analysis of revenues, expenditures, and net assets to determine the integrated institutional financial viability was conducted.

The projected net financial viability varies between the regions given the variability in each university's entering position.

# Requirements and Approach

- 1. Act 50 Requirements Current year (FY 20-21 plus 5 through FY 25-26)
- 2. Financial Baseline
  - FY 20-21 and FY 21-22 individual university projections (university provided data)
  - FY 22-23 integrated university projections (university provided data to begin baseline)
- 3. Proposed Implementation Plan Inputs
  - Program array and student success working group recommendations for enrollment, including faculty complement necessary to meet program array/student demand
  - Online incremental revenue included in the projections for West; no incremental revenue for Workforce Development in the Northeast
  - Nonfaculty personnel and administrative support savings estimates
  - · Strategic sourcing savings in several commodity areas
  - Changes to existing athletic programs (new growth/costs) were not included
- 4. Standard Assumptions
  - Appropriation/tuition/fee/student aid changes
  - Negotiated personnel salary/benefit changes
- 5. One time start-up costs separately funded through System Redesign and not within projections ongoing costs are assumed and included
- 6. Iterative approach with updates to be incorporated in the September CPP
  - CRRSAA (HEERF II) expenditure determinations are still underway and additional federal dollars from American Rescue Plan from March 2021 are not yet available.

# **Enrollment Trends – West (April 2021 Projections)**

	Curren	t Year FY 2	2020-21	Revis	ed FY 2021-	22
	CA	CL	ED	CA	CL	ED
Annualized FTE Enrollment						
Undergraduate (includes clock hour)	4,309.0	3,242.0	2,844.3	4,226.0	3,053.5	2,738.2
Graduate	1,831.0	597.2	987.8	1,806.0	563.9	992.5
Total Annualized FTE Enrollment	6,140.00	3,839.23	3,832.06	6,032.00	3,617.42	3,730.76
Total Annualized FTE Enrollment for	_					
Three Universities			13,811.29			13,380.18

	FY 2022-23 Projections		FY 2023-	24 Projections			FY 2024-2	25 Projections			FY 2025-	26 Projections	
	Integrated University		Integrated University		Integrated		Integrated University		Revised Integrated University	Online Offerings	Integrated University	Adjustments from Assumptions	Integrated
Annualized FTE Enrollment													
Undergraduate (includes clock hour)	10,068.37	31.70	10,100.07	100.00	10,200.07	32.20	10,232.27	100.92	10,333.19	34.40	10,367.59	101.93	10,469.52
Graduate	3,737.56	136.60	3,874.16	34.00	3,908.16	150.80	4,058.96	34.37	4,093.33	165.20	4,258.53	34.63	4,293.16
Total Annualized FTE Enrollment	13,805.93	168.30	13,974.23	134.00	14,108.23	183.00	14,291.23	135.29	14,426.52	199.60	14,626.12	136.56	14,762.68
% Change					2%				2%				2%

#### Assumptions

- 1. **Enrollment** CPP enrollment was provided by the universities through 2022-23. FY 2023-24 through FY 2025-26 projections are derived from the application of adjustments associated with program array and student success recommendations. Annualized FTE counts are used when calculating financial impact. It is a key driver for tuition and auxiliary revenue.
- 2. Adjustment for recommendations for program array and student success (1%) and online offerings (5% undergraduate and 10% graduate) results in an overall annual increase in enrollment of 2%.

Resulting in additional enrollment of 957 FTE from the time of initial integration

# **Key Assumptions – West**

	FY 2022-23	FY 2023-24	FY 2024-25	FY 2025-26
Revenues:				
♦1% enrollment growth from program array and student success initiatives* and 1% tuition and fee rate increase	\$0	\$4,131,444	\$4,214,486	\$4,299,197
♦Net revenues for online offerings (5% increase in undergradate online enrollment and 10% increase in graduate online enrollment)*	0	500,000	700,000	1,600,000
♦1% increase in state appropriation	0	892,702	901,629	910,645
	\$0	\$5,524,146	\$5,816,115	\$6,809,842
Expenditures:				
♦Strategic Sourcing Savings	(\$784,454)	Savin	gs Maintained An	nually
◆Executive Leadership, Mangement, and Administrative Support Staffing Efficiencies	0	(1,494,745)	(2,257,562)	(3,514,627)
♦Negotiated Salary and benefit rate increases (2%/3%) (includes estimated turnover	) 0	4,644,101	4,742,583	5,050,251
♦Institutional Aid for Students	0	414,781	423,118	431,623
◆Adjustments to debt service payments (to match actual payments in debt schedule)	0	(872,512)	580,712	(693,847)
◆Targeted expenditures for retention, technology and support services	352,307	0	0	0
	(\$432,147)	\$2,691,625	\$3,488,851	\$1,273,400
Net Positive Impacts	\$432,147	\$2,832,521	\$2,327,264	\$5,536,442

<sup>\*</sup>Combination results in an overall 2% annual increase in enrollment.

#### Notes

Same assumptions are incorporated into the E&G fund and the Auxiliary fund, where applicable; Turnover assumed to be realized in accordance with historical patterns

# Financial Results – West (April 2021 Projections)

UNRESTRICTED BUDGET (EDUCATION	ONAL AND	GENERA	AL AND A	UXILIARY)																					
												(\$ in Millio	ons)												
									F	Y 2022-23 P	rojections				FY 2023-2	24 Projections			FY 2024-2	5 Projections			FY 2025-2	6 Projections	
	Current	Year FY 2	020.24	Davie	ed FY 202	1.22						Adjustments	Revised			Adjustments	Revised			Adjustments	Revised			Adjustments	Revised
										Online	Integrated	from	Integrated	Online	Integrated	from	Integrated	Online	Integrated	from	Integrated	Online	Integrated	from	Integrated
Revenues	CA	CL	ED	CA	CL	ED	CA	CL	ED	Offerings		Assumptions	University	Offerings		Assumptions	University	Offerings		Assumptions	University			Assumptions	University
Tuition	\$59.7	\$33.2	\$36.4	\$58.7	\$31.6	\$36.7	\$58.1	\$31.9	\$38.5	\$8.4	\$137.0	\$0.0	\$137.0	\$6.7	\$143.7	\$2.6	\$146.2	\$7.3	\$153.5	\$2.6	\$156.1	\$8.8	\$164.9	\$2.7	\$167.6
Fees	14.2	\$11.7	\$9.7	\$15.5	\$12.7	\$9.9	\$14.6	\$12.7	\$10.4	\$0.0	\$37.7	\$0.0	\$37.7	\$0.0	\$37.7	\$0.8	\$38.5	\$0.0	\$38.5	\$0.8	\$39.3	\$0.0	\$39.3	\$0.8	\$40.1
State Appropriation	34.2	\$26.5	\$28.6	\$34.2	\$26.5	\$28.6	\$34.2	\$26.5	\$28.6	\$0.0	\$89.3	\$0.0	\$89.3	\$0.0	\$89.3	\$0.9	\$90.2	\$0.0	\$90.2	\$0.9	\$91.1	\$0.0	\$91.1	\$0.9	\$92.0
Auxiliary Sales	2.8	\$6.6	\$3.1	\$13.1	\$15.1	\$11.5	\$12.8	\$15.1	\$12.0	\$0.0	\$40.0	\$0.0	\$40.0	\$0.0	\$40.0	\$0.8	\$40.8	\$0.0	\$40.8	\$0.8	\$41.6	\$0.0	\$41.6	\$0.8	\$42.4
All Other Revenue	5.5	\$8.7	\$4.4	\$6.3	\$8.0	\$5.4	\$6.6	\$7.0	\$7.3	\$0.0	\$21.0	\$0.0	\$21.0	\$0.0	\$21.0	\$0.0	\$21.0	\$0.0	\$21.0	\$0.0	\$21.0	\$0.0	\$21.0	\$0.0	\$21.0
Total Revenues	\$116.4	\$86.6	\$82.3	\$127.8	\$93.9	\$92.1	\$126.4	\$93.3	\$96.8	\$8.4	\$324.9	\$0.0	\$324.9	\$6.7	\$331.6	\$5.0	\$336.6	\$7.3	\$343.9	\$5.1	\$349.0	\$8.8	\$357.8	\$5.2	\$363.1
Expenditures																									
Compensation Summary:																									
Salaries and Wages	\$57.2	\$42.2	\$46.4	\$55.5	\$37.5	\$42.3	\$56.7	\$39.4	\$44.2	\$2.3	\$142.6	\$0.1	\$142.8	\$1.3	\$144.1	\$1.8	\$145.9	\$1.1	\$147.0	\$1.4	\$148.4	\$1.2	\$149.6	\$0.7	\$150.2
Benefits	\$25.7	\$20.9	\$23.4	\$25.5	\$19.7	\$22.7	\$26.6	\$20.6	\$23.1	\$0.0	\$70.2	\$0.1	\$70.3	\$0.0	\$70.3	\$1.3	\$71.7	\$0.0	\$71.7	\$1.1	\$72.8	\$0.0	\$72.8	\$0.9	\$73.6
Subtotal, Compensation	\$83.0	\$63.1	\$69.7	\$81.0	\$57.2	\$65.0	\$83.3	\$60.0	\$67.3	\$2.3	\$212.8	\$0.2	\$213.1	\$1.3	\$214.4	\$3.1	\$217.5	\$1.1	\$218.6	\$2.5	\$221.1	\$1.2	\$222.3	\$1.5	\$223.9
Student Financial Aid	\$8.0	\$6.2	\$2.7	\$8.0	\$6.7	\$4.6	\$8.0	\$7.2	\$5.5	\$0.0	\$20.6	\$0.0	\$20.6	\$0.0	\$20.6	\$0.4	\$21.1	\$0.0	\$21.1	\$0.4	\$21.5	\$0.0	\$21.5	\$0.4	\$21.9
Other Services and Supplies	\$25.4	\$29.1	\$24.8	\$31.3	\$28.1	\$25.1	\$27.9	\$28.0	\$25.1	\$6.1	\$87.1	(\$0.7)	\$86.4	\$4.9	\$91.3	(\$0.6)	\$90.8	\$5.5	\$96.3	(\$0.6)	\$95.7	\$6.0	\$101.7	(\$0.6)	\$101.1
Subtotal, Services and Supplies	\$33.3	\$35.3	\$27.6	\$39.3	\$34.8	\$29.7	\$35.9	\$35.2	\$30.6	\$6.1	\$107.8	(\$0.7)	\$107.1	\$4.9	\$112.0	(\$0.1)	\$111.8	\$5.5	\$117.3	(\$0.1)	\$117.2	\$6.0	\$123.2	(\$0.2)	\$123.0
Capital Expenditures and												(				,,,,,,,,,,,,,,,,,,,,,,,,,,,,,,,,,,,,,,,				,,				,,	
Debt Principal Payments	\$6.4	\$4.4	\$6.5	\$8.1	\$4.4	\$5.3	\$8.0	\$4.3	\$5.5	\$0.0	\$17.8	\$0.0	\$17.8	\$0.0	\$17.8	(\$0.3)	\$17.5	\$0.0	\$17.5	\$1.1	\$18.6	\$0.0	\$18.6	(\$0.1)	\$18.6
Total Expenditures	\$122.7	\$102.8	\$103.8	\$128.4	\$96.4	\$100.0	\$127.2	\$99.4	\$103.4	\$8.4	\$338.4	(\$0.4)	\$338.0	\$6.2	\$344.2	\$2.7	\$346.9	\$6.6	\$353.5	\$3.5	\$357.0	\$7.2	\$364.2	\$1.3	\$365.4
Revenues Less Expenditures	(\$6.3)	(\$16.3)	(\$21.5)	(\$0.6)	(\$2.5)	(\$7.9)	(\$0.8)	(\$6.1)	(\$6.6)	\$0.0	(\$13.5)	\$0.4	(\$13.1)	\$0.5	(\$12.6)	\$2.3	(\$10.2)	\$0.7	(\$9.5)	\$1.6	(\$7.9)	\$1.6	(\$6.3)	\$3.9	(\$2.4)
Transfers to Plant Fund	\$0.0	(\$6.4)	\$0.0	\$0.0	\$0.0	\$0.0	\$0.0	\$0.0	\$0.0	\$0.0	\$0.0	\$0.0	\$0.0	\$0.0	\$0.0	\$0.0	\$0.0	\$0.0	\$0.0	\$0.0	\$0.0	\$0.0	\$0.0	\$0.0	\$0.0
Revenues Less Expenditures and																									
Transfers	(\$6)	(\$9.9)	(\$21.5)	(\$0.6)	(\$2.5)	(\$7.9)	(\$0.8)	(\$6.1)	(\$6.6)	\$0.0	(\$13.5)	\$0.4	(\$13.1)	\$0.5	(\$12.6)	\$2.3	(\$10.2)	\$0.7	(\$9.5)	\$1.6	(\$7.9)	\$1.6	(\$6.3)	\$3.9	(\$2.4)
Loans To/From Auxiliary Fund	\$0.0	\$0.0	\$0.0	\$0.0	\$0.0	\$0.0	\$0.0	\$0.0	\$0.0	\$0.0	\$0.0	\$0.0	\$0.0	\$0.0	\$0.0	\$0.0	\$0.0	\$0.0	\$0.0	\$0.0	\$0.0	\$0.0	\$0.0	\$0.0	\$0.0
Total Unrestricted Net Assets, Estimated End of Year Balance	\$16.7	(\$11.9)	(\$8.9)	\$15.8	(\$14.4)	(\$16.9)	\$15.0	(\$20.5)	(\$23.4)	\$0.0	(\$28.9)	\$0.4	(\$28.5)	\$0.5	(\$41.1)	\$2.3	(\$38.8)	\$0.7	(\$48.3)	\$1.6	(\$46.7)	\$1.6	(\$53.0)	\$3.9	(\$49.0)
Total Unrestricted Cash, Estimated Beginning of Year Balance Total Unrestricted Cash,	\$37.8	\$9.6	\$22.2	\$31.2	(\$6.7)	\$0.7	\$30.3	(\$9.2)	(\$7.2)	\$0.0	\$13.9	\$0.0	\$13.9	\$0.0	\$1.3	\$0.0	\$1.3	\$0.0	(\$8.2)	\$0.0	(\$8.2)	\$0.0	(\$14.6)	\$0.0	(\$14.6)
Estimated End of Year Balance	\$31.2	(\$6.7)	\$0.7	\$30.3	(\$9.2)	(\$7.2)	\$29.5	(\$15.3)	(\$13.8)	\$0.0	\$0.4	\$0.4	\$0.8	\$0.5	(\$11.3)	\$2.3	(\$8.9)	\$0.7	(\$17.8)	\$1.6	(\$16.2)	\$1.6	(\$20.9)	\$3.9	(\$16.9)

#### Notes:

FY 20-21 depict the estimated impacts of COVID. CRRSAA (HEERF II) expenditure determinations are still underway and additional federal dollars from American Rescue Plan from March 2021 are not yet available. As such, neither are included. FY 21-22 assumes return to on-campus instruction.

# Financial Viability (E&G and Auxiliary) West – April 2021 Projection

	Annual Integ	rated Katios	
2022 - 2023	2023 - 2024	2024 - 2025	2025 - 2026
-4.0%	-3.0%	-2.3%	-0.7%

Annual Internated Daties

Operating Margin -4.0% -3.0% -2.3% -0.7% Primary Reserve Ratio -8.4% -11.2% -13.1% -13.4%

## Strong Improvement in key ratios

- Operating Margin improving substantially through FY25-26
- Primary Reserve stabilizing as compared to standalone projections

<sup>1:</sup> Operating Margin Ratio = (Total Revenues – Total Expenditures) / Total Revenues

<sup>2:</sup> Primary Reserve Ratio = (EOY Net Asset Balance ) / Total Expenditures

<sup>3: 2023-2026</sup> financial viability metrics include operational savings in combined institution set

# Overall Financial Metrics – West for FY 26-27 and 27-28

#### Integrated ratios

	2025 - 2026	2026 - 2027	2027 - 2028
Operating Margin	-0.7%	0.1%	0.3%
Primary Reserve Ratio	-13.4%	-12.9%	-12.1%

		FY 2026-27	Projections			FY 2027-28	Projections	
Revenues	Online Offerings	Intergrated University	Adjustments from Assumptions	Revised Integrated University	Online Offerings	Intergrated University	Adjustments from Assumptions	Revised Integrated University
Tuition	\$9.6	\$177.2	\$2.7	\$180.0	\$10.6	\$190.6	\$2.8	\$193.4
Fees	0.0	40.1	8.0	40.9	0.0	40.9	8.0	41.7
State Appropriation	0.0	92.0	0.9	92.9	0.0	92.9	0.9	93.8
Auxiliary Sales	0.0	42.4	8.0	43.3	0.0	43.3	8.0	44.1
All Other Revenue	0.0	21.0	0.0	21.0	0.0	21.0	0.0	21.0
Total Revenues	\$9.6	\$372.7	\$5.3	\$378.0	\$10.6	\$388.6	\$5.4	\$393.9
Expenditures								
Compensation Summary:	\$0.0	\$0.0	\$0.0	\$0.0	\$0.0	\$0.0	\$0.0	\$0.0
Salaries and Wages	3.3	153.5	3.0	156.4	3.8	160.2	3.0	163.1
Benefits	0.0	73.6	2.0	75.7	0.0	75.7	1.9	77.6
Subtotal, Compensation	3.3	227.1	5.0	232.1	3.8	235.9	4.9	240.7
Student Financial Aid	0.0	21.9	0.4	22.3	0.0	22.3	0.4	22.8
Other Services and Supplies	5.5	106.6	(0.6)	106.0	6.1	112.1	(0.5)	111.6
Subtotal, Services and Supplies Capital Expenditures and	5.5	128.5	(0.1)	128.4	6.1	134.5	(0.1)	134.4
Debt Principal Payments	0.0	18.6	(1.3)	17.2	0.0	17.2	0.3	17.5
Total Expenditures	\$8.8	\$374.2	\$3.5	\$377.7	\$9.9	\$387.6	\$5.1	\$392.7
Revenues Less Expenditures	\$0.8	(\$1.5)	\$1.8	\$0.3	\$0.7	\$1.0	\$0.3	\$1.3

<sup>1:</sup> Operating Margin Ratio = (Total Revenues – Total Expenditures) / Total Revenues

<sup>2:</sup> Primary Reserve Ratio = (EOY Net Asset Balance) / Total Expenditures

<sup>3: 2023-2026</sup> financial viability metrics include operational savings in combined institution set

# **Results Summary – West (1 of 2)**

- Projected 5-year results show the integrated university does not meet financial sustainability indicators. This is primarily a result of the following:
  - Despite years of administrative cost reductions, the combined debt service of approx. \$17M
     (5% of revenue as compared to approx. 3.5% in the NE) results in year-over-year deficits.
  - o Constraints associated with current labor costs impede revenue for the online model.
  - Two of the three integrating universities depleting reserve balances prior to integration.

Note: Personnel as a % of revenue is approximately the same as the NE going down to 61% by year 5. Other expenses are slightly higher than the NE due primarily to institutional aid and operational costs.

- Projected 7-year results show the integrated university begins to have improved operating
  margins however this is after accumulating significant year-over-year deficits after the reserves
  are depleted.
- Even the most financially stable Western university is only marginally sustainable without integration, a change of just 1% to 2% from budget projections could return it to an unsustainable state.

# **Results Summary – West (2 of 2)**

- Despite the integrated financial results, the integration improves the individual universities sustainability through:
  - A unified operational structure achieved through integration will result in significant operational efficiencies not possible without integration; eventually leading to long-term financial stability not achievable individually.
  - Integration provides the potential for an expanded academic program array for students and the ability to invest in new academic programs only possible through the combine resources of the western triad.
  - Integration creates significant student opportunity through enhanced student services not financially possible individually.
  - Once efficiencies are captured by changing current processes and procedures further positions will be permanently eliminated.
  - Current senior management demographics and advance planning indicate many retirements with little or no replacements required capturing savings

# Conclusion

#### Overall:

- Programmatic breadth for integrating universities reduces risk of continued enrollment decline and expands competitive advantage by preserving access to comprehensive post-secondary education at all partner campuses within the integration.
- Total executive leadership, management, and administrative support staff savings phased-in over time for both regions, resulting in a total of \$18.4M at the conclusion of the five-year period and sustained over time, which would not be realized as standalone entities.
- Key constraints to sustainability:
  - Impediments to online growth
  - Debt service/physical plant

# E&G Financial Results – West (April 2021)

1													(\$	in Million	s)										
										Y 2022-23 P	rojections				FY 2023-2	4 Projections			FY 2024-2	5 Projections			FY 2025-2	6 Projections	
												from	Revised			from	Revised			from	Revised	l		from	Revised
1 _		Year FY 2			ed FY 202					Online	Integrated	Assumption	Integrated	Online		Assumption	Integrated			Assumption	Integrated			Assumption	Integrated
Revenues	CA	CL	ED	CA	CL	ED	CA	CL	ED	Offerings	University	S			University	S	University			S			University	s	University
Tuition	\$59.7	\$33.2	\$36.4	\$58.7	\$31.6	\$36.7	\$58.1	\$31.9	\$38.5	\$8.4	\$137.0	\$0.0	\$137.0	\$6.7	\$143.7	\$2.6	\$146.2	\$7.3	\$153.5	\$2.6	\$156.1	\$8.8	\$164.9	\$2.7	\$167.6
Fees	13.0 34.2	11.3 26.5	9.7 28.6	13.2 34.2	10.8 26.5	9.8 28.6	13.1 34.2	10.8 26.5	10.3 28.6	0.0	34.2	0.0	34.2 89.3	0.0	34.2 89.3	0.7 0.9	34.9 90.2	0.0	34.9 90.2	0.7	35.6 91.1	0.0	35.6 91.1	0.7 0.9	36.4 92.0
State Appropriation All Other Revenue	4.6	8.3	28.6	34.2 4.4	26.5 8.0	3.2	34.2 4.4	7.0	28.6	0.0	89.3 15.0	0.0	89.3 15.0	0.0	15.0	0.9	15.0	0.0	15.0	0.9 0.0	91.1 15.0	0.0	91.1 15.0	0.9	15.0
Total Revenues	\$111.4	\$79.2	\$78.2	\$110.5	\$76.8	\$78.3	\$109.8	\$76.2	\$81.1	\$8.4	\$275.5	\$0.0	\$275.5	\$6.7	\$282.2	\$4.2	\$286.3	\$7.3	\$293.6	\$4.2	\$297.9	\$8.8	\$306.7	\$4.3	\$311.0
Total Revenues	\$111.4	\$19.2	\$10.2	\$110.5	\$70.0	\$10.3	\$109.6	\$70.2	<b>⊅0 I. I</b>	\$0.4	\$275.5	\$0.0	\$275.5	\$0.7	<b>⊅</b> ∠0∠.∠	\$4.2	\$200.3	\$1.3	\$293.0	<b>\$4.2</b>	\$291.9	\$0.0	\$300.7	<b>\$4.3</b>	\$311.0
Expenditures																									
Compensation Summary:				l																					
Salaries and Wages	\$55.5	\$39.9	\$44.9	\$53.5	\$35.1	\$40.5	\$54.6	\$36.9	\$42.3	\$2.3	\$136.2	\$0.1	\$136.3	\$1.3	\$137.6	\$1.7	\$139.3	\$1.1	\$140.4	\$1.3	\$141.7	\$1.2	\$142.8	\$0.5	\$143.4
Benefits	24.8	19.7	22.2	24.5	18.4	21.3	25.6	19.2	22.1	0.0	66.8	0.1	66.9	0.0	66.9	1.2	68.2	0.0	68.2	1.0	69.2	0.0	69.2	0.8	69.9
Subtotal, Compensation	\$80.3	\$59.6	\$67.1	\$78.0	\$53.4	\$61.8	\$80.2	\$56.1	\$64.4	\$2.3	\$203.0	\$0.2	\$203.2	\$1.3	\$204.5	\$2.9	\$207.5	\$1.1	\$208.6	\$2.3	\$210.8	\$1.2	\$212.0	\$1.3	\$213.3
Student Financial Aid	8.0	5.8	2.5	8.0	6.3	3.7	8.0	6.8	4.8	0.0	19.6	0.0	19.6	0.0	19.6	0.4	20.0	0.0	20.0	0.4	20.4	0.0	20.4	0.4	20.8
Other Services and Supplies	18.2	20.0	14.1	21.0	18.2	12.5	18.5	18.2	12.5 \$17.3	6.1	55.3 \$74.9	(0.0)	55.3 \$74.8	4.9 \$4.9	60.2 \$79.7	(0.1) \$0.3	60.1 \$80.0	5.5	65.6	(0.1)	65.5 \$85.9	6.0	71.5 \$91.9	(0.1) \$0.3	71.4 \$92.2
Subtotal, Services and Suppli	\$26.2	\$25.8	\$16.6	\$29.0	\$24.6	\$16.3	\$26.4	\$25.1	\$17.3	\$6.1	\$74.9	(\$0.0)	\$74.8	\$4.9	\$79.7	\$0.3	\$80.0	\$5.5	\$85.5	\$0.3	\$85.9	\$6.0	\$91.9	\$0.3	\$92.2
Capital Expenditures and				l																		l			
Debt Principal Payments	2.9	1.0	1.2	3.4	0.7	0.4	3.0	0.7	0.5	0.0	4.2	0.0	4.2	0.0	4.2	(0.4)		0.0	3.8	0.8	4.6	0.0	4.6	0.1	4.7
Total Expenditures	\$109.4	\$86.4	\$84.9	\$110.4	\$78.7	\$78.5	\$109.7	\$81.9	\$82.2	\$8.4	\$282.1	\$0.2	\$282.3	\$6.2	\$288.5	\$2.8	\$291.3	\$6.6	\$297.9	\$3.4	\$301.3	\$7.2	\$308.5	\$1.7	\$310.2
Revenues Less Expenditures	\$2.0	(\$7.2)	(\$6.7)	\$0.1	(\$1.9)	(\$0.1)	\$0.1	(\$5.6)	(\$1.1)	\$0.0	(\$6.6)	(\$0.2)	(\$6.8)	\$0.5	(\$6.3)	\$1.4	(\$5.0)	\$0.7	(\$4.3)	\$0.9	(\$3.4)	\$1.6	(\$1.8)	\$2.6	\$0.8
Transfers to Plant Fund	0.0	0.0	0.0	0.0	0.0	0.0	0.0	0.0	0.0	0.0	0.0	0.0	0.0	0.0	0.0	0.0	0.0	0.0	0.0	0.0	0.0	0.0	0.0	0.0	0.0
Revenues Less Expenditures and																									
Transfers	\$2.0	(\$7.2)	(\$6.7)	\$0.1	(\$1.9)	(\$0.1)	\$0.1	(\$5.6)	(\$1.1)	\$0.0	(\$6.6)	(\$0.2)	(\$6.8)	\$0.5	(\$6.3)	\$1.4	(\$5.0)	\$0.7	(\$4.3)	\$0.9	(\$3.4)	\$1.6	(\$1.8)	\$2.6	\$0.8
Loans To/From Auxiliary Fund	0.0	0.0	0.0	0.0	0.0	0.0	0.0	0.0	0.0	0.0	0.0	0.0	0.0	0.0	0.0	0.0	0.0	0.0	0.0	0.0	0.0	0.0	0.0	0.0	0.0
Total E&G/Plant Net Assets,																									
Estimated End of Year Balance	\$14.8	(\$13.1)	\$12.2	\$14.6	(\$15.0)	\$12.1	\$14.6	(\$20.6)	\$11.0	\$0.0	\$5.0	(\$0.2)	\$4.8	\$0.5	(\$1.5)	\$1.4	(\$0.2)	\$0.7	(\$4.4)	\$0.9	(\$3.6)	\$1.6	(\$5.4)	\$2.6	(\$2.8)
E&G and Plant Cash,																									
Estimated Beginning of Year Balance	\$29.7	\$0.6	\$28.5	\$31.5	(\$6.6)	\$21.8	\$31.3	(\$8.5)	\$21.7	\$0.0	\$44.4	\$0.0	\$44.4	\$0.0	\$38.1	\$0.0	\$38.1	\$0.0	\$33.8	\$0.0	\$33.8	\$0.0	\$32.0	\$0.0	\$32.0
E&G and Plant Cash,				I										I				I				I			
Estimated End of Year Balance	\$31.5	(\$6.6)	\$21.8	\$31.3	(\$8.5)	\$21.7	\$31.4	(\$14.2)	\$20.6	\$0.0	\$37.8	(\$0.2)	\$37.6	\$0.5	\$31.8	\$1.4	\$33.1	\$0.7	\$29.5	\$0.9	\$30.4	\$1.6	\$30.2	\$2.6	\$32.8

# **Auxiliary Financial Results – West (April 2021)**

AUXILIARY BUDGET

AUXILIARY BUDGET													/C : 1	lillions)										
													(\$ IN IV	,										
									FY 2022	2-23 Projection	-		l	FY 2023-24	4 Projections			FY 2024-25	Projections			FY 2025-2	6 Projections	
	Current	Year FY 2	2020-21	Revis	ed FY 202	1-22				Integrated	from Assumption	Revised Integrated	Online	Integrated	from Assumption	Revised Integrated	Online	Integrated	from Assumption	Revised Integrated	Online	Integrated	from Assumption	Revised Integrated
Revenues	CA	CL	ED	CA	CL	ED	CA	CL	ED	University	S	University	Offerings		S			University	S	University		University	S	University
Tuition	\$0.0	\$0.0	\$0.0	\$0.0	\$0.0	\$0.0	\$0.0	\$0.0	\$0.0	\$0.0	\$0.0	\$0.0	\$0.0	\$0.0	\$0.0	\$0.0	\$0.0	\$0.0	\$0.0	\$0.0	\$0.0	\$0.0	\$0.0	\$0.0
Fees	1.2	0.4	0.1	2.2	1.9	0.1	1.5	1.9	0.1	3.5	0.0	3.5	0.0	3.5	0.1	3.6	0.0	3.6	0.1	3.6	0.0	3.6	0.1	3.7
State Appropriation	0.0	0.0	0.0	0.0	0.0	0.0	0.0	0.0	0.0	0.0	0.0	0.0	0.0	0.0	0.0	0.0	0.0	0.0	0.0	0.0	0.0	0.0	0.0	0.0
Auxiliary Sales	2.8	6.6	3.1	13.1	15.1	11.5	12.8	15.1	12.0	40.0	0.0	40.0	0.0	40.0	0.8	40.8	0.0	40.8	0.8	41.6	0.0	41.6	8.0	42.4
All Other Revenue	1.0	0.4	0.9	2.0	0.0	2.1	2.3	0.0	3.7	6.0	0.0	6.0	0.0	6.0	0.0	6.0	0.0	6.0	0.0	6.0	0.0	6.0	0.0	6.0
Total Revenues	\$5.0	\$7.4	\$4.0	\$17.3	\$17.1	\$13.8	\$16.6	\$17.1	\$15.7	\$49.4	\$0.0	\$49.4	\$0.0	\$49.4	\$0.9	\$50.3	\$0.0	\$50.3	\$0.9	\$51.2	\$0.0	\$51.2	\$0.9	\$52.1
Expenditures																								
Compensation Summary:																								
Salaries and Wages	\$1.7	\$2.3	\$1.4	\$2.1	\$2.5	\$1.8	\$2.1	\$2.5	\$1.8	\$6.4	\$0.0	\$6.4	\$0.0	\$6.4	\$0.1	\$6.6	\$0.0	\$6.6	\$0.1	\$6.7	\$0.0	\$6.7	\$0.1	\$6.8
Benefits	1.0	1.3	12	1.0	1.3	1.4	1.0	1.4	1.0	3.4	0.0	3.4	0.0	3.4	0.1	3.5	0.0	3.5	0.1	3.6	0.0	3.6	0.1	3.7
Subtotal, Compensation	\$2.7	\$3.6	\$2.7	\$3.0	\$3.8	\$3.2	\$3.1	\$3.9	\$2.9	\$9.8	\$0.0	\$9.8	\$0.0	\$9.8	\$0.2	\$10.1	\$0.0	\$10.1	\$0.2	\$10.3	\$0.0	\$10.3	\$0.2	\$10.5
Student Financial Aid	0.0	0.4	0.3	0.0	0.4	0.9	0.0	0.4	0.7	1.1	0.0	1.1	0.0	1.1	0.0	1.1	0.0	1.1	0.0	1.1	0.0	1.1	0.0	1.1
Other Services and Supplies	7.1	9.1	10.7	10.3	9.9	12.6	9.4	9.7	12.6	31.8	(0.6)	31.2	0.0	31.2	(0.5)		0.0	30.7	(0.5)	30.2	0.0	30.2	(0.5)	29.7
Subtotal, Services and Suppli	\$7.1	\$9.5	\$11.0	\$10.3	\$10.2	\$13.5	\$9.4	\$10.1	\$13.4	\$32.9	(\$0.6)	\$32.2	\$0.0	\$32.2	(\$0.5)		\$0.0	\$31.8	(\$0.5)	\$31.3	\$0.0	\$31.3	(\$0.5)	\$30.8
Capital Expenditures and													l											
Debt Principal Payments	3.5	3.4	5.2	4.6	3.6	4.9	5.0	3.6	5.0	13.6	0.0	13.6	0.0	13.6	0.1	13.7	0.0	13.7	0.4	14.1	0.0	14.1	(0.2)	13.9
Total Expenditures	\$13.3	\$16.4	\$18.9	\$18.0	\$17.7	\$21.6	\$17.5	\$17.5	\$21.2	\$56.3	(\$0.6)	\$55.7	\$0.0	\$55.7	(\$0.1)	\$55.6	\$0.0	\$55.6	\$0.1	\$55.7	\$0.0	\$55.7	(\$0.4)	\$55.2
Revenues Less Expenditures	(\$8.4)	(\$9.1)	(\$14.8)	(\$0.7)	(\$0.6)	(\$7.8)	(\$0.9)	(\$0.5)	(\$5.5)	(\$6.9)	\$0.6	(\$6.2)	\$0.0	(\$6.2)	\$1.0	(\$5.3)	\$0.0	(\$5.3)	\$0.8	(\$4.5)	\$0.0	(\$4.5)	\$1.4	(\$3.2)
Nevenues Less Expenditures	(40.4)	(45.1)	(414.0)	(40.17	(\$0.0)	(41.0)	140.5/	(40.0)	(\$5.5)	(\$0.5)	Ψ0.0	(40.2)	\$0.0	140.2/	\$1.0	(45.5)	\$0.0	(40.0)	40.0	(\$4.5)	Ψ0.0	(\$4.5)	Ψ1τ	143.21
Transfers to Plant Fund	0.0	(6.4)	0.0	0.0	0.0	0.0	0.0	0.0	0.0	0.0	0.0	0.0	0.0	0.0	0.0	0.0	0.0	0.0	0.0	0.0	0.0	0.0	0.0	0.0
Revenues Less Expenditures and																								
Transfers	(\$8.4)	(\$2.7)	(\$14.8)	(\$0.7)	(\$0.6)	(\$7.8)	(\$0.9)	(\$0.5)	(\$5.5)	(\$6.9)	\$0.6	(\$6.2)	\$0.0	(\$6.2)	\$1.0	(\$5.3)	\$0.0	(\$5.3)	\$0.8	(\$4.5)	\$0.0	(\$4.5)	\$1.4	(\$3.2)
Loans To/From E&G Fund	0.0	0.0	0.0	0.0	0.0	0.0	0.0	0.0	0.0	0.0	0.0	0.0	0.0	0.0	0.0	0.0	0.0	0.0	0.0	0.0	0.0	0.0	0.0	0.0
Total Auxiliary/Plant Net Assets,																								
Estimated End of Year Balance	\$1.9	\$1.2	(\$21.1)	\$1.3	\$0.6	(\$28.9)	\$0.3	\$0.2	(\$34.4)	(\$34.0)	\$0.6	(\$33.3)	\$0.0	(\$39.6)	\$1.0	(\$38.6)	\$0.0	(\$43.9)	\$0.8	(\$43.1)	\$0.0	(\$47.6)	\$1.4	(\$46.3)
Auxiliary and Plant Cash,													İ				l							
Estimated Beginning of Year Balance	\$8.0	\$9.0	(\$6.3)	(\$0.3)	(\$0.0)	(\$21.1)	(\$1.0)	(\$0.7)	(\$28.9)	(\$30.5)	\$0.0	(\$30.5)	\$0.0	(\$36.8)	\$0.0	(\$36.8)	\$0.0	(\$42.1)	\$0.0	(\$42.1)	\$0.0	(\$46.6)	\$0.0	(\$46.6)
Auxiliary and Plant Cash.													l				I				I			
Estimated End of Year Balance	(\$0.3)	(\$0.0)	(\$21.1)	(\$1.0)	(\$0.7)	(\$28.9)	(\$1.9)	(\$1.1)	(\$34.4)	(\$37.4)	\$0.6	(\$36.8)	\$0.0	(\$43.0)	\$1.0	(\$42.1)	\$0.0	(\$47.3)	\$0.8	(\$46.6)	\$0.0	(\$51.1)	\$1.4	(\$49.7)

# Financial Results – West (April 2021 Projections)

in			

												(\$ IU WI III)	ons)												
									FY	Y 2022-23 I	Projections				FY 2023-24	4 Projections			FY 2024-2	25 Projections			FY 2025-2	6 Projections	
	Curment	Year FY 2	20.20-24	Ravie	ed FY 202	21.22						Adjustments	Revised			A djus tments	Revised			A djustments	Revised			A djustments	Revised
		rearri			EU 1 1 202	11-22					Integrate d		Integrated		Inte grate d	from	Integrate d		Integrated		Inte grate d		Integrate d		Integrated
Revenues	CA	CL	ED	CA	CL	ED	CA	CL								A ssumptions					University				University
Tuition	\$59.7	\$33.2	\$36.4	\$58.7	\$31.6	\$36.7	\$58.1	\$31.9	\$38.5	\$8.4	\$137.0	\$0.0	\$137.0	\$6.7	\$1 43.7	\$2.6	\$148.2	\$7.3	\$153.5	\$2.6	\$156.1	\$8.8	\$164.9	\$2.7	\$167.6
Fees	14.2	\$11.7	\$9.7	\$15.5	\$12.7	\$9.9	\$14.6	\$12.7	\$10.4	\$0.0	\$37.7	\$0.0	\$37.7	\$0.0	\$37.7	\$0.8	\$38.5	\$0.0	\$38.5	\$0.8	\$39.3	\$0.0	\$39.3	\$0.8	\$40.1
State Appropriation	34.2	\$26.5	\$28.6	\$34.2	\$26.5	\$28.6	\$34.2	\$26.5	\$28.6	\$0.0	\$89.3	\$0.0	\$89.3	\$0.0	\$89.3	\$0.9	\$90.2	\$0.0	\$90.2	\$0.9	\$91.1	\$0.0	\$91.1	\$0.9	\$92.0
Auxiliary Sales	2.8	\$6.6	\$3.1	\$13.1	\$15.1	\$11.5	\$12.8	\$15.1	\$12.0	\$0.0	\$40.0	\$0.0	\$40.0	\$0.0	\$40.0	\$0.8	\$40.8	\$0.0	\$40.8	\$0.8	\$41.6	\$0.0	\$41.6	\$0.8	\$42.4
All Other Revenue	5.5	\$8.7	\$4.4	\$6.3	\$8.0	\$5.4	\$6.6	\$7.0	\$7.3	\$0.0	\$21.0	\$0.0	\$21.0	\$0.0	\$21.0	\$0.0	\$21.0	\$0.0	\$21.0	\$0.0	\$21.0	\$0.0	\$21.0	\$0.0	\$21.0
Total Revenues	\$116.4	\$86.6	\$82.3	\$127.8	\$93.9	\$92.1	\$126.4	\$93.3	\$96.8	\$8.4	\$324.9	\$0.0	\$324.9	\$6.7	\$331.6	\$5.0	\$336.6	\$7.3	\$343.9	\$5.1	\$349.0	\$8.8	\$357.8	\$5.2	\$383.1
Expenditures																									
Compensation Summary:																									
Salaries and Wages	\$57.2	\$42.2	\$46.4	\$55.5	\$37.5	\$42.3	\$56.7	\$39.4	\$44.2	\$2.3	\$142.6	\$0.1	\$142.8	\$1.3	\$1 44.1	\$1.8	\$145.9	\$1.1	\$147.0	\$1.4	\$148.4	\$1.2	\$149.6	\$0.7	\$150.2
Bene fits	\$25.7	\$20.9	\$23.4	\$25.5	\$19.7	\$22.7	\$26.6	\$20.6	\$23.1	\$0.0	\$70.2	\$0.1	\$70.3	\$0.0	\$70.3	\$1.3	\$71.7	\$0.0	\$71.7	\$1.1	\$72.8	\$0.0	\$72.8	\$0.9	\$73.6
Subtotal, Compensation	\$83.0	\$63.1	\$89.7	\$81.0	\$57.2	\$65.0	\$83.3	\$80.0	\$67.3	\$2.3	\$212.8	\$0.2	\$213.1	\$1.3	\$214.4	\$3.1	\$217.5	\$1.1	\$218.6	\$2.5	\$221.1	\$1.2	\$222.3	\$1.5	\$223.9
Student Financial Aid	\$8.0	\$8.2	\$2.7	\$8.0	\$8.7	\$4.6	\$8.0	\$7.2	\$5.5	\$0.0	\$20.6	\$0.0	\$20.6	\$0.0	\$20.6	\$0.4	\$21.1	\$0.0	\$21.1	\$0.4	\$21.5	\$0.0	\$21.5	\$0.4	\$21.9
Other Services and Supplies	\$25.4	\$29.1	\$24.8	\$31.3	\$28.1	\$25.1	\$27.9	\$28.0	\$25.1	\$8.1	\$87.1	(\$0.7)	\$86.4	\$4.9	\$91.3	(\$0.6)	\$90.8	\$5.5	\$96.3	(\$0.6)	\$95.7	\$8.0	\$101.7	(\$0.6)	\$101.1
Subtotal, Services and Supplies	\$33.3	\$35.3	\$27.6	\$39.3	\$34.8	\$29.7	\$35.9	\$35.2	\$30.6	\$8.1	\$107.8	(\$0.7)	\$107.1	\$4.9	\$112.0	(\$0.1)	\$111.8	\$5.5	\$117.3	(\$0.1)	\$117.2	\$8.0	\$123.2	(\$0.2)	\$123.0
Capital Expenditures and																									
Debt Principal Payments	\$8.4	\$4.4	\$6.5	\$8.1	\$4.4	\$5.3	\$8.0	\$4.3	\$5.5	\$0.0	\$17.8	\$0.0	\$17.8	\$0.0	\$17.8	(\$0.3)		\$0.0	\$17.5	\$1.1	\$18.6	\$0.0	\$18.6	(\$0.1)	\$18.6
Total Expenditures	\$122.7	\$102.8	\$103.8	\$128.4	\$96.4	\$100.0	\$127.2	\$99.4	\$103.4	\$8.4	\$338.4	(\$0.4)	\$338.0	\$6.2	\$344.2	\$2.7	\$346.9	\$6.6	\$353.5	\$3.5	\$357.0	\$7.2	\$384.2	\$1.3	\$385.4
Revenues Less Expenditures	(\$6.3)	(\$16.3)	(\$21.5)	(\$0.6)	(\$2.5)	(\$7.9)	(\$0.8)	(\$6.1)	(\$6.6)	\$0.0	(\$13.5)	\$0.4	(\$13.1)	\$0.5	(\$12.6)	\$2.3	(\$10.2)	\$0.7	(\$9.5)	\$1.6	(\$7.9)	\$1.6	(\$6.3)	\$3.9	(\$2.4)
Transfers to Plant Fund	\$0.0	(\$8.4)	\$0.0	\$0.0	\$0.0	\$0.0	\$0.0	\$0.0	\$0.0	\$0.0	\$0.0	\$0.0	\$0.0	\$0.0	\$0.0	\$0.0	\$0.0	\$0.0	\$0.0	\$0.0	\$0.0	\$0.0	\$0.0	\$0.0	\$0.0
Revenues Less Expenditures and Transfers	(\$6)	(\$9.9)	(\$21.5)	(\$0.6)	(\$2.5)	(\$7.9)	(\$0.8)	(\$8.1)	(\$8.6)	\$0.0	(\$13.5)	\$0.4	(\$13.1)	\$0.5	(\$12.6)	\$2.3	(\$10.2)	\$0.7	(\$9.5)	\$1.6	(\$7.9)	\$1.6	(\$6.3)	\$3.9	(\$2.4)
Loans To/From Auxiliary Fund	\$0.0	\$0.0	\$0.0	\$0.0	\$0.0	\$0.0	\$0.0	\$0.0	\$0.0	\$0.0	\$0.0	\$0.0	\$0.0	\$0.0	\$0.0	\$0.0	\$0.0	\$0.0	\$0.0	\$0.0	\$0.0	\$0.0	\$0.0	\$0.0	\$0.0
Total Unrestricted Net Assets.																									
Estimated End of Year Balance	\$16.7	(\$11.9)	(\$8.9)	\$15.8	(\$14.4)	(\$16.9)	\$15.0	(\$20.5)	(\$23.4)	\$0.0	(\$28.9)	\$0.4	(\$28.5)	\$0.5	(\$41.1)	\$2.3	(\$38.8)	\$0.7	(\$48.3)	\$1.6	(\$46.7)	\$1.6	(\$53.0)	\$3.9	(\$49.0)
Total Unrestricted Cash, Estimated Beginning of Year Balance Total Unrestricted Cash,	\$37.8	\$9.6	\$222	\$31.2	(\$8.7)	\$0.7	\$30.3	(\$9.2)	(\$7.2)		\$13.9	\$0.0	\$13.9	\$0.0	\$1.3	\$0.0	\$1.3	\$0.0	(\$8.2)		(\$8.2)	\$0.0	(\$14.6)	\$0.0	(\$14.6)
Estimated End of Year Balance	\$31.2	(\$8.7)	\$0.7	\$30.3	(\$9.2)	(\$7.2)	\$29.5	(\$15.3)	(\$13.8)	\$0.0	\$0.4	\$0.4	\$0.8	\$0.5	(\$11.3)	\$2.3	(\$8.9)	\$0.7	(\$17.8)	\$1.6	(\$16.2)	\$1.6	(\$20.9)	\$3.9	(\$16.9)

#### Notes:

FY 20/21 depict the impacts of COVID. Additional federal dollars from American Rescue Plan from March are not yet available or included. FY 21/22 assumes return to on-campus instruction.

## **Appendix W: Critical Path Timeline**

The following table shows the major work streams within the implementation plan. The implementation plan is built upon a timeline to launch the integrated university by July 2022 with a phased implementation for continuous improvement.

As part of the phased-in curriculum process, a detailed plan for phased-in curriculum development and implementation will be developed by September 2021. Any related system or support services listed in the timeline below that are linked to the curriculum will be adjusted accordingly to enable the implementation.

	<b>Quarter</b> <b>1 – 2021</b> Jan, Feb, Mar	<b>Quarter</b> <b>2 – 2021</b> Apr, May, Jun	<b>Quarter</b> <b>3 – 2021</b> July, Aug, Sep	<b>Quarter 4 – 2021</b> Oct, Nov, Dec	<b>Quarter</b> <b>1 – 2022</b> Jan, Feb, Mar	<b>Quarter 2 – 2022</b> Apr, May, Jun	<b>Quarter</b> <b>3 – 2022+</b> Jul, Aug, Sep	<b>Quarter 4 – 2022 +</b> <sup>13</sup> Oct, Nov, Dec
Student Lifecycle	Prospect: Grad students inquire about admissions information for Fall 2022 (12/31/2020 – 1/31/2021)	<ul> <li>Prospect: UG students inquire about admissions information for Fall 2022 (6/1/2021–8/1/2021)</li> <li>Student-athletes inquire about athletics, admissions recruitment, and institutional scholarship information for Fall 2022 (12/31/2020 –8/1/2021)</li> </ul>	<ul> <li>Prospect: Prospect students consider potential institutions (8/1/2021)</li> <li>Applicant: Students begin submitting their applications on a rolling basis (9/1/2021 – 1/31/2022)</li> <li>Admitted: Students receive admissions decisions for Fall 2022 (9/1/2021 – 6/1/2022)</li> </ul>	<ul> <li>Applicant: Students begin submitting their financial aid applications (10/1/2021 – 5/31/2022)</li> <li>Admitted: UG students receive financial aid offer letters (12/1/2021 – 1/31/2022)</li> </ul>	Applicant: Students begin applying for scholarships (1/1/2022 – 3/31/2022)	<ul> <li>Admitted: Grad students receive financial aid offer letters (4/1/2022 – 4/30/2022)</li> <li>Enrolled: New students register for Fall 2022 courses (4/1/2022 – 7/10/2022)</li> <li>Enrolled: UG students' deadline to submit housing deposits (4/1/2022 – 7/15/2022)</li> <li>Enrolled: Students participate in orientation (6/1/2022 – 7/31/2022)</li> </ul>	<ul> <li>Academics: Students arrive on campus (8/1/2022 – 8/20/2022)</li> <li>Academics: Students' deadline to withdrawal without penalty (10/1/2022)</li> <li>Graduation (5/2/2023)</li> <li>Alumni Engagement (5/2/2023 – 5/26/2023)</li> </ul>	

<sup>&</sup>lt;sup>13</sup> Quarter 4 – 2022 also includes 2023 milestones.

	<b>Quarter</b> <b>1 – 2021</b> Jan, Feb, Mar	<b>Quarter</b> <b>2 – 2021</b> Apr, May, Jun	<b>Quarter</b> <b>3 – 2021</b> July, Aug, Sep	<b>Quarter 4 – 2021</b> Oct, Nov, Dec	<b>Quarter</b> <b>1 – 2022</b> Jan, Feb, Mar	<b>Quarter</b> <b>2 – 2022</b> Apr, May, Jun	<b>Quarter</b> <b>3 – 2022+</b> Jul, Aug, Sep	<b>Quarter 4 - 2022 +</b> <sup>13</sup> Oct, Nov, Dec
Working Groups included:  Student Affairs and Supports (includes Student Success and Retention) (Student)  Athletics  Marketing and Communication (MarComm)	Introduce future students to integrated university plans by 2/28/2021 (MarComm)	<ul> <li>Develop a common timeline and editorial calendar by 4/1/2021 (MarComm)</li> <li>Provide international services and opportunities (e.g., study abroad) by 4/30/2021 (Student)</li> <li>Provide equal access to Career Services across campuses by 4/30/2021 (Student)</li> <li>Provide access to tutoring resources by 4/30/2021 (Student)</li> <li>Provide consistent financial literacy programs and financial counseling services by 4/30/2021 (Student)</li> <li>Develop FYE and FYS by 4/30/2021 (Student)</li> <li>Develop retention marketing campaign for current students by 5/1/2021 (MarComm)</li> </ul>	<ul> <li>NCAA decision on athletics program structure (Athletics)</li> <li>Develop brand identity for integrated universities by 7/1/2021 (MarComm)</li> <li>Create social media plan/calendar to ensure that key messages are shared/reinforced across channels at all three universities by7/3/2021 (MarComm)</li> <li>Determine communication functions and needs by 7/31/2021 (MarComm)</li> <li>Create publications strategy to prioritize publications that assist with student recruitment for Fall 2022 by 7/31/2021 (MarComm)</li> <li>Determine and finalize scholarship options (cash, waivers, etc.) and budget, while staying in compliance with NCAA, by 8/1/2021 (Athletics)</li> <li>Determine diversity demographics by 8/1/2021 (Athletics)</li> <li>Create a method for determining the student fee budget allocation, E&amp;G allotment, as well as determining allowable purchases by 8/1/2021 (Athletics)</li> <li>Integrate marketing and communications</li> </ul>	Intermediate website     design and     development by     9/1/2021 (MarComm)	<ul> <li>Ensure availability of disability/accessibility services (including access, accommodation protocols, resources) by 1/1/2022 (Student)</li> <li>Develop internal brand awareness campaign by 2/1/2022 (MarComm)</li> <li>Communicate unified academic array by 2/1/2022 (MarComm)</li> <li>Determine student fees (including Student Activity Fee) by 3/1/2022 (Student)</li> <li>Provide services around student of particular concern (i.e., Behavior Intervention Teams, Red Folder resources, clear emergency/crisis policies and procedures, gatekeeper training) by 3/1/2022 (Student)</li> </ul>	<ul> <li>Ensure testing resources and procedures are in place (includes standardized testing processes, CLEP/DSST) by 4/1/2022 (Student)</li> <li>Publish course schedule/academic catalog for Fall 2022 by 4/1/2022 (MarComm)</li> <li>Integrated Student Code of Conduct (including student conduct process, database, sanctioning, training, judicial process and procedures, and a transition to one report management system) by 5/1/2022 (Student)</li> <li>Evolve infrastructure for Title IX compliance (including staffing, training, and protocols) for students and employees by 5/1/2022 (Student)</li> <li>Integrated website design and development by 5/1/2022 (MarComm)</li> </ul>	<ul> <li>DEI (includes training, recruitment, policy, culture) by 8/1/2022 (Student)</li> <li>Provide holistic advising resources (includes early alert notification system, degree planner system, mentoring program, coordination of faculty and staff support) by 8/20/2022 (Student)</li> <li>Create internal marketing campaign for campus communities by 8/1/2022 (MarComm)</li> <li>Identify impacts of SIS changes and incorporate into the website by 8/1/2022 (MarComm)</li> </ul>	<ul> <li>Provide prevention, intervention, and postvention services that support wellness (i.e., mental health and counseling, Alcohol and Other Drugs, health) by 8/1/2023 (Student)</li> <li>Coordinate proactive media relations efforts (ongoing) by 5/31/2023 (MarComm)</li> </ul>

	<b>Quarter</b> <b>1 – 2021</b> Jan, Feb, Mar	<b>Quarter</b> <b>2 – 2021</b> Apr, May, Jun	<b>Quarter</b> <b>3 – 2021</b> July, Aug, Sep	<b>Quarter 4 – 2021</b> Oct, Nov, Dec	<b>Quarter</b> <b>1 – 2022</b> Jan, Feb, Mar	<b>Quarter</b> <b>2 – 2022</b> Apr, May, Jun	<b>Quarter</b> <b>3 – 2022+</b> Jul, Aug, Sep	<b>Quarter 4 – 2022 +</b> <sup>13</sup> Oct, Nov, Dec
			strategy for the integrated university and virtual campus by 8/1/2021 (MarComm)  Establish a strategic marketing plan based on initial brand/identity/market research by 8/1/2021 (MarComm)  Develop a campus admissions process for student-athletes (i.e., how to distinguish campus/sport of interest) by 8/1/2021 (Athletics)  Review admissions/enrollment communications and collateral by 8/1/2021 (MarComm)  Inventory and consolidate vendor contracts by 9/30/2021 (MarComm)					
Academics  Working Groups included:  • Academics  • Online	<ul> <li>Establish integrated academic program array by 2/19/2021 (Academics)</li> <li>Develop common academic calendar for academic year (AY) 21-22 by 3/5/2021 (Academics)</li> </ul>	<ul> <li>Create organizational structure for personnel support by 4/1/2021 (Online)</li> <li>Recommend academic structure (colleges and departments) by 6/1/2021 (Academics)</li> </ul>	<ul> <li>Inventory existing recognitions and rankings by 8/1/2021 (Online)</li> <li>Develop plans to satisfy technology and related support service needs for existing and planned programs by 8/1/2021 (Online)</li> <li>Business model for partner relationships by 9/1/2021 (Online)</li> </ul>	<ul> <li>Curriculum committee approval and submit new curriculum to accreditation bodies by 10/15/2021 (Academics)</li> <li>Address faculty contractual committee, issues, and decisions by 10/15/2021 (Academics)</li> <li>Determine marketing and communications plan by 11/1/2021 (Online)</li> <li>Decision on academic program synthesis released and student cross-walks by</li> </ul>	Develop job descriptions and hiring process for academic success coaches by 1/1/2022 (Online)	Develop an integrated academic catalog by 6/1/2022 (Academics)	<ul> <li>SARA Authorization by 7/1/2022 (Online)</li> <li>Fully functional Centers for Teaching &amp; Learning by 7/1/2022 (Online)</li> <li>Ensure administrative team is in place by 7/1/2022 (Online)</li> </ul>	• Execute RFPs by 8/1/2024 (Online)

	Quarter 1 – 2021 Jan, Feb, Mar	<b>Quarter 2 – 2021</b> Apr, May, Jun	<b>Quarter</b> 3 – 2021 July, Aug, Sep	Quarter 4 – 2021 Oct, Nov, Dec  12/1/2021 (Academics)	<b>Quarter 1 – 2022</b> Jan, Feb, Mar	<b>Quarter 2 – 2022</b> Apr, May, Jun	Quarter 3 – 2022+ Jul, Aug, Sep	<b>Quarter 4 – 2022 +</b> <sup>13</sup> Oct, Nov, Dec
Institutional Accreditation  Working Groups included: • Accreditation (Accr)	Complete CSC Preliminary Review, estimated to be submitted by 2/28/2021 (Accr)		CSC request form is estimated to be submitted by 9/1/2021 (Accr)		MSCHE approval of CSC request form by 3/30/2022 (Accr)			MSCHE site visit by no later than 2/28/2023 (Accr)
Regional SIS and Enrollment  Working Groups included: • Enrollment Management (EM) • Financial Aid (FinAid) • Technology (Tech)		<ul> <li>Develop common admissions deadlines by 4/30/2021 (EM)</li> <li>Consolidate technology platforms and systems – functionality recommendations and initial implementation by 4/30/2021 (Tech)</li> <li>Determine ED requirements for new financial aid identification (OPEID) by 4/30/2021 (FinAid)</li> <li>Transfer integrating schools to one common academic, processing, and disbursement calendar by 4/30/2021 (FinAid)</li> </ul>	<ul> <li>Revise/convert CRM for integrated university by 9/1/2021 (Tech)</li> <li>Determine of the impact of integration on all existing MOUs and affiliation agreements for dual enrollment programs by 7/1/2021 (EM)</li> <li>Institution receives allocation/modifications from ED by 7/1/2021 (FinAid)</li> <li>Application launch for new admissions at the integrated university by 9/1/2021 (Tech)</li> <li>Integrated recruitment strategy for the integrated university and virtual campus by 8/1/2021 (EM)</li> <li>Determine pricing model for the integrated university (by campus and</li> </ul>	<ul> <li>Implement technology for FAFSA by 10/31/2021 (Tech)</li> <li>integrated university CRM used for Application, Admissions communications, and all other preenrollment items through 12/21 by 12/31/2021 (Tech)</li> </ul>	<ul> <li>Reviews         FAFSA/financial aid applications and send package details by 1/1/2022 (FinAid)</li> <li>Determine PHEAA requirements/changes with programs for integrated university implementation by 1/1/2022 (FinAid)</li> <li>IT Governance – IT policy alignment (data retention, email retention, equipment replacement plan, cloud service policy, Security – information security policy) by 2/1/2022 (Tech)</li> <li>Transcript development by 3/1/2022 (Tech)</li> <li>Student and course data conversions by 3/1/2022 (Tech)</li> <li>Degree Audit by 3/1/2022 (Tech)</li> </ul>	<ul> <li>Integrate three schools to one shared SIS by 4/30/2022 (FinAid)</li> <li>Bill and payment set-up by 5/1/2022 (Tech)</li> </ul>	<ul> <li>One unified Financial Aid structure by 7/1/2022 (FinAid)</li> <li>Prepare financial aid verification process for new students by 8/1/202 (Tech)</li> <li>Packaging and aid processing - Returning students by 9/1/2022 (Tech)</li> <li>Students start scheduling classes for Summer and Fall 2022 by 9/1/2022 (Tech)</li> <li>Financial aid disbursed to students by 9/30/2022 (FinAid)</li> </ul>	<ul> <li>Conversion/integration to regional SIS in phases from 9/1/2021 to 12/1/2022 (Tech)</li> <li>Students are able to complete FAFSA for upcoming school year to be eligible for federal financial aid by 7/31/2023 (FinAid)</li> </ul>

	<b>Quarter</b> <b>1 – 2021</b> Jan, Feb, Mar	<b>Quarter</b> <b>2 – 2021</b> Apr, May, Jun	<b>Quarter</b> <b>3 – 2021</b> July, Aug, Sep	<b>Quarter 4 – 2021</b> Oct, Nov, Dec	<b>Quarter</b> <b>1 – 2022</b> Jan, Feb, Mar	<b>Quarter</b> <b>2 – 2022</b> Apr, May, Jun	<b>Quarter</b> <b>3 – 2022+</b> Jul, Aug, Sep	<b>Quarter 4 – 2022 +</b> <sup>13</sup> Oct, Nov, Dec
			program) by 8/1/2021 (EM)  Establish standardization of scholarships and criteria by 8/1/2021 (EM)		Course schedule development for Fall 2022 from 12/1/2021 to 3/1/2022 (Tech)			
Finance and Infrastructure  Working Groups included:  F&A  Facilities and Infrastructure (Facilities)  Donors, Alumni Relations, and Foundations (Donor/Alumni)		<ul> <li>Develop integrated facilities staffing management plan by 4/1/2021 (Facilities)</li> <li>Review and recommend shared services models where possible by 4/1/2021 (Facilities)</li> <li>Assess vendor contracts for potential savings opportunities for the integrated university by 5/31/2021 (F&amp;A)</li> <li>Merge purchasing processes and procedures by 6/30/2021 (F&amp;A)</li> </ul>		<ul> <li>Adopt a structure whereby service(s) to the combined entity create are provided by "service centers", not to be confused with System shared services. This could include pooled vendor agreements for multiple campuses by 10/1/2021 (F&amp;A)</li> <li>Financial statement audit for the integrated university (FY 22/23) by 10/31/2021 (F&amp;A)</li> <li>Develop financial and enrollment projections by 11/1/2021 (F&amp;A)</li> </ul>	Determine impact of student government associations by 2/1/2022 (F&A)	<ul> <li>Review and execute approved tuition and fee structures for AY 22-23 and AY 23-24 by 4/1/2022 (F&amp;A)</li> <li>Convert to new billing system for Fall 2022 by 4/1/2022 (F&amp;A)</li> <li>Retain separate foundations and alumni associations while identifying collaborations and shared services opportunities by 6/30/2022 (Donor/Alumni)</li> </ul>	<ul> <li>Combine the entities into a new SAP business area, determine financial reporting needs, and coordinate the cutover by 7/1/2022 (F&amp;A)</li> <li>Load single budget for the integrated university into SAP by 7/1/2022 (F&amp;A)</li> <li>Ensure adequate marketing and advertising funding is provided to support the integrated university and virtual campus by 8/1/2022</li> <li>Align financial eligibility start dates within the integrated university by 9/1/2022 (F&amp;A)</li> <li>Establish a content strategy by 9/1/2022 (Donor/Alumni)</li> </ul>	<ul> <li>Coordinate with rating and lending agencies including bond disclosures by 10/1/2022 (F&amp;A)</li> <li>Single Audit for the integrated university by 5/1/2023 (F&amp;A)</li> </ul>
Human Resources  Working Groups included:  Human Resources & Labor Relations (HR)					Work with System LR and the Academic Affairs with collective bargaining unit items and support LR and negotiation teams by 1/1/2022 (HR)	<ul> <li>Create integrated HR structure consisting of a campus-based staff reporting to single leadership position by 4/1/2022 (HR)</li> <li>Determine recommended organizational structure by 4/1/2022 (HR)</li> </ul>		

The following pages contain detailed implementation plans for each integration area.

#### **Key Definitions**


- **Student Lifecycle:** Represents key items for prospective students, applicants, enrolled students, academics (e.g., returning students), graduation, and alumni giving.
- **Milestone:** High-level activities that need to be completed by a specific date in the Student Lifecycle (e.g., establish standardization of scholarships and criteria prior to students applying for financial aid). For purposes of the high-level visual, the milestones are shown with a date range that encompasses the necessary activities for completion.
- **Predecessor (i.e., dependency):** Milestones from other areas that are required to be completed in order to finish the activities related to another milestone (e.g., establish integrated academic program array before new students register for Fall 2022 courses). In other words, the end date of the predecessor is before the end date of the next milestone.

#### **Visual Description**

Each working group has their own Critical Path Plan with the following elements in sequential order:

- Student Lifecycle
- Milestones (i.e., the WGs' Critical Path Plan)
- Predecessors (i.e., milestones from other WGs' Critical Path Plan that are required to be completed in order to start a milestone)

Color Key: Milestones are color-coded by WG



## Student Lifecycle

П				Q2 20	Q3 20	Q4 20	Q1 21	Q2 21	Q3 21	Q4 21	Q1 22	Q2 22	Q3 22	Q4 22	Q1 23	Q2 23
ID	Task Name	Start	Finish				<u> </u>			<del></del>	<del></del>	r Apr May Jun	<del>                                     </del>	Oct Nov Dec	<del>                                     </del>	
	Prospect: Prospect students consider potential institutions	8/1/2021	8/1/2021						•							
	Prospect: UG students inquire about admissions information for Fall 2022	6/1/2021	8/1/2021													
3	Prospect: Grad students inquire about admissions information for Fall 2022	12/31/2020	1/31/2021													
	1. Prospect: Student-athletes inquire about athletics and admissions recruitment information for Fall 2022	12/31/2020	8/1/2021													
	2. Applicant: Students begin submitting their applications on a rolling basis	9/1/2021	1/31/2022													
6	2. Applicant: Students begin applying for scholarships	1/1/2022	3/31/2022													
	2. Applicant: Students begin submitting their financial aid applications	10/1/2021	5/31/2022													
Q	3. Admitted: Students receive admissions decisions for Fall 2022	9/1/2021	6/1/2022													
9	3. Admitted: Grad student receive financial aid offer letters	4/1/2022	4/30/2022													
10	3. Admitted: UG student receive financial aid offer letters	12/1/2021	1/31/2022													
11	4. Enrolled: Student participate in orientation	6/1/2022	7/31/2022													
1177	4. Enrolled: UG student deadline to submit housing deposits	4/1/2022	7/15/2022													
13	4. Enrolled: New students register for Fall 2022 courses	4/1/2022	7/10/2022													
14	5. Academics: Returning students register for Fall 2022 courses	4/15/2022	8/1/2022													
	5. Academics: Students arrive on campus	8/10/2022	8/20/2022													
116	5. Academics: Student deadline to withdrawal without penalty	10/1/2022	10/1/2022											<b>•</b>		
17	6. Graduation	5/2/2023	5/2/2023													<b>•</b>
18	7. Alumni Engagement	5/2/2023	5/26/2023													

### Academics (West)

					Q2 20			Q3 20		Q4.	20	T	Q1 21		Q2	21	Τ	Q3 21	ı		Q4 21		c	1 22		Q2 22	?		Q3 22	Т	Q4	22		Q1 23	$\overline{}$	Q2 23
ID	Task Name	Start	Finish	Apr	Мау	Jun	Jul	Aug	Sep	Oct No	ov De	ec Jan	Feb	Mar	Apr M	lay Jun	Jul	I Aug	Sep	Oct	Nov	Dec	Jan	Feb M	ar Apr	Мау	Jun	Jul	Aug :	iep	Oct N	ov De	c Jan	Feb	Mar A	Apr May
1	Prospect: Prospect students consider potential institutions	8/1/2021	8/1/2021													'		<b>*</b>						'		•										•
2	Prospect: UG students inquire about admissions information for Fall     2022	6/1/2021	8/1/2021																																	
3	Prospect: Grad students inquire about admissions information for Fall     2022	12/31/2020	1/31/2021										•																							
4	Prospect: Student-athletes inquire about athletics, admissions recruitment, and institutional scholarship information for Fall 2022	12/31/2020	8/1/2021																																	
5	2. Applicant: Students begin submitting their applications on a rolling basis	8/1/2021	1/31/2022																																	
6	2. Applicant: Students begin applying for scholarships	1/1/2022	3/31/2022																			ı														
7	2. Applicant: Students begin submitting their financial aid applications	10/1/2021	5/31/2022																																	
8	3. Admitted: Students receive admissions decisions for Fall 2022	8/1/2021	6/1/2022																																	
9	3. Admitted: Grad student receive financial aid offer letters	4/1/2022	4/30/2022																																	
10	3. Admitted: UG student receive financial aid offer letters	12/1/2021	1/31/2022																		•															
11	4. Enrolled: Student participate in orientation	6/1/2022	7/31/2022																										•							
12	4. Enrolled: UG student deadline to submit housing deposits	4/1/2022	7/15/2022																																	
13	4. Enrolled: New students register for Fall 2022 courses	4/1/2022	7/10/2022																																	
14	5. Academics: Returning students register for Fall 2022 courses	4/15/2022	8/1/2022																																	
15	5. Academics: Students arrive on campus	8/10/2022	8/20/2022																																	
16	5. Academics: Student deadline to withdrawal without penalty	10/1/2022	10/1/2022																											<b>♦</b>						
17	6. Graduation	5/2/2023	5/2/2023																																	•
18	7. Alumni Engagement	5/2/2023	5/26/2023																																	_
19	Establish integrated academic program array	12/7/2020	2/19/2021										7																							
20	Curriculum committee approval and submit new curriculum to accreditation bodies	9/1/2021	10/15/2021																																	
21	Recommend academic structure (colleges and departments)	1/4/2021	6/1/2021													<b>P</b>																				
22	Decision on academic program synthesis released and student cross walks	4/1/2021	12/1/2021																																	
23	Develop common academic calendar for AY 21-22	12/7/2020	3/5/2021																																	
24	Develop an integrated academic catalog	2/1/2021	6/1/2022	<u> </u>																							<u> </u>									

## Accreditation (West)

	_ ,	<u>.</u>			Q2 20			Q3 20		Q4	20		Q1 21		Q2 2	21		Q3 21			Q4 21		Q1 22			Q2 22		Q3	22		Q4 22		Q1 2	23	Q2 23
ID	Task Name	Start	Finish	Арі	May	Jun	Jul	Aug	Sep	Oct No	ov De	c Jan	Feb	Mar Ap	or Ma	ay Jun	Jul	l Aug	Sep	Oct	Nov E	ec Jan	Feb	Mar	Apr	May J	un	Jul A	ug Sep	Oct	Nov	Dec .	lan Fel	b Mar	Apr Mo
1	I. Prospect: Prospect students consider potential institutions	8/1/2021	8/1/2021															<b>*</b>																	
	L. Prospect: UG students inquire about admissions information for Fall	6/1/2021	8/1/2021																																
2	L. Prospect: Grad students inquire about admissions information for Fall 2022	12/31/2020	1/31/2021																																
	L. Prospect: Student-athletes inquire about athletics, admissions recruitment, and institutional scholarship information for Fall 2022	12/31/2020	8/1/2021																																
5	2. Applicant: Students begin submitting their applications on a rolling basis	8/1/2021	1/31/2022																																
6	2. Applicant: Students begin applying for scholarships	1/1/2022	3/31/2022																																
7	2. Applicant: Students begin submitting their financial aid applications	10/1/2021	5/31/2022																																
8	3. Admitted: Students receive admissions decisions for Fall 2022	8/1/2021	6/1/2022																																
9	3. Admitted: Grad student receive financial aid offer letters	4/1/2022	4/30/2022																																
10	3. Admitted: UG student receive financial aid offer letters	12/1/2021	1/31/2022																																
11	1. Enrolled: Student participate in orientation	6/1/2022	7/31/2022																																
12	1. Enrolled: UG student deadline to submit housing deposits	4/1/2022	7/15/2022																																
13	1. Enrolled: New students register for Fall 2022 courses	4/1/2022	7/10/2022																																
14	5. Academics: Returning students register for Fall 2022 courses	4/15/2022	8/1/2022																																
15	5. Academics: Students arrive on campus	8/10/2022	8/20/2022																																
16	5. Academics: Student deadline to withdrawal without penalty	10/1/2022	10/1/2022																										•	<b>♦</b>					
17	5. Graduation	5/2/2023	5/2/2023																																•
18	7. Alumni Engagement	5/2/2023	5/26/2023																																
19	Complex Substantive Change (CSC) Preliminary Review is estimated to be submitted	10/19/2020	2/28/2021																																
	Complex Substantive Change Request Process is estimated to be submitted	7/2/2021	9/1/2021																																
21	MSCHE board approval for CSC request	3/30/2022	3/30/2022																					<	>										
22	MSCHE site visit	11/1/2022	2/28/2023																																
23	Academics: Establish integrated academic program array	12/7/2020	3/31/2021																																

## Finance & Administration (West)

Many				Q2 20		Q3 20	Т	Q4 20		Q1 21		Q2 21		Q3 21		Q4 21		Q1 22		Q2 22		Q3 22		Q4 22		Q1 23		22 23
Secretary   Contract	ID Task Name	Start	Finish	Apr May	Jun Jul	Aug	Sep C	Oct Nov	Dec	Jan Feb M	Aar Apr	May Jun	n Jul	I Aug S	Sep O	t Nov	Dec Jar	Feb I	Mar Apr	May .	Jun Ju	ul Aug S	Sep O	t Nov	Dec Jan	Feb 1	Mar Apr	May
	1 1. Prospect: Prospect students consider potential institutions	8/1/2021	8/1/2021		•			•			•	•		•	•		•		•		•		•					
2.000.000.000 delication images alone at elementary information for all 2011 and	2 1. Prospect: UG students inquire about admissions information for Fall 2022	6/1/2021	8/1/2021																									
Extraction (Control Induction	1. Prospect: Grad students inquire about admissions information for Fall	12/31/2020	1/31/2021																									
2. Againtents Students begin sometime for their system of an extension of the system of their	1. Prospect: Student-athletes inquire about athletics, admissions	12/31/2020	8/1/2021																									
3. Agentines foundant largest applying for unantamospies  2. Applications Students Suger scheduling for formation of all plants  3. Agentines Good under a series of an applications  3. Agentines Good under a series of all plants  3. Agentines Good under a series of all plants  3. Agentines Good under a series of all plants  3. Agentines Good under a series of all plants  4. Applications  4. Ap		- 4- 4																_										
2. Applicant Subserts begin solutions begin solutions (see Financial and applications of 1877/202   8797/202   3. Addresser Counted sources execute and other status   477/203   477/203   3. Addresser Counted secretar become for fail 3022   4797/203   4. Entralice US subserts professor from for fail 3022   4797/203   4. Entralice US subserts professor from for fail 3022   4797/203   4. Entralice US subserts professor from for fail 3022   4797/203   5. Addresser Counted Good Good Counted Status   477/203   4797/203   5. Addresser Counted Good Good Counted Status   477/203   4797/203   5. Addresser Counted Status of Stat																												
1. Admittant Students (avenium antimication fermional and office factors) 2. Admittant Students covering financial and office factors 3. Admittant Students covering financial and office factors 4. Admittant Students (avenium bearing as particular for minimal production of the factors) 4. Evolution Students (avenium bearing deposits) 5. Administration Students (avenium bearing deposits) 5. Administration Students (avenium bearing) 5. A	6 2. Applicant: Students begin applying for scholarships	1/1/2022	3/31/2022																									
1. Addretted: God at subsent receive financial aid offer features   1717/901	7 2. Applicant: Students begin submitting their financial aid applications	10/1/2021	5/31/2022																									
1 1/1/2012 1 1/1/2012	8 3. Admitted: Students receive admissions decisions for Fall 2022	8/1/2021	6/1/2022																									
4. Encolled: Student participate in orientation 4. (Involved: Student participate in orientation 4. (Involved: US student desilities to submit housing deposit. 4. (Involved: US student desilities to submit housing deposit. 4. (Involved: US student septiment for first 1922 courses 4. (Involved: US students arrive or carpos 5. Academics: Students arrive or carpos 5. Academics: Students arrive or carpos 5. Academics: Student desaltine to withdread without penalty 5. Academics: Student desaltine to withdread without penalty 6. Academics: Student desaltine to withdread without penalty 7. Academics: Student desaltine to withdread without penalty 8. (Involved: Students arrive) 8. (Involved: Students) 8. (Involved: Studen	9 3. Admitted: Grad student receive financial aid offer letters	4/1/2022	4/30/2022																									
4. Franchieri New Austerit vegister für Fall 2022 causes 4 / Franchieri New Austerit vegister für Fall 2022 causes 4 / Franchieri New Austerit vegister für Fall 2022 causes 4 / Franchieri New Austerit vegister für Fall 2022 causes 4 / Franchieri New Austerit vegister für Fall 2022 causes 4 / Franchieri New Austerit vegister für Fall 2022 causes 4 / Franchieri New Austerit vegister für Fall 2022 causes 4 / Franchieri New Austerit vegister für Fall 2022 causes 4 / Franchieri New Austerit vegister für Fall 2022 causes 4 / Franchieri New Austerit vegister für Fall 2022 causes 5 / Anderenic Student deselline to vindriraval without genativ 5 / Anderenic Student deselline to vindriraval without genativ 6 / Gradination 7 / Allerine fürger genativ 6 / Franchieri New Austerit vegister für Fall 2022 causes 5 / Anderenic Student deselline für vindriraval without genativ vegister für Fall 2022 causes 5 / Anderenic Student deselline für vindriraval without genativ vegister für Fall 2022 causes 5 / Anderenic Student deselline für vindriraval without genativ vegister für Fall 2022 causes 5 / Anderenic Student deselline für vindriraval vegister für Fall 2022 causes 5 / Anderenic Student deselline für Vegister für Fall 2022 causes 5 / Anderenic Student deselline für Fall 2022 causes 5 / Anderenic Student deselline für Fall 2022 causes 5 / Anderenic Student deselline für Fall 2022 causes 5 / Anderenic Student deselline für Fall 2022 causes 5 / Anderenic Student deselline für Fall 2022 causes 5 / Anderenic Student deselline für Fall 2022 causes 5 / Anderenic Student deselline für Fall 2022 causes 5 / Anderenic Student deselline für Fall 2022 causes 5 / Anderenic Student deselline für Fall 2022 causes 5 / Anderenic Student deselline für Fall 2022 causes 5 / Anderenic Student deselline für Fall 2022 causes 5 / Anderenic Student deselline für Fall 2022 causes 5 / Anderenic Student deselline für Fall 2022 causes 5 / Anderenic Student deselline für Fall 2022 causes 5 / Anderenic Student deselline für Fall 2022 causes 5 / Anderenic Stu	10 3. Admitted: UG student receive financial aid offer letters	12/1/2021	1/31/2022																									
A final limit flow students register for fall 2022 courses.  A 1/1/2022 7/10/2022  5. Anademics Students arrive on cempus.  A 1/1/2023 8/1/2022 8/1/2022  5. Anademics Students arrive on cempus.  B 1/1/2023 8/1/2022   5. Anademics Students arrive on cempus.  B 1/1/2023 8/1/2022   5. Anademics Students arrive on cempus.  B 1/1/2023 8/1/2022   5. Anademics Students arrive on cempus.  B 1/1/2023 8/1/2022   5. Anademics Students arrive on cempus.  B 1/1/2023 8/1/2023   5. Anademics Students arrive on cempus.  B 1/1/2023 8/1/2023   5. Anademics Students are getter for fall 2022 courses.  B 1/1/2023 8/1/2023   5. Anademics Students are getter for fall 2022 courses.  B 1/1/2023 8/1/2023   5. Anademics Students are getter for fall 2022 courses.  B 1/1/2023 8/1/2023   5. Anademics Students are getter for fall 2022 courses.  B 1/1/2023 8/1/2023   5. Anademics Students are getter for fall 2022 courses.  B 1/1/2023 8/1/2023   5. Anademics Students are getter for fall 2022 courses.  B 1/1/2023 8/1/2023   5. Anademics Students are getter for fall 2022 courses.  B 1/1/2023 8/1/2023   5. Anademics Students are getter for fall 2022 courses.  B 1/1/2023 8/1/2023   5. Anademics Students are getter for fall 2022 courses.  B 1/1/2023 8/1/2023   5. Anademics Students are getter for fall 2022 courses.  B 1/1/2023 8/1/2023   5. Anademics Students are getter for fall 2022 courses.  B 1/1/2023 8/1/2023   5. Anademics Students are getter for fall 2022 courses.  B 1/1/2023 8/1/2023   5. Anademics Students are getter for fall 2022 courses.  B 1/1/2023 8/1/2023   5. Anademics Students are getter for fall 2022 courses.  B 1/1/2023 8/1/2023   5. Anademics Students are getter for fall 2022 courses.  B 1/1/2023 8/1/2023   5. Anademics Students are getter for fall 2022 courses.  B 1/1/2023 8/1/2023   5. Anademics Students are getter for fall 2022 courses.  B 1/1/2023 8/1/2023   5. Anademics Students are getter for fall 2022 courses.  B 1/1/2023 8/1/2023   5. Anademics Students are getter for fall 2022 courses.  B 1/1/2024 8/1/2024   5. Anademics	4. Enrolled: Student participate in orientation	6/1/2022	7/31/2022																									
S. Academics: Returning students register for Fill 2022 courses	12 4. Enrolled: UG student deadline to submit housing deposits	4/1/2022	7/15/2022																									
5. Academics Student arrive on campus 8/10/2022 8/20/202	13 4. Enrolled: New students register for Fall 2022 courses	4/1/2022	7/10/2022																									
5. Academics: Student deadline to withdrawal without penalty 6. Graduation 7. Alumai fingagement 8,7/2033 8,7/	14 5. Academics: Returning students register for Fall 2022 courses	4/15/2022	8/1/2022																									
6. Graduation	15 5. Academics: Students arrive on campus	8/10/2022	8/20/2022																									
7. Alumit Engagement 5/2/203 5/26/203  Develop Financial and envollment projections 12/1/2020 11/1/2021  Merga purchasing processes and procedures 5/2/2021	16 5. Academics: Student deadline to withdrawal without penalty	10/1/2022	10/1/2022																				•					
Develop financial and enrollment projections   12/1/2020   11/1/2021   5/30/2021   6/30	17 6. Graduation	5/2/2023	5/2/2023																								•	•
Merge purchasing processes and procedures  Adopt a structure whereby service(s) to the combined entity create are provided by service centers; not to be confused with PASSHE shared provided by Service centers; not to the confused with PASSHE shared campuses.  If y 1/2,000 10/1/2011  In the confused with PASSHE shared campuses with the line of the confused with PASSHE shared campuses.  In the confused with PASSHE shared campuses with the line of the confused with PASSHE shared campuses.  In the confused with PASSHE shared campuses with the line of the confused with PASSHE shared campuses.  In the confused with PASSHE shared campuses with the line of the confused with PASSHE shared campuses.  In the confused with PASSHE shared campuses with the line of the confused with PASSHE shared campuses.  In the confused with PASSHE shared campuses with PASSHE shared campuses with PASSHE shared campuses.  In the confused with PASSHE shared campuses with PASSHE shared campuses with PASSHE shared campuses.  In the confused with PASSHE shared campuses with PASSHE sh	18 7. Alumni Engagement	5/2/2023	5/26/2023																									
Adopt a structure whereby service(s) to the combined entity create are provided by "service centers", not to be confused with PASSHE shared services. This could include pooled vendor agreements for multiple campuses.  Review and execute approved tution and fee structures for AY 22/23 and 10/1/2021 4/1/2022 5/1/2021 5/2/2/2021 5/2/2021	19 Develop financial and enrollment projections	12/1/2020	11/1/2021										1															
10/1/2021   10/		5/30/2021	6/30/2021																									
AY 23/24 Combine the entities into a new SAP business area, determine financial reporting needs, and coordinate the cutover.  5/2/2021 7/1/2022 5/3/2021 7/1/2023 5/3/2021 7/1/2023 5/3/2021 5/3	provided by "service centers", not to be confused with PASSHE shared services. This could include pooled vendor agreements for multiple	12/1/2020	10/1/2021																									
Combine the entities into a new SAP business area, determine financial reporting needs, and coordinate the cutover.  Coordinate with rating and lending agencies including bond disclosures  9/1/2020 10/1/2022  Single Audit for the integrated university  1/1/2033 5/1/2023  Financial statement audit for the integrated university (FY 22/23) 10/31/2021 10/31/2021  Assess vendor contracts for potential savings opportunities for the integrated university  Determine impact of student government associations 2/1/2022 2/1/2022  Single budget for the integrated university loaded into SAP  Financial statement associations 2/1/2022 2/1/2022  Single budget for the integrated university loaded into SAP  Financial statement associations 2/1/2022 3/1/2022  Align financial eligibility start dates within the integrated university online.  Align financial eligibility start dates within the integrated university online.  Align financial eligibility start dates within the integrated university on additional eligibility start dates within the integrated university on additional eligibility start dates within the integrated university on additional eligibility start dates within the integrated university on additional eligibility start dates within the integrated university on additional eligibility start dates within the integrated university on additional eligibility start dates within the integrated university on additional eligibility start dates within the integrated university on additional eligibility start dates within the integrated university on additional eligibility start dates within the integrated university on additional eligibility start dates within the integrated university on additional eligibility start dates within the integrated university on additional eligibility start dates within the integrated university on additional eligibility and e	Review and execute approved tuition and fee structures for AY 22/23 and	10/1/2021	4/1/2022																									
Coordinate with rating and lending agencies including bond disclosures 9/1/202 10/1/2023 5/1/	Combine the entities into a new SAP business area, determine financial	5/2/2021	7/1/2022																									
Financial statement audit for the integrated university (FY 22/23) 10/31/2021 10/31/2021		9/1/2020	10/1/2022																									
Assess vendor contracts for potential savings opportunities for the integrated university  Determine impact of student government associations  2/1/2022  2/1/2022  Single budget for the integrated university loaded into SAP  Ensure adequate marketing and advertising funding is provided to support and group the integrated university and integrated university online.  Align financial eligibility start dates within the integrated university  7/1/2021  4/1/2022  5/31/2022  7/1/2022  7/1/2022  8/1/2023  8/1/2021  EM: Determine pricing model for the integrated university (by campus and EM: 2020)  8/1/2021	25 Single Audit for the integrated university	1/1/2023	5/1/2023																									
Integrated university  Determine impact of student government associations  2/1/2022  2/1/2022  2/1/2022  3/1/2022  5/1/2022	26 Financial statement audit for the integrated university (FY 22/23)	10/31/2021	10/31/2021													$\Diamond$												
Determine impact of student government associations  2/1/2022  2/1/2022  Single budget for the integrated university loaded into SAP  7/1/2022  7/1/2022  7/1/2022  7/1/2022  Finsure adequate marketing and advertising funding is provided to support and group the integrated university and integrated university Online.  Align financial eligibility start dates within the integrated university  Convert to new billing system for Fall 2022.  EM: Determine pricing model for the integrated university (by campus and EM: 1/29/2000  8/1/2021  8/1/2022  8/1/2022		3/1/2021	5/31/2021																									
Ensure adequate marketing and advertising funding is provided to support and group the integrated university and integrated university Online.  Align financial eligibility start dates within the integrated university  Convert to new billing system for Fall 2022.  EM: Determine pricing model for the integrated university (by campus and EM: 2021)  8/1/2022  8/1/2023		2/1/2022	2/1/2022															<b>\langle</b>										
and group the integrated university and integrated university Online.  Align financial eligibility start dates within the integrated university  Convert to new billing system for Fall 2022.  EM: Determine pricing model for the integrated university (by campus and EM: 2021)  **Total Convertity of the integrated university (by campus and EM: 2021)  **Total Convertity of the integrated university (by campus and EM: 2021)  **Total Convertity of the integrated university (by campus and EM: 2021)  **Total Convertity of the integrated university (by campus and EM: 2021)  **Total Convertity of the integrated university (by campus and EM: 2021)		7/1/2022	7/1/2022																		$\Diamond$							
Align financial eligibility start dates within the integrated university 7/1/2021 9/1/2022  Convert to new billing system for Fall 2022. 1/1/2022 4/1/2022  EM: Determine pricing model for the integrated university (by campus and 1/29/2020 8/1/2021		3/1/2021	8/1/2022																									
EM: Determine pricing model for the integrated university (by campus and 11/29/2020 8/1/2021		7/1/2021	9/1/2022																									
		1/1/2022	4/1/2022																									
program) 11/25/2020 0/1/2021		11/29/2020	8/1/2021																									

## Human Resources & Labor Relations (West)

			П				T			T			1	1			1			
ID Task Name	Start	Finish	Q2 20 Apr May Jun	Q3 20 Jul Aug	6-11 0	Q4 20 ct Nov Dec	Q1 21  Jan Feb	Mar Apr	Q2 21 May Jun	Q3 2	$\rightarrow$	Q4 21		1 22 reb Mar	Q2 22 Apr May Jun	Q3 22 Jul Aug Si	Q4 22 ep Oct Nov	Dec Jan	Q1 23 Feb Mar	Q2 23
1 1. Prospect: Prospect students consider potential institutions	8/1/2021	8/1/2021	Apr May Jun	Jul Aug	Sep O	ct Nov Dec	Jan Feb	Mar Apr	May Jun	Jul Aug	g Sep	Oct Nov I	lec Jan F	eo Iviar	Apr May Jun	Jul Aug Si	ep Oct Nov	Dec Jan	reo Mar	Apr May
1. Prospect: Prospect students consider potential institutions     2. 1. Prospect: UG students inquire about admissions information for Fall																				
2022	6/1/2021	8/1/2021																		
3 1. Prospect: Grad students inquire about admissions information for Fall 2022	12/31/2020	1/31/2021																		
1. Prospect: Student-athletes inquire about athletics, admissions recruitment, and institutional scholarship information for Fall 2022	12/31/2020	8/1/2021																		
5 2. Applicant: Students begin submitting their applications on a rolling basis	8/1/2021	1/31/2022																		
6 2. Applicant: Students begin applying for scholarships	1/1/2022	3/31/2022																		
7 2. Applicant: Students begin submitting their financial aid applications	10/1/2021	5/31/2022																		
8 3. Admitted: Students receive admissions decisions for Fall 2022	8/1/2021	6/1/2022																		
9 3. Admitted: Grad student receive financial aid offer letters	4/1/2022	4/30/2022																		
10 3. Admitted: UG student receive financial aid offer letters	12/1/2021	1/31/2022																		
11 4. Enrolled: Student participate in orientation	6/1/2022	7/31/2022																		
4. Enrolled: UG student deadline to submit housing deposits	4/1/2022	7/15/2022												I						
13 4. Enrolled: New students register for Fall 2022 courses	4/1/2022	7/10/2022																		
14 5. Academics: Returning students register for Fall 2022 courses	4/15/2022	8/1/2022																		
15 5. Academics: Students arrive on campus	8/10/2022	8/20/2022																		
16 5. Academics: Student deadline to withdrawal without penalty	10/1/2022	10/1/2022															<b>•</b>			
17 6. Graduation	5/2/2023	5/2/2023																		•
18 7. Alumni Engagement	5/2/2023	5/26/2023																		
19 Work with System Labor Relations (LR) and the Academic WG with collective bargaining unit items and support LR and negotiation teams	12/14/2020	1/1/2022																		
Create integrated HR structure consisting of a campus-based staff reporting to single leadership position	11/1/2020	4/1/2022																		
21 Determine recommended organizational structure	12/1/2020	4/1/2022																		

#### Technology (West)

													_		1						1				
ID Task Name	Start	Finish	Q2 20	un Jul	Q3 20	en Oct	Q4 20 Nov Dec	Q1 21  Jan Feb		Q2 21	n Jul	Q3 21	+	Q4 21	+	Q1 22 Feb Mai	+	12 22 May lun	<del>                                     </del>	Q3 22 Aua Sep	+ -	Q4 22 Nov Dec	Q1 Jan Fe		Q2 23
	8/1/2021	8/1/2021	Apr May	un Jui	Aug Se	ер Ост	Nov Dec	Jan Feb	Mar Ap	r May Jui	n Jui	Aug Se	o oa	Nov Dec	Jan	reb Mai	Apr	May Jun	Jui	Aug Sep	σα	Nov Dec	Jan Fe	b Mar	Apr May
1. Prospect: Prospect students consider potential institutions     2. 1. Prospect: UG students inquire about admissions information for Fall																									
2 2022	6/1/2021	8/1/2021																							
1. Prospect: Grad students inquire about admissions information for Fall 2022	12/31/2020	1/31/2021																							
1. Prospect: Student-athletes inquire about athletics, admissions recruitment, and institutional scholarship information for Fall 2022	12/31/2020	8/1/2021																							
5 2. Applicant: Students begin submitting their applications on a rolling basis	8/1/2021	1/31/2022																							
6 2. Applicant: Students begin applying for scholarships	1/1/2022	3/31/2022																							
7 2. Applicant: Students begin submitting their financial aid applications	10/1/2021	5/31/2022																							
8 3. Admitted: Students receive admissions decisions for Fall 2022	8/1/2021	6/1/2022																							ļ
9 3. Admitted: Grad student receive financial aid offer letters	4/1/2022	4/30/2022																							
10 3. Admitted: UG student receive financial aid offer letters	12/1/2021	1/31/2022																							
11 4. Enrolled: Student participate in orientation	6/1/2022	7/31/2022																							
12 4. Enrolled: UG student deadline to submit housing deposits	4/1/2022	7/15/2022																							
13 4. Enrolled: New students register for Fall 2022 courses	4/1/2022	7/10/2022																							
14 5. Academics: Returning students register for Fall 2022 courses	4/15/2022	8/1/2022																							
15 5. Academics: Students arrive on campus	8/10/2022	8/20/2022																							
16 5. Academics: Student deadline to withdrawal without penalty	10/1/2022	10/1/2022																		•	<b>*</b>				
17 6. Graduation	5/2/2023	5/2/2023																							•
18 7. Alumni Engagement	5/2/2023	5/26/2023																							
19 Implement technology for FASFA	4/1/2021	10/31/2021																							
20 Revised/convert SLATE for Integrated University	4/1/2021	9/1/2021																							
21 Application launch for new admissions at Integrated University	4/1/2021	9/1/2021																							
22 Integrated university Slate used for Application, Admissions communications and all other pre-enrollment items through 12/21.	4/1/2021	12/31/2021																							
23 Conversion/integration to Common SIS	4/1/2021	12/1/2022																							
24 Prepare financial aid verification process for new students	1/1/2022	8/1/2022																							
25 Course schedule development for Fall 2022	12/1/2021	3/1/2022																							
26 Packaging & Aid processing - Returning students	4/1/2021	9/1/2022																							
27 Students start scheduling classes for Summer and Fall 2022	3/1/2022	9/1/2022																							
28 Bill and payment	1/1/2022	5/1/2022																							
IT Governance - IT Policy Alignment (data retention, email retention, equipment replacement plan, cloud service policy, Security -information security policy, AU policy)	12/1/2021	2/1/2022																							
30 Transcript development	6/1/2021	3/1/2022																							
31 Student and course data conversions	6/1/2021	3/1/2022																							
32 Degree Audit	6/1/2021	3/1/2022																							
33 Academics: Develop common academic calendar for AY 21-22	12/7/2020	3/5/2021																							

#### Communications & Marketing (West)

			Q2 20		Q3 20	T	Q4 20		Q1 21		Q2 21		Q3 21		Q4 21		Q1 22	T	Q2 2.	2	Q3 2	2	Q4	22	Q1	23	Q2 23
ID Task Name	Start	Finish	Apr May	Jun Ju	ul Aug	Sep (	Oct Nov	Dec		Mar Ap		lun .		Sep C	Oct Nov	Dec Jo	an Feb	Mar	Apr May	y Jun	Jul Aug	g Sep	Oct No		<del>                                     </del>	eb Mar	Apr May
1 1. Prospect: Prospect students consider potential institutions	8/1/2021	8/1/2021											•				<u> </u>										
2 1. Prospect: UG students inquire about admissions information for Fall 2022	6/1/2021	8/1/2021																									
3 1. Prospect: Grad students inquire about admissions information for Fall 2022	12/31/2020	1/31/2021																									
1. Prospect: Student-athletes inquire about athletics, admissions recruitment, and institutional scholarship information for Fall 2022	12/31/2020	8/1/2021																									
5 2. Applicant: Students begin submitting their applications on a rolling basis	8/1/2021	1/31/2022																									
6 2. Applicant: Students begin applying for scholarships	1/1/2022	3/31/2022																									
7 2. Applicant: Students begin submitting their financial aid applications	10/1/2021	5/31/2022																									*
8 3. Admitted: Students receive admissions decisions for Fall 2022	8/1/2021	6/1/2022																									
9 3. Admitted: Grad student receive financial aid offer letters	4/1/2022	4/30/2022																									
10 3. Admitted: UG student receive financial aid offer letters	12/1/2021	1/31/2022																									
11 4. Enrolled: Student participate in orientation	6/1/2022	7/31/2022																									
12 4. Enrolled: UG student deadline to submit housing deposits	4/1/2022	7/15/2022																									
13 4. Enrolled: New students register for Fall 2022 courses	4/1/2022	7/10/2022																									
14 5. Academics: Returning students register for Fall 2022 courses	4/15/2022	8/1/2022																									-
15 5. Academics: Students arrive on campus	8/10/2022	8/20/2022																									
16 5. Academics: Student deadline to withdrawal without penalty	10/1/2022	10/1/2022																				•	<b>&gt;</b>				
17 6. Graduation	5/2/2023	5/2/2023																									•
18 7. Alumni Engagement	5/2/2023	5/26/2023																									
19 Inventory and consolidate vendor contracts	11/30/2020	9/30/2021																									
20 Develop brand identity for integrated universities	1/1/2021	7/1/2021																									
21 Integrated marketing & communications strategy for the integrated university / integrated university online	3/1/2021	8/1/2021																									
22 Introduce future students to integrated university plans	1/1/2021	2/28/2021																									
23 Develop a common timeline and editorial calendar	12/1/2020	4/1/2021																									
24 Determine communication functions and needs	5/1/2021	7/31/2021																									
25 Publish course schedule / academic catalog for Fall 2022	2/1/2022	4/1/2022																									
26 Intermediate Website – Design and Development	6/1/2021	9/1/2021																									
27 Develop internal brand awareness campaign	1/8/2021	2/1/2022																									
28 Create social media plan/calendar to ensure that key messages are shared/reinforced across channels at all three universities	1/8/2021	7/3/2021																									
29 Coordinate proactive media relations efforts (ongoing)	1/8/2021	5/31/2023																									
30 Create publications strategy to prioritize publications that assist with student recruitment for Fall 2022	1/8/2021	7/30/2021																									
31 Establish a strategic marketing plan based on initial brand/identity/market research	1/8/2021	8/1/2021																									
32 Develop retention marketing campaign for current students	1/8/2021	5/1/2021																									
33 Create internal marketing campaign for campus communities	1/8/2021	8/1/2022																									
Integrated Website for the integrated university - design and development	1/8/2021	5/1/2022																									
35 Identify impacts of SIS changes and incorporate into the website	1/8/2021	8/1/2022																									
36 Review admissions/enrollment communications & collateral	1/8/2021	8/1/2021																									
37 Communicate unified academic array	1/8/2021	2/1/2022																									
,																	_										

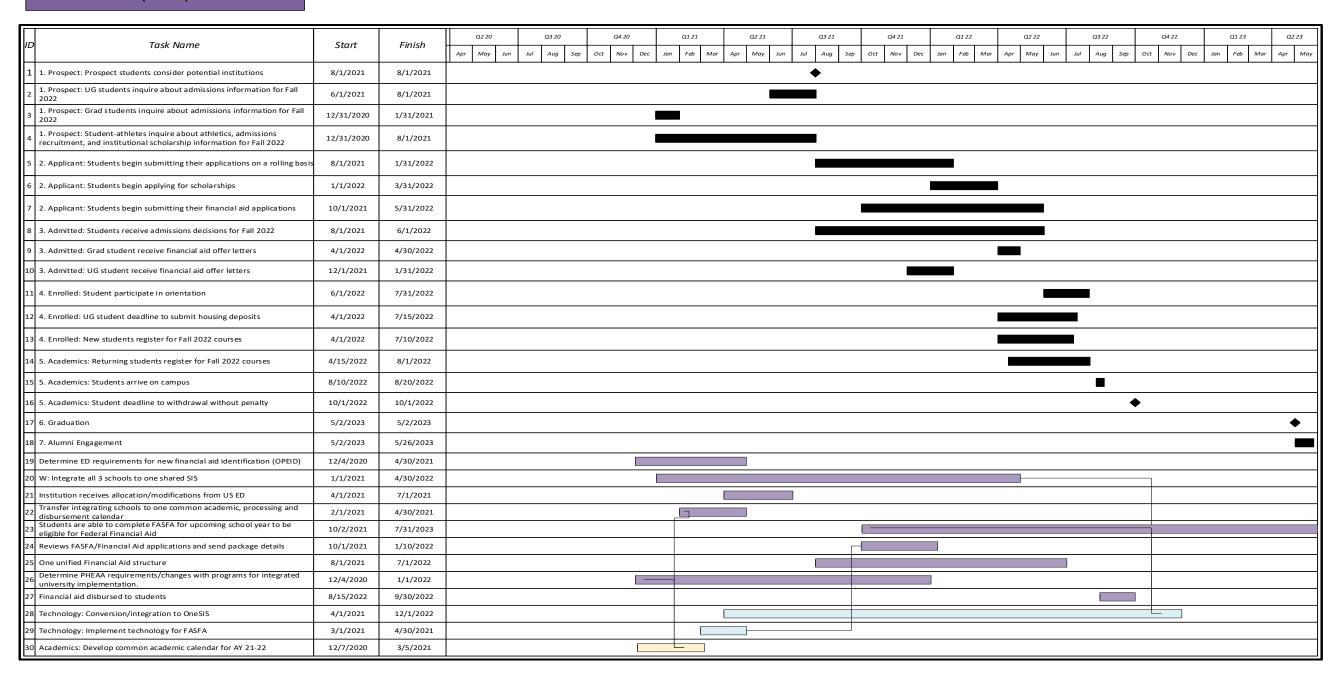
# Donors, Alumni Relations, and Foundations (West)

															_		_									-		-	
ID Task Name	Start	Finish	Q2 20		Q3.		Q4 20		Q1 21		Q2 21	-+		Q3 21		Q4 21		Q1 22			2 22		Q3 22		Q4 22	. +	Q1 23	-	Q2 23
			Apr May	Jun	Jul Au	ıg Sep	Oct Nov	Dec	Jan Feb	Mar	Apr May	Jun	Jul	Aug Sep	Oct	Nov L	Dec J	an Feb	Mar	Apr	May Ju	n Jul	Aug S	ер С	Oct Nov	Dec	Jan Feb	Mar	Apr May
1 1. Prospect: Prospect students consider potential institutions	8/1/2021	8/1/2021											<b>♦</b>																
2 1. Prospect: UG students inquire about admissions information for Fall 2022	6/1/2021	8/1/2021																											
3 1. Prospect: Grad students inquire about admissions information for Fall 2022	12/31/2020	1/31/2021																											
1. Prospect: Student-athletes inquire about athletics, admissions recruitment, and institutional scholarship information for Fall 2022	12/31/2020	8/1/2021						I																					
5 2. Applicant: Students begin submitting their applications on a rolling basis	8/1/2021	1/31/2022																											
6 2. Applicant: Students begin applying for scholarships	1/1/2022	3/31/2022																											
7 2. Applicant: Students begin submitting their financial aid applications	10/1/2021	5/31/2022																											
8 3. Admitted: Students receive admissions decisions for Fall 2022	8/1/2021	6/1/2022																											
9 3. Admitted: Grad student receive financial aid offer letters	4/1/2022	4/30/2022																											
10 3. Admitted: UG student receive financial aid offer letters	12/1/2021	1/31/2022																											
11 4. Enrolled: Student participate in orientation	6/1/2022	7/31/2022																											
12 4. Enrolled: UG student deadline to submit housing deposits	4/1/2022	7/15/2022																	j										
13 4. Enrolled: New students register for Fall 2022 courses	4/1/2022	7/10/2022																											
14 5. Academics: Returning students register for Fall 2022 courses	4/15/2022	8/1/2022																											
15 5. Academics: Students arrive on campus	8/10/2022	8/20/2022					·																						·
16 5. Academics: Student deadline to withdrawal without penalty	10/1/2022	10/1/2022																						<b>♦</b>					
17 6. Graduation	5/2/2023	5/2/2023																											•
18 7. Alumni Engagement	5/2/2023	5/26/2023																											
19 Retain separate Foundations and Alumni Associations while identifying collaborations and shared services opportunities.	7/1/2021	6/30/2022										[																	
20 Establish a content strategy	1/1/2021	9/1/2022						[																					


#### Student Affairs & Supports (includes Student Success & Retention) (West)



## Financial Aid (West)



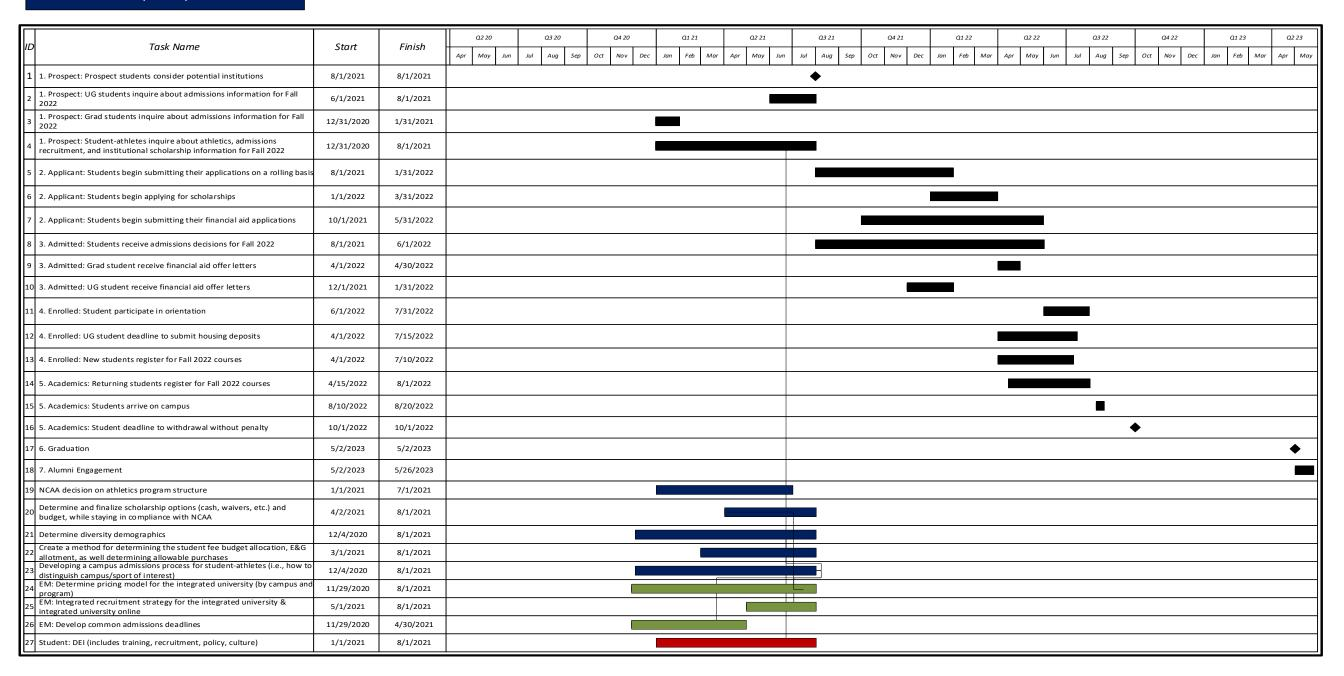
## Enrollment Management (Western)



## Facilities & Infrastructure (West)

				Т																	1					
ID Task Name	Start	Finish	Q2 2	0	Q3 2	20	Q4 20		Q1 21		Q2 21	, a	Q3 21	Q4	21	Q1 22		Q2 22		Q3 22		Q4	22	Q1 23	$\perp$	Q2 23
			Apr May	/ Jun	Jul Au	g Sep	Oct Nov	Dec Jan	Feb Ma	ar Apr	May Jun	Jul .	Aug Sep	Oct No	ov Dec	Jan Feb	Mar Ap	r May	Jun .	Jul Aug	Sep	Oct No	v Dec	Jan Feb	Mar A	Apr May
1 1. Prospect: Prospect students consider potential institutions	8/1/2021	8/1/2021										<b>♦</b>														
2 1. Prospect: UG students inquire about admissions information for Fall 2022	6/1/2021	8/1/2021																								
3 1. Prospect: Grad students inquire about admissions information for Fall 2022	12/31/2020	1/31/2021																								
4 1. Prospect: Student-athletes inquire about athletics, admissions recruitment, and institutional scholarship information for Fall 2022	12/31/2020	8/1/2021																								
5 2. Applicant: Students begin submitting their applications on a rolling basis	8/1/2021	1/31/2022																								
6 2. Applicant: Students begin applying for scholarships	1/1/2022	3/31/2022																								
7 2. Applicant: Students begin submitting their financial aid applications	10/1/2021	5/31/2022																								
8 3. Admitted: Students receive admissions decisions for Fall 2022	8/1/2021	6/1/2022																								
9 3. Admitted: Grad student receive financial aid offer letters	4/1/2022	4/30/2022																								
10 3. Admitted: UG student receive financial aid offer letters	12/1/2021	1/31/2022																								
11 4. Enrolled: Student participate in orientation	6/1/2022	7/31/2022																ĺ								
12 4. Enrolled: UG student deadline to submit housing deposits	4/1/2022	7/15/2022																								
13 4. Enrolled: New students register for Fall 2022 courses	4/1/2022	7/10/2022																								
14 5. Academics: Returning students register for Fall 2022 courses	4/15/2022	8/1/2022															I									
15 5. Academics: Students arrive on campus	8/10/2022	8/20/2022																								
16 5. Academics: Student deadline to withdrawal without penalty	10/1/2022	10/1/2022																			•	•				
17 6. Graduation	5/2/2023	5/2/2023																								•
18 7. Alumni Engagement	5/2/2023	5/26/2023																								
19 Develop integrated facilities staffing management plan	12/1/2020	4/1/2021																								
20 Review and recommend shared services models where possible	1/1/2021	4/1/2021																								

## Athletics (West)



#### Online

			Q2 20	Q3 20	Q4 20	Q1 2		D2 21	Q3 21	Q4 21	.	Q1 22	Q2		Q3 22		Q4 22	Q1 23	Q2 23
ID Task Name	Start	Finish	Apr May Jun			Dec Jan Feb		May Jun	Jul Aug S							Sep Oct	Nov Dec	Jan Feb	Mar Apr N
1 1. Prospect: Prospect students consider potential institutions	8/1/2021	8/1/2021							•								•		, ,
2 1. Prospect: UG students inquire about admissions information for Fall 2022	6/1/2021	8/1/2021																	
3 1. Prospect: Grad students inquire about admissions information for Fall 2022	12/31/2020	1/31/2021																	
1. Prospect: Student-athletes inquire about athletics, admissions recruitment, and institutional scholarship information for Fall 2022	12/31/2020	8/1/2021																	
5 2. Applicant: Students begin submitting their applications on a rolling basis	8/1/2021	1/31/2022																	
6 2. Applicant: Students begin applying for scholarships	1/1/2022	3/31/2022																	
7 2. Applicant: Students begin submitting their financial aid applications	10/1/2021	5/31/2022																	
8 3. Admitted: Students receive admissions decisions for Fall 2022	8/1/2021	6/1/2022																	
9 3. Admitted: Grad student receive financial aid offer letters	4/1/2022	4/30/2022																	
10 3. Admitted: UG student receive financial aid offer letters	12/1/2021	1/31/2022																	
11 4. Enrolled: Student participate in orientation	6/1/2022	7/31/2022																	
12 4. Enrolled: UG student deadline to submit housing deposits	4/1/2022	7/15/2022																	
13 4. Enrolled: New students register for Fall 2022 courses	4/1/2022	7/10/2022													ı				
14 5. Academics: Returning students register for Fall 2022 courses	4/15/2022	8/1/2022																	
15 5. Academics: Students arrive on campus	8/10/2022	8/20/2022																	
16 5. Academics: Student deadline to withdrawal without penalty	10/1/2022	10/1/2022														•			
17 6. Graduation	5/2/2023	5/2/2023																	•
18 7. Alumni Engagement	5/2/2023	5/26/2023																	
19 Inventory existing recognitions and rankings	12/1/2020	8/1/2021																	
20 Create organizational structure for personnel support	1/1/2021	4/1/2021																	
Develop plans to satisfy technology and related support service needs for existing and planned programs	12/3/2020	8/1/2021																	
22 Develop job descriptions and hiring process for academic success coaches	10/1/2021	1/1/2022																	
23 Determine marketing and communications plan	4/1/2021	11/1/2021																	
24 SARA Authorization	7/1/2021	7/1/2022						[	7										
25 Fully functional Centers for Teaching & Learning	8/2/2021	7/2/2022																	
26 Business model for partner relationships	4/1/2021	9/1/2021																	
27 Execute RFPs	2/26/2021	8/1/2024																	
28 Ensure administrative team is in place	11/1/2021	7/1/2022																	
29 W Academics: Establish Integrated academic program array	12/1/2020	2/19/2021					]												
W Enrollment Management: Integrated recruitment strategy for the integrated university & integrated university online	5/1/2021	8/1/2021						L	-										
31 Technology: Student and course data conversions	6/1/2021	3/1/2022																	
32 Technology: Conversion/integration to OneSIS	3/1/2021	12/1/2022																	
33 Accreditation: Complex Substantive Change (CSC) Preliminary Review	10/19/2020	7/1/2021																	

## **Appendix X: Implementation Costs**

The following tables estimate the implementation start-up budgets required for the West integration and summarize the implementation costs for both integrations, over a five-year period, if approved by the Board.

#### West Integration – Budget Summary Fiscal Year

			1 10001 10	ч.			
	20/21	21/22	22/23	23/24	24/25	25/26	Total
Consulting/ Personnel	\$202,000	\$732,600	\$87,500	\$87,500	\$0	\$0	\$1,109,600
IT – SIS	1,066,545	2,273,628	174,375	0	0	0	3,514,548
IT – Software	527,000	420,000	0	0	0	0	947,000
IT – Technology Upgrades	0	75,000	0	0	0	0	75,000
Middle States	120,000	0	0	0	0	0	120,000
Academic	0	2,000,000	2,000,000	2,000,000	0	0	6,000,000
Faculty	0	2,309,844	0	0	0	0	2,309,844
Total	\$1,915,545	\$7,811,072	\$2,261,875	\$2,087,500	\$0	\$0	\$14,075,992

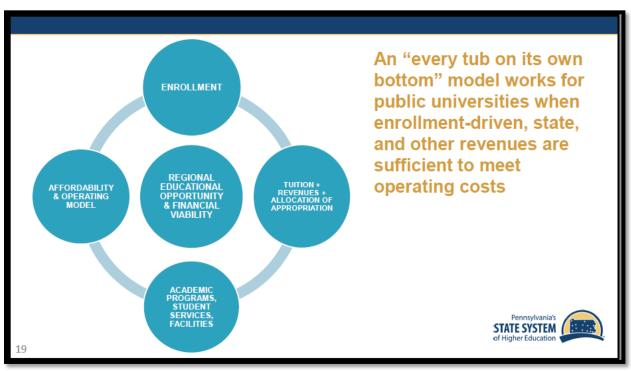
#### Whole Integration – Budget Summary

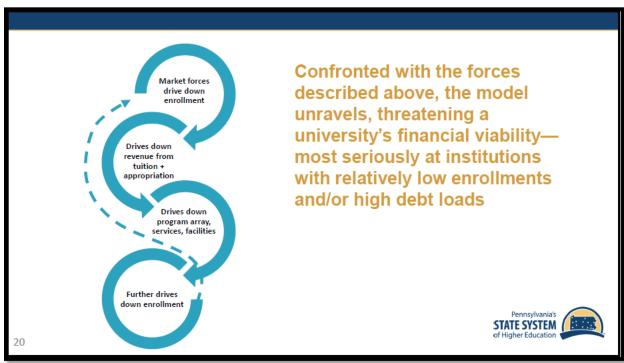
#### Fiscal Year

	20/21	21/22	22/23	23/24	24/25	25/26	Total
Northeast Integration	\$1,072,117	\$4,908,900	\$733,140	\$731,140	\$603,640	\$603,640	\$8,652,577
West Integration	1,915,545	7,811,072	2,261,875	2,087,500	0	0	14,075,992
Both Integrations	1,261,000	5,600,000	0	0	0	0	6,861,000
Total	\$4,248,662	\$18,319,971	\$2,995,015	\$2,818,640	\$603,640	\$603,640	\$29,589,568

#### **Appendix Y.1: Diligence on Possible System Trajectories**

Excerpt from presentation to the Board of Governors, July 2020, outlining possible System responses to the System's financial challenges.

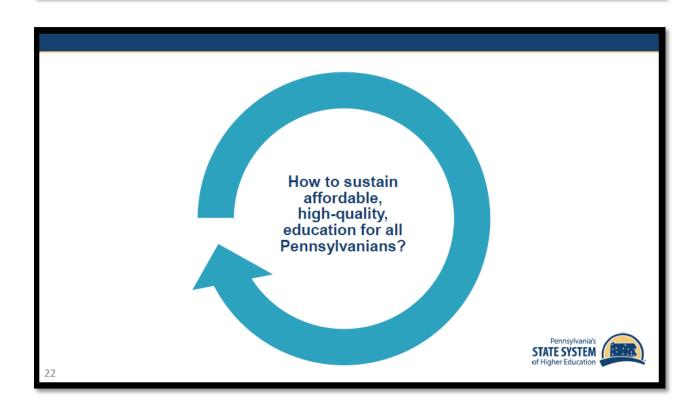


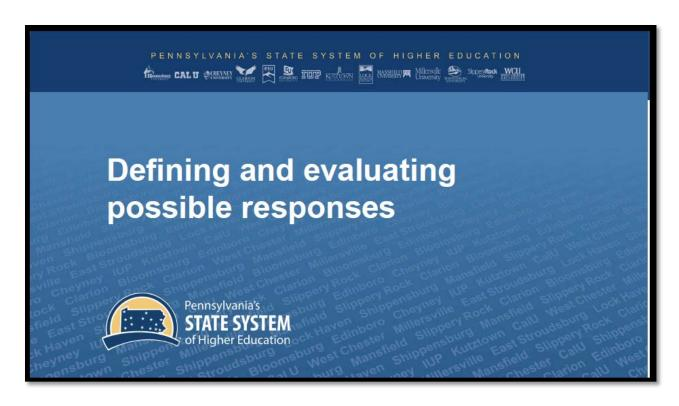


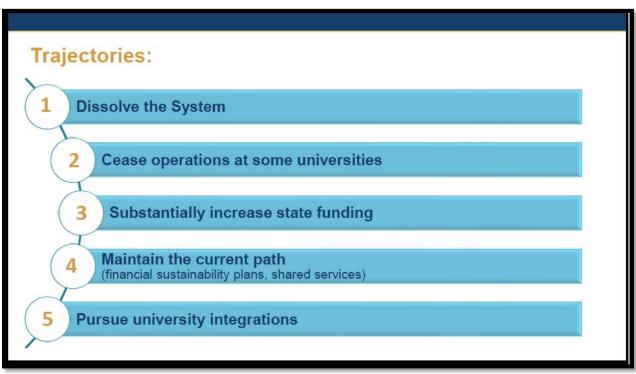
### **Resulting Assumptions to Guide Planning and Decision Making**

- Not enough enrollments to support 14 comprehensive universities operating as stand-alone entities in a shrinking market for traditional, residential, baccalaureate education where we are losing our affordability advantage
- Current operating model is unsustainable—employee headcount not aligned with enrollments; too many redundant, sub-optimized, and/or competing academic programs; housing debt challenges some universities with declining enrollment
- Limited agility with respect of new educational opportunities
- · Financially weaker institutions put financial pressure on others at a time they can least afford it
- Aggressive advocacy for state support is critical, but so is pragmatism about the level of support needed to sustain current operating model and restore affordability advantage
- · Challenges were urgent before pandemic; even more so now
- · We have an obligation to find a way to fulfill our historic mission (high-quality and affordable education)

21







## **#1. Dissolve the System:**

#### Dissolution is either...

- De jure requiring act(s) of legislation or
- · De facto results over time from un-arrested financial decline

#### And it...

- Ends universities' financial interdependence, but creates uncertainty about where responsibility lies for universities' unmet financial obligations
- · Likely puts upward pressure on net average price
- · Creates greater uncertainty for financially challenged universities
- · Potentially addresses oversaturation of higher education market



25

### #2. Cease Operations at Some Universities

- Requires serial exercise of Board Authority as specified in the Financial Sustainability Policy; actual closures require act(s) of legislation
- · Creates "education deserts" in Western Pennsylvania
- · Creates even greater financial burden for remaining universities (and/or the State)

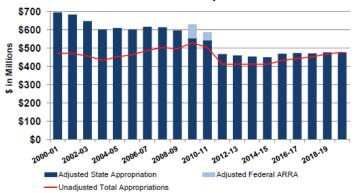


26

### **#3. Substantially Increase State Funding**

Requires a sustained funding commitment from the General Assembly, including through periods of statewide fiscal constraint

Current state funding is down \$220 million (32%) from 2000-01 inflation-adjusted dollars



\*Inflation adjustment based on CPI-U through 2018-19, and 2019-20 inflation of 2.0% per Congressional Budget Office projection.

#### Public Higher Education Appropriations per FTE Student 2018-19

State System: \$5,208 National average: \$8,196 Top-funded (WY): \$18,960

57% increase required to reach the national average (additional \$269 million recurring)

264% increase required to reach the top (additional \$1.2 billion recurring)

### **#4. Maintain the Current Path (1 of 3)**

Sustainability plans submitted June 2020 (v2) by **nine universities** show five universities with balanced budgets by FY 2021-22, and:

(1) Net assets of the nine reduced by \$90 million over 3 years

Version 2 Plans	FY2019-20	FY 2020-21	FY 2021-22	Cumulative Total
TOTAL	(\$38,731,707)	(\$58,163,016)	\$6,714,743	(\$90,179,980)

(2) One university with a \$23 million cash gap (before System loans)

Version 2 Plans	FY2019-20	FY 2020-21	FY 2021-22	Cumulative Total
TOTAL	(\$4,000,000)	(\$11,857,299)	(\$7,587,505)	(\$23,444,804)

Systemwide (all 14 universities), net assets reduced by \$263 million\*

Version 2 Plans	FY2019-20	FY 2020-21	FY 2021-22	Cumulative Total
TOTAL	(\$67,714,409)	(\$144,636,609)	(\$50,835,864)	(\$263,186,883)

\*Net assets are projected to be used to balance the E&G and Auxiliary budgets, as well as fund capital projects.

Page 236 of 269

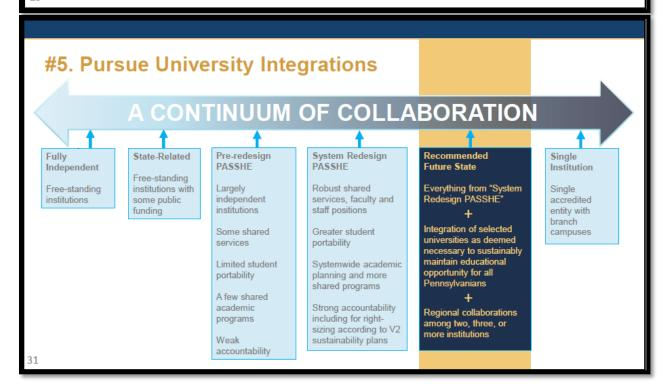
### #4. Maintain the Current Path (2 of 3)

Universities relying on aligning faculty and staff complement to overall lower enrollment levels

	FY 2018-19	FY 2019-20	FY 2020-21	FY 2021-22	3-year % Change
Annualized FTE Enrollment <sup>1</sup>	90,629.61	88,338.77	85,816.29	86,397.27	-4.7%
Annualized FTE Faculty <sup>2</sup>	5,068.38	5,023.79	4,733.11	4,363.47	-13.9%
Annualized FTE Nonfaculty <sup>2</sup>	5,999.44	5,935.96	5,766.21	5,559.91	-7.3%
Annual Use of Net Assets		(\$67,714,409)	(\$144,636,609)	(\$50,835,864)	
Student/Faculty Ratio <sup>3</sup>	16.7	16.4	16.9	18.4	
Student/Faculty Ratio Target <sup>3</sup>				19.4	

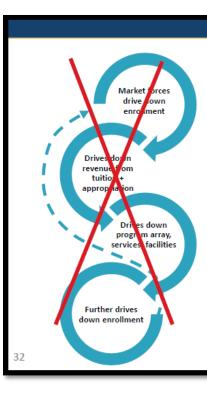
<sup>&</sup>lt;sup>1</sup> Includes clock hour students for Indiana University of Pennsylvania

29



<sup>&</sup>lt;sup>2</sup> Unrestricted, includes E&G and Auxiliary

<sup>&</sup>lt;sup>3</sup> Based on fall FTE faculty and fall FTE student enrollment, as reported in sustainability plans v2.



### **Goals of University Integrations**

- Maintain or expand high-quality educational opportunities for students across PA
- Honor and engage local identity and key stakeholders (COTs, alumni, affiliates, donors, etc.)
- Meet regional economic and workforce needs
- · Position institutions for growth including in new markets
- Realize cost-savings
- · Leverage talented faculty and staff



#### **Appendix Y.2: System Cross-Subsidies and Their Impacts**

Cross-subsidies are achieved by the System in two ways: through the use of "System loans" and through differential allocation of state appropriate dollars.

**System loans** are loans made by all universities collectively to those universities that are unable for whatever reason to meet their operating costs. Since 2013, \$58M of system loans have been issued to Cheyney and Mansfield universities (the \$45M in loans made to Cheyney are being repaid through allocation of DGS capital dollars as a one-time, three-year investment made by Governor Wolf).

Loans on this scale are not practically repayable by the university that receives them, since they require universities that are operating in the most challenged circumstances to generate the additional revenues necessary to pay them off.

**Differential allocation of state-appropriated dollars** entails the Board's allocation of state-appropriated dollars using a formula that gives some universities more money per enrolled student FTE than others. Our current formula contains a fixed-cost component and a portion associated with student enrollment levels.

Cross-subsidies achieved in this way are shown in Table 1 below, where we see the variance from average per student FTE allocation for the year 2019/20 as well as the ten-year cumulative variance for the period 2010/11 to 2019/20. (It is important to note that Indiana University of Pennsylvania (IUP) is funded at a higher rate per student than other universities, reflecting the fact that it is the System's research university and that graduate academic research is more costly. Accordingly, IUP cannot be considered as a school that is subsidized by others.)

	Fall Student/F	aculty Ratio	2019 % of	Variance from A	verage Allocation
			sections with		Cumulative since
University	Fall 2010	Fall 2019	< 21	2019/2020*	2010/2011 <sup>a,b</sup>
West Chester	17.8	18.0	35%	(\$28,161,797)	(\$140,694,443)
Slippery Rock	20.7	18.7	35%	(\$8,445,166)	(\$28,879,216)
Bloomsburg	19.8	17.9	40%	(\$5,028,634)	(\$45,869,322)
Millersville	20.4	17.3	43%	(\$1,971,303)	\$8,855,884
East Stroudsburg	18.9	19.0	53%	(\$1,748,315)	(\$29,888,751)
Kutztown	20.4	16.7	47%	(\$1,371,543)	(\$8,091,766)
California	25.4	17.1	45%	\$981,856	(\$9,681,551)
Shippensburg	19.0	15.0	53%	\$1,887,385	\$16,118,159
Indiana	19.2	14.8	52%	\$4,166,138	(\$25,985,315)
Edinboro	18.1	13.2	59%	\$5,125,844	\$15,268,046
Clarion	18.9	14.5	58%	\$5,209,068	\$29,841,860
Lock Haven	19.2	13.9	63%	\$9,517,852	\$41,055,043
Mansfield	16.2	13.0	60%	\$9,586,326	\$79,768,693
Cheyney	15.4	13.2	65%	\$10,252,289	\$98,184,947

<sup>&</sup>lt;sup>a</sup> Allocation normalized to current formula base fixed component

The table also shows how subsidized universities are able to offer more programs than their enrollments support, resulting in lower student-faculty ratios and smaller class sizes.

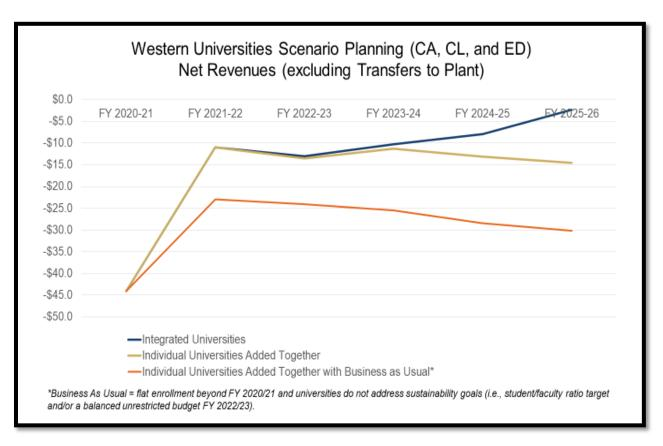
While subsidies make good sense from a policy perspective, they are not possible when subsidizing institutions are themselves experiencing significant financial pressures. They are also inequitable to faculty (whose workload at subsidizing universities is significantly higher than that of faculty at subsidized universities) and ultimately to students who pay the opportunity costs entailed in their universities' foregoing significant state funding.

<sup>&</sup>lt;sup>b</sup> In 2019 dollars

**Financial Sustainability Impacts** are shown in <u>Appendix C</u> using data that are published annually in the System's Appropriations book and Accountability Report (<u>Appendix B</u>). There we see steep year-on-year declines in key indicators of the System's financial health, including:

- Annual operating margin (In 2019/20, 11 universities were below the 2% recommended industrystandard compared to five in 2015/16)
- Primary reserve ratios (In 2019/20, nine universities were below the 40% recommended industry standard, compared to five in 2015/16)
- Minimum reserves days cash on hand (In 2019/20, 10 universities have lower reserves than in 2015/16, seven are below the 180-day recommended industry standard, and three have less than 90 days)

## Appendix Y.3: Integration Compared with Other Trajectories' Financial Projections



#### **Key Assumptions**

Integrated Universities	1% annual increase in enrollment
	1% annual increase in tuition/fees/aid
	1% annual increase in appropriations
	2% annual increase in pay
	3% annual increase in benefits
	Savings from strategic sourcing
	Integrated personnel efficiencies
	Online offerings (West only)
Individual Universities	Flat enrollment beyond 2022-2023
Added Together	1% annual increase in tuition/fees/aid
	1% annual increase in appropriations
	2% annual increase in pay
	3% annual increase in benefits
	Savings from strategic sourcing
Individual Universities	Same as Individual Universities, except:
Added Together with	<ul> <li>Flat enrollment beyond 2020-2021</li> </ul>
Business as Usual	<ul> <li>No efficiencies to address sustainability (e.g., student/faculty ratio</li> </ul>
	or balanced unrestricted budget)

#### Appendix Z: June 30, 2021 BOG Presentation

The June 30, 2021 BOG Presentation includes activities that occurred since May 2021 related to the integration, public comment updates, plan updates, and additional information about the integration. Refer to

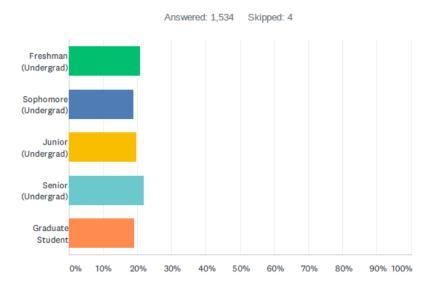
https://www.passhe.edu/SystemRedesign/Documents/June%2030%202021%20BOG%20Workshop%20(slides).pdf

## Appendix A.A: Western Integration – Student Affairs Working Group Student Survey

Note: Updated surveys will be available and provided on 7/9/2021.

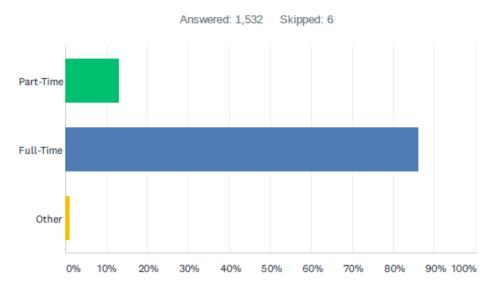
Western Integration - Student Affairs Working Group Student Survey

#### Q1 Your current classroom level is:



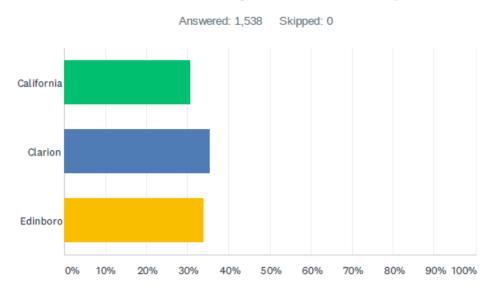
ANSWER CHOICES	RESPONSES	
Freshman (Undergrad)	20.73%	318
Sophomore (Undergrad)	18.90%	290
Junior (Undergrad)	19.69%	302
Senior (Undergrad)	21.71%	333
Graduate Student	18.97%	291
TOTAL	1	,534

## Q2 Your status as a student is:



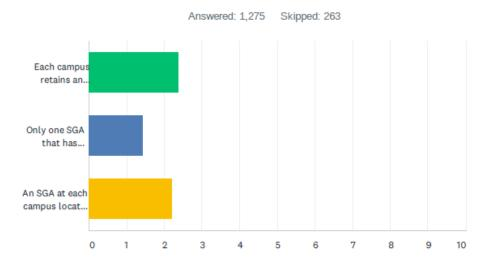
ANSWER CHOICES	RESPONSES	
Part-Time	12.99%	199
Full-Time	85.97%	1,317
Other	1.04%	16
TOTAL		1,532

## Q3 Please choose your current campus:



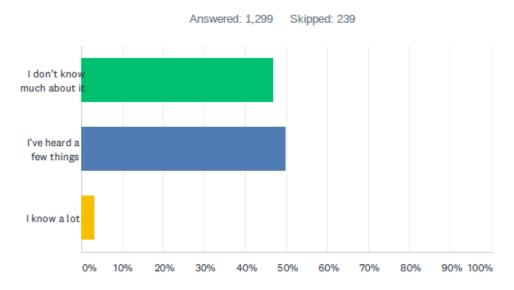
ANSWER CHOICES	RESPONSES
California	30.75% 473
Clarion	35.31% 543
Edinboro	33.94% 522
TOTAL	1,538

## Q7 Which Student Government Association (SGA) structure would you prefer? Please rank in order of preference:



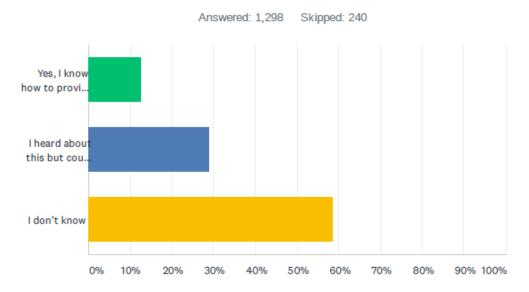
	1	2	3	TOTAL	SCORE
Each campus retains an independent SGA structure	53.65% 676	31.11% 392	15.24% 192	1,260	2.38
Only one SGA that has representatives from all three campuses	10.06% 126	22.43% 281	67.52% 846	1,253	1.43
An SGA at each campus location with an overarching student cabinet established from officers of each campus as part of the New University (a combination of a and b)	36.70% 465	45.70% 579	17.60% 223	1,267	2.19

## Q8 How familiar are you with the Western integration?



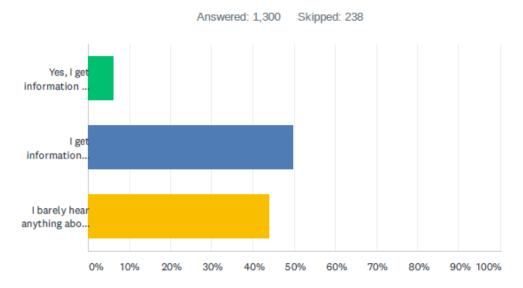
ANSWER CHOICES	RESPONSES	
I don't know much about it	46.88%	609
I've heard a few things	49.88%	648
I know a lot	3.23%	42
TOTAL	1,	,299

## Q9 Are you aware of how to provide input regarding integration?



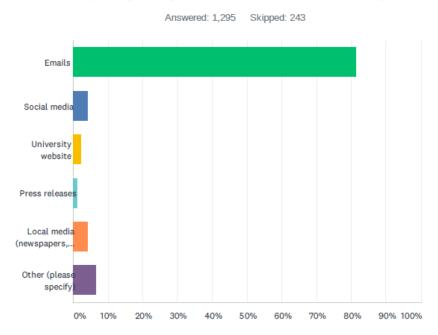
ANSWER CHOICES	RESPONSES	
Yes, I know how to provide my thoughts	12.63%	164
I heard about this but could use a reminder	28.81%	374
I don't know	58.55%	760
TOTAL		1,298

### Q10 Is there enough communication on the integration?



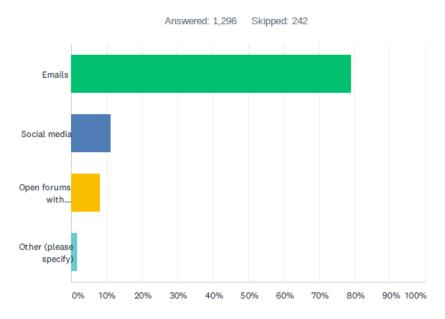
ANSWER CHOICES	RESPONSES	
Yes, I get information all the time	6.15%	80
I get information sometimes	49.85%	648
I barely hear anything about it	44.00%	572
TOTAL	1,3	300

#### Q11 How are you getting information about the integration now?



ANSWER CHOICES	RESPONSES	
Emails	81.47%	1,055
Social media	4.17%	54
University website	2.32%	30
Press releases	1.31%	17
Local media (newspapers, news)	4.17%	54
Other (please specify)	6.56%	85
TOTAL		1,295

## Q12 How would you like to receive information about the integration in the future?



ANSWER CHOICES	RESPONSES	
Emails	79.01%	1,024
Social media	11.03%	143
Open forums with integration leadership	8.18%	106
Other (please specify)	1.77%	23
TOTAL		1,296

#### **Appendix A.B: Economic Impact Study**

An Economic Impact Study was conducted and presented to the Board of Governors on June 30, 2021. This report updates the study conducted in 2015, and using an industry accepted economic impact methodology, also estimates the impact of State System Redesign and the proposed integrations on the state and regional economies. The report can be found here:

https://www.passhe.edu/SystemRedesign/Documents/PASSHE-Econ-Impact-(2021).pdf

# Appendix A.C: West Governance and Leadership Working Group Newly Integrated University COT Structure Recommendation

#### **Integrated University COT Design Options**

The following COT design options are listed in order of preference by the Governance and Leadership working group.

#### 1. Single COT (15 + 4 students) & Campus Advisory Board

- A single and expanded COT (15 Trustees + 4 student one from California, Clarion, Edinboro and the Virtual Campus)
- Local campus advisory boards (name of advisory group to be determined)

#### 2. Single COT with more members (15 + 4 students)

 A single & expanded COT (15 Trustees + 4 students – one from California, Clarion, Edinboro and the Virtual Campus)

#### 3. Single COT as currently defined (10 + 1) with Student Advisory Committee

- A single COT exercising oversight of the president (10 Trustees + 1 student)
- Student advisory for campus representation
- Aligns with the existing Act 188/50 definition of an institution's COT

#### **Appendix A.D.1: Financial Updates**

The following information reflects revised financial projections that were updated with information available subsequent to the April timeframe. Additional information associated with the projection process is provided including results of an independent third-party review and additional information regarding deferred maintenance.

#### **AD.1 Updated CPPs**

Subsequent to the April timeframe, new information was available and incorporated in the financial projections. These adjustments are described as follows:

- In April 2021, the board voted to freeze tuition for the 2021-2022 fiscal year. As such, the 1% planning assumption that was included was removed from the upcoming year, which reduced the revenues for each subsequent year as well. The impact of this adjustment was a reduction in net revenue of approximately \$2 million for each year of the plan.
- In May 2021, further guidance was issued from the Department of Education regarding the allowable uses and regulations surrounding the COVID-19 Stimulus funds received from the Coronavirus Response and Relief Supplemental Appropriations Act, 2021 (CRRSAA) and American Rescue Plan Act of 2021 (ARPA). The West was awarded approximately \$31.6 million of institutional funds in total for these two programs and the estimated distribution and recognition of these funds was determined and incorporated for both fiscal year 2021 and 2022. Further, additional expenses in connection to the response to COVID-19 continue to be identified and confirmed.
- The West evaluated the personnel efficiency savings associated with meeting their financial sustainability goals for prior to integration, as well as the timing associated with the overall administrative savings and incorporated approximately \$4 million and \$1 million of savings in the updated projections to reflect these items, respectively.
- Lastly, the Commonwealth budget enacted in June 2021 identified one-time funds that can address System Redesign and Sustainability priorities, totaling \$11 million in fiscal year 2021 and \$12.5 million in 2022.

Enrollment remains as provided in the April 2021 projections. The System is actively monitoring negative Fall enrollment trends in light of the evolving circumstances with COVID-19 for prospective students and their families across integrating and non-integrating universities. Updates to enrollment and revenue will be incorporated with the CPP submission in September 2021.

The following information reflects the updated financial position of the West integration:

# Updated Financial Projections

June 2021



#### **Approach - Financial Update - June 2021**

Per Act 50, information included in the report and recommendations from the October review of financial stability were updated for the proposed integrated universities, specifically:



Enrollment Projections



Financial Viability

Review of annualized FTE enrollment based on historical trends, demographic shifts, and institutional enrollment management initiatives were reviewed.

Enrollment was updated based on program array and student success working group recommendations as well as enrollment for the online initiative in the West.

Analysis of revenues, expenditures, and net assets to determine the integrated institutional financial viability was conducted.

The projected net financial viability varies between the regions given the variability in each university's entering position.

#### **Approach and June Update Summary**

- See Appendix V: Financial Sustainability Analysis for full description of projection approach and Act 50 requirements
- Subsequent to the April timeframe, new information was available and incorporated in the financial projections:
  - In April 2021, the board voted to freeze <u>tuition</u> for the 2021 2022 fiscal year. Accordingly, the 1% tuition planning
    assumption that was included was removed from the upcoming year and impacts to subsequent years
  - In May 2021, further guidance was issued from the Department of Education surrounding the <u>Covid Stimulus funds</u> received from CRRSAA and ARPA aid packages. Approximately \$31.6M for these two programs is incorporated for both fiscal 2021 and 2022.
  - The West evaluated the <u>personnel efficiency savings</u> associated with meeting their financial sustainability goals for
    prior to integration, as well as the timing associated with the overall administrative savings and incorporated
    approximately \$4M and \$1M of savings in the updated projections to reflect these items, respectively.
  - In June 2021, the Commonwealth budget identified <u>one-time funds</u> that can address System Redesign and Sustainability priorities, totaling \$11M in fiscal 2021 and \$12.5M in 2022.

#### **Enrollment Trends - West**

	Curre	nt Year FY	2020-21	Revi	sed FY 2021-	22									
	CA	CL	ED	CA	CL	ED			Enrollm	ent refle	ected as	of April 202	21		
Annualized FTE Enrollment							Projections								
Undergraduate (includes clock hour)	4,309.0	3,242.0	2,844.3	4,226.0	3,053.5	2,738.2	•								
Graduate	1,831.0	597.2	987.8	1,806.0	563.9	992.5	]								
Total Annualized FTE Enrollment	6,140.00	3,839.23	3,832.06	6,032.00	3,617.42	3,730.76									
Total Annualized FTE Enrollment for															
Three Universities			13,811.29			13,380.18									
	FY 2022-23														
	Projections		FY 2023-	24 Projections			FY 2024-2	25 Projections		FY 2025-26 Projections					
				Adjustments	Revised			Adjustments	Revised			Adjustments	Revised		
	Integrated		Integrated	from	Integrated	Online	Integrated	from	Integrated	Online	Integrated	from	Integrated		
	University	Offerings	University	Assumptions 3 1	University	Offerings	University	Assumptions	University	Offerings	University	Assum ptions	University		
Annualized FTE Enrollment															
Undergraduate (includes clock hour)	40.000.00	04.70	40 400 07	100.00	10.200.07	32.20	10.232.27	100.92	10.333.19	34.40	10.367.59	101.93	10,469.52		
Criscing addate (includes clock risur)	10,068.37	31.70	10,100.07	100.00	10,200.07	32.20	10,232.21	100.02	10,000.10	34.40	10,001.00	101.00	10,400.32		
Graduate	10,068.37 3,737.56			34.00	3,908.16		4,058.96	34.37	4,093.33		4,258.53		4,293.16		

#### Assumptions

- Enrollment CPP enrollment was provided by the universities through 2022-23. FY 2023-24 through FY 2025-26 projections are derived from the
  application of adjustments associated with program array and student success recommendations. Annualized FTE counts are used when calculating financial
  impact. It is a key driver for tuition and auxiliary revenue.
- Adjustment for recommendations for program array and student success (1%) and online offerings (5% undergraduate and 10% graduate ) results in an overall annual increase in enrollment of 2%.

Resulting in additional enrollment of 957 FTE from the time of initial integration

Source: PASSHE university CPP projections April 2021

#### **Key Assumptions – West (June 2021 Projections)**

	FY 2022-23	FY 2023-24	FY 2024-25	FY 2025-26
Revenues:				
♦1% enrollment growth from program array and student success initiatives* and	\$0	\$3,294,619	\$3,360,839	\$3,428,392
1% tuition and fee rate increase				
◆Net revenues for online offerings (5% increase in undergradate online enrollment	0	500,000	700,000	1,600,000
and 10% increase in graduate online enrollment)*				
♦1% increase in state appropriation	0	892,702	901,629	910,645
◆One-time funds, Redesign and Sustainability	12,500,000	0	0	0
	\$12,500,000	\$4,687,321	\$4,962,468	\$5,939,037
Expenditures:				
◆Strategic Sourcing Savings	(\$784,454)	Savin	gs Maintained An	nually
◆Executive Leadership, Mangement, Administrative Support Staffing and Faculty				
Efficiencies	(5,353,937)	(1,494,745)	(2,257,562)	(3,514,627)
◆Salary and benefit rate increases (2%/3%) (includes estimated turnover)	0	4,540,713	4,637,115	4,942,116
♦Institutional Aid for Students	0	414,781	423,118	431,623
•Adjustments to debt service payments (to match actual payments in debt schedule)	0	(872,512)	580,712	(693,847)
◆Targeted expenditures for retention, technology and support services	352,307	0	0	0
	(\$5,786,084)	\$2,588,237	\$3,383,383	\$1,165,265
Net Positive Impacts	\$18,286,084	\$2,099,084	\$1,579,085	\$4,773,772

UNRESTRICTED BUDGET (EDUCATIONAL AND GENERAL AND AUXILIARY)

Same assumptions are incorporated into the E&G fund and the Auxiliary fund, where applicable; Turnover assumed to be realized in accordance with historical patterns

Source: PASSHE university CPP projections June 2021

## Financial Results - West (June 2021 Projections)

												(\$ in Milli	ons)												
							ľ		F	Y 2022-23	Projections			ĺ	FY 2023-2	24 Projections		ľ	FY 2024-2	25 Projections		ĺ	FY 2025-2	26 Projections	
	Current	Year FY	2020.21	Rovie	ed FY 202	21.22						Adjustments	Revised			Adjustments	Revised			Adjustments	Revised	1		Adjustments	Revised
Revenues	CA	CL	ED.	CA	CL	ED	CA	CL	ED	Online Offerings	Integrated University	from Assumptions	Integrated University		Integrated University	from Assumptions	Integrated University	Online Offerings	Integrated University	from Assumptions	Integrated University		Integrated University	from Assumptions	Integrated University
Tuition	\$59.7	\$33.2	\$36.4	\$58.1	\$31.3	\$36.3	\$57.6	\$31.6	\$38.1	\$8.4	\$135.7	\$0.0	\$135.7	\$6.7	\$142.4	\$2.5	\$144.9	\$7.3	\$152.2	\$2.6	\$154.8	\$8.8	\$163.6	\$2.6	\$166.3
Fees	14.2	\$11.7	\$9.7	\$15.3	\$12.5	\$9.8	\$14.4	\$12.6	\$10.3	\$0.0	\$37.4	\$0.0	\$37.4	\$0.0	\$37.4	\$0.8	\$38.1	\$0.0	\$38.1	\$0.8	\$38.9	\$0.0	\$38.9	\$0.8	\$39.7
State Appropriation	34.2	\$26.5	\$28.6	\$34.2	\$26.5	\$28.6	\$34.2	\$26.5	\$28.6	\$0.0	\$89.3	\$0.0	\$89.3	\$0.0	\$89.3	\$0.9	\$90.2	\$0.0	\$90.2	\$0.9	\$91.1	\$0.0	\$91.1	\$0.9	\$92.0
Auxiliary Sales	2.8	\$6.6	\$3.1	\$13.0	\$15.0	\$11.4	\$12.7	\$15.0	\$11.9	\$0.0	\$39.6	\$0.0	\$39.6	\$0.0	\$39.6	\$0.8	\$40.4	\$0.0	\$40.4	\$0.8	\$41.2	\$0.0	\$41.2	\$0.8	\$42.0
All Other Revenue	11.1	\$12.7	\$11.8	\$12.9	\$12.9	\$19.6	\$6.6	\$7.0	\$7.3	\$0.0	\$21.0	\$12.5	\$33.5	\$0.0	\$33.5	(\$12.5)	\$21.0	\$0.0	\$21.0	\$0.0	\$21.0	\$0.0	\$21.0	\$0.0	\$21.0
Total Revenues	\$122.0	\$90.6	\$89.6	\$133.6	\$98.2	\$105.7	\$125.5	\$92.7	\$96.2	\$8.4	\$322.8	\$12.5	\$335.3	\$6.7	\$342.0	(\$7.5)	\$334.5	\$7.3	\$341.8	\$5.1	\$346.9	\$8.8	\$355.7	\$5.2	\$360.9
Expenditures																									
Compensation Summary:																									
Salaries and Wages	\$57.2	\$42.2	\$46.4	\$55.5	\$37.5	\$42.3	\$56.7	\$39.4	\$44.2	\$2.3	\$142.6	(\$5.2)	\$137.6	\$1.3	\$138.9	\$1.7	\$140.6	\$1.1	\$141.7	\$1.3	\$143.0	\$1.2	\$144.2	\$0.6	\$144.7
Benefits	\$25.7	\$20.9	\$23.4	\$25.5	\$19.7	\$22.7	\$26.6	\$20.6	\$23.1	\$0.0	\$70.2	\$0.1	\$70.3	\$0.0	\$70.3	\$1.3	\$71.7	\$0.0	\$71.7	\$1.1	\$72.8	\$0.0	\$72.8	\$0.9	\$73.6
Subtotal, Compensation	\$83.0	\$63.1	\$69.7	\$81.0	\$57.2	\$65.0	\$83.3	\$60.0	\$67.3	\$2.3	\$212.8	(\$5.1)	\$207.9	\$1.3	\$209.2	\$3.0	\$212.3	\$1.1	\$213.4	\$2.4	\$215.7	\$1.2	\$216.9	\$1.4	\$218.4
Student Financial Aid	\$8.0	\$6.2	\$2.7	\$8.0	\$6.7	\$4.6	\$8.0	\$7.2	\$5.5	\$0.0	\$20.6	\$0.0	\$20.6	\$0.0	\$20.6	\$0.4	\$21.1	\$0.0	\$21.1	\$0.4	\$21.5	\$0.0	\$21.5	\$0.4	\$21.9
Other Services and Supplies	\$25.4	\$29.1	\$24.8	\$31.3	\$28.1	\$25.1	\$27.9	\$28.0	\$25.1	\$6.1	\$87.1	(\$0.7)	\$86.4	\$4.9	\$91.3	(\$0.6)	\$90.8	\$5.5	\$96.3	(\$0.6)	\$95.7	\$6.0	\$101.7	(\$0.6)	\$101.1
Subtotal, Services and Supplies	\$33.3	\$35.3	\$27.6	\$39.3	\$34.8	\$29.7	\$35.9	\$35.2	\$30.6	\$6.1	\$107.8	(\$0.7)	\$107.1	\$4.9	\$112.0	(\$0.1)	\$111.8	\$5.5	\$117.3	(\$0.1)	\$117.2	\$6.0	\$123.2	(\$0.2)	\$123.0
Capital Expenditures and																									
Debt Principal Payments	\$6.4	\$4.4	\$6.5	\$8.1	\$4.4	\$5.3	\$8.0	\$4.3	\$5.5	\$0.0	\$17.8	\$0.0	\$17.8	\$0.0	\$17.8	(\$0.3)	\$17.5	\$0.0	\$17.5	\$1.1	\$18.6	\$0.0	\$18.6	(\$0.1)	\$18.6
Total Expenditures	\$122.7	\$102.8	\$103.8	\$128.4	\$96.4	\$100.0	\$127.2	\$99.4	\$103.4	\$8.4	\$338.4	(\$5.8)	\$332.8	\$6.2	\$339.0	\$2.6	\$341.6	\$6.6	\$348.2	\$3.4	\$351.6	\$7.2	\$358.8	\$1.2	\$359.9
Revenues Less Expenditures	(\$0.8)	(\$12.3)	(\$14.1)	\$5.2	\$1.8	\$5.7	(\$1.7)	(\$6.7)	(\$7.2)	\$0.0	(\$15.6)	\$18.3	\$2.5	\$0.5	\$3.0	(\$10.1)	(\$7.1)	\$0.7	(\$6.4)	\$1.7	(\$4.7)	\$1.6	(\$3.1)	\$4.0	\$0.9
ransfers to Plant Fund	\$0.0	(\$6.4)	\$0.0	\$0.0	\$0.0	\$0.0	\$0.0	\$0.0	\$0.0	\$0.0	\$0.0	\$0.0	\$0.0	\$0.0	\$0.0	\$0.0	\$0.0	\$0.0	\$0.0	\$0.0	\$0.0	\$0.0	\$0.0	\$0.0	\$0.0
Revenues Less Expenditures and	(S1)	(\$5.9)	(\$14.1)	\$5.2	\$1.8	\$5.7	(\$1.7)	(\$6.7)	(\$7.2)	\$0.0	(\$15.6)	\$18.3	\$2.5	\$0.5	\$3.0	(\$10.1)	(\$7.1)	\$0.7	(\$6.4)	\$1.7	(\$4.7)	\$1.6	(\$3.1)	\$4.0	\$0.9
ilalisieis	(51)	(45.9)	(014.1)	φ5.2	ø 1.8	\$0.7	(01.7)	(00.7)	(\$1.2)	\$0.0	(0.01)	\$ 18.3	\$2.5	\$0.5	\$3.0	(\$10.1)	(\$7.1)	\$0.7	(30.4)	\$1.7	(54.7)	\$1.0	(83.1)	54.0	

\$20.6

\$30.7

Source: PASSHE university CPP projections June 2021

\$14.2

\$16.8

<sup>\*</sup>Combination results in an overall 2% annual increase in enrollment.

#### Financial Viability (E&G and Auxiliary) West - June 2021 Projection

#### West Integration

	Revised Annual Integrated Ratios									
	2022-23	2023-24	2024-25	2025-26						
Operating Margin	0.8%	-2.1%	-1.3%	0.3%						
Primary Reserve Ratio	8.3%	6.0%	4.5%	4.7%						

#### Key Ratios -

- •Includes additional recognition of \$31.6M of HEERF 2 and 3 stimulus funds across FY 21 and 22
- •Adjustment to remove 19/6 Fall '21 tuition increase assumption and replace with flat tuition impacts Net Revenue by approximately \$2M annually throughout the plan timeframe
- \*Operating Margin improving through FY26 (Variance in FY24 due to elimination of one-time debt relief). Efficiency savings address shortfalls in later years, leading to positive operating margin in FY26
- Primary Reserve stabilizing as compared to standalone projections (improved from April due to stimulus funds reflected, debt relief and efficiency savings)
- 1: Operating Margin Ratio = (Total Revenues Total Expenditures) / Total Revenues 2: Primary Reserve Ratio = (EOY Net Asset Balance) / Total Expenditures
- 3: 2023-2026 financial viability metrics include operational savings in combined institution set

Source: PASSHE university CPP projections June 2021

# Appendix A.D.2: Administrative Savings Assumed From the Integrations and Assumptions Related to the Personnel Savings and Operating Savings.

The information below provides an overview of the approach to develop savings assumptions associated with personnel and operating areas. Additional contextual information surrounding enrollment trends are provided within this analysis.

# Integration Financial Projection Background Savings Assumptions

**Updated June 2021** 



#### **Integration Non-Faculty Personnel Savings Methodology**

- Extracted a personnel file from SAP in January 2021 of all nonfaculty employees, by employee group
- Reviewed duplicate positions by organizational unit and position titles to determine a baseline starting point for savings. Given that the current ESLPs, which extend until September 2021 (for participation notification), would impact results prior to integrations, savings were reduced from the baseline calculations.
- For conservative savings estimates, assumed duplicative positions with the lowest salaries would be eliminated due to integration; totaled actual compensation to calculate savings (salary and benefit).
- · Assumed no backfilling of duties.
- Positions such as public safety, facilities, athletics, and direct student services staff were specifically
  excluded, our analysis considered only \$87M out of a potential \$355M of personnel costs for both
  regions combined.
- Lists and estimated savings were distributed to universities for validation and to determine the phased-in approach of the savings (i.e., how much is spread out over how many years)
- Only known retirements for FY 20/21 and 21/22 were built into the individual university baseline data for the projections. Savings were built into the integrated university projection only.



#### **Integration Non-Faculty Personnel Savings Results - West**

Regions developed their phased-in approach to estimate workforce reductions for integrations

West	22,	/23	23	/24	24	/25	25/	26		Total
	\$	FTE	\$	FTE	\$	FTE	\$	FTE	\$	FTE
Executive, Leadership	\$.7M	4.7	\$1.0M	5.6	\$1.5M	8.5	\$2.6M	14.1	\$5.8M	32.9 (15% of total group)
Administrative Support Staff	\$.3M	3.8	\$0.5M	7.5	\$0.7M	11.2	\$1.0	15.0	\$2.5M	37.5 (20% of total group)
Total									\$8.3M	70.4

Preliminary estimates are approximately 70 employee FTEs reduced across the 4 years of the projection period and across the 3 universities. This can be achieved through a variety of methods.

Pennsylvania's STATE SYSTEM

#### **Integration Non-Faculty Compensation Savings Distribution**

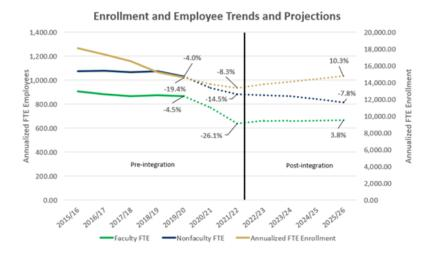
	Mgmt/Nonrep	Union*
Northeast	73%	27%
West	71%	29%
Average	72%	28%
*Substantially all AFSCME		
About 3/4ths of the ad	ministrative Savings (d	ollars) are fro

Mgmt/Nonrep

- Changes in workforce due to integrations represent approximately 3.5% - 4.1% of the total workforce of the integrated entities
- Preliminary estimates are approximately 70 80 employee FTEs reduced in each region, post-integration
- Union positions will be least impacted by integration
  - Reductions in nonrepresented (management) workforce comprise approximately 72% of the personnel dollar savings from integration
- · Assumes normal turnover achieved annually



#### West Enrollment and Total Workforce



Percentages in chart are change since year of previous data point.

#### Pre-Integration

- Most personnel reductions occurred prior to integration, as part of sustainability. Less than 5% reduction in employees from FY15/16 to FY19/'20, compared to an enrollment drop of 19%.
- Further personnel drops of 20% are projected to occur due to sustainability work before the integration of the universities

#### Post-integration

- Staffing reductions are isolated to administration functions with efficiencies gained by combining functions. Changes in workforce related to integration represent 4.1% of the total workforce of the integrated entity
- Faculty are projected to grow slightly during integration as instructional needs increase with higher enrollment
- Enrollment progress with integration is stabilizing faculty jobs and projecting slight growth after sustainability changes implemented
- Enrollment stabilization also has a positive impact on and off campus within the community



#### **Faculty Staffing Considerations**

 Faculty reductions as part of the University Sustainability Policy are addressing <u>existing</u> misalignment of instructional resources and enrollment

Trends between FY15/16 and FY19/20								
	Northeast	West						
Enrollment Decrease	-20.1%	-19.4%						
Faculty Decrease	-8.8%	-4.5%						

 Faculty reductions are achieved through several methods, including several that do not involve involuntary separations, such as the several rounds of ESLPs, elimination of unfilled vacancies, and reduction of temporary staff



#### **Integration Operational Savings Methodology**

- In late 2019, the State System engaged Treya Partners to assist with strategic sourcing for four commodities with the highest spend within the System.
  - A variety of sourcing events were conducted during 2020 for Office Supplies, MRO (Maintenance, Repair and Operations) and IT hardware.
  - In the West, a group of universities (Slippery Rock, IUP, Clarion, and Edinboro) engaged in a joint
    procurement for dining services which had been previously outsourced to multiple vendors by
    individual universities. In the NE, a group of universities (Bloomsburg, Lock Haven, Mansfield,
    East Stroudsburg, Kutztown) engaged in a joint procurement for dining services which had been
    previously outsourced to multiple vendors by individual universities.
- · The new contracts associated with the spend categories and dining are fully executed.
- The results of the sourcing savings and dining were assumed at a reduced amount (75%) to be conservative and built into the operational savings for E&G and Auxiliary funds.



#### State System Strategic Sourcing Integration Savings



#### Savings Summary by Integration / Category

Integration Universities	Category	Addressable Annual Baseline	Total Contract Baseline (S Years)	Savings %	Estimated Annual Savings	Estimated 5 Year Contract Savings
	Western Dining	\$5,215,017	\$26,075,087	16%	\$851,167	\$4,255,837
	ITHW - Desktops & Laptops <sup>2</sup>	\$967,592	\$4,837,960	6%	\$55,672	\$278,360
- Clarion, Edinboro, and California	MRO <sup>3</sup>	\$643,826	\$3,219,130	9%	\$54,852	\$274,260
	Office Supplies <sup>a</sup>	\$382,919	\$1,914,595	20%	\$77,618	\$388,092
	ITHW - Peripherals <sup>2</sup>	\$221,000	\$1,105,000	3%	\$6,630	\$33,150
Integration	1 Sub Total	\$7,430,354	\$37,151,772	14%	\$1,045,940	\$5,229,700
	Eastern - Central Dining'	\$12,546,445	\$62,732,224	16%	\$2,047,334	\$10,236,671
	ITHW - Desktops & Laptops <sup>2</sup>	\$1,126,278	\$5,631,390	15%	\$168,942	\$844,709
2 - Bloomsburg, Lock Haven, and Mansfield	MRO*	\$720,141	\$3,600,705	9%	\$61,354	\$306,769
	Office Supplies*	\$652,556	\$3,262,780	20%	\$132,274	\$661,372
	ITHW - Peripherals <sup>2</sup>	\$260,000	\$1,300,000	3%	\$7,800	\$39,000
Integration :	2 Sub Total	\$15,305,420	\$76,527,099	16%	\$2,417,704	\$12,088,521
Grand	Total	\$22,735,774	\$113,678,871	15%	\$3,463,644	\$17,318,220

Dining category savings are based on year 1 savings at current enrollments and do not factor CPI increases ITHIW contract terms are currently set for 3 years, but the analysis above extrapolates the savings for a 5-year period Spend for Office Supplies and MRO has been approximated by respective Item usage by University 10

© Treya Partners 2021

## **Integration Operational Savings Results**

Pennsyvania's State System of Higher Education Estimated Savings from Treya Partners for Integrating Universities

	Dining	ITHW - Desktops & Laptops	MRO	Office Supplies	ITHW - Peripherals	Tot	tal
Fund	Auxiliary	E&G	E&G	E&G	E&G	Auxiliary	E&G
West							
Estimated Annual Savings	\$851,167	\$55,672	\$54,852	\$77,618	\$6,630	\$851,167	\$194,772
75% of Estimated Savings	<b>\$</b> 638,375	\$41,754	\$41,139	\$58,214	\$4,973	\$638,375	\$146,079
Northeast							
Estimated Annual Savings	\$2,047,334	\$168,942	\$61,354	\$132,274	\$7,800	\$2,047,334	\$370,370
75% of Estimated Savings	\$1,535,501	\$126,707	\$46,016	\$99,206	\$5,850	\$1,535,501	\$277,778



# Appendix A.D.3: Highlights of Major Changes Between April and June Projections

The following table highlights the specific adjustments between the April and June projections and their impacts for each fiscal year. Further descriptions of the specific adjustments are outlined in A.D.1.

#### West - Highlights of Major Changes - April to June Projections

Revenues Less Expenditures	April	June	Comments	
FY 21/22	(\$11.0M)	\$12.6M	Recognition of \$14.7M stimulus funds and \$11M provided for debt relief, offset by removal of additional revenue from a 1% tuition and fee rate increase in $21/22$	
FY 22/23	(\$13.1M)	\$2.5M	\$12.5M provided for debt relief, additional workforce efficiencies of \$5.4M, partially offset by removal of additional revenue from a 1% tuition and fee rate increase in 21/22	
FY 23/24	(\$10.2M)	(\$7.1M)	Additional workforce efficiencies of \$5.4M from 22/23, partially offset by removal of additional revenue from a 1% tuition and fee rate increase in 21/22	
FY 24/25	(\$7.9M)	(\$4.7M)	Additional workforce efficiencies of \$5.4M from 22/23, partially offset by removal of additional revenue from a 1% tuition and fee rate increase in 21/22	
FY 25/26	(\$2.4M)	\$0.9M	Additional workforce efficiencies of \$5.4M from 22/23, partially offset by removal of additional revenue from a 1% tuition and fee rate increase in 21/22	

Source: PASSHE university CPP projections June 2021

# Appendix A.D.4: Highlights of the Third-Party Review of the Financial Projections and Assumptions

In May 2021, the State System engaged Clifton Larson Allen (CLA), the Commonwealth and System's auditor, to conduct an independent review of the integration financial projections.

The methodology that CLA followed was to review and score the assumptions including tuition and auxiliary revenue and operating and personnel savings. CLA utilized a scale that is standard for this type of evaluation that placed an assumption between conservative and aggressive with a recommended appropriate range based on best practices.

The conclusion from this review was that overall the assumptions utilized for both regions fall within the appropriate range with those that are more sensitive aligned toward more aggressive based on historical trends and ability to execute against plans.

The following slides were provided to the Board at the June 30 Board meeting to provide an overview of the approach and outcome of the third-party review:

# Third Party Financial Review



#### **Third Party Financial Review**

#### Overview

- Engaged Clifton Larson Allen (CLA), the Commonwealth and System's auditor, to conduct a review of the projections.
- CLA reviewed and scored the assumptions including tuition and auxiliary revenue and operating and personnel savings.
- CLA utilized a scale that placed an assumption between conservative and aggressive with a recommended appropriate range (highlighted in blue on the following slides) based on best practices.
- Overall the assumptions utilized for both regions fall within the appropriate range with those that are more sensitive aligned toward more aggressive based on historical trends and ability to execute against plans.

2

#### **Third Party Financial Review**

Plan Section 10: Financial

#### West Integration FY23 - FY26

- CLA scored undergraduate and graduate tuition between moderate and aggressive, due to the variables in control surrounding increases in online enrollment.
- Due to the correlation between enrollment and auxiliary sales, CLA scored the auxiliary sales assumption between moderate and aggressive.
- CLA scored the personnel expenditures slightly beyond moderate, due to the variables in control surrounding the efficiencies to be gained through the reduction of redundancies at the integrated university.
- Overall projections are scored within the appropriate assumption range for the west integration from FY23 – FY26.

	CLA Assessment of Management's Assumptions			
Key Assumption	← Conservative → ← Moderate → ← Aggressive →			
OVERALL PROJECTION	IS 🛨			
	I I I			
REVENUE				
Tuition	1			
Undergraduate Tuition	*			
Graduate Tuition	*			
Fees	1 1			
State Appropriation	*			
Auxiliary Sales	*			
All Other Revenue	*!			
EXPENDITURES				
Personnel	*			
Student Financial Aid	ix			
Other Services and	1			
Supplies	*			
Capital Expenditures and	1			
Debt Principal Payments	<i>W</i>			



Create Opportunities

\_

#### **Third Party Financial Review**

Plan Section 10: Financial

#### Analysis of the Financial Projections: Conclusion

#### Scoring of Assumptions

- It appears that sufficient elements have been considered, and all information utilized appears to be reasonable.
- Management's projections for the integration are all within the appropriate assumption range.

#### Greatest Sensitivities

- CLA has given consideration to all revenue and expenditures.
- Through our analysis it was determined that the assumptions with the greatest sensitivities are undergraduate and graduate tuition revenue driven by enrollment.
- Personnel expenditures was also an assumption CLA considered to have sensitivity.
- Our analysis determined that financial sustainability will be most significantly impacted by the assumptions with the greatest sensitivities.

#### Initiatives

- Projections are within the appropriate assumption range. However, it is important the following initiative are implemented with success:
- •Online offerings in the West
- •Increased enrollment of 1%
- Increased retention through additional student support
   Implementation of strategic
- Implementation of strategic discounting to balance gross revenue and student financial aid
- Projected workforce to achieve student to faculty ratio goals and reduce redundancies in the integrated universities



Create Opportunitie

5

#### **Appendix A.D.5: Short-term Deferred Maintenance**

The financial pressures facing the universities in the West has limited their ability to invest in the physical plant, which has continued to increase the deferred maintenance backlog of the universities.

In total, these short-term priorities are estimated at \$84.7 million and are a key area of investment need for the West. These priorities encompass systems that are in a failure state or at high risk of failing.

The chart below reflects the primary categories of deferred maintenance priorities for the West as estimated in April 2021. These continue to be evaluated and refined as part of our financial planning processes.

West - Deferred Maintenance Analysis						
The following reflects the short-term deferred maintenance needs for the West integration, orgnaized by project area.						
Building Systems		34,851,612				
Infrastructure Elements	\$	7,435,000				
Athletic Facility Deferred Maintenance	\$	42,403,280				
Total	\$	84,689,892				

#### **Appendix A.D.6: Summary of Implementation Outcomes**

The West seeks to improve student outcomes by achieving and maintaining an annual graduate rate improvement, eliminating opportunity gaps, improving overall retention rates, and achieving balanced operations by fiscal year 2025-2026.

- 1. The West plan projects a financially stable university achieved by fiscal year 2025-2026 resulting in both positive operating margins and primary reserve ratios, which individually would be difficult to achieve, while also providing the necessary breadth of academic programming and student support. Overall, program array, student success, and online recommendations result in a 2% year-over-year enrollment increase while administrative costs are reduced by \$8.3 million. This also aligns to the goal associated with sustainability for enrollment.
- 2. Investments (approximately \$350,000) that drive enrollments in targeted areas include:
  - o improved student retention and graduation rates through a variety of means including
    - predictive analytics & holistic advising
    - supplemental instruction
    - mental health resources
    - behavioral intervention
    - diversity, equity and inclusion support
  - enrollment growth from students in new or underserved markets
    - Strengthening marketing and tuition discounting for traditional students
    - Fully online undergraduate degree and degree completion programs
    - Post-baccalaureate programs (online and in-person)
    - Community college transfer students
    - High-school dual enrollments
    - Adults and other students seeking non-degree credentials
- 3. This financial stability allows for the total economic impact of the West to be projected at \$758.6 million during fiscal year 2025-2026. This represents an 8.1% increase over the combined three-university impact projected in fiscal year 2022-2023.