FORMULA DRFT

JUDGING REGULATIONS 2021 VERSION 2.0

Introduction

Entering its eighteenth season, Formula DRIFT is recognized as the global leader in professional drifting. As the first drifting championship series in North America, Formula DRIFT has taken this competitive motorsport to the extreme; attracting fans and car enthusiasts from all walks of life. It has also established the benchmark for drifting worldwide. This high-skilled, high-powered motorsport, where drivers intentionally maneuver their vehicles into a well-executed, controlled sideways slides at high speeds through a marked course, has the most diverse driver and vehicle field competing on the most diverse set of facilities for the coveted Formula DRIFT Championship crown.

Formula DRIFT Holdings, LLC 2161 Gundry Ave Signal Hill, CA 90755 562-901-2600 (phone) 562-901-2651 (fax)

General Inquiries info@formulad.com

Technical Inquiries kevin@formulad.com

Media Inquiries media@formulad.com



United States Auto Club, (USAC) 4910 W. 16th Street. Speedway, IN 46224

Copyright © 2021 Formula Drift Holding, LLC. All right reserved.

No part of this publication may be reproduced, stored in a retrieval system, distributed, or transmitted, in any form or by any means without the prior written permission of Formula Drift Holding, LLC. For permission and licensing requests, contact Formula Drift Permissions, 2161 Gundry Ave, Signal Hill, CA 90755 USA; email: <u>info@formulad.com</u>

Contents

1. GENERAL
2. START LIGHT PROCEDURE4
2.1. CHICANE4
2.2. INITIATION
3. QUALIFYING FORMAT5
3.1. QUALIFYING CRITERIA6
3.2. QUALIFYING SCORING7
3.3. INCOMPLETE QUALIFYING RUNS8
3.4. QUALIFYING TIE BREAKER8
3.5. QUALIFYING REPLAYS8
4. TANDEM ELIMINATION FORMAT8
4.1. TANDEM JUDGING CRITERIA10
4.3. INCOMPLETE TANDEM RUNS11
4.4. PASSING11
4.5. TANDEM INITIATION PROCEDURE12
5. TANDEM CONTACT AND COLLISIONS12
6. TANDEM TIRE DEBEAD OR DAMAGE15
7. VEHICLE SERVICE DURING TANDEM15
8. COMPETITION TIMEOUT15
8.1. COMPETITION TIMEOUT PROCEDURE16
9. TANDEM REPLAYS AND JUDGING ASSISTANCE17
10. COMPETITION PROTESTS AND APPEALS17
10.1. COMPETITION PROTESTS17
10.2. FILING A COMPETITION PROTEST17
10.3. REVIEWING COMPETITION PROTESTS18
10.4. COMPETITION APPEALS
GLOSSARY

FORMULA DRIFT- PROTEST FORM FORMULA DRIFT- TOP 32 BRACKET FORMULA DRIFT- TOP 16 BRACKET FORMULA DRIFT- LAST CHANCE BRACKET TANDEM JUDGING EXAMPLES RECORD OF REVISIONS

1. GENERAL

The Formula DRIFT Championship consists of a scheduled number of two-day meets or Championship "Rounds" in which drivers compete in a single elimination bracket of tandem battles. Drivers first qualify individually to ascertain where they will be positioned into a bracket that then determines the tandem battles.

All rulings made in competition will use this rulebook as a guideline. In the event that a situation occurs in competition that is not covered specifically by these regulations, Formula DRIFT official and judges will use their best effort to make a ruling that is consistent with the spirit of these rules and regulations.

Judging in Formula DRIFT is not concerned with vehicle model, vehicle build or the vehicle tires as factors in judging. Formula DRIFT judging is concerned with the visual attitude and visual behavior of the car on track.

2. START LIGHT PROCEDURE

The start line is situated at the beginning of the course and is often marked by the "Formula DRIFT Start Arch". It is the official starting point of each qualifying run and tandem battle. There is a start light that is activated by the start line official, which signals when the vehicle(s) can leave the start line.

The chase vehicle is allowed to leave the start line prior to the start light turning off, if it is needed for the chase vehicle to maintain proximity down the straight away leading up to initiation.

There may be a chicane (Figure 1) that is designed to require the lead driver to lift off the throttle momentarily after leaving the start line.

2.1. CHICANE

If the lead driver hits one or more cones within the chicane (Figure 1) during a tandem battle, the battle will be halted and restarted via a flagger or restart light posted trackside prior to initiation. The location of the flagger or restart light will be discussed during the driver's meetings prior to competition.

During tandem, if the lead driver hits one or more cones out of their position, in anyway on the first start, there will be a restart. If the lead driver hits one or more cones on the second start, there will be a restart. If the lead driver hits one or more cones on the third start, the lead driver will be given an automatic INCOMPLETE. Judges or Officials may also call a restart based on unsportsmanlike conduct or criteria discussed in the drivers meeting.

The chase driver should not hit any chicane cones. If there is an unintentional cone hit from the chase driver it will not result in a restart.

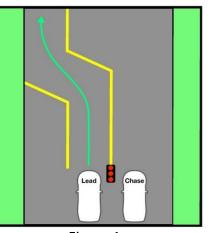
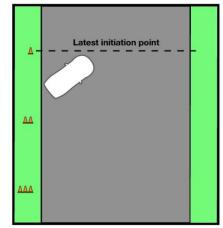


Figure 1

2.2. INITIATION

The vehicle must be sideways as it passes the latest initiation point marked by single standing cone in the "3, 2, 1" cone sequence placed trackside. (Figure 2) For the additional Tandem procedure see TANDEM INITIATION PROCEDURE





3. QUALIFYING FORMAT

Drivers will complete up to two non-consecutive runs in order of the current Championship standing. (#1 ranked driver goes first)

As of 2021, two alternative qualifying formats will be implemented based on the vehicle count for each series at each round of competition.

Alternative A: If 23 or more drivers are present, The Knockout Qualifying Format (KQF) will be implemented and will populate the Top 32 Bracket

- Qualifying will consist of a maximum of two runs
- Run One will determine the qualifying order of all available bracket positions, with the exception of the bottom 8 qualifiers. The bottom 8 drivers will be referred to as the Knockout 8 drivers
- The Knockout 8 drivers will have to run a second qualifying run to determine their Top 32 bracket position
- The Knockout 8 driver will not be able to enter a bracket position that is any higher than the position(s) filled by the driver(s) who were not part of the Knockout 8, after Run One

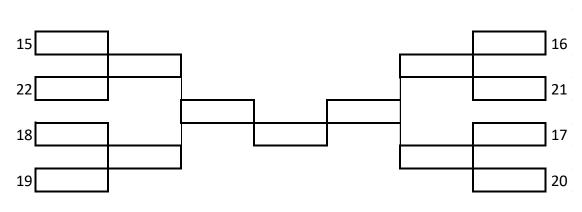
Example: If the total registrants for a particular round is 28 drivers.

- The 20 highest scoring drivers will be locked into Top 32 bracket positions, while the lowest scoring 8 must run one more Qualifying run, in order to determine their position in the Top 32 bracket
- If driver A from the Knockout 8 scores a 100, the highest position they can earn is 21 which is the first position available in this format.

Alternative B: if 22 or less drivers are present The Single Run Qualifying (SRQ) format will be implemented which populates two different tandem brackets: a Last Chance Bracket (LCB) and a Top 16 Bracket.

- Qualifying will consist of one run which will populate the Top 14 bracket positions.
- Driver's in qualifying positions 15-22 will compete in an 8 car LCB.
- The LCB will populate the two remaining positions in the Top 16 bracket.
- 1st place will fill the 15th position and 2nd place will fill the 16th position in the Top 16 bracket.
- No 3rd place battle will take place in the LCB bracket

• If I driver receives and Incomplete in this format, he will enter the LCB via ranking position



Last Chance Bracket

3.1.QUALIFYING CRITERIA

Line - Drivers will be judged on their ability to fill outside zones and reach touch & go areas with the rear of their vehicles and on their ability to achieve inside clipping points with the front of their vehicles.

Angle - Drivers will be judged on their ability to complete the course while maintaining a high degree of angle that allows them to maintain pace in areas that are not deemed Momentum zones.

DEDUCTIONS WILL BE MADE FOR THE FOLLOWING:

- Double initiation
- Bobbles
- Wall taps
- Tire off course
- Missing zones and clips
- Straightening
- Off line
- Lack of Angle

Style – Style will look at how the vehicle behaves throughout the entire course. Style is separated into 2 categories Fluidity and Commitment.

Commitment - Commitment refers to the forward momentum of the vehicle throughout the course. Ideally the vehicle should maintain momentum outside of the Momentum zones while approaching walls & course outlines with confidence and dedication.

DEDUCTIONS WILL BE MADE FOR THE FOLLOWING:

- Off- or part-throttle prior to initiation
- Initiating beyond the latest initiation point
- Slowing outside of the Momentum zones

• Timid approach to walls or course outlines

Fluidity - The style judge will be assessing how quickly the angle was achieved, how smoothly the driver achieved the angle and whether or not the driver achieved the desired amount of angle.

DEDUCTIONS WILL BE MADE FOR THE FOLLOWING:

- Slow rotations
- Stepped rotations (controlling the steering wheel to add small amounts of angle at a time)
- Inaccurate rotations (achieving a degree of angle, then adding or subtracting angle midcorner)

3.2.QUALIFYING SCORING

In this system, general scored sectors will be returned for 2021.



Line - 30 points

Line points will be broken up by sectors at each course. (Figure 3) Line points will deal with the zones, clips and touch-and-go areas.

Angle - 30 points

Angle points will be broken up by sectors at each course. (Figure 3) Angle points will deal with the zones, clips and touch-and-go areas.

Style - 40 points

Style points are separated into 2 categories Fluidity and Commitment are judged throughout the entire course from the start line through the finish line.

- Fluidity 20 points
- Commitment 20 points

3.3.INCOMPLETE QUALIFYING RUNS

If a driver does any of the following mistakes in a qualifying run, the driver will not receive a score for that run and therefore the run will be considered INCOMPLETE. Judges reserve the right to add additional incompletes for specific tracks. These will be discussed during the drivers meeting of that event.

- Spinning Out
- Opposite drift Drifting with the opposite angle required at that point on course
- Hood, hatch, trunk and/or doors opening during a run
- A mix of multiple mistakes that could be classified as an Unchaseable Lead
- The number of tires off course that will receive an Incomplete are specific to each track will be discussed during the drivers meeting of that event.

3.4.QUALIFYING TIE BREAKER

In the event of a tie in qualifying the following chart will be implemented.

Tie Breaker 1	Style Score
Tie Breaker 2	Angle Score
Tie Breaker 3	Line Score
Tie Breaker 4	Previous round or season ranking

In the event that qualifying cannot be completed, such as a rain-out or other circumstances, qualifying order will be established by previous round ranking or by previous season ranking.

In the event of rain or weather that does not cause cancellation of qualifying, the judges have the right to make adjustments to the judging criteria and to subsequently disseminate this information to the spotters and drivers.

3.5.QUALIFYING REPLAYS

The use of replays in qualifying can be requested by a judge, but for the run of show, the typical flow will be the driver's run and no replay.

4. TANDEM ELIMINATION FORMAT

The tandem battles are single elimination battles consisting of two runs per battle with the winner moving on in the bracket. The higher bracket position will always lead the first run.

In tandem competition, there is equal weighting on both drivers to perform. The driver that can win both the lead and the chase runs or do better overall between the two runs will win.

In general, the lead driver is expected to run the lead run as close to a perfect qualifying run as possible, but if mistakes happen that affect the chase, it can result in the lead driver receiving a deduction, if the mistake was deemed too difficult for the chase driver to adjust or compensate.

In general, the chase driver is expected to mimic the line of the lead driver, while matching or bettering the angle. The chase driver is encouraged to follow the lead driver as closely as possible and may be protected if the lead driver makes a mistake that **causes** the chase driver to make a mistake. However, if a lead driver makes a mistake and that mistake is deemed **possible** for the chase to also make an adjustment (or compensate) and the chase driver does not (make that adjustment), the chase driver may receive a deduction.

Each tandem battle consists of 2 runs, giving the drivers the opportunity to be in both the lead and chase positions.

Run 1- Driver A is in the lead position, with Driver B in the chase position.

Run 2- Driver B in the lead position and Driver A in the chase position.

During each run, the lead driver must adhere to the qualifying requirements as laid out by the judges in the driver's meetings, while the chase driver must mimic the lead driver's line, angle, pace and transitions throughout the course, while staying in close proximity. With regard to angle, the goal for the chase driver is to match or better the angle of the lead, all other things being equal.

Mimic is generally applied to the Line criteria because the judges want the chase driver to follow the location, timing, and rate of rotation during transition of the lead driver, in order to have the best, most exciting tandem action.

If the lead driver has poor angle, the judges do not want the chase driver to mimic the poor angle, but show dominance by bettering the angle, where possible.

Judges will watch both Run 1 and Run 2. They will also compare both lead runs and both chase runs and then determine which driver was the better overall driver once both runs have been completed.

If one judge votes for Driver A, one judge votes for Driver B and one judge votes for One More Time (OMT), due to a lack of majority vote, a One More Time (OMT) will automatically be called. One More Time (OMT) calls are not intended for poorly executed tandem battles. The judges reserve the right to make a judgment call on battles that contain a multiple variety of mistakes and/or deductions and declare a winner.

If vehicle is broken or unable to pull to the line for the battle, the remaining vehicle must make a Bye Run to be able to move on in the competition.

Bye Runs will not be implemented in the Top 32 bracket.

4.1. TANDEM JUDGING CRITERIA

4.1.1. LEAD DRIVER GOALS:

- Run a 100 point qualifying run
- Run a chaseable lead run
- Follow the MOMENTUM MAP

4.1.2. LEAD DRIVER COMPROMISES:

- Less angle than the ideal qualifying run
- Tighter line than the ideal qualifying run
- Poor transitions
- Trying to get away from the chase driver in any way that compromises line, angle or style.

A lead run filled with compromises will be a run with a disadvantage, all other things being equal.

4.1.3. CHASE DRIVER GOALS:

- Initiate no later than the lead driver
- Maintain close proximity to the lead driver with as much duration as possible
- Match or better the lead drivers angle
- Mimic the lead driver's transitions and line throughout the course
- Remain in drift until the finish line has been passed
- Have knowledge of your competitor's tendencies in competition. Including but not limited to: Grip level, speed, general angle, general tendencies, vehicle condition (if wrecked or if there is a known vehicle issue) and/or anything pertinent to reasonably adjusting to the fellow competitor

4.1.4. CHASE DRIVER COMPROMISES:

- Cheating the line compared to the lead vehicle
- Less angle compared to the lead vehicle
- Timing and location of initiation
- Timing of transitions and overall driving compared to the lead vehicle
- Chase driver not preparing or having proper knowledge of the lead driver's grip level, speed, general angle, general tendencies, vehicle condition (if wrecked or there is a known issue) and/or anything pertinent to reasonably adjusting to the fellow competitor

4.2. MOMENTUM MAP

The MOMENTUM MAP provides a graphical representation of the "MOMENTUM ZONES "on the course where the judges allow the lead vehicle to make a visible change in momentum of the vehicle. (Figure 4) Lead runs that do not conform to the graphical representation of the course will receive deductions. The MOMENTUM MAP can be used to ascertain fault in tandem collisions. At any point, including a MOMENTUM ZONE, the lead driver must run an Chaseable Lead run.



Figure 4

4.3. INCOMPLETE TANDEM RUNS

If a driver does any of the following mistakes in a tandem run, the driver will not receive a score for that run and therefore the run will be considered incomplete. Judges reserve the right to add additional incompletes for specific tracks. These will be discussed during the drivers meeting of that event.

The following constitute an INCOMPLETE in tandem:

- Spinning Out
- Opposite drift- Drifting with the opposite angle required at that point on course
- Hood, hatch, trunk and/or doors opening during a run that does not occur from contact from another vehicle or an object like a wall or course barrier.
- Collision with the other driver that is considered "avoidable" or unsportsmanlike
- A chase driver intentionally not chasing the lead driver after an INCOMPLETE was scored on the previous run.
- Three consecutive restarts from chicane cones or an official's call
- Performing an Illegal pass results in an INCOMPLETE for the chase driver
- Getting legally passed- results in an INCOMPLETE for the lead driver
- A mix of multiple mistakes that could be classified as an Unchaseable Lead
- The number of tires off course that will receive an Incomplete will be specific to each track and discussed during the drivers meeting of that event

4.4. PASSING

Passing is allowed in Formula Drift Tandem battles. Passing is not required, but is legal for the chase vehicle to do as long as all four of the following conditions are met:

- The lead driver must be offline or completely off course
- The chase driver can only make a pass on an inside clipping point.

- The chase driver can only make pass on the inside of the lead driver.
- The chase driver becomes the lead driver once the chase vehicle has fully surpassed the lead driver's vehicle.

Upon completion of a properly performed legal pass, the chase driver will become the lead driver and must complete the run according to the judging criteria. Once the run is completed the vehicle that was passed will receive an INCOMPLETE on that run.

4.5. TANDEM INITIATION PROCEDURE

In an effort to give drivers the choice of which initiation technique they would like to utilize, an initiation procedure has been implemented that must be followed by both the lead and chase drivers.

SINGLE FILE INITIATION-

- The lead driver can initiate using any method they choose.
- The lead driver has the right of way from the start line to the initiation point.
- However, the lead driver must exhibit a committed approach to the initiation point and will be held accountable if any mistakes or issues arise between the start line and the initiation point, just as they would from the initiation point to the finish line.
- The chase vehicle must not impede the lead vehicle in any way between the start line and the initiation point. Doing so will put the chase vehicle at a disadvantage.
- The chase driver may position their vehicle anywhere behind the lead vehicle as long as it does not impede the lead vehicle's ability to initiate with their chosen method.

Violations of initiation procedure may result in a restart.

5. TANDEM CONTACT AND COLLISIONS

Vehicle contact in drifting is something that Formula DRIFT recognizes as part of the sport, however collisions of vehicles while in a tandem battle requires specific rulings and guidelines.

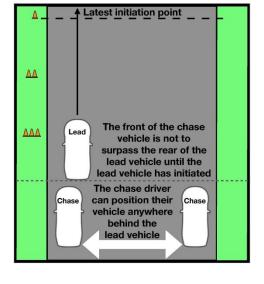
5.1.1. LEAD VEHICLE

If the lead vehicle loses drift, goes off line or unjustifiable change in momentum during tandem and the chase vehicle has a collision with the lead vehicle, the lead vehicle may be deemed at fault for the collision. Each judge will ascertain fault.

5.1.2. CHASE VEHICLE

If a Chase driver has a collision with a lead driver while the lead driver is fulfilling the lead driver goals and adhering to the MOMENTUM MAP then the chase driver may be deemed at fault.

DAMAGE DUE TO COLLISION



Once a collision has occurred between the competitors, the Judges will ascertain fault using all the resources at their disposal (replays, track staff, memory, etc)

In some cases, damage sustained to the vehicles may require time to repair. Only the vehicle not at fault may request up to 10 minutes to repair their vehicle without using their designated Competition Timeout.

In the event that an incident occurs on course, but there is no visible record that would determine fault, a judge may use their best judgement to ascertain fault.

5.1.3. RUN 1 COLLISIONS

If a vehicle cannot be repaired after a collision and was deemed not at fault during the incident, a Formula DRIFT official will verify that indeed the vehicle is not repairable in time for the second run of that battle and declare the driver the winner of the battle. The driver will receive points for winning that battle. However, because the winning driver was unable to finish two runs of the battle, they will not move on in competition.

If the case above occurs in the final battle, Formula Drift reserves the right to make adjustments to the above rule in order to complete the competition. Example: Allow additional time beyond the 10 minutes for repairs.

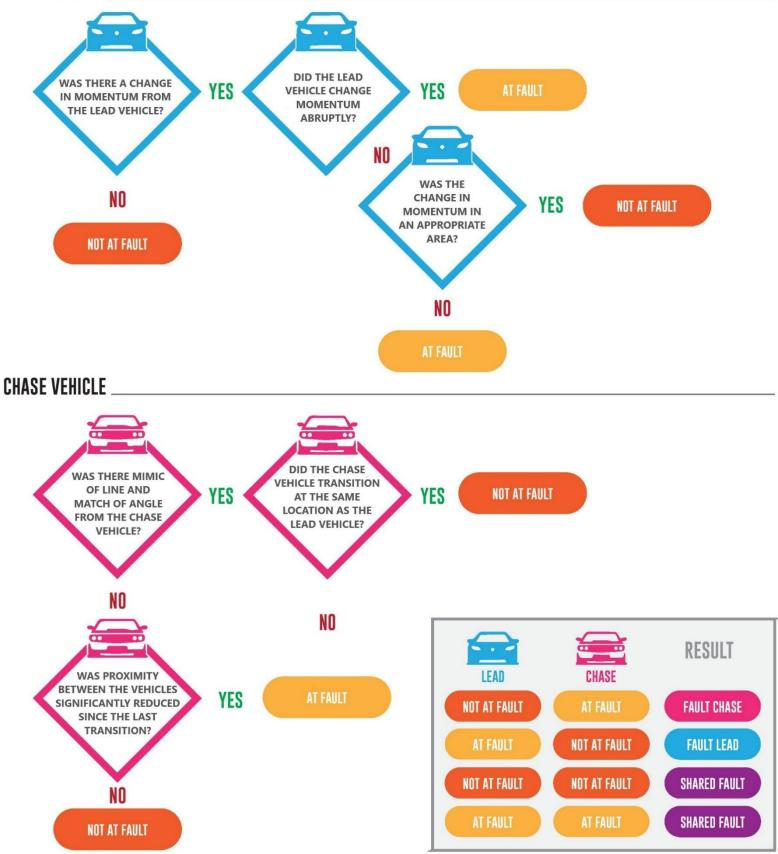
If both the lead vehicle and the chase vehicle wreck on the first run of the battle and are unable to continue due to excessive damage, and no driver is deemed at fault (i.e. both driver's wreck independently of each other), the winner is determined based on the higher qualifying position.

If there is a situation that occurs where the judges can verify that a lead driver has a vehicle malfunction that leads to or causes an INCOMPLETE to the chase vehicle, the lead driver will be given fault and an INCOMPLETE. If the damage sustained to the chase vehicle is severe enough that major repairs necessary to continue in competition, and that can be verified by the Competition Director, then the lead driver will be eliminated from the competition and the victory given to the chase driver.

EXAMPLE: Lead driver drops oil on the course and the chase driver clearly slides through the oil and slams into a wall causing extensive damage to the vehicle.

FORMULA DRIFT

LEAD VEHICLE



In the event of the vehicles having contact that may or may have not affected either driver or may have not been either drivers fault, the Competition Director may need to inspect both vehicles for safety reasons and decide to make a call as to whether or not the vehicle(s) need to make fixes to the vehicle(s), in order to ensure the safety of each driver.

In the above, scenario if they result leaves either driver with a tire puncture or wheel damage, the Competition Director may request that both drivers change their tires and/or wheels in order to ensure one driver does not receive an advantage over the other driver.

5.1.4. RUN 2 COLLISIONS

If a collision occurs on Run 2 of a battle, the judges will deem fault and then default back to Run 1 to judge the outcome of the battle.

If both the lead vehicle and the chase vehicle wreck on the second run of the battle and are unable to continue due to excessive damage, and no driver is deemed at fault (i.e. both driver's wreck independently of each other), the winner is determined based on the scoring of the first run of the battle.

6. TANDEM TIRE DEBEAD OR DAMAGE

In the event of a tire debeading on course, the vehicle will not be allowed to leave the line with a currently debeaded or previously debeaded tire.

Rear Tire changes will not be allowed during Competition Timeout unless debeading has occurred or rim/tire damage due to a collision.

If debeading occurs by collision with course, wall, or surface. Judges will decide which occurred first the collision or the debead.

If debeading occurred prior to the collision by only fault of that driver, the vehicle will not be allowed to leave the line with a currently debeaded or previously debeaded tire.

If the collision results in a debeaded tire then the wheel and or tire may be changed. If rear tires are changed, the other competitor may also change rear tires.

In the event that a chase driver debeads a rear tire due to contact or collision avoidance with the lead driver, the chase driver may change his rear tires. The lead driver may also change his rear tires

In the event that a front tire has become damaged, the Competition Director may allow that vehicle to change the damaged front tire in order to ensure the run of show.

7. VEHICLE SERVICE DURING TANDEM

Competition vehicles cannot be serviced between the first and second runs of a tandem battle. This includes tire changes, tire pressure adjustments, suspension adjustments, fueling, cool-down, etc. Rear Tires are required to make two consecutive runs.

8. COMPETITION TIMEOUT

To maintain safety in the competition, teams may call for a Competition Timeout to make any necessary repairs. Competition Timeout's are not to be used for strategic purposes. Only the designated team

representative will be allowed to request the Competition Timeout, and it must be made through a Formula DRIFT official. Only the Competition Director may grant a Competition Timeout. Team will not be granted a Competition Timeout if it is believed to be unwarranted. Competition Timeout's are allowed for a maximum of five (5) minutes and are to be administered by the Competition Director.

Tire changes will not be allowed during Competition Timeout unless debeading has occurred or rim/tire damage due to a collision. Tires are required to make 2 consecutive runs.

Competition Timeouts are for vehicle repairs, no tire pressure or suspension setting adjustments will be allowed.

Competitors who fail to make the necessary repairs the allotted time limits will be disqualified from the competition and forfeit to the opposing driver.

Teams may only use one (1) Competition Timeout during each round. Competition Timeout's are allowed to be used during Qualifying and Tandem Elimination battles. Additional and concurrent Competition Timeout requests are not allowed unless cited in other sections of these rules.

Competition Timeout repairs must be completed in the hot pit. Vehicles needing to go to the main pit for a Competition Timeout are not permitted, unless otherwise noted in the drivers meeting (i.e.: venue space limitations).

Competition Timeout may be called by the Competition Director if the vehicle is not present in grid and ready to run when needed to maintain the run of show.

Competition Timeout will be called by the Competition Director if a vehicle requires service of any kind between a sighting lap and competition run.

8.1. COMPETITION TIMEOUT PROCEDURE

Driver and/or team members are not to perform any work on the vehicle prior to the official initiating the CTO procedure. Opening panels and inspecting for damage could be considered work. External visual inspection is allowed.

The five (5) minute clock starts when the official tells the driver/team member to begin, not when the vehicle arrives in the hot pit. If a tow truck is used, the vehicle is permitted to be put on jack stands. The tow truck must also leave the location before starting the five (5) minutes. The Competition Director will announce when work may commence, and the clock will count down the five minutes. The entire repair procedure needs to be completed by the time the clock runs out of time.

Five (5) minutes will run out if your vehicle is:

- Not Running
- Not on the ground
- Not safe to drive in the position required (lead or chase)
- Not adequately repaired
- Not ready to drive to the burnout area

If the situation is eligible for the replacement of tires, and it is decided to do so, then the tire changing must also be completed within the allotted five (5) minutes.

9. TANDEM REPLAYS AND JUDGING ASSISTANCE

The Race Control may request that time be allocated for a replay if a technical issue has occurred that could affect a judging call.

All judging is done from the on top of the judging stand. If a clipping point is not visible from the judging stand, a flag system or a closed-circuit TV may be used to communicate whether a driver properly scores the clipping point. External data or video is not permissible in the evaluation of a protest.

Judges may request additional information from the Competition Direction and the track staff regarding on track activities. The judges may use that information in their judging results.

10. COMPETITION PROTESTS AND APPEALS 10.1. COMPETITION PROTESTS

A protest against an entry, validity of an entrant or driver, or a vehicle's eligibility may be made at any time. All vehicle eligibility protests will be reviewed and arbitrated by the Competition Director.

Protests will be allowed in all rounds of tandem competition except the Finals.

The subjective areas of a judge's score and decision are not protestable.

Protests must be done on an objective action that was missed by the judges within the confines of a battle, I.E: Driver X's trunk came open during a run and the judges did not see it. Objective action with regards to Formula DRIFT protests is defined as an action that is incontrovertible visual evidence and not subject to a judge's opinion.

External data or video is not permissible in the evaluation of a protest. Only Formula DRIFT data and camera footage will be allowed in a review of a protest.

10.2. FILING A COMPETITION PROTEST

Protests are expected to be well founded, reasonable, logical, and based on sound evidence.

Every protest shall be made in writing on the Formula Drift Protest form.

The protest form needs to be completely filled out and must specify which part of the Formula DRIFT Rules & Regulations that is in question, signed by the driver, spotter, or team representative making the protest.

The Protest form must be accompanied by the appropriate protest fee and presented to the Competitor Liaison in the judge's stand prior to the results being announced of the directly following battle.

In the event of a protest occurring in last battle of a bracket that is followed by a scheduled break, the protest has 5 minutes after the results being announced to be presented to the Competitor Liaison in the judges's stand.

Presentation of the form to the judge's stand must be in a professional and sportsman like manner. Failure to do so will result in your protest not being reviewed.

10.3. REVIEWING COMPETITION PROTESTS

The Competitor Liaison, or his/her designee, shall review the protest and render a decision as soon as possible. The Competitor Liaison will attempt to give all interested parties an opportunity to comment or provide input.

If a protest review is denied the protest fee will be forfeited.

If a driver is questioned regarding any incident or protest and provides misleading information that driver and or team maybe be subject to penalties including forfeiture of championship points.

10.4. COMPETITION APPEALS

Once a protest has been reviewed and denied, the driver will have the right to file a post event regarding the decision if the following conditions have been met.

An appeal must be filed within 24 hours of the final battle of the event.

The appeal must be professional and in writing presenting the facts of the case and any additional information or arguments not stated in the original protest.

Any outside and or public discussions regarding the incident prior to the appeal process will void.

Due to time constraints and the year-end awards banquet, appeals may not be reviewed concerning decisions at the final events of the year.

Send appeals via email to Kevin@formulad.com

GLOSSARY

Angle - The difference between the course direction and the direction in which the vehicle is pointing.

Bobble - When a vehicle is in a sustained drift and there is a slight loss or increase in angle, followed quickly by a return to the initial position.

Bye Run - Bye Run is a non-judged qualifying run to prove that the mechanical condition of the vehicle is ready for competition.

Chase - The vehicle that follows at the beginning of a tandem battle.

Chaseable Lead - A chaseable lead run is a run that gives the chase driver a fair chance to fulfill their responsibilities. A chaseable lead involves the following:

- 1. The lead driver maintains the dictated pace throughout the course.
- 2. The lead driver generally adheres to the MOMENTUM MAP,
- 3. The lead driver fills the majority of the outside zones and generally achieve inside clipping points.
- 4. The lead drivers dictates and expresses control throughout the entire course.

Please note that a chaseable lead is not only required in tandem competition, but also during each driver's qualifying runs. Failing to do the aforementioned may result in judging penalties.

Chicane - Is offset in the lead vehicle's lane outlined with cones to make it visible to all drivers. The chicane is in place to slow the lead driver down off the line and allow the chase driver to maintain proximity down the straight away leading up to initiation.

Collision - is defined as when a vehicle touches another vehicle and/or part of the course and is interrupted in line and angle.

Commitment - How consistent a driver can be while negotiating the course in terms of throttle application, maintaining pace and using momentum to fill outside zones and touch & go areas. Commitment also refers to the level of confidence and dedication displayed by the driver when approaching course edges and course barriers, keeping in mind the use of throttle, pace and momentum mentioned above.

Competition timeout - are to maintain safety in the competition, teams may call for a Competition Timeout to make any necessary repairs. Competition Timeout's are allowed for a maximum of five (5) minutes.

Contact - is defined as when a vehicle touches another vehicle and/or part of the course and generally stays uninterrupted in line and angle.

Correction - When a driver uses the hand brake to adjust the angle or the line of their vehicle when either are poor.

Debead - a term used to describe a tire the is no longer being properly beaded or seated on a wheel.

Decel - A visual change in the vehicle's forward momentum

Drifting - Drifting is a driving technique in which a driver breaks the rear wheels out of a gripping position and counter-steers the vehicle around a course marked by clipping points, clipping zones and touch & go areas. Judges dictate the desired line throughout the course, highlight specific areas of importance and determine the score each driver earns as they attempt to qualify for the main competition. Once drivers have earned their position in the competition bracket, drivers compete against each other two at a time on the same course. Judges determine the winner and which driver moves onto the next bracket.

Driver's Meeting - A time when all of the drivers competing in an event must convene at one location to receive vital safety, competition, judging and scheduling information pertinent to the event in question. Driver's meetings are mandatory and must be attended by the driver and one team member, with the driver being fully suited.

Fluidity - refers to the rotation of the vehicle on its own axis during initiation and transitions between turns. Ideally the rotations should be quick, smooth and accurate. Once at angle, the vehicle should remain settled and in control until the next transition.

Hard card- refers to the credential for entry to "hot areas" and required for everyone working on a vehicle during the duration of the event.

Inside Clipping Point - A point on the course, generally on the inside of a corner, that has been clearly marked and is used as a reference for both the line and angle judges to judge competency in their respective criteria. Drivers are required to pass by the cone with their front bumper as closely as possible to receive a score from the line judge, while the angle judge will score each vehicle's angle as it passes by each of the clipping points on-course.

Initiation - The act of breaking rear wheel traction while increasing the angle of the vehicle in relation to its direction of travel, while adding counter-steer to maintain the angle attained. Techniques include clutch kicking, pulling the hand brake, weight transfer, and a combination of two or more of these techniques.

Interference – Any action by a driver that results in the other driver from completing a run unimpeded.

Judges - There are 3 official Formula Drift judges that attend each round of the Formula Drift Championship series. Each judge is responsible for one aspect of the judging criteria (line, angle or style) during qualifying; these responsibilities rotate among the 3 judges throughout the season. The judges are responsible for relaying the desired line, angle and style requirements to the drivers during the driver's meetings, which they then use to dissect each qualifying run. During tandem battles, they watch both lead and chase drivers compete against one another to determine a winner.

Knockout Qualifying Format (KQF) - The qualifying format used with 23 or more drivers present. The lowest 8 scored drivers on run one (Knockout 8 drivers) will have to run a second qualifying run to determine their Top 32 bracket position.

Last Chance Bracket (LCB)- Used during Single Run Qualifying (SRQ) after run one has filled the Top 14 bracket positions. LCB is an 8 car tandem bracket used for filling the two remaining position in a Top 16 bracket.

Latest initiation point - is the point at which the vehicle must be sideways. It is marked by single standing cone in the "3, 2, 1" cone sequence.

Lead - The vehicle that is leading at the beginning of a tandem battle.

Line - The ideal trajectory to be driven by the competitors throughout the course as described by the judges during the driver's meetings. The ideal line will be indicated with clipping points, clipping zones and touch & go areas throughout the course.

Match - a term used in tandem competition that is generally applied to Angle. Example: The judges want the chase driver to "match" the angle of the lead driver or show dominance by bettering the angle, where possible.

Mimic - a term used in tandem competition that is generally applied to the Line criteria because the judges want the chase driver to follow the location, timing, and rate of rotation during transition of the lead driver, in order to have the best, most exciting tandem action.

Momentum Map - provides a graphical representation of the "MOMENTUM ZONES" on the course where the judges allow the lead vehicle to make a visible change in momentum of the vehicle.

One More Time (OMT) - Occurs due to lack of a majority vote from the judges. The tandem battle that received the OMT vote from the must run the tandem battle again until the result is a majority vote decision. One More Time (OMT) calls are not intended for poorly executed tandem battles. The judges reserve the right to make a judgment call on battles that contain a multiple variety of mistakes and/or deductions and declare a winner.

Opposite Drift - When a vehicle attains angle in the opposite direction of what is stipulated for that area of the course.

Outside Zone - An area, generally on the outside of the course along the edge of the pavement or along a wall or barrier, that has been clearly marked and is used as a reference for both the line and angle judges to judge competency in their respective criteria. Drivers are required to place the rear of their vehicle in between the cones for the length of the zone while in drift to receive a score from the line judge, while the angle judge will score each vehicle's angle as it passes by each of the clipping zones on-course.

Pass - When a chase vehicle goes by a lead vehicle during a tandem battle. A pass is only considered legal if it was performed at a clipping point, the lead vehicle was offline and if the chase vehicle remained on the line stipulated in the driver's meetings. The pass is considered complete once the chase vehicle has fully passed the lead vehicle.

Proximity - a term used in tandem competition that is generally applied to the distance between the Lead vehicle and the Chase Vehicle. Example: The chicane is in place to slow the lead driver down off the line and allow the chase driver to maintain proximity down the straight away leading up to initiation.

Qualifying - To determine the competition order at each event, drivers must complete two nonconsecutive single-vehicle runs on the course in reverse order of current rank in the Championship. Drivers are judged based on their ability to demonstrate a mastery of the line, angle and style requirements as described in the driver's meetings at each event.

MOMENTUM ZONES - Areas on the course where the judges allow the lead vehicle to make a visible change in momentum of the vehicle.

Restart - Restart is used for chicane or start line violations. Restart is relayed to the drivers via a flagger or restart light. Upon a restart driver's return to the start line in the same positions and rerun the halted run.

Run - A run of a drift course, whether in qualifying or tandem competition.

Sighting lap - A non-judged run which allows drivers to gauge the changes in course condition. Commonly used when the course condition changes from dry to wet without a previous wet practice session. Immediately following the sighting lap will be a qualifying or competition run. If the vehicle cannot immediately make the qualifying or competition run, a Competition Timeout will be called if they choose not to forfeit that run.

Single Run Qualifying (SRQ) - The qualifying format used when 22 or less drivers are present. Run one populates the Top 14 bracket positions. The remaining drivers compete in an 8 car LCB to populate the two remaining positions in the Top 16 bracket.

Straight - When a vehicle loses angle to the point that it is traveling in the direction in which it is pointing and the driver must reinitiate to continue drifting.

Style - Style is comprised of 2 separate criteria: Fluidity and Commitment.

Tandem - When two vehicles are drifting on the course simultaneously.

Tandem Battle - Each tandem battle consists of 2 runs, giving the drivers the opportunity to be in both the lead and chase positions. For the first run, Driver A is in the lead position, with Driver B in the chase position. The second run consists of Driver B in the lead position and Driver A in the chase position. During each run, the lead driver must adhere to the qualifying requirements as laid out by the judges in the driver's meetings, while the chase driver must mimic the lead driver's line, angle, pace and transitions throughout the course, while staying in close proximity. Judges vote for the driver that that they think performed best in both the lead and chase positions.

Touch & Go - An area, generally on the outside of the course along the edge of the pavement or along a wall or barrier, that has been clearly marked and may be used as a reference for both the line and angle judges to judge competency in their respective criteria. Unlike an outer clipping zone, which needs to be filled entirely by the rear of the vehicle, a touch & go area only requires the driver to briefly "touch" the area between the cones with the rear of the vehicle, as the name implies.

Transition - The act of rotating a vehicle from a high degree of angle in one direction to a high degree of angle in the opposite direction without stopping the rotation at any point in between.

Unchaseable Lead - An unchaseable lead run does not give the chase driver a fair chance to fulfill their responsibilities. An unchaseable lead run may involve some or all the following:

1. The lead driver varies pace unpredictably or not as described on the course.

2. The lead driver does not adhere to the MOMENTUM MAP, whether due to driver error or vehicle malfunction or trying to get away from the chase driver by cheating one or more of the lead driver responsibilities.

3. The lead driver missing the majority of the outside zones and/or inside clipping points.

4. The lead driver is out of control or erratic throughout the course.

Please note that a run can be deemed "unchaseable" in qualifying just as it can in tandem competition.

Additionally, an Unchaseable lead can be more consequential to a lead driver in tandem if the chase driver is within relative proximity and affects (or seemingly affects) the chase driver.

An Unchaseable lead is always a negative for the lead driver, but the degree to which the judges apply judging penalties can be/or will be dictated by the actions that affect the chase driver

Warm-up - An allocated amount of track time for vehicle testing prior to the start of competition.

FORMULA

EVENT: _____

DRIVER NAME:

SIGN:

VEHICLE ELIGIBILITY UNDER PROTEST (IF APPLICABLE) DRIVER:_____ CAR #:_____

BATTLE UNDER PROTEST: (IF APPLICABLE)

vs.

BRIEF DESCRIPTION OF YOUR PROTEST:

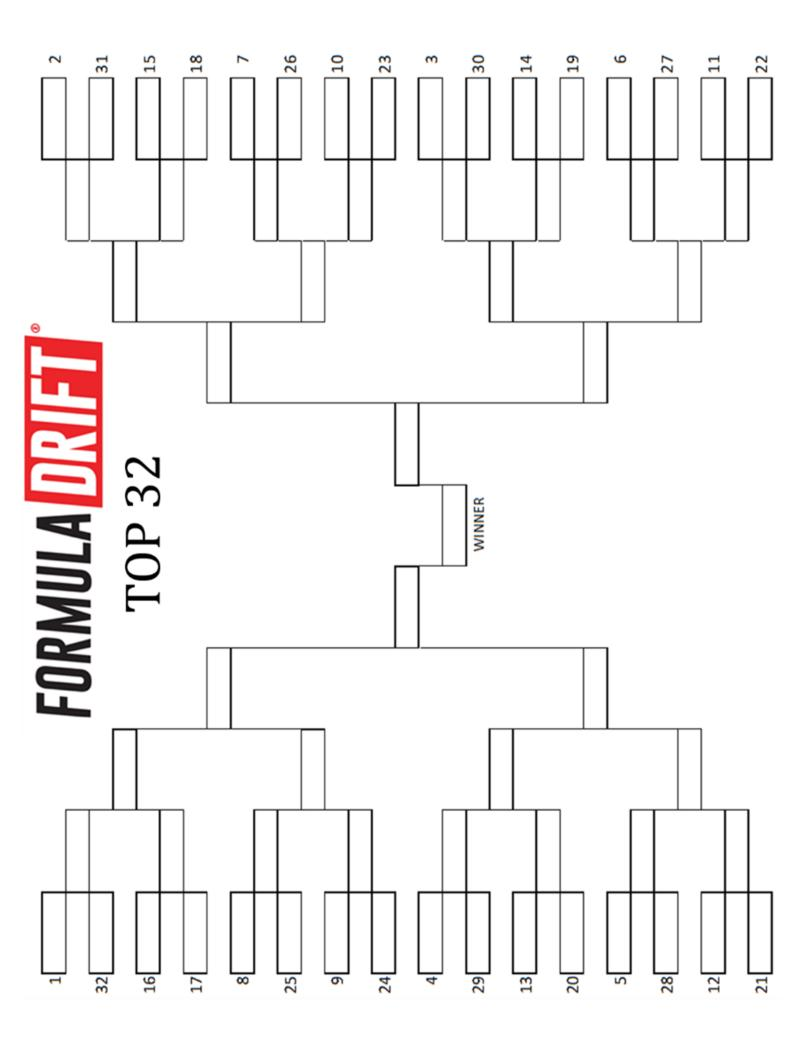
RULEBOOK SECTION IN PROTEST:

PROTEST TIME LIMITATION:

All Protests must be submitted to the driver's steward prior to the results being announced of the directly following battle.

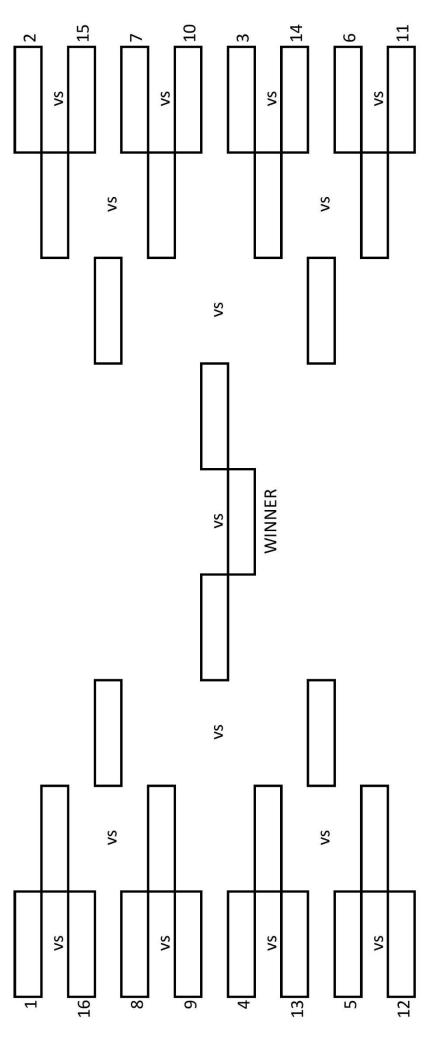
Competition Round	Protest Fee
TOP 32	\$250.00
TOP 16	\$250.00
TOP 8	\$50.00
TOP 4	\$50.00

Any outside and or public discussions regarding the incident prior to the appeal process will void the appeal.

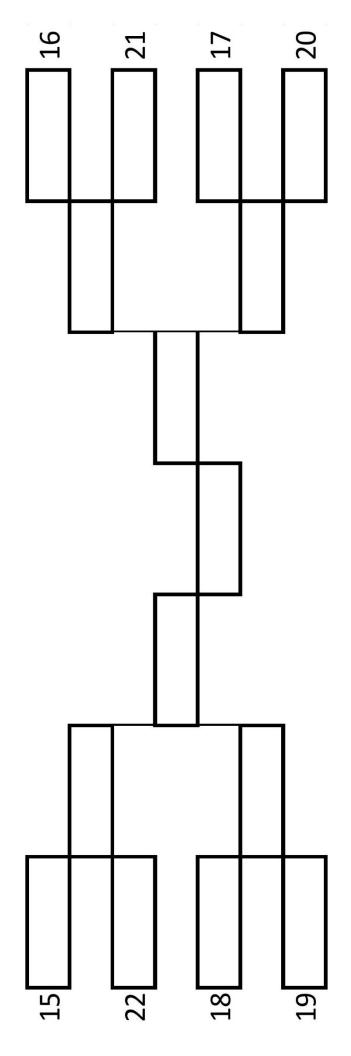




TOP 16







TANDEM JUDGING EXAMPLES

The situations below are examples to demonstrate how the judges break down each tandem battle and take each driver's actions into account to find a winner.

DRIVER NAME	RUN 1	RUN 2
Driver A	Lead: Filled all zones, good angle, missed clip 2	
	Chase: Mid proximity, ran lower line outside zone 1, good on outside zone 2	

\mathbf{D} :	~	5
ГΙ	gure	3

Example after run 1 (Figure 5) and the judges notes

DRIVER NAME	RUN 1	RUN 2
Driver A	Lead: Filled all zones, good angle, missed clip 2	Chase: Great proximity, aggressive
Driver B	Chase: Mid proximity, ran lower line outside zone 1, good on outside zone 2	Lead: Missed zone 1, one wheel off outside zone 2, good on clip 2

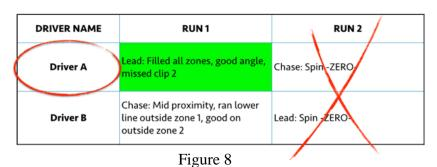


Example after run 1 and 2 (Figure 6) and the judges notes

DRIVER NAME	RUN 1	RUN 2
Driver A	Lead: Filled all zones, good angle, missed clip 2	Chase: Great proximity, aggressive
Driver B	Chase: Mid proximity, ran lower line outside zone 1, good on outside zone 2	Lead: Missed zone 1, one wheel off outside zone 2, good on clip 2

Figure 7

Example of the decision making process after a completed battle. (Figure 7)




In the event of two unrelated INCOMPLETEs from both drivers on the second run, that run is considered a tie, as neither driver was able to complete the run and earn an advantage. (Figure 8) In this case, the

judges will refer to the first run to establish a winner.

DRIVER NAME		RUN 1	RUN 2
Drive	r A	Lead: Filled all zones, good angle, missed clip 2	Chase: Spin -ZERO-
Drive	er B	Chase: Mid proximity, ran lower line outside zone 1, good on outside zone 2	Lead: Missed zone 1, one wheel off outside zone 2, good on clip 2

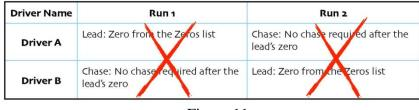
Figure 9

In the event of an INCOMPLETE from one of the drivers during a run due to a mistake from the "tandem INCOMPLETEs" list, the other driver will be given the win unless a major mistake was made on his/her part during the previous run. (Figure 9) In this case the complete loss of control resulting in an INCOMPLETE from Driver A on run 2 is enough to give Driver B the overall win





In the event of INCOMPLETEs from both drivers on the chase run, neither driver was able to complete the chase run and earn an advantage. (Figure 10) In this case, the judges will refer to the lead runs to establish a winner. If either one of the lead runs was interfered by the chase driver (contact, collision, etc) and Lead Driver is impeded from completing the run, the Judges will only compare both of the lead runs up to the point of the interference for BOTH drivers. The driver that interfered will not have his/her entire lead run judged. Both lead runs will only be judged up to the point of the interference.





In the event of INCOMPLETEs from both drivers on the lead run, as neither driver was able to complete the lead run and allow the other driver to chase. (Figure 11) In this case, the judges may declare a One More Time.

RECORD OF REVISIONS

Release	Section	Update
2.0	1.	All rulings made in competition will use this rulebook as a guideline. In the event that a situation occurs in competition that is not covered specifically by these regulations, Formula DRIFT official and judges will use their best effort to make a ruling that is consistent with the spirit of these rules and regulations. Judging in Formula DRIFT is not concerned with vehicle model, vehicle build or vehicle tires as factors in judging. Formula
		DRIFT judging is concerned with the visual attitude and visual behavior of the car on track. Judges reserve the right to add additional incompletes for specific tracks. These will be discussed during the drivers
2.0	3.3 / 4.3	 meeting of that event. A mix of multiple mistakes that could be classified as an Unchaseable Lead The number of tires off course that will receive an Incomplete are specific to each track will be discussed during the drivers meeting of that event.
2.0	4.2	MOMENTUM ZONE, the lead driver must run an Chaseable Lead run.
2.0	6.	In the event that a chase driver debeads a rear tire due to contact or collision avoidance with the lead driver, the chase driver may change his rear tires. The lead driver may also change his rear tires
2.0	Glossary	Decel – A visual change in the vehicle's forward momentum Interference – Any action by a driver that results in the other driver from completing a run unimpeded.
2.0	TANDEM JUDGING EXAMPLES	Figure 10- If either one of the lead runs was interfered by the chase driver (contact, collision, etc) and Lead Driver is impeded from completing the run, the Judges will only compare both of the lead runs up to the point of the interference for BOTH drivers. The driver that interfered will not have his/her entire lead run judged. Both lead runs will only be judged up to the point of the interference.





FORMULA DRIFT HOLDINGS LLC 2161 GUNDRY AVENUE SIGNAL HILL, CA 90755

+1-562-901-2600

WWW.FORMULAD.COM FACEBOOK: /FORMULADRIFT TWITTER: @FORMULADRIFT INSTAGRAM: @FORMULAD