CHINA TOWER CORPORATION LIMITED 中國鐵塔股份有限公司

(A joint stock company incorporated in the People's Republic of China with limited liability) Stock Code : 0788

5G

Resource Sharing for an Intelligent Future


Annual Report 2020





Incorporated in Beijing on 15 July 2014, China Tower Corporation Limited ("China Tower") was listed on the Main Board of the Hong Kong Stock Exchange on 8 August 2018 (Stock Code: 0788.HK), raising approximately HK\$58.8 billion. On 10 December 2018, the Company officially became a constituent stock of the Hang Seng Index Series.

As the world's largest telecommunications tower infrastructure service provider, the Company adheres to the sharing philosophy and strives to become a growth and value creation enterprise with the most potential among its international peers. With site resources across 31 provinces, municipalities and autonomous regions in the PRC, the Company has engaged further in resource sharing. To satisfy the increasing wireless network coverage demand from telecommunications service providers (TSPs) and needs from customers in other industries, the Company endeavors to provide superior services in its traditional tower business and indoor Distributed Antenna System (DAS) business for telecommunications industry, as well as in Transsector Site Application and Information (TSSAI) business and energy operation business for customers from various industries across wider society. As of the end of December 2020, the Company operated and managed 2.023 million tower sites, and its total assets amounted to RMB337,380 million. The Company served over 3.361 million tenants with an increasing tenancy ratio of 1.66, showing a continuous improvement in site co-location efficiency.



CONTENTS

Performance Highlights	2
Shareholding Structure	5
Chairman's Statement	8
Management Discussion and Analysis	16
	I
Profiles of Directors, Supervisors and Senior Management	30
Report of the Directors	43
	T
Report of the Supervisory Committee	70
Corporate Governance Report	72

Shareholder Information

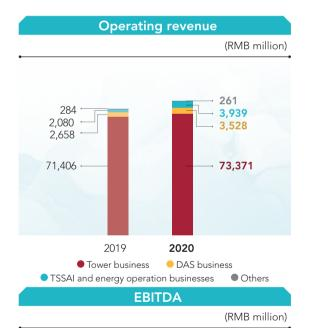
92	Independent Auditor's Repor
96	Consolidated Statement of Comprehensive Income
97	Consolidated Balance Sheet
98	Consolidated Statement of Changes in Equity
99	Consolidated Statement of Cash Flows
100	Notes to the Consolidated Financial Statements
164	Financial Summary
166	Corporate Information
167	Definitions

CHINA TOWER CORPORATION LIMITED

Performance Highlights

RMB million	2020	2019	Change
Operating revenue	81,099	76,428	6.1%
of which			
Tower business	73,371	71,406	2.8%
DAS business	3,528	2,658	32.7%
TSSAI and energy operation businesses	3,939	2,080	89.4%
Others	261	284	-8.1%
Operating profit	12,012	11,281	6.5%
EBITDA ¹	59,527	56,696	5.0%
Profit attributable to owners of the Company	6,428	5,222	23.1%
Capital expenditures	37,122	27,123	36.9%
Cash flow from operating activities	57,548	49,935	15.2%
Earnings per share (RMB Yuan)	0.0368	0.0297	23.9%

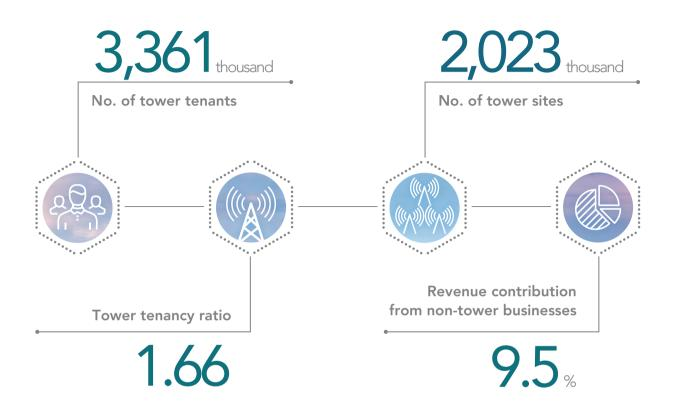
Note 1: EBITDA is calculated by operating profit plus depreciation and amortization.











Key operational data

Indicator	Unit	As of the end of 2020	As of the end of 2019	Change
Number of tower sites	'000	2,023	1,994	1.5%
Number of TSP tenants	'000	3,175	3,063	3.7%
TSP tenancy ratio	Tenants/sites	1.57	1.54	1.9%
Area of buildings covered by DAS business	Million square meters	4,060	2,570	58.0%
Length of subways covered by DAS business	Kilometer	5,881	3,370	74.5%
Length of high-speed railway tunnels covered	Kilometer	6,821	5,318	28.3%
by DAS business				
Tenancy ratio	Tenants/sites	1.66	1.62	2.5%
Average annual revenue per site ¹	RMB Yuan/year	38,026	37,407	1.7%

Note 1: Average annual revenue per site = (revenue from tower business + revenue from TSSAI business)/[(number of tower sites at the beginning of the period + number of tower sites at the end of the period)/2)].

Corporate Recognition



ANNUAL REPORT 2020

Shareholding Structure





Supporting Wireless Communications Network Coverage

Chairman's Statement

RESOURCE SHARING FOR AN INTELLIGENT FUTURE

8



In 2020, the Company coordinated COVID-19 pandemic prevention and control activities, as well as promoted our operational development. We deepened development of resource sharing and seized the opportunities arising from accelerated 5G network construction by promoting our "One Core and Two Wings" (一體兩翼) strategy to further strengthen our core competencies. As a result, our operations gained fresh vitality and our overall performance maintained stable.

Tong Jilu *Chairman of the Board*

Financial Performance

Our revenue maintained stable and healthy growth in 2020 while profitability continued to improve. Our operating revenue for 2020 recorded a 6.1% year-on-year increase to reach RMB81,099 million; our EBITDA¹ amounted to RMB59,527 million, with a 73.4% EBITDA margin². Profit attributable to owners of the Company totaled RMB6,428 million, up by 23.1% over the previous year, with a net profit margin of 7.9%.

Our cash flow remained strong while the debt leveraging level was stable and healthy. Net cash generated from operating activities amounted to RMB57,548 million in 2020. Capital expenditures amounted to RMB37,122 million, while our free cash flow³ reached RMB20,426 million. As of 31 December 2020, our total assets reached RMB337,380 million and interest-bearing liabilities amounted to RMB112,871 million, with a gearing ratio⁴ of 36.7%.

Aligned with our commitment to providing good returns to our shareholders, the Board of Directors recommends to pay a final dividend of RMB0.02235 (pre-tax) per share for the year ended 31 December 2020, equivalent to a payout ratio of 68% of our annual distributable net profit.

Business Performance

In 2020, we fully focused on implementing the "One Core and Two Wings" strategy to enhance our advantage on resource sharing and strengthen our core competitiveness. Our TSP business experienced stable and healthy growth, while the TSSAI and energy operation businesses expanded rapidly.

Note 1: EBITDA is calculated by operating profit plus depreciation and amortization.

Note 2: EBITDA margin is calculated by dividing EBITDA by operating revenue, and multiplying the resulting value by 100%.

Note 3:

Note 4:

Free cash flow is the net cash generated from operating activities minus the capital expenditures. Gearing ratio is calculated as net debts divided by the sum of total equity and net debt, then multiplied by 100%. Net debt is calculated as the amount of interest-bearing liabilities minus the amount of cash and cash equivalents.

Supporting 5G network construction efficiently and maintaining stable growth in TSP business

In 2020, in view of the accelerated 5G network deployment and the scaling of 5G construction, we strengthened the market-oriented approach with customer demands and 5G new features in mind. We continued to drive resource sharing by making full use of both existing resources and social resources and stepping up technological and product innovation to drive construction and service model transformation. By accelerating the implementation of our integrated wireless communications coverage solutions, we were able to meet customer demands with cost-effective, intensive and high-performing network coverage solutions. Our competitive advantages in low cost, high efficiency and quality services were further reinforced, supporting the stable growth of our TSP business.

As of the end of 2020, we managed a total of 2.023 million tower sites, representing an increase of 29,000 compared to the end of 2019. The number of TSP tenants reached 3.175 million, representing an increase of 112,000 compared to the end of 2019. Our TSP tenancy ratio reached 1.57. With regard to our DAS business, we had covered buildings with a cumulative area of 4,060 million square meters, while high-speed railway tunnels and subway coverage totaled a cumulative length of 12,702 kilometers.

In 2020, our TSP business revenue reached RMB76,899 million, or a 3.8% increase year-on-year, among which tower business revenue increased by 2.8% to RMB73,371 million, while DAS business revenue increased by 32.7% to RMB3,528 million.

Fostering competitive advantages to accelerate the growth of Two Wings business

Developing through sharing and collaboration is our founding principle, which has enabled us to fully leverage our resources and strengths to promote product innovation and better platform operation in key sectors. The Two Wings business maintained a good development momentum and has become important driver for revenue growth and value enhancement. In 2020, the Two Wings business recorded revenue of RMB3,939 million, or a year-on-year increase of 89.4%.



The TSSAI business sustained rapid growth. Along with the accelerated pace of informatization across society, we captured timely opportunities to develop two types of services around resource sharing and data information. Targeting key clients in important sectors relating to national economy and people's livelihoods, such as environmental protection, forestry, lands, water resources, we enhanced our integrated information service abilities and continued to deliver rapid growth in our TSSAI business. In 2020, revenue generated from our TSSAI business reached RMB3,004 million, or a year-on-year growth of 59.2%.

The energy operation business achieved considerable breakthrough in scale. Leveraging the advantage of our site resources and expertise in securing power supply and operation, we have taken proactive steps to expand socialized energy application and services. In 2020, aligned to our core business segments of battery exchange and power backup, we enhanced our product platform, expanded our customer base and built our brand advantages. While building up our market competitiveness, we achieved initial breakthrough in scale. As of 31 December 2020, we have cumulatively developed 301,000 paid users for our battery exchange services. In 2020, our energy operation business generated revenue of RMB935 million.

Corporate Governance and Social Responsibility

We were committed to developing corporate governance systems and implementing normative and effective governance mechanisms to enhance corporate governance. We placed great emphasis on comprehensive risk management and worked to improve our internal control and legal compliance systems on an ongoing basis to strengthen risk prevention and control, thus building a strong foundation to safeguard the Company's sustainable development.

Our proactive approaches to fulfilling corporate social responsibilities and obligations and to promoting harmonious development of the Company and the society have won us wide recognition. In 2020, we spared no effort in safeguarding the urgent communications network construction during emergency and disaster relief missions, such as throughout the flood season and in the fight against COVID-19 epidemic. We implemented multiple measures to support emergency communications and ensure the smooth running of the network. In addition, we have invested in setting up and maintaining base stations in remote areas to effectively support TSPs in providing inclusive services. This was particularly important during the pandemic outbreak as we helped teaching staff and students in remote mountainous regions to overcome difficulties in having online lessons due to poor network coverage. We also contributed to poverty alleviation and rural revitalization in great efforts by exploring new and more precise poverty alleviation models and promoting IT applications. To put new development philosophy into practice, we drove energy saving and emissions reduction through the use of clean energy, which contributed to the energy optimization and green and low-carbon development of the wider community.



Outlook

Looking forward, we will seize the opportunities to achieve the goal of building an enterprise with the best potential for growth and value creation. We will continue to uphold our resource sharing to promote stable revenue growth and enhance the value of our Company, and to achieve high-quality development featured "One Core and Two Wings" strategy.

Reinforcing core advantages to maintain stable growth of TSP business

Surrounding the scaling construction of 5G network, we will adapt to the changing internal and external operating conditions and leverage the positive policies to further enhance our competency on resource coordinating and sharing, in order to create value for the industry and our customers to achieve success for all. Sharing will remain the guiding principle of our development, which will include the wide use of our existing resources and social resources to deepen sharing within the industry and expand scope of sharing. We aim to turn our resource advantage into an edge to deliver high-quality growth. We will focus on customer demand and promote market-oriented development to innovate construction and service model and deploy resources precisely to improve integrated wireless communications coverage solutions. Through supporting TSPs with intensive and cost-effective wireless network construction, we are committed to becoming a first-class integrated communications infrastructure service provider in the world.

Capturing strategic development opportunities to accelerate the growth of Two Wings business

In view of the accelerated development of the digital economy and new energy sectors, we will unleash the synergies of resource sharing to play an active role in servicing the informatization of society and promoting new energy application. In terms of our TSSAI business, we will build on the overall trend of accelerated transformation of digitalization and intelligence in social governance and make use of our core resources and capabilities to step up research and development investment and collaboration within the ecosystem. We will make efforts to provide an information applications and products portfolio, supported by our video surveillance, data collection and field supervision platform. We will develop mid- and high-point monitoring into a competitive core business to support national economy and people's livelihoods, as well as advance the informatization of society. We are committed to becoming an information application service provider, building on our strong "Digital Tower". With regard to our energy operation business, we will again adhere to the principle of resource sharing and coordinating and focus on key segments, while collaborating with partners along the industry chain and accelerating product upgrade and innovation. We will further improve our platform support capability and enhance our customer experience. These approaches will help foster a low-cost and differentiated competitive advantage to promote the scale of the business, and support us in becoming a service provider of new energy with core competitiveness.

Furthering innovation and transformation to fuel the Company's further development

We further adhere to technological innovation in leading the growth of our Company with strategies. Going forward, with the implementation of "One Core and Two Wings" strategy, we will continue to optimize our innovation system and mechanism through research and development of new technologies, new products and new applications in areas such as DAS sharing, 5G power access solutions, tower models and masts application, tower monitoring, edge computing, intelligent battery monitoring, to drive innovation and empower our business. Meanwhile, we will continue to develop an intensive and efficient operation and management mechanism, optimize business processes and strengthen IT support, all with an aim to achieve a more digitalized and intelligent operation and management model as well as to future-proof the operation of our platform and enhance the efficiency and benefits of our asset management. In terms of talent development, we will continue to introduce incentive schemes that are competitive in the market, to nurture a culture of efficiency and value creation and optimize resource deployment. We will channel resources to key roles and positions as well as to highly skilled talent, to motivate our staff, encourage an innovation mindset and boost growth across the Company.

Finally, on behalf of the Board, I would like to express my sincere gratitude to our shareholders, customers and the wider public for your support, and to our employees for your hard work and dedication.

Tong Jilu *Chairman*

Beijing, China, 8 March 2021







SHARING IN THE WIDER SOCIETY

Video Surveillance + Data Collection + Field Supervision

TSSAI business revenue grew 59.2%

Management Discussion and Analysis

- Business Overview

(Expressed in RMB unless otherwise indicated)



Overview

In 2020, the Company further implemented its "One Core and Two Wings" strategy. Our overall operating revenue maintained healthy and steady growth, with the TSP business growing continuously and the Two Wings business achieving scaled development.

Key operational data

Indicator	Unit	As of the end of 2020	As of the end of 2019	Change
Number of tower sites	[′] 000	2,023	1,994	1.5%
Number of TSP tenants	'000	3,175	3,063	3.7%
TSP tenancy ratio	Tenants/sites	1.57	1.54	1.9%
Area of buildings covered by DAS business	Million square meters	4,060	2,570	58.0%
Length of subways covered by DAS business	Kilometer	5,881	3,370	74.5%
Length of high-speed railway tunnels covered	Kilometer	6,821	5,318	28.3%
by DAS business				
Tenancy ratio	Tenants/sites	1.66	1.62	2.5%
Average annual revenue per site ¹	RMB Yuan/year	38,026	37,407	1.7%

Note 1: Average annual revenue per site = (revenue from tower business + revenue from TSSAI business)/[(number of tower sites at the beginning of the period + number of tower sites at the end of the period)/2)].

ANNUAL REPORT 2020



Management Discussion and Analysis – Business Overview







CHINA TOWER CORPORATION LIMITED

Management Discussion and Analysis - Business Overview



Supported 5G construction and maintained stable and healthy growth in TSP business

In 2020, in response to opportunities brought about by the accelerated deployment and scaled construction of 5G networks, we fully leveraged our resource advantage to promote resource sharing and improve our integrated wireless communications coverage solutions. We actively canvassed policy support from national commissions and ministries as well as from local governments at all levels to further strengthen our core competitiveness in terms of low-cost, high-efficiency and quality services. By doing so, the company maintained the stable growth of its TSP business and further cemented its position as the major force supporting the construction and operation of telecommunications infrastructure in China.

Tower business: With a culture of efficiency and value creation, the Company proactively coordinated existing resources and social resources to prioritize co-location over new construction. We innovated our products and construction plans to accommodate 5G network deployment. By leveraging integrated wireless communications coverage solutions, we enriched our integrated service offerings, which cover ancillary facilities for towers and power supply, power access to city grids, signal transmission and facility maintenance, to satisfy customer demand in

a centralized and efficient manner. In 2020, we built a total of 501,000 5G base-station projects, with the cumulative number reaching 766,000, of which, 97% were satisfied by renovating existing sites.

As of the end of 2020, the Company managed a total of 2.023 million tower sites, representing an increase of 1.5% from the previous year. We gained 112,000 new TSP tenants, bringing the total number to 3.175 million, representing an increase of 3.7% year-on-year. Our TSP tenancy ratio reached 1.57.

With customer demand in mind, the Company continued to improve the quality of its maintenance services to increase customer satisfaction. As a result, our service disruption ratio caused by power failure reduced to 4.7%, a 9.6% decrease from 2019; 99.5% of our standard tower sites and 99.7% of our high-level tower sites met industry continuous power supply standards.

DAS business: Leveraging our strength in coordinating site entry, we unleashed the cost advantage of our passive DAS products and flexibly combined active and passive DAS networking models to provide customers with diverse indoor coverage solutions for a range of key scenarios, such as high-speed railways, subways, large venues and commercial complexes, maintaining the rapid growth of our DAS business.

Management Discussion and Analysis – Business Overview



As of the end of 2020, our DAS business covered buildings with a total area of 4,060 million square meters, up by 58.0% over the previous year. We also covered 5,881 kilometers of subways and 6,821 kilometers of high-speed railway tunnels, up by 74.5% and 28.3%, respectively, from the year before.

Forged core competencies for Two Wings to take off

Supported by its advantages in resource sharing and collaboration, as well as its intensive and efficient operations, the Company seized opportunities to extend its sharing philosophy to social scenarios and actively promoted the development of its information application and new energy application services. The Two Wings business was able to ride the momentum of growth and turned into an important driver for revenue growth and value enhancement for the Company.

TSSAI business: Leveraging our telecommunications tower resources across the country, along with our expertise in efficient operations and maintenance, we further enhanced our operational platform and product portfolio, strengthened collaborations within the industry ecosystem and rapidly increased our competencies in providing and possessing integrated information. We put emphasis on serving government and corporate customers who are pivotal to the national economy and people's livelihoods, achieved scaled breakthroughs in data information service represented by our mid- and high-point monitoring business, and promoted the continuous and rapid development of our TSSAI business. We also strengthened our integrated platform support for resource sharing and data information services. Focusing on key customers, we improved our key product portfolios covering video surveillance, field surveillance, and edge computing. By doing so, we fulfilled the information application demand from various sectors, including environment and water resources, seismology and emergency response, land, agriculture and forestry, transportation and petroleum, satellite positioning and the Internet of Things, achieving rapid and high-quality growth for our TSSAI business. In 2020, the revenue of our TSSAI business reached RMB3,004 million, representing an increase of 59.2% compared with 2019. As of the end of 2020, more than 150,000 of our tower sites were equipped with TSSAI applications, ranging from the environment to meteorology, seismology, transportation and satellite. The number of tower sites equipped with our video surveillance service had exceeded 30,000.

CHINA TOWER CORPORATION LIMITED

Management Discussion and Analysis - Business Overview



Energy operation business: Leveraging our expertise in ensuring power supply, we furthered resource sharing and collaboration and promoted innovation in our IoT applications. Focusing on key business segments such as battery exchange and power backup, we deepened partnerships along the industrial chain, expedited product iteration and innovation, and optimized operational platforms. Initially, we developed our competitive advantages in providing differentiated products and services at low cost. We were able to scale up the business and foster positive growth momentum. In 2020, the revenue of our energy operation business amounted to RMB935 million. In particular, we launched our battery exchange service in major cities across China and accumulated more than 300,000 users. In terms of our power backup business, we have built 12,000 power backup sites and formed extensive collaborations with national and regional commercial banks, medical organizations, transportation management departments, petroleum and petrochemicals companies as well as small- and medium-sized IT shelter operators.

Focused on efficiency for more effective asset utilization

Our expertise and efficiency in asset operations laid a solid foundation for implementing our "One Core and Two Wings" strategy, as well as enhancing our Company's value and ensuring its high-quality sustainable development. In 2020, we strived to better manage our assets throughout their life cycle, promoting delicate operations management regarding the availability, service life and utilization efficiency of facilities and devices. By doing so, we achieved efficient resource allocations and reduced asset idling and wastage, bringing out the full value of our assets to increase business efficiency and benefits. We also strived to speed up the digital transformation of our operations management system. Leveraging our nationwide unified operations supervision system, we were able to optimize our data analytics capability in a data-intensive way, which effectively presented the production parameters and utilization status of our assets, in order to intelligently manage efficient production, operations and decision-making.

Management Discussion and Analysis – Business Overview



We also strengthened the efficiency of our investment management to ensure that our investment scale matched our development. Meanwhile, we optimized project management processes and increased resource allocation efficiency, with a view to achieving high-quality and sustainable development.

Extended collaboration to foster a supportive development environment

In 2020, in view of the opportunities presented by China's "Cyberpower" and "5G Infrastructure" strategy, the Company proactively sought policy support and promoted the sharing of public resources, simplified administrative approval procedures, and reduced electricity charges, to encourage governments at all levels to introduce regulations on the construction of communications infrastructure for buildings, which in turn enhanced the value of the telecommunications infrastructure industry. We formed extensive collaborations with external parties to explore

new business opportunities. The TSSAI business established strategic collaborations with a range of governmental organizations including the Ministry of Agriculture and Rural Affairs, the Ministry of Water Resources, the China Earthquake Administration, China Meteorological Administration and the National Forestry and Grassland Administration. Leveraging the largest tower-sharing platform and video monitoring platform in China, we served customers from more than 30 key industries that have a significant impact on the national economy and people's livelihoods. By doing so, we supported the development of social governance systems and the digital economy. With regard to our energy operation business, we adhered to our sharing philosophy, sought to thrive with our partners, and leveraged our complementary strengths to create success for all. We established comprehensive, long-term and stable strategic partnerships with customers such as China Post, Meituan, SF Express, and China Construction Bank to speed up the deployment of our energy operation business.

CHINA TOWER CORPORATION LIMITED

Management Discussion and Analysis - Business Overview



Promoted efficient construction of 5G networks through technological innovation

We kept up with 5G technological evolutions and encouraged innovation in our towers, indoor DAS and power solutions, all with a view to promoting the cost-effective, rapid and large-scale deployment of 5G networks in line with TSP networking demand. Through optimizing our tower structure and meeting hosting demands, we tailored innovative low-cost tower solutions for different scenarios. We have also innovated in 5G passive DAS solutions to achieve efficient 5G coverage with lower construction costs, satisfying the DAS construction requirements for TSPs across the cost range. We fully rolled out our intelligent and modular power supply systems as well as differentiated power backup products, reducing hardware costs and the installation space required for power systems. This also supported on-demand power backup for different communications systems and TSPs to achieve low-cost construction.

Future development strategy

Going forward, we will maintain a clear focus on our sharing philosophy and enhancing efficiencies, in order to cement our core competencies, create value for customers, generate synergy within the industry and achieve high-quality development.

Management Discussion and Analysis – Business Overview

TSP business: Leveraging the opportunities presented by 5G development and our unparalleled advantage in resource coordination, we will continue to uphold our sharing philosophy, further reinforcing our core competitiveness to improve operating efficiency. We are committed to maintaining the stable and sustainable growth of our TSP business. Meanwhile, we will make full use of favorable government policies which support the rapid development of 5G to enhance resource sharing and coordination. On top of fully unleashing the potential of our existing resources, we took advantage of extensive social resources to enhance sharing and support cost-effective and large-scale 5G construction. Our sharing philosophy will also guide our DAS business. Focusing on key DAS scenarios, we will offer diverse solutions combining passive and active DAS construction models, to satisfy diversified demand as 5G network coverage is gradually extending to indoor areas. Taking into consideration the features of 5G network deployment, we will bolster technology and product innovation, and upgrade our construction and service models, to provide economical solutions that meet customers' needs with lower construction costs

TSSAI business: We can see that public services and social governance are shifting towards digital intelligence. Leveraging our core resource advantage, we will continue to sharpen our competitive edge and create value for the development of the digital economy and the informatization of society. We will step up investment in research and development, enhance collaboration within the ecosystem, and proactively make use of technologies such as big data, cloud computing, IoT, and AI to continuously increase our capability in information processing. We aim to establish an operation and support platform for "Digital Tower" as well as optimize our information application product portfolio. Our focus will be to establish a tower monitoring platform with wide mid- and high-point coverage to provide video monitoring and data information services across the country. Moreover, we will target key industries

that are closely related to the national economy, people's livelihoods and the informatization of society, such as ecology and the environment, forestry and grassland, water resources, agriculture and rural development, land resources, seismology and emergency response, to promote strategic planning and partnerships. Through enhancing our brand promotion, we will diversify our marketing and services to satisfy customer demands in a comprehensive and efficient way.

Energy operation business: We will focus on key segments and adhere to our sharing and collaboration philosophy, solidifying our cost advantage and unique competitiveness to drive the rapid scaling of our energy operation business. In terms of our battery exchange business, we will step up our efforts in deploying battery exchange sites in key locations with great business potential, with an aim to rapidly build up the largest and highest quality battery exchange network in that area. We will also actively deepen collaborations with companies along the industrial chain, such as the food delivery sector, logistics companies, battery manufacturers, business operating platforms and electric vehicle manufacturers, to rapidly increase our consumer base and forge our brand competitiveness. To live out our vision of becoming the largest and most reputable battery exchange service provider in China, we will continue to strengthen our delicate operations, accelerate product iteration and upgrading, and enhance our platform support to deliver quality products and services. In terms of our power backup business, in view of the strong demand for power backup sites across society, we will foster standardized products and services to provide on-demand, one-stop solutions for customers from key industries, including banking, healthcare, traffic, petroleum and petrochemicals as well as small- and medium-sized IT shelters. We are committed to developing an integrated solution with tower features, covering power backup, power generation, monitoring and maintenance. By establishing our service reputation, we strive to become a top service provider in China for power supply security.

Management Discussion and Analysis

- Financial Overview

(Expressed in RMB unless otherwise indicated)

1. Summary

In 2020, the Company adhered to its new development philosophy and promoted the "One Core and Two Wings" development strategy to deepen resource sharing within the industry and in the wider society. We have enhanced customer service quality and strengthened operation and management capabilities while promoting high-quality and efficient development. We have maintained stable growth in operating results.

In 2020, the operating revenue of the Company amounted to RMB81,099 million, up by 6.1% over last year; the operating profit amounted to RMB12,012 million, up by 6.5% over last year; profit attributable to owners of the Company amounted to RMB6,428 million, up by 23.1% over last year; the EBITDA was RMB59,527 million, up by 5.0% over last year; the capital expenditures amounted to RMB37,122 million and the free cash flow amounted to RMB20,426 million.

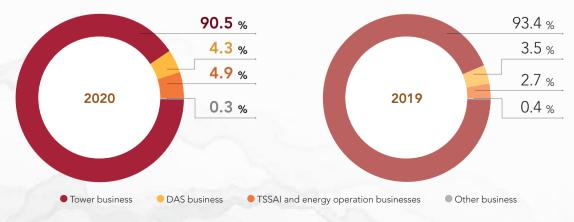
2. Operating Revenue

In 2020, the Company was committed to supporting the Digital China strategy and promoted resource sharing in the TSP business with regard to 5G new infrastructure construction. By fully leveraging advantages of tower resources and expertise on operation, we continued to expand our TSSAI and energy operation businesses, and achieved overall healthy revenue growth. Our operating revenue reached RMB81,099 million in 2020, up by 6.1% over last year. The proportion of revenue from non-tower businesses, including the DAS business and the Two Wings business, increased from 6.6% to 9.5% over last year.

The table below summarises the changes in composition of the Company's operating revenue for the years of 2020 and 2019:

		2020		2019	
			Proportion		Proportion
		Total	in operating	Total	in operating
(RMB millio	on)	amount	revenue	amount	revenue
Operating	revenue	81,099	100.0%	76,428	100.0%
Of which:	Tower business	73,371	90.5%	71,406	93.4%
	DAS business	3,528	4.3%	2,658	3.5%
	TSSAI and energy operation				
	businesses	3,939	4.9%	2,080	2.7%
	Other business	261	0.3%	284	0.4%





Management Discussion and Analysis – Financial Overview

Revenue from tower business

In 2020, the Company furthered resource sharing by coordinating existing sites and social resources. Through developing an innovative construction and service model and enhancing professional construction and operation capabilities, the Company managed to satisfy the demands for 5G network construction at low cost with high efficiency. Revenue from our tower business for the year amounted to RMB73,371 million, up by 2.8% over last year.

Revenue from DAS business

In 2020, focusing on key scenarios, the Company leveraged its advantages in coordinating site entry, and innovated products and solutions to provide on-demand network coverage to TSPs in a more economical manner. The DAS business has continued to expand, achieving revenue for the year in the amount of RMB3,528 million, up by 32.7% over last year. The revenue from the DAS business accounted for 4.3% of our operating revenue, representing an increase of 0.8 percentage point compared to that of last year.

Revenue from TSSAI and energy operation businesses

In 2020, driven by innovation, the Company fully leveraged its resources and strengths to promote the transformation of "Telecommunication Tower" into "Digital Tower", and proactively developed trans-sector data and information services based on platform operation. Through overall planning of the battery exchange and power backup businesses, as well as optimizing the product platform, we achieved scale development on our energy operation business. Our TSSAI and energy operation businesses recorded a revenue of RMB3,939 million in 2020, up by 89.4% over last year, of which the revenue from the TSSAI business amounted to RMB3,004 million while the revenue from the energy operation business reached RMB935 million. The revenue from TSSAI and energy operation businesses accounted for 4.9% of our operating revenue, representing an increase of 2.2 percentage points compared to that of last year.

Revenue from other business

In 2020, the Company provided other services such as agent construction for transmission facilities, achieving a revenue of RMB261 million.

3. Operating Expenses

The Company persisted in promoting a centralized and digitalized operation and management model. We have improved the centralized and unified IT support system as well as the delicate management system of individual site. Benefited by the special projects in reducing cost by referencing to benchmarks and enhancing quality and efficiency, the delicate cost management and the resources utilization efficiency continued to improve. In 2020, the operating expenses were RMB69,087 million, up by 6.0% over last year. The operating expenses accounted for 85.2% of the operating revenue, at a similar level as last year.

CHINA TOWER CORPORATION LIMITED

Management Discussion and Analysis - Financial Overview

The table below summarises the composition of the Company's operating expenses for the years of 2020 and 2019:

		2020		2019	
			Proportion	Proportion	
		Total	in operating	Total	in operating
(RMB millic	on)	amount	revenue	amount	revenue
Operating	Expenses	69,087	85.2%	65,147	85.2%
Of which:	Depreciation and amortisation	47,515	58.6%	45,415	59.4%
	Repairs and maintenance expenses	5,805	7.2%	5,993	7.8%
	Employee benefits and expenses	6,115	7.5%	5,863	7.7%
	Other operating expenses	9,652	11.9%	7,876	10.3%

Depreciation and amortisation

In 2020, the depreciation and amortisation were RMB47,515 million, up by 4.6% over the last year. Benefiting from the transformation of construction model and the further coordinating and sharing of existing resources and social resources, depreciation and amortisation decreased to 58.6% of the operating revenue from 59.4% in last year.

Repairs and maintenance expenses

In 2020, by leveraging the centralized and unified operation and management platform, the Company actively promoted the digital management in maintenance operation and further enhanced its capability on providing quality service at low cost. Repairs and maintenance expenses were RMB5,805 million, down by 3.1% over last year.

Employee benefits and expenses

In 2020, the Company further reinforced the effective remuneration allocation mechanism, and promoted the marketoriented remuneration incentives for Energy Tower Corporation Limited (鐵塔能源有限公 司) and Smart Tower Corporation Limited (鐵 塔智聯技術有限公司). While recruiting highly skilled talents, the Company promoted to channel remuneration resources to key roles and positions. Employee benefits and expenses amounted to RMB6,115 million, up by 4.3% over last year, of which the amortised cost of restricted shares was down by RMB209 million over last year, mainly due to the reverse of RMB131 million related to the cost of the first phase restricted shares amortized in 2019. The proportion of employee benefits and expenses in the operating revenue decreased to 7.5% from 7.7% in last year.

Other operating expenses

In 2020, other operating expenses were RMB9,652 million, up by RMB1,776 million over last year. Due to rapid business growth, development expenses for TSSAI and energy operation businesses increased by RMB893 million over last year. Site operation and supporting expenses, including IT service charge, site planning expenses, and short-term site lease charges recognized in accordance with the accounting standard on leases, increased by RMB647 million over last year.

4. Finance Costs

The Company insisted on multi-channel fund-raising with low costs while enhancing centralized fund management. The capital usage efficiency continuously improved and the cost of capital remained relatively low. As of the end of 2020, the Company had interest-bearing liabilities of RMB112,871 million, down by

Management Discussion and Analysis – Financial Overview

RMB7,482 million over last year. Benefiting from the decrease in the average balance of interestbearing liabilities and decline in comprehensive cost of funding, the Company's net finance costs amounted to RMB3,923 million in 2020, down by 14.7% over last year.

5. Profitability

Operating profit and EBITDA

In 2020, the Company's profit before tax amounted to RMB8,407 million, up by 23.0% over last year; the EBITDA amounted to RMB59,527 million, increased by 5.0% over last year, and EBITDA margin was 73.4%.

Profit attributable to owners of the Company

In 2020, profit attributable to owners of the Company amounted to RMB6,428 million, up by 23.1% over last year. The Company's basic earnings per share for 2020 was RMB0.0368.

6. Capital Expenditures and Cash Flow

Capital expenditures

In 2020, to meet the demands arising from the large-scale deployment of 5G networks, the Company consolidated its advantages in coordinating and sharing resources, and promoted product flexibilities as well as construction cost control to address customers' needs with integrated coverage solutions in a cost-effective and efficient manner. During the year, we built a total of 501,000 5G base-station projects. Meanwhile, we proactively expanded our Two Wings business and enhanced the development of our supporting platform. Capital expenditures for the year amounted to RMB37,122 million, of which, the proportion of new site construction and augmentation increased from 69.5% to 69.8% over last year and the proportion of facilities for TSSAI and energy operation businesses increased from 3.2% to 9.1% over last year.

The table below summarises the major items of the Company's capital expenditures in 2020.

		2020		
(RMB millio	(RMB million)		Proportion	
Capital exp	penditures	37,122	100.0%	
Of which:	New site construction and augmentation	25,924	69.8%	
	Site replacement and improvement	3,732	10.1%	
	Facilities for TSSAI and energy operation			
	businesses	3,373	9.1%	
	IT support and purchase of comprehensive			
	building for production	4,093	11.0%	

Operating cash flow and free cash flow

In 2020, the Company had net cash generated from operating activities of RMB57,548 million. Free cash flow, after deducting the capital expenditures, was RMB20,426 million.

7. Balance Sheet Status

As at the end of 2020, the Company's total assets were RMB337,380 million while the total liabilities were RMB151,134 million, of which the net debts amounted to RMB107,829 million. The liabilities to assets ratio was 44.8%, and the gearing ratio was 36.7%.



SCALED DEVELOPMENT OF ENERGY OPERATION

Focused on Battery Exchange and Power Backup Businesses



III A seen

日日日

Profiles of Directors, Supervisors and Senior Management



Aged 62, has been an executive Director since July 2014 and the chairman of the Board since March 2018. Mr. Tong served as the general manager of the Company from July 2014 to June 2019. He served as deputy director of Liaoning Posts and Telecommunications Administration from November 1998 to December 1998, and deputy director of Liaoning Posts Bureau from December 1998 to July 2000. He then successively served in several positions with China United Telecommunications Corporation (the predecessor of CUC), including chief accountant from July 2000 to February 2001, deputy general manager from February 2001 to August 2003, director and deputy general manager from August 2003 to November 2004, and director, deputy general manager and chief accountant from December 2004 to January 2009. Mr. Tong successively served in several positions with CUC, including director, deputy general manager and chief accountant from January 2009 to April 2011, and director and deputy general manager from May 2011 to August 2014. He also served as executive director and chief financial officer of China Unicom Limited (the predecessor of China Unicom) from February 2004 to October 2008. He successively served in several positions with China Unicom, including executive director and chief financial officer from October 2008 to March 2011, and executive director and senior vice president from March 2011 to August 2014.

Mr. Tong graduated from Beijing Institute of Posts and Telecommunications (renamed as Beijing University of Posts and Telecommunications in 1993) in July 1987 and majored in posts and telecommunications economic management by way of correspondence. He graduated from Australian National University in October 2002 with a master's degree of international management, and from the Hong Kong Polytechnic University in October 2009 with a doctor's degree of management. He was recognized as a senior economist in January 1993 by the Professional Review Committee of Economics, Accounting and Statistics of Liaoning Posts and Telecommunications Administration. ANNUAL REPORT 2020

Profiles of Directors, Supervisors and Senior Management



Aged 57, has been an executive Director since July 2019, the general manager of the Company since June 2019. Mr. Gu served as a deputy general manager of the Company from August 2014 to June 2019, and as the chairman of the labor union of the Company from June 2017 to January 2020. He successively served in several positions with China United Telecommunications Corporation (the predecessor of CUC), including secretary to the chairman of the board of directors from February 1999 to August 2000, secretary of manager-level from August 2000 to August 2001, deputy general manager of Jiangsu Branch from August 2001 to January 2004, general manager of Yunnan Branch from January 2004 to February 2006, and general manager of the finance department from February 2006 to November 2008. He successively served in several positions with CUC, including officer in charge of the planning and management department from December 2008 to February 2009, general manager of the planning and management department from February 2009 to April 2010, general manager of the market department from April 2010 to April 2012, and deputy general manager of network branch and general manager of the operation and maintenance department of network branch from April 2012 to September 2014.

Mr. Gu graduated from Nanjing Institute of Posts and Telecommunications (renamed as Nanjing University of Posts and Telecommunications in 2005) in July 1985 with a bachelor's degree of engineering and majored in radio engineering, from Shanghai Jiao Tong University in July 1987 with a bachelor's degree of law, from Peking University in May 2001 and majored in EMBA, from the Australian National University in December 2003 with a master's degree of international management and from Rennes School of Business, France in June 2008 with a doctor's degree of business administration. Mr. Gu was recognized as a senior engineer in September 1998 by Ministry of Posts and Telecommunications.

CHINA TOWER CORPORATION LIMITED

Profiles of Directors, Supervisors and Senior Management



Mr. Gao Tongqing 高同慶 | Director

Aged 57, has been a non-executive Director since October 2020. Mr. Gao previously served as a deputy director general of Xinjiang Uygur Autonomous Region Posts and Telecommunications Administration, a deputy general manager and general manager of Xinjiang Uygur Autonomous Region Telecom Company, the general manager of China Telecom Jiangsu branch, a vice president of CTC, and an executive director and executive vice president of China Telecom. Mr. Gao also serves as a vice president of CMCC, a vice president of China Mobile, a director and vice general manager of China Mobile Company, a non-executive director of CCS, and a non-executive director and vice chairman of True Corporation Public Company Limited.

Mr. Gao graduated from the Changchun Institute of Posts and Telecommunications with a major in telecommunications engineering and received a doctorate degree in business administration from the Hong Kong Polytechnic University. Mr. Gao has extensive experience in management and the telecommunications industry.

ANNUAL REPORT 2020

ANNUAL REPORT 2020

Profiles of Directors, Supervisors and Senior Management



Aged 52, has been a non-executive Director since May 2020. Mr. Mai previously served as a deputy general manager of Guangdong Branch of China Network Communications Group Corporation, and a deputy general manager of Guangdong Branch, the general manager of Fujian Branch, as well as the general manager of Liaoning Branch of CUC. Mr. Mai was a Delegate to the 12th National People's Congress. Mr. Mai also serves as a vice general manager of CUC, a senior vice president of China Unicom A Share Company, a senior vice president of China Unicom, a director and senior vice president of China Unicom Corporation, a non-executive director of PCCW Limited and a non-executive director of CCS.

Mr. Mai graduated from Zhengzhou University in 1991 and obtained a master's degree in electronics and information engineering from Beijing University of Posts and Telecommunications in 2002. He is a professor level senior engineer.

CHINA TOWER CORPORATION LIMITED



Mr. Zhang Zhiyong 張志勇 | Director

Aged 55, has been a non-executive Director since May 2018. Mr. Zhang served as director of Qinhuangdao Telecommunications Bureau from November 1999 to July 2000, general manager of Qinhuangdao Branch of Hebei Telecom Company Limited from July 2000 to June 2002, deputy general manager of Beijing Telecom Company Limited from June 2002 to December 2002, and manager of the industry management department of CTC from December 2002 to June 2010. He successively served in several positions with CCS, including deputy general manager from October 2006 to January 2008, executive director from August 2007 to June 2010 and general manager from January 2008 and June 2010. He successively served in several positions with China Telecom, including general manager of Xinjiang Branch from June 2010 to March 2014, and general manager of Beijing Branch from March 2014 to November 2017. He has been vice president of CTC since November 2017, chairman of the board and executive director of directors of CCS since March 2018 and executive vice president of China Telecom since July 2018.

Mr. Zhang graduated from Changchun Institute of Posts and Telecommunications (which was merged into Jilin University in 2000) in July 1986 with a bachelor's degree of wireless communications. He graduated from Yanshan University in Qinhuangdao, PRC in July 2002 with a master's degree of engineering. He also graduated from BI Norwegian Business School in August 2005 with a master's degree in management.

ANNUAL REPORT 2020

Profiles of Directors, Supervisors and Senior Management



Aged 65, has been an independent non-executive Director since May 2018. Mr. Fan served as deputy general manager of New Technology Venture Capital Company from September 1996 to March 2001. Mr. Fan successively served in several positions with China National Aviation Holding Company, including officer of the reorganisation office from March 2001 to December 2002, general manager of the corporate management department from December 2002 to August 2003, and general manager of the capital operation department from August 2003 to September 2004. He successively served in several positions with Air China Limited, including director, secretary of the board of directors and chief accountant from September 2004 to January 2005, director and chief accountant from January 2005 to October 2006, director, vice president and chief accountant from October 2006 to February 2011, vice president and chief accountant from February 2011 to July 2014, and vice president from July 2014 to March 2016. Mr. Fan successively served in several positions with Shenzhen Airlines Company Limited, including vice chairman of the board of directors from January 2005 to April 2010 and chairman of the board of directors from April 2010 to May 2010. He has been external director of China Aviation Supplies Holding Company since September 2017 and external director of Xinxing Cathay International Group Co., Ltd since January 2018.

Mr. Fan graduated from Nanjing Institute of Chemical Technology (renamed as Nanjing University of Technology in 2001) in February 1982 with a bachelor's degree of general organic chemical industry. He graduated from Peking University in July 2000 with an MBA degree (part time). He was recognized as a senior engineer in April 1996 by the State Scientific and Technological Commission, senior accountant in August 1997 by the Ministry of Finance and Certified Public Accountant by the Chinese Institute of Certified Public Accountants.

CHINA TOWER CORPORATION LIMITED

Profiles of Directors, Supervisors and Senior Management



Aged 68, has been an independent non-executive Director since May 2018. Mr. Tse has been serving in several positions with BOCI Prudential Asset-Management Limited, including director since January 2003 and chairman of the board of directors since September 2004. Before that, he served as deputy general manager of the investment management department and capital department of Bank of China from October 1998 to December 2002. He served as deputy chief executive officer of BOC International Holding Limited from December 2002 to December 2012. He has also been served as independent non-executive director of BOCOM International Holdings Company Limited since June 2014, independent non-executive director of DTXS Silk Road Investment Holdings Company Limited since November 2017, independent non-executive director of Vico International Holdings Limited since January 2018. He served as independent non-executive director of HJ Capital (International) Holdings Company Limited from July 2014 to July 2020, independent non-executive director of Huarong International Financial Holdings Limited from October 2015 to June 2016, non-executive director of DTXS Silk Road Investment Holdings Company Limited from December 2015 to November 2017, independent non-executive director of Guoan International Limited from March 2016 to June 2020, and independent non-executive director of Jinmao (China) Hotel Investments and Management Limited and Jinmao (China) Investments Manager Limited (the trustee-manager of Jinmao Hotel) from June 2020 to December 2020.

Mr. Tse graduated from Fudan University in Shanghai, PRC in July 1975 and majored in English. He was awarded the Bronze Bauhinia Star (BBS) by the government of Hong Kong in July 2013. He also serves as life honorary president of Hong Kong Chinese Securities Association and a vice-chairman of the Chinese General Chamber of Commerce. He was a council member of HKSAR Financial Services Development Council (FSDC) and a member of the 12th Chinese People's Political Consultative Conference Shanghai Committee.

ANNUAL REPORT 2020

ANNUAL REPORT 2020

Profiles of Directors, Supervisors and Senior Management



37

Aged 66, has been an independent non-executive Director since May 2020. Mr. Deng also serves as an external director of China National Nuclear Corporation. He successively served in government departments including the Personnel Section of Surveying and Mapping Institute of the Beijing Municipal Bureau of Planning, the Enterprise Bureau of the State Economic Commission, the Enterprise Department of the National Economic System Reform Commission, the Enterprise Management Department of the State Planning Commission, the Enterprise Bureau of Production Office of the State Council and the Enterprise Department of the Economic and Trade Office of the State Council from August 1983 to June 1994. He then successively served as the division head of the Labor Distribution Division of the Enterprise Department, a deputy director of the Enterprise Department, and a deputy director of the Enterprise Reform Department of the State Economic and Trade Commission from June 1994 to May 2003, and a deputy chief and the chief of the Enterprise Reorganization Bureau (National Enterprise Merger and Bankruptcy Office) of the State-owned Assets Supervision and Administration Commission of the State Council from May 2003 to December 2008. Mr. Deng successively held several senior management positions, including as a director, in the State Development & Investment Corp., Ltd. from December 2008 to his retirement in December 2014.

Mr. Deng obtained a bachelor's degree in economics from Beijing College of Economics in 1983 and is qualified as a senior economist.

CHINA TOWER CORPORATION LIMITED

Profiles of Directors, Supervisors and Senior Management

Supervisors

Mr. Li Wenmin 李文民 | Supervisor

Aged 57, has been the Chairman of the Supervisory Committee since May 2018. He served as general manager of the business cooperation department of the Company from November 2014 to October 2016, director of CPC working group of the Company from October 2016 to June 2017, and vice chairman of the labor union of the Company and director of CPC working group since June 2017. He successively served in several positions with Shandong Posts Bureau, including director of the engineering and construction department from January 1999 to December 1999, assistant to director and head of the information technology department from January 2000 to August 2001 and deputy director from August 2001 to November 2006. He successively served in several positions with the network operation department of China Post Group Corporation, including deputy general manager from December 2006 to July 2007 and general manager from July 2007 to May 2012. Mr. Li also served as general manager of Jilin Post Company from May 2012 to November 2014.

Mr. Li graduated from Nanjing Institute of Posts and Telecommunications (renamed as Nanjing University of Posts and Telecommunications in 2005) in July 1983 and majored in telecommunications engineering. He was recognized as a senior engineer in January 1995 by Shandong Posts and Telecommunications Administration.

Ms. Gao Lingling 高玲玲 | Supervisor

Aged 58, has been a Supervisor since July 2014. Ms. Gao successively served in several positions with CMCC, including director of the capital and asset division from June 2000 to September 2000, manager of the capital and asset division from September 2000 to April 2006, deputy general manager of the finance department and director of capital allocation center from April 2006 to September 2007, deputy general manager of the internal audit department from September 2020, and senior manager (general manager level) of the internal audit department since September 2020. She successively served in several positions with China Mobile, including general manager of the internal audit department from September 2020. She successively served in several positions with China Mobile, including general manager of the internal audit department from September 2020. She successively served in several positions with China Mobile, including general manager of the internal audit department from September 2020. She successively served in several positions with China Mobile, including general manager of the internal audit department from September 2020. She has been a supervisor of USTC iFlytek Co., Ltd. since January 2013.

Ms. Gao graduated from Beijing Institute of Posts and Telecommunications (renamed as Beijing University of Posts and Telecommunications in 1993) in July 1984 with a bachelor's degree of engineering and majored in posts and telecommunications management engineering and graduated from the University of Maryland in the United States in June 2004 with an MBA degree. She was recognized as a senior accountant in September 1998 by the personnel division of the Ministry of Posts and Telecommunications.

ANNUAL REPORT 2020

Mr. Li Zhangting 李張挺 | Supervisor

Aged 50, has been a Supervisor since October 2020. Mr. Li served as a director of the Company from July 2014 to May 2018. Mr. Li served in CUC from January 1999 to July 2020 successively as a deputy manager of operation and finance division, a manager of budget and management division and a deputy general manager of plan and finance department, a deputy general manager of finance department, the general manager of finance department and the general manager of remainder enterprise management department, and the general manager of auditing department of CUC since July 2020.

Mr. Li graduated from department of management engineering of Beijing Institute of Posts and Telecommunications (currently known as Beijing University of Posts and Telecommunications) and majored in postal communication management in July 1992. He graduated from department of management engineering of Beijing University of Posts and Telecommunications with a master's degree in economics and majored in transportation economics in May 1995 and received a master's degree in business administration from Tsinghua University in January 2006. Mr. Li is a senior accountant.

Mr. Sui Yixun 隋以勛 | Supervisor

Aged 57, has been a Supervisor since May 2018. Mr. Sui served as deputy manager of Shandong Posts and Telecommunications Equipment Company and deputy director of the material supply department of Shandong Posts and Telecommunications Administration from October 1995 to June 2000. He served as office director and director of the market regulation department of Shandong Communications Administration Bureau from June 2000 to July 2002. Mr. Sui successively served in several positions with Shandong Telecom Company Limited, including member of the preparatory team from July 2002 to September 2002, deputy general manager from September 2002 to September 2003, and deputy general manager and labor union preparatory team leader from September 2003 to May 2004. He successively served in several positions with CTC, including deputy general manager of Northern Telecom Company Limited from May 2004 to February 2008, general manager of Inner Mongolia Branch of China Telecom from February 2008 to November 2013, and general manager of the audit department from November 2013 to October 2019. He successively served in several positions with China Telecom, including general manager of Inner Mongolia Branch from February 2008 to November 2013, general manager of the audit department from November 2013 to October 2019, and chairman of the supervisory committee since March 2015.

Mr. Sui graduated from Beijing Institute of Posts and Telecommunications (renamed as Beijing University of Posts and Telecommunications in 1993) in July 1984 with a bachelor's degree of engineering and majored in posts and telecommunications management engineering, and graduated from Tsinghua University in July 2005 with an EMBA degree. Mr. Sui was recognized as a senior economist in December 1997 by Shandong Posts and Telecommunications Administration.



CHINA TOWER CORPORATION LIMITED

Ms. Li Tienan 李鐵南 | Supervisor

Aged 51, has been a Supervisor since July 2019. Ms. Li served as a First-level Superintendent of Pre-trial Division of Shenyang Public Security Bureau of Liaoning Province from August 1992 to December 1999, a lawyer of Shenyang Jinde Law Firm from December 1999 to December 2002, a contract director of the legal department of China National Coal Group Corp. from December 2002 to August 2003, a general legal counsel and a director of the legal department of China Coal & Coke Holdings Ltd. from August 2003 to April 2011, a deputy general manager of the legal department of China National Coal Group Corp. from April 2011 to June 2011, a deputy general manager of the legal department of China Reform from June 2011 to July 2014, during which she also served as a deputy general manager of the legal department of CNIC Corporation Limited from January 2013 to September 2014. Ms. Li served as a general manager of the legal department of CNIC Corporation Limited from September 2014 to March 2019, during which she also served as a general manager of the legal department of CNIC Consulting Corporation Limited from February 2017 to March 2019. She successively served in several positions with China Reform Asset Management Co., Ltd., including the deputy general manager from March 2019 to February 2020, the general manager since February 2020 and the general counsel since September 2020. Ms. Li has served as a director of Guoxin Ronghui Equity Investment Fund Management Co., Ltd. and an external director of China Culture Development Corporation Ltd. since March 2019, a director of China Aviation Supplies Co., Ltd since July 2019, a director of CRRC Industry Investment Co., Ltd since January 2020, a supervisor of China Railway Signal & Communication Corporation Limited since February 2020 and a supervisor of China Green Development Investment Group Co., Ltd since November 2020.

Ms. Li graduated from Northwest University of Political Science and Law with a bachelor's degree in law in 1992 and obtained an MBA degree in Renmin University of China.

Mr. Wang Hongwei 王宏偉 | Supervisor

Aged 54, has been a Supervisor since May 2018. He served as senior director of the human resources department of the Company from November 2014 to April 2017, deputy general manager of the human resources department of the Company from April 2017 to June 2017, deputy general manager of the audit department of the Company from June 2017 to December 2019 and has been general manager of the audit department of the Company since December 2019. Mr. Wang successively served in several positions with China United Telecommunications Corporation (the predecessor of CUC), including deputy manager of the remuneration welfare division of the human resources department from May 2002 to August 2000 to May 2002, manager of the general division of human resources department from May 2002 to August 2003, director of the human resources department from January 2006 to November 2008. He served as manager of the remuneration welfare and long-term incentive division of the human resources department of CUC from December 2008 to November 2014.

Mr. Wang graduated from Renmin University of China in July 1989 and majored in labor economics. He was recognized as an intermediate economist in April 1994 by the Ministry of Personnel.

ANNUAL REPORT 2020

Profiles of Directors, Supervisors and Senior Management

Other Senior Management

Mr. Gao Chunlei 高春雷 | Senior Management

Aged 54, has been the chief accountant of the Company since August 2014 and the chairman of the labor union of the Company since January 2020. Mr. Gao served as deputy director of Posts and Telecommunications Bureau of Jingsha (renamed as Jingzhou afterwards), Hubei from February 1996 to January 1997, deputy director of Posts and Telecommunications Bureau of Jingzhou, Hubei from January 1997 to December 1998, deputy director of Telecommunications Bureau of Jingzhou, Hubei from December 1998 to June 2000. He served as vice director of the planning and finance department of Hubei Telecommunications Corporation from June 2000 to April 2003, deputy general manager of Hubei Telecommunications Corporation from April 2003 to November 2005 (during which he served as director and deputy general manager of Hubei Telecom Company Limited from April 2003 to March 2004), deputy general manager and chief accountant of Hubei Telecom Company Limited from November 2005 to April 2008, deputy general manager and chief financial officer of Hubei branch of China Telecom and deputy general manager and chief financial officer of Hubei Corporation from April 2008 to February 2012, and general manager of China Telecom Heilongjiang branch, general manager of Heilongjiang branch of CTC and general manager of Heilongjiang network assets branch of CTC from February 2012 to August 2014.

Mr. Gao graduated from Beijing Institute of Posts and Telecommunications (renamed as Beijing University of Posts and Telecommunications in 1993) in July 1988 and majored in management engineering, from Australian National University in December 2005 with an MBA degree, and from Rennes School of Business, France with a doctor's degree of business administration in May 2012. Mr. Gao was recognized as a senior economist in November 1997 by Hubei Posts and Telecommunications Administration and a chief accountant in August 2009 by China Associate of Chief Financial Officers.

Mr. Sun Baotian 孫寶田 | Senior Management

Aged 58, has been a member of the senior management of the Company since November 2016. Mr. Sun successively served in several positions with China Hydro Power Construction Company, including deputy head and head of the department of labor and education from October 1994 to October 2000, head of the discipline inspection and supervision department from October 2000 to February 2001 and deputy leader of the discipline inspection team and head of the supervision department from February 2001 to September 2003. He successively served in several positions with Sinohydro Corporation, including deputy leader of the discipline inspection team and head of the supervision department from September 2003 to February 2006, deputy secretary of the provisional discipline committee and head of the supervision department from February 2006 to February 2007, deputy secretary and head of the supervision department from February 2007 to January 2010. He successively served in several positions with Sinohydro Group Limited (renamed as Power Construction Corporation Of China, Ltd. in January 2014), including deputy secretary of the discipline committee, head of the supervision department and supervisor from January 2010 to December 2012, deputy secretary of the Party Committee, secretary of the discipline committee and supervisor from December 2012 to May 2013, deputy secretary of the Party Committee, secretary of the discipline committee and chairman of the Supervisory Committee from May 2013 to February 2014, deputy secretary of the discipline committee and chairman of the Supervisory Committee from February 2014 to June 2014, and deputy secretary of the discipline committee from June 2014 to October 2014. He served as deputy secretary of the discipline committee of Power Construction Corporation of China from October 2014 to November 2016.

Mr. Sun graduated from the Party School of the Central Committee of the Communist Party of China in Beijing, PRC in December 2000 and majored in economics and management by way of correspondence. He was recognized as economist and senior economist by the review committee for Senior Economists of China Hydro Power Construction Company in October 1993 and October 1998, respectively.

CHINA TOWER CORPORATION LIMITED

Mr. Liu Guofeng 劉國鋒 | Senior Management

Aged 51, has been a deputy general manager of the Company since June 2019. Mr. Liu joined the Company in August 2014 and had served as general manager of Jiangxi branch of the Company, general manager of maintenance department of the Company, general manager of Henan branch of the Company and general manager of the operation and maintenance department (formerly known as maintenance department, renamed as operation and maintenance department in December 2018) of the Company. He has been the chairman of the board of Energy Tower Corporation Limited (鐵塔能源有限公司) since June 2019. He served as general manager of market and operation department and general manager of the planning department of China Mobile Group Sichuan Company from December 2003 to February 2010. He served as director and deputy general manager of China Mobile Group Guizhou Company from February 2010 to August 2014.

Mr. Liu obtained a doctorate degree in railway traction electrification and automation from Southwest Jiaotong University and is qualified as a senior engineer.

Mr. Zhang Quan 張權 | Senior Management

Aged 50, has been a deputy general manager of the Company since January 2020. Mr. Zhang served as the general manager of the Shandong branch of the Company since he joined the Company in August 2014. He served as director of the network operations and maintenance department of Shandong branch and general manager of the Linyi branch of China Network Communications Group Corporation successively from June 2006 to November 2008, director of preparation division and general manager of Linyi Branch and deputy general manager of Yunnan branch of China Unicom Corporation from November 2008 to August 2014.

Mr. Zhang obtained a bachelor's degree in telecommunications engineering from Beijing Institute of Posts and Telecommunications (renamed as Beijing University of Posts and Telecommunications) and a master's degree in electronics and information engineering from Beijing University of Posts and Telecommunications and is qualified as a senior engineer.

Report of the Directors

The board of directors of China Tower Corporation Limited is pleased to present the Report of the Directors of the Company, together with the audited consolidated financial statements of the Group prepared in accordance with International Financial Reporting Standards for the year ended 31 December 2020.

Principal Businesses

The principal activities of the Group are the construction and operation of telecommunications towers, the provision of telecommunications tower site space; the provision of maintenance services and power services; the provision of indoor distributed antenna systems, trans-sector site application and information services, and energy operation services. The provision of site space, the maintenance services and the power services relying on tower sites are collectively referred to as the "tower business". The Group's headquarter is located in Beijing, China with 31 provincial branches operating across the mainland China.

Results

Results of the Group for the year ended 31 December 2020 and the financial position of the Group as at that date are set out in the audited consolidated financial statements on pages 96 to 163 of this annual report.

Annual General Meeting

The Company will hold the 2020 AGM on 12 May 2021. Please refer to the notice of the 2020 AGM on the website of the Company (www.china-tower.com) and the website of the Hong Kong Stock Exchange (www.hkexnews.hk).

Dividend

The Company has placed great importance on the returns to Shareholders and has adopted a dividend policy. The Company shall take into account the following issues when forming the proposals for dividend distribution:

- (a) dividends declared and paid by global telecommunications tower infrastructure companies;
- (b) the Company's results of operations, cash flows and financial condition;
- (c) operating and capital expenditures requirements;
- (d) the amount of distributable profits determined according to accounting principles generally accepted in the PRC or International Financial Reporting Standards, whichever is lower; and
- (e) other factors that the Board may consider relevant.

After taking into account the aforesaid factors, 50% of the Company's annual distributable profit or more shall be used for dividend distribution; the Company shall declare and pay dividends in form of cash or shares, and the payment of dividends shall be made at the Board's discretion and subject to approval by the Shareholders.

The Board proposes a final dividend of RMB0.02235 (pre-tax) per share for the year ended 31 December 2020. The dividend proposal will be proposed to the 2020 AGM for the Shareholders' consideration. The proposed final dividends, if approved, will be denominated and declared in Renminbi, which are expected to be paid on or around 30 June 2021 upon approval at the 2020 AGM.

Dividends will be paid in Renminbi for holders of domestic shares and the Southbound Shareholders, and dividends for H Shareholders other than the Southbound Shareholders will be paid in Hong Kong dollars. The relevant exchange rate will be the average of the mid-point rates of Renminbi to Hong Kong dollars as announced by the People's Bank of China for the week prior to the date of approval of declaration of dividends by the 2020 AGM. The record date for entitlement to the Shareholders' rights and the relevant arrangements of dividend distribution for Southbound Shareholders are the same as those for the Company's H Shareholders.

Under the requirements of the Law of the People's Republic of China on Enterprise Income Tax《中華人民 共和國企業所得税法》, the Regulations for the Implementation of the Law of the People's Republic of China on Enterprise Income Tax《中華人民共和國企業所得税法實施條例》 implemented in 2008, the Company has the obligation to withhold enterprise income tax at a rate of 10% on dividends when it pays the proposed final dividend for 2020 to its H Shareholders who are overseas non-resident enterprises (including HKSCC Nominees Limited, other institutional nominees and trustees, or other organizations or groups) listed on the H Share register of members on 24 May 2021.

According to the requirement under Guo Shui Han [2011] No. 348 issued by the State Administration of Taxation (國家税務總局國税函[2011]348號規定) and the relevant laws and regulations, for individual H Shareholders who are Hong Kong or Macau residents and whose country of domicile is a country which has entered into a tax treaty with the PRC stipulating a dividend tax rate of 10%, the Company will withhold the individual income tax at the rate of 10%. For individual H Shareholders whose country of domicile is a country which has entered in to a tax treaty with the PRC stipulating a dividend tax rate lower than 10%, the Company will withhold the individual income tax at a tax rate of 10% of dividend. For individual H Shareholders whose country of domicile is a country which has entered into a tax treaty which has entered into a tax treaty with the PRC stipulating a dividend. For individual H Shareholders whose country of domicile is a country which has entered into a tax treaty which has entered into a tax treaty with the PRC stipulating a dividend tax rate higher than 10% but lower than 20%, the Company will withhold the individual income tax at the effective tax rate under the relevant tax treaty. For individual H Shareholders whose country of domicile is a country which has entered into a tax treaty with the PRC stipulating a dividend tax rate higher than 20%, or a country which has not entered into any tax treaties with PRC, or under any other circumstances, the Company will withhold and pay individual income tax at the rate of 20% on behalf of the individual H Shareholders.

The Company will determine the country of domicile of the individual H Shareholders based on the registered address as recorded in the H Share register of members of the Company on 24 May 2021. If the country of domicile of an individual H Shareholder is not the same as the registered address or if the individual H Shareholder would like to apply for a refund of the additional amount of tax finally withheld and paid, the individual H Shareholder shall notify and provide relevant supporting documents to the Company on or before 18 May 2021. Upon examination of the supporting documents by the relevant tax authorities, the Company will follow the guidance given by the tax authorities to implement relevant tax withholding and payment provisions and arrangements. Individual H Shareholders may either personally or appoint a representative to attend to the procedures in accordance with the requirements under the tax treaties notice if they do not provide the relevant supporting documents to the Company within the time period stated above.

For Southbound Investors (including enterprises and individuals), the Shanghai branch of China Securities Depository and Clearing Corporation Limited and the Shenzhen branch of China Securities Depository and Clearing Corporation Limited, as the nominees of the Shareholders of the Southbound Trading, will receive all dividends distributed by the Company and will distribute the dividends to the relevant Shareholders under the Southbound Trading through its depositary and clearing system. According to the relevant provisions under the "Notice on Taxation Policies for Shanghai-Hong Kong Stock Connect Pilot Programme (Cai Shui [2014] No. 81) (《關於滬港股票市場交易互聯互通機制試點有關税收政策的通知(財税[2014]81號)》)" and "Notice on Taxation Policies for Shenzhen-Hong Kong Stock Connect Pilot Programme (Cai Shui [2016] No. 127) (《關於深港股票市場交易互聯互通機制試點有關税收政策的通知(財税[2016]127號)》)", the Company shall withhold individual income tax at the rate of 20% with respect to dividends received by the Mainland individual investors for investing in the H Shares of the Company listed on the Hong Kong Stock Exchange through the Southbound Trading. In respect of the dividends for the investment of Mainland securities investment funds in the H Shares of the Company listed on the Hong Kong Stock Exchange through the Southbound Trading, the tax levied on dividends derived from such investment shall be ascertained by reference to the rules applicable to the treatment of individual income tax. The Company is not required to withhold income tax on dividends derived by the Mainland enterprise investors under the Southbound Trading, and such enterprises shall report the income and make tax payment by themselves. The record date for entitlement to the Shareholders' rights and the relevant arrangements of dividend distribution for the Southbound Investors are the same as those for the Company's H Shareholders.

The Company assumes no responsibility and disclaims all liabilities whatsoever in relation to the tax status or tax treatment of the H Shareholders and for any claims arising from any delay in or inaccurate determination of the tax status or tax treatment of the H Shareholders or any disputes relating to the tax withholding and payment mechanism or arrangements.

Closure of Register of Members

For the purpose of ascertaining the H Shareholders' rights to attend and vote at the 2020 AGM (and any adjournment thereof), and entitlement to the 2020 final dividend, the H share's register of members of the Company will be closed. Details of such closures are set out below:

(1) For ascertaining the H Shareholders' rights to attend and vote at the 2020 AGM (and any adjournment thereof)

Latest time to lodge transfer documents for registration	4:30 p.m. on 5 May 2021
Closure of register of members (both inclusive)	6 May 2021 to 12 May 2021
Record date	12 May 2021

(2) For ascertaining the H Shareholders' entitlement to the 2020 final dividend

Latest time to lodge transfer documents for registration	4:30 p.m. on 18 May 2021
Closure of register of members (both inclusive)	19 May 2021 to 24 May 2021
Record date	24 May 2021

During the above closure periods, no transfer of H shares will be registered. To be eligible to attend and vote at the 2020 AGM, and to qualify for the 2020 final dividend, all transfer documents, accompanied by the relevant certificates, must be lodged with the Company's H Share registrar, Computershare Hong Kong Investor Service Limited, at Shops 1712-1716, 17th Floor, Hopewell Centre, 183 Queen's Road East, Wan Chai, Hong Kong, by no later than the aforementioned latest times.

Directors of the Company

The following table sets out information concerning the Directors as at 31 December 2020:

Name	Position	Date of the first appointment as a Director
Tong Jilu	Chairman of the Board and executive Director	15 July 2014
Gu Xiaomin	General manager and executive Director	31 July 2019
Gao Tongqing	Non-executive Director	13 October 2020
Mai Yanzhou	Non-executive Director	21 May 2020
Zhang Zhiyong	Non-executive Director	3 May 2018
Fan Cheng	Independent non-executive Director	3 May 2018
Tse Yung Hoi	Independent non-executive Director	3 May 2018
Deng Shiji	Independent non-executive Director	21 May 2020

On 10 January 2020, Mr. Su Li resigned from his position as an independent non-executive Director as he would like to devote more time and energy to his personal endeavours.

On 6 March 2020, Mr. Shao Guanglu resigned from his position as a non-executive Director due to change in work arrangement.

On 21 May 2020, Mr. Mai Yanzhou and Mr. Deng Shiji were appointed as a non-executive Director and an independent non-executive Director, respectively at the 2019 AGM. Their terms of office both took effect from 21 May 2020.

On 14 September 2020, Mr. Dong Xin resigned from his position as a non-executive Director due to change in work arrangement.

On 13 October 2020, Mr. Gao Tongqing was appointed as a non-executive Director at the 2020 First EGM and his term of office took effect from 13 October 2020.

The Company has received, from each of the independent non-executive Directors, an annual confirmation of his independence pursuant to Rule 3.13 of the Listing Rules. The Company considers that all of the independent non-executive Directors are independent.

Supervisors of the Company

The following table sets out information concerning the Supervisors as at 31 December 2020:

Name	Position	Date of the first appointment as a Supervisor
Li Wenmin	Chairman of the Supervisory Committee and	3 May 2018
	employee representative Supervisor	
Gao Lingling	Shareholder representative Supervisor	15 July 2014
Li Zhangting	Shareholder representative Supervisor	13 October 2020
Sui Yixun	Shareholder representative Supervisor	3 May 2018
Li Tienan	Shareholder representative Supervisor	31 July 2019
Wang Hongwei	Employee representative Supervisor	3 May 2018

On 10 August 2020, Ms. Guo Xiaolin resigned from her position of a Supervisor by reason of adjustment in work responsibilities.

On 13 October 2020, Mr. Li Zhangting was appointed as a Supervisor at the 2020 First EGM and his term of office took effect from 13 October 2020.

Profiles of the Directors and the Supervisors as at the date of this report are set out in the "Profiles of Directors, Supervisors and Senior Management" section of this annual report.

Directors' and Supervisors' Service Contracts

Each of the Directors and Supervisors has entered into a service contract with the Company, for a term of three years from the date of appointment until the end of the term of such session of the Board or the Supervisory Committee, and is eligible for re-election upon expiry of his/her term of office. The service agreements do not contain a term that the Company is required to pay the compensation (other than statutory compensation) if the Company terminates the contract within a year.

Share Capital

The Company was established by three communication service providers in China, i.e. China Mobile Company, China Unicom Corporation and China Telecom (Three TSPs) as a joint stock limited liability company under the Company Law of the PRC on 15 July 2014 in the PRC, with a total registered capital of RMB10,000 million. Upon its establishment, China Mobile Company, China Unicom Corporation and China Telecom subscribed for 4,000 million shares, 3,010 million shares and 2,990 million shares of the Company, respectively, in cash at a par value of RMB1.00 per Share, which accounted for 40%, 30.1% and 29.9% of equity interests in the Company respectively on the date of establishment.

In 2015, the Company issued new shares to the Three TSPs and China Reform. The share capital of the Company was increased to RMB129,344,615,024.

On 8 August 2018, the Company completed its H Shares global offering with an issuance and allotment of 43,114,800,000 new H Shares on the Main Board of the Hong Kong Stock Exchange in aggregate, and the offer price was HK\$1.26 per Share. The joint representatives of the global offering exercised part of the Over-allotment Option on 30 August 2018, pursuant to which, the Company issued and allotted an addition of 3,549,056,000 new H Shares with an offer price of HK\$1.26 per Share on 6 September 2018.

As at 31 December 2020, the registered share capital of the Company was RMB176,008,471,024, divided into 176,008,471,024 Shares of par value RMB1.00 per Share. The share capital of the Company is as follows:

Shares	Number of Shares	Approximate percentage of the issued share capital
Domestic Shares (total number)	129,344,615,024	73.49%
China Mobile Company	49,150,953,709	27.93%
China Unicom Corporation	36,345,836,822	20.65%
China Telecom	36,087,147,592	20.50%
China Reform and its wholly-owned subsidiary	7,760,676,901	4.41%
H Shares (total number)	46,663,856,000	26.51%
Total	176,008,471,024	100.00%

Purchase, Sale or Redemption of the Company's Listed Securities

For the year ended 31 December 2020, neither the Company nor any of its subsidiaries purchased, sold or redeemed any of the Company's listed securities.

Material Interests and Short Positions in Shares and Underlying Shares of the Company

As at 31 December 2020, the interests or short position of persons who are entitled to exercise or control the exercise of 5% or more of the voting power at any of the Company's general meetings (excluding the Directors and Supervisors) in the shares or underlying shares of equity derivatives of the Company as recorded in the register required to be maintained under Section 336 of the provisions of Division 6 of Part XV of the SFO are as follows:

Name of shareholder	Nature of interest	Class of shares	Number of shares held ⁽¹⁾	Percentage of shares in the relevant class of shares of the Company	Percentage of shares in the total shares in issue of the Company
CMCC ⁽²⁾	Interest held by controlled corporations	Domestic shares	49,150,953,709(L)	38.0%	27.9%
China Mobile (Hong Kong) Group Limited (中國移動(香港)集團有限公司) ²⁰	Interest held by controlled corporations	Domestic shares	49,150,953,709(L)	38.0%	27.9%
China Mobile Hong Kong (BVI) Limited (中國移動香港(BVI)有限公司) ⁽²⁾	Interest held by controlled corporations	Domestic shares	49,150,953,709(L)	38.0%	27.9%
China Mobile ⁽²⁾	Interest held by controlled corporations	Domestic shares	49,150,953,709(L)	38.0%	27.9%

Name of shareholder	Nature of interest	Class of shares	Number of shares held ⁽¹⁾	Percentage of shares in the relevant class of shares of the Company	Percentage of shares in the total shares in issue of the Company
China Mobile Communication (BVI) Limited (中國移動通信(BVI)有限公司) ²⁰	Interest held by controlled corporations	Domestic shares	49,150,953,709(L)	38.0%	27.9%
China Mobile Company ⁽²⁾	Legal and beneficial owner	Domestic shares	49,150,953,709(L)	38.0%	27.9%
CUC ⁽³⁾	Interest held by controlled corporations	Domestic shares	36,345,836,822(L)	28.1%	20.7%
China Unicom A Share Company $^{\scriptscriptstyle (3)}$	Interest held by controlled corporations	Domestic shares	36,345,836,822(L)	28.1%	20.7%
China Unicom Group Corporation (BVI) Limited (中國聯通集團(BVI)有限公司) ⁽³⁾	Interest held by controlled corporations	Domestic shares	36,345,836,822(L)	28.1%	20.7%
China Unicom (BVI) Limited (中國聯通(BVI)有限公司) ⁽³⁾	Interest held by controlled corporations	Domestic shares	36,345,836,822(L)	28.1%	20.7%
China Unicom ⁽³⁾	Interest held by controlled corporations	Domestic shares	36,345,836,822(L)	28.1%	20.7%
China Unicom Corporation ⁽³⁾	Legal and beneficial owner	Domestic shares	36,345,836,822(L)	28.1%	20.7%
CTC ⁽⁴⁾	Interest held by controlled corporations	Domestic shares	36,087,147,592(L)	27.9%	20.5%
China Telecom ⁽⁴⁾	Legal and beneficial Owner	Domestic shares	36,087,147,592(L)	27.9%	20.5%
China Reform ⁽⁵⁾	Legal and beneficial owner/Interest held by controlled corporations	Domestic shares	7,760,676,901(L)	6.0%	4.4%
Citigroup Inc.	Interest held by controlled corporations/approved lending agent	H shares	3,871,263,931(L) 432,488,954(S) 3,472,135,775(P)	8.29% 0.92% 7.44%	2.20% 0.25% 1.97%
GIC Private Limited	Investment manager	H shares	3,167,164,000(L)	6.79%	1.80%
BlackRock, Inc.	Interest held by controlled corporations	H shares	2,780,910,223(L) 153,958,000(S)	5.96% 0.33%	1.58% 0.09%

Report of the Directors

Notes:

- (1) (L) Long position; (S) Short position; (P) Interest in a lending pool
- (2) By virtue of the SFO, each of CMCC, China Mobile (Hong Kong) Group Limited, China Mobile Hong Kong (BVI) Limited, China Mobile Communication (BVI) Limited and China Mobile is deemed to have an interest in the Shares held by China Mobile Company.
- (3) By virtue of the SFO, each of CUC, China Unicom A Share Company, China Unicom (BVI) Limited, China Unicom Group Corporation (BVI) Limited and China Unicom is deemed to have an interest in the Shares held by China Unicom Corporation.
- (4) By virtue of the SFO, CTC is deemed to have an interest in the Shares held by China Telecom.
- (5) China Reform directly holds 4,000,676,901 domestic Shares, and 3,760,000,000 domestic Shares are held through its wholly-owned subsidiary, Davo Qihang.

Save as disclosed above, as at 31 December 2020, in the register required to be maintained under Section 336 of the SFO, no other persons were recorded to hold any interests or short positions in the shares or underlying shares of equity derivatives of the Company.

Restricted Share Incentive Scheme

In order to further improve the corporate governance structure of the Company, and to establish and develop a long-term incentive mechanism, upon the approval of 2018 AGM, the Company adopted the Restricted Share Incentive Scheme on 18 April 2019. The Scheme Participants are the Directors, senior management of the Company and core technical and management personnel contributing directly to the overall business performance and sustainable development of the Company. On 18 April 2019, the Board approved the Initial Grant under the Restricted Share Incentive Scheme, and approved the First Tranche of Grant and the Second Tranche of Grant on 18 April 2019 and 19 December 2019, respectively. For details, please refer to the announcement and circular of the Company both dated 4 March 2019, the announcement of the Company on poll results of the 2018 AGM and announcement of the Initial Grant both dated 18 April 2019, and the announcement of the Company on the Second Tranche of Grant dated 19 December 2019, in relation to, inter alia, (i) the adoption of the Restricted Share Incentive Scheme and the Administrative Measures on the Restricted Share Incentive Scheme; (ii) the authorization to the Board to implement the Restricted Share Incentive Scheme and grant Restricted Shares under the Restricted Share Incentive Scheme from time to time; and (iii) the Initial Grant, including the First Tranche of Grant and the Second Tranche of Grant.

In addition, according to the price adjustment mechanism of the Restricted Share Incentive Scheme, the grant price of the First Tranche of Grant shall be adjusted based on the final dividend of RMB0.00225 per Share for the year 2018, and rounding to two decimal places, the grant price after such adjustment maintained at RMB1.03 per Restricted Share.

The Restricted Shares granted under the First Tranche and the Second Tranche of the Initial Grant shall enter the first unlocking period in 2021. As the operating revenue of the Group for the year of 2020 did not reach the target set out in the conditions for unlocking the Restricted Shares, such conditions for unlocking were not fulfilled and therefore the relevant Restricted Shares cannot be unlocked according to the terms and conditions of the Restricted Share Incentive Scheme. The interest of Relevant Scheme participants in such Restricted Shares will be bought out by the trustee or other third parties at the grant price in accordance with the terms of the Restricted Share Incentive Scheme and the laws and regulations. Details of the financial impact of the Restricted Shares are set out in note 24 to the audited consolidated financial statements for the year. The Restricted Share Incentive Scheme is a discretionary scheme of the Company and does not constitute a share option scheme under Chapter 17 of the Listing Rules.

Directors', Supervisors' and Chief Executive's Interests and Short Positions in Shares, Underlying Shares and Debentures of the Company

Save as described below, as at 31 December 2020, none of the Directors, Supervisors and chief executive of the Company had any interests and/or short positions in the shares, underlying Shares or debentures of the Company or its associated corporations (within the meaning of Part XV of the SFO) which will have to be notified to the Company and the Hong Kong Stock Exchange pursuant to Divisions 7 and 8 of Part XV of the SFO (including interests or short positions which he is taken or deemed to have under such provisions of the SFO) or which will be required, pursuant to Section 352 of the SFO, to be entered in the register referred to therein, or will be required, pursuant to the Model Code, to be notified to the Company and the Hong Kong Stock Exchange.

Name of the Directors, Supervisors and chief executive	Nature of interest	Class of shares	Number of shares held ⁽¹⁾⁽²⁾	Percentage of shares in the relevant class of shares of the Company	Percentage of shares in the total shares in issue of the Company
Tong Jilu	Beneficiary of a trust	H shares	1,800,000 (L)	0.00%	0.00%
Gu Xiaomin	Beneficiary of a trust	H shares	1,550,000 (L)	0.00%	0.00%

Notes:

- (1) (L) Long position
- (2) These represent the number of the Restricted Shares which were granted to the above-mentioned persons by the Company. Please see "Restricted Share Incentive Scheme" above for details.

Mr. Tong Jilu and Mr. Gu Xiaomin have accepted 1,800,000 and 1,550,000 Restricted Shares granted by the Company under the Restricted Share Incentive Scheme, respectively. The trustee of the Restricted Share Incentive Scheme has completed the purchase of shares from the secondary market, but these shares are still in the lock-up period and cannot be traded. For details, please refer to the announcement and circular of the Company both dated 4 March 2019, and the announcement of the Company on poll results of the 2018 AGM and announcement of the Initial Grant both dated 18 April 2019, in relation to 'inter alia' (i) the adoption of the Restricted Share Incentive Scheme and the Administrative Measures on the Restricted Share Incentive Scheme; (ii) the authorization to the Board to implement the Restricted Share Incentive Scheme and grant Restricted Shares under the Restricted Share Incentive Scheme from time to time; and (iii) the Initial Grant. In addition, the spouse of Mr. Li Zhangting, a Supervisor, held 550,000 Restricted Shares granted by the Company under the Restricted Share Incentive Scheme.

As disclosed above, the Restricted Shares granted under the First Tranche and the Second Tranche of the Initial Grant failed to be unlocked for the first unlocking period, including the interests of 40% of the Restricted Shares granted to each of Mr. Tong Jilu, Mr. Gu Xiaomin and the spouse of Mr. Li Zhangting.

Save as described above, as at 31 December 2020, the Company has not granted its Directors, Supervisors or chief executive of the Company, or their respective spouses or children below the age of 18 any rights to subscribe for the shares or debentures of the Company or any of its associated corporations and none of them has ever exercised any such right to subscribe for the shares or debentures of the Company.

Directors' and Supervisors' Interests in Transactions, Arrangements or Contracts

Save for the transactions, arrangements or contracts set out in the sections titled "Management Discussion and Analysis", "Directors' and Supervisors' Service Contracts", "Major Customers and Suppliers", "Continuing Connected Transactions", "Restricted Share Incentive Scheme" and "Directors', Supervisors' and Chief Executive's Interests and Short Positions in Shares, Underlying Shares and Debentures of the Company" under "Report of the Directors" of this annual report and note 33 to the consolidated financial statements, no other transaction, arrangement or contract that is significant in relation to the Group's business to which the Company or any of its subsidiaries was a party and in which a person who was a Director or Supervisor of the Company or his or her connected entity had, directly or indirectly, a material interest subsisted at any time during the year ended 31 December 2020.

Remuneration of Directors and Supervisors

The remuneration of the Directors and Supervisors is determined with reference to the remuneration paid by relevant companies in the PRC telecommunications industry and the achievement of major operating indicators of the Company. The Directors and Supervisors who receive remuneration from the Company are paid in forms of salaries, allowances, social insurance, housing provident fund and corporate annuity.

Details of remuneration of all the Directors and Supervisors for 2020 are set out in note 7 to the audited consolidated financial statements for the year.

Permitted Indemnity

During the year ended 31 December 2020 and as at date of approval of this report, the Company has arranged appropriate insurance cover in respect of potential legal actions against the directors of the Group. Except for such insurances, the Company has no valid permitted indemnity provisions (as defined in Companies (Directors' Report) Regulation of the Chapter 622D of Hong Kong Laws) during the reporting period and at the time of approval of this report.

Material Acquisitions or Disposals

For the year ended 31 December 2020, the Company has no material acquisitions and disposals.

Public Float

As at the date of this annual report, based on the information that is publicly available to the Company and within the knowledge of the Directors, the Company has maintained the prescribed public float under the Listing Rules and as approved by the Hong Kong Stock Exchange.

Summary of Financial Information

The summary of the operating results, assets and liabilities of the Group for each of the five years ended 31 December 2020 are set out on pages 164 to 165 of this annual report.

Debt Financing Instruments

During the reporting period, the Group publicly issued short-term commercial papers in the China's Interbank Bond Market, for the purpose of repaying the debts of the Group, replenishing liquidity and other purposes as permitted by applicable laws and regulations. Details are set out in note 25 to the audited consolidated financial statements for the year.

Bank Loans and Other Borrowings

Details of bank loans and other borrowings of the Group are set out in note 25 to the audited consolidated financial statements for the year.

Capitalized Interest

Details of capitalized interest of the Group for the year ended 31 December 2020 are set out in note 10 to the audited consolidated financial statements for the year.

Fixed Assets

Details of the movement in fixed assets for the year ended 31 December 2020 are set out in note 13 to the audited consolidated financial statements for the year.

Reserves

According to the Article 158 of the Articles of Association, in addition to the PRC accounting standards and regulations, the financial statements of the Company shall also be prepared in accordance with the international accounting standards or the accounting standards of the place outside the PRC where the shares of the Company are listed. Any material discrepancy between the financial statements prepared in accordance with two different accounting standards shall be explained in the notes to the financial statements. Distribution of profits after tax of the relevant financial year shall be based on the lower of the profits after tax shown in the two financial statements mentioned above.

Distributable reserves of the Company as at 31 December 2020, calculated on the above basis and including the proposed final dividends for 2020, amounted to RMB5,785 million.

Details of the movement in reserves of the Company and the Group for the year ended 31 December 2020 are set out in note 32 and note 23 to the audited consolidated financial statements for the year, respectively.

Equity-linked Agreements

For the year ended 31 December 2020, the Company has not entered into any equity-linked agreements.

Donations

For the year ended 31 December 2020, the Group made charitable and other donations of a total amount of RMB29.1 million.

Subsidiaries and Associated Company

Details of subsidiaries of the Company and the associated company of the Group as at 31 December 2020 are set out in note 17 and note 18 to the audited consolidated financial statements for the year, respectively.

Changes in Equity

Please refer to the consolidated statement of changes in equity contained in the audited consolidated financial statements for the year (page 98 of this annual report).

Retirement Benefits

Details of the retirement benefits provided by the Group are set out in note 7 to the audited consolidated financial statements for the year.

Pre-emptive Rights

There are no provisions for pre-emptive rights in the Articles of Association and the PRC laws requiring the Company to issue new shares to the existing Shareholders in proportion to their shareholdings.

Employees and Remuneration Policies

As at 31 December 2020, the Group had approximately 23,300 staff, of which approximately 19,800 staff were on contract basis while approximately 3,500 staff were on other basis. Total staff costs for the year amounted to RMB6,115 million, which included wages, social insurance, housing provident fund, corporate supplemental insurance, expenses on benefits, working fund for labor union, education fund, labor security expenses, and share-based compensation arising from the Restricted Share Incentive Scheme.

The Group persists in establishing and optimizing a value-oriented unified remuneration system based on a proactive and effective incentive mechanism, materializing optimization of resources allocation and maximization of corporate efficiency; adhering to the philosophy of market allocation based on value of position, contribution in terms of capability and performance difference; maintaining competitiveness of remuneration, attracting, motivating and retaining core staff. Staff remuneration is mainly comprised of wages of different positions, wages in terms of performance, allowances and grants, and social insurance.

The Company also adopted the Restricted Share Incentive Scheme pursuant to which the Company can grant H Shares to the Scheme Participants. Please see "Restricted Share Incentive Scheme" above for details.

Major Customers and Suppliers

For the year ended 31 December 2020, the revenue from providing services to the Group's five largest customers (including China Mobile and its subsidiaries, China Telecom, China Unicom Corporation) accounted for 95.7% of total revenue of the Group for the full-year, while revenue from the largest customer accounted for 50.3% of total revenue of the Group for the full-year.

For the year ended 31 December 2020, procurements from the Group's five largest suppliers were less than 30% of total procurement expenditures and expenses of the Group for the year. Procurement expenditures and expenses represent (i) the addition of property, plant and equipment, land use right and software in our consolidated statements of balance sheet on accrual basis, and (ii) site operating lease charges, repairs and maintenance and other operating expenses, which are expensed as incurred and recorded in our consolidated statements of comprehensive income on accrual basis.

So far is known to the Board, except for CMCC, China Mobile (Hong Kong) Group Limited, China Mobile Hong Kong (BVI) Limited, China Mobile Communication (BVI) Limited, China Mobile, China Mobile Company, CUC, China Unicom A Share Company, China Unicom (BVI) Limited, China Unicom Group Corporation (BVI) Limited, China Unicom, China Unicom Corporation, CTC, China Telecom (all of which are interested in more than 5% of the issued share capital of the Company, details are set out in "Report of the Directors – Material Interests and Short Positions in Shares and Underlying Shares of the Company" of this annual report), Mr. Gao Tongqing, Mr. Mai Yanzhou, Mr. Zhang Zhiyong, Ms. Gao Lingling, Mr. Li Zhangting and Mr. Sui Yixun (their positions are set out in "Profiles of Directors, Supervisors and Senior Management" of this annual report), neither the Directors and Supervisors, their respective close associates, nor any Shareholders who own more than 5% of our issued share capital, had any interest in any of the above customers or suppliers.

Continuing Connected Transactions

China Mobile Company, China Unicom Corporation, and China Telecom are our substantial Shareholders. Under the Listing Rules, China Mobile Company, China Unicom Corporation and China Telecom and their respective associates are connected persons of the Company.

55

The Company conducts certain transactions with the above connected persons in its ordinary course of business, and these transactions constitute our continuing connected transactions under the Listing Rules.

The details of the continuing connected transactions conducted by the Company during 2020 that are subject to reporting requirement are as follows:

A. Principal Services Provided to the Telecom Shareholders

During the reporting period, the Company provides relevant services of tower products, DAS products, transmission products and service products (the "Relevant Products") to each of the Telecom Shareholders and their respective branches or subsidiaries.

A.1.	A.1. Principal services provided to China Mobile Company and its subsidiaries		Subject to announcement, independent Shareholders' approval and annual caps requirements
	(1)	service in relation to tower products	and annual caps requirements
	(2)	service in relation to DAS products	
	(3)	service in relation to transmission products	
	(4)	service in relation to service products	
A.2.	Principal services provided to China Unicom Corporation		Subject to announcement, independent Shareholders' approval
	(1)	service in relation to tower products	and annual caps requirements
	(2)	service in relation to DAS products	
	(3)	service in relation to transmission products	
	(4)	service in relation to service products	
A.3.	Principal services provided to China Telecom		Subject to announcement, independent Shareholders' approval
	(1)	service in relation to tower products	and annual caps requirements
	(2)	service in relation to DAS products	
	(3)	service in relation to transmission products	

(4) service in relation to service products

rs

Agreements related to the Principal Services Provided to the Telecom Shareholders

The Commercial Pricing Agreements, the Supplemental Agreements to the Commercial Pricing Agreements and the Service Agreements entered into between the Company and each of the Telecom Shareholders constitute the framework agreements of the Company currently effective at the headquarters level regulating the Principal Services Provided to the Telecom Shareholders.

Products and Services

Service in relation to tower products: the Company, to serve the needs for the space required for hosting telecommunications equipment of each of the Telecom Shareholders and their respective branches/subsidiaries, provides, constructs and maintains the tower products, including towers, shelters, and ancillary facilities, together with the provision of other services in connection therewith;

Service in relation to DAS products: the Company provides, constructs and maintains the DAS products, including the whole DAS, shelters and accessory facilities based on the needs of each of the Telecom Shareholders and their respective branches or subsidiaries for telecommunications signal feed-in and indoor extensive coverage, together with the provision of other services in connection therewith;

Service in relation to transmission products: the Company provides and constructs ducts, pole lines, optical fiber cable, public manholes in front of sites and exits and routes to sites together with other services in connection therewith for each of the Telecom Shareholders and their respective branches/ subsidiaries;

Service in relation to service products: the Company provides power supply and generation services to each of the Telecom Shareholders and their respective branches/subsidiaries in connection with the tower products and DAS products, which include power service, gasoline or diesel power generation service and extra battery assurance service.

Agreement Term and Service Period

The term of the Service Framework Agreements is from 1 January 2018 to 31 December 2022. The service period of the Relevant Products is generally five years.

Pricing Policy

The pricing of the Relevant Products is determined after arm's length negotiations by the relevant parties during the ordinary and usual course of business of the Company with reference to the construction cost, maintenance cost, site fee, management cost, operating cost, labor cost and appropriate profit margins, as applicable, of each of the Relevant Products.

For the details of the Principal Services provided to the Telecom Shareholders, including but not limited to the background of the Service Framework Agreements and the respective pricing policy of the Relevant Products, please refer to the prospectus of the Company dated 25 July 2018.

Transaction Amounts in 2020

The Company was granted a waiver from strict compliance with the annual cap requirement by the Hong Kong Stock Exchange, which allows us not to set annual caps for transactions contemplated under the Service Framework Agreements within their terms.

During the reporting period, the transaction amounts of the Principal Services Provided to the Telecom Shareholders and their respective branches or subsidiaries by the Company are as follows:

		Transaction amounts in 2020 (RMB in million)
A.1.	Transaction amount of the principal services provided to China Mobile Company and its subsidiaries	
	Revenue generated by the Group	
	(1) tower products	38,177
	(2) DAS products	1,812
	(3) transmission products	40
	(4) service products	670
	Total	40,699
	Year ended balance of the advances made by the Group in relation to services of paying electricity fee on behalf of customer	3,131
A.2.	Transaction amount of the principal services provided to China Unicom Corporation	
	Revenue generated by the Group	
	(1) tower products	16,627
	(2) DAS products	736
	(3) transmission products	16
	(4) service products	138
	Total	17,517
	Year ended balance of the advances made by the Group in relation to services of paying electricity fee on behalf of customer	985

Report of the Directors

908

		Transaction amounts in 2020 (RMB in million)
A.3.	Transaction amount of the principal services provided to China Telecom	
	Revenue generated by the Group	
	(1) tower products	17,778
	(2) DAS products	979
	(3) transmission products	40
	(4) service products	146
	Total	18,943
	Year ended balance of the advances made by the Group in relatior	٦

B. Property Leasing from Each of the Telecom Group Companies and Their Respective Associates

to services of paying electricity fee on behalf of customer

During the reporting period, the Company leased certain properties from each of the Telecom Group Companies and their respective associates.

B.1.	Property leasing from CMCC and its associates	Subject to announcement requirement
B.2.	Property leasing from CUC and its associates	Subject to announcement requirement
B.3.	Property leasing from CTC and its associates	Subject to announcement requirement

Property Lease Framework Agreements with each of the Telecom Group Companies

The Company entered into the Property Lease Framework Agreements with each of the Telecom Group Companies on substantially the same terms and conditions on 15 July 2018, pursuant to which the Company may lease certain properties from each of the Telecom Group Companies and their respective associates. The Telecom Group Companies and their respective associates shall enter into separate agreements with the Company or its relevant provincial branches, which shall set out specific terms and conditions pursuant to the principles and conditions provided in the Property Lease Framework Agreements.

Services Provided

Pursuant to the Property Lease Framework Agreements, the properties to be leased from each of the Telecom Group Companies and their respective associates include buildings and land. Each of the Telecom Group Companies and their respective associates also provide relevant property management services in relation to some of the properties leased to the Company.

Service Period

The Property Lease Framework Agreements are valid from the Listing Date to 31 December 2020 and are renewable upon mutual agreement of both parties.

Pricing Policy

Under the Property Lease Framework Agreements, the rents and management fees shall be determined and paid as follows:

- the rents of office buildings will be determined with reference to the market price at the time of signing individual agreements. If there is no market price or the market price cannot be determined, the rents and management fees will be determined by the parties with reference to reasonable costs, taxes payable and fees and reasonable profits;
- the rents of buildings and land used for the Company's construction and operation (sites) will be determined with reference to the market price at the time of signing individual agreements. If there is no market price or the market price cannot be determined, the rents and management fees will be determined by the parties with reference to reasonable costs, taxes payable and fees and reasonable profits;
- during the leasing term of each individual leased property, the management fees, including but not limited to, property fees, water fees, electricity fees, cleaning fees, air-conditioning fees, heating fees, parking fees and other fees related to the use of the leased property, will be determined by the parties with reference to the market price of similar property management service at the time of signing individual agreements; and
- the relevant standard for the rents will be regularly reviewed and adjusted according to individual agreements.

Annual Caps and Transaction Amounts in 2020

During the reporting period, the following non-de minimis continuing connected transactions of the Company has not exceeded their respective annual caps:

B.1. For properties leased from CMCC and its associates

		Annual caps for 2020 (RMB in million)	Transaction amounts in 2020 (RMB in million)
Office buildings	Rents Management fees	N/A N/A	2
	Subtotal	20	2
Sites	Rents	270	124
	Subtotal	270	124
Total		290	126

B.2. For properties leased from CUC and its associates

		Annual caps for 2020 (RMB in million)	Transaction amounts in 2020 (RMB in million)
Office buildings	Rents Management fees	N/A N/A	14
	Subtotal	33	14
Sites	Rents	105	52
	Subtotal	105	52
Total		138	66

B.3. For properties leased from CTC and its associates

		Annual caps for 2020 (RMB in million)	Transaction amounts in 2020 (RMB in million)
Office buildings	Rents Management fees	N/A N/A	17 1
	Subtotal	236	18
Sites	Rents	297	87
	Subtotal	297	87
Total		533	105

The Company has adopted the IFRS 16 "Lease" on 1 January 2019, while the Property Lease Framework Agreements and the relevant annual caps were entered into and set and approved in 2018. The above transaction amounts are derived from accounting records and are calculated on the same basis upon which the annual caps were set and approved.

Renewal of Property Lease Framework Agreements

On 19 October 2020, the Company entered into the 2021-2023 Property Lease Framework Agreements with each of the Telecom Group Companies for a service period from 1 January 2021 to 31 December 2023 on substantially the same terms and conditions of the Property Lease Framework Agreements, respectively, pursuant to which the Group may lease certain properties from each of the Telecom Group Companies and their respective associates. The Telecom Group Companies and their respective associates shall enter into separate agreements with the Company or its relevant provincial branches, which shall set out specific terms and conditions pursuant to the principles and conditions provided in the 2021-2023 Property Lease Framework Agreements. For details of the 2021-2023 Property Lease Framework Agreements announcement dated 19 October 2020.

C. Non-Telecommunications Services Provided by Each of the Telecom Group Companies and their Respective Associates

During the reporting period, the Company procured the relevant non-telecommunications services from each of the Telecom Group Companies and their respective associates.

C.1.	Construction, design, supervision, outsourcing maintenance, intermediary, supply chain and training services provided by CMCC and its associates	Subject to announcement requirement
C.2.	Construction, design, supervision, outsourcing maintenance, intermediary, supply chain and training services provided by CUC and its associates	Subject to announcement requirement
C.3.	Construction, design, supervision, outsourcing maintenance, intermediary, supply chain and training services provided by CTC and its associates	Subject to announcement and independent Shareholders' approval requirements

Service Supply Framework Agreements with each of the Telecom Group Companies

The Company entered into the Service Supply Framework Agreements with each of the Telecom Group Companies, on substantially the same terms and conditions, on 15 July 2018, pursuant to which the associates of each of the Telecom Group Companies will provide construction, design, supervision, outsourcing maintenance, intermediary, supply chain and/or training services to the Company. The associates of each of the Telecom Group Companies, respectively, shall enter into separate agreements with the Company or its relevant provincial branches, which shall set out specific terms and conditions pursuant to the principles and conditions provided in the Service Supply Framework Agreements.

Services Provided

The services provided by each of the Telecom Group Companies and their respective associates under the Service Supply Framework Agreements include: construction service, design service, supervision service, outsourcing maintenance service, intermediary service, supply chain service and training service.

Service Period

The Service Supply Framework Agreements are valid from the Listing Date to 31 December 2020 and are renewable upon mutual agreement of the parties, respectively.

Pricing Policy

Transaction terms, such as services fees, payment method and miscellaneous expenses will be determined in accordance with relevant market price. If there is no market price, in order to make sure the prices of services offered are fair and reasonable, the parties shall refer to historical prices related to the services and, after collecting the information of market prices of such services in the industry through channels such as bids from other providers of similar services, determine the price based on average profit margin in the market or financial cost margin before agreeing on the pricing. Such costs include costs of raw materials, accessories, years of depreciation, labor, energy, management cost, financial fees and payable taxes and fees.

Annual Caps and Transaction Amounts in 2020

For the financial year ended 31 December 2020, the following non-de minimis continuing connected transactions of the Company has not exceeded the respective caps:

		Annual caps for 2020 (RMB in million)	Transaction amounts in 2020 (RMB in million)
C.1.	Construction, design, supervision, outsourcing maintenance, intermediary, supply chain and training services provided by CMCC and its associates	1,211	636
C.2.	Construction, design, supervision, outsourcing maintenance, intermediary, supply chain and training services provided by CUC and its associates	1,177	588
C.3.	Construction, design, supervision, outsourcing maintenance, intermediary, supply chain and training services provided by CTC and its associates	12,103	5,448

Renewal of Service Supply Framework Agreements

On 19 October 2020, the Company entered into the 2021-2023 Service Supply Framework Agreements with each of the Telecom Group Companies for a service period from 1 January 2021 to 31 December 2023 on substantially the same terms and conditions of the Service Supply Framework Agreements, respectively, pursuant to which each of the Telecom Group Companies and its respective associates will provide construction, design, supervision, outsourcing maintenance, intermediary, supply chain and/or training services to the Group. The associates of each of the Telecom Group Companies, respectively, shall enter into separate agreements with the Company or its relevant provincial branches, which shall set out specific terms and conditions pursuant to the principles and conditions provided in the 2021-2023 Service Supply Framework Agreements. As the highest applicable percentage ratio under Rule 14.07 of the Listing Rules for the Proposed Annual Caps of the transactions contemplated under the 2021-2023 Service Supply Framework Agreement with CTC exceeds 5%, the transactions contemplated thereunder are subject to the reporting, annual review, announcement and independent Shareholders' approval requirements under the Listing Rules. The 2021-2023 Service Supply Framework Agreement with CTC together with the Proposed Annual Caps were approved by the Company's independent Shareholders at the 2020 Second EGM held on 4 December 2020. For details of the 2021-2023 Service Supply Framework Agreements, please refer to the Company's announcements dated 19 October 2020 and 4 December 2020 and circular dated 10 November 2020.

D. Site Resource Service to China Mobile Company and its Associates

During the reporting period, the Company provided site resource services to the customers of China Mobile Company and its associates to host certain equipment of them, and assisting them to maintain a smooth operation of such equipment through provision of the Company's maintenance and power services. The Company entered into the Site Resource Service Framework Agreement with CMCC. As the applicable percentage ratios under Rule 14.07 of the Listing Rules for the annual caps of the transactions contemplated under the Site Resource Service Framework Agreement exceed 0.1% and all of the relevant percentage ratios are less than 5%, the transactions contemplated under the Site Resource Service Framework Agreement exceed 0.1% and requirements.

Site Resource Service Framework Agreement with CMCC

The Company entered into the Site Resource Service Framework Agreement with CMCC on 19 December 2019, pursuant to which the Company should provide China Mobile Company and its associates with (i) site resources which enable China Mobile Company and its associates to host non-telecommunications equipment (including but not limited to video surveillance and environmental surveillance equipment), and (ii) integrated services to maintain a smooth operation of the aforesaid equipment, such as equipment installation, site maintenance and power services.

Service Period

The Site Resource Service Framework Agreement becomes effective on the date of its execution and expires on 31 December 2020.

Pricing Policy

The price for the transactions under the Site Resource Service Framework Agreement shall be determined by both parties on an arms' length negotiation based on the market prices in accordance with the principle of fairness and justice and with reference to (i) the actual business needs of China Mobile Company and its associates including specific locations, sizes, quantities and periods, and (ii) the quality, costs and reasonable profits of the services provided by the Company. The pricing mechanism and the price determined shall be in compliance with the applicable requirements of the Listing Rules and the guidance letters updated by the Hong Kong Stock Exchange from time to time.

Annual Cap and Transaction Amount in 2020

For the financial year ended 31 December 2020, the amount of the revenue of the Company generated from provision of site resource service to China Mobile Company and its associates of the Company has not exceeded the cap:

	Annual cap for 2020 (RMB in million)	Transaction amount in 2020 (RMB in million)
Revenue of the Company generated from provision of site resource service to China Mobile Company and its associates	180	127

Renewal of Site Resource Service Framework Agreement

On 19 October 2020, the Company entered into the 2021-2023 Site Resource Service Framework Agreement with CMCC for a service period from 1 January 2021 to 31 December 2023 on substantially the same terms and conditions of the Site Resource Service Framework Agreement, pursuant to which the Group should provide CMCC and its associates with site resources and relevant integrated services. To provide services under the 2021-2023 Site Resource Service Framework Agreement, the Company has established decision groups within the industry expansion departments at the headquarters and provincial branches. The decision groups would review the proposed projects of the Company, including those transactions contemplated under the 2021-2023 Site Resource Service Framework Agreement. In order to ensure the fairness and reasonableness of the service fees, the decision groups shall review, among other, the model of economic benefit assessment. The model includes several indicators such as revenue, cost, investment amount, funds under occupation and expenditure in cash. Where the calculation based on the factors shows that the gross profit margin for the provision of the site resources service could not reach certain levels as prescribed by its internal management measures from time to time, such service could not proceed. For details of the 2021-2023 Site Resource Service Service Framework Agreement, please refer to the Company's announcement dated 19 October 2020.

E. Procurement of Materials from CTC and its Associates

As disclosed in the Prospectus, the Company has in its ordinary and usual course of business procured materials from CTC and its associates on normal commercial terms such as softwares and accessories and parts required by business, and each of the applicable percentage ratios for such transactions calculated in accordance with the Listing Rules was below 0.1% on an annual basis and thus such transactions fell within the de minimis threshold as stipulated under Rule 14A.76 of the Listing Rules and were fully exempt from the reporting, annual review, announcement and independent Shareholders' approval requirements under Chapter 14A of the Listing Rules. Based on the internal review on continuing connected transactions in 2020, the Company expects that the transaction amount of such transactions for each of the years of 2020 and 2021 is expected to exceed the de minimis threshold under Rule 14A.76 of the Listing Rules.

Materials Procurement Framework Agreement with CTC

On 19 October 2020, the Company entered into the Materials Procurement Framework Agreement with CTC. The Group adopts a standard process of procurement of products from suppliers which include independent third parties as well as connected persons through its "E-procurement Platform", which provides the information of the suppliers, their products and the prices of the products. Pursuant to the Materials Procurement Framework Agreement, the Group will purchase the products from CTC and its associates as listed on its "E-procurement Platform" from time to time. The Group procured and is expected to continue to procure materials from CTC and its associates such as equipment hardware, installation materials, supporting cables, spare parts, related software licenses and technical documents and receive related supporting services provided by them.

Contract Period

The Materials Procurement Framework Agreement becomes effective on the date of its execution and will expire on 31 December 2021.

Pricing Policy

The prices for the purchase of the materials shall be determined by the contracting parties in accordance with the requirements of relevant state laws and regulations and the relevant management rules of the Group.

Transaction terms, such as services fees, payment method and miscellaneous expenses will be determined in accordance with relevant market price. If there is no market price, the parties shall refer to historical prices related to the materials or, collect the information of market prices of such services in the industry through channels such as bids from other providers of similar services and at least consider two comparable transactions entered into with the independent third parties holding the same qualifications and conditions as those of the Telecom Group Companies and their associates during the same period where practical. When neither historical prices nor comparable market transaction prices are available, in order to make sure the prices of services offered are fair and reasonable, the parties shall determine the price based on average profit margin in the market or financial cost margin. Such costs include costs of raw materials, accessories, depreciation, labor, energy, management cost, financial fees and payable taxes and fees.

The Group shall determine the specific type for materials to be procured through bidding or other processes. CTC and its associates which participate in the bidding shall have the qualifications and conditions not inferior to those of the independent third parties, and shall participate in the bidding or other procurement processes on equal terms with the independent third parties. In such case, both parties shall determine the pricing in accordance with the final prices agreed in the bidding or other procurement processes.

If a governmental agency issues a governmental price for the materials to be traded under the agreement during the term of the agreement, the price shall be adjusted with reference to the governmental price.

Annual Cap and Transaction Amount in 2020

For the financial year ended 31 December 2020, the aggregate amount of materials procured from CTC and its associates by the Company has not exceeded the cap:

	Annual cap for 2020 (RMB in million)	Transaction amount in 2020 (RMB in million)
The aggregate amount of materials procured from CTC and its associates by the Company	120	104

Further details of the above continuing connected transactions are set out in the note 33 of the consolidated financial statements.

The aforesaid continuing connected transactions had been reviewed by the independent non-executive Directors. The independent non-executive Directors confirmed that the aforesaid continuing connected transactions were entered into (a) in the ordinary and usual course of business of the Group; (b) either on normal commercial terms or better or, if there are not sufficient comparable transactions to judge whether they are on normal commercial terms, on terms no less favourable to the Group than terms available to or from independent third parties; and (c) in accordance with the relevant agreements governing them on terms that are fair and reasonable and in the interests of the Shareholders as a whole.

The Company's independent auditor was engaged to report on the Group's continuing connected transactions in accordance with Hong Kong Standard on Assurance Engagements 3000 (Revised) "Assurance Engagements Other Than Audits or Reviews of Historical Financial Information" and with reference to Practice Note 740 "Auditor's Letter on Continuing Connected Transactions under the Hong Kong Listing Rules" issued by the Hong Kong Institute of Certified Public Accountants. The independent auditor has issued the letter containing his findings and conclusions in respect of the continuing connected transactions of the Company disclosed in this annual report in accordance with Rule 14A.56 of the Listing Rules.

The independent auditors' letter has confirmed that nothing has come to their attention that cause them to believe that the aforesaid continuing connected transactions:

- (1) have not been approved by the Board;
- (2) as for the transactions involving the provision of goods or services by the Group, were not, in all material respects, in accordance with the pricing policies of the Group;
- (3) were not entered into, in all material respects, in accordance with the relevant agreements governing the continuing connected transactions; and
- (4) with respect to the aggregate amount of each of the aforesaid continuing connected transactions have exceeded their respective annual caps for the year ended 31 December 2020 set by the Company.

A copy of the independent auditor's letter has been provided by the Company to the Hong Kong Stock Exchange.

Save as disclosed above, none of other related-party transactions set out in the note 33 of the consolidated financial statements constitute connected transactions or continuing connected transactions that are required to be disclosed under the Listing Rules. Save as disclosed in this report, the Company has no connected transactions which are required to be disclosed under Chapter 14A of the Listing Rules for the year ended 31 December 2020. The Company confirms that it has complied with the requirements of Chapter 14A of the Listing Rules in relation to all connected transactions and continuing connected transactions to which the Company was a party during 2020.

Corporate Social Responsibility

The Group has proactively fulfilled its social responsibilities and has taken practical and concrete actions that contribute positively to the society. The Group has adhered to its core principle in resource sharing for the benefit of all through driving the co-development of social and industrial assets, optimizing investments and reducing wastage, to achieve a higher efficiency in resource utilization across society. By providing uninterrupted power supply and maintenance services to the TSPs and our TSSAI customers, the Group is able to fulfill its obligations to support emergency communications. The Group is a keen advocate of energy saving and emissions reduction, and of exploring the practical uses for new sources of energy. It has also launched innovative services in areas such as environmental and pollution monitoring and have adopted eco-friendly and low carbon development practices. The Group strives to improve the customer service and has built a comprehensive customer service process, diverse customer service channels and effective assessment mechanism for customer service. To create a corporate culture to emphasize integrity, the Group has built the three supervision systems, namely business supervision, audit supervision and discipline supervision, which provide a strong safeguard for the healthy development of the Group. Meanwhile, the Group adopted supplier gualification management and established a transparent procurement system. Protecting the basic interests of the employees is our priority. The Group has a solid development system, and strives to optimize an innovative incentive system for its employees. In addition, the Group has undertaken multiple targeted projects to alleviate poverty and enhance information supply by extending communications infrastructure into villages, especially those in China's remote western region, in order to narrow the digital divide.

The Group strictly complies with relevant laws and regulations, such as the *Environmental Protection Law* of the People's Republic of China, the Law of the People's Republic of China on Energy Conservation, the Work Safety Law of the People's Republic of China, the Measures for Supervision and Administration over Job-related consumption by Persons in Charge at State-owned Enterprises, the Anti-Unfair Competition Law of the People's Republic of China, the Trademark Law of the People's Republic of China, the Advertising Law of the People's Republic of China and the Labor Law of the People's Republic of China. The Group has been consistently improving its governance structure and putting in place sound mechanisms and procedures to strengthen internal control and risk management. The Group has put particular focus on the monitoring and management of key items and areas to mitigate operational risks. We have continued to enhance our governance and management to promote the Group's long-term, sustainable and healthy development.

For more details of the Group's environmental, social and governance performance, please refer to the "Corporate Governance Report" of this annual report and the "2020 Environmental, Social and Governance Report of China Tower" to be published separately.

Business Review

Relating to the details of the material development of the Group in 2020, a fair review of the business and a discussion and analysis of the Group's performance during the year and the material factors underlying its results and financial position are provided in the "Chairman's Statement" on pages 8 to 13, "Management Discussion and Analysis" on pages 16 to 27 of this annual report. Description of the principal risks and uncertainties faced by the Group can be found throughout this annual report. Particulars of important events affecting the Group that have occurred after 31 December 2020 can also be found in the notes to the Consolidated Financial Statements. The outlook of the Group's business is discussed throughout this annual report including in the "Chairman's Statement".

Description of the Group's key relationships with its employees, customers, suppliers and others that have a significant impact on the Group and on which the Group's success depends, the environmental policies of the Group, as well as compliance with relevant laws and regulations which have a significant impact on the Group can be found throughout this annual report. In addition, more details regarding the Group's performance including the financial key performance indicators, etc. are provided in the "Chairman's Statement" and "Management Discussion and Analysis" of this annual report. Each of the above-mentioned relevant contents form an integral part of this Report of the Directors.

The impact of the Novel Coronavirus

After the outbreak of the Novel Coronavirus Pandemic ("COVID-19 outbreak") in early 2020, the country spared no effort in implementing a series of precautionary and control measures and has successfully controlled the spread of the pandemic. At present, the country has entered a normalized pandemic prevention and control stage. The Company has coordinated efforts to enhance pandemic prevention and control while maintaining daily production and operation. As at the date of this report, the Company was not aware of material adverse effects on the financial statements as a result of the COVID-19 outbreak.

Compliance with the Corporate Governance Code

Details of the Company's compliance with the Corporate Governance Code are set out in the "Corporate Governance Report" on pages 72 to 90 of this annual report.

Material Legal Proceedings

For the year ended 31 December 2020, the Company was not involved in any material litigation or arbitration, and as far as the Company is aware, no material litigation or claims were pending or threatened or made against the Company.

Auditors

PricewaterhouseCoopers and PricewaterhouseCoopers Zhong Tian LLP were appointed as the international and domestic auditors of the Company, respectively for the year ended 31 December 2020. PricewaterhouseCoopers has audited the attached consolidated financial statements, which have been prepared in accordance with the International Financial Reporting Standards. The relevant re-appointment of PricewaterhouseCoopers and PricewaterhouseCoopers Zhong Tian LLP as the Company's international and domestic auditors, respectively for the year ending 31 December 2021 will be proposed to the 2020 AGM.

By Order of the Board *Chairman* **Tong Jilu**

Beijing, China 8 March 2021

Report of the Supervisory Committee

In 2020, the Supervisory Committee of the Company has conscientiously performed its supervisory duties, actively carried out its work, attended the Board meetings and general meetings of the Company, and effectively supervised legal compliance of the Company's operations, its financial condition and the performance of duties of the Directors and management of the Company to promote standardized operation of the Company, in strictly compliance with the applicable laws including the Company Law and the relevant requirements of the Articles of Association and the Rules of Procedure of the Supervisory Committee of the Company and adhering to the principle of good faith with an attitude of being responsible for the Company and Shareholders as a whole.

1. Work of the Supervisory Committee

During the reporting period, the Supervisory Committee of the Company organized and convened four meetings in accordance with relevant rules:

- (1) on 17 March 2020, the eleventh meeting of the second session of the Supervisory Committee was convened in the form of conference call, at which four proposals on the final financial accounts for 2019, the annual results announcement and the annual report for 2019, the proposal on profits distribution for 2019 and the report of Supervisory Committee for 2019 were reviewed and approved as resolutions of the meeting, respectively.
- (2) on 17 April 2020, the twelfth meeting of the second session of the Supervisory Committee was convened in the form of written communication, at which the unaudited financial statements and results announcement for the first quarter of 2020 were reviewed and approved.
- (3) on 10 August 2020, the thirteenth meeting of the second session of the Supervisory Committee was convened in the form of on-site meeting, at which the interim results announcement and the interim report for the period ended 30 June 2020 and the proposal on change of shareholder representative supervisor were reviewed and approved as resolutions of the meeting.
- (4) on 19 October 2020, the fourteenth meeting of the second session of the Supervisory Committee was convened in the form of on-site meeting, at which the unaudited financial statements and results announcement for the first three quarters of 2020 were reviewed and approved.

During the reporting period, members of the Supervisory Committee attended all the general meetings and Board meetings of the Company and conscientiously supervised the procedures and contents of such meetings. The reasonable suggestions and recommendations proposed by them were all adopted. The Supervisory Committee continued to strengthen its self-improvement, focused on enhancing communications with the Board and the management, communicated adequately on important supervision matters, proposed reasonable suggestions and recommendations and improved the effectiveness of supervision work to protect the rights and interests of the Shareholders, the Company and the employees effectively.

2. Independent Opinions on Relevant Matters of the Company During the Reporting Period

(1) Opinions of the Supervisory Committee on legal compliance of the Company's operation

In 2020, the Supervisory Committee of the Company supervised the procedures for convening the general meetings and the Board meetings of the Company, resolutions thereof, the execution of the resolutions of general meetings by the Board, performance of the senior management of the Company, under the authority conferred by the Company Law and the Articles of Association.

The Supervisory Committee is of the view that the procedures for the decision making of the Company have complied with the relevant requirements of the Company Law and the Articles of Association and the Board has operated under standardized and legal procedures with reasonable decisions and conscientiously executed the resolutions of the general meetings. The Directors and senior management of the Company were faithful, devoted and responsible in discharging their duties, and did not violate the laws, regulations and the Articles of Association or prejudice the interests of the Company. All resolutions of the general meetings were implemented.

(2) Opinions of the Supervisory Committee on the financial performance of the Company

The Supervisory Committee carefully reviewed the financial reports for 2020 and other materials proposed to be submitted by the Board to the general meeting, which was prepared under the International Financial Reporting Standards and audited and issued with an unqualified opinion by independent auditors. The Supervisory Committee is of the view that such reports give an objective and true view of the Company's financial condition and operating results.

3. Work Plan for 2021

In 2021, in accordance with relevant national laws and regulations and regulatory requirements, under the authority conferred by the Articles of Association, the Supervisory Committee will continue to actively carry out its work, standardize operations, diligently perform duties, adhere to promoting development and perform all supervision work practically. Meanwhile, the election of the new session of the Supervisory Committee will be conducted. The Supervisory Committee will ensure its continuous performance and effective supervision in order to make valuable contributions to the Company's sustainable and healthy development.

By Order of the Supervisory Committee Chairman of the Supervisory Committee Li Wenmin

Beijing, China 8 March 2021

Corporate Governance Report

The Company is committed to maintaining high standards of corporate governance, adhering to the concepts of good, robust and effective corporate governance, continuously enhancing the standard of governance, regulating corporate operations, improving internal control, and implementing sound measures on governance and disclosure, so as to ensure that business operations are in line with the long-term interests of the Company and Shareholders, and that the interests of Shareholders are effectively safeguarded. The Company's general meeting, the Board and the Supervisory Committee have maintained effective operation in accordance with operational standards, and the Company has continuously optimized its internal control and comprehensive risk management to effectively ensure its stable operation.

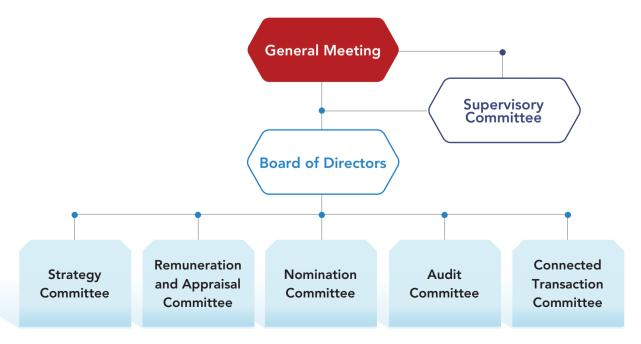
Corporate Governance Practices

On 8 August 2018, the Company completed global offering of new H Shares on the Hong Kong Stock Exchange, and since then it has continued to improve its basic corporate governance system. As a company incorporated in the PRC and listed on the Hong Kong Stock Exchange, the Company has complied with the relevant requirements of the Listing Rules and has abided by the Company Law and other applicable laws, regulations and regulatory requirements of Hong Kong and the PRC as fundamental guidelines for the Company's corporate governance. With strict compliance with relevant laws and regulations, the Group has continuously deepened the development of the internal control and risk management systems to improve the Company's governance standard and transparency.

For the year ended 31 December 2020, other than the disclosures made in the section headed "Composition of the Board" below, the Company has complied with the code provisions set out in the Corporate Governance Code as contained in Appendix 14 to the Listing Rules (where applicable).

Corporate Governance Structure

The overall governance structure of the Company is as follows: under the general meeting are the Board and the Supervisory Committee. The Strategy Committee, the Remuneration and Appraisal Committee, the Nomination Committee, the Audit Committee and the Connected Transaction Committee were set up under the Board. The Board, as the decision-making body of the Company, is responsible for and has general authority for corporate management and operations. The Supervisory Committee is mainly responsible for supervision of the performance of duties of the Board and senior management, and the Board and the Supervisory Committee are accountable to the general meeting independently.



General Meeting

The general meeting of the Company comprised of all Shareholders of the Company, which represents the interests of the Shareholders of the Company. The general meeting of the Company is the organ of authority of the Company and shall exercise its powers in accordance with the laws, administrative regulations and the Articles of Association. The general meetings shall include annual general meetings and extraordinary general meetings. The annual general meeting is convened once a year and shall be held within 6 months after the end of the accounting year. In accordance with the Articles of Association, notice of the general meeting shall be given to all Shareholders no later than 20 days (annual general meeting) or 15 days (extraordinary general meetings) before the date of the meeting, and where the laws and regulations (including the Listing Rules) contain any other stricter provisions in respect of the aforementioned matters, such provisions shall prevail. In accordance with the Articles of Association and as required by the Listing Rules, resolutions submitted to the general meeting of the Company shall be voted by poll, and the results of voting will be published on the Company's website and the Hong Kong Stock Exchange's website.

In 2020, the Company convened three general meetings including the 2019 AGM, the 2020 First EGM and the 2020 Second EGM.

At the 2019 AGM held on 21 May 2020, resolutions including but not limited to the company's consolidated financial statements for 2019, profit distribution and dividend declaration proposal, re-appointment of auditors, appointments of non-executive Director and independent non-executive Director, amendments to the Articles of Association, amendments to the rules of procedure for general meetings and the rules of procedure for the board of directors, and general mandate to the Board to allot, issue and deal with additional shares in the Company not exceeding 20% of each of the existing Domestic Shares and H Shares in issue were reviewed and approved.

At the 2020 First EGM held on 13 October 2020, resolutions on the appointments of non-executive Director and Supervisor were reviewed and approved.

At the 2020 Second EGM held on 4 December 2020, resolution on the continuing connected transactions under the 2021-2023 Service Supply Framework Agreement with CTC and the Proposed Annual Caps was reviewed and approved.

The above resolutions at the general meetings were approved and passed by Shareholders, and details of the relevant poll results were published on the Company's website and the Hong Kong Stock Exchange's website.

The 2020 AGM will be held in May 2021. The annual general meeting provides Shareholders with an opportunity to communicate directly with the Directors and Shareholders are encouraged to attend the meeting. Members of the Board and the chairman of each of the Strategy Committee, the Remuneration and Appraisal Committee, the Nomination Committee, the Audit Committee and the Connected Transaction Committee (or any member authorized by the Committees), the chairman of the Independent Board Committee (if any) and members of the senior management usually attend the annual general meeting of the Company to answer enquiries in relation to the business of the Group.



Communications with Shareholders

The Board has established a Shareholder communication policy that regulates various regular and irregular channels for the Company's daily communication with Shareholders (including general meetings, roadshows and daily meetings), enabling Shareholders and investors to keep abreast of the Company's latest operating conditions and growth prospects, while allowing various opinions from the market to be conveyed effectively and timely to the Company. Details of communications with Shareholders are set out in the section headed "Investor Relations" of this report and posted on the Company's website.

The Company adheres to the basic principles of fair disclosure of information to and open communication with Shareholders. The Board has established a Shareholder communication policy to communicate information to Shareholders and investors through various channels to ensure continuous communication with Shareholders. Corporate communications to the Shareholders are also available on the Company's website for Shareholders' reference. Please also refer to the section headed "Shareholder Information" in this annual report.

Shareholders' Right to Convene General Meeting and Make Recommendations

Pursuant to Article 58 of the Articles of Association, Shareholders who request an extraordinary general meeting or a general meeting of a class of Shareholders shall comply with the following procedures:

- (i) two or more Shareholders who together hold 10% or more of the shares carrying the right to vote in the meeting contemplated to be held can request the board of Directors to convene an extraordinary general meeting or a class meeting by signing one or several copies of written request(s) in the same form and content, and stating the motions and resolutions proposed. The Board shall convene the extraordinary general meeting or the class meeting as specified in the request as soon as possible. The shareholdings referred to above shall be calculated as at the date of request made.
- (ii) if no notice of convening a general meeting was issued within 30 days after the Board receiving the abovementioned written request(s), the Shareholders making the request(s) can convene a meeting by themselves within 4 months after the Board receiving the abovementioned written request(s), and the procedures for convening such meeting shall follow the procedures of the general meeting convened by the Board as much as possible.

Procedures for Shareholders to Make Proposal in General Meeting

Pursuant to Article 60 of the Articles of Association, as a general meeting is convened, the Board, the Supervisory Committee, and any Shareholders individually or jointly holding 3% or more of the Company's shares with voting rights in aggregate may propose any written resolution to the Company. Such Shareholders may submit an interim proposal in writing to the convener at least 15 business days prior to the date of general meeting. The convener shall then send a supplemental notice to the Shareholders to announce the interim proposal, within 3 business days upon receipt of such proposal.

Nomination of Directors

Pursuant to Article 95 of the Articles of Association, the Company shall set aside a period of time before convening the meeting in respect of candidates nominated by Shareholders taking up the role of directors. Within this period, Shareholders may issue a written notice to the Company in respect of nominating a candidate to be a director, and such candidate may issue the written notice regarding the indication of his/ her intention to accept the nomination to the Company. The aforementioned period shall be at least 7 days and shall commence no earlier than the day after the despatch of the notice of the meeting appointed for such election and end no later than 7 days prior to the date of such meeting.

Shareholders' Enquiry

Shareholders of the Company who wish to make an enquiry to the Board or request to convene a general meeting or make any recommendation pursuant to the Articles of Association may contact the investor relations officers of the Company via Shareholders' hotline at ((852) 2811 4566) or by email at ir@chinatowercom.cn.

Board of Directors

The Board is the decision-making body for business operation of the Company, which is accountable to the general meeting and shall perform the following main duties: to implement resolutions adopted at the general meetings, to make decisions on the Company's business plans and investment proposals, to determine the establishment of internal management departments and the establishment of branches and to appoint senior management personnel, etc.

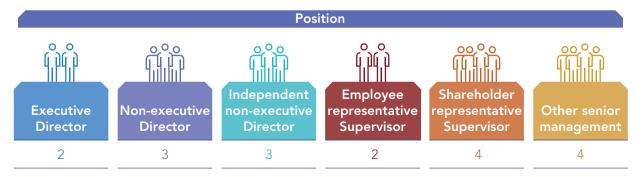
The Board has granted powers and duties to the management to perform the management of daily production and operation, to organize and implement the resolutions of the Board and the annual operation plan and investment proposal, to propose the establishment proposal of the internal management departments, to formulate the basic management system of the Company and to formulate the basic rules of the Company. The Articles of Association clearly stipulates the above-mentioned scope of duties of the Board and management respectively. In order to maintain the Company's effective operation and flexibility and efficiency in decision making, the Board also delegates its management and administrative management powers to the management when necessary, and provides clear guidance on its authorization to avoid impeding or weakening the power of the Board as a whole to discharge their duties.

Composition of the Board

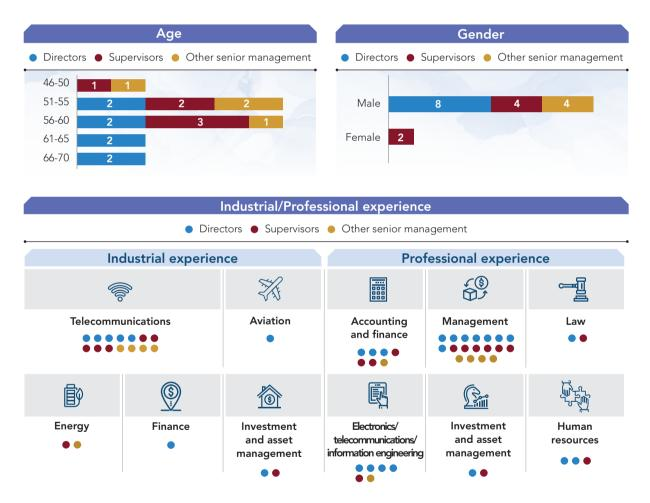
As at 31 December 2020, the second session of the Board of the Company comprised eight Directors including:



The Directors are typically appointed for a term of three years and eligible for re-election upon expiry of their term of office. The second session of the Board has a term of three years beginning in May 2018.



In achieving sustainable and balanced development, the Company recognizes the importance of board diversity to its strategic goals and sustainability. The Company has adopted a board diversity policy which sets out the approach to achieve diversity of the Board. Pursuant to the board diversity policy, the Board considers factors regarding board diversity in various ways, including but not limited to gender, age, cultural and educational background, professional experience, skills, knowledge and/or length of service. The Company will also consider its business model and specific needs from time to time, as well as a balanced composition of executive and non-executive directors. The Nomination Committee of the Board is mainly responsible for identifying qualified individuals for Directors and shall take into full consideration the board diversity policy in the selection process. The appointment of Board members is based on the strengths of each candidate and objective criteria, with due regard to the benefits of board diversity.



In accordance with the Articles of Association and the terms of reference of the Nomination Committee, when nominating and appointing new directors, the Nomination Committee will look for suitable candidates widely and make recommendations to the Board after considering the Company's needs for new directors. The Nomination Committee considers the strengths of candidates based on objective criteria and takes full consideration of the benefits of diversity of board members. A board meeting (including independent non-executive Directors and non-executive Directors) will be held to consider the relevant nominations after obtaining the nominee's consent to the nomination.

Every newly appointed Director shall receive comprehensive, formal and tailored induction guidelines on the first occasion of his/her appointment, after which he/she shall be provided with necessary briefings and opportunities for professional development, so as to ensure that he/she has a proper understanding of the operations and business of the Company and that he/she is fully aware of his/her responsibilities under statutes, the Listing Rules, applicable laws and regulatory requirements, and the business and governance policies of the Company. In addition, the Company will prepare a formal letter of appointment containing the principal terms and conditions for appointment of Director.

The Board of the Company is comprised of renowned experts in the areas of telecommunication industry, finance, accounting, management and asset management, etc. The Nomination Committee under the Board will conduct a review of the structure of the Board at least once a year. In the Board there are three independent non-executive Directors, among which Mr. Fan Cheng is qualified as an accountant who has the appropriate professional qualifications or accounting or related financial management expertise as required under Rule 3.10(2) of the Listing Rules. The biographical details of the Directors are set out in the section headed "Profiles of Directors, Supervisors and Senior Management" in this annual report.



To the best knowledge of the Directors, as at the date of this report, there is no financial, business, family or other material connection between the members of the Board, and all of them are free to make independent judgments.

The Company has received an annual independent confirmation from each of the independent non-executive Directors pursuant to Rule 3.13 of the Listing Rules and considers all the independent non-executive Directors are independent.

The Company determines the remunerations of each of the Directors with reference to their duties, responsibilities, experiences and prevailing market conditions.

For the year ended 31 December 2020, the Company has conscientiously regulated the workflows of the Board and each of its special committees in accordance with the Corporate Governance Code under the Listing Rules, and has ensured the standardization of the process of Board meetings in terms of structure, system and personnel. The Board supervises preparation of accounts for each accounting period in a responsible and conscientious manner, so that the accounts can truly and fairly reflect the financial status, operating results and cash flow of the Company during such period. In preparing the accounts as at 31 December 2020, the Directors have chosen to apply appropriate accounting policies, make prudent, fair and reasonable judgments and estimates, and prepare accounts on a going concern basis.

All Directors devoted sufficient time and efforts to the business of the Company. The Company also requires the Directors to disclose the number of positions they hold in public companies or organizations and provide the Company with the time they devoted to the relevant positions.

The Company has also arranged appropriate insurance cover in respect of possible legal actions against its Directors, Supervisors and senior management.

On 10 January 2020, Mr. Su Li ("Mr. Su") resigned from his positions as an independent non-executive Director, the chairman of the Remuneration and Appraisal Committee, a member of the Strategy Committee, the Nomination Committee and the Connected Transaction Committee of the Board as he would like to devote more time and energy to his personal endeavours.

On 6 March 2020, Mr. Shao Guanglu resigned from his positions as a non-executive Director, a member of the Strategy Committee and the Remuneration and Appraisal Committee of the Board due to change in work arrangement.

On 6 March 2020, the Board announced that it had proposed to appoint Mr. Mai Yanzhou ("Mr. Mai") as a non-executive Director and Mr. Deng Shiji ("Mr. Deng") as an independent non-executive Director. Their appointments would be subject to the approval from the Shareholders. On 21 May 2020, the 2019 AGM of the Company approved the aforesaid appointments of Directors. On the same day, Mr. Mai was appointed as a member of the Remuneration and Appraisal Committee and the Strategy Committee, a member of the Nomination Committee, the Strategy Committee and the Connected Transaction Committee of the Board.

During the period from 10 January 2020 on which Mr. Su resigned to 21 May 2020 on which Mr. Deng was appointed, the Company failed to comply with the requirements that the number of independent non-executive Directors shall be no less than three and shall be no less than one-third of the Board under Rules 3.10(1) and 3.10A of the Listing Rules. In addition, the Remuneration and Appraisal Committee of the Board failed to comply with the requirements of having an independent non-executive Director as chairman and comprising a majority of independent non-executive Directors under Rule 3.25 of the Listing Rules, and due to the composition and number of members in the committee, the Remuneration and Appraisal Committee of the Board also failed to comply with the requirements on execution of its duties in accordance with provisions B.1.1 and B.1.2 of the Corporate Governance Code; the composition of the Nomination Committee of the Board failed to comply with provision A.5.1 of the Corporate Governance Code which requires the majority of members of the committee to be independent non-executive Directors. Upon the appointments of Mr. Mai and Mr. Deng became effective on 21 May 2020, the Company has re-complied with the above-mentioned requirements.

In addition, after Mr. Su's resignation on 10 January 2020, the Board had endeavored to propose as soon as possible and on 6 March 2020 proposed the appointments of Directors. Since the appointments need to be approved by the shareholders of the Company and became effective on 21 May 2020, the Company failed to comply with the time requirements on appointing adequate number of Directors and committee members within three months under Rules 3.11 and 3.27 of the Listing Rules.

Chairman of the Board and General Manager

Mr. Tong Jilu is the chairman of the Board, mainly responsible for the operation of the Board and overseeing the implementation of board decisions. Mr. Gu Xiaomin is the general manager of the Company, mainly responsible for the Company's daily operation and management of business.

Board Meeting

Pursuant to the Articles of Association and the Listing Rules, the Board shall convene at least four meetings a year. At the beginning of each year, all Directors/committee members are notified of the timetable for the Board/committee meeting to be held during the year. In addition, notices will be given to all Directors at least 14 days prior to the date on which the Board meeting is held. The agenda and related documents of the Board meeting will be delivered to all Directors at least three days prior to the date of the meeting. The Board and each of the Directors may contact the senior management independently if necessary and obtain additional information from the Company so that the Directors can make informed decisions with relevant information.

The Company Secretary is responsible to ensure that Board meetings comply with the relevant procedures and rules and regulations. All Directors may make enquiries with the Company Secretary to ensure that they receive sufficient information on the matters included in the agenda.

All Board meeting minutes record the details of the matters considered and decisions made, and are kept properly and open for inspection by the Directors. A Director shall abstain from voting on any Board resolution approving any proposal in which he or any of his associates has a material interest, nor shall he have right to vote. In 2020, the second session of the Board held five meetings and passed five written resolutions. In 2020, in addition to the general matters such as review and approval of the annual and interim financial statements, quarterly financial results, dividend distribution, corporate governance report, Environmental, Social and Governance report and budget, the Board also considered the resolutions including donations for epidemic prevention and control, providing loan guarantees to subsidiaries, amendments to the Articles of Association, amendments to the rules of procedure for general meetings and the rules of procedure for the board of directors, changes of Director and senior management, continuing connected transactions, implementation of strategic plan, provision of credit loss, etc. For the resolutions for considering and approving the continuing connected transactions, the Director(s) with material interest in such transactions has/have abstained from voting.

In 2020, the chairman of the Board had held one private meeting with three independent non-executive Directors to ensure that their opinions could be fully expressed, which fostered the exchange of ideas among the Board.

The Board is responsible for developing and reviewing the Company's policies and practices on corporate governance; reviewing and monitoring the training and continuous professional development of Directors and senior management as well as the Company's policies and practices in compliance with legal and regulatory requirements; developing, reviewing and monitoring the code of conduct applicable to employees; and reviewing the Company's compliance with the Corporate Governance Code and disclosure in the Corporate Governance Report.

CHINA TOWER CORPORATION LIMITED

In 2020, the attendance record of Directors in the Company's second session Board meetings, Board committee meetings and general meetings were as follows:

	Attendance/Meetings entitled to attend during 2020 Remuneration Connected Independent							
	Board	Strategy Committee	and Appraisal Committee	Nomination Committee	Audit Committee	Transaction Committee	Board Committee	General Meetings
Executive Directors:								
Tong Jilu (Chairman)	5/5	1/1	_	2/2	_	_	_	3/3
Gu Xiaomin (General Manager)	5/5	1/1	-	-	-	3/3	-	3/3
Non-executive Directors:								
Gao Tongqing ¹	2/2	1/1	_	0/0	-	-	-	0/1
Mai Yanzhou ²	2/4	1/1	1/1	-	-	-	-	0/2
Zhang Zhiyong	3/5	0/1	-	-	3/4	-	_	0/3
Dong Xin ³	1/3	0/0	-	0/2	-	-	-	0/1
Shao Guanglu⁴	0/0	0/0	0/0	-	-	-	-	0/0
Independent non-executive								
Directors:								
Fan Cheng	5/5	-	1/1	2/2	4/4	3/3	1/1	1/3
Tse Yung Hoi	5/5	-	-	2/2	4/4	3/3	1/1	3/3
Deng Shiji⁵	3/4	1/1	1/1	0/0	-	1/2	1/1	0/2
Su Li ⁶	0/0	0/0	0/0	0/0	-	0/0	-	0/0

Notes:

- 1. Mr. Gao Tongqing was appointed as a non-executive Director on 13 October 2020 and a member of the Strategy Committee and the Nomination Committee on 19 October 2020.
- 2. Mr. Mai Yanzhou was appointed as a non-executive Director, a member of the Remuneration and Appraisal Committee and the Strategy Committee on 21 May 2020.
- 3. Mr. Dong Xin has resigned from his positions as a non-executive Director, a member of the Strategy Committee and the Nomination Committee with effect from 14 September 2020.
- 4. Mr. Shao Guanglu has resigned from his positions as a non-executive Director, a member of the Strategy Committee and the Remuneration and Appraisal Committee with effect from 6 March 2020.
- Mr. Deng Shiji was appointed as an independent non-executive Director, the chairman of the Remuneration and Appraisal Committee, a member of the Strategy Committee, the Nomination Committee and the Connected Transaction Committee on 21 May 2020.
- Mr. Su Li has resigned from his positions as an independent non-executive Director, the chairman of the Remuneration and Appraisal Committee, a member of the Strategy Committee, the Nomination Committee and the Connected Transaction Committee with effect from 10 January 2020.
- 7. Certain Directors (including non-executive Directors and independent non-executive Director) could not attend some of the Board meetings and Committee meetings due to other important business commitment. Such Directors have reviewed the relevant meeting agendas and papers in advance and appointed in writing other Directors to attend and vote on their behalf to ensure that their views and opinions are fully expressed in the meetings.
- 8. Certain Directors (including non-executive Directors and independent non-executive Directors) could not attend some of the general meetings due to other important business commitments.

Director's Training

Newly appointed Directors will receive trainings provided by the Company upon the appointment, so as to ensure that they have adequate understanding of the Company's business and they are fully aware of their duties as Directors under the laws, regulations and the Articles of Association. The Company engaged external lawyers to provide trainings on issues including directors' duties and the Listing Rules to newly appointed directors, including Mr. Gao Tongqing, Mr. Mai Yanzhou and Mr. Deng Shiji.

The Company distributes operation report to Directors each month, setting out updates on major business and financial position of the Company to facilitate the Directors to discharge their duties. In addition, the Company also issues latest information regarding corporate governance and directors' responsibilities under the Listing Rules and other applicable laws and regulations to the Directors, ensuring their awareness of their responsibilities under the laws and regulations. All the Directors are also encouraged to participate in continuous professional development to develop and refresh their knowledge and skills to ensure that their contributions to the Board remain informed and relevant.

Training records for 2020 of each member of the second session of the Board of the Company were summarized in the table below:

	Attend training and/or seminar/ on-site research relevant to the Company's industry and business, director's duties and/or corporate governance	Give a speech at the meeting relevant to the Company's industry and business, director's duties and/or corporate governance	Read information relevant to the Company's industry and business, director's duties and/or corporate governance; and/ or read regular updates issued by the Company
Executive Directors:			
Tong Jilu (Chairman)	\checkmark	1	\checkmark
Gu Xiaomin (General Manager)	\checkmark	1	\checkmark
Non-executive Directors:			
Gao Tongqing ¹	\checkmark	\checkmark	\checkmark
Mai Yanzhou ²	\checkmark	\checkmark	1
Zhang Zhiyong	\checkmark	\checkmark	1
Dong Xin ³	\checkmark	\checkmark	1
Shao Guanglu⁴	\checkmark	1	1
Independent non-executive Directors:			
Fan Cheng	\checkmark	1	1
Tse Yung Hoi	\checkmark	\checkmark	\checkmark
Deng Shiji⁵	\checkmark	\checkmark	1
Su Li ⁶	\checkmark	\checkmark	1

Corporate Governance Report

Notes:

- 1. Mr. Gao Tongqing was appointed as a non-executive Director on 13 October 2020.
- 2. Mr. Mai Yanzhou was appointed as a non-executive Director on 21 May 2020.
- 3. Mr. Dong Xin has resigned from his position as a non-executive Director with effect from 14 September 2020.
- 4. Mr. Shao Guanglu has resigned from his position as a non-executive Director with effect from 6 March 2020.
- 5. Mr. Deng Shiji was appointed as an independent non-executive Director on 21 May 2020.
- 6. Mr. Su Li has resigned from his position as an independent non-executive Director with effect from 10 January 2020.

Model Code for Securities Transactions by Directors and Supervisors

The Company has compiled its own Corporate Code by adopting the Model Code as the blueprint, with provisions no less exacting than that of the Model Code.

The Company has made specific enquiries to all Directors and Supervisors, and all Directors and Supervisors have confirmed that they have complied with the Company Code and the Model Code during the year ended 31 December 2020.

Board Committees

As an important part of a sound corporate governance practice, the Board has set up five special board committees: the Strategy Committee, the Remuneration and Appraisal Committee, the Nomination Committee, the Audit Committee and the Connected Transaction Committee, and all of which were responsible for the supervision of the overall affairs of the Company in various areas and assistance of discharging its responsibilities. All the five board committees have formulated their own terms of reference with clear power and responsibilities. The list of members of each committee was published on the websites of the Company and the Hong Kong Stock Exchange. In accordance with the requirements under the Listing Rules, the Company establishes independent board committee from time to time to advise and provide voting recommendations to Shareholders on specific transaction.

Strategy Committee

As at 31 December 2020, the Strategy Committee comprised six Directors, namely Mr. Tong Jilu and Mr. Gu Xiaomin, both being executive Directors, Mr. Gao Tongqing, Mr. Mai Yanzhou and Mr. Zhang Zhiyong, all being the non-executive Directors, and Mr. Deng Shiji, being an independent non-executive Director. Mr. Tong Jilu currently serves as the chairman of the committee.

The main responsibilities of the Strategy Committee include:

- (i) studying and making recommendations on the mid-to-long-term development strategy plan, operating objectives and development guidelines of the Company;
- studying and making recommendations on the operating strategies of the Company, including but not limited to product strategy, marketing strategy, sales strategy, research and development strategy and talent strategy;

- (iii) studying and making recommendations on material strategic investments and financing proposals of the Company; and
- (iv) other matters authorized by the Board or required under the relevant laws and regulations.

In 2020, one meeting was held by the Strategy Committee of the second session of the Board, during which plan related to the reform and development of the Company was considered.

Remuneration and Appraisal Committee

As at 31 December 2020, the Remuneration and Appraisal Committee comprised three Directors, namely, Mr. Deng Shiji, being an independent non-executive Director, Mr. Mai Yanzhou, being a non-executive Director, and Mr. Fan Cheng, being an independent non-executive Director. Mr. Deng Shiji currently served as the chairman of the committee.

The main responsibilities of the Remuneration and Appraisal Committee include:

- (i) making recommendations to the Board on the formulation procedure of the remuneration policy;
- (ii) formulating remuneration proposal, plan or structure, and making recommendations to the Board;
- (iii) examining the performance of the Directors and senior management members of the Company and performing annual performance appraisals over them;
- (iv) reviewing and supervising the implementation of the remuneration system of the Company and approving the remuneration recommendation of the management;
- (v) determining the remuneration packages of all the executive Directors and senior management members;
- (vi) making recommendations to the Board on the remuneration of the non-executive Directors (including independent non-executive Directors); and
- (vii) other matters authorized by the Board or required under the relevant laws and regulations.

In 2020, one meeting were held by the Remuneration and Appraisal Committee of the second session of the Board, during which proposals for remuneration and appraisal of senior management of the Company for 2020 was considered.

Nomination Committee

As at 31 December 2020, the Nomination Committee comprised five Directors, namely, Mr. Tong Jilu, being an executive Director, Mr. Gao Tongqing, being a non-executive Director, and Mr. Fan Cheng, Mr. Tse Yung Hoi and Mr. Deng Shiji, all being the independent non-executive Directors. Mr. Tong Jilu currently serves as the chairman of the committee.

The main responsibilities of the Nomination Committee include:

- (i) reviewing the scale, structure, size and composition of the Board (including skill, knowledge and experience);
- (ii) studying the selection criteria and procedure of the Directors and senior management members and making recommendations to the Board;
- (iii) comprehensively identifying qualified candidates for the Directors and senior management members, and selecting and nominating the relevant person to become the Director or making recommendations to the Board;
- (iv) examining the other senior management members who shall be proposed to the Board for appointment, and making recommendations to the Board; and
- (v) other matters authorized by the Board or required under the relevant laws and regulations.

In 2020, two meetings were held and three written resolutions were approved by the Nomination Committee of the second session of the Board, during which matters on reviewing the structure and composition of the Board, evaluation on the independence of independent non-executive Directors, appointment of senior management of the Company, election of non-executive Directors and independent non-executive Director, changes of board committee members were considered.

Audit Committee

As at 31 December 2020, the Audit Committee comprised three Directors, namely, Mr. Fan Cheng, being an independent non-executive Director, Mr. Zhang Zhiyong, being a non-executive Director and Mr. Tse Yung Hoi, being an independent non-executive Director. Mr. Fan Cheng currently serves as the chairman of the committee.

The main responsibilities of the Audit Committee include:

- (i) proposing engagement or replacement of the external audit firm;
- (ii) reviewing the financial information of the Company;
- (iii) monitoring the financial reporting system, risk management and internal control system of the Company; and
- (iv) other matters authorized by the Board or required under the relevant laws and regulations.

In 2020, four meetings were held and one written resolution was approved by the Audit Committee of the second session of the Board, during which matters such as the audited financial report for 2019, the unaudited financial statements for the first quarter of 2020, the interim financial report for 2020, the unaudited financial statements for the first three quarters of 2020, report on the effectiveness of internal control and risk management for 2019, internal audit work plan for 2020, re-appointment of external auditors and provision of credit loss were considered. In addition, the Audit Committee discussed and received the audit plan from external auditor.

Connected Transaction Committee

As at 31 December 2020, the Connected Transaction Committee comprised four Directors, namely, Mr. Tse Yung Hoi, being an independent non-executive Director, Mr. Gu Xiaomin, being an executive Director, Mr. Fan Cheng and Mr. Deng Shiji, both being the independent non-executive Directors. Mr. Tse Yung Hoi currently serves as the chairman of the committee.

The main responsibilities of the Connected Transaction Committee include:

- (i) collecting and administrating the information of the connected persons;
- (ii) managing and reviewing the connected transactions, and controlling the risks associated with connected transactions;
- (iii) organizing the annual review of the connected transactions;
- (iv) reviewing the information and disclosures of connected persons and connected transactions;
- (v) formulating the regulations and management regulations in relation to the connected transactions of the Company;
- (vi) proposing to the Board for approval after deliberation of the connected transactions; and
- (vii) other matters authorized by the Board or required under the relevant laws and regulations.

In 2020, three meetings were held by the Connected Transaction Committee of the second session of the Board, during which the execution of connected transactions of the Company, entering into continuing connected transactions framework agreements and proposed annual caps thereof were considered.

Independent Board Committee

Pursuant to the relevant requirements under the Listing Rules, the Company shall establish an Independent Board Committee, consisting only of independent non-executive directors with no material interest in the relevant transaction, for connected transaction which requires shareholders' approval to advise shareholders as to, among others, whether the terms of the connected transaction are fair and reasonable and whether the connected transaction is in the interests of the Company and its shareholders as a whole.

In 2020, the Company established an Independent Board Committee, comprising all independent non-executive Directors, namely Mr. Fan Cheng, Mr. Tse Yung Hoi and Mr. Deng Shiji, for the continuing connected transactions contemplated under the 2021-2023 Service Supply Framework Agreement with CTC together with the Proposed Annual Caps. The Independent Board Committee held one meeting to consider the continuing connected transactions and Proposed Annual Caps thereof, and made recommendation to the Shareholders.

Supervisory Committee

The Company established a Supervisory Committee pursuant to the Company Law. The second session of the Supervisory Committee consists of six Supervisors which include four Shareholder representative Supervisors (Ms. Gao Lingling, Mr. Li Zhangting, Mr. Sui Yixun and Ms. Li Tienan) and two employee representative Supervisors (Mr. Li Wenmin and Mr. Wang Hongwei). Mr. Li Wenmin currently serves as the chairman of the Supervisory Committee.

The Supervisors are typically appointed for a term of three years and are eligible for re-election upon expiry of their term of office. The second session of the Supervisory Committee is appointed for a term of three years commencing from May 2018.

The Supervisory Committee is a standing supervisory institution of the Company and is accountable and reports to the general meetings. The Supervisory Committee normally meets at least twice a year.

The primary duties of the Supervisory Committee are to supervise the performance of duties of the Directors and other senior management; to review the financial condition of the Company; to review the financial information to be submitted, such as financial report, operation report and proposals of profit allocation, to the general meetings, as well as other powers conferred by laws, administrative rules and the Articles of Association. Details of the work of the Supervisory Committee in 2020 is set out in the "Report of the Supervisory Committee" of this annual report.

Company Secretary

The Company Secretary is an employee of the Company and has appropriate understanding of the Company's business. The Company Secretary is responsible for supporting the daily operation of the Board and ensuring the compliance with the policies and procedures of the Board. All of the Directors can access to opinions and use the service of the Company Secretary to ensure that the procedures of the Board and the applicable laws, rules and regulations are being complied with. The Company Secretary met the requirement on professional training under the Rule 3.29 of the Listing Rules in 2020.

Amendments to the Articles of Association

To improve corporate governance, the Shareholders approved at the 2019 AGM, the first class meeting of domestic shareholders of 2020 and the first class meeting of H shareholders of 2020 the amendments to the Articles of Association, mainly regarding the amendments to the notice period for general meetings and other provisions pursuant to the latest requirements of laws and regulations. The amended Articles of Association has been published on the websites of the Company and the Hong Kong Stock Exchange.

External Auditors

The international auditor and the domestic auditor of the Company are PricewaterhouseCoopers and PricewaterhouseCoopers Zhong Tian LLP, respectively.

For the year ended 31 December 2020, the fee paid/payable to the external auditors for audit and audit related services are RMB9.1 million and for ESG report advisory service is RMB0.3 million.

The Audit Committee and the Board of the Company have agreed with the re-appointment of PricewaterhouseCoopers and PricewaterhouseCoopers Zhong Tian LLP as the international auditor and the domestic auditor of the Company respectively for 2021 and will propose such re-appointment for consideration at the 2020 annual general meeting.

Directors' Responsibility for Financial Statements

The Directors are responsible for the preparation of financial statements. The Directors are not aware of any material uncertainties relating to events or conditions that may cast significant doubt on the Company's ability to continue as a going concern, and therefore the Directors continue to adopt the going concern approach in preparing financial statements.

The responsibility statement of PricewaterhouseCoopers, our external auditor, regarding its "Independent Auditor's Report" on the financial statements of the Group is set out on pages 92 to 95 of this annual report.

Risk Factors

The following section lists out the principal risks and uncertainties faced by the Company. There may be other risks and uncertainties further to the key risk areas outlined below. Please also refer to the "Risk Factors" set out in the listing document of the Company as it is a non-exhaustive list.

The sustainable growth of the Company's business and our success depend on the growth of the telecommunications tower infrastructure industry in general and the overall demand for telecommunications tower infrastructure services. If the demand for telecommunications tower infrastructure services do not achieve the expected growth or even decrease, the Company's business and results of operations could be materially and adversely affected.

The Company's business relies on a limited number of customers, and substantially all of our operating revenue are generated from the Three TSPs. Despite our long-term relationship, the Company has limited influence over our customers' business operations and the demand of the customers may fall short of our estimation due to, among others, change of budget, change of business model or strategy, update/change of technology or wireless communications systems, or change in the general economic conditions and urbanization development.

The Company's ability to select, acquire and maintain suitable sites is crucial to our success. The Company typically selects new sites that can best address the customers' needs and meet their network coverage objectives. The Company cannot assure that it could be successful in identifying and consummating suitable site acquisitions, or maintaining, effectively operating and utilizing our sites or that we will be able to obtain, in a timely fashion, the ownership or the rights to use or lease the land or premises. Our ability to acquire, construct and maintain sites is subject to various factors.

The Company considers cost, market condition and other factors when pricing our services. The pricing for our macro cell business is generally based on a standard construction cost, which is estimated in accordance with past experience, market condition and the specific circumstances in a certain location and may vary from the actual costs. In addition, if there is any increase in the costs that cannot be passed on to the customers, or that the Company charges its customers on a lump sum basis, such as labor costs and some administrative expenses, the Company's profitability could suffer.

Technological changes or innovation related to telecommunications will materially affect our business, especially those affecting the demand for telecommunications tower infrastructure or resulting in the obsolescence, potential decommissioning or conversion of certain existing wireless communications networks. 5G wireless communications technology standards may render TSP customers the need for substantial amount of high-density small cells to deploy their 5G networks, which may cause us to incur excessive capital expenditures and materially affect our sites, revenue mix, operating profit margin and operating results of the Company.

Risk Management and Internal Control

In 2018, the Company conducted its initial public offering (IPO) and was listed on the Main Board of the Hong Kong Stock Exchange. Through a series of governance measures with strict standards, the Company has formed a governance structure that meets the listing regulatory requirements and relevant regulatory provisions.

The internal control system of the Company includes clear organizational structure and management responsibilities, an effective system of approval of delegation of authority and accountability, unequivocal objectives, policies and procedures, comprehensive risk assessment and management and continuous analysis of operation performance and audit supervision, which play an important role in safeguarding the overall operation of the Company. The Company insisted in continuing to improve the policies relevant to internal control in accordance with the changes in internal and external operation environment and needs of business development, while utilized our centralized IT information system to enhance the efficiency and effectiveness of the internal control. The timeliness, completeness and reliability of the data information are also ensured. We continue to improve each professional management system and promote the standardization and efficiency of the management process for continuing to improve the management level of the Company.

The Company regards comprehensive risk management as an important task in its daily operation and has taken into account the regulatory requirements as well. By considering the practice of risk management, the Company has conducted timely risk assessment which focused on in-depth analysis on the key risks and has actively carried out the risk response and risk management assessment. In 2020, in order to prevent risks, enhance internal control, and promote compliance, the Company administered integrally the risk management, internal control and compliance supervision systems, and developed an interconnected organizational system with clear accountability and effective check and balance. Focusing on two core elements of system development and execution capability enhancement, the Company highlighted key risks that have significant impact, strengthened supervision and evaluation, and gave full play to the internal control system in order to secure the risk prevention and control as well as high-quality development of the Company. The major risks and their prevention and control measures are as follows:

Strategic risks: our existing telecommunications infrastructure business of towers and DAS relies on a limited number of customers, thus limiting our future revenue growth and scale expansion. The Company has been actively safeguarding against inherent operational risks. While continue to deepen industry sharing, we have exerted our advantage in resources to explore various diversified business development models and achieve the diversified development of our businesses.

Market risks: the selection of suitable sites and the construction of 5G network will bring about new needs for network, which are particularly important to the future development of the Company. The Company has fulfilled customers' needs for low-cost and diversified telecommunications network coverages effectively by developing integrated solutions for mobile network coverage through combination of macro and small cells as well as indoor and outdoor network infrastructure. The Company adheres to innovation-driven development by keeping abreast of the development of 5G technology, and promoting and leading the sharing of 5G DAS. We have been consistently enhancing technological innovation and the promoting standardizing. In this way, we are able to build an innovative system of China Tower style, which in turn helps to promote the development of society informatization.

Business operation risks: while all indicators in the operation of the Company reflected improvement as well as effective cost control, issues such as non-standardized and inadequate operation and management still exist among our branches. The Company ensures the risks are effectively controlled and promotes the standardized operation and sustainable and healthy development of all level of units by improvement of system, establishment of the risk management and control plan, execution of daily supervision and continuing to track on high risk areas.

The Board of the Company has placed great emphasis on the establishment and improvement of the risk management and internal control systems and is responsible for assessing and determining the nature and extent of risks that are acceptable to the Company in achieving strategic objectives to ensure that the Company establishes and maintains appropriate and effective risk management and internal control systems and is responsible for the systems and the review of effectiveness of such systems.

The internal audit department of the Company plays an important role in supporting the Board, the management, and the risk management and internal control system. Independent from business operations, the Company's internal audit system gives full play to its independent supervision role. According to the Company's development needs, the internal audit system centred on standardizing the business operating procedures and enhancing the standards of risk and internal control management. It focuses on key risks and significant risks, leverages on the advantages of the audit system to gradually form the systematic and standardized audit model and procedures, and continuously improves the audit quality and enhances the efficiency of rectification to the audit issues identified. The internal audit department at the Company's headquarters, leading local internal audit departments, is responsible for the evaluation of risk and internal control, and provides objective assurance to the Audit Committee and the Board for ensuring that the management maintains stable operation, controllable risks and effective internet control under the established procedures and standards.

The internal audit department of the Company actively conducts various internal control and risk management audits, which reports the internal audit results to the Audit Committee and the Board regularly. Each functional department executes daily supervision of its managed areas of risk, keeps highly sensitive to high risk areas and evaluates constantly, as well as continues to track on the conditions of important risks and the execution of its management and control plan. For important risk management issue, the internet audit department shall study on the rectification measures and strictly monitor the implementation results of rectification measures jointly with business and other relevant departments, in order to ensure that the rectification measures can be effectively and thoroughly implemented.

The Board continued to monitor and supervise the risk management and internal control systems of the Company, including the financial, operational and compliance controls, and conducted an annual review on the risk management and internal control systems of the Company and its subsidiaries for the year ended 31 December 2020 through the Audit Committee. After receiving the report from the audit department and the relevant confirmation from the management to the Board as to the effectiveness of the relevant systems, the Board considered that the risk management and internal control systems of the Company were stable, healthy, proper, effective and adequate, and has satisfied the requirements under the part C.2 of the Corporate Governance Code of the Hong Kong Stock Exchange regarding risk management and internal control.

The Board acknowledges that it is responsible for the risk management and internal control systems and reviewing their effectiveness and such systems are designed to manage rather than eliminate the risk of failure to achieve business objectives, and can only provide reasonable and not absolute assurance against material misstatement or loss.

Information Disclosure

The Company has formulated a management system concerning information disclosure to regulate the disclosure of information for protecting the investors' legitimate interests, ensuring the true, accurate, complete and timely disclosure of information and maintaining open and effective communication with the investors, media and analysts. In disclosing information, the Company shall give a true and objective view of the operating results, financial condition and other status of the Company pursuant to the laws, regulations, governing rules of the listing place of the Company's securities and the requirements of relevant regulatory authorities of securities and other regulatory authorities. The Company places strong emphasis on handling inside information with the information disclosure management system in place regulating both the management and disclosure of the Company's inside information, for which any individual who has access to inside information shall keep confidential and which shall not be used illegally and irregularly.

Investor Relations

To ensure that the investors have a comprehensive and thorough understanding of the Group, with the establishment of timely and effective two-way communications, the management and investor relations team of the Company participate in different international investment conferences and arranges local and overseas non-deal roadshows on a regular basis to elaborate the Group's business development and market movement to investors in different locations. In 2020, the senior management of the Company attended press conference calls for annual results, interim results and the third quarterly results, providing important information to the capital market and media by ways of various activities such as analysts' conference calls, press conference calls and global investor telephone conferences, responding to the most concerned issues of the investors for the time being and promoting the understanding of the Group's business and overall development of the telecommunications industry.

Moreover, the Company's senior management and investor relations team maintain regular communication with shareholders, institutional investors and analysts, as well as active participation in international investors' activities and investment forums hosted by various organisations, so that the Group's business and investment value would gain exposure to a larger number of investors through expanding the scope of engagement with its stakeholders.

Since 2020, in response to the impact of the COVID-19 pandemic on social distancing, the Company's investor relations team has sought changes swiftly and adopted online meetings and conference calls to maintain communication with stakeholders. During the reporting period, investor relations team attended more than 20 investors and investment forums, communicated with over 1,000 investors in various forms.

The Company has been enjoying longstanding market recognition for its outstanding performance in investor relations. During the year under review, the Company reaped over 10 domestic and international awards for investor relations, corporate governance and annual report in recognition of the Company's effort and dedication in investor relations and corporate governance, providing a fine testimony to the Company's principle of maintaining high standards in investor relations.

The Company's investor relations website (ir.china-tower.com) not only serves as an important channel for the Company to disseminate press release and corporate information to investors, media and the capital market, but also plays a significant role in the Company's valuation and our compliance with regulatory requirements for information disclosure.

Shareholder Information

2021 Calendar

Announcement of 2020 annual results 2020 AGM Last day to register for 2020 final dividend Closure of register of members for 2020 final dividend Expected payment date of 2020 final dividend 8 March 2021 12 May 2021 18 May 2021 19 May to 24 May 2021 On or around 30 June 2021

Stock Code

H Share	
Hong Kong Stock Exchange	0788
Reuters	0788.HK
Bloomberg	788 HK Equity

Shareholder Services

Any matters relating to your shareholding, such as transfer of shares, change of name or address, and loss of share certificates should be addressed in writing to the Registrar:

Computershare Hong Kong Investor Services Limited

Shops 1712-1716, 17th Floor, Hopewell Centre183 Queen's Road EastWanchai, Hong KongTel::(852) 2862 8555Fax::(852) 2865 0990Email:hkinfo@computershare.com.hk

Shareholder Enquiries

Shareholders are, at any time, welcome to raise enquiries to or request information (to the extent the information is publicly available) from the Board and management by writing to:

The Company Secretary China Tower Corporation Limited Room 3401, 34/F, China Resources Tower, 26 Harbour Road, Wanchai, Hong Kong

Investor Relations

For enquiries from investors and securities analysts, please contact:

Investor Relations Team Tel : (852) 2811 4566 Email : ir@chinatowercom.cn

Independent Auditor's Report



羅兵咸永道

To the Shareholders of China Tower Corporation Limited

(incorporated in the People's Republic of China with limited liability)

OPINION

What we have audited

The consolidated financial statements of China Tower Corporation Limited (the "Company") and its subsidiaries (the "Group") set out on pages 96 to 163, which comprise:

- the consolidated balance sheet as at 31 December 2020;
- the consolidated statement of comprehensive income for the year then ended;
- the consolidated statement of changes in equity for the year then ended;
- the consolidated statement of cash flows for the year then ended; and
- the notes to the consolidated financial statements, which include a summary of significant accounting policies.

Our opinion

In our opinion, the consolidated financial statements give a true and fair view of the consolidated financial position of the Group as at 31 December 2020, and of its consolidated financial performance and its consolidated cash flows for the year then ended in accordance with International Financial Reporting Standards ("IFRSs") and have been properly prepared in compliance with the disclosure requirements of the Hong Kong Companies Ordinance.

BASIS FOR OPINION

We conducted our audit in accordance with International Standards on Auditing ("ISAs"). Our responsibilities under those standards are further described in the Auditor's Responsibilities for the Audit of the Consolidated Financial Statements section of our report.

We believe that the audit evidence we have obtained is sufficient and appropriate to provide a basis for our opinion.

Independence

We are independent of the Group in accordance with the International Code of Ethics for Professional Accountants (including International Independence Standards) issued by the International Ethics Standards Board for Accountants ("IESBA Code"), and we have fulfilled our other ethical responsibilities in accordance with the IESBA Code.

KEY AUDIT MATTERS

Revenue recognition

Key audit matters are those matters that, in our professional judgment, were of most significance in our audit of the consolidated financial statements of the current period. These matters were addressed in the context of our audit of the consolidated financial statements as a whole, and in forming our opinion thereon, and we do not provide a separate opinion on these matters.

Key audit matter identified in our audit is related to Revenue recognition.

Key Audit Matter	How our audit addressed the Key Audit Matter

Refer to Note 2.18 – Revenue, Note 2.20 – Leases, Note 4 – Critical accounting estimates and judgements and Note 6 – Operating revenue to the consolidated financial statements.

The Group entered into commercial pricing agreements and individual tower site contracts with three telecommunications service providers and their respective subsidiaries/branches with multiple components including the Provision of site space, Maintenance services and Power services ("Tower business"). The Group identifies and accounts for the Provision of Site Space as an operating lease in accordance with IFRS 16 and Maintenance services and Power services in accordance with IFRS 15. The total transaction price is separately allocated to the lease and service components.

We focused on this area due to the large volume of transactions, and the complexity of calculations and allocations of transaction prices to the various components described above.

In respect of lease component, the management assessed the lease classification which involved significant judgements, especially in the areas of estimated useful lives of leased assets and present values of minimum lease payments. In response to this key audit matter, we performed the following procedures:

- Evaluated and tested the key controls over the capturing, measurement and recording of revenue transactions;
- Evaluated the appropriateness of the accounting policies on revenue recognition for multiple components based on the business model and commercial pricing agreements;
- 3. Tested the accuracy of revenues on a sample basis by testing the mathematical accuracy of the calculations and checking to the relevant contracts and other supporting documents.
- 4. Confirmed key terms and revenue amounts with customers on a sample basis.

In respect of the appropriateness of the judgements made by management in determining the lease classification, we performed the following procedures:

- 1. Evaluated the appropriateness of management's judgements and assessment on the impact of the key terms (such as lease period and minimum lease payments) on the lease classification;
- Compared the lease term with the estimated useful lives of the leased assets, and examined the related technical reports and other supporting documents;
- 3. Compared the present value of minimum lease payments with the fair value of leased assets, tested the accuracy of the related calculations, and assessed the reasonableness of the interest rate implicit in the lease with reference to the incremental borrowing rate of the Group.

Based on the procedures performed, the revenue recognised and the significant judgements made by management above were supported by the audit evidences we obtained.

OTHER INFORMATION

The directors of the Company are responsible for the other information. The other information comprises all of the information included in the annual report other than the consolidated financial statements and our auditor's report thereon.

Our opinion on the consolidated financial statements does not cover the other information and we do not express any form of assurance conclusion thereon.

In connection with our audit of the consolidated financial statements, our responsibility is to read the other information and, in doing so, consider whether the other information is materially inconsistent with the consolidated financial statements or our knowledge obtained in the audit or otherwise appears to be materially misstated.

If, based on the work we have performed, we conclude that there is a material misstatement of this other information, we are required to report that fact. We have nothing to report in this regard.

RESPONSIBILITIES OF DIRECTORS AND THE AUDIT COMMITTEE FOR THE CONSOLIDATED FINANCIAL STATEMENTS

The directors of the Company are responsible for the preparation of the consolidated financial statements that give a true and fair view in accordance with IFRSs and the disclosure requirements of the Hong Kong Companies Ordinance, and for such internal control as the directors determine is necessary to enable the preparation of consolidated financial statements that are free from material misstatement, whether due to fraud or error.

In preparing the consolidated financial statements, the directors are responsible for assessing the Group's ability to continue as a going concern, disclosing, as applicable, matters related to going concern and using the going concern basis of accounting unless the directors either intend to liquidate the Group or to cease operations, or have no realistic alternative but to do so.

The Audit Committee is responsible for overseeing the Group's financial reporting process.

AUDITOR'S RESPONSIBILITIES FOR THE AUDIT OF THE CONSOLIDATED FINANCIAL STATEMENTS

Our objectives are to obtain reasonable assurance about whether the consolidated financial statements as a whole are free from material misstatement, whether due to fraud or error, and to issue an auditor's report that includes our opinion. We report our opinion solely to you, as a body, and for no other purpose. We do not assume responsibility towards or accept liability to any other person for the contents of this report. Reasonable assurance is a high level of assurance, but is not a guarantee that an audit conducted in accordance with ISAs will always detect a material misstatement when it exists. Misstatements can arise from fraud or error and are considered material if, individually or in the aggregate, they could reasonably be expected to influence the economic decisions of users taken on the basis of these consolidated financial statements.

As part of an audit in accordance with ISAs, we exercise professional judgment and maintain professional scepticism throughout the audit. We also:

• Identify and assess the risks of material misstatement of the consolidated financial statements, whether due to fraud or error, design and perform audit procedures responsive to those risks, and obtain audit evidence that is sufficient and appropriate to provide a basis for our opinion. The risk of not detecting a material misstatement resulting from fraud is higher than for one resulting from error, as fraud may involve collusion, forgery, intentional omissions, misrepresentations, or the override of internal control.

AUDITOR'S RESPONSIBILITIES FOR THE AUDIT OF THE CONSOLIDATED FINANCIAL STATEMENTS (Continued)

- Obtain an understanding of internal control relevant to the audit in order to design audit procedures that are appropriate in the circumstances, but not for the purpose of expressing an opinion on the effectiveness of the Group's internal control.
- Evaluate the appropriateness of accounting policies used and the reasonableness of accounting estimates and related disclosures made by the directors.
- Conclude on the appropriateness of the directors' use of the going concern basis of accounting and, based
 on the audit evidence obtained, whether a material uncertainty exists related to events or conditions that
 may cast significant doubt on the Group's ability to continue as a going concern. If we conclude that a
 material uncertainty exists, we are required to draw attention in our auditor's report to the related disclosures
 in the consolidated financial statements or, if such disclosures are inadequate, to modify our opinion. Our
 conclusions are based on the audit evidence obtained up to the date of our auditor's report. However, future
 events or conditions may cause the Group to cease to continue as a going concern.
- Evaluate the overall presentation, structure and content of the consolidated financial statements, including the disclosures, and whether the consolidated financial statements represent the underlying transactions and events in a manner that achieves fair presentation.
- Obtain sufficient appropriate audit evidence regarding the financial information of the entities or business activities within the Group to express an opinion on the consolidated financial statements. We are responsible for the direction, supervision and performance of the group audit. We remain solely responsible for our audit opinion.

We communicate with the Audit Committee regarding, among other matters, the planned scope and timing of the audit and significant audit findings, including any significant deficiencies in internal control that we identify during our audit.

We also provide the Audit Committee with a statement that we have complied with relevant ethical requirements regarding independence, and to communicate with them all relationships and other matters that may reasonably be thought to bear on our independence, and where applicable, actions taken to eliminate threats or safeguards applied.

From the matters communicated with the Audit Committee, we determine those matters that were of most significance in the audit of the consolidated financial statements of the current period and are therefore the key audit matters. We describe these matters in our auditor's report unless law or regulation precludes public disclosure about the matter or when, in extremely rare circumstances, we determine that a matter should not be communicated in our report because the adverse consequences of doing so would reasonably be expected to outweigh the public interest benefits of such communication.

The engagement partner on the audit resulting in this independent auditor's report is Yuen Kwok Sun.

PricewaterhouseCoopers

Certified Public Accountants

Hong Kong, 8 March 2021

Consolidated Statement of Comprehensive Income

	Note	Year ended 3 2020 RMB million	2019
	note	KIVIB MIIIION	RMB million
Operating revenue	6	81,099	76,428
Operating expenses			
Depreciation and amortisation		(47,515)	(45,415)
Repairs and maintenance	7	(5,805) (6,115)	(5,993)
Employee benefits and expenses Other operating expenses	8	(9,652)	(5,863) (7,876)
	0	(7,032)	(7,070)
		(69,087)	(65,147)
Operating profit		12,012	11,281
Other gains, net	9	318	154
Interest income	10	36	63
Finance costs	10	(3,959)	(4,661)
Profit before income tax		9 407	4 027
Income tax expense	11	8,407 (1,980)	6,837 (1,616)
		(1),007	(1,010)
Profit for the year		6,427	5,221
Profit attributable to:			
Owners of the Company		6,428	5,222
Non-controlling interests		(1)	(1)
Other comprehensive income for the year, net of tax		_	_
Total comprehensive income for the year		6,427	5,221
Total comprehensive income for the year attributable to:			
Owners of the Company		6,428	5,222
Non-controlling interests		(1)	(1)
		6,427	5,221
Basic and diluted earnings per share (in RMB Yuan)			
Basic/diluted	12	0.0368	0.0297

The above consolidated statement of comprehensive income should be read in conjunction with the accompanying notes.

Consolidated Balance Sheet

		December
Note	2020 RMB million	2019 RMB million
Assets Non-current assets Property, plant and equipment 13 Right-of-use assets 15 Construction in progress 14	231,684 34,553 20,185	239,925 36,140 12,263
Deferred income tax assets16Other non-current assets18	1,457 6,297	1,199 7,545
	294,176	297,072
Current assets19Trade and other receivables19Prepayments and other current assets20Cash and cash equivalents21	30,658 7,504 5,042	26,258 8,514 6,223
	43,204	40,995
Total assets	337,380	338,067
Equity and liabilitiesEquity attributable to owners of the CompanyShare capitalReserves23	176,008 10,237	176,008 6,551
Total equity attributable to owners of the Company Non-controlling interests	186,245 1	182,559 2
Total equity	186,246	182,561
LiabilitiesNon-current liabilitiesBorrowings25(a)Lease liabilities15Deferred government grants26Employee benefit obligations7(i)	27,121 16,745 602 31	8,480 17,862 800 –
	44,499	27,142
Current liabilities25(a)Borrowings25(a)Lease liabilities15Accounts payable27Accrued expenses and other payables28Current income tax payable21	61,999 7,006 31,460 5,752 418	87,019 6,992 29,313 4,641 399
	106,635	128,364
Total liabilities	151,134	155,506
Total equity and liabilities	337,380	338,067

The above consolidated balance sheet should be read in conjunction with the accompanying notes.

The consolidated financial statements on pages 96 to 163 were approved by the Board of Directors on 8 March 2021 and were signed on its behalf:

TONG Jilu	GU Xiaomin

Consolidated Statement of Changes in Equity

				Attributable	to owners of the	Company				
	Note	Share Capital RMB million	Share Premium RMB million	Shares Held under Restricted Share Incentive Scheme RMB million	Share – based Compensation Reserves RMB million	Statutory Reserves RMB million	Retained Earnings RMB million	Total RMB million	Non – controlling Interests RMB million	Total Equity RMB million
Balance at 1 January 2019		176,008	3,694	-	-	-	(481)	179,221	-	179,221
Profit for the year Other comprehensive income		-	-	-	-	-	5,222	5,222	(1)	5,221
Total comprehensive income for the year		-	-	-	-	-	5,222	5,222	(1)	5,221
Dividends paid Acquisition of own shares under restricted share incentive	23(b)	-	-	-	-	-	(396)	(396)	-	(396)
scheme Employee share scheme-	24	-	-	(1,735)	-	-	-	(1,735)	-	(1,735)
value of employee services Capital contribution from	24	-	-	-	247	-	-	247	-	247
non-controlling interests Transfer to statutory reserves		-	-	-	- -	- 475	- (475)	-	3 -	3 -
Balance at 31 December 2019		176,008	3,694	(1,735)	247	475	3,870	182,559	2	182,561
Balance at 31 December 2019		176,008	3,694	(1,735)	247	475	3,870	182,559	2	182,561
Profit for the year Other comprehensive income		-	-	-	-	-	6,428	6,428 -	(1)	6,427 -
Total comprehensive income for the year		-	-	-	-	-	6,428	6,428	(1)	6,427
Dividends paid Acquisition of own shares under	23(b)	-	-	-	-	-	(2,561)	(2,561)	-	(2,561)
restricted share incentive scheme Employee share scheme –	24	-	-	(219)	-	-	-	(219)	-	(219)
value of employee services Transfer to statutory reserves	24	-	-	-	38 _	- 643	- (643)	38 _	-	38 _
Balance at 31 December 2020		176,008	3,694	(1,954)	285	1,118	7,094	186,245	1	- 186,246

The above consolidated statement of changes in equity should be read in conjunction with the accompanying notes.

Consolidated Statement of Cash Flows

		Year ended 3 [.] 2020	1 December 2019
	Note	RMB million	RMB million
Cash flows from operating activities			
Cash generated from operations	29(a)	59,732	51,922
Income tax paid Interest received		(2,220) 36	(2,050) 63
			03
Net cash inflow from operating activities		57,548	49,935
Cash flows from investing activities			
Cash flows from investing activities Payments for property and equipment and construction in progress	s	(37,800)	(27,798)
Payments for land use right	5	(198)	(437)
Proceeds from disposal of property and equipment	29(b)	101	99
Net cash (outflow) from investing activities		(37,897)	(28,136)
	00()		
Cash flows from financing activities Proceeds from borrowings	29(c)		
(excluding short-term commercial papers)		86,819	72,120
Proceeds from short-term commercial papers	25(a)(iii)	19,000	17,000
Net proceeds from employees granting for	(/(/	,	,
restricted share incentive	24	83	1,139
Capital contribution from non-controlling interests		-	3
Acquisition of shares for restricted share incentive scheme		(59)	(1,735)
Prepayment for acquisition of shares for employee share scheme		-	(147)
Repayments of borrowings (excluding short-term commercial papers)		(87,413)	(93,052)
Repayments of short-term commercial papers		(25,000)	(73,032)
Dividends paid to the owners of Company		(2,561)	(396)
Payments of deferred consideration			
(including value-added tax) for acquisition of Towers Assets		-	(382)
Payments for listing expenses		-	(89)
Interest paid for borrowings		(2,675)	(3,654)
Payments of lease liabilities (including principal and interest)		(9,031)	(11,219)
Net cash (outflow) from financing activities		(20,837)	(20,412)
Net (decrease)/increase in cash and cash equivalents		(1,186)	1,387
Cash and cash equivalents at the beginning of the financial year Effect of exchange rate changes on cash and cash equivalents		6,223 5	4,836
Cash and cash equivalents at end of year		5,042	6,223

Significant non-cash transactions:

For the additions of construction in progress, the Group recorded accounts payables of approximately RMB21,759 million to equipment and construction suppliers as at 31 December 2020 (2019: RMB19,856 million).

The Group recorded an addition of right-of-use assets with the corresponding of lease liabilities amounting to approximately RMB7,158 million for the year ended 31 December 2020 (2019: RMB10,447 million).

The above consolidated statement of cash flow should be read in conjunction with the accompanying notes.

Notes to the Consolidated Financial Statements

(Expressed in RMB unless otherwise indicated)

1 GENERAL INFORMATION

China Tower Corporation Limited (中國鐵塔股份有限公司, the "Company") was established by China Mobile Communication Company Limited ("China Mobile Company"), China United Network Communications Corporation Limited ("China Unicom Corporation") and China Telecom Corporation Limited ("China Telecom") (the three telecommunications service providers in China collectively hereinafter referred to as the "Three TSPs") on 15 July 2014, as a limited liability company in the People's Republic of China (the "PRC"), with a total registered capital of RMB10,000 million.

In 2015, the share capital of the Company was increased to RMB129,345 million, after an acquisition of certain telecommunications towers and related assets (the "Tower Assets") from the Three TSPs and new shares issuance to a new investor, China Reform Holdings Corporation Ltd. ("China Reform"). On 8 August 2018, the Company completed the global offering of its H shares on the Main Board of The Stock Exchange of Hong Kong Limited.

The Company and its subsidiaries (together, the "Group") are principally engaged in constructing and operating telecommunications towers, provision of telecommunications tower site space (the "provision of Site Space"); provision of maintenance services ("Maintenance services") and power services ("Power services"); provision of indoor distributed antenna systems ("DAS"), other trans-sector site application and information services ("TSSAI business") and energy operation business. The provision of Site Space, the Maintenance services and the Power services for tower sites are collectively referred to as the "Tower business". The Company's headquarter is in Beijing, the PRC, with 31 provincial branches operating across mainland China.

The consolidated financial statements are presented in RMB, unless otherwise stated.

Notes to the Consolidated Financial Statements (Expressed in RMB unless otherwise indicated)

2 SUMMARY OF SIGNIFICANT ACCOUNTING POLICIES

The principal accounting policies applied in the preparation of the financial statements are set out below. These policies have been consistently applied to all the years presented, unless otherwise stated.

2.1 Basis of preparation

The consolidated financial statements of the Group has been prepared in accordance with all applicable International Financial Reporting Standards ("IFRSs") issued by International Accounting Standards Board ("IASB"). The consolidated financial statements also comply with the applicable disclosure requirements of the Hong Kong Companies Ordinance (Cap. 622) and the Rules Governing the Listing of Securities on The Stock Exchange of Hong Kong Limited.

The consolidated financial statements of the Group have been prepared under the historical cost convention, except certain financial assets or liabilities measured at fair value. For the Tower Assets acquired from the Three TSPs and their parent companies in 2015, the Company uses the purchase considerations, which were negotiated and agreed with these parties as the historical costs of these Tower Assets.

The preparation of financial statements in conformity with IFRSs requires the use of certain critical accounting estimates. It also requires management to exercise its judgement in the process of applying the Group's accounting policies. The areas involving a higher degree of judgement or complexity, or areas where assumptions and estimates are significant to the financial statements are disclosed in Note 4.

2.1.1 Going concern

At 31 December 2020, the Group's current liabilities exceeded its current assets by RMB63,431 million (2019: RMB87,369 million).

Given the current economic conditions and based on the Group's future operating plans and the expected levels of capital expenditures, the Group has comprehensively considered the following available sources of funds:

- The Group's continuous net cash inflows from operating activities;
- The committed, unrestricted and unutilized revolving bank credit facilities of RMB153,836 million as at 31 December 2020; and
- Other available sources of financing from domestic banks and other financial institutions.

Based on management's operating and financial plans, the directors of the Company were of the opinion that the Group has adequate funds to continue its operations and to repay its debts when they fall due, and thus concluded that the Group will be able to meet its obligations for the twelve months after 31 December 2020. Accordingly, the consolidated financial statements have been prepared on the basis that the Group will continue as a going concern.

CHINA TOWER CORPORATION LIMITED

Notes to the Consolidated Financial Statements (Expressed in RMB unless otherwise indicated)

2 SUMMARY OF SIGNIFICANT ACCOUNTING POLICIES (Continued)

2.1 Basis of preparation (Continued)

2.1.2 New and amended standards adopted by the Group

The Group has applied the following standards and amendments for the first time for their annual reporting period commencing 1 January 2020, The Group did not change its accounting policies or make retrospective adjustments as a result of adopting these standards.

	New standards, amendments and interpretations
Amendments to IAS 1 and IAS 8 Amendments to IERS 3	Definition of Material Definition of a Business
Amendments to IFRS 3 Amendments to IFRS 9, IAS 39 and IFRS 7 Amendments to the Conceptual	Interest Rate Benchmark Reform Conceptual framework
framework for financial reporting	

The Group also elected to early adopt the following amendments from 1 January 2020.

and interpretations
ions

The Group has early adopted Amendment to IFRS16 – COVID-19 Related Rent Concessions from 1 January 2020. The amendment provides an optional practical expedient allowing lessees to elect not to assess whether a rent concession related to COVID-19 is a lease modification.

The Group has applied the practical expedient to all qualifying COVID-19-related rent concessions. For the year ended 31 December 2020, there were no significant rent concessions being received by the Group.

All amendments listed above did not have any material impact on the amounts recognised in prior periods and are not expected to significantly affect the current or future periods.

Notes to the Consolidated Financial Statements (Expressed in RMB unless otherwise indicated)

2 SUMMARY OF SIGNIFICANT ACCOUNTING POLICIES (Continued)

2.1 Basis of preparation (Continued)

2.1.3 Standards and Interpretations in issue but not yet effective and not been early adopted

The following new standards and amendments to existing standards have been issued and are mandatory for the Group's accounting periods beginning on or after 1 January 2021 or later periods, and the Group has not early adopted them:

	New standards, amendments and interpretations	Published date	Effective date
Amendments to IAS 1	Classification of liabilities as current or non current	January 2020	Annual periods beginning on or after 1 January 2023
Amendments to IFRS 1, IFRS 9, IAS 41 and IFRS 16	Annual Improvements	May 2020	Annual periods beginning on or after 1 January 2022
Amendments to IFRS 3, IAS 16 and IAS 37	Narrow-scope amendments	May 2020	Annual periods beginning on or after 1 January 2022
Amendments to IAS 28 and IFRS 10	Sale or Contribution of Assets between an Investor and its Associate or Joint Venture	September 2014	Undetermined

None of these new standards or amendments to IFRSs is expected to have a significant effect on the financial information of the Group.

Notes to the Consolidated Financial Statements (Expressed in RMB unless otherwise indicated)

2 SUMMARY OF SIGNIFICANT ACCOUNTING POLICIES (Continued)

2.2 Principles of consolidation and equity accounting

(a) Subsidiaries

Subsidiaries are all entities (including structured entities) over which the Group has control. The Group controls an entity when the Group is exposed to, or has rights to, variable returns from its involvement with the entity and has the ability to affect those returns through its power to direct the activities of the entity. Subsidiaries are fully consolidated from the date on which control is transferred to the Group. They are deconsolidated from the date that control ceases.

The acquisition method of accounting is used to account for business combinations by the Group.

Intercompany transactions, balances and unrealised gains on transactions between group companies are eliminated. Unrealised losses are also eliminated unless the transaction provides evidence of an impairment of the transferred asset. Accounting policies of subsidiaries have been changed where necessary to ensure consistency with the policies adopted by the Group.

Non-controlling interests in the results and equity of subsidiaries are shown separately in the consolidated statement of comprehensive income, statement of changes in equity and balance sheet respectively.

(b) Separate financial statements

In the Company's balance sheet, investments in subsidiaries are accounted for at cost less impairment. Cost includes direct attributable costs of investments. The results of subsidiaries are accounted for by the Company on the basis of dividend received and receivable.

Impairment testing of the investments in subsidiaries is required upon receiving a dividend from these investments if the dividend exceeds the total comprehensive income of the subsidiary in the period the dividend is declared or if the carrying amount of the investment in the separate financial statements exceeds the carrying amount in the consolidated financial statements of the investee's net assets including goodwill.

(c) Associates

Associates are all entities over which the Group has significant influence but not control or joint control. This is generally the case where the Group holds between 20% and 50% of the voting rights. Equity method of accounting is applied for its investments in associates. Under the equity method of accounting, the investments are initially recognised at costs and adjusted thereafter to recognise the Group's share of the post-acquisition profits or losses of the investees in the profit or loss, and the Group's share of movements in other comprehensive income of the investees in other comprehensive income. Dividends received or receivable from associates are recognised as a reduction in the carrying amounts of the investments.

2.3 Segment reporting

Operating segments are reported in a manner consistent with the internal reporting provided to the chief operating decision-maker. The chief operating decision-maker, who is responsible for allocating resources and assessing performance of the operating segments, has been identified as the Company's executive directors and senior management.

Notes to the Consolidated Financial Statements (Expressed in RMB unless otherwise indicated)

2 SUMMARY OF SIGNIFICANT ACCOUNTING POLICIES (Continued)

2.4 Foreign currency translation

Functional and presentation currency

Items included in the financial statements of each of the group entities are measured using the currency of the primary economic environment in which the entity operates ("the functional currency"). The consolidated financial statements of the Group are presented in RMB, which is also the Company's functional currency.

Transactions and balances

Foreign currency transactions are translated into the functional currency using the exchange rates at the dates of the transactions. Foreign exchange gains and losses resulting from the settlement of such transactions and from the translation of monetary assets and liabilities denominated in foreign currencies at year end exchange rates are generally recognised in profit or loss.

Non-monetary items that are measured at fair value in a foreign currency are translated using the exchange rates at the date when the fair value was determined. Translation differences on assets and liabilities carried at fair value are reported as part of the fair value gain or loss. For example, translation differences on non-monetary assets and liabilities such as equities held at fair value through profit or loss are recognised in profit or loss as part of the fair value gain or loss and translation differences on non-monetary assets and liabilities classified as at fair value through other comprehensive income are recognised in other comprehensive income.

Group companies

The results and financial position of foreign operations (none of which has the currency of a hyperinflationary economy) that have a functional currency different from the presentation currency are translated into the presentation currency as follows:

- assets and liabilities for each balance sheet presented are translated at the closing rate at the date of that balance sheet
- income and expenses for each statement of comprehensive income are translated at average exchange rates (unless this is not a reasonable approximation of the cumulative effect of the rates prevailing on the transaction dates, in which case income and expenses are translated at the dates of the transactions); and
- all resulting exchange differences are recognised in other comprehensive income.

On consolidation, exchange differences arising from the translation of any net investment in foreign entities, and of borrowings and other financial instruments designated as hedges of such investments, are recognised in other comprehensive income. When a foreign operation is sold or any borrowings forming part of the net investment are repaid, the associated exchange differences are reclassified to profit or loss, as part of the gain or loss on sale.

CHINA TOWER CORPORATION LIMITED

Notes to the Consolidated Financial Statements (Expressed in RMB unless otherwise indicated)

2 SUMMARY OF SIGNIFICANT ACCOUNTING POLICIES (Continued)

2.5 Property, plant and equipment

The Group's property, plant and equipment are stated at historical cost less accumulated depreciation and impairment losses (Note 2.8). Historical cost comprises the purchase price and any directly attributable costs of bringing the asset to its working location and condition for its intended use.

Subsequent costs are included in the asset's carrying amount or recognised as a separate asset, as appropriate, only when it is probable that future economic benefits associated with the item will flow to the Group and the cost of the item can be measured reliably. The carrying amount of the replaced part is derecognised. All other repairs and maintenance are charged to the profit and loss during the financial period in which they are incurred.

Depreciation is calculated to write off the cost of items of property, plant and equipment, less their estimated residual value, if any, using the straight-line method over their estimated useful lives as follows:

	Estimated residual value (%)	Estimated useful life
– Buildings	3%	30 years
 Towers and ancillary facilities 	0-3%	10- 25 years
 Machinery and electronic devices 	3%	5-7 years
- Office facilities and others	3%	5- 6 years

The assets' residual values and useful lives are reviewed, and adjusted if appropriate, at the end of each reporting period.

An asset's carrying amount is written down immediately to its recoverable amount if the asset's carrying amount is greater than its estimated recoverable amount.

An item of property and equipment is derecognised upon disposal or when no future economic benefits are expected to arise from the continued use of the asset. Gains and losses on disposals are determined by comparing the net sales proceeds with the carrying amount and are recognised within "Other operating expenses" in the consolidated statement of comprehensive income.

2.6 Construction-in-progress

The Group's construction-in-progress ("CIP") represents buildings and equipment under construction and pending installation, and is stated at cost less accumulated impairment losses (Note 2.7). Costs include construction and acquisition costs, and interest charges arising from borrowings used to finance the assets during the construction period. No provision for depreciation is made on CIP until such time as the assets are completed and ready for its intended use. When the asset being constructed becomes available for use, the CIP is transferred to the appropriate category of property, plant an equipment.

2.7 Impairment of non-financial assets

Goodwill and intangible assets that have an indefinite useful life are not subject to amortisation and are tested annually for impairment, or more frequently if events or changes in circumstances indicate that they might be impaired. Other non-financial assets are tested for impairment whenever events or changes in circumstances indicate that the carrying amount may not be recoverable. An impairment loss is recognised for the amount by which the asset's carrying amount exceeds its recoverable amount. The recoverable amount is the higher of an asset's fair value less costs of disposal and value in use. For the purposes of assessing impairment, assets are grouped at the lowest levels for which there are separately identifiable cash inflows that are largely independent of the cash inflows from other assets or groups of assets (cash-generating units). Non-financial assets other than goodwill that suffered an impairment are reviewed for possible reversal of the impairment at the end of each reporting period.

2 SUMMARY OF SIGNIFICANT ACCOUNTING POLICIES (Continued)

2.8 Financial assets

2.8.1 Classification

The Group's financial assets mainly represent debt investments, such as trade and other receivables. The Group measured these financial assets at amortised cost.

The classification depends on the Group's business model for managing the financial assets and the contractual terms of the cash flows.

The Group reclassifies debt investments when and only when its business model for managing those assets changes.

2.8.2 Measurement

At initial recognition, the Group measures a financial asset at its fair value plus, in the case of a financial asset not at fair value through profit or loss, transaction costs that are directly attributable to the acquisition of the financial asset. Transaction costs of financial assets carried at fair value through profit or loss are expensed in profit or loss.

Financial assets with embedded derivatives are considered in their entirety when determining whether their cash flows are solely payment of principal and interest. For the years ended 31 December 2020 and 2019, the Group only has debt instruments.

Debt instruments

Subsequent measurement of debt instruments depends on the Group's business model for managing the asset and the cash flow characteristics of the asset. Assets that are held for collection of contractual cash flows where those cash flows represent solely payments of principal and interest are measured at amortised cost. A gain or loss on a debt investment that is subsequently measured at amortised cost and is not part of a hedging relationship is recognised in profit or loss when the asset is derecognised or impaired. Interest income from these financial assets is included in interest income using the effective interest rate method.

2.8.3 Impairment

The Group assesses on a forward looking basis the expected credit losses associated with its debt instruments carried at amortised cost. The impairment methodology applied depends on whether there has been a significant increase in credit risk. For trade and other receivables from the Three TSPs that paid on behave of the Three TSPs, the Group applies the simplified approach permitted by IFRS9, which requires expected lifetime losses to be recognised from initial recognition of the receivables. See Note 3.1(b) for further details.

2.9 Trade receivables

Trade receivables are amounts due from customers for the Tower business, DAS business, TSSAI business and others arising from the ordinary courses of business. They are generally due for settlement within 30 -90 days from the date of billing and therefore are all classified as current.

Trade receivables are recognised initially at the amount of consideration that is unconditional unless they contain significant financing components, when they are recognised at fair value. The Group holds the trade receivables with the objective to collect the contractual cash flows and therefore measures them subsequently at amortised cost using the effective interest method. Details about the Group's impairment policies are provided in Note 2.8.3 above.

Notes to the Consolidated Financial Statements (Expressed in RMB unless otherwise indicated)

2 SUMMARY OF SIGNIFICANT ACCOUNTING POLICIES (Continued)

2.10 Cash and cash equivalents

The Group's cash and cash equivalents comprise cash at banks and on hand, short-term demand deposits with banks, and short-term, highly liquid investments that are readily convertible into known amounts of cash and which are subject to an insignificant risk of changes in value, having been within three months of maturity at acquisition.

2.11 Share capital

The Company's ordinary shares are classified as equity. Incremental costs directly attributable to the issue of new shares are shown in equity as a deduction, net of tax, from the proceeds.

2.12 Accounts payable and other payables

These amounts represent liabilities for goods and services provided to the Group prior to the end of financial year which are unpaid. The amounts are unsecured and are usually paid within the granted credit period. Accounts payable and other payables are presented as current liabilities unless payment is not due within 12 months after the reporting period. They are recognised initially at their fair value and subsequently measured at amortised cost using the effective interest method.

2.13 Borrowings

The Group's borrowings are recognised initially at fair value, net of transaction costs incurred. Borrowings are subsequently carried at amortised cost. Any difference between the proceeds (net of transaction costs) and the redemption value is recognised in the consolidated statement of comprehensive income over the period of the borrowings and deferred consideration payables using the effective interest method.

Fees paid on the establishment of loan facilities are recognised as transaction costs of the loan to the extent that it is probable that some or all of the facility will be drawn down. In this case, the fee is deferred until the draw-down occurs. To the extent there is no evidence that it is probable that some or all of the facility will be drawn down, the fee is capitalised as a pre-payment for liquidity services and amortised over the period of the facility to which it relates.

Borrowings are removed from the consolidated balance sheet when the obligation specified in the contract is discharged, cancelled or expired. The difference between the carrying amount of a financial liability that has been extinguished or transferred to another party and the consideration paid, including any non-cash assets transferred or liabilities assumed, is recognised in profit or loss as finance costs.

Borrowings are classified as current liabilities unless the Group has an unconditional right to defer settlement of the liability for at least 12 months after the end of the reporting period.

2.14 Borrowing costs

General and specific borrowing costs directly attributable to the acquisition, construction or production of qualifying assets, which are assets that necessarily take a substantial period of time to get ready for their intended use or sale, are added to the cost of those assets, until such time as the assets are substantially ready for their intended use or sale.

Investment income earned on the temporary investment of specific borrowings pending their expenditure on qualifying assets is deducted from the borrowing costs eligible for capitalisation.

Other borrowing costs are expensed in the period in which they are incurred.

Capitalisation of borrowing costs is suspended or ceased when substantially all the activities necessary to prepare the qualifying asset for its intended use or sale are interrupted or completed.

2 SUMMARY OF SIGNIFICANT ACCOUNTING POLICIES (Continued)

2.15 Current and deferred income tax

The income tax expense or credit for the period is the tax payable on the current period's taxable income based on the applicable income tax rate for each jurisdiction adjusted by changes in deferred tax assets and liabilities attributable to temporary differences and to unused tax losses.

(a) Current income tax

The current income tax charge is calculated on the basis of the tax laws enacted or substantively enacted at the end of the reporting period in the PRC where the Group operate and generate taxable income. Management periodically evaluates positions taken in tax returns with respect to situations in which applicable tax regulation is subject to interpretation. It establishes provisions where appropriate on the basis of amounts expected to be paid to the tax authorities.

(b) Deferred income tax

Deferred income tax is provided in full, using the liability method, on temporary differences arising between the tax bases of assets and liabilities and their carrying amounts in the consolidated financial statements. However, deferred tax liabilities are not recognised if they arise from the initial recognition of goodwill. Deferred income tax is also not accounted for if it arises from the initial recognition of an assets or liability in a transaction other than business combination that at the time of the transaction affects neither accounting nor taxable profit or loss. Deferred income tax is determined using tax rates (and laws) that have been enacted or substantially enacted by the end of the reporting period and are expected to apply when the related deferred income tax asset is realised or the deferred income tax liability is settled. Deferred tax assets are recognised only if it is probable that future taxable amounts will be available to utilise those temporary differences and losses.

Deferred tax liabilities and assets are not recognised for temporary differences between the carrying amount and tax bases of investments in foreign operations where the company is able to control the timing of the reversal of the temporary differences and it is probable that the differences will not reverse in the foreseeable future.

Deferred tax assets and liabilities are offset when there is a legally enforceable right to offset current tax assets and liabilities and when the deferred tax balances relate to the same taxation authority. Current tax assets and tax liabilities are offset where the entity has a legally enforceable right to offset and intends either to settle on a net basis, or to realise the asset and settle the liability simultaneously.

The Group considers that the assets and liabilities arising from the lease are generated in a single transaction, therefore, the Group applies IAS 12"Income Taxes" requirements to the leasing transaction as a whole. Temporary differences relating to right-of-use assets and lease liabilities are assessed on a net basis.

Current and deferred tax is recognised in profit or loss, except to the extent that it relates to items recognised in other comprehensive income or directly in equity. In this case, the tax is also recognised in other comprehensive income or directly in equity, respectively.

Notes to the Consolidated Financial Statements (Expressed in RMB unless otherwise indicated)

2 SUMMARY OF SIGNIFICANT ACCOUNTING POLICIES (Continued)

2.16 Employee benefits

(a) Short-term employee benefits

Salaries and welfare

Liabilities for salaries and allowance, annual bonuses and paid annual leave that are expected to be settled wholly within 12 months after the end of the period in which the employees render the related service are recognised in respect of employees' services up to the end of the reporting period and are measured at the amounts expected to be paid when the liabilities are settled. The liabilities are included in accrued expenses and other payables in the consolidated balance sheet.

Medical insurance

The Group's contributions to basic and supplementary medical insurances for its employees are expensed as incurred. The Group has no further payment obligations once the contributions have been paid.

Housing fund benefits

The Group's contributions to the housing fund managed by the local government authorities whereby the Group is required to contribute to housing fund for its employees at fixed rates of the employees' salary costs. The contributions to housing fund are expensed as incurred. The Group has no further payment obligations once the contributions have been paid.

(b) Post-employment benefit

Defined contribution obligations

The employees of the Group in mainland China participate in the defined contribution pension schemes managed by the local government authorities whereby the Group is required to contribute to the schemes at fixed rates of the employees' salary costs on a mandatory basis.

In addition to the local governmental defined contribution pension schemes, the employees of the Group also participate in a supplementary pension scheme launched by the Group managed by an independent insurance company, whereby the Group is required to make contributions to the supplementary pension schemes at fixed rates of the employees' salary costs or in accordance with the terms of the plan, on a contractual and voluntary basis.

The Group's contributions to these plans mentioned above are charged to profit or loss when incurred. The Group has no further payment obligations once the contributions have been paid.

2 SUMMARY OF SIGNIFICANT ACCOUNTING POLICIES (Continued)

2.16 Employee benefits (Continued)

(b) Post-employment benefit (Continued)

Defined benefit obligations

The Group also provides post-retirement benefits to its employees based in mainland China who have retired or are expected to retire before the end of 2023. The entitlement to these benefits is usually conditional on the employee remaining in service up to retirement.

The liability recognised in the balance sheet is the present value of the defined benefit obligation at the end of the reporting period. The defined benefit obligation is calculated annually using the projected unit credit method. The present value of the defined benefit obligation is determined by discounting the estimated future cash outflows using interest rates of PRC government bonds with terms approximating to the terms of the related obligation.

Remeasurement gains and losses arising from experience adjustments and changes in actuarial assumptions are recognised in the period in which they occur, directly in other comprehensive income. They are included in retained earnings in the statement of changes in equity and in the balance sheet.

Changes in the present value of the defined benefit obligation resulting from plan amendments or curtailments are recognised immediately in profit or loss as past service costs.

(c) Termination benefits

Termination benefits are payable when employment is terminated by the Group before the normal retirement date, or whenever an employee accepts voluntary redundancy in exchange for these benefits. For the years ended 31 December 2020 and 2019, the Group did not have material termination benefits.

(d) Share-based payment

The Group provides share-based compensation benefits to employees via its restricted share incentive scheme, which is managed under a Trust. Information relating to the scheme is set out in Note 24.

The fair value of restricted shares granted to employees under the scheme is recognised as an expense over the vesting period when employee services received, with a corresponding credit to equity. The total amount to be expensed is determined by reference to the fair value of the granted restricted shares:

- including any market performance conditions (e.g. the entity's share price)
- excluding the impact of any service and non-market performance vesting conditions (e.g. profitability, sales growth targets and remaining an employee of the entity over a specified time period), and
- including the impact of any non-vesting conditions (e.g. the requirement for employees to save or hold shares for a specific period of time).

At the end of each reporting period, the Group revises its estimates of the number of restricted shares that are expected to be vested. The impact of the revision of the original estimates, if any, is recognised in profit or loss, with a corresponding adjustment to equity. Upon vesting, the Trust transfers the appropriate number of shares to employee.

2 SUMMARY OF SIGNIFICANT ACCOUNTING POLICIES (Continued)

2.17 Provisions

Provisions for legal claims and other obligations are recognised when the Group has a present legal or constructive obligation as a result of past events, it is probable that an outflow of resources will be required to settle the obligation and the amount can be reliably estimated. Provisions are not recognised for future operating losses.

Where there are a number of similar obligations, the likelihood that an outflow will be required in settlement is determined by considering the class of obligations as a whole. A provision is recognised even if the likelihood of an outflow with respect to any one item included in the same class of obligations may be small.

Provisions are measured at the present value of management's best estimate of the expenditure required to settle the present obligation at the end of the reporting period. The discount rate used to determine the present value is a pre-tax rate that reflects current market assessments of the time value of money and the risks specific to the liability. The increase in the provision due to the passage of time is recognised as interest expense.

2.18 Revenue

The Group's operating revenue and lease income arise primarily from the Tower business, the DAS business, the TSSAI business and the energy operation business. During the years ended 31 December 2020 and 2019, the major customers and tenants of the Group are the Three TSPs in mainland China, namely China Mobile Company, China Unicom Corporation and China Telecom. Other customers include other telecommunication service providers, wireless data providers, government agencies and other users in mainland China. The Tower business, the DAS business, the TSSAI business and the energy operation business that comprise multiple components are as below:

Tower business

The Group's Tower business includes macro cell business and small cell business to the Three TSPs, both businesses comprise the following multiple components:

(i) Provision of Site Space

The Group provides tower site space to the Three TSPs for installation of their telecommunications equipment.

(ii) Maintenance services

The maintenance services includes providing shelters or cabinets, and ancillary equipment capacity to the Three TSPs for meeting operating requirements of their telecommunications equipment, monitoring equipment operations, routine inspection, device breakdown handling, property upkeep, working environment protection and operation analysis. Through the maintenance services, the Group assists its customers to maintain continuous functioning of their equipment.

(iii) Power services

The Group provides power access, batteries or back up power generation to the customers' telecommunications equipment. Utility electricity can be provided to the Group's customers through the power access. In the event of a disruption in utility electricity, the Group provides backup power assurance from batteries. In addition, the Group generates power using gasoline or diesel generators for customers' telecommunications equipment in case that both utility electricity is disrupted and the Group's batteries are exhausted.

2 SUMMARY OF SIGNIFICANT ACCOUNTING POLICIES (Continued)

2.18 Revenue (Continued)

• DAS business

The Group provides DAS system to the Three TSPs for connecting their telecommunication equipment, helping them receive and send indoor mobile telecommunication network signals, and to enable mobile telecommunication network signals covering buildings, large venues and tunnels (i.e. subway, high-speed railways and highways).

• TSSAI business

The Group provides various services to customers from different industries mainly based on its site resources as well as power supply, maintenance platform, data transmission network, apart from mounting various types of equipment for customers and maintaining their normal operations, to satisfy customers' requirements of collecting, transmission or application of data information.

Energy operation business

The Group's backup power services is to provide standby emergency power supply to corporate customers when there is loss of normal power supply/unexpected power outage. Contract with customers are usually fixed price and are entered into on annual/quarter basis. The Group also provides battery recharge services to corporate and individual customers on ad hoc basis when their batteries are exhausted and is charged on fixed price per usage basis.

The Company entered into the Commercial Price Agreements, their supplemental agreements and related individual site contracts with the Three TSPs for the Tower business and DAS business. The agreements with the Three TSPs consist of multiple components as stated above that are distinct and delivered separately. The total transaction price, as determined on a cost plus basis with adjustment for co-sharing, is allocated to the provision of Site Space, the Maintenance services, the Power services and the DAS services based on the relative stand-alone selling prices. The stand-alone selling prices are determined based on the expected cost plus margin approach.

The Group, as a lessor, accounts for the provision of Site Space as operating lease (see Note 4.2 for details), such revenue is recognised on a straight-line basis over the lease period. Variable lease payment not based on index or rate should be recognised as revenue as incurred. The Group recognises revenue for the Maintenance services, Power services, the DAS services and others when these services are rendered.

TSSAI business generally include multiple components of services. The performance obligations are generally satisfied over time in the same period and with the same pattern. Accordingly, they are accounted for as a single TSSAI services revenue and recognised when these services are rendered. If the payments exceed the services rendered, a contract liability is recognised.

2 SUMMARY OF SIGNIFICANT ACCOUNTING POLICIES (Continued)

2.18 Revenue (Continued)

Energy operation business mainly represents a series of service and accounted for as single performance obligation. Management determines the measurement of progress that best depicts the transfer of goods or services to the customers. In this regard, revenues for back up power services are recognised on straight-line basis over the contract period as it is a stand-ready obligation to deliver unlimited quantity of good or service as needed. Revenues for battery recharge services are recognised when the service is rendered. If the payments exceed the services rendered, a contract liability is recognised.

Amounts disclosed as operating revenue are net of returns, discount, valued-added taxes ("VAT") of the PRC.

According to the prices stated in the contracts signed by the Group and its customers, the Group issues bills to its customers for the services rendered by the end of each month, and the bills are usually payable within 1-3 months. Accordingly, receivable is recorded and there is generally no contract assets or liabilities nor significant financing component.

For the business transactions involving third parties in providing services to the customers, when the Group has sole discretion in determining the pricing, takes full responsibility of these services provided to the customers, and also is responsible for the customers' complaints and requests, the Group will then consider it controls the specified services before their delivery to its customers and is a principal in the transactions. Accordingly, the Group recognises revenue from the aforementioned business at gross amounts based on the principle role the Group acts during the transactions. For the business transactions where the Group acts an agent instead of a principal, revenue will be recognised at net amounts.

2.19 Interest income

Interest income is recognised using the effective interest method in the consolidated statement of comprehensive income.

2.20 Leases

The Group as lessee

As a lessee, the Group leases certain office premises, telecommunication tower site properties (the "Site Properties") and equipment during its operations.

Leases are recognised as a right-of-use asset and a corresponding liability at the date at which the leased asset is available for use by the Group.

Contracts may contain both lease and non-lease components. The Group allocates the consideration in the contract to the lease and non-lease components based on their relative stand-alone prices.

Assets and liabilities arising from a lease are initially measured on a present value basis. Lease liabilities include the net present value of fixed payments (including in-substance fixed payments), less any lease incentives receivable.

The lease payments are discounted using the interest rate implicit in the lease. If that rate cannot be readily determined, which is generally the case for leases in the Group, the lessee's incremental borrowing rate is used, being the rate that the individual lessee would have to pay to borrow the funds necessary to obtain an asset of similar value to the right-of-use asset in a similar economic environment with similar terms, security and conditions.

2 SUMMARY OF SIGNIFICANT ACCOUNTING POLICIES (Continued)

2.20 Leases (Continued)

The Group as lessee (Continued)

To determine the incremental borrowing rate, the Group:

- where possible, uses recent third-party financing received by the individual lessee as a starting point, adjusted to reflect changes in financing conditions since third party financing was received
- uses a build-up approach that starts with a risk-free interest rate adjusted for credit risk for leases held by the Group, which does not have recent third party financing, and
- makes adjustments specific to the lease, e.g. term, country, currency and security.

Lease payments are allocated between principal and finance cost. The finance cost is charged to profit or loss over the lease period so as to produce a constant periodic rate of interest on the remaining balance of the liability for each period.

Right-of-use assets are measured at cost comprising the following:

- the amount of the initial measurement of lease liability
- any lease payments made at or before the commencement date less any lease incentives received
- any initial direct costs, and
- restoration costs.

Right-of-use assets are generally depreciated over the shorter of the asset's useful life and the lease term on a straight-line basis. If the Group is reasonably certain to exercise a purchase option, the right-of-use asset is depreciated over the underlying asset's useful life.

Payments associated with short-term leases of equipment and vehicles and all leases of low-value assets are recognised on a straight-line basis as an expense in profit or loss. Short-term leases are leases with a lease term of 12 months or less. Low-value assets comprise small items of office furniture and equipment.

The Group as lessor

Lease revenue from operating leases, such as the revenue from the provision of Site Space (See Note 2.18), where the Group is a lessor, is recognised in the consolidated statement of comprehensive income on a straight-line basis over the lease term. Contingent rents are recognised as incurred. The respective leased assets are included in the consolidated balance sheet based on their nature.

Notes to the Consolidated Financial Statements (Expressed in RMB unless otherwise indicated)

2 SUMMARY OF SIGNIFICANT ACCOUNTING POLICIES (Continued)

2.21 Government grants

Grants from the government are recognised at their fair value where there is a reasonable assurance that the grant will be received and the Group will comply with all attached conditions.

Government grants relating to costs are deferred and recognised in the consolidated statement of comprehensive income over the period necessary to match them with the costs that they are intended to compensate.

Government grants relating to the purchase of property, plant and equipment are included in non-current liabilities as deferred government grants and are credited to the consolidated statement of comprehensive income on a straight-line basis over the expected useful lives of the related assets.

2.22 Related parties

According to International Accounting Standard 24 "Related Party Disclosures", the definition of a related party includes the following persons and entities:

- (a) A person (or a close member of that person's family) is related to the Group if the person:
 - (i) has control or joint control over the Group;
 - (ii) has significant influence over the Group; or
 - (iii) is a member of the key management personnel of the Group, or of a parent of the Group.
- (b) The Group (A) is related to another entity (B) if:
 - (i) A and B are members of the same group (that is all entities within a group are related to each other);
 - (ii) A is an associate or joint venture of B. In this case A is related to all members of the group that B belongs to;
 - (iii) A and B are joint ventures of the same third party, C;
 - (iv) A is a joint venture of C and B is an associate of C (or vice versa);
 - (v) B is a post-employment benefit plan for the benefit of employees of A or an entity related to A.
 If A is itself a post-employment benefit plan, any sponsoring employers are also related to A;
 - (vi) B is controlled or jointly controlled by a person identified in (a) above;
 - (vii) a person who has control or joint control over A has significant influence over B or is a member of the key management personnel of B; or
 - (viii) B (or any member of the group of which B is a part) provides key management personnel services to A or A's parent.

In this definition, an associate includes subsidiaries of the associate and a joint venture includes subsidiaries of the joint venture.

2 SUMMARY OF SIGNIFICANT ACCOUNTING POLICIES (Continued)

2.23 Dividend

Dividend to the Company's shareholders is recognised as a liability in the Company's consolidated financial statements in the period in which the dividends are approved by the Company's shareholders.

2.24 Earnings per share

(a) Basic earnings per share

Basic earnings per share is calculated by the profit attributable to owners of the Company, excluding any costs of servicing equity other than ordinary shares dividing the weighted average number of ordinary shares outstanding during the financial year, adjusted for bonus elements in ordinary shares issued during the year and excluding the unvested shares held under restricted shares incentive scheme.

(b) Diluted earnings per share

Diluted earnings per share adjusts the figures used in the determination of basic earnings per share to take into account of the after income tax effect of interest and other financing costs associated with dilutive potential ordinary shares, and the weighted average number of additional ordinary shares that would have been outstanding assuming the conversion of all dilutive potential ordinary shares.

3 FINANCIAL RISK MANAGEMENT

3.1 Financial risk factors

The Group's activities expose it to a variety of financial risks: market risk (such as cash flow and fair value interest rate risk), credit risk and liquidity risk. The Group's overall risk management programme focuses on the unpredictability of financial markets and seeks to minimise potential adverse effects on the Group's financial performance.

Financial risk management is carried out by the Group's headquarter financial department ("Finance Department") under the policies approved by the board of directors. The Finance Department identifies and evaluates financial risks in close co-operation with the Group's operating branches or units.

(a) Market risk

(i) Foreign exchange risk

The Group is exposed to foreign exchange risk for its cash and bank deposits denominated in Hong Kong dollars and United States dollars other than the functional currency of the respective group entities, which is RMB. As at 31 December 2020, the Group's cash and bank deposits denominated in Hong Kong dollars and United States dollars represented 1.4 % (2019: 1.5%) of the total cash and bank deposits thus, the Group does not expect the appreciation or depreciation of the RMB against foreign currencies will materially affect the Group's financial position and result of operations.

(ii) Interest rate risk

The Group's interest rate risk mainly arises from interest-bearing liabilities. Borrowings obtained at variable rates expose the Group to cash flow interest rate risk, which is partially offset by cash at banks held at variable rates. Borrowings obtained at fixed rates expose the Group to fair value interest rate risk.

The Group analyses its interest rate exposure on a dynamic basis. Various scenarios are simulated taking into consideration refinancing, renewal of existing positions, and alternative financing. Based on these scenarios, the Group calculates the impact on profit and loss of a defined interest rate shift applicable to the Group. The scenarios are run only for liabilities that represent the major interest-bearing positions.

Notes to the Consolidated Financial Statements (Expressed in RMB unless otherwise indicated)

3 FINANCIAL RISK MANAGEMENT (Continued)

3.1 Financial risk factors (Continued)

(a) Market risk (Continued)

(ii) Interest rate risk (Continued)

Based on the prevailing market conditions, the Group would determine an appropriate level of exposure arising from cash flow interest rate risk and fair value interest rate risk. Then the Group adjusts the levels of borrowings at variable rates and fixed rates, depending on the assessment of the interest exposure. As at 31 December 2020, the Group's borrowings at variable rates amounted to RMB31,175 million (2019: RMB28,288 million).

Based on the simulations performed, assuming interest rates increase/decrease by 100 basis points, the Group's profit after tax for the year ended 31 December 2020 will decrease/increase by RMB45 million (2019: RMB46 million) for borrowings at variable rates.

During the years ended 31 December 2020 and 2019, the Group has no position in interest rate swap.

(b) Credit risk

Credit risk is managed by sources, including cash at banks, deposits with banks and other financial institutions, as well as credit exposures to customers and other debtors, including outstanding receivables.

Since bank deposits are mainly placed with state-owned banks or other large-scale listed financial institutions, the Group considers that there is no material credit risk regarding the deposits with banks and other financial institutions.

As for trade and other receivables, the Group has credit policy to monitor the level of credit risk. In general, the credit period for each customer or debtor are regularly assessed, based on the customer's or debtor's financial condition, their capacity to obtain guarantee from third parties, their credit records and other factors such as current market condition. The Group is sensitive to changes in the creditworthiness and financial strength of its main customers due to the importance of these key customers to the overall revenue.

The Group has two types of assets that are subject to expected credit loss model:

- Trade receivables
- Other receivables

Trade receivables

Given the nature of the Group's business, it has significant concentrations risk since there are significant trade receivables due from the Three TSPs (the trade receivable balances due from the Three TSPs accounted for 90.64% of the Group's total trade receivable balances at 31 December 2020 (2019: 92.1%).

To mitigate this risk, the Group timely monitors its receivable balances and all bills should be paid within one to three months as agreed with the Three TSPs. Due to the 3A or above credit rating and business reputation, the credit risks of these three customers are assessed as low. The Group uses probability of default (PD), exposure at default (EAD) and loss given default (LGD) to measure the credit risk from the Three TSPs.

3 FINANCIAL RISK MANAGEMENT (Continued)

3.1 Financial risk factors (Continued)

(b) Credit risk (Continued)

Trade receivables (Continued)

Other third-party customers include local government authorities and public institutions, state-owned companies and other customer groups. The Group regularly monitors their credit records and takes necessary actions to reduce and control the overall credit risk, such as sending written notice for payment, getting payment guarantee (such as requiring deposits) and shortening or cancelling credit period, which normally ranged from 1 to 6 months. The expected loss rates are based on the payment profiles of sales over a period of 36 months before the reporting date and the corresponding historical credit losses experienced within this period. The historical loss rates are adjusted to reflect current and forward-looking information on macroeconomic factors affecting the ability of the customers to settle the receivables. The Group identifies the most relevant factors to be Gross Domestic Product (GDP), Consumer Price Index (CPI) and Producer Price Index (PPI), and accordingly adjusts the historical loss rates based on expected changes in these factors.

Other receivables

The Group considers the probability of default upon initial recognition of other receivables which subsequently measured at amortised cost and whether there has been a significant increase in credit risk on an ongoing basis. To assess whether there is a significant increase in credit risk, the Group compares the risk of a default occurring on the other receivables as at the consolidated balance sheet date with the risk of default as at the date of initial recognition. It considers available reasonable and supportive forwarding-looking information. Especially the following indicators are considered:

- Actual or expected significant adverse changes in business, financial or economic conditions that are expected to cause a significant changes to the debtor's ability to meet its obligations
- Actual or expected significant changes in the operating results of debtors
- Significant changes in the expected performance and behaviour of the debtors, including changes in the payment status of debtors and historical credit loss experience

For other receivables from the Three TSPs, it is mainly payments made on behalf of the TSPs, which resulted from the contract with customers while acting as an agent, the Group applies the simplified approach to provide expected credit losses as it has similar nature with trade receivables, and management applied the same methodology to assess the credit risk for these other receivables from TSPs.

For the other receivables other than those from the Three TSPs, mainly deposit to suppliers and customers, as it is have quick turnover, no historical of default, the Group were of the view that the credit risk were immaterial.

Based on similar credit risk characteristics, trade receivables and other receivables from the Three TSPs have been grouped into three portfolios:

- The Three TSPs;
- local government authorities and public institutions;
- state-owned companies and other customer.

ANNUAL REPORT 2020

Notes to the Consolidated Financial Statements (Expressed in RMB unless otherwise indicated)

3 FINANCIAL RISK MANAGEMENT (Continued)

3.1 Financial risk factors (Continued)

(b) Credit risk (Continued)

Other receivables (Continued)

On that basis, the loss allowance as at 31 December 2020 and 2019 was determined as follows for trade receivables and other receivables:

• the Three TSPs

In 2020, the expected loss rate for the Three TSPs group was 0.57%. As at 31 December 2020, loss allowance for the Three TSPs group is RMB161 million (2019: nil).

• Local government authorities and public institutions

	Within 180 days	181 days to 270 days	271 days to 1 year	1 year to 2 years	Over 2 years
As at 31 December 2020					
Expected loss rate Gross carrying amount	5.86%	8.30%	11.80%	20.60%	100.00%
– trade receivables	444	126	63	75	9
Loss allowance	26	16	10	23	9

In 2019, the balance of trade receivables from local government authorities and public institutions arose from the ordinary course of business. The loss allowance provision for such balances was not material for the year ended 31 December 2019.

• State-owned companies and other customers

	Within	181 days to	271 days to	1 year to	Over
	180 days	270 days	1 year	2 years	2 years
As at 31 December 2020 Expected loss rate Gross carrying amount	9.76%	15.50%	21.10%	60.00%	100.00%
 – trade receivables Loss allowance 	881	171	89	297	224
	86	23	19	177	224
As at 31 December 2019					
Expected loss rate Gross carrying amount	1.00%	10.00%	20.00%	60.00%	100.00%
– trade receivables	741	175	146	278	-
Loss allowance	8	18	99	270	

3 FINANCIAL RISK MANAGEMENT (Continued)

3.1 Financial risk factors (Continued)

(b) Credit risk (Continued)

Other receivables (Continued)

The loss allowances for trade receivables and other receivables as at 31 December reconcile to the opening loss allowances as follows:

	Other receivables		Trade rec	ceivables
	2020 RMB million	2019 RMB million	2020 RMB million	2019 RMB million
Opening loss allowance at 1 January	-	-	(395)	-
Increase in Ioan Ioss allowance recognised in profit or Ioss during the year	_	_	(389)	(395)
Receivables written off during the year as uncollectible Unused amount reversed	-	- -	10 _	- -
Closing loss allowance at 31 December	_	_	(774)	(395)

Trade and other receivables are write-off when there is no reasonable expectation of recovery. Indicators that there is no reasonable expectation of recovery include, among others, the failures of a debtor to engage in a repayment with the Group. The Group made write-off of trade and other receivables amounting to RMB10 million during the year ended 31 December 2020 (2019: Nil).

Impairment losses on trade receivables and other receivables is presented as credit loss allowance within other operating expenses (Note 8). Subsequent recoveries of amounts previously written off are credited against the same line item.

Net impairment losses on financial assets recognised in profit or loss

During the year ended 31 December 2020 and 2019, no reversal of previous impairment losses was recognised in profit or loss in relation to trade and other receivables.

(c) Liquidity risk

Prudent liquidity risk management includes maintaining sufficient cash and ensuring the availability of funds. Given the nature of the Group's businesses, the policy of the Group's finance department is to maintain flexibility in funding through having adequate amount of cash and cash equivalents, utilising different sources of financing, and maintaining the availability of committed, unrestricted and unutilised revolving bank credit facilities at its headquarter.

The Group invests surplus cash in short-term time deposits, choosing instruments with appropriate maturities or sufficient liquidity to provide sufficient headroom. As at 31 December 2020, the Group holds cash and cash equivalents of RMB5,042 million (2019: RMB6,223 million) respectively to manage liquidity risk.

Notes to the Consolidated Financial Statements (Expressed in RMB unless otherwise indicated)

3 FINANCIAL RISK MANAGEMENT (Continued)

3.1 Financial risk factors (Continued)

(c) Liquidity risk (Continued)

In addition, the Group considers that it has adequate liquidity and access to medium and long-term financings that enable the Group to meet working capital requirements and commitments for future capital expenditures.

The finance department monitors rolling forecasts of the Group's liquidity requirements to ensure it has sufficient cash and cash equivalents to meet operational needs and capital expenditures requirements, while maintaining sufficient headroom on its undrawn committed, unrestricted and revolving committed bank credit facilities (Note 2.1.1). Such forecasting takes into consideration the Group's debt financing plans, covenant compliance (where applicable) and the economic environment.

The following table sets out the remaining contractual maturities of the Group's financial liabilities at the consolidated balance sheet date, which are based on the undiscounted cash flows (including interest payments computed using contractual rates or, if floating, based on prevailing rates at the consolidated balance sheet date) and the earliest date the Group would be required to repay:

	Carrying amount RMB million	Total contractual undiscounted cash flow RMB million	Within 1 year or on demand RMB million	Between 1 and 2 years RMB million	Between 2 and 5 years RMB million	Over 5 years RMB million
As at 31 December 2019						
Borrowings	95,499	98,443	89,056	2,336	6,574	477
Accounts payable and other payables excluding						
non-financial liabilities	31,538	31,538	31,538	-	-	-
Lease liabilities	24,854	31,334	9,824	5,056	9,946	6,508
	151,891	161,315	130,418	7,392	16,520	6,985
As at 31 December 2020						
Borrowings	89,120	92,375	63,743	4,107	24,525	_
Accounts payable and other payables excluding	07,120	72,070	00,740	4,107	24,020	
non-financial liabilities	34,052	34,052	34,052	-	-	-
Lease liabilities	23,751	30,063	9,008	6,181	9,589	5,285
	146,923	156,490	106,803	10,288	34,114	5,285

3 FINANCIAL RISK MANAGEMENT (Continued)

3.2 Capital management

The Group's objectives when managing capital are to safeguard the Group's ability to continue as a going concern in order to provide returns for shareholders and benefits for other stakeholders, and to maintain an optimal capital structure to reduce the cost of capital.

In order to maintain or adjust the capital structure, the Group may adjust the amount of dividends paid to shareholders, return capital to shareholders, issue new shares or sell assets to reduce debt.

Consistent with other telecom service providers in the PRC, the Group monitors capital on the basis of the gearing ratio. This ratio is calculated as net debt divided by total capital. Net debt is calculated as interest-bearing liabilities (including borrowings, lease liabilities as shown in the consolidated balance sheet) less cash and cash equivalents. Total capital is calculated as 'equity' as shown in the consolidated balance sheet plus net debt.

	As at 31 December		
	2020	2019	
	RMB million	RMB million	
Interest-bearing liabilities (Note 15 and Note 25)	112,871	120,353	
Less: cash and cash equivalents (Note 21)	(5,042)	(6,223)	
Net debt ⁽¹⁾ (Note 29 (c))	107,829	114,130	
Total equity	186,246	182,561	
Total capital ⁽²⁾	294,075	296,691	
Gearing ratio ^{(1)/(2)}	36.7%	38.5%	

3.3 Fair value estimation

As at 31 December 2020 and 2019, the Group has no financial assets and financial liabilities measured at fair value. The financial assets and financial liabilities that are not carrying at fair values mainly include trade and other receivables, accounts payable, other payables and borrowings. The Group measures these financial assets and financial liabilities at amortised cost. As at 31 December 2020 and 2019, the Group considers that their carrying values approximate fair value due to the short maturity of the instruments and/or they are bearing interest at market rates.

Notes to the Consolidated Financial Statements (Expressed in RMB unless otherwise indicated)

4 CRITICAL ACCOUNTING ESTIMATES AND JUDGEMENTS

Estimates and judgements are continually evaluated and are based on historical experience and other factors, including expectations of future events that may have a financial impact on the entity and that are believed to be reasonable under the circumstances.

4.1 Critical accounting estimates and assumptions

The Group makes estimates and assumptions concerning the future. The resulting accounting estimates will, by definition, seldom equal the related actual results. The estimates and assumptions that have a significant risk of causing a material adjustment to the carrying amounts of assets and liabilities within the next financial year are addressed below.

(a) Estimated useful lives and residual values of property, plant and equipment

Depreciation is calculated to write off the cost of items of property, plant and equipment, less their estimated residual value, if any, using the straight-line method over their estimated useful lives. The Group reviews the estimated useful lives and residual values of the assets annually in order to determine the amount of depreciation expense to be recorded during any reporting period. The useful lives and residual values are determined based on the Group's historical experience with similar assets, taking into account the change of construction standards and methodology, the assessment of future technological requirements of 5G telecommunications networks, and the issuance of favourable government regulations that would affect their estimated useful lives. The depreciation expense for future periods would be adjusted if there are significant changes from previous estimates.

(b) Taxation

The Group is mainly subject to income taxes in mainland China. Significant judgment is required in determining the provision for income taxes. There are many transactions and calculations for which the ultimate tax determination is uncertain during the ordinary course of business. The Group recognises liabilities for anticipated tax audit issues based on estimates of whether additional taxes will be due. Where the final tax outcome of these matters is different from the amounts that were initially recorded, such differences will impact the income tax and deferred tax provisions in the period in which such determination is made.

For temporary differences which give rise to deferred tax assets, the Group assesses the likelihood that the deferred tax assets could be recovered. Deferred tax assets are recognised based on the Group's estimates and assumptions that they will be recovered from taxable income arising from continuing operations in the foreseeable future.

(c) Impairment of property, plant and equipment

The Group's property, plant and equipment comprise a significant portion of the Group's total assets. Changes in technology, business or industry conditions may cause the estimated period of use or the value of these assets to change. Property, plant and equipment are reviewed at least annually to determine whether there is any indication of impairment.

The recoverable amount is estimated whenever events or changes in circumstances have indicated that their carrying amounts may not be recoverable. An impairment loss is recognised when the asset's carrying value exceeds its recoverable amount. The recoverable amount is determined based on the higher of an asset's fair value less costs of disposal and value in use.

ANNUAL REPORT 2020

Notes to the Consolidated Financial Statements (Expressed in RMB unless otherwise indicated)

4 CRITICAL ACCOUNTING ESTIMATES AND JUDGEMENTS (Continued)

4.1 Critical accounting estimates and assumptions (Continued)

(c) Impairment of property, plant and equipment (Continued)

In assessing value in use, the estimated future cash flows are discounted to their present value using a pre-tax discount rate that reflects current market assessments of the time value of money and the risks specific to the asset. The Group uses all readily available information in determining a reasonable estimation of the recoverable amount, based on reasonable and supportable assumptions and projections of revenue and operating costs. Changes in these estimates could have a significant impact on the recoverable amounts of the assets and could result in further impairment charge in future periods.

(d) Allowance for expected credit losses

Management estimates expected credit loss allowance on trade and other receivables using a provision matrix based on assumptions about risk of default and expected loss rates. The Group assesses these assumptions and selects the inputs to the impairment calculation, based on the Group's past history, existing market conditions as well as forward looking estimates at each balance sheet date. For the Group's detailed assessment of credit risk please refer to Note 3.1(b).

4.2 Critical accounting judgement

Classification of leases

As a lessor, the Group classifies its leases into either finance leases or operating leases. Significant judgements and assumptions are required in the assessment of the lease classification. The determination of classification depends on whether the lease transfers substantially all the risks and rewards of the assets to the lessee. In particular, during the assessment, the Group estimates (i) economic lives of lease assets, (ii) the present value of minimum lease payments, and (iii) the fair value of the leased assets. Any future changes to these judgements or assumptions will affect the lease classification and hence the financial performance and financial position of the Group.

The Company entered into a series of service agreements and commercial pricing agreements with the Three TSPs for the leasing of communication towers and related ancillary facilities by the Three TSPs. Pursuant to the terms of the agreements, all the provincial branches of the Company have entered into provincial and individual tower agreements with the provincial subsidiaries/branches of the Three TSPs, for the Tower business of individual tower sites based on the locational requirements of the Three TSPs, across mainland China. Based on the Company's assessment, at the inception of the leasing of individual towers and related ancillary facilities, the 5 years lease terms does not account for the major part of the economic lives of the towers and the present values of the corresponding towers. At the end of the lease term, there is no purchase option granted to the Three TSPs to purchase the individual towers. The Company therefore bears any gains or losses in the fluctuation of fair values of the towers at the end of the lease terms. Accordingly, the Company substantially bears all the risks and rewards incidental to the ownership of the towers, and hence accounts for the above leasing of towers and related ancillary facilities as operating leases.

Notes to the Consolidated Financial Statements (Expressed in RMB unless otherwise indicated)

5 SEGMENT INFORMATION

The executive directors and senior management, as a decision-making group has been identified as the Group's chief operating decision-maker ("CODM"). The Group has determined the operating segments based on the information reviewed by the CODM for the purposes of allocating resources and assessing performance. The CODM reviewed the performance from revenue stream prospective and has identified Tower business, DAS business, TSSAI business and Energy operation business as its operating segments. More than 90% of the total revenue are generated from Tower business. Due to the similarity of the economic characteristics, CODM conclude that all these operating segments are aggregated and treated as a single reportable segment.

Substantially all the Group's long-lived assets are located in the mainland China and substantially all the Group's revenue and operating profit are mainly derived from the mainland China during the year.

(a) The major customers that contribute more than 10% of the total revenue of the Group are listed as below:

	Year ended 31 December 2020 2019 RMB million RMB million		
China Mobile Company and its subsidiaries China Unicom Corporation China Telecom	40,826 17,542 19,002	39,915 16,703 17,767	
	77,370	74,385	

For the year ended 31 December 2020, the revenue generated from the Three TSPs accounted for 95.40% (2019: 97.33%) of the total revenue.

6 OPERATING REVENUE

The table below summarises the Group's operating revenue by business types:

	Year ended 31 December		
	2020	2019	
	RMB million	RMB million	
Tower business (Note (i))			
– Macro cell business	72,586	70,748	
– Small cell business	785	658	
	73,371	71,406	
DAS business	3,528	2,658	
TSSAI business	3,004	1,887	
Energy operation business	935	193	
Others	261	284	
	81,099	76,428	

6 **OPERATING REVENUE (Continued)**

Note:

(i) Disaggregation of operating revenue

	Year ended 3	Year ended 31 December		
	2020	2019		
	RMB million	RMB million		
Operating revenue				
Rental income under IFRS 16	62,483	60,458		
Revenue from contract with customer under IFRS 15	18,616	15,970		
Including: revenue recognised over time	18,415	15,899		
revenue recognised at a point in time	201	71		
	81,099	76,428		

(ii) The table below summarises the Group's Tower business revenue by nature of services:

	Year ended 31 December		
	2020	2019	
	RMB million	RMB million	
	(0.447	(0.200	
Revenue from the provision of Site Space	62,417	60,380	
Revenue from Services*	10,954	11,026	
	73,371	71,406	

* Revenue from Services primarily comprises Maintenance services revenue and Power services revenue that are accounted for under IFRS 15.

(iii) Liabilities related to contracts with customers - contract liabilities

	As at 31 December 2020 RMB million	As at 31 December 2019 RMB million
Contract liabilities – TSSAI business Contract liabilities – Energy operation business	741 93	707 13
	834	720

The Group classified these contract liabilities as current because the Group expects to realise them in its normal operating cycle.

All of the contracts are for periods of one year or less or are billed based on time incurred. As permitted under IFRS 15, the transaction price allocated to these unsatisfied contracts is not disclosed.

Notes to the Consolidated Financial Statements (Expressed in RMB unless otherwise indicated)

7 EMPLOYEE BENEFITS AND EXPENSES

	Year ended 31 December 2020 2019 RMB million RMB millior	
Salaries and welfare	4,882	4,234
Post-employment benefits (Note i)	425	703
Contributions to medical insurance	402	367
Contributions to housing fund	368	312
Share incentive expenses (Note ii)	38	247
	6,115	5,863

Note:

(i) Post-employment benefits

	Year ended 31 December		
	2020	2019	
	RMB million	RMB million	
Post-employment benefits			
- Defined benefit obligations	31	-	
 Defined contribution obligations 	394	703	
	425	703	

Defined benefit obligations

As stipulated under a new governmental requirement, starting in 2020, the Group has implemented a new post-employment benefit scheme, covering medical and other benefits, for its employee based in mainland China that retired and to be retired before 2023. A employee benefit obligation amounting to 31 million was recognised in the consolidated balance sheet. This obligation is calculated using the projected unit credit method. Key assumptions used in such calculation include discount rate of 3.4% per annum. Assumptions regarding future mortality are set based on published statistics in China. These assumptions translate into an average remaining life expectancy of 25 years for a male pensioner retiring at age 60 and an average remaining life expectancy of 34 years for a female pensioner retiring at age 55.

Defined contribution obligations

As stipulated by the Government regulations in the PRC, the Group is required to contribute to the state-sponsored retirement scheme for all of its full-time employees in the PRC at 14% to 20% (subject to caps) of the eligible salaries of its employees on a monthly basis for the years ended 31 December 2020 and 2019. The state-sponsored retirement scheme is responsible for the entire pension obligations payable to all retired employees and the Group has no further obligations for the actual pension payments or post-retirement benefits. Other than the above, the Group also participates in supplementary defined contribution retirement plans managed by independent insurance company whereby the Group is required to make contributions to the retirement plans at fixed rates of the employees' salary costs and in accordance with the terms of the plan, on a contractual and voluntary basis. The Group has no other material obligation for the payment of pension benefits associated with this supplementary plans beyond the annual contributions described above.

In response to COVID-19 pandemic, with effective during 2020, the Group was exempted from paying certain statutory social benefits to the state-sponsored retirement scheme based on a joint announcement issued by the Chinese authorities, including the Ministry of Finance and the State Administration of Taxation.

(ii) Share incentive expenses

As disclosed in Note 24, the Company has implemented a restricted share incentive scheme with a duration of 10 years. The fair value of restricted shares granted to employees as at grant date is recognised as an expense over the vesting period when employee services are received, with a corresponding credit to equity.

ANNUAL REPORT 2020

7 EMPLOYEE BENEFITS AND EXPENSES (Continued)

(a) Directors' and supervisors' remuneration

Directors' and supervisors' remuneration during 2020 is as follows:

	Director/ supervisor's fee RMB'000	Salaries, allowances and bonuses RMB'000	Contributions relating to social insurance, housing fund and retirement scheme RMB'000	Total RMB'000
Executive director TONG Jilu	_	1,050	151	1,201
GU Xiaomin	_	1,050	144	1,194
	-	2,100	295	2,395
Non-executive directors (Note (i)) DONG Xin	_	_	_	_
SHAO Guanglu (Note (ii))	-	-	-	-
ZHANG Zhiyong	-	-	-	-
MAI Yanzhou (Note (iii))	-	-	-	-
GAO Tongqing (Note (iv))	-	-	-	-
	_	_	_	_
Independent non-executive directors				
SU Li (Note (v))	5	-	-	5
FAN Cheng	60	-	-	60
TSE Yunghoi	162 50	-	-	162 50
DENG Shiji (Note (iii))	50	-	-	50
	277	-	-	277
Supervisors				
	-	658	147	805
WANG Hongwei GAO Lingling (Note (i))	-	658	145	803
GUO Xiaolin (Note (i)(vi))	_	-	-	_
SUI Yixun (Note (i))	-	-	-	-
LI Tienan (Note (i))	-	-	-	-
LI Zhangting (Note (vii))	-	-	-	-
	-	1,316	292	1,608

7 EMPLOYEE BENEFITS AND EXPENSES (Continued)

(a) Directors' and supervisors' remuneration (Continued)

Note:

- (i) These non-executive directors and supervisors of the Company received emoluments for their services from the related parties. No apportionment has been made as these directors and supervisors of the Company consider it is impractical to apportion their emoluments between the Group and the related parties according to their services provided.
- (ii) Mr. SHAO Guanglu resigned from position as non-executive director of the Company with effect from 6 March 2020.
- (iii) On 21 May 2020, Mr. MAI Yanzhou was appointed as non-executive director of the Company, and Mr. DENG Shiji was appointed as independent non-executive director of the Company.
- (iv) Mr. GAO Tongqing was appointed as non-executive director of the Company on 13 October 2020.
- (v) Mr. SU Li resigned from position as independent non-executive directors of the Company on 10 January 2020.
- (vi) Ms. GUO Xiaolin resigned from position as supervisor of the Company on 10 August 2020.
- (vii) Mr. LI Zhangting was appointed as supervisor of the Company on 13 October 2020.
- (viii) In addition to the director's remuneration in the table, as approved by the board of directors, a special bonus amounted to RMB140 thousand and RMB135 thousand in 2020 was paid to Mr. TONG Jilu and Mr. GU Xiaomin respectively by the Company for their past performance.
- (ix) In addition to the director's remuneration in the table, as approved by the board of directors, a special bonus amounted to RMB376 thousand and RMB418 thousand in 2020 was paid to Mr. LI Wenmin and Mr. WANG Hongwei respectively by the Company for their past performance.
- (x) The remuneration of all directors and supervisors was calculated based on their respective actual terms of office within this year.

7 EMPLOYEE BENEFITS AND EXPENSES (Continued)

(a) Directors' and supervisors' remuneration (Continued) Directors' and supervisors' remuneration during 2019 is as follows:

	Director/ supervisor's fee RMB'000	Salaries, allowances and bonuses RMB′000	Contributions relating to social insurance, housing fund and retirement scheme RMB'000	Total RMB'000
Executive director				
TONG Jilu (Note (ii)) GU Xiaomin (Note (iii))		950 329	217 115	1,167 444
	-	1,279	332	1,611
Non-executive directors (Note (i))				
DONG Xin	_	_	_	-
SHAO Guanglu (Note (iv))	_	_	-	-
ZHANG Zhiyong	-	-	-	-
	-	-	-	-
Independent non-executive directors				
SU Li (Note (v))	10	-	-	10
FAN Cheng	60	-	-	60
TSE Yunghoi	152	-	-	152
	222	-	-	222
Sum and in an				
Supervisors LI Wenmin		949	214	1,163
WANG Hongwei	_	969	205	1,103
GAO Lingling (Note (i))	_	-	-	
GUO Xiaolin (Note (i))	-	-	-	-
SUI Yixun (Note (i))	-	-	-	-
LI Tienan (Note (i)(vi))	-	-	-	-
WANG Zhixue (Note (i)(vi))	-	-	-	-
	-	1,918	419	2,337

7 EMPLOYEE BENEFITS AND EXPENSES (Continued)

(a) Directors' and supervisors' remuneration (Continued)

Note:

- (i) These non-executive directors and supervisors of the Company received emoluments for their services from the related parties. No apportionment has been made as these directors and supervisors of the Company consider it is impractical to apportion their emoluments between the Group and the related parties according to their services provided.
- (ii) Mr. TONG Jilu resigned from his position as the general manager of the Company on 10 June 2019, but continued serving as the chairman of the board and an executive director.
- (iii) Mr. GU Xiaomin was appointed as the general manager of the Company on 10 June 2019, and was appointed as the executive director with effect from 31 July 2019.
- (iv) Mr. SHAO Guanglu resigned from position as non-executive director of the Company with effect from 6 March 2020.
- (v) Mr. SU Li resigned from position at the other company effective from October 2019 and started to be compensated for director's fee from November 2019, and resigned from the position as independent non-executive directors with effect from 10 January 2020.
- (vi) Mr. WANG Zhixue resigned from the position as the supervisor of the Company with effect from 16 July 2019 and Mrs. LI Tienan was appointed as the supervisor of the Company with effect from 31 July 2019.
- (vii) In addition to the director's remuneration in the table, as approved by the board of directors, a special bonus amounted to RMB90 thousand in 2019 was paid to Mr. TONG Jilu by the Company for his past performance.
- (viii) The remuneration of all directors and supervisors was calculated based on their respective actual terms of office within this year.

(b) Senior management's remuneration

The senior management of the Group had 5 members. For the year ended 31 December 2020, 1 of them were directors whose remuneration is disclosed in Note 7(a).

The emoluments fell within the following bands:

	Year ended 31 December	
	2020	2019
Emolument bands (in RMB)	Numbers	Numbers
RMB1,000,001 to RMB1,500,000	4	3
RMB Nil to RMB1,000,000	1	2

7 EMPLOYEE BENEFITS AND EXPENSES (Continued)

(c) Five highest paid individuals

The five individuals whose emoluments were the highest in the Group in 2020 include Nil (2019: Nil) director. The emoluments payable to the remaining 5 highest paid (2019: 5) individuals in 2020 are as follows:

	Year ended 31 December20202019RMB thousandRMB thousand		
Salaries, allowances and bonuses Social insurance, housing fund and retirement scheme	7,333 924	7,169 1,069	
	8,257	8,238	

The emoluments fell within the following bands:

	Year ended 31 December		
	2020 2		
Emolument bands (in RMB)	Numbers	Numbers	
RMB2,000,001 to RMB2,500,000	1	1	
RMB1,500,001 to RMB2,000,000	1	1	
RMB1,000,001 to RMB1,500,000	3	3	

8 OTHER OPERATING EXPENSES

	Year ended 31 December		
	2020	2019	
	RMB million	RMB million	
Site operation and support expenses (Note)	4,902	4,255	
Technical support charges (Note)	1,215	468	
Losses on write-off/disposal of property and equipment	1,100	919	
Property management expenses and utilities	542	396	
Credit loss allowance	389	395	
Marketing expenses	339	193	
Other taxes and surcharges	206	187	
Auditors' remuneration	9	9	
Others	950	1,054	
	9,652	7,876	

Note:

Site operation and support expenses include costs incurred by third-party suppliers for site planning, IT service charge, data traffic monitoring expenses, costs of site power supply using diesel oil generation, charges of vehicles and transportation incurred during daily site operation, as well as short-term site lease charges.

Technical support charges incurred are mainly for building platforms in TSSAI business and energy operation business, and are paid to third-party service providers while the Group is the primary obligator for providing this services.

9 OTHER GAINS, NET

	Year ended 31 December20202019RMB millionRMB million		
Exchange gain/(loss) Gain on early termination of lease contracts Others (Note)	3 114 201	(12) 33 133	
	318	154	

Note: Others primarily comprise government grants, and other miscellaneous non-operating gains.

ANNUAL REPORT 2020

10 FINANCE COSTS

	Year ended 3 2020 RMB million			
Interest expense on borrowings Interest expense on lease liabilities Less: Amounts capitalised in CIP (Note)	2,789 1,322 (152)	3,472 1,329 (140)		
	3,959	4,661		

Note: The interest rate range of amounts capitalised in CIP in 2020 are 3.02%-3.38% per annum (2019: 3.68%-3.90% per annum).

11 INCOME TAX EXPENSES

The Company and its provincial branches file the PRC enterprise income tax on a consolidated basis. The provision for the PRC enterprise income tax is based on the applicable tax rate on the estimated taxable profits determined in accordance with the relevant enterprise income tax rules and regulations of the PRC.

Taxation in the consolidated statement of comprehensive income represents:

	Year ended 31 December 2020 2019 RMB million RMB million		
Current tax			
Current tax Current tax on estimated taxable profits for the year	2,239	1,724	
Deferred tax (Note 16)		(1.0.0)	
Origination of temporary differences	(259)	(108)	
Income tax expenses	1,980	1,616	

11 INCOME TAX EXPENSES (Continued)

The tax on the Group's profit before tax differs from the theoretical amount that would arise using the PRC statutory income tax rate applicable to the Group as follows:

	Year ended 31 December 2020 2019 RMB million RMB millior		
Profit before taxation Tax at PRC statutory tax rate of 25% Rate differential of certain provincial branches of the Group (Note) Tax effect of non-deductible expenses	8,407 2,102 (133) 11	6,837 1,709 (111) 18	
Income tax expenses	1,980	1,616	

Note:

The Company's PRC statutory income tax rate is 25%. According to the circular of "Deeply Implementation of the western development strategy taxation policy" (Caishui [2011] No. 58) issued by the Ministry of Finance, the State Administration of Taxation and the General Administration of Customs of the PRC and relevant PRC enterprise income tax regulations, entities/branches that are qualified and located in certain western provinces of mainland China are entitled to a preferential income tax rate of 15%, certain branches of the Group obtained the approval in 2017 and were entitled to this preferential income tax rate of 15% until the end of 2020.

12 BASIC AND DILUTED EARNINGS PER SHARE

(a) Basic

Basic earnings per share is calculated by dividing the profit attributable to owners of the Company, by the weighted average number of ordinary shares in issue during the years, while the shares purchased for the restricted share incentive scheme excluded.

	Year ended 31 December 2020 201 (Note)	
Profit attributable to owners of the Company (RMB million)	6,428	5,222
Weighted average number of ordinary shares in issue (million)	174,861	175,643
Basic earnings per share (in RMB Yuan)	0.0368	0.0297

Note: On 18 April 2019, the shareholders of the Company approved the adoption of a restricted share incentive scheme. During the year ended 31 December 2020, 143 million shares were purchased by the trustee authorised by the Group from the secondary market (Note 24) (2019: 1,053 million).

(b) Diluted

Diluted earnings per share is calculated by adjusting the weighted average number of ordinary shares outstanding to assume conversion of all dilutive potential ordinary shares.

The Group only has one category of potential ordinary shares, that is the restricted shares granted to employee under the restricted share incentive scheme. The restricted shares were not included in the calculation of diluted earnings per share for the year ended 31 December 2020 because the unlocking conditions of achieving certain performance conditions are not met (see Note 24) and they are anti-dilutive. Therefore, the diluted earnings per share was the same as basic earnings per share.

13 PROPERTY, PLANT AND EQUIPMENT

	Buildings RMB million	Towers and ancillary facilities RMB million	Machinery and electronic devices RMB million	Office facilities and others RMB million	Total RMB million
Year ended 31 December 2019 Cost: Opening balance	2,345	280,064	60,783	900	344,092
	2,343	200,004	00,703	900	544,072
Transfer from CIP Additions Disposals	1,007 1,186 —	14,322 107 (2,064)	8,714 261 (625)	46 103 (24)	24,089 1,657 (2,713)
Closing balance	4,538	292,429	69,133	1,025	367,125
Accumulated depreciation: Opening balance	(64)	(68,545)	(26,148)	(280)	(95,037)
Charge for the year Disposals	(90)	(23,166) 1,271	(10,446) 407	(156) 17	(33,858) 1,695
Closing balance	(154)	(90,440)	(36,187)	(419)	(127,200)
Closing net book amount	4,384	201,989	32,946	606	239,925
Year ended 31 December 2020 Cost:	4 520	202.420	(0.122	1 025	2/7 425
Opening balance Transfer from CIP Additions Disposals	4,538 705 2,486 –	292,429 16,264 392 (1,722)	69,133 8,847 142 (1,952)	1,025 40 146 (2)	367,125 25,856 3,166 (3,676)
Closing balance	7,729	307,363	76,170	1,209	392,471
Accumulated depreciation: Opening balance	(154)	(90,440)	(36,187)	(419)	(127,200)
Charge for the year Disposals	(188) –	(24,206) 1,093	(11,490) 1,380	(178) 2	(36,062) 2,475
Closing balance	(342)	(113,553)	(46,297)	(595)	(160,787)
Closing net book amount	7,387	193,810	29,873	614	231,684

Note: Some sites with towers and ancillary facilities have incomplete legal titles, after a detailed assessment, the directors of the Company are of the view that there will not be any material adverse impact to the consolidated financial statements and operation of the Group.

The additions of buildings are office premises. As of 31 December 2020, certain ownership certificates of those buildings and land use right certificates have yet been obtained. The directors of the Company believe that there is no substantial obstacle to obtain those certificates.

14 CONSTRUCTION IN PROGRESS

As at 31 December 2020, construction in progress mainly include towers and DAS projects under construction and installation.

	Year ended 3 2020 RMB million	31 December 2019 RMB million
Balance at 1 January Additions Transferred to property, plant and equipment	12,263 33,778 (25,856)	12,193 24,159 (24,089)
Balance at 31 December	20,185	12,263

15 LEASE

(a) The consolidated balance sheet shows the following amounts relating to leases where the Group is a lessee:

	Sites and premises RMB million	Land use rights RMB million	Total RMB million
Year ended 31 December 2019 Right-of-use assets:			
As at 1 January 2019	55,326	957	56,283
Additions	11,497	156	11,653
Termination and modification of lease contracts	(3,292)	-	(3,292)
As at 31 December 2019	63,531	1,113	64,644
Accumulated depreciation:			
As at 1 January 2019	(20,090)	(81)	(20,171)
Charge for the year	(11,355)	(38)	(11,393)
Termination and modification of lease contracts	3,060	-	3,060
As at 31 December 2019	(28,385)	(119)	(28,504)
Closing net book amount:			
As at 31 December 2019	35,146	994	36,140

15 LEASE (Continued)

(a) The consolidated balance sheet shows the following amounts relating to leases where the Group is a lessee: (Continued)

	Sites and premises RMB million	Land use rights RMB million	Total RMB million
Year ended 31 December 2020 Right-of-use assets:			
As at 1 January 2020	63,531	1,113	64,644
Additions Termination of lease contracts	9,986 (1,986)	198	10,184 (1,986)
	(1,700)		(1,900)
As at 31 December 2020	71,531	1,311	72,842
Accumulated depreciation:	(28,385)	(119)	(28 504)
As at 1 January 2020	(20,303)	(119)	(28,504)
Charge for the year	(11,292)	(42)	(11,334)
Write-off upon termination of lease contracts	1,549	-	1,549
As at 31 December 2020	(38,128)	(161)	(38,289)
Closing net book amount: As at 31 December 2020	33,403	1,150	34,553

	As at 31 December 2020 RMB million	As at 31 December 2019 RMB million
Lease Liabilities – Current – Non-current	7,006 16,745	6,992 17,862
	23,751	24,854

15 LEASE (Continued)

(b) The consolidated statement of comprehensive income shows the following amounts relating to leases where the Group is a lessee:

	Year ended 31 December		
	2020 20		
	RMB million	RMB million	
Depreciation charge of right-of-use assets	11,334	11,393	
Interest expense	1,322	1,329	
Expense relating to short-term leases and low-value leases	1,152	795	

- (c) The total cash payment of principal and interest of lease liabilities for the year ended 31 December 2020 was RMB9,031 million (2019: RMB11,219 million).
- (d) The Group's leasing activities:

The Group mainly leases premises and site properties for its telecommunication towers (as lessee). Rental contracts of premises and site properties are typically made for periods of 3 to 10 years, and do not generally have extension and termination options. Lease terms are negotiated on an individual basis and contain a wide range of different terms and conditions. The lease agreements do not impose any covenants, but leased assets may not be used as security for borrowing purposes. Substantially all of the rental contracts held by the Group are with fixed lease payment.

The remaining useful life of land use rights is generally 10 to 30 years.

16 DEFERRED INCOME TAX ASSETS

The analysis of deferred tax assets is as follows:

	As at 31 December 2020 RMB million	As at 31 December 2019 RMB million
Deferred tax assets: – Deferred tax asset to be recovered after more than 12 months – Deferred tax asset to be recovered within 12 months	908 549	502 697
	1,457	1,199

16 DEFERRED INCOME TAX ASSETS (Continued)

The movement in deferred income tax assets during the years ended 31 December 2020 and 2019 are as follows:

	expenses	Deferred government grants RMB million	Credit loss allowance RMB million	Tax impact of lease accounting under IFRS16 RMB million	Restricted share incentive scheme RMB million	Employee defined benefit obligation RMB million	Total RMB million
Deferred tax assets arising from:							
At 1 January 2019	688	18	-	385	-	-	1,091
(Charged)/credited to profit or loss	(106)	1	95	56	62	-	108
Charged to other comprehensive income Credited directly to equity	-	-	-	-	-	-	-
At 31 December 2019	582	19	95	441	62	-	1,199
Credited to profit or loss	125	0	85	31	9	8	259
Charged to other comprehensive income	-	-	-	-	-	-	-
Credited directly to equity		-	-	-	-	-	-
At 31 December 2020	707	19	180	472	71	8	1,457

For the years ended 31 December 2020 and 2019, there were no unrecognised deferred tax assets in respect of the deductible temporary differences and unused tax losses.

Notes to the Consolidated Financial Statements (Expressed in RMB unless otherwise indicated)

17 SUBSIDIARIES

As at 31 December 2020, the details of the Company's subsidiaries are:

Name of company	Place of incorporation and kind of legal entity	Particulars of issued and paid up capital	Ownership interests held by the Company	Principal activity and place of operation
Southeast Asia Tower Company Limited (Note (i))	The Lao People's Democratic Republic; Limited liability company	USD 1.05 million	70%	Telecommunication tower infrastructure business in Laos
Smart Tower Corporation Limited (Note (ii))	The People's Republic of China; Limited liability company	RMB 12.60 million	100%	Integrated information services in China
Energy Tower Corporation Limited (Note (ii))	The People's Republic of China; Limited liability company	RMB 757.80 million	100%	Power generation and energy storage services in China

Note:

(i) In November 2018, the Company established Southeast Asia Tower Co., Ltd ("SA Tower") together with other two local investors in The Lao People's Democratic Republic. SA Tower's registered capital is USD1.5 million. The Company has paid USD1.05 million to SA Tower and owned 70% equity interests in SA Tower.

SA Tower mainly engages in the provision of telecommunication tower infrastructure services in Southeast Asia.

As of and for the year ended 31 December 2020, the non-controlling interests in the above subsidiary was not material to the consolidated financial statements of the Group.

(ii) In June 2019, the Company set up Smart Tower Corporation Limited (鐵塔智聯技術有限公司 "Smart Tower") and Energy Tower Corporation Limited (鐵塔能源有限公司, "Energy Tower"), with registered capital of RMB1,000 million and RMB5,000 million respectively.

Smart Tower mainly engages in integrated information services and Energy Tower mainly engages in power generation and energy storage services.

ANNUAL REPORT 2020

18 OTHER NON-CURRENT ASSETS

	As at 31 December 2020 RMB million	As at 31 December 2019 RMB million
Input VAT recoverable – non-current portion (Note (i)) Others (Note (ii))	5,882 415	7,170 375
	6,297	7,545

Note:

- (i) The Group obtained input VAT from its purchase of assets (i.e. towers, equipment and property) and services that were subject to VAT in the PRC. Input VAT recoverable mainly represents the input VAT carried forward from capital investment and material procurement. The input VAT recoverable can be carried forward indefinitely to set-off future output VAT according to the relevant VAT regulations of the PRC.
- (ii) Others mainly include: a) purchased software, which are recognised at their initial costs and amortised over their estimated useful lives (generally 5-10 years) and b) the investment in an associate of the Group, Hangzhou Internet of Things Intelligence Industry Corporation Limited ("Hangzhou IOT", a limited liability company established in the PRC). As at 31 December 2020, the Group held 34.78 % equity interests of Hangzhou IOT, which mainly engaged in the development and operation of internet of things technology, device and platform in the PRC. As at 31 December 2020, the carrying amount of the investment in Hangzhou IOT amounted to RMB1 million.

19 TRADE AND OTHER RECEIVABLES

	As at 31 December 2020 RMB million	As at 31 December 2019 RMB million
Trade receivables (Note (a)) Loss allowance	25,409 (774)	21,289 (395)
Trade receivables- net	24,635	20,894
Deposits (Note (b)(i)) Payments on behalf of customers (Note (b)(ii)) Others	998 5,023 2	758 4,605 1
Other receivables	6,023	5,364
Trade and other receivables	30,658	26,258

As at 31 December 2020 and 2019, trade and other receivables were primarily denominated in RMB and their carrying amounts approximated their fair values.

For the year ended 31 December 2020, the Group wrote off trade receivables in amount of approximately RMB10 million (for the year ended 31 December 2019: nil).

Notes to the Consolidated Financial Statements (Expressed in RMB unless otherwise indicated)

19 TRADE AND OTHER RECEIVABLES (Continued)

(a) Trade receivables

Aging analysis of the Group's gross trade receivables based on the billing at the respective consolidated balance sheet dates are as follows:

	As at 31 December 2020 RMB million	As at 31 December 2019 RMB million
Up to 3 months 3 to 6 months 6 months to 1 year 1 year to 2 years Over 2 years	19,268 3,749 1,770 386 236	16,168 3,449 1,394 278 –
	25,409	21,289

Trade receivables are analysed by customers:

	As at 31 December 2020 RMB million	As at 31 December 2019 RMB million
China Mobile Company and its subsidiaries China Unicom Corporation China Telecom Others	11,630 6,292 5,108 2,379	10,818 3,696 5,099 1,676
	25,409	21,289

Trade receivables primarily comprise receivables from the Three TSPs. Other third-party customers include local government authorities and public institutions, state-owned companies and other customer groups. Trade receivables from customers are mainly due for payment within 1-3 months from the date of billing. Customers with balances that are overdue or exceed credit limits are required to settle all outstanding balances before any further services can be provided.

The Group applies the IFRS 9 simplified approach to measuring expected credit losses which uses a lifetime expected loss allowance for all trade receivables. The expected credit loss of certain customers or relevant groups are based on current conditions as well as reasonable forecasts of future economic conditions from time to time. Additional credit loss allowance would be immediately recognised in the profit and loss when there has been a significant increase of the expected credit losses of corresponding receivables from initial recognition.

As at 31 December 2020, acceptance notes issued by banks included in trade receivables is RMB555 million (2019: RMB386 million).

ANNUAL REPORT 2020

Notes to the Consolidated Financial Statements (Expressed in RMB unless otherwise indicated)

19 TRADE AND OTHER RECEIVABLES (Continued)

(b) Other receivables

- (i) Deposits primarily include deposits for site ground lease, office premises lease, and equipment purchase. They are primarily within 1 year and considered to be of low credit risk. The expected credit loss is not material.
- (ii) Payments on behalf of customers mainly represent the payments made by the Group on behalf of the Three TSPs to their suppliers for certain sites electric power charges when the Group provides the services of power access to its customers and acting as an agent. Such customers usually make payment to the Group within 1-3 months. The expected credit loss model for payments on behalf of the Three TSPs are the same with the trade receivables from the Three TSPs.

20 PREPAYMENTS AND OTHER CURRENT ASSETS

	As at 31 December 2020 RMB million	As at 31 December 2019 RMB million
Advance prepayments (Note(a)) Input VAT recoverable – Current portion (Note 18(i)) Others	1,891 5,609 4	3,112 5,394 8
	7,504	8,514

Note:

(a) As at 31 December 2020, advance payments mainly represents prepaid rentals to the lessor for short-term leases and low-value leases under IFRS 16, and prepayment of electric powers charges of certain tower sites.

21 CASH AND CASH EQUIVALENTS

	As at 31 December 2020 RMB million	As at 31 December 2019 RMB million
Cash at bank and on hand – RMB – HKD – USD	4,970 68 4	6,132 91 –
	5,042	6,223

The cash at bank and on hand are substantially denominated in RMB.

Notes to the Consolidated Financial Statements (Expressed in RMB unless otherwise indicated)

22 SHARE CAPITAL

Registered, issued and fully paid:

	Year ended 31 December				
	2020 20			019	
	Number of		Number of		
	ordinary		ordinary		
	shares	Share capital	shares	Share capital	
	(million)	(RMB million)	(million)	(RMB million)	
At beginning of year	176,008	176,008	176,008	176,008	
At end of year (RMB1.00, par value)	176,008	176,008	176,008	176,008	

23 RESERVES AND DIVIDENDS

(a) Movements in reserves

	Note	Share premium RMB million	Statutory reserves RMB million (Note)	Shares held under restricted share incentive scheme RMB million	Share based Compensation reserves RMB million	Retained earnings RMB million	Total RMB million
As at 1 January 2019		3,694	-	-	-	(481)	3,213
Total comprehensive income for the year Acquisition of own shares under restricted		-	-	-	-	5,222	5,222
share incentive scheme	24	-	-	(1,735)	-	-	(1,735)
Dividends paid		-	-	-	-	(396)	(396)
Employee share scheme-value of employee services Transfer to PRC statutory reserves		-	- 475	-	247	(475)	247
						(
As at 31 December 2019		3,694	475	(1,735)	247	3,870	6,551
Total comprehensive income for the year Acquisition of own shares under restricted		-	-	-	-	6,428	6,428
share incentive scheme	24	-	-	(219)	-	-	(219)
Dividends paid		-	-	-	-	(2,561)	(2,561)
Employee share scheme-value of employee services		-	-	-	38	-	38
Transfer to statutory reserves		-	643	-	-	(643)	-
As at 31 December 2020		3,694	1,118	(1,954)	285	7,094	10,237

Note:

Pursuant to Company's Articles of Association and the Company Law of the PRC, the Company is required to appropriate 10% of each year's net profit (after offsetting previous years' losses) to statutory reserves, until such reserve balance reaches 50% of the registered capital of the Company.

The statutory reserves can be used to cover previous years' losses, if any, and may be converted into paid-up capital, provided that the reserves after such conversion is not less than 25% of the registered capital of the Company.

23 RESERVES AND DIVIDENDS (Continued)

(b) Dividends

(i) Dividends declared

	Year ended 31 December 2020 2019 RMB million RMB millior		
Ordinary shares: Final dividend declared for the year ended 31 December 2019 of RMB0.01455 (2018: RMB0.00225) per ordinary share	2,561	396	

(ii) Dividends proposed and not recognised as liabilities at the end of reporting period

On 8 March 2021, the Board of Directors of the Company proposed a dividend of RMB0.02235 per ordinary share to the shareholders for the year ended 31 December 2020, approximately RMB3,934 million in total. As the ordinary final dividend is declared after the balance sheet date, such dividend is not recognised as liability as at 31 December 2020.

	Year ended 31 December		
	2020 20 ²		
	RMB million	RMB million	
Dividends not recognised at the end of reporting period:			
Proposed final dividend after the balance sheet date:			
RMB0.02235 (2019: RMB0.01455) per ordinary share	3,934	2,561	

24 RESTRICTED SHARE INCENTIVE SCHEME

At the Annual General Meeting held on 18 April 2019, the Company's shareholders approved the adoption of a restricted share incentive scheme (the "Scheme") with a duration of 10 years. Pursuant to the Scheme, subject to the fulfilment of certain performance conditions and service conditions, the Company would grant restricted shares to qualified participants ("Scheme Participants").

All shares granted are subject to a lock up period of 24 months commencing from the grant date, followed by an unlocking period of up 1 to 3 years (three tranches in proportion of 40%, 30% and 30% for each 12 months). During the lock-up period, the shares granted to Scheme Participants shall not possess the right of disposal, such that the shares shall not be transferred, used as collateral or used for debt repayment. Upon unlocking, Scheme Participants will entitle to the related shares (including the dividends declared on the underlying shares granted and vested) provided all of the required performance conditions are met and Scheme Participants are still in employment with the Company.

On 18 April 2019 (the "First Grant Date"), 1,112 million restricted shares were granted at grant price of RMB1.03 per share. On 19 December 2019 (the "Second Grant Date"), additional 93 million restricted shares were granted at the same grant price of RMB1.03 per share. The fair value of the restricted shares granted on the First Grant Date and the Second Grant Date were determined as RMB0.85 per share and RMB0.53 per share, respectively.

Notes to the Consolidated Financial Statements (Expressed in RMB unless otherwise indicated)

24 RESTRICTED SHARE INCENTIVE SCHEME (Continued)

	Year ended 31 December			
	20	20	201	9
	Weighted	Number of	Weighted	Number of
	Average	Restricted	Average	Restricted
	Fair Value	Shares	Fair Value	Share
	(per share)	Granted	(per share)	Granted
	(RMB Yuan)	(Million)	(RMB Yuan)	(Million)
As at 1 January	0.83	1,199	_	-
Granted during the year	-	-	0.83	1,205
Forfeited during the year	0.82	(486)	0.85	(6)
As at 31 December	0.82	713	0.83	1,199

For the year ended 31 December 2020, the Company recognised share-based compensation expense in amount of RMB169 million based on the best available estimate of the number of shares expected to vest, while it also reversed previously recognised share-based compensation expense of RMB131 million as a result of not meet a non-market performance during the vesting period stipulated under the Scheme, which resulted in 475 million restricted shares being forfeited. In addition there were 11 million shares being forfeited due to certain Scheme Participants having resigned from the Company (2019: 6 million shares).

A trust entity (the "Trustee") is appointed and authorised by the Board to acquire certain numbers of H share from the secondary market for the Scheme. The acquired shares are held by Trustee until such shares are vested in accordance with the provisions of the Scheme. Upon vesting, Trustee will transfer shares to Scheme Participants according to the Group's instruction. If the performance conditions or service conditions are not fulfilled and the corresponding tranche of shares granted are forfeited before vesting, the grant price will be repaid back to Scheme Participants.

During the year ended 31 December 2020, Trustee acquired 143 million H shares at a total cash considerations of RMB219 million, which were debited to the equity of the Company (2019: 1,053 million H shares/RMB 1,735 million).

As at 31 December 2020 As at 31 December 2019 Shares held Shares held under restricted under restricted Number of share incentive Number of share incentive shares scheme (million) (RMB million) (RMB million) Shares held under restricted share incentive scheme 1,954 1,053 1,196 1,735

Shares held by the Trustee under restricted share incentive scheme are shown below:

As at 31 December 2020, the Company received in cash from Scheme Participants under the Scheme in a balance of RMB1,222 million, which were recorded under "Accrued expenses and other payables" (2019: RMB1,139 million).

25 BORROWINGS

(a) Borrowings

	As at 31 December 2020 RMB million	As at 31 December 2019 RMB million
Borrowings:		
Long-term borrowings (Note (i))		
– General Borrowings	22,694	3,788
– Preferential Borrowings	6,608	8,020
	29,302	11,808
Less: Current portion	(2,181)	(3,328)
Balance presented in non-current liabilities:	27,121	8,480
Short-term borrowings:		
Short-term loans (Note (ii))	48,700	66,550
Long-term borrowings – Current portion	2,181	3,328
Short-term commercial papers (Note (iii))	11,118	17,141
Balance presented in current liabilities:	61,999	87,019

Note:

(i) In 2015 and 2016, the Group obtained unsecured long-term RMB denominated loans from China Development Bank via China Development Fund Co., Ltd (the "Preferential Borrowings") at a preferential interest rate, as the government granted a loan interest subsidy to the Group. The Preferential Borrowings mature in 10 years and are mainly used for telecommunications network and broadband infrastructure improvements in certain rural areas of the PRC.

The Group initially recognised the Preferential Borrowings at fair value based on the then prevailing borrowing interest rates in the PRC. The interest subsidy was recognised as a government grant and recorded in deferred government grants, which was amortised to the consolidated statement of comprehensive income to match with the related interest expenses.

As at 31 December 2020, the carrying amount of the Preferential Borrowings amounted to RMB6,608 million (2019: RMB8,020 million).

The carrying amount of the unsecured general long-term bank borrowings (the "General Borrowings") were RMB22,694 million at 31 December 2020 with maturity of 3 to 5 years (2019: RMB3,788 million with maturity of 3 to 5 years).

For the year ended 31 December 2020, the effective interest rates of all long-term borrowings were 2.25% to 4.35% per annum (2019: 2.75% to 4.41% per annum).

(ii) As at 31 December 2020, short-term loans include loans from China Mobile Group Finance Co., Ltd. (a subsidiary of China Mobile Company) of RMB2,500 million (2019: RMB7,450 million). The remaining short-term loans are obtained from commercial banks in the PRC.

For the year ended 31 December 2020, all short-term loans are unsecured, which bear interest rates ranging from 2.80% to 3.92% per annum (2019: from 3.70% to 3.92% per annum).

Notes to the Consolidated Financial Statements (Expressed in RMB unless otherwise indicated)

25 BORROWINGS (Continued)

(a) Borrowings (Continued)

Note: (Continued)

(iii) During the year ended 31 December 2020 and 2019, the Company publicly issued short-term commercial papers in the China's Interbank Bond Market. The details of which are shown below:

lssue Date	Principal Amount (RMB million)	Paper titles	Period	Annual interest rate	Carrying amount as at 31 December 2020
09 March 2020	4,000	Tranche one of 2020 super short-term commercial paper	178 days	2.05%	-
12 March 2020	2,000	Tranche two of 2020 super short-term commercial paper	180 days	2.05%	-
13 March 2020	2,000	Tranche three of 2020 super short-term commercial paper	179 days	2.00%	-
22 April 2020	2,000	Tranche four of 2020 super short-term commercial paper	267 days	1.50%	2,020
23 April 2020	4,000	Tranche five of 2020 super short-term commercial paper	270 days	1.60%	4,045
27 April 2020	2,000	Tranche six of 2020 super short-term commercial paper	269 days	1.65%	2,023
22 July 2020	3,000	Tranche seven of 2020 super short-term commercial paper	268 days	2.30%	3,030
Total	19,000				11,118
	,				
					Carrying
	Principal			Annual	amount as at
	Amount			interest	31 December
Issue Date	(RMB million)	Paper titles	Period	rate	2019
24 July 2019	3,000	Tranche one of 2019 super short-term commercial paper	270 days	2.80%	3,037

24 July 2019	3,000	Tranche one of 2019 super short-term commercial paper	270 days	2.80%	3,037	
28 August 2019	4,000	Tranche two of 2019 super short-term commercial paper	270 days	2.35%	4,032	
29 August 2019	4,000	Tranche three of 2019 super short-term commercial paper	270 days	2.40%	4,033	
16 September 2019	4,000	Tranche four of 2019 super short-term commercial paper	178 days	2.35%	4,027	
18 September 2019	2,000	Tranche five of 2019 super short-term commercial paper	180 days	2.15%	2,012	
Total	17,000				17,141	

The short-term commercial papers are unsecured.

The balance of short-term commercial papers as at 31 December 2020 included principal and related interest payable, amounted to RMB11,000 million and RMB118 million, respectively (2019: RMB17,000 million and RMB141 million, respectively).

25 BORROWINGS (Continued)

(b) The repayment schedule of the borrowings

As at 31 December 2020 and 2019, borrowings are repayable as follows:

	As at 31 December 2020 RMB million	As at 31 December 2019 RMB million
Within 1 year Between 1 and 2 years Between 2 and 5 years Over 5 years	61,999 3,338 23,616 167	87,019 2,127 5,957 396
	89,120	95,499

(c) The carrying amounts and fairs value of the long-term borrowings

The carrying values of the long-term borrowings approximate their fair values, as the long-term borrowings were carried at market interest rate and the impact of discounting is not significant. The fair values are based on cash flows discounted using the prevailing market interest rates as at 31 December 2020 and 2019. They are within level 3 of the fair value hierarchy.

26 DEFERRED GOVERNMENT GRANTS

Deferred government grants mainly represents the government grants obtained by the Group including the interest subsidy associated with the Preferential Borrowings.

	As at 31 December 2019	Addition	Recognized	As at 31 December 2020
Preferential Borrowings (Note 25(a)(i)). Other government grants	673 127	- 90	(205) (83)	468 134
Total	800	90	(288)	602

27 ACCOUNTS PAYABLE

Accounts payable primarily include payables for construction expenditures, repairs and maintenance and other operation expenditures. Accounts payable are unsecured, non-interest bearing and are repayable in accordance with contractual terms. Accounts payable are primarily denominated in RMB. Their carrying amounts approximate their fair values due to their short-term maturities.

The aging analysis of accounts payable is based on the invoice date as follows:

	As at 31 December 2020 RMB million	As at 31 December 2019 RMB million
Less than 6 months 6 months to 1 year More than 1 year	22,747 6,250 2,463	20,250 4,548 4,515
	31,460	29,313

28 ACCRUED EXPENSES AND OTHER PAYABLES

	As at 31 December 2020 RMB million	As at 31 December 2019 RMB million
Interest payable	146	161
Deposits from vendors	1,612	1,344
Accrued expenses	924	583
Salary and welfare payables	890	564
Contract liabilities (Note 6 (iii))	834	720
Other tax payables	124	96
Deferred government grants	_	34
Cash received from Scheme Participants under restricted share		
incentive scheme (Note 24)	1,222	1,139
	5,752	4,641

Accrued expenses and other payables are all denominated in RMB. Their carrying amounts approximate their fair values due to their short-term maturities.

ANNUAL REPORT 2020

29 CASH GENERATED FROM OPERATING ACTIVITIES AND FINANCING ACTIVITIES

(a) Reconciliation of profit before income tax to net cash generated from operations:

	Year ended 3 2020 RMB million	31 December 2019 RMB million
Profit before taxation Adjustments for:	8,407	6,837
– Expected credit loss allowance provided	389	395
– Depreciation and amortisation (Note 13, 15 and 18)	47,515	45,415
- Loss on write-off/disposal of property and equipment (Note 8)	1,100	919
 Interest income Share-based compensation expenses under restricted share 	(36)	(63)
incentive scheme (Note 7)	38	247
– Finance costs (Note 10)	3,959	4,661
- Share of net loss of associates	-	5
- Gain on early termination of lease contracts (Note 9)	(114)	(33)
- Others		
Operating cash flow before changes in working capital	61,258	58,383
- Increase in trade and other receivable	(4,400)	(7,100)
 Decrease/(Increase) in prepayments and other current assets Decrease in other non-current assets 	1,010 1,288	(709) 1,005
 Decrease in other non-current assets Decrease in accounts payable 	(501)	(218)
 Increase in accrued expenses and other payables 	1,077	561
Cash generated from operations	59,732	51,922

(b) In the consolidated statement of cash flows, proceeds from sale of property and equipment comprise:

	Year ended 31 December 2020 201 RMB million RMB millio		
Net book amount Losses on write-off/disposal of property and equipment	1,201 (1,100)	1,018 (919)	
Proceeds from disposal of property and equipment	101	99	

29 CASH GENERATED FROM OPERATING ACTIVITIES AND FINANCING ACTIVITIES (Continued)

(c) Net debt reconciliation for liabilities arising from financing activities:

	As at 31 December 2020 RMB million	As at 31 December 2019 RMB million
Net Debt		
Cash and cash equivalents Borrowings – repayable within one year Borrowings – repayable after one year Lease liabilities	5,042 (61,999) (27,121) (23,751)	6,223 (87,019) (8,480) (24,854)
	(107,829)	(114,130)
	As at 31 December	As at 31 December
	2020 RMB million	2019 RMB million
Net Debt		
Net Debt Cash and cash equivalents Gross debt – fixed interest rates Gross debt – variable interest rates		

29 CASH GENERATED FROM OPERATING ACTIVITIES AND FINANCING ACTIVITIES (Continued)

(c) Net debt reconciliation for liabilities arising from financing activities: (Continued)

	Assets Cash and cash equivalents RMB million	Borrowing RMB million	Liabilities from fir Deferred consideration due within 1 year RMB million	nancing activities Lease liabilities RMB million	Total RMB million
Net debt as at 1 January 2019	4,836	(99,010)	(382)	(24,562)	(119,118)
Cash flows, net Foreign exchange adjustments Non-cash movement:	1,387 _	3,932	382 _	11,219 _	16,920 -
– Lease liabilities Non-cash movements:	-	-	-	(10,182)	(10,182)
 Reclassification Deferred or accrual 	-	_ (421)	-	- (1,329)	_ (1,750)
Net debt as at 31 December 2019	6,223	(95,499)	-	(24,854)	(114,130)
Cash flows, net Foreign exchange adjustments	(1,186) 5	6,594 –	-	9,031	14,439 5
Non-cash movement: – Lease liabilities Non-cash movements:	-	-	-	(6,606)	(6,606)
– Reclassification – Deferred or accrual	-	- (215)	-	- (1,322)	- (1,537)
Net debt as at 31 December 2020	5,042	(89,120)	-	(23,751)	(107,829)

30 CONTINGENCIES

As of 31 December 2020 and 2019, the Group had no material contingencies.

Notes to the Consolidated Financial Statements (Expressed in RMB unless otherwise indicated)

31 COMMITMENTS

(a) Capital commitments

As at 31 December 2020 and 2019, the Group had capital commitments for construction expenditures and acquisition of properties as follows:

	As at 31 December 2020 RMB million	As at 31 December 2019 RMB million
Authorised and contracted for:		
No later than 1 year Later than 1 year and no later than 5 years	2,399 _	3,036
	2,399	3,036

(b) Non-cancellable leases payment related to short-term lease and low-value lease

	As at 31 December 2020 RMB million	As at 31 December 2019 RMB million
No later than 1 year	625	622
	625	622

(c) Non-cancellable lease receivable

As at 31 December 2020, the Group had future aggregate minimum lease receivable under non-cancellable operating leases (as lessor) during the leasing period (5 years) amounting to approximately RMB150,904 million (2019: RMB200,214 million).



32 BALANCE SHEET AND RESERVE MOVEMENT OF THE COMPANY

157

Balance sheet of the Company

Note	As at 31 I 2020 RMB million	December 2019 RMB million
Assets		
Non-current assets		
Property, plant and equipment	230,798	239,693
Right-of-use assets Construction in progress	34,553 19,820	36,140 12,159
Deferred income tax assets	1,453	1,199
Other non-current assets	6,219	7,543
Investment to subsidiary	779	59
	293,622	296,793
Current assets	20 501	24.240
Trade and other receivables Prepayments and other current assets	30,591 7,484	26,249 8,508
Cash and cash equivalents	4,901	6,166
i		
	42,976	40,923
Total assets	336,598	337,716
Equity and liabilities		
Equity attributable to owners of the Company	17/ 000	17/ 000
Share capital22Reserves32(a)	176,008 10,243	176,008 6,558
	10,240	0,000
Total equity	186,251	182,566
Liabilities		
Non-current liabilities		
Borrowings	27,102	8,480
Employee benefit obligations Lease liabilities	31 16,745	- 17,862
Deferred government grants	602	800
	44,480	27,142

Notes to the Consolidated Financial Statements (Expressed in RMB unless otherwise indicated)

32 BALANCE SHEET AND RESERVE MOVEMENT OF THE COMPANY (Continued)

Balance sheet of the Company (Continued)

		December
Note	2020 RMB million	2019 RMB million
Current liabilities		
Borrowings	61,999	87,019
Lease liabilities	7,006	6,992
Accounts payable	30,793	28,961
Accrued expenses and other payables	5,653	4,637
Current income tax payable	416	399
	105,867	128,008
Total liabilities	150,347	155,150
Total equity and liabilities	336,598	337,716

The balance sheet of the Company was approved by the Board of Directors on 8 March 2021 and was signed by the following directors on its behalf:

TONG Jilu

Name of Director

GU Xiaomin

Name of Director

32 BALANCE SHEET AND RESERVE MOVEMENT OF THE COMPANY – CONTINUED

(a) Reserve movement of the Company

	Note	Share premium RMB million	Statutory reserves RMB million	Shares held under restricted share incentive scheme RMB million	Share based Compensation reserves RMB million	Retained earnings RMB million	Total RMB million
At 1 January 2019		3,694	-	-	-	(481)	3,213
Profit for the year	00	-	-	-	-	5,229	5,229
Dividends	23	-	-	-	-	(396)	(396)
Acquisition of own shares under restricted share incentive scheme	04			(1 7 2 5)			(1 705)
	24	-	-	(1,735)	-	-	(1,735)
Employee share scheme –	24				247		247
value of employee services Transfer to statutory reserves	24	-	- 475	_	247	(475)	247
		-	4/J			(47.5)	
At 31 December 2019		3,694	475	(1,735)	247	3,877	6,558
Profit for the year		-	-	-	-	6,427	6,427
Dividends	23	-	-	-	-	(2,561)	(2,561)
Acquisition of own shares under							
restricted share incentive scheme	24	-	-	(219)	-	-	(219)
Employee share scheme –							
value of employee services	24	-	-	-	38	-	38
Transfer to statutory reserves		-	643	-	-	(643)	-
At 31 December 2020		3,694	1,118	(1,954)	285	7,100	10,243

Notes to the Consolidated Financial Statements (Expressed in RMB unless otherwise indicated)

33 RELATED PARTY TRANSACTIONS

The Company is a limited liability company established in the PRC. As of 31 December 2020, the Company's main shareholders are China Mobile Company, China Unicom Corporation and China Telecom. The parent companies of the Three TSPs are China Mobile Communications Group Co., Ltd. ("CMCC"), China United Network Communications Group Company Limited ("CUC") and China Telecommunications Corporation ("CTC"), respectively, which are state-owned enterprises ultimately controlled by the PRC government. As a result, CMCC, CUC and CTC, the Three TSPs and their subsidiaries are all considered as the Group's related parties.

CMCC together with China Mobile Company and all their subsidiaries are hereinafter referred to as "CMCC Group"; CUC together with China Unicom Corporation and all their subsidiaries are hereinafter referred to as "CUC Group"; and CTC together with China Telecom and all their subsidiaries are hereinafter referred to as "CTC Group".

(a) Significant transactions with related parties

	Note	Year ended 3′ 2020 RMB million	1 December 2019 RMB million
Provision of Tower business, DAS and other services Purchases of various goods and services Rental charges for property and site ground lease Payments on behalf of related parties Short term borrowings – Principals	(i) (ii) (iii) (iv) (v)	77,370 6,979 297 22,885 2,717 2,500	74,385 6,196 494 21,392 7,829 7,450

Note:

(i) Provision of Tower business, DAS and other services

The provisions of the Tower business, DAS and other services are based on the agreed terms in the Commercial Pricing Agreements and supplemental agreements signed by the Company and the Three TSPs, and set out in the individual site service agreements between the provincial branches of the Company and the provincial subsidiaries/branches of the Three TSPs. The prices are determined on a cost-plus margin basis, adjusted for different elements including tenancy co-sharing discount, area adjustment rate for different provincial standard construction costs and related operation costs.

For the year ended 31 December 2020, based on the mutual agreement reached with each of the Three TSPs, for the Tower business, the co-location discount policy that had been applied prior to the year of 2020 for the existing sharing parties under the Commercial Pricing Agreements and related supplemental agreements continued to be applied.

(ii) Purchases of various goods and services

The Group purchases certain equipment, engineering design services, construction and supervision services, maintenance services, communications and IT services from CMCC Group, CUC Group and CTC Group. The transaction prices are mainly determined in accordance with relevant market price or cost-plus basis if no market price or the market price cannot be properly determined.

33 RELATED PARTY TRANSACTIONS (Continued)

(a) Significant transactions with related parties (Continued)

Note: (Continued)

(iii) Rental charges for property and site ground lease

The Group leases certain properties, site ground and warehouses from CMCC Group, CUC Group and CTC Group. On the adoption of IFRS 16, the Group recognises right-of-use assets and lease liabilities for leases in the balance sheet, except for short-term leases and low-value leases.

For the year ended 31 December 2020, rental charges for property and site ground lease include short-term leases and low-value leases charges for use of property and site ground, the depreciation of the right-of-use assets, and the finance cost associated with the lease liabilities in relation to the aforementioned leasing arrangements with CMCC Group, CUC Group and CTC Group.

(iv) Payments on behalf of related parties

As mentioned in Note 19 (b) (ii), the Group paid certain sites electric power charges to electricity power companies or third parties, on behalf of the Three TSPs.

(v) Short-term borrowings and interests

The Group obtained the short-term borrowings from China Mobile Group Finance Co., Ltd. (a subsidiary of China Mobile Company). These borrowings are unsecured, with interest rates determined by benchmarking to the financial institution's one-year lending rate announced by the PBOC. These short-term borrowings have a maturity period of 3 to 12 months.

(b) Key management compensation

The remuneration of key management personnel is as follows:

	Year ended 3 2020 RMB thousand	2019
Salaries, allowances and bonuses Contributions relating to social insurance and housing fund Retirement benefits	4,857 344 356	3,500 306 525
	5,557	4,331

In addition to the remuneration of key management personnel in the table above, as approved by the board of directors, a special bonus amounted to RMB460 thousand was paid to members of key management for their past performance in 2020 (2019: RMB150 thousand).

The key management of the Group had 5 members for the year ended 31 December 2020 (2019: 5 members).

The remuneration of all key management were calculated based on their respective actual terms of office within this year.

Notes to the Consolidated Financial Statements

(Expressed in RMB unless otherwise indicated)

33 RELATED PARTY TRANSACTIONS (Continued)

(c) Balances with related parties

(i) Amount due from related parties

	As at 31 December	
	2020 2	
	RMB million	RMB million
Trade and other receivables	28,055	24,447
Prepayments and other current assets	147	216
Right-of-use assets	465	517

(ii) Amount due to related parties

	As at 31 December	
	2020 21	
	RMB million	RMB million
Accounts Payable	5,414	4,064
Accrued expense and other payable	358	326
Lease liabilities	596	453

Except for lease liabilities, the balances of amount due from/to related parties are unsecured, non-interest bearing and repayable on demand.

(iii) Short-term borrowings from related parties

The balances of short-term borrowings from related parties (non-trade) were RMB2,500 million at 31 December 2020 (2019: RMB7,450 million), arising from the short-term borrowings from certain related parties as described in Note 33 (a) (v).

ANNUAL REPORT 2020

Notes to the Consolidated Financial Statements (Expressed in RMB unless otherwise indicated)

33 RELATED PARTY TRANSACTIONS (Continued)

(d) Transactions with other state-owned entities in the PRC

The Group operates in an economic regime currently dominated by entities directly or indirectly controlled by the PRC government through government authorities, agencies, affiliations and other organization (collectively referred to as "government-related entities"). Apart from transactions with CMCC Group, CUC Group and CTC Group (Note 33(a)), the Group has significant transactions with other government-related entities, which include but not limited to the following:

- provisioning of TSSAI services
- rendering or receiving other services, such as construction services, logistics, transportation and maintenance services, etc.
- purchasing of goods and services, including use of public utilities
- placing of bank deposits, obtaining bank borrowings
- leasing office premises or tower sites

These transactions are conducted in the ordinary course of the Group's business on terms comparable with the terms of transactions with other entities that are not government-related. The Group prices its services and products with the counterparties based on commercial negotiations. The Group has also established its procurement policies and approval processes for purchases of products and services, which do not depend on whether the counterparties are government-related entities or not.

34 EVENTS AFTER THE REPORTING PERIOD

Dividend

On 8 March 2021, the Board of Directors proposed a final dividend for the year ended 31 December 2020. Further details are disclosed in Note 23.

Financial Summary

(Expressed in RMB unless otherwise indicated)

RESULTS

	2020 RMB million	2019 RMB million	2018 RMB million	2017 RMB million	2016 RMB million
Operating revenue	81,099	76,428	71,819	68,665	55,997
Operating expenses Depreciation and amortisation Repairs and maintenance Employee benefits and expenses Other operating expenses	(47,515) (5,805) (6,115) (9,652)	(45,415) (5,993) (5,863) (7,876)	(32,692) (6,165) (4,917) (18,964)	(32,642) (6,156) (4,229) (17,923)	(27,585) (5,750) (3,743) (13,849)
	(69,087)	(65,147)	(62,738)	(60,950)	(50,927)
Operating profit	12,012	11,281	9,081	7,715	5,070
Other gains, net Interest income Finance costs	318 36 (3,959)	154 63 (4,661)	153 248 (6,007)	149 104 (5,283)	48 65 (5,077)
Profit before taxation Income tax expense	8,407 (1,980)	6,837 (1,616)	3,475 (825)	2,685 (742)	106 (30)
Profit for the year	6,427	5,221	2,650	1,943	76
Profit attributable to: – Owners of the Company – Non-controlling interests	6,428 (1)	5,222 (1)	2,650 –	1,943 –	76 -
Other comprehensive income for the year, net of tax	-	_	_	_	_
Total comprehensive income for the year	6,427	5,221	2,650	1,943	76
Total comprehensive income for the year attributable to: – Owners of the Company – Non-controlling interests	6,428 (1)	5,222 (1)	2,650	1,943 –	76
	6,427	5,221	2,650	1,943	76

From 1 January 2019, the Group has adopted IFRS 16 "Lease" retrospectively, but has not restated comparatives for the 2018 reporting period, as permitted under the transition provisions in the standard. The Group recognized right-of-use assets and lease liabilities for almost all leases, except for short-term leases and low-value leases in the balance sheet, recorded depreciation & amortisation and finance cost accordingly.

Financial Summary (Expressed in RMB unless otherwise indicated)

ASSETS AND LIABILITIES

	31 December 2020	31 December 2019	31 December 2018	31 December 2017	31 December 2016
	RMB million	RMB million	RMB million	RMB million	RMB million
Assets Non-current assets Property plant and equipment Right-of-use assets Construction in progress Deferred income tax assets Long-term prepayments	231,684 34,553 20,185 1,457 	239,925 36,140 12,263 1,199	249,055 	258,138 	245,788
Other non-current assets	6,297	7,545	8,395	12,459	6,130
	294,176	297,072	283,565	292,126	272,103
Current assets Trade and other receivables Prepayments and other	30,658	26,258	19,158	15,262	15,789
current assets Cash and cash equivalents	7,504 5,042	8,514 6,223	7,805 4,836	7,403 7,852	6,527 17,249
	43,204	40,995	31,799	30,517	39,565
Total assets	337,380	338,067	315,364	322,643	311,668
Equity and liabilities Equity attributable to owners of the Company Share capital Reserves	176,008 10,237	176,008 6,551	176,008 4,494	129,345 (1,850)	129,345 (3,793)
Total equity attributable to owners of the Company Non-controlling interests	186,245 1	182,559 2	180,502	127,495	125,552
Total equity	186,246	182,561	180,502	127,495	125,552
Liabilities Non-current liabilities Borrowings Lease liabilities Deferred government grants Employee benefit obligation	27,121 16,745 602 31	8,480 17,862 800 –	19,064 _ 1,039 _	43,793 1,314 	12,280 _ 2,268 _
	44,499	27,142	20,103	45,107	14,548
Current liabilities Borrowings Lease liabilities Deferred consideration payables	61,999 7,006	87,019 6,992	79,946	95,260	37,253
 current portion Accounts payable Accrued expenses and other 	31,460	 29,313	382 30,591	17,252 31,906	90,499 39,840
Payables Current income tax payable	5,752 418	4,641 399	3,263 577	5,400 223	3,976
	106,635	128,364	114,759	150,041	171,568
Total liabilities	151,134	155,506	134,862	195,148	186,116
Total equity and liabilities	337,380	338,067	315,364	322,643	311,668

Corporate Information

Company Name

China Tower Corporation Limited

Stock Code

Hong Kong Stock Exchange: 0788

Registered Office

19/F, No. 73, Fucheng Road Haidian District Beijing, PRC

Headquarters and Principal Place of Business in the PRC

China Tower Industrial Park No. 9 Dongran North Street Haidian District Beijing, PRC

Principal Place of Business in Hong Kong

Room 3401, 34/F China Resources Building 26 Harbour Road Wanchai, Hong Kong Tel: (852) 2811 4566 Fax: (852) 2897 1266

Company's Website

www.china-tower.com

Board of Directors

- Mr. Tong Jilu *(Executive Director and Chairman of the Board)*
- Mr. Gu Xiaomin *(Executive Director and General Manager)*
- Mr. Gao Tongqing (Non-executive Director)
- Mr. Mai Yanzhou (Non-executive Director)
- Mr. Zhang Zhiyong (Non-executive Director)
- Mr. Fan Cheng (Independent Non-executive Director)
- Mr. Tse Yung Hoi *(Independent Non-executive Director)*
- Mr. Deng Shiji *(Independent Non-executive Director)*

Strategy Committee

- Mr. Tong Jilu (Chairman)
- Mr. Gu Xiaomin
- Mr. Gao Tongqing
- Mr. Mai Yanzhou
- Mr. Zhang Zhiyong
- Mr. Deng Shiji

Remuneration and Appraisal Committee

Mr. Deng Shiji *(Chairman)* Mr. Mai Yanzhou Mr. Fan Cheng

Nomination Committee

Mr. Tong Jilu *(Chairman)* Mr. Gao Tongqing Mr. Fan Cheng Mr. Tse Yung Hoi Mr. Deng Shiji

Audit Committee

Mr. Fan Cheng *(Chairman)* Mr. Zhang Zhiyong Mr. Tse Yung Hoi

Connected Transaction Committee

Mr. Tse Yung Hoi *(Chairman)* Mr. Gu Xiaomin Mr. Fan Cheng Mr. Deng Shiji

Supervisory Committee

- Mr. Li Wenmin *(Chairman of the Supervisory Committee and Employee Representative Supervisor)*
- Ms. Gao Lingling *(Shareholder Representative Supervisor)*
- Mr. Li Zhangting (Shareholder Representative Supervisor)
- Mr. Sui Yixun *(Shareholder Representative Supervisor)*
- Ms. Li Tienan *(Shareholder Representative Supervisor)*
- Mr. Wang Hongwei *(Employee Representative Supervisor)*

Company Secretary

Ms. Chu Ka Yee

Authorized Representatives

Mr. Tong Jilu Ms. Chu Ka Yee

H Share Registrar

Computershare Hong Kong Investor Services Limited Shops 1712-1716, 17th Floor, Hopewell Centre 183 Queen's Road East Wanchai, Hong Kong Tel: (852) 2862 8555 Fax: (852) 2865 0990 Email: hkinfo@computershare.com.hk

Definitions

In this annual report, unless the context otherwise requires, the following terms and expressions have the meanings set forth below.

"2018 AGM"	the annual general meeting of the Company held on 18 April 2019
"2019 AGM"	the annual general meeting of the Company held on 21 May 2020
"2020 AGM"	the annual general meeting of the Company to be held on 12 May 2021
"2020 First EGM"	the extraordinary general meeting of the Company held on 13 October 2020
"2020 Second EGM"	the extraordinary general meeting of the Company held on 4 December 2020
"2021-2023 Property Lease Framework Agreement(s)"	the property lease framework agreement dated 19 October 2020 between the Company and each of the Telecom Group Companies
"2021-2023 Service Supply Framework Agreement(s)"	the service supply framework agreement dated 19 October 2020 between the Company and each of the Telecom Group Companies
"2021-2023 Site Resource Service Framework Agreement"	the agreement dated 19 October 2020 entered into between the Company and CMCC in relation to the provision of site resource service by the Company to CMCC and its associates
"Articles of Association" or "Articles"	the articles of association of the Company, as amended from time to time
"Board"	the board of Directors of the Company
"CCS"	China Communications Services Corporation Limited (中國通信服務 股份有限公司), a company listed on the Hong Kong Stock Exchange (stock code: 552) and a non-wholly owned subsidiary of CTC as of the Financial Year End Date
"China" or "PRC"	the People's Republic of China, excluding, for the purpose of this report, Hong Kong, Macau Special Administrative Region of the PRC and Taiwan
"China Mobile"	(i) China Mobile Limited (中國移動有限公司), which held the entire equity interest in China Mobile Company as of the Financial Year End Date, or (ii) one of the major telecommunications services providers in China, as the context may require
"China Mobile Company"	China Mobile Communication Company Limited (中國移動通信有限 公司), a company which held 27.93% equity interest in the Company and was the single largest Shareholder as of the Financial Year End Date

Definitions

"China Reform"	China Reform Holdings Corporation Ltd. (中國國新控股有限責任 公司), a company which directly and indirectly held 4.41% equity interest in the Company as of the Financial Year End Date
"China Telecom"	(i) China Telecom Corporation Limited (中國電信股份有限公司), which held 20.50% equity interest in the Company as of the Financial Year End Date, or (ii) one of the major telecommunications services providers in China, as the context may require
"China Unicom"	(i) China Unicom (Hong Kong) Limited (中國聯合網絡通信(香港)股份有限公司), which held the entire equity interest in China Unicom Corporation as of the Financial Year End Date, or (ii) one of the major telecommunications services providers in China, as the context may require
"China Unicom Corporation"	China United Network Communications Corporation Limited (中國聯 合網絡通信有限公司), a company which held 20.65% equity interest in the Company as of the Financial Year End Date
"China Unicom A Share Company"	China United Network Communications Limited (中國聯合網絡通信 股份有限公司), a company listed on the Shanghai Stock Exchange (stock code: 600050), in which CUC held 36.70% equity interest as of the Financial Year End Date
"CMCC"	China Mobile Communications Group Co., Ltd. (中國移動通信集團有 限公司), which was a substantial Shareholder as of the Financial Year End Date
"CMCC Group"	CMCC and its subsidiaries (or CMCC and any one or more of its subsidiaries, as the context may require)
"Commercial Pricing Agreement(s)"	the Commercial Pricing Agreement(s) entered into between the Company and each of the Telecom Shareholders on 8 July 2016, which set out the pricing of the products and the services provided by the Company to the Telecom Shareholders and their branches/ subsidiaries
"Companies Ordinance"	the Companies Ordinance (Chapter 622 of the Laws of Hong Kong), as amended, supplemented or otherwise modified from time to time
"Company", "China Tower", "we" or "us"	China Tower Corporation Limited (中國鐵塔股份有限公司), a joint stock company with limited liability incorporated under the laws of the PRC on 15 July 2014
"Company Law" or "PRC Company Law"	Company Law of the People's Republic of China (中華人民共和國公司法), as amended, supplemented or otherwise modified from time to time
"Corporate Code"	the code for securities transactions by Directors, Supervisors and relevant employees of China Tower Corporation Limited adopted by the Company

"CTC"	China Telecommunications Corporation (中國電信集團有限公司), which was a substantial Shareholder as of the Financial Year End Date
"CTC Group"	CTC and its subsidiaries (or CTC and any one or more of its subsidiaries, as the context may require)
"CUC"	China United Network Communications Group Company Limited (中 國聯合網絡通信集團有限公司), which was a substantial Shareholder as of the Financial Year End Date
"CUC Group"	CUC and its subsidiaries (or CUC and any one or more of its subsidiaries, as the context may require)
"DAS"	indoor distributed antenna system, which is a system comprising of facilities for reception, emission and transmission of wireless communications signal for covering buildings, tunnels or other specific areas
"Davo Qihang"	Beijing Davo Qihang Management Consulting Services Co., Ltd. (北 京達沃啟航管理諮詢服務有限公司), a wholly-owned subsidiary of China Reform and a company which held 2.14% equity interest in the Company as of the Financial Year End Date
"Director(s)"	director(s) of the Company
"Domestic Shares"	ordinary Shares in the share capital of the Company with a nominal value of RMB1.00 each, which are subscribed for and paid up in Renminbi
"EBITDA"	earnings before interest, tax, depreciation and amortization
"Financial Year End Date"	31 December 2020
"First Tranche of Grant"	the first tranche of Initial Grant under Restricted Share Incentive Scheme
"Group"	the Company and its subsidiaries
"H Share(s)"	overseas listed foreign Shares in the share capital of the Company with a nominal value of RMB1.00 each, which are subscribed for and traded in HK dollars and are listed on the Hong Kong Stock Exchange
"H Share Registrar"	Computershare Hong Kong Investor Services Limited
"HK\$" or "HK dollars"	Hong Kong dollars, the lawful currency of Hong Kong
"Hong Kong" or "HK"	the Hong Kong Special Administrative Region of the PRC
"Hong Kong Listing Rules" or "Listing Rules"	the Rules Governing the Listing of Securities on The Stock Exchange of Hong Kong Limited, as amended, supplemented or otherwise modified from time to time
"Hong Kong Stock Exchange"	The Stock Exchange of Hong Kong Limited

"IFRS(s)"	International Financial Reporting Standards, which include standards, amendments and interpretations promulgated by the International Accounting Standards Board
"Initial Grant"	the initial grant of the Restricted Shares under the Restricted Share Incentive Scheme to the Scheme Participants
"Listing"	listing of the H Shares on the Main Board of the Hong Kong Stock Exchange
"Listing Date"	8 August 2018, on which our H Shares are listed and from which dealings therein are permitted to take place on the Hong Kong Stock Exchange
"Main Board"	the stock market (excluding the option market) operated by the Hong Kong Stock Exchange which is independent from and operated in parallel with the Growth Enterprise Market of the Hong Kong Stock Exchange
"Materials Procurement Framework Agreement"	the materials procurement framework agreement dated 19 October 2020 between the Company and CTC
"Model Code"	the Model Code for Securities Transactions by Directors of Listed Issuers set out in Appendix 10 to the Listing Rules
"Over-allotment Option"	option granted by the Company to the international underwriters, exercisable by the joint representatives (on behalf of the international underwriters) pursuant to the international underwriting agreement, pursuant to which the Company may be required to allot and issue up to an aggregate of 6,467,220,000 additional H Shares at the offer price to, among other things, cover over-allocations in the international offering, if any, in relation to the global offering
"Property Lease Framework Agreements"	the property lease framework agreements entered into between the Company and each of the Telecom Group Companies on 15 July 2018, respectively
"Proposed Annual Caps"	the proposed annual caps of transactions contemplated under the 2021-2023 Service Supply Framework Agreement with CTC for the three years ending 31 December 2021, 2022 and 2023
"Prospectus"	the prospectus of the Company dated 25 July 2018
"Principal Services Provided to the Telecom Shareholders"	relevant services of tower products, DAS products, transmission products and service products provided to the Telecom Shareholders and their respective subsidiaries by the Company, as further described in "Report of the Directors – Continuing Connected Transactions" in this annual report

"Relevant Products"	has the meaning as defined in "Report of the Directors – Continuing Connected Transactions – Principal Services Provided to the Telecom Shareholders" in this annual report
"Restricted Share(s)"	the incentive instrument of the Restricted Share Incentive Scheme, which would, subject to the fulfilment of the conditions as required by Restricted Share Incentive Scheme, entitle the Scheme Participants to be granted or subscribe for the restricted shares of the Company and the related shares newly issued as a result of the bonus issue or conversion shares of the Company
"RMB" or "Renminbi"	Renminbi, the lawful currency of the PRC
"Restricted Share Incentive Scheme"	the "China Tower Corporation Limited First Phase Restricted Share Incentive Scheme" adopted by the Company at the 2018 AGM, pursuant to which the Company can grant H Shares to the Scheme Participants
"Scheme Participant(s)"	Directors, senior management and employees of the Company who are eligible for participation under the Restricted Share Incentive Scheme
"Second Tranche of Grant"	the second tranche of Initial Grant under Restricted Share Incentive Scheme
"Securities and Futures Ordinance" or "SFO"	Securities and Futures Ordinance (Chapter 571 of the Laws of Hong Kong), as amended, supplemented or otherwise modified from time to time
"Service Agreement(s)"	the service agreement(s) entered into between the Company and each of the Telecom Shareholders in April 2018, which set out the content of the products and services provided by the Company to the Telecom Shareholders and their subsidiaries, the customer service standard and, where applicable, the relevant agreements in respect of the evaluation of the maintenance quality and other related arrangements, as further described in "Connected Transactions" of the Prospectus
"Service Framework Agreements"	the Commercial Pricing Agreement(s), the Supplemental Agreement(s) to the Commercial Pricing Agreement(s) and the Service Agreement(s)
"Service Supply Framework Agreements"	the service supply framework agreements entered into between the Company and each of the Telecom Group Companies on 15 July 2018, respectively
"Share(s)"	ordinary shares in the capital of the Company with a nominal value of RMB1.00 each
"Shareholder(s)"	holder(s) of the Shares

"Site Resource Service Framework Agreement"	the agreement dated 19 December 2019 entered into between the Company and CMCC in relation to the provision of site resource service by the Company to China Mobile Company and its associates
"Southbound Trading"	trading of H Shares of the Company listed on Hong Kong Stock Exchange through the Shanghai Stock Exchange or Shenzhen Stock Exchange
"Southbound Shareholders"	holders of H Shares (including enterprises and individuals) who invest in the H Shares of the Company listed on Hong Kong Stock Exchange through the Southbound Trading
"subsidiary(ies)"	has the meaning ascribed to it in Schedule 1 of the Companies Ordinance
"Supervisor(s)"	member(s) of Supervisory Committee
"Supervisory Committee"	supervisory committee of the Company
"Supplemental Agreement(s) to the Commercial Pricing Agreement(s)"	supplemental agreement(s) to the Commercial Pricing Agreement(s) entered into between the Company and each of China Mobile Company and China Unicom Corporation on 31 January 2018, and between the Company and China Telecom on 1 February 2018, which set out certain adjustments to the Commercial Pricing Agreement(s)
"Telecom Group Companies"	the ultimate controlling shareholders of each of the Telecom Shareholders, namely CMCC, CUC and CTC
"Telecom Shareholders"	the three telecommunications service providers as our Shareholders, namely China Mobile Company, China Unicom Corporation and China Telecom
"Telecommunications tower infrastructure service provider"	service providers that engaged in the construction and operation of telecommunications tower infrastructure and provision of ancillary services
"Three TSPs"	the three largest telecommunications services providers in China, namely China Mobile, China Unicom and China Telecom, which conduct business operations by themselves or through their respective subsidiaries
"TSPs"	telecommunications service providers that engaged in fixed communications, wireless communications and Internet access services
"TSSAI business"	our trans-sector site application and information business

In this annual report, the terms "associate", "connected person", "connected transaction", "controlling shareholder" and "substantial shareholder" have the meanings given to such terms in the Hong Kong Listing Rules, unless the context otherwise requires.

Forward Looking Statements

The performance and the results of the operations of the Company contained in this 2020 annual report are historical in nature, and past performance is no guarantee of the future results of the Company. Any forward-looking statements and opinions contained within this 2020 annual report are based on current plans, estimates and projections, and therefore involve risks and uncertainties. Actual results may differ materially from expectations discussed in such forward-looking statements and opinions. The Company, the Directors and the employees of the Company assume (a) no obligation to correct or update the forward-looking statements or opinions contained in the 2020 annual report; and (b) no liability in the event that any of the forward-looking statements or opinions do not materialise or turn out to be incorrect.



Room 3401, 34/F China Resources Building, 26 Harbour Road, Wanchai, Hong Kong Tel : (852) 2811 4566 Fax : (852) 2897 1266

www.china-tower.com

