The state of African cattle genetic resources I. Classification framework and identification of threatened and extinct breeds

J.E.O. Rege

International Livestock Research Institute (ILRI), P.O. Box 5689, Addis Ababa, Ethiopia

Summary

A field and literature survey was conducted to determine the status of cattle genetic resources of sub-Saharan Africa and to identify cattle breeds at risk and those which may have become extinct over the last century. This paper - in two parts - summarises preliminary results of the survey. The survey revealed that sub-Saharan Africa is home to a total of 145 cattle breeds/strains comprising two taurine Longhorns, 15 taurine Shorthorns, 75 zebu (Bos indicus), 30 sanga, eight zenga (zebu-sanga), nine breeds derived from interbreeding of indigenous breeds/strains located in close proximity to each other, and six systematically created composite breeds. Out of the 145 breeds identified from the survey, 47 (about 32%) were considered to be at risk of extinction. Risk categories used were: Critical (most severe), Endangered, Vulnerable, and Rare (least severe). Of the breeds identified to be at risk of extinction, six were in the "Rare" category, 10 were "Vulnerable", another 10 were "Endangered" and 15 were in the "Critical" category. A total of 22 breeds (about 13%) previously recognised in the continent have become extinct in the last century. This number excludes some populations which have lost their individual identity due to admixtures involving two or more originally distinct breeds.

Resumen

Se llevó a cabo un estudio bibliográfico y de campo para determinar cuál era el estado de los recursos genéticos ganaderos del Africa subsahariana y para identificar las razas ganaderas en peligro así como aquellas que se hayan podido extinguir durante el último siglo. Este artículo, dividido en dos partes, resume los resultados preliminares del estudio. El estudio reveló que el Africa subsahariana alberga un total de 145 razas bovinas/estirpes, comprendiendo dos razas taurinas Longhorn, 15 Shorthorn, 75 zebu (Bos indicus), 30 sanga, 8 zenga (zebu-sanga), 9 razas derivadas de cruzamientos entre razas autóctonas y estirpes estrechamente relacionados y 6 razas compuestas creadas de forma sistemática.

De los 145 razas identificadas en el estudio, 47 (alrededor del 32%) se consideraron en peligro de extinción, las categorías de riesgo utilizadas siendo las siguientes: crítica (más severa), en peligro, vulnerable, y rara (menos severa). De las razas identificadas como en peligro de extinción, seis se encontraban en la categoría "rara", 10 eran "vulnerables", otras 10 estaban "amenazadas" y 15 estaban en la categoría "crítica". Un total de 22 razas (alrededor del 13%) previamente reconocidas en el continente se han extinguido en el último siglo. Esta cifra excluye algunas poblaciones que han perdido su identidad individual debido a mezclas entre dos razas originalmente distintas.

Key Words: Breed classification, Cattle, Endangered breeds, Extinct breeds, Phenotypic diversity, Sub-Saharan Africa.

.

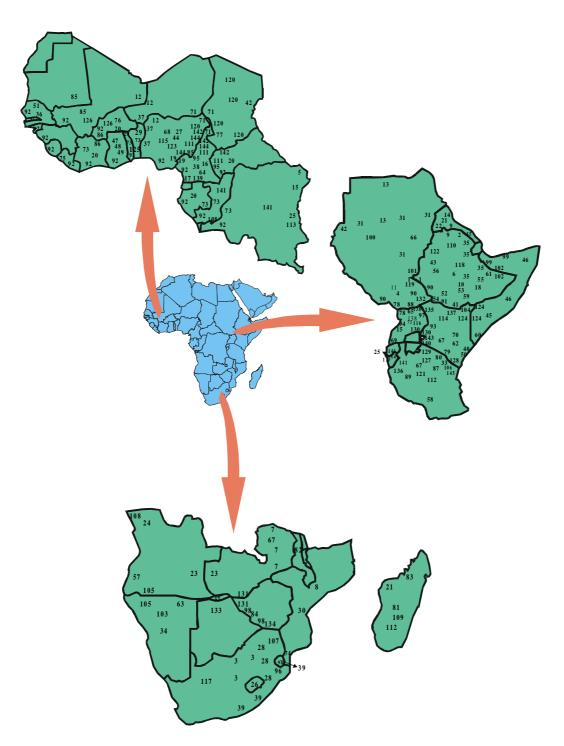


Figure 1. Distribution of cattle breeds in some African countries

Introduction

The origins of indigenous cattle of Africa still remain uncertain despite available archaeological, anthropological and historical evidence (Epstein and Mason, 1984; Blench, 1993). It is generally accepted that the African cattle populations arose from three main phases of introduction from Asia through the Nile valley in Egypt or via the Horn of Africa.

Subsequent migrations led to dense populations of cattle in the East African highlands, around the present-day Ethiopia

Rege

List of breed codes reported in figure 1	48.Ghana Dwarf Muturu 49.Ghana Shorthorn
0	50.Giriama
1.Abigar	51.Gobra
2.Adwa	52.Goffa
3.Afrikaner	53.Guraghe
4. Aliab Dinka	54.Hammer
5.Alur (Nioka, Blukwa)	55.Harar
6.Ambo	56.Horro
7.Angoni	57.Humbi
8.Angonia (Angone)	58.Iringa Red
9.Arado	59.Jem-Jem
10.Arsi	60.Jiddu
11.Aweli Dinka	61.Jijiga
12.Azaouak (Tuareg)	62.Kamba
13.Baggara	63.Kaokoveld
14.Baherie	64.Kapsiki
15.Bahima	65.Karamajong zebu
16.Bakosi	66.Kenana
17.Bakweri	67.Kenya (Improved) Boran
18.Bale	68.Keteku
19.Banyo	69.Kigezi
20.Baoulé	70.Kikuyu
21.Baria	70.Kirkuyu 71.Kuri
22.Barka	
23.Barotse	72.Kyoga 73.Lagune
24.Barra do Cuanzo	74.Landim
25.Bashi	75.Liberia Dwarf Muturu
26.Basuto	76.Lobi
27.Biu	
	77.Logone
28.Bonsmara	78.Lugware
29.Borgou	79.Maasai (Kenya)
30.Bovines of Tete	80.Maasai (Tanzania)
31.Butana	81.Madagascar zebu
32.Caprivi	82.Malawi Zebu
33.Chagga (Wachagga)	83.Manjan'i Boina
34.Damara (Herero)	84.Mashona
35.Danakil	85.Maure
36.Djakore	86.Méré
37.Djelli (Diali)	87.Mkalama Dun
38.Doayo (Namichi)	88.Mongolla
39.Drakensberger	89.Mpwapwa
40.Duruma	90.Murle
41.Ethiopian Boran (Borana)	91.Mursi
42.Fellata (Bororo)	92.N'Dama
43.Fogera	93.Nandi
44.Forest Muturu	94.Nganda
45.Garre (Gherra)	95.Ngaundere
46.Gasara	96.Nguni
47.Ghana "sanga"	97.Nkedi

98.Nkone 99.North Somali Zebu 100.Nuba Mountain Zebu 101.Nuer 102.Ogaden 103.Okavango 104.Orma Boran 105.Ovambo 106.Pare 107.Pedi 108.Porto-Amboim 109.Rana (Omby Rana) 110.Raya-Azebo 111.Red Fulani 112.Renitelo 113.Ruzizi 114.Sabmuru 115.Savanna Muturu 116.Serere 117.Shangan 118.Sheko 119.Shilluk 120.Shuwa 121.Singida White 122.Smada 123.Sokoto 124.Somali Boran 125.Somba 126.Sudanese Fulani (Peul Zebu) 127.Sukuma (Tinde) 128.Taita 129. Tarime (Shashi) 130.Teso 131.Tonga 132.Toposa 133.Tswana 134.Tuli 135.Turkana 136.Ugogo Grey 137.Unimproved Boran (Borana) 138.Usuk 139.Wakwa 140.Watende 141.Watusi 142.White Fulani 143.Winam (Kavirondo) 144.Yola 145.Zanzibar Zebu

3

.




Figure 2. Kuri cattle.

and Kenya. The humpless Longhorns arrived in the continent approximately 5000 BC, followed by the humpless Shorthorns around 2500 BC. Humpless Shorthorn cattle were historically distributed in almost all ecological zones. Isolated populations were recorded in Sudan and Central Tanzania in historical times and remnant populations still exist in Ethiopia. The humped zebu first arrived about 1500 BC and later in large numbers around 670 AD (Eptsein, 1971). The first zebu cattle in Ethiopia are thought to have been brought through Somalia by Semitic people from Arabia, and their subsequent interbreeding with the taurine Longhorns are considered to have produced the present-day sanga cattle, although recent (unpublished) evidence from ILRI work questions the "crossbred origin" of the sanga. The second introduction of zebu cattle led to a major replacement of sanga cattle from most parts of eastern Africa, emergence of intermediate zebu-sanga breeds in some cases, and separate evolution into different strains in the diverse ecological zones. The zebu cattle further spread

westwards and southwards to become the major group of cattle in the region bordered by latitude 20° N in northern Sudan, in the north, the western rain-forest barrier in the west and the Zambezi river, latitude 15° S, in the south.

Present-day African cattle can be classified into four broad categories: the humpless *Bos taurus*, widely distributed in West and Central Africa; the humped *Bos indicus* (zebu), distributed widely in eastern and the dry parts of West Africa; the sanga, found mainly in eastern and southern Africa; and sanga x zebu types ("zenga") found in eastern Africa. The taurine (humpless) type has two groups, Longhorns (*B. taurus longifrons*) and Shorthorns (*B. taurus brachyceros*), both of which are restricted to West and Central Africa.

In addition to the four broad groups of African cattle, there are more recent derivatives that have resulted either as a consequence of close proximity of two or more indigenous populations, sometimes accelerated by deliberate crossing (e.g. the Borgou, Méré and Ghana Sanga of West

Figure 1 shows the geographic distribution of cattle breeds in some African countries

Africa), or as a product of efforts to create composite commercial breeds (e.g. the Bonsmara of South Africa and the Mpwapwa

There is very little information on the diversity in indigenous African livestock populations, both at phenotypic and genetic levels. Indeed, not even the number of breeds of the various species is known. Working estimates are: 100-150 indigenous cattle, 50-60 sheep and 45-50 goat breeds in sub Saharan Africa (Rege, 1998). Additionally, with very few exceptions, there is no data on the population sizes of the different breeds and their status, i.e. whether their numbers are decreasing, increasing or stable.

About the Survey

of Tanzania).

Starting in 1992, the International Livestock Centre for Africa (ILCA), now the International Livestock Research Institute (ILRI), initiated activities aimed at determining the status of, and compiling information on characteristics of, indigenous African domestic ruminant livestock, specifically cattle, sheep and goats. These activities consisted of:

- 1) sending out mail questionnaires to scientists in national programmes;
- 2) field visits to assess the status of individual breeds/populations identified from questionnaires;
- 3) requests for specific information from collaborating scientists;
- 4) conduct of rapid surveys in selected countries or of selected breeds/populations within a country; and
- 5) review of literature, especially the non-conventional (grey) publications such as annual reports, proceedings of national meetings (conferences, seminars), research project reports, etc.

In addition to these sources, a substantial amount of information was obtained from field expeditions conducted during a continent-wide exercise to collect blood samples for molecular characterisation, to quantify between- and within-population genetic diversity at the DNA level, which is part of ILRI's overall programme on animal

genetic resources. Field visits included interviews with government officials, national scientists and farmers. The aim of the interviews was to obtain, for each breed/population, indications of: 1) major uses;

- 2) trends (decreasing, increasing or stable) as perceived by local communities, extension personnel and scientists;
- 3) possible reasons for the perceived trends;
- 4) phenotypic description of the breed; and
- 5) levels of performance, where available.

Whereas the information on uses, trends and determinants of trends, as well as breed description, was mainly obtained from field visits and, to a lesser extent, mail questionnaires, most of the quantitative data on performance was obtained from comprehensive reviews of literature. Data on physical measurements (e.g. withers height) were, in a few cases, obtained by measuring representative animals on-farm or on-station during the field visits or through collaboration with national scientists.

This survey represents a first attempt to assess the status of the ruminant genetic resources of sub-Saharan Africa. It does not constitute the level of assessment required to make decisions on conservation and use. However, it provides a basis for additional, targeted surveys. As this was a very broadbrush survey, the information is incomplete, and may even contradict facts unknown to us. We are aware of this but feel the publication of these results will provoke action, particularly at national levels, that will help improve the information base on domestic African breeds/strains. In the meantime, efforts are underway to conduct in-depth breed surveys in pilot countries. One such survey, in Ghana, is already completed and will be published shortly. Additionally, activities on molecular characterisation of African cattle are well underway. Similar studies have also been initiated for sheep and goats.

Breed Groups and Clusters

As has been alluded to, the survey recognised four broad categories of African cattle: the humpless Bos taurus; the humped Bos indicus or zebu; the sanga; the zenga (sanga x zebu derivatives). Fifth and sixth categories included were the "recent derivatives" created from interbreeding amongst indigenous breeds, and the composite breeds developed from systematic crossing of two or more breeds for specific purposes. The taurine category was further subdivided into two groups - the Longhorns and the Shorthorns - while the zebu and the sanga were divided into several groups and clusters. A group is defined here as a collection of breeds or strains considered to have a common ancestry but not necessarily inhabiting the same geographical area. Cluster, on the other hand, is used to refer to a collection of breeds or strains which belong to the same category and, usually, group, and occupy the same geographical area e.g. a country and/or a defined ecozone within one or more countries. Thus, the sub-category "Small East African Zebu" was divided into groups represented by the Abyssinian Shorthorned Zebu, The Somali Zebu, The Teso Zebu, etc. Examples of clusters were the Kenya cluster of zebus, the Tanzania cluster of zebus and the Ovambo and southwestern cluster of sangas. Although the motivation behind the "clustering" was purely presentational convenience, an attempt was made to lump together only those breeds and strains which, because of geographical proximity have had a high likelihood of interbreeding and hence may have more common genetic background than other populations with similar evolutionary history but which have been more isolated. The term group is also used to refer to such broad categories as the humpless Longhorn and the humpless Shorthorn, members of which are considered to be genetically closely related and have not undergone the same differentiation as seen in the zebu or, to some extent, the sanga.

This paper, the first in a two-part series, provides a framework for the classification of African cattle breeds/strains on the bases of historical evidence, phenotypic appearance and geographical location, and identifies populations that may be threatened with extinction and those which may have become extinct in the last 100 years or so. The second paper (Rege and Tawah, 1999) describes the physical characteristics and status of each of the existing breeds in terms of breed development as well as their distribution, main uses and known or speculated evolutionary relationships among breeds.

Figures from 2 to 5 show some cattle breeds.

Classification of Breeds

The taurine cattle

The humpless Shorthorns and Longhorns of West and Central Africa have lived in their present niches for several millenia. The stringency of this environment has supposedly contributed to their small size and to the "low productivity" of these breeds compared to most zebus found in the more arid areas of the tropics. Nonetheless, they have acquired a hardiness to the harsh climatic conditions and resistance to the various diseases endemic to their environments. Notable among these adaptations is their tolerance to trypanosomosis, the major disease limiting introduction of non-native livestock into the vast humid and sub-humid areas of West and Central Africa. Aboagye et al. (1994) and Rege et al. (1994a; b; c) have reviewed the distribution and important characteristics of the Shorthorn cattle while ILCA (1979) summarised the attributes of the major trypanotolerant populations of West and Central Africa.

Table 1 summarises the classification of the humpless cattle of Africa. There are two humpless Longhorn breeds, the N'Dama and the Kuri, both found in West Africa and 14 humpless Shorthorn breeds widely distributed in the humid and sub-humid zones

		Estimated ^a Population)	Mature w (ko)	Mature weight (ko)	Withers height (cm)	eight (cm)	Main uses
Group and Breed/Strain	Location/Country		Male	ы Female	Male	Female	(In order of importance)
1. Humpless Longhorns 1 N ⁷ Dama	All coastal countries of Most	A 863 000	770 360	180 300	05 100	00 11 1	Month Martin
T. 14 Dallia	and Central Africa, plus Mali, B. Faso and C.A. Republic		000-077	000-001	071-06	CTT-06	INEAL, WOIK, MAILUTE
2. Kuri	Chad; Niger; Nigeria; Cameroon	110 000	500-750	360-450	140-180	126-145	Meat; Milk; Work
2. Humpless Shorthorns							
(West and Central							
Africa)							
3. Ghana Shorthorn		738 000	190-395	163-280	105-117	99-110	Meat; Work; Milk
4. Baoulé	Central African Republic;	1 082 000	160-300	150-240	100-106	90-103	Milk; Meat
	dabon,						
o. Lobi	burkina Faso	490 000					Meat; Milk
6. Savanna Muturu	Nigeria	58 000		150-225			Meat
7. Liberia Dwarf Muturu	Liberia	5500			86-95	82-94	Meat
8. Bakweri	Cameroon	1300					Meat; Rituals
9. Somba	Benin; Togo	216 000	150-215	115-185	89-106	85-103	Meat; Milk; Rituals
10. Doayo (Namchi)	Cameroon	7 000			100 - 110	97-106	Meat; Rituals
11. Kapsiki	Cameroon	3 300			105-117	100 - 109	Meat; Rituals
12. Ghana Dwarf Muturu	Ghana	100					Meat
13. Bakosi	Cameroon	1300					Meat; Rituals
14. Lagune	Benin; Congo; Ivory Coast, Gabon: Togo: Zaire	65 700	180-280	165-262	89-106	85-103	Meat; Manure
15. Logone	Chad	NA					Meat
16. Forest Muturu	Nigeria	40 000			85-95	83-93	Meat; Rituals
3. Humpless Shorthorns (Eastern Africa))						
17. Sheko	Ethiopia	31 000					Meat; Work

Table 1. Humpless cattle breeds of sub-Saharan Africa.

. .

Animal Genetic Resources Information, No. 25, 1999

Rege

			Mature we	eight (kg)	Withers I	height (cm)	Main uses
Group and Breed/Strain	Location/Country	Estimated ^{a)} population	Male	Female	Male	Female	(in order of importance)
1. Large East African							
Zebu							
1. Ethiopian Boran (Borana)	Ethiopia	1 896 000	300-385	300-350			Milk; Meat
2. Kenya (Improved)	Kenya, Tanzania,	580 570	550-850	400-550			Meat; Milk; Work
Boran	Zambia						
3. Unimproved Boran	Kenya	1 882 000	255-395	250-355			Milk; Meat
(Borana)	•						
4. Orma Boran	Kenya	547 000					Milk; Meat
5. Somali Boran	Somalia	NA	295-410	230-355			Milk; Meat
6. Karamajong zebu	Uganda	510 000	320-490	300-410			Milk; Meat
7. Toposa	Sudan	398 000	350-600	250-390	130-147	120-133	Milk; Meat; Worl
8. Murle	Sudan, Ethiopia	NA	300-410	220-320	128-134	100-122	Milk; Meat; Work
9. Butana	Sudan	258 000	395-600	300-440	131-149	123-139	Milk; Meat
10. Kenana	Sudan	1 670 000	400-610	300-435	132-148	124-138	Milk; Meat
11. Baggara	Sudan	3 270 000	300-600	230-450			Meat; Milk; Work
12. Barka	Eritrea	850 000	335-490	295-415	122-138	120-133	Milk; Meat
13. Turkana	Kenya	621 750					Milk; Meat
2. Small East-African							
Zebu							
2.1 Abyssinian Shorthorned Zebu							
14. Arsi	Ethiopia	2 012 000					Work; Meat; Milk
15. Adwa	Ethiopia	NA					Work; Meat; Milk
16. Ambo	Ethiopia	NA					Work; Meat; Milk
17. Bale	Ethiopia	738 000					Work; Meat; Mill
18. Goffa	Ethiopia	NA					Work; Milk; Mea

Continued

·

Group and Breed/Strain	Location/Country	Estimated ^{a)} population	Mature weight (kg) Male Female	eight (kg) Female	Withers height (cm) Male Female	ight (cm) Female	Main uses (in order of importance)
19. Guraghe	Ethiopia	NA					Work; Meat; Milk
20. Harar	Ethiopia	NA					Work; Meat; Milk
21. Jem-Jem	Ethiopia	434 000					Work; Meat; Milk
22. Smada	Ethiopia	NA					Work; Meat; Milk
23. Mursi	Ethiopia	NA					Milk; Meat; Work
24. Hammer	Ethiopia	NA					Milk; Work; Meat
25. Jijiga	Ethiopia	$100\ 000$					Work; Milk; Meat
26. Ogaden	Ethiopia; Somalia	NA					Milk; Meat; Work
2.2 The cluster of							
southern Sudan and Vicinitu							
27. Lugware	Uganda, D.R.	196 200	295-355	230-260	102-111	98-109	Work; Meat; Milk
	Congo						
28. Mongolla	Sudan	240 000		130-225	101-110	100-105	Milk; Meat
29. Nkedi	Uganda	752 000	240-450	270-325	102-121	99-107	Work; Milk; Meat
30. Nuba Mountain	Sudan	44 000	200-225	175-225			Meat (for
Zebu							ceremonies)
2.3 The «Somali» group							
31. Garre (Gherra)	Somalia	NA	290-340	265-305	115-133	100-120	Milk; Meat
32. Gasara	Somalia	NA	205-295	200-230	102-129	101-115	Milk; Meat
33. North Somali Zebu	Somalia	NA					Milk; Work
34. Baherie	Eritrea	10 000	190-285	170-220	109-124	98-120	Milk; Meat
2.4 The Kenya cluster							
35. Kikuyu	Kenya	89 500					Meat
36. Taita	Kenya	NA	194-405	125-360	90-130	94-122	Meat; Milk; Work
37. Giriama	Kenya	NA					Meat; Milk; Work
38. Duruma	Kenya	NA					Meat; Milk; Work

.... Table 2.

. .

Rege

.

			Mature weight (kg)	ight (kg)	Withers height (cm)	eight (cm)	Main uses
Group and Breed/Strain	Location/Country	Estimated ^{a)} population	Male	Female	Male	Female	(in order of importance)
39. Kamba	Kenva	897 000					Meat: Milk: Work
40. Maasai	Kenya	1 398 000	300-445	275-385	118-140	110-135	Milk: Meat
41. Winam (Kavirondo)	Kenya	2 110 000	215-410	195-365	95-132	94-125	Milk: Work: Meat
42. Nandi	Kenya	389 000	215-420	200-320	118-122	110-119	Milk: Work: Meat
43. Samburu	Kenya	19 000					Milk: Meat
44. Watende	Kenya	NA					Milk: Meat: Work
2.5 The Teso group							
45. Teso	Kenya, Uganda	NA					Milk; Meat; Work
46. Usuk	Uganda	NA					Milk; Meat; Work
47. Kyoga	Uganda	NA					Milk: Meat: Work
48. Serere	Uganda	NA					Milk: Meat: Work
2.6 The Tanzania cluster)						
2.6.1 Tanganyika							
Shorthorned group							
49. Iringa Red	Tanzania	NA					Milk; Meat
	(Mainland)						
50. Maasai	Tanzania	$100\ 000$					Milk; Meat
	(Mainland)						
51. Ugogo Grey	Tanzania	100 000					Milk; Meat
,	(Mainland)						
52. Mkalama Dun	Tanzania	1 000					Milk; Meat; Work
	(Mainland)						
53. Singida White	Tanzania	5 000					Milk; Meat; Work
	(Mainland)						
54. Pare	Tanzania	1 000					Milk; Meat; Work
	(Mainland)						

.

Table 2.							
			Mature weight (kg)	ight (kg)	Withers height (cm)	eight (cm)	Main uses
Group and Breed/Strain	Location/Country	Estimated ^{a)} population	Male	Female	Male	Female	(in order of importance)
55. Tarime (Shashi)	Tanzania (Mainland)	100 000	160-210	150-190			Milk; Meat; Work
56. Chagga (Wachagga)	Tanzania (Mainland)	1 000	170-240	155-190			Milk; Meat; Work
2.6.2 Zanzibar group	~						
57. Zanzibar Zebu	Tanzania		250-350	190-300			Milk; Work; Meat
	(Zanzibar & Pemba)						
2.7 The Angoni group							
58. Angoni	Zambia	300 000	270-730	180 - 480	122-127	119-122	Meat; Work; Milk
59. Maľawi Zebu	Malawi	796 700		265-280			Meat; Work; Milk
60. Angonia (Angone) 2.8 The Madagascar	Mozambique	64 400	265-730	175-470	121-125	110-120	Meat; Work; Milk
group							
61. Madagascar zebu	Madagascar	7 000 000	350-450	250-350	117-140	110-135	Meat; Milk; Work
62. Baria	Madagascar	500					Not used (wild)
3. West African Zebu							
3.1 Gudali Group							
3.1.1 The Sokoto sub-							
group 63 Solvato	Nicoria	4 352 000	<u>495-660</u>	<u> 240-</u> 355	130-138	116-132	Milk• Meat• Work
3.1.2 The Adamawa sub-	arra Grad					 	
group							
64. Ngaundere	Cameroon;	000 666	400-565	330-410	132-136		Milk; Meat; Work
	Nigeria;						
	C. Africa Republic						
65. Banyo	Cameroon; Nigeria	NA	300-410	350-365			Milk; Meat; Work
Continued							

Animal Genetic Resources Information, No. 25, 1999

. .

Rege

.

.

.

			Mature weight (kg)	ioht (ko)	Withers height (cm)	ioht (cm)	Main 11666
Group and Breed/Strain	Location/Country	Estimated ^{a)}	Male	Female	Male	Female	(in order of
		Population					importance)
66. Yola	Cameroon; Nigeria	NA	350-355	315-340		-	Milk; Meat; Work
3.2 Fulani Group							
67. Gobra	Senegal	$1 \ 300 \ 000$	300-350	250-300	130-144	124-140	Milk; Meat; Work
68. Sudanese Fulani	Mali, B. Faso	5 616 000	280-345	248-300	120-138	115-126	Milk; Work; Meat
(Peul Zebu)							
69. White Fulani	Nigeria;	9 645 000	425-665	250-380	130-152	1180138	Milk; Meat;
	Cameroon;						Work; Manure
	C. Africa Republic						
70. Red Fulani	Nigeria,	4 924 000					Milk; Meat;
	Cameroon;						Work: Manure
	C. Africa. Rep.						
71. Fellata (Bororo)	Chad; Sudan	50 000	400-450	255-410			Milk; Meat; Work
		in Sudan					
72. Djelli (Diali)	Niger; Nigeria	NA					Milk: Meat: Work
3.3 Other West African)						
Zebu							
73. Azaouak (Tuareg)	Mali; Nigeria;	506 000	350-500	300-410	128-135	122-130	122-130 Meat; Work; Milk
	Niger						
74. Shuwa	Chad; Nigeria;	4 554 000	350-475	250-300	135-140	125-128	Work; Milk;
	Cameroon						Meat;
75. Maure	Mauritania; Mali	673 000	250-700	250-350	125-140	110-128	Milk; Meat; Work
NA = Not available. ^{a)} Latest available estimate; if multiple in same year, highest estimate used; combines estimates from different countries, if applicable.	nultiple in same year, highe	st estimate used; coi	mbines estimat	tes from differ	ent countries,	if applicable.	
		•					

African cattle genetic ressources

.

.

12

.

.... Tablew 2.

. . . .

. . . .




Figure 3. Raya Azebo cattle.

of West and Central Africa. In addition there is one humpless Shorthorn breed in eastern Africa: The Sheko of Ethiopia.

The zebu cattle

Although zebu cattle are trypano-susceptible, in the absence of tsetse fly the large size and high production levels of many zebu breeds give them a competitive advantage over the trypanotolerant N'Dama Longhorn and Shorthorns (Rege *et al.*, 1994a;b). The zebu breeds or strains are abundant in the continent and exhibit a high level of resistance to harsh environmental conditions, making them the only type of cattle that can survive over a large part of Africa.

The zebu is the largest single cattle type in Africa. It is represented by some 75 breeds (Table 2). The highest concentration of the zebu is in eastern Africa and neighbouring countries in south-central Africa which, together, have 61 breeds. West Africa has only 13 zebu breeds, principally inhabiting the dry savanna and sahelian belts. The East African Zebu can be divided into two major sub-groups - the "Large" and the "Small" East African Zebu. The former has some 13 breeds, all restricted to the relatively drier parts of Sudan, Eritrea, Ethiopia, Somalia, Kenya, Tanzania and Uganda. The 49 Small East African zebu breeds are also principally found in the same countries as their "Large" counterparts. However, a small number inhabit south-central Africa (Zambia, Malawi, Mozambique) and Madagascar. Other than Zaire, the eastern border of which is inhabited by "spill-over" zebu from eastern Africa, the humid zone of Central Africa is devoid of zebu.

The Small East African zebu is further sub-divided into several *groups* or *clusters*: The Abyssinian Shorthorned Zebu (represented by 13 breeds/strains); the Cluster of southern Sudan and vicinity (4); the Somali group (4); the Kenya cluster (10); the Teso group (4); the Tanzania cluster consisting of the Tanganyika

Animal Genetic Resources Information, No. 25, 1999

		Estimated ^{a)}	Mature w	eight (kg)	Withers h	eight (cm)	Main uses
Group and Breed/Strain	Location/Country	Population	Male	Female	Male	Female	(in order of importance)
1. The sanga of eastern							
Africa							
1.1 The Nilotic group							
1. Abigar	Ethiopia	548 600					Milk; Meat; Worl
2. Aliab Dinka	Sudan	NA					Milk; Meat
3. Aweil Dinka	Sudan	NA					Milk; Meat
4. Nuer	Sudan	NA					Milk; Meat
5. Shilluk	Sudan	NA					Milk; Meat
1.2 The Abyssinian sanga							
6. Danakil	Ethiopia, Eritrea	680 500	250-380	200-305	130-145	120-125	Milk; Meat; Worl
7. Raya-Azebo	Ethiopia	521 000					Work; Milk; Mea
1.3 The Ankole group	-						
8.Watusi	Uganda; Rwanda;	1 600 000	350-425	290-350	132-135	110-127	Milk; Meat; Worl
	Burundi; Tanzania;						
	D.R.C						
9. Bahima	Uganda; D.R.C.	*					Milk; Meat; Worl
10. Kigezi	Uganda	*	220-380	200-330	112-132	108-120	Milk; Meat; Worl
11. Bashi	D.R.C.	*	235-400	220-340	115-135	110-124	Milk; Meat; Wor
12. Ruzizi	DRC; Rwanda;	*					Milk; Meat; Worl
	Burundi						
2. The sanga of southern Africa							
2.1 The Shona group							
13. Mashona	Zimbabwe	500 000	350-635	260-410			Meat; Work
2.2 The Nguni group							,
14. Nguni	S. Africa;	2 156 000	400-680	225-450			Meat; Work; Mill
	Swaziland	_ 100 000	100 000				,,

.... Continued...

.

14

·

Group and Breed/Strain	Location/Country	Estimated ^{a)} Population	Male Female	Female	Male	Withers height (cm) Male Female	Main uses (in order of importance)
15. Nkone	Zimbabwe	400		300-450			Meat; Milk
16. Pedi	S. Africa	400					Meat; Work; Milk
17. Shangan	S. Africa	600					Meat; Work; Milk
18. Landim	Mozambique	536 400					Meat; Work; Milk
2.3 The Zambia/Angola	4						
cluster							
19. Tonga	Zambia	993 000	485-530	310-495	118-130		Milk; Meat; Work
20. Porto-Amboim	Angola	NA	400-530	350-425	120-140	118-129	Meat
2.4 Ovambo and south-)	NA					
western cluster							
21. Ovambo	Namibia	NA					Meat; Work; Milk
22. Kaokoveld	Namibia	NA					Meat; Work; Milk
23. Okavango	Namibia	NA					Meat; Work; Milk
24. Caprivi	Namibia	NA					Meat; Work; Milk
25. Humbi	Angola	NA					Meat; Work; Milk
2.5 The Setswana group)						
26. Barotse	Zambia; Angola	793 000	255-700	240-455	120-137	114-129	Milk; Meat; Work
27. Damara (Herero)	Namibia	NA					Milk; Work; Meat
28. Tswana	Botswana	$1 \ 395 \ 000$	310-520	290-420	140	131	Meat; Work; Milk
29. Tuli	Zimbabwe	3 300	450-820	360-570			Meat
2.6 The Afrikaner group							
30. Afrikaner	South Africa	302 000	450-950	360-555	130-150	128-140	Meat; Work

Animal Genetic Resources Information, No. 25, 1999

15 . .

.

.... Table 3.




Figure 4. Afrikaner cattle.

group (8) and the Zanzibar Zebu (1); the Angoni group (3); and the Madagascar group (2).

The West African zebu consists of two main groups: The Gudali group represented by two sub-groups (Sokoto with only one breed, and Adamawa with 3 breeds/strains); and the Fulani group (with 6 breeds/strains). In addition, there are three other zebu breeds in West Africa, the Azoauak, Shuwa and Maure, which do not belong to either the Gudali or the Fulani groups.

The sanga cattle

Table 3 summarises the sanga cattle breeds/strains of Africa. There are 30 sanga breeds/strains sub-divided on the basis of location into the sanga of eastern (12 breeds/strains) and sanga of southern (18) Africa. The sanga of eastern Africa consist of three groups: Nilotic sanga of southern Sudan and south-western Ethiopia; the Abyssinian sanga of Ethiopia and Eritrea; and the Ankole group with representatives in Uganda, Rwanda, Burundi, Tanzania and Democratic Republic of Congo (former Zaire).

The sanga of southern Africa are represented by six groups or clusters: the Shona represented by the *Mashona* of Zimbabwe; the Nguni group (5 breeds/strains); the Zambia/Angola cluster (2); the Ovambo and south-western cluster (5); the Setswana group (4); and the Afrikaner group represented only by the *Afrikaner* breed.

The zenga cattle

Several breeds have supposedly resulted from crossbreeding between the zebu and sanga populations in the East African highlands where large concentrations of zebu (arriving from Asia) initially occurred, providing opportunity for admixture with sanga cattle, then already resident there. The resulting breeds have been classified into a separate category. The name "zenga" is suggested for this category. Exclusively located in eastern Africa, some members are found in predominantly zebu habitat, others in sanga habitat. Indeed, the location of the zenga forms a natural division between the "zebu country" in the north and the predominantly "sanga country" in the south. Members of the zenga - a total of eight - are: the *Arado, Fogera*, and *Horro* (of Ethiopia); *Jiddu* (southern Somalia); *Alur*, also called *Nioka* (*Nyoka*) or *Blukwa* cattle (Democratic Republic of Congo); *Nganda* (Uganda); *Sukuma* (Tanzania); and *Bovines of Tete* (Mozambique). The zenga cattle are summarised in Table 4.

Recent derivatives

There are several cattle breeds which have been formed as a result of the coexistence of two or more breeds in close proximity to each other. In most cases this has been facilitated by increased interaction among tribal groups and, sometimes, deliberate but non-systematic attempts to improve specific attributes. A good example of the process, but one which has not produced a recognised, distinct breed or strain, is the crossbreeding between the Kuri and zebu of the Lake Chad Basin (see Tawah *et al*, 1997) to produce a draught animal. Table 4 summarises breeds/strains in this category.

Commercial composites

Sub-Saharan Africa is home to, at least, six commercial composite breeds with varying proportions of exotic blood. Unfortunately, only two of them - the *Drakensberger* and the *Bonsmara*, both of South Africa - are secure in terms of numbers and existence of



Figure 5. Ankole cattle.

Animal Genetic Resources Information, No. 25, 1999

		Estimated ^{a)}	Mature we	eight (kg)	Withers h	eight (cm)	Main uses
Group and Breed/Strain	Location/Country	Population	Male	Female	Male	Female	(in order of importance)
1. Zenga (zebu x sanga) cattle	· ·						
1. Arado	Eritrea; Ethiopia	510 000	205-430	192-350	117-144	93-126	Work; Milk; Meat
2. Fogera	Ethiopia	86 800			110-145	100-121	Work; Milk; Meat
3. Horro	Ethiopia	3 286 000	320-480	210-400			Work; Milk; Meat
4. Jiddu	Somalia	NA	340-590	325-430	109-133	108-124	Milk; Meat
5. Alur (Nioka, Blukwa)	D.R.C.	NA	290-550	225-380	110-131	108-122	Milk; Meat; Work
6. Nganda	Uganda	1 365 000	280-420	200-340	115-124	115-122	Milk; Meat; Work
7. Sukuma (Tinde)	Tanzania	100 000	230-410	210-370	94-132	93-127	Milk; Meat
8. Bovines of Tete	Mozambique	NA					Meat; Milk; Work
2. Recent derivatives							
1. Borgou	Benin; Togo	428 000	190-330	180-295			Meat; Work; Manı
2. Méré	B. Faso; Cote d'Ivoire	693 000					Meat; Work; Manu
3. Ghana «sanga»	Ghana	124 000					Milk; Meat; Wo
-							Manure
4. Keteku	Nigeria	293 000					Meat; Work; Manu
5. Djakore	Senegal	350 000					Milk; Meat; Wo Manure
6. Biu	Nigeria	NA					Manure Meat; Work; Manu
7. Basuto	Lesotho	NA					Work; Meat; Milk
8. Barra do Cuanzo	Angola	NA	370-620	360-500			Meat; Work; Milk
9. Rana (Omby Rana)	Madagascar	40 000-85					Milk; Meat
	0	000					

.... Continued

•

Estimated ^{a)}	Mature weight (kg)	oiaht (ka)	Mithon and till	//	
		(9v) 11917		(cm)	Main uses
ropulation	Male	remale	Male Fen	remale	(in order of importance)
$149\ 000$				W	Meat; Work; Milk
$143\ 000$				Me	Meat
2 000-3 000	420-655	305-450		Me	Meat; Work
200				Mi	Milk
1500	360-620	290-455		Mi	Milk
NA				Me	Meat
	149 000 143 000 2 000-3 000 200 1 500 NA		420-655 360-620	420-655 360-620	420-655 305-450 360-620 290-455

programmes for genetic improvement. The other four are the *Mangan'i Boina* of Madagascar (a synthetic dairy breed), the *Renitelo*, also of Madagascar (beef), the *Mpwapwa* of Tanzania (dairy) and the *Wakwa* of Cameroon (beef). Details of these breeds are discussed in the second paper (Rege and Tawah, 1999).

Breeds at Risk

As has been alluded to, one of the objectives of the survey was to establish the status of sub-Saharan African cattle breeds and to identify those which are at risk as well as those which may have become extinct in the recent past. In the absence of time-trend census data, it was not possible to provide quantitative information on trends. However, the study results, mainly qualitative, together with an assessment of pressures currently affecting breeds, were used to draw conclusions regarding possible threat categories of different breeds considered to be at risk. A total of 47 (32%) breeds/strains were identified to be at risk (Table 5). Four risk categories were defined according to FAO (1992): Critical (most threatened), Endangered, Vulnerable, and Rare (least threatened). Out of the 47 breeds at risk, 15 (Pare, Mkalama Dun and Chagga of Tanzania; Bakweri, Kapsiki, Bakosi and Wakwa of Cameroon; Ghana Dwarf Muturu or Shorthorn; Nkone of Zimbabwe; Pedi and Shangan of South Africa; Renitelo and Baria of Madagascar; and Sengologa and Seshaga of Botswana) were classified in the "Critical" category, 10 were "Endangered", another 10 were "Vulnerable" and six were "Rare" (Table 5). The remaining six could not be definitively classified: Five were classified as lying somewhere between "Rare" and "Vulnerable" and one between "Endangered" and "Vulnerable".

Extinct Breeds

Starting with the 145 breeds identified in this survey and working backwards, a review of old literature dating as far back as 1902 was

Risk status	Breed/strain	Principal location	Main causes of threat
Rare	Sekgatla	Botswana	Interbreeding with "Tswana";
	-		Crossbreeding with Afrikaner
	Basuto	Lesotho	Crossbreeding
	Jiddu	Somalia	Neglect; Conflict
	Bovines of Tete	Mozambique	Conflict; Crossbreeding
	Biu	Nigeria	Interbreeding
	6. Manjan'i Boina	Madagascar	Early stage of breed development
Rare/Vulnerable	Dongola	Northern Sudan	Interbreeding with Red Butana
	Shendi	Northern Sudan	Interbreeding with Red Butana
	Bambawa	Sudan (near Eritrea border)	Interbreeding with Red Butana
	Ingessana	Sudan-Ethiopia border	Conflict; interbreeding
	Kuri	Lake Chad Basin	Reduction in habitat; Crossbreeding; Conflict
Vulnerable	Kyoga	Uganda	Conflict; interbreeding
	Usuk	Uganda	Conflict; interbreeding
	Singida White	Tanzania	Interbreeding with neighbouring breeds
	Tarime (Shashi)	Tanzania	Interbreeding with neighbouring breeds
	Watusi	Rwanda, Burundi	Conflict, crossbreeding/interbreeding
	Bahima	Uganda	Conflict, crossbreeding/interbreeding
	Bashi	D.R. Congo	Conflict, crossbreeding/interbreeding
	Ruzizi	Burundi	Conflict, crossbreeding/interbreeding
	Landim	Mozambique	Conflict, Crossbreeding, Replacement
	Rana	Madagascar	Continued, unsystematic crossbreeding
Vulnerable/Endangered	Nigerian Forest Muturu	Nigeria	Neglect; Replacement

Table 5. Breeds of sub-Saharan African cattle considered at risk.

.... Continued

.

Risk status	Breed/strain	Principal location	Main causes of threat
Endangered	Serere	Uganda	Conflict; interbreeding
)	Watende	Kenya	Interbreeding with neighbouring breeds/strains
	Iringa Red	Tanzania	Interbreeding with Ugogo Grey
	Sheko	Ethiopia	Interbreeding with zebus
	Kikuyu Zebu	Kenya	Neglect; Crossbreeding
	Liberian Dwarf Muturu	Liberia	Neglect; Replacement; Conflict
	Logone	Chad	Neglect
	Doayo (Namchi)	Cameroon	Neglect
	Damara (Herero)	Namibia	Neglect; Crossbreeding, Replacement
	Mpwapwa	Tanzania	Absence of sustained dev. Programme
Critical	Pare	Tanzania	Interbreeding
	Mklama Dun	Tanzania	Interbreeding
	Chagga (Wachagga)	Tanzania	Crossbreeding and interbreeding
	Bakweri	Cameroon	Neglect
	Kapsiki	Cameroon	Neglect
	Bakosi	Cameroon	Neglect
	Ghana Dwarf	Ghana	Neglect
	Muturu/Shorthorn		
	Nkone	Zimbabwe	Neglect
	Pedi	S. Africa	Interbreeding; Replacement
	Shangan	S. Africa	Interbreeding; Replacement
	Sengologa	Botswana	Interbreeding with "Tswana"; Neglect
	Seshaga	Botswana	Interbreeding with "Tswana"; Neglect
	Renitelo	Madagascar	Interbreeding; Dermatophilosis
	Baria	Madagascar	Neglect; Lives in the wild
	Wakwa	Cameroon	Absence of sustained dev. programme

.... Table 5.

. . .

.

.

.

.

. .

.

.

. . . .

Breed/strain	Class	Location	Last Report	Reference
1. Nuba (Delami or Koalib) Shorthorn	Humpless shorthorn	Sudan	1900s	Epstein (1971)
2. Gimira («Kuri»)	Humpless Longhorn	Ethiopia	1929	Encyclopadeia Brittanica (1929)
3. Karagwe Shorthorn	Humpless Shorthorn	Uganda?	1927	Stuhlmann (1927)
4. Sesse Shorthorn	Humpless Shorthorn	Sesse Islands, L. Victoria	1909	Epstein (1971)
5. Kigezi Shorthorn	Humpless Shorthorn	Uganda	1920s	Ford and Hall (1947)
6. Socotra Shorthorn	Humpless Shorthorn	Socotra Islands, Off Horn of Africa	1960s	Payne (1964)
7. Unguja (Pemba or Mafia) Shorthorn	Humpless Shorthorn	Pemba, Mafia Islands	1920s	Payne (1964)
8. Manjaca	Humpless Shorthorn	Guinea Bissau	1980s	ILCA (1992)
9. Bimal	Zebu	Somalia	1955	Rosetti and Congiu (1955)
10. Singhi	Zebu	Somalia	1953	Bozzi and Triulzi (1953)
11. Baria (not Madagascar Baria)	Zebu (zenga?)	Eritrea	1929	Marchi (1929)
12. Ugogo	Zebu	Tanzania	1920s	McCall (1928)
13. Senegambia Shorthorn	Humpless Shorthorn	The Gambia; Southern Senegal (Casamance)	1950s	Mason (1951); Epstein (1971)
14. Arussi-Galla	Sanga	Ethiopia	1900s	Lydekker (1912)
15. Ugoi	Sanga	Tanzania	1850s	Burton (1961)
16. Ngami (Botawana)	Sanga	Botswana	1900s	Lydekker (1912), Curson (1934)
17. Nama	Sanga	Botswana	1906	Groenewald and Curson (1933)
18. Bolowana	Sanga (?)	South Africa	Late 1890s	Thompson (1932)
19. Sakalava	Sanga (?)	Madagascar	Late 1890s	Keller (1898); Lydekker (1912); Murdock (1959)
20. Hottentot	Sanga (?)	S. Africa	Late	Kolb (1719); Smith (1827);
			1800s/Early 1900s	Jones (1955); Martinho (1955)
21. Wadai Dinka	Sanga	D.R. Congo	1936	Curson and Thornton (1936)
22. Mbulu	Zebu	Tanzania	1953	Jeffreys (1953)

·

Rege

done. Each breed or population appearing in the old literature was followed progressively in subsequent publications. Of the breeds that could not be found in more recent literature, a large number was due to change in breed names over the years. However, some breeds which existed previously could not be found in recent literature under any name. To determine what may have happened to these "missing" breeds or strains, clarification was sought from the locations at which they were last reported. This process resolved some of the anomalies and helped to identify those populations which, on the basis of information available, had ceased to exist. Some of these were on record in the countries concerned as officially extinct while the rest could only be considered to be extinct because local officials and communities could not recall their previous existence or were certain that they had, through the years, disappeared as a result of one reason or another. A total of 22 breeds which existed at some point during this (20th) century could not be located and were considered extinct (Table 6). Of the extinct breeds, only one (*Gimira* of Ethiopia) was a humpless Longhorn, eight were humpless Shorthorns, four were zebu (one of them – the Baria of Eritrea – may have been a zenga), while the remaining seven were sanga, although the classification of three of these, Bolowana, Sakalava and Hottentot, as sanga was not certain.

Acknowledgements

This survey would not have been possible without the cooperation and, in several cases, direct involvement, of many persons and institutions. Our gratitude to the government ministries, universities, national research institutes, farmers organisations, including breed societies in Kenya, South Africa and Zimbabwe, individual farmers, scientists and extension staff and, last but not least, ILRI technical staff, particularly those who accepted the additional task of collecting data during blood sampling field expeditions. Special thanks to the several enumerators and research assistants who spent endless hours extracting information from the grey literature. In the latter category I would like to thank, most especially, Yetnayet Mamo. This manuscript was diligently word processed by Wagaye Wolde Mariam.

References

Aboagye, G.S., Tawah, C.L. & Rege, J.E.O. 1994. Shorthorn cattle of West and Central Africa III. Physical, adaptive and special genetic characteristics. World Anim. Rev. 78 (1) 22-32.

Blench, R. 1993. Ethnographic and linguistic evidence for the prehistory of African ruminant livestock, horses and ponies. In: Shaw, T., Sinclair, P., Andah, B. and Okpoko, A (eds.). The Archaeology of Africa, Routledge, London, p.71-103.

Bozzi, L. and Triulzi, G.A. 1953. Osservazioni sugli animali domestici allevati in Somalia. Riv. Agric. Subtrop. 47:266-294.

Burton, R.F. 1961. The Lake Regions of Central Africa. 2 vols. New York.

Curson, H.H. 1934. Bechuana or Mangwato Cattle. Farming in South Africa. September 1934.

Curson, H.H. and Thornton, R.W. 1936. A contribution to the study of African native cattle. Onderstepoort Journal of Veterinary Science and Animal Industry. Vol. 7, No. 2, October 1936.

Encyclopaedia Britannica. 1929.

Epstein, H. 1971. The origin of the domestic animals of Africa Vol. 1 New York, USA, Africana Publishing Corporation.

Epstein, H. and Mason, I.L. 1984. Cattle. In: Evolution of domesticated animals (I.L. Mason, ed.), New York, USA, Longman, 6-27.

Animal Genetic Resources Information, No. 25, 1999

FAO. 1992. The management of global animal genetic resources. FAO Animal Production and health Paper No. 104. Food and Agriculture Oganisation of the United Nations (FAO), Rome, Italy.

Ford, H. and Hall, de Z.R. 1947. The history of Karagwe, Bukoba District. Tanganyika Notes and Records 24:3

Groenewald, J.W. and Curson, H.H. 1933. A note on Ovambo cattle. Studies in native animal husbandry (6). Onderstepoort Journal of Veterinary Science and Animal Husbandry Vol 1, No. 2.

ILCA 1979. Trypanotolerant livestock in West and Central Africa. Vol. 1: General Studies and Vol. 2: Country Studies. International Livestock Centre for Africa (ILCA). Monograph No. 2, Addis Ababa, Ethiopia.

ILCA. 1992. Domestic Animal Genetic Resources Information Database (DAGRID). International Livestock Research Institute (ILRI), Animal Genetic Resources, Addis Ababa, Ethiopia.

Jeffreys, M.D.W. 1953. *Bos brachyceros* or dwarf cattle. Vet. Record 65: 393-396; 410-415.

Jones, H.B.C. 1955. Contribuicao para a Estudo da Origem do Bovino Africander. Boletin da Sociedade de Estudo de Moçambique No. 91.

Keller, C. 1898. Die Ostafrikanischen Inseln. Bibliothek der Landerkunde. Berlin.

Kolb, P. 1719. Caput Bonae Spei Hodiernum. Nuremberg.

Lydekker, R. 1912. The Ox and its Kindred. London.

Marchi, E. 1929. Studi sulla pastorizia della Colonia Eritrea (2nd ed.). Instituto Agricolo Coloniale Italiano, Florence. **Martinho, J.P.** 1955. Contribuiçao para a Estudo da Origem do Bovino Africander. Boletin da Sociedade de Estudo de Moçambique No. 91.

Mason, I.L. 1951. *The* Classification of West African Livestock, Commonwealth Bureau of Animal Breeding and Genetics, Edinburgh, Technical Communication No. 7.

McCall, F.J. 1928. Annual Report of the Department of Veterinary Science and Animal Husbandry, 1926. Tanganyika Territory. London.

Murdock, G.P. 1959. Africa – Its Peoples and their Culture History. New York. Toronto. London.

Payne, W.J.A. 1964. The origin of domestic cattle in Africa. Emp. J. Exp. Agric. 32(126):97-113.

Rege, J.E.O. and Tawah, L.C. 1999. The state of African cattle genetic resources II. Geographical distribution, characteristics and uses of present-day breeds and strains. Animal Genetic Resources Bulletin (submitted).

Rege, J.E.O. 1998. The contribution of indigenous livestock to the economies of sub-Saharan African countries. In: Livestock Development Policies in Eastern and Southern Africa, Proceedings Regional Seminar, Mbabane, Swaziland, July 28 - August 1, 1997. Pub. CTA, 91-108.

Rege, J.E.O., Aboagye, G.S. & Tawah, L.C. 1994a. Shorthorn cattle of West and Central Africa I. Origin, distribution, classification and population statistics. World Anim. Rev. (FAO) 78 (1): 2-13.

Rege, J.E.O., Aboagye, G.S. & Tawah, C.L. 1994b. Shorthorn cattle of West and Central Africa II. Ecological settings, utility, management and production systems. World Animal Rev. (FAO) 78 (1): 14-21.

Rege, J.E.O., Aboagye, G.S. & Tawah, C.L. 1994c. Shorthorn cattle of West and Central Africa III. Production characteristics. World Animal Rev. (FAO) 78 (1): 33-48.

Rossetti, G. and Congiu 1955. Ricerche zootecnico-veterinarie sugli animali domestici della Somalia. Ispetorato Veterinario, Amministrzione Fiduciaria Italiana della Somalia. Mogadishu. pp. 207.

Smith, H. 1827. Griffith's Animal Kingdom. London.

Stuhlmann, F. 1927. Die Tagebücher von Dr. Emin Pascha, Vol IV. Braunschweig, Berlin, Hamburg.

Tawah, C.L., Rege, J.E.O. & Aboagye, G.S. 1997. A close look at a rare African breed-the Kuri cattle of Lake Chad Basin: origin, distribution, production and adaptive characteristics. S. African J. Anim. Sci. 27 (2): 31-40.

Thompson, F.R.B. 1932. Studies in native animal husbandry V. Indigenous cattle in the Transkeian Territories. Journal of the South African Veterinary Medical Association 3: 190-193.