

CITY OF BURNABY 2014 LOCAL GOVERNMENT ELECTION OFFICIAL RESULTS

HIS WORSHIP, THE MAYOR AND COUNCILLORS

RECOMMENDATION:

1. THAT this report be received for information

REPORT

In accordance with the provisions of Section 148 of the *Local Government Act of B.C.*, I give below the results of the votes cast for each candidate for the offices indicated:

MAYOR (FOUR YEAR TERM –	1 TO BE ELECTED)

Helen Hee Soon CHANG	1,845
Derek CORRIGAN	28,113
Sylvia GUNG	372
Raj GUPTA	680
Daren HANCOTT	8,848
Allen HUTTON	974

<u>COUNCILLOR</u> (FOUR YEAR TERM – 8 TO BE ELECTED)

Pietro CALENDINO	23,373
Jason CHAN	12,959
Sav DHALIWAL	21,082
Linda HANCOTT	13,983
Matthew V. HARTNEY	12,130
Shakila JEYACHANDRAN	8,029

Copied to:	City Manager
	Deputy City Managers
	Director Engineering
	Director Finance
	Director Planning & Building
	Director Parks, Recreation & Cultural Services
	Chief Information Officer
	Chief Librarian

From: Chief Election Officer

Re: 2014 Local Government Election Official Results 2014 November 18......Page 2

Dan JOHNSTON	23,267
Colleen JORDAN	22,158
Anne KANG	22,164
Jeff KUAH	3,107
Nick KVENICH	10,724
Charter LAU	10,104
Paul McDONELL	21,303
Ray POWER	11,531
Tom TAO	3,959
Nick VOLKOW	19,700
James WANG	19,490
Helen WARD	14,680

SCHOOL TRUSTEE (FOUR YEAR TERM – 7 TO BE ELECTED)

Janice BEECROFT	15,411
Ron BURTON	24,189
Katrina CHEN	23,116
Meiling CHIA	18,552
Larry HAYES	23,249
Elias ISHAK	5,511
Heather LEUNG	13,668
Baljinder K. NARANG	18,854
Harman S. PANDHER	18,345
Maria A. PARENTE	13,695
Ben SEEBARAN	10,707
Keith TONG	11,389
Gary WONG	21,743
Franca ZUMPANO	13,201

On 2014 November 18, the following persons, having the highest number of votes for the various offices, were proclaimed to be elected:

MAYOR	(FOUR YEAR TERM)
Derek CORRIGAN	28,113
COUNCILLOR	(FOUR YEAR TERM)
Pietro CALENDINO	23,373
Dan JOHNSTON	23,267
Anne KANG	22,164
Colleen JORDAN	22,158
Paul McDONELL	21,303

From: Chief Election Officer

Sav DHALIWAL	21,082
Nick VOLKOW	19,700
James WANG	19,490

SCHOOL TRUSTEE	(FOUR YEAR TERM)
Ron BURTON	24,189
Larry HAYES	23,249
Katrina CHEN	23,116
Gary WONG	21,743
Baljinder K. NARANG	18,854
Meiling CHIA	18,552
Harman S. PANDHER	18,345

BYLAW NO. #13390 "BURNABY PARK DEDICATION BYLAW 2014"

RESULTS AND PROCLAMATION

BYLAW NO. #13390

1.	BONSOR PARK	Yes No	91.8% 8.2%
2.	COTTONWOOD PARK/BRUNETTE-FRASER GREENWAY	Yes No	89.4% 10.6%
3.	STRIDE AVENUE RAVINE PARK	Yes No	89.8% 10.2%
4.	WESTRIDGE/LOU MORO PARK	Yes No	88.5% 11.5%
5.	WILLINGDON HEIGHTS PARK	Yes No	91.5% 8.5%

GIVEN under my hand at BURNABY, British Columbia, 2014 November 18.

Respectfully submitted,

Lynne Axford

CHIEF ELECTION OFFICER

From: Chief Election Officer

Re: 2014 Local Government Election Official Results 2014 November 18......Page 4

ADVANCE VOTING OPPORTUNITIES OFFICIAL RESULTS

In compliance with the provisions of Bylaw No. 13361, cited as "Burnaby Advance Voting Opportunities Bylaw 2014" Advance Voting Opportunities for the Local Government Election were held between 8:00 a.m. and 8:00 p.m. Elector turnout for the Advance Voting Opportunities was as follows:

Advance Voting Opportunities	Saturday Nov. 01	Wednesday Nov. 05	Saturday Nov. 08	Total
Shadbolt Centre for the Arts	328	201	319	848
Edmonds Community Centre	664	391	583	1,638
Brentwood Mall	554	446	678	1,678
Lougheed Mall	283	353	425	1,061
Metrotown Mall	N/A	903	848	1,751
Totals	1,829	2,294	2,853	6,976

The elector turnout for the previous three Local Government Elections was as follows:

2005 - 1,599

2008 - 2,641

2011 - 3,460

SPECIAL VOTING OPPORTUNITIES OFFICIAL RESULTS

Except where otherwise noted, the following Special Voting Opportunities were held on 2014 November 04:

S.V.O. #1 Attended:

- 1. Amica at Rideau Manor, 1850 Rosser Avenue
- 2. Fellburn Care Centre, 6050 E. Hastings Street
- 3. Seton Villa, 3755 McGill Street
- 4. Swedish Assisted Living Residence, 7230 Halifax Street
- 5. Swedish Canadian Manor, 1802/1812 Duthie Avenue, 7250 Halifax Street

S.V.O. #2 Attended:

- 1. Carlton Gardens Care Centre, 4108 Norfolk Street
- 2. Courtyard Terrace, 3730 Burke Street
- 3. Dania Home, Lodge and Manor, 4035/4155/4279 Norland Avenue
- 4. Fair Haven United Church, 7557 Sussex, 4351 Rumble Street
- 5. Finnish Manor Personal Care Home, 3460/3462 Kalyk Avenue
- 6. St. Michael's Centre, 7451 Sussex Avenue
- 7. Willingdon Park Hospital, 4435 Grange Street

From: Chief Election Officer

Re: 2014 Local Government Election Official Results 2014 November 18......Page 5

S.V.O. #3 Attended:

- 1. George Derby Centre, 7550 Cumberland Street
- 2. Harmony Court Centre and Estate, 7195/7197 Canada Way
- 3. Liberty Place, 7899 17th Avenue
- 4. New Vista Society, 7550 Rosewood Street
- 5. Nikkei Home, 6680 Southoaks Crescent
- 6. Normanna Rest Home, 7725 4th Street

Mobile – Voting Place #36 Attended:

1. Burnaby General Hospital, 3935 Kincaid Street – 2014 November 15

TOTAL Ballots cast at Special Voting Opportunities: 309

Voter turnout for the Special Voting Opportunities for previous Local Government Elections was as follows:

2011	355	1996	702
2008	379	1993	783
2005	422	1990	788
2002	545	1987	662
1999	520		

From: Chief Election Officer

Re: 2014 Local Government Election Official Results 2014 November 18......Page 6

TOTAL NUMBER OF BALLOTS FOR RESIDENT AND NON-RESIDENT PROPERTY ELECTORS BY VOTING PLACE

The following is a statement for the 2014 Local Government Election showing the respective number of eligible resident electors and non-resident property electors who cast their ballot at each Voting Place.

Votin	g Places	Resident	Non-Resident
1		1 404	
1.	Gilmore Avenue Community School		_
2.	Rosser Elementary School		l
3.	Capitol Hill Elementary School		
4.	Westridge Elementary School		
5.	Kitchener Elementary School		
6.	Alpha Secondary School		1
7.	Brentwood Mall	,	
8.	Burnaby North Secondary School		1
9.	Parkcrest Elementary School	861	
10.	Lochdale Community School	700	
11.	Sperling Elementary School	931	
12.	Forest Grove Elementary School	919	
13.	Stoney Creek Community School	704	2
14.	Cascade Heights Elementary School	1,264	
15.	Shadbolt Centre for the Arts	1,107	2
16.	Seaforth Elementary School	822	
17.	Lougheed Mall	1,451	1
18.	Inman Elementary School	833	2
19.	Chaffey-Burke Elementary School	765	
20.	Bonsor Recreation Complex	1,139	
21.	Metrotown Mall	1,675	
22.	Marlborough Elementary School	1,090	
23.	Brantford Elementary School	438	
24.	Morley Elementary School	651	
25.	Lakeview Elementary School	432	
26.	Armstrong Elementary School	968	
27.	Suncrest Elementary School		
28.	South Slope Elementary School		
29.	Nelson Elementary School		
30.	Windsor Elementary School		1

From: Chief Election Officer

Re: 2014 Local Government Election Official Results 2014 November 18......Page 7

Voti	ng Places		Resident	Non-Resident
31.	Clinton	Elementary School	1,146	
32.	Edmon	ls Community Centre	2,708	
33.	Taylor l	Park Elementary	743	
34.	Univers	ity Highlands Elementary	283	
35.	Second	Street Community School	959	
36.	Mobile	and Special Voting Opportunities		
	S.V	O. #1	138	
	S.V	.O. #2	69	
	S.V	.O. #3	79	
	Bur	naby General Hospital	23	
	Advanc	e Voting Opportunities (November 01	, 05 & 08)	
	07	Brentwood Mall	1,678	
	15	Shadbolt Centre for the Arts	848	
	17	Lougheed Mall	1,060	1
	21	Metrotown Mall (Nov. 05 & 08)	1,750	1
	32	Edmonds Community Centre	1,638	
	TO'	TAL BALLOTS CAST	41 481	13

2014 LOCAL GOVERNMENT ELECTION COMPARISON WITH 2005, 2008 and 2011

The following statement from the 2005, 2008 and 2011 elections compares, by voting place the number of Registered Voters, Numbers Voted (persons who voted) and the Percentage of Voters. In 2014 with the introduction of 'Vote Anywhere', the number of Voters per Voting Place is compared to the number of total registered electors in Burnaby, providing the percentage of voters per location.

			2005			2008					2011				2014		
	VOTING PLACE	RV	NV	%	RV	NV	%		VOTING PLACE	RV	NV	%		VOTING PLACE	NV	RV	% of total Voters
1	Gilmore Ave Comm. School	3,679	992	26.96	3,648	968	26.54%	1	Gilmore Ave Comm. School	3,639	965	26.52%	1	Gilmore Ave Comm. School	1,404		0.98%
2	Rosser Elementary School	2,458	711	28.93	2,518	610	24.23%	2	Rosser Elementary School	2,616	653	24.96%	2	Rosser Elementary School	668		0.47%
3	Capitol Hill Elem. School	3,373	940	27.87	3,427	817	23.84%	3	Capitol Hill Elem. School	3,431	833	24.28%	3	Capitol Hill Elem. School	1,075		0.75%
4	Westridge Elem. School	3,671	777	21.17	4,453	889	19.96%	4	Westridge Elem. School	4,554	853	18.73%	4	Westridge Elem. School	729		0.51%
5	Kitchener Elem. School	4,863	1,110	22.83	6,170	1,133	18.36%	5	Kitchener Elem. School	7,040	1,167	16.58%	5	Kitchener Elem. School	1,023		0.71%
6	Alpha Secondary School	3,517	880	25.02	3,492	817	23.40%	6	Alpha Secondary School	3,550	810	22.82%	6	Alpha Secondary School	1,191		0.83%
7	Brentwood Park Elem. Sch.	3,338	871	26.09	3,479	774	22.25%	7	Brentwood Park Elem. Sch.	4,361	921	21.12%	7	Brentwood Mall	1,795	naby	1.25%
8	Burnaby North Secondary	3,594	856	23.82	3,567	791	22.18%	8	Burnaby North Secondary	3,587	779	21.72%	8	Burnaby North Secondary	904	n Bur	0.63%
9	Parkcrest Elem. School	3,846	1,165	30.29	3,979	1,049	26.36%	9	Parkcrest Elem. School	4,215	1,024	24.29%	9	Parkcrest Elem. School	861	ters i	0.60%
10	Lochdale Comm. School	3,669	873	23.79	3,799	778	20.48%	10	Lochdale Comm. School	3,796	824	21.71%	10	Lochdale Comm. School	700	od Vc	0.49%
11	Sperling Ave. Elem. Sch.	4,137	1,063	25.70	4,233	916	21.64%	11	Sperling Ave. Elem. Sch.	4,272	922	21.58%	11	Sperling Ave. Elem. Sch.	931	Total Number of Registered Voters in Burnaby	0.65%
12	Forest Grove Elem. School	2,789	787	28.22	2,896	654	22.58%	12	Forest Grove Elem. School	2,975	712	23.93%	12	Forest Grove Elem. School	919	of Reç	0.64%
13	Stoney Creek Comm. Sch.	3,192	771	24.15	3,465	710	20.49%	13	Stoney Creek Comm. Sch.	3,529	751	21.28%	13	Stoney Creek Comm. Sch.	706	nbero	0.49%
14	Cascade Heights Elem.	4,647	1,074	23.11	4,621	1,112	24.06%	14	Cascade Heights Elem.	4,815	1,020	21.18%	14	Cascade Heights Elem.	1,264	I Nun	0.88%
15	Burnaby Central Secondary	8,063	1,993	24.72	8,333	1,834	22.01%	15	Shadbolt Ctr. for the Arts **	8,582	1,700	21.19%	15	Shadbolt Centre for the Arts	1,109	Tota	0.77%
16	Seaforth Elementary School	2,826	962	34.04	2,831	803	28.36%	16	Seaforth Elementary School	2,896	820	28.31%	16	Seaforth Elementary School	822		0.57%
17	Cameron Road Elementary	5,990	969	16.18	6,242	840	13.46%	17	Cameron Road Elementary	6,703	982	14.65%	17	Lougheed Mall	1,452		1.01%
18	Inman Elementary School	3,606	905	25.10	3,810	915	24.02%	18	Inman Elementary School	3,914	939	23.99%	18	Inman Elementary School	835		0.58%
19	Chaffey-Burke Elementary	4,464	924	20.70	4,638	875	18.87%	19	Chaffey-Burke Elementary	4,662	840	18.02%	19	Chaffey-Burke Elementary	765		0.53%
20	Bonsor Recreation Complex	3,607	637	17.66	3,984	583	14.63%	20	Bonsor Recreation Complex	3,964	545	13.75%	20	Bonsor Recreation Complex	1,139		0.79%
21	Maywood Elementary	5,144	959	18.64	5,254	878	16.71%	21	Maywood Elementary	5,244	888	16.93%	21	Metropolis at Meterotown	1,675		1.17%

													Lynne Axford CHIEF ELECTION OFFICER				
													Lv	nne Axford			
														Lynne axford	£		
	NV - Numbers Voted													s is provided for the info		of Counc	il.
	RV - Registered Voters	•															
				. ,					trotown Mall replace Maywood			4		ance Voting Opportunities in			
	hadbolt Centre for the Arts repl				•				igheed Mall replaced Camero					versity Highlands replaced Ed		,	
	TOTALS yne Creek Secondary replaced	131,653	·	25.57	139,340 v School ii		23.49%	*Bre	TOTALS ntwood Mall replaced Brentwo	146,123 ood Park in	34,035	23.29%		TOTALS Nor Park replaced Byrne Cree	41,494 k Seconda	143,489	28.92%
	Special Voting Opportunity	-	422	-	-	379	- 02 400/	37	Special Voting Opportunity	- 146 400	355			Special Voting Opportunity	309	142 400	0.22%
	Advanced Poll (Combined)	-	1,599	-	-	2,641	-	36	Advanced Poll (Combined)	-	3,460	-		Advanced Poll (combined)	6,976		4.86%
35	Second St. Comm. School	3,496	949	27.15	3,541	943	26.63%	35	Second St. Comm. School	3,804	958	25.18%	35	Second St. Comm. School	959		0.67%
34	Edmonds Comm. School	3,849	830	21.56	3,785	793	20.95%	34	Edmonds Comm. School	3,954	806	20.38%	34	Univ. Highlands Elem. Sch.*	283		0.20%
33	Byrne Creek Secondary*	6,670	1,217	18.25	7,460	1,225	16.42%	33	Byrne Creek Secondary*	8,077	1,403	17.37%	33	Taylor Park Elementary*	743	Total Number of	0.52%
32	Edmonds Community Ctr.	3,819	614	16.08	4,622	657	14.21%	32	Edmonds Community Ctr.	5,318	790	14.86%	32	Edmonds Communtiy Ctr.	2,708	Jump	1.89%
31	Clinton Elementary School	3,321	1,068	32.16	3,517	1,020	29.00%	31	Clinton Elementary School	3,680	988	26.85%	31	Clinton Elementary School	1,146		0.80%
30	Windsor Elementary School	2,881	528	18.33	3,342	533	15.95%	30	Windsor Elementary School	3,851	599	15.55%	30	Windsor Elementary School	591	Regis	0.41%
29	Nelson Elementary School	2,619	754	28.79	2,806	821	29.26%	29	Nelson Elementary School	2,863	695	24.28%	29	Nelson Elementary School	875	tered	0.61%
28	South Slope Elem. School	3,183	1,024	32.17	3,179	928	29.19%	28	South Slope Elem. School	3,307	870	26.31%	28	South Slope Elem. School	639	Vote	0.45%
27	Suncrest Elementary School	1,357	500	36.85	1,406	402	28.59%	27	Suncrest Elementary School	1,436	430	29.94%	27	Suncrest Elementary School	719	Registered Voters in Burnaby	0.50%
26	Armstrong Elem. School	4,407	1,040	23.60	4,541	943	20.77%	26	Armstrong Elem. School	4,665	996	21.35%	26	Armstrong Elem. School	968	3urna	0.67%
25	Lakeview Elem. School	1,756	434	24.72	1,721	367	21.32%	25	Lakeview Elem. School	1,718	403	23.46%	25	Lakeview Elem. School	432	by	0.30%
24	Morley Elementary School	3,266	905	27.71	3,435	828	24.10%	24	Morley Elementary School	3,584	819	22.85%	24	Morley Elementary School	651		0.45%
23	Brantford Elem. School	3,176	731	23.02	3,518	718	20.41%	23	Brantford Elem. School	3,701	736	19.89%	23	Brantford Elem. School	438		0.31%
22	Marlborough Elem. School	3,380	834	24.68	3,628	783	21.58%	22	Marlborough Elem. School	3,820	779	20.39%	22	Marlborough Elem. School	1,090		0.76%



MAYOR AND COUNCILLORS

REPORT OF THE CHIEF ELECTION OFFICER LOCAL GOVERNMENT ELECTION – 2014 NOVEMBER 15

Attached hereto are statements showing the Election Results by Voting Place for each candidate for the Offices of Mayor, Councillor and School Trustee, and the Parks Community Opinion Questions. The following statements compile data from Municipal VoterView (MVV), the electronic voter strike-off system used during the 2014 Local Government Election.

This is provided for the information of Council.

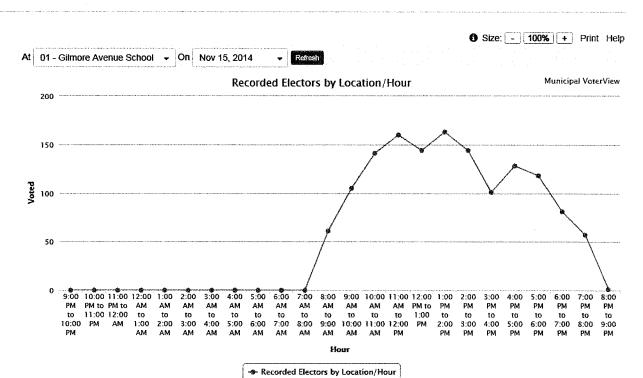
Respectfully submitted,

Lynne Axford

CHIEF ELECTION OFFICER

Lynne axford

Voting Location	Hour	Voted
01 - Gilmore Avenue School	8:00 AM to 9:00 AM	61
01 - Gilmore Avenue School	9:00 AM to 10:00 AM	105
01 - Gilmore Avenue School	10:00 AM to 11:00 AM	141
01 - Gilmore Avenue School	11:00 AM to 12:00 PM	160
01 - Gilmore Avenue School	12:00 PM to 1:00 PM	144
01 - Gilmore Avenue School	1:00 PM to 2:00 PM	163
01 - Gilmore Avenue School	2:00 PM to 3:00 PM	144
01 - Gilmore Avenue School	3:00 PM to 4:00 PM	101
01 - Gilmore Avenue School	4:00 PM to 5:00 PM	128
01 - Gilmore Avenue School	5:00 PM to 6:00 PM	118
01 - Gilmore Avenue School	6:00 PM to 7:00 PM	81
01 - Gilmore Avenue School	7:00 PM to 8:00 PM	57
01 - Gilmore Avenue School	8:00 PM to 9:00 PM	.1
	TOTAL	1,404

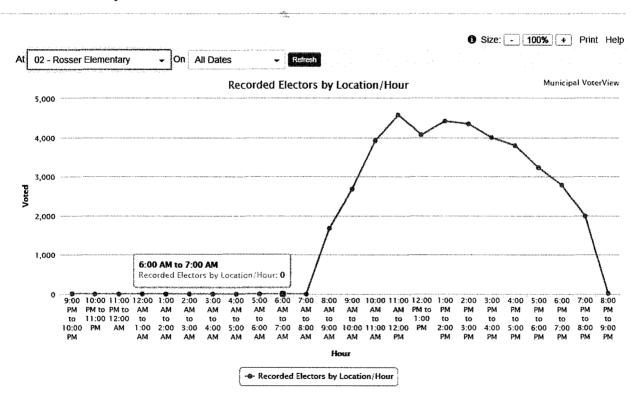


01 - Gilmore Avenue School

LastName	FirstName	Position	Votes
CORRIGAN	Derek	Office of Mayor	1003
GUNG	Sylvia	Office of Mayor	9
GUPTA	Raj	Office of Mayor	8
HANCOTT	Daren	Office of Mayor	301
HUTTON	Allen	Office of Mayor	27
VOTES	OVER	Office of Mayor	2
VOTES	UNDER	Office of Mayor	15
CALENDINO	Pietro	Office of Councillor	922
CHAN	Jason	Office of Councillor	373
DHALIWAL	Sav	Office of Councillor	764
HANCOTT	Linda	Office of Councillor	399
HARTNEY	Matthew V.	Office of Councillor	383
JEYACHANDRAN	Shakila	Office of Councillor	245
JOHNSTON	Dan	Office of Councillor	840
JORDAN	Colleen	Office of Councillor	795
KANG	Anne	Office of Councillor	759
KUAH	Jeff	Office of Councillor	78
KVENICH	Nick	Office of Councillor	326
LAU	Charter	Office of Councillor	275
MCDONELL	Paul	Office of Councillor	784
POWER	Ray	Office of Councillor	328
TAO	Tom	Office of Councillor	101
VOLKOW	Nick	Office of Councillor	745
VOTES	OVER	Office of Councillor	16
VOTES	UNDER	Office of Councillor	1982
WANG	James .	Office of Councillor	669
WARD	Helen	Office of Councillor	440
BEECROFT	Janice	Office of School Trustee	451
BURTON	Ron	Office of School Trustee	878
CHEN	Katrina	Office of School Trustee	783
CHIA	Meiling	Office of School Trustee	665
HAYES	Larry	Office of School Trustee	820
ISHAK	Elias	Office of School Trustee	163
LEUNG	Heather	Office of School Trustee	386
NARANG	Baljinder K.	Office of School Trustee	657
PANDHER	Harman S.	Office of School Trustee	641
PARENTE	Maria A.	Office of School Trustee	441
SEEBARAN	Ben	Office of School Trustee	327
TONG	Keith	Office of School Trustee	296
VOTES	OVER	Office of School Trustee	7
VOTES	UNDER	Office of School Trustee	2104
WONG	Gary	Office of School Trustee	729
ZUMPANO	Franca	Office of School Trustee	473
Bonsor Park	'NO'	Bonsor Park	81

GUNG	Sylvia	Office of Mayor	9
Bonsor Park	'YES'	Bonsor Park	1077
VOTES	OVER	Bonsor Park	0
VOTES	UNDER	Bonsor Park	245
Cottonwood Park/Brunette-Fr	as 'NO'	Cottonwood Park/Brunette-Fraser Greenway	98
Cottonwood Park/Brunette-Fr	as 'YES'	Cottonwood Park/Brunette-Fraser Greenway	1095
VOTES	O V ER	Cottonwood Park/Brunette-Fraser Greenway	0
VOTES	UNDER	Cottonwood Park/Brunette-Fraser Greenway	210
Stride Avenue Ravine Park	'NO'	Stride Avenue Ravine Park	103
Stride Avenue Ravine Park	'YES'	Stride Avenue Ravine Park	1075
VOTES	OVER	Stride Avenue Ravine Park	0
VOTES	UNDER	Stride Avenue Ravine Park	225
VOTES	OVER	Westridge/Lou Moro Park	1
VOTES	UNDER	Westridge/Lou Moro Park	224
Westridge/Lou Moro Park	'NO'	Westridge/Lou Moro Park	109
Westridge/Lou Moro Park	'YES'	Westridge/Lou Moro Park	1069
VOTES	OVER	Willingdon Heights Park	0
VOTES	UNDER	Willingdon Heights Park	149
Willingdon Heights Park	'NO'	Willingdon Heights Park	64
Willingdon Heights Park	'YES'	Willingdon Heights Park	1190

Voting Location	Hour	Voted
02 - Rosser Elementary	8:00 AM to 9:00 AM	23
02 - Rosser Elementary	9:00 AM to 10:00 AM	53
02 - Rosser Elementary	10:00 AM to 11:00 AM	99
02 - Rosser Elementary	11:00 AM to 12:00 PM	71
02 - Rosser Elementary	12:00 PM to 1:00 PM	63
02 - Rosser Elementary	1:00 PM to 2:00 PM	70
02 - Rosser Elementary	2:00 PM to 3:00 PM	69
02 - Rosser Elementary	3:00 PM to 4:00 PM	47
02 - Rosser Elementary	4:00 PM to 5:00 PM	57
02 - Rosser Elementary	5:00 PM to 6:00 PM	35
02 - Rosser Elementary	6:00 PM to 7:00 PM	40
02 - Rosser Elementary	7:00 PM to 8:00 PM	40
02 - Rosser Elementary	8:00 PM to 9:00 PM	1
entral programme de la company de la comp Entral de la company de la	TOTAL	668



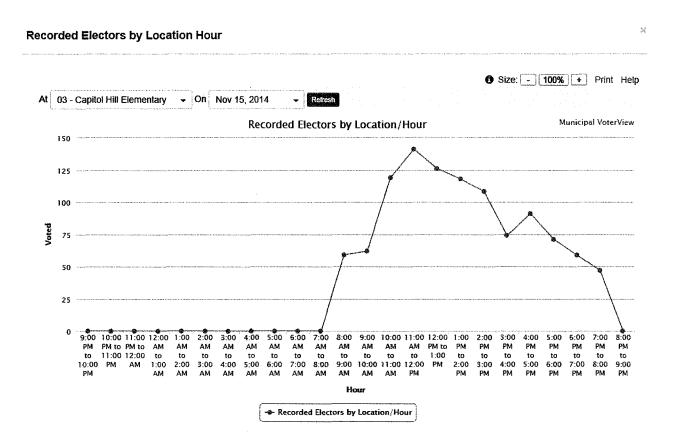
02 - Rosser Elementary

CHANG CORRIGAN GUNG GUPTA HANCOTT HUTTON VOTES VOTES CALENDINO CHAN DHALIWAL HANCOTT	Helen Hee Soon Derek Sylvia Raj Daren Allen OVER UNDER Pietro Jason Sav	Office of Mayor Office of Councillor	37 480 7 5 124 8 1 6
GUNG GUPTA HANCOTT HUTTON VOTES VOTES CALENDINO CHAN DHALIWAL	Sylvia Raj Daren Allen OVER UNDER Pietro Jason	Office of Mayor Office of Councillor	7 5 124 8 1 6
GUPTA HANCOTT HUTTON VOTES VOTES CALENDINO CHAN DHALIWAL	Raj Daren Allen OVER UNDER Pietro Jason	Office of Mayor Office of Councillor	5 124 8 1 6
HANCOTT HUTTON VOTES VOTES CALENDINO CHAN DHALIWAL	Daren Allen OVER UNDER Pietro Jason	Office of Mayor Office of Mayor Office of Mayor Office of Mayor Office of Councillor	124 8 1 6
HUTTON VOTES VOTES CALENDINO CHAN DHALIWAL	Allen OVER UNDER Pietro Jason	Office of Mayor Office of Mayor Office of Mayor Office of Councillor	8 1 6
VOTES VOTES CALENDINO CHAN DHALIWAL	OVER UNDER Pietro Jason	Office of Mayor Office of Mayor Office of Councillor	6
VOTES CALENDINO CHAN DHALIWAL	UNDER Pietro Jason	Office of Mayor Office of Councillor	6
CALENDINO CHAN DHALIWAL	Pietro Jason	Office of Councillor	
CHAN DHALIWAL	Jason		
DHALIWAL		Office of Councillar	444
	Sav	Office of Councillor	195
HANCOTT	y wat in the same of the same	Office of Councillor	362
	Linda	Office of Councillor	201
HARTNEY	Matthew V.	Office of Councillor	159
JEYACHANDRAN	Shakila	Office of Councillor	102
JOHNSTON	Dan	Office of Councillor	402
JORDAN	Colleen	Office of Councillor	385
KANG	Anne	Office of Councillor	376
KUAH	Jeff	Office of Councillor	43
KVENICH	Nick	Office of Councillor	148
LAU	Charter	Office of Councillor	138
MCDONELL	Paul	Office of Councillor	364
POWER	Ray	Office of Councillor	160
TAO	Tom	Office of Councillor	59
VOLKOW	Nick	Office of Councillor	338
VOTES	OVER	Office of Councillor	8
VOTES	UNDER	Office of Councillor	897
WANG	James	Office of Councillor	356
WARD	Helen	Office of Councillor	207
BEECROFT	Janice	Office of School Trustee	209
BURTON	Ron	Office of School Trustee	440
CHEN	Katrina	Office of School Trustee	406
CHIA	Meiling	Office of School Trustee	339
HAYES	Larry	Office of School Trustee	388
ISHAK	Elias	Office of School Trustee	92
LEUNG	Heather	Office of School Trustee	188
NARANG	Baljinder K.	Office of School Trustee	334
PANDHER	Harman S.	Office of School Trustee	325
PARENTE	Maria A.	Office of School Trustee	197
SEEBARAN	Ben	Office of School Trustee	133
TONG	Keith	Office of School Trustee	174
VOTES	OVER	Office of School Trustee	0
VOTES	UNDER	Office of School Trustee	873
WONG	Gary	Office of School Trustee	384
ZUMPANO	Franca	Office of School Trustee	194

02 - Rosser Elementary

LastName	FirstName	Position	Votes
Bonsor Park	'NO'	Bonsor Park	44
Bonsor Park	'YES'	Bonsor Park	466
VOTES	OVER	Bonsor Park	0
VOTES	UNDER	Bonsor Park	158
Cottonwood Park/Brunette-Fras	ser ('NO'	Cottonwood Park/Brunette-Fraser Greenway	56
Cottonwood Park/Brunette-Fras	ser ('YES'	Cottonwood Park/Brunette-Fraser Greenway	466
VOTES	OVER	Cottonwood Park/Brunette-Fraser Greenway	0
VOTES	UNDER	Cottonwood Park/Brunette-Fraser Greenway	146
Stride Avenue Ravine Park	'NO'	Stride Avenue Ravine Park	44
Stride Avenue Ravine Park	'YES'	Stride Avenue Ravine Park	470
VOTES	OVER	Stride Avenue Ravine Park	0
VOTES	UNDER	Stride Avenue Ravine Park	154
VOTES	OVER	Westridge/Lou Moro Park	0
VOTES	UNDER	Westridge/Lou Moro Park	152
Westridge/Lou Moro Park	'NO'	Westridge/Lou Moro Park	47
Westridge/Lou Moro Park	'YES'	Westridge/Lou Moro Park	469
VOTES	OVER	Willingdon Heights Park	
VOTES	UNDER	Willingdon Heights Park	114
Willingdon Heights Park	'NO'	Willingdon Heights Park	32
Willingdon Heights Park	'YES'	Willingdon Heights Park	521

Voting Location	Hour	Voted
03 - Capitol Hill Elementary	8:00 AM to 9:00 AM	59
03 - Capitol Hill Elementary	9:00 AM to 10:00 AM	62
03 - Capitol Hill Elementary	10:00 AM to 11:00 AM	119
03 - Capitol Hill Elementary	11:00 AM to 12:00 PM	141
03 - Capitol Hill Elementary	12:00 PM to 1:00 PM	126
03 - Capitol Hill Elementary	1:00 PM to 2:00 PM	118
03 - Capitol Hill Elementary	2:00 PM to 3:00 PM	108
03 - Capitol Hill Elementary	3:00 PM to 4:00 PM	74
03 - Capitol Hill Elementary	4:00 PM to 5:00 PM	91
03 - Capitol Hill Elementary	5:00 PM to 6:00 PM	71
03 - Capitol Hill Elementary	6:00 PM to 7:00 PM	59:
03 - Capitol Hill Elementary	7:00 PM to	8:00 PM 47
	TOTAL	1,075



03 - Capitol Hill Elementary

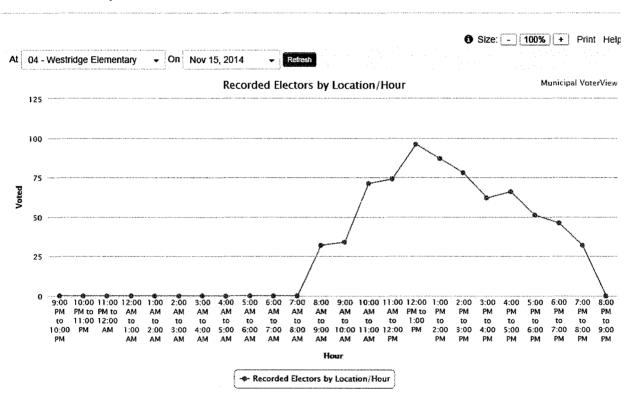
LastName	FirstName	Position	Votes
CHANG	Helen Hee Soon	Office of Mayor	42
CORRIGAN	Derek	Office of Mayor	772
GUNG	Sylvia	Office of Mayor	8
GUPTA	Raj	Office of Mayor	12
HANCOTT	Daren	Office of Mayor	214
HUTTON	Allen	Office of Mayor	17
VOTES	OVER	Office of Mayor	0
VOTES	UNDER	Office of Mayor	11
CALENDINO	Pietro	Office of Councillor	668
CHAN	Jason	Office of Councillor	301
DHALIWAL	Sav	Office of Councillor	575
HANCOTT	Linda	Office of Councillor	318
HARTNEY	Matthew V.	Office of Councillor	271
JEYACHANDRAN	Shakila	Office of Councillor	188
JOHNSTON	Dan	Office of Councillor	633
JORDAN	Colleen	Office of Councillor	608
KANG	Anne	Office of Councillor	594
KUAH	Jeff	Office of Councillor	61
KVENICH	Nick	Office of Councillor	247
LAU	Charter	Office of Councillor	214
MCDONELL	Paul	Office of Councillor	581
POWER	Ray	Office of Councillor	267
TAO	Tom	Office of Councillor	101
VOLKOW	Nick	Office of Councillor	547
VOTES	OVER	Office of Councillor	8
VOTES	UNDER	Office of Councillor	1557
WANG	James	Office of Councillor	551
WARD	Helen	Office of Councillor	318
BEECROFT	Janice	Office of School Trustee	367
BURTON	Ron	Office of School Trustee	660
CHEN	Katrina	Office of School Trustee	599
CHIA	Meiling	Office of School Trustee	503
HAYES	Larry	Office of School Trustee	634
ISHAK	Elias	Office of School Trustee	124
LEUNG	Heather	Office of School Trustee	306
NARANG	Baljinder K.	Office of School Trustee	517
PANDHER	Harman S.	Office of School Trustee	494
PARENTE	Maria A.	Office of School Trustee	322
SEEBARAN	Ben	Office of School Trustee	246
TONG	Keith	Office of School Trustee	240
VOTES	OVER	Office of School Trustee	201

VOTES	UNDER	Office of School Trustee	1579
WONG	Gary	Office of School Trustee	578
ZUMPANO	Franca	Office of School Trustee	328

03 - Capitol Hill Elementary

LastName Position		Votes	
Bonsor Park	'NO'	Bonsor Park	89
Bonsor Park	'YES'	Bonsor Park	795
VOTES	OVER	Bonsor Park	0
VOTES	UNDER	Bonsor Park	192
Cottonwood Park/Brunette-Fr	as 'NO'	Cottonwood Park/Brunette-Fraser Greenway	91
Cottonwood Park/Brunette-Fr	as 'YES'	Cottonwood Park/Brunette-Fraser Greenway	815
VOTES	OVER	Cottonwood Park/Brunette-Fraser Greenway	0
VOTES	UNDER	Cottonwood Park/Brunette-Fraser Greenway	170
Stride Avenue Ravine Park	'NO'	Stride Avenue Ravine Park	89
Stride Avenue Ravine Park	'YES'	Stride Avenue Ravine Park	817
VOTES	OVER	Stride Avenue Ravine Park	0
VOTES	UNDER	Stride Avenue Ravine Park	170
VOTES	OVER	Westridge/Lou Moro Park	0
VOTES	UNDER	Westridge/Lou Moro Park	171
Westridge/Lou Moro Park	'NO'	Westridge/Lou Moro Park	86
Westridge/Lou Moro Park	'YES'	Westridge/Lou Moro Park	819
VOTES	OVER	Willingdon Heights Park	0
VOTES	UNDER	Willingdon Heights Park	139
Willingdon Heights Park	'NO'	Willingdon Heights Park	68
Willingdon Heights Park	'YES'	Willingdon Heights Park	869

	Voting Location	Hour	Voted
	04 - Westridge Elementary	8:00 AM to 9:00 AM	32
The continues at the stage of the stage of the	04 - Westridge Elementary	9:00 AM to 10:00 AM	34
	04 - Westridge Elementary	10:00 AM to 11:00 AM	71
TO CHANGE DE DARRECTON EN ENVERSE COMPLINA A PA	04 - Westridge Elementary	11:00 AM to 12:00 PM	74
	04 - Westridge Elementary	12:00 PM to 1:00 PM	96
The Company of the Co	04 - Westridge Elementary	1:00 PM to 2:00 PM	87
	04 - Westridge Elementary	2:00 PM to 3:00 PM	78
	04 - Westridge Elementary	3:00 PM to 4:00 PM	62
	04 - Westridge Elementary	4:00 PM to 5:00 PM	66
The state of the s	04 - Westridge Elementary	5:00 PM to 6:00 PM	51
113	04 - Westridge Elementary	6:00 PM to 7:00 PM	46
	04 - Westridge Elementary	7:00 PM to 8:00 PM	32
		TOTAL	729



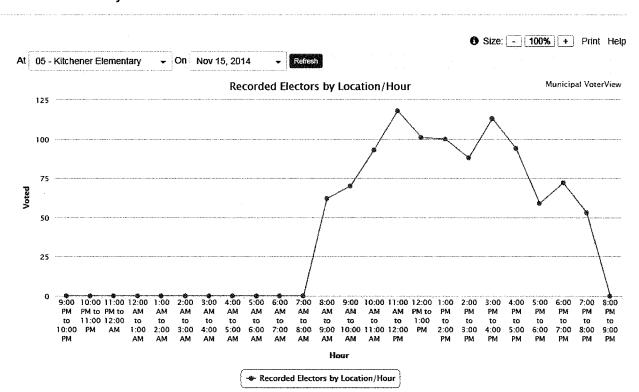
04 - Westridge Elementary

LastName	FirstName	Position	Votes
CHANG	Helen Hee Soon	Office of Mayor	26
CORRIGAN	Derek	Office of Mayor	522
GUNG	Sylvia	Office of Mayor	3
GUPTA	Raj	Office of Mayor	7
HANCOTT	Daren	Office of Mayor	146
HUTTON	Allen	Office of Mayor	19
VOTES	OVER	Office of Mayor	3
VOTES	UNDER	Office of Mayor	4
CALENDINO	Pietro	Office of Councillor	447
CHAN	Jason	Office of Councillor	217
DHALIWAL	Sav	Office of Councillor	374
HANCOTT	Linda	Office of Councillor	239
HARTNEY	Matthew V.	Office of Councillor	207
JEYACHANDRAN	Shakila	Office of Councillor	126
JOHNSTON	Dan	Office of Councillor	403
JORDAN	Colleen	Office of Councillor	381
KANG	Anne	Office of Councillor	374
KUAH	Jeff	Office of Councillor	56
KVENICH	Nick	Office of Councillor	200
LAU	Charter	Office of Councillor	170
MCDONELL	Paul	Office of Councillor	378
POWER	Ray	Office of Councillor	184
TAO	Tom	Office of Councillor	['] 70
VOLKOW	Nick	Office of Councillor	355
VOTES	OVER	Office of Councillor	16
VOTES	UNDER	Office of Councillor	1068
WANG	James	Office of Councillor	326
WARD	Helen	Office of Councillor	249
BEECROFT	Janice	Office of School Trustee	250
BURTON	Ron	Office of School Trustee	428
CHEN	Katrina	Office of School Trustee	394
CHIA	Meiling	Office of School Trustee	315
HAYES	Larry	Office of School Trustee	403
ISHAK	Elias	Office of School Trustee	95
LEUNG	Heather	Office of School Trustee	229
NARANG	Baljinder K.	Office of School Trustee	317
PANDHER	Harman S.	Office of School Trustee	305
PARENTE	Maria A.	Office of School Trustee	237
SEEBARAN	Ben	Office of School Trustee	187
TONG	Keith	Office of School Trustee	197
VOTES	OVER	Office of School Trustee	14
VOTES	UNDER	Office of School Trustee	1131
WONG	Gary	Office of School Trustee	370
ZUMPANO	Franca	Office of School Trustee	238

04 - Westridge Elementary

LastName	FirstName	Position	Votes
Bonsor Park	'NO'	Bonsor Park	50
Bonsor Park	'YES'	Bonsor Park	550
VOTES	OVER	Bonsor Park	0
VOTES	UNDER	Bonsor Park	130
Cottonwood Park/Brunette-Fr	rae'NO'	Cottonwood Park/Brunette-Fraser Greenway	67
Cottonwood Park/Brunette-Fr	rat 'YES'	Cottonwood Park/Brunette-Fraser Greenway	553
VOTES	OVER	Cottonwood Park/Brunette-Fraser Greenway	0
VOTES	UNDER	Cottonwood Park/Brunette-Fraser Greenway	110
Stride Avenue Ravine Park	'NO'	Stride Avenue Ravine Park	70
Stride Avenue Ravine Park	'YES'	Stride Avenue Ravine Park	539
VOTES	OVER	Stride Avenue Ravine Park	0
VOTES	UNDER	Stride Avenue Ravine Park	121
VOTES	OVER	Westridge/Lou Moro Park	0
VOTES	UNDER	Westridge/Lou Moro Park	94
Westridge/Lou Moro Park	'NO'	Westridge/Lou Moro Park	59
Westridge/Lou Moro Park	'YES'	Westridge/Lou Moro Park	577
VOTES	OVER	Willingdon Heights Park	0
VOTES	UNDER	Willingdon Heights Park	97
Willingdon Heights Park	'NO'	Willingdon Heights Park	51
Willingdon Heights Park	'YES'	Willingdon Heights Park	582

Voting Location	Hour	Voted
05 - Kitchener Elementary	8:00 AM to 9:00 AM	62
05 - Kitchener Elementary	9:00 AM to 10:00 AM	70
05 - Kitchener Elementary	10:00 AM to 11:00 AM	93
05 - Kitchener Elementary	11:00 AM to 12:00 PM	118
05 - Kitchener Elementary	12:00 PM to 1:00 PM	101
05 - Kitchener Elementary	1:00 PM to 2:00 PM	100
05 - Kitchener Elementary	2:00 PM to 3:00 PM	88
05 - Kitchener Elementary	3:00 PM to 4:00 PM	113
05 - Kitchener Elementary	4:00 PM to 5:00 PM	94
05 - Kitchener Elementary	5:00 PM to 6:00 PM	59
05 - Kitchener Elementary	6:00 PM to 7:00 PM	72
05 - Kitchener Elementary	7:00 PM to 8:00 PM	53
	TOTAL	1023



05 - Kitchener Elementary

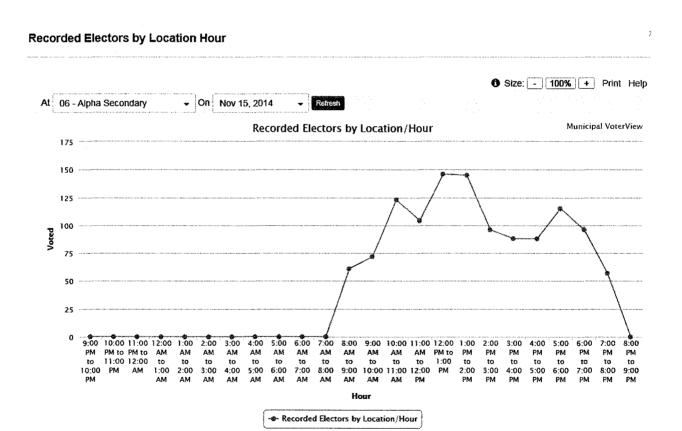
LastName	FirstName	Position	Votes
CHANG	Helen Hee Soon	Office of Mayor	47
CORRIGAN	Derek	Office of Mayor	742
gung	Sylvia	Office of Mayor	8
GUPTA	Raj	Office of Mayor	9
HANCOTT	Daren	Office of Mayor	179
HUTTON	Allen	Office of Mayor	21
VOTES	OVER	Office of Mayor	1
VOTES	UNDER	Office of Mayor	15
CALENDINO	Pietro	Office of Councillor	671
CHAN	Jason	Office of Councillor	285
DHALIWAL	Sav	Office of Councillor	520
HANCOTT	Linda	Office of Councillor	319
HARTNEY	Matthew V.	Office of Councillor	273
JEYACHANDRAN	Shakila	Office of Councillor	163
JOHNSTON	Dan	Office of Councillor	594
JORDAN	Colleen	Office of Councillor	562
KANG	Anne	Office of Councillor	549
KUAH	Jeff	Office of Councillor	67
KVENICH	Nick	Office of Councillor	244
LAU	Charter	Office of Councillor	209
MCDONELL	Paul	Office of Councillor	522
POWER	Ray	Office of Councillor	243
TAO	Tom	Office of Councillor	98
VOLKOW	Nick	Office of Councillor	516
VOTES	OVER	Office of Councillor	24
VOTES	UNDER	Office of Councillor	1531
WANG	James	Office of Councillor	481
WARD	Helen	Office of Councillor	305
BEECROFT	Janice	Office of School Trustee	338
BURTON	Ron	Office of School Trustee	642
CHEN	Katrina	Office of School Trustee	584
CHIA	Meiling	Office of School Trustee	464
HAYES	Larry	Office of School Trustee	613
ISHAK	Elias	Office of School Trustee	126
LEUNG	Heather	Office of School Trustee	309
NARANG	Baljinder K.	Office of School Trustee	466
PANDHER	Harman S.	Office of School Trustee	438
PARENTE	Maria A.	Office of School Trustee	348
SEEBARAN	Ben	Office of School Trustee	215
TONG	Keith	Office of School Trustee	246
VOTES	OVER	Office of School Trustee	14
VOTES	UNDER	Office of School Trustee	1438
WONG	Gary	Office of School Trustee	536
ZUMPANO	Franca	Office of School Trustee	377

05 - Kitchener Elementary

LastName Position		Votes	
'NO'	Bonsor Park	84	
'YES'	Bonsor Park	715	
OVER	Bonsor Park		
UNDER	Bonsor Park	222	
'NO'	Cottonwood Park/Brunette-Fraser Greenway	99	
'YES'	Cottonwood Park/Brunette-Fraser Greenway	720	
OVER	Cottonwood Park/Brunette-Fraser Greenway	0	
UNDER	Cottonwood Park/Brunette-Fraser Greenway	203	
'NO'	Stride Avenue Ravine Park	103	

'YES'	Stride Avenue Ravine Park	700	
OVER	Stride Avenue Ravine Park	0	
UNDER	Stride Avenue Ravine Park	219	
OVER	Westridge/Lou Moro Park	1	
UNDER	Westridge/Lou Moro Park	212	
'NO'	Westridge/Lou Moro Park	103	
'YES'	Westridge/Lou Moro Park	706	
	Willingdon Heights Park	0	
UNDER	Willingdon Heights Park	146	
'NO'	Willingdon Heights Park	67	
The second secon			
	'NO' 'YES' OVER UNDER 'NO' 'YES' UNDER 'NO' 'YES' OVER UNDER OVER UNDER OVER UNDER 'NO' 'YES' OVER UNDER	NO' Bonsor Park 'YES' Bonsor Park OVER Bonsor Park UNDER Bonsor Park 'NO' Cottonwood Park/Brunette-Fraser Greenway 'YES' Cottonwood Park/Brunette-Fraser Greenway OVER Cottonwood Park/Brunette-Fraser Greenway UNDER Cottonwood Park/Brunette-Fraser Greenway 'YES' Cottonwood Park/Brunette-Fraser Greenway 'NO' Stride Avenue Ravine Park 'YES' Stride Avenue Ravine Park UNDER Stride Avenue Ravine Park UNDER Stride Avenue Ravine Park UNDER Westridge/Lou Moro Park UNDER Westridge/Lou Moro Park 'NO' Westridge/Lou Moro Park 'YES' Westridge/Lou Moro Park 'YES' Westridge/Lou Moro Park 'YES' Westridge/Lou Moro Park UNDER Willingdon Heights Park UNDER Willingdon Heights Park	

	Voting Location	Hour	Voted
	06 - Alpha Secondary	8:00 AM to 9:00 AM	61
- Constitution of the State of Constitution of the Constitution of	06 - Alpha Secondary	9:00 AM to 10:00 AM	72
	06 - Alpha Secondary	10:00 AM to 11:00 AM	123
er kultur etkeleten (h. 1941-1944) girjanta girjanta girjantet birtiken berseke birtiken berseke birtiken bers	06 - Alpha Secondary	11:00 AM to 12:00 PM	104
	06 - Alpha Secondary	12:00 PM to 1:00 PM	146
TO LOUIS AND DEPOSIT OF THE PROPERTY OF THE PR	06 - Alpha Secondary	1:00 PM to 2:00 PM	145
	06 - Alpha Secondary	2:00 PM to 3:00 PM	96
en Constitut de district authorit augustic con et constitution en en constitution en en constitution de la serv	06 - Alpha Secondary	3:00 PM to 4:00 PM	88
	06 - Alpha Secondary	4:00 PM to 5:00 PM	88
STEERS STATE STATE OF THE STATE STAT	06 - Alpha Secondary	5:00 PM to 6:00 PM	115
	06 - Alpha Secondary	6:00 PM to 7:00 PM	96
e eta Milata Politara eta 1880 eta 1880 eta 1880 eta 1880 - 1880 eta 1880 - 1880 eta 1880 - 1880 eta 1880 - 18	06 - Alpha Secondary	7:00 PM to 8:00 PM	57
		TOTAL	1191



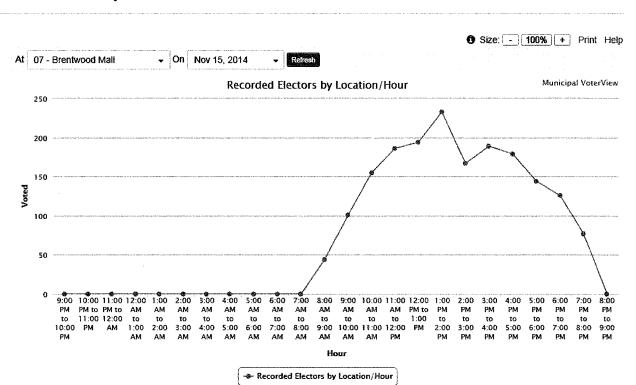
06 - Alpha Secondary

LastName	FirstName	Position	Votes
CHANG	Helen Hee Soon	Office of Mayor	66
CORRIGAN	Derek	Office of Mayor	759
GUNG	Sylvia	Office of Mayor	10
GUPTA	Raj	Office of Mayor	20
HANCOTT	Daren	Office of Mayor	285
HUTTON	Allen	Office of Mayor	23
VOTES	OVER	Office of Mayor	3
VOTES	UNDER	Office of Mayor	25
CALENDINO	Pietro	Office of Councillor	672
CHAN	Jason	Office of Councillor	457
DHALIWAL	Sav	Office of Councillor	536
HANCOTT	Linda	Office of Councillor	413
HARTNEY	Matthew V.	Office of Councillor	354
JEYACHANDRAN	Shakila	Office of Councillor	238
JOHNSTON	Dan	Office of Councillor	609
JORDAN	Colleen	Office of Councillor	566
KANG	Anne	Office of Councillor	593
KUAH	Jeff	Office of Councillor	98
KVENICH	Nick	Office of Councillor	330
LAU	Charter	Office of Councillor	348
MCDONELL	Paul	Office of Councillor	527
POWER	Ray	Office of Councillor	331
TAO	Tom	Office of Councillor	154
VOLKOW	Nick	Office of Councillor	488
VOTES	OVER	Office of Councillor	24
VOTES	UNDER	Office of Councillor	1837
WANG	James	Office of Councillor	514
WARD	Helen	Office of Councillor	439
BEECROFT	Janice	Office of School Trustee	445
BURTON	Ron	Office of School Trustee	619
CHEN	Katrina	Office of School Trustee	614
CHIA	Meiling	Office of School Trustee	485
HAYES	Larry	Office of School Trustee	596
ISHAK	Elias	Office of School Trustee	154
LEUNG	Heather	Office of School Trustee	414
NARANG	Baljinder K.	Office of School Trustee	459
PANDHER	Harman S.	Office of School Trustee	447
PARENTE	Maria A.	Office of School Trustee	447
SEEBARAN	Ben	Office of School Trustee	325
TONG	Keith	Office of School Trustee	375
VOTES	OVER	Office of School Trustee	42
VOTES	UNDER	Office of School Trustee	1894
WONG	Gary	Office of School Trustee	581
ZUMPANO	Franca	Office of School Trustee	440

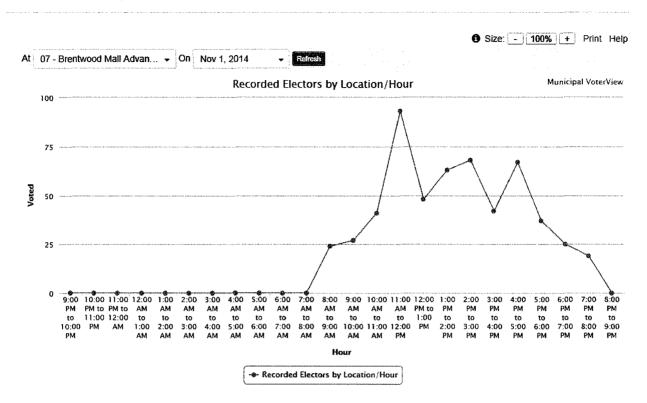
06 - Alpha Secondary

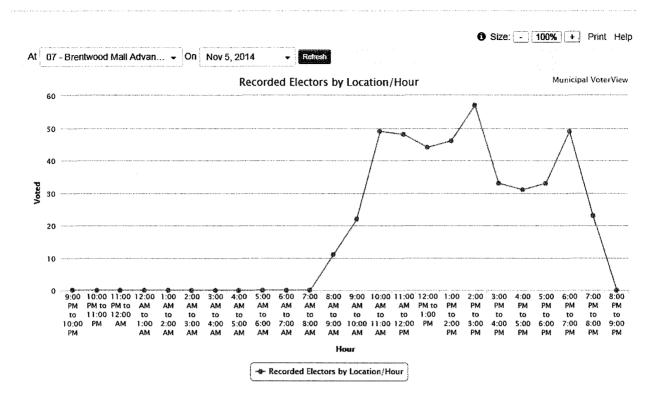
LastName	FirstName	Position	Votes
Bonsor Park	'NO'	Bonsor Park	101
Bonsor Park	'YES'	Bonsor Park	804
VOTES	OVER	Bonsor Park	1
VOTES	UNDER	Bonsor Park	285
Cottonwood Park/Brunette-Fi	ras 'NO'	Cottonwood Park/Brunette-Fraser Greenway	129
Cottonwood Park/Brunette-Fr	at 'YES'	Cottonwood Park/Brunette-Fraser Greenway	821
VOTES	OVER	Cottonwood Park/Brunette-Fraser Greenway	0
VOTES	UNDER	Cottonwood Park/Brunette-Fraser Greenway	241
Stride Avenue Ravine Park	'NO'	Stride Avenue Ravine Park	135
Stride Avenue Ravine Park	'YES'	Stride Avenue Ravine Park	799
VOTES	OVER	Stride Avenue Ravine Park	0
VOTES	UNDER	Stride Avenue Ravine Park	257
VOTES	OVER	Westridge/Lou Moro Park	0
VOTES	UNDER	Westridge/Lou Moro Park	255
Westridge/Lou Moro Park	'NO'	Westridge/Lou Moro Park	121
Westridge/Lou Moro Park	'YES'	Westridge/Lou Moro Park	815
VOTES	OVER	Willingdon Heights Park	0
VOTES	UNDER	Willingdon Heights Park	185
Willingdon Heights Park	'NO'	Willingdon Heights Park	84
Willingdon Heights Park	'YES'	Willingdon Heights Park	922

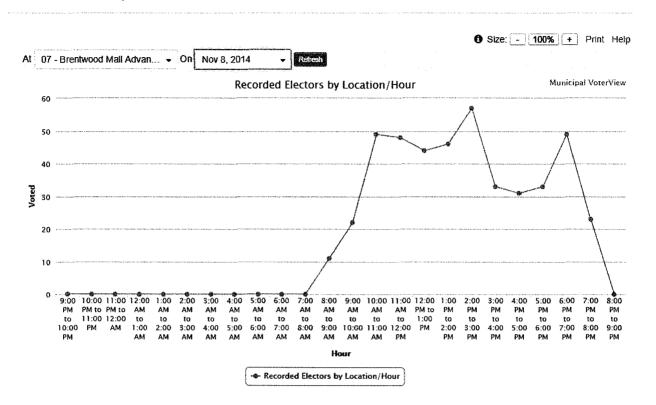
Voting Location	Hour	Voted
07 - Brentwood Mall	8:00 AM to 9:00 AM	44
07 - Brentwood Mall	9:00 AM to 10:00 AM	101
07 - Brentwood Mall	10:00 AM to 11:00 AM	155
07 - Brentwood Mall	11:00 AM to 12:00 PM	186
07 - Brentwood Mall	12:00 PM to 1:00 PM	194
07 - Brentwood Mall	1:00 PM to 2:00 PM	233
07 - Brentwood Mall	2:00 PM to 3:00 PM	167
07 - Brentwood Mall	3:00 PM to 4:00 PM	189
07 - Brentwood Mall	4:00 PM to 5:00 PM	179
07 - Brentwood Mall	5:00 PM to 6:00 PM	144
07 - Brentwood Mall	6:00 PM to 7:00 PM	126
07 - Brentwood Mall	7:00 PM to 8:00 PM	77
	TOTAL	1795



	Voting Location	Hour	Voted
	07 - Brentwood Mall Advance Nov 01	8:00 AM to 9:00 AM	24
	07 - Brentwood Mall Advance Nov 01	9:00 AM to 10:00 AM	27
	07 - Brentwood Mall Advance Nov 01	10:00 AM to 11:00 AM	41
	07 - Brentwood Mall Advance Nov 01	11:00 AM to 12:00 PM	93
	07 - Brentwood Mall Advance Nov 01	12:00 PM to 1:00 PM	48
	07 - Brentwood Mall Advance Nov 01	1:00 PM to 2:00 PM	63
	07 - Brentwood Mall Advance Nov 01	2:00 PM to 3:00 PM	68
	07 - Brentwood Mall Advance Nov 01	3:00 PM to 4:00 PM	42
	07 - Brentwood Mall Advance Nov 01	4:00 PM to 5:00 PM	67
	07 - Brentwood Mall Advance Nov 01	5:00 PM to 6:00 PM	37
	07 - Brentwood Mall Advance Nov 01	6:00 PM to 7:00 PM	25
TEL SECRE TEL EL EL ENERGE I	07 - Brentwood Mall Advance Nov 01	7:00 PM to 8:00 PM	19
	07 - Brentwood Mall Advance Nov 05	8:00 AM to 9:00 AM	11
erness to the second	07 - Brentwood Mall Advance Nov 05	9:00 AM to 10:00 AM	22
	07 - Brentwood Mall Advance Nov 05	10:00 AM to 11:00 AM	49
	07 - Brentwood Mall Advance Nov 05	11:00 AM to 12:00 PM	48
	07 - Brentwood Mall Advance Nov 05	12:00 PM to 1:00 PM	44
STATE OF WARRANT AND	07 - Brentwood Mall Advance Nov 05	1:00 PM to 2:00 PM	46
	07 - Brentwood Mall Advance Nov 05	2:00 PM to 3:00 PM	57
ere i mundaverne A.	07 - Brentwood Mall Advance Nov 05	3:00 PM to 4:00 PM	33
	07 - Brentwood Mall Advance Nov 05	4:00 PM to 5:00 PM	31
	07 - Brentwood Mall Advance Nov 05	5:00 PM to 6:00 PM	33
	07 - Brentwood Mall Advance Nov 05	6:00 PM to 7:00 PM	49
	07 - Brentwood Mall Advance Nov 05	7:00 PM to 8:00 PM	23
	07 - Brentwood Mall Advance Nov 08	8:00 AM to 9:00 AM	18
The Plants of Parish Library	07 - Brentwood Mall Advance Nov 08	9:00 AM to 10:00 AM	28
	07 - Brentwood Mall Advance Nov 08	10:00 AM to 11:00 AM	44
and property and age.	07 - Brentwood Mall Advance Nov 08	11:00 AM to 12:00 PM	63
	07 - Brentwood Mall Advance Nov 08	12:00 PM to 1:00 PM	81
The controller of the control of the	07 - Brentwood Mall Advance Nov 08	1:00 PM to 2:00 PM	77
	07 - Brentwood Mall Advance Nov 08	2:00 PM to 3:00 PM	94
经产品 化二甲基甲基甲基甲基	07 - Brentwood Mall Advance Nov 08	3:00 PM to 4:00 PM	91
	07 - Brentwood Mall Advance Nov 08	4:00 PM to 5:00 PM	-80
	07 - Brentwood Mall Advance Nov 08	5:00 PM to 6:00 PM	51
	07 - Brentwood Mall Advance Nov 08	6:00 PM to 7:00 PM	23
	07 - Brentwood Mall Advance Nov 08	7:00 PM to 8:00 PM	28
		TOTAL	1678







07 - Brentwood Mall

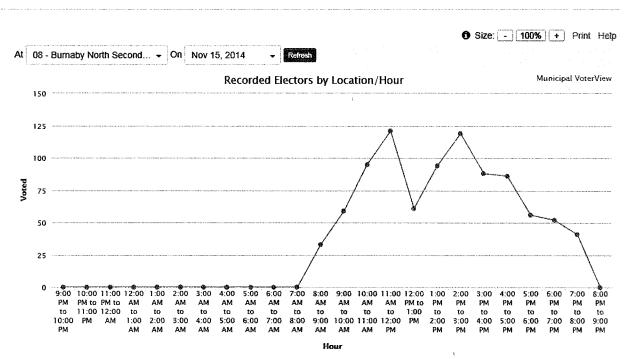
LastName	FirstName	Position	Votes
CHANG	Helen Hee Soon	Office of Mayor	82
CORRIGAN	Derek	Office of Mayor	1248
GUNG	Sylvia	Office of Mayor	13
GUPTA	Raj	Office of Mayor	31
HANCOTT	Daren	Office of Mayor	370
HUTTON	Allen	Office of Mayor	29
VOTES	OVER	Office of Mayor	1
VOTES	UNDER	Office of Mayor	21
CALENDINO	Pietro	Office of Councillor	1089
CHAN	Jason	Office of Councillor	550
DHALIWAL	Sav	Office of Councillor	860
HANCOTT	Linda	Office of Councillor	580
HARTNEY	Matthew V.	Office of Councillor	518
JEYACHANDRAN	Shakila	Office of Councillor	333
JOHNSTON	Dan	Office of Councillor	1030
JORDAN	Colleen	Office of Councillor	971
KANG	Anne	Office of Councillor	949
KUAH	Jeff	Office of Councillor	112
KVENICH	Nick	Office of Councillor	452
LAU	Charter	Office of Councillor	421
MCDONELL	Paul	Office of Councillor	890
POWER	Ray	Office of Councillor	491
TAO	Tom	Office of Councillor	172
VOLKOW	Nick	Office of Councillor	865
VOTES	OVER	Office of Councillor	8
VOTES	UNDER	Office of Councillor	2608
WANG	James	Office of Councillor	810
WARD	Helen	Office of Councillor	651
BEECROFT	Janice	Office of School Trustee	652
BURTON	Ron	Office of School Trustee	1031
CHEN	Katrina	Office of School Trustee	988
CHIA	Meiling	Office of School Trustee	787
HAYES	Larry	Office of School Trustee	1012
ISHAK	Elias	Office of School Trustee	238
LEUNG	Heather	Office of School Trustee	602
NARANG	Baljinder K.	Office of School Trustee	793
PANDHER	Harman S.	Office of School Trustee	762
PARENTE	Maria A.	Office of School Trustee	609
SEEBARAN	Ben	Office of School Trustee	446
TONG	Keith	Office of School Trustee	477
VOTES	OVER	Office of School Trustee	7
VOTES	UNDER	Office of School Trustee	2601
WONG	Gary	Office of School Trustee	932
ZUMPANO	Franca	Office of School Trustee	628

07 - Brentwood Mall

LastName	FirstName	Position	Votes
Bonsor Park 'NO'		Bonsor Park	134
Bonsor Park	'YES'	Bonsor Park	1240
VOTES	OVER	Bonsor Park	0
VOTES	UNDER	Bonsor Park	421
Cottonwood Park/Brunette-Fras 'NO'		Cottonwood Park/Brunette-Fraser Greenway	145
Cottonwood Park/Brunette-Fras 'YES'		Cottonwood Park/Brunette-Fraser Greenway	1260
VOTES	OVER	Cottonwood Park/Brunette-Fraser Greenway	0
VOTES	UNDER	Cottonwood Park/Brunette-Fraser Greenway	390
Stride Avenue Ravine Park	'NO'	Stride Avenue Ravine Park	165
Stride Avenue Ravine Park	'YES'	Stride Avenue Ravine Park	1206
VOTES	OVER	Stride Avenue Ravine Park	0
VOTES	UNDER	Stride Avenue Ravine Park	424
VOTES	OVER	Westridge/Lou Moro Park	0
VOTES	UNDER	Westridge/Lou Moro Park	431
Westridge/Lou Moro Park	'NO'	Westridge/Lou Moro Park	161
Westridge/Lou Moro Park	'YES'	Westridge/Lou Moro Park	1203
VOTES	OVER	Willingdon Heights Park	0
VOTES	UNDER	Willingdon Heights Park	310
Willingdon Heights Park	'NO'	Willingdon Heights Park	113
Willingdon Heights Park	'YES'	Willingdon Heights Park	1372

	Voting Location	Hour	Voted
	08 - Burnaby North Secondary	8:00 AM to 9:00 AM	33
	08 - Burnaby North Secondary	9:00 AM to 10:00 AM	59
	08 - Burnaby North Secondary	10:00 AM to 11:00 AM	95
i filiti (Militan son för Makada) tilaki sen (för Hilla A	08 - Burnaby North Secondary	11:00 AM to 12:00 PM	121
	08 - Burnaby North Secondary	12:00 PM to 1:00 PM	61
Service authorized the property of the property	08 - Burnaby North Secondary	1:00 PM to 2:00 PM	94
	08 - Burnaby North Secondary	2:00 PM to 3:00 PM	119
SSECTION OF THE SECTION OF THE SECTI	08 - Burnaby North Secondary	3:00 PM to 4:00 PM	88
	08 - Burnaby North Secondary	4:00 PM to 5:00 PM	86
08	08 - Burnaby North Secondary	5:00 PM to 6:00 PM	56
	08 - Burnaby North Secondary	6:00 PM to 7:00 PM	52
08 - Burnaby No	08 - Burnaby North Secondary	7:00 PM to 8:00 PM	41
		TOTAL	905

Recorded Electors by Location Hour



08 - Burnaby North Elementary

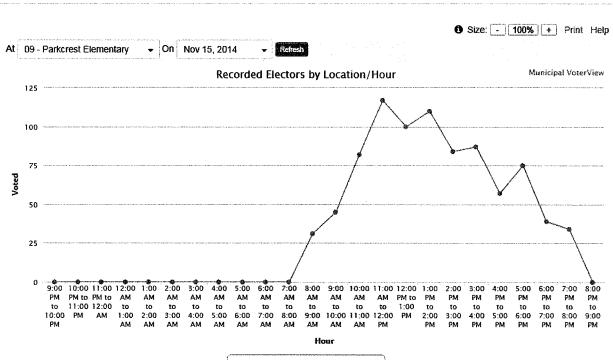
LastName	FirstName	Position	Votes
CHANG	Helen Hee Soon	Office of Mayor	32
CORRIGAN	Derek	Office of Mayor	615
GUNG	Sylvia	Office of Mayor	13
GUPTA	Raj	Office of Mayor	3
HANCOTT	Daren	Office of Mayor	206
HUTTON	Allen	Office of Mayor	18
VOTES	OVER	Office of Mayor	3
VOTES	UNDER	Office of Mayor	15
CALENDINO	Pietro	Office of Councillor	535
CHAN	Jason	Office of Councillor	296
DHALIWAL	Sav	Office of Councillor	442
HANCOTT	Linda	Office of Councillor	327
HARTNEY	Matthew V.	Office of Councillor	270
JEYACHANDRAN	Shakila	Office of Councillor	182
JOHNSTON	Dan	Office of Councillor	498
JORDAN	Colleen	Office of Councillor	468
KANG	Anne	Office of Councillor	474
KUAH	Jeff	Office of Councillor	58
KVENICH	Nick	Office of Councillor	244
LAU	Charter	Office of Councillor	249
MCDONELL	Paul	Office of Councillor	452
POWER	Ray	Office of Councillor	253
TAO	Tom	Office of Councillor	98
VOLKOW	Nick	Office of Councillor	435
VOTES	OVER	Office of Councillor	32
VOTES	UNDER	Office of Councillor	1169
WANG	James	Office of Councillor	430
WARD	Helen	Office of Councillor	328
BEECROFT	Janice	Office of School Trustee	324
BURTON	Ron	Office of School Trustee	529
CHEN	Katrina	Office of School Trustee	498
CHIA	Meiling	Office of School Trustee	417
HAYES	Larry	Office of School Trustee	504
ISHAK	Elias	Office of School Trustee	98
LEUNG	Heather	Office of School Trustee	294
NARANG	Baljinder K.	Office of School Trustee	392
PANDHER	Harman S.	Office of School Trustee	382
PARENTE	Maria A.	Office of School Trustee	306
SEEBARAN	Ben	Office of School Trustee	236
TONG	Keith	Office of School Trustee	268
VOTES	OVER	Office of School Trustee	21
VOTES	UNDER	Office of School Trustee	1293
WONG	Gary	Office of School Trustee	479
ZUMPANO	Franca	Office of School Trustee	294

08 - Burnaby North Elementary

LastName	FirstName	Position	Votes
Bonsor Park	'NO'	Bonsor Park	79
Bonsor Park	'YES'	Bonsor Park	667
VOTES	OVER	Bonsor Park	1
VOTES	UNDER	Bonsor Park	158
Cottonwood Park/Brunette-Fr	ras 'NO'	Cottonwood Park/Brunette-Fraser Greenway	104
Cottonwood Park/Brunette-Fr	ras 'YES'	Cottonwood Park/Brunette-Fraser Greenway	653
VOTES	OVER	Cottonwood Park/Brunette-Fraser Greenway	2
VOTES	UNDER	Cottonwood Park/Brunette-Fraser Greenway	146
Stride Avenue Ravine Park	'NO'	Stride Avenue Ravine Park	96
Stride Avenue Ravine Park	'YES'	Stride Avenue Ravine Park	654
VOTES	OVER	Stride Avenue Ravine Park	0
VOTES	UNDER	Stride Avenue Ravine Park	155
VOTES	OVER	Westridge/Lou Moro Park	1
VOTES	UNDER	Westridge/Lou Moro Park	137
Westridge/Lou Moro Park	'NO¹	Westridge/Lou Moro Park	91
Westridge/Lou Moro Park	'YES'	Westridge/Lou Moro Park	676
VOTES	OVER	Willingdon Heights Park	0
VOTES	UNDER	Willingdon Heights Park	122
Willingdon Heights Park	'NO'	Willingdon Heights Park	66
Willingdon Heights Park	'YES'	Willingdon Heights Park	717

Voting Location	Hour	Voted
09 - Parkcrest Elementary	8:00 AM to 9:00 AM	31
09 - Parkcrest Elementary	9:00 AM to 10:00 AM	45
09 - Parkcrest Elementary	10:00 AM to 11:00 AM	82
09 - Parkcrest Elementary	11:00 AM to 12:00 PM	117
09 - Parkcrest Elementary	12:00 PM to 1:00 PM	100
09 - Parkcrest Elementary	1:00 PM to 2:00 PM	110
09 - Parkcrest Elementary	2:00 PM to 3:00 PM	84
09 - Parkcrest Elementary	3:00 PM to 4:00 PM	87
09 - Parkcrest Elementary	4:00 PM to 5:00 PM	57
09 - Parkcrest Elementary	5:00 PM to 6:00 PM	75
09 - Parkcrest Elementary	6:00 PM to 7:00 PM	39
09 - Parkcrest Elementary	7:00 PM to 8:00 PM	34
	TOTAL	861

Recorded Electors by Location Hour



* Recorded Electors by Location/Hour

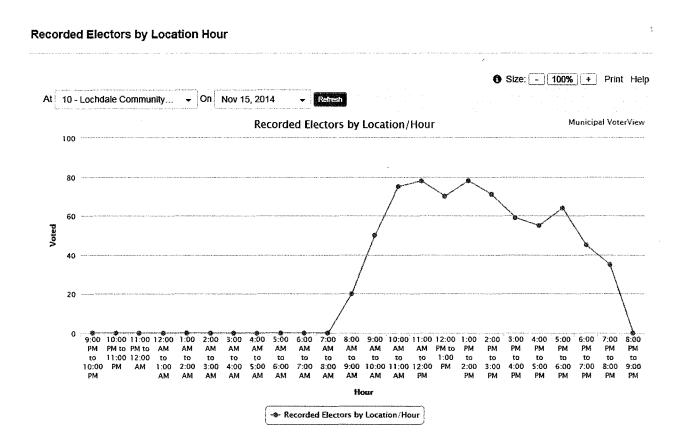
09 - Parkcrest Elementary

LastName	FirstName	Position	Votes
CHANG	Helen Hee Soon	Office of Mayor	33
CORRIGAN	Derek	Office of Mayor	525
GUNG	Sylvia	Office of Mayor	8
GUPTA	Raj	Office of Mayor	9
HANCOTT	Daren	Office of Mayor	254
HUTTON	Allen	Office of Mayor	22
VOTES	OVER	Office of Mayor	t
VOTES	UNDER	Office of Mayor	9
CALENDINO	Pietro	Office of Councillor	462
CHAN	Jason	Office of Councillor	306
DHALIWAL	Sav	Office of Councillor	409
HANCOTT	Linda	Office of Councillor	315
HARTNEY	Matthew V.	Office of Councillor	295
JEYACHANDRAN	Shakila	Office of Councillor	192
JOHNSTON	Dan	Office of Councillor	450
JORDAN	Colleen	Office of Councillor	433
KANG	Anne	Office of Councillor	412
KUAH	Jeff	Office of Councillor	46
KVENICH	Nick	Office of Councillor	284
LAU	Charter	Office of Councillor	236
MCDONELL	Paul	Office of Councillor	390
POWER	Ray	Office of Councillor	284
TAO	Tom	Office of Councillor	90
VOLKOW	Nick	Office of Councillor	375
VOTES	OVER	Office of Councillor	8
VOTES	UNDER	Office of Councillor	1212
WANG	James	Office of Councillor	372
WARD	Helen	Office of Councillor	317
BEECROFT	Janice	Office of School Trustee	350
BURTON	Ron	Office of School Trustee	480
CHEN	Katrina	Office of School Trustee	436
CHIA	Meiling	Office of School Trustee	343
HAYES	Larry	Office of School Trustee	437
ISHAK	Elias	Office of School Trustee	106
LEUNG	Heather	Office of School Trustee	312
NARANG	Baljinder K.	Office of School Trustee	325
PANDHER	Harman S.	Office of School Trustee	330
PARENTE	Maria A.	Office of School Trustee	332
SEEBARAN	Ben	Office of School Trustee	267
TONG	Keith	Office of School Trustee	268
VOTES	OVER	Office of School Trustee	7
VOTES	UNDER	Office of School Trustee	1266
WONG	Gary	Office of School Trustee	424
ZUMPANO	Franca	Office of School Trustee	344

09 - Parkcrest Elementary

LastName	FirstName	Position	Votes
Bonsor Park	'NO'	Bonsor Park	60
Bonsor Park	'YES'	Bonsor Park	591
VOTES	OVER	Bonsor Park	1
VOTES	UNDER	Bonsor Park	209
Cottonwood Park/Brunette-Fr	ras 'NO'	Cottonwood Park/Brunette-Fraser Greenway	81
Cottonwood Park/Brunette-Fr	as 'YES'	Cottonwood Park/Brunette-Fraser Greenway	604
VOTES	OVER	Cottonwood Park/Brunette-Fraser Greenway	1
VOTES	UNDER	Cottonwood Park/Brunette-Fraser Greenway	175
Stride Avenue Ravine Park	'NO'	Stride Avenue Ravine Park	84
Stride Avenue Ravine Park	'YES'	Stride Avenue Ravine Park	601
VOTES	OVER	Stride Avenue Ravine Park	0
VOTES	UNDER	Stride Avenue Ravine Park	176
VOTES	OVER	Westridge/Lou Moro Park	0
VOTES	UNDER	Westridge/Lou Moro Park	170
Westridge/Lou Moro Park	'NO'	Westridge/Lou Moro Park	85
Westridge/Lou Moro Park	'YES'	Westridge/Lou Moro Park	606
VOTES	OVER	Willingdon Heights Park	0
VOTES	UNDER	Willingdon Heights Park	147
Willingdon Heights Park	'NO'	Willingdon Heights Park	64
Willingdon Heights Park	'YES'	Willingdon Heights Park	650

	Voting Location	Hour	Voted
	10 - Lochdale Community School	8:00 AM to 9:00 AM	20
Whether Dies '- The shall give the	10 - Lochdale Community School	9:00 AM to 10:00 AM	50
	10 - Lochdale Community School	10:00 AM to 11:00 AM	75
	10 - Lochdale Community School	11:00 AM to 12:00 PM	78
	10 - Lochdale Community School	12:00 PM to 1:00 PM	70
The second of the second secon	10 - Lochdale Community School	1:00 PM to 2:00 PM	78
	10 - Lochdale Community School	2:00 PM to 3:00 PM	71
THE THE REAL PROPERTY OF CASE AND ANALYSIS OF	10 - Lochdale Community School	3:00 PM to 4:00 PM	59
	10 - Lochdale Community School	4:00 PM to 5:00 PM	55
AN - STATE OF STATE OF THE STATE AND STATE	10 - Lochdale Community School	5:00 PM to 6:00 PM	64
	10 - Lochdale Community School	6:00 PM to 7:00 PM	45
where exert strations is not fitted	10 - Lochdale Community School	7:00 PM to 8:00 PM	35
		TOTAL	700



10 - Lochdale Community

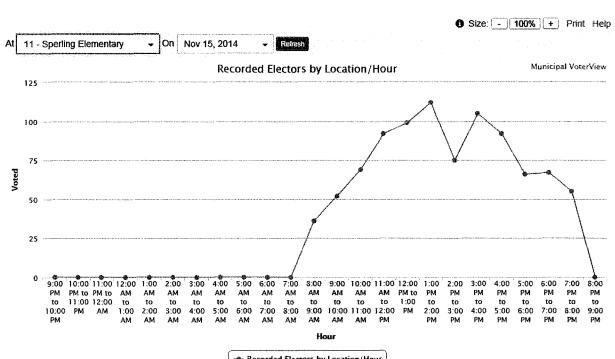
LastName	FirstName	Position	Votes
CHANG	Helen Hee Soon	Office of Mayor	21
CORRIGAN	Derek	Office of Mayor	449
GUNG	Sylvia	Office of Mayor	3
GUPTA	Raj	Office of Mayor	5
HANCOTT	Daren	Office of Mayor	202
HUTTON	Allen	Office of Mayor	12
VOTES	OVER	Office of Mayor	0
VOTES	UNDER	Office of Mayor	8
CALENDINO	Pietro	Office of Councillor	396
CHAN	Jason	Office of Councillor	254
DHALIWAL	Sav	Office of Councillor	317
HANCOTT	Linda	Office of Councillor	285
HARTNEY	Matthew V.	Office of Councillor	251
JEYACHANDRAN	Shakila	Office of Councillor	170
JOHNSTON	Dan	Office of Councillor	373
JORDAN	Colleen	Office of Councillor	352
KANG	Anne	Office of Councillor	324
KUAH	Jeff	Office of Councillor	51
KVENICH	Nick	Office of Councillor	232
LAU	Charter	Office of Councillor	204
MCDONELL	Paul	Office of Councillor	344
POWER	Ray	Office of Councillor	264
TAO	Tom	Office of Councillor	64
VOLKOW	Nick	Office of Councillor	308
VOTES	OVER	Office of Councillor	8
VOTES	UNDER	Office of Councillor	831
WANG	James	Office of Councillor	293
WARD	Helen	Office of Councillor	279
BEECROFT	Janice	Office of School Trustee	291
BURTON	Ron	Office of School Trustee	408
CHEN	Katrina	Office of School Trustee	359
CHIA	Meiling	Office of School Trustee	291
HAYES	Larry	Office of School Trustee	376
ISHAK	Elias	Office of School Trustee	99
LEUNG	Heather	Office of School Trustee	259
NARANG	Baljinder K.	Office of School Trustee	288
PANDHER	Harman S.	Office of School Trustee	280
PARENTE	Maria A.	Office of School Trustee	294
SEEBARAN	Ben	Office of School Trustee	219
TONG	Keith	Office of School Trustee	229
VOTES	OVER	Office of School Trustee	14
VOTES	UNDER	Office of School Trustee	886
WONG	Gary	Office of School Trustee	342
ZUMPANO	Franca	Office of School Trustee	265

10 - Lochdale Community

LastName	FirstName	Position	Votes
Bonsor Park	'NO'	Bonsor Park	57
Bonsor Park	'YES'	Bonsor Park	512
VOTES	OVER	Bonsor Park	0
VOTES	UNDER	Bonsor Park	131
Cottonwood Park/Brunette-Fr	ras 'NO'	Cottonwood Park/Brunette-Fraser Greenway	77
Cottonwood Park/Brunette-Fr	as 'YES'	Cottonwood Park/Brunette-Fraser Greenway	515
VOTES	OVER	Cottonwood Park/Brunette-Fraser Greenway	1
VOTES	UNDER	Cottonwood Park/Brunette-Fraser Greenway	107
Stride Avenue Ravine Park	'NO'	Stride Avenue Ravine Park	84
Stride Avenue Ravine Park	'YES'	Stride Avenue Ravine Park	504
VOTES	OVER	Stride Avenue Ravine Park	0
VOTES	UNDER	Stride Avenue Ravine Park	112
VOTES	OVER	Westridge/Lou Moro Park	0
VOTES	UNDER	Westridge/Lou Moro Park	96
Westridge/Lou Moro Park	'NO'	Westridge/Lou Moro Park	50
Westridge/Lou Moro Park	'YES'	Westridge/Lou Moro Park	554
VOTES	OVER	Willingdon Heights Park	0
VOTES	UNDER	Willingdon Heights Park	89
Willingdon Heights Park	'NO'	Willingdon Heights Park	46
Willingdon Heights Park	'YES'	Willingdon Heights Park	565

Voting Location	Hour	Voted
11 - Sperling Elementary	8:00 AM to 9:00 AM	39
11 - Sperling Elementary	9:00 AM to 10:00 AM	61
11 - Sperling Elementary	10:00 AM to 11:00 AM	92
11 - Sperling Elementary	11:00 AM to 12:00 PM	98
11 - Sperling Elementary	12:00 PM to 1:00 PM	87
11 - Sperling Elementary	1:00 PM to 2:00 PM	96
11 - Sperling Elementary	2:00 PM to 3:00 PM	97
11 - Sperling Elementary	3:00 PM to 4:00 PM	76
11 - Sperling Elementary	4:00 PM to 5:00 PM	114
11 - Sperling Elementary	5:00 PM to 6:00 PM	58
11 - Sperling Elementary	6:00 PM to 7:00 PM	69
11 - Sperling Elementary	7:00 PM to 8:00 PM	45
	TOTAL	932

Recorded Electors by Location Hour



-- Recorded Electors by Location/Hour

11 - Sperling Elementary

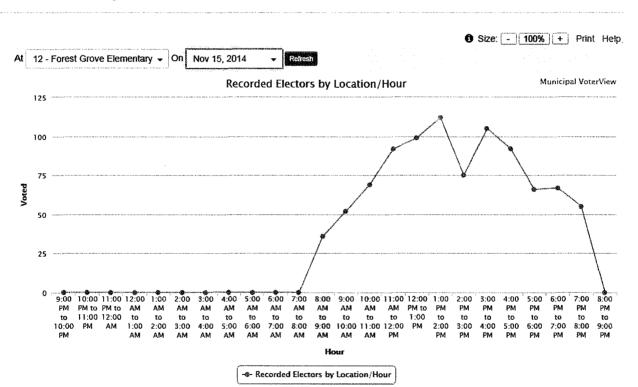
LastName	FirstName	Position	Votes
CHANG	Helen Hee Soon	Office of Mayor	20
CORRIGAN	Derek	Office of Mayor	628
GUNG	Sylvia	Office of Mayor	5
GUPTA	Raj	Office of Mayor	6
HANCOTT	Daren	Office of Mayor	246
HUTTON	Allen	Office of Mayor	17
VOTES	OVER	Office of Mayor	0
VOTES	UNDER	Office of Mayor	9
CALENDINO	Pietro	Office of Councillor	536
CHAN	Jason	Office of Councillor	313
DHALIWAL	Şav	Office of Councillor	451
HANCOTT	Linda	Office of Councillor	338
HARTNEY	Matthew V.	Office of Councillor	302
JEYACHANDRAN	Shakila	Office of Councillor	191
JOHNSTON	Dan	Office of Councillor	532
JORDAN	Colleen	Office of Councillor	486
KANG	Anne	Office of Councillor	502
KUAH	Jeff	Office of Councillor	66
KVENICH	Nick	Office of Councillor	280
LAU	Charter	Office of Councillor	263
MCDONELL	Paul	Office of Councillor	475
POWER	Ray	Office of Councillor	298
TAO	Tom	Office of Councillor	83
VOLKOW	Nick	Office of Councillor	448
VOTES	OVER	Office of Councillor	0
VOTES	UNDER	Office of Councillor	1085
WANG	James	Office of Councillor	431
WARD	Helen	Office of Councillor	368
BEECROFT	Janice	Office of School Trustee	367
BURTON	Ron	Office of School Trustee	538
CHEN	Katrina	Office of School Trustee	496
CHIA	Meiling	Office of School Trustee	406
HAYES	Larry	Office of School Trustee	521
ISHAK	Elias	Office of School Trustee	114
LEUNG	Heather	Office of School Trustee	353
NARANG	Baljinder K.	Office of School Trustee	393
PANDHER	Harman S.	Office of School Trustee	398
PARENTE	Maria A.	Office of School Trustee	348
SEEBARAN	Ben	Office of School Trustee	282
TONG	Keith	Office of School Trustee	297
VOTES	OVER	Office of School Trustee	0
VOTES	UNDER	Office of School Trustee	1166
WONG	Gary	Office of School Trustee	496
ZUMPANO	Franca	Office of School Trustee	342

11 - Sperling Elementary

LastName	FirstName	Position	Votes
Bonsor Park	'NO'	Bonsor Park	80
Bonsor Park	'YES'	Bonsor Park	673
VOTES	OVER	Bonsor Park	0
VOTES	UNDER	Bonsor Park	178
Cottonwood Park/Brunette-Fr	ras 'NO'	Cottonwood Park/Brunette-Fraser Greenway	92
Cottonwood Park/Brunette-Fr	ras 'YES'	Cottonwood Park/Brunette-Fraser Greenway	697
VOTES	OVER	Cottonwood Park/Brunette-Fraser Greenway	1
VOTES	UNDER	Cottonwood Park/Brunette-Fraser Greenway	141
Stride Avenue Ravine Park	'NO'	Stride Avenue Ravine Park	97
Stride Avenue Ravine Park	'YES'	Stride Avenue Ravine Park	682
VOTES	OVER	Stride Avenue Ravine Park	0
VOTES	UNDER	Stride Avenue Ravine Park	152
VOTES	OVER	Westridge/Lou Moro Park	0
VÖTES	UNDER	Westridge/Lou Moro Park	138
Westridge/Lou Moro Park	'NO'	Westridge/Lou Moro Park	86
Westridge/Lou Moro Park	'YES'	Westridge/Lou Moro Park	707
VOTES	OVER	Willingdon Heights Park	0
VOTES	UNDER	Willingdon Heights Park	121
Willingdon Heights Park	'NO'	Willingdon Heights Park	72
Willingdon Heights Park	'YES'	Willingdon Heights Park	738

Voting Location	Hour	Voted
12 - Forest Grove Elementary	8:00 AM to 9:00 AM	36
12 - Forest Grove Elementary	9:00 AM to 10:00 AM	52
12 - Forest Grove Elementary	10:00 AM to 11:00 AM	69
12 - Forest Grove Elementary	11:00 AM to 12:00 PM	92
12 - Forest Grove Elementary	12:00 PM to 1:00 PM	99
12 - Forest Grove Elementary	1:00 PM to 2:00 PM	112
12 - Forest Grove Elementary	2:00 PM to 3:00 PM	75
12 - Forest Grove Elementary	3:00 PM to 4:00 PM	105
12 - Forest Grove Elementary	4:00 PM to 5:00 PM	92
12 - Forest Grove Elementary	5:00 PM to 6:00 PM	66
12 - Forest Grove Elementary	6:00 PM to 7:00 PM	67
12 - Forest Grove Elementary	7:00 PM to 8:00 PM	55
	TOTAL	920





12 - Forest Grove Elementary

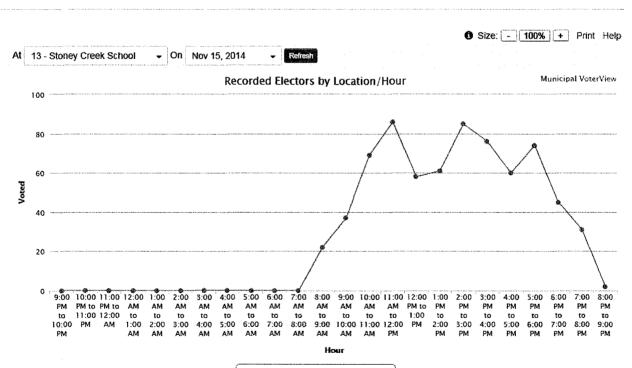
LastName	FirstName	Position	Votes
CHANG	Helen Hee Soon	Office of Mayor	9
CORRIGAN	Derek	Office of Mayor	749
GUNG	Sylvia	Office of Mayor	8
GUPTA	Raj	Office of Mayor	3
HANCOTT	Daren	Office of Mayor	132
HUTTON	Allen	Office of Mayor	14
VOTES	OVER	Office of Mayor	0
VOTES	UNDER	Office of Mayor	5
CALENDINO	Pietro	Office of Councillor	640
CHAN	Jason	Office of Councillor	172
DHALIWAL	Sav	Office of Councillor	625
HANCOTT	Linda	Office of Councillor	199
HARTNEY	Matthew V.	Office of Councillor	181
JEYACHANDRAN	Shakila	Office of Councillor	136
JOHNSTON	Dan	Office of Councillor	639
JORDAN	Colleen	Office of Councillor	626
KANG	Anne	Office of Councillor	605
KUAH	Jeff	Office of Councillor	42
KVENICH	Nick	Office of Councillor	143
LAU	Charter	Office of Councillor	127
MCDONELL	Paul	Office of Councillor	615
POWER	Ray	Office of Councillor	163
TAO	Tom	Office of Councillor	45
VOLKOW	Nick	Office of Councillor	594
VOTES	OVER	Office of Councillor	0
VOTES	UNDER	Office of Councillor	1038
WANG	James	Office of Councillor	539
WARD	Helen	Office of Councillor	231
BEECROFT	Janice	Office of School Trustee	244
BURTON	Ron	Office of School Trustee	685
CHEN	Katrina	Office of School Trustee	609
CHIA	Meiling	Office of School Trustee	538
HAYES	Larry	Office of School Trustee	628
ISHAK	Elias	Office of School Trustee	101
LEUNG	Heather	Office of School Trustee	188
NARANG	Baljinder K.	Office of School Trustee	547
PANDHER	Harman S.	Office of School Trustee	541
PARENTÉ	Maria A.	Office of School Trustee	217
SEEBARAN	Ben	Office of School Trustee	162
TONG	Keith	Office of School Trustee	143
VOTES	OVER	Office of School Trustee	0
VOTES	UNDER	Office of School Trustee	1074
WONG	Gary	Office of School Trustee	567
ZUMPANO	Franca	Office of School Trustee	196

12 - Forest Grove Elementary

LastName	FirstName	Position	Votes
Bonsor Park	'NO'	Bonsor Park	56
Bonsor Park	'YES'	Bonsor Park	772
VOTES	OVER	Bonsor Park	0
VOTES	UNDER	Bonsor Park	92
Cottonwood Park/Brunette-Fr	ras 'NO'	Cottonwood Park/Brunette-Fraser Greenway	58
Cottonwood Park/Brunette-Fr	ras 'YES'	Cottonwood Park/Brunette-Fraser Greenway	799
VOTES	OVER	Cottonwood Park/Brunette-Fraser Greenway	0
VOTES	UNDER	Cottonwood Park/Brunette-Fraser Greenway	63
Stride Avenue Ravine Park	'NO'	Stride Avenue Ravine Park	62
Stride Avenue Ravine Park	'YES'	Stride Avenue Ravine Park	785
VOTES	OVER	Stride Avenue Ravine Park	0
VOTES	UNDER	Stride Avenue Ravine Park	73
VOTES	OVER	Westridge/Lou Moro Park	0
VOTES	UNDER	Westridge/Lou Moro Park	70
Westridge/Lou Moro Park	'NO'	Westridge/Lou Moro Park	63
Westridge/Lou Moro Park	'YES'	Westridge/Lou Moro Park	787
VOTES	OVER	Willingdon Heights Park	0
VOTES	UNDER	Willingdon Heights Park	66
Willingdon Heights Park	'NO'	Willingdon Heights Park	53
Willingdon Heights Park	'YES'	Willingdon Heights Park	801

Voting Location	Hour	Voted
13 - Stoney Creek School	8:00 AM to 9:00 AM	22
13 - Stoney Creek School	9:00 AM to 10:00 AM	37
13 - Stoney Creek School	10:00 AM to 11:00 AM	69
13 - Stoney Creek School	11:00 AM to 12:00 PM	86
13 - Stoney Creek School	12:00 PM to 1:00 PM	58
13 - Stoney Creek School	1:00 PM to 2:00 PM	61
13 - Stoney Creek School	2:00 PM to 3:00 PM	85
13 - Stoney Creek School	3:00 PM to 4:00 PM	76
13 - Stoney Creek School	4:00 PM to 5:00 PM	60
13 - Stoney Creek School	5:00 PM to 6:00 PM	74
13 - Stoney Creek School	6:00 PM to 7:00 PM	45
13 - Stoney Creek School	7:00 PM to 8:00 PM	31
13 - Stoney Creek School	8:00 PM to 9:00 PM	2
uwatuu jahatuu kassattaka ni jahanni into minimisia makan ya kasa takkata tata kasa tata kasa ta ta ta ta ta t Ta ta	TOTALS	706

Recorded Electors by Location Hour



- Recorded Electors by Location/Hour

13 - Stoney Creek School

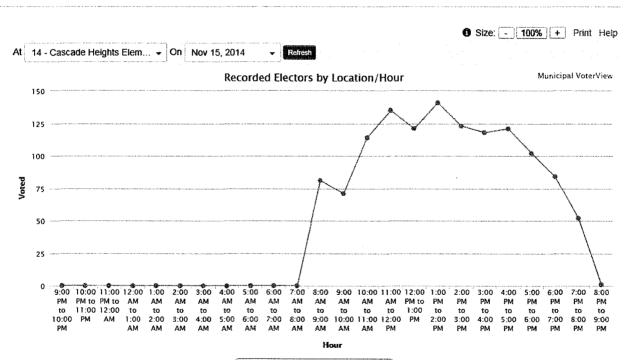
LastName	FirstName	Position	Votes
CHANG	Helen Hee Soon	Office of Mayor	23
CORRIGAN	Derek	Office of Mayor	520
GUNG	Sylvia	Office of Mayor	4
GUPTA	Raj	Office of Mayor	6
HANCOTT	Daren	Office of Mayor	118
HUTTON	Allen	Office of Mayor	26
VOTES	OVER	Office of Mayor	0
VOTES	UNDER	Office of Mayor	9
CALENDINO	Pietro	Office of Councillor	443
CHAN	Jason	Office of Councillor	167
DHALIWAL	Sav	Office of Councillor	422
HANCOTT	Linda	Office of Councillor	207
HARTNEY	Matthew V.	Office of Councillor	184
JEYACHANDRAN	Shakila	Office of Councillor	131
JOHNSTON	Dan	Office of Councillor	435
JORDAN	Colleen	Office of Councillor	420
KANG	Anne	Office of Councillor	393
KUAH	Jeff	Office of Councillor	48
KVENICH	Nick	Office of Councillor	159
LAU	Charter	Office of Councillor	129
MCDONELL	Paul	Office of Councillor	417
POWER	Ray	Office of Councillor	196
TAO	Tom	Office of Councillor	51
VOLKOW	Nick	Office of Councillor	400
VOTES	OVER	Office of Councillor	16
VOTES	UNDER	Office of Councillor	862
WANG	James	Office of Councillor	339
WARD	Helen	Office of Councillor	229
BEECROFT	Janice	Office of School Trustee	243
BURTON	Ron	Office of School Trustee	472
CHEN	Katrina	Office of School Trustee	420
CHIA	Meiling	Office of School Trustee	338
HAYES	Larry	Office of School Trustee	467
ISHAK	Elias	Office of School Trustee	79
LEUNG	Heather	Office of School Trustee	188
NARANG	Baljinder K.	Office of School Trustee	392
PANDHER	Harman S.	Office of School Trustee	374
PARENTE	Maria A.	Office of School Trustee	184
SEEBARAN	Ben	Office of School Trustee	185
TONG	Keith	Office of School Trustee	136
VOTES	OVER	Office of School Trustee	14
VOTES	UNDER	Office of School Trustee	841
WONG	Gary	Office of School Trustee	417
ZUMPANO	Franca	Office of School Trustee	192

13 - Stoney Creek School

LastName	FirstName	Position	Votes
Bonsor Park	'NO'	Bonsor Park	26
Bonsor Park	'YES'	Bonsor Park	586
VOTES	OVER	Bonsor Park	1
VOTES	UNDER	Bonsor Park	93
Cottonwood Park/Brunette-Fr	as 'NO'	Cottonwood Park/Brunette-Fraser Greenway	38
Cottonwood Park/Brunette-Fr	as 'YES'	Cottonwood Park/Brunette-Fraser Greenway	596
VOTES	OVER	Cottonwood Park/Brunette-Fraser Greenway	0
VOTES	UNDER	Cottonwood Park/Brunette-Fraser Greenway	72
Stride Avenue Ravine Park	'NO'	Stride Avenue Ravine Park	48
Stride Avenue Ravine Park	'YES'	Stride Avenue Ravine Park	571
VOTES	OVER	Stride Avenue Ravine Park	0
VOTES	UNDER	Stride Avenue Ravine Park	87
VOTES	OVER	Westridge/Lou Moro Park	1
VOTES	UNDER	Westridge/Lou Moro Park	89
Westridge/Lou Moro Park	'NO'	Westridge/Lou Moro Park	37
Westridge/Lou Moro Park	'YES'	Westridge/Lou Moro Park	579
VOTES	OVER	Willingdon Heights Park	0
VOTES	UNDER	Willingdon Heights Park	81
Willingdon Heights Park	'NO'	Willingdon Heights Park	36
Willingdon Heights Park	'YES'	Willingdon Heights Park	589

	Voting Location	Hour	Voted
	14 - Cascade Heights Elementary	8:00 AM to 9:00 AM	81
	14 - Cascade Heights Elementary	9:00 AM to 10:00 AM	71
	14 - Cascade Heights Elementary	10:00 AM to 11:00 AM	114
7 W 1 11 COLUMN (1) 1 COLUMN	14 - Cascade Heights Elementary	11:00 AM to 12:00 PM	135
	14 - Cascade Heights Elementary	12:00 PM to 1:00 PM	121
The second secon	14 - Cascade Heights Elementary	1:00 PM to 2:00 PM	141
	14 - Cascade Heights Elementary	2:00 PM to 3:00 PM	123
THE RESERVE OF THE PROPERTY OF	14 - Cascade Heights Elementary	3:00 PM to 4:00 PM	118
	14 - Cascade Heights Elementary	4:00 PM to 5:00 PM	121
THE STATE OF THE S	14 - Cascade Heights Elementary	5:00 PM to 6:00 PM	102
	14 - Cascade Heights Elementary	6:00 PM to 7:00 PM	84
Service and the service of the servi	14 - Cascade Heights Elementary	7:00 PM to 8:00 PM	52
	14 - Cascade Heights Elementary	8:00 PM to 9:00 PM	1
er - Location with the product of the	e menerikan kemerakan kemeratan dianggan dianggan pendapan bilanggan dianggan pendapan dianggan dianggan pendapan	TOTAL	1264

Recorded Electors by Location Hour



- Recorded Electors by Location/Hour

14 - Cascade Heights Elementary

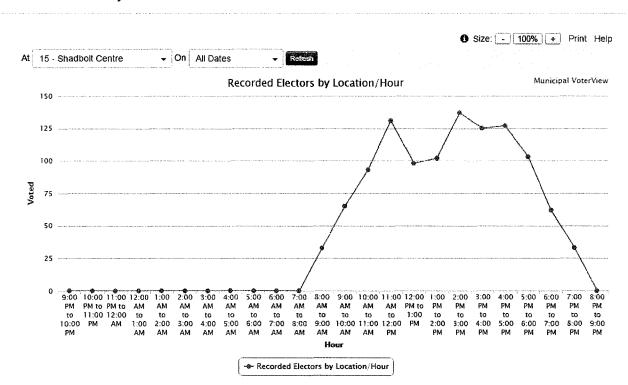
LastName	FirstName	Position	Votes
CHANG	Helen Hee Soon	Office of Mayor	53
CORRIGAN	Derek	Office of Mayor	894
GUNG	Sylvia	Office of Mayor	6
GUPTA	Raj	Office of Mayor	34
HANCOTT	Daren	Office of Mayor	237
HUTTON	Allen	Office of Mayor	25
VOTES	OVER	Office of Mayor	0
VOTES	UNDER	Office of Mayor	15
CALENDINO	Pietro	Office of Councillor	757
CHAN	Jason	Office of Councillor	370
DHALIWAL	Sav	Office of Councillor	686
HANCOTT	Linda	Office of Councillor	417
HARTNEY	Matthew V.	Office of Councillor	336
JEYACHANDRAN	Shakila	Office of Councillor	238
JOHNSTON	Dan	Office of Councillor	750
JORDAN	Colleen	Office of Councillor	711
KANG	Anne	Office of Councillor	699
KUAH	Jeff	Office of Councillor	79
KVENICH	Nick	Office of Councillor	283
LAU	Charter	Office of Councillor	310
MCDONELL	Paul	Office of Councillor	700
POWER	Ray	Office of Councillor	332
TAO	Tom	Office of Councillor	114
VOLKOW	Nick	Office of Councillor	627_
VOTES	OVER	Office of Councillor	0
VOTES	UNDER	Office of Councillor	1664
WANG	James	Office of Councillor	598
WARD	Helen	Office of Councillor	441
BEECROFT	Janice	Office of School Trustee	466
BURTON	Ron	Office of School Trustee	760
CHEN	Katrina	Office of School Trustee	719
CHIA	Meiling	Office of School Trustee	587
HAYES	Larry	Office of School Trustee	741
ISHAK	Elias	Office of School Trustee	182
LEUNG	Heather	Office of School Trustee	385
NARANG	Baljinder K.	Office of School Trustee	629
PANDHER	Harman S.	Office of School Trustee	591
PARENTE	Maria A.	Office of School Trustee	404
SEEBARAN	Ben	Office of School Trustee	299
TONG	Keith	Office of School Trustee	327
VOTES	OVER	Office of School Trustee	O
VOTES	UNDER	Office of School Trustee	1711
WONG	Gary	Office of School Trustee	673
ZUMPANO	Franca	Office of School Trustee	374

14 - Cascade Heights Elementary

LastName	FirstName	Position	Votes
Bonsor Park	'NO'	Bonsor Park	79
Bonsor Park	'YES'	Bonsor Park	904
VOTES	OVER	Bonsor Park	1
VOTES	UNDER	Bonsor Park	280
Cottonwood Park/Brunette-Fi	ras 'NO'	Cottonwood Park/Brunette-Fraser Greenway	104
Cottonwood Park/Brunette-Fr	rat 'YES'	Cottonwood Park/Brunette-Fraser Greenway	894
VOTES	OVER	Cottonwood Park/Brunette-Fraser Greenway	0
VOTES	UNDER	Cottonwood Park/Brunette-Fraser Greenway	266
Stride Avenue Ravine Park	'NO'	Stride Avenue Ravine Park	101
Stride Avenue Ravine Park	'YES'	Stride Avenue Ravine Park	881
VOTES	OVER	Stride Avenue Ravine Park	0
VOTES	UNDER	Stride Avenue Ravine Park	282
VOTES	OVER	Westridge/Lou Moro Park	0
VOTES	UNDER	Westridge/Lou Moro Park	282
Westridge/Lou Moro Park	'NO'	Westridge/Lou Moro Park	116
Westridge/Lou Moro Park	'YES'	Westridge/Lou Moro Park	866
VOTES	OVER	Willingdon Heights Park	0
VOTES	UNDER	Willingdon Heights Park	243
Willingdon Heights Park	'NO'	Willingdon Heights Park	71
Willingdon Heights Park	'YES'	Willingdon Heights Park	950

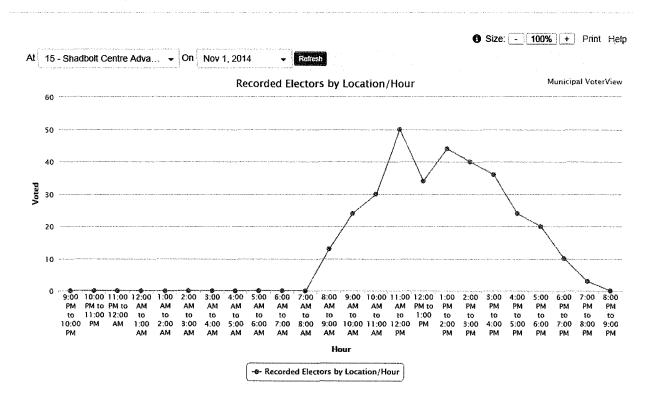
	Voting Location	Hour	Voted
	15 - Shadbolt Centre	8:00 AM to 9:00 AM	33
and the second second state of the second se	15 - Shadbolt Centre	9:00 AM to 10:00 AM	65
	15 - Shadbolt Centre	10:00 AM to 11:00 AM	93
	15 - Shadbolt Centre	11:00 AM to 12:00 PM	131
	15 - Shadbolt Centre	12:00 PM to 1:00 PM	98
THE REPORT OF THE PARTY CONTRACTOR OF STATES OF THE PARTY	15 - Shadbolt Centre	1:00 PM to 2:00 PM	102
	15 - Shadbolt Centre	2:00 PM to 3:00 PM	137
	15 - Shadbolt Centre	3:00 PM to 4:00 PM	125
	15 - Shadbolt Centre	4:00 PM to 5:00 PM	127
and the substitute of the second of the seco	15 - Shadbolt Centre	5:00 PM to 6:00 PM	103
	15 - Shadbolt Centre	6:00 PM to 7:00 PM	62
ttu in elu un mara est respesarantes de la casa (C. 2000 e S. 2000 e S	15 - Shadbolt Centre	7:00 PM to 8:00 PM	33
		TOTAL	1109

Recorded Electors by Location Hour

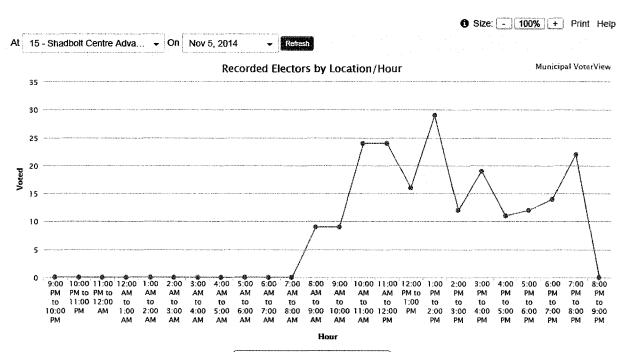


	Voting Location	Hour	Voted
	15 - Shadbolt Centre Advance Nov 01	8:00 AM to 9:00 AM	13
11 mm - 11 mm 11 mm 12 m	15 - Shadbolt Centre Advance Nov 01	9:00 AM to 10:00 AM	24
	15 - Shadbolt Centre Advance Nov 01	10:00 AM to 11:00 AM	30
	15 - Shadbolt Centre Advance Nov 01	11:00 AM to 12:00 PM	50
	15 - Shadbolt Centre Advance Nov 01	12:00 PM to 1:00 PM	34
The state of the s	15 - Shadbolt Centre Advance Nov 01	1:00 PM to 2:00 PM	44
	15 - Shadbolt Centre Advance Nov 01	2:00 PM to 3:00 PM	40
rates and the Control of the 1990	15 - Shadbolt Centre Advance Nov 01	3:00 PM to 4:00 PM	36
	15 - Shadbolt Centre Advance Nov 01	4:00 PM to 5:00 PM	24
	15 - Shadbolt Centre Advance Nov 01	5:00 PM to 6:00 PM	20
	15 - Shadbolt Centre Advance Nov 01	6:00 PM to 7:00 PM	10
TO MY MORE AND ALL YES TO THE SECOND	15 - Shadbolt Centre Advance Nov 01	7:00 PM to 8:00 PM	3
	15 - Shadbolt Centre Advance Nov 05	8:00 AM to 9:00 AM	9.
reaction that and control to the	15 - Shadbolt Centre Advance Nov 05	9:00 AM to 10:00 AM	9
	15 - Shadbolt Centre Advance Nov 05	10:00 AM to 11:00 AM	24
	15 - Shadbolt Centre Advance Nov 05	11:00 AM to 12:00 PM	24
	15 - Shadbolt Centre Advance Nov 05	12:00 PM to 1:00 PM	16
	15 - Shadbolt Centre Advance Nov 05	1:00 PM to 2:00 PM	29
	15 - Shadbolt Centre Advance Nov 05	2:00 PM to 3:00 PM	12
TO THE RESIDENCE OF SPACE	15 - Shadbolt Centre Advance Nov 05	3:00 PM to 4:00 PM	19
	15 - Shadbolt Centre Advance Nov 05	4:00 PM to 5:00 PM	11
and the six of the TESTINES was the trade of	15 - Shadbolt Centre Advance Nov 05	5:00 PM to 6:00 PM	12
	15 - Shadbolt Centre Advance Nov 05	6:00 PM to 7:00 PM	14
	15 - Shadbolt Centre Advance Nov 05	7:00 PM to 8:00 PM	22
	15 - Shadbolt Centre Advance Nov 08	8:00 AM to 9:00 AM	9
	15 - Shadbolt Centre Advance Nov 08	9:00 AM to 10:00 AM	10
	15 - Shadbolt Centre Advance Nov 08	10:00 AM to 11:00 AM	45
	15 - Shadbolt Centre Advance Nov 08	11:00 AM to 12:00 PM	36
	15 - Shadbolt Centre Advance Nov 08	12:00 PM to 1:00 PM	33
	15 - Shadbolt Centre Advance Nov 08	1:00 PM to 2:00 PM	38
	15 - Shadbolt Centre Advance Nov 08	2:00 PM to 3:00 PM	37
Contract the Contract	15 - Shadbolt Centre Advance Nov 08	3:00 PM to 4:00 PM	35
	15 - Shadbolt Centre Advance Nov 08	4:00 PM to 5:00 PM	26
nero cieno na oscil Pricintali. 1828	15 - Shadbolt Centre Advance Nov 08	5:00 PM to 6:00 PM	26
	15 - Shadbolt Centre Advance Nov 08	6:00 PM to 7:00 PM	9
	15 - Shadbolt Centre Advance Nov 08	7:00 PM to 8:00 PM	12
	15 - Shadbolt Centre Advance Nov 08	8:00 PM to 9:00 PM	3
aan 2012 (2 1965 (2 2 1917) 		TOTAL	848

Recorded Electors by Location Hour

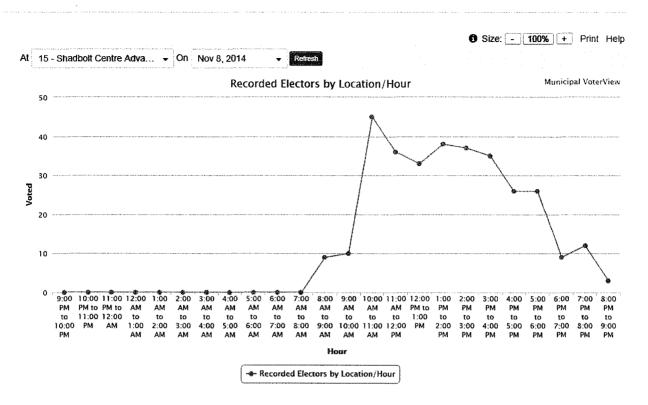


Recorded Electors by Location Hour



- Recorded Electors by Location/Hour

Recorded Electors by Location Hour



15 - Shadbolt Centre for the Arts

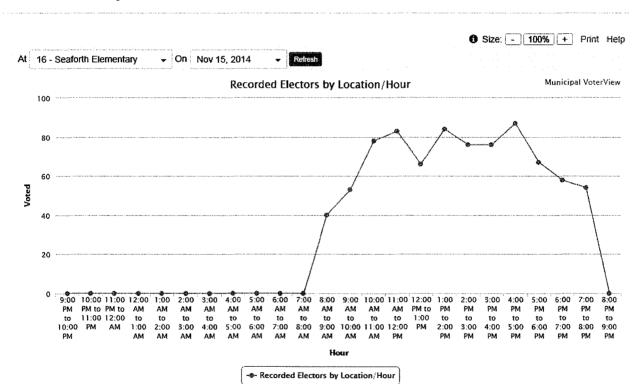
LastName	FirstName	Position	Votes
CHANG	Helen Hee Soon	Office of Mayor	40
CORRIGAN	Derek	Office of Mayor	755
GUNG	Sylvia	Office of Mayor	6
GUPTA	Raj	Office of Mayor	23
HANCOTT	Daren	Office of Mayor	241
HUTTON	Allen	Office of Mayor	27
VOTES	OVER	Office of Mayor	1
VOTES	UNDER	Office of Mayor	.15
CALENDINO	Pietro	Office of Councillor	646
CHAN	Jason	Office of Councillor	322
DHALIWAL	Sav	Office of Councillor	602
HANCOTT	Linda	Office of Councillor	391
HARTNEY	Matthew V.	Office of Councillor	330
JEYACHANDRAN	Shakila	Office of Councillor	220
JOHNSTON	Dan	Office of Councillor	631
JORDAN	Colleen	Office of Councillor	600
KANG	Anne	Office of Councillor	578
KUAH	Jeff	Office of Councillor	64
KVENICH	Nick	Office of Councillor	and the second
LAU	Charter	Office of Councillor	256
MCDONELL	Paul	Office of Councillor	572
POWER	Ray	Office of Councillor	316
TAO	Tom	Office of Councillor	undranismuskingelaintateiniskingelaintateiniskingelaintateiniskundraniskuskingelaintateiniskingelai 87
VOLKOW -	- Nick	Office of Councillor	553
VOTES	OVER	Office of Councillor	48
VOTES	UNDER	Office of Councillor	1444
WANG	James	Office of Councillor	511
WARD	Helen	Office of Councillor	398
BEECROFT	Janice	Office of School Trustee	estados de la completa estados de la completa estados de la completa del completa de la completa de la completa del completa de la completa del la completa del la completa de la completa del la completa del la completa de la completa del la com
BURTON	Ron	Office of School Trustee	661
CHEN	Katrina	Office of School Trustee	601
CHIA	Meiling	Office of School Trustee	493
HAYES	Larry	Office of School Trustee	633
ISHAK	Elias	Office of School Trustee	142
LEUNG	Heather	Office of School Trustee	341
NARANG	Baljinder K.	Office of School Trustee	559
PANDHER	Harman S.	Office of School Trustee	545
PARENTE	Maria A.	Office of School Trustee	378
SEEBARAN	Ben	Office of School Trustee	305
TONG	Keith	Office of School Trustee	308
VOTES	OVER	Office of School Trustee	306 14
VOTES:	UNDER	Office of School Trustee	1403
WONG	arangan pangangan ang ang ang ang ang ang ang ang	Office of School Trustee	1403 586
ZUMPANO	Gary Franca	Office of School Trustee	380

15 - Shadbolt Centre for the Arts

LastName	FirstName	Position	Votes
Bonsor Park	'NO'	Bonsor Park	57
Bonsor Park	'YES'	Bonsor Park	884
VOTES	OVER	Bonsor Park	1
VOTES	UNDER	Bonsor Park	166
Cottonwood Park/Brunette-Fr	ras 'NO'	Cottonwood Park/Brunette-Fraser Greenway	80
Cottonwood Park/Brunette-Fi	rae 'YES'	Cottonwood Park/Brunette-Fraser Greenway	873
VOTES	OVER	Cottonwood Park/Brunette-Fraser Greenway	0
VOTES	UNDER	Cottonwood Park/Brunette-Fraser Greenway	155
Stride Avenue Ravine Park	· 'NO'	Stride Avenue Ravine Park	83
Stride Avenue Ravine Park	'YES'	Stride Avenue Ravine Park	867
VOTES	OVER .	Stride Avenue Ravine Park	0
VOTES	UNDER	Stride Avenue Ravine Park	158
VOTES	OVER	Westridge/Lou Moro Park	2
VOTES	UNDER	Westridge/Lou Moro Park	161
Westridge/Lou Moro Park	.'NO' .	Westridge/Lou Moro Park	98
Westridge/Lou Moro Park	YES'	Westridge/Lou Moro Park	847
VOTES	OVER	Willingdon Heights Park	0
VOTES	UNDER	Willingdon Heights Park	132
Willingdon Heights Park	'NO'	Willingdon Heights Park	63
Willingdon Heights Park	'YES'	Willingdon Heights Park	913

Voting Location	Hour	Voted
16 - Seaforth Elementary	8:00 AM to 9:00 AM	40
16 - Seaforth Elementary	9:00 AM to 10:00 AM	53
16 - Seaforth Elementary	10:00 AM to 11:00 AM	78
16 - Seaforth Elementary	11:00 AM to 12:00 PM	83
16 - Seaforth Elementary	12:00 PM to 1:00 PM	66
16 - Seaforth Elementary	1:00 PM to 2:00 PM	84
16 - Seaforth Elementary	2:00 PM to 3:00 PM	76
16 - Seaforth Elementary	3:00 PM to 4:00 PM	76
16 - Seaforth Elementary	4:00 PM to 5:00 PM	87
16 - Seaforth Elementary	5:00 PM to 6:00 PM	67
16 - Seaforth Elementary	6:00 PM to 7:00 PM	58
16 - Seaforth Elementary	7:00 PM to 8:00 PM	54
	TOTAL	822

Recorded Electors by Location Hour



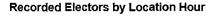
16 - Seaforth Elementary

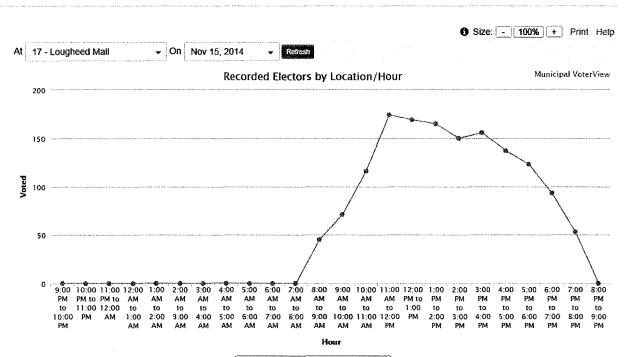
LastName	FirstName	Position	Votes
CHANG	Helen Hee Soon	Office of Mayor	20
CORRIGAN	Derek	Office of Mayor	492
GUNG	Sylvia	Office of Mayor	7
GUPTA	Raj	Office of Mayor	13
HANCOTT	Daren	Office of Mayor	267
HUTTON	Allen	Office of Mayor	12
VOTES	OVER	Office of Mayor	1
VOTES	UNDER	Office of Mayor	10
CALENDINO	Pietro	Office of Councillor	431
CHAN	Jason	Office of Councillor	295
DHALIWAL	Sav	Office of Councillor	449
HANCOTT	Linda	Office of Councillor	317
HARTNEY	Matthew V.	Office of Councillor	286
JEYACHANDRAN	Shakila	Office of Councillor	201
JOHNSTON	Dan	Office of Councillor	422
JORDAN	Colleen	Office of Councillor	386
KANG	Anne	Office of Councillor	385
KUAH	Jeff	Office of Councillor	54
KVENICH	Nick	Office of Councillor	273
LAU	Charter	Office of Councillor	245
MCDONELL	Paul	Office of Councillor	368
POWER	Ray	Office of Councillor	274
TAO	Tom	Office of Councillor	62
VOLKOW	Nick	Office of Councillor	360
VOTES	OVER	Office of Councillor	8
VOTES	UNDER	Office of Councillor	1099
WANG	James	Office of Councillor	350
WARD	Helen	Office of Councillor	311
BEECROFT	Janice	Office of School Trustee	336
BURTON	Ron	Office of School Trustee	443
CHEN	Katrina	Office of School Trustee	399
CHIA	Meiling	Office of School Trustee	331
HAYES	Larry	Office of School Trustee	415
ISHAK	Elias	Office of School Trustee	91
LEUNG	Heather	Office of School Trustee	318
NARANG	Baljinder K.	Office of School Trustee	337
PANDHER	Harman S.	Office of School Trustee	336
PARENTE	Maria A.	Office of School Trustee	326
SEEBARAN	Ben	Office of School Trustee	274
TONG	Keith	Office of School Trustee	275
VOTES	OVER	Office of School Trustee	0
VOTES	UNDER	Office of School Trustee	1171
WONG	Gary	Office of School Trustee	389
ZUMPANO	Franca	Office of School Trustee	313

16 - Seaforth Elementary

LastName	FirstName	Position	Votes
Bonsor Park	'NO'	Bonsor Park	61
Bonsor Park	'YES'	Bonsor Park	633
VOTES	OVER	Bonsor Park	0
VOTES	UNDER	Bonsor Park	128
Cottonwood Park/Brunette-F	ras 'NO'	Cottonwood Park/Brunette-Fraser Greenway	75
Cottonwood Park/Brunette-F	ras 'YES'	Cottonwood Park/Brunette-Fraser Greenway	634
VOTES	OVER	Cottonwood Park/Brunette-Fraser Greenway	0
VOTES	UNDER	Cottonwood Park/Brunette-Fraser Greenway	113
Stride Avenue Ravine Park	'NO'	Stride Avenue Ravine Park	74
Stride Avenue Ravine Park	'YES'	Stride Avenue Ravine Park	626
VOTES	OVER	Stride Avenue Ravine Park	0
VOTES	UNDER	Stride Avenue Ravine Park	122
VOTES	OVER	Westridge/Lou Moro Park	0
VOTES	UNDER	Westridge/Lou Moro Park	123
Westridge/Lou Moro Park	'NO'	Westridge/Lou Moro Park	83
Westridge/Lou Moro Park	'YES'	Westridge/Lou Moro Park	616
VOTES	OVER	Willingdon Heights Park	0
VOTES	UNDER	Willingdon Heights Park	104
Willingdon Heights Park	'NO'	Willingdon Heights Park	66
Willingdon Heights Park	'YES'	Willingdon Heights Park	652

Voting Location	Hour	Voted
17 - Lougheed Mall	8:00 AM to 9:00 AM	45
17 - Lougheed Mall	9:00 AM to 10:00 AM	71
17 - Lougheed Mall	10:00 AM to 11:00 AM	116
17 - Lougheed Mall	11:00 AM to 12:00 PM	174
17 - Lougheed Mall	12:00 PM to 1:00 PM	169
17 - Lougheed Mall	1:00 PM to 2:00 PM	165
17 - Lougheed Mall	2:00 PM to 3:00 PM	150
17 - Lougheed Mall	3:00 PM to 4:00 PM	156
17 - Lougheed Mall	4:00 PM to 5:00 PM	137
17 - Lougheed Mall	5:00 PM to 6:00 PM	123
17 - Lougheed Mall	6:00 PM to 7:00 PM	93
17 - Lougheed Mall	7:00 PM to 8:00 PM	53
	TOTAL	1452

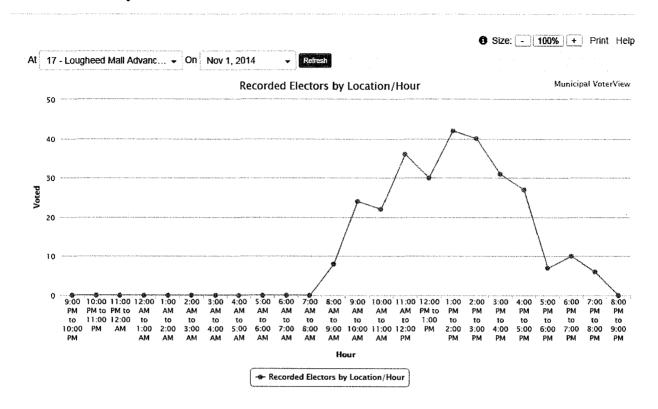




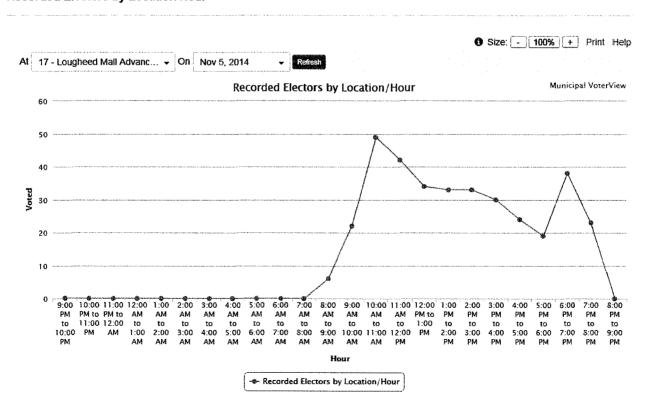
- Recorded Electors by Location/Hour

Voting Location	Hour	Voted	
17 - Lougheed Mall Advance Nov 01	8:00 AM to 9:00 AM	8	
17 - Lougheed Mall Advance Nov 01	9:00 AM to 10:00 AM	24	
17 - Lougheed Mall Advance Nov 01	10:00 AM to 11:00 AM	22	
17 - Lougheed Mall Advance Nov 01	11:00 AM to 12:00 PM	36	
17 - Lougheed Mall Advance Nov 01	12:00 PM to 1:00 PM	30	
17 - Lougheed Mall Advance Nov 01	1:00 PM to 2:00 PM	42	
17 - Lougheed Mall Advance Nov 01	2:00 PM to 3:00 PM	40	
17 - Lougheed Mall Advance Nov 01	3:00 PM to 4:00 PM	31	
17 - Lougheed Mall Advance Nov 01	4:00 PM to 5:00 PM	27	
17 - Lougheed Mall Advance Nov 01	5:00 PM to 6:00 PM	7	
17 - Lougheed Mall Advance Nov 01	6:00 PM to 7:00 PM	10	
17 - Lougheed Mall Advance Nov 01	7:00 PM to 8:00 PM	6	
17 - Lougheed Mall Advance Nov 05	8:00 AM to 9:00 AM	6	
17 - Lougheed Mall Advance Nov 05	9:00 AM to 10:00 AM	22	
17 - Lougheed Mall Advance Nov 05	10:00 AM to 11:00 AM	49	
17 - Lougheed Mall Advance Nov 05	11:00 AM to 12:00 PM	42	
17 - Lougheed Mall Advance Nov 05	12:00 PM to 1:00 PM	34	
17 - Lougheed Mall Advance Nov 05	1:00 PM to 2:00 PM	33	
17 - Lougheed Mall Advance Nov 05	2:00 PM to 3:00 PM	33	
17 - Lougheed Mall Advance Nov 05	3:00 PM to 4:00 PM	30	
17 - Lougheed Mall Advance Nov 05	4:00 PM to 5:00 PM	24	
17 - Lougheed Mall Advance Nov 05	5:00 PM to 6:00 PM	19	
17 - Lougheed Mall Advance Nov 05	6:00 PM to 7:00 PM	38	
17 - Lougheed Mall Advance Nov 05	7:00 PM to 8:00 PM	23	
17 - Lougheed Mall Advance Nov 08	8:00 AM to 9:00 AM	10	
17 - Lougheed Mall Advance Nov 08	9:00 AM to 10:00 AM	14	
17 - Lougheed Mall Advance Nov 08	10:00 AM to 11:00 AM	47	
17 - Lougheed Mall Advance Nov 08	11:00 AM to 12:00 PM	51	
17 - Lougheed Mall Advance Nov 08	12:00 PM to 1:00 PM	48	
17 - Lougheed Mall Advance Nov 08	1:00 PM to 2:00 PM	50	
17 - Lougheed Mall Advance Nov 08	2:00 PM to 3:00 PM	56	
17 - Lougheed Mall Advance Nov 08	3:00 PM to 4:00 PM	58	
17 - Lougheed Mall Advance Nov 08	4:00 PM to 5:00 PM	36	
17 - Lougheed Mall Advance Nov 08	5:00 PM to 6:00 PM	27	
17 - Lougheed Mall Advance Nov 08	6:00 PM to 7:00 PM	22	
17 - Lougheed Mall Advance Nov 08	7:00 PM to 8:00 PM	6	
	TOTAL	1061	

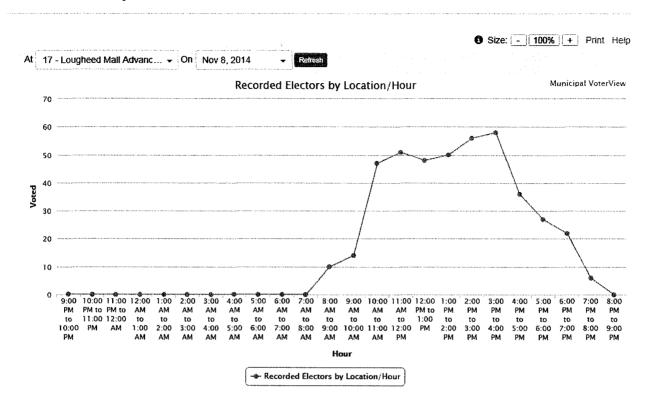
Recorded Electors by Location Hour



Recorded Electors by Location Hour



Recorded Electors by Location Hour



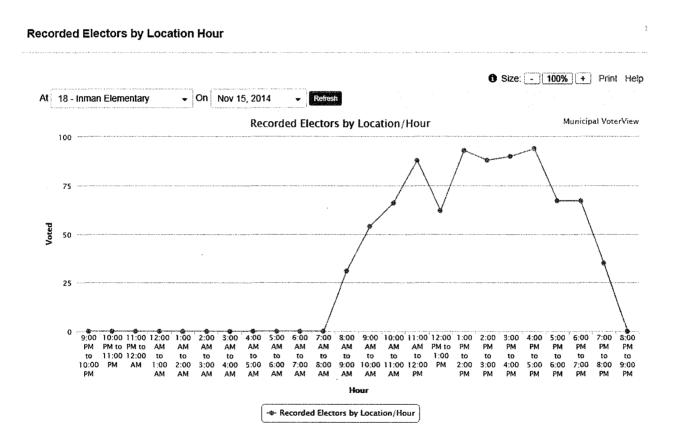
17 - Lougheed Mall

LastName	FirstName	Position	Votes
CHANG	Helen Hee Soon	Office of Mayor	88
CORRIGAN	Derek	Office of Mayor	975
GUNG	Sylvia	Office of Mayor	13
GUPTA	Raj	Office of Mayor	24
HANCOTT	Daren	Office of Mayor	284
HUTTON	Allen	Office of Mayor	47
VOTES	OVER	Office of Mayor	2
VOTES	UNDER	Office of Mayor	19
CALENDINO	Pietro	Office of Councillor	807
CHAN	Jason	Office of Councillor	383
DHALIWAL	Sav	Office of Councillor	722
HANCOTT	Linda	Office of Councillor	470
HARTNEY	Matthew V.	Office of Councillor	388
JEYACHANDRAN	Shakila	Office of Councillor	264
JOHNSTON	Dan	Office of Councillor	819
JORDAN	Colleen	Office of Councillor	816
KANG	Anne	Office of Councillor	771
KUAH	Jeff	Office of Councillor	. 97
KVENICH	Nick	Office of Councillor	322
LAU	Charter	Office of Councillor	299
MCDONELL	Paul	Office of Councillor	766
POWER	Ray	Office of Councillor	346
TAO	Tom	Office of Councillor	131
VOLKOW	Nick	Office of Councillor	693
VOTES	OVER	Office of Councillor	24
VOTES	UNDER	Office of Councillor	2336
WANG	James	Office of Councillor	671
WARD	Helen	Office of Councillor	491
BEECROFT	Janice	Office of School Trustee	518
BURTON	Ron	Office of School Trustee	881
CHEN	Katrina	Office of School Trustee	804
CHIA	Meiling	Office of School Trustee	641
HAYES	Larry	Office of School Trustee	836
ISHAK	Elias	Office of School Trustee	219
LEUNG	Heather	Office of School Trustee	435
NARANG	Baljinder K.	Office of School Trustee	661
PANDHER	Harman S.	Office of School Trustee	640
PARENTE	Maria A.	Office of School Trustee	432
SEEBARAN	Ben	Office of School Trustee	306
TONG	Keith	Office of School Trustee	340
VOTES	OVER	Office of School Trustee	7
VOTES	UNDER	Office of School Trustee	2302
WONG	Gary	Office of School Trustee	760
ZUMPANO	Franca	Office of School Trustee	382

17 - Lougheed Mall

LastName	FirstName	Position	Votes
Bonsor Park	'NO'	Bonsor Park	101
Bonsor Park	'YES'	Bonsor Park	1104
VOTES	OVER	Bonsor Park	2
VOTES	UNDER	Bonsor Park	245
Cottonwood Park/Brunette-Fi	ras 'NO'	Cottonwood Park/Brunette-Fraser Greenway	92
Cottonwood Park/Brunette-Fi	ras 'YES'	Cottonwood Park/Brunette-Fraser Greenway	1128
VOTES	OVER	Cottonwood Park/Brunette-Fraser Greenway	3
VOTES	UNDER	Cottonwood Park/Brunette-Fraser Greenway	229
Stride Avenue Ravine Park	'NO'	Stride Avenue Ravine Park	122
Stride Avenue Ravine Park	'YES'	Stride Avenue Ravine Park	1081
VOTES	OVER	Stride Avenue Ravine Park	1
VOTES	UNDER	Stride Avenue Ravine Park	248
VOTES	OVER	Westridge/Lou Moro Park	0
VOTES	UNDER	Westridge/Lou Moro Park	263
Westridge/Lou Moro Park	'NO'	Westridge/Lou Moro Park	129
Westridge/Lou Moro Park	'YES'	Westridge/Lou Moro Park	1060
VOTES	OVER	Willingdon Heights Park	0
VOTES	UNDER	Willingdon Heights Park	229
Willingdon Heights Park	'NO'	Willingdon Heights Park	100
Willingdon Heights Park	'YES'	Willingdon Heights Park	1123

Voting Location	Hour	Voted
18 - Inman Elementary	8:00 AM to 9:00 AM	31
18 - Inman Elementary	9:00 AM to 10:00 AM	54
18 - Inman Elementary	10:00 AM to 11:00 AM	66
18 - Inman Elementary	11:00 AM to 12:00 PM	88
18 - Inman Elementary	12:00 PM to 1:00 PM	62
18 - Inman Elementary	1:00 PM to 2:00 PM	93
18 - Inman Elementary	2:00 PM to 3:00 PM	88
18 - Inman Elementary	3:00 PM to 4:00 PM	90
18 - Inman Elementary	4:00 PM to 5:00 PM	94
18 - Inman Elementary	5:00 PM to 6:00 PM	67
18 - Inman Elementary	6:00 PM to 7:00 PM	67
18 - Inman Elementary	7:00 PM to 8:00 PM	35
	TOTAL	835



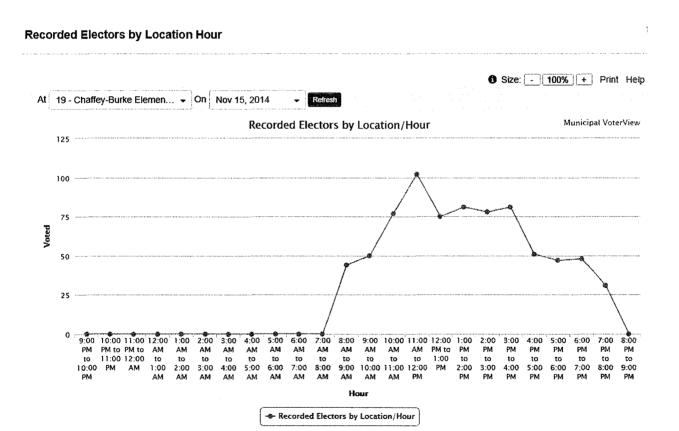
18 - Inman Elementary

LastName	FirstName	Position	Votes
CHANG	Helen Hee Soon	Office of Mayor	28
CORRIGAN	Derek	Office of Mayor	556
GUNG	Sylvia	Office of Mayor	4
GUPTA	Raj	Office of Mayor	13
HANCOTT	Daren	Office of Mayor	207
HUTTON	Allen	Office of Mayor	17
VOTES	OVER	Office of Mayor	0
VOTES	UNDER	Office of Mayor	11
CALENDINO	Pietro	Office of Councillor	437
CHAN	Jason	Office of Councillor	283
DHALIWAL	Sav	Office of Councillor	407
HANCOTT	Linda	Office of Councillor	296
HARTNEY	Matthew V.	Office of Councillor	. 276
JEYACHANDRAN	Shakila	Office of Councillor	184
JOHNSTON	Dan	Office of Councillor	451
JORDAN	Colleen	Office of Councillor	436
KANG	Anne	Office of Councillor	434
KUAH	Jeff	Office of Councillor	58
KVENICH	Nick	Office of Councillor	253
LAU	Charter	Office of Councillor	245
MCDONELL	Paul	Office of Councillor	410
POWER	Ray	Office of Councillor	252
TAO	Tom	Office of Councillor	99
VOLKOW	Nick	Office of Councillor	390
VOTES	OVER	Office of Councillor	0
VOTES	UNDER	Office of Councillor	1080
WANG	James	Office of Councillor	386
WARD	Helen	Office of Councillor	311
BEECROFT	Janice	Office of School Trustee	343
BURTON	Ron	Office of School Trustee	465
CHEN	Katrina	Office of School Trustee	447
CHIA	Meiling	Office of School Trustee	357
HAYES	Larry	Office of School Trustee	450
ISHAK	Elias	Office of School Trustee	102
LEUNG	Heather	Office of School Trustee	310
NARANG	Baljinder K.	Office of School Trustee	363
PANDHER	Harman S.	Office of School Trustee	367
PARENTE	Maria A.	Office of School Trustee	299
SEEBARAN	Ben	Office of School Trustee	245
TONG	Keith	Office of School Trustee	252
VOTES	OVER	Office of School Trustee	0
VOTES	UNDER	Office of School Trustee	1110
WONG	Gary	Office of School Trustee	429
ZUMPANO	Franca	Office of School Trustee	313

18 - Inman Elementary

LastName	FirstName	Position	Votes
Bonsor Park	'NO'	Bonsor Park	63
Bonsor Park	'YES'	Bonsor Park	659
VOTES	OVER	Bonsor Park	0
VOTES	UNDER	Bonsor Park	114
Cottonwood Park/Brunette-Fr	ras 'NO'	Cottonwood Park/Brunette-Fraser Greenway	97
Cottonwood Park/Brunette-Fr	as 'YES'	Cottonwood Park/Brunette-Fraser Greenway	625
VOTES	OVER	Cottonwood Park/Brunette-Fraser Greenway	0
VOTES	UNDER	Cottonwood Park/Brunette-Fraser Greenway	114
Stride Avenue Ravine Park	¹NO¹	Stride Avenue Ravine Park	91
Stride Avenue Ravine Park	'YES'	Stride Avenue Ravine Park	627
VOTES	OVER	Stride Avenue Ravine Park	0
VOTES	UNDER	Stride Avenue Ravine Park	118
VOTES	OVER	Westridge/Lou Moro Park	0
VOTES	UNDER	Westridge/Lou Moro Park	120
Westridge/Lou Moro Park	'NO'	Westridge/Lou Moro Park	99
Westridge/Lou Moro Park	'YES'	Westridge/Lou Moro Park	617
VOTES	OVER	Willingdon Heights Park	0
VOTES	UNDER	Willingdon Heights Park	96
Willingdon Heights Park	'NO'	Willingdon Heights Park	71
Willingdon Heights Park	'YES'	Willingdon Heights Park	669

	Voting Location	Hour	Voted
	19 - Chaffey-Burke Elementary	8:00 AM to 9:00 AM	44
and an extension from the self-temper signs	19 - Chaffey-Burke Elementary	9:00 AM to 10:00 AM	50
	19 - Chaffey-Burke Elementary	10:00 AM to 11:00 AM	77
The state of the s	19 - Chaffey-Burke Elementary	11:00 AM to 12:00 PM	102
	19 - Chaffey-Burke Elementary	12:00 PM to 1:00 PM	75
response to the contract of compared Ass	19 - Chaffey-Burke Elementary	1:00 PM to 2:00 PM	81
	19 - Chaffey-Burke Elementary	2:00 PM to 3:00 PM	78
with was the built of the historial relative has	19 - Chaffey-Burke Elementary	3:00 PM to 4:00 PM	81
	19 - Chaffey-Burke Elementary	4:00 PM to 5:00 PM	51
0.0 4-3 (0.000 0.000 0.000 0.000 0.000 0.000 0.000 0.000 0.000 0.000 0.000 0.000 0.000 0.000 0.000 0.000 0.000	19 - Chaffey-Burke Elementary	5:00 PM to 6:00 PM	47
	19 - Chaffey-Burke Elementary	6:00 PM to 7:00 PM	48
ing the Challes Audit For a globboding	19 - Chaffey-Burke Elementary	7:00 PM to 8:00 PM	31
		TOTAL	765



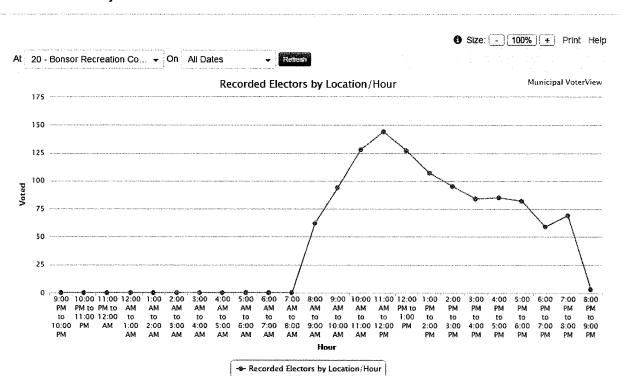
19 - Chaffey-Burke Elementary

LastName	FirstName	Position	Votes
CHANG	Helen Hee Soon	Office of Mayor	40
CORRIGAN	Derek	Office of Mayor	452
GUNG	Sylvia	Office of Mayor	2
GUPTA	Raj	Office of Mayor	6
HANCOTT	Daren	Office of Mayor	239
HUTTON	Allen	Office of Mayor	
VOTES	OVER	Office of Mayor	0
VOTES	UNDER	Office of Mayor	7
CALENDINO	Pietro	Office of Councillor	377
CHAN	Jason	Office of Councillor	300
DHALIWAL	Sav	Office of Councillor	354
HANCOTT	Linda	Office of Councillor	315
HARTNEY	Matthew V.	Office of Councillor	288
JEYACHANDRAN	Shakila	Office of Councillor	210
JOHNSTON	Dan	Office of Councillor	397
JORDAN	Colleen	Office of Councillor	366
KANG	Anne	Office of Councillor	377
KUAH	Jeff	Office of Councillor	57
KVENICH	Nick	Office of Councillor	271
LAU	Charter	Office of Councillor	265
MCDONELL	Paul	Office of Councillor	347
POWER	Ray	Office of Councillor	283
TAO	Tom	Office of Councillor	71
VOLKOW	Nick	Office of Councillor	335
VOTES	OVER	Office of Councillor	0
VOTES	UNDER	Office of Councillor	856
WANG	James	Office of Councillor	328
WARD	Helen	Office of Councillor	323
BEECROFT	Janice	Office of School Trustee	350
BURTON	Ron	Office of School Trustee	403
CHEN	Katrina	Office of School Trustee	379
CHIA	Meiling	Office of School Trustee	296
HAYES	Larry	Office of School Trustee	399
ISHAK	Elias	Office of School Trustee	108
LEUNG	Heather	Office of School Trustee	321
NARANG	Baljinder K.	Office of School Trustee	307
PANDHER	Harman S.	Office of School Trustee	291
PARENTE	Maria A.	Office of School Trustee	319
SEEBARAN	Ben	Office of School Trustee	265
TONG	Keith	Office of School Trustee	279
VOTES	OVER	Office of School Trustee	0
VOTES	UNDER	Office of School Trustee	963
WONG	Gary	Office of School Trustee	376
ZUMPANO	Franca	Office of School Trustee	299

19 - Chaffey-Burke Elementary

LastName	FirstName	Position	Votes
Bonsor Park	'NO'	Bonsor Park	58
Bonsor Park	'YES'	Bonsor Park	586
VOTES	OVER	Bonsor Park	0
VOTES	UNDER	Bonsor Park	121
Cottonwood Park/Brunette-Fr	as 'NO'	Cottonwood Park/Brunette-Fraser Greenway	68
Cottonwood Park/Brunette-Fr	as'YES'	Cottonwood Park/Brunette-Fraser Greenway	557
VOTES	OVER	Cottonwood Park/Brunette-Fraser Greenway	0
VOTES	UNDER	Cottonwood Park/Brunette-Fraser Greenway	140
Stride Avenue Ravine Park	'NO'	Stride Avenue Ravine Park	72
Stride Avenue Ravine Park	'YES'	Stride Avenue Ravine Park	551
VOTES	OVER	Stride Avenue Ravine Park	0
VOTES	UNDER	Stride Avenue Ravine Park	142
VOTES	OVER	Westridge/Lou Moro Park	0
VOTES	UNDER	Westridge/Lou Moro Park	143
Westridge/Lou Moro Park	'NO'	Westridge/Lou Moro Park	81
Westridge/Lou Moro Park	'YES'	Westridge/Lou Moro Park	541
VOTES	OVER	Willingdon Heights Park	0
VOTES	UNDER	Willingdon Heights Park	121
Willingdon Heights Park	'NO'	Willingdon Heights Park	60
Willingdon Heights Park	'YES'	Willingdon Heights Park	584

	Voting Location	Hour	Voted
	20 - Bonsor Recreation Complex	8:00 AM to 9:00 AM	62
Parker of Course of Section 19 Section 19	20 - Bonsor Recreation Complex	9:00 AM to 10:00 AM	94
	20 - Bonsor Recreation Complex	10:00 AM to 11:00 AM	128
a nazente yezhoù ettet aktibatea a takea	20 - Bonsor Recreation Complex	11:00 AM to 12:00 PM	144
	20 - Bonsor Recreation Complex	12:00 PM to 1:00 PM	127
a — a ser mentale cape a fereigne fer an el a capea.	20 - Bonsor Recreation Complex	1:00 PM to 2:00 PM	107
	20 - Bonsor Recreation Complex	2:00 PM to 3:00 PM	95
% FK.078800 BEN HAR DOMESTE	20 - Bonsor Recreation Complex	3:00 PM to 4:00 PM	84
	20 - Bonsor Recreation Complex	4:00 PM to 5:00 PM	85
TO THE PERSON OF	20 - Bonsor Recreation Complex	5:00 PM to 6:00 PM	82
	20 - Bonsor Recreation Complex	6:00 PM to 7:00 PM	59
enter Bereit Price Commenter d	20 - Bonsor Recreation Complex	7:00 PM to 8:00 PM	69
	20 - Bonsor Recreation Complex	8:00 PM to 9:00 PM	3
- Laure de La composition de Composition (not la la la Composition (not la Composition (not la Composition (not	an arang menengkanakan dan salah menengkan penggan penggan penggan SP (PE) AS SESSE SESSE SESSE SESSE SESSE SE Terminan	TOTAL	1139



20 - Bonsor Recreation Centre

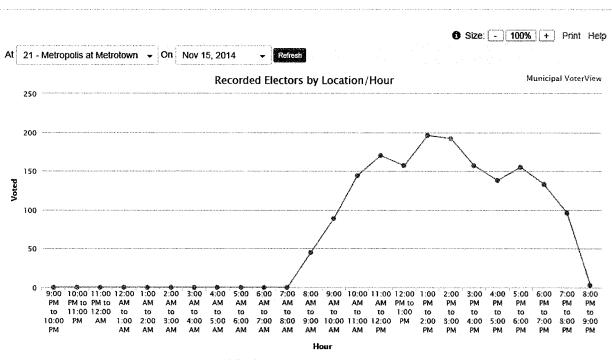
LastName	FirstName	Position	Votes
CHANG	Helen Hee Soon	Office of Mayor	80
CORRIGAN	Derek	Office of Mayor	743
GUNG	Sylvia	Office of Mayor	17
GUPTA	Raj	Office of Mayor	17
HANCOTT	Daren	Office of Mayor	233
HUTTON	Allen	Office of Mayor	34
VOTES	OVER	Office of Mayor	nterrimoterni di intetti idan una essa essa deni di concenti decerci riminota di secreta cui decerci secre 1
VOTES	UNDER	Office of Mayor	14
CALENDINO	Pietro	Office of Councillor	599
CHAN	Jason	Office of Councillor	380
DHALIWAL	Sav	Office of Councillor	519
HANCOTT	Linda	Office of Councillor	419
HARTNEY	Matthew V.	Office of Councillor	351
JEYACHANDRAN	Shakila	Office of Councillor	235
JOHNSTON	Dan	Office of Councillor	612
JORDAN	Colleen	Office of Councillor	598
KANG	Anne	Office of Councillor	589
KUAH	Jeff	Office of Councillor	105
KVENICH	Nick	Office of Councillor	296
LAU	Charter	Office of Councillor	302
MCDONELL	Paul	Office of Councillor	561
POWER	Ray	Office of Councillor	317
TAO	Tom	Office of Councillor	132
VOLKOW	Nick	Office of Councillor	490
VOTES	OVER	Office of Councillor	8
VOTES	UNDER	Office of Councillor	1646
WANG	James	Office of Councillor	511
WARD	Helen	Office of Councillor	442
BEECROFT	Janice	Office of School Trustee	480
BURTON	Ron	Office of School Trustee	620
CHEN	Katrina	Office of School Trustee	638
CHIA	Meiling	Office of School Trustee	475
HAYES	Larry	Office of School Trustee	604
ISHAK	Elias	Office of School Trustee	185
LEUNG	Heather	Office of School Trustee	419
NARANG	Baljinder K.	Office of School Trustee	453
PANDHER	Harman S.	Office of School Trustee	433
PARENTE	Maria A.	Office of School Trustee	376
SEEBARAN	Ben	Office of School Trustee	304
TONG	Keith	Office of School Trustee	340
VOTES	OVER	Office of School Trustee	7
VOTES	UNDER	Office of School Trustee	1709
WONG	Gary	Office of School Trustee	583
ZUMPANO	Franca	Office of School Trustee	347

20 - Bonsor Recreation Centre

LastName	FirstName	Position	Votes
Bonsor Park	'NO'	Bonsor Park	62
Bonsor Park	'YES'	Bonsor Park	863
VOTES	OVER	Bonsor Park .	1
VOTES	UNDER	Bonsor Park	213
Cottonwood Park/Brunette-Fr	as 'NO'	Cottonwood Park/Brunette-Fraser Greenway	117
Cottonwood Park/Brunette-Fr	as 'YES'	Cottonwood Park/Brunette-Fraser Greenway	775
VOTES	OVER	Cottonwood Park/Brunette-Fraser Greenway	1
VOTES	UNDER	Cottonwood Park/Brunette-Fraser Greenway	246
Stride Avenue Ravine Park	'NO'	Stride Avenue Ravine Park	104
Stride Avenue Ravine Park	'YES'	Stride Avenue Ravine Park	783
VOTES	OVER	Stride Avenue Ravine Park	0
VOTES	UNDER	Stride Avenue Ravine Park	252
VOTES	OVER	Westridge/Lou Moro Park	2
VOTES	UNDER	Westridge/Lou Moro Park	258
Westridge/Lou Moro Park	'NO'	Westridge/Lou Moro Park	130
Westridge/Lou Moro Park	'YES'	Westridge/Lou Moro Park	749
VOTES	OVER	Willingdon Heights Park	0
VOTES	UNDER	Willingdon Heights Park	231
Willingdon Heights Park	'NO'	Willingdon Heights Park	93
Willingdon Heights Park	'YES'	Willingdon Heights Park	815

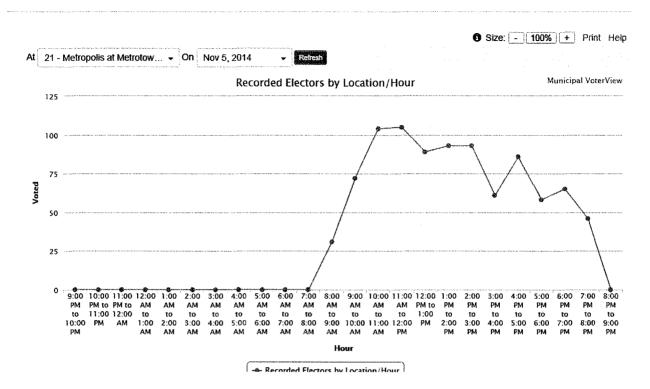
	Voting Location	Hour	Voted
	21 - Metropolis at Metrotown	8:00 AM to 9:00 AM	45
The state of the s	21 - Metropolis at Metrotown	9:00 AM to 10:00 AM	89
	21 - Metropolis at Metrotown	10:00 AM to 11:00 AM	144
	21 - Metropolis at Metrotown	11:00 AM to 12:00 PM	170
	21 - Metropolis at Metrotown	12:00 PM to 1:00 PM	157
The second of th	21 - Metropolis at Metrotown	1:00 PM to 2:00 PM	196
	21 - Metropolis at Metrotown	2:00 PM to 3:00 PM	192
200 A 20	21 - Metropolis at Metrotown	3:00 PM to 4:00 PM	157
	21 - Metropolis at Metrotown	4:00 PM to 5:00 PM	138
and the second s	21 - Metropolis at Metrotown	5:00 PM to 6:00 PM	155
	21 - Metropolis at Metrotown	6:00 PM to 7:00 PM	133
an entrancement of the contract	21 - Metropolis at Metrotown	7:00 PM to 8:00 PM	96
	21 - Metropolis at Metrotown	8:00 PM to 9:00 PM	3
evant acceptability of the control of the Salahab		TOTAL	1675

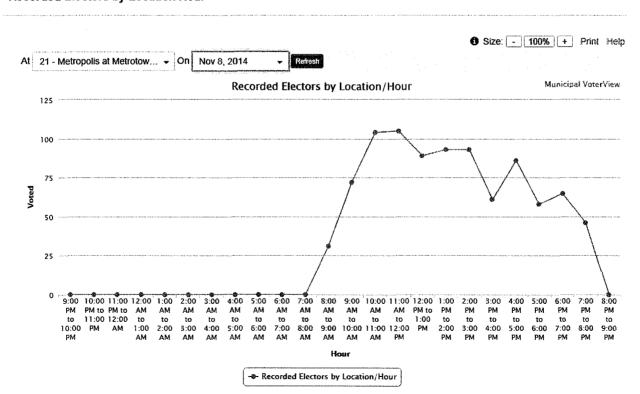




	Voting Location	Hour	Voted
	21 - Metropolis at Metrotown Advance Nov 05	8:00 AM to 9:00 AM	31
par William, Garrey V	21 - Metropolis at Metrotown Advance Nov 05	9:00 AM to 10:00 AM	72
	21 - Metropolis at Metrotown Advance Nov 05	10:00 AM to 11:00 AM	104
* 11 12 + 12 M3 12 12 12	21 - Metropolis at Metrotown Advance Nov 05	11:00 AM to 12:00 PM	105
	21 - Metropolis at Metrotown Advance Nov 05	12:00 PM to 1:00 PM	89
	21 - Metropolis at Metrotown Advance Nov 05	1:00 PM to 2:00 PM	93
	21 - Metropolis at Metrotown Advance Nov 05	2:00 PM to 3:00 PM	93
59.16.4.90.200.000	21 - Metropolis at Metrotown Advance Nov 05	3:00 PM to 4:00 PM	61
	21 - Metropolis at Metrotown Advance Nov 05	4:00 PM to 5:00 PM	86
	21 - Metropolis at Metrotown Advance Nov 05	5:00 PM to 6:00 PM	58
	21 - Metropolis at Metrotown Advance Nov 05	6:00 PM to 7:00 PM	65
**0x +0.100,400,7,3270	21 - Metropolis at Metrotown Advance Nov 05	7:00 PM to 8:00 PM	46
	21 - Metropolis at Metrotown Advance Nov 08	8:00 AM to 9:00 AM	. 39
, 2011 28 60 Accessory	21 - Metropolis at Metrotown Advance Nov 08	9:00 AM to 10:00 AM	62
	21 - Metropolis at Metrotown Advance Nov 08	10:00 AM to 11:00 AM	70
CLR 9120-16 2/2 7/2	21 - Metropolis at Metrotown Advance Nov 08	11:00 AM to 12:00 PM	70
	21 - Metropolis at Metrotown Advance Nov 08	12:00 PM to 1:00 PM	98
	21 - Metropolis at Metrotown Advance Nov 08	1:00 PM to 2:00 PM	68
	21 - Metropolis at Metrotown Advance Nov 08	2:00 PM to 3:00 PM	92
1 12/11/20/20/20/20	21 - Metropolis at Metrotown Advance Nov 08	3:00 PM to 4:00 PM	85
	21 - Metropolis at Metrotown Advance Nov 08	4:00 PM to 5:00 PM	64
. 15 1074 144 144	21 - Metropolis at Metrotown Advance Nov 08	5:00 PM to 6:00 PM	78
	21 - Metropolis at Metrotown Advance Nov 08	6:00 PM to 7:00 PM	71
es se en	21 - Metropolis at Metrotown Advance Nov 08	7:00 PM to 8:00 PM	49
	21 - Metropolis at Metrotown Advance Nov 08	8:00 PM to 9:00 PM	2
		TOTAL	1751

Recorded Electors by Location Hour





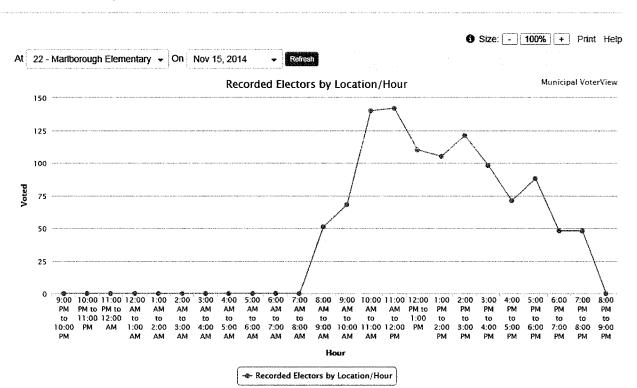
21 - Metropolis at Metrotown

LastName	FirstName	Position	Votes
CHANG	Helen Hee Soon	Office of Mayor	132
CORRIGAN	Derek	Office of Mayor	1060
GUNG	Sylvia	Office of Mayor	28
GUPTA	Raj	Office of Mayor	16
HANCOTT	Daren	Office of Mayor	342
HUTTON	Allen	Office of Mayor	55
VOTES	OVER	Office of Mayor	7
VOTES	UNDER	Office of Mayor	35
CALENDINO	Pietro	Office of Councillor	808
CHAN	Jason	Office of Councillor	614
DHALIWAL	Sav	Office of Councillor	654
HANCOTT	Linda	Office of Councillor	613
HARTNEY	Matthew V.	Office of Councillor	475
JEYACHANDRAN	Shakila	Office of Councillor	303
JOHNSTON	Dan	Office of Councillor	824
JORDAN	Colleen	Office of Councillor	805
KANG	Anne	Office of Councillor	892
KUAH	Jeff	Office of Councillor	158
KVENICH	Nick	Office of Councillor	409
LAU	Charter	Office of Councillor	491
MCDONELL	Paul	Office of Councillor	742
POWER	Ray	Office of Councillor	431
TAO	Tom	Office of Councillor	233
VOLKOW	Nick	Office of Councillor	637
VOTES	OVER	Office of Councillor	48
VOTES	UNDER	Office of Councillor	2869
WANG	James	Office of Councillor	795
WARD	Helen	Office of Councillor	599
BEECROFT	Janice	Office of School Trustee	650
BURTON	Ron	Office of School Trustee	843
CHEN	Katrina	Office of School Trustee	942
CHIA	Meiling	Office of School Trustee	732
HAYES	Larry	Office of School Trustee	815
ISHAK	Elias	Office of School Trustee	241
LEUNG	Heather	Office of School Trustee	674
NARANG	Baljinder K.	Office of School Trustee	594
PANDHER	Harman S.	Office of School Trustee	, 583
PARENTE	Maria A.	Office of School Trustee	518
SEEBARAN	Ben	Office of School Trustee	398
TONG	Keith	Office of School Trustee	525
VOTES	OVER	Office of School Trustee	28
VOTES	UNDER	Office of School Trustee	2881
WONG	Gary	Office of School Trustee	827
ZUMPANO	Franca	Office of School Trustee	474

21 - Metropolis at Metrotown

LastName	FirstName	Position	Votes
Bonsor Park	'NO'	Bonsor Park	144
Bonsor Park	'YES'	Bonsor Park	1158
VOTES	OVER	Bonsor Park	1
VOTES	UNDER	Bonsor Park	372
Cottonwood Park/Brunette-Fr	ras 'NO'	Cottonwood Park/Brunette-Fraser Greenway	169
Cottonwood Park/Brunette-Fr	ras 'YES'	Cottonwood Park/Brunette-Fraser Greenway	1069
VOTES	OVER	Cottonwood Park/Brunette-Fraser Greenway	2
VOTES	UNDER	Cottonwood Park/Brunette-Fraser Greenway	435
Stride Avenue Ravine Park	'NO'	Stride Avenue Ravine Park	166
Stride Avenue Ravine Park	'YES'	Stride Avenue Ravine Park	1065
VOTES	OVER	Stride Avenue Ravine Park	2
VOTES	UNDER	Stride Avenue Ravine Park	442
VOTES	OVER	Westridge/Lou Moro Park	1
VOTES	UNDER	Westridge/Lou Moro Park	474
Westridge/Lou Moro Park	'NO'	Westridge/Lou Moro Park	183
Westridge/Lou Moro Park	'YES'	Westridge/Lou Moro Park	1017
VOTES	OVER	Willingdon Heights Park	1
VOTES	UNDER	Willingdon Heights Park	406
Willingdon Heights Park	'NO'	Willingdon Heights Park	145
Willingdon Heights Park	'YES'	Willingdon Heights Park	1123

	Voting Location	Hour	Voted
	22 - Marlborough Elementary	8:00 AM to 9:00 AM	51
and make the area of the control of	22 - Marlborough Elementary	9:00 AM to 10:00 AM	68
	22 - Marlborough Elementary	10:00 AM to 11:00 AM	140
THE THE STORY WITH THE PROPERTY OF THE STORY	22 - Marlborough Elementary	11:00 AM to 12:00 PM	142
	22 - Marlborough Elementary	12:00 PM to 1:00 PM	110
State of a characteristic section of the control of	22 - Marlborough Elementary	1:00 PM to 2:00 PM	105
	22 - Marlborough Elementary	2:00 PM to 3:00 PM	121
and the effect of the control of the	22 - Marlborough Elementary	3:00 PM to 4:00 PM	98
	22 - Marlborough Elementary	4:00 PM to 5:00 PM	71
	22 - Marlborough Elementary	5:00 PM to 6:00 PM	88
	22 - Marlborough Elementary	6:00 PM to 7:00 PM	48
	22 - Marlborough Elementary	7:00 PM to 8:00 PM	48
		TOTAL	1090



22 - Marlborough Elementary

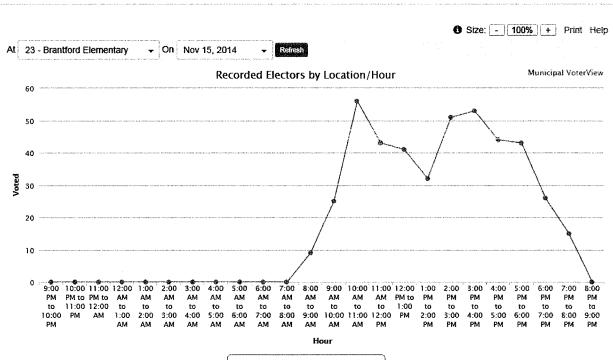
LastName	FirstName	Position	Votes
CHANG	Helen Hee Soon	Office of Mayor	51
CORRIGAN	Derek	Office of Mayor	713
GUNG	Sylvia	Office of Mayor	10
GUPTA	Raj	Office of Mayor	22
HANCOTT	Daren	Office of Mayor	250
HUTTON	Allen	Office of Mayor	28
VOTES	OVER	Office of Mayor	2
VOTES	UNDER	Office of Mayor	14
CALENDINO	Pietro	Office of Councillor	573
CHAN	Jason	Office of Councillor	374
DHALIWAL	Sav	Office of Councillor	518
HANCOTT	Linda	Office of Councillor	383
HARTNEY	Matthew V.	Office of Councillor	349
JEYACHANDRAN	Shakila	Office of Councillor	237
JOHNSTON	Dan	Office of Councillor	586
JORDAN	Colleen	Office of Councillor	556
KANG	Anne	Office of Councillor	587
KUAH	Jeff	Office of Councillor	91
KVENICH	Nick	Office of Councillor	321
LAU	Charter	Office of Councillor	301
MCDONELL	Paul	Office of Councillor	535
POWER	Ray	Office of Councillor	334
TAO	Tom	Office of Councillor	132
VOLKOW	Nick	Office of Councillor	503
VOTES	OVER	Office of Councillor	32
VOTES	UNDER	Office of Councillor	1363
WANG	James	Office of Councillor	505
WARD	Helen	Office of Councillor	440
BEECROFT	Janice	Office of School Trustee	450
BURTON	Ron	Office of School Trustee	583
CHEN	Katrina	Office of School Trustee	594
CHIA	Meiling	Office of School Trustee	467
HAYES	Larry	Office of School Trustee	587
ISHAK	Elias	Office of School Trustee	171
LEUNG	Heather	Office of School Trustee	381
NARANG	Baljinder K.	Office of School Trustee	473
PANDHER	Harman S.	Office of School Trustee	464
PARENTE	Maria A.	Office of School Trustee	370
SEEBARAN	Ben	Office of School Trustee	325
TONG	Keith	Office of School Trustee	324
VOTES	OVER	Office of School Trustee	21
VOTES	UNDER	Office of School Trustee	1490
WONG	Gary	Office of School Trustee	545
ZUMPANO	Franca	Office of School Trustee	385

22 - Marlborough Elementary

LastName	FirstName	Position	Votes
Bonsor Park	'NO'	Bonsor Park	71
Bonsor Park	'YES'	Bonsor Park	828
VOTES	OVER	Bonsor Park	1
VOTES	UNDER	Bonsor Park	190
Cottonwood Park/Brunette-Fr	as 'NO'	Cottonwood Park/Brunette-Fraser Greenway	101
Cottonwood Park/Brunette-Fr	as 'YES'	Cottonwood Park/Brunette-Fraser Greenway	805
VOTES	OVER	Cottonwood Park/Brunette-Fraser Greenway	2
VOTES	UNDER	Cottonwood Park/Brunette-Fraser Greenway	182
Stride Avenue Ravine Park	'NO'	Stride Avenue Ravine Park	86
Stride Avenue Ravine Park	'YES'	Stride Avenue Ravine Park	816
VOTES	OVER	Stride Avenue Ravine Park	0
VOTES	UNDER	Stride Avenue Ravine Park	188
VOTES	OVER	Westridge/Lou Moro Park	0
VOTES	UNDER	Westridge/Lou Moro Park	195
Westridge/Lou Moro Park	'NO'	Westridge/Lou Moro Park	111
Westridge/Lou Moro Park	'YES'	Westridge/Lou Moro Park	784
VOTES	OVER	Willingdon Heights Park	0
VOTES	UNDER	Willingdon Heights Park	173
Willingdon Heights Park	'NO'	Willingdon Heights Park	90
Willingdon Heights Park	'YES'	Willingdon Heights Park	827

	Voting Location	Hour	Voted
	23 - Brantford Elementary	8:00 AM to 9:00 AM	9
The second of th	23 - Brantford Elementary	9:00 AM to 10:00 AM	25
	23 - Brantford Elementary	10:00 AM to 11:00 AM	56
um 100 km² et um ner rekult etning in het de lege uit de het formen.	23 - Brantford Elementary	11:00 AM to 12:00 PM	43
	23 - Brantford Elementary	12:00 PM to 1:00 PM	41
The Algorithms of Tells or at 19,000 to all old by	23 - Brantford Elementary	1:00 PM to 2:00 PM	32
	23 - Brantford Elementary	2:00 PM to 3:00 PM	51
There is a profession of the section	23 - Brantford Elementary	3:00 PM to 4:00 PM	53
	23 - Brantford Elementary	4:00 PM to 5:00 PM	44
er iki di Salaman Wasanan — Bibbili Away Sala	23 - Brantford Elementary	5:00 PM to 6:00 PM	43
	23 - Brantford Elementary	6:00 PM to 7:00 PM	26
The Control of the Co	23 - Brantford Elementary	7:00 PM to 8:00 PM	15
		TOTAL	438

Recorded Electors by Location Hour



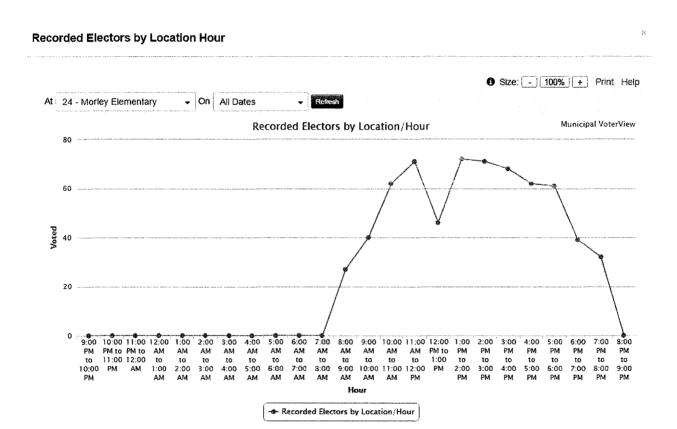
23 - Brantford Elementary

LastName	FirstName	Position	Votes
CHANG	Helen Hee Soon	Office of Mayor	20
CORRIGAN	Derek	Office of Mayor	288
GUNG	Sylvia	Office of Mayor	3
GUPTA	Raj	Office of Mayor	5
HANCOTT	Daren	Office of Mayor	113
HUTTON	Allen	Office of Mayor	9
VOTES	OVER	Office of Mayor	0
VOTES	UNDER	Office of Mayor	1
CALENDINO	Pietro	Office of Councillor	222
CHAN	Jason	Office of Councillor	147
DHALIWAL	Sav	Office of Councillor	211
HANCOTT	Linda	Office of Councillor	163
HARTNEY	Matthew V.	Office of Councillor	131
JEYACHANDRAN	Shakila	Office of Councillor	93
JOHNSTON	Dan	Office of Councillor	213
JORDAN	Colleen	Office of Councillor	197
KANG	Anne	Office of Councillor	227
KUAH	Jeff	Office of Councillor	38
KVENICH	Nick	Office of Councillor	130
LAU	Charter	Office of Councillor	120
MCDONELL	Paul	Office of Councillor	204
POWER	Ray	Office of Councillor	143
TAO	Tom	Office of Councillor	43
VOLKOW	Nick	Office of Councillor	192
VOTES	OVER	Office of Councillor	0
VOTES	UNDER	Office of Councillor	678
WANG	James	Office of Councillor	202
WARD	Helen	Office of Councillor	158
BEECROFT	Janice	Office of School Trustee	183
BURTON	Ron	Office of School Trustee	223
CHEN	Katrina	Office of School Trustee	220
CHIA	Meiling	Office of School Trustee	190
HAYES	Larry	Office of School Trustee	206
ISHAK	Elias	Office of School Trustee	56
LEUNG	Heather	Office of School Trustee	156
NARANG	Baljinder K.	Office of School Trustee	174
PANDHER	Harman S.	Office of School Trustee	171
PARENTE	Maria A.	Office of School Trustee	157
SEEBARAN	Ben	Office of School Trustee	129
TONG	Keith	Office of School Trustee	155
VOTES	OVER	Office of School Trustee	0
VOTES	UNDER	Office of School Trustee	677
WONG	Gary	Office of School Trustee	214
ZUMPANO	Franca	Office of School Trustee	162

23 - Brantford Elementary

LastName	FirstName	Position	Votes
Bonsor Park	'NO'	Bonsor Park	25
Bonsor Park	'YES'	Bonsor Park	332
VOTES	OVER	Bonsor Park	0
VOTES	UNDER	Bonsor Park	82
Cottonwood Park/Brunette-F	ras 'NO'	Cottonwood Park/Brunette-Fraser Greenway	46
Cottonwood Park/Brunette-Fr	raє'YES'	Cottonwood Park/Brunette-Fraser Greenway	320
VOTES	OVER	Cottonwood Park/Brunette-Fraser Greenway	0
VOTES	UNDER	Cottonwood Park/Brunette-Fraser Greenway	73
Stride Avenue Ravine Park	'NO'	Stride Avenue Ravine Park	43
Stride Avenue Ravine Park	'YES'	Stride Avenue Ravine Park	326
VOTES	OVER	Stride Avenue Ravine Park	0
VOTES	UNDER	Stride Avenue Ravine Park	70
VOTES	OVER	Westridge/Lou Moro Park	0
VOTES	UNDER	Westridge/Lou Moro Park	85
Westridge/Lou Moro Park	'NO'	Westridge/Lou Moro Park	41
Westridge/Lou Moro Park	'YES'	Westridge/Lou Moro Park	313
VOTES	OVER	Willingdon Heights Park	0
VOTES	UNDER	Willingdon Heights Park	79
Willingdon Heights Park	'NO'	Willingdon Heights Park	37
Willingdon Heights Park	'YES'	Willingdon Heights Park	323

	Voting Location	Hour	Voted
	24 - Morley Elementary	8:00 AM to 9:00 AM	27
The second control of	24 - Morley Elementary	9:00 AM to 10:00 AM	40
	24 - Morley Elementary	10:00 AM to 11:00 AM	62
	24 - Morley Elementary	11:00 AM to 12:00 PM	71
	24 - Morley Elementary	12:00 PM to 1:00 PM	46
78.0 5 ft 2 ft 3. \$450 E - 20 8450 t 250 E ft 115 \$450 keep	24 - Morley Elementary	1:00 PM to 2:00 PM	72
	24 - Morley Elementary	2:00 PM to 3:00 PM	71
	24 - Morley Elementary	3:00 PM to 4:00 PM	68
	24 - Morley Elementary	4:00 PM to 5:00 PM	62
u Propinsi II. y 1999 ili Laudi Maderi Laudi Sala Sala Sala Sala Sala Sala Sala Sal	24 - Morley Elementary	5:00 PM to 6:00 PM	61
	24 - Morley Elementary	6:00 PM to 7:00 PM	39
erine version en open anderskriptigen for diproblem i stelle en	24 - Morley Elementary	7:00 PM to 8:00 PM	32
_		TOTAL	651



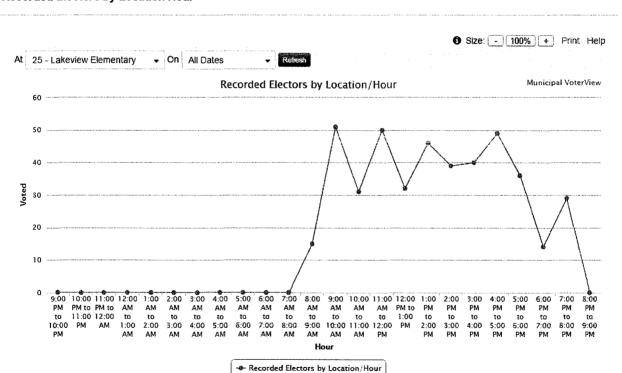
24 - Morley Elementary

LastName	FirstName	Position	Votes
CHANG	Helen Hee Soon	Office of Mayor	15
CORRIGAN	Derek	Office of Mayor	407
GUNG	Sylvia	Office of Mayor	4
GUPTA	Raj	Office of Mayor	17
HANCOTT	Daren	Office of Mayor	184
HUTTON	Allen	Office of Mayor	14
VOTES	OVER	Office of Mayor	0
VOTES	UNDER	Office of Mayor	10
CALENDINO	Pietro	Office of Councillor	321
CHAN	Jason	Office of Councillor	233
DHALIWAL	Sav	Office of Councillor	302
HANCOTT	Linda	Office of Councillor	249
HARTNEY	Matthew V.	Office of Councillor	222
JEYACHANDRAN	Shakila	Office of Councillor	153
JOHNSTON	Dan	Office of Councillor	318
JORDAN	Colleen	Office of Councillor	302
KANG	Anne	Office of Councillor	307
KUAH	Jeff	Office of Councillor	37
KVENICH	Nick	Office of Councillor	214
LAU	Charter	Office of Councillor	192
MCDONELL	Paul	Office of Councillor	301
POWER	Ray	Office of Councillor	227
TAO	Tom	Office of Councillor	50
VOLKOW	Nick	Office of Councillor	292
VOTES	OVER	Office of Councillor	8
VOTES	UNDER	Office of Councillor	960
WANG	James	Office of Councillor	250
WARD	Helen	Office of Councillor	270
BEECROFT	Janice	Office of School Trustee	271
BURTON	Ron	Office of School Trustee	339
CHEN	Katrina	Office of School Trustee	314
CHIA	Meiling	Office of School Trustee	248
HAYES	Larry	Office of School Trustee	326
ISHAK	Elias	Office of School Trustee	80
LEUNG	Heather	Office of School Trustee	241
NARANG	Baljinder K.	Office of School Trustee	282
PANDHER	Harman S.	Office of School Trustee	265
PARENTE	Maria A.	Office of School Trustee	250
SEEBARAN	Ben	Office of School Trustee	200
TONG	Keith	Office of School Trustee	204
VOTES	OVER	Office of School Trustee	0
VOTES	UNDER	Office of School Trustee	986
WONG	Gary	Office of School Trustee	314
ZUMPANO	França	Office of School Trustee	237

24 - Morley Elementary

LastName	FirstName	Position	Votes
Bonsor Park	'NO'	Bonsor Park	63
Bonsor Park	'YES'	Bonsor Park	494
VOTES	OVER	Bonsor Park	0
VOTES	UNDER	Bonsor Park	94
Cottonwood Park/Brunette-Fr	ras 'NO'	Cottonwood Park/Brunette-Fraser Greenway	73
Cottonwood Park/Brunette-Fr	as'YES'	Cottonwood Park/Brunette-Fraser Greenway	480
VOTES	OVER	Cottonwood Park/Brunette-Fraser Greenway	0
VOTES	UNDER	Cottonwood Park/Brunette-Fraser Greenway	98
Stride Avenue Ravine Park	'NO'	Stride Avenue Ravine Park	58
Stride Avenue Ravine Park	'YES'	Stride Avenue Ravine Park	497
VOTES	OVER	Stride Avenue Ravine Park	0
VOTES	UNDER	Stride Avenue Ravine Park	96
VOTES	OVER	Westridge/Lou Moro Park	0
VOTES	UNDER	Westridge/Lou Moro Park	112
Westridge/Lou Moro Park	'NO'	Westridge/Lou Moro Park	71
Westridge/Lou Moro Park	'YES'	Westridge/Lou Moro Park	468
VOTES	OVER	Willingdon Heights Park	0
VOTES	UNDER	Willingdon Heights Park	100
Willingdon Heights Park	'NO'	Willingdon Heights Park	71
Willingdon Heights Park	'YES'	Willingdon Heights Park	480

Voting Location	Hour	Voted
25 - Lakeview Elementary	8:00 AM to 9:00 AM	15
25 - Lakeview Elementary	9:00 AM to 10:00 AM	51
25 - Lakeview Elementary	10:00 AM to 11:00 AM	31
25 - Lakeview Elementary	11:00 AM to 12:00 PM	50
25 - Lakeview Elementary	12:00 PM to 1:00 PM	32
25 - Lakeview Elementary	1:00 PM to 2:00 PM	46
25 - Lakeview Elementary	2:00 PM to 3:00 PM	39
25 - Lakeview Elementary	3:00 PM to 4:00 PM	40
25 - Lakeview Elementary	4:00 PM to 5:00 PM	49
25 - Lakeview Elementary	5:00 PM to 6:00 PM	36
25 - Lakeview Elementary	6:00 PM to 7:00 PM	14
25 - Lakeview Elementary	7:00 PM to 8:00 PM	29
	TOTAL	432



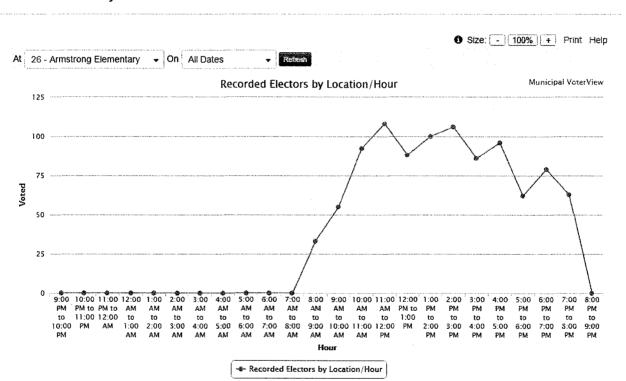
25 - Lakeview Elementary

LastName	FirstName	Position	Votes
CHANG	Helen Hee Soon	Office of Mayor	17
CORRIGAN	Derek	Office of Mayor	296
GUNG	Sylvia	Office of Mayor	3
GUPTA	Raj	Office of Mayor	7
HANCOTT	Daren	Office of Mayor	97
HUTTON	Allen	Office of Mayor	8
VOTES	OVER	Office of Mayor	0
VOTES	UNDER	Office of Mayor	4
CALENDINO	Pietro	Office of Councillor	238
CHAN	Jason	Office of Councillor	132
DHALIWAL	Sav	Office of Councillor	255
HANCOTT	Linda	Office of Councillor	158
HARTNEY	Matthew V.	Office of Councillor	116
JEYACHANDRAN	Shakila	Office of Councillor	70
JOHNSTON	Dan	Office of Councillor	259
JORDAN	Colleen	Office of Councillor	222
KANG	Anne	Office of Councillor	240
KUAH	Jeff	Office of Councillor	25
KVENICH	Nick	Office of Councillor	107
LAU	Charter	Office of Councillor	98
MCDONELL	Paul	Office of Councillor	226
POWER	Ray	Office of Councillor	122
TAO	Tom	Office of Councillor	26
VOLKOW	Nick	Office of Councillor	203
VOTES	OVER	Office of Councillor	0
VOTES	UNDER	Office of Councillor	620
WANG	James	Office of Councillor	200
WARD	Helen	Office of Councillor	139
BEECROFT	Janice	Office of School Trustee	159
BURTON	Ron	Office of School Trustee	259
CHEN	Katrina	Office of School Trustee	247
CHIA	Meiling	Office of School Trustee	178
HAYES	Larry	Office of School Trustee	235
ISHAK	Elias	Office of School Trustee	56
LEUNG	Heather	Office of School Trustee	140
NARANG	Baljinder K.	Office of School Trustee	219
PANDHER	Harman S.	Office of School Trustee	212
PARENTE	Maria A.	Office of School Trustee	149
SEEBARAN	Ben	Office of School Trustee	115
TONG	Keith	Office of School Trustee	109
VOTES	OVER	Office of School Trustee	0
VOTES	UNDER	Office of School Trustee	579
WONG	Gary	Office of School Trustee	223
ZUMPANO	Franca	Office of School Trustee	144

25 - Lakeview Elementary

LastName	FirstName	Position	Votes
Bonsor Park	'NO'	Bonsor Park	33
Bonsor Park	'YES'	Bonsor Park	329
VOTES	OVER	Bonsor Park	0
VOTES	UNDER	Bonsor Park	70
Cottonwood Park/Brunette-Fi	ras 'NO'	Cottonwood Park/Brunette-Fraser Greenway	42
Cottonwood Park/Brunette-Fr	ras 'YES'	Cottonwood Park/Brunette-Fraser Greenway	317
VOTES	OVER	Cottonwood Park/Brunette-Fraser Greenway	1
VOTES	UNDER	Cottonwood Park/Brunette-Fraser Greenway	72
Stride Avenue Ravine Park	'NO'	Stride Avenue Ravine Park	28
Stride Avenue Ravine Park	'YES'	Stride Avenue Ravine Park	331
VOTES	OVER	Stride Avenue Ravine Park	0
VOTES	UNDER	Stride Avenue Ravine Park	73
VOTES	OVER	Westridge/Lou Moro Park	0
VOTES	UNDER	Westridge/Lou Moro Park	81
Westridge/Lou Moro Park	'NO'	Westridge/Lou Moro Park	44
Westridge/Lou Moro Park	'YES'	Westridge/Lou Moro Park	307
VOTES	OVER	Willingdon Heights Park	0
VOTES	UNDER	Willingdon Heights Park	69
Willingdon Heights Park	'NO'	Willingdon Heights Park	38
Willingdon Heights Park	'YES'	Willingdon Heights Park	325

	Voting Location	Hour	Voted
	26 - Armstrong Elementary	8:00 AM to 9:00 AM	33
and the second s	26 - Armstrong Elementary	9:00 AM to 10:00 AM	55
	26 - Armstrong Elementary	10:00 AM to 11:00 AM	92
The Adec Colores and Control of the Control of Control	26 - Armstrong Elementary	11:00 AM to 12:00 PM	108
	26 - Armstrong Elementary	12:00 PM to 1:00 PM	88
and an information of the control of	26 - Armstrong Elementary	1:00 PM to 2:00 PM	100
	26 - Armstrong Elementary	2:00 PM to 3:00 PM	106
Carried Comment Control of the State Control of the	26 - Armstrong Elementary	3:00 PM to 4:00 PM	86
	26 - Armstrong Elementary	4:00 PM to 5:00 PM	96
APPOINTED TO BE STOLEN TO THE STREET PROTECTION OF THE STREET STREET, STREET STREET, STREET STREET, ST	26 - Armstrong Elementary	5:00 PM to 6:00 PM	62
	26 - Armstrong Elementary	6:00 PM to 7:00 PM	79
uusinna taavaan 1200 saanna Teesta tähen täätettä tiitka 1968	26 - Armstrong Elementary	7:00 PM to 8:00 PM	63
		TOTAL	968



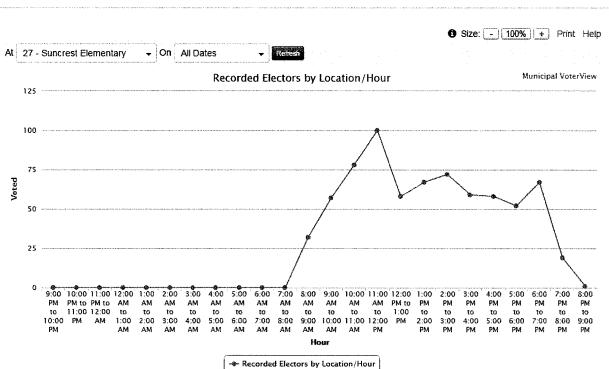
26 - Armstrong Elementary

LastName	FirstName	Position	Votes
CHANG	Helen Hee Soon	Office of Mayor	45
CORRIGAN	Derek	Office of Mayor	602
GUNG	Sylvia	Office of Mayor	10
GUPTA	Raj	Office of Mayor	22
HANCOTT	Daren	Office of Mayor	245
HUTTON	Allen	Office of Mayor	29
VOTES	OVER	Office of Mayor	0
VOTES	UNDER	Office of Mayor	15
CALENDINO	Pietro	Office of Councillor	516
CHAN	Jason	Office of Councillor	336
DHALIWAL	Sav	Office of Councillor	498
HANCOTT	Linda	Office of Councillor	337
HARTNEY	Matthew V.	Office of Councillor	310
JEYACHANDRAN	Shakila	Office of Councillor	215
JOHNSTON	Dan	Office of Councillor	501
JORDAN	Colleen	Office of Councillor	481
KANG	Anne	Office of Councillor	508
KUAH	Jeff	Office of Councillor	53
KVENICH	Nick	Office of Councillor	272
LAU	Charter	Office of Councillor	243
MCDONELL	Paul	Office of Councillor	482
POWER	Ray	Office of Councillor	305
TAO	Tom	Office of Councillor	73
VOLKOW	Nick	Office of Councillor	447
VOTES	OVER	Office of Councillor	0
VOTES	UNDER	Office of Councillor	1374
WANG	James	Office of Councillor	427
WARD	Helen	Office of Councillor	366
BEECROFT	Janice	Office of School Trustee	391
BURTON	Ron	Office of School Trustee	533
CHEN	Katrina	Office of School Trustee	505
CHIA	Meiling	Office of School Trustee	401
HAYES	Larry	Office of School Trustee	526
ISHAK	Elias	Office of School Trustee	100
LEUNG	Heather	Office of School Trustee	349
NARANG	Baljinder K.	Office of School Trustee	421
PANDHER	Harman S.	Office of School Trustee	435
PARENTE	Maria A.	Office of School Trustee	344
SEEBARAN	Ben	Office of School Trustee	276
TONG	Keith	Office of School Trustee	284
VOTES	OVER	Office of School Trustee	7
VOTES	UNDER	Office of School Trustee	1392
WONG	Gary	Office of School Trustee	492
ZUMPANO	França	Office of School Trustee	320

26 - Armstrong Elementary

LastName	FirstName	Position	Votes
Bonsor Park	'NO'	Bonsor Park	71
Bonsor Park	'YES'	Bonsor Park	722
VOTES	OVER	Bonsor Park	0
VOTES	UNDER	Bonsor Park	175
Cottonwood Park/Brunette-Fr	as 'NO'	Cottonwood Park/Brunette-Fraser Greenway	76
Cottonwood Park/Brunette-Fr	as 'YES'	Cottonwood Park/Brunette-Fraser Greenway	740
VOTES	OVER	Cottonwood Park/Brunette-Fraser Greenway	0
VOTES	UNDER	Cottonwood Park/Brunette-Fraser Greenway	152
Stride Avenue Ravine Park	'NO'	Stride Avenue Ravine Park	85
Stride Avenue Ravine Park	'YES'	Stride Avenue Ravine Park	729
VOTES	OVER	Stride Avenue Ravine Park	1
VOTES	UNDER	Stride Avenue Ravine Park	153
VOTES	OVER	Westridge/Lou Moro Park	0
VOTES	UNDER	Westridge/Lou Moro Park	166
Westridge/Lou Moro Park	'NO'	Westridge/Lou Moro Park	93
Westridge/Lou Moro Park	'YES'	Westridge/Lou Moro Park	709
VOTES	OVER	Willingdon Heights Park	0
VOTES	UNDER	Willingdon Heights Park	152
Willingdon Heights Park	'NO'	Willingdon Heights Park	78
Willingdon Heights Park	'YES'	Willingdon Heights Park	738

Voting Location	Hour	Voted
27 - Suncrest Elementary	8:00 AM to 9:00 AM	32
27 - Suncrest Elementary	9:00 AM to 10:00 AM	57
27 - Suncrest Elementary	10:00 AM to 11:00 AM	78
27 - Suncrest Elementary	11:00 AM to 12:00 PM	100
27 - Suncrest Elementary	12:00 PM to 1:00 PM	58
27 - Suncrest Elementary	1:00 PM to 2:00 PM	67
27 - Suncrest Elementary	2:00 PM to 3:00 PM	72
27 - Suncrest Elementary	3:00 PM to 4:00 PM	59
27 - Suncrest Elementary	4:00 PM to 5:00 PM	58
27 - Suncrest Elementary	5:00 PM to 6:00 PM	52
27 - Suncrest Elementary	6:00 PM to 7:00 PM	67
27 - Suncrest Elementary	7:00 PM to 8:00 PM	19
27 - Suncrest Elementary	8:00 PM to 9:00 PM	<u>.</u>
The second secon	TOTAL	720



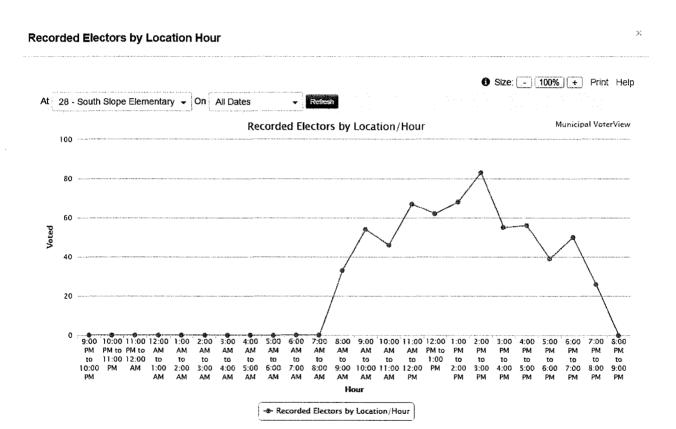
27 - Suncrest Elementary

LastName	FirstName	Position	Votes
CHANG	Helen Hee Soon	Office of Mayor	9
CORRIGAN	Derek	Office of Mayor	516
GUNG	Sylvia	Office of Mayor	3
GUPTA	Raj	Office of Mayor	20
HANCOTT	Daren	Office of Mayor	139
HUTTON	Allen	Office of Mayor	24
VOTES	OVER	Office of Mayor	0
VOTES	UNDER	Office of Mayor	7
CALENDINO	Pietro	Office of Councillor	425
CHAN	Jason	Office of Councillor	180
DHALIWAL	Sav	Office of Councillor	424
HANCOTT	Linda	Office of Councillor	242
HARTNEY	Matthew V.	Office of Councillor	206
JEYACHANDRAN	Shakila	Office of Councillor	141
JOHNSTON	Dan	Office of Councillor	449
JORDAN	Colleen	Office of Councillor	428
KANG	Anne	Office of Councillor	388
KUAH	Jeff	Office of Councillor	70
KVENICH	Nick	Office of Councillor	180
LAU	Charter	Office of Councillor	144
MCDONELL	Paul	Office of Councillor	413
POWER	Ray	Office of Councillor	205
TAO	Tom	Office of Councillor	57
VOLKOW	Nick	Office of Councillor	378
VOTES	OVER	Office of Councillor	0
VOTES	UNDER	Office of Councillor	833
WANG	James	Office of Councillor	336
WARD	Helen	Office of Councillor	245
BEECROFT	Janice	Office of School Trustee	263
BURTON	Ron	Office of School Trustee	459
CHEN	Katrina	Office of School Trustee	390
CHIA	Meiling	Office of School Trustee	336
HAYES	Larry	Office of School Trustee	449
ISHAK	Elias	Office of School Trustee	84
LEUNG	Heather	Office of School Trustee	202
NARANG	Baljinder K.	Office of School Trustee	374
PANDHER	Harman S.	Office of School Trustee	376
PARENTE	Maria A.	Office of School Trustee	226
SEEBARAN	Ben	Office of School Trustee	189
TONG	Keith	Office of School Trustee	166
VOTES	OVER	Office of School Trustee	0
VOTES	UNDER	Office of School Trustee	910
WONG	Gary	Office of School Trustee	396
ZUMPANO	Franca	Office of School Trustee	206

27 - Suncrest Elementary

LastName	FirstName	Position	Votes
Bonsor Park	'NO'	Bonsor Park	33
Bonsor Park	'YES'	Bonsor Park	568
VOTES	OVER	Bonsor Park	1
VOTES	UNDER	Bonsor Park	116
Cottonwood Park/Brunette-F	ras 'NO'	Cottonwood Park/Brunette-Fraser Greenway	44
Cottonwood Park/Brunette-F	ras 'YES'	Cottonwood Park/Brunette-Fraser Greenway	562
VOTES	OVER	Cottonwood Park/Brunette-Fraser Greenway	0
VOTES	UNDER	Cottonwood Park/Brunette-Fraser Greenway	112
Stride Avenue Ravine Park	'NO'	Stride Avenue Ravine Park	41
Stride Avenue Ravine Park	'YES'	Stride Avenue Ravine Park	566
VOTES	OVER	Stride Avenue Ravine Park	0
VOTES	UNDER	Stride Avenue Ravine Park	111
VOTES	OVER	Westridge/Lou Moro Park	0
VOTES	UNDER	Westridge/Lou Moro Park	119
Westridge/Lou Moro Park	'NO'	Westridge/Lou Moro Park	55
Westridge/Lou Moro Park	'YES'	Westridge/Lou Moro Park	544
VOTES	OVER	Willingdon Heights Park	0
VOTES	UNDER	Willingdon Heights Park	110
Willingdon Heights Park	'NO'	Willingdon Heights Park	38
Willingdon Heights Park	'YES'	Willingdon Heights Park	570

	Voting Location	Hour	Voted
	28 - South Slope Elementary	8:00 AM to 9:00 AM	33
and the last of the property of the last o	28 - South Slope Elementary	9:00 AM to 10:00 AM	54
	28 - South Slope Elementary	10:00 AM to 11:00 AM	46
THE STATE OF THE PROPERTY OF THE PARK OF THE STATE	28 - South Slope Elementary	11:00 AM to 12:00 PM	67
	28 - South Slope Elementary	12:00 PM to 1:00 PM	62
	28 - South Slope Elementary	1:00 PM to 2:00 PM	68
	28 - South Slope Elementary	2:00 PM to 3:00 PM	83
17 CAN CO. B. O. S. C. S. C. S. C. C. SECONO ST. 1800	28 - South Slope Elementary	3:00 PM to 4:00 PM	55
	28 - South Slope Elementary	4:00 PM to 5:00 PM	56
TO THE SECOND SE	28 - South Slope Elementary	5:00 PM to 6:00 PM	39
	28 - South Slope Elementary	6:00 PM to 7:00 PM	50
i versio alla mente della mente della propera di la Persona di la Persona di la Persona di la Persona di la Pe	28 - South Slope Elementary	7:00 PM to 8:00 PM	26
		TOTAL	639



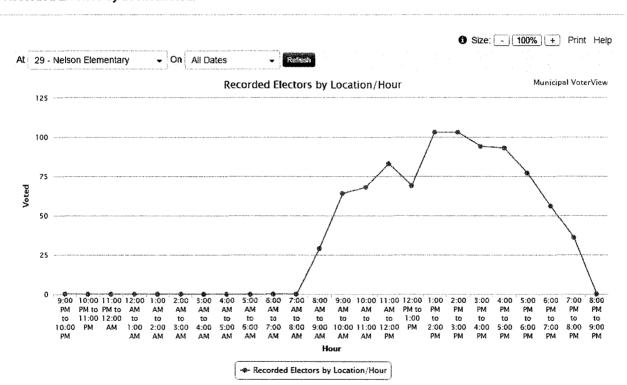
28 - South Slope Elementary

LastName	FirstName	Position	Votes
CHANG	Helen Hee Soon	Office of Mayor	12
CORRIGAN	Derek	Office of Mayor	425
GUNG	Sylvia	Office of Mayor	3
GUPTA	Raj	Office of Mayor	12
HANCOTT	Daren	Office of Mayor	159
HUTTON	Allen	Office of Mayor	12
VOTES	OVER	Office of Mayor	2
VOTES	UNDER	Office of Mayor	13
CALENDINO	Pietro	Office of Councillor	348
CHAN	Jason	Office of Councillor	193
DHALIWAL	Sav	Office of Councillor	347
HANCOTT	Linda	Office of Councillor	218
HARTNEY	Matthew V.	Office of Councillor	215
JEYACHANDRAN	Shakila	Office of Councillor	137
JOHNSTON	Dan	Office of Councillor	352
JORDAN	Colleen	Office of Councillor	334
KANG	Anne	Office of Councillor	319
KUAH	Jeff	Office of Councillor	53
KVENICH	Nick	Office of Councillor	174
LAU	Charter	Office of Councillor	156
MCDONELL	Paul	Office of Councillor	333
POWER	Ray	Office of Councillor	198
TAO	Tom	Office of Councillor	47
VOLKOW	Nick	Office of Councillor	325
VOTES	OVER	Office of Councillor	16
VOTES	UNDER	Office of Councillor	824
WANG	James	Office of Councillor	277
WARD	Helen	Office of Councillor	238
BEECROFT	Janice	Office of School Trustee	231
BURTON	Ron	Office of School Trustee	377
CHEN	Katrina	Office of School Trustee	349
CHIA	Meiling	Office of School Trustee	262
HAYES	Larry	Office of School Trustee	374
ISHAK	Elias	Office of School Trustee	86
LEUNG	Heather	Office of School Trustee	183
NARANG	Baljinder K.	Office of School Trustee	328
PANDHER	Harman S.	Office of School Trustee	316
PARENTE	Maria A.	Office of School Trustee	224
SEEBARAN	Ben	Office of School Trustee	182
TONG	Keith	Office of School Trustee	175
VOTES	OVER	Office of School Trustee	14
VOTES	UNDER	Office of School Trustee	829
WONG	Gary	Office of School Trustee	332
ZUMPANO	Franca	Office of School Trustee	204

28 - South Slope Elementary

LastName	FirstName	Position	Votes
Bonsor Park	'NO'	Bonsor Park	19
Bonsor Park	'YES'	Bonsor Park	507
VOTES	OVER	Bonsor Park	0
VOTES	UNDER	Bonsor Park	112
Cottonwood Park/Brunette-Fr	as 'NO'	Cottonwood Park/Brunette-Fraser Greenway	48
Cottonwood Park/Brunette-Fr	as 'YES'	Cottonwood Park/Brunette-Fraser Greenway	478
VOTES	OVER	Cottonwood Park/Brunette-Fraser Greenway	0
VOTES	UNDER	Cottonwood Park/Brunette-Fraser Greenway	112
Stride Avenue Ravine Park	¹NO'	Stride Avenue Ravine Park	31
Stride Avenue Ravine Park	'YES'	Stride Avenue Ravine Park	503
VOTES	OVER	Stride Avenue Ravine Park	0
VOTES	UNDER	Stride Avenue Ravine Park	104
VOTES	OVER	Westridge/Lou Moro Park	0
VOTES	UNDER	Westridge/Lou Moro Park	115
Westridge/Lou Moro Park	'NO'	Westridge/Lou Moro Park	47
Westridge/Lou Moro Park	YES'	Westridge/Lou Moro Park	476
VOTES	OVER	Willingdon Heights Park	0
VOTES	UNDER	Willingdon Heights Park	108
Willingdon Heights Park	'NO'	Willingdon Heights Park	40
Willingdon Heights Park	'YES'	Willingdon Heights Park	490

Voting Location	Hour	Voted
29 - Nelson Elementary	8:00 AM to 9:00 AM	29
29 - Nelson Elementary	9:00 AM to 10:00 AM	64
29 - Nelson Elementary	10:00 AM to 11:00 AM	68
29 - Nelson Elementary	11:00 AM to 12:00 PM	83
29 - Nelson Elementary	12:00 PM to 1:00 PM	69
29 - Nelson Elementary	1:00 PM to 2:00 PM	103
29 - Nelson Elementary	2:00 PM to 3:00 PM	103
29 - Nelson Elementary	3:00 PM to 4:00 PM	94
29 - Nelson Elementary	4:00 PM to 5:00 PM	93
29 - Nelson Elementary	5:00 PM to 6:00 PM	77
29 - Nelson Elementary	6:00 PM to 7:00 PM	56
29 - Nelson Elementary	7:00 PM to 8:00 PM	36
	TOTAL	875



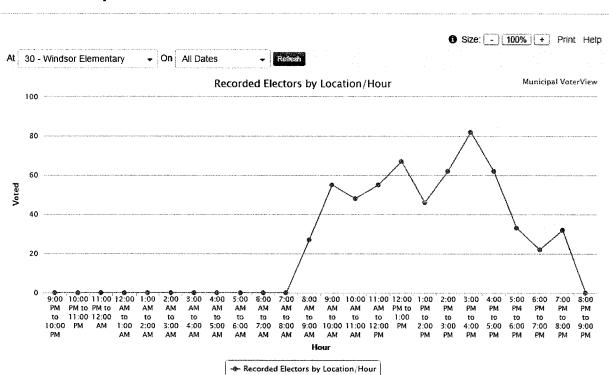
29 - Nelson Elementary

LastName	FirstName	Position	Votes
CHANG	Helen Hee Soon	Office of Mayor	51
CORRIGAN	Derek	Office of Mayor	562
GUNG	Sylvia	Office of Mayor	4
GUPTA	Raj	Office of Mayor	13
HANCOTT	Daren	Office of Mayor	206
HUTTON	Allen	Office of Mayor	16
VOTES	OVER	Office of Mayor	2
VOTES	UNDER	Office of Mayor	21
CALENDINO	Pietro	Office of Councillor	440
CHAN	Jason	Office of Councillor	291
DHALIWAL	Sav	Office of Councillor	427
HANCOTT	Linda	Office of Councillor	282
HARTNEY	Matthew V.	Office of Councillor	271
JEYACHANDRAN	Shakila	Office of Councillor	163
JOHNSTON	Dan	Office of Councillor	467
JORDAN	Colleen	Office of Councillor	439
KANG	Anne	Office of Councillor	457
KUAH	Jeff	Office of Councillor	100
KVENICH	Nick	Office of Councillor	215
LAU	Charter	Office of Councillor	213
MCDONELL	Paul	Office of Councillor	450
POWER	Ray	Office of Councillor	258
TAO	Tom	Office of Councillor	82
VOLKOW	Nick	Office of Councillor	369
VOTES	OVER	Office of Councillor	8
VOTES	UNDER	Office of Councillor	1377
WANG	James	Office of Councillor	392
WARD	Helen	Office of Councillor	299
BEECROFT	Janice	Office of School Trustee	331
BURTON	Ron	Office of School Trustee	470
CHEN	Katrina	Office of School Trustee	465
CHIA	Meiling	Office of School Trustee	360
HAYES	Larry	Office of School Trustee	465
ISHAK	Elias	Office of School Trustee	116
LEUNG	Heather	Office of School Trustee	307
NARANG	Baljinder K.	Office of School Trustee	396
PANDHER	Harman S.	Office of School Trustee	380
PARENTE	Maria A.	Office of School Trustee	293
SEEBARAN	Ben	Office of School Trustee	243
TONG	Keith	Office of School Trustee	259
VOTES	OVER	Office of School Trustee	7
VOTES	UNDER	Office of School Trustee	1340
WONG	Gary	Office of School Trustee	429
ZUMPANO	Franca	Office of School Trustee	264

29 - Nelson Elementary

LastName	FirstName	Position	Votes
Bonsor Park	'NO'	Bonsor Park	51
Bonsor Park	'YES'	Bonsor Park	657
VOTES	OVER	Bonsor Park	0
VOTES	UNDER	Bonsor Park	167
Cottonwood Park/Brunette-Fr	as 'NO'	Cottonwood Park/Brunette-Fraser Greenway	85
Cottonwood Park/Brunette-Fr	as 'YES'	Cottonwood Park/Brunette-Fraser Greenway	612
VOTES	OVER	Cottonwood Park/Brunette-Fraser Greenway	1
VOTES	UNDER	Cottonwood Park/Brunette-Fraser Greenway	177
Stride Avenue Ravine Park	'NO'	Stride Avenue Ravine Park	71
Stride Avenue Ravine Park	'YES'	Stride Avenue Ravine Park	627
VOTES	OVER	Stride Avenue Ravine Park	0
VOTES	UNDER	Stride Avenue Ravine Park	177
VOTES	OVER	Westridge/Lou Moro Park	0
VOTES	UNDER	Westridge/Lou Moro Park	192
Westridge/Lou Moro Park	'NO'	Westridge/Lou Moro Park	83
Westridge/Lou Moro Park	'YES'	Westridge/Lou Moro Park	600
VOTES	OVER	Willingdon Heights Park	0
VOTES	UNDER	Willingdon Heights Park	178
Willingdon Heights Park	'NO'	Willingdon Heights Park	72
Willingdon Heights Park	'YES'	Willingdon Heights Park	625

	Voting Location	Hour	Voted
	30 - Windsor Elementary	8:00 AM to 9:00 AM	27
and the state of t	30 - Windsor Elementary	9:00 AM to 10:00 AM	55
	30 - Windsor Elementary	10:00 AM to 11:00 AM	48
The control of the co	30 - Windsor Elementary	11:00 AM to 12:00 PM	55
	30 - Windsor Elementary	12:00 PM to 1:00 PM	67
 B. Charles, Charles and A. Carlo Good, Proceedings of the control of	30 - Windsor Elementary	1:00 PM to 2:00 PM	46
	30 - Windsor Elementary	2:00 PM to 3:00 PM	62
er en en en en en 1900 de en 1800 de en 1800 de en 1800 de 180 En en	30 - Windsor Elementary	3:00 PM to 4:00 PM	82
	30 - Windsor Elementary	4:00 PM to 5:00 PM	62
	30 - Windsor Elementary	5:00 PM to 6:00 PM	33
	30 - Windsor Elementary	6:00 PM to 7:00 PM	22
a a karilika dinisi karenta da Alikula Bertekis estiba batik	30 - Windsor Elementary	7:00 PM to 8:00 PM	32
		TOTAL	591



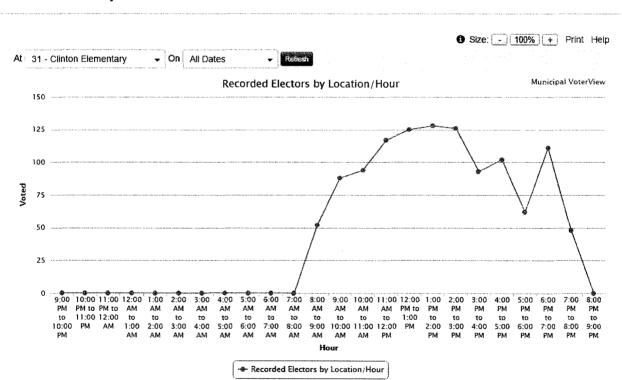
30 - Windsor Elementary

LastName	FirstName	Position	Votes
CHANG	Helen Hee Soon	Office of Mayor	28
CORRIGAN	Derek	Office of Mayor	402
GUNG	Sylvia	Office of Mayor	10
GUPTA	Raj	Office of Mayor	12
HANCOTT	Daren	Office of Mayor	112
HUTTON	Allen	Office of Mayor	18
VOTES	OVER	Office of Mayor	0
VOTES	UNDER	Office of Mayor	9
CALENDINO	Pietro	Office of Councillor	301
CHAN	Jason	Office of Councillor	198
DHALIWAL	Sav	Office of Councillor	286
HANCOTT	Linda	Office of Councillor	228
HARTNEY	Matthew V.	Office of Councillor	178
JEYACHANDRAN	Shakila	Office of Councillor	114
JOHNSTON	Dan	Office of Councillor	320
JORDAN	Colleen	Office of Councillor	293
KANG	Anne	Office of Councillor	319
KUAH	Jeff	Office of Councillor	61
KVENICH	Nick	Office of Councillor	174
LAU	Charter	Office of Councillor	154
MCDONELL	Paul	Office of Councillor	290
POWER	Ray	Office of Councillor	182
TAO	Tom	Office of Councillor	85
VOLKOW	Nick	Office of Councillor	272
VOTES	OVER	Office of Councillor	0
VOTES	UNDER	Office of Councillor	795
WANG	James	Office of Councillor	249
WARD	Helen	Office of Councillor	229
BEECROFT	Janice	Office of School Trustee	239
BURTON	Ron	Office of School Trustee	341
CHEN	Katrina	Office of School Trustee	310
CHIA	Meiling	Office of School Trustee	252
HAYES	Larry	Office of School Trustee	328
ISHAK	Elias	Office of School Trustee	96
LEUNG	Heather	Office of School Trustee	209
NARANG	Baljinder K.	Office of School Trustee	257
PANDHER	Harman S.	Office of School Trustee	246
PARENTE	Maria A.	Office of School Trustee	209
SEEBARAN	Ben	Office of School Trustee	171
TONG	Keith	Office of School Trustee	178
VOTES	OVER	Office of School Trustee	0
VOTES	UNDER	Office of School Trustee	786
WONG	Gary	Office of School Trustee	313
ZUMPANO	Franca	Office of School Trustee	202

30 - Windsor Elementary

LastName	FirstName	Position	Votes
Bonsor Park	'NO'	Bonsor Park	29
Bonsor Park	'YES'	Bonsor Park	465
VOTES	OVER	Bonsor Park	0
VOTES	UNDER	Bonsor Park	97
Cottonwood Park/Brunette-F	ras 'NO'	Cottonwood Park/Brunette-Fraser Greenway	46
Cottonwood Park/Brunette-F	rat 'YES'	Cottonwood Park/Brunette-Fraser Greenway	445
VOTES	OVER	Cottonwood Park/Brunette-Fraser Greenway	0
VOTES	UNDER	Cottonwood Park/Brunette-Fraser Greenway	100
Stride Avenue Ravine Park	'NO'	Stride Avenue Ravine Park	44
Stride Avenue Ravine Park	'YES'	Stride Avenue Ravine Park	452
VOTES	OVER	Stride Avenue Ravine Park	0
VOTES	UNDER	Stride Avenue Ravine Park	95
VOTES	OVER	Westridge/Lou Moro Park	0
VOTES	UNDER	Westridge/Lou Moro Park	110
Westridge/Lou Moro Park	'NO'	Westridge/Lou Moro Park	61
Westridge/Lou Moro Park	'YES'	Westridge/Lou Moro Park	420
VOTES	OVER	Willingdon Heights Park	0
VOTES	UNDER	Willingdon Heights Park	100
Willingdon Heights Park	'NO'	Willingdon Heights Park	42
Willingdon Heights Park	'YES'	Willingdon Heights Park	449

	Voting Location	Hour	Voted
	31 - Clinton Elementary	8:00 AM to 9:00 AM	52
Control Control (1995) (1995) (1995) (1995) (1995) (1995) (1995) (1995) (1995) (1995) (1995) (1995) (1995) (19	31 - Clinton Elementary	9:00 AM to 10:00 AM	88
	31 - Clinton Elementary	10:00 AM to 11:00 AM	94
. Annual Committee and Committee Section (Committee Committee Comm	31 - Clinton Elementary	11:00 AM to 12:00 PM	117
	31 - Clinton Elementary	12:00 PM to 1:00 PM	125
	31 - Clinton Elementary	1:00 PM to 2:00 PM	128
7 (7 HE) 3 (7 HE)	31 - Clinton Elementary	2:00 PM to 3:00 PM	126
the manufacture of the state that the reservoir and reservoir and	31 - Clinton Elementary	3:00 PM to 4:00 PM	93
	31 - Clinton Elementary	4:00 PM to 5:00 PM	102
 If I is a section and advantage converted whether the interference in the contract of the contrac	31 - Clinton Elementary	5:00 PM to 6:00 PM	62
	31 - Clinton Elementary	6:00 PM to 7:00 PM	111
AND THE THE PROPERTY OF THE	31 - Clinton Elementary	7:00 PM to 8:00 PM	48
		TOTAL	1146



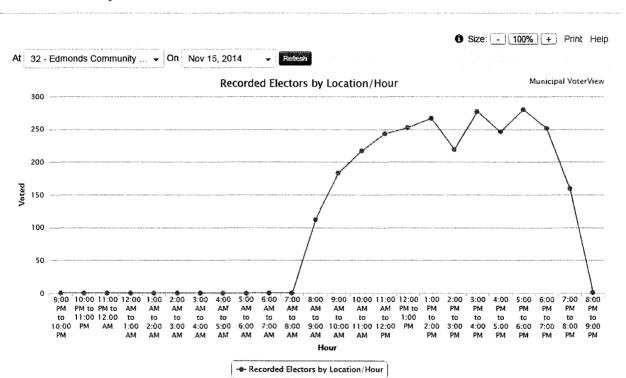
31 - Clinton Elementary

LastName	FirstName	Position	Votes
CHANG	Helen Hee Soon	Office of Mayor	44
CORRIGAN	Derek	Office of Mayor	814
GUNG	Sylvia	Office of Mayor	9
GUPTA	Raj	Office of Mayor	33
HANCOTT	Daren	Office of Mayor	201
HUTTON	Allen	Office of Mayor	33
VOTES	OVER	Office of Mayor	0
VOTES	UNDER	Office of Mayor	13
CALENDINO	Pietro	Office of Councillor	645
CHAN	Jason	Office of Councillor	328
DHALIWAL	Sav	Office of Councillor	664
HANCOTT	Linda	Office of Councillor	352
HARTNEY	Matthew V.	Office of Councillor	299
JEYACHANDRAN	Shakila	Office of Councillor	210
JOHNSTON	Dan	Office of Councillor	672
JORDAN	Colleen	Office of Councillor	650
KANG	Anne	Office of Councillor	645
KUAH	Jeff	Office of Councillor	144
KVENICH	Nick	Office of Councillor	266
AU	Charter	Office of Councillor	257
MCDONELL	Paul	Office of Councillor	615
POWÈR	Ray	Office of Councillor	310
TAO	Tom	Office of Councillor	98
VOLKOW	Nick	Office of Councillor	587
VOTES	OVER	Office of Councillor	8
VOTES	UNDER	Office of Councillor	1492
WANG	James	Office of Councillor	546
WARD	Helen	Office of Councillor	388
BEECROFT	Janice	Office of School Trustee	414
BURTON	Ron	Office of School Trustee	691
CHEN	Katrina	Office of School Trustee	667
CHIA	Meiling	Office of School Trustee	541
HAYES	Larry	Office of School Trustee	656
ISHAK	Elias	Office of School Trustee	152
LEUNG	Heather	Office of School Trustee	349
NARANG	Baljinder K.	Office of School Trustee	606
PANDHER	Harman S.	Office of School Trustee	587
PARENTE	Maria A.	Office of School Trustee	359
SEEBARAN	Ben	Office of School Trustee	264
TONG	Keith	Office of School Trustee	297
VOTES	OVER	Office of School Trustee	7
VOTES	UNDER	Office of School Trustee	1482
WONG	Gary	Office of School Trustee	616
ZUMPANO	Franca	Office of School Trustee	341

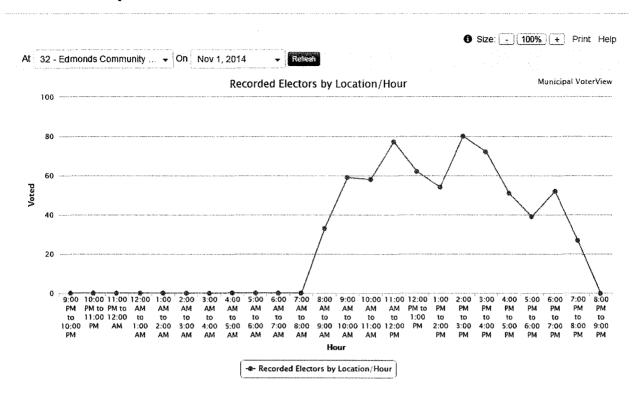
31 - Clinton Elementary

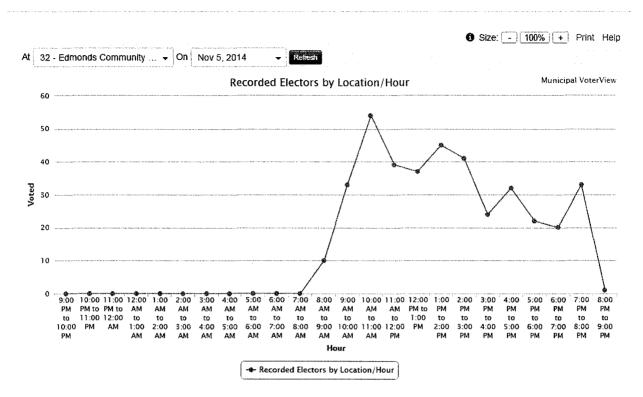
LastName	FirstName	Position	Votes
Bonsor Park	'NO'	Bonsor Park	64
Bonsor Park	'YES'	Bonsor Park	904
VOTES	OVER	Bonsor Park	0
VOTES	UNDER	Bonsor Park	179
Cottonwood Park/Brunette-Fr	as 'NO'	Cottonwood Park/Brunette-Fraser Greenway	88
Cottonwood Park/Brunette-Fr	as 'YES'	Cottonwood Park/Brunette-Fraser Greenway	880
VOTES	OVER	Cottonwood Park/Brunette-Fraser Greenway	1
VOTES	UNDER	Cottonwood Park/Brunette-Fraser Greenway	178
Stride Avenue Ravine Park	'NO'	Stride Avenue Ravine Park	62
Stride Avenue Ravine Park	'YES'	Stride Avenue Ravine Park	920
VOTES	OVER	Stride Avenue Ravine Park	. 0
VOTES	UNDER	Stride Avenue Ravine Park	165
VOTES	OVER	Westridge/Lou Moro Park	0
VOTES	UNDER	Westridge/Lou Moro Park	192
Westridge/Lou Moro Park	'NO'	Westridge/Lou Moro Park	98
Westridge/Lou Moro Park	'YES'	Westridge/Lou Moro Park	857
VOTES	OVER	Willingdon Heights Park	1
VOTES	UNDER	Willingdon Heights Park	175
Willingdon Heights Park	'NO'	Willingdon Heights Park	89
Willingdon Heights Park	'YES'	Willingdon Heights Park	882

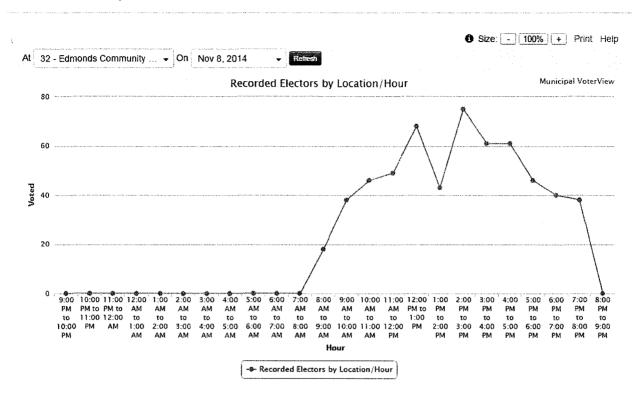
	Voting Location	Hour	Voted
	32 - Edmonds Community Centre	8:00 AM to 9:00 AM	112
The Chart Code Code Shape of Code	32 - Edmonds Community Centre	9:00 AM to 10:00 AM	183
	32 - Edmonds Community Centre	10:00 AM to 11:00 AM	217
THE R. P. LEWIS P. LEWIS CO., LANSING.	32 - Edmonds Community Centre	11:00 AM to 12:00 PM	243
	32 - Edmonds Community Centre	12:00 PM to 1:00 PM	253
	32 - Edmonds Community Centre	1:00 PM to 2:00 PM	267
	32 - Edmonds Community Centre	2:00 PM to 3:00 PM	219
2. 14. 39.7	32 - Edmonds Community Centre	3:00 PM to 4:00 PM	277
	32 - Edmonds Community Centre	4:00 PM to 5:00 PM	246
CONTRACTOR CONTRACTOR	32 - Edmonds Community Centre	5:00 PM to 6:00 PM	280
	32 - Edmonds Community Centre	6:00 PM to 7:00 PM	251
er entertier inter-eratingster	32 - Edmonds Community Centre	7:00 PM to 8:00 PM	159
	32 - Edmonds Community Centre	8:00 PM to 9:00 PM	1
allower programme to the contributions	pprocesses and second and the state of the second s	TOTAL	2708



Voting Location	Hour	Voted
32 - Edmonds Community Centre Advance Nov 01	8:00 AM to 9:00 AM	33
32 - Edmonds Community Centre Advance Nov 01	9:00 AM to 10:00 AM	59
32 - Edmonds Community Centre Advance Nov 01	10:00 AM to 11:00 AM	58
32 - Edmonds Community Centre Advance Nov 01	11:00 AM to 12:00 PM	77
32 - Edmonds Community Centre Advance Nov 01	12:00 PM to 1:00 PM	62
32 - Edmonds Community Centre Advance Nov 01	1:00 PM to 2:00 PM	54
32 - Edmonds Community Centre Advance Nov 01	2:00 PM to 3:00 PM	80
32 - Edmonds Community Centre Advance Nov 01	3:00 PM to 4:00 PM	72
32 - Edmonds Community Centre Advance Nov 01	4:00 PM to 5:00 PM	51
32 - Edmonds Community Centre Advance Nov 01	5:00 PM to 6:00 PM	39
32 - Edmonds Community Centre Advance Nov 01	6:00 PM to 7:00 PM	52
32 - Edmonds Community Centre Advance Nov 01	7:00 PM to 8:00 PM	27
32 - Edmonds Community Centre Advance Nov 05	8:00 AM to 9:00 AM	10
32 - Edmonds Community Centre Advance Nov 05	9:00 AM to 10:00 AM	33
32 - Edmonds Community Centre Advance Nov 05	10:00 AM to 11:00 AM	54
32 - Edmonds Community Centre Advance Nov 05	11:00 AM to 12:00 PM	39
32 - Edmonds Community Centre Advance Nov 05	12:00 PM to 1:00 PM	37
32 - Edmonds Community Centre Advance Nov 05	1:00 PM to 2:00 PM	45
32 - Edmonds Community Centre Advance Nov 05	2:00 PM to 3:00 PM	41
32 - Edmonds Community Centre Advance Nov 05	3:00 PM to 4:00 PM	24
32 - Edmonds Community Centre Advance Nov 05	4:00 PM to 5:00 PM	.32
32 - Edmonds Community Centre Advance Nov 05	5:00 PM to 6:00 PM	22
32 - Edmonds Community Centre Advance Nov 05	6:00 PM to 7:00 PM	20
32 - Edmonds Community Centre Advance Nov 05	7:00 PM to 8:00 PM	33
32 - Edmonds Community Centre Advance Nov 05	8:00 PM to 9:00 PM	1
32 - Edmonds Community Centre Advance Nov 08	8:00 AM to 9:00 AM	18
32 - Edmonds Community Centre Advance Nov 08	9:00 AM to 10:00 AM	38
32 - Edmonds Community Centre Advance Nov 08	10:00 AM to 11:00 AM	46
32 - Edmonds Community Centre Advance Nov 08	11:00 AM to 12:00 PM	49
32 - Edmonds Community Centre Advance Nov 08	12:00 PM to 1:00 PM	68
32 - Edmonds Community Centre Advance Nov 08	1:00 PM to 2:00 PM	43
32 - Edmonds Community Centre Advance Nov 08	2:00 PM to 3:00 PM	75
32 - Edmonds Community Centre Advance Nov 08	3:00 PM to 4:00 PM	61
32 - Edmonds Community Centre Advance Nov 08	4:00 PM to 5:00 PM	61
32 - Edmonds Community Centre Advance Nov 08	5:00 PM to 6:00 PM	46
32 - Edmonds Community Centre Advance Nov 08	6:00 PM to 7:00 PM	40
32 - Edmonds Community Centre Advance Nov 08	7:00 PM to 8:00 PM	38
and the second of the second s	TOTAL	1638







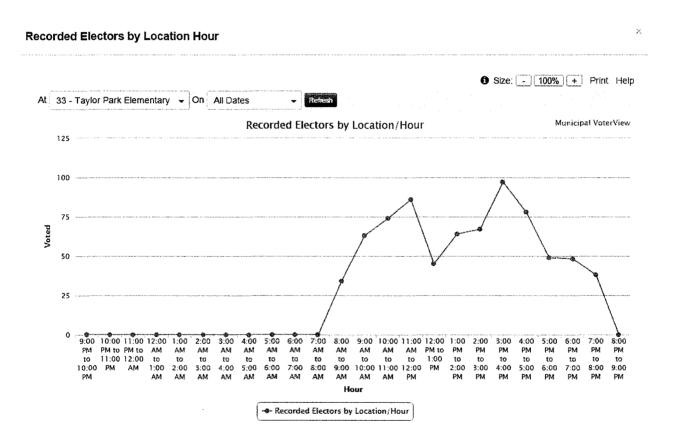
32 - Edmonds Community Centre

LastName	FirstName	Position	Votes
CHANG	Helen Hee Soon	Office of Mayor	149
CORRIGAN	Derek	Office of Mayor	1844
GUNG	Sylvia	Office of Mayor	36
GUPTA	Raj	Office of Mayor	104
HANCOTT	Daren	Office of Mayor	446
HUTTON	Allen	Office of Mayor	85
VOTES	OVER	Office of Mayor	1
VOTES	UNDER	Office of Mayor	42
CALENDINO	Pietro	Office of Councillor	1431
CHAN	Jason	Office of Councillor	831
DHALIWAL	Sav	Office of Councillor	1368
HANCOTT	Linda	Office of Councillor	913
HARTNEY	Matthew V.	Office of Councillor	750
JEYACHANDRAN	Shakila	Office of Councillor	528
JOHNSTON	Dan	Office of Councillor	1497
JORDAN	Colleen	Office of Councillor	1416
KANG	Anne	Office of Councillor	1438
KUAH	Jeff	Office of Councillor	260
KVENICH	Nick	Office of Councillor	641
LAU	Charter	Office of Councillor	599
MCDONELL	Paul	Office of Councillor	1406
POWER	Ray	Office of Councillor	719
TAO	Tom	Office of Councillor	277
VOLKOW	Nick	Office of Councillor	1184
VOTES	OVER	Office of Councillor	16
VOTES	UNDER	Office of Councillor	4202
WANG	James	Office of Councillor	1223
WARD	Helen	Office of Councillor	957
BEECROFT	Janice	Office of School Trustee	1027
BURTON	Ron	Office of School Trustee	1575
CHEN	Katrina	Office of School Trustee	1551
CHIA	Meiling	Office of School Trustee	1165
HAYES	Larry	Office of School Trustee	1477
ISHAK	Elias	Office of School Trustee	408
LEUNG	Heather	Office of School Trustee	903
NARANG	Baljinder K.	Office of School Trustee	1221
PANDHER	Harman S.	Office of School Trustee	1203
PARENTE	Maria A.	Office of School Trustee	868
SEEBARAN	Ben	Office of School Trustee	661
TONG	Keith	Office of School Trustee	707
VOTES	OVER	Office of School Trustee	7
VOTES	UNDER	Office of School Trustee	4052
WONG	Gary	Office of School Trustee	1387
ZUMPANO	Franca	Office of School Trustee	737

32 - Edmonds Community Centre

LastName	FirstName	Position	Votes
Bonsor Park	'NO'	Bonsor Park	206
Bonsor Park	'YES'	Bonsor Park	1939
VOTES	OVER	Bonsor Park	0
VOTES	UNDER	Bonsor Park	562
Cottonwood Park/Brunette-Fr	as 'NO'	Cottonwood Park/Brunette-Fraser Greenway	295
Cottonwood Park/Brunette-Fr	at YES	Cottonwood Park/Brunette-Fraser Greenway	1887
VOTES	OVER	Cottonwood Park/Brunette-Fraser Greenway	0
VOTES	UNDER	Cottonwood Park/Brunette-Fraser Greenway	525
Stride Avenue Ravine Park	'NO'	Stride Avenue Ravine Park	245
Stride Avenue Ravine Park	'YES'	Stride Avenue Ravine Park	1987
VOTES	OVER	Stride Avenue Ravine Park	0
VOTES	UNDER	Stride Avenue Ravine Park	475
VOTES	OVER	Westridge/Lou Moro Park	0
VOTES	UNDER	Westridge/Lou Moro Park	554
Westridge/Lou Moro Park	'NO'	Westridge/Lou Moro Park	337
Westridge/Lou Moro Park	'YES'	Westridge/Lou Moro Park	1816
VOTES	OVER	Willingdon Heights Park	0
VOTES	UNDER	Willingdon Heights Park	514
Willingdon Heights Park	'NO'	Willingdon Heights Park	254
Willingdon Heights Park	'YES'	Willingdon Heights Park	1939

	Voting Location	Hour	Voted
	33 - Taylor Park Elementary	8:00 AM to 9:00 AM	34
	33 - Taylor Park Elementary	9:00 AM to 10:00 AM	63
	33 - Taylor Park Elementary	10:00 AM to 11:00 AM	74
The contract of the contract o	33 - Taylor Park Elementary	11:00 AM to 12:00 PM	86
	33 - Taylor Park Elementary	12:00 PM to 1:00 PM	45
	33 - Taylor Park Elementary	1:00 PM to 2:00 PM	64
	33 - Taylor Park Elementary	2:00 PM to 3:00 PM	67
That Table will the send a code outself out year	33 - Taylor Park Elementary	3:00 PM to 4:00 PM	97
	33 - Taylor Park Elementary	4:00 PM to 5:00 PM	78
	33 - Taylor Park Elementary	5:00 PM to 6:00 PM	49
	33 - Taylor Park Elementary	6:00 PM to 7:00 PM	48
19-42-14-73-1-15-73-7-15-75-75-75-75-75-75-75-75-75-75-75-75-75	33 - Taylor Park Elementary	7:00 PM to 8:00 PM	38
		TOTAL	743



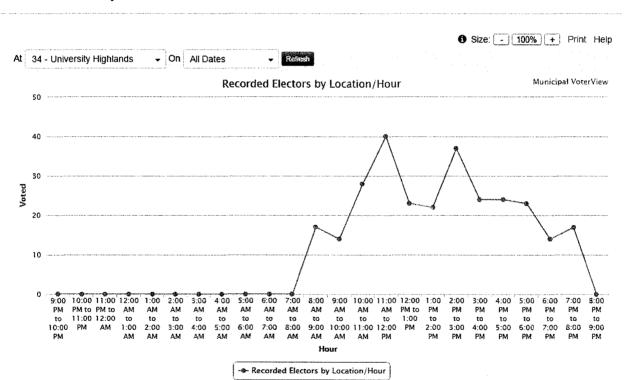
33 - Taylor Park Elementary

LastName	FirstName	Position	Votes
CHANG	Helen Hee Soon	Office of Mayor	38
CORRIGAN	Derek	Office of Mayor	484
GUNG	Sylvia	Office of Mayor	6
GUPTA	Raj	Office of Mayor	8
HANCOTT	Daren	Office of Mayor	176
HUTTON	Allen	Office of Mayor	27
VOTES	OVER	Office of Mayor	0
VOTES	UNDER	Office of Mayor	4
CALENDINO	Pietro	Office of Councillor	406
CHAN	Jason	Office of Councillor	265
DHALIWAL	Sav	Office of Councillor	360
HANCOTT	Linda	Office of Councillor	274
HARTNEY	Matthew V.	Office of Councillor	238
JEYACHANDRAN	Shakila	Office of Councillor	158
JOHNSTON	Dan	Office of Councillor	418
JORDAN	Colleen	Office of Councillor	393
KANG	Anne	Office of Councillor	447
KUAH	Jeff	Office of Councillor	61
KVENICH	Nick	Office of Councillor	205
LAU	Charter	Office of Councillor	212
MCDONELL	Paul	Office of Councillor	387
POWER	Ray	Office of Councillor	213
TAO	Tom	Office of Councillor	78
VOLKOW	Nick	Office of Councillor	348
VOTES	OVER	Office of Councillor	0
VOTES	UNDER	Office of Councillor	829
WANG	James	Office of Councillor	345
WARD	Helen	Office of Councillor	307
BEECROFT	Janice	Office of School Trustee	305
BURTON	Ron	Office of School Trustee	420
CHEN	Katrina	Office of School Trustee	444
CHIA	Meiling	Office of School Trustee	336
HAYES	Larry	Office of School Trustee	421
ISHAK	Elias	Office of School Trustee	115
LEUNG	Heather	Office of School Trustee	272
NARANG	Baljinder K.	Office of School Trustee	349
PANDHER	Harman S.	Office of School Trustee	311
PARENTE	Maria A.	Office of School Trustee	264
SEEBARAN	Ben	Office of School Trustee	194
TONG	Keith	Office of School Trustee	230
VOTES	OVER	Office of School Trustee	0
VOTES	UNDER	Office of School Trustee	904
WONG	Gary	Office of School Trustee	387
ZUMPANO	Franca	Office of School Trustee	249

33 - Taylor Park Elementary

LastName	FirstName	Position	Votes
Bonsor Park	'NO'	Bonsor Park	29
Bonsor Park	'YES'	Bonsor Park	613
VOTES	OVER	Bonsor Park	0
VOTES	UNDER	Bonsor Park	101
Cottonwood Park/Brunette-F	ras 'NO'	Cottonwood Park/Brunette-Fraser Greenway	51
Cottonwood Park/Brunette-F	ras 'YES'	Cottonwood Park/Brunette-Fraser Greenway	588
VOTES	OVER	Cottonwood Park/Brunette-Fraser Greenway	0
VOTES	UNDER	Cottonwood Park/Brunette-Fraser Greenway	104
Stride Avenue Ravine Park	'NO'	Stride Avenue Ravine Park	38
Stride Avenue Ravine Park	'YES'	Stride Avenue Ravine Park	634
VOTES	OVER	Stride Avenue Ravine Park	0
VOTES	UNDER	Stride Avenue Ravine Park	71
VOTES	OVER	Westridge/Lou Moro Park	1
VOTES	UNDER	Westridge/Lou Moro Park	108
Westridge/Lou Moro Park	'NO'	Westridge/Lou Moro Park	61
Westridge/Lou Moro Park	'YES'	Westridge/Lou Moro Park	573
VOTES	OVER	Willingdon Heights Park	0
VOTES	UNDER	Willingdon Heights Park	99
Willingdon Heights Park	'NO'	Willingdon Heights Park	50
Willingdon Heights Park	'YES'	Willingdon Heights Park	594

	Voting Location	Hour	Voted
	34 - University Highlands	8:00 AM to 9:00 AM	17
The service of the se	34 - University Highlands	9:00 AM to 10:00 AM	14
	34 - University Highlands	10:00 AM to 11:00 AM	28
Construction of a construction of the construc	34 - University Highlands	11:00 AM to 12:00 PM	40
	34 - University Highlands	12:00 PM to 1:00 PM	23
ing Patan Amil of the Manual State And Health and	34 - University Highlands	1:00 PM to 2:00 PM	22
	34 - University Highlands	2:00 PM to 3:00 PM	37
interes de la companya	34 - University Highlands	3:00 PM to 4:00 PM	24
	34 - University Highlands	4:00 PM to 5:00 PM	24
en et di unio, mouteur, n'i lezz leureste un macadante	34 - University Highlands	5:00 PM to 6:00 PM	23
	34 - University Highlands	6:00 PM to 7:00 PM	14
	34 - University Highlands	7:00 PM to 8:00 PM	17
		TOTAL	283



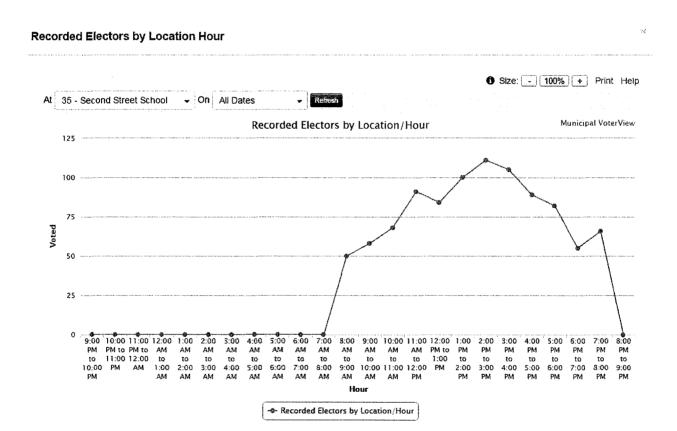
34 - University Highlands

LastName	FirstName	Position	Votes
CHANG	Helen Hee Soon	Office of Mayor	12
CORRIGAN	Derek	Office of Mayor	218
GUNG	Sylvia	Office of Mayor	5
GUPTA	Raj	Office of Mayor	1
HANCOTT	Daren	Office of Mayor	33
HUTTON	Allen	Office of Mayor	10
VOTES	OVER	Office of Mayor	0
VOTES	UNDER	Office of Mayor	4
CALENDINO	Pietro	Office of Councillor	185
CHAN	Jason	Office of Councillor	58
DHALIWAL	Sav	Office of Councillor	176
HANCOTT	Linda	Office of Councillor	63
HARTNEY	Matthew V.	Office of Councillor	55
JEYACHANDRAN	Shakila	Office of Councillor	49
JOHNSTON	Dan	Office of Councillor	194
JORDAN	Colleen	Office of Councillor	196
KANG	Anne	Office of Councillor	183
KUAH	Jeff	Office of Councillor	13
KVENICH	Nick	Office of Councillor	54
LAU	Charter	Office of Councillor	51
MCDONELL	Paul	Office of Councillor	177
POWER	Ray	Office of Councillor	43
TAO	Tom	Office of Councillor	19
VOLKOW	Nick	Office of Councillor	173
VOTES	OVER	Office of Councillor	16
VOTES	UNDER	Office of Councillor	322
WANG	James	Office of Councillor	156
WARD	Helen	Office of Councillor	81
BEECROFT	Janice	Office of School Trustee	78
BURTON	Ron	Office of School Trustee	196
CHEN	Katrina	Office of School Trustee	190
CHIA	Meiling	Office of School Trustee	168
HAYES	Larry	Office of School Trustee	188
ISHAK	Elias	Office of School Trustee	37
LEUNG	Heather	Office of School Trustee	68
NARANG	Baljinder K.	Office of School Trustee	169
PANDHER	Harman S.	Office of School Trustee	166
PARENTE	Maria A.	Office of School Trustee	55
SEEBARAN	Ben	Office of School Trustee	64
TONG	Keith	Office of School Trustee	54
VOTES	OVER	Office of School Trustee	0
VOTES	UNDER	Office of School Trustee	298
WONG	Gary	Office of School Trustee	183
ZUMPANO	Franca	Office of School Trustee	67

34 - University Highlands

LastName	FirstName	Position	Votes
Bonsor Park	'NO'	Bonsor Park	21
Bonsor Park	'YES'	Bonsor Park	236
VOTES	OVER	Bonsor Park	0
VOTES	UNDER	Bonsor Park	26
Cottonwood Park/Brunette-F	ras 'NO'	Cottonwood Park/Brunette-Fraser Greenway	21
Cottonwood Park/Brunette-F	ras 'YES'	Cottonwood Park/Brunette-Fraser Greenway	239
VOTES	OVER	Cottonwood Park/Brunette-Fraser Greenway	0
VOTES	UNDER	Cottonwood Park/Brunette-Fraser Greenway	23
Stride Avenue Ravine Park	'NO'	Stride Avenue Ravine Park	26
Stride Avenue Ravine Park	'YES'	Stride Avenue Ravine Park	233
VOTES	OVER	Stride Avenue Ravine Park	0
VOTES	UNDER	Stride Avenue Ravine Park	24
VOTES	OVER	Westridge/Lou Moro Park	0
VOTES	UNDER	Westridge/Lou Moro Park	23
Westridge/Lou Moro Park	'NO'	Westridge/Lou Moro Park	24
Westridge/Lou Moro Park	'YES'	Westridge/Lou Moro Park	236
VOTES	OVER	Willingdon Heights Park	0
VOTES	UNDER	Willingdon Heights Park	22
Willingdon Heights Park	'NO'	Willingdon Heights Park	21
Willingdon Heights Park	'YES'	Willingdon Heights Park	240

Voting Location	Hour	Voted
35 - Second Street School	8:00 AM to 9:00 AM	50
35 - Second Street School	9:00 AM to 10:00 AM	58
35 - Second Street School	10:00 AM to 11:00 AM	68
35 - Second Street School	11:00 AM to 12:00 PM	91
35 - Second Street School	12:00 PM to 1:00 PM	84
35 - Second Street School	1:00 PM to 2:00 PM	100
35 - Second Street School	2:00 PM to 3:00 PM	111
35 - Second Street School	3:00 PM to 4:00 PM	105
35 - Second Street School	4:00 PM to 5:00 PM	89
35 - Second Street School	5:00 PM to 6:00 PM	82
35 - Second Street School	6:00 PM to 7:00 PM	55
35 - Second Street School	7:00 PM to 8:00 PM	66
	TOTAL	959



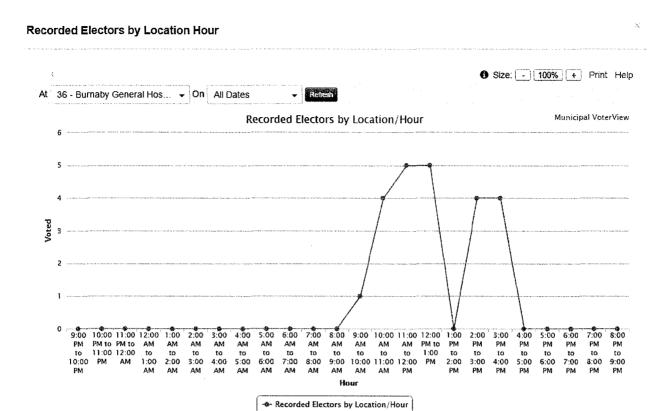
35 - Second Street School

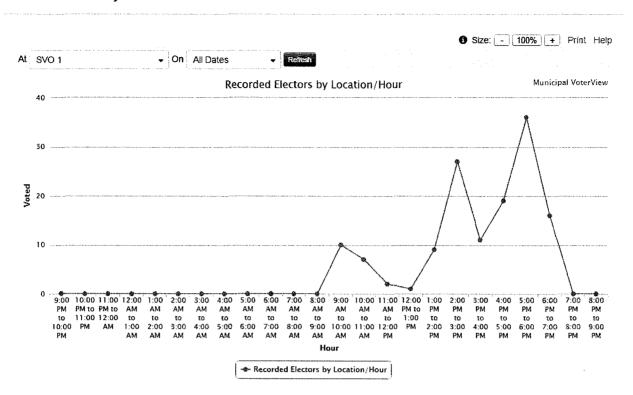
FirstName	Position	Votes
Helen Hee Soon	Office of Mayor	41
Derek	Office of Mayor	663
Sylvia	Office of Mayor	11
Raj	Office of Mayor	28
Daren	Office of Mayor	184
Allen	Office of Mayor	22
OVER	Office of Mayor	0
UNDER	Office of Mayor	10
Pietro	Office of Councillor	551
Jason	Office of Councillor	269
Sav	Office of Councillor	584
Linda	Office of Councillor	297
Matthew V.	Office of Councillor	255
Shakila	Office of Councillor	152
Dan	Office of Councillor	554
Colleen	Office of Councillor	545
Anne	Office of Councillor	551
Jeff	Office of Councillor	76
Nick	Office of Councillor	224
Charter	Office of Councillor	204
	Office of Councillor	525
	Office of Councillor	267
		86
		470
***************************************		0
		1274
		474
		314
		297
		587
		599
		457
		583
apai karatin kanggapi arain karapayan an kangan karan karan kangan kangan ka		135
		264
		535
		568
		289
		226
		222
·		7
		1144
		542
		258
	Helen Hee Soon Derek Sylvia Raj Daren Allen OVER UNDER Pietro Jason Sav Linda Matthew V. Shakila Dan Colleen Anne Jeff Nick	Helen Hee Soon Office of Mayor Derek Office of Mayor Sylvia Office of Mayor Raj Office of Mayor Daren Office of Mayor Allen Office of Mayor OVER Office of Mayor UNDER Office of Mayor Pietro Office of Councillor Jason Office of Councillor Linda Office of Councillor Sav Office of Councillor Matthew V. Office of Councillor Shakila Office of Councillor Colleen Office of Councillor Anne Office of Councillor Anne Office of Councillor Nick Office of Councillor Nick Office of Councillor Nick Office of Councillor Nick Office of Councillor Office of Councillor Nick Office of Councillor Office of Councillor Nick Office of Councillor Nick Office of Councillor Nick Office of Councillor Paul Office of Councillor Nick Office of Councillor Nick Office of Councillor Nick Office of Councillor Nick Office of Councillor Anne Office of Councillor OVER Office of Councillor OVER Office of Councillor James Office of Councillor Helen Office of Councillor Janice Office of Councillor Helen Office of School Trustee Katrina Office of School Trustee Heather Office of School Trustee Maria A. Office of School Trustee Keith Office of School Trustee Molice of School Trustee Molice of School Trustee Molice of School Trustee Maria A. Office of School Trustee Molice of School

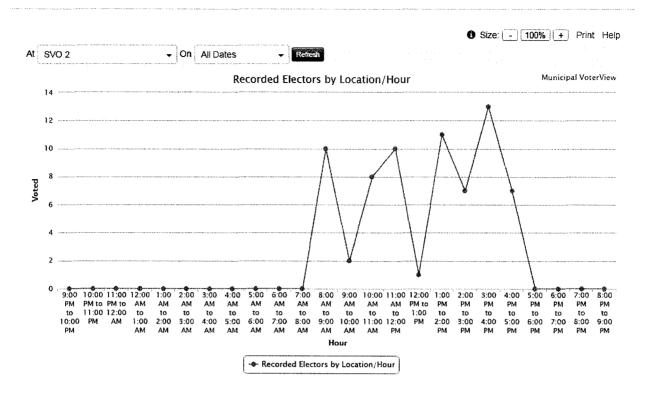
35 - Second Street School

LastName	FirstName	Position	Votes
Bonsor Park	'NO'	Bonsor Park	57
Bonsor Park	'YES'	Bonsor Park	718
VOTES	OVER	Bonsor Park	1
VOTES	UNDER	Bonsor Park	183
Cottonwood Park/Brunette-F	ras 'NO'	Cottonwood Park/Brunette-Fraser Greenway	78
Cottonwood Park/Brunette-F	ras 'YES'	Cottonwood Park/Brunette-Fraser Greenway	713
VOTES	OVER	Cottonwood Park/Brunette-Fraser Greenway	0
VOTES	UNDER	Cottonwood Park/Brunette-Fraser Greenway	168
Stride Avenue Ravine Park	'NO'	Stride Avenue Ravine Park	75
Stride Avenue Ravine Park	'YES'	Stride Avenue Ravine Park	717
VOTES	OVER	Stride Avenue Ravine Park	0
VOTES	UNDER	Stride Avenue Ravine Park	167
VOTES	OVER	Westridge/Lou Moro Park	1
VOTES	UNDER	Westridge/Lou Moro Park	186
Westridge/Lou Moro Park	'NO'	Westridge/Lou Moro Park	90
Westridge/Lou Moro Park	'YES'	Westridge/Lou Moro Park	682
VOTES	OVER	Willingdon Heights Park	0
VOTES	UNDER	Willingdon Heights Park	172
Willingdon Heights Park	'NO'	Willingdon Heights Park	82
Willingdon Heights Park	'YES'	Willingdon Heights Park	705

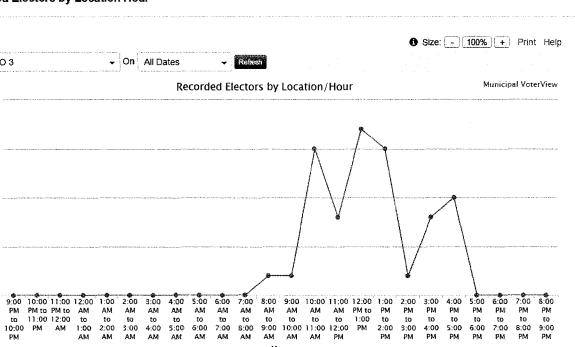
V	oting Location	Hour	Voted
36 - Burn	aby General Hospital	9:00 AM to 10:00 AM	1
36 - Burn	aby General Hospital	10:00 AM to 11:00 AM	4
36 - Burn	aby General Hospital	11:00 AM to 12:00 PM	
36 - Burn	aby General Hospital	12:00 PM to 1:00 PM	5
36 - Burn	aby General Hospital	2:00 PM to 3:00 PM	4
36 - Burn	aby General Hospital	3:00 PM to 4:00 PM	4
	SVO 1	9:00 AM to 10:00 AM	10
]	SVO 1	10:00 AM to 11:00 AM	7
	SVO 1	11:00 AM to 12:00 PM	2
THE PROPERTY OF THE PROPERTY O	SVO 1	12:00 PM to 1:00 PM	1
	SVO-1	1:00 PM to 2:00 PM	9
	SVO 1	2:00 PM to 3:00 PM	27
	SVO 1	3:00 PM to 4:00 PM	-11
	SVO 1	4:00 PM to 5:00 PM	19
	SVO 1	5:00 PM to 6:00 PM	36
	SVO 1	6:00 PM to 7:00 PM	16
	SVO 2	8:00 AM to 9:00 AM	10
	SVO 2	9:00 AM to 10:00 AM	2
	SVO 2	10:00 AM to 11:00 AM	8
	SVO 2	11:00 AM to 12:00 PM	10
	SVO 2	12:00 PM to 1:00 PM	1
k region is one in laterature, cirerya, que exicuse destinancialesse absolución y l'Aesia	SVO 2	1:00 PM to 2:00 PM	11
	SVO 2	2:00 PM to 3:00 PM	7
	SVO 2	3:00 PM to 4:00 PM	13
	SVO 2	4:00 PM to 5:00 PM	7
	SVO 3	8:00 AM to 9:00 AM	2
	SVO 3	9:00 AM to 10:00 AM	2
	SVO 3	10:00 AM to 11:00 AM	15
	SVO 3	11:00 AM to 12:00 PM	8
	SVO 3	12:00 PM to 1:00 PM	17
	SVO 3	1:00 PM to 2:00 PM	15
	SVO 3	2:00 PM to 3:00 PM	2
	SVO 3	3:00 PM to 4:00 PM	8
	SVO 3	4:00 PM to 5:00 PM	10
		TOTAL	309







At SVO 3



36 - Special Voting Opportunities

LastName	FirstName	Position	Votes
CHANG	Helen Hee Soon	Office of Mayor	19
CORRIGAN	Derek	Office of Mayor	206
GUNG	Sylvia	Office of Mayor	10
GUPTA	Raj	Office of Mayor	6
HANCOTT	Daren	Office of Mayor	44
HUTTON	Allen	Office of Mayor	7
VOTES	OVER	Office of Mayor	5
VOTES	UNDER	Office of Mayor	13
CALENDINO	Pietro	Office of Councillor	140
CHAN	Jason	Office of Councillor	59
DHALIWAL	Sav	Office of Councillor	107
HANCOTT	Linda	Office of Councillor	109
HARTNEY	Matthew V.	Office of Councillor	87
JEYACHANDRAN	Shakila	Office of Councillor	40
JOHNSTON	Dan	Office of Councillor	148
JORDAN	Colleen	Office of Councillor	139
KANG	Anne	Office of Councillor	93
KUAH	Jeff	Office of Councillor	17
KVENICH	Nick	Office of Councillor	76
LAU	Charter	Office of Councillor	47
MCDONELL	Paul	Office of Councillor	121
POWER	Ray	Office of Councillor	74
TAO	Tom	Office of Councillor	26
VOLKOW	Nick	Office of Councillor	107
VOTES	OVER	Office of Councillor	56
VOTES	UNDER	Office of Councillor	857
WANG	James	Office of Councillor	73
WARD	Helen	Office of Councillor	104
BEECROFT	Janice	Office of School Trustee	98
BURTON	Ron	Office of School Trustee	142
CHEN	Katrina	Office of School Trustee	111
CHIA	Meiling	Office of School Trustee	70
HAYES	Larry	Office of School Trustee	149
ISHAK	Elias	Office of School Trustee	41
LEUNG	Heather	Office of School Trustee	84
NARANG	Baljinder K.	Office of School Trustee	67
PANDHER	Harman S.	Office of School Trustee	75
PARENTE	Maria A.	Office of School Trustee	103
SEEBARAN	Ben	Office of School Trustee	67
TONG	Keith	Office of School Trustee	58
VOTES	OVER	Office of School Trustee	49
VOTES	UNDER	Office of School Trustee	867
WONG	Gary	Office of School Trustee	100
ZUMPANO	Franca	Office of School Trustee	89

36 - Special Voting Opportunities

LastName	FirstName	Position	Votes
Bonsor Park	'NO'	Bonsor Park	9
Bonsor Park	'YES'	Bonsor Park	187
VOTES	OVER	Bonsor Park	0
VOTES	UNDER	Bonsor Park	114
Cottonwood Park/Brunette-Fr	as 'NO'	Cottonwood Park/Brunette-Fraser Greenway	16
Cottonwood Park/Brunette-Fr	as'YES'	Cottonwood Park/Brunette-Fraser Greenway	181
VOTES	OVER	Cottonwood Park/Brunette-Fraser Greenway	3
VOTES	UNDER	Cottonwood Park/Brunette-Fraser Greenway	110
Stride Avenue Ravine Park	'NO'	Stride Avenue Ravine Park	17
Stride Avenue Ravine Park	'YES'	Stride Avenue Ravine Park	184
VOTES	OVER	Stride Avenue Ravine Park	0
VOTES	UNDER	Stride Avenue Ravine Park	109
VOTES	OVER	Westridge/Lou Moro Park	0
VOTES	UNDER	Westridge/Lou Moro Park	122
Westridge/Lou Moro Park	'NO'	Westridge/Lou Moro Park	27
Westridge/Lou Moro Park	YES'	Westridge/Lou Moro Park	161
VOTES	OVER	Willingdon Heights Park	0
VOTES	UNDER	Willingdon Heights Park	91
Willingdon Heights Park	'NO'	Willingdon Heights Park	9
Willingdon Heights Park	'YES'	Willingdon Heights Park	210



MAYOR AND COUNCILLORS

REPORT OF THE CHIEF ELECTION OFFICER LOCAL GOVERNMENT ELECTION – 2014 NOVEMBER 15

Attached hereto are statements showing the Election Results by Voting Place for each candidate for the Offices of Mayor, Councillor and School Trustee, and the Parks Community Opinion Questions. The following statements compile data from the memory pack readings of the Eagle Tabulators, the voting machines used during the 2014 Local Government Election.

This is provided for the information of Council.

Respectfully submitted,

Lynne Axford

CHIEF ELECTION OFFICER

Lynne axford

City of Burnaby 2014 Local Government Election Saturday, November 15, 2014

OFFICIAL RESULTS

	Saturday, November 15, 2014	
Run Date:11/19/14 11:46 AM		REPORT-EL30 PAGE 0001-01
0001 Gilmore Avenue School		
VOTES REGISTERED VOTERS - TOTAL	PERCENT	
REGISTERED VOTERS - TOTAL	OFFICE OF COUNCILLOR	
BALLO13 CAS1 - TOTAL	VOTE FOR 8	
	Pietro CALENDINO (BO	A) 922 9.99
OFFICE OF MAYOR		373 4.04
VOTE FOR 1	Sav DHALIWAL (BCA)	764 8.28
Helen Hee Soon CHANG	2.74 Linda HANCOTT (BFC)	
Derek CORRIGAN (BCA)	72.37 Matthew V. HARTNEY	
Sylvia GUNG.	.65 Shakila JEYACHANDRAM .58 Dan JOHNSTON (BCA)	
Daren HANCOTT (BFC)	21.72 Colleen JORDAN (BCA)	
Allen HUTTON		
Total	7 00 10111	
Over Votes	Nick KVENICH (BFC)	326 3.53
Under Votes	Charter LAU (BFC).	275 2.98
	Paul McDONELL (BCA)	
OFFICE OF SCHOOL TRUSTEE		328 3.56
VOTE FOR 7	Tom TAO Nick VOLKOW (BCA).	
Janice BEECROFT (BFC) 451	F 0F	
Ron BURTON (BCA)	44.00	440 4.77
Katrina CHEN (BCA)		9226
Meiling CHIA (BCA) 665	8.63 Over Votes	16
Larry HAYES (BCA) 820		1982
Elias ISHAK	2.11	
Heather LEUNG (BFC)	5.01 8.52 Bonsor Park	
Harman S. PANDHER (BCA) 641	8.52 Bonsor Park 8.31 VOTE FOR 1	
Maria A. PARENTE (BFC) 441		1077 93.01
Ben SEEBARAN (BFC)		81 6.99
Keith TONG (BFC) 296		1158
Gary WONG (BCA)		0
Franca ZUMPANO (BFC)	6.13 Under Votes	245
Total		
Under Votes	Cottonwood	
	VOTE FOR 1	
	Yes	1095 91.79
	No	
		1193
		0
	under votes	210
	Stride	
	VOTE FOR 1	
	Yes	1075 91.26
	No	
		1178
	Over Votes	
	Under Votes	225

City of Burnaby 2014 Local Government Election Saturday, November 15, 2014

OFFICIAL RESULTS

REPORT-EL30

PAGE 0001-02

Run Date:11/19/14 11:46 AM 0001 Gilmore Avenue School

								VOTES	PERCENT
Westridg									
Yes .								1069	90.75
No								109	9.25
	Total							1178	
0ver	Votes							1	
Under	Votes		•	•		•	•	224	
Willingd	on								
VOTE FOR									
Yes .								1190	94.90
No								64	5.10
	Total							1254	
0ver	Votes							0	
Under	Votes							149	

City of Burnaby 2014 Local Government Election Saturday, November 15, 2014

OFFICIAL RESULTS

0 152

Run Date:11/19/14 11:46 AM REPORT-EL30 PAGE 0002-01 0002 Rosser Elementary School VOTES PERCENT VOTES PERCENT REGISTERED VOTERS - TOTAL 0 668 OFFICE OF COUNCILLOR VOTE FOR 8 Pietro CALENDINO (BCA) 444 10.00 OFFICE OF MAYOR Jason CHAN (BFC) 4.39 VOTE FOR 1 Sav DHALIWAL (BCA) 362 8.15 Helen Hee Soon CHANG. 5.60 Linda HANCOTT (BFC) 37 201 4.53 Derek CORRIGAN (BCA). 480 72.62 Matthew V. HARTNEY (BFC) 159 3.58 7 1.06 Shakila JEYACHANDRAN (BFC). 2.30 .76 Dan JOHNSTON (BCA) 5 402 9.06 Daren HANCOTT (BFC) Colleen JORDAN (BCA). 124 18.76 385 8.67 Allen HUTTON Anne KANG (BCA) R 1.21 376 8.47 Total 661 43 .97 Over Votes Nick KVENICH (BFC) 1 148 3.33 6 Charter LAU (BFC). 3.11 138 Paul McDONELL (BCA) 364 8.20 160 3.60 OFFICE OF SCHOOL TRUSTEE 59 1.33 Nick VOLKOW (BCA). VOTE FOR 7 338 7.61 Janice BEECROFT (BFC) James WANG (BCA) 209 5.50 356 8.02 Helen WARD (BFC) 440 11.57 207 4.66 Katrina CHEN (BCA) 406 10.68 Total 4439 Meiling CHIA (BCA) 339 8.91 Over Votes 8 Larry HAYES (BCA). 388 10.20 897 92 2.42 188 4.94 Baljinder K. NARANG (BCA) 334 8.78 Bonsor Park Harman S. PANDHER (BCA). 325 8.55 VOTE FOR 1 Maria A. PARENTE (BFC) 197 5.18 Yes 466 91.37 Ben SEEBARAN (BFC) 133 3.50 44 8.63 Keith TONG (BFC) 174 4.58 510 384 10.10 n 194 5.10 158 Total 3803 Over Votes 0 Under Votes 873 Cottonwood VOTE FOR 1 Yes 466 89.27 No. 56 10.73 522 Over Votes 0 146 Stride VOTE FOR 1 Yes 470 91.44 No. 44 8.56 514 0 Under Votes Westridge VOTE FOR 1 469 90.89 47 9.11 516

City of Burnaby 2014 Local Government Election Saturday, November 15, 2014

OFFICIAL RESULTS

Run Date:11/19/14 11:46 AM

REPORT-EL30

PAGE 0002-02

0002 Rosser Elementary School

					•				VOTES	PERCENT
Willi										
VOTE	FOR	1								
Yes									521	94.21
No.									32	5.79
		Tot	tal						553	
0	ver	Vot	tes						1	
Un	der	Vot	tes						114	

City of Burnaby 2014 Local Government Election Saturday, November 15, 2014

OFFICIAL RESULTS

	Saturday, November 15, 2014		
Run Date:11/19/14 11:46 AM		REPORT-EL30	PAGE 0003-01
0003 Capitol Hill Elementary	PERCENT		VOTES PERCENT
REGISTERED VOTERS - TOTAL	OFFICE OF COUNCILLOR VOTE FOR 8		
OFFICE OF MAYOR VOTE FOR 1 Helen Hee Soon CHANG	Sav DHALIWAL (BCA)		301 4.27 575 8.16 318 4.52 271 3.85 188 2.67 633 8.99 608 8.63 594 8.43 61 .87 247 3.51 214 3.04 581 8.25
OFFICE OF SCHOOL TRUSTEE VOTE FOR 7 Janice BEECROFT (BFC)	Tom TAO		101 1.43 547 7.77 551 7.82 318 4.52 7043
Harman S. PANDHER (BCA). 494 Maria A. PARENTE (BFC) 322 Ben SEEBARAN (BFC) 246 Keith TONG (BFC) 261 Gary WONG (BCA) 578 Franca ZUMPANO (BFC) 328 Total 5939 Over Votes 14	8.32 VOTE FOR 1 5.42 Yes	 	0
Under Votes	Cottonwood VOTE FOR 1 Yes No Total Over Votes Under Votes	 	815 89.96 91 10.04 906 0 170
	Stride VOTE FOR 1 Yes No Total Over Votes Under Votes		817 90.18 89 9.82 906 0
		· · · · · · · · · · · · · · · · · · ·	819 90.50 86 9.50 905 0

City of Burnaby 2014 Local Government Election Saturday, November 15, 2014

OFFICIAL RESULTS

REPORT-EL30

PAGE 0003-02

Run Date:11/19/14 11:46 AM

0003 Capitol Hill Elementary

VOTES PERCENT

Will VOTE										
Yes									869	92.74
No.									68	7.26
		To	tal						937	
(Over	Vo	tes						0	
Uı	nder	Vo	tes						139	

City of Burnaby 2014 Local Government Election

OFFICIAL RESULTS

636

0

Over Votes

Saturday, November 15, 2014 Run Date:11/19/14 11:46 AM REPORT-EL30 PAGE 0004-01 0004 Westridge Elementary VOTES PERCENT VOTES PERCENT REGISTERED VOTERS - TOTAL 0 OFFICE OF COUNCILLOR VOTE FOR 8 Pietro CALENDINO (BCA) 447 9.40 OFFICE OF MAYOR Jason CHAN (BFC) 217 4.56 VOTE FOR 1 Sav DHALIWAL (BCA) 7.86 374 Helen Hee Soon CHANG. Linda HANCOTT (BFC) 26 3.60 239 5.03 Derek CORRIGAN (BCA). 522 72.20 Matthew V. HARTNEY (BFC) 4.35 207 Sylvia GUNG.41 Shakila JEYACHANDRAN (BFC). 3 126 2.65 .97 Dan JOHNSTON (BCA) 7 403 8.47 Daren HANCOTT (BFC) 146 20.19 Colleen JORDAN (BCA). 381 8.01 Anne KANG (BCA) 19 2.63 374 7.86 Total 723 Jeff KUAH 56 1.18 Over Votes Nick KVENICH (BFC) 3 200 4.21 Under Votes Charter LAU (BFC). 4 170 3.57 Paul McDONELL (BCA) 378 7.95 Ray POWER (BFC) 184 3.87 OFFICE OF SCHOOL TRUSTEE Tom TAO 70 1.47 VOTE FOR 7 355 7.46 Janice BEECROFT (BFC) 250 James WANG (BCA) 6.31 326 6.85 428 10.79 Helen WARD (BFC) 5.24 Katrina CHEN (BCA) 394 9.94 Total 4756 Meiling CHIA (BCA) 315 7.94 16 Larry HAYES (BCA). 403 10.16 1068 Elias ISHAK. 95 2.40 Heather LEUNG (BFC) 229 5.78 Baljinder K. NARANG (BCA) 317 7.99 Bonsor Park Harman S. PANDHER (BCA). 305 7.69 VOTE FOR 1 Maria A. PARENTE (BFC) 5.98 237 550 91.67 Ben SEEBARAN (BFC) 187 4.72 No. 50 8.33 Keith TONG (BFC) 197 4.97 600 370 9.33 Over Votes 0 Franca ZUMPANO (BFC). 238 6.00 130 Total 3965 Over Votes 14 1131 Cottonwood VOTE FOR 1 Yes 553 89.19 67 10.81 Total 620 0 Under Votes 110 Stride VOTE FOR 1 539 88.51 No. 70 11.49 Total 609 Over Votes 0 Under Votes 121 Westridge VOTE FOR 1 Yes 90.72 577 No. 59 9.28

City of Burnaby 2014 Local Government Election Saturday, November 15, 2014

OFFICIAL RESULTS

Run Date:11/19/14 11:46 AM

REPORT-EL30

PAGE 0004-02

0004 Westridge Eler	nentarv
---------------------	---------

			•			•				VOTES	PERCENT
Willi											
VOTE	FUR	1									
Yes										582	91.94
No.										51	8.06
		To	tal							633	
0	ver	Vo	tes							0	
Un	der	Vot	tes	٠						97	

City of Burnaby 2014 Local Government Election Saturday, November 15, 2014

OFFICIAL RESULTS

Run Date:11/19/14 11:46 AM

REPORT-EL30 PAGE 0005-01

0005 Kitchener Elementary

VOTES PERCENT

VOTES PERCENT

VOTES PERCENT

0005 Kitchener Elementary	
VOTES PERCENT	VOTES PERCENT
REGISTERED VOTERS - TOTAL	
BALLOTS CAST - TOTAL 1022	OFFICE OF COUNCILLOR
	VOTE FOR 8
OFFICE OF MAYOR	Pietro CALENDINO (BCA) 671 10.13 Jason CHAN (BFC) 285 4.30
VOTE FOR 1	Sav DHALIWAL (BCA)
Helen Hee Soon CHANG 47 4.67	Linda HANCOTT (BFC)
Derek CORRIGAN (BCA)	Matthew V. HARTNEY (BFC) 273 4.12
Sylvia GUNG 8 .80	Shakila JEYACHANDRAN (BFC) 163 2.46
Raj GUPTA 9 .89	Dan JOHNSTON (BCA) 594 8.97
Daren HANCOTT (BFC)	Colleen JORDAN (BCA) 562 8.49
Allen HUTTON	Anne KANG (BCA)
Total 1006 Over Votes	Jeff KUAH 67 1.01
Over Votes	Nick KVENICH (BFC)
onder votes	Charter LAU (BFC) 209 3.16 Paul McDONELL (BCA) 522 7.88
	Paul McDONELL (BCA)
OFFICE OF SCHOOL TRUSTEE	Tom TAO
VOTE FOR 7	Nick VOLKOW (BCA)
Janice BEECROFT (BFC) 338 5.93	James WANG (BCA) 481 7.26
Ron BURTON (BCA) 642 11.26	Helen WARD (BFC) 305 4.61
Katrina CHEN (BCA)	Total 6621
Meiling CHIA (BCA)	Over Votes
Larry HAYES (BCA) 613 10.75 Elias ISHAK 126 2.21	Under Votes 1531
Heather LEUNG (BFC)	
Baljinder K. NARANG (BCA) 466 8.17	Bonsor Park
Harman S. PANDHER (BCA)	VOTE FOR 1
Maria A. PARENTE (BFC) 348 6.10	Yes 715 89.49
Ben SEEBARAN (BFC) 215 3.77	No 84 10.51
Keith TONG (BFC) 246 4.31	Total 799
Gary WONG (BCA)	Over Votes 1
Franca ZUMPANO (BFC)	Under Votes
Total 5702 Over Votes	
Under Votes	Cottonwood
0.110.	VOTE FOR 1
	Yes 720 87.91
	No
	Total 819
	Over Votes 0
	Under Votes 203
	Stride
	VOTE FOR 1
	Yes 700 87.17
	No
	Total 803
	Over Votes 0
	Under Votes 219
	Westridge
	VOTE FOR 1
	Yes 706 87.27
	No
	Total 809
	Over Votes 1
	Under Votes 212

City of Burnaby 2014 Local Government Election Saturday, November 15, 2014

OFFICIAL RESULTS

REPORT-EL30

PAGE 0005-02

Run Date:11/19/14 11:46 AM

0005 Kitchener Elementary

					 				VOTES	PERCENT
Willi VOTE										
Yes									809	92.35
No.									67	7.65
		Tot	al						876	
C)ver	Vot	es						0	
Ur	ider	Vot	29						146	

City of Burnaby 2014 Local Government Election Saturday, November 15, 2014

OFFICIAL RESULTS

	Saturday,	November 15, 2014		
Run Date:11/19/14 11:46 AM			REPORT-EL30	PAGE 0006-01
			METONI LLOO	17tdE 0000 01
0006 Alpha Cacandamu				
0006 Alpha Secondary				
	PERCENT			VOTES PERCENT
REGISTERED VOTERS - TOTAL				
BALLOTS CAST - TOTAL		OFFICE OF COUNCILLOR		
BILLOTO GIGT TOTAL				
		VOTE FOR 8		
				672 8.76
OFFICE OF MAYOR		Jason CHAN (BFC)		457 5.96
VOTE FOR 1		C DUAL THAT (DOA)		536 6.99
Helen Hee Soon CHANG 66	5.67	1.1.1.111100=== (0=0)		
				413 5.39
Derek CORRIGAN (BCA)		• • • • • • • • • • • • • • • • • • • •		354 4.62
Sylvia GUNG	.86	Shakila JEYACHANDRAN (BFC).		238 3.10
Raj GUPTA	1.72	Dan JOHNSTON (BCA)		609 7.94
Daren HANCOTT (BFC) 285		0.77 700041 (004)		566 7.38
Allen HUTTON	1.98	A IVANO (DOA)		
				593 7.73
Total		Jeff KUAH		98 1.28
Over Votes		Nick KVENICH (BFC)		330 4.30
Under Votes		01		348 4.54
				527 6.87
OFFICE OF COURSE TRUCTER				331 4.32
OFFICE OF SCHOOL TRUSTEE		Tom TAO		154 2.01
VOTE FOR 7				488 6.36
Janice BEECROFT (BFC) 445	6.95	James WANG (BCA)		514 6.70
Ron BURTON (BCA) 619	9.67			439 5.73
Katrina CHEN (BCA) 614				
		Total		7667
Meiling CHIA (BCA)		Over Votes		24
Larry HAYES (BCA) 596	9.31	Under Votes		1837
Elias ISHAK	2.41			
Heather LEUNG (BFC) 414	6.47			
Baljinder K. NARANG (BCA) 459		Bonsor Park		
The second secon				
	6.98	VOTE FOR 1		
Maria A. PARENTE (BFC) 447	6.98	Yes		804 88.84
Ben SEEBARAN (BFC)	5.08	No		101 11.16
Keith TONG (BFC)	5.86			905
Gary WONG (BCA)	9.08	Over Votes		
				1
	6.87	Under Votes		285
Total 6401				
Over Votes 42				
Under Votes		Cottonwood		
		VOTE FOR 1		
				001 06 40
				821 86.42
		No		129 13.58
		Total		950
		Over Votes		0
		Under Votes		241
				- (+
		Stride		
		VOTE FOR 1		
		Yes		799 85.55
		No		135 14.45
		Tabal		
		Total		934
		Over Votes		0
		Under Votes		257
		Westridge		
		——————————————————————————————————————		
		VOTE FOR 1		
		Yes		815 87.07
		No		121 12.93
		Total		936
		Over Votes		0
		Under Votes		255

City of Burnaby 2014 Local Government Election Saturday, November 15, 2014

OFFICIAL RESULTS

Run Date:11/19/14 11:46 AM

REPORT-EL30

PAGE 0006-02

0006 Alpha Secondary

									VOTES	PERCENT
Willi										
VOTE	FUR	Ţ								
Yes			٠						922	91.65
No.									84	8.35
		To	tal						1006	
0	ver								0	
	der								185	

City of Burnaby 2014 Local Government Election Saturday, November 15, 2014

OFFICIAL RESULTS

REPORT-EL30

PAGE 0007-01

Run Date:11/19/14 11:46 AM

Nan Baccilli 15/17 II. 10 /W		KEPUKI-ELSU	PAGE 0007-01
0007 Brentwood Mall	OCAL T		
REGISTERED VOTERS - TOTAL	OFFICE OF COUNCILLOR VOTE FOR 8		VOTES PERCENT
Sylvia GUNG. . <t< td=""><td>Sav DHALIWAL (BCA)</td><td></td><td>2108 8.98 1097 4.67 1749 7.45 1140 4.86 1032 4.40 669 2.85 2056 8.76 1955 8.33 1907 8.12 216 .92 930 3.96 833 3.55 1826 7.78</td></t<>	Sav DHALIWAL (BCA)		2108 8.98 1097 4.67 1749 7.45 1140 4.86 1032 4.40 669 2.85 2056 8.76 1955 8.33 1907 8.12 216 .92 930 3.96 833 3.55 1826 7.78
Katrina CHEN (BCA)	Tom TAO		972 4.14 292 1.24 1761 7.50 1676 7.14 1255 5.35 23474 24 4286
Heather LEUNG (BFC) 1126 Baljinder K. NARANG (BCA) 1625 Harman S. PANDHER (BCA) 1557 Maria A. PARENTE (BFC) 1188 Ben SEEBARAN (BFC) 870 Keith TONG (BFC) 943 Gary WONG (BCA) 1911 Franca ZUMPANO (BFC) 1192 Total 19883	5.66 8.17 Bonsor Park 7.83 VOTE FOR 1 5.97 Yes		244 8.81 2770
Over Votes	Cottonwood VOTE FOR 1 Yes		2553 90.15 279 9.85 2832 0 641
	Stride VOTE FOR 1 Yes		2486 89.10 304 10.90 2790 0 683
	Westridge VOTE FOR 1 Yes		2476 88.94 308 11.06 2784 0 689

City of Burnaby 2014 Local Government Election Saturday, November 15, 2014 OFFICIAL RESULTS

REPORT-EL30

PAGE 0007-02

Run Date:11/19/14 11:46 AM

0007 Brentwood Mall

VOTES PERCENT

Willingdon VOTE FOR 1

City of Burnaby 2014 Local Government Election Saturday, November 15, 2014

OFFICIAL RESULTS

Run Date:11/19/14 11:46 AM REPORT-EL30 PAGE 0008-01

	(III 2000 01
0008 Burnaby North Secondary	
VOTES PERCENT	VOTES PERCENT
REGISTERED VOTERS - TOTAL 0	
BALLOTS CAST - TOTAL 905	OFFICE OF COUNCILLOR
	VOTE FOR 8
OFFICE OF MANOR	Pietro CALENDINO (BCA) 535 8.86
OFFICE OF MAYOR	Jason CHAN (BFC) 296 4.90
VOTE FOR 1	Sav DHALIWAL (BCA)
Helen Hee Soon CHANG	Linda HANCOTT (BFC)
6.1 (0000	Matthew V. HARTNEY (BFC)
Sylvia GUNG	Shakila JEYACHANDRAN (BFC) 182 3.01 Dan JOHNSTON (BCA) 498 8.25
Daren HANCOTT (BFC)	Dan JOHNSTON (BCA)
Allen HUTTON	Anne KANG (BCA) 474 7.85
Total 887	Jeff KUAH
Over Votes	Nick KVENICH (BFC)
Under Votes	Charter LAU (BFC)
	Paul McDONELL (BCA) 452 7.48
	Ray POWER (BFC)
OFFICE OF SCHOOL TRUSTEE	Tom TAO 98 1.62
VOTE FOR 7	Nick VOLKOW (BCA) 435 7.20
Janice BEECROFT (BFC)	James WANG (BCA) 430 7.12
Ron BURTON (BCA) 529 10.54	Helen WARD (BFC) 328 5.43
Katrina CHEN (BCA) 498 9.92	Total 6039
Meiling CHIA (BCA) 417 8.31 Larry HAYES (BCA) 504 10.04	Over Votes
Larry HAYES (BCA) 504 10.04 Elias ISHAK 98 1.95	Under Votes
Heather LEUNG (BFC) 294 5.86	
Baljinder K. NARANG (BCA) 392 7.81	Bonsor Park
Harman S. PANDHER (BCA)	VOTE FOR 1
Maria A. PARENTE (BFC)	Yes 667 89.41
Ben SEEBARAN (BFC) 236 4.70	No
Keith TONG (BFC) 268 5.34	Total 746
Gary WONG (BCA) 479 9.54	Over Votes 1
Franca ZUMPANO (BFC) 294 5.86	Under Votes 158
Total 5021	
Over Votes	O-11.
Under Votes 1293	Cottonwood VOTE FOR 1
	Yes
	Total
	Over Votes
	Under Votes
	Stride
	VOTE FOR 1
	Yes 654 87.20
	No
	Total
	Over Votes
	Under Votes 155
	Westridge
	VOTE FOR 1
	Yes 676 88.14
	No
	Total
	Over Votes
	Under Votes

City of Burnaby 2014 Local Government Election Saturday, November 15, 2014

OFFICIAL RESULTS

REPORT-EL30

PAGE 0008-02

Run Date:11/19/14 11:46 AM

0008 Burnaby North Secondary

City of Burnaby 2014 Local Government Election Saturday, November 15, 2014

OFFICIAL RESULTS

Run Date:11/19/14 11:46 AM REPORT-EL30 PAGE 0009-01

REGISTERED VOTERS - TOTAL	
OFFICE OF MAYOR	VOTE FOR 8 Pietro CALENDINO (BCA)
OFFICE OF MAYOR VOTE FOR 1	Jason CHAN (BFC) 306 5.40 Sav DHALIWAL (BCA) 409 7.22
Helen Hee Soon CHANG	
Derek CORRIGAN (BCA) 525	
Sylvia GUNG 8	8 .94 Shakila JEYACHANDRAN (BFC) 192 3.39
Raj GUPTA 9	
Daren HANCOTT (BFC)	
Allen HUTTON	
Over Votes	101
Under Votes 9	
	Paul McDONELL (BCA)
OFFICE OF COURSE TRUSTED	Ray POWER (BFC)
OFFICE OF SCHOOL TRUSTEE	Tom TAO
VOTE FOR 7 Janice BEECROFT (BFC)	Nick VOLKOW (BCA)
Janice BEECROFT (BFC)	
Katrina CHEN (BCA)	3105
Meiling CHIA (BCA)	
Larry HAYES (BCA) 437	
Elias ISHAK 106	6 2.23
Heather LEUNG (BFC)	
Baljinder K. NARANG (BCA)	
Harman S. PANDHER (BCA)	
Ben SEEBARAN (BFC)	
Keith TONG (BFC)	3.22
Gary WONG (BCA) 424	
Franca ZUMPANO (BFC)	
Total 4754	
Over Votes	
Under Votes 1266	6 Cottonwood VOTE FOR 1
	Yes 604 88.18
	No
	Total 685
	Over votes
	Under Votes 175
	Stride
	VOTE FOR 1
	Yes
	No
	Over Votes 0
	Under Votes
	Westridge
	VOTE FOR 1 Yes
	No
	Total 691
	Over Votes 0
	Under Votes 170

City of Burnaby 2014 Local Government Election Saturday, November 15, 2014

OFFICIAL RESULTS

Run Date:11/19/14 11:46 AM

REPORT-EL30

PAGE 0009-02

0009 P	Parkcrest	Elementary
--------	-----------	------------

							- J							VOTES	PERCENT
Willingdon VOTE FOR 1															
VUIE	FUR	T													
Yes														650	91.04
No.														64	8.96
		Tot	tal											714	
C)ver	Vot	tes											0	
Ur	ider	Vot	tes											147	

City of Burnaby 2014 Local Government Election Saturday, November 15, 2014

OFFICIAL RESULTS

Run Date:11/19/14 11:46 AM REPORT-EL30 PAGE 0010-01

0010 Lochdale Community	VOTES PERCENT	VOTES PE	RCENT
REGISTERED VOTERS - TOTAL	0 700	OFFICE OF COUNCILLOR VOTE FOR 8	
OFFICE OF MAYOR VOTE FOR 1 Helen Hee Soon CHANG	_	Pietro CALENDINO (BCA) 396 Jason CHAN (BFC) 254 Sav DHALIWAL (BCA) 317 Linda HANCOTT (BFC) 285 Matthew V. HARTNEY (BFC) 251 Shakila JEYACHANDRAN (BFC) 170 Dan JOHNSTON (BCA) 373 Colleen JORDAN (BCA) 352 Anne KANG (BCA) 324 Jeff KUAH 51 Nick KVENICH (BFC) 232 Charter LAU (BFC) 204 Paul McDONELL (BCA) 344	8.32 5.34 6.66 5.99 5.27 3.57 7.83 7.39 6.81 1.07 4.87 4.28 7.23
OFFICE OF SCHOOL TRUSTEE VOTE FOR 7 Janice BEECROFT (BFC)	291 7.28 408 10.20 359 8.98 291 7.28 376 9.40 99 2.48 259 6.48 288 7.20 280 7.00 294 7.35	Ray POWER (BFC) 264 Tom TAO 64 Nick VOLKOW (BCA) 308 James WANG (BCA) 293 Helen WARD (BFC) 279 Total 4761 Over Votes 8 Under Votes 831 Bonsor Park VOTE FOR 1 Yes 512	5.55 1.34 6.47 6.15 5.86
Ben SEEBARAN (BFC)	219 5.48 229 5.73 342 8.55 265 6.63 4000	No	10.02
·			86.99 13.01
			85.71 14.29
		Westridge VOTE FOR 1 Yes	91.72 8.28

City of Burnaby 2014 Local Government Election Saturday, November 15, 2014

OFFICIAL RESULTS

REPORT-EL30

PAGE 0010-02

Run Date:11/19/14 11:46 AM

0010 Lochdale Community

						•								VOTES	PERCENT
Willi VOTE															
	·													ECE	02 47
	•	•	•	•	•	•	•	•	٠	•	•	•	•	565	92.47
No.														46	7.53
		To:	tal											611	
0	ver	Vo	tes											0	
Un	der	Vo	tes											89	

City of Burnaby 2014 Local Government Election Saturday, November 15, 2014

OFFICIAL RESULTS

Over Votes

0

138

Saturday, November 15, 2014 Run Date:11/19/14 11:46 AM REPORT-EL30 PAGE 0011-01 0011 Sperling Elementary VOTES PERCENT VOTES PERCENT REGISTERED VOTERS - TOTAL 0 931 OFFICE OF COUNCILLOR VOTE FOR 8 Pietro CALENDINO (BCA) 536 8.42 OFFICE OF MAYOR Jason CHAN (BFC) 313 4.92 VOTE FOR 1 Sav DHALIWAL (BCA) 451 7.09 Helen Hee Soon CHANG. Linda HANCOTT (BFC) 2.17 338 5.31 Derek CORRIGAN (BCA). 628 Matthew V. HARTNEY (BFC) 68.11 302 4.75 Sylvia GUNG. Shakila JEYACHANDRAN (BFC). 5 . 54 191 3.00 Dan JOHNSTON (BCA) 6 .65 532 8.36 Daren HANCOTT (BFC) Colleen JORDAN (BCA). 246 26.68 486 7.64 Allen HUTTON Anne KANG (BCA) 17 1.84 502 7.89 Total 922 Jeff KUAH 66 1.04 Nick KVENICH (BFC) 0 280 4.40 9 Charter LAU (BFC). 263 4.13 Paul McDONELL (BCA) 475 7 47 298 4.68 OFFICE OF SCHOOL TRUSTEE 83 1.30 VOTE FOR 7 Nick VOLKOW (BCA). 448 7.04 Janice BEECROFT (BFC) 6.86 367 431 6.77 538 10.05 Helen WARD (BFC) 368 5.78 Katrina CHEN (BCA) 496 9.27 Total 6363 Meiling CHIA (BCA) 406 7.59 0 Larry HAYES (BCA). 521 9.74 1085 114 2.13 Heather LEUNG (BFC) 353 6.60 Baljinder K. NARANG (BCA) 393 7.34 Bonsor Park Harman S. PANDHER (BCA). 398 VOTE FOR 1 7.44 Maria A. PARENTE (BFC) 348 6.50 89.38 282 5.27 80 10.62 Keith TONG (BFC) 297 5.55 Total 753 496 9.27 Over Votes 0 Franca ZUMPANO (BFC). 342 6.39 178 Total 5351 0 1166 Cottonwood VOTE FOR 1 Yes 697 88.34 92 11.66 Total 789 Over Votes 1 141 Stride VOTE FOR 1 Yes 682 87.55 No. 97 12.45 Total 779 Over Votes n Under Votes 152 Westridge VOTE FOR 1 Yes 707 89.16 No. 86 10.84 793

City of Burnaby 2014 Local Government Election Saturday, November 15, 2014

OFFICIAL RESULTS

REPORT-EL30

PAGE 0011-02

Run Date:11/19/14 11:46 AM

0011 Sperling Elementary

				 	 ,			1	VOTES	PERCENT
Willi VOTE										
									738	91.11
No.									72	8.89
		Tot							810	
	ver			•					0	
Un	der	Vot	29						121	

City of Burnaby 2014 Local Government Election Saturday, November 15, 2014

OFFICIAL RESULTS

Run Date:11/19/14 11:46 AM REPORT-EL30 PAGE 0012-01 0012 Forest Grove Elementary VOTES PERCENT VOTES PERCENT REGISTERED VOTERS - TOTAL 0 BALLOTS CAST - TOTAL. 920 OFFICE OF COUNCILLOR VOTE FOR 8 Pietro CALENDINO (BCA) 10.12 OFFICE OF MAYOR Jason CHAN (BFC) 172 2.72 VOTE FOR 1 Sav DHALIWAL (BCA) 9.89 Helen Hee Soon CHANG. q .98 Linda HANCOTT (BFC) 199 3.15 Derek CORRIGAN (BCA). 749 81.86 Matthew V. HARTNEY (BFC) 2.86 .87 Ω Shakila JEYACHANDRAN (BFC). 136 2.15 Dan JOHNSTON (BCA) ર .33 639 10.11 Daren HANCOTT (BFC) Colleen JORDAN (BCA). 132 14.43 626 9.90 Anne KANG (BCA) 14 1.53 605 9.57 Total 915 42 .66 Over Votes Nick KVENICH (BFC) n 143 2.26 Charter LAU (BFC). 5 127 2.01 Paul McDONELL (BCA) 615 9.73 Ray POWER (BFC) 163 2.58 OFFICE OF SCHOOL TRUSTEE 45 .71 Nick VOLKOW (BCA). VOTE FOR 7 594 9.40 Janice BEECROFT (BFC) James WANG (BCA) 244 4.55 539 8.53 Helen WARD (BFC) 685 12.77 231 3.65 Katrina CHEN (BCA) Total 609 11.35 6322 Meiling CHIA (BCA) 538 10.03 0 Under Votes 628 11.70 1038 Elias ISHAK. 1.88 101 Heather LEUNG (BFC) 188 3.50 Baljinder K. NARANG (BCA) 547 10.19 Bonsor Park Harman S. PANDHER (BCA). 541 VOTE FOR 1 10.08 Maria A. PARENTE (BFC) 217 4.04 93.24 772 Ben SEEBARAN (BFC) 162 3.02 No. 56 6.76 Keith TONG (BFC) 143 Total 2.66 828 Over Votes 567 10.57 0 196 3.65 5366 0 1074 Cottonwood VOTE FOR 1 Yes 799 93.23 58 6.77 857 0 Stride VOTE FOR 1 785 92.68 No. 62 7.32 847 0 73 Westridge VOTE FOR 1 787 92.59 63 7.41 850 0 Under Votes 70

City of Burnaby 2014 Local Government Election Saturday, November 15, 2014

VOTES PERCENT

OFFICIAL RESULTS

Run Date:11/19/14 11:46 AM

REPORT-EL30

PAGE 0012-02

Will	ing	do	on								
VOTE	F0	R	1								
Yes										801	93.79
No.										53	6.21
			To	tal						854	
	0ve	r	Vo	tes						0	
U	Inde	r	Vo	tes						66	

City of Burnaby 2014 Local Government Election Saturday November 15 2014

OFFICIAL RESULTS

Total

Over Votes

616

1

89

Saturday, November 15, 2014 Run Date:11/19/14 11:46 AM REPORT-EL30 PAGE 0013-01 0013 Stoney Creek School VOTES PERCENT VOTES PERCENT REGISTERED VOTERS - TOTAL 0 706 OFFICE OF COUNCILLOR VOTE FOR 8 Pietro CALENDINO (BCA) 443 9 29 OFFICE OF MAYOR Jason CHAN (BFC) 167 3.50 Sav DHALIWAL (BCA) VOTE FOR 1 422 8.85 Helen Hee Soon CHANG. 23 3.30 207 4.34 Derek CORRIGAN (BCA). 520 74.61 184 3.86 Shakila JEYACHANDRAN (BFC).57 4 131 2.75 6 .86 Dan JOHNSTON (BCA) 435 9.12Daren HANCOTT (BFC) Colleen JORDAN (BCA). 118 16.93 420 8.81 Anne KANG (BCA) 26 3.73 393 8.24 Total 697 48 1.01 Over Votes 0 159 3.33 9 Charter LAU (BFC). 129 2.70 Paul McDONELL (BCA) 417 8.74 Ray POWER (BFC) 196 4.11 OFFICE OF SCHOOL TRUSTEE 51 1.07 Nick VOLKOW (BCA). VOTE FOR 7 400 8.39 Janice BEECROFT (BFC) 243 5.95 James WANG (BCA) 339 7.11 Helen WARD (BFC) 472 11.55 229 4.80 Katrina CHEN (BCA) Total 420 10.28 4770 Meiling CHIA (BCA) 338 8.27 16 Larry HAYES (BCA). 467 Under Votes 11.43 862 79 1.93 Heather LEUNG (BFC) 188 4.60 Baljinder K. NARANG (BCA) 392 9.59 Bonsor Park Harman S. PANDHER (BCA). 374 9.15 VOTE FOR 1 Maria A. PARENTE (BFC) 184 4.50 Yes 586 95.75 Ben SEEBARAN (BFC) 185 4.53 26 4.25 Keith TONG (BFC) 136 3.33 612 417 10.20 1 Franca ZUMPANO (BFC). 192 4.70 93 Total 4087 Over Votes 14 841 Cottonwood VOTE FOR 1 Yes 94.01 No. 5.99 Total 634 0 72 Stride VOTE FOR 1 Yes 92.25 48 7.75 Total 619 Over Votes n Under Votes 87 Westridge VOTE FOR 1 Yes 579 93.99 37 6.01

City of Burnaby 2014 Local Government Election Saturday, November 15, 2014

OFFICIAL RESULTS

REPORT-EL30

PAGE 0013-02

Run Date:11/19/14 11:46 AM

0013 Stoney Creek School

VOTES PERCENT

Willingo VOTE FOR		1							
Yes .								589	94.24
No								36	5.76
	Ţ	otal						625	
0ve	٠ ٧	otes						0	
Unde	r V	otes						81	

City of Burnaby 2014 Local Government Election Saturday, November 15, 2014

OFFICIAL RESULTS

Run Date:11/19/14 11:46 AM	Saturday, November	15, 2014	REPORT-EL30	PAGE 0014-01
0014 Cascade Heights Elementary	DEDCENT			NOTES DEPOSIT
REGISTERED VOTERS - TOTAL 0	PERCENT			VOTES PERCENT
BALLOTS CAST - TOTAL. 1264 OFFICE OF MAYOR VOTE FOR 1 53 Helen Hee Soon CHANG. 53 Derek CORRIGAN (BCA). 894 Sylvia GUNG. 6 Raj GUPTA 34 Daren HANCOTT (BFC) 237 Allen HUTTON 25 Total 1249 Over Votes 0 Under Votes 15	4.24 71.58 .48 2.72 18.98 2.00	Sav DHALIWAL (BCA) Linda HANCOTT (BFC)		757 8.96 370 4.38 686 8.12 417 4.94 336 3.98 238 2.82 750 8.88 711 8.42 699 8.27 79 .94 283 3.35 310 3.67 700 8.29 332 3.93
OFFICE OF SCHOOL TRUSTEE VOTE FOR 7 Janice BEECROFT (BFC)	6.53 10.65 10.07 8.22 10.38 2.55 5.39 8.81 8.28	Tom TAO		114 1.35 627 7.42 598 7.08 441 5.22 8448 0 1664
Maria A. PARENTE (BFC) 404 Ben SEEBARAN (BFC) 299 Keith TONG (BFC) 327 Gary WONG (BCA) 673 Franca ZUMPANO (BFC) 374 Total 7137 Over Votes 0 Under Votes 1711	5.66 4.19 4.58 9.43 5.24	Yes	· · · · · · · · · · · · · · · · · · ·	904 91.96 79 8.04 983 1 280
onder votes		Cottonwood VOTE FOR 1 Yes No Total Over Votes Under Votes		894 89.58 104 10.42 998 0 266
		Stride VOTE FOR 1 Yes	 	881 89.71 101 10.29 982 0 282
		Westridge VOTE FOR 1 Yes		866 88.19 116 11.81 982 0 282

City of Burnaby 2014 Local Government Election Saturday, November 15, 2014

OFFICIAL RESULTS

REPORT-EL30

PAGE 0014-02

Run Date:11/19/14 11:46 AM

0014 Cascade Heights Elementary

City of Burnaby 2014 Local Government Election Saturday, November 15, 2014

OFFICIAL RESULTS

Run Date:11/19/14 11:46 AM	Saturday, November 15, 2014	REPORT-EL30	PAGE 0015-01
0015 Shadbolt Centre			
VOTES REGISTERED VOTERS - TOTAL	PERCENT OFFICE OF COUNCILLOR		VOTES PERCENT
OFFICE OF MAYOR VOTE FOR 1 Helen Hee Soon CHANG. 62 Derek CORRIGAN (BCA). 1365 Sylvia GUNG. 9 Raj GUPTA 29 Daren HANCOTT (BFC) 412 Allen HUTTON 44 Total 1921 Over Votes 3 Under Votes 32	3.23 Linda HANCOTT (BFC) 71.06 Matthew V. HARTNEY (BFC)47 Shakila JEYACHANDRAN (BFC). 1.51 Dan JOHNSTON (BCA) 21.45 Colleen JORDAN (BCA) 2.29 Anne KANG (BCA) Jeff KUAH Nick KVENICH (BFC) Charter LAU (BFC) Paul McDONELL (BCA)		1142 8.63 570 4.31 1079 8.15 662 5.00 588 4.44 384 2.90 1161 8.77 1087 8.21 1062 8.02 115 .87 508 3.84 463 3.50 1033 7.80 559 4.22
OFFICE OF SCHOOL TRUSTEE VOTE FOR 7 Janice BEECROFT (BFC)	Tom TAO		155 1.17 1007 7.61 967 7.30 697 5.26 13239 56
Harman S. PANDHER (BCA). 936 Maria A. PARENTE (BFC). 647 Ben SEEBARAN (BFC). 544 Keith TONG (BFC). 530 Gary WONG (BCA). 1077 Franca ZUMPANO (BFC). 672 Total. 11294 Over Votes. 21	8.29 VOTE FOR 1 5.73 Yes		1562 93.87 102 6.13 1664 1 291
Under Votes	Cottonwood VOTE FOR 1 Yes		1552 92.33 129 7.67 1681 0 275
	Stride VOTE FOR 1 Yes		1550 92.43 127 7.57 1677 0 279
	Westridge VOTE FOR 1 Yes		1517 91.17 147 8.83 1664 2 290

City of Burnaby 2014 Local Government Election Saturday, November 15, 2014

OFFICIAL RESULTS

REPORT-EL30

PAGE 0015-02

Run Date:11/19/14 11:46 AM

0015 Shadbolt Centre

				 					VOTES	PERCENT
Willi VOTE										
Yes	-								1613	93.83
No.									106	6.17
		Tot	tal						1719	
0	ver	Vot	tes						0	
Un	der	Vot	tes						237	

City of Burnaby 2014 Local Government Election Saturday November 15, 2014

OFFICIAL RESULTS

Over Votes

Under Votes

٥

123

Saturday, November 15, 2014 Run Date:11/19/14 11:46 AM REPORT-EL30 PAGE 0016-01 0016 Seaforth Elementary VOTES PERCENT VOTES PERCENT REGISTERED VOTERS - TOTAL 0 BALLOTS CAST - TOTAL. 822 OFFICE OF COUNCILLOR VOTE FOR 8 Pietro CALENDINO (BCA) 431 7.88 OFFICE OF MAYOR Jason CHAN (BFC) 295 5.39 VOTE FOR 1 Sav DHALIWAL (BCA) 449 8.21 Linda HANCOTT (BFC) 20 2.47 317 5.80 492 60.67 286 5.23 7 .86 201 3.68 13 1.60 Dan JOHNSTON (BCA) 422 7.72 Daren HANCOTT (BFC) 267 32.92 Colleen JORDAN (BCA). 7.06 386 Anne KANG (BCA) 12 1.48 385 7.04 Total 811 54 . 99 1 273 4.99 10 Charter LAU (BFC). 245 4.48 Paul McDONELL (BCA) 368 6.73 Ray POWER (BFC) 274 5.01 OFFICE OF SCHOOL TRUSTEE 62 1.13 VOTE FOR 7 360 6.58 Janice BEECROFT (BFC) 336 7.33 James WANG (BCA) 350 6.40 Helen WARD (BFC) 443 9.67 311 5.69 Katrina CHEN (BCA) 8.71 Total 5469 Meiling CHIA (BCA) 331 7.22 8 Larry HAYES (BCA). 415 9.06 1099 91 1.99 Heather LEUNG (BFC) 6.94 Baljinder K. NARANG (BCA) 337 7.35 Bonsor Park Harman S. PANDHER (BCA). 336 VOTE FOR 1 7.33 Maria A. PARENTE (BFC) 326 7.11 633 91.21 Ben SEEBARAN (BFC) 274 5.98 No. 61 8.79 Keith TONG (BFC) 275 6.00 Total 694 Over Votes 389 8.49 0 Franca ZUMPANO (BFC). 313 6.83 128 Total 4583 Ω 1171 Cottonwood VOTE FOR 1 Yes 89.42 75 10.58 Total 709 Over Votes 0 Under Votes Stride VOTE FOR 1 626 89.43 74 10.57 700 Over Votes 0 Under Votes 122 Westridge VOTE FOR 1 Yes 88.13 616 No. 83 11.87 Total 699

City of Burnaby 2014 Local Government Election Saturday, November 15, 2014

OFFICIAL RESULTS

REPORT-EL30

PAGE 0016-02

Run Date:11/19/14 11:46 AM

0016 Seaforth Elementary

VOTES PERCENT

Willi VOTE		on 1								
Yes									652	90.81
No.									66	9.19
		To	tal						718	
()ver	Vot	tes						0	
Ur	nder	Vo	tes						104	

City of Burnaby 2014 Local Government Election Saturday, November 15, 2014

OFFICIAL RESULTS

0017 Lougheed Mall	VOTES	PERCENT	VOTES PERCENT
REGISTERED VOTERS - TOTAL	. 0 . 2513)	OFFICE OF COUNCILLOR
OFFICE OF MAYOR VOTE FOR 1 Helen Hee Soon CHANG	. 129 . 1737 . 23 . 34 . 488 . 69 . 2480 . 2	70.04 .93 .1.37 .3 19.68 .2.78	VOTE FOR 8 Pietro CALENDINO (BCA) 1462 8.87 Jason CHAN (BFC) 666 4.04 Sav DHALIWAL (BCA) 1312 7.96 Linda HANCOTT (BFC) 814 4.94 Matthew V. HARTNEY (BFC) 687 4.17 Shakila JEYACHANDRAN (BFC) 457 2.77 Dan JOHNSTON (BCA) 1491 9.05 Colleen JORDAN (BCA) 1454 8.83 Anne KANG (BCA) 1338 8.12 Jeff KUAH 155 .94 Nick KVENICH (BFC) 582 3.53 Charter LAU (BFC) 526 3.19 Paul McDONELL (BCA) 1380 8.38
OFFICE OF SCHOOL TRUSTEE VOTE FOR 7 Janice BEECROFT (BFC) Ron BURTON (BCA) Katrina CHEN (BCA) Meiling CHIA (BCA) Larry HAYES (BCA) Elias ISHAK Heather LEUNG (BFC)	. 905 . 1570 . 1424 . 1150 . 1483 . 363	11.26 10.22 8.25 10.64 2.60	Ray POWER (BFC) 633 3.84 Tom TAO 203 1.23 Nick VOLKOW (BCA) 1262 7.66 James WANG (BCA) 1191 7.23 Helen WARD (BFC) 861 5.23 Total 16474 Over Votes 40 Under Votes 3590
Baljinder K. NARANG (BCA) Harman S. PANDHER (BCA) Maria A. PARENTE (BFC) Ben SEEBARAN (BFC) Keith TONG (BFC) Gary WONG (BCA) Franca ZUMPANO (BFC) Total	. 1181 . 1131 . 757 . 582 . 594 . 1349 . 693 . 13939	8.47 8.11 5.43 4.18 4.26 9.68 4.97	Bonsor Park VOTE FOR 1 Yes
Under Votes	. 3631		Cottonwood VOTE FOR 1 Yes
			Stride VOTE FOR 1 Yes
			Westridge VOTE FOR 1 Yes

City of Burnaby 2014 Local Government Election Saturday, November 15, 2014

OFFICIAL RESULTS

REPORT-EL30

PAGE 0017-02

Run Date:11/19/14 11:46 AM

0017 Lougheed Mall

VOTES PERCENT

Willi	ingdo	on								
VOTE	FOR	1								
Yes									1993	92.27
No.										7.73
)ver								0	
Ur	ıder	Vot	tes						353	

City of Burnaby 2014 Local Government Election Saturday, November 15, 2014

OFFICIAL RESULTS

REPORT-EL30

PAGE 0018-01

Null Dute: 11/15/14 11:40 All	KEPUKI-ELSU PAGE UU18-U
0018 Inman Elementary	
VOTES PERCENT	VOTES PERCENT
REGISTERED VOTERS - TOTAL	OFFICE OF COUNCIL OR
BALLOTS CAST - TOTAL 836	OFFICE OF COUNCILLOR
	VOTE FOR 8
OFFICE OF MAYOR	Pietro CALENDINO (BCA)
VOTE FOR 1	Jason CHAN (BFC)
Helen Hee Soon CHANG 28 3.39	Sav DHALIWAL (BCA) 407 7.26 Linda HANCOTT (BFC) 296 5.28
Derek CORRIGAN (BCA)	14
Sylvia GUNG	CL LIZ JEVACUANDRAN (DEC)
Raj GUPTA	Shakita JEYACHANDRAN (BFC) 184 3.28 Dan JOHNSTON (BCA) 451 8.04
Daren HANCOTT (BFC)	Colleen JORDAN (BCA)
Allen HUTTON	Anne KANG (BCA)
Total 825	Jeff KUAH
Over Votes 0	Nick KVENICH (BFC)
Under Votes	Charter LAU (BFC)
	Paul McDONELL (BCA) 410 7.31
	Ray POWER (BFC)
OFFICE OF SCHOOL TRUSTEE	Tom TAO
VOTE FOR 7	Nick VOLKOW (BCA)
Janice BEECROFT (BFC) 343 7.23	James WANG (BCA)
Ron BURTON (BCA) 465 9.81	Helen WARD (BFC) 311 5.55
Katrina CHEN (BCA) 447 9.43	Total 5608
Meiling CHIA (BCA) 357 7.53	Over Votes 0
Larry HAYES (BCA) 450 9.49	Under Votes 1080
Elias ISHAK	
Heather LEUNG (BFC)	
Baljinder K. NARANG (BCA)	Bonsor Park
Harman S. PANDHER (BCA)	VOTE FOR 1
Maria A. PARENTE (BFC) 299 6.31 Ben SEEBARAN (BFC)	Yes
K 111 TONG (DEG)	No
0	Total
Franca ZUMPANO (BFC)	Over Votes
Total 4742	onder votes
Over Votes 0	
Under Votes	Cottonwood
	VOTE FOR 1
	Yes 625 86.57
	No
	Total 722
	Over Votes 0
	Under Votes
	Stride
	VOTE FOR 1
	Yes 627 87.33
	No
	Total
	Over Votes
	Under Votes
	Westridge
	VOTE FOR 1
	Yes 617 86.17
	No
	Total 716
	Over Votes 0
	Under Votes

City of Burnaby 2014 Local Government Election Saturday, November 15, 2014

OFFICIAL RESULTS

REPORT-EL30

PAGE 0018-02

Run Date:11/19/14 11:46 AM

0018 Inman Elementary

						•				VOTES	PERCENT
Will	in	gdo	on								
VOTE	F	0R	1								
Yes										669	90.41
No.										71	9.59
			To	tal						740	
	0ν	er	No.	tes						0	
Ų	nd	er	۷o.	tes						96	

City of Burnaby 2014 Local Government Election Saturday, November 15, 2014

OFFICIAL RESULTS

Run Date:11/19/14 11:46 AM REPORT-EL30 PAGE 0019-01

0019 Chaffey-Burke Elementary		
VOTES REGISTERED VOTERS - TOTAL 0	PERCENT	VOTES PERCENT
BALLOTS CAST - TOTAL	OFFICE OF COUNCILLOR	
OFFICE OF MAYOR VOTE FOR 1	VOTE FOR 8 Pietro CALENDINO (BCA) Jason CHAN (BFC) Sav DHALIWAL (BCA)	. 377 7.16 . 300 5.70 . 354 6.72
Helen Hee Soon CHANG 40	5.28 Linda HANCOTT (BFC)	. 315 5.98
Derek CORRIGAN (BCA)		. 288 5.47
Raj GUPTA 6		. 210 3.99 . 397 7.54
Daren HANCOTT (BFC)	31.53 Colleen JORDAN (BCA)	. 366 6.95
Allen HUTTON	7. 60.101411	. 377 7.16
Over Votes		. 57 1.08 . 271 5.15
Under Votes		. 265 5.03
	Paul McDONELL (BCA)	. 347 6.59
OFFICE OF SCHOOL TRUSTEE	Ray POWER (BFC)	. 283 5.38 . 71 1.35
VOTE FOR 7	TOM TAU	. 335 6.36
Janice BEECROFT (BFC)	7.97 James WANG (BCA)	. 328 6.23
Ron BURTON (BCA)	0.60	. 323 6.14
Meiling CHIA (BCA)		. 5264 . 0
Larry HAYES (BCA)	9.08 Under Votes	. 856
Elias ISHAK		
Baljinder K. NARANG (BCA)		
Harman S. PANDHER (BCA) 291	6.63 VOTE FOR 1	
Maria A. PARENTE (BFC)	C 02	. 586 90.99
Ben SEEBARAN (BFC)		. 58 9.01 . 644
Gary WONG (BCA)		. 0
Franca ZUMPANO (BFC)		. 121
Total		
Under Votes	Cottonwood VOTE FOR 1	
	Yes	. 557 89.12 . 68 10.88
	Total	. 625
	Over Votes	. 0
	Under Votes	. 140
	Stride VOTE FOR 1	
	Yes	. 551 88.44
	No	. 72 11.56 . 623
	Over Votes	. 023
	Under Votes	. 142
	Westridge VOTE FOR 1	541 OC 00
	Yes	. 541 86.98 . 81 13.02
	Total	. 622
	Over Votes	. 0
	Under Votes	. 143

City of Burnaby 2014 Local Government Election Saturday, November 15, 2014 OFFICIAL RESULTS

REPORT-EL30

PAGE 0019-02

Run Date:11/19/14 11:46 AM

0019 Chaffey-Burke Elementary

City of Burnaby 2014 Local Government Election Saturday, November 15, 2014

OFFICIAL RESULTS

Run Date:11/19/14 11:46 AM REPORT-EL30 PAGE 0020-01

0020 Bonsor Recreation Complex				
VOTES PER	RCENT		VOTES	PERCENT
REGISTERED VOTERS - TOTAL 0 BALLOTS CAST - TOTAL	OFFICE OF COUNCILLOR			
BALLOTS CAST - TOTAL	OFFICE OF COUNCILLOR VOTE FOR 8			
	Pietro CALENDINO (BCA)		EOO	0.02
OFFICE OF MAYOR	Jason CHAN (BFC)		599 380	8.03 5.10
VOTE FOR 1	Sav DHALIWAL (BCA)		519	6.96
Helen Hee Soon CHANG 80	7 10		419	5.62
Derek CORRIGAN (BCA)	CC 10 Hall W HADTHEY (DEC)	 	351	4.71
Sylvia GUNG	1.51 Shakila JEYACHANDRAN (BFC).	 	235	3.15
	1.51 Dan JOHNSTON (BCA)	 	612	8.21
		 	598	8.02
Allen HUTTON	3.02 Anne KANG (BCA)	 	589	7.90
Total	Jeff KUAH		105	1.41
Over Votes	Nick KVENICH (BFC) Charter LAU (BFC)		296	3.97
onder votes	B 7 11 BOURT 1 (BOA)	 	302 561	4.05 7.52
	Ray POWER (BFC)		317	4.25
OFFICE OF SCHOOL TRUSTEE	Tom TAO	• •	132	1.77
VOTE FOR 7	N: L VOLVOIT (BOA)	 	490	6.57
Janice BEECROFT (BFC) 480	7 (7	 	511	6.85
Ron BURTON (BCA) 620	9.91 Helen WARD (BFC)	 	442	5.93
	10.20 Total		7458	
	7.59 Over Votes		8	
Larry HAYES (BCA) 604 Elias ISHAK	9.65 Under Votes	 	1646	
the state of the s	2.96 6.70			
	7.24 Bonsor Park			
Harman S. PANDHER (BCA)	6.92 VOTE FOR 1			
Maria A. PARENTE (BFC)	6.01 Yes	 	863	93.30
Ben SEEBARAN (BFC)	4.86 No		62	6.70
Keith TONG (BFC)	5.43 Total		925	• • • • • • • • • • • • • • • • • • • •
Gary WONG (BCA)	9.32 Over Votes	 	1	
Franca ZUMPANO (BFC)	5.55 Under Votes	 	213	
Total 6257				
Over Votes				
Under Votes 1709	Cottonwood			
	VOTE FOR 1		775	06.00
	Yes		775 117	86.88 13.12
	No	 	892	13.12
	Over Votes	 	1	
	Under Votes		246	
	Stride			
	VOTE FOR 1			00.55
	Yes		783	88.28
	No		104	11.72
	Total Over Votes		887 0	
	Under Votes		252	
	onder rotes . , , , ,	 • •	232	
	Westridge			
	VOTE FOR 1			
	Yes	 	749	85.21
	No		130	14.79
	Total		879	
	Over Votes		250	
	Under Votes	 	258	

City of Burnaby 2014 Local Government Election Saturday, November 15, 2014

OFFICIAL RESULTS

REPORT-EL30

PAGE 0020-02

Run Date:11/19/14 11:46 AM

0020 Bonsor Recreation Complex

VOTES PERCENT

Willingd VOTE FOR									
Yes .								815	89.76
No								93	10.24
	To	tal						908	
0ver	Vot	tes						0	
Under	Vot	tes						231	

City of Burnaby 2014 Local Government Election

OFFICIAL RESULTS

2	2014 Local Government Election		
Run Date:11/19/14 11:46 AM	Saturday, November 15, 2014	REPORT-EL30	PAGE 0021-01
0021 Metropolis at Metrotown	PERCENT		VOTES DEDCENT
REGISTERED VOTERS - TOTAL	OFFICE OF COUNCILLOR VOTE FOR 8		VOTES PERCENT
OFFICE OF MAYOR VOTE FOR 1 Helen Hee Soon CHANG	Sav DHALIWAL (BCA)		1603 7.42 1262 5.84 1337 6.19 1260 5.83 1046 4.84 666 3.08 1674 7.75 1617 7.48 1777 8.22 335 1.55 887 4.10 986 4.56 1520 7.03 932 4.31 473 2.19
VOTE FOR 7 Janice BEECROFT (BFC) 1355 Ron BURTON (BCA) 1717 Katrina CHEN (BCA) 1898 Meiling CHIA (BCA) 1506 Larry HAYES (BCA) 1660 Elias ISHAK 477 Heather LEUNG (BFC) 1358 Baljinder K NARANG (BCA) 1238 Harman S PANDHER (BCA) 1203 Maria A PARENTE (BFC) 1100 Ben SEEBARAN (BFC) 881	Nick VOLKOW (BCA)		1304 6.03 1654 7.65 1276 5.90 21609 96 5687 2406 89.64 278 10.36
Keith TONG (BFC) <td>6.15 Total</td> <td></td> <td>2684 4 736</td>	6.15 Total		2684 4 736
	Yes		2241 86.63 346 13.37 2587 5 832
	VOTE FOR 1 Yes		2251 86.88 340 13.12 2591 3 830
	Westridge VOTE FOR 1 Yes		2146 84.76 386 15.24 2532 3 889

City of Burnaby 2014 Local Government Election Saturday, November 15, 2014

OFFICIAL RESULTS

REPORT-EL30

PAGE 0021-02

Run Date:11/19/14 11:46 AM

0021 Metropolis at Metrotown

VOTES PERCENT

Will VOTE	_	on 1								
Yes									2357	88.61
No.									303	11.39
		To	tal						2660	
	Over								2	
Ur	nder	Vo.	tes	•					762	

City of Burnaby 2014 Local Government Election Saturday, November 15, 2014

OFFICIAL RESULTS

	Saturday, November 15, 2014		
Run Date:11/19/14 11:46 AM		REPORT-EL30	PAGE 0022-01
0022 Marlborough Elementary			
	PERCENT		VOTES DEDOCAT
	FERGLINI		VOTES PERCENT
BALLOTS CAST - TOTAL 1090	OFFICE OF COUNCILLOR		
	VOTE FOR 8		
	Pietro CALENDINO (BCA)		573 7.82
OFFICE OF MAYOR	3 OUAN (DEC)		374 5.11
VOTE FOR 1	C DULL TIME (DOAL)		
Helen Hee Soon CHANG 51	• 		
Sylvia GUNG	.93 Shakila JEYACHANDRAN (BFC).		
Raj GUPTA			586 8.00
Daren HANCOTT (BFC) 250	23.28 Colleen JORDAN (BCA),		556 7.59
Allen HUTTON	2.61 Anne KANG (BCA)		587 8.01
Total 1074	Jeff KUAH		91 1.24
Over Votes			
Under Votes			
14			
OFFICE OF COURSE TRUCTOR			
OFFICE OF SCHOOL TRUSTEE			
VOTE FOR 7	Nick VOLKOW (BCA)		503 6.87
Janice BEECROFT (BFC) 450	7.35 James WANG (BCA)		505 6.89
Ron BURTON (BCA) 583			
Katrina CHEN (BCA) 594	9.71 Total		
Meiling CHIA (BCA)	7.63 Over Votes		32
Larry HAYES (BCA) 587	9.59 Under Votes		1363
E3 : 701/4//	2.79		1303
Heather LEUNG (BFC)	6.23		
Baljinder K. NARANG (BCA) 473	7.73 Bonsor Park		
Harman S. PANDHER (BCA) 464	7.58 VOTE FOR 1		
Maria A. PARENTE (BFC) 370	6.05 Yes		828 92.10
Ben SEEBARAN (BFC)	5.31 No		71 7.90
Keith TONG (BFC)	5.29 Total		
Gary WONG (BCA) 545	8.91 Over Votes		
Franca ZUMPANO (BFC)	6.29 Under Votes		400
Total 6119	order votes		190
Over Votes			
Under Votes	Cottonwood		
	VOTE FOR 1		
	Yes		805 88.85
	No		101 11.15
	Total		906
	Over Votes		2
	Under Votes		182
		• • • •	
	C+nida		
	Stride		
	VOTE FOR 1		
	Yes		816 90.47
	No		86 9.53
	Total		902
	Over Votes		0
	Under Votes		188
			===
	Westridge		
	-		
	VOTE FOR 1		704 07 60
	Yes		784 87.60
	No		111 12.40
	Total		895
	Over Votes		0
	Under Votes		195

City of Burnaby 2014 Local Government Election Saturday, November 15, 2014

OFFICIAL RESULTS

REPORT-EL30

PAGE 0022-02

0022 Marlborough Elementary

Run Date:11/19/14 11:46 AM

			•	•		•				VOTES	PERCENT
Willi VOTE											
Yes									_	827	90.19
No.										90	9.81
		Tot					•			917	
	ver									0	
Un	der	Vot	es		_	_				173	

City of Burnaby 2014 Local Government Election Saturday, November 15, 2014

OFFICIAL RESULTS

Run Date:11/19/14 11:46 AM	Saturday,	November 15, 2014	REPORT-EL30	PAGE 0023-01
0023 Brantford Elementary	DEDCENT			VOTES PERSENT
REGISTERED VOTERS - TOTAL		OFFICE OF COUNCILLOR VOTE FOR 8		VOTES PERCENT
OFFICE OF MAYOR VOTE FOR 1 Helen Hee Soon CHANG	1.14 25.80 2.05	Pietro CALENDINO (BCA) Jason CHAN (BFC)		222 7.83 147 5.19 211 7.45 163 5.75 131 4.62 93 3.28 213 7.52 197 6.95 227 8.01 38 1.34 130 4.59 120 4.23 204 7.20 143 5.05
OFFICE OF SCHOOL TRUSTEE VOTE FOR 7 Janice BEECROFT (BFC)	7.64 9.31 9.18 7.93 8.60 2.34 6.51 7.26	Tom TAO		43 1.52 192 6.77 202 7.13 158 5.58 2834 0 678
Harman S. PANDHER (BCA). 171 Maria A. PARENTE (BFC). 157 Ben SEEBARAN (BFC). 129 Keith TONG (BFC). 155 Gary WONG (BCA). 214 Franca ZUMPANO (BFC). 162 Total. 2396 Over Votes. 0	7.14 6.55 5.38 6.47 8.93 6.76	VOTE FOR 1 Yes		332 93.00 25 7.00 357 0 82
Under Votes 677		Cottonwood VOTE FOR 1 Yes		320 87.43 46 12.57 366 0 73
		Stride VOTE FOR 1 Yes No Total Over Votes Under Votes		326 88.35 43 11.65 369 0 70
		Westridge VOTE FOR 1 Yes		313 88.42 41 11.58 354 0 85

City of Burnaby 2014 Local Government Election Saturday, November 15, 2014

OFFICIAL RESULTS

REPORT-EL30

PAGE 0023-02

Run Date:11/19/14 11:46 AM

0023 Brantford Elementary

VOTES PERCENT

Will VOTE			on 1								
Yes	3									323	89.72
No.										37	10.28
			Tot	tal						360	
	0	ver	Vo	tes						0	
ι	Jne	der	Vot	tes						79	

City of Burnaby 2014 Local Government Election

OFFICIAL RESULTS

2	2014 Local Government Election		
Run Date:11/19/14 11:46 AM	Saturday, November 15, 2014	REPORT-EL30	PAGE 0024-01
0024 Morley Elementary	PERCENT		VOTES PERCENT
REGISTERED VOTERS - TOTAL 651	OFFICE OF COUNCILLOR VOTE FOR 8		VOTES PERGENT
OFFICE OF MAYOR VOTE FOR 1 Helen Hee Soon CHANG. 15 Derek CORRIGAN (BCA). 407 Sylvia GUNG. 4 Raj GUPTA 17 Daren HANCOTT (BFC) 184 Allen HUTTON 14 Total 641 Over Votes 0 Under Votes 10 OFFICE OF SCHOOL TRUSTEE	Sav DHALIWAL (BCA)		321 7.57 233 5.50 302 7.12 249 5.87 222 5.24 153 3.61 318 7.50 302 7.12 307 7.24 37 .87 214 5.05 192 4.53 301 7.10 227 5.35 50 1.18
VOTE FOR 7 Janice BEECROFT (BFC) 271 Ron BURTON (BCA) 339 Katrina CHEN (BCA) 314 Meiling CHIA (BCA) 248 Larry HAYES (BCA) 326 Elias ISHAK 80 Heather LEUNG (BFC) 241 Baljinder K NARANG (BCA) 282 Harman S PANDHER (BCA) 265	Nick VOLKOW (BCA)		292 6.89 250 5.90 270 6.37 4240 8 960
Maria A. PARENTE (BFC) 250 Ben SEEBARAN (BFC) 200 Keith TONG (BFC) 204 Gary WONG (BCA) 314 Franca ZUMPANO (BFC) 237 Total 3571 Over Votes 0	7.00 Yes		494 88.69 63 11.31 557 0 94
Under Votes	Cottonwood VOTE FOR 1 Yes		480 86.80 73 13.20 553 0 98
	Stride VOTE FOR 1 Yes		497 89.55 58 10.45 555 0 96
	Westridge VOTE FOR 1 Yes		468 86.83 71 13.17 539 0 112

City of Burnaby 2014 Local Government Election Saturday, November 15, 2014

OFFICIAL RESULTS

REPORT-EL30

PAGE 0024-02

Run Date:11/19/14 11:46 AM

0024 Morley Elementary

VOTES PERCENT

Willi VOTE		on 1								
Yes									480	87.11
No.									71	12.89
			tal	-					551	
	ver								0	
Un	der	۷o:	tes						100	

City of Burnaby 2014 Local Government Election Saturday, November 15, 2014

OFFICIAL RESULTS

Run Date:11/19/14 11:46 AM	Saturday, November	15, 2014	REPORT-EL30	PAGE 0025-01
0025 Lakeview Elementary	DEDCENT			MOTEC BEDOEUT
REGISTERED VOTERS - TOTAL	PERCENT	OFFICE OF COUNCILLOR VOTE FOR 8		VOTES PERCENT
OFFICE OF MAYOR VOTE FOR 1 Helen Hee Soon CHANG. 17 Derek CORRIGAN (BCA) 296 Sylvia GUNG. 3 Raj GUPTA 7 Daren HANCOTT (BFC) 97 Allen HUTTON 8 Total 428 Over Votes 0 Under Votes 4	3.97 69.16 .70 1.64 22.66 1.87	Pietro CALENDINO (BCA) Jason CHAN (BFC)		238 8.39 132 4.65 255 8.99 158 5.57 116 4.09 70 2.47 259 9.13 222 7.83 240 8.46 25 .88 107 3.77 98 3.46 226 7.97 122 4.30
OFFICE OF SCHOOL TRUSTEE VOTE FOR 7 Janice BEECROFT (BFC)	6.50 10.59 10.10 7.28 9.61 2.29 5.73 8.96	Tom TAO		26 .92 203 7.16 200 7.05 139 4.90 2836 0
Harman S. PANDHER (BCA). 212 Maria A. PARENTE (BFC) 149 Ben SEEBARAN (BFC) 115 Keith TONG (BFC) 109 Gary WONG (BCA) 223 Franca ZUMPANO (BFC) 144 Total 2445 Over Votes 0	8.67 6.09 4.70 4.46 9.12 5.89	VOTE FOR 1 Yes		329 90.88 33 9.12 362 0 70
Under Votes		Cottonwood VOTE FOR 1 Yes		317 88.30 42 11.70 359 1 72
		Stride VOTE FOR 1 Yes	· · · · · · · · · · · · · · · · · · ·	331 92.20 28 7.80 359 0 73
		Westridge VOTE FOR 1 Yes	· · · · · · · · · · · · · · · · · · ·	307 87.46 44 12.54 351 0 81

City of Burnaby 2014 Local Government Election Saturday, November 15, 2014

OFFICIAL RESULTS

Run Date:11/19/14 11:46 AM

REPORT-EL30 PAGE 0025-02

0023	Lun	5 V I I	-W I	-16	iii.C11	Lai	y				VOTES	PERCENT
Willi VOTE	•											
Yes	•	,									325	89.53
No.	•										38	10.47
		To									363	
0	ver	Vo	tes								0	
Un	der	Vot	tes								69	

City of Burnaby 2014 Local Government Election Saturday, November 15, 2014

OFFICIAL RESULTS

Run Date:11/19/14 11:46 AM	Saturday, November 15, 2014	REPORT-EL30 PAGE 0026-01
0026 Armstrong Elementary	DEDOENT	
REGISTERED VOTERS - TOTAL 0	PERCENT	VOTES PERCENT
BALLOTS CAST - TOTAL. 968 OFFICE OF MAYOR VOTE FOR 1 Helen Hee Soon CHANG. 45 Derek CORRIGAN (BCA). 602 Sylvia GUNG. 10 Raj GUPTA 22 Daren HANCOTT (BFC) 245 Allen HUTTON 29 Total 953 Over Votes 0 Under Votes 15	Jason CHAN (BI Sav DHALIWAL 4.72 Linda HANCOTT 63.17 Matthew V. HAI 1.05 Shakila JEYACI 2.31 Dan JOHNSTON 25.71 Colleen JORDAI 3.04 Anne KANG (BC/ Jeff KUAH . Nick KVENICH Charter LAU (I Paul McDONELL Ray POWER (BFC	(INO (BCA)
OFFICE OF SCHOOL TRUSTEE VOTE FOR 7 Janice BEECROFT (BFC)	Nick VOLKOW (No. 1.27	CA)
Keith TONG (BFC) 284 Gary WONG (BCA) 492 Franca ZUMPANO (BFC) 320 Total 5377 Over Votes 7 Under Votes 1392	9.15 Over Votes 5.95 Under Votes Cottonwood VOTE FOR 1	740 00 60
	No Total Over Votes Under Votes Stride	
	VOTE FOR 1 Yes No Total Over Votes Under Votes Westridge	814 1
	VOTE FOR 1 Yes No Total Over Votes	

City of Burnaby 2014 Local Government Election Saturday, November 15, 2014

OFFICIAL RESULTS

Run Date:11/19/14 11:46 AM

REPORT-EL30

PAGE 0026-02

0026 Armstrong Elementary

									VOTES	PERCENT
Will VOTE										
	FUR	т.								
Yes		•							738	90.44
No.									78	9.56
		To	tal						816	
(Over	Vo	tes						0	
	nder								152	

City of Burnaby 2014 Local Government Election Saturday, November 15, 2014

OFFICIAL RESULTS

Under Votes

Run Date:11/19/14 11:46 AM REPORT-FL30 PAGE 0027-01 0027 Suncrest Elementary VOTES PERCENT VOTES PERCENT BALLOTS CAST - TOTAL. 718 OFFICE OF COUNCILLOR VOTE FOR 8 Pietro CALENDINO (BCA) 425 8.65 OFFICE OF MAYOR Jason CHAN (BFC) 180 3.67 VOTE FOR 1 Sav DHALIWAL (BCA) 424 8.63 Linda HANCOTT (BFC) Helen Hee Soon CHANG. g 1.27 242 4.93 Matthew V. HARTNEY (BFC) Derek CORRIGAN (BCA). 516 72.57 206 4.19 Shakila JEYACHANDRAN (BFC). 3 .42 141 2.87 Raj GUPTA Dan JOHNSTON (BCA) 20 2.81 449 9.14 Daren HANCOTT (BFC) Colleen JORDAN (BCA). 139 19.55 428 8.72 Allen HUTTON Anne KANG (BCA) 24 3.38 388 7.90 Total 711 1.43 0 180 3.67 7 144 2.93 Paul McDONELL (BCA) 413 8 41 Ray POWER (BFC) 205 4.17 OFFICE OF SCHOOL TRUSTEE 57 1.16 VOTE FOR 7 378 7.70 Janice BEECROFT (BFC) 263 6.39 James WANG (BCA) 336 6.84 459 11.15 Helen WARD (BFC) 245 4.99 Katrina CHEN (BCA) 390 9.48 4911 Meiling CHIA (BCA) 336 8.16 0 Larry HAYES (BCA). 449 10.91 833 84 2.04 Heather LEUNG (BFC) 202 4.91 Balinder K. NARANG (BCA) 374 9.09 Bonsor Park Harman S. PANDHER (BCA). 376 9.14 VOTE FOR 1 Maria A. PARENTE (BFC) 226 5.49 Yes 568 94.51 Ben SEEBARAN (BFC) 189 4.59 33 5.49 Keith TONG (BFC) 166 4.03 601 396 9.62 1 206 5.00 116 4116 0 910 Cottonwood VOTE FOR 1 Yes 562 92 74 44 7.26 Total 606 Over Votes 0 112 Stride VOTE FOR 1 Yes 566 93.25 41 6.75 607 Over Votes 0 111 Westridge VOTE FOR 1 Yes 90.82 55 9.18 Total 599 Over Votes 0

City of Burnaby 2014 Local Government Election Saturday, November 15, 2014

OFFICIAL RESULTS

REPORT-EL30

PAGE 0027-02

Run Date:11/19/14 11:46 AM

0027 Suncrest Elementary

				 	 ,				VOTES	PERCENT
Willi VOTE										
Yes									570	93.75
No.									38	6.25
		Tot	tal						608	
C)ver	Vot	tes						0	
llr	der	Vot	20						110	

City of Burnaby 2014 Local Government Election Saturday, November 15, 2014

OFFICIAL RESULTS

Run Date:11/19/14 11:46 AM

REPORT-EL30

PAGE 0028-01

									0		•		ac 0020 01
0028 South Slope Elementary													
REGISTERED VOTERS - TOTAL .					VOTES . 0	PERCENT					VOT	ES	PERCENT
DALLOTO GACT TOTAL					. 638		OFFICE OF COUNCILLOR						
							VOTE FOR 8						
							Pietro CALENDINO (BCA)					348	8.16
OFFICE OF MAYOR							Jason CHAN (BFC)	•				193	4.53
VOTE FOR 1					10	1.00						347	8.14
D 1 000070411 (0041)	• •			•		1.93		•		•		218	5.11
Sylvia GUNG		•	•	•	. 425 . 3	68.22 .48	Matthew V. HARTNEY (BFC) . Shakila JEYACHANDRAN (BFC).	•		•		215	5.04
Raj GUPTA					. 12	1.93	Dan JOHNSTON (BCA)	•		•		137 352	3.21 8.26
Daren HANCOTT (BFC)					. 159	25.52	Colleen JORDAN (BCA)			•		334	7.83
Allen HUTTON					. 12	1.93	Anne KANG (BCA)		•	•		319	7.48
Total					. 623		Jeff KUAH					53	1.24
Over Votes					. 2		Nick KVENICH (BFC)					174	4.08
Under Votes		•	•		. 13		Charter LAU (BFC)					156	3.66
							Paul McDONELL (BCA)			•		333	7.81
OFFICE OF SCHOOL TRUSTEE							Ray POWER (BFC)	•		•		198	4.64
VOTE FOR 7							Tom TAO			•	•	47	1.10
laudes DEECDOFT (DEC)					. 231	6.38	NICK VOLKOW (BCA)		• •	•		325 277	7.62 6.50
D DUDTON (DOL)	•				. 377	10.41	Helen WARD (BFC)			•		238	5.58
If a decident contact					349	9.63	Total					264	3.30
Meiling CHIA (BCA)					. 262	7.23	Over Votes			·		16	
Larry HAYES (BCA)					. 374	10.32	Under Votes					824	
Elias ISHAK					. 86	2.37							
Heather LEUNG (BFC)	•	•	•	•	. 183	5.05							
Baljinder K. NARANG (BCA) .	•	•	•	•	. 328	9.05	Bonsor Park						
Harman S. PANDHER (BCA) Maria A. PARENTE (BFC)	•	•	•	•	. 316 . 224	8.72 6.18	VOTE FOR 1					-^-	05.00
D CEEDING (DEC)	•		•	•	. 182	5.02	Yes			•		507	96.39
Keith TONG (BFC)			•	•	. 175	4.83	NO				•	19 526	3.61
Gary WONG (BCA)					332	9.16	Over Votes			•	•	0	
E 710/DANG (DEG)					204	5.63	Under Votes			·	•	112	
Total					3623					•	•		
Over Votes					. 14								
Under Votes	•				. 829		Cottonwood						
							VOTE FOR 1						
							Yes			•		478	90.87
							No			•	•	48	9.13
							Over Votes			•	•	526 0	
							Under Votes		• •		•	112	
									• •	•	•		
							Stride						
							VOTE FOR 1						
							Yes			•		503	94.19
							No			•	•	31	5.81
							Total			•		534	
							Under Votes			•		0 104	
							onder votes	, ,		•	•	104	
							Westridge						
							VOTE FOR 1					470	01 01
							Yes			•	•	476	91.01
							No			•	•	47 523	8.99
							Over Votes			•		0	
							Under Votes				:	115	
									•	•	•		

City of Burnaby 2014 Local Government Election Saturday, November 15, 2014

OFFICIAL RESULTS

REPORT-EL30

PAGE 0028-02

Run Date:11/19/14 11:46 AM

0028 South Slope Elementary

City of Burnaby 2014 Local Government Election Saturday, November 15, 2014

OFFICIAL RESULTS

Run Date:11/19/14 11:46 AM	Saturday, November 15, 2014	REPORT-EL30	PAGE 0029-01
0029 Nelson Elementary	PERCENT		VOTES DEDCENIT
REGISTERED VOTERS - TOTAL			VOTES PERCENT
OFFICE OF MAYOR VOTE FOR 1 Helen Hee Soon CHANG. 51 Derek CORRIGAN (BCA). 562 Sylvia GUNG. 4 Raj GUPTA 13 Daren HANCOTT (BFC) 206 Allen HUTTON 16 Total 852 Over Votes 21	5.99 Linda HANCOTT (BFC) 65.96 Matthew V. HARTNEY (BFC)		440 7.84 291 5.18 427 7.60 282 5.02 271 4.83 163 2.90 467 8.32 439 7.82 457 8.14 100 1.78 215 3.83 213 3.79 450 8.01 258 4.59
OFFICE OF SCHOOL TRUSTEE VOTE FOR 7 Janice BEECROFT (BFC)	6.93 James WANG (BCA)		82 1.46 369 6.57 392 6.98 299 5.33 5615 8 1377
Harman S. PANDHER (BCA). 380 Maria A. PARENTE (BFC). 293 Ben SEEBARAN (BFC). 243 Keith TONG (BFC). 259 Gary WONG (BCA). 429 Franca ZUMPANO (BFC). 264 Total. 4778 Over Votes. 7	8.98 Over Votes		657 92.80 51 7.20 708 0 167
Under Votes	Cottonwood VOTE FOR 1 Yes		612 87.80 85 12.20 697 1 177
	Stride VOTE FOR 1 Yes		627 89.83 71 10.17 698 0 177
	Westridge VOTE FOR 1 Yes		600 87.85 83 12.15 683 0 192

City of Burnaby 2014 Local Government Election Saturday, November 15, 2014

OFFICIAL RESULTS

REPORT-EL30

PAGE 0029-02

Run Date:11/19/14 11:46 AM

0029 Nelson Elementary

VOTES PERCENT

Wil'			on 1								
Ye	S									625	89.67
No										72	10.33
			To	tal						697	
	0١	/er	Vo	tes						0	
ŧ	Jno	der	Vo	tes						178	

City of Burnaby 2014 Local Government Election Saturday, November 15, 2014

OFFICIAL RESULTS

Run Date:11/19/14 11:46 AM

REPORT	-EL30	
--------	-------	--

PAGE 0030-01

										•		uL 0000 01
0030 Windsor Elementary												
REGISTERED VOTERS - TOTAL				VOTES . 0	PERCENT						VOTES	PERCENT
				. 591		OFFICE OF COUNCILLOR						
						VOTE FOR 8						
						Pietro CALENDINO (BCA)					301	7.65
OFFICE OF MAYOR VOTE FOR 1						Jason CHAN (BFC)				•	198	5.03
H-1 H C OUMIO				. 28	4.81	Sav DHALIWAL (BCA) Linda HANCOTT (BFC)					286	7.27
D I. CODDITOAN (DOA)				402	69.07	Matthew W. HARTHEY (DEC)			٠	•	228 178	5.80 4.53
Sylvia GUNG				10	1.72	Shakila JEYACHANDRAN (BFC).		• •			114	2.90
Raj GUPTA				. 12	2.06	Dan JOHNSTON (BCA)					320	8.14
ATT INITION		•		. 112	19.24	Colleen JORDAN (BCA)					293	7.45
Allen HUTTON Total		•		. 18 . 582	3.09	Anne KANG (BCA) Jeff KUAH	•		•	٠	319	8.11
Over Votes				. 0		JETT KUAH			•	•	61 174	1.55 4.42
Under Votes				. 9		Charter LAU (BFC)			•	•	154	3.92
						Paul McDONELL (BCA)					290	7.37
						Ray POWER (BFC)					182	4.63
OFFICE OF SCHOOL TRUSTEE						Tom TAO			•	•	85	2.16
VOTE FOR 7 Janice BEECROFT (BFC) .				239	7.13	Nick VOLKOW (BCA) James WANG (BCA)		• •	•	•	272	6.92
D DUDTON (DOA)			: :	341	10.18	Helen WARD (BFC)			•	•	249 229	6.33 5.82
Katrina CHEN (BCA)				310	9.25	Total			•		3933	3.02
				252	7.52	Over Votes					0	
Larry HAYES (BCA)		•		328	9.79	Under Votes					795	
Elias ISHAK Heather LEUNG (BFC)		•		. 96	2.86							
Delidenden I/ NADANO (DOA)	 •	•		. 209 . 257	6.24 7.67	Bonsor Park						
Harman S. PANDHER (BCA).		•		246	7.34	VOTE FOR 1						
Maria A. PARENTE (BFC) .				209	6.24	Yes					465	94.13
Ben SEEBARAN (BFC)				171	5.10	No					29	5.87
• • •		•		178	5.31	Total				•	494	
Gary WONG (BCA) Franca ZUMPANO (BFC)		•		313	9.34 6.03	Over Votes Under Votes			•	•	0	
Total				3351	0.03	Under Votes		• •	•	•	97	
Over Votes				0								
Under Votes				786		Cottonwood						
						VOTE FOR 1						
						Yes			•	٠	445	90.63
						No	•		•	•	46 491	9.37
						Over Votes			•		0	
						Under Votes					100	
						Chuida						
						Stride VOTE FOR 1						
						Yes					452	91.13
						No					44	8.87
						Total					496	
						Over Votes				٠	0	
						Under Votes			٠	•	95	
						Westridge						
						VOTE FOR 1						
						Yes			•	•	420 61	87.32
						No			•	•	61 481	12.68
						Over Votes			:		0	
						Under Votes					110	

City of Burnaby 2014 Local Government Election Saturday, November 15, 2014

OFFICIAL RESULTS

REPORT-EL30

PAGE 0030-02

Run Date:11/19/14 11:46 AM

0030 Windsor Elementary

									VOTES	PERCENT
Will:	ingdo	on								
VOTE	FOR	1								
Yes									449	91.45
No.									42	8.55
		Tot	tal						491	
(Over	Vot	tes						0	
Ur	nder	Vot	tes	•					100	

City of Burnaby 2014 Local Government Election Saturday, November 15, 2014

OFFICIAL RESULTS

Run Date:11/19/14 11:46 AM REPORT-EL30 PAGE 0031-01

				THE ON ELOO	17.QL 0001 01
0031 Clinton Elementary					
REGISTERED VOTERS - TOTAL	VOTES P	PERCENT			VOTES PERCENT
BALLOTS CAST - TOTAL			OFFICE OF COUNCILLOR		
			VOTE FOR 8		
OFFICE OF MAYOR			Pietro CALENDINO (BCA)		645 8.40
OFFICE OF MAYOR VOTE FOR 1			Jason CHAN (BFC)		328 4.27
Helen Hee Soon CHANG	44	3.88			664 8.65 352 4.59
Derek CORRIGAN (BCA)		71.78	Matthew V. HARTNEY (BFC)		299 3.90
Sylvia GUNG	9	.79	Shakila JEYACHANDRAN (BFC).		210 2.74
Raj GUPTA		2.91	Dan JOHNSTON (BCA)		672 8.75
Daren HANCOTT (BFC)	201	17.72	Colleen JORDAN (BCA)		650 8.47
Allen HUTTON	4404	2.91	Anne KANG (BCA) Jeff KUAH		645 8.40
Over Votes			Jeff KUAH		144 1.88 266 3.47
Under Votes	13		0		257 3.35
			Paul McDONELL (BCA)		615 8.01
055705 05 001001 5-110			Ray POWER (BFC)		310 4.04
OFFICE OF SCHOOL TRUSTEE VOTE FOR 7			Tom TAO		98 1.28
Janice BEECROFT (BFC)	414	6.33			587 7.65
Ron BURTON (BCA)		10.57	James WANG (BCA) Helen WARD (BFC)		546 7.11 388 5.05
Katrina CHEN (BCA)		10.20	Total		7676
Meiling CHIA (BCA)	541	8.27	Over Votes		8
Larry HAYES (BCA)	656	10.03	Under Votes		1492
Elias ISHAK	152	2.32			
Heather LEUNG (BFC) Baljinder K. NARANG (BCA)	349 606	5.34 9.27	Bonsor Park		
Harman S. PANDHER (BCA)	587	8.98	VOTE FOR 1		
Maria A. PARENTE (BFC)	359	5.49	Yes		904 93.39
Ben SEEBARAN (BFC)	264	4.04	No		64 6.61
Keith TONG (BFC)	297	4.54	Total		968
Gary WONG (BCA)		9.42	Over Votes		0
Franca ZUMPANU (BFC)		5.21	Under Votes		179
Over Votes					
Under Votes			Cottonwood		
			VOTE FOR 1		
			Yes		880 90.91
			No		88 9.09
			Total		968
			Over Votes		1 178
					170
			Stride		
			VOTE FOR 1		000 00 00
			Yes		920 93.69 62 6.31
			Total		982
			Over Votes		0
			Under Votes		165
			Westridge		
			VOTE FOR 1		
			Yes		857 89.74
			No		98 10.26
			Total		955
			Over Votes Under Votes		0
			under votes		192

City of Burnaby 2014 Local Government Election Saturday, November 15, 2014

OFFICIAL RESULTS

Run Date:11/19/14 11:46 AM

REPORT-EL30

PAGE 0031-02

0031 Clinton Elementary

VOTES PERCENT

Willir VOTE F	-								
Yes								882	90.83
No.								89	9.17
		Tota	١.					971	
0v	/er	Votes	s .					1	
Unc	ter	Votes	s .					175	

City of Burnaby 2014 Local Government Election Saturday, November 15, 2014

OFFICIAL RESULTS

Run Date:11/19/14 11:46 AM	Saturday,	November 15, 2014	REPORT-EL30	PAGE 0032-01
0032 Edmonds Community Centre			NEI ON ELOO	TAGE OUSE OF
VOTES	PERCENT			VOTES PERCENT
REGISTERED VOTERS - TOTAL		OFFICE OF COUNCILLOR VOTE FOR 8		
OFFICE OF MAYOR VOTE FOR 1 Helen Hee Soon CHANG. 247 Derek CORRIGAN (BCA). 2971 Sylvia GUNG. 55 Raj GUPTA . 136 Daren HANCOTT (BFC) 723 Allen HUTTON 124 Total 4256 Over Votes 1 Under Votes 88	69.81 1.29 3.20 16.99 2.91	Linda HANCOTT (BFC). Matthew V. HARTNEY (BFC). Shakila JEYACHANDRAN (BFC). Dan JOHNSTON (BCA) Colleen JORDAN (BCA) Anne KANG (BCA) Jeff KUAH Nick KVENICH (BFC)		2310 8.25 1337 4.77 2234 7.97 1428 5.10 1178 4.20 789 2.82 2394 8.55 2291 8.18 2370 8.46 380 1.36 992 3.54 975 3.48 2250 8.03 1125 4.02
OFFICE OF SCHOOL TRUSTEE VOTE FOR 7 Janice BEECROFT (BFC)	10.52 10.70 8.15 10.10 2.63 5.97 8.29	Helen WARD (BFC) Total Over Votes Under Votes Bonsor Park		442 1.58 1949 6.96 2096 7.48 1475 5.27 28015 16 6729
Harman S. PANDHER (BCA). 1973 Maria A. PARENTE (BFC) 1314 Ben SEEBARAN (BFC) 1014 Keith TONG (BFC) 1122 Gary WONG (BCA) 2273 Franca ZUMPANO (BFC) 1166 Total 23962 Over Votes 14	8.23 5.48 4.23 4.68 9.49 4.87	VOTE FOR 1 Yes		3144 91.45 294 8.55 3438 0 907
Under Votes 6439	·	Cottonwood VOTE FOR 1 Yes		3067 87.35 444 12.65 3511 1 833
		Stride VOTE FOR 1 Yes No Total Over Votes Under Votes		3227 90.06 356 9.94 3583 0 762
		Westridge VOTE FOR 1 Yes		2966 85.67 496 14.33 3462 0 883

City of Burnaby 2014 Local Government Election Saturday, November 15, 2014

OFFICIAL RESULTS

Run Date:11/19/14 11:46 AM

REPORT-EL30

PAGE 0032-02

0032 Edmonds Community Cer	ntre
----------------------------	------

					Ĭ					VOTES	PERCENT
Willi											
VOTE Yes	FUK	Ţ								3142	89.24
	•	•	•								
No.	•	•				•				379	10.76
		To	tal							3521	
0	ver	Vo	tes							0	
Un	der	Vot	tes		_					824	

City of Burnaby 2014 Local Government Election Saturday, November 15, 2014

OFFICIAL RESULTS

Run Date:11/19/14 11:46 AM	Saturday, November 15, 2014	REPORT-EL30	PAGE 0033-01
0033 Taylor Park Elementary	DEDOENT		
REGISTERED VOTERS - TOTAL	PERCENT OFFICE OF COUNCILLOR VOTE FOR 8		VOTES PERCENT
OFFICE OF MAYOR VOTE FOR 1 Helen Hee Soon CHANG	Pietro CALENDINO (BCA) Jason CHAN (BFC)		406 7.94 265 5.18 360 7.04 274 5.36 238 4.65 158 3.09 418 8.17 393 7.68 447 8.74 61 1.19 205 4.01 212 4.14 387 7.57 213 4.16
OFFICE OF SCHOOL TRUSTEE VOTE FOR 7 Janice BEECROFT (BFC)	7.40		78 1.52 348 6.80 345 6.74 307 6.00 5115 0 829
Harman S. PANDHER (BCA). 311 Maria A. PARENTE (BFC). 264 Ben SEEBARAN (BFC). 194 Keith TONG (BFC). 230 Gary WONG (BCA). 387 Franca ZUMPANO (BFC). 249 Total. 4297 Over Votes. 0	7.24 VOTE FOR 1 6.14 Yes		613 95.48 29 4.52 642 0 101
Under Votes 904	Cottonwood VOTE FOR 1 Yes		588 92.02 51 7.98 639 0 104
	Stride VOTE FOR 1 Yes No Total Over Votes Under Votes		634 94.35 38 5.65 672 0 71
	Westridge VOTE FOR 1 Yes		573 90.38 61 9.62 634 1 108

City of Burnaby 2014 Local Government Election Saturday, November 15, 2014

OFFICIAL RESULTS

REPORT-EL30

PAGE 0033-02

Run Date:11/19/14 11:46 AM

0033 Taylor Park Elementary

VOTES PERCENT

Willi VOTE										
Yes									594	92.24
No.									50	7.76
		To	tal						644	
0	ver	Vo	tes						0	
Un	der	Vo	tes						99	

City of Burnaby 2014 Local Government Election Saturday, November 15, 2014

OFFICIAL RESULTS

			Saturday,	November 15, 2014		
Run Date:11/19/14 11:46 AM					REPORT-EL30	PAGE 0034-01
0034 University Highlands						
occi cintererey in giri anac		VOTES	PERCENT			VOTES DEDOCAT
REGISTERED VOTERS - TOTAL			PERCENT			VOTES PERCENT
		0				
BALLOTS CAST - TOTAL		283		OFFICE OF COUNCILLOR		
				VOTE FOR 8		
				Pietro CALENDINO (BCA)		185 9.61
OFFICE OF MAYOR				Jason CHAN (BFC)		58 3.01
VOTE FOR 1						176 9.14
Helen Hee Soon CHANG		12	4.30			63 3.27
Derek CORRIGAN (BCA)		218	78.14			
					• • • • •	55 2.86
		5	1.79	Shakila JEYACHANDRAN (BFC).		49 2.54
Raj GUPTA		1	.36			194 10.07
		33	11.83			196 10.18
Allen HUTTON		10	3.58	Anne KANG (BCA)		183 9.50
Total		279		Jeff KUAH		13 .67
Over Votes		0		Nick KVENICH (BFC)		54 2.80
Under Votes		4				51 2.65
		•				177 9.19
OFFICE OF SCHOOL TRUSTEE						43 2.23
				Tom TAO		19 .99
VOTE FOR 7		70				173 8.98
Janice BEECROFT (BFC)		78	4.63	••		156 8.10
Ron BURTON (BCA)		196	11.65	Helen WARD (BFC)		81 4.21
Katrina CHEN (BCA)		190	11.29	Total		1926
Meiling CHIA (BCA)		168	9.98	Over Votes		16
Larry HAYES (BCA)		188	11.17	Under Votes		322
Elias ISHAK		37	2.20			OLL
		68	4.04			
D 7 11 1 1/ NADANO (DOA)		169	10.04	Doncon Dank		
				Bonsor Park		
		166	9.86	VOTE FOR 1		
		55	3.27	Yes		236 91.83
Ben SEEBARAN (BFC)		64	3.80	No		21 8.17
Keith TONG (BFC)		54	3.21	Total		257
Gary WONG (BCA)		183	10.87	Over Votes		0
Franca ZUMPANO (BFC)		67	3.98	Under Votes		26
Total		1683				
Over Votes		0				
Under Votes		298		Cottonwood		
officer votes	• • • •	230		VOTE FOR 1		
						000 01 00
				Yes		239 91.92
				No		21 8.08
				Total		260
				Over Votes		0
				Under Votes		23
				Stride		
				VOTE FOR 1		
						222 00 00
				Yes		233 89.96
				No		26 10.04
				Total		259
				Over Votes		0
				Under Votes		24
				Westridge		
				VOTE FOR 1		
				Yes		236 90.77
				No		24 9.23
				77 - 4 - 7		260
				Over Votes		0
				Under Votes		23

City of Burnaby 2014 Local Government Election Saturday, November 15, 2014

VOTES PERCENT

OFFICIAL RESULTS

Run Date:11/19/14 11:46 AM

REPORT-EL30

PAGE 0034-02

0034 University	Highlands
-----------------	-----------

Will:	ingd	on								
VOTE										
Yes									240	91.95
No.									21	8.05
		Tot	al						261	
(Over	Vot	es						0	
U	nder	Vot	es						22	

City of Burnaby 2014 Local Government Election Saturday, November 15, 2014

OFFICIAL RESULTS

Run Date:11/19/14 11:46 AM

REPORT-EL30

PAGE 0035-01

												uc 0000 01
0035 Second Street School					VOTER	DEDOENT						
REGISTERED VOTERS - TOTAL					. 0	PERCENT	,				VOTES	PERCENT
	: :				. 959		OFFICE OF COUNCILLOR					
							VOTE FOR 8					
							Pietro CALENDINO (BCA)				. 551	8.61
OFFICE OF MAYOR							Jason CHAN (BFC)			•	. 269	
VOTE FOR 1					41	4.00				•		
Daniel CODDITONN (DOA)		-	•	•	. 41	4.32			•	•		
Sylvia GUNG				•	. 663	69.86 1.16	Matthew V. HARTNEY (BFC) . Shakila JEYACHANDRAN (BFC).		•	•	. 255	
Raj GUPTA				•	. 28	2.95	D JOHNSTON (BOA)		•	•	. 152 . 554	
Daren HANCOTT (BFC)	: :	•	•	•	. 184	19.39	Colleen JORDAN (BCA)		•	•	. 545	
ATT INITTON					. 22	2.32	Anne KANG (BCA)		•	•	. 551	
Total					. 949		Jeff KUAH		•	•	. 76	
Over Votes					. 0		Nick KVENICH (BFC)				. 224	
Under Votes					. 10		Charter LAU (BFC)				. 204	3.19
							Paul McDONELL (BCA)				. 525	8.21
OFFICE OF COURSE TRUCTER							Ray POWER (BFC)				. 267	
OFFICE OF SCHOOL TRUSTEE VOTE FOR 7							Tom TAO			•	. 86	
1 ' DEFORATE (BEAL					. 297	5.34	Nick VOLKOW (BCA)		•	•	. 470	
Date DUDTON (DOA)				•	. 587	10.55	James WANG (BCA) Helen WARD (BFC)		•	•	. 474 . 314	
I/ I I OUTH (DOLL)				•	. 599	10.33	Helen WARD (BFC)			•	. 314 . 6398	
Madida a Outa (DOA)					. 457	8.22	Over Votes			•	^	
Larry HAYES (BCA)					. 583	10.48	Under Votes			•	. 1274	
Elias ISHAK					. 135	2.43			•	•		
Heather LEUNG (BFC)					. 264	4.75						
Baljinder K. NARANG (BCA)		•			. 535	9.62	Bonsor Park					
Harman S. PANDHER (BCA).		•	•		. 568	10.21	VOTE FOR 1					
Maria A. PARENTE (BFC) .		٠	•	•	. 289	5.20	Yes			•	. 718	
1/ 111 TONO (DEO)	• •			•	. 226	4.06	No			•		
O LIONO (DOA)				•	. 222 . 542	3.99 9.74	Total			•		
E 710/04/10 (DE0)		•		•	. 258	9.74 4.64	Over Votes			•	. 1 . 183	
Total				•	. 5562	4.04	Under Votes	•	•	•	. 103	
Over Votes	: :	•	Ċ		. 5552							
Under Votes					. 1144		Cottonwood					
							VOTE FOR 1					
							Yes				. 713	90.14
							No				. 78	9.86
							Total			•	. 791	
							Over Votes			•	. 0	
							Under Votes		•	•	. 168	
							Stride					
							VOTE FOR 1					
							Yes				. 717	90.53
							No				. 75	
							Total					
							Over Votes					
							Under Votes				. 167	
							Wostni dao					
							Westridge VOTE FOR 1					
							Yes				. 682	88.34
							No			•	. 90	
							Total			•	. 772	
							Over Votes				. 1	
							Under Votes				. 186	

City of Burnaby 2014 Local Government Election Saturday, November 15, 2014

OFFICIAL RESULTS

REPORT-EL30

PAGE 0035-02

Run Date:11/19/14 11:46 AM 0035 Second Street School

VOTES PERCENT

Willingdon VOTE FOR 1

705 89.58 82 10.42

787 0 172

City of Burnaby 2014 Local Government Election Saturday, November 15, 2014

OFFICIAL RESULTS

Run Date:11/19/14 11:46 AM	Saturday, November	15, 2014	REPORT-EL30	PAGE 0036-01
0036 Special Voting Opportunity VOTES	DEDCENT			VOTES DEDOCAT
REGISTERED VOTERS - TOTAL	PERCENT	OFFICE OF COUNCILLOR VOTE FOR 8		VOTES PERCENT
OFFICE OF MAYOR VOTE FOR 1 Helen Hee Soon CHANG. 19 Derek CORRIGAN (BCA). 206 Sylvia GUNG. 10 Raj GUPTA 6 Daren HANCOTT (BFC) 44 Allen HUTTON 7 Total 292 Over Votes 5 Under Votes 13	6.51 70.55 3.42 2.05 15.07 2.40	Pietro CALENDINO (BCA). Jason CHAN (BFC). Sav DHALIWAL (BCA). Linda HANCOTT (BFC). Matthew V. HARTNEY (BFC). Shakila JEYACHANDRAN (BFC). Dan JOHNSTON (BCA) Colleen JORDAN (BCA) Anne KANG (BCA) Jeff KUAH Nick KVENICH (BFC) Paul McDONELL (BCA)		140 8.93 59 3.77 107 6.83 109 6.96 87 5.55 40 2.55 148 9.44 139 8.87 93 5.93 17 1.08 76 4.85 47 3.00 121 7.72 74 4.72
OFFICE OF SCHOOL TRUSTEE VOTE FOR 7 Janice BEECROFT (BFC)	7.81 11.32 8.85 5.58 11.88 3.27 6.70	James WANG (BCA) Helen WARD (BFC) Total Over Votes Under Votes		26 1.66 107 6.83 73 4.66 104 6.64 1567 56 857
Baljinder K. NARANG (BCA) 67 Harman S. PANDHER (BCA) 75 Maria A. PARENTE (BFC) 103 Ben SEEBARAN (BFC) 67 Keith TONG (BFC) 58 Gary WONG (BCA) 100 Franca ZUMPANO (BFC) 89 Total 1254 Over Votes 49	5.34 5.98 8.21 5.34 4.63 7.97 7.10	Bonsor Park VOTE FOR 1 Yes No Total Over Votes Under Votes		187 95.41 9 4.59 196 0 114
Under Votes		Cottonwood VOTE FOR 1 Yes		181 91.88 16 8.12 197 3 110
		Stride VOTE FOR 1 Yes		184 91.54 17 8.46 201 0
		Westridge VOTE FOR 1 Yes		161 85.64 27 14.36 188 0 122

Willingdon

City of Burnaby 2014 Local Government Election Saturday, November 15, 2014

OFFICIAL RESULTS

Run Date:11/19/14 11:46 AM

REPORT-EL30

PAGE 0036-02

0036 Special Voting Opportunity

VOTES PERCENT

ELECTION SUMMARY

City of Burnaby 2014 Local Government Election Saturday, November 15, 2014

OFFICIAL RESULTS

Run Date:11/19/14 11:55 AM Report EL45 Page 001 VOTES PERCENT VOTES PERCENT POLLS COUNTED (OF 36) 36 100.00 OFFICE OF COUNCILLOR REGISTERED VOTERS - TOTAL n VOTE FOR 8 BALLOTS CAST - TOTAL. 41.494 (WITH 36 OF 36 POLLS COUNTED) Pietro CALENDINO (BCA) 23,373 8.54 OFFICE OF MAYOR 12.959 4.73 VOTE FOR 1 21,082 7.70 (WITH 36 OF 36 POLLS COUNTED) 13,983 5 11 Helen Hee Soon CHANG. 1.845 4.52 12.130 4.43 Derek CORRIGAN (BCA). 28,113 68.85 8.029 2.93 Dan JOHNSTON (BCA) 372 .91 23,267 8.50 Colleen JORDAN (BCA). 680 1.67 22,158 8.09 Daren HANCOTT (BFC) 8.848 21.67 22,164 8.10 Jeff KUAH 974 2.39 3,107 1.14 40.832 10,724 3.92 Over Votes 43 10,104 3.69 619 21,303 7.78 11,531 4.21 3,959 1.45 OFFICE OF SCHOOL TRUSTEE Nick VOLKOW (BCA). 19.700 7.20 VOTE FOR 7 James WANG (BCA) 19,490 7.12 (WITH 36 OF 36 POLLS COUNTED) Helen WARD (BFC) 14,680 5.36 Janice BEECROFT (BFC) 15,411 6.65 Total 273,743 Ron BURTON (BCA) Over Votes 24.189 10.44 552 Katrina CHEN (BCA) 23.116 9.98 Under Votes 57,657 Meiling CHIA (BCA) 18.552 8.01 Larry HAYES (BCA). 10.04 23.249 5.511 2.38 Bonsor Park Heather LEUNG (BFC) 13,668 5.90 VOTE FOR 1 Ballinder K. NARANG (BCA) 18.854 8.14 (WITH 36 OF 36 POLLS COUNTED) Harman S. PANDHER (BCA). 18.345 7.92 31.011 91.77 Maria A. PARENTE (BFC) 13.695 5.91 2,782 8.23 Ben SEEBARAN (BFC) 10,707 4.62 Total 33.793 Keith TONG (BFC) 11,389 4.92 Over Votes 17 21,743 9.39 7.684 Franca ZUMPANO (BFC). 13,201 5.70 Total 231,630 420 Cottonwood Under Votes 58,408 VOTE FOR 1 (WITH 36 OF 36 POLLS COUNTED) Yes 30.589 89.42 3.619 10.58 Total 34,208 Over Votes 23 Under Votes 7,263 Stride VOTE FOR 1 (WITH 36 OF 36 POLLS COUNTED) 30.636 89.77 3,492 10.23 Total 34,128 Over Votes 5 Under Votes 7,361

ELECTION SUMMARY

City of Burnaby 2014 Local Government Election Saturday, November 15, 2014

OFFICIAL RESULTS

Run Date:11/19/14 11:55 AM

Report EL45

Page 002

VOTES	PERCENT

Westri	dge	:										
VOTE F	OR	1										
(W	ITH	1 36 OF	36	PC	LLS	CC	ראטכ	ED))			
Yes											29,886	88.46
No.											3,897	11.54
		Total									33,783	
. 0v	er	Votes									13	
Und	ler	Votes									7,698	
112772												
Willin	_											
VOTE F		1										
(W	ITH	1 36 OF	36	PC)LLS	CC	ראטנ	ED))			
Yes											31,954	91.47
No.											2,978	8.53
		Total									34,932	
0v	er	Votes									4	
Und	ler	Votes									6,558	

RUN DATE:11/19/14 12:04 PM

REPORT-EL111 PAGE 0002

OFFICE OF MAYOR

WITH 36 OF 36 POLLS REPORTING

VUIE FUR I									
	ннс	DC							
	ееН	e 0			D	H			
	1 e A	r R	S	G	a	A A	Н		
	e N	е	R y	/ U	R G	r N '	1 U C	V U	V
	n S (a k	Ι	1 N	аU	e C	1 T	V 0	N O
	0		G	νG	jΡ	n 0	e T	ΕT	DΤ
	()	Α	i	T	Т	n 0	RΕ	ΕE
·		n	N	a	Ā	T	o	s	R S
		••	(BCA)	-		(BFC)	••	·	•
0001 Gilmore Avenue School		38	1003	9	8	301	27	2	15
0002 Rosser Elementary School		37	480	7			8	1	6
0003 Capitol Hill Elementary		42	772	8			17	0	11
0004 Westridge Elementary		26	522	3			19	3	4
0005 Kitchener Elementary		47	742				21	1	15
0006 Alpha Secondary		66	7 4 2 759	10	_		23	3	25
0007 Brentwood Mall		135	2389	23			23 55	ა 2	25 48
		32							
0008 Burnaby North Secondary		32 33	615 525	13	_		18	3	15
0009 Parkcrest Elementary				3			22	1	9
0010 Lochdale Community		21	449	3			12	0	8
0011 Sperling Elementary		20	628	į			17	0	9
0012 Forest Grove Elementary		9	749	8			14	0	5
0013 Stoney Creek School	_	23	520	2			26	0	9
0014 Cascade Heights Elementary	•	53	894	6		:	25	0	15
0015 Shadbolt Centre		62	1365	-			44	3	32
0016 Seaforth Elementary		20	492	7			12	1	10
0017 Lougheed Mall		129	1737	23			69	2	31
0018 Inman Elementary		28	556	4				0	11
0019 Chaffey-Burke Elementary		40	452	2				0	7
0020 Bonsor Recreation Complex		80	743	17			34	1	14
0021 Metropolis at Metrotown		255	2154	49			94	8	94
0022 Marlborough Elementary		51	713	10			28	2	14
0023 Brantford Elementary		20	288	3			9	0	1
0024 Morley Elementary		15	4 07	4			14	0	10
0025 Lakeview Elementary		17	296	3			8	0	4
0026 Armstrong Elementary		45	602	10				0	15
0027 Suncrest Elementary		9	516		3 20			0	7
0028 South Slope Elementary		12	425		3 12			2	13
0029 Nelson Elementary		51	562		1 13			2	21
0030 Windsor Elementary		28	402	10				0	9
0031 Clinton Elementary		44	814	9	33	201	33	0	13
0032 Edmonds Community Centre		247	2971	5	5 136	723	124	1	88
0033 Taylor Park Elementary		38	484	(5 8	176	27	0	4
0034 University Highlands		12	218		5 1	. 33	10	0	4
0035 Second Street School		41	663	13	L 28	184	22	0	10
0036 Special Voting Opportunity	<i>'</i>	19	206	10) 6	44	7	5	13
CANDIDATE TOTA		1845	28113	372	2 680	8848	974	43	619
CANDIDATE PERCE	ENT -	4.51	68.85	.9:	1.66	21.66	2.38		
				· · · · · · · · · · · · · · · · · · ·					

RUN DATE:11/19/14 12:04 PM

REPORT-EL111

PAGE 0003

OFFICE OF SCHOOL TRUSTEE

WITH 36 OF 36 POLLS REPORTING

VOIE FOR /												
							BKN					
	J B_						a . A			B S_		
	a E	_ K C				H L		R HS			_	
	n E R					е	•	Aa.				
							Ui	N r	N r	R		T
							t N n	ı G m	Dі	Ε	A	e 0
	e 0	T	i	i	r Y	iΗ	hG	d .		a N	R	i N
	F	0	n	n	rЕ	a A	е	е	n E	T	Α	t G
	Т	N	a	g	уS	s K	r	r	R	E	N	h
	(BFC)	(BCA)	(BCA)	(BCA)	(BCA)		(BFC)	(BCA)	(BCA)	(BFC)	(BFC)	(BFC)
0001 Gilmore Avenue School	451	878	783	665	820	163	386	657	641	441	327	296
0002 Rosser Elementary School	209	440	406	339	388	92	188	334	325	197	133	174
0003 Capitol Hill Elementary	367	660	599	503	634	124	306	517	494	322	246	261
0004 Westridge Elementary	250	428	394	315	403	95	229	317	305	237	187	197
0005 Kitchener Elementary	338	642	584	464	613	126	309	466	438	348	215	246
0006 Alpha Secondary	445	619	614	485	596	154	414	459	447	447	325	375
0007 Brentwood Mall	1265	2099	1964	1619	2057	467	1126	1625	1557	1188	870	943
0008 Burnaby North Secondary	324	529	498	417	504	98	294	392	382	306	236	268
0009 Parkcrest Elementary	350	480	436	343	437	106	312	325	330	332	267	268
0010 Lochdale Community	291	408	359	291	376	99	259	288	280	294	219	229
0011 Sperling Elementary	367	538	496	406	521	114	353	393	398	348	282	229
0012 Forest Grove Elementary	244	685	609	538	628	101	188	547	541	217	162	143
0013 Stoney Creek School	243	472	420	338	467	79	188	392	374	184	185	136
0014 Cascade Heights Elementary	466	760	719	587	741	182	385	629	591	404	299	327
0015 Shadbolt Centre	728	1193	1081	908	1139	229	612	998	936	404 647	544	530
0016 Seaforth Elementary	336	443	399	331	415	91	318	337	336	326	274	275
0017 Lougheed Mall	905	1570	1424	1150	1483	363	757	1181	1131	757	582	594
0018 Inman Elementary	343	465	447	357	450	102	310	363	367	299	245	252
	350	403	379	296	399	102	321	307	291			
0019 Chaffey-Burke Elementary	480	620	638	475	604	185	419	453	433	319 376	265 304	279
0020 Bonsor Recreation Complex	1355	1717	1898	1506	1660	477	1358	1238			881	340 1122
0021 Metropolis at Metrotown	450	583	594	467	587	171	381	473	1203 464	1100 370	325	324
0022 Marlborough Elementary							156					
0023 Brantford Elementary	183	223	220 314	190	206	56		174	171	157	129	155
0024 Morley Elementary	271	339		248	326	80 56	241	282	265	250	200	204
0025 Lakeview Elementary	159	259	247	178	235	56 100	140	219	212	149	115	109
0026 Armstrong Elementary	391	533	505	401	526	100	349	421	435	344	276	284
0027 Suncrest Elementary	263	4 59	390	336	449	84	202	374	376	226	189	166
0028 South Slope Elementary	231	377	349	262	374	86	183	328	316	224	182	175
0029 Nelson Elementary	331	470	465	360	465	116	307	396	380	293	243	259
0030 Windsor Elementary	239	341	310	252	328	96 150	209	257	246	209	171	178
0031 Clinton Elementary	414	691	667	541	656	152	349	606	587	359	264	297
0032 Edmonds Community Centre	1594	2520	2564	1953	2421	631	1431	1986	1973	1314	1014	1122
0033 Taylor Park Elementary	305	420	444	336	421	115	272	349	311	264	194	230
0034 University Highlands	78	196	190	168	188	37	68	169	166	55	64	54
0035 Second Street School	297	587	599	457	583	135	264	535	568	289	226	222
0036 Special Voting Opportunity		142	111	70	149	41	84	67	75	103	67	58
CANDIDATE TOTA		24189	23116	18552	23249	5511	13668	18854	18345	13695	10707	11389
CANDIDATE PERCE	NT 6.65	10.44	9.97	8.00	10.03	2.37	5.90	8.13	7.91	5.91	4.62	4.91

RUN DATE:11/19/14 12:04 PM

REPORT-EL111 PAGE 0004

OFFICE OF SCHOOL TRUSTEE

WITH 36 OF 36 POLLS REPORTING

VOTE FOR 7

		r	-		
				V U	٧
				_	N 0
		a 0	c A	ΕT	DT
		r N	a N	R E	ΕE
		уG	0	S	R S
		(BCA)	(BFC)		
0001	Gilmore Avenue School	729	473	7	2104
	Rosser Elementary School	384	194	0	873
	Capitol Hill Elementary	578	328	14	1579
	Westridge Elementary	370	238	14	1131
	Kitchener Elementary	536	377	14	1438
	Alpha Secondary	581	440	42	1894
	Brentwood Mall	1911	1192	28	4400
	Burnaby North Secondary	479	294	21	1293
	Parkcrest Elementary	424	344	7	1266
	Lochdale Community	342	265	14	886
		342 496	342		_
	Sperling Elementary	490 567		0	1166
	Forest Grove Elementary	417	196 192	0	1074 841
	Stoney Creek School			14	
	Cascade Heights Elementary	673	374	0	1711
	Shadbolt Centre	1077	672	21	2377
	Seaforth Elementary	389	313	0	1171
	Lougheed Mall	1349	693	21	3631
	Inman Elementary	429	313	0	1110
	Chaffey-Burke Elementary	376	299	0	963
	Bonsor Recreation Complex	583	347	7	1709
	Metropolis at Metrotown	1694	1021	70	5668
	Marlborough Elementary	545	385	21	1490
	Brantford Elementary	214	162	0	677
	Morley Elementary	314	237	0	986
	Lakeview Elementary	223	144	0	579
	Armstrong Elementary	492	320	7	1392
	Suncrest Elementary	396	206	0	910
	South Slope Elementary	332	204	14	829
	Nelson Elementary	429	264	7	1340
	Windsor Elementary	313	202	0	786
	Clinton Elementary	616	341	7	1482
	Edmonds Community Centre	2273	1166	14	6439
0033	Taylor Park Elementary	387	249	0	904
	University Highlands	183	67	0	298
	Second Street School	542	258	7	1144
0036	Special Voting Opportunity	100	89	49	867
	CANDIDATE TOTALS	21743	13201	420	58408
	CANDIDATE PERCENT	4.69	2.84		

FΖ

RUN DATE:11/19/14 12:04 PM

REPORT-EL111

PAGE 0005

OFFICE OF COUNCILLOR

WITH 36 OF 36 POLLS REPORTING

P C	VOTE FOR 8												
P C					,								
P C													
Second Part													
The color of the													
F V N O C L N N T R N N N T N N N N N N													
P													_
N													
No													
No N N C C C C C C C C						-							
O													
Becal Beca													
1001 Gilmore Avenue School 922 373 764 399 383 245 840 795 759 78 326 275											T H		
0001 Gilmore Avenue School 922 373 764 399 383 245 840 795 759 789 28 226 275 0002 Gray Company Compan				(BCA)									(BFC)
0002 Rosser Elementary School 0003 Caption Hill Elementary 0608 301 575 318 271 188 633 608 594 61 247 214 0004 Westridge Elementary 070 668 301 575 318 271 188 633 608 594 61 247 214 0005 Kitchener Elementary 071 285 520 319 273 163 594 562 599 67 244 209 070 668 Alpha Secondary 070 672 457 536 413 334 238 609 566 593 98 330 348 070 Brentwood Mall 1 2108 1097 1749 1140 1032 669 2056 1995 1907 216 930 833 070 Brentwood Mall 2108 1097 1749 1140 1032 669 2056 1995 1907 216 930 833 070 Brentwood Mall 2108 1097 1749 1140 1032 669 2056 1995 1907 216 930 833 070 Brentwood Mall 2108 1097 1749 1140 1032 669 2056 1995 1907 216 930 833 070 Brentwood Mall 2108 1097 1749 1140 1032 669 2056 1995 1907 216 930 833 070 Brentwood Mall 2108 1097 1749 1140 1032 669 2056 1995 1907 216 930 833 070 Brentwood Mall 2108 1097 1749 1140 1032 669 2056 1995 1907 216 930 833 070 Brentwood Mall 2108 1097 1749 1140 1032 669 2056 1955 1907 216 930 833 070 Brentwood Mall 2108 1097 1749 1140 1032 669 2056 1955 1907 216 930 833 070 Brentwood Mall 2108 1097 1749 1140 1032 669 2056 192 450 433 412 46 284 239 070 Brakerest Elementary 270 182 498 468 474 58 244 229 070 Brakerest Elementary 270 182 498 468 502 66 280 263 070 Elementary 270 182 498 468 502 66 280 263 070 Elementary 270 182 498 468 502 66 280 263 070 Elementary 270 182 498 468 502 66 280 263 070 Elementary 270 182 498 468 502 66 280 263 070 Elementary 270 182 498 468 502 66 280 263 070 Elementary 270 182 498 468 502 66 280 263 070 Elementary 270 182 498 468 474 58 244 249 070 Elementary 270 182 498 468 474 58 244 249 070 Elementary 270 182 498 468 474 58 244 249 070 Elementary 270 182 498 468 474 58 244 249 070 Elementary 270 182 498 468 468 502 66 605 42 413 070 Elementary 270 182 498 468 474 58 244 070 183 500 194 144 135 435 420 393 48 159 129 070 184 500 194 500 194 145 145 145 145 145 145 145 145 145 14	0001 0:3 A Cabaa3			764							70		075
0003 Capitol Hill Elementary 668 301 575 318 271 188 633 608 594 61 247 214 0006 Westridge Elementary 447 217 374 239 207 126 403 381 374 56 200 170 0005 Kitchener Elementary 671 285 520 319 273 163 594 562 549 67 244 209 0006 Alpha Secondary 672 457 536 413 354 238 609 566 593 98 330 348 007 Brentwood Mail 2108 1097 1749 1140 1032 669 2056 1955 1907 216 930 383 30008 Burnaby North Secondary 535 296 442 327 270 182 498 468 474 58 244 249 0010 Lochdale Community 36 254 317 285 251 170 373 352 324 51 232 204 0011 Sperling Elementary 366 254 317 285 251 170 373 352 324 51 232 204 0011 Sperling Elementary 536 313 451 338 302 191 532 486 502 66 280 263 0012 Forest Grove Elementary 640 172 625 199 181 136 639 626 605 42 143 127 0013 Stoney Creek School 443 167 422 207 184 131 435 420 393 48 159 129 0014 Cascade Heights Elementary 757 370 696 417 336 238, 384 1161 1087 1062 115 508 463 0016 Sardorbit Elementary 431 295 449 317 286 201 422 386 385 54 273 345 0015 Shadobit Centre 1142 570 1079 662 588 384 1161 1087 1062 115 508 463 0016 Sardorbit Elementary 431 295 449 317 286 201 422 386 385 54 273 245 0015 Chapted Mail 1462 666 1312 814 687 457 1491 1454 1338 155 592 566 0019 Chaffey-Burke Elementary 437 283 407 296 276 184 451 138 135 592 276 324 5019 1015 Gladed Mail 1462 666 1312 814 687 457 1491 1454 1338 155 592 566 0019 Chaffey-Burke Elementary 377 300 354 315 288 210 397 366 377 757 271 265 0020 Bonsor Recreation Complex 599 380 519 419 351 235 612 598 589 105 296 302 0021 Metropoli's at Metrotown 1603 1262 1337 1260 1046 666 1674 1617 1777 335 887 986 0022 Marborough Elementary 573 374 518 383 337 310 215 501 481 303 307 37 214 192 0025 Lakeview Elementary 516 336 498 337 310 215 501 481 303 307 37 214 192 0025 Lakeview Elementary 440 291 427 282 271 163 149 488 388 70 180 144 0028 South Slope Elementary 440 291 427 282 271 163 159 418 393 447 61 205 213 0030 Windsor Elementary 440 295 244 242 242 148 393 447 61 205 213 0030 Windsor Elementary 440 291 427 282 271 163 54 418 393 447 61 205 212 0030 Windsor Elem													
0004 Westr-idge Elementary 447 217 374 239 207 126 403 381 374 56 200 170 0005 Kitchener Elementary 671 285 520 319 273 163 594 562 549 67 244 209 0006 Alpha Secondary 672 457 536 413 354 238 609 566 593 98 330 348 0007 Brentwood Mall 2108 1097 1749 1140 1032 669 2056 1955 1907 216 930 833 0008 Brentwood Mall 210 229 140 488 448 448 448 424 249 0000 Parkcrest Elementary 462 306 409 315 295 192 450 433 412 46 284 226 0011 Sperling Elementary 536 313 451 338 302 191 532 486 502<													
0006 Alpha Secondary 671	•												
0006 Alpha Secondary 672 457 536 413 354 238 609 566 593 98 330 348 0007 Brentwood Mail 2108 1097 1749 1140 1032 669 2056 1955 1907 216 930 833 0008 Burnaby North Secondary 535 296 442 327 270 182 498 468 474 58 244 249 0009 Parkcrest Elementary 462 306 409 315 295 192 450 433 412 46 284 236 0010 Lochdale Community 396 254 317 285 251 170 373 352 324 51 232 204 0011 Sperling Elementary 640 172 625 199 181 136 639 626 605 42 143 127 0013 Stoney Creek School 443 167 422 207 184 131 435 420 393 48 159 129 0014 Cascade Heights Elementary 757 370 686 417 336 238 750 711 699 79 283 310 0015 Shadbolt Centre 1142 570 1079 662 588 384 1161 1087 1062 115 588 463 0016 Seaforth Elementary 431 295 449 317 286 201 422 386 385 54 273 245 0018 Imane Elementary 437 283 407 296 276 184 451 436 434 58 253 245 0018 Imane Elementary 437 283 407 296 276 184 451 436 434 58 253 245 0019 Chaffey-Burke Elementary 437 283 407 296 276 184 451 436 434 58 253 245 0019 Chaffey-Burke Elementary 377 300 354 315 288 210 397 366 377 57 271 265 0020 Bonsor Recreation Complex 599 380 519 419 351 235 612 598 589 105 296 0021 Metropolis at Metrotown 1603 1262 1337 1266 1046 666 1674 1617 1777 335 887 986 0022 Marlborough Elementary 321 233 302 249 222 133 318 302 307 37 214 192 0024 Morley Elementary 321 233 302 249 222 133 318 302 307 37 214 192 0024 Morley Elementary 348 193 347 218 215 137 352 334 255 116 107 259 222 240 25 107 98 0026 Marlborough Elementary 348 193 347 218 215 137 352 334 249 249 222 250 141 449 428 388 70 180 144 0028 South Slope Elementary 341 193 347 218 215 137 352 334 476 100 215 213 030 014 666 66 1674 1617 1777 335 887 986 0022 Marlborough Elementary 341 193 347 218 215 137 352 334 319 51 14 150 0024 Morley Elementary 341 193 347 218 215 137 352 334 399 319 61 174 154 0028 Nickon Elementary 341 193 347 218 215 137 352 334 319 51 14 154 0028 Nickon Elementary 341 193 347 218 215 137 352 334 299 217 330 309 992 975 0033 Taylor Park Elementary 406 265 360 274 238 158 418 393 447 61 205 244 204 0036 Special Voting Opportunity													
0007 Brentwood Mall 2108 1097 1749 1140 1032 669 2056 1955 1907 216 930 833 0008 Burnaby North Secondary 535 296 442 327 270 182 498 468 474 58 244 236 0010 Lochdale Community 396 254 317 285 251 170 373 352 324 51 232 204 0011 Sperling Elementary 640 172 625 199 181 136 639 626 605 42 143 127 0012 Forest Grove Elementary 640 172 625 199 181 136 639 626 605 42 143 127 0013 Stoney Creek School 443 167 422 207 184 131 435 420 393 48 159 129 0014 Cascade Heights Elementary 757 370 666 177 336 <td>-</td> <td></td>	-												
0008 Burnaby North Secondary 535	•												
0009 Parkcrest Elementary													
0010 Lochdale Community													
0011 Sperling Elementary 536 313 451 338 302 191 532 486 502 66 280 263 0012 Forest Grove Elementary 640 172 625 199 181 136 639 626 605 42 143 127 0013 Stoney Creek School 443 167 422 207 184 131 435 420 393 48 159 129 0014 Cascade Heights Elementary 757 370 686 417 336 238 750 711 699 79 283 310 0015 Shadbolt Centre 1142 570 1079 662 588 384 1161 1087 1062 115 508 463 0016 Seaforth Elementary 431 295 449 317 286 201 422 386 385 54 273 245 0017 Lougheed Mall 1462 666 1312 814 687 457 1491 1454 1338 155 582 526 0018 Imman Elementary 437 283 407 296 276 184 451 436 434 58 253 245 0019 Chaffey-Burke Elementary 377 300 354 315 288 210 397 366 377 57 271 265 0020 Bonsor Recreation Complex 599 380 519 419 351 235 612 598 589 105 296 302 0021 Metropolis at Metrotown 1603 1262 1337 1260 1046 666 1674 1617 1777 335 887 986 0022 Marlborough Elementary 573 374 518 383 349 237 586 556 587 91 321 301 0023 Brantford Elementary 222 147 211 163 313 93 213 197 227 38 130 120 0024 Morley Elementary 516 336 498 337 310 215 501 481 508 202 22 240 25 107 98 0026 Armstrong Elementary 440 291 427 282 271 163 467 439 458 388 70 180 144 0028 South Slope Elementary 348 193 347 218 215 137 352 334 319 53 174 156 0029 Nelson Elementary 440 291 427 282 271 163 467 439 457 100 215 213 0030 Windsor Elementary 301 198 286 228 178 114 320 293 319 61 174 154 0031 Clinton Elementary 440 291 427 282 271 163 467 439 457 100 215 213 0030 Windsor Elementary 440 291 427 282 271 163 467 439 457 100 215 213 0030 Windsor Elementary 440 291 427 282 271 163 467 439 457 100 215 213 0030 Windsor Elementary 406 265 360 274 238 158 114 320 293 319 61 174 154 0031 Clinton Elementary 406 265 360 274 238 158 178 178 299 210 672 650 645 144 266 257 0032 Edmonds Community Centre 2310 1337 234 148 1178 789 2394 2291 2370 380 992 975 0033 Taylor Park Elementary 406 265 360 274 238 158 158 159 49 194 196 183 13 54 51 0035 Second Street School 551 269 584 297 255 152 546 545 551 76 224 204 0036 Special Voting Opportunity 140 59 107 109 87 40 148 139 93 17 76 47 1004													
0012 Forest Grove Elementary 640 172 625 199 181 136 639 626 605 42 143 127 0013 Stoney Creek School 443 167 422 207 184 131 435 420 393 48 159 129 0014 Cascade Heights Elementary 757 370 686 417 336 238 750 711 699 79 283 310 0015 Shadbolt Centre 1142 570 1079 662 588 384 1161 1087 1062 115 508 463 0016 Seaforth Elementary 431 295 449 317 286 201 422 386 385 54 273 245 0017 Lougheed Mall 1462 666 1312 814 687 457 1491 1454 1338 155 582 526 0018 Imman Elementary 437 283 407 296 276 184 451 436 434 58 253 245 0019 Chaffey-Burke Elementary 377 300 354 315 288 210 397 366 377 57 271 265 0020 Bonsor Recreation Complex 599 380 519 419 351 235 612 598 589 105 296 302 0021 Metropolis at Metrotown 1603 1262 1337 1260 1046 666 1674 1617 1777 335 887 986 0022 Marlborough Elementary 573 374 518 383 349 237 586 556 587 91 321 301 0023 Brantford Elementary 222 147 211 163 131 93 213 197 227 38 130 120 0024 Morley Elementary 238 132 255 158 116 70 259 222 240 25 107 98 0026 Armstrong Elementary 238 132 255 158 116 70 259 222 240 25 107 98 0026 Armstrong Elementary 425 180 424 242 206 141 449 428 388 70 180 144 0028 South Slope Elementary 440 291 427 282 271 163 467 439 457 100 215 213 0030 Windsor Elementary 440 291 427 282 271 163 467 439 457 100 215 213 0030 Windsor Elementary 406 256 360 274 282 271 163 467 439 457 100 215 213 0030 Windsor Elementary 406 265 360 274 282 271 163 467 439 457 100 215 213 0030 Windsor Elementary 406 265 360 274 282 271 163 467 439 457 100 215 213 0030 Windsor Elementary 406 265 360 274 282 271 163 467 439 457 100 215 213 0030 Windsor Elementary 406 265 360 274 282 271 163 467 439 457 100 215 213 0030 Windsor Elementary 406 265 360 274 282 271 163 467 439 457 100 215 213 0030 Windsor Elementary 406 265 360 274 282 271 163 467 439 457 100 215 213 0030 Windsor Elementary 406 265 360 274 282 271 163 467 439 457 100 215 213 0035 Second Street School 551 269 584 297 255 155 54 189 194 196 183 13 54 51 0035 Second Street School 551 269 584 297 255 155 554 545 551 76 224 204 204 206 303 Taylor Park E													
0013 Stoney Creek School 443 167 422 207 184 131 435 420 393 48 159 129 0014 Cascade Heights Elementary 757 370 686 417 336 238 750 711 699 79 283 310 015 Shadbolt Centre 1142 570 1079 662 588 384 1161 1087 1062 115 508 463 016 Seaforth Elementary 431 295 449 317 286 201 422 386 385 54 273 245 017 Lougheed Mall 1462 666 1312 814 687 457 1491 1454 1338 155 582 526 018 Imman Elementary 437 283 407 296 276 184 451 436 434 58 253 245 019 Chaffey-Burke Elementary 377 300 354 315 288 210 397 366 377 57 271 265 020 Bonsor Recreation Complex 599 380 519 419 351 235 612 598 589 105 296 302 0021 Metropolis at Metrotown 1603 1262 1337 1260 1046 666 1674 1617 1777 335 887 986 0022 Marlborough Elementary 573 374 518 383 349 237 586 556 587 91 321 301 0023 Brantford Elementary 222 147 211 163 313 93 213 197 227 38 130 120 0024 Morley Elementary 232 132 233 302 249 222 153 318 302 307 37 214 192 0024 Morley Elementary 238 132 255 158 116 70 259 222 240 25 107 98 0025 Lakeview Elementary 348 193 347 218 215 501 481 508 53 272 243 0027 Suncrest Elementary 348 193 347 218 215 501 481 508 53 272 243 0029 Nelson Elementary 348 193 347 218 215 137 352 334 319 53 174 156 0029 Nelson Elementary 301 198 286 228 178 114 320 293 319 61 174 154 0031 Clinton Elementary 406 265 360 274 238 158 418 393 447 61 205 215 0033 Taylor Park Elementary 406 265 360 274 238 158 418 393 447 61 205 215 0033 Edmonds Community Centre 2310 1337 2244 118 118 178 184 380 393 447 61 205 215 0035 Second Street School 551 269 584 297 255 152 554 545 551 76 224 204 0036 Special Voting Opportunity 406 59 107 109 87 40 148 139 93 177 76 47 0035 Second Street School 551 269 584 297 255 152 554 545 551 76 224 204 0036 Special Voting Opportunity 406 59 107 109 87 40 148 139 93 17 76 47 0035 Special Voting Opportunity 233 1295 2108 1208 1239 1230 802 23267 22158 22164 3107 10724 10104													
0014 Cascade Heights Elementary 757 370 686 417 336 238 750 711 699 79 283 310 0015 Shadbolt Centre 1142 570 1079 662 588 384 1161 1087 1062 115 508 463 0016 Seaforth Elementary 431 295 449 317 286 201 422 386 385 54 273 245 0017 Lougheed Mall 1462 666 1312 814 687 457 1491 1454 1338 155 582 526 018 Inman Elementary 437 283 407 296 276 184 451 436 434 58 253 245 0019 Chaffey-Burke Elementary 377 300 354 315 288 210 397 366 377 57 271 265 0020 Bonsor Recreation Complex 599 380 519 419 351 235 612 598 589 105 296 302 0021 Metropolis at Metrotown 1603 1262 1337 1260 1046 666 1674 1617 1777 335 887 986 0022 Marlborough Elementary 222 147 211 163 131 93 213 197 227 38 130 120 0024 Morley Elementary 321 233 302 249 222 153 318 302 307 37 214 192 0025 Lakeview Elementary 238 132 255 158 116 70 259 222 240 25 107 98 0026 Armstrong Elementary 425 180 494 337 310 215 501 481 508 53 272 243 0027 Suncrest Elementary 425 180 424 242 206 141 449 428 388 70 180 144 0028 South Slope Elementary 301 198 286 228 178 114 320 293 319 61 174 154 0028 South Slope Elementary 301 198 286 228 178 114 320 293 319 61 174 154 0031 Clinton Elementary 406 265 360 274 238 158 418 393 447 61 205 212 0032 Edmonds Community Centre 2310 1337 2234 1428 1178 789 2394 2291 2370 380 992 975 0033 Taylor Park Elementary 406 265 360 274 238 158 418 393 447 61 205 212 0036 Special Voting Opportunity 400 59 107 109 87 40 148 139 93 17 76 47 6 47 0036 CANDIDATE TOTALS 2337 1295 2108 1398 12130 8029 23267 22158 22164 3107 10724 10104													
0015 Shadbolt Centre	-												
0016 Seaforth Elementary													
0017 Lougheed Mall 1462 666 1312 814 687 457 1491 1454 1338 155 582 526 0018 Imman Elementary 437 283 407 296 276 184 451 436 434 58 253 245 0019 Chaffey-Burke Elementary 377 300 354 315 288 210 397 366 377 57 271 265 0020 Bonsor Recreation Complex 599 380 519 419 351 235 612 598 589 105 296 302 0021 Metropolis at Metrotown 1603 1262 1337 1260 1046 666 1674 1617 1777 335 887 986 0022 Marlborough Elementary 573 374 518 383 349 237 586 556 587 91 321 301 0023 Elementary 321 233 302 249 2222													
0018 Inman Elementary 437 283 407 296 276 184 451 436 434 58 253 245 0019 Chaffey-Burke Elementary 377 300 354 315 288 210 397 366 377 57 271 265 0020 Bonsor Recreation Complex 599 380 519 419 351 235 612 598 589 105 296 302 0021 Metropolis at Metrotown 1603 1262 1337 1260 1046 666 1674 1617 1777 335 88 986 0022 Marlborough Elementary 573 374 518 383 349 237 586 556 587 91 321 301 202 141 163 131 93 213 197 227 38 130 120 0024 Morley Elementary 321 233 302 249 222 153 318 302 30													
0019 Chaffey-Burke Elementary 377 300 354 315 288 210 397 366 377 57 271 265 0020 Bonsor Recreation Complex 599 380 519 419 351 235 612 598 589 105 296 302 0021 Metropolis at Metrotown 1603 1262 1337 1260 1046 666 1674 1617 1777 335 887 986 0022 Marlborough Elementary 573 374 518 383 349 237 586 556 587 91 321 301 0023 Brantford Elementary 222 147 211 163 131 93 213 197 227 38 130 120 0024 Morley Elementary 321 233 302 249 222 153 318 302 307 37 214 192 0025 Lakeview Elementary 238 132 255 158 116 70 259 222 240 25 107 98													
0020 Bonsor Recreation Complex 599 380 519 419 351 235 612 598 589 105 296 302 0021 Metropolis at Metrotown 1603 1262 1337 1260 1046 666 1674 1617 1777 335 887 986 0022 Marlborough Elementary 222 147 518 383 349 237 586 556 587 91 321 301 0024 Morley Elementary 222 147 211 163 131 93 213 197 227 38 130 120 0024 Morley Elementary 321 233 302 249 222 153 318 302 307 37 214 192 0025 Lakeview Elementary 238 132 255 158 116 70 259 222 240 25 107 98 0026 Armstrong Elementary 425 180 424 242 206													
0021 Metropolis at Metrotown 1603 1262 1337 1260 1046 666 1674 1617 1777 335 887 986 0022 Marlborough Elementary 573 374 518 383 349 237 586 556 587 91 321 301 0023 Brantford Elementary 222 147 211 163 131 93 213 197 227 38 130 120 0024 Morley Elementary 321 233 302 249 222 153 318 302 307 37 214 192 0025 Lakeview Elementary 238 132 255 158 116 70 259 222 240 25 107 98 0026 Armstrong Elementary 516 336 498 337 310 215 501 481 508 53 272 243 0027 Suncrest Elementary 425 180 424 242 206													
0022 Marlborough Elementary 573 374 518 383 349 237 586 556 587 91 321 301 0023 Brantford Elementary 222 147 211 163 131 93 213 197 227 38 130 120 0024 Morley Elementary 321 233 302 249 222 153 318 302 307 37 214 192 0025 Lakeview Elementary 238 132 255 158 116 70 259 222 240 25 107 98 0026 Armstrong Elementary 516 336 498 337 310 215 501 481 508 53 272 243 0027 Suncrest Elementary 425 180 424 242 206 141 449 428 388 70 180 144 0028 South Slope Elementary 348 193 347 218 215 137 352 334 319 53 174 156 0029 Nelso													
0023 Brantford Elementary 222 147 211 163 131 93 213 197 227 38 130 120 0024 Morley Elementary 321 233 302 249 222 153 318 302 307 37 214 192 0025 Lakeview Elementary 238 132 255 158 116 70 259 222 240 25 107 98 0026 Armstrong Elementary 516 336 498 337 310 215 501 481 508 53 272 243 0027 Suncrest Elementary 425 180 424 242 206 141 449 428 388 70 180 144 0027 Suncrest Elementary 348 193 347 218 215 137 352 334 319 53 174 156 0029 Nel son Elementary 440 291 427 282 271 163 467 439 457 100 215 213 0030 Windsor Ele	•												
0024 Morley Elementary 321 233 302 249 222 153 318 302 307 37 214 192 0025 Lakeview Elementary 238 132 255 158 116 70 259 222 240 25 107 98 0026 Armstrong Elementary 516 336 498 337 310 215 501 481 508 53 272 243 0027 Suncrest Elementary 425 180 424 242 206 141 449 428 388 70 180 144 0028 South Slope Elementary 348 193 347 218 215 137 352 334 319 53 174 156 0029 Nelson Elementary 440 291 427 282 271 163 467 439 457 100 215 213 0030 Windsor Elementary 645 328 664 352 299 210 672 650 645 144 266 257 0031 Clinton E													
0025 Lakeview Elementary 238 132 255 158 116 70 259 222 240 25 107 98 0026 Armstrong Elementary 516 336 498 337 310 215 501 481 508 53 272 243 0027 Suncrest Elementary 425 180 424 242 206 141 449 428 388 70 180 144 0028 South Slope Elementary 348 193 347 218 215 137 352 334 319 53 174 156 0029 Nelson Elementary 440 291 427 282 271 163 467 439 457 100 215 213 0030 Windsor Elementary 301 198 286 228 178 114 320 293 319 61 174 154 0031 Clinton Elementary 645 328 664 352 299 210 672 650 645 144 266 257 0032 Edmonds													
0026 Armstrong Elementary 516 336 498 337 310 215 501 481 508 53 272 243 0027 Suncrest Elementary 425 180 424 242 206 141 449 428 388 70 180 144 0028 South Slope Elementary 348 193 347 218 215 137 352 334 319 53 174 156 0029 Nelson Elementary 440 291 427 282 271 163 467 439 457 100 215 213 0030 Windsor Elementary 301 198 286 228 178 114 320 293 319 61 174 154 0031 Clinton Elementary 645 328 664 352 299 210 672 650 645 144 266 257 0032 Edmonds Community Centre 2310 1337 2234 1428 1178 789 2394 2291 2370 380 992 975 <													
0027 Suncrest Elementary 425 180 424 242 206 141 449 428 388 70 180 144 0028 South Slope Elementary 348 193 347 218 215 137 352 334 319 53 174 156 0029 Nelson Elementary 440 291 427 282 271 163 467 439 457 100 215 213 0030 Windsor Elementary 301 198 286 228 178 114 320 293 319 61 174 154 0031 Clinton Elementary 645 328 664 352 299 210 672 650 645 144 266 257 0032 Edmonds Community Centre 2310 1337 2234 1428 1178 789 2394 2291 2370 380 992 975 0033 Taylor Park Elementary 406 265 360 274 238 158 418 393 447 61 205 212													
0028 South Slope Elementary 348 193 347 218 215 137 352 334 319 53 174 156 0029 Nelson Elementary 440 291 427 282 271 163 467 439 457 100 215 213 0030 Windsor Elementary 301 198 286 228 178 114 320 293 319 61 174 154 0031 Clinton Elementary 645 328 664 352 299 210 672 650 645 144 266 257 0032 Edmonds Community Centre 2310 1337 2234 1428 1178 789 2394 2291 2370 380 992 975 0033 Taylor Park Elementary 406 265 360 274 238 158 418 393 447 61 205 212 0034 University Highlands 185 58 176 63 55													
0029 Nelson Elementary 440 291 427 282 271 163 467 439 457 100 215 213 0030 Windsor Elementary 301 198 286 228 178 114 320 293 319 61 174 154 0031 Clinton Elementary 645 328 664 352 299 210 672 650 645 144 266 257 0032 Edmonds Community Centre 2310 1337 2234 1428 1178 789 2394 2291 2370 380 992 975 0033 Taylor Park Elementary 406 265 360 274 238 158 418 393 447 61 205 212 0034 University Highlands 185 58 176 63 55 49 194 196 183 13 54 51 0035 Second Street School 551 269 584 297 255													
0030 Windsor Elementary 301 198 286 228 178 114 320 293 319 61 174 154 0031 Clinton Elementary 645 328 664 352 299 210 672 650 645 144 266 257 0032 Edmonds Community Centre 2310 1337 2234 1428 1178 789 2394 2291 2370 380 992 975 0033 Taylor Park Elementary 406 265 360 274 238 158 418 393 447 61 205 212 0034 University Highlands 185 58 176 63 55 49 194 196 183 13 54 51 0035 Second Street School 551 269 584 297 255 152 554 545 551 76 224 204 0036 Special Voting Opportunity 140 59 107 109 87 40 148 139 93 17 76 47													
0031 Clinton Elementary 645 328 664 352 299 210 672 650 645 144 266 257 0032 Edmonds Community Centre 2310 1337 2234 1428 1178 789 2394 2291 2370 380 992 975 0033 Taylor Park Elementary 406 265 360 274 238 158 418 393 447 61 205 212 0034 University Highlands 185 58 176 63 55 49 194 196 183 13 54 51 0035 Second Street School 551 269 584 297 255 152 554 545 551 76 224 204 0036 Special Voting Opportunity 140 59 107 109 87 40 148 139 93 17 76 47 CANDIDATE TOTALS 23373 12959 21082 13983 12130 8029 23267 22158 22164 3107 10724 10104 <													
0032 Edmonds Community Centre 2310 1337 2234 1428 1178 789 2394 2291 2370 380 992 975 0033 Taylor Park Elementary 406 265 360 274 238 158 418 393 447 61 205 212 0034 University Highlands 185 58 176 63 55 49 194 196 183 13 54 51 0035 Second Street School 551 269 584 297 255 152 554 545 551 76 224 204 0036 Special Voting Opportunity 140 59 107 109 87 40 148 139 93 17 76 47 CANDIDATE TOTALS 23373 12959 21082 13983 12130 8029 23267 22158 22164 3107 10724 10104													
0033 Taylor Park Elementary 406 265 360 274 238 158 418 393 447 61 205 212 0034 University Highlands 185 58 176 63 55 49 194 196 183 13 54 51 0035 Second Street School 551 269 584 297 255 152 554 545 551 76 224 204 0036 Special Voting Opportunity 140 59 107 109 87 40 148 139 93 17 76 47 CANDIDATE TOTALS 23373 12959 21082 13983 12130 8029 23267 22158 22164 3107 10724 10104													
0034 University Highlands 185 58 176 63 55 49 194 196 183 13 54 51 0035 Second Street School 551 269 584 297 255 152 554 545 551 76 224 204 0036 Special Voting Opportunity 140 59 107 109 87 40 148 139 93 17 76 47 CANDIDATE TOTALS 23373 12959 21082 13983 12130 8029 23267 22158 22164 3107 10724 10104	-												
0035 Second Street School 551 269 584 297 255 152 554 545 551 76 224 204 0036 Special Voting Opportunity 140 59 107 109 87 40 148 139 93 17 76 47 CANDIDATE TOTALS 23373 12959 21082 13983 12130 8029 23267 22158 22164 3107 10724 10104													
0036 Special Voting Opportunity 140 59 107 109 87 40 148 139 93 17 76 47 CANDIDATE TOTALS 23373 12959 21082 13983 12130 8029 23267 22158 22164 3107 10724 10104													
CANDIDATE TOTALS 23373 12959 21082 13983 12130 8029 23267 22158 22164 3107 10724 10104													
CANDIDATE PERCENT 8.53 4.73 7.70 5.10 4.43 2.93 8.49 8.09 8.09 1.13 3.91 3.69													
	CANDIDATE PERCE	NT 8.53	4.73	7.70	5.10	4.43	2.93	8.49	8.09	8.09	1.13	3.91	3.69

RUN DATE:11/19/14 12:04 PM

REPORT-EL111

PAGE 0006

OFFICE OF COUNCILLOR

WITH 36 OF 36 POLLS REPORTING

VUIE FUR 8	5.4							
	PΜ							
	a C							
	u D		N	V				
·	10	RР	Ť	i 0 - 3	JW H			V
	N	a 0		c L	a A	e A	V 0	N 0
	E	уW	ΤT	k K	m N	1 R	ΕT	DΤ
	L	Ē	οА	0	e G	e D	RΕ	ΕE
	L	R	m O	W	s	n	S	RS
	(BCA			(BCA)	(BCA)	(BFC)	-	
0001 Gilmore Avenue School	78	4 328	101	745	669	440	16	1982
0002 Rosser Elementary School	36		59	338	356	207	8	897
0003 Capitol Hill Elementary	58		101	547	551	318	8	1557
0004 Westridge Elementary	37		70	355	326	249	16	1068
0005 Kitchener Elementary	52		98	516	481	305	24	1531
•	52			488	514	439	24 24	1837
0006 Alpha Secondary	182		154 292			1255		
0007 Brentwood Mall				1761	1676		24	4286
0008 Burnaby North Secondary	45		98	435	430	328	32	1169
0009 Parkcrest Elementary	39		90	375	372	317	8	1212
0010 Lochdale Community	34		64	308	293	279	8	831
0011 Sperling Elementary	47		83	448	431	368	0	1085
0012 Forest Grove Elementary	61		45	594	539	231	0	1038
0013 Stoney Creek School	41		51	400	339	229	16	862
0014 Cascade Heights Elementary	70		114	627	598	441	0	1664
0015 Shadbolt Centre	103		155	1007	967	697	56	2353
0016 Seaforth Elementary	36		62	360	350	311	8	1099
0017 Lougheed Mall	138	0 633	203	1262	1191	861	40	3590
0018 Inman Elementary	41		99	390	386	311	0	1080
0019 Chaffey-Burke Elementary	34	7 283	71	335	328	323	0	856
0020 Bonsor Recreation Complex	56	1 317	132	490	511	442	8	1646
0021 Metropolis at Metrotown	152	0 932	473	1304	1654	1276	96	5687
0022 Marlborough Elementary	53	5 334	132	503	505	440	32	1363
0023 Brantford Elementary	20	4 143	43	192	202	158	0	678
0024 Morley Elementary	30	1 227	50	292	250	270	8	960
0025 Lakeview Elementary	22	6 122	26	203	200	139	0	620
0026 Armstrong Elementary	48		73		427	366	0	1374
0027 Suncrest Elementary	41	3 205	57	378	336	245	0	833
0028 South Slope Elementary	33		47		277	238	16	824
0029 Nelson Elementary	45		82		392	299	8	1377
0030 Windsor Elementary	29		85		249	229	0	795
0031 Clinton Elementary	61		98		546	388	8	1492
0032 Edmonds Community Centre	225				2096	1475	16	6729
•	38		78		345	307	0	829
0033 Taylor Park Elementary	17	-		-	156	81	16	322
0034 University Highlands						314		322 1274
0035 Second Street School	52				474		0	
0036 Special Voting Opportunity	12				73	104	56	857
CANDIDATE TOTAL			3959		19490	14680	552	57657
CANDIDATE PERCE	NT 3.8	9 2.10	.72	3.59	3.55	2.68		

RUN DATE:11/19/14 12:04 PM

REPORT-EL111 PAGE 0007

Bonsor Park

WITH 36 OF 36 POLLS REPORTING

VOTE FOR 1

۷C	HE FUR I		_		
				V U	-
			,		0
		Υ		E T	D_T_
		е	N	RE	ΕE
		S	0	S	RS
		(NON)	(NON)		
0001	Cilmana Aranca Cabaal	1077	01		045
	Gilmore Avenue School	1077	81	0	245
	Rosser Elementary School	466	44	0	158
	Capitol Hill Elementary	795	89	0	192
	Westridge Elementary	550	50	0	130
	Kitchener Elementary	715	84	1	222
	Alpha Secondary	804	101	1	285
	Brentwood Mall	2526	244	0	703
	Burnaby North Secondary	667	79	1	158
	Parkcrest Elementary	591	60	1	209
	Lochdale Community	512	57	0	131
0011	Sperling Elementary	673	80	0	178
	Forest Grove Elementary	772	56	0	92
	Stoney Creek School	586	26	1	93
0014	Cascade Heights Elementary	904	79	1	280
	Shadbolt Centre	1562	102	1	291
0016	Seaforth Elementary	633	61	0	128
0017	Lougheed Mall	1960	159	2	392
0018	Inman Elementary	659	63	0	114
0019	Chaffey-Burke Elementary	586	58	0	121
0020	Bonsor Recreation Complex	863	62	1	213
0021	Metropolis at Metrotown	2406	278	4	736
0022	Marlborough Elementary	828	71	1	190
0023	Brantford Elementary	332	25	0	82
0024	Morley Elementary	494	63	0	94
0025	Lakeview Elementary	329	33	0	70
0026	Armstrong Elementary	722	71	0	175
	Suncrest Elementary	568	33	1	116
0028	South Slope Elementary	507	19	0	112
	Nelson Elementary	657	51	0	167
	Windsor Elementary	465	29	0	97
	Clinton Elementary	904	64	0	179
	Edmonds Community Centre	3144	294	0	907
	Taylor Park Elementary	613	29	0	101
	University Highlands	236	21	0	26
	Second Street School	718	57	1	183
	Special Voting Opportunity	187	9	0	114
	CANDIDATE TOTALS	31011	2782	17	7684
	CANDIDATE PERCENT	91.76	8.23		
	5, 1, 5 25, 1, 2 , 1, 10 2, 11		5.25		

Cottonwood

WITH 36 OF 36 POLLS REPORTING

	() V . U	V
		V 0	N O
Υ		ΕT	DΤ
е	N	RΕ	ΕE
s (NON)	o (NON)	S	R S
1095 466	98 56	0 0	210 146
	e s (NON) 1095	Y e N s o (NON) (NON)	V 0 Y E T e N R E s o S (NON) (NON)

RUN DATE:11/19/14 12:04 PM

REPORT-EL111

PAGE 0008

Cottonwood

WITH 36 OF 36 POLLS REPORTING

VOTE FOR 1

VC	TIE FUR I			_	V 0
		Υ		ET	DT
		'e	N	R E	EE
		s		S	R S
(CC	NTINUED FROM PREVIOUS PAGE)	(NON)	(NON)	•	•
0003	Capitol Hill Elementary	815	91	0	170
0004	Westridge Elementary	553	67	0	110
0005	Kitchener Elementary	720	99	0	203
0006	Alpha Secondary	821	129	0	241
0007	Brentwood Mall	2553	279	0	641
8000	Burnaby North Secondary	653	104	2	146
0009	Parkcrest Elementary	604	81	1	175
0010	Lochdale Community	515	77	1	107
0011	Sperling Elementary	697	92	1	141
0012	Forest Grove Elementary	799	58	0	63
	Stoney Creek School	596	38	0	72
0014	Cascade Heights Elementary	894	104	0	266
0015	Shadbolt Centre	1552	129	0	275
0016	Seaforth Elementary	634	75	0	113
0017	Lougheed Mall	1997	155	3	358
	Inman Elementary	625	97	0	114
0019	Chaffey-Burke Elementary	557	68	0	140
0020	Bonsor Recreation Complex	775	117	1	246
0021	Metropolis at Metrotown	2241	346	5	832
0022	Marlborough Elementary	805	101	2	182
	Brantford Elementary	320	46	0	73
0024	Morley Elementary	480	73	0	98
0025	Lakeview Elementary	317	42	1	72
0026	Armstrong Elementary	740	76	0	152
0027	Suncrest Elementary	562	44	0	112
0028	South Slope Elementary	478	48	0	112
0029	Nelson Elementary	612	85	1	177
0030	Windsor Elementary	445	46	0	100
0031	Clinton Elementary	880	88	1	178
0032	Edmonds Community Centre	3067	444	1	833
	Taylor Park Elementary	588	51	0	104
	University Highlands	239	21	0	23
	Second Street School	713	78	0	168
0036	Special Voting Opportunity	181	16	3	110
	CANDIDATE TOTALS	30589	3619	23	7263
	CANDIDATE PERCENT	89.42	10.57		

Stride

WITH 36 OF 36 POLLS REPORTING

			() V () V
				V 0	N O
		Υ		ΕT	DΤ
		е	N	RΕ	ΕE
		S	0	S	R S
		(NON)	(NON)		
0001	Gilmore Avenue School	1075	103	0	225
0002	Rosser Elementary School	470	44	0	154
0003	Capitol Hill Elementary	817	89	0	170
0004	Westridge Elementary	539	70	0	121

RUN DATE:11/19/14 12:04 PM

REPORT-EL111

PAGE 0009

Stride

WITH 36 OF 36 POLLS REPORTING

VOTE FOR 1

VC	JIE FUR I		_		
				V U	-
		Υ		VO N ET	10 DT
		e e	N	R E	EE
		s	,,	S	RS
(C(ONTINUED FROM PREVIOUS PAGE)	(NON)	(NON)	·	
0005	Kitchener Elementary	700	103	0	219
0006	Alpha Secondary	799	135	0	257
	Brentwood Mall	2486	304	0	683
8000	Burnaby North Secondary	654	96	0	155
0009	Parkcrest Elementary	601	84	0	176
0010	Lochdale Community	504	84	0	112
0011	Sperling Elementary	682	97	0	152
0012	Forest Grove Elementary	785	62	0	73
0013	Stoney Creek School	571	48	0	87
0014	Cascade Heights Elementary	881	101	0	282
0015	Shadbolt Centre	1550	127	0	279
0016	Seaforth Elementary	626	74	0	122
0017	Lougheed Mall	1922	203	1	387
0018	Inman Elementary	627	91	0	118
0019	Chaffey-Burke Elementary	551	72	0	142
0020	Bonsor Recreation Complex	783	104	0	252
0021	Metropolis at Metrotown	2251	340	3	830
0022	Marlborough Elementary	816	86	0	188
	Brantford Elementary	326	43	0	70
0024	Morley Elementary	497	58	0	96
0025	Lakeview Elementary	331	28	0	73
0026	Armstrong Elementary	729	85	1	153
0027	Suncrest Elementary	566	41	0	111
	South Slope Elementary	503	31	0	104
	Nelson Elementary	627	71	0	177
	Windsor Elementary	452	44	0	95
	Clinton Elementary	920	62	0	165
	Edmonds Community Centre	3227	356	0	762
	Taylor Park Elementary	634	38	0	71
	University Highlands	233	26	0	24
	Second Street School	717	75	0	167
0036	Special Voting Opportunity	184	17	0	109
	CANDIDATE TOTALS	30636	3492	5	7361
	CANDIDATE PERCENT	89.76	10.23		

Westridge

WITH 36 OF 36 POLLS REPORTING

TOTE TOR I				
		C) V (JV
			V 0	N O
	Υ		ΕT	DΤ
	e	N	RΕ	ΕE
	s (NON)	o (NON)	S	R S
0001 Gilmore Avenue School	1069	109	1	224
0002 Rosser Elementary School	469	47	0	152
0003 Capitol Hill Elementary	819	86	0	171
0004 Westridge Elementary	577	59	0	94
0005 Kitchener Elementary	706	103	1	212
0006 Alpha Secondary	815	121	0	255

RUN DATE:11/19/14 12:04 PM

REPORT-EL111

PAGE 0010

Westridge

WITH 36 OF 36 POLLS REPORTING

VOTE FOR 1

0 V U	0
V O N	
• - •	DT
e N R E	ΕE
s o S	R S
(CONTINUED FROM PREVIOUS PAGE) (NON) (NON)	
••••	
0007 Brentwood Mall 2476 308 0	689
0008 Burnaby North Secondary 676 91 1	137
0009 Parkcrest Elementary 606 85 0	170
0010 Lochdale Community 554 50 0	96
0011 Sperling Elementary 707 86 0	138
0012 Forest Grove Elementary 787 63 0	70
0013 Stoney Creek School 579 37 1	89
0014 Cascade Heights Elementary 866 116 0	282
0015 Shadbolt Centre 1517 147 2	290
0016 Seaforth Elementary 616 83 0	123
0017 Lougheed Mall 1898 208 0	407
0018 Inman Elementary 617 99 0	120
0019 Chaffey-Burke Elementary 541 81 0	143
0020 Bonsor Recreation Complex 749 130 2	258
0021 Metropolis at Metrotown 2146 386 3	889
0022 Marlborough Elementary 784 111 0	195
0023 Brantford Elementary 313 41 0	85
0024 Morley Elementary 468 71 0	112
0025 Lakeview Elementary 307 44 0	81
0026 Armstrong Elementary 709 93 0	166
0027 Suncrest Elementary 544 55 0	119
0028 South Slope Elementary 476 47 0	115
0029 Nelson Elementary 600 83 0	192
0030 Windsor Elementary 420 61 0	110
0031 Clinton Elementary 857 98 0	192
0032 Edmonds Community Centre 2966 496 0	883
0033 Taylor Park Elementary 573 61 1	108
0034 University Highlands 236 24 0	23
0035 Second Street School 682 90 1	186
0036 Special Voting Opportunity 161 27 0	122
CANDIDATE TOTALS 29886 3897 13	7698
CANDIDATE PERCENT 88.46 11.53	

Willingdon

WITH 36 OF 36 POLLS REPORTING

			U	V U	V
			1	1 0 V	V 0
		Υ		ΕT	DT
		е	N	RΕ	ΕE
		S	0	S	RS
		(NON)	(NON)		
0001	Gilmore Avenue School	1190	64	0	149
0002	Rosser Elementary School	521	32	1	114
0003	Capitol Hill Elementary	869	68	0	139
0004	Westridge Elementary	582	51	0	97
0005	Kitchener Elementary	809	67	0	146
0006	Alpha Secondary	922	84	0	185
0007	Brentwood Mall	2768	202	0	503
8000	Burnaby North Secondary	717	66	0	122

RUN DATE:11/19/14 12:04 PM

REPORT-EL111

PAGE 0011

Willingdon

WITH 36 OF 36 POLLS REPORTING

VUII	E FUR I				
			_	V U	
			,		١0
		Υ		E T	D_T_
		е	N	RE	ΕE
		S	0	S	RS
(CON	TINUED FROM PREVIOUS PAGE)	(NON)	(NON)		
	arkcrest Elementary	650	64	0	147
	ochdale Community	565	46	0	89
	perling Elementary	738	72	0	121
	orest Grove Elementary	801	53	0	66
	toney Creek School	589	36	0	81
0014 C	ascade Heights Elementary	950	71	0	243
0015 SI	hadbolt Centre	1613	106	0	237
0016 S	eaforth Elementary	652	66	0	104
0017 Le	ougheed Mall	1993	167	0	353
0018 I	nman Elementary	669	71	0	96
0019 CI	haffey-Burke Elementary	584	60	0	121
0020 B	onsor Recreation Complex	815	93	0	231
0021 M	etropolis at Metrotown	2357	303	2	762
0022 M	arlborough Elementary	827	90	0	173
0023 B	rantford Elementary	323	37	0	79
0024 M	orley Elementary	480	71	0	100
0025 L	akeview Elementary	325	38	0	69
0026 A	rmstrong Elementary	738	78	0	152
0027 S	uncrest Elementary	570	38	0	110
0028 S	outh Slope Elementary	490	40	0	108
0029 N	elson Elementary	625	72	0	178
0030 W	indsor Elementary	449	42	0	100
0031 C	linton Elementary	882	89	1	175
0032 E	dmonds Community Centre	3142	379	0	824
0033 T	aylor Park Elementary	594	50	0	99
0034 U	niversity Highlands	240	21	0	22
0035 S	econd Street School	705	82	0	172
0036 S	pecial Voting Opportunity	210	9	0	91
	CANDIDATE TOTALS	31954	2978	4	6558
	CANDIDATE PERCENT	91.47	8.52		

RUN DATE:11/19/14 12:04 PM

REPORT-EL111

PAGE 0001

WITH 36 OF 36 POLLS REPORTING

		BCT
		A A O
		LST
		LTA
		0 L
		Ť
		S
0001	Gilmore Avenue School	1403
	Rosser Elementary School	668
	Capitol Hill Elementary	1076
	Westridge Elementary	730
	Kitchener Elementary	1022
	Alpha Secondary	, 1191
	Brentwood Mall	3473
	Burnaby North Secondary	905
	Parkcrest Elementary	861
	Lochdale Community	700
	Sperling Elementary	931
	Forest Grove Elementary	920
	Stoney Creek School	706
	Cascade Heights Elementary	1264
	Shadbolt Centre	1956
	Seaforth Elementary	822
	Lougheed Mall	2513
	Inman Elementary	836
	Chaffey-Burke Elementary	765
	Bonsor Recreation Complex	1139
0021	Metropolis at Metrotown	3424
0022	Marlborough Elementary	1090
0023	Brantford Elementary	439
0024	Morley Elementary	651
0025	Lakeview Elementary	432
	Armstrong Elementary	968
0027	Suncrest Elementary	718
0028	South Slope Elementary	638
0029	Nelson Elementary	875
0030	Windsor Elementary	591
0031	Clinton Elementary	1147
0032	Edmonds Community Centre	4345
	Taylor Park Elementary	743
	University Highlands	283
	Second Street School	959
0036	Special Voting Opportunity	310
	CANDIDATE TOTAL	S 41494