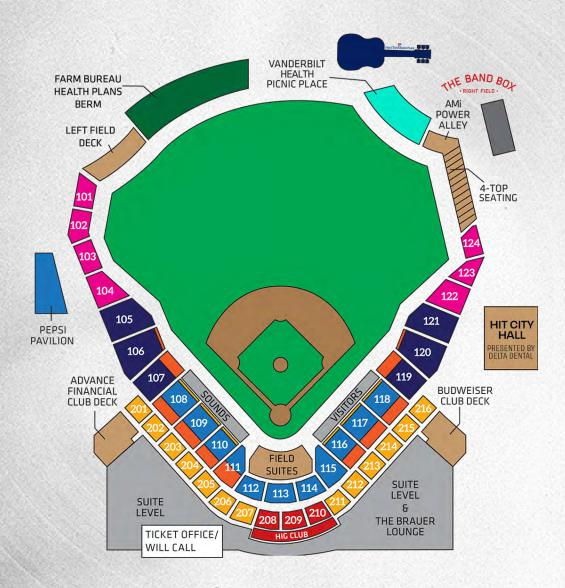
2022 NASHVILLE SOUNDS MEDIA GUIDE



TRIPLE-A AFFILIATE OF THE MILWAUKEE BREWERS

FIRST HORIZON PARK BALLPARK MAP



ADA accessible areas are located in sections 102, 106, 107, 115, 119, 120 & 206

HIG CLUB CLUB PREMIUM DUGOUT SELECT CORNER



NASHVILLE SOUNDS BASEBALL CLUB FIRST HORIZON PARK 19 JUNIOR GILLIAM WAY NASHVILLE, TN 37219 615-690-4487 WWW.NASHVILLESOUNDS.COM @NASHVILLESOUNDS

OWNERSHIP

Frank Ward	Owner
Masahiro Honzawa	Owner

EXECUTIVE MANAGEMENT

Adam English	General Manager & Chief Operating Officer
Doug Scopel Assist	ant General Manager & Vice President of Operations
Danielle Gaw	Vice President of Corporate Partnerships
Taylor Fisher	Vice President of Ticket Sales & Service

FIRST HORIZON PARK



Located just north of downtown Nashville, state-of-the-art First Horizon Park opened in 2015. With a stunning backdrop of the Nashville skyline, the ballpark has become the crown jewel of a rapidly-growing Germantown neighborhood. Through the first six years of game play, over 3.2 million fans have passed through the gates. The Sounds led Minor League Baseball in attendance in 2021 with 436,868.

LARGEST CROWDS IN FIRST HORIZON PARK HISTORY

1. 11,824 - March 24, 2018 - Texas Rangers Exhibition Game 2. 11,764 - July 3, 2017 vs. Oklahoma City 3. 11,759 - July 3, 2016 vs. Oklahoma City 4. 11,692 - September 2, 2018 vs. Memphis 5. 11,691 - July 4, 2018 vs. Iowa 6. 11,686 - July 4, 2021 vs. Louisville 7. 11,684 - June 25, 2016 vs. Omaha 8. 11,678 - June 17, 2017 vs. New Orleans 9. 11,622 - June 15, 2019 vs. Salt Lake 10. 11,596 - July 7, 2017 vs. Memphis

108 sellouts in First Horizon Park history

GroundbreakingJanuary 27, 2014
OpeningApril 17, 2015
Cost\$47 Million
Acreage
Concourse360-degree circulation with
concourse width varying from 24' to 35'
Design ArchitectPopulous
Capacity10,000
Club-Level Suites
Field-Level Suites4
Batting Cages
Bathrooms10
Points of Sale84
Concession Stands 5 perma-
nent stands plus additional portable stands

Team Store Square Footage	2,990
Club Lounge Square Footage	
Scoreboard Dimensions142'	
Home Clubhouse Square Footage	2,000
Visiting Clubhouse Square Footage	1,694
Playing SurfaceLatitude 36 Bermuda	grass

Dimensions:	
Left-Field Line	330
Left-Center Field	
Center-Field	
Right-Center Field	388
Right-Center Field Right-Field Line	310
O	



TABLE OF CONTENTS

Team Information	1
First Horizon Park	2
Front Office	4-12
Field Staff	14-23
Players	24-128
Opponents	
International League Information	
2021 in Review	
Nashville Baseball History	156-161
Sounds Records and History	162-187
Postseason History	188-189
Retired Numbers	
All-Time Roster	192-216
Nashville Vols History	217-218
Milwaukee Brewers	
Media Information	223-225
Pre-Game Field Schedule	
Miscellaneous Information	227-230

The 2022 Nashville Sounds Media Guide was written and designed by Chad Seely, Collin Perry and Doug Scopel. Cover design by Katelyn Fleming. Team record information compiled by members of the Sounds media relations department, past & present.

Special thanks to the Milwaukee Brewers media relations department, Casey Gower, Nashville Metro Archives and the International League and its clubs for their contributions. Statistical information provided by MLBAM, Baseball Reference and Elias Sports Bureau.

Further information about the Nashville Sounds can be obtained from the media relations department at 615-515-1107.

STAFF DIRECTORY

EXECUTIVE MANAGEMENT	
Frank Ward	Owner
Masahiro Honzawa	Owner
Adam EnglishGeneral N	Manager / Chief Operating Officer
Doug ScopelAsst. General Manager	
Danielle GawVice P	resident of Corporate Partnerships
Taylor Fisher Was	Dunaidant of Tinket Colon & Coursing
Taylor FisherVice	President of Ticket Sales & Service
FINANCE/HUMAN RESOURCE	ES
Barb Walker	
Katie Sigman	Director of Accounting
Raue Sigman	Director or Accounting
TICKET OPERATIONS & SALES	8
Kevin Kurowski	Director of Ticket Sales
Kyle Hargrove	Director of Ticket Operations
Kelsen Adeni	Account Executive
Reghan Brands	
Jay Evans	Account Executive
Jacob Friehauf	
Ben Whalin	
Kelsey Wisner	Account Executive
Travis Williams Nicholas Carr	Fan Services Manager
Nicholas Carr	Ticket Operations Coordinator
Lyndsey Tarver	Ticket Operations Coordinator
Luke Povolny	Iicket Sales Representative
Wesley Rose	Ticket Sales Representative
CORPORATE PARTNERSHIPS &	
Jeff Hem	Director of Broadcasting
Jon Brownfield	Business Development Manager
Nicole Choksi	Partnership Activation Manager
Benjamin Whalen	Partnership Activation Manager
SPECIAL EVENTS	
Sierra Siegel	Director of Special Events
RETAIL	
	D:
Wade Becker	
Frank Paruzvnski.	Merchandise Assistant



STAFF DIRECTORY

0.21.1	
COMMUNICATIONS	
	Director of Communications
Collin Perry	Communications Assistant
	Team Photographer
Casey Gowei	ream i notographer
MARKETING & PROMOTION	ONS
Abby Holman	Director of Marketing
Neil Rosen	Director of MarketingVideo & Production Manager
Indo Duedolo	Community Relations Manager
Varley Dalamed	Ententainment & Duamations Manager
Karly Deland	Entertainment & Promotions Manager
Stephen Hart	Production Event Coordinator
Buddy Yelton	Mascot Coordinator
	Digital Marketing Coordinatort
Hunter Gipson	Event Production Assistant
Katelyn Fleming	Graphic Design Assistant
	Video Production Assistant
	Brand Ambassador
Annabelle Shelly	Brand Ambassador
OPERATIONS	
Caleb Yorks	Stadium Operations Manager
	Stadium Operations Manager
Colin Brennan	Stadium Operations Assistant
Michael Coyle	Stadium Operations Assistant
Thomas Trotter	Head Groundskeeper
Shay Adams	Assistant Groundskeeper
McKinley Griggs	Assistant Groundskeeper
Matt Gallant	Clubhouse & Equipment Manager
Patrick King	Visiting Clubhouse Manager
8	8
CENTERPLATE	
Dave Keitel	District Manager
Buddy Richardson	Operations Manager
Ierry Infantino	Operations ManagerRegional Executive Chef
Michael Feldman	Executive Chef
	Warehouse Manager
	Concessions Manager
	Accounting Manager
Alley Benefield	Office Manager
They Deficited	Office ivialiage

OWNERSHIP



FRANK WARD - OWNER

Frank Ward has three loves: his family, real estate and baseball. All three have led him and MFP Baseball to Nashville.

With more than 40 years of involvement in real estate, Ward's wide range of business experience includes restructuring corporate organizations, developing high-rise office buildings in New York City, and serving as chief operating officer of a very large commercial real estate company. After serving in the U.S. Army in Korea shortly after graduating from high school, Ward earned an accounting degree from Capitol University in

Columbus, Ohio.

Ward was hired out of college by Kenneth Leventhal & Company (now Ernst & Young) in Columbus, Ohio, in 1971 as an auditor, and he eventually moved into corporate restructuring. Ward moved to Kenneth Leventhal & Company's New York City office in 1973.

In 1982, Ward was hired as Managing Director and Chief Financial Officer of HRO International, a client of his at Kenneth Leventhal & Company that was the most active high-rise office building developer in Manhattan. Ward remained at HRO International until 1995. That year, he accepted an offer to serve as Chief Operating Officer of Hiro Real Estate Co.

One of his first responsibilities at Hiro Real Estate was to draft a business plan to turn the company around. He did, and over the next 13 years, Ward steadily decreased debt and increased profits. Ward worked at Hiro Real Estate Co. as Chief Operating Officer from 1995 to 2008 before leaving with fellow Sounds owner Masahiro Honzawa to start MFP Real Estate.

Ward is a longtime baseball card collector. Acquiring the Nashville Sounds promises to be a logical progression of his career and love of the game. Between collecting cards and his more than 25 years of experience playing fantasy baseball, Ward's hobbies may be as valuable to MFP as his real estate experience.

Ward is married and has four children, two sons and two daughters. He and his wife, Renee, live in Nashville. Ward's sons Christopher and Timothy, and daughters Danielle and Katie all live in Nashville. Frank and Renee are the proud grandparents of three grandchildren.

Ward fell in love with Nashville during trips to visit his daughter at Vanderbilt. He is excited that Nashville is a growth market for real estate and has promise as a great baseball town.



OWNERSHIP



MASAHIRO HONZAWA - OWNER

MFP President Masahiro Honzawa ran the U.S. operations of his family's Hiro Real Estate Co. from 1995 to 2008. Honzawa was also active in the company's Japanese operations.

The Honzawa family has owned and operated a privately owned, 7 million-square-foot warehouse business in Japan and extensive real estate in New York City, Chicago and Los Angeles.

Honzawa graduated from Keio University in Tokyo in 1991 and continued his education in the U.S., where he earned an MBA from Columbia

University in 1998.

Before he took the helm of Hiro Real Estate's U.S. operations in 1995, he interned with Arthur Andersen LLP in New York, where he met his future MFP business partner Steve Posner, who was the partner on the Hiro Real Estate account for Arthur Andersen at the time.

In January 2008, Honzawa sold his interest in Hiro Real Estate and started MFP Real Estate.

He and his wife, Makiko, reside in New York and enjoy traveling for business and pleasure.



Pictured L-R: Former Nashville Mayor Karl Dean, Frank Ward, Masahiro Honzawa and Branch Rickey



ADAM ENGLISH - GENERAL MANAGER / CHIEF OPERATING OFFICER

Adam English serves as the General Manager & Chief Operating Officer of the Sounds and oversees all day-to-day operations related to the ballclub.

A native of Lexington, Ky., English joined the Sounds in October 2021 after serving as the Vice President and General Manager for the Gwinnett Stripers, the Triple-A Affiliate of the Atlanta Braves. English was with the Stripers since November 2018.

Prior to his three seasons with Triple-A Gwinnett, English was previously with the Triple-A Sacramento River Cats from 2013-18. He started with Sacramento as the Director of Ticket Sales and received promotions to Senior Director of Ticket Sales and Vice President of Ticket Sales and Service.

English was with the Single-A Lexington Legends from 2010-13 as the Director of Ticket Sales and later the Assistant General Manager. He began his professional career in sports with Ripken Baseball in 2006.

English graduated from Transylvania University in Lexington with a bachelor's degree in Business Administration. He resides in Franklin with his wife, Kerstin, and their son, Truett.





DOUG SCOPEL - ASSISTANT GENERAL MAN-AGER / VICE PRESIDENT OF OPERATIONS

Doug Scopel was recently named the Assistant General Manager for the Sounds, a promotion from his recent title of Vice President of Operations. Scopel initially joined the staff as an intern in February 2000 and oversees all aspects of operations for the Sounds and First Horizon Park. The 2022 season marks his 24th in professional baseball.

Scopel played a pivotal role in helping the Sounds secure the coveted 2019 Triple-A Bob Freitas Award. The Freitas Awards have been presented

by Baseball America annually since 1989 and recognize franchises for their community involvement, long term business success and consistent operational excellence.

In August 2018, Scopel was honored by Ballpark Digest as Minor League Baseball's Executive of the Year. He was also honored by Minor League News as the 2006 Public Relations Director of the Year.

He was promoted to his current position in December 2021 after serving as Vice President of Operations since 2015. Along with team ownership, Scopel served as the Sounds point person for the design, project management, and construction teams during the planning and development of state-of-the-art First Horizon Park, which opened in April 2015.

Prior to arriving in Nashville, he served as a media/community relations assistant for the Rancho Cucamonga (Cal.) Quakes.

A Pittsburgh native, Scopel earned a journalism degree from Marquette University in Milwaukee. He resides in Nashville with his wife, Michelle, daughter, Bella, and son, Milo.



DANIELLE GAW - VICE PRESIDENT OF COR-PORATE PARTNERSHIPS

Danielle Gaw is the Vice President of Corporate Partnerships, a role she was promoted to in December of 2021. She was previously in the role of Director of Corporate Partnerships since June of 2018.

Gaw's responsibilities include overseeing all aspects of corporate partnerships and activation at First Horizon Park. She also leads the corporate partnership staff through creating contracts, managing sponsorship inventory and other corporate sales-related tasks.

She joined the Sounds in a full-time capacity in September 2014 after serving as the club's Community Relations Assistant during the previous summer. She has received several promotions including Senior Manager of Corporate Partnerships in January of 2016, Director of Activation in August of 2016 and Director of Corporate Partnerships.

Prior to the Sounds, Danielle served as the Communications Intern at the Missouri State High School Activities Association, where she helped with publications, media, and state tournaments. She got her start in baseball with the Hannibal Cavemen of the Prospect League in 2011. She has also worked for the Houston Astros and the Mizzou Baseball team.

Danielle graduated from Columbia College with a bachelor's degree in Sports Management and a bachelor's degree in Marketing and is originally from Frankford, Missouri. Gaw resides in Nashville with her golden retriever, Cheerio.





TAYLOR FISHER - VICE PRESIDENT OF TICKET SALES & SERVICE

Taylor Fisher is the Sounds Vice President of Ticket Sales & Service, a role he was promoted to in December of 2021. He was previously in the role of Director of Sales since November of 2018.

Fisher joined the Sounds as a member of the Business Development team in October of 2016. His responsibilities include overseeing all aspects of ticket sales and service related to the Sounds and First Horizon Park. He is also responsible for development of corporate partnerships, selling season and group tickets, as well as hospitality

areas for corporate outings and private functions.

Prior to the Sounds, Taylor served as a Sponsorship Account Manager with the Frederick Keys, formerly of the Carolina League. He spent two years in Frederick selling corporate sponsorships. He also spent one year as the General Manager of the Old Orchard Beach Raging Tide.

Taylor has been a member of Kiwanis Club of Nashville since January of 2018 and currently serves as the President of its Foundation. He also serves as the Chair of Chamber North, one of the Area Advisors Councils for the Nashville Area Chamber of Commerce.

Taylor graduated from Bentley University with a bachelor's degree in Corporate Finance & Accounting, and Northeastern University with a master's degree in Sports Leadership. He is originally from Merrimac, Massachusetts. He resides in Ashland City, Tennessee, with his wife, Becca, and their dog, Fletcher.

COMMUNICATIONS



CHAD SEELY - DIRECTOR OF COMMUNICATIONS

Chad Seely joined the Sounds in November 2015 and was promoted to Director of Media Relations in November of 2016. He was named to Director of Communications in April of 2021.

He's responsible for writing and distributing press releases, managing game day press box operations, co-managing the club's social media efforts, facilitating baseball information, and handling media requests and content of the team's publications and website.

During the season, Seely supports the media with their gameday needs.

Prior to joining the Sounds, Seely served as the Communications Manager for the Reno Aces where he managed all communications efforts, team travel, and baseball operations. Seely also spent two years with the Clinton LumberKings of the Midwest League as the Director of Broadcasting and Media Relations. He began working in professional baseball with the Daytona Cubs in the summer of 2011.

Seely graduated from the University of Wisconsin-Whitewater with a bachelor's degree in broadcast journalism and is originally from Sussex, Wisconsin.



COLLIN PERRY - COMMUNICATIONS ASSISTANT

Collin Perry joined the Sounds in March of 2022 and assists the communications department in a variety of areas, including media requests, game notes, game recaps, social media, program content, press releases and record keeping.

Prior to the Sounds, Perry served as the Assistant Sports Information Director at Marian University where he oversaw and covered Marian Athletics for the NAIA school. He previously spent the 2021 season with the Triple-A Gwinnett Stripers as a Media Relations Trainee. Perry has also spent time with the Triple-A Norfolk Tides and the Single-A Fort Wayne TinCaps.

Perry graduated from Butler University with a bachelor's degree in Journalism and is originally from Antwerp, Ohio.



FIRST HORIZON PARK





RICK SWEET • MANAGER



OPENING DAY AGE: 69

BORN: September 7, 1952 in Longview, WA

RESIDES: Buckeye, AZ

CAREER MANAGERIAL RECORD: 2,101-1980 MILWAUKEE ORGANIZATION: 9th season

Rick Sweet, 69, enters his third season overall (second consecutive) as the manager of the Nashville Sounds. 2022 represents his ninth in the Brewers organization. He led the Sounds to a 70-58 record in 2021.

Sweet has served as Milwaukee's Triple-A manager for the previous eight seasons. He has posted a 509-460-1 (.525) record during that timeframe. In 31 years as a minor league manager, Sweet has a 2,101-1,980 (.515) record. His 2,101 wins are the second-most among active minor league managers, behind only Myrtle Beach's Buddy Bailey (2,204), and 10th-most all time.

Sweet managed the Sounds to a 77-67 record in 2014, narrowly missing the playoffs by 2.5 games. He managed the Colorado Springs Sky Sox from 2015-18 and San Antonio Missions in 2019. Sweet was expected to manage the Missions in 2020 prior to the Minor League Baseball season being canceled due to the Covid-19 pandemic.

Prior to joining the Brewers, Sweet spent the previous nine seasons in the Cincinnati Reds organization as manager of Triple-A Louisville (2005-11) and as the Reds' catching coordinator (2012-13).

During Sweet's stint in Louisville, he became the franchise's all-time winningest manager with a 539-465 (.537) record. His Bats won three consecutive International League West Division championships from 2008-10.

Sweet previously managed in the minors with the Seattle Mariners (1987-88), Houston Astros (1989-95), New York Mets (1997), Montreal Expos (1998, 2000), San Diego Padres (2001-03), Detroit Tigers (2004) and Cincinnati (2005-11). He was the first base coach for the Astros in 1996 and Field Coordinator for the Expos from 1999-2000.

He was named Pacific Coast League Manager of the Year in 1994, International League Manager of the Year in 2008 and 2009 and *Baseball America's* Triple-A Manager of the Year in 2010.

Sweet has managed in the Triple-A All-Star Game three times. He was the skipper for the Pacific Coast League in 1993 and 2003, and for the International League in 2009. He and Dave Miley are the only two people to manage three different teams in the Triple-A All-Star Game.

A former catcher, Sweet had a nine-year playing career (1975-83), including time in the big leagues with San Diego (1978), New York-NL (1982) and Seattle (1982-83). He was drafted by the Pittsburgh Pirates in the 31st round of the 1974 amateur draft but did not sign, and by the San Diego Padres in the 3rd round of the 1975 amateur draft. He attended and played college baseball at Gonzaga University from 1973-75.

YEAR	RCLUB	AVG	G	AB	R	Η	2B	3B	HR	RBI	BB	so	SB	CS	OBP	SLG
1975	Walla Walla (A-)	.350	75	260	48	91	21	2	11	66	44	18	8	2	.444	.573
1976	Amarillo (AA)	.282	117	412	63	116	22	5	4	67	58	41	3	5	.374	.388
1977	Hawaii (AAA)	.323	128	452	87	146	35	4	11	67	69	35	6	4	.413	.491
1978	SAN DÌEGÓ	.221	88	226	15	50	8	0	1	11	27	22	1	4	.306	.270
1979	Hawaii (AAA)	.257	135	452	59	116	17	4	5	52	76	31	4	4	.361	.345
1980	Hawaii (AAA)	.261	99	337	42	88	11	3	1	35	42	18	4	1	.341	.320
1981	Tidewater (AAA).277	128	462	58	128	30	1	4	55	55	36	14	9	.354	.372
1982	SEATTLE	.256	88	258	29	66	6	1	4	24	20	24	3	0	.311	.333
	NEW YORK-N	L.333	3	3	0	1	0	0	0	0	0	1	0	0	.333	.333
1983	SEATTLE	.221	93	249	18	55	9	0	1	22	13	26	2	2	.259	.269
Major	League Totals	.234	272	736	62	172	23	1	6	57	60	73	6	6	.292	.292
Minor	: League Totals	.288	682	2375	357	685	136	19	36	342	344	179	39	25	.379	.407

SWEET'S MANAGERIAL RECORD

YEAR	CLUB	LEAGUE	W	L	PCT	FINISH	POSTSEASON
1987	Bellingham	Northwest (A-)	30	46	.395	-	
1988	Wausau	Midwest (A)	52	88	.371	-	
1989	Osceola	Florida State (A)	72	65	.526	-	
1990	Columbus	Southern (AA)	67	77	.465	-	
1991	Jackson	Texas (AA)	70	66	.515	-	
1992	Jackson	Texas (AA)	61	74	.452	-	
1993	Tucson	Pacific Coast (AAA)	83	60	.580	1st	
1994	Tucson	Pacific Coast (AAA)	81	63	.563	-	
1995	Tucson	Pacific Coast (AAA)	87	56	.608	1st	
1997	Binghamton	Eastern (AA)	66	76	.465	-	
1998	Harrisburg	Eastern (AA)	73	69	.514	-	
1999	Harrisburg	Eastern (AA)	4	3	.571	(Interim for I	Doug Sisson, July 6-12)
2000	Ottawa	International (AAA)	15	34	.306	(Replaced Jo	eff Cox on July 20)
2001	Portland	Pacific Coast (AAA)	71	73	.493	-	5 7 7
2002	Portland	Pacific Coast (AAA)	72	71	.503	-	
2003	Portland	Pacific Coast (AAA)	69	75	.479	-	
2004	Erie	Eastern (AA)	80	62	.563	-	
2005	Louisville	International (AAA)	66	78	.458	-	
2006	Louisville	International (AAA)	75	68	.524	-	
2007	Louisville	International (AAA)	74	70	.514	-	
2008	Louisville	International (AAA)	88	56	.611	1st	Lost in IL Semifinal
2009	Louisville	International (AAA)	84	58	.592	1st	Lost in IL Semifinal
2010	Louisville	International (AAA)	79	64	.552	1st	Lost in IL Semifinal
2011	Louisville	International (AAA)	73	71	.507	-	
2014	Nashville	Pacific Coast (AAA)	77	67	.535	-	
2015	Colorado Springs	Pacific Coast (AAA)	62	81	.434	-	
2016	Colorado Springs	Pacific Coast (AAA)	67	71	.486	-	
2017	Colorado Springs	Pacific Coast (AAA)	80	57	.584	1st	Lost in PCL Semifinal
2018	Colorado Springs			66	.525	-	
2019	San Antonio	Pacific Coast (AAA)	80	60	.571	-	
2021	Nashville	Triple-A East (AAA)	70	58	.547	-	
CAREE	R TOTALS	(31 seasons)	2,101	1,983	.514		

ALL-TIME SOUNDS MANAGERS

MANAGER	YEAR(S)	WIN	LOST	PERCENTAGE
Trent Jewett	1998-00, '03-04	320	304	.513
Rick Řenick	1993-96	309	266	.537
Frank Kremblas	2005-08	299	273	.523
Don Money	2009-11	223	209	.516
Pete Mackanin	1990-92	186	180	.508
Carl "Stump" Merrill	l 1980-81	178	108	.622
Steve Scarsone	2015-16	149	137	.521
Rick Sweet	2014, '20	147	125	.540
Marty Brown	2001-02	136	148	.479
Mike Guerrero	2012-13	122	157	.430
Jack Lind	1987-88	102	115	.470
Frank Lucchesi	1988-89	96	89	.519
Doug Holmquist	1983	88	58	.603
George Scherger	1978, '88	83	62	.572
Johnny Oates	1982	77	67	.535
Jim Marshall	1984	74	73	.503
Tom Spencer	1997	74	69	.517
Fran Riordan	2018	72	68	.514
Leon Roberts	1985-86	70	79	.470
Ryan Christenson	2017	68	71	.489
Gordy MacKenzie	1985	66	61	.520
Jason Wood	2019	66	72	.478
Chuck Goggin	1978	64	77	.454
Richie Hebner	2000	34	51	.400
Dave Miley	1992	32	36	.471
Jim Hoff	1988	12	10	.545
Lee Walls	1985	3	4	.429
Charlie Greene	2013	2	7	.222
Wayne Garland	1988	1	2	.333
TOTALS		3,153	2,979	.514



JEREMY ACCARDO • PITCHING COACH



OPENING DAY AGE: 40

BORN: December 18, 1981 in Phoenix, AZ

RESIDES: Gilbert, AZ

MILWAUKEE ORGANIZATION: 1st season

Jeremy Accardo begins his first season as pitching coach of the Nashville Sounds, and his first season with the Milwaukee Brewers organization.

The eight-year Major League veteran pitched for San Francisco (2005-06), Toronto (2006-10), Baltimore (2011), Cleveland (2012) and Oakland (2012). Accardo pitched in 262 games big league games.

Accardo most recently served as the assistant pitching coach for the New York Mets during the 2020 and 2021 seasons. He first joined the Mets' Major League staff on June 20, 2019 as a pitching strategist. Prior to his time on New York's big-league staff, Accardo held various positions within the organization, including the Gulf Coast League Mets pitching coach (2017), Triple-A Las Vegas pitching coach (2018) and pitching coordinator (2019).

The right-handed hurler played college baseball at Illinois State University from 2001-03. In addition to pitching, he also played shortstop for the Redbirds. He earned All-Missouri Valley Conference honors his final two seasons.

CAREER STATISTICS																	
YEAF	R CLUB	W-L	ERA		GS	CG	SH	sv	IP	Η	R	$\mathbf{E}\mathbf{R}$	HR	HB	BB	SO	WP
2004	San Jose	1-2	4.25	50	0	0	0	27	55.0	57	28	26	3	1	15	43	4
	Norwich	2-1	5.40	7	0	0	0	1	8.1	9	5	5	1	0	2	5	1
2005	San Jose	0-0	0.00	2	0	0	0	1	2.0	1	0	0	0	1	1	3	0
	Norwich	1-0	0.93	8	0	0	0	4	9.2	8	3	1	0	0	1	15	0
	Fresno	2-0	1.95	25	0	0	0	3	32.1	25	7	7	0	0	10	30	2
	SAN FRANCISCO	1-5	3.94	28	0	0	0	0	29.2	26	13	13	2	1	9	16	1
2006	Fresno	0-0	1.80	3	0	0	0	0	5.0	5	1	1	0	0	1	8	0
	SAN FRANCISCO	1-3	4.91	38	0	0	0	3	40.1	38	23	22	2	1	11	40	2
	TORONTO	1-1	5.97	27	0	0	0	0	28.2	38	19	19	5	0	9	14	2
2007	TORONTO	4-4	2.14	64	0	0	0	30	67.1	51	19	16	4	2	24	57	0
2008	Bluefield	0-0	0.00	1	1	0	0	0	1.0	1	0	0	0	0	0	1	0
	Dunedin	0-0	5.14	7	1	0	0	0	7.0	8	4	4	2	0	1	3	0
	Syracuse	0-0	1.93	5	0	0	0	0	4.2	4	2	1	0	0	1	3	0
	TORONTO	0-3	6.57	16	0	0	0	4	12.1	15	10	9	1	1	4	5	1
2009	Las Vegas	2-1	3.00	27	0	0	0	13	30.0	32	11	10	1	1	8	27	0
	TORONTO	0-0	2.55	26	0	0	0	1	24.2	23	8	7	2	2	17	18	0
2010	Las Vegas	3-2	3.48	42	0	0	0	24	44.0	52	22	17	1	1	15	26	0
	TORONTO	0-1	8.10	5	0	0	0	0	6.2	12	6	6	0	1	3	3	2
2011	Norfolk	1-1	2.16	26	0	0	0	2	33.1	26	9	8	1	1	11	27	1
	BALTIMORE	3-3	5.73	31	0	0	0	0	37.2	43	24	24	5	1	18	23	0
2012	Sacramento	1-0	1.17	7	0	0	0	2	7.2	7	1	1	0	1	3	4	0
	Columbus	0-2	2.76	13	0	0	0	4	16.1	12	7	5	0	1	7	16	1
	CLEVELAND	0-0	4.58	26	0	0	0	0	35.1	38	19	18	3	0	16	28	2
	OAKLAND	0-0	9.00	1	0	0	0	0	2.0	4	2	2	0	0	0	1	0
2013	Syracuse	2-1	5.56	17	0	0	0	0	22.2	24	14	14	3	1	12	18	0
	League Totals	10-20		262	0	0	0	38	284.2	288	143	136	24	9	111	205	10
Minor	League Totals	15-10	3.23	240	2	0	0	81	279.0	271	114	100	12	8	90	229	9

AL LeBOEUF • HITTING COACH



OPENING DAY AGE: 62

BORN: February 4, 1960 in Putnam, CT

RESIDES: Palm Harbor, FL

MILWAUKEE ORGANIZATION: 12th season

Al LeBoeuf begins his second consecutive season as hitting coach for the Nashville Sounds, and third overall in the role. LeBoeuf held the same position in 2012. 2022 is his 12th season in the Brewers organization and 35th year as a coach in Minor League Baseball.

He has previously held positions within the Brewers organization at Double-A Huntsville (2010-11), Nashville (2012), Rookie-Level AZL Brewers (2013-14), Single-A Wisconsin (2016), Triple-A Colorado Springs (2017), Double-A Biloxi (2018) and Triple-A San Antonio (2019). He was slated to be San Antonio's hitting coach in 2020 prior to the season being canceled.

LeBoeuf's coaching career began in 1988 when he was a player-coach for Double-A Reading. He was a full-time coach within the Philadelphia organization from 1989-2000, including stops as a manager for short-season Batavia (1993-95), Advanced-A Clearwater (1996) and Double-A Reading (1997-98). He compiled a managerial record of 324-322 in those six seasons. LeBoeuf was named Florida State League Manager of the Year in 1996 and Eastern League Manager of the Year in 1997.

He has also coached in the New York Mets (2001-05), Kansas City Royals (2006) and Toronto Blue Jays (2007-09) organizations.

LeBoeuf played eight professional seasons in the Philadelphia organization from 1981-88. He was drafted in the 28th round of the 1981 June Amateur Draft out of Eastern Connecticut State University.

YEAR CLUB	AVG G AB	R	Н	2B	3B	HR	RBI	BB	SO	SB	CS	OBP	SLG
1981 Helena	.315 48 168	35	53	10	2	5	32	13	18	1	1	.359	.488
1982 Peninsula	.263 116 392	61	103	21	1	14	78	46	55	5	1	.341	.429
1983 Peninsula	.265 112 396	54	105	15	2	15	68	56	70	8	3	.364	.427
1984 Reading	.283 110 361	61	102	19	5	9	56	37	36	5	3	.348	.438
1985 Portland	.205 20 44	3	9	2	2	0	5	2	2	1	1	.234	.438
1986 Portland	.266 102 252	37	67	16	3	4	30	27	28	1	0	.340	.401
1987 Maine	.265 105 298	31	79	14	0	3	29	5	44	3	5	.358	.342
1988 Maine	.211 7 19	1	4	0	0	0	2	2	3	0	1	.286	.211
Reading	.263 83 209	35	55	6	1	4	28	41	33	6	1	.386	.359
Minor League Totals	270 703 2139	318	577	103	16	54	328	268	271	30	16	352	.409



NED YOST IV • COACH



OPENING DAY AGE: 39

BORN: July 8, 1982 in Jackson, MS

RESIDES: LaGrange, GA

MILWAUKEE ORGANIZATION: 15th season

Ned Yost IV begins his second consecutive season as a coach for the Sounds, and 15th season overall in the Brewers organization.

Yost IV was scheduled to be Triple-A San Antonio's Coach in 2020 prior to the season getting canceled. Yost has coached in the Brewers' minor league system since 2008 and played in the system for Helena, West Virginia and Brevard County from 2005-07.

Yost has held coaching roles at short-season Helena (2008-11), Advanced-A Brevard County (2012-16), Triple-A Colorado Springs (2017-18) and San Antonio (2019).

Yost played in 221 games across three seasons from 2005-07. He was signed as a non-drafted free agent out of the University of Wisconsin-Oshkosh in 2005. Yost is the son of former Brewers manager Ned Yost.

CHILDER OFFITTION																	
YEAR	CLUB	AVG	G	AB	R	Н	2B	3B	HR	RBI	BB	SO	SB	CS	OBP	SLG	
2005	Helena	.302	57	202	34	61	10	4	4	32	26	46	6	1	.397	.450	
2006	West Virginia	.287	93	331	48	95	21	6	6	46	33	87	7	3	.355	.441	
	Brevard County	.139	24	79	11	11	3	0	1	6	8	23	0	1	.225	.215	
2007	Brevard County	.248	47	145	12	36	5	0	0	17	23	54	1	0	.351	.283	
Minor	League Totals	.268	221	757	105	203	39	10	11	101	90	210	14	5	.352	.390	

SEAN ISAAC • DEVELOPMENT COACH

OPENING DAY AGE: 29

BORN: December 17, 1992 in Torrance, CA

RESIDES: Santa Barbara, CA

MILWAUKEE ORGANIZATION: 1st season

Sean Isaac joins the Nashville Sounds staff as a development coach in his first season with the Brewers organization.

Prior to joining Milwaukee, Isaac was the Director of Player Development for the University of Santa Barbara baseball program. He also previously served as the Pitching Coorindator for Beimel Elite Athletics.

Isaac was drafted by the Los Angeles Angels in the 35th round of the 2016 MLB First-Year Player Draft out of Vanguard University where he graduated with a bachelor's degree in Communications.

In 78 career minor league games, Isaac compiled a 9-4 record with a 4.34 ERA. He pitched across multiple levels in the Angels organization from 2016-18, including 14 games with Triple-A Salt Lake.

	9																
YEAF	RCLUB	W-L	ERA	G	GS	CG	SH	sv	IP	Η	R	ER	HR	HB	BB	SO	\mathbf{WP}
2016	AZL Angels	4-0	4.56	13	0	0	0	0	23.2	22	13	12	0	0	10	30	3
	Orem	0-1	6.75	3	0	0	0	0	4.0	5	3	3	2	1	2	5	0
2017	Burlington	0-0	0.81	11	0	0	0	3	22.1	14	4	2	0	0	9	33	5
	Inland Empire	1-0	5.02	18	1	0	0	1	37.2	33	23	21	3	0	18	52	6
	Salt Lake	0-0	1.69	3	0	0	0	0	5.1	4	1	1	1	0	4	4	0
2018	Burlington	1-1	3.38	3	0	0	0	1	5.1	4	2	2	0	0	2	8	0
	Inland Empire	2-0	3.04	9	4	0	0	2	26.2	15	9	9	0	2	17	39	3
	Mobile	0-1	6.43	7	1	0	0	0	14.0	11	13	10	2	0	14	22	1
	Salt Lake	1-1	6.67	11	2	0	0	2	27.0	26	20	20	3	1	13	28	1
Minor	League Totals	9-4	4.34	77	8	0	0	9	166.0	134	88	80	11	4	90	222	19



JEFF PAXSON • ATHLETIC TRAINER



OPENING DAY AGE: 52

BORN: July 25, 1969 in Bluffton, IN

RESIDES: Fort Wayne, IN

MILWAUKEE ORGANIZATION: 28th Season

Jeff Paxson returns to Nashville for his second stint as the team's athletic trainer. Paxson was Nashville's athletic trainer for five years from 2005-09. The 2022 season marks Paxson's 28th with the Brewers organization.

The Indiana native served in the same role for Double-A Biloxi during the 2021 season.

Paxson has been an athletic trainer at all levels of Minor League Baseball during his time with Milwaukee. He won the Midwest League Trainer of the Year five times (1997, 2010, 2011, 2016, 2017) and was named PBATS Trainer of the Year in the California League (2000) and in the Pacific Coast League (2007). PBATS named Paxson the National Trainer of the Year in 2011. He was also recognized by PBATS as the Ralph Salvon Scholarship Recipient in 2016.

All-Star Game recognition for Paxson includes the 1995 and 2013 Midwest League All-Star Game and the 2008 Triple-A All-Star Game. He was also an athletic trainer at the 2012 MLB All-Star Futures Game.

Paxson has served as an athletic trainer for the following Winter League teams: Tiburones de La Guaira, Caracas, Leones de Escogido and Tigres de Licey.

Paxson graduated from Northeast Missouri University and holds several athletic training certifications and licenses.

MYLES FISH • ASSISTANT ATHLETIC TRAINER



OPENING DAY AGE: 23

BORN: June 4, 1998 in Racine, WI

RESIDES: Phoenix, AZ

MILWAUKEE ORGANIZATION: 2nd Season

Myles Fish joins the Sounds for his first season as Assistant Athletic Trainer. Fish is in his second season in the Milwaukee Brewers organization after spending the 2019 season as a Major League athletic training intern.

Following his time with the Brewers in 2019, Fish spent two years at Louisiana Tech University as the Athletic Trainer for the baseball program while finishing his studies.

Fish earned his bachelor's degree in Athletic Training from Marquette University and his master's degree in Kinesiology with a concentration on Sports Performance from Louisiana Tech University.



ANDREW EMMICK • STRENGTH & CONDITIONING SPECIALIST



OPENING DAY AGE: 40

BORN: May 6, 1981 in Owensboro, KY

RESIDES: Owensboro, KY

MILWAUKEE ORGANIZATION: 14th season

Andrew Emmick returns to Nashville as the team's Strength and Conditioning Specialist for the second straight season. Emmick also spent five seasons with the Sounds from 2010-14 during the previous affiliation.

The Kentucky native enters his 14th year in the Brewers organization and previously held the same position with Triple-A San Antonio (2019-20) and Colorado Springs (2015-18). He also held the same role with Double-A Huntsville in 2009.

Prior to joining the Brewers, Emmick spent three years in the Los Angeles Angels organization as a Strength and Conditioning Coach with Triple-A Salt Lake (2008), Short-Season Tempe (2007) and Single-A Cedar Rapids (2006). During his offseasons, Andrew has worked 10 years as a National Football League Combine trainer and a Major League Baseball prep specialist.

Emmick earned his bachelor's degree in Business from Brescia University in 2004 and his master's degree in Health and Fitness Management from the United States Sports Academy in 2006.

PLAYERS



JASON ALEXANDER • RHP



BATS: Right THROWS: Right HEIGHT: 6-3 WEIGHT: 200

BORN: March 1, 1993 in Windsor, CA

RESIDES: Windsor, CA

OPENING DAY AGE: 29 MLB SERVICE: 0.000 ACQUIRED: Signed as a free agent by Milwaukee on

November 28, 2021

PERSONAL

- Jason Raymond Alexander
- 5th professional season; 1st with Milwaukee
- Originally signed as a free agent by Los Angeles-AL in 2017

DID YOU KNOW?

- Is the brother of former major leaguer Scott Alexander and minor leaguer Stu Alexander
- Was a non-roster invitee to Milwaukee's Major League spring training

HIGH SCHOOL/COLLEGE

- Graduated from Cardinal Newman High School (CA)
- Led Cardinal Newman to two league championships and was named Conference Pitcher of the Year
- Attended Santa Rosa Community College (CA) from 2012-13
- Named a NJCAA All-American as a sophomore at Santa Rosa
- Attended Long Beach State in 2014-15
- Transferred to Menlo College (CA) in 2016-17
- Earned NAIA All-American honorable mention his senior season

CAREER STATISTICS

YEAR	CLUB	W-L	ERA	G	GS	CC	SH	SV	IP	Н	R	ER	HR	НВ	BB	so	WP
2017	AZL Angels	1-1	4.79	10	0	0	0	1	20.2	23	11	11	0	0	2	19	2
	Orem	1-0	1.02	6	0	0	0	1	17.2	10	2	2	0	0	1	16	1
	Inland Empire	0-0	6.75	2	0	0	0	0	5.1	8	7	4	0	0	1	2	0
2018	Inland Empire	2-4	4.50	9	9	0	0	0	48.0	41	32	24	7	1	13	48	6
	Mobile	2-5	4.09	13	11	0	0	0	61.2	63	30	28	5	3	15	40	2
	Salt Lake	0-1	6.75	2	1	0	0	0	6.2	11	6	5	2	2	4	7	0
2019	Mobile	1-3	4.03	11	8	0	0	0	51.1	47	29	23	4	2	16	59	4
	Salt Lake	3-5	9.36	12	7	0	0	0	50.0	88	55	52	6	3	20	37	3
2021	Pensacola	0-0	0.00	1	1	0	0	0	3.0	4	1	0	0	0	0	2	0
	Jacksonville	1-1	1.84	5	4	0	0	0	14.2	12	5	3	1	2	3	18	3
	FCL Marlins	0-0	0.00	1	1	0	0	0	2.0	0	0	0	0	0	0	2	0
Minor	League Totals	11-20	4.87	72	42	0	0	2	281.0	307	178	152	25	13	75	250	21

2021

- Went 1-1 with a 1.37 ERA in 7 games (6 starts) with Triple-A Jacksonville (5), Double-A Pensacola (1), and Rookie-Level FCL Marlins (1)...19.2 IP, 16 H, 6 R, 3 ER, 3 BB, 22 K
- Signed minor league deal with Miami on April 21 and assigned to Pensacola
- Made two starts before spending almost four months on the injured list
- Tossed two hitless innings in rehab start on September 2 for FCL Marlins (0 R, 2 K)
- Appeared in four games (3 starts) for Jacksonville in September
- Logged a 0.00 ERA in final three appearances for Jacksonville (9.0 IP, 6 H, 3 BB, 7 K)
- Earned win on September 30 start at Gwinnett (5.0 IP, 4 H, 0 BB, 5 K)
- Elected free agency on November 7

2020

- · Released by the Los Angeles Angels on June 5
- Was added to Team France for the World Baseball Classic Qualifiers before it was canceled

2019

- Went 4-8 with a 6.66 ERA in 23 games (15 starts) with Triple-A Salt Lake (12) and Double-A Mobile (11) ...101.1 IP, 135 H, 84 R, 75 ER, 36 BB, 96 K
- Finished April with a 2.35 ERA (4 ER/15.1 IP) in four games (1 start) with Mobile.
- Allowed just one hit over 8.0 IP on May 7 vs. Jacksonville (0 R, 0 BB, 9 K)
- Assigned to Salt Lake on June 26 and spent rest of season in Triple-A
- Earned first Triple-A win on July 25 vs. Albuquerque (5.1 IP, 7 H, 3 R, 3 ER, 1 BB, 3 K)

2018

• Went 4-10 with a 4.41 ERA in 24 games (21 starts) with Triple-A Salt Lake (2), Double-A Mobile (13), and Advanced-A Inland Empire (9)...116.1 IP, 115 H, 68 R, 57 ER, 32 BB, 95 K

Jason Alexander Continued

- Named California League Pitcher of the Week for April 30-May 6...1-0, 0.00 ERA, 7.0 IP, 0 H, 0 R, 3 BB,
 K
- Finished May going 2-1 with a 2.59 ERA (9 ER/31.1 IP) in five starts
- Logged six quality starts (3 for Mobile and 3 for Inland Empire)
- Picked up first Double-A win on August 11 vs. Pensacola (5.0 IP, 6 H, 2 R, 2 ER, 5 K)

2017

- Went 2-1 with a 3.50 ERA in 18 games (no starts) with Rookie-level Orem (16) and AZL Angels (10)...43.2
 IP, 41 H, 20 R, 17 ER, 4 BB, 37 K
- Made professional debut on June 24 vs. AZL Giants (1.0 IP, 0 R, 1 BB, 1 K)
- Recorded two scoreless appearances of 5.0 innings (August 9 vs. AZL Padres 2, August 30 vs. Ogden)

SINGLE-GAME CAREER BESTS

Innings: 8.0 – 5/7/19 w/ Mobile vs. Jacksonville

Strikeouts: 9 (3x), Last – 7/2/19 w/ Salt Lake at Tacoma

10+ K Games: None

Walks: 4 (3x), Last – 7/31/19 w/ Salt Lake vs. Oklahoma City

Shutouts: None

Complete Games: None

Hits: 11 – 7/15/19 w/ Salt Lake vs. Sacramento Runs: 10 – 7/15/19 w/Salt Lake vs. Sacramento HR: 3 – 4/17/18 w/ Inland Empire at Lake Elsinore

Winning Streak: 2 Games (2x), Last – 8/24 - 9/1/19 w/ Salt Lake

Losing Streak: 5 Games -6/26 - 7/24/18 w/ Mobile

SOUND BYTES - NEW TO NASHVILLE

The Sounds made their Nashville debut on April 26, 1978 vs Savannah in front of a sellout crowd of 8,156 fans at Greer Stadium. The Sounds defeated the Braves, 12-4.

The first fan to officially walk through the gates at Greer Stadium was William Lazenby, who held the ticket for Section X, row 2, seat 7.

The home opener came a day later than scheduled as rain washed out the planned Opening Day festivities the previous evening.



ABRAHAM ALMONTE • OF



BATS: Switch THROWS: Right HEIGHT: 5-10 WEIGHT: 223

BORN: June 27, 1989 in Santo Domingo, DR

RESIDES: Santo Domingo, DR

OPENING DAY AGE: 32 MLB SERVICE: 4.155 ACQUIRED: Signed as a free agent by Milwaukee on

October 15, 2021

PERSONAL

- Abraham Almonte
- 17th professional season; 1st with Milwaukee
- Originally signed as a non-drafted free agent by New and Toros del Este (2014-22) of the Dominican York-AL in 2005

DID YOU KNOW?

- · Nickname is "El Varon" which means "The Man"
- Has played Winter Ball with Escogido (2008-14)
- Winter League · Was a non-roster invitee to Milwaukee's Major League spring training

CAREER STATISTICS

YEAR CLUB AVG G AB R H 2B 3B HR RBI BB SO SB CS OBP SLG																
YEAR	R CLUB	AVG	G	AB	R	Н	2B	3B	HR	RBI	BB	SO	SB	CS	OBP	SLG
2006	DSL Yankees 1	.254	63	209	51	53	11	3	8	26	55	45	36	14	.409	.450
2007	GCL Yankees	.288	49	160	29	46	4	3	3	16	21	34	8	9	.372	.406
2008	Charleston	.228	115	443	61	101	20	7	8	46	47	101	29	10	.303	.359
2009	Charleston	.280	115	440	63	123	14	10	5	56	35	81	36	5	.333	.391
2010	Tampa	.263	15	57	9	15	3	1	0	3	6	16	5	3	.333	.351
2011	Tampa	.268	131	537	92	144	27	11	4	52	52	100	30	11	.333	.382
2012	Trenton	.276	78	319	47	88	17	4	4	25	37	59	30	5	.350	.392
	GCL Yankees	.222	7	18	2	4	2	0	0	0	2	4	2	0	.300	.333
2013	Jackson	.255	29	102	18	26	6	1	4	18	18	28	6	1	.367	.451
	Tacoma	.314	94	338	63	106	17	5	11	50	49	66	20	7	.403	.491
	SEATTLE	.264	25	72	10	19	4	0	2	9	6	21	1	0	.313	.403
2014	Tacoma	.267	72	277	42	74	10	3	6	31	28	66	7	4	.333	.390
	SEATTLE	.198	27	106	10	21	5	1	1	8	6	40	3	1	.248	.292
	SAN DIEGO	.265	32	98	9	26	5	0	2	7	6	20	1	2	.305	.378
2015	El Paso	.275	61	244	43	67	18	2	4	35	33	46	11	4	.361	.414
	SAN DIEGO	.204	31	54	6	11	3	0	0	4	5	19	1	1	.271	.259
	CLEVELAND	.264	51	178	30	47	9	5	5	20	16	33	6	0	.321	.455
	Columbus	.250	2	8	2	2	0	1	0	0	1	2	0	0	.333	.500
2016	Columbus	.444	7	27	6	12	2	1	1	4	5	4	2	0	.545	.704
	CLEVELAND	.264	67	182	24	48	20	1	1	22	8	42	8	0	.294	.401
2017	Columbus	.260	23	77	11	20	6	1	2	6	15	13	3	1	.380	.442
	CLEVELAND	.233	69	172	26	40	8	3	3	14	20	46	2	1	.314	.366
2018	KANSAS CITY	.179	50	134	15	24	1	2	3	9	15	36	2	2	.260	.284
2019	Reno	.270	91	319	78	86	33	4	17	59	60	70	12	3	.382	.558
	AZL D-Backs	.231	3	13	4	3	0	0	2	3	0	1	1	0	.231	.692
	ARIZONA	.290	17	31	11	9	3	1	1	4	7	8	0	0	.421	.548
2020	SAN DIEGO	.091	7	11	0	1	0	0	0	0	2	4	1	1	.231	.091
2021	Gwinnett	.403	19	62	16	25	4	0	3	19	21	14	3	3	.554	.613
	ATLANTA	.216	64	148	20	32	12	0	5	19	26	38	1	1	.331	.399
	League Totals	.234	440	1186	161	278	70	13	23	116	117	307	26	9	.302	.374
Minor	League Totals	.273	974	3650	637	995	194	57	82	449	485	750	241	80	.358	.424

2021

- Played in 64 games with Atlanta and hit .216 (32-for-148) with 20 runs, 12 doubles, 5 home runs, 19 RBI, 26 walks, 38 strikeouts and 1 stolen base
- Played in 19 games with Triple-A Gwinnett and hit .403 (25-for-62) with 16 runs, 4 doubles, 3 home runs, 19 RBI, 21 walks, and 3 stolen bases
- Began his season with Gwinnett and had contract selected by Atlanta on May 31
- · Hit safely in 14 of 19 games with Gwinnett; also walked in 14 games
- Totaled 6 RBI in a three-hit effort w/ Gwinnett on May 7 at Charlotte
- · Ended a triple shy of the cycle on May 27 vs. Memphis
- Had 8 multi-hit games and 4 multi-RBI games with Atlanta
- Recorded 4 RBI and 2 runs in a 2-for-3 game on July 7 at Pittsburgh
- Designated for assignment by Atlanta on August 27; elected free agency on September 3

Abraham Almonte continued on page 28

Abraham Almonte continued

2020

- Played in 7 games with San Diego and hit .091 (1-for-11) with 2 walks, 4 strikeouts, and 1 stolen base
- Spent the bulk of the year at the San Diego Padres Alternate Training Site at the University of San Diego
- Went 1-for-3 with a stolen base in season debut vs. Los Angeles Dodgers on August 3
- Designated for assignment on October 6 and elected free agency
- Signed by Atlanta to a non-guaranteed Major League contract on October 30

2019

- Played in 17 games with Arizona and hit .290 (9-for-31) with 11 runs, 3 doubles, 1 triple, 1 home run, 4 RBI, 7 walks, and 8 strikeouts
- Played in 94 games with Triple-A Reno (91) and rookie-level AZL Diamondbacks (3) and hit .268 (89-for-332) with 82 runs, 33 doubles, 4 triples, 19 home runs, 62 RBI, 60 walks, 71 strikeouts, and 13 stolen bases
- Logged a career-high 20 home runs across all three levels
- Recorded the second-best OPS (.969) for Arizona in September
- Had multiple stints on Reno's injured list (April 26-May 3 and July 3-13
- Hit .314 in 10 July games with Reno (11-for-35, 7 doubles, 10 RBI, 8 walks)
- Outrighted to Triple-A Reno on October 31 and elected free agency
- Signed by San Diego to a minor league contract on December 10

2018

- Played in 50 games with Kansas City and hit .179 (24-for-134) with 15 runs, 1 double, 2 triples, 3 home runs, 9 RBI, 15 walks, 36 strikeouts, and 2 stolen bases
- Recorded a season-high three hits on April 21 at Detroit (2 R)
- Claimed off waivers from Cleveland by Kansas City on April 2
- Released by Kansas City on July 18; Signed by Arizona to a minor league contract on November 6

2017

- Played in 69 games with Cleveland and hit .233 (40-for-172) with 26 runs, 8 doubles, 3 triples, 3 home runs, 14 RBI, 20 walks, 46 strikeouts and 2 stolen bases
- Played in 23 games with Triple-A Columbus and hit .260 (20-for-77) with 11 runs, 6 doubles, 1 triple, 2 home runs, 6 RBI, 15 walks, 13 strikeouts, and 3 stolen bases
- Batted .338 with two home runs, eight RBI, and a .943 OPS in 32 Cleveland home games
- Had two stints on the injured list: May 16-July 4 (right biceps strain) and August 18-31 (left hamstring strain)

2016

- Played in 67 games with Cleveland and hit .264 (48-for-182) with 24 runs, 20 doubles, 1 triple, 1 home run, 22 RBI, 8 walks, 42 strikeouts, and 8 stolen bases
- Played in 7 games with Triple-A Columbus and hit .444 (12-for-27) with 6 runs, 2 doubles, 1 triple, 1 home run, 4 RBI, 5 walks, 4 strikeouts, and 2 stolen bases
- Suspended for the first 80 games of the season for testing positive for performance-enhancing drugs; also, could not play in postseason
- Returned to action on June 22 with Columbus before returning to Cleveland on July 3
- Finished season with 11 multi-hit games and three multi-RBI games with Cleveland

2015

- Played in 82 games between Cleveland (51) and San Diego (31), hitting .250 (58-for-232) with 36 runs, 12 doubles, 5 triples, 5 home runs, 24 RBI, 21 walks, 52 strikeouts and 7 stolen bases
- Played in 63 games between Triple-A El Paso (61) and Triple-A Columbus (2), hitting .274 (69-for-252) with 45 runs, 18 doubles, 3 triples, 4 home runs, 35 RBI, 34 walks, 48 strikeouts, and 11 stolen bases
- Went 4-for-5 with three runs, two doubles, a home run, and two RBI in Cleveland debut vs. Minnesota on August 8 to become the first Cleveland player since at least 1914 to record four hits and three extra-base hits in his club debut
- Hit his first Major League grand slam on August 30 vs. the Los Angeles Angels (off Jered Weaver)
- Traded by San Diego to Cleveland for LHP Marc Rzepcynski on July 31

2014

- Played in 59 games between Seattle (27) and San Diego (32), hitting .230 (47-for-204) with 19 runs, 10 doubles, 1 triple, 3 home runs, 15 RBI, 12 walks, 60 strikeouts, and 4 stolen bases
- Played in 72 games with Triple-A Tacoma and hit .267 (74-for-277) with 42 runs, 10 doubles, 3 triples, 6 home runs, 31 RBI, 28 walks, 66 strikeouts, and 7 stolen bases
- Made his first Opening Day roster with Seattle, hitting .198 in 27 games
- Traded by Seattle (along with RHP Stephen Kohlscheen) to San Diego for RF Chris Denorfia on July 31

2013

• Played in 25 games with Seattle and hit .264 (19-for-72) with 10 runs, 4 doubles, 2 home runs, 9 RBI, 6 walks, 21 strikeouts, and 1 stolen base

Abraham Almonte continued on page 29



Abraham Almonte continued

- Played in 123 games with Triple-A Tacoma (94) and Double-A Jackson (29), hitting .300 (132-for-440) with 81 runs, 23 doubles, 6 triples, 15 home runs, 68 RBI, 67 walks, 94 strikeouts, and 26 stolen bases
- Named a MiLB.com Organization All-Star (Seattle) and Mariners Minor League Heart and Soul Award winner for exemplary play and leadership
- Made Major League debut on August 30 at Houston, going 1-for-5 with 2 RBI
- Reached base safely in 18 consecutive games with at least one at-bat to begin MLB career
- Set a career-high with 6 hits (6-for-6, 4 runs, 2 RBI) on May 29 w/ Tacoma at Colorado Springs
- Smashed first MLB homer on September 9 vs. Houston (2-run, off Chia-Jen Lo)
- Traded by New York Yankees to Seattle for RHP Shawn Kelley on February 13

2012

- Played in 85 games with Double-A Trenton (78) and Rookie-Level GCL Yankees (7), hitting .273 (92-for-337) with 49 runs, 19 doubles, 4 triples, 4 home runs, 25 RBI, 39 walks, 63 strikeouts, and 32 stolen bases
- Named an Eastern League Mid-Season All-Star with Trenton after batting .284 with 45 runs, 14 doubles, 4 triples, 4 home runs, 22 RBI, and 30 stolen bases in 71 first-half games
- Totaled 24 multi-hit games

2011

- Played in 131 games with Advanced-A Tampa and hit .268 (144-for-537) with 92 runs, 27 doubles, 11 triples, 4 home runs, 52 RBI, 52 walks, 100 strikeouts, and 30 stolen bases
- Set career-highs in hits, runs, and triples

2010

- Played in 15 games with Advanced-A Tampa and hit .263 (15-for-57) with 9 runs, 3 doubles, 1 triple, 3 RBI, 6 walks, 16 strikeouts, and 5 stolen bases
- Placed on injured list on April 27 before undergoing season-ending surgery for right labrum tear

2009

- Played in 115 games with Single-A Charleston and hit .280 (123-for-440) with 63 runs, 14 doubles, 10 triples, 5 home runs, 56 RBI, 35 walks, 81 strikeouts, and 36 stolen bases
- Had best month in August, batting .372 with 5 doubles, 3 triples, 1 home run, 20 RBI, and 13 stolen bases in 27 games

2008

- Played in 115 games with Single-A Charleston and hit .228 (101-for-443) with 61 runs, 20 doubles, 7 triples, 8 home runs, 46 RBI, 47 walks, 101 strikeouts, and 29 stolen bases
- Named a South Atlantic League Mid-Season All-Star after batting .268 with 34 runs, 9 doubles, 3 triples, 5 home runs, 28 RBI, 16 stolen bases in the first half of the season

2007

 In his first season in the United States, played in 49 games for the Rookie-Level GCL Yankees, batting .288 (46-for-160) with 29 runs, 4 doubles, 3 triples, 3 home runs, 16 RBI, 21 walks, 34 strikeouts, and 8 stolen bases

2006

- Played in 63 games in his first professional season for the DSL Yankees, batting .254 (53-for-209) with 51 runs, 11 doubles, 3 triples, 8 home runs, 26 RBI, 55 walks, 45 strikeouts, and 36 stolen bases
- Hit .357 (10-for-28) with 7 runs, 2 triples, 1 home run, 6 RBI, 9 walks, 8 strikeouts and 4 stolen bases in 8 Dominican Summer League postseason games

SINGLE-GAME CAREER BESTS

Hits: 6-5/29/13 w/ Tacoma at Colorado Springs RBI: 6-5/7/21 w/ Gwinnett at Charlotte Runs: 4 (3x), Last -5/7/21 w/ Gwinnett at Charlotte HR: 2 (7x), Last -8/25/19 w/ Reno vs. Salt Lake GS: 1 (2x), Last -5/7/21 w/ Gwinnett at Charlotte K: 4 (5x), Last -6/6/18 w/ Kansas City at LA Angels BB: 4-5/20/11 w/ Tampa vs. St. Lucie SB: 3 (3x), Last -5/11/19 w/ Reno vs. Salt Lake Hit Streak: 34 Games -7/26-9/2/11 with Tampa

CLAYTON ANDREWS • LHP



BATS: Left THROWS: Left HEIGHT: 5-6 WEIGHT: 160

BORN: January 4, 1997 in Petaluma, CA

RESIDES: Rohnert Park, CA

OPENING DAY AGE: 25 MLB SERVICE: 0.000

ACQUIRED: Drafted by Milwaukee in the 17th round of the

2018 First-Year Player Draft

PERSONAL

- Clayton Davis Andrews
- · 4th professional season; all with Milwaukee
- Originally drafted by Los Angeles-NL in the 40th round of the 2017 MLB Draft but did not sign
- Signed by Brewers scout Dan Huston

DID YOU KNOW?

- Was high school teammates with Andrew Vaughn of the White Sox
- Pitched for Team USA in the WBSC Premier12 Tournament in November of 2019

HIGH SCHOOL/COLLEGE

- Graduated from Mario Carrillo (CA) High School
- Lettered 4 years in baseball and 3 years in basketball
- Named the 2015 All-Empire Large-School Player of the Year by the Santa Rosa Press Democrat and the 2015 North Bay Player of the Year
- Was a two-way player in high school...Posted a 0.58 ERA with 77 strikeouts in 48.2 innings as a senior and hit .396 with 25 runs and 22 RBI
- Attended Cabrillo College from 2016-17 and posted a 1.06 ERA with 122 strikeouts his freshman year
- Was named 2016 Coast Pacific Conference Álayer of the Year as a freshman...also hit .410 with 41 runs scored, 17 stolen bases
- Won the ABCA/Rawlings Gold Glove Award as an outfielder
- Transferred to Long Beach State University in 2018 and went 7-7 with a 1.99 ERA in 15 games

CAREER STATISTICS

YEAR	CLUB	W-L	ERA	G	GS	CG	SH	SV	IP	Η	R	ER	HR	HB	BB	SO	WP
2018	Helena	0-0	6.00	5	0	0	0	0	6.0	9	4	4	0	0	2	12	1
	Wisconsin	6-1	1.33	14	0	0	0	0	27.0	14	6	4	3	3	5	42	2
2019	Carolina	2-2	3.86	22	0	0	0	11	28.0	24	12	12	2	2	10	44	6
	Biloxi	3-0	2.59	17	0	0	0	0	31.1	19	9	9	3	1	15	33	2
2021	Nashville	1-1	4.82	7	0	0	0	0	9.1	6	7	5	1	1	6	11	1
Minor	League Totals	12-4	3.01	65	0	0	0	11	101.2	72	38	34	9	7	38	142	12

2021

- Went 1-1 with a 4.82 ERA in 7 games with Nashville...9.1 IP, 6 H, 7 R, 5 ER, 6 BB, 11 K
- · Began the season on Nashville's Opening Day roster
- Pitched in seven games before being placed on the injured list with a left elbow injury that caused him to miss the remainder of the season

2020

• Spent the season at the Milwaukee Brewers Alternate Training Site in Appleton, Wisconsin

2019

- Went 5-2 with a 3.19 ERA in 39 games with Double-A Biloxi (17) and Advanced-A Carolina (22)...59.1 IP, 43 H, 21 R, 21 ER, 25 BB, 77 K
- Named a MiLB.com Organization All-Star (Milwaukee)
- Began the season with Advanced-A Carolina and pitched in 22 games prior to being promoted to Biloxi on July 2
- Also started 16 games in center field and hit .333 (21-for-63) with 5 RBI
- Went 11-for-14 in save opportunities
- Limited batters to a .204 batting average

2018

- Went 6-1 with a 2.18 ERA in 19 games with Single-A Wisconsin (14) and Rookie-Level Helena (5)...33.0 IP, 23 H, 10 R, 8 ER, 7 BB, 54 K
- ullet Began his professional career with Helena and pitched in 5 games prior to being promoted to Wisconsin on July 10
- · Limited batters to a .198 batting average

Clayton Andrews continued on page 31



Clayton Andrews continued

SINGLE-GAME CAREER BESTS

Innings: 3.2 – 9/2/18 w/ Wisconsin at Kane County

Strikeouts: 6 (2x), Last – 9/2/18 w/ Wisconsin at Kane County

10+ K Games: None

Walks: 3 (2x), Last - 5/4/21 w/ Nashville at Toledo

Shutouts: None

Complete Games: None

Hits: 4 (3x), Last – 6/30/19 w/ Carolina v. Potomac

Runs: 5 – 5/4/21 w/ Nashville at Toledo

HR: 1 (9x), Last - 5/4/21 w/ Nashville at Toledo

Winning Streak: 6 Games – 7/15 – 8/26/18 w/ Wisconsin Losing Streak: 2 Games – 4/24 – 5/25/19 w/ Carolina



AARON ASHBY • LHP



BATS: Right THROWS: Left HEIGHT: 6-2 WEIGHT: 187

BORN: May 24, 1998 in Kansas City, MO

RESIDES: Kansas City, MO

OPENING DAY AGE: 23 MLB SERVICE: 0.046 ACQUIRED: Drafted by Milwaukee in the 4th round of the

2018 First-Year Player Draft

PERSONAL

- Aaron Phillip Ashby
- 4th professional season; all with Milwaukee
- Originally drafted by Texas in the 25th round of the Graduated with an associate degree in general 2017 MLB Draft but did not sign
- Signed by Brewers scout Drew Anderson

DID YOU KNOW?

- · Is the nephew of Andy Ashby, who was a Major League pitcher from 1991-2004
- Enters the 2022 season as the #1 prospect in the organization according to Baseball America

HIGH SCHOOL/COLLEGE

- Graduated from Park Mill (MO) High School
- Attended Crowder College from 2017-18
- Went 18-2 with a 3.14 ERA in 33 games (24 starts) in his career
- · Led all Junior College pitchers with 156 strikeouts as a sophomore
- Named First-Team NJCAA Division 1 All-American

CARFER STATISTICS

CHREEK STATISTICS																	
YEAR	CLUB	W-L	ERA	G	GS	CG	SH	SV	IP	Η	R	ER	HR	HB	BB	SO	WP
2018	Helena	1-2	6.20	6	3	0	0	1	20.1	18	15	14	3	2	8	19	3
	Wisconsin	1-1	2.17	7	7	0	0	0	37.1	40	9	9	1	0	9	47	1
2019	Wisconsin	3-4	3.54	11	10	1	0	0	61.0	47	29	24	4	5	28	80	3
	Carolina	2-6	3.46	13	13	0	0	0	65.0	54	31	25	1	3	32	55	3
2021	Nashville	5-4	4.41	21	12	0	0	0	63.1	55	35	31	4	2	32	100	4
	MILWAUKEE	3-2	4.55	13	4	0	0	1	31.2	25	20	16	4	1	12	39	1
Major	League Totals	3-2	4.55	13	4	0	0	1	31.2	25	20	16	4	1	12	39	1
Minor	League Totals	12-17	3.75	58	45	1	0	1	247.0	214	119	103	13	12	109	301	14

2021

- Went 3-2 with a 4.55 ERA in 13 games (4 starts) with Milwaukee...31.2 IP, 25 H, 20 R, 16 ER, 12 BB, 39 K
- Went 5-4 with a 4.41 ERA in 21 games (12 starts) with Triple-A Nashville...63.1 IP, 55 H, 35 R, 31 ER, 32 BB, 100 K
- Had contracted selected on June 30 and made Major League debut on June 30 vs. Chicago-NL (0.2 IP, 4 H, 7 R, 4 ER, 3 BB)
- · Optioned back to Nashville on July 1 and had two more stints for the Brewers (August 10-14, August 22end of season)
- Named Triple-A East Pitcher of the Week from May 31-June 5, striking out 11 batters on June 4 at Charlotte (L, 7.0 ÎP, 2 H, 1 R, 0 ER, 1 BB)
- Ranked 3rd among Triple-A East pitchers with 56 strikeouts prior to his promotion to Milwaukee
- Posted the 2nd-most strikeouts, tied for the 3rd-most wins, and made the 4th-most starts among Nashville
- Earned 1st Major League win on August 29 at Minnesota (5.0 IP, 3 H, 2 R, 2 ER, 4 K)
- Notched 1st Major League save on September 12 at Cleveland (3.0 IP, 1 H, 0 R, 5 K)
- Made 2 relief appearances for Milwaukee in the NLDS vs. Atlanta (2.2 IP, 5 H, 2 R, 2 ER, 3 K)
- Earned wins in back-to-back starts on May 23 vs. Gwinnett (5.0 IP, 1 H, 0 R, 6 K) and on May 29 at Columbus (5.2 IP, 5 H, 3 R, 2 ER, 9 K)
- Struck out 11 batters for the 2nd time in 2021 on August 5 vs. Toledo in a no-decision (6.0 IP, 1 H, 0 R, 1
- Finished 3-1 with a 1.64 ERA (33.0 IP/6 ER) in 10 road games (6 starts) with Nashville

2020

- Spent the season at the Milwaukee Brewers Alternate Training Site in Appleton, Wisconsin
- Was added to the 60-man Player Pool roster on August 25
- Entered the 2020 season as the 6th-best prospect in the organization according to Baseball America

- Went 5-10 with a 3.50 ERA in 24 games (23 starts) with Advanced-A Carolina (13) and Single-A Wisconsin (11)...126.0 IP, 101 H, 60 R, 49 ER, 60 BB, 125 K
- Named the Milwaukee Brewers Minor League Pitcher of the Year

Aaron Ashby Continued on page 33



Aaron Ashby Continued

- Named a MiLB.com Organization All-Star (Milwaukee)
- Named a Midwest League Mid-Season All-Star
- Named Brewers Minor League Pitcher of the Month for May...2-1, 2.37 ERA, 30.1 IP, 22 H, 11 R, 8 ER, 8 BB, 36 K
- Logged 10 quality starts and 11 starts of 6+ innings
- Was leading the Midwest League in strikeouts with 80 prior to being promoted to Carolina on June 8
- Threw the only complete game of his career on April 17 at Beloit and struck out a career-high 13...L, 8.0 IP, 7 H, 4 R, 4 ER, 5 BB, 13 K
- Tossed 5 no-hit innings on April 23 v. Cedar Rapids...W, 5 IP, 0 H, 0 R, 3 BB, 10 K
- · Limited hitters to a .222 batting average

2018

- Went 2-3 with a 3.59 ERA in 13 games (10 starts) with Single-A Wisconsin and Rookie-Level Helena...57.2 IP, 58 H, 24 R, 23 ER, 17 BB, 66 K
- Named Pioneer League Pitcher of the Week for July 16-22...1-0, 0.00 ERA, 7.0 IP, 2 H, 0 R, 1 BB, 4 K
- Logged 4 quality starts
- Had back-to-back no-run performance on July 21 v. Ogden (7 IP) and July 29 v. Kane County (6 IP)

10+ STRIKEOUT GAMES

13 - 4/17/19 w/ Wisconsin at Beloit

12 - 8/24/18 w/ Wisconsin at Clinton

11 – 8/5/21 w/ Nashville vs. Toledo 11 – 6/4/21 w/ Nashville at Charlotte

11 – 5/16/19 w/ Wisconsin at Burlington 10 – 4/23/19 w/ Wisconsin vs. Cedar Rapids 10 – 8/19/18 w/ Wisconsin vs. Cedar Rapids

SINGLE-GAME CAREER BESTS

Innings: 8.0 - 4/17/19 w/ Wisconsin at Beloit Strikeouts: 13 - 4/17/19 w/ Wisconsin at Beloit 10+ K Games: 7, Last - 8/5/21 w/ Nashville vs. Toledo

Walks: 5 – 5/12/21 w/ Nashville vs. Memphis

Shutouts: None

Complete Games: 1 – 4/17/19 w/ Wisconsin at Beloit (8 IP)

Hits: 8 (2x), Last – 7/30/19 w/ Carolina vs. Down East Runs: 7 (3x), Last – 7/3/21 w/ Nashville vs. Louisville

HR: 2 – 5/16/19 w/ Wisconsin at Burlington

Winning Streak: 3 Games (2x), Last – 8/29 – 9/17/21 w/ Milwaukee

Losing Streak: 4 Games – 7/12 – 8/4/19 w/ Carolina



LUKE BARKER • RHP



BATS: Right THROWS: Right HEIGHT: 6-3 WEIGHT: 230

BORN: March 11, 1992 in Chico, CA

RESIDES: Oak Ridge, NC

OPENING DAY AGE: 30 MLB SERVICE: 0.000 ACQUIRED: Signed as a free agent by Milwaukee on

November 28, 2016

PERSONAL

- · Luke William Barker
- 6th professional season; 5th with Milwaukee

DID YOU KNOW?

- Has served as an Assistant Baseball Coach at his alma mater, Chico State University
- Is a Certified Strength and Conditioning Specialist and graduated with a bachelor's degree in exercise physiology
- Was a non-roster invitee to Milwaukee's Major League spring training

HIGH SCHOOL/COLLEGE

- Graduated from Pleasant Valley (CA) High School
- Attended Chico State University from 2012-15
- Finished his college career among program history leaders in games (2nd, 72), saves (3rd, 18), strikeouts (4th, 196) and innings (4th, 257.0)
- Set a single-season program record and tied for the Division II lead with 18 saves in 2014
- Named First-Team All-American, First-Team All-CCAA and First-Team All-West Region
- Earned several academic awards throughout his career

CAREER STATISTICS

YEAF	R CLUB	W-L	ERA	G	GS	CG	SH	SV	IP	Η	R	ER	HR	HB	BB	SO	WP
2017	Wisconsin	1-4	2.84	22	0	0	0	5	31.2	30	12	10	2	0	8	34	5
	Carolina	1-1	3.68	12	0	0	0	1	22.0	24	10	9	2	0	6	14	3
2018	Carolina	6-4	2.21	46	0	0	0	20	61.0	47	23	15	3	0	16	63	4
2019	Biloxi	0-1	1.48	23	0	0	0	8	30.1	11	7	5	1	0	8	34	2
	San Antonio	1-1	1.20	17	1	0	0	0	30.0	13	6	4	2	2	7	32	4
2021	Nashville	7-5	2.35	53	0	0	0	13	61.1	39	24	16	9	3	10	77	5
Minor	League Totals	16-16	2.25	173	3 10	0	0	47	236.1	164	- 82	59	19	5	55	254	23

2021

- Went 7-5 with a 2.35 ERA in 53 games with Nashville...61.1 IP, 39 H, 24 R, 16 ER, 10 BB, 77 K
- Named to the Triple-A East postseason All-Star Team
- Named a MiLB.com Organization All-Star (Milwaukee)
- Finished among Triple-A East League leaders in saves (2nd) and games (3rd)
- Averaged 11.30 strikeouts per 9 innings
- Went 13-for-17 in save opportunities
- · Recorded 4 holds
- Recorded a 0.80 WHIP
- Limited batters to a .178 (39-for-219) batting average
- Went 6-4 with a 1.40 ERA (38.2 IP/6 ER) in 33 games from June 1 August 31
- Recorded a sub-2.00 ERA in June (0.75), July (1.88) and August (1.46)
- Had a 12-appearance scoreless streak covering 13.0 innings from May 14 June 10

2020

• Did not play affiliated baseball in 2020 due to the pandemic

2019

- Went 1-2 with a 1.34 ERA in 40 games (1 start) with Triple-A San Antonio (17) and Double-A Biloxi (23)...60.1 IP, 24 H, 13 R, 9 ER, 15 BB, 66 K
- Named a Southern League Mid-Season All-Star
- Began the season with Biloxi and pitched in 23 games prior to being promoted to San Antonio on June 20
- Went 12 straight appearances from May 3-June 4 without allowing any earned runs
- Tossed 11.1 innings without allowing any earned runs in the month of August
- Limited hitters to a .122 batting average

2018

- Went 6-4 with a 2.21 ERA in 46 games with Advanced-A Carolina...61.0 IP, 47 H, 23 R, 15 ER, 16 BB, 63 K
- Named a MiLB.com Organization All-Star (Milwaukee)
- Finished among Carolina League leaders in saves (1st, 20), games finished (1st, 38) and games (2nd), and among Carolina League relievers leaders in opponent batting average (4th, .213) and K/9 (5th, 9.30)

Luke Barker Continued on page 35



Luke Barker Continued

- Went 2-0 with a 0.87 ERA (3 ER/22.0 IP) over an 18-game stretch in May and June
- · Limited hitters to a .213 batting average

2017

- Went 2-5 with a 3.19 ERA in 34 games with Advanced-A Carolina (12) and Single-A Wisconsin (22)...53.2
 IP, 54 H, 22 R, 19 ER, 14 BB, 48 K
- · Limited hitters to a .222 batting average

2016

• Started his professional career for Traverse City of the Independent League Frontier League and went 1-4 with a 1.44 ERA in 42 games

SINGLE-GAME CAREER BESTS

Innings: 3.0 (8x), Last - 6/10/18 w/ Carolina at Winston-Salem

Strikeouts: 6 – 7/19/19 w/ San Antonio at Oklahoma City

10+ K Games: None

Walks: 4 – 4/26/18 w/ Carolina v. Myrtle Beach

Shutouts: None

Complete Games: None

Hits: 6 – 7/23/18 w/ Carolina at Lynchburg

Runs: 4 – 4/26/18 w/ Carolina v. Myrtle Beach

HR: 2 (3x), Last – 5/12/21 w/ Nashville vs. Memphis

Winning Streak: 4 Games (2x), Last – 6/24 – 7/21/21 w/ Nashville Losing Streak: 4 Games (2x), Last – 6/10 – 7/23/18 w/ Carolina



ALEC BETTINGER • RHP



BATS: Right THROWS: Right HEIGHT: 6-2 WEIGHT: 201

BORN: July 13, 1995 in Alexandria, VA

RESIDES: Richmond, VA

OPENING DAY AGE: 26 MLB SERVICE: 0.020

ACQUIRED: Drafted by Milwaukee in the 10th round of the

2017 First-Year Player Draft

PERSONAL

- · Alec John Bettinger
- 5th professional season; all with Milwaukee
- Signed by Brewers scout James Fisher

DID YOU KNOW?

- Is a supporter of ForKids (Norfolk, VA), whose mission is to break the cycle of homelessness and poverty for families and children
- Enters the 2022 season as the #24 prospect in the organization according to Baseball America and the #23 prospect according to MLB Pipeline

HIGH SCHOOL/COLLEGE

- Graduated from C.D. Hylton (VA) High School
- Named First-Team All-District and Honorable Mention All-Northwest Region in 2013
- Named Honorable Mention All-Northwest Region in 2012
- Attended the University of Virginia from 2014-17 and graduated with a bachelor's degree in media studies
- Left the University Virginia among program leaders in wins (Γ-4th, 22) and games pitched (7th, 82)
- Went 8-0 with a 2.43 ERA as a senior to become the third pitcher in program history to record 8+ wins and no losses in a season

CAREER STATISTICS

YEAF	R CLUB	W-L	ERA	G	GS	CG	SH	sv	IP	Н	R	ER	HR	НВ	ВВ	SO	WP
2017	Helena	3-3	4.97	15	9	0	0	0	50.2	52	30	28	1	2	23	39	3
2018	Wisconsin	5-4	3.73	12	11	0	0	0	62.2	59	28	26	6	2	17	50	3
	Carolina	1-6	6.91	13	12	1	0	0	54.2	70	43	42	10	1	17	56	5
2019	Biloxi	5-7	3.44	26	26	1	0	0	146.1	121	62	56	13	5	35	157	2
2021	MILWAUKEE	0-1	13.50	4	1	0	0	0	10.0	18	15	15	3	1	3	5	1
	Nashville	3-7	4.75	21	18	0	0	0	96.2	104	56	51	15	3	26	98	3
Major	League Totals	0-1	13.50	4	1	0	0	0	10.0	18	15	15	3	1	3	5	1
Minor	League Totals	17-27	4.45	87	76	0	0	0	411.0	406	219	203	45	13	118	400	16

2021

- Went 0-1 with a 13.50 ERA in 4 games (1 start) with Milwaukee...10.0 IP, 18 H, 15 R, 15 ER, 3 BB, 5 K
- Went 3-7 with a 4.75 ERA in 21 games (18 starts) with Nashville...96.2 IP, 104 H, 56 R, 51 ER, 26 BB, 98 K
- Began his season with Milwaukee and joined Nashville for the first time after being optioned on May 9... was recalled/optioned several times throughout the season
- Logged 5 quality starts and 6 starts of 6.0+ IP
- Tossed 6.0 shutout innings and matched a career-high with 12 strikeouts on July 13 vs. Louisville
- Logged a 3.54 ERA (20.1 IP/8 ER) in September and a 3.79 ERA (19.0 IP/8 ER) in June
- Had 3 consecutive starts of 6.0 innings from July 13-24

2020

- Spent the season at the Milwaukee Brewers Alternate Training Site in Appleton, Wisconsin
- Was added to the 60-man Player Pool roster on August 8

2019

- \bullet Went 5-7 with a 3.44 ERA in 26 games (26 starts) with Double-A Biloxi...146.1 IP, 121 H, 62 R, 56 ER, 35 BB, 157 K
- \bullet Named Brewers Minor League Pitcher of the Month for July...1-1, 2.81 ERA, 32.0 IP, 22 H, 12 R, 10 ER, 8 BB, 40 K
- Named Southern League Pitcher of the Week from May 27-June 2 when he went 2-0, 0.75 ERA, 12.0 IP, 6 H, 1 R, 1 ER, 3 BB, 15 K
- Finished among Southern League leaders in starts (T-1st), strikeouts (2nd), innings pitched (2nd), WHIP (2nd, 1.07), opponents batting average (4th, .223) and ERA (6th)
- · Limited hitters to a .223 batting average
- Logged 15 quality starts and 16 starts of 6+ innings
- Punched out a career-high 12 batters on June 7 v. Pensacola...also recorded 10 strikeout games on May 16 v. Chattanooga and July 6 at Mississippi
- Recorded a sub-2.82 ERA every month of the season except for April

Alec Bettinger Continued on page 37



Alec Bettinger Continued

2018

- Went 6-10 with a 5.22 ERA in 25 games (23 starts) with Advanced-A Carolina (13) and Single-A Wisconsin (12)...117.1 IP, 129 H, 71 R, 68 ER, 34 BB, 106 K
- Began the season and pitched in 12 games with Wisconsin prior to being promoted to Carolina on June 15
- · Logged 9 quality starts
- Struck out a season-high 10 batters on June 16 at Myrtle Beach...logged a 6-inning complete game
- Went 4-0 with a 1.57 ERA in 6 games (5 starts) in May...34.1 IP, 26 H, 7 R, 6 ER, 7 BB, 25 K

2017

- \bullet Went 3-3 with a 4.97 ERA in 15 games (9 starts) with Rookie-Level Helena...50.2 IP, 52 H, 30 R, 28 ER, 23 BB, 39 K
- Logged 1 quality start...7 shutout innings on September 2 v. Billings

10+ STRIKEOUT GAMES

12 - 7/13/21 w/ Nashville vs. Louisville

12 - 6/7/19 w/ Biloxi v. Pensacola

10 - 7/6/19 w/ Biloxi at Mississippi

10 - 5/16/19 w/ Biloxi v. Chattanooga

10 – 6/16/18 w/ Carolina at Myrtle Beach

SINGLE-GAME CAREER BESTS

Innings: 7.0 (8x), Last - 8/17/19 w/ Biloxi v. Mobile

Strikeouts: 12 (2x), Last - 7/13/21 w/ Nashville v. Louisville

10+ K Games: 5, Last - 7/13/21 w/ Nashville v. Louisville

Walks: 4 (3x), Last - 6/12/19 w/ Biloxi at Jackson

Shutouts: None

Complete Games: 2, Last – 7/25/19 w/ Biloxi at Jacksonville (7 IP)

Hits: 11 (2x), Last - 5/2/21 w/ Milwaukee v. Los Angeles-NL

Runs: 11 - 5/2/21 w/ Milwaukee v. Los Angeles-NL

HR: 3 (3x), Last - 8/6/21 w/ Nashville v. Toledo

Winning Streak: 4 Games – 5/4 – 5/24/18 w/ Wisconsin

Losing Streak: 5 Games – 7/29 – 9/3/18 w/ Carolina



CALEB BOUSHLEY • RHP



BATS: Right THROWS: Right HEIGHT: 5 WEIGHT: 190

BORN: October 1, 1993 in Hortonville, WI

RESIDES: La Crosse, WI

OPENING DAY AGE: 28 MLB SERVICE: 0.000

ACQUIRED: Drafted by Milwaukee in the Triple-A Phase of

the 2021 Rule 5 Draft (from San Diego)

PERSONAL

- Caleb Boushley
- 5th professional season; 1st with Milwaukee
- Originally drafted by San Diego in the 33rd Round of the 2017 MLB First-Year Player Draft

DID YOU KNOW?

- Was a Northwoods (WI) League All-Star for the Eau Claire Express in 2016, finishing with an 8-2 record and 2.95 ERA
- Last name is pronounced "BOZ-lee"

HIGH SCHOOL/COLLEGE

- Graduated from Hortonville (WI) High School
- Is the fifth person from Hortonville to play professional baseball
- Earned three letters in baseball and was Honorable Mention All-State as a senior
- Attended the University of Wisconsin at La Crosse and graduated with a bachelor's degree in accounting
- Guided UW-La Crosse to two NČAA Div. 3 World Series appearances from 2015-16
- Set UW-La Crosse school records in career wins, innings pitched and strikeouts
 Also broke LIW La Crosse's single-season strikeout

Also broke UW La Crosse's single-season strikeout record with 106 his senior year

CAREER STATISTICS

			_														
YEAR	R CLUB	W-L	ERA	G	GS	CG	SH	SV	IP	Η	R	ER	HR	HB	BB	SO	WP
2017	AZL Padres	2-2	6.03	10	9	0	0	0	37.1	42	28	25	2	1	13	34	3
	Lake Elsinore	0-0	4.15	1	0	0	0	0	4.1	6	2	2	0	0	1	3	0
2018	Fort Wayne	5-3	2.54	31	0	0	0	0	60.1	50	23	17	4	1	13	60	5
	Lake Elsinore	1-1	3.09	6	1	0	0	0	11.2	10	4	4	2	0	1	12	1
	El Paso	0-0	9.00	1	0	0	0	0	1.0	1	1	1	0	0	0	0	1
2019	Lake Elsinore	5-4	3.61	26	10	0	0	1	102.1	112	48	41	7	3	16	104	4
2021	San Antonio	2-3	3.79	8	8	0	0	0	35.2	42	16	15	5	2	9	36	1
	El Paso	3-8	5.85	16	15	1	0	0	80.0	98	58	52	21	4	21	73	1
Minor	League Totals	18-21	4.25	99	43	1	0	1	332.2	361	180	157	41	11	74	322	16

2021

- \bullet Went 5-11 with a 5.21 ERA in 24 games (23 starts) with Triple-A El Paso (16) and Double-A San Antonio (8)...80.0 IP, 98 H, 58 R, 52 ER, 21 BB, 73 K
- Signed minor league deal with Miami on April 21 and Assigned to Pensacola
- Made 8 starts with San Antonio before being assigned to El Paso on June 21
- Pitched 14.0 straight scoreless innings from May 6-18 with San Antonio (8 H, 3 BB, 12 K)
- Earned wins in 1st 2 Triple-A starts (6/22 vs. Sugar Land, 6/28 vs. Round Rock)
- Struck out 7+ hitters in 6 starts

2020

• Did not play affiliated baseball in 2020 due to the pandemic

2019

- Went 5-4 with a 3.61 ERA in 26 games (10 starts) with Advanced-A Lake Elsinore...102.1 IP, 112 H, 48 R, 41 ER, 16 BB, 104 K
- Named a California League Mid-Season All-Star after going 3-1 with a 2.93 ERA (46.0 IP/15 ER) in 15 games (4 starts) in the first half of the season
- Recorded a 1.13 ERA (2 ER in 16.0 IP) in 5 games (2 starts) in May
- Tossed 6.0 scoreless innings in a no-decision at Modesto on May 26 (5 H, 1 R, 5 K)
- Piled 11 strikeouts over 6.0 innings on June 25 vs. Rancho Cucamonga
- Held left-handed batters to a .215 average (29-for-135) with 6 walks
- Made 2 appearances in California League playoffs (10.0 IP, 10 H, 6 R, 5 ER, 5 BB, 11 K)

2018

- Went 6-4 with a 2.71 ERA in 38 games (1 start) with Single-A Fort Wayne (31), Advanced-A Lake Elsinore (6), and Triple-A El Paso (1)...73.0 IP, 61 H, 28 R, 22 ER, 14 BB, 72 K
- Spent most of the year with Fort Wayne, posting a 2.54 ERA (17 ER in 60.1 IP) and holding opponents to a .219 average

Caleb Boushley Continued on page 39



Caleb Boushley Continued

- Allowed 1 run in 1.0 IP in first Triple-A appearance on July 8 at Salt Lake
- Made 3 scoreless appearances to close campaign with Lake Elsinore
- Did not allow a run in his only start of the season (5.0 IP, 3 H, 5 K) on September 2 vs. Lancaster

2017

• Went 2-2 with a 5.83 ERA in 11 games (9 starts) with Rookie-Level AZL Padres (10) and Advanced-A Lake Elsinore (1)...41.2 IP, 48 H, 30 R, 27 ER, 14 BB, 37 K

Took first professional win on July 13 at AZL Indians (5.0 IP, 2 H, 0 R, 0 BB, 4 K)

SINGLE-GAME CAREER BESTS

Innings: 7.2 – 8/1/21 w/ El Paso at Salt Lake

Strikeouts: 11 – 6/25/19 w/ Lake Elsinore vs. Rancho Cucamonga

10+ K Games: 1, 6/25/19 w/ Lake Elsinore vs. Rancho Cucamonga (11)

Walks: 4 - 7/19/17 w/ AZL Padres at AZL Brewers

Shutouts: None

Complete Games: 1 – 6/28/21 w/ El Paso vs. Round Rock (7.0 IP)

Hits: 11 – 7/21/19 w/ Lake Elsinore vs. Visalia Runs: 8 – 7/6/17 w/ AZL Padres at AZL Mariners HR: 3 (2x), Last – 8/7/21 w/ El Paso at Sacramento Winning Streak: 2 Games – 6/22 – 6/28/21 w/ El Paso Losing Streak: 4 Games – 8/24 – 9/10/21 w/ El Paso

SOUND BYTES - IT'S A CYCLE

Outfielder Tike Redman became the first Nashville Sounds player in the club's history to hit for the cycle, accomplishing the feat in 2001.

On June 30 at Tucson in a 6-5 defeat, the Sounds' leadoff hitter grounded out to second to open the game, singled to shortstop in the fourth inning, homered to right in the sixth, doubled down the right-field line in the seventh, then completed the feat with a one-out triple during the Sounds' 9th.

Catcher J.R. House joined Redman in the Nashville cycling club when he accomplished the feat on May 21, 2004 at Sacramento to lead the Sounds to an 8-7 win.

The backstop ripped an RBI double in the first, singled in the third, belted his eighth home run of the year in the fifth (off Sacramento starter Joe Blanton), and completed the feat with a go-ahead, two-out RBI triple on a 3-2 pitch in the top of the seventh inning that gave Nashville a lead that would last the remainder of the game.

Outfielder Caleb Gindl became the third member of the Sounds' cycle club on July 10, 2011, when he accomplished the feat at Albuquerque during a 9-5 Nashville victory.

The right fielder ripped a triple in the second, homered in the third, doubled in the eighth and completed the feat with a single in the ninth.

MIKE BROSSEAU • INF



BATS: Right THROWS: Right HEIGHT: 5-10 WEIGHT: 205

BORN: March 15, 1994 in Munster, IN

RESIDES: Portage, IN

OPENING DAY AGE: 28 MLB SERVICE: 2.031

ACQUIRED: Traded to Milwaukee by Tampa Bay for RHP

Evan Reifert on November 13, 2021

PERSONAL

- Michael Dillon Brosseau
- 7th professional season; 1st with Milwaukee
- Originally signed by Tampa Bay as a non-drafted free agent on June 14, 2016
- · Signed by Rays scout James Bonnici

DID YOU KNOW?

- · Nickname is Frenchy
- Grew up a Cubs fan in "The Region" and attended games with his godfather being an executive at the Chicago Tribune
- Was high school teammates with current Oakland Athletics LHP Sean Manaea and faced off against his former teammate in 2019 American League Wild Card game
- Has a border collie named Doc, which he adopted while with Single-A Bowling Green in 2017

HIGH SCHOOL/COLLEGE

- Graduated from Merrillville Andrean (IN) High School
- Played 3 years of varsity baseball at Andrean and earned two All-Conference First Team selections
- Attended Oakland University and graduated in 2016
- Played in 189 career games for the Grizzlies, batting .308 with 39 doubles and 19 home runs
- Led the Horizon League in on-base percentage (.456) and earned All-Conference First Team honors his senior year
- Became the 5th player in Oakland history to surpass 200 hits, ending with 217

CAREER STATISTICS

YEAR	RCLUB	AVG	G	AB	R	Н	2B	3B	HR	RBI	BB	so	SB	CS	OBP	SLG
2016	GCL Rays	.319	35	113	20	36	12	1	0	21	15	19	7	3	.424	.442
2017	Bowling Green	.318	82	302	50	96	21	2	6	32	26	48	5	7	.393	.460
	Charlotte	.333	19	69	13	23	3	0	1	10	5	15	4	3	.425	.420
2018	Montgomery	.262	104	370	53	97	24	3	13	61	29	74	11	4	.327	.449
2019	Durham	.304	73	270	53	82	21	1	16	60	34	58	2	3	.394	.567
	TAMPA BAY	.273	51	132	17	36	7	0	6	16	7	39	1	0	.319	.462
2020	TAMPA BAY	.302	37	86	12	26	5	1	5	12	8	31	2	0	.378	.558
2021	TAMPA BAY	.187	57	150	21	28	9	0	5	18	15	53	2	0	.266	.347
	Durham	.218	51	170	25	37	2	1	8	21	23	50	2	0	.342	.382
	FCL Rays	.750	1	4	1	3	2	0	0	1	0	0	0	0	.750	1.250
Major	League Totals	.245	145	368	50	90	21	1	16	46	30	123	5	0	.311	.438
Minor	League Totals	288	365	1298	215	374	85	8	44	206	132	264	31	20	373	468

2021

- Played in 57 games with Tampa Bay and hit .187 (28-for-15) with 21 runs, 9 doubles, 5 home runs, 18 RBI, 15 walks, 53 strikeouts, and 2 stolen bases
- Played in 51 games with Triple-A Durham and hit .218 (37-for-170) with 25 runs, 2 doubles, 1 triple, 8 home runs, 21 RBI, 23 walks, 50 strikeouts, and 2 stolen bases
- Spent the first half of the season with Tampa Bay before spending most of the year with Durham after June 22
- Placed on the 10-day injured list on July 9 (right oblique strain) and returned on July 20
- Had 12 multi-hit games and 8 multi-RBI games
- Smashed 2 home runs with 5 RBI on August 24 at Charlotte (3-for-5)
- Walked 3 times on May 26 vs. Kansas City
- Made a rehab appearance with the FCL Rays (3-for-4, 1 R, 2 2B, 1 RBI)

2020

- Played in 36 games with Tampa Bay and hit .302 (26-for-86) with 12 runs, 5 doubles, 1 triple, 5 home runs, 12 RBI, 8 walks, 31 strikeouts, and 2 stolen bases
- Helped the Rays advance to the World Series, hitting .250 (6-for-24) with 2 runs, 1 home run, 2 RBI, 2 walks, and 11 strikeouts
- Hit the go-ahead home run in Game 5 of the ALDS off New York's Aroldis Chapman, sending the Rays to the ALCS
- Recorded a pinch-hit RBI single in the 7th inning of Game 1 in the World Series

Mike Brosseau Continued on page 41



Mike Brosseau Continued

- Hit 2 home runs for his 2nd Major League multi-home run game in his career on September 2 at New York Yankees
- In 7 regular season games, hit .419 (6-for-14) with 3 home runs and 7 RBI against the Yankees
- Made his 1st career Opening Day roster and started at second base
- Struck out Toronto's Randal Grichuk in his 6th professional pitching appearance (on a 63.6 mph curveball)

- Played in 51 games with Tampa Bay and hit .273 (36-for-132) with 17 runs, 7 doubles, 6 home runs, 16 RBI, 7 walks, 39 strikeouts and 1 stolen base
- Played in 73 games with Triple-A Durham and hit .304 (82-for-270) with 53 runs, 21 doubles, 1 triple, 16 home runs, 60 RBI, 34 walks, 58 strikeouts, and 2 stolen bases
- Named a MiLB.com Organizatoin All-Star (Tampa Bay)
- Had 3 stints on Tampa Bay's roster from June 22-27, July 3-August 27, and September 7 through the end of the season
- Recorded his 1st Major League hit in his Major League debut on June 23 at Oakland
- Hit his 1st Major League home run on July 3 vs. Baltimore off American League All-Star John Means
- Joined teammate Nate Lowe with a multi-home run game in game 2 of a doubleheader on July 13 at Baltimore
- · Came through with a pinch-hit, walk-off single in the 13th inning on August 17 vs. Detroit
- Started at third base in the AL Wild Card Game at Oakland but did not make the ALDS roster
- Led the International League with 57 RBI when his contract was selected on June 22
- Ranked among IL leaders in batting average (.317, 7th), on-base percentage (.408, 6th), slugging percentage (.590, 5th), OPS (.998, 2nd), and RBI (58, 3rd) when recalled on July 3
- In May, hit .367 (36-for-98) with 8 doubles, 6 home runs, 27 RBI, and 18 walks in 27 games
- Went 4-for-5 with 2 home runs on May 10 at Rochester
- · Received non-roster invite to Tampa Bay spring training for the first time

2018

- Played in 104 games with Double-A Montgomery and hit .262 (97-for-370) with 53 runs, 24 doubles, 3 triples, 13 home runs, 61 RBI, 29 walks, 74 strikeouts and 11 stolen bases
- Named the Southern Leggue Player of the Week for August 6-12 after batting .500 (10-for-20) with 2 home runs and 7 RBI
- Went 6-for-18 with 2 home runs and 5 RBI in 5 Southern League postseason games
- Spent August 19-September 2 on the injured list with a left oblique strain
- Totaled 5 RBI with a grand slam in game 2 of a doubleheader on July 1 at Jacksonville

2017

- Played in 101 games with Single-A Bowling Green (82) and Advanced-A Charlotte (19), batting .321 (119for-371) with 63 runs, 24 doubles, 2 triples, 7 home runs, 42 RBI, 31 walks, 63 strikeouts and 9 stolen bases Named a MiLB.com Organization All-Star (Tampa Bay)
- His .321 average ranked 2nd among all Rays minor leaguers behind Ronaldo Hernandez (.332)
- Began year at Bowling Green and hit .318 (96-for-302) with 21 doubles and 32 RBI before being promoted to Charlotte on August 7
- Finished with a .333 average (23-for-69) with 10 RBI in just under a month with Charlotte
- Played in 25 games for the Perth Heat in the Australian Baseball League and hit .427 (41-for-96) with 11 doubles, 6 home runs and 32 RBI
- Made 2 pitching appearances with Bowling Green (2.0 IP, 0 R, 1 BB, 1 K)

2016

- Played in 35 games with Rookie-Level GCL Rays and hit .319 (36-for-113) with 20 runs, 12 doubles, 21 RBI, 15 walks and 7 stolen bases
- Named to the Gulf Coast League postseason All-Star Team
- Hit .364 (12-for-33) with 7 runs, 2 doubles and 5 walks over 10 games in July

SINGLE-GAME CAREER BESTS

Hits: 4 (2x), Last – 5/10/19 w/ Durham at Rochester RBI: 5 (2x), Last -8/24/21 w/ Durham at Charlotte Runs: 4 - 5/28/19 w/ Durham vs. Louisville HR: 2 (4x), Last - 8/24/21 w/ Durham at Charlotte GS: 1 - 7/1/18 w/ Montgomery at Jacksonville K: 3 (2x), Last – 7/6/18 w/ Montgomery vs. Pensacola

BB: 3 (3x), Last – 5/26/21 w/ Tampa Bay vs. Kansas City SB: 2 (4x), Last – 7/25/18 w/ Montgomery at Jacksonville

Hit Streak: 20 Games - 5/10 - 6/1/19 w/ Durham

REX BROTHERS • LHP



BATS: Left THROWS: Left HEIGHT: 6-0 WEIGHT: 205

BORN: December 18, 1987 in Murfreesboro, TN

RESIDES: Franklin, TN

OPENING DAY AGE: 34 MLB SERVICE: 5.163 ACQUIRED: Signed by Milwaukee as a free agent on

November 29, 2021

PERSONAL

- Rex Coleman Brothers
- 14th professional season; 1st with Milwaukee
- · Originally drafted by Colorado in the 1st round (34th pick) of the 2009 First-Year Player Draft
- Signed by Rockies scout Scott Corman

DID YOU KNOW?

- Nickname is R Brothers
- · Younger brother Hunter was drafted by Colorado in the 24th round of the 2013 First-Year Player Draft
- · Works with Heal Ministries, a non-profit that empowers and provides resources to vulnerable, abandoned and widowed women in Uganda
- · Was a non-roster invitee to Milwaukee's Major League spring training

HIGH SCHOOL/COLLEGE

- Graduated from Shelbyville Central (TN) High School
- · Named to the All-State Third Team by The Tennessean as a senior
- Attended Lipscomb University in Nashville
- Named to the All-Atlantic Sun First Team in 2009 after finishing 2nd in the NCAA with a school-record 132 strikeouts
- · Helped Lipscomb make its first ever NCAA Tournament appearance in 2008
- Named Atlantic Sun Freshman of the Year in 2007 and earned Louisville Slugger All-Freshman Team
- Played for the Cotuit (2007) and Falmouth (2008) in the Cape Cod Summer League

CAREER STATISTICS

				JAI	KE	<u>CK</u>	<u>31</u>	<u>A 1</u>	1311	cs							
YEAR	CLUB	W-L	ERA	G	GS	CG	SH	SV	IP	Н	R	ER	HR	HB	BB	SO	WP
2009	Tri City	2-0	3.38	8	0	0	0	0	10.2	10	4	4	0	0	5	18	0
	Ashville	0-0	3.38	9	0	0	0	0	10.2	6	4	4	1	2	3	10	0
2010	Modesto	0-2	2.68	33	0	0	0	3	37.0	20	14	11	0	0	19	43	8
	Tulsa	2-1	3.91	24	0	0	0	4	23.0	14	13	10	2	1	18	27	2
2011	Colorado Springs	3-2	2.89	25	0	0	0	0	28.0	29	10	9	2	0	15	45	2
	COLORADO	1-2	2.88	48	0	0	0	1	40.2	33	14	13	4	0	20	59	2
2012	Colorado Springs	0-0	1.69	4	0	0	0	1	5.1	3	1	1	0	0	3	13	0
	COLORADO	8-2	3.86	75	0	0	0	0	67.2	63	33	29	5	1	37	83	5
2013	COLORADO	2-1	1.74	72	0	0	0	19	67.1	51	16	13	5	0	36	76	3
2014	COLORADO	4-6	5.59	74	0	0	0	0	56.1	65	38	35	7	2	39	55	5
2015	Albuquerque	5-2	4.46	45	0	0	0	3	42.1	27	24	21	1	2	44	61	5
	COLÔRADO	1-0	1.74	17	0	0	0	0	10.1	9	2	2	0	0	8	5	1
2016	DNP																
2017	Mississippi	0-0	2.79	10	0	0	0	1	9.2	7	4	3	0	0	5	18	4
	Gwinnett	0-0	2.57	7	0	0	0	1	7.0	4	2	2	0	0	1	8	2
	ATLANTA	4-3	7.23	27	0	0	0	0	23.2	23	19	19	3	1	12	33	2
2018	Mississippi	3-1	4.05	11	0	0	0	0	13.1	7	7	6	1	0	11	19	6
	Gwinnett	2-4	7.24	32	0	0	0	1	27.1	26	23	22	1	5	33	37	11
	ATLANTA	0-0		1	0	0	0	0	0.0	0	1	1	0	0	2	0	0
2019	Staten Island	0-0	0.00	2	2	0	0	0	3.0	1	0	0	0	0	1	7	0
	Scranton/Wilkes-Barre	0-3	4.93	34	0	0	0	0	45.2	37	25	25	6	4	36	81	13
2020	CHICAGO-NL	0-0	8.10	3	0	0	0	0	3.1	2	3	3	2	0	3	8	0
2021	CHICAGO-NL	3-2	5.26	57	0	0	0	1	53.0	41	31	31	9	6	35	75	5
Major	League Totals	23-16	4.08	374	10	0	0	21	322.1	287	157	146	35	10	192	394	23
Minor	League Totals	17-15	4.04	244	- 2	0	0	14	263.0	191	131	118	14	14	194	387	53
	~																

- Went 3-2 with a 5.26 ERA in 57 games with Chicago-NL...53.0 IP, 41 H, 31 R, 31 ER, 35 BB, 75 K
 Posted a 2.57 ERA (2 ER in 7.0 IP) in 10 appearances in May (5 H, 5 BB, 13 K)
 Made season's only save on May 7 vs. Pittsburgh (0.1 IP, 1 H, 0 R)
 Held left-handed hitters to a .179 average (14-for-78, 31 K)

- · Outrighted to Triple-A Iowa after the season and elected free agency
- Did not allow a run in 8.2 innings over 9 spring training apperances (1-0, 3 H, 1 BB, 11 K)

2020

Went 0-0 with an 8.10 ERA in 3 games with Chicago-NL...3.1 IP, 2 H, 3 R, 3 ER, 8 K

Rex Brothers Continued on page 43



Rex Brothers Continued

- Began season at Cubs Alternate Training Site and had contract selected on July 23
- Returned to Cults Alternate Training Site on August 8 before going back to the Cubs on September 11
- Final appearance was on September 19 vs. Minnesota (1.0 IP, 0 H, 0 R, 3 K)
- Had a 3.38 ERA (3 ER in 8.0 IP) in 7 spring training games (8 H, 3 BB, 14 K)

2019

- Went 0-3 with a 4.62 ERA in 36 games with Triple-A Scranton/Wilkes-Barre (34) and Short-Season Staten Island (2)...48.2 IP, 38 H, 25 R, 25 ER, 37 BB, 88 K
- Placed on the injured list with a left hip strain on June 27... Activated on July 26
- Returned to allow just 1 run over 15.1 IP in 12 relief outings after injury
- Finished season with 6-straight scoreless appearances
- Pitched 3.0 scoreless innings in 2 rehab outings with Staten Island
- Did not allow a run in a Triple-A postseason appearance (1.0 IP, 1 H, 2 BB, 2 K)
- Elected free agency on November 4 and signed a minor league deal with the Cubs on December 18

2018

- Went 5-5 with a 6.20 ERA in 43 games with Triple-A Gwinnett (32) and Double-A Mississippi (11)...40.2 IP, 33 H, 30 R, 28 ER, 44 BB, 56 K
- Made only appearance with Atlanta on Opening Day, walking both batters faced
- Optioned to Gwinnett on March 31 and outrighted off 40-man roster on April 25
- Elected free agency at the end of the season and signed a minor league deal with New York-AL on December 20

2017

- Went 4-3 with a 7.23 ERA in 27 games with Atlanta...23.2 IP, 23 H, 19 R, 19 ER, 12 BB, 33 K
- Went 0-0 with a 2.70 ERA in 17 games with Double-A Mississippi (10) and Triple-A Gwinnett (7)...16.2 IP, 11 H, 6 R, 5 ER, 6 BB, 26 K
- Began season on injured list (April 3-May 20)
- Promoted to Atlanta on June 29 and made Braves debut that day at San Diego (1.0 IP, 2 H, 1 K)
- Did not allow a run in 8 of final 10 appearances of the season
- · Signed a minor league contract on April 3 with Atlanta

2016

- Did not play after being released by Chicago-NL on March 10
- Went 0-1 with a 10.13 ERA (3 ER in 2.2 IP) in 3 spring training games with the Cubs

2015

- Went 1-0 with a 1.74 ERA in 17 games with Colorado...10.1 IP, 9 H, 2 R, 2 ER, 8 BB, 5 K
- Went 5-2 with a 4.46 ERA in 45 games with Triple-A Albuquerque...42.1 IP, 24 H, 24 R, 21 ER, 44 BB, 61 K
- Held righties to a .175 average (17-for-97) and lefties to a .192 average (10-for-52) with Albuquerque
- Recalled to Colorado on July 11 and made 3 appearances before returning to Albuquerque
- Returned to Colorado on September 1 and finished the season with the Rockies (7.2 IP, 5 H, 4 BB)
- Allowed 7 ER in 7.2 IP with Colorado in spring training
- Designated for assignment by Colorado on November 20 and was traded to Chicago-NL for LHP Wander Cabrera on November 25

2014

- Went 4-6 with a 5.59 ERA in 74 games with Colorado...56.1 IP, 65 H, 38 R, 35 ER, 39 BB, 55 K
- Had the 2nd-most holds for the Rockies with 15
- Went 3-4 with a 4.38 ERA (19 ER in 39.0 IP) in 46 games prior to the All-Star break
- \bullet Appeared in 70 or more games for the 3rd-straight season (1 of 4 pitchers to accomplish this feat from 2012-14)
- Became the first Colorado pitcher to strike out the side in 9 pitches on June 14 at San Francisco
- Posted a 3.18 ERA (2 ER in 5.2 IP) in 11 appearances in September

2013

- Went 2-1 with a 1.74 ERA in 72 games with Colorado...67.1 IP, 51 H, 16 R, 13 ER, 36 BB, 76 K, 19 SV
- His ERA was the 4th-lowest among National League relievers and set a Rockies franchise record
- Posted a 0.91 ERA (4 ER in 39.2 IP) in the first half, the 2nd-lowest among Colorado pitchers with at least 30 appearances
- Recorded 32-straight scoreless outings from April 10-June 28, the 2nd-longest streak in Colorado history
- Made 14 straight saves in 14 save opportunities from June 4-September 4
- Held lefties to a .162 average (12-for-74) with 1 extra-base hit

2012

Went 8-2 with a 3.86 ERA in 75 games with Colorado...67.2 IP, 63 H, 33 R, 29 ER, 37 BB, 83 K

Rex Brothers Continued on page 44

Rex Brothers Continued

- Led Colorado relievers in strikeouts and appearances
- Struck out 11.04 batters per nine innings, the 10th-highest mark among National League relievers
- Held lefties to a .206 average (21-for-102)
- Finished the season going 2-0 with a 1.52 ERA (4 ER in 23.2 IP) from August 1 through the end of the season
- Optioned to Triple-A Colorado Springs and posted a 1.69 ERA (1 ER in 5.1 IP) in 4 appearances
- Boasted a 2.23 ERA (8 ER in 32.1 IP) in 37 road games
- Went 1-0 with a 0.66 ERA (1 ER in 13.2 IP) with 21 strikeouts in 14 appearances in June

2011

- Went 1-2 with a 2.88 ERA in 48 games with Colorado...40.2 IP, 33 H, 14 R, 13 ER, 20 BB, 59 K
- Went 3-2 with a 2.89 ERA in 25 games with Triple-A Colorado Springs...28.0 IP, 29 H, 10 R, 9 ER, 15 BB,
 45 K
- Made his Major League debut on June 6 at San Diego (0.2 IP, 2 H, 0 R)
- Closed his first season with a 1.04 ERA (1 ER in 8.2 IP) in 10 games over September
- · Registered 40 scoreless outings with the Rockies
- Struck out 43 batters after the All-Star break which was the 4th-most among National League relievers
- Held opponents to a .190 average after the All-Star break
- Held Major League lefties to a .193 average (11-for-57) with 3 extra-base hits

2010

- Went 2-3 with a 3.15 ERA in 57 games with Advanced-A Modesto (33) and Double-A Tulsa (24)...60.0 IP, 16 H, 8 R, 8 ER, 8 BB, 28 K
- Posted a 2.68 ERA (11 ER in 37.0 IP) with 3 saves in 33 appearances with Modesto before being promoted to Tulsa on June 30
- Recorded a 3.91 ERA (10 ER in 23.0 IP) with 14 hits, 18 walks and 27 strikeouts with Tulsa
- Named an Arizona Fall League Rising Star with the Scottsdale Scorpions

2009

- Went 2-0 with a 3.38 ERA in 17 games with Single-A Tri-City (8) and Single-A Asheville (9)...21.1 IP, 16 H, 8 R, 8 ER, 8 BB, 28 K
- Began professional career by posting a 2-0 record and 3.38 ERA (4 ER in 10.2 IP) with Tri-City
- Posted an identical ERA (3.38) with Single-A Asheville to end the season
- Made professional debut on July 24 at Everett (1.0 IP, 0 H, 0 R, 0 BB, 2 K)

SINGLE-GAME CAREER BESTS

Innings: 3.0 – 5/15/19 w/ Scranton/Wilkes-Barre at Indianapolis

Strikeouts: 6 – 5/5/19 w/ Scranton/Wilkes-Barre at Syracuse

10+ K Games: None

Walks: 4 (6x), Last – 9/11/21 w/ Chicago-NL vs. San Francisco

Shutouts: None

Complete Games: None

Hits: 4 (8x), Last – 6/20/19 w/ Scranton/Wilkes-Barre vs. Norfolk

Runs: 5 (3x), Last -6/4/14 w/ Colorado vs. Arizona

HR: 2 (4x), Last – 7/20/21 w/ Chicago-NL at St. Louis

Winning Streak: 9 – 5/15/12 – 9/6/13 w/ Colorado

Losing Streak: 4 – 8/28/18 w/ Mississippi – 5/1/21 w/ Chicago-NL

SOUND BYTES - STREAKING

In 1999, the Sounds posted the longest winning streak in minor league baseball by accumulating 15 straight victories from June 2 to June 20.

The streak included four consecutive series sweeps and saw Nashville outscore their opponents 110-61. The Sounds' streak ended on June 21 with an 8-7, 13-inning loss at Tucson. Nashville nearly kept the streak alive, coming from behind to knot the score with two runs in the top of the ninth and then taking a brief 7-6 lead in the top of the 12th before ultimately falling short.

The 2018 Nashville Sounds' squad matched the 15-game winning streak when they ran off 15 straight from July 29 - August 14. Nashville swept a seven-game homestand against Fresno and Sacramento before sweeping a four-game series in Colorado Springs to run the streak to 13 games. Back home again, the Sounds won the first two games against Round Rock before falling, 3-1, on August 15. Nashville outscored their opponents, 89-48, during the streak and hit .309 as a club.



ZACK BROWN • RHP



BATS: Right THROWS: Right HEIGHT: 6-1 BORN: December 15, 1994 in Seymour, IN

RESIDES: Seymour, IN

OPENING DAY AGE: 26 MLB SERVICE: 1.168 ACQUIRED: Drafted by Milwaukee in the 5th round of the

2016 First-Year Player Draft

PERSONAL

- Zachery Ryan Brown
- · 5th professional season; all with Milwaukee
- · Originally drafted by Chicago-NL in the 38th round senior...and All-Conference as a junior and senior of the 2013 First-Year Player Draft but did not sign
- Signed by Brewers scout Jeff Simpson

DID YOU KNOW?

· Was invited to Milwaukee's Major League spring training as a non-roster player

HIGH SCHOOL/COLLEGE

- Graduated from Seymour (IN) High School
- Named First-Team All-State and All-District as a
- Holds the Seymour High School single-season
- record with a 0.54 ERA
- Attended the University of Kentucky from 2014-16
- · Named to the SEC Academic Honor Roll all three

CAREER STATISTICS

				J/ 1			UI.		1011	<u> </u>							
YEAR	CLUB	W-L	ERA	G	GS	CG	SH	SV	IP	Н	R	ER	HR	HB	BB	SO	WP
2016	Helena	0-2	13.50	3	2	0	0	0	5.1	11	8	8	0	2	5	5	1
	Wisconsin	1-2	3.00	9	4	0	0	1	33.0	29	16	11	3	3	5	29	7
2017	Wisconsin	4-5	3.39	18	13	0	0	0	85.0	78	33	32	7	3	34	84	8
	Carolina	3-0	2.16	4	4	0	0	0	25.0	24	6	6	1	0	2	23	0
2018	AZL Brewers	0-0	0.00	1	1	0	0	0	2.0	3	0	0	0	0	1	3	1
	Biloxi	9-1	2.44	22	21	1	1	0	125.2	95	44	34	8	5	36	116	5
2019	San Antonio	3-7	5.79	25	23	0	0	0	116.2	138	86	75	16	5	64	98	11
2021	ACL Brewers-W	0-0	3.86	2	0	0	0	0	2.1	2	1	1	1	0	1	1	1
	Biloxi	0-0	4.50	14	1	0	0	0	20.0	20	13	10	4	2	14	23	1
	Nashville	1-0	0.00	3	0	0	0	0	4.2	2	0	0	0	0	4	4	0
Minor	League Totals	21-17	3.80	101	69	1	1	1	419.2	402	207	177	40	20	166	386	41

2021

- Went 1-0 with a 3.67 ERA in 19 games (1 start) with Nashville, Double-A Biloxi, and the ACL Brewers-Blue...27.0 IP, 24 H, 14 R, 11 ER, 19 BB, 28 K
- Began his season rehabbing from injury and pitched in 2 games with the ACL Brewers Blue prior to joining Biloxi and pitching in 14 games for the Shuckers
- Joined Nashville on September 22 and pitched in 3 games
- Earned a win in the final game of the season on October 3 at Indianapolis

- Spent the season at the Milwaukee Brewers Alternate Training Site in Appleton, Wisconsin
- Entered the 2020 season as the 3rd-best prospect in the organization according to Baseball America

- Went 3-7 with a 5.79 ERA in 25 games (23 starts) with Triple-A San Antonio...116.2 IP, 138 H, 86 R, 75 ER, 64 BB, 98 K
- Logged 5 quality starts
- Made 2 starts at First Horizon Park...April 21 (L, 5.0 IP, 5 H, 3 R, 3 ER, 2 BB, 7 K) and August 31 (ND, 5.0 IP, 5 H, 5 R, 4 ER, 2 BB, 6 K)
- Entered the 2019 season as the 5th-best prospect in the organization according to Baseball America

- Went 9-1 with a 2.40 ERA in 23 games (22 starts) with Double-A Biloxi (22) and the AZL Brewers (1)...127.2 IP, 98 H, 44 R, 34 ER, 37 BB, 119 K
- Named the Brewers Minor League Pitcher of the Year and Southern League Most Outstanding Pitcher
- Named a Mid-Season and Post-Season All-Star
- Named MiLB.com Organization All-Star (Milwaukee)
- Named a Baseball America Double-A All-Star
- Named Brewers Minor League Pitcher of the Month of May...3-0, 1.62 ERA, 39.0 IP, 29 H, 10 R, 7 ER, 12 BB, 34 K

Zack Brown Continued on page 46

Zack Brown Continued

- Named Southern League Pitcher of the Week for June 11-17...1-0, 0.00 ERA, 9.0 IP, 1 H, 0 R, 0 BB, 8 K
- · Logged 12 quality starts
- Tossed a complete-game, 1-hit shutout on June 15 v. Mississippi...the only hit he allowed was a double to Daniel Lockhart with two outs and two strikes in the 9th inning
- Had a sub-2.82 ERA in the month of May, June, July and August

2017

- Went 7-5 with a 3.11 ERA in 22 games (17 starts) with Advanced-A Carolina and Single-A Wisconsin...110.0 IP, 102 H, 39 R, 38 ER, 36 BB, 107 K
- Logged 11 quality starts
- Had a sub .267 ERA in the months of June, July and August

2016

• Went 1-4 with a 4.46 ERA in 12 games (6 starts) with Single-A Wisconsin (9) and Rookie-Level Helena (4)...38.1 IP, 40 H, 24 R, 19 ER, 10 BB, 34 K

SINGLE-GAME CAREER BESTS

Innings: 9.0 – 6/15/18 w/ Biloxi v. Mississippi

Strikeouts: 11 – 6/5/18 w/ Biloxi at Pensacola

10+ K Games: 2, Last - 6/5/18 w/ Biloxi @ Pensacola (11)

Walks: 5 (5x), Last – 7/28/19 w/ San Antonio at Omaha

Shutouts: 1 – 6/15/18 w/ Biloxi v. Mississippi

Complete Games: 1 – 6/15/18 w/ Biloxi v. Mississippi

Hits: 10 (2x), Last – 5/12/19 w/ San Antonio at New Orleans

Runs: 8 – 5/12/19 w/ San Antonio at New Orleans

HR: 3 - - 8/10/21 w/ Biloxi at Mississippi

Winning Streak: 9 Games – 4/29 – 7/15/18 w/ Biloxi

Losing Štreak: 3 Games – 6/28 – 8/20/19 w/ San Antonio

10+ STRIKEOUT GAMES

11 – 6/5/18 w/ Biloxi at Pensacola 10 – 5/31/18 w/ Biloxi v. Mississippi

SOUND BYTES - WIN NUMBER 3,000

On Friday, August 3, 2018, the Sounds notched franchise win number 3,000 with a 6-2 win over the visiting

At the time of the win over Fresno, 1,485 of the wins came in the Pacific Coast League era. On August 28, 2018, the Sounds topped New Orleans, 7-3, to capture the franchise's 1,500th win as a Pacific Coast League member.

In the 42-year history of the Nashville Sounds, the team is 3,083-2,921 for a winning percentage of .513



DAVID DAHL • OF



BATS: Left THROWS: Right HEIGHT: 6-2 WEIGHT: 197

BORN: April 1, 1994 in Birmingham, AL

RESIDES: Scottsdale, AZ

OPENING DAY AGE: 28 MLB SERVICE: 4.116
ACQUIRED: Signed as a free agent by Milwaukee on

August 17, 2021

PERSONAL

- · David Martin Dahl
- 11th professional season; 2nd with Milwaukee
- Originally selected by Colorado in the 1st round (10th overall) of the 2012 First-Year Player Draft

DID YOU KNOW?

- Nickname is Baby Dahl
- Wife Jacquelyn is the Founder and CEO of 1UP
- Wife Jacquelyn is the Founder and CEO of 1UP Sports Marketing which represents NFL athletes such as Patrick Mahomes, Bradley Chubb and Danny Amendola
- Was a non-roster invitee to Milwaukee's Major League spring training

HIGH SCHOOL/COLLEGE

- Graduated from Oak Mountain (AL) High School
- Started on the varsity at shortstop as a freshman
- Batted .412 with 3 HR, 17 RBI, and 18 stolen bases his senior year
- Committed to Auburn University prior to signing with Colorado
- Married to wife Jacquelyn and has a daughter named
 Won a gold medal in the Pan American Games as a
 member of Team USA in 2011

CAREER STATISTICS

YEAI	RCLUB	AVG	G	AB	R	Н	2B	3B	HR	_ RBI	BB	SO	SB	CS	OBP	SLG
2012	Grand Junction	.379	67	280	62	106	22	10	9	57	21	42	12	7	.423	.625
2013	Asheville	.275	10	40	9	11	4	1	0	7	2	8	2	0	.310	.425
2014	Asheville	.309	90	392	69	121	33	6	10	41	23	65	18	5	.347	.500
	Modesto	.267	29	120	14	32	8	2	4	14	5	27	3	0	.296	.467
2015	New Britain	.278	73	288	46	80	16	3	6	24	11	72	22	7	.304	.417
	Boise	.125	6	24	1	3	1	0	0	1	0	9	0	0	.125	.167
2016	Hartford	.278	76	288	53	80	21	2	13	45	39	85	16	5	.367	.500
	Albuquerque	.484	16	62	17	30	6	2	5	16	6	11	1	2	.529	.887
	COLORADO	.315	63	222	42	70	12	4	7	24	15	59	5	0	.359	.500
2017	Lancaster	.429	2	7	2	3	0	0	1	2	1	1	0	0	.500	.857
	Albuquerque	.243	17	70	12	17	2	2	2	14	3	17	1	1	.274	.414
2018	Albuquerque	.286	19	77	7	22	7	0	2	9	1	19	1	0	.295	.455
	COLÔRADO	.273	77	249	31	68	11	3	16	48	19	68	5	3	.325	.534
2019	COLORADO	.302	100	374	67	113	28	5	15	61	28	110	4	4	.353	.524
2020	COLORADO	.183	24	93	9	17	2	2	0	9	4	28	1	0	.222	.247
2021	TEXAS	.210	63	205	19	43	11	0	4	18	10	59	2	1	.247	.322
	Round Rock	.182	3	11	1	2	1	1	0	2	0	3	0	0	.182	.455
	Frisco	.522	6	23	7	12	0	0	1	7	2	3	1	0	.560	.652
	Nashville	.327	31	110	18	36	12	1	3	15	8	17	0	0	.375	.536
Major	League Totals	.272	327	1143	168	311	64	14	42	160	76	324	17	8	.319	.463
Minor	: League Totals	.310	445	1792	318	555	133	30	56	254	122	379	77	27	.355	.511

2021

- Played in 63 games with Texas and hit .210 (43-for-205) with 19 runs, 11 doubles, 4 home runs, 18 RBI, 10 walks, 59 strikeouts, and 2 stolen bases
- Played in 34 games with Triple-A Round Rock (3) and Nashville (31), batting .314 (38-for-121) with 19 runs, 13 doubles, 2 triples, 3 home runs, 17 RBI, 8 walks and 20 strikeouts
- Went 3-for-5 with 2 runs, 1 double, and 1 walk on Opening Day at Kansas City
- Made Nashville debut on August 18 at Memphis (2-for-4, 2 R, 1 2B, 1 RBI)
- Recorded a hit in each of his 1st 8 games with the Sounds, batting .433 (13-for-30) with 5 doubles, 1 triple, 1 home run, and 4 RBI in that span
- Managed a hit in 9 straight games from September 2-14
- Hit .321 (17-for-53) with 8 runs, 5 doubles, 2 triples, 1 home run, 5 RBI, and 5 walks in 13 games at First Horizon Park
- Hit .379 (33-for-87) when facing right-handed pitchers with Nashville
- Began campaign with Texas before being designated for assignment on August 2
- Placed on the injured list with a left rib cage contusion on May 26

David Dahl Continued on page 48

David Dahl Continued

- Made a 6-game rehab appearance with Double-A Frisco (12-for-23, 1 HR, 7 RBI, 2 BB)
- Also rehabbed 3 games with Triple-A Round Rock (2-for-11, 1 2B, 1 3B)

2020

- Played in 24 games with Colorado and hit .183 (17-for-93) with 9 runs, 2 doubles, 2 triples, 9 RBI, 4 walks, 28 strikeouts, and 1 stolen base
- Finished with a .980 fielding percentage (1 E in 51 TC), appearing in the outfield for 21 games
- Went 3-for-4 with a double as the leadoff hitter on Opening Day at Texas
- Spent August 19-September 9 on the injured list with lower back soreness
- Season ended on September 23 with a right shoulder strain
- · Had right shoulder surgery performed on September 29 by Dr. Jeffery Dugas at the Andrews Sports Medicine and Orthopedic Center in Birmingham, Alabama
- Elected free agency on December 2 and signed by Texas as a free agent on December 15

- Played in 100 games with Colorado and hit .302 (113-for-374) with 67 runs, 28 doubles, 5 triples, 15 home runs, 61 RBI, 28 walks, 110 strikeouts, and 4 stolen bases
- Was a reserve to the National League All-Star Team after hitting .308 with 55 runs, 23 2B, 12 HR, and 51 RBI in 80 first-half games
- Ranked 11th in batting average among National League players with at least 400 plate appearances
 Had a .319 average (37-for-116) against left-handers, the best in the National League for a left-handed
- Led the league in hitting with a .367 average (44-for-120) mark with 2 outs
- Set a Major League career-high with 4 hits on May 30 vs. Arizona
- Also tied a professional career-high with 5 RBI on June 26 at San Francisco
- · Had two stints on the injured list (April 9-18 with an abdominal strain, August 3-end of season with a high right ankle sprain)
- Finished season on 10-game hitting streak

- Played in 77 games with Colorado and hit .273 (68-for-249) with 31 runs, 11 doubles, 3 triples, 16 home runs, 48 RBI, 19 walks, 68 strikeouts, and 5 stolen bases
- Played in 19 games with Triple-A Albuquerque and hit .286 (22-for-77) with 7 runs, 7 doubles, 2 home runs, 9 RBI, 1 walk, 19 strikeouts, and 1 stolen base
- Named National League Player of the Week for September 24-30, batting .333 (10-for-30) with 8 runs, 1 triple, 6 home runs, 15 RBI, and 2 walks
- Became the 4th player on Colorado history to homer in 5 straight games from September 24-28
- Opened season with Triple-A Albuquerque before being recalled on April 22
- Sustained a broken right foot on a foul ball on May 30 vs. San Francisco
- Activated on July 27 and played in 13 games with Albuquerque before returning to Colorado on August 5
- Went 0-for-11 in 3 postseason games for Arizona

- Played in 17 games with Triple-A Albuquerque and hit .243 (17-for-70) with 12 runs, 2 doubles, 2 triples, 2 home runs, 14 RBI, 3 walks, 17 strikeouts, and 1 stolen base
- Ended a double shy of the cycle on July 27 vs. Omaha (3 R, 3 H, 1 3B, 1 HR, 3 RBI)
- Missed most of season after sustaining a stress reaction to ribcage in spring training
- Activated and optioned to Triple-A Albuquerque on July 19
- Finished season on injured list with final appearance on July 31

2016

- Played in 63 games with Colorado and hit .315 (70-for-222) with 42 runs, 12 doubles, 4 triples, 7 home runs, 24 RBI, 15 walks, 59 strikeouts, and 5 stolen bases
- Played in 92 games with Double-A Hartford (76) and Triple-A Albuquerque (16), hitting .314 (110-for-350) with 70 runs, 27 doubles, 4 triples, 18 home runs, 61 RBI, 45 walks, 96 strikeouts, and 17 stolen bases
- Named a MiLB.com Organization All-Star (Colorado) for the 3rd-straight season
- Selected to Baseball America's Major League All-Rookie Team and Minor League All-Star Team
- Named to Team USA in the All-Star Futures Game in San Diego, going 0-for-2
- Made Major League debut on July 25 at Baltimore and recorded 1st hit off Yovani Gallardo
- Tied a Major League record with a hit in each of his first 17 career games, matching the mark set by Cincinnati's Chuck Aleno in 1941
- Smashed his first Major League homer on July 27 at Baltimore off Dylan Bundy
- Tied a Colorado rookie-record with a .315 batting average with at least 225 plate appearances with Todd Helton in 1998
- Named an Eastern League Mid-Season All-Star after hitting .283 (72-for-254) with 49 runs, 19 doubles, 2 triples, 13 home runs, 43 RBI, 36 walks, and 15 stolen bases in the 1st half

David Dahl Continued on page 49



David Dahl Continued

• Promoted to Triple-A Albuquerque on July 4 and hit .484 (30-for-62) with 17 runs, 6 doubles, 2 triples, 5 home runs, 16 RBI, and 6 walks

2015

- Played in 73 games with Double-A New Britain and hit .278 (80-for-288) with 46 runs, 16 doubles, 3 triples, 6 home runs, 24 RBI, 11 walks, 72 strikeouts, and 22 stolen bases
- Named a MiLB.com Organization All-Star (Colorado) for the 3rd time in his career
- Had 23 multi-hit games and 6 multi-RBI games
- Suffered a lacerated spleen in an on-field collision on May 28
- Returned on July 8 and made 5 rehab appearances with Single-A Boise (3-for-24, 1 2B, 1 RBI)
- Hit .321 (17-for-53) with 9 runs, 7 doubles, 1 triple, 4 RBI, and 3 stolen bases in his first 14 games back with New Britain after injury

2014

- Played in 119 games with Single-A Asheville (90) and Advanced-A Modesto (29), batting .299 (153-for-512) with 83 runs, 41 doubles, 8 triples, 14 home runs, 55 RBI, 28 walks, 92 strikeouts, and 21 stolen bases
- Named a MiLB.com Organization All-Star (Colorado), Baseball America Single-A All-Star, and a South Atlantic League Mid-Season and Post-Season All-Star
- Ranked the 22nd overall prospect and the top prospect in the Colorado organization by Baseball America after the season
- Had 20 multi-hit games and 6 multi-RBI games in the 1st half of the season with Asheville
- Promoted to Modesto on July 23 and hit .267 (32-for-120) with 14 runs, 8 doubles, 4 triples, 14 RBI, 5 walks, and 3 stolen bases

2013

- Played in 10 games with Single-A Asheville, batting .275 (11-for-40) with 9 runs, 4 doubles, 1 triple, 7 RBI, 2 walks, 8 strikeouts, and 2 stolen bases
- Injured hamstring on May 7 and missed the rest of the season

2012

- Played in 67 games with Rookie-Level Grand Junction and hit .379 (106-for-280) with 62 runs, 22 doubles, 10 triples, 9 home runs, 57 RBI, 21 walks, 42 strikeouts, and 12 stolen bases
- Named a MiLB.com Organization All-Star (Colorado) and was named the Pioneer League Most Valuable Player
- Honored as a Topps Pioneer League Player of the Year, a Topps Short-Season/Rookie All-Star, and a Pioneer League Post-Season All-Star
- Led the league in batting, slugging percentage (.625), and OPS (1.048)
- Named Colorado's 2nd-best prospect by Baseball America at the end of the season

SINGLE-GAME CAREER BESTS

Hits: 4 (9x), Last – 5/30/19 w/ Colorado vs. Arizona RBI: 5 (2x), Last – 6/26/19 w/ Colorado at San Francisco Runs: 3 (14x), Last – 6/23/21 w/ Frisco vs. San Antonio HR: 2 (3x), Last – 7/14/16 w/ Albuquerque vs. Memphis GS: 1 (3x), Last – 6/26/19 w/ Colorado at San Francisco K: 5 – 4/18/16 w/ Hartford at New Hampshire BB: 3 (2x), Last – 6/18/16 w/ Hartford at Altoona SB: 3 – 5/8/15 w/ New Britain at Portland

Hit Streak: 27 Games – 7/17 – 8/16/12 w/ Grand Junction

JONATHAN DAVIS • OF



BATS: Right THROWS: Right HEIGHT: 5-8 WEIGHT: 185

BORN: May 12, 1992 in Camden, AR

RESIDES: Wiggins, MS

OPENING DAY AGE: 29 MLB SERVICE: 1.147 ACQUIRED: Signed as a free agent by Milwaukee on

November 18, 2021

PERSONAL

- · Jonathan R. Davis
- 10th professional season; 1st with Milwaukee
- Originally selected by Toronto in the 15th round of the 2013 First-Year Player Draft

DID YOU KNOW?

- Brother-in-law Anthony Alford is a Pittsburgh outfielder
- Is a member of The Players Alliance and helped hand out baseball equipment, food and other supplies during the COVID-19 pandemic at the Pull Up Neighbor stop in Hattiesburg, Mississippi
- Was a non-roster invitee to Milwaukee's Major League spring training

HIGH SCHOOL/COLLEGE

- · Graduated from Fairview (AR) High School
- Was an All-State infielder in high school, hitting .419 with 3 home runs and 19 stolen bases as a senior
- Also was All-State in football and basketball at Camden Fairview
- Played in 3 seasons at Central Arkansas University
- Named Southland Conference Player of the Year for his 2011 campaign, batting 350 with 5 home runs, 30 RBI, 21 stolen bases, and a 963 OPS

CAREER STATISTICS

YEAF	R CLUB	AVG	G	AB	R	Н	2B	3B	HR	RBI	BB	SO	SB	CS	OBP	SLG
2013	Bluefield	.238	43	130	21	31	11	3	2	14	14	26	4	2	.346	.415
2014	Bluefield	.000	1	3	0	0	0	0	0	0	0	0	0	0	.000	.000
	Vancouver	.216	27	88	14	19	4	4	1	10	6	26	7	1	.271	.386
2015	Lansing	.408	13	49	13	20	2	1	2	8	7	7	6	1	.482	.612
	Dunedin	.230	47	161	22	37	15	0	1	14	10	34	5	6	.288	.342
2016	Dunedin	.252	120	417	74	105	21	8	14	54	70	111	33	6	.376	.441
2017	New Hampshire		128	446	75	111	20	4	10	45	69	110	20	14	.361	.379
2018	New Hampshire	.302	78	305	68	92	22	3	5	33	35	53	19	3	.388	.443
	Buffalo	.249	46	185	26	46	7	2	5	23	12	41	7	1	.308	.389
	TORONTO	.200	20	25	3	5	1	0	0	0	1	6	3	0	.259	.240
2019	Dunedin	.000	2	7	1	0	0	0	0	0	2	4	0	0	.222	.000
	Buffalo	.262	82	294	64	77	19	3	10	36	40	83	13	4	.382	.449
	TORONTO	.181	37	83	8	15	1	0	2	6	5	24	3	1	.266	.265
2020	TORONTO	.259	13	27	4	7	2	0	1	6	3	11	1	0	.364	.444
2021	TORONTO	.143	52	70	16	10	1	0	1	4	11	21	4	1	.282	.200
	Buffalo	.200	3	10	3	2	0	0	0	1	3	3	1	0	.429	.200
	NEW YORK-AL	.059	12	17	4	1	0	0	0	0	1	5	0	0	.111	.059
	Scranton/Wilkes-Barr	e.193	17	57	13	11	2	1	2	8	9	20	4	2	.347	.368
	League Totals	.171	134	222	35	38	5	0	4	16	21	67	11	2	.272	.248
Minor	League Totals	.256	607	2152	394	551	123	29	52	246	277	518	119	40	.359	.413

2021

- Played in 64 games with Toronto (52) and New York-AL (12) and hit .126 (11-for-87) with 20 runs, 1 double, 1 home run, 4 RBI, 12 walks, 26 strikeouts, and 4 stolen bases
- Played in 20 games with Triple-A Scranton/Wilkes-Barre (17) and Triple-A Buffalo (3) and hit .194 (13-for-67) with 16 runs, 2 doubles, 1 triple, 2 home runs, 9 RBI, 12 walks, 23 strikeouts, and 5 stolen bases
- Began season with Toronto and hit .143 (10-for-70) with 16 runs, 1 double, 1 home run, 4 RBI, 11 walks, and 4 stolen bases
- · Optioned to Buffalo on June 22 and returned to Toronto a week later
- Designed for assignment by Toronto on July 30 and claimed off waivers by the Yankees on August 3
- Split the rest of the season between Scranton/Wilkes-Barre and New York-AL
- Hit .059 (1-for-17) with 4 runs and 5 stolen bases with New York and hit .193 (11-for-57) with 13 runs, 2 doubles, 1 triple, 2 home runs, 8 RBI, and 9 walks with Scranton/Wilkes-Barre
- · Designated for assignment on September 9 and spent the rest of the season in Triple-A
- Elected free agency at the end of the season

2020

 Played in 13 games with Toronto and hit .259 (7-for-27) with 4 runs, 2 doubles, 1 home run, 6 RBI, 3 walks, 11 strikeouts, and 1 stolen base

Jonathan Davis Continued on page 51



Jonathan Davis Continued

- Spent the first 40 games of the season at Toronto's Alternate Training Site in Rochester, New York before being recalled on September 7
- Hit the go-ahead home run in his 1st at-bat of the season on September 8 vs. New York-AL
- His home run-saving catch on September 27 earned him MLB's Play of the Week Award, making him the 1st American League player to take the award twice
- Made ESPN SportsCenter's Top-10 twice for defensive plays (September 22 vs. New York-AL and September 27 vs. Baltimore)
- Stole his only base on September 12 vs. New York-NL
- Made Toronto's Wild Card roster but did not play in the series at Tampa Bay

2019

- Played in 37 games with Toronto and hit .181 (15-for-83) with 8 runs, 1 double, 2 home runs, 6 RBI, 5 walks, 24 strikeouts, and 3 stolen bases
- Played in 82 games with Triple-A Buffalo and hit .262 (77-for-294) with 64 runs, 19 doubles, 3 triples, 10 home runs, 36 RBI, 40 walks, 83 strikeouts, 13 stolen bases
- Began season on injured list with a right ankle sprain
- Made 2 rehab appearances with Advanced-A Dunedin (0-for-7) and was optioned to Triple-A Buffalo on April 24
- Made 3 separate stints with Toronto throughout the season (May 10-June 5, July 5-7, and September 3-end of season)
- Hit 1st Major League home run off Hunter Wood on May 27 at Tampa Bay
- Won the MLB Play of the Week Award for a catch vs. Tampa Bay on May 29
- Made ESPN SportsCenter's Top 10 plays 5 times throughout the season (4 times with Buffalo)
- Registered his 1st Major League multi-hit game on September 7 at Tampa Bay
- Followed teammate Brandon Drury's home run with his 2nd blast of the season for Toronto's 14th set of back-to-back homers on the season on September 23 vs. Baltimore
- Finished with 17 multi-hit games and 7 multi-RBI games with Buffalo
- Hit 2 home runs (2-for-4, 3 R, 5 RBI, 1 BB) on June 24 at Pawtucket
- Walked 3 times on May 9 at Gwinnett and June 12 at Indianapolis

2018

- Played in 20 games with Toronto and hit .200 (5-for-25) with 3 runs, 1 double, 1 walk, and 3 stolen bases
- Played in 124 games with Double-A New Hampshire (78) and Triple-A Buffalo (46) and hit .282 (138-for-490) with 94 runs, 29 doubles, 5 triples, 10 home runs, 56 RBI, 47 walks, 94 strikeouts, and 26 stolen bases
- Named an Eastern League Mid-Season and Post-Season All-Star
- Began season with New Hampshire and hit .302 (92-for-305) with 68 runs, 22 doubles, 3 triples, 5 home runs, 33 RBI, 35 walks, and 19 stolen bases
- Promoted to Buffalo in July and made Triple-A debut on July 13 at Lehigh Valley (1-for-5, 2 R, 1 RBI, 1 BB, 1 SB)
- Hit .249 (46-for-185) with 26 runs, 7 doubles, 2 triples, 5 home runs, 23 RBI, 12 walks, and 7 stolen bases with Buffalo
- · Had contracted selected on September 4 and made Major League debut on September 5 vs. Tampa Bay
- Stole his 1st Major League base on September 11 at Boston
- Cracked his 1st Major League hit off David Price on September 12 at Boston
- Led off with his 1st Major League double on September 25 vs. Houston
- Scored a professional-high 5 runs on April 9 at Trenton (2-for-4, 2 SB)
- Hit for the cycle on June 26 vs. Portland (4-for-5, 3 R, 3 RBI)
- Had another 4-hit game with New Hampshire (June 10 vs. Bowie) and 1 with Buffalo (August 24 vs. Pawtucket)
- Crushed his 1st professional grand slam on July 8 vs. Reading
- Walked and stole a base in his only plate appearance in the Eastern League All-Star Game

2017

- Played in 128 games with Double-A New Hampshire and hit .249 (111-for-446) with 75 runs, 20 doubles, 4 triples, 10 home runs, 45 RBI, 69 walks, 110 strikeouts, and 20 stolen bases
- Led the Fisher Cats in stolen bases and walks
- Registered 23 multi-hit games and 10 multi-RBI games
- Played in the Arizona Fall League with Peoria and hit .295 (23-for-78) with 6 doubles, 1 home run, and 7 stolen bases
- Appeared in 9 spring training games with Toronto (2-for-10, 1 SB)

2016

- Played in 120 games with Advanced-A Dunedin and hit .252 (105-for-417) with 74 runs, 21 doubles, 8 triples, 14 home runs, 54 RBI, 70 walks, and 33 stolen bases
- Named a MiLB.com Organization All-Star (Toronto)
- Led Dunedin in stolen bases and tied for the 2nd-most in the Florida State League
- Finished with 29 multi-hit games and 16 multi-RBI games
- Walked 4 times on August 16 vs. Daytona (0-for-1, 3 R, 2 SB)

Jonathan Davis Continued on page 48



Jonathan Davis Continued

- Narrowly missed hitting for the cycle on April 18 vs. Palm Beach (needed a triple) and May 25 vs. Lakeland (needed a home run)
- Hit .467 (7-for-15) in 3 Florida State League postseason games (2 R, 2 2B, 2 RBI, 3 BB, 2 SB)

201

- Played in 60 games with Advanced-A Dunedin (47) and Single-A Lansing (13) and hit .271 (57-for-210) with 35 runs, 17 doubles, 1 triple, 3 home runs, 22 RBI, 17 walks, 41 strikeouts, and 11 stolen bases
- Hit .408 (20-for-49) with 13 runs, 2 doubles, 8 RBI, 7 walks, and 6 stolen bases with Lansing before being promoted to Dunedin on May 15
- Posted a .230 average (37-for-161) with 22 runs, 15 doubles, 14 RBI, and 10 walks with Dunedin
- Had 3 separate stints on the injured list (May 26-June 4, July 2-9, and August 19-end of season)

2014

- Played in 27 games with Single-A Vancouver and hit .216 (19-for-88) with 14 runs, 4 doubles, 4 triples, 1 home run, 10 RBI, 6 walks, and 7 stolen bases
- Went 3-for-4 with 3 runs, 1 double, and 2 triples on June 13 at Salem-Keizer
- Played in 1 game with the GCL Blue Jays on August 28 (0-for-3)

2013

- Played in 43 games with Rookie-Level Bluefield and hit .238 (31-for-130) with 21 runs, 11 doubles, 3 triples,
- 2 home runs, 14 RBI, 14 walks, 26 strikeouts, and 4 stolen bases
- Had 6 multi-hit games and 4 multi-RBI games
- Ended the season with a .346 on-base percentage and a .761 OPS
- Went 0-for-6 with 2 walks in a couple of Appalachian League postseason games

SINGLE-GAME CAREER BESTS

Hits: 4 (4x), Last - 8/24/18 w/ Buffalo vs. Pawtucket

RBI: 5 - 6/24/19 w/ Buffalo at Pawtucket

Runs: 5 – 4/9/18 w/ New Hampshire at Trenton

HR: 2 (3x), Last – 7/23/19 w/ Buffalo at Charlotte

GS: 1 – 7/8/18 w/ New Hampshire vs. Reading

K: 3 (30x), Last – 8/21/21 w/Scranton/Wilkes-Barre at Worcester

BB: 4 – 8/16/16 w/ Dunedin vs. Daytona

SB: 3 – 5/14/15 w/ Lansing at South Bend Hit Streak: 13 Games – 8/17 – 9/2/19 w/ Buffalo

SOUND BYTES - BACK-TO-BACK NO-HITTERS AT GREER

Sounds fans had the opportunity to witness history during the 1988 season when an August series between Nashville and Indianapolis featured back-to-back no-hitters.

Indianapolis hurlers Randy Johnson (7.0 IP) and Pat Pacillo (1.0 IP) combined to no-hit the Sounds in a 1-0 loss on August 6. Nashville plated the game's only run without the benefit of a hit in the bottom of the first inning when Lenny Harris walked, stole second and third, and scored on a Luis Quinones groundout. Nashville's Keith Brown picked up the win by firing a two-hit shutout against the Indians.

The following evening, Nashville's Jack Armstrong fanned 11 and held Indianapolis hitless in a 4-0 Sounds victory. A walk issued to Razor Shines was the lone imperfection in his dominant outing.



MARIO FELICIANO • C



BATS: Right THROWS: Right HEIGHT: 6-1 WEIGHT: 200

BORN: November 20, 1998 in Bayamon, PR

RESIDES: Dorado, PR

OPENING DAY AGE: 23 MLB SERVICE: 0.002 ACQUIRED: Drafted by Milwaukee in the Comp. Balance

Puerto Rico

Round B of the 2016 First-Year Player Draft

PERSONAL

HIGH SCHOOL/COLLEGE • Attended the Carlos Beltran Baseball Academy in

- Mario Javier Feliciano
- 6th professional season; all with Milwaukee
- Signed by Brewers scout Charlie Sullivan

DID YOU KNOW?

 Enters the 2022 season as the #18 prospect in the organization according to Baseball America and the #21 prospect according to MLB Pipeline

CAREER STATISTICS

YEAF	RCLUB	AVG	G	AB	R	Н	2B	3B	HR	RBI	BB	so	SB	CS	OBP	SLG
2016	AZL Brewers	.265	29	117	16	31	5	3	16	16	7	19	2	2	.307	.359
2017	Wisconsin	.251	104	402	47	101	16	2	4	36	34	72	10	2	.320	.331
2018	AZL Brewers	.286	4	14	0	4	1	0	0	2	2	3	0	1	.375	.357
	Carolina	.205	42	146	20	30	7	1	3	12	13	59	2	0	.329	.329
2019	Carolina	.273	116	440	62	120	25	4	19	81	29	139	2	1	.324	.477
	Biloxi	.167	3	12	2	2	0	1	0	0	0	4	0	0	.286	.333
2021	MILWAUKEE	.000	1	0	1	0	0	0	0	0	1	0	0	0	1.000	.000
	Nashville	.210	32	105	12	22	2	0	3	19	4	26	1	0	.246	.314
	ACL Brewers-G	.360	7	25	7	9	3	1	0	4	1	6	0	0	.448	.560
Major	League Totals	.000	1	0	1	0	0	0	0	0	1	0	0	0	1.000	.000
	League Totals	.253	337	1261	166	319	59	12	29	170	90	328	17	6	.312	.388

2021

- Played in 1 game with Milwaukee and hit .000 (0-for-0) with 1 run and 1 walk
- Played in 32 games with Nashville and hit .210 (22-for-105) with 12 runs, 2 doubles, 3 home runs, 19 RBI,
 4 walks and 26 strikeouts
- Began his season by making his Major League debut on May 1 vs. Los Angeles-NL...appeared as a pinch-runner and scored the game-winning run on Travis Shaw's walk-off single
- Had 7 multi-hit games and 5 multi-RBI games
- Threw out 23.3% of stolen base attempts (7 of 30 runners)
- Was placed on the injured list on June 14 with a right shoulder injury and missed nearly two months of action
- Entered the eason as the 7th-best prospect in the organization according to Baseball America and the 5th-best according to MLB Pipeline

2020

- Did not play affiliated baseball in 2020 due to the pandemic
- Spent time at the Milwaukee Brewers Alternate Training Site in Appleton, Wisconsin
- Entered the 2020 season as the 7th-best prospect in the organization according to Baseball America

2019

- Played in 119 games with Advanced-A Carolina and Double-A Biloxi and hit .270 (122-for-452) with 64 runs, 25 doubles, 5 triples, 19 home runs, 81 RBI, 29 walks and 143 strikeouts
- Had 31 multi-hit games and 21 multi-RBI games
- Earned Carolina League MVP honors
- Named a Carolina League Mid-Season and Post-Season All-Star
- Named Carolina League Player of the Week for June 3-9 when he hit .429 (9-for-21) with 8 runs, 1 double, 1 triple, 5 home runs and 11 RBI...homered in 4 consecutive games from June 3-7, including the 2nd multi-homer game of his career on June 3 v. Frederick
- Finished among Carolina League leaders in home runs (1st, 19), slugging percentage (1st, .477), RBI (2nd, 81), OPS (2nd, .801), extra-base hits (2nd, 48) and total bases (2nd, 210)
- Set a career-high with 5 RBI on May 11 vs. Myrtle Beach and again on May 17 at Fayetteville
- Collected at least 1 RBI in 7 consecutive games from June 3-11
- Threw out 29.3% of stolen base attempts (17 of 58 runners)
- Following the season played in 27 games for Manati in the Puerto Rican Winter League

Mario Feliciano Continued on page 54

Mario Feliciano Continued

2018

- Played in 46 games with Advanced-A Carolina and the AZL Brewers and hit .213 (34-for-160) with 20 runs, 8 doubles, 1 triple, 3 home runs, 14 RBI, 15 walks and 62 strikeouts
- Didn't begin his season until June 1 with Carolina...played in 13 games before missing nearly a month of action
- Had 10 multi-hit games and 3 multi-RBI games
- Threw out 55% of stolen base attempts (11 of 20 runners)
- Following the season played in 2 games for the Peoria Javelinas in the Arizona Fall League before undergoing right shoulder surgery on November 1

2017

- Played in 104 games with Single-A Wisconsin and hit .251 (101-for-402) with 47 runs, 16 doubles, 2 triples, 4 home runs, 36 RBI, 34 walks and 72 strikeouts
- Named a MiLB.com Organization All-Star (Milwaukee)
- Named a Midwest League All-Star
- Had a 10-game hitting streak from May 4-15 and hit .366 (15-for-41) with 4 runs, 4 doubles and 8 RBI
- \bullet Matched his career-best 10-game hitting streak with another from July 23-August 6 and hit .268 (11-for-41) with 4 runs, 2 doubles, 1 home run and 7 RBI
- Threw out 27.4% of stolen base attempts (26 of 95 runners)

2016

- Played in 29 games with the AZL Brewers and hit .265 (31-for-117) with 16 runs, 5 doubles, 3 triples, 16 RBI, 7 walks and 19 strikeouts
- Threw out 16.7% of stolen base attempts (5 of 30 runners)
- · Following the season played in 4 games for Aguadilla in the Puerto Rican Winter League

SINGLE-GAME CAREER BESTS

Hits: 4 (2x), Last – 4/23/19 w/ Carolina at Myrtle Beach RBI: 5 (2x), Last – 5/17/19 w/ Carolina at Fayetteville Runs: 3 (2x), Last – 5/20/19 w/ Carolina v. Lynchburg HR: 2 (2x), Last – 6/3/19 w/ Carolina v. Frederick GS: None

K: 4 (3x), Last - 6/15/19 w/ Carolina v. Winston-Salem

BB: 3 – 7/9/19 w/ Carolina v. Lynchburg

SB: 2 (2x), Last – 6/17/18 w/ Carolina at Myrtle Beach

Hit Streak: 10 Games (2x), Last - 7/23 - 8/6/17 w/ Wisconsin





DYLAN FILE • RHP



BATS: Right THROWS: Right HEIGHT: 6-1 WEIGHT: 202

BORN: June 4, 1996 in Lake Havasu, AZ

RESIDES: Peoria, AZ

OPENING DAY AGE: 25 MLB SERVICE: 0.000

ACQUIRED: Drafted by Milwaukee in the 21st Round of the

2017 First-Year Player Draft

PERSONAL

- · Dylan Michael File
- 5th professional season; all with Milwaukee
 Signed by Brewers scout Jeff Scholzen
- DID YOU KNOW?
- Enters the 2022 season as the #28 prospect in the organization according to Baseball America and the #25 prospect according to MLB Pipeline
- Underwent surgery on February 4, 2021 to repair a stress fracture in his right elbow

HIGH SCHOOL/COLLEGE

- Graduated from Desert Hills (UT) High School
- Named Utah 3A First-Team All-State and Region 9
- MVP as a senior
- Went 7-2 with a 0.63 ERA with 123 strikeouts in 66.2 IP...also hit .400 with a team-high 36 RBI
- Attended Dixie State University from 2015-17
- Named All-PacWest Second Team as a junior, All-PacWest Third Team as a sophomore and PacWest Freshman of the Year as a freshman

CAREER STATISTICS

YEAR	CLUB	W-L	ERA	G	GS	CG	SH	SV	IP	Η	R	ER	HR	HB	BB	SO	WP
2017	Helena	1-2	4.02	12	7	0	0	0	47.0	51	32	21	7	3	13	37	0
2018	Wisconsin	8-10	3.96	25	25	0	0	0	136.1	152	68	60	15	4	28	114	5
2019	Carolina	6-4	3.80	12	12	1	0	0	66.1	71	30	28	4	5	7	63	2
	Biloxi	9-2	2.79	14	14	0	0	0	80.2	74	27	25	5	5	15	73	2
2021	ACL Brewers - B	0-0	3.38	2	2	0	0	0	2.2	5	1	1	0	0	0	3	0
	Wisconsin	0-1	7.20	2	2	0	0	0	5.0	7	4	4	1	1	4	6	0
	Nashville	2-4	5.27	9	9	0	0	0	42.2	53	26	25	7	1	12	36	0
Minor	League Totals	26-23	3.88	76	71	1	0	0	380.2	413	188	164	39	19	79	332	9

2021

- Went 2-5 with a 5.36 ERA in 13 games (13 starts) with Nashville, Advanced-A Wisconsin and the ACL Brewers-Blue...50.1 IP, 65 H, 31 R, 30 ER, 16 BB, 45 K
- Began the season rehabbing a stress fracture in his right elbow and pitched in 2 minor league rehab starts for the ACL Brewers on July 9 and July 13
- Made 2 minor league rehab starts with Wisconsin before his rehab assignment was transferred to Nashville on July 27...was re-instated from Milwaukee's injured list and optioned to Nashville on August 8
- Made 9 starts with Nashville before landing on the injured list September 19
- Allowed a career-high 12 hits on August 13 at Louisville

2020

- Spent the season at the Milwaukee Brewers Alternate Training Site in Appleton, Wisconsin
- Was added to the Brewers 40-man roster on November 20

2019

- Went 15-6 with a 3.24 ERA in 26 games (26 starts) with Double-A Biloxi (14) and Advanced-A Carolina (12)...147.0 IP, 145 H, 57 R, 53 ER, 22 BB, 136 K
- Named a Carolina League Mid-Season All-Star
- Named Carolina League Pitcher of the Week for April 22-28...1-0, 0.00 ERA, 6.0 IP, 5 H, 0 R, 0 BB, 5 K
- Finished among Brewers Minor League leaders in wins (1st), innings pitched (2nd) and strikeouts (4th)
- At the time of his promotion to Biloxi on June 13 he was leading the Carolina League in WHIP (1.18) and tied for the league lead in wins (6)
- Beginning June 13, finished among Southern League leaders in wins (1st, 9), winnings percentage (1st, .818), strikeouts (4th, 73), WHIP (4th, 1.10), innings pitched (4th, 80.2) and ERA (5th, 2.79)
- Logged 15 quality starts and 5 starts of at least 6+ IP and 0 runs allowed

2018

- Went 8-10 with a 3.96 ERA in 25 games (25 starts) with Single-A Wisconsin...136.1 IP, 152 H, 68 R, 60 ER, 28 BB. 114 K
- Named a Midwest League Mid-Season All-Star
- Logged 9 quality starts and 2 starts of 7+ IP and 0 runs allowed

Dylan File Continued on page 56

2017 • Went 1-2 with a 4.02 ERA in 12 games (7 starts) with Rookie-Level Helena...47.0 IP, 51 H, 32 R, 31 ER, 13

· Logged a pair of quality starts

SINGLE-GAME CAREER BESTS

Innings: 8.0 (3x), Last - 6/2/19 w/ Carolina v. Frederick Strikeouts: 10 - 5/11/18 w/ Wisconsin v. Great Lakes 10+ K Games: 1, 5/11/18 w/ Wisconsin v. Great Lakes Walks: 3 (5x), Last - 8/11/19 w/ Biloxi at Tennessee


Shutouts:

Complete Games: 1 – 4/20/19 w/ Carolina at Fayetteville (6.0 IP)

Hits: 12 - 8/13/21 w/ Nashville at Louisville Runs: 8 - 7/22/18 w/ Wisconsin v. Bowling Green

HR: 3 - 4/20/18 w/ Wisconsin at Peoria

Winning Streak: 5 Games - 7/15 - 8/5/19 w/ Biloxi Losing Streak: 5 Games - 5/17 - 7/8/18 w/ Wisconsin





TAYLOR FLOYD • RHP



BATS: Right THROWS: Right HEIGHT: 6-1 WEIGHT: 185

BORN: December 8, 1997 in Carrollton, TX

RESIDES: Frisco, TX

OPENING DAY AGE: 24 MLB SERVICE: 0.000

ACQUIRED: Drafted by Milwaukee in the 10th Round of the

2019 First-Year Player Draft

PERSONAL

- · Taylor James Floyd
- 3rd professional season; all with Milwaukee

DID YOU KNOW?

- His younger brother Brock plays NCAA Div. 2 football as a defensive back at Southern Arkansas University
- Enters the 2022 season as the #32 prospect in the organization according to Baseball America and the #24 prospect according to MLB Pipeline

HIGH SCHOOL/COLLEGE

- Graduated from Centennial (TX) High School
- Named a TSWA 5A All-State Honorable Mention as a senior and was the District Pitcher of the Year in 2015 after piling up 103 strikeouts with a 0.96 ERA
- Played 2 seasons at Grayson (TX) Community College
- Was a 2 time All-Conference selection and earned NTJCAC Co-Pitcher of the Year honors after strikeout out 47 over 37.0 IP with a 2.78 ERA in 2018
- Attended Texas Tech University in 2019
- Named to the Big 12 All-Conference First Team and All-Regional Team
- Helped the Red Raiders win the Big 12 Conference and reach the NCAA College World Series

CAREER STATISTICS

YEAR CLUB	W-L	ERA	G	GS	CC	SH	I SV	IP	Н	R	ER	HF	н НВ	ВВ	SO	WP
2019 Rocky Mountain																
2021 Wisconsin	4-2	3.33	33	0	0	0	8	48.2	34	18	18	4	2	22	72	4
Biloxi	1-0	0.00	7	0	0	0	2	7.1	4	0	0	0	0	2	12	1
Minor League Totals	5-3	3.39	51	0	0	0	11	66.1	51	25	25	7	5	31	98	7

2021

- Went 5-2 with a 2.89 ERA in 40 games (no starts) with High-A Wisconsin (33) and Double-A Biloxi (7)...56.0 IP, 10 SV, 38 H, 18 R, 18 ER, 24 BB, 84 K
- Began campaign with Wisconsin, going 4-2 with a 3.33 ERA...48.2 IP, 8 SV, 34 H, 18 R, 18 ER, 22 BB, 72
- Promoted to Biloxi on August 17 and went 1-0 with a 0.00 ERA (0 ER in 7.1 IP) in 7 appearances
- Made 23 scoreless appearances with Wisconsin with all but one being at least 1.0 inning
- Tossed a professional career-high 3.1 innings on May 8 vs. Beloit (1 H, 0 R, 4 K)
- Struck out a season-high 7 batters on July 16 at Peoria (2.1 IP, 1 BB)
- Allowed just 1 hit over 1.2 innings in Double-A debut on August 18 at Pensacola
- Held righties to a .059 average with Biloxi (1-for-17) and .156 average with Wisconsin (15-for-96)

2020

Did not play affiliated baseball due to the pandemic

- Went 0-1 with a 6.10 ERA in 11 games (no starts) with Rookie-Level Rocky Mountain...10.1 IP, 1 SV, 13 H, 7 R, 7 ER, 7 BB, 14 K
- Made professional debut on July 5 at Ogden (L, 0.2 IP, 1 H, 2 R, 2 ER, 2 K)
- Did not allow a run in 6 of 11 appearances for the Vibes
- Held lefties to a .167 average (2-for-12)

SINGLE-GAME CAREER BESTS

Innings: 3.1 – 5/8/21 w/ Wisconsin vs. Beloit Strikeouts: 7 – 7/16/21 w/ Wisconsin at Peoria

10+ K Games: None

Walks: 3 – 7/28/21 w/ Wisconsin vs. Cedar Rapids

Shutouts: None

Complete Games: None

Hits: 5 – 6/2/21 w/ Wisconsin vs. Peoria Runs: 4 (2x), Last – 7/28/21 w/ Wisconsin vs. Cedar Rapids

HR: 2 – 7/28/21 w/ Wisconsin vs. Cedar Rapids Winning Streak: 5 – 5/22 – 6/3/21 w/ Wisconsin

Losing Streak: 3 - 7/27 - 8/4/19 w/ Rocky Mountain

MOISES GOMEZ • RHP



BATS: Right THROWS: Right HEIGHT: 6-1 WEIGHT: 215

BORN: February 8, 1997 in Venezuela, VZ

RESIDES: Valencia, VZ

OPENING DAY AGE: 25 MLB SERVICE: 0.000 ACQUIRED: Signed as a free agent by Milwaukee on

December 15, 2021

PERSONAL

- Moises Antonio Gomez
- · 8th professional season; 1st with Milwaukee
- · Originally signed by Minnesota as a non-drafted free · Has played for Bravos de Margarita in the agent on April 9, 2014

DID YOU KNOW?

- Made professional debut as a 17-year-old in the Dominican Summer League
- Venezuelan Winter League in 2018-19 and 2020-21
- Was a non-roster invitee to Milwaukee's Major League spring training

CAREER STATISTICS

				J/ 1 1	LL		01	<u> </u>	1011	<u> </u>							
YEAR	CLUB	W-L	ERA	G	GS	CG	SH	SV	IP	Η	R	ER	HR	HB	BB	SO	WP
2014	DSL Twins	1-2	2.03	9	5	0	0	0	26.2	26	11	6	1	1	10	30	2
2015	GCL Twins	0-2	3.00	15	0	0	0	0	24.0	17	10	8	1	1	14	12	8
2016	GCL Twins	4-0	1.19	14	1	0	0	0	37.2	34	7	5	0	3	12	27	4
2017	Elizabethton	4-1	4.99	12	6	0	0	0	48.2	49	34	27	6	9	25	51	7
2018	Elizabethton	2-0	3.48	9	0	0	0	0	20.2	17	16	8	4	0	10	26	4
	Cedar Rapids	0-1	3.77	15	0	0	0	2	28.2	26	1511	2	2	5	9	24	4
2019	Cedar Rapids	1-2	2.84	19	0	0	0	6	31.2	17	12	10	2	0	12	48	3
	Fort Myers	0-2	3.00	13	0	0	0	4	21.0	11	9	7	3	3	9	30	2
2021	Arkansas	2-1	1.23	23	0	0	0	0	29.1	22	7	4	2	6	7	25	1
	Tacoma	0-2	5.94	13	1	0	0	0	16.2	22	13	11	2	1	4	18	0
Minor	League Totals	14-13	3.09	142	13	0	0	12	285.0	241	134	98	23	29	112	291	35

2021

- Went 2-3 with a 2.93 ERA in 36 games (1 start) with Double-A Arkansas (23) and Triple-A Tacoma (13)...46.0 IP, 44 H, 20 R, 15 ER, 11 BB, and 43 K
- Began season with Double-A Arkansas and went 2-1 with a 1.23 ERA in 23 games (29.1 IP, 22 H, 7 R, 4 ER, 7 BB, 25 K, 0.99 WHIP)
- Promoted to Triple-A for the 1st time on August 12 and finished the year with Tacoma (0-2, 5.94 ERA, 16.2 IP, 22 H, 13 R, 11 ER, 4 BB, 18 K)
- Posted a monthly-best 0.84 ERA in 9 July outings with Arkansas (10.2 IP, 9 H, 3 R, 1 ER, 2 BB, 14 K)
- Made Triple-A debut on August 13 vs. Las Vegas (2.0 IP, 3 H, 1 R, 1 ER, 2 K)
- Tallied 15 scoreless appearances with Arkansas and 6 with Tacoma
- Posted a 0.54 ERA in 13 road games with Arkansas (16.2 IP, 11 H, 1 ER, 12 K)
- Recorded a 1.13 ERA in 6 home games with Tacoma (8.0 IP, 5 H, 1 ER, 7 K)
- Held lefties to a .213 average and righties to a .218 average with the Travelers
- Received invite for 1st Major League spring training and made 2 appearances with Seattle (1.1 IP, 1 H, 1 BB, 2 K)

- Did not play affiliated baseball due to pandemic
- Elected free agency after the season and was signed by Seattle as a free agent on November 6
- Went 0-0 with a 3.12 ERA in 8 games with Margarita in the Venezuelan Winter League

2019

- Went 1-4 with a 2.91 ERA in 32 games (no starts) with Single-A Cedar Rapids (19) and Advanced-A Fort Myers (13)...52.2 IP, 10 SV, 28 H, ŽI R, 17 ER, 21 BB, 78 K, 0.93 WHIP
- Played in one game with Fort Myers before being sent to Cedar Rapids on May 3
- Went 1-2 with a 2.84 ERA in 19 games with Cedar Rapids (31.2 IP, 17 H, 12 R, 10 ER, 12 BB, 48 K)
- Returned to Fort Myers on July 11 through the end of the season, going 0-2 with a 3.15 ERA (7 ER/20.0
- Struck out a season-high 6 batters on June 27 vs. Wisconsin (3.0 IP, 2 H, 1 ER)
- Posted a 1.04 ERA (1 ER/8.2 IP) in 6 home games with Fort Myers
- Held lefties to a .133 average (4-for-30) with Fort Myers
- Played for the Salt River Rafters of the Arizona Fall League (9 G, 0-1, 6.55 ERA, 11.0 IP, 14 H, 11 R, 8 ER, 9 BB, 15 K)

Moises Gomez Continued on page 59



Moises Gomez Continued

2018

- Went 2-1 with a 3.65 ERA in 24 games (no starts) with Single-A Cedar Rapids (15) and Rookie-Level Elizabethton (9)...49.1 IP, 43 H, 31 R, 20 ER, 19 BB, 50 K
- Started the season with Cedar Rapids, making 9 appearances before returning to Elizabethton (16.1 IP, 16 H, 11 R, 9 ER, 9 BB, 13 K)
- Went 2-0 with a 3.48 ERA (8 ER in 20.2 IP) for Elizabethton
- Spent June and July with Elizabethton before being promoted back to Cedar Rapids in August
- Finished the season with a 2.19 ERA (3 ER in 12.1 IP) with Cedar Rapids in August
- Struck out 6 hitters over 3.0 innings on June 29 at Danville (1 H, 0 R, 2 BB)

2017

- Went 4-1 with a 4.99 ERA in 12 games (6 starts) with Rookie-Level Elizabethton...48.2 IP, 49 H, 34 R, 27 ER, 25 BB, 51 K
- Made 5 starts to start the season before moving to the bullpen on July 24
- Struck out a career-high 9 batters in first appearance out of the pen on July 24 at Pulaski (W, 5.1 IP, 4 H, 3 ER, 2 HR, 4 BB)
- Earned back-to-back wins as a reliever on July 24 at Pulaski and on July 30 at Kingston

2016

- Went 4-0 with a 1.19 ERA in 14 games (1 start) with Rookie-Level GCL Twins...37.2 IP, 34 H, 7 R, 5 ER, 12 BB, 27 K
- Did not allow an earned run in each of first 7 appearances (15.2 IP, 1 R, 7 BB, 14 K)
- Struck out 5 hitters over 3.0 innings on July 7 at GCL Rays (5 H, 0 R)
- Held opponents to a .140 average (6-for-43) with runners in scoring position and a .154 average (10-for-65) with runners on

2015

- Went 0-2 with a 3.00 ERA in 15 games (no starts) with Rookie-Level GCL Twins...24.0 IP, 17 H, 10 R, 8 ER, 14 BB, 12 K
- Made 8 scoreless appearances of at least 1.0 inning

- Went 1-2 with a 2.03 ERA in 9 games (5 starts) with Rookie-Level DSL Twins ... 26.2 IP, 26 H, 11 R, 6 ER, 10 BB, 30 K
- Made professional appearance on July 11 vs. DSL Reds (2.0 IP, 0 H, 0 R, 1 BB, 3 K)
- Earned 1st win in relief on July 23 at DSL Reds (2.2 IP, 1 H, 0 R, 3 BB, 3 K)
- Made 1st professional start on July 28 vs. DSL Diamondbacks (3.0 IP, 7 H, 3 ER, 1 BB, 2 K)

SINGLE-GAME CAREER BESTS

Innings: 6.1 – 8/27/16 w/ GCL Twins at GCL Red Sox

Strikeouts: 9 - 7/24/17 w/ Elizabethton at Pulaski

10+ K Games: None

Walks: 4 (4x), Last - 5/11/19 w/ Cedar Rapids at West Michigan

Shutouts: None

Complete Games: None

Hits: 7 – 7/28/14 w/ DSL Twins vs. DSL Diamondbacks Runs: 6 (3x), Last – 5/27/18 w/ Cedar Rapids vs. Clinton

HR: 3 – 8/14/19 w/ Fort Myers at Lakeland

Winning Streak: 5 (4x), Last – 6/7 – 6/21/19 w/ Cedar Rapids

Losing Streak: 5 - 8/8 - 8/22/14 w/ DSL Twins

SOUND BYTES - NO FREE PASSES

Sounds right-hander Brian Meadows set a Pacific Coast League record over the course of the 2002 & 2003 seasons when he did not walk a batter in 70 2/3 consecutive innings.

The streak began on July 17, 2002 with no outs in the 2nd inning and extended through July 18, 2003 at the conclusion of the 9th inning.

The streak never came to an end, as Meadows was recalled by the Pittsburgh Pirates following that outing on July 18 and never returned to the PCL before retiring in 2007.

TREVOR GOTT • RHP



BATS: Right THROWS: Right HEIGHT: 5-10 WEIGHT: 182

BORN: August 26, 1992 in Lexington, KY

RESIDES: Lexington, KY

OPENING DAY AGE: 29 MLB SERVICE: 3.057 ACQUIRED: Signed as a free agent by Milwaukee on

November 3, 2021

PERSONAL

- Trevor Vaughan Gott
- 10th professional season; 1st with Milwaukee
- Originally drafted by San Diego in the 6th round of the 2013 First-Year Player Draft
- Signed by Padres scout Mark Conner

DID YOU KNOW?

- Nickname is Gottie
- · Last name is pronounced "Gaht"
- Has a daughter named Carson Olivia

HIGH SCHOOL/COLLEGE

- Graduated from Tates Creek (KY) High School
- Was the Gatorade Kentucky High School Player of the Year his senior season after going 6-0 with a 1.12 ERA with 76 strikeouts in 47.1 innings...Also hit .382 with 2 homers and 13 RBI
- Played 3 seasons at the University of Kentucky from 2011-13
- Set the Kentucky record for saves in a season in 2012 (9) and 2013 (12)
- Pitched in the Cape Cod Baseball League after his freshman year and won the Russell Ford Award as the league's reliever of the year
- Named to the preseason watch list for the NCBWA Stopper of the Year Award in 2013

CAREER STATISTICS

YEAF	R CLUB	W-L	ERA	G	GS	CG	SH	sv	IP	Н	R	ER	HR	НВ	BB	so	WP
2013	Eugene	0-0	2.08	4	0	0	0	0	4.1	4	2	1	0	0	3	8	0
	Fort Wayne	2-2	2.56	27	0	0	0	4	31.2	23	11	9	1	2	12	33	1
2014	Lake Elsinore	2-4	3.16	29	0	0	0	16	31.1	28	13	11	3	1	9	31	1
	Arkansas	2-1	1.53	13	0	0	0	2	17.2	11	3	3	0	0	7	18	1
	San Antonio	0-0	4.63	10	0	0	0	0	11.2	11	8	6	0	0	9	11	0
2015	Arkansas	1-0	3.20	18	0	0	0	8	19.2	19	9	7	0	1	7	20	1
	Salt Lake	0-0	0.00	7	0	0	0	0	8.1	7	0	0	0	1	5	10	0
	LOS ANGELES-AL	.4-2	3.02	48	0	0	0	0	47.2	43	18	16	2	3	16	27	1
2016	Syracuse	3-3	4.35	33	0	0	0	1	39.1	44	20	19	2	3	13	31	1
	GCL Nationals	0-1	9.00	1	0	0	0	0	2.0	4	2	2	0	1	0	2	1
	Auburn	0-0	4.50	1	0	0	0	0	2.0	3	1	1	0	0	0	2	1
	WASHINGTON	0-0	1.50	9	0	0	0	0	6.0	6	1	1	0	1	3	6	0
2017	Syracuse	2-0	3.86	30	0	0	0	4	37.1	39	19	16	2	1	13	35	5
	WASHINGTON	1-0	30.00	4	0	0	0	0	3.0	11	10	10	1	0	3	3	1
2018	Syracuse	1-1	3.68	28	0	0	0	3	29.1	23	16	12	1	4	8	38	2
	WASHINGTON	0-2	5.68	20	0	0	0	0	19.0	19	13	12	4	2	10	15	2
2019	SAN FRANCISCO	7-0	4.44	50	0	0	0	1	52.2	41	26	26	4	2	17	57	1
2020	SAN FRANCISCO	1-2	10.03	14	0	0	0	4	11.2	13	13	13	7	1	8	8	0
2021	Sacramento	1-3	4.10	43	1	0	0	3	41.2	37	22	19	4	1	16	53	1
	League Totals	13-6	5.01	146		0	0	5	140.0	133		78	18	9	57	116	5
Minor	League Totals	14-15	3.45	244	· 1	0	0	41	276.1	253	126	106	13	15	102	292	14

2021

- Went 1-3 with a 4.10 ERA in 43 games (1 start) with Triple-A Sacramento...41.2 IP, 3 SV, 37 H, 22 R, 19 ER, 16 BB, 53 K
- Ended season with 8-straight scoreless appearances (8.0 IP, 1 SV, 2 H, 0 BB, 14 K, 0.25 WHIP)
- Tossed a season-long 2.0 innings in his only start on June 20 vs. Salt Lake (0 H, 0 R, 1 BB, 2 K)
- Went 1-0 with a 1.96 ERA in 23 home games (23.0 IP, 2 SV, 18 H, 6 R, 5 ER, 7 BB, 29 K)
- · Elected free agency at the end of the season
- Went 0-1 with a 4.15 ERA in 8 spring training games for San Francisco (8.2 IP, 2 SV, 10 H, 5 R, 4 ER, 3 BB, 10 K)

2020

- Went 1-2 with a 10.03 ERA in 15 games with San Francisco...11.2 IP, 4 SV, 13 H, 13 R, 13 ER, 8 BB, 8 K
- Made his 3rd Opening Day roster before suffering a season-ending injury in mid-September with inflammation in his right elbow
- Allowed 7 home runs in 11.2 innings
- Converted a save in 4 of his first 5 save opportunities

Trevor Gott Continued on page 61



Trevor Gott Continued

- Gave up 11 runs on 7 hits and 5 home runs from August 14-17
- Tied a career-high with 5 runs allowed, blowing a 9th inning 7-2 lead vs. Oakland on August 14
- Held righties to a .214 average (6-for-28), but 4 of those 6 hits were home runs

2010

- Went 7-0 with a 4.44 ERA in 50 games with San Francisco...52.2 IP, 1 SV, 41 H, 26 R, 26 ER, 17 BB, 57 K
- Tied for the 6th-most wins among all National League relievers
- His 7 wins as a reliever were the most for a San Francisco reliever since Jean Machi had 7 wins in 2014
- Allowed 7 of 35 inherited runners to score (20.0%), the 4th-lowest in the National League
- Recorded the highest strikeout-to-walk ratio (3.4 K/BB) and lowest BB/9 IP ratio (2.9) in his Major League career
- Made his San Francisco debut on March 29 at San Diego (1.2 IP, 1 R, 3 H)
- Had to stints on the injured list (May 25-June 5 with right forearm strain, August 27-end of season with right elbow strain)
- Made his 1st Major League plate appearance on August 11 vs. Philadelphia (line out)
- Did not allow more than 1 run in each of 1st 20 appearances of the season (23.1 IP, 12 H, 5 R, 5 ER, 4 BB, 24 K, 0.69 WHIP)
- Had a 5.65 ERA (18 ER in 28.2 IP) over his final 29 appearances (27 H, 18 ER, 11 BB, 32 K)
- Went 1-0 with a 0.00 ERA in 9 spring training appearances (11.2 IP, 7 H, 1 R, 0 ER, 3 BB, 13 K)
- Traded by Washington to San Francisco for cash on February 13

2018

- Went 0-2 with a 5.68 ERA in 20 games with Washington...19.0 IP, 19 H, 13 R, 12 ER, 10 BB, 15 K
- Went 1-1 with a 3.68 ERA in 28 games with Triple-A Syracuse...29.1 IP, 3 SV, 23 H, 16 R, 12 ER, 10 BB, 15 K
- Made Washington's Opening Day roster for the 1st time and spent most of the 1st half with the Nationals
- Optioned to Syracuse for the 1st time of the season on May 31 and would make just 3 more appearances with Washington
- Best outing with Washington was on April 12 vs. Colorado (2.0 IP, 0 H, 0 R, 1 K)
- Retired 3 batters via strikeout on July 5 vs. Lehigh Valley (1.0 IP, 1 H)
- Posted a 1.80 ERA (2 ER in 10.0 IP) in 9 road appearances with Syracuse
- Held Triple-A righties to a .183 average (11-for-60)
- Went 0-1 with a 1.54 ERA in 11 spring training games (11.2 IP, 1 SV, 11 H, 3 R, 2 ER, 4 BB, 9 K)

2017

- Went 2-0 with a 3.86 ERA in 30 games with Triple-A Syracuse...37.1 IP, 4 SV, 39 H, 19 R, 16 ER, 13 BB, 35 K
- Made 4 appearances with Washington, going 1-0 with a 30.00 ERA (10 ER in 3.0 IP)
- Spent July 22 through the rest of the season on the injured list
- Tied a career high with 5 runs allowed twice (June 14 vs. Atlanta, July 15 at Cincinnati)
- Made 3 appearances without allowing a run over 2.0 innings (May 10 vs. Buffalo, May 25 G2 at Charlotte, June 10 at Rochester)
- Posted a 0.68 ERA (1 ER in 13.1 IP) in 11 home games with Syracuse
- Went 0-0 with a 6.23 ERA (3 ER in 4.1 IP) in 5 spring training games

2016

- Went 3-3 with a 4.35 ERA in 33 games with Triple-A Syracuse...39.1 IP, 1 SV, 44 H, 20 R, 19 ER, 13 BB, 31 K
- Made Washington debut on September 4 and spent the rest of the year with the Nationals (0-0, 1.50 ERA, 6.0 IP, 6 H, 1 R, 1 ER, 3 BB, 6 K)
- Placed on the injured list on June 5 and made a rehab appearance with Rookie-Level GCL Nationals and Short-Season-A Auburn
- Made 21 scoreless appearances with Syracuse and 8 with Washington
- Went 1-1 with a 2.70 ERA (3 ER in 10.0 IP) in 9 spring training games

2015

- Went 4-2 with a 3.02 ERA in 48 games with Los Angeles-AL...47.2 IP, 43 H, 18 R, 16 ER, 16 BB, 27 K
- Went 1-0 with a 2.25 ERA in 25 games with Double-A Arkansas (18) and Triple-A Salt Lake (7)...28.0 IP, 8
 SV, 26 H, 9 R, 7 ER, 12 BB, 30 K
- Named a Texas League Mid-Season All-Star after going 1-0 with a 3.20 ERA (7 ER in 19.2 IP) in 18 appearances with Arkansas
- Had his contract selected on June 13 and made Major League debut on June 14 vs. Oakland (1.0 IP, 0 R, 1 K)
- Did not allow a run in 9 straight games with the Angels (9.0 IP, 4 H, 1 BB)
- Was one of 14 MLB pitchers to throw at least 40.0 innings and allow 2 home runs or less
- Made 7 scoreless appearances with Salt Lake before getting the call to Los Angeles (8.1 IP, 7 H, 5 BB, 10 K)
- Held righties to a .214 average (21-for-98) with Los Angeles

Trevor Gott Continued on page 58

Trevor Gott Continued

- Posted a 1.59 ERA (1 ER in 5.2 IP) in 7 spring training games
- Traded by Los Angeles-AL to Washington along with RHP Michael Brady for 3B Yunel Escobar and cash on December 10

2014

- Went 4-5 with a 2.97 ERA in 52 games with Advanced-A Lake Elsinore (29), Double-A San Antonio (10), and Double-A Arkansas (13)...60.2 IP, 18 SV, 50 H, 24 R, 20 ER, 25 BB, 60 K
- Named a California League Mid-Season All-Star after going 2-4 with a 3.16 ERA in 29 games with Lake Elsinore (31.1 IP, 16 SV, 28 H, 13 R, 11 ER, 9 BB, 31 K)
- Promoted to San Antonio on June 18 and made 10 appearances with the Missions (11.2 IP, 11 H, 8 R, 6 ER, 9 BB, 11 K)
- Traded by San Diego to Los Angeles-AL along with RHP Huston Street for 2B Taylor Lindsey, RHP R.J. Alvarez, SS Jose Rondon, and RHP Elliot Morris on July 19
- Finished strong in 13 games with Arkansas, going 2-1 with a 1.53 ERA (3 ER in 17.2 IP)
- Named an Arizona Fall League Rising Star after playing in 8 games with Mesa (7.1 IP, 11 H, 5 R, 5 ER)
- Made 1 appearance in spring training with San Diego (1.1 IP, 3 H, 2 R, 2 ER, 1 BB, 2 K)

2013

- Went 2-2 with a 2.56 ERA in 27 games with Single-A Fort Wayne...31.2 IP, 4 SV, 23 H, 11 R, 9 ER, 12 BB, 33 K
- Started professional career making 4 appearances with Short-Season-A Eugene (4.1 IP, 4 H, 2 R, 1 ER, 8 K)
- Recorded a 2.0 inning save on July 24 at West Michigan (1 H, 0 R, 1 BB, 2 K)
- Pitched in 3 postseason games in the Midwest League playoffs (1.2 IP, 1 SV, 1 H, 2 R, 2 ER, 1 K)

SINGLE-GAME CAREER BESTS

Innings: 2.1 – 7/22/14 w/ Arkansas at Northwest Arkansas

Strikeouts: 4 (2x), Last – 5/20/16 w/ Syracuse vs. Norfolk

10+ K Games: None

Walks: 3 (3x), Last – 7/8/21 w/ Sacramento at Salt Lake

Shutouts: None

Complete Games: None

Hits: 6 – 4/12/17 w/ Syracuse at Pawtucket

Runs: 5 (5x), Last – 8/14/20 w/ San Francisco vs. Oakland

HR: 2 (3x), Last – 8/15/20 w/ San Francisco vs. Oakland

Winning Streak: 8 – 4/1/19 – 8/11/20 w/ San Francisco

Losing Streak: 4 – 8/15/20 w/ San Francisco – 5/11/21 w/ Sacramento

SOUND BYTES - THAT'S COLD

The smallest crowd to watch a Sounds games occurred on April 18, 1983, when Orlando visited Greer Stadium along with only 419 fans. Those who did attend were brave souls - the temperature at game time was a frigid 36 degrees.



JANDEL GUSTAVE • RHP



BATS: Right THROWS: Right HEIGHT: 6-3 WEIGHT: 220

BORN: October 12, 1992 in Pimentel, DR

RESIDES: Santo Domingo, DR

OPENING DAY AGE: 29 MLB SERVICE: 3.027 ACQUIRED: ACQUIRED: Traded to Milwaukee (with LF Troy Stokes Jr.) by Pittsburgh for C Samuel Escudero on

June 25, 2021

PERSONAL

- Jandel Francisco Gustave
- Yahn-DELL goo-STAH-vay
- 12th professional season; 2nd with Milwaukee
- Originally signed by Houston as a non-drafted free agent on May 25, 2010

DID YOU KNOW?

- Nickname is Gus
- Raised by his maternal grandmother in Santo Domingo
- Is of Haitian descent
- Played two seasons with Gigantes del Cibao in the Dominican Winter League (2014-15, 2015-16)

CAREER STATISTICS

				J/ 1	LLL.		01	/ 1 I	1011	\mathbf{c}							
YEAR	CLUB	W-L	ERA	G	GS	CC	SH	SV	IP	Η	R	ER	HR	HB	BB	SO	WP
2010	DSL Astros	0-5	8.20	14	5	0	0	0	26.1	24	30	24	0	5	33	27	5
2011	DSL Astros	0-4	12.10	14	1	0	0	0	19.1	24	32	26	2	5	34	19	2
2012	GCL Astros	2-1	5.79	10	4	0	0	0	28.0	24	23	18	0	3	27	22	7
2013	Greenville	2-3	2.68	10	10	0	0	0	43.2	38	23	13	2	4	23	49	7
2014	Quad Cities	5-5	5.01	23	14	0	0	2	79.0	94	57	44	3	13	29	82	14
2015	Corpus Christi	5-2	2.15	46	0	0	0	20	58.2	51	18	14	2	2	25	49	3
2016	Fresno	3-3	3.79	47	0	0	0	3	57.0	46	27	24	1	8	23	55	4
2016	HOUSTON	1-0	3.52	14	0	0	0	0	15.1	13	6	6	2	0	4	16	2
2017	HOUSTON	0-0	5.40	6	0	0	0	0	5.0	5	4	3	0	0	7	2	0
2019	San Jose	0-0	0.00	3	0	0	0	0	3.0	0	0	0	0	1	0	4	0
	Sacramento	2-2	6.15	29	1	0	0	7	26.1	28	19	18	5	1	12	25	1
	SAN FRANCISCO	0-0	2.96	23	0	0	0	1	24.1	18	11	8	1	0	9	14	0
2021	Indianapolis	1-0	3.60	15	0	0	0	5	15.0	12	6	6	0	1	5	18	0
	Nashville	0-1	1.50	6	0	0	0	0	6.0	3	1	1	0	1	0	8	0
	MILWAUKEE	1-2	3.44	14	0	0	0	0	18.1	15	10	7	2	4	5	13	2
	League Totals	2-2	3.43	57	0	0	0	1	63.0	51	31	24	5	4	25	45	4
Minor	League Totals	20-26	4.67	217	35	0	0	37	362.1	344	236	188	15	44	211	358	57

2021

- Went 1-2 with a 3.44 ERA in 14 games with Milwaukee...18.1 IP, 15 H, 10 R, 7 ER, 5 BB, 13 K
- Went 1-1 with a 3.00 ERA in 21 games with Triple-A Indianapolis (15) and Nashville (6)...21.0 IP, 5 SV, 15 H, 7 R, 7 ER, 5 BB, 26 K
- Began season with Indianapolis and went 1-0 with a 3.60 ERA (15.0 IP, 5 SV, 12 H, 6 R, 6 ER, 5 BB, 18 K)
- Traded to Milwaukee and made Nashville debut on June 26 vs. Charlotte (L, 1.0 IP, 2 H, 1 R, 1 ER, 2 K)
- Had contract selected by Milwaukee on July 7 and made Brewers debut on July 9 vs. Cincinnati (1.0 IP, 0 H, 0 R, 1 K)
- Did not allow an earned run in first 6 games with Milwaukee (7.0 IP, 3 H, 1 R, 2 BB, 4 K)
- Spent July 31-August 25 on the injured list
- Made 4 rehab appearances with Nashville from August 25-September 2 (4.0 IP, 1 H, 0 R, 5 K)
- Went 0-2 with a 5.56 ERA (7 ER in 11.1 IP) in final 8 regular season games with Milwaukee
- Did not make an appearance in Milwaukee's postseason
- Posted a 0.90 ERA (1 ER in 10.0 IP) in 10 Triple-A home games
- Held lefties to a .190 average (4-for-21) with Indianapolis and a .200 average (5-for-25) with Nashville

2020

- Went 0-1 with a 13.50 ERA in 3 games in spring training with San Francisco before COVID-19 pandemic
 Designed for assignment on August 2 by San Francisco and assigned to San Francisco's Alternate Training
- Released by San Francisco on August 9 and signed by Pittsburgh on September 5, spending the rest of the season at Pittsburgh's Alternate Training Site in Altoona, Pennsylvania

2019

- Went 0-0 with a 2.96 ERA in 23 games with San Francisco...24.1 IP, 1 SV, 18 H, 11 R, 8 ER, 9 BB, 14 K
- \bullet Went 2-2 with a 6.15 ERA in 29 games with Triple-A Sacramento...26.1 IP, 7 SV, 28 H, 19 R, 18 ER, 12 BB, 25 K

Jandel Gustave Continued on page 64

Jandel Gustave Continued

- Began season on May 4 and played in 3 games for Advanced-A San Jose (3.0 IP, 0 H, 0 R, 4 K)
- Had contract selected by San Francisco on July 18 but did not make an appearance
- Recalled by San Francisco on July 31 and made Giants debut on August 1 at Philadelphia (2.0 IP, 1 H, 0 R, 1 BB)
- Kept opponents from scoring in 11 of first 13 games with San Francisco (16.1 IP, 11 H, 4 ER, 4 BB, 9 K, 0.92 WHIP)
- Made 5 appearances of 2.0 scoreless innings in August
- Recorded a 1.42 ERA in 13 road games for San Francisco (12.2 IP, 8 H, 4 R, 2 ER, 6 BB, 5 K)
- Held Major League righties to a .189 average (10-for-53)
- Signed by San Francisco as a free agent on February 13 and invited him to spring training

2018

- Did not play due to injury (recovering from ulnar collateral ligament surgery)
- Elected free agency on October 30

2017

- Went 0-0 with a 5.40 ERA in 6 games with Houston...5.0 IP, 5 H, 4 R, 3 ER, 7 BB, 2 K
- Began season on Houston's Opening Day roster and made 4 scoreless appearances before suffering a right forearm injury on April 18
- Underwent ulnar collateral ligament surgery on June 21 and missed the rest of the season
- Went 1-1 with a 1.80 ERA in 11 games with Houston in spring training (10.0 IP, 4 H, 4 R, 2 ER, 4 BB, 13 K, 0.80 WHIP)

2016

- Went 1-0 with a 3.52 ERA in 14 games with Houston...15.1 IP, 13 H, 6 R, 6 ER, 4 BB, 16 K
- Went 3-3 with a 3.79 ERA in 47 games with Triple-A Fresno...57.0 IP, 3 SV, 46 H, 27 R, 24 ER, 23 BB, 55 K
- · Began season with Fresno and made 27 scoreless appearances with the Grizzlies to open the year
- Made Major League debut on August 11 in game 1 of a doubleheader at Minnesota (1.0 IP, 3 H, 1 R, 1 ER)
- Returned to Fresno for a short stint in August before being recalled to Houston in September
- Earned first Major League win on September 27 vs. Seattle (1.1 IP, 0 H, 0 R, 1 BB)

2015

- Went 5-2 with a 2.15 ERA in 46 games with Double-A Corpus Christi...58.2 IP, 20 SV, 51 H, 18 R, 14 ER, 25 BB, 49 K
- Named a MiLB.com Organization All-Star (Houston) and a Texas League Mid-Season and Post-Season All-Star
- Made 33 scoreless appearances, with 30 of those being at least 1.0 inning or more
- Did not allow an earned run in 18 straight games from June 3-August 11
- Struck out 4 batters over 2.0 innings no July 17 at Frisco (0 H, 0 R, 1 BB)
- Claimed off waivers by San Diego from Kansas City on March 26
- Played in an exhibition game with the Padres before being returned to Houston on April 3
- Made 5 appearances with Kansas City in spring training, going 1-0 with a 3.68 ERA (3 ER in 7.1 IP)
- Represented the Dominican Republic in the Dominican Series, making 1 appearance (1.0 IP, 1 R)

2014

- Went 5-5 with a 5.01 ERA in 23 games (14 starts) with Single-A Quad Cities...79.0 IP, 2 SV, 94 H, 57 R, 44 ER, 13 HB, 29 BB, 82 K
- Named Quad Cities' Pitcher of the Month for May 2014 after going 4-0 with a 2.74 ERA (20 K) in 5 games (3 starts)
- Made a quality start on May 24 vs. Cedar Rapids (W, 6.2 IP, 7 H, 2 R, 2 ER, 2 BB, 8 K)
- Had a career high 9 strikeouts on July 18 vs. Fort Wayne (L, 5.0 IP, 6 H, 2 R, 1 ER, 2 BB)
- Selected by Boston in the 2014 Rule Five Draft (6th pick) and was traded to Kansas City for cash on December 11

2013

- Went 2-3 with a 2.68 ERA in 10 games (all starts) with Rookie-Level Greeneville...43.2 IP, 38 H, 23 R, 13 ER, 23 BB, 49 K
- Charged with 2 or fewer earned runs in 8 of 10 starts
- Tossed 6.0 hitless innings in win on June 27 vs. Kingston (0 R, 3 BB, 7 K)
- Struck out 7 batters over 5.0 innings on August 25 vs. Bluefield (5 H, 2 ER, 1 BB)
- Held righties to a .192 average (20-for-104) with 35 strikeouts

2012

- Went 2-1 with a 5.79 ERA in 10 games (4 starts) with Rookie-Level GCL Astros...28.0 IP, 24 H, 23 R, 18 ER, 27 BB, 22 K
- Earned his 1st professional win in relief on July 10 vs. GCL Marlins (3.0 IP, 1 H, 2 R, 1 ER, 4 BB, 5 K)

 Jandel Gustave Continued on page 65



Jandel Gustave Continued

• Held righties to a .219 average (16-for-73) with 19 strikeouts

2011

• Went 0-4 with a 12.10 ERA in 14 games (1 start) with Rookie-Level DSL Astros...19.1 IP, 24 H, 32 R, 26 ER, 34 BB, 19 K

2010

- Went 0-5 with an 8.20 ERA in 14 games (5 starts) with Rookie-Level DSL Astros...26.1 IP, 24 H, 30 R, 24 ER, 33 BB, 27 K
- Made professional debut on June 4 at DSL Rockies (3.0 IP, 2 H, 1 R, 1 ER, 1 BB, 3 K)
- Held lefties to a .189 average (7-for-37)

SINGLE-GAME CAREER BESTS

Innings: 6.2 - 5/24/14 w/ Quad Cities vs. Cedar Rapids Strikeouts: 9 – 7/18/14 w/ Quad Cities vs. Fort Wayne 10+ K Games: None

Walks: 6 – 7/18/13 w/ Greeneville vs. Pulaski

Shutouts: None

Complete Games: None

Hits: 8 (4x), Last – 6/25/14 w/ Quad Cities at Clinton Runs: 8 (2x), Last – 7/12/14 w/ Quad Cities at Wisconsin

HR: 2 – 5/14/19 w/ Sacramento vs. El Paso

Winning Streak: 5 – 5/25 – 8/7/15 w/ Corpus Christi

Losing Streak: 9 – 6/21/10 – 8/11/11 w/ DSL Astros

HOBIE HARRIS • RHP



BATS: Right THROWS: Right HEIGHT: 6-3 WEIGHT: 200

BORN: June 23, 1993 in McKinney, TX

RESIDES: McKinney, TX

OPENING DAY AGE: 28 MLB SERVICE: 0.000 ACQUIRED: ACQUIRED: Signed as a free agent by

Milwaukee on November 12, 2021

PERSONAL

- Robert Harris
- 7th professional season; 1st with Milwaukee
- Originally selected by New York-AL in the 31st round of the 2015 First Year-Player Draft

DID YOU KNOW?

- Was a high school teammate with former Nashville outfielder Matt Lipka at McKinney
- Was a non-roster invitee to Milwaukee's Major League spring training

HIGH SCHOOL/COLLEGE

- · Graduated from McKinney (TX) High School
- Compiled a 9-1 record with a 2.80 ERA and batted
- .320 with 6 home runs and 29 RBI his senior season
 Was a two-time All-State Academic Team and named
 District 10-4A Pitcher of the Year his senior year
- Attended Paris (TX) Junior College for 2 seasons
- Transferred and graduated from the University of Pittsburgh
- Appeared in 44 games (2 starts) in 2 seasons for the Panthers, going 6-9 with a 3.82 ERA

CAREER STATISTICS

YEAR	R CLUB	W-L	ERA	G	GS	CG	SH	SV	IP	Η	R	ER	HR	HB	BB	SO	WP
2015	GCL Yankees 2	0-0	0.00	1	0	0	0	1	1.1	1	0	0	0	0	0	0	0
	GCL Yankees	2-1	2.30	11	0	0	0	2	15.2	11	7	4	1	1	8	20	2
	Charleston	0-0	6.23	2	0	0	0	0	4.1	5	3	3	1	0	1	4	0
	Tampa	0-0	18.00	2	0	0	0	0	2.0	3	5	4	0	1	4	1	0
2016	Charleston	2-4	2.60	23	0	0	0	1	52.0	43	19	15	2	1	21	59	8
2017	Charleston	1-0	2.36	18	0	0	0	1	26.2	19	8	7	0	6	8	37	6
	Tampa	2-3	2.89	16	0	0	0	1	28.0	26	9	9	2	1	15	28	4
2018	GCL Yankees E	0-0	4.50	1	0	0	0	0	2.0	3	2	1	0	0	0	2	0
	Tampa	0-1	2.15	21	0	0	0	2	37.2	30	9	9	4	4	7	46	5
	Trenton	1-1	4.70	5	0	0	0	0	7.2	8	7	4	3	0	8	7	0
2019	Tampa	3-4	4.62	29	0	0	0	1	48.2	35	31	25	5	3	29	59	7
2021	Buffalo	5-2	3.92	42	0	0	0	8	43.2	30	21	19	8	3	21	51	4
Minor	League Totals	16-16	3 34	171	0	0	0	17	269.2	214	121	100	26	20	122	314	36

2021

- Went 5-2 with a 3.92 ERA in 42 games with Triple-A Buffalo...43.2 IP, 8 SV, 30 H, 21 R, 19 ER, 21 BB, 51 K
- Made Triple-A debut on May 5 vs. Worcester (1.0 IP, 1 H, 1 ER, 2 K)
- Recorded 10-straight scoreless appearances from July 31 to August 31 (7.2 IP, 2 H, 3 BB, 9 K)
- Notched wins in 3-straight games in relief (June 27 at Syracuse, June 30 vs. Lehigh Valley, July 6 at Rochester)
- Made 3-straight saves from May 13 to May 19 (3.0 IP, 3 H, 0 R, 4 K)
- Held lefties to a .107 average (6-for-56) and .143 slugging percentage
- Held opponents to a .114 average (5-for-44) in the 9th inning (2 HR, 22 K)
- Elected free agency after the season on November 7
- Made 2 appearances with Toronto in spring training (1.1 IP, 1 H, 1 ER, 2 BB, 1 K)

2020

- · Did not play in affiliated baseball due to pandemic
- Spent the summer training in Allen, Texas at a gym operated by former MLB All-Stars Torii Hunter and Matt Kemp
- Played in 1 spring training game for Toronto (1.0 IP, 0 H, 0 R, 2 K)
- Took part in Toronto's Fall Developmental League

2019

- Went 3-4 with a 4.62 ERA in 29 games with Advanced-A Tampa...48.2 IP, 1 SV, 35 H, 31 R, 25 ER, 29 BB, 59 K
- Allowed 1 run or more in 14 appearances
- Pitched 2.2 innings without allowing a hit on August 23 (game 1) vs. Lakeland (0 R, 3 BB, 2 K)
- Allowed 2 home runs for the 2nd time in his career on August 18 (game 2) at Dunedin (1.0 IP, 4 H, 4 ER, 1 BB, 2 K)

Hobie Harris Continued on page 67



Hobie Harris Continued

- Made season's only save on May 21 vs. Florida (2.0 IP, 0 H, 0 R, 3 K)
- Held righties to a .160 average (15-for-94) with 16 walks and 34 strikeouts
- Limited opponents to a .130 average (7-for-54) with nobody out in the inning
- Claimed by Toronto off waivers on December 12

2018

- Went 1-2 with a 2.15 ERA in 21 games with Advanced-A Tampa...37.2 IP, 2 SV, 30 H, 9 R, 9 ER, 7 BB, 46 K
- Promoted to Double-A Trenton on April 23 and played in five games for the Thunder throughout the season (7.2 IP, 8 H, 7 R, 4 ER, 3 HR, 8 BB, 7 K)
- Spent a month on the injured list from June 20 to July 20
- Made a rehab appearance on July 20 with GCL Yankees (2.0 IP, 3 H, 2 R, 1 ER, 2 K)
- Made 5 scoreless appearances with Tampa before returning to Trenton on August 23
- Played in an Eastern League postseason games on September 5 at New Hampshire (0.1 IP, 2 H, 1 ER)
- Held righties to a 200 average with Trenton (3-for-15) and 211 average with Tampa (15-for-71)

2017

- Went 3-3 with a 2.63 ERA in 34 games with Single-A Charleston (18) and Advanced-A Tampa (16)...52.2
 IP, 2 SV, 45 H, 17 R, 16 ER, 23 BB, 65 K
- Went 1-0 with a 2.36 ERA (7 ER in 26.2 IP) with Charleston and 2-3 with a 2.89 ERA (9 ER in 28.0 IP) with Tampa
- Did not allow a run in 9-straight appearances from July 30-August 30 (5 games with Charleston, 4 games with Tampa)
- Totaled 11 scoreless innings when pitching 2.0+ innings throughout the season
- Recorded a 1.38 ERA in 8 road games with Charleston (13.0 IP, 8 H, 2 ER, 17 K) and a 1.53 ERA in 9 road games with Tampa (17.2 IP, 14 H, 3 ER, 7 BB, 22 K)
- Held lefties to a .125 average (4-for-32) with 18 strikeouts with Charleston

2016

- \bullet Went 2-4 with a 2.60 ERA in 23 games with Single-A Charleston...52.0 IP, 1 SV, 43 H, 19 R, 15 ER, 21 BB, 59 K
- Tossed 3.2 innings without allowing a run twice: June 18 at West Virginia (3 H, 2 K) and September 3 at Columbia (2 H, 2 BB, 5 K)
- Did not all a run in final 4 appearances of regular season (10.2 IP, 5 H, 15 K)
- Posted a 2.25 ERA (5 ER in 20.0 IP) in 10 Charleston home games
- Made 1 appearance in the South Atlantic League postseason on September 7 at Rome (2.0 IP, 0 H, 0 R, 2 BB, 2 K)

2015

- Went 2-1 with a 2.12 ERA in 12 games with Rookie-Level GCL Yankees...17.0 IP, 3 SV, 12 H, 7 R, 4 ER, 8 BB, 20 K
- Earned wins in 1st 2 professional games (2.2 IP, 1 H, 3 K)
- Promoted to Advanced-A Tampa and played in 2 August games (2.0 IP, 3 H, 5 R, 4 ER, 4 BB, 1 K)
- Finished season and appeared in 2 games with Single-A Charleston (4.1 IP, 5 H, 3 ER, 1 BB, 4 K)
- Held righties to a .162 average (6-for-37) and lefties to a .207 average (6-for-29) in the Gulf Coast League

SINGLE-GAME CAREER BESTS

Innings: 4.0 – 8/18/15 w/ GCL Yankees vs. GCL Braves

Strikeouts: 6 – 8/18/15 w/ GCL Yankees vs. GCL Braves

10+ K Games: None

Walks: 4 (2x), Last - 7/14/19 w/ Tampa at Charlotte

Shutouts: None

Complete Games: None

Hits: 6 – 4/25/17 w/ Tampa vs. Clearwater

Runs: 4 (7x), Last – 8/18/19 (G2) w/ Tampa at Dunedin

HR: 2 (3x), Last – 8/18/19 (G2) w/ Tampa at Dunedin

Winning Streak: 5 – 6/21/21 – present w/ Buffalo

Losing Streak: 4 - 7/5 - 7/25/16 w/ Charleston

ARNALDO HERNANDEZ • RHP



BATS: Right THROWS: Right HEIGHT: 6-0 WEIGHT: 175

BORN: February 9, 1996 in San Felix, VZ

RESIDES: Caroni, VZ

OPENING DAY AGE: 26 MLB SERVICE: 0.000 ACQUIRED: Signed as a free agent by Milwaukee on

December 15, 2021

PERSONAL

- · Arnaldo Jose Hernandez
- 8th professional season; 1st with Milwaukee
 Originally signed by Kansas City as a non-drafted free agent on September 18, 2012

DID YOU KNOW?

- Won youth national championship and MVP honors with Criollitos de Venezuela in 2012
- Has played for Tiburones de La Guaira in the Venezuelan Winter League in 2020-21 and 2021-22

	<u>CAREER STATISTICS</u>																
YEAR	CLUB	W-L	ERA	G	GS	CG	SH	SV	IP	Η	R	ER	HR	HB	BB	SO	\mathbf{WP}
2014	DSL Royals	1-1	2.55	7	3	0	0	1	17.2	13	8	5	1	5	7	19	0
2015	DSL Royals	1-0	0.82	2	2	0	0	0	11.0	13	1	1	0	0	0	8	0
	AZL Royals	7-3	2.82	14	10	0	0	0	67.0	60	25	21	3	1	5	68	6
	Idaho Falls	0-1	4.50	1	1	0	0	0	4.0	5	6	2	1	1	3	3	2
2016	Idaho Falls	5-2	5.86	14	14	0	0	0	70.2	99	54	46	7	2	18	63	9
2017	Lexington	2-1	3.63	15	5	1	0	1	57.0	63	29	23	9	2	8	58	4
	Omaha	1-0	1.74	2	2	0	0	0	10.1	9	2	2	0	0	4	6	1
2018	Wilmington	6-4	4.22	14	12	1	0	0	64.0	77	31	30	3	1	19	53	5
	Northwest Arkansas	1-0	4.41	3	3	0	0	0	16.1	20	9	8	1	0	6	16	1
	Omaha	5-1	3.55	10	9	2	0	0	58.1	45	26	23	8	2	19	36	1
2019	Northwest Arkansas	2-2	1.96	4	4	0	0	0	23.0	21	12	5	2	1	11	20	0
2021	Omaha	4-8	6.39	22	20	0	0	0	105.2	142	90	75	24	7	41	65	2
Minor	League Totals	35-23	4.30	108	85	4	0	2	505.0	567	293	241	59	22	141	415	31

2021

- Went 0-3 with a 13.79 ERA in 5 games with Monterrey of the Mexican League...9.2 IP, 20 H, 16 R, 15 ER, 4 BR 12 K
- Went 1-0 with a 2.57 ERA in 3 games with the West Virginia Power/Charleston Dirty Birds of the independent Atlantic League...14.0 IP, 9 H, 5 R, 4 ER, 6 BB, 23 K
- Began season with Monterrey on May 20 and was released on June 3
- Signed by the West Virginia Power on June 16
- Spent June 29-September 20 and October 6-11 on the temporarily inactive list

2020

- · Did not play in affiliated baseball due to pandemic
- Elected free agency on November 2
- Played in 4 games with Kansas City in spring training (4.0 IP, 3 H, 0 R, 1 BB, 2 K)

2019

- \bullet Went 4-8 with a 6.39 ERA in 22 games (20 starts) with Triple-A Omaha...105.2 IP, 142 H, 90 R, 75 ER, 41 BB, 65 K
- Made 4 starts with Double-A Northwest Arkansas, going 2-2 with a 1.96 ERA (23.0 IP, 21 H, 12 R, 5 ER, 11 BB, 20 K)
- Ranked 7th in starts and 12th in innings among Royals minor league pitchers
- His 10 losses tied for the 5th most in the Royals organization
- Went 0-2 with a 10.58 ERA (29 ER in 24.2 IP) in the first 6 games with Omaha before being sent down to Arkansas
- Returned to Omaha on June 1 and finished the season going 4-6 with a 5.11 ERA (46 ER in 81.0 IP) for the Storm Chasers
- Totaled 5 starts of allowing 2 runs or less while pitching at least 5.0 innings with Omaha
- Tossed a season-best 8.0 scoreless innings in a win on August 26 vs. Nashville (1 H, 1 BB, 4 K)
- Struck out 6 batters in 3 of 4 starts with Northwest Arkansas
- Righties hit .337 (56-for-166) and lefties hit .321 (86-for-268) in Triple-A games
- Made 3 appearances (1 start) for Kansas City in spring training (9.2 IP, 13 H, 5 ER, 2 BB, 8 K)

Arnaldo Hernandez Continued on page 69



Arnaldo Hernandez Continued

2018

- Went 12-5 with a 3.96 ERA in 27 games (24 starts) with Advanced-A Wilmington (14), Double-A Northwest Arkansas (3), and Triple-A Omaha (10)...138.2 IP, 142 H, 66 R, 61 ER, 44 BB, 105 K
- Named Pacific Coast League Pitcher of the Week from August 12-18 after his first career 9.0-inning complete game on August 15 vs. Oklahoma City (W, 5 H, 1 R, 1 ER, 6 K)
- Tied for the minor league lead with 3 complete games, with 2 of them coming with Omaha
- His 12 victories tied for the most among Royals minor leaguers; also ranked 5th in strikeouts in the same category
- Closed the season going 5-1 with a 3.55 ERA (23 ER in 58.1 IP) in final 10 outings with Omaha
- First of 3 complete games came with Advanced-A Wilmington on June 10 vs. Frederick (L, 5.0 IP, 7 H, 2 R, 2 ER, 5 K)
- Tossed a 7.0 inning complete game on July 21 vs. Round Rock (W, 2 H, 1 R, 1 ER, 6 K)
- Completed season with a total of 8 quality starts (4 with Omaha, 3 with Wilmington, and 1 with Northwest Arkansas)
- Earned wins in 4 consecutive starts from April 20-May 7 with Wilmington (22.0 IP, 21 H, 7 R, 6 ER, 8 BB, 13 K)
- Held lefties to a .189 average (18-for-95) and righties to a .227 average (27-for-119) with Omaha

2017

- Went 3-1 with a 3.34 ERA in 17 games (7 starts) with Single-A Lexington (15) and Triple-A Omaha (2)...67.1 IP, 72 H, 31 R, 25 ER, 12 BB, 64 K
- His 5.33 K/BB ratio was second-best among Royals minor league pitchers
- Recorded his 1st career complete game, a 7.0 inning effort on July 31 vs. West Virginia (W, 6 H, 2 ER, 1 BB, 5 K)
- Héld opponents to 2 runs or less in final 8 appearances with Lexington (27.2 IP, 24 H, 7 R, 7 ER, 4 BB, 32 K)
- Made Triple-A as a starter on August 30 at Nashville (4.2 IP, 4 H, 1 R, 1 ER, 3 BB, 2 K)
- Earned win in 2nd Triple-A start on September 4 vs. Iowa (5.2 IP, 5 H, 1 R, 1 ER, 4 K)
- Suspended for the first 50 games of the season for violating the Minor League Drug Prevention and Treatment program and was reinstated on May 29

2016

- Went 5-2 with a 5.86 ERA in 14 games (all starts) with Rookie-Level Idaho Falls...70.2 IP, 99 H, 54 R, 46 ER, 18 BB, 63 K
- \bullet Ranked 3rd in K/9 (8.02), tied for 3rd in starts, and 4th in BB/9 (2.29), innings and strikeouts among Pioneer League pitchers
- Earned wins in 4 of first 7 starts of the season (34.0 IP, 53 H, 25 R, 23 ER, 7 BB, 32 K)
- Struck out 9 batters over 6.0 innings on September 2 at Ogden (ND, 3 H, 2 R, 2 ER, 2 BB)

2015

- Went 8-4 with a 2.63 ERA in 17 games (13 starts) with Rookie-Levels AZL Royals (14), DSL Royals (2), and Idaho Falls (1)...82.0 IP, 78 H, 32 R, 24 ER, 8 BB, 79 K
- Named an Arizona League Post-Season All-Star after going 7-3 with a 2.82 ERA in 10 starts with the AZL Royals (67.0 IP, 60 H, 25 R, 21 ER, 5 BB, 68 K)
- Began the season with the DSL Royals (11.0 IP, 13 H, 1 ER, 8 K) before being sent to AZL Royals on June
- Finished 5-1 with a 1.91 ERA in 8 home games (5 starts) between the DSL Royals and AZL Royals (37.2 IP, 33 H, 10 R, 8 ER, 3 BB, 41 K, 0.96 WHIP)
- Held lefties to a .182 average (18-for-99) throughout the season

2014

- Went 1-1 with a 2.55 ERA in 7 games (3 starts) with Rookie-Level DSL Royals...17.2 IP, 13 H, 8 R, 5 ER, 7 BB, 19 K
- Made professional debut in a start on June 3 vs. DSL Astros (3.0 IP, 1 H, 2 R, 1 ER, 2 BB, 1 K)
- Pitched a season-high 4.0 innings on August 11 at DSL Dodgers (3 H, 1 R, 0 ER, 4 K)
- Recorded a 0.82 ERA (1 ER in 11.0 IP) in 4 home games

SINGLE-GAME CAREER BESTS

Innings: 9.0 – 8/15/18 w/ Omaha vs. Oklahoma City

Strikeouts: 9 (2x), Last – 9/2/16 w/ Idaho Falls at Ogden

10+ K Games: None

Walks: 5 (2x), Last – 9/2/18 w/ Omaha at New Orleans

Shutouts: None

Complete Games: 4, Last – 8/15/18 w/ Omaha vs. Oklahoma City

Hits: 11 (2x), Last - 6/18/19 w/ Omaha at Fresno

Runs: 9 (2x), Last – 4/28/19 (Game 2) w/ Omaha vs. Memphis

HR: 3 (4x), Last – 8/5/19 w/ Omaha at Reno

Winning Streak: 7 – 7/31/17 – 5/7/18 w/ Lexington, Omaha and Wilmington

Losing Streak: 4 – 6/7 – 6/30/19 w/ Omaha

THOMAS JANKINS • RHP



BATS: Right THROWS: Right HEIGHT: 6-3 WEIGHT: 220

BORN: July 2, 1995 in Worcester, MA

RESIDES: Stamford, CT

OPENING DAY AGE: 26 MLB SERVICE: 0.000

ACQUIRED: Drafted by Milwaukee in the 13th round of the

2016 First-Year Player Draft

PERSONAL

- Thomas Cooper Jankins
- 5th professional season; all with Milwaukee
- Signed by Brewers scout Mike Serbalik

DID YOU KNOW?

• Earned 17 varsity letters in baseball, basketball and soccer in high school

HIGH SCHOOL/COLLEGE

- Graduated from Quaboag Regional (MA) High School
- · Named All-State as a senior
- Attended Quinnipiac University from 2014-16
- Named All-MAAC First Team as a sophomore and junior
- Named to the MAAC All-Tournament Team as a sophomore
- Earned MAAC All-Academic Team honors as a sophomore and junior

CAREER STATISTICS

			-				<u> </u>										
YEAR	CLUB	W-L	ERA	G	GS	CG	SH	SV	IP	Η	R	ER	HR	HB	BB	SO	WP
2016	Helena	0-0	3.09	4	2	0	0	0	11.2	12	6	4	2	0	2	14	2
	Wisconsin	0-2	3.20	8	7	0	0	0	25.1	33	10	9	0	0	6	21	1
2017	Wisconsin	9-8	3.62	27	24	0	0	0	141.2	141	66	57	14	4	32	121	13
2018	Biloxi	10-9	4.42	23	21	0	0	0	130.1	130	69	64	13	7	36	95	17
	Colorado Springs	0-0	0.00	1	0	0	0	0	5.0	2	0	0	0	0	2	4	0
2019	Biloxi	1-0	2.25	2	2	1	0	0	12.0	8	4	3	0	0	2	11	1
	San Antonio	10-5	4.38	23	21	0	0	0	123.1	137	67	60	17	7	32	88	7
2021	Nashville	2-6	6.11	25	15	0	0	0	84.0	94	61	57	13	5	31	62	7
Minor	League Totals	32-30	4.29	113	92	1	0	0	533.1	557	283	254	59	23	143	416	48
2021	~																

- Went 2-6 with a 6.11 ERA in 25 games (15 starts) with Nashville...84.0 IP, 94 H, 61 R, 57 ER, 31 BB, 62 K
- Logged 2 quality starts (July 3 vs. Louisville and July 23 at Jacksonville)
- Posted a 2.08 ERA (13.0 IP/3 ER) in 8 relief appearances in the month of September
- Tossed 6.0 shutout innings on July 3 vs. Louisville (ND, 6.0 IP, 4 H, 0 R, 1 BB, 2 K)
- Had a 2.30 ERA (15.2 IP/4 ER) in 10 relief appearances compared to a 6.98 ERA (68.1 IP/53 ER) in 15 starts
- Opponents had a .478 (22-for-46) batting average on the 1st pitch of at-bats
- Allowed career-highs in hits (12) and runs (11) on May 11 vs. Memphis

2020

• Did not play affiliated baseball in 2020 due to the pandemic

2019

- Went 11-5 with a 4.19 ERA in 25 games (23 starts) with Triple-A San Antonio (23) and Double-A Biloxi (2)...135.1 IP, 145 H, 71 R, 63 ER, 34 BB, 99 K
- Began the season with Biloxi and started 2 games before being promoted to San Antonio on April 19
- Logged 10 quality starts and 4 starts of 6+ IP and 1 or less runs allowed
- Went 5-0 with a 3.12 ERA in 6 games in June...34.2 IP, 39 H, 12 R, 12 ER, 8 BB, 20 K
- Threw the only complete game of his career in his first start of the year on April 7 v. Birmingham...W, 7.0 IP, 2 H, 1 R, 0 ER, 0 BB, 6 K
- Finished tied for 5th in the Pacific Coast League with 10 wins

2018

- Went 10-9 with a 4.26 ERA in 24 games (21 starts) with Triple-A Colorado Springs (1) and Double-A Biloxi (23)...135.1 IP, 132 H, 69 R, 64 ER, 38 BB, 99 K
- Named a Southern League Mid-Season All-Star
- Logged 13 quality starts and 5 starts of 6+ IP and 1 or less runs allowed
- His 10 wins tied for 2nd in the Southern League
- Punched out a career-high 8 batters on May 12 v. Pensacola
- Went 4-0 with a 2.55 ERA in the month of April and 1-2 with a 2.20 ERA in the month of August

Thomas Jankins Continued on page 71



Thomas Jankins Continued

2017

- Went 9-8 with a 3.62 ERA in 27 games (24 starts) with Single-A Wisconsin...141.2 IP, 141 H, 66 R, 57 ER, 32 BB, 121 K
- Finished among Midwest League leaders in innings pitched (1st), ERA (8th), strikeouts (8th) and wins (T-10th, 9)
- Threw a career-high 7.2 innings on May 17 v. Clinton
- Logged 5 quality starts

2016

• Went 0-2 with a 3.16 ERA in 12 games (9 starts) with Single-A Wisconsin (8) and Rookie-Level Helena (4)...37.0 IP, 45 H, 16 R, 13 ER, 8 BB, 35 K

SINGLE-GAME CAREER BESTS

Innings: 7.2 - 5/17/17 w/ Wisconsin v. Clinton Strikeouts: 8 - 5/12/18 w/ Biloxi v. Pensacola

10+ K Games:

Walks: 4 (2x), Last - 7/13/18 w/ Biloxi at Mobile

Shutouts:

Complete Games: 1, 4/7/19 w/ Biloxi v. Birmingham (7.0 IP)

Hits: 12 - 5/11/21 w/ Nashville v. Memphis Runs: 11 - 5/11/21 w/ Nashville v. Memphis

HR: 4 (2x), Last - 7/19/19 w/ San Antonio at Oklahoma City Winning Streak: 7 Games - 5/27 - 7/13/19 w/ San Antonio Losing Streak: 3 Games (3x), Last - 5/11 - 6/16/21 w/ Nashville



TREVOR KELLEY • RHP



BATS: Right THROWS: Right HEIGHT: 6-2 WEIGHT: 210

BORN: October 20, 1993 in Providence, RI

RESIDES: Wilmington, NC

OPENING DAY AGE: 28 MLB SERVICE: 0.092 ACQUIRED: Signed as a free agent by Milwaukee on

November 28, 2021

PERSONAL

- · Trevor Michael Kelley
- · 8th professional season; 1st with Milwaukee
- · Originally drafted by Boston in the 36th round of the 2015 First-Year Player Draft
- · Signed by Red Sox scout Todd Gold

DID YOU KNOW?

- · Wife's name is Jamie and has two children
- Was a non-roster invitee to Milwaukee's Major League spring training

HIGH SCHOOL/COLLEGE

- · Graduated from Ashley (NC) High School
- Ranked the 24th-best player in North Carolina by Prefect Game and No. 491 player in the nation out of high school
- · Attended the University of North Carolina at Chapel Hill
- Posted a 2.55 ERA (22 ER in 77.2 IP) in 41 appearances with the Tar Heels his senior year

CAREER STATISTICS

			_														
YEAR	CLUB	W-L	ERA	G	GS	CG	SH	SV	IP	Η	R	ER	HR	HB	BB	SO	WP
2015	GCL Red Sox	0-0	1.29	6	0	0	0	3	7.0	5	1	1	0	0	2	8	0
	Lowell	1-3	4.50	12	0	0	0	1	18.0	20	9	9	1	3	8	20	3
2016	Greenville	1-3	1.93	21	0	0	0	3	37.1	34	9	8	2	1	5	40	0
	Salem	0-0	0.00	1	0	0	0	0	2.0	0	0	0	0	0	0	3	0
2017	Salem	1-0	1.34	22	0	0	0	7	33.2	23	5	5	1	0	8	32	2
	Portland	1-1	3.62	16	0	0	0	0	27.1	28	12	11	1	2	7	17	1
2018	Portland	1-2	3.82	28	0	0	0	5	33.0	31	17	14	1	1	13	25	3
	Pawtucket	1-1	1.54	13	0	0	0	1	23.1	21	6	4	1	0	9	20	3
2019	Pawtucket	5-5	1.79	52	0	0	0	12	65.1	51	18	13	8	6	21	63	4
	BOSTON	0-3	8.64	10	0	0	0	0	8.1	9	8	8	2	0	5	6	2
2020	PHILADELPHIA	0-0	10.80	4	0	0	0	0	3.1	8	4	4	2	0	1	5	1
2021	Gwinnett	3-4	1.52	37	0	0	0	2	41.1	27	10	7	2	0	18	46	0
Major :	League Totals	0-3	9.26	14	0	0	0	0	11.2	17	12	12	4	0	6	11	3
Minor	League Totals	14-19	2.25	208	0	0	0	34	288.1	240	87	72	17	13	91	274	16

- Went 3-4 with a 1.52 ERA in 37 games with Triple-A Gwinnett...1.1 IP, 27 H, 10 R, 7 ER, 18 BB, 46 K
- Led Gwinnett in appearances and relief ERA (his 2nd lowest ERA of his career since 2017 with Salem)
- Allowed 1 run or more in just 7 outings
 Over his final 23 games, went 3-2 with a 0.73 ERA (2 ER in 24.2 IP), allowing just 11 hits and 12 walks
- Had a 0.93 ERA (2 ER in 19.1 IP) with a 1.03 WHIP in 17 road games
- Did not allow a run in 9 day games, going 1-0 with a 0.86 WHIP
- Held lefties to a .167 average (8-for-48) and righties to a .207 average (19-for-92)
- · Signed by Atlanta as a free agent on April 28 and elected free agency at the end of the season
- Was released by Chicago-NL on April 23

2020

- Went 0-0 with a 10.80 ERA in 4 games with Philadelphia...3.1 IP, 8 H, 4 R, 4 ER, 1 BB, 5 K
- Made Philadelphia's Opening Day roster and made Phillies' debut on Opening Day (July 24) vs. Miami (1.1 IP, 1 H, 0 R, 1 BB, 1 K)
- Posted an 18.00 ERA in 3 August games (2.0 IP, 7 H, 4 ER, 2 HR, 4 K) and was sent to Philadelphia's Alternate Training Site on August 14
- Elected free agency on September 28 and signed with Chicago-NL as a free agent on December 14
- Did not allow a run in 6 spring training games with Philadelphia (6.1 IP, 2 H, 2 BB, 9 K)

- Went 0-3 with an 8.64 ERA in 10 games with Boston...8.1 IP, 9 H, 8 R, 8 ER, 5 BB, 6 K
- Went 5-5 with a 1.79 ERA in 52 games with Triple-A Pawtucket...65.1 IP, 12 SV, 51 H, 18 R, 13 ER, 21 BB, 63 K, 1.10 WHIP
- Named an International League Mid-Season and Post-Season All-Star
- Honored as a Baseball America Triple-A All-Star
- Led the International League in appearances and tied for 1st in saves

Trevor Kelley Continued on page 73



Trevor Kelley Continued

- Finished 7th among International League relievers in innings and led the league in ERA among pitchers with at least 50.0 innings pitched
- Posted a 1.57 ERA (6 ER in 34.1 IP) in Pawtucket home games and a 2.03 ERA (7 ER in 31.0 IP) in Pawtucket road games
- Held lefties to a .096 average (9-for-94) with Pawtucket
- Made his Major League debut on July 2 at Toronto (1.0 IP, 2 H, 3 R, 3 ER, 1 BB, 1 K)
- Returned to Boston on September 7 and made 9 more appearances with the Red Sox
- Went 1-0 with a 0.00 ERA (0 ER in 3.2 IP) in 8 spring training games with Boston (3 H, 1 BB, 2 K)
- Claimed off waivers by Philadelphia on December 2

2018

- Went 2-3 with a 2.88 ERA in 41 games with Double-A Portland (28) and Triple-A Pawtucket (13)...6.1 IP, 6 SV, 52 H, 23 R, 18 ER, 22 BB, 45 K
- Spent the 1st 3 months of the season with Portland, going 1-2 with a 3.82 ERA (14 ER in 33.0 IP)
- Assigned to Pawtucket for the 1st time on July 1 and had 4 stints in Triple-A to end the season (1-1, 1.54) ERA, 23.1 IP, 21 H, 6 R, 4 ER, 9 BB, 20 K)
- Pitched at least 2.0 innings in 13 outings and did not allow a run in 9 of them
 Finished with a 0.79 ERA (1 ER in 11.1 IP) in 6 Pawtucket home games
- Went 0-0 with a 0.00 ERA (0 ER in 6.2 IP) in 8 spring training games with Boston (6 H, 5 K)

- Went 2-1 with a 2.36 ERA in 38 games with Advanced-A Salem (22) and Double-A Portland (16)...61.0 IP, 7 SV, 51 H, 17 R, 16 ER, 15 BB, 49 K
- Named a Carolina League Mid-Season All-Star after going 1-0 with a 1.69 ERA (5 ER in 26.2 IP) in 18 first half appearances with Salem (19 H, 6 BB, 25 K, 0.94 WHIP)
- Named Boston's Minor League Pitcher of the Month for June after tossing 9.2 scoreless innings in 6 outings (7 H, 12 K, 0.72 WHIP)
- Promoted to Portland on July 4 and finished 1-1 with a 3.62 ERA (11 ER in 27.1 IP) in Double-A
- Began season with 9-consecutive outings without allowing a run (12.2 IP, 6 H, 3 BB, 11 K)
- Made 1st appearance for Boston in spring training (1.0 IP, 2 H, 1 K)

2016

- Went 1-3 with a 1.93 ERA in 21 games with Single-A Greenville...37.1 IP, 3 SV, 34 H, 9 R, 8 ER, 5 BB, 40 K, 1.04 WHIP, 8.00 K/BB ratio
- Spent August 24-September 1 on the injured list with left elbow cellulitis
- Posted a 1-1 record with a 0.61 ERA (1 ER in 14.2 IP) in 9 Greenville road games
- Held righties to a .174 average (16-for-92) with Greenville
- Was promoted to Advanced-A Salem on September 5 and made 1 appearance (2.0 IP, 0 H, 0 R, 3 K)
- Did not allow a run in 12 of final 13 regular season appearances (19.1 IP, 17 H, 4 R, 3 ER, 23 K)
- Made 1 Carolina League postseason appearance with Salem on September 7 at Myrtle Beach (1.0 IP, 0 H, 0 R. 0 K)

2015

- Went 1-3 with a 3.60 ERA in 18 games with Short Season Single-A Lowell (12) and Rookie-Level GCL Red Sox (6)...25.0 IP, 25 H, 10 R, 10 ER, 10 BB, 28 K
- Made professional debut on June 22 with GCL Red Sox, posting a 1.29 ERA (7.0 IP, 5 H, 1 ER, 2 BB, 8 K)
- Sent to Lowell on July 18, going 1-3 with a 4.50 ERA (9 ER in 18.0 IP) with the Spinners
- Struck out 4 batters over 1.2 innings on July 26 vs. Auburn (0 H, 0 R)
- Held lefties to a .192 average (5-for-26) with Lowell and a .000 average (0-for-8) with GCL Red Sox

SINGLE-GAME CAREER BESTS

Innings: 4.0 – 8/17/16 w/ Greenville vs. Kannapolis Strikeouts: 5 – 7/10/16 w/ Greenville at Lexington

10+ K Games: None

Walks: 3 (2x), Last – 9/25/21 w/ Gwinnett at Durham

Shutouts: None

Complete Games: None

Hits: 7 – 8/14/16 w/ Greenville vs. Charleston

Runs: 4 (2x), Last – 8/14/16 w/ Greenville vs. Charleston

HR: 1 (17x), Last -6/5/21 w/ Gwinnett vs. Jacksonville

Winning Streak: 3-5/16-6/11/19 w/ Pawtucket Losing Streak: 8-7/11/19-7/7/21 w/ Pawtucket, Philadelphia and Gwinnett

WADE LeBLANC • LHP



BATS: Left THROWS: Left HEIGHT: 6-2 WEIGHT: 195

BORN: August 7, 1984 in Lake Charles, LA

RESIDES: Lake Charles, LA

OPENING DAY AGE: 37 MLB SERVICE: 8.097 ACQUIRED: Signed as a free agent by Milwaukee on

March 28, 2022

PERSONAL

• Wade Matthew LeBlanc

YEAR CLUB

2006 Eugene

- 17th professional season; 2nd with Milwaukee
- Originally drafted by San Diego in the 2nd round of the 2006 First-Year Player Draft
- · Signed by Padres scout Bob Filotei

DID YOU KNOW?

- Name is pronounced Wade luh-BLAHN
- Married to wife Natalie and has two sons Jackson and Eli
- Though he did not complete his senior year after signing with the Padres, he returned to Alabama in the offseason of 2018 to complete his degree

HIGH SCHOOL/COLLEGE

- · Graduated from Alfred M. Barbe (LA) High School
- Attended the University of Alabama from 2004-06
 Named the SEC Freshman of the Year and 2004
 National Freshman of the Year by Baseball America
- and Collegiate Baseball
 Holds the Crimson Tide's all-time strikeout leader (334) and holds single season records for innings pitched (129.1 IP in 2006) and strikeouts (128 in 2006)

10 0

H R

17 17

495

26

936 443

470

420 92

3

150 23

16

283 671

265 910

0

10

45

977

43

19 10

ER HR HB BB SO WP

2000	Eugene	1-0	4.29	/)	U	U	U	21.0	19	10	10	U	U	O	20	1	
	Fort Wayne	4-1	2.20	7	7	0	0	0	32.2	31	8	8	1	1	10	27	0	
2007	Lake Elsinore	6-5	2.64	16	16	0	0	0	92.0	72	32	27	5	1	17	90	7	
	San Antonio	7-3	3.45	12	11	0	0	0	57.1	48	22	22	8	0	19	55	1	
2008	Portland	11-9	5.32	26	25	0	0	0	138.2	136	85	82	21	7	42	139	2	
	SAN DIEGO	1-3	8.02	5	4	0	0	0	21.1	29	19	19	7	0	15	14	0	
2009	Portland	4-9	3.87	24	20	0	0	0	121.0	109	54	52	15	2	31	95	9	
	SAN DIEGO	3-1	3.69	9	9	0	0	0	46.1	35	19	19	6	4	19	30	0	
2010	Portland	0-1	7.20	2	2	0	0	0	10.0	13	8	8	1	0	1	15	0	
	SAN DIEGO	8-12	4.25	26	25	0	0	0	146.0	157	69	69	24	2	51	110	2	
2011	Tucson	9-1	4.30	17	17	0	0	0	106.2	108	54	51	8	1	28	92	1	
	SAN DIEGO	5-6	4.63	14	14	0	0	0	79.2	84	42	41	7	1	28	51	1	
2012	New Orleans	5-5	3.74	16	16	0	0	0	98.2	91	43	41	10	1	20	91	5	
	MIAMI	2-5	3.67	25	9	0	0	0	68.2		30	28	7	1	19	43	1	
2013	Oklahoma City	3-1	4.71	19	7	0	0	1	49.2	55	26	26	5	0	16	47	5	
	HOUSTON	0-0	7.11	4	0	0	0	0	6.1	9	10	5	1	1	5	2	0	
	MIAMI	1-5	5.18	13	7	0	0	0	48.2		30	28	6	2	15	31	0	
2014	Salt Lake	10-4	4.43	22	22	1	0	0	128.0		68	63	11	4	42	119	1	
	NEW YORK-AI	. 0-0	18.00	1	0	0	0	0	1.0	_	2	2	0	1	1	0	0	
	LOS ANGELES-AL		3.45	10	3	0	0	0	28.2		11	11	2	1	6	21	1	
2015	Seibu - JPEL	2-5	4.23	8	8	1	0	0	44.2	43	26	21	6	2	18	26	3	
2016	Buffalo	7-2	1.71	14	14	0	0	0	89.2	~ .	20	17	3	3	21	85	2	
	SEATTLE	3-0	4.50	11	8	0	0	1	50.0		27	25	14	0	9	41	0	
	PITTSBURGH	1-0	0.75	8	0	0	0	1	12.0	7	3	1	0	0	2	10	0	
2017	PITTSBURGH	5-2	4.50	50	0	0	0	1	68.0		35	34	10	1	17	54	2	
2018	SEATTLE	9-5	3.72	32	27	0	0	0	162.0	151		67	24	3	40	130	1	
2019	Tacoma	0-0	2.08	1	1	0	0	0	4.1	3	1	1	0	0	2	2	0	
	SEATTLE	6-7	5.71	26	8	0	0	0	121.1	145		77	28	1	31	92	0	
2020	BALTIMORE	1-0	8.06	6	6	0	0	0	22.1		20	20	6	1	8	13	0	
2021	Round Rock	2-0	2.50	3	3	0	0	0	18.0	12	5	5	3	1	3	19	1	
	Nashville	1-1	3.78	4	4	0	0	0	16.2		7	7	1	0	7	14	0	
	BALTIMORE	0-1	9.45	6	1	0	0	0	6.2	11	7_	7_	1	1	1	6	2	

CAREER STATISTICS

0 0 0 210

W-L ERA G GS CG SH SV IP

Wade LeBlanc Continued on page 75

0

0

0 42.1

3 931.1

984.1

44.2

0 0

258 129 0

190 168 1

3.61 12 8

4.23

46-49 4.54

70-42 3.84

0 - 1

2-5



ST. LOUIS

Major League Totals Minor League Totals

Foreign League Totals

Wade LeBlanc Continued

2021

- Went 0-2 with a 4.41 ERA in 18 games (9 starts) with Baltimore and St. Louis...49.0 IP, 56 H, 24 R, 24 ER, 17 BB, 49 K
- Went 3-1 with a 3.12 ERA in 7 games (7 starts) with Nashville and Triple-A Round Rock...34.2 IP, 24 H, 12 R, 12 ER, 10 BB, 33 K, 0.98 WHIP
- Began season with Baltimore and made 6 appearances (1 start) before being designated for assignment on April 25 (0-1, 9.45 ERA, 6.2 IP, 11 H, 7 R, 7 ER, 1 BB, 6 K)
- Signed to a minor league contract by Milwaukee on May 4 and made 4 starts with Nashville (1-1, 3.78 ERA, 16.2 IP, 12 H, 7 R, 7 ER, 7 BB, 14 K)
- Released by Milwaukee on May 27 and signed by Texas on June 1
- Made 3 starts for Round Rock before being released on June 16
- Picked up by St. Louis on June 17 and finished the year with the Cardinals (0-1, 3.61 ERA, 42.1 IP, 45 H, 17 R, 17 ER, 16 BB, 23 K)
- Shut down by Cardinals on September 9 due to lingering elbow injury
- Logged 3 quality starts between Nashville and Round Rock
- Allowed 1+ run in each of final 6 starts with St. Louis
- Held righties to a .174 average and lefties to a .225 average in Triple-A

2020

- Went 1-0 with an 8.06 ERA in 6 games (6 starts) with Baltimore...22.1 IP, 27 H, 20 R, 20 ER, 8 BB, 13 K
- Made his Orioles debut on July 26 at Boston and earned the win (5.2 IP, 4 H, 4 ER, 4 K)
- Went 1-0 with a 6.32 ERA (11 ER/15.2 IP) in 4 starts against AL East opponents
- · Tossed 4.0-or-less innings in each of his final 4 starts
- Exited the game on August 23 vs. Boston with left elbow discomfort and missed the rest of the season (left elbow stress reaction)
- Signed by Baltimore as a free agent on February 1

2019

- Went 6-7 with a 5.71 ERA in 26 games (8 starts) with Seattle...121.1 IP, 145 H, 80 R, 77 ER, 31 BB, 92 K
- Posted an 835 ERA (34 ER/36.2 IP) in his 8 starts and a 4.57 ERA (43 ER/84.2 IP) in his 18 relief appearances
- Placed on the injured list from April 14-May 18 with a right oblique strain
- Tossed a career-high 8.0 innings in relief on June 3 vs. Houston (3 H, 1 ER, 1 BB, 2 K)
- Reached 5.0 innings in 14 of 26 outings
- Made 1 start with Triple-A Tacoma (4.1 IP, 3 H, 1 R, 1 ER, 2 BB, 2 K)
- Elected free agency at the end of the season

2018

- Went 9-5 with a 3.72 ERA in 32 games (27 starts) with Seattle...162.0 IP, 151 H, 74 R, 67 ER, 40 BB, 130 K
- Set MLB career highs in wins, starts, innings and strikeouts
- Had a scoreless streak of 19.0 innings from August 25-September 12 which was the longest by a Mariners starter and the 2nd-longest by a Mariners pitcher in the season
- In 6 starts in May, went 1-0 with a 1.72 ERA (31.1 IP/6 ER) with 23 strikeouts
- Matched a career-high with 10 strikeouts on July 20 vs. Chicago-AL
- Signed as a free agent by Seattle on March 25 and signed a one-year extension at the end of the season

2017

- Went 5-2 with a 4.50 ERA in 50 games (no starts) with Pittsburgh...68.0 IP, 64 H, 35 R, 34 ER, 17 BB, 54 K
- Spent full season on a Major League roster for the 1st time in his career
- Placed on the disabled list from August 18-31 with a left quad strain
- Also was 1st full season as a reliever

2016

- Went 4-0 with a 3.77 ERA in 19 games (8 starts) with Seattle and Pittsburgh...62.0 IP, 59 H, 30 R, 26 ER, 11 BB, 51 K
- Went 7-2 with a 1.71 ERA in 14 games (14 starts) with Triple-A Buffalo...89.2 IP, 84 H, 20 R, 17 ER, 21 BB, 85 K
- Named MiLB International League Player of the Month in May after going 3-0 with a 0.70 ERA in 6 games (6 starts)...38.1 IP, 39 H, 5 R, 3 ER, 9 BB, 36 K
- Began season with the Blue Jays organization before being traded to Seattle for a Player To Be Named Later on June 22
- Earned 1st MLB save on July 23 at Toronto (3.0 IP, 4 H, 3 ER, 2 HR, 2 K)
- Acquired by Pittsburgh in exchange for a Player To Be Named Later on September 13

2015

- Went 2-5 with a 4.23 ERA in 8 games (8 starts) with Seibu Lions in Japan...44.2 IPO, 42 H, 26 R, 21 ER, 18 BB, 26 K
- Signed a minor league contract with Toronto on December 12 after the season

Wade LeBlanc Continued on page 76



Wade LeBlanc Continued

2014

- Went 1-1 with a 3.94 ERA in 11 games (3 starts) with New York-AL and Los Angeles-AL...29.2 IP, 27 H, 13 R, 13 ER, 7 BB, 21 K
- Went 10-4 with a 4.43 ERA in 22 games (22 starts) with Triple-A Salt Lake...128.0 IP, 143 H, 68 R, 63 ER, 42 BB, 119 K
- Began season with Salt Lake before making his Angels debut on May 30 at Oakland
- Placed on waivers and claimed by New York-AL on June 3
- Played one game with the Yankees before being designated for assignment and returned to Los Angeles-AL for the rest of the season

2013

- \bullet Went 1-5 with a 5.40 ERA in 17 games (7 starts) with Houston and Miami...55.0 IP, 72 H, 40 R, 33 ER, 20 BB, 33 K
- Went 3-1 with a 4.71 ERA in 19 games (7 starts) with Triple-A Oklahoma City...49.2 IP, 55 H, 26 R, 26 ER, 16 BB, 47 K
- · Made his 1st Opening Day roster with Miami
- Claimed off waivers by Houston on June 9

2012

- Went 2-5 with a 3.67 ERA in 25 games (9 starts) with Miami...68.2 IP, 71 H, 30 R, 28 ER, 19 BB, 43 K
- Went 5-5 with a 3.74 ERA in 16 games (16 starts) with Triple-A New Orleans...98.2 IP, 91 H, 43 R, 41 ER, 28 BB, 51 K
- Named Pacific Coast League Pitcher of the Week for May 14-20 (1-0, 16.0 IP, 7 H, 3 ER, 2 BB, 19 K)
- Struck out a career-high 12 batters on May 14 vs. Las Vegas

2011

- Went 5-6 with a 4.63 ERA in 14 games (14 starts) with San Diego...79.2 IP, 84 H, 42 R, 41 ER, 28 BB, 51 K
- Went 9-1 with a 4.30 ERA in 17 games (17 starts) with Triple-A Tucson...106.2 IP, 108 H, 54 R, 51 ER, 28 BB, 92 K
- Name the Pacific Coast League Pitcher of the Week from June 27-July 3
- Pitched a MLB career-high 8.0 innings on April 24 vs. Philadelphia (9 H, 3 ER, 4 BB, 2 K)
- Acquired by Miami in exchange for C John Baker on November 22

2010

- Went 8-12 with a 4.25 ERA in 26 games (25 starts) with San Diego...146.0 IP, 157 H, 69 R, 69 ER, 51 BB,
 110 K
- Went 0-1 with a 7.20 ERA in 2 games (2 starts) with Triple-A Portland...10.0 IP, 13 H, 8 R, 8 ER, 1 BB, 15 K
- Began season with Portland before being recalled on April 18
- Posted a then career-best 20.1 scoreless inning streak from April 18-May 4
- Picked off 8 base runners which tied for the 2nd-most in the Majors

2009

- Went 3-1 with a 3.69 ERA in 9 games (9 starts) with San Diego...46.1 IP, 35 H, 19 R, 19 ER, 19 BB, 30 K
- Went 4-9 with a 3.87 ERA in 24 games (20 starts) with Triple-A Portland...121.0 IP, 109 H, 54 R, 52 ER, 31 BB, 95 K
- Named the Pacific Coast League Pitcher of the Week from August 17-23

2008

- Went 1-3 with an 8.02 ERA in 5 games (4 starts) with San Diego...21.1 IP, 29 H, 19 R, 19 ER, 15 BB, 14 K
- Went 11-9 with a 5.32 ERA in 26 games (25 starts) with Triple-A Portland...138.2 IP, 136 H, 85 R, 82 ER, 42 BB, 139 K
- Named the Pacific Coast League Pitcher of the Week from May 26-June 1 (2-0, 10.0 IP, 3 H, 1 ER, 13 K) and from July 28-August 3 (2-0, 13.0 IP, 4 H, 17 K)
- Made MLB debut on September 3 at Los Angeles-NL (L, 4.0 IP, 8 H, 5 ER, 2 HR, 3 BB, 1 K)
- Earned his 1st MLB win on September 15 at Colorado (6.0 IP, 7 H, 4 ER, 3 BB, 6 K)
 Ranked 2nd in the Pacific Coast League in strikeouts and tied for 3rd in wins

2007

- Went 13-8 with a 2.95 ERA in 28 games (27 starts) with Double-A San Antonio and Advanced-A Lake Elsinore...149.1 IP, 120 H, 54 R, 49 ER, 36 BB, 145 K
- · Named a California League Mid-Season All-Star
- Named the Padres Minor League Pitcher of the Month for August (3-1, 27.0 IP, 8 ER, 29 K)
- Named the California League Pitcher of the Week from April 30-May 6 and May 21-27
- Led all Padres minor leaguers in strikeouts
- Earned the win for San Antonio in a Texas League postseason game on September 7 (6.0 IP, 10 K)

Wade LeBlanc Continued on page 77



Wade LeBlanc Continued

2006

- Went 5-1 with a 3.02 ERA in 14 games (10 starts) with Single-A Fort Wayne and Short-Season Eugene...53.2 IP, 50 H, 18 R, 18 ER, 16 BB, 47 K
- Began professional career with a win in relief on June 29 at Vancouver

SINGLE-GAME CAREER BESTS

Innings: 9.0 - 5/25/12 w/ New Orleans vs. Omaha Strikeouts: 12 – 5/4/12 w/ New Orleans vs. Las Vegas 10+ K Games: 11, Last – 7/20/18 w/ Seattle vs. Chicago-AL

Walks: 5 (5x), Last - 8/30/14 w/ Salt Lake at El Paso

Shutouts: None

Complete Games: 1 – 4/25/14 w/ Salt Lake at Reno (5 IP)

Hits: 14 - 5/28/11 w/ Tucson vs. Salt Lake

Runs: 9 (4x), Last – 7/9/13 w/ Oklahoma City at Round Rock

HR: 4 (2x), Last – 8/16/19 w/ Seattle at Toronto

Winning Streak: 8 Games – 6/14/16 – 5/21/17 w/ Buffalo, Seattle and Pittsburgh

Losing Streak: 8 Games – 8/22/12 – 5/6/13 w/ Miami

10+ STRIKEOUT GAMES

12 - 5/14/12 w/ New Orleans vs. Las Vegas

11 - 6/14/16 w/ Buffalo vs. Durham

11 - 7/17/14 w/ Salt Lake vs. Las Vegas

11 - 8/2/08 w/ Portland vs. Albuquerque 11 – 4/7/08 w/ Portland vs. Sacramento

10 - 7/20/18 w/ Seattle vs. Chicago-AL

10 – 9/23/11 w/ San Diego vs. Los Angeles-NL

10 – 8/27/07 w/ San Antonio vs. Corpus Christi

10 – 6/11/07 w/ Lake Elsinore at Rancho Cucamonga 10 - 6/1/07 w/ Lake Elsinore at Inland Empire

10 - 5/5/07 w/ Lake Elsinore at Stockton

JOSH LINDBLOM • RHP



BATS: Right THROWS: Right HEIGHT: 6-3 WEIGHT: 241

BORN: June 15, 1987 in Lafayette, IN

RESIDES: Lafayette, IN

OPENING DAY AGE: 34 MLB SERVICE: 3.037 ACQUIRED: Signed as a free agent by Milwaukee on

December 16, 2019

PERSONAL

- Joshua William Lindblom (lind-bloom)
- 15th professional season; 3rd with Milwaukee
- · Originally drafted by Houston in the 3rd round of the First-Year Player Draft in 2005 but did not sign
- Drafted by Los Angeles-NL in the 2nd round of the Attended the University of Tennessee in 2006 First-Year Player Draft in 2009
- Signed by Dodgers scout Chet Sergo

DID YOU KNOW?

- · Last name is pronounced lind-bloom
- Created the Josh Lindblom Foundation in 2012 to promote awareness and raise funds for families and children in need
- Has funded mission trips to Amman, Jordan through Riley Hospital for Children (IN), in which open heart surgeries are performed during these trips on Syrian refugee children by Dr. Mark Turrentine, the same surgeon who performed open heart surgeries on Lindblom's youngest child, Monroe, in 2016 and 2018
- · Was a non-roster invitee to Milwaukee's Major League spring training

HIGH SCHOOL/COLLEGE

- · Graduated from William Henry Harrison (IN) High
- · Named Baseball America's top overall prospect in Indiana during his senior year of high school
- Transferred and attended Purdue University in 2007
- Played for the Cotuit Kettleers at the Cape Cod Baseball League in 2007, going 4-1 in 38.1 innings with a 4.46 ERA and a team-leading 47 strikeouts
- · Earned his bachelor's degree in Biblical Studies from Indiana Wesleyan University while playing in Korea
- · Earned his Master of Divinity degree from Grace School of Theology in 2021

CAREER STATISTICS

				$_{\mathcal{L}}A_{\mathbf{L}}$	KE	<u>CK</u>	<u>31</u>	<u>A1</u>	<u> 1311</u>	<u> </u>							
YEAR	CLUB	W-L	ERA	G	GS	CG	SH	SV	IP	Н	R	ER	HR	HB	BB	SO	WP
2008	Great Lakes	0-0	1.86	8	8	0	0	0	29.0	14	6	6	2	1	4	33	0
	Jacksonville	0-0	3.60	1	1	0	0	0	5.0	5	2	2	0	0	1	4	1
2009	Chattanooga	3-5	4.71	14	11	0	0	0	57.1	55	35	30	4	5	14	46	3
	Albuquerque	3-0	2.54	20	3	0	0	1	39.0	34	11	11	3	3	12	36	1
2010	Albuquerque	3-2	6.54	40	10	0	0	0	95.0	143	79	69	12	7	32	84	6
2011	Chattanooga	1-3	2.13	34	0	0	0	17	42.1	30	10	10	3	4	14	54	2
	LOS ANGELES-NI	.1-0	2.73	27	0	0	0	0	29.2	21	9	9	0	2	10	28	3
2012	LOS ANGELES-NI	.2-2	3.02	48	0	0	0	0	47.2	42	16	16	9	3	18	43	1
	PHILADELPHIA	1-3	4.63	26	0	0	0	1	23.1	19	15	12	4	1	17	27	1
2013	Round Rock	8-4	3.08	20	18	0	0	0	108.0	86	39	37	12	7	31	79	2
	TEXAS	1-3	5.46	8	5	0	0	0	31.1	35	19	19	4	0	11	21	2
2014	Sacramento	4-3	5.79	17	16	0	0	0	84.0	92	60	54	10	3	26	60	1
	OAKLAND	0-0	3.86	1	1	0	0	0	4.2	5	2	2	1	1	2	2	0
2015	Lotte (KBO)	13-11	3.56	32	32	2	2	0	210.0	196	86	83	28	12	52	180	12
2016	Lotte (KBO)	10-13	5.28	30	30	1	1	0	177.1	197	109	104	28	9	77	148	7
2017	Lotte (KBO)	5-3	3.72	12	12	0	0	0	72.2	66	31	30	10	2	18	76	3
	Indianapolis	0-2	4.06	17	4	0	0	0	37.2	37	17	17	5	3	8	33	1
	PITTSBURGH	0-0	7.84	4	0	0	0	0	10.1	18	9	9	0	0	3	10	0
2018	Doosan (KBO)	15-4	2.88	26	26	0	0	0	168.2	142	56	54	16	8	38	157	10
2019	Doosan (KBO)	20-3	2.50	30	30	0	0	0	194.2	165	57	54	13	6	29	189	7
2020	MILWAUKEE	2-4	5.16	12	10	0	0	0	45.1	42	26	26	6	3	16	52	2
2021	MILWAUKEE	0-0	9.72	8	0	0	0	0	16.2	23	18	18	5	3	10	17	3
	Nashville	5-4	3.10	22	20	0	0	0	104.2	102	38	36	10	2	26	117	6
Major	League Totals	7-12	4.78	134		0	0	1	209.0	205	114	111	29	13	87	200	12
	League Totals	23-15	4.30	136	71	0	0	1	468.1	494	244	224	52	25	135	409	17
Foreign	n League Totals	63-34	3.55	130	130	3	1	0	823.1	766	339	325	95	37	214	750	39

Josh Lindblom Continued on page 79



2021

- Went 0-0 with a 9.72 ERA in 8 games (no starts) with Milwaukee...16.2 IP, 23 H, 18 R, 18 ER, 10 BB, 17 K
- Went 5-4 with a 3.10 ERA in 22 games (20 starts) with Triple-A Nashville...104.2 IP, 102 H, 38 R, 36 ER, 26 BB, 117 K
- Named a MiLB.com Organization All-Star (Milwaukee)
- Finished 3rd among Milwaukee minor league pitchers in ERA and win percentage (.556)
- Tied for 3rd among Milwaukee minor league pitchers in starts and finished 4th in strikeouts and innings pitched
- Started season with Milwaukee and had a 10.97 ERA (13 ER in 10.2 IP) before being placed on the injured list with a right knee injury on April 24
- Was Nashville's Opening Day starter as he made 2 rehab appearances (4.1 IP, 3 H, 0 R, 4 K)
- Activated by Milwaukee on May 13 and was designated for assignment and sent to Nashville on May 28
- Struck out 12 Redbirds on August 20 at Memphis (W, 6.2 IP, 5 H, 3 R, 3 ER, 1 BB)
- In his 1st full month with Nashville, went 1-0 with a 0.89 ERA (2 ER in 20.1 IP) in 5 June games (4 starts)
- Notched 6 quality starts for the Sounds from July 15-August 26
- Posted a 2.42 ERA (14 ER in 52.0 IP) in 10 starts at First Horizon Park
- \bullet Went 1-2 with a 4.66 ERA in 4 games (3 starts) for Milwaukee in spring training (9.2 IP, 8 H, 7 R, 5 ER, 5 BB, 14 K)

2020

- \bullet Went 2-4 with a 5.16 ERA in 12 games (10 starts) with Milwaukee...45.1 IP, 42 H, 26 R, 26 ER, 16 BB, 52 K
- · Earned the Brewers Good Guy Award as voted on by members of the Milwaukee Chapter of the BBWAA
- Brewers went 5-5 in his starts
- Held opponents to a .244 batting average (righties hit .195)
- Recorded a Major League career-high 8 strikeouts in consecutive starts on August 11 vs. Minnesota (4.0 IP) and on August 16 at Chicago-NL (5.0 IP)
- Added 1st Major League win since 2013 on August 6 at Chicago-AL (5.0 IP, 4 H, 2 R, 2 ER, 1 BB, 7 K)
- Made 4 appearances with Milwaukee in spring training (10.0 IP, 9 H 6, R, 6 ER, 2 BB, 10 K)

2019

- Went 20-3 with a 2.50 ERA in 30 games (30 starts) with Doosan in the Korea Baseball Organization...
 194.2 IP, 165 H, 57 R, 54 ER, 29 BB, 189 K
- Was KBO Most Valuable Player in 2019, leading the league in wins, strikeouts, WHIP (1.00), opponent batting average (.226), and innings pitched
- Earned Choi Dong-Won Award (KBO Cy Young) for 2nd consecutive year
- Signed by Milwaukee as a free agent on December 16

2018

- Went 15-4 with a 2.88 ERA in 26 games (26 starts) with Doosan in the Korea Baseball Organization...168.2
 IP, 142 H, 56 R, 54 ER, 38 BB, 157 K
- Earned Choi Dong-Won Award (KBO Cy Young)
- Led the KBO in ERA, WHIP (1.07), and quality starts (21)

2017

- Went 0-0 with a 7.84 ERA in 4 games (no starts) with Pittsburgh...10.1 IP, 18 H, 9 R, 9 ER, 3 BB, 10 K
- Went 0-2 with a 4.06 ERA in 17 games (4 starts) with Triple-A Indianapolis...37.2 IP, 37 H, 17 R, 17 ER, 8 BB. 33 K
- Went 5-3 with a 3.84 ERA in 12 games (12 starts) with Lotte in the Korea Baseball Organization...72.2 IP, 66 H, 31 R, 30 ER, 18 BB, 76 K
- Began season with Indianapolis and made brief appearance with Pittsburgh from May 7-19
- Placed on the injured list from May 20-27 with left side discomfort
- Released by Pittsburgh on July 13 and finished year with Lotte
- Went 3-1 with a 4.22 ERA (5 ER in 10.2 IP) in 6 games (3 starts) in spring training

2016

- Went 10-13 with a 5.28 ERA in 30 games (30 starts) with Lotte in the Korea Baseball Organization...
 177.1 IP, 197 H, 109 R, 104 ER, 77 BB, 148 K
- Signed as a free agent by Pittsburgh on December 16

2015

 \bullet Went 13-11 with a 3.56 ERA in 32 games (32 starts) with Lotte in the Korea Baseball Organization... 210.0 IP, 196 H, 83 R, 83 ER, 52 BB, 180 K

2014

- \bullet Went 4-3 with a 5.79 ERA in 17 games (16 starts) with Triple-A Sacramento...84.0 IP, 92 H, 60 R, 54 ER, 26 BB, 60 K
- Made season's only Major League appearance for Oakland on April 2 vs. Cleveland (4.2 IP, 5 H, 2 R, 2 ER)
- Took losses in 3 consecutive starts from April 17-30 (19.0 IP, 21 H, 17 R, 12 ER, 15 K)

Josh Lindblom Continued on page 80



Josh Lindblom Continued

- Had 2 separate stints on the injured list (May 15-20, July 6-August 31)
- Pitched in 6 games (1 start) in spring training (15.2 IP, 16 H, 7 ER, 4 BB, 11 K)
- Claimed off waivers by Pittsburgh on December 8 and was released by Pirates on December 19

2013

- Went 1-3 with a 5.46 ERA in 8 games (5 starts) with Texas...31.1 IP, 35 H, 19 R, 19 ER, 11 BB, 21 K
- Went 8-4 with a 3.08 ERA in 20 games (18 starts) with Triple-A Round Rock...108.0 IP, 86 H, 39 R, 37 ER, 31 BB, 79 K
- Won 4 consecutive starts with Round Rock from April 14-May 1 (24.2 IP, 13 H, 4 R, 4 ER, 5 BB, 21 K)
- Tossed a career-high 8.0 innings on May 1 at Iowa (2 H, 0 R, 2 BB, 5 K)
- Made Texas debut on May 20 vs. Oakland (L, 4.2 IP, 7 H, 4 R, 4 ER, 2 BB, 4 K)
- Made 9 appearances with Texas in spring training (10.1 IP, 14 H, 7 R, 7 ER, 9 K)
- Traded to Oakland, along with OF Craig Gentry, by Texas for OF Michael Choice and INF Chris Bostick on December 3

2012

- Went 3-5 2ith a 3.55 ERA in 74 games (no starts) with Los Angeles-NL (48) and Philadelphia (26)...71.0 IP, 1 SV, 61 H, 31 R, 28 ER, 35 BB, 70 K
- Began the season with Los Angeles-NL and went 2-2 with a 3.02 ERA in 48 games
- Made his 1st Opening Day roster and earned the win in relief on Opening Day (April 5) at San Diego (2.0 IP, 1 K)
- Held opponents to a .232 batting average
- Stranded 15 of 26 inherited runners (57.7%)
- Allowed 1 earned run in 11 April games (13.2 IP, 6 H, 1 BB, 11 K, 0.73 WHIP)
- Traded to Philadelphia with RHP Ethan Martin and a player to be named later in exchange for OF Shane Victorino on July 31
- Went 1-3 with a 4.63 ERA in a 1 save in 26 games with Philadelphia
- Recorded his 1st Major League save on August 26 vs. Washington (1.2 IP, 0 H, 3 K)
- Traded to Texas with RHP Lisalverto Bonilla in exchange for INF Michael Young and cash on December 9

2011

- Went 1-0 with a 2.73 ERA in 27 games (no starts) with Los Angeles-NL...29.2 IP, 21 H, 9 R, 9 ER, 10 BB, 28 K
- \bullet Went 1-3 with a 2.13 ERA in 34 games (no starts) with Double-A Chattanooga...42.1 IP, 17 SV, 30 H, 10 R, 10 ER, 14 BB, 54 K
- Held opponents to a .212 average in the Majors and stranded 10 of 15 inherited runners
- Made Major League debut on June 1 vs. Colorado (1.0 IP, 2 H, 0 R)
- Picked up 1st Major League win on August 12 vs. Houston (1.0 IP, 0 R, 1 K)
- Held Southern League opponents to a .205 average

2010

- \bullet Went 3-2 with a 6.54 ERA in 40 games (10 starts) with Triple-A Albuquerque...95.0 IP, 143 H, 79 R, 69 ER, 32 BB, 84 K
- Made season's only quality start on April 20 at New Orleans (6.0 IP, 7 H, 2 ER, 7 K)
- Moved into the bullpen after May 29 and went 1-1 with a 5.93 ERA in 30 games (44.0 IP)

2009

- Went 6-5 with a 3.83 ERA in 34 games (14 starts) with Triple-A Albuquerque (20) and Double-A Chattanooga (14)...96.1 IP, 1 SV, 89 H, 46 R, 41 ER, 26 BB, 82 K
- Earned 1st professional win on April 11 at Birmingham (5.0 IP, 5 H, 1 R, 1 ER, 6 K)
- Assigned to Albuquerque on June 25 and went 3-0 with a 2.54 ERA for the Isotopes
- Took win in 1st Triple-A start on July 2 vs. Memphis (6.0 IP, 3 H, 1 ER, 3 BB, 4 K)
- Pitched in 1 Pacific Coast League postseason game on September 10 vs. Memphis (2.0 IP, 0 R)
- Made first 5 appearances with Los Angeles-NL in spring training (13.0 IP, 7 H, 2 R, 10 K)

2008

- Went 0-0 with a 2.12 ERA in 9 games (9 starts) with Single-A Great Lakes (8) and Double-A Jacksonville (1)...34.0 IP, 19 H, 8 R, 8 ER, 5 BB, 37 K
- Made professional debut on July 16 at Kane County (2.0 IP, 1 H, 0 R, 1 BB, 1 K)
- Pitched 5.0 hitless innings in a no decision on August 23 (5.0 IP, 0 R, 2 BB, 6 K)
- Promoted to Jacksonville on August 28 and allowed 2 runs over 5.0 innings at Montgomery

Josh Lindblom Continued on page 81



Josh Lindblom Continued

SINGLE-GAME CAREER BESTS

Innings: 8.0 – 5/1/13 w/ Round Rock at Iowa Strikeouts: 12 – 8/20/21 w/ Nashville at Memphis 10+ K Games: 1 – 8/20/21 w/ Nashville at Memphis Walks: 6 - 5/17/10 w/ Albuquerque at Salt Lake

Shutouts: None

Complete Games: None

Hits: 12 – 5/24/10 w/ Albuquerque vs. Reno Runs: 8 (4x), Last – 4/23/21 w/ Milwaukee at Chicago-NL HR: 3 (3x), Last – 9/2/21 w/ Nashville at Louisville

Winning Streak: 4 Games – 4/14 – 5/1/13 w/ Round Rock Losing Streak: 3 Games (4x), Last – 8/22 – 9/1/20 w/ Milwaukee



TRISTEN LUTZ • OF



BATS: Right THROWS: Right HEIGHT: 6-3 WEIGHT: 214

BORN: August 22, 1998 in Arlington, TX

RESIDES: Arlington, TX

OPENING DAY AGE: 22 MLB SERVICE: 0.000

ACQUIRED: Drafted by Milwaukee in the Competitive Balance A (34th overall) Round of the 2017 First-Year Player

Draft

PERSONAL

- Tristen Drew Lutz
- 5th professional season; all with Milwaukee Signed by Brewers scout KJ Hendricks

DID YOU KNOW?

• Enters the 2022 season as the #34 prospect in the organization according to Baseball America

HIGH SCHOOL/COLLEGE

- · Graduated from James Martin (TX) High School
- Hit .432 (41-for-95) with 10 home runs during his senior year and was named All-District all 4 years
- Played for the Texas Rangers Area Code Team
- · Was committed to the University of Texas prior to being drafted by Milwaukee

CAREER STATISTICS

				<u> </u>	1111		O III	1110	<u> </u>	<u>,,,,,,,,,,,,,,,,,,,,,,,,,,,,,,,,,,,,,</u>						
YEAF	R CLUB	AVG	G	AB	R	Н	2B	3B	HR	RBI	BB	SO	SB	CS	OBP	SLG
2017	AZL Brewers	.279	16	68	12	19	4	3	3	11	4	21	1	0	.347	.559
	Helena	.333	24	93	23	31	1	1	6	16	12	21	2	4	.432	.559
2018	Wisconsin	.245	119	444	63	109	33	3	13	63	46	139	9	3	.321	.421
2019	Carolina	.255	112	420	62	107	24	3	13	54	46	137	3	2	.335	.419
2021	Biloxi	.217	64	240	25	52	12	1	7	31	20	86	2	5	.291	.363
Minor	League Totals	.251	335	1265	185	318	74	11	42	175	128	404	17	14	.330	.427
2021																

- Played in 64 games with Double-A Biloxi and hit .217 (52-for-240) with 25 runs, 12 doubles, 1 triple, 7 home runs, 31 RBI, 20 walks, 86 strikeouts, and 2 stolen bases
- Made Double-A debut on May 5 at Birmingham (3-for-8 combined in doubleheader)
- Finished a triple shy of the cycle on June 6 at Montgomery (season-best 4 RBI) and June 17 at Rocket City
- Had a .330 on-base percentage through his first 22 games of the season
- Went 0-for-4 with 1 walk in spring training
- Ended the season as Milwaukee's 23-best prospect according to Baseball America and the 27th-best prospect according to MLB Pipeline

2020

- Did not play affiliated baseball in 2020 due to the pandemic
- Spent time at the Milwaukee Brewers Alternate Training Site in Appleton, Wisconsin
- Entered the 2020 season as the 2nd-best prospect in the organization according to Baseball America

2019

- Played in 112 games with Advanced-A Carolina and hit .255 (107-for-420) with 62 runs, 24 doubles, 3 triples, 13 home runs, 54 RBI, 46 walks and 137 strikeouts
- Finished among Carolina League leaders in runs (T-6th), extra-base hits (T-6th, 40), total bases (8th, 176) and home runs (T-9th)
- Had 29 multi-hit games and 11 multi-RBI games
- Recorded a career-high 4 hits on August 1 v. Down East
- Finished his season by hitting .351 (20-for-57) with 7 runs, 4 doubles, 4 home runs and 10 RBI in 14 games in the month of August
- Entered the 2019 season as the 7th-best prospect in the organization according to Baseball America

- Played in 119 games with Single-A Wisconsin and hit .245 (109-for-444) with 63 runs, 33 doubles, 3 triples, 13 home runs, 63 RBI, 46 walks and 139 strikeouts
- Finished among Midwest League leaders in doubles (T-2nd), extra-base hits (3rd, 49) and RBI (T-9th)
- Had 30 multi-hit games and 13 multi-RBI games
- · Had a career-best 10-game hitting streak from June 12-26 when he hit .282 (11-for-39) with 6 runs, 5 doubles, 1 home run and 5 RBI
- Entered the 2018 season as the 8th-best prospect in the organization according to Baseball America

 Played in 40 games with Rookie-Level Helena and the AZL Brewers and hit .311 (50-for-161) with 35 runs, 5 doubles, 4 triples, 9 home runs, 27 RBI, 16 walks and 42 strikeouts

Tristen Lutz Continued on page 83



Tristen Lutz Continued

- Made professional debut and hit 2 home runs on July 10 at AZL White Sox
- Had a career-long 11 game hitting streak from July 25 to August 6
- Went 0-for-4 with 3 strikeouts in an Arizona League postseason game on September 3

SINGLE-GAME CAREER BESTS

Hits: 4 - 8/1/19 w/ Carolina v. Down East

RBI: 5 - 7/10/17 w/ AZL Brewers at AZL White Sox Runs: 4 (2x), Last - 5/11/19 w/ Carolina v. Myrtle Beach

HR: 2 (3x), Last - 6/4/19 w/ Carolina v. Frederick

GS: None

K: 4 (4x), Last - 5/22/21 w/ Biloxi at Tennessee BB: 3 (4x), Last - 7/7/19 w/ Carolina v. Lynchburg

SB: 2 - 8/25/18 w/ Wisconsin at Clinton

Hit Streak: 10 Games - 6/12 - 6/26/18 w/ Wisconsin

SOUND BYTES

The smallest crowd to watch a Sounds games occurred on April 18, 1983, when Orlando visited Greer Stadium along with only 419 fans. Those who did attend were brave souls - the temperature at game time was a frigid 36 degrees.

MARK MATHIAS • INF/OF



BATS: Right THROWS: Right HEIGHT: 6-1 WEIGHT: 207

BORN: August 2, 1994 in Anta Clara, CA

RESIDES: Austin, TX

OPENING DAY AGE: 26 MLB SERVICE: 0.081 ACQUIRED: By Milwaukee in a trade with Cleveland for

Andres Melendez on November 20, 2019

PERSONAL

- · Mark Andrew Mathias
- 8th professional season; 3rd with Milwaukee
 Drafted by Cleveland in the 3rd Round of the 2015
 First-Year Player Draft
- Signed by Guardians scout Carlos Muñiz

DID YOU KNOW?

- Played on the USA Baseball Collegiate National Team during the summer following his sophomore year
- Was a non-roster invitee to Milwaukee's Major League spring training

HIGH SCHOOL/COLLEGE

- Graduated from Irvington (CA) High Schcool
- Attended Cal Poly San Luis Obispo from 2013-15
- Named Big West Conference Field Player of the Year and Second-Team All-American as a sophomore
- Won the Big West batting title in 2014 when he hit .386
- Named First-Team Big West as a sophomore and junior

CAREER STATISTICS

YEAF	RCLUB	AVG	G	AB	R	Η	2B	3B	HR	RBI	BB	SO	SB	CS	OBP	SLG
2015	Mahoning Valley	.282	67	245	38	69	19	3	2	32	35	36	5	4	.382	.408
2016	Lynchburg	.274	115	427	70	117	39	1	5	60	48	87	9	1	.359	.405
	Akron	.067	5	15	1	1	1	0	0	1	1	6	0	0	.125	.133
2017	Akron	.212	35	104	17	22	5	1	1	13	13	34	4	0	.328	.308
2018	Akron	.232	117	397	65	92	25	3	8	45	59	94	11	2	.338	.370
2019	Columbus	.269	115	412	62	111	31	2	12	59	51	91	13	2	.355	.442
2020	MILWAUKEE	.278	16	36	2	10	3	0	0	4	0	7	1	0	.278	.361
2021	MILWAUKEE	DNP	- IN	JUREI)											
Major	League Totals	.278	16	36	2	10	3	0	0	4	0	7	1	0	.278	.361
Minor	League Totals	.258	454	1600	253	412	120	10	28	210	207	348	42	9	.352	.398

2021

- Was placed on the 60-day injured list on March 16 and underwent season-ending shoulder surgery
- Was sent outright to Nashville on November 19

2020

- Played in 16 games with Milwaukee and hit .278 (10-for-36) with 2 runs, 3 doubles, 4 RBI and 7 strikeouts
- Began the season at Milwaukee's Alternate Training Site in Appleton, Wisconsin and was recalled for the first time on August 3
- Made his Major League debut on August 4 v. Chicago-AL
- Collected his first Major League hit on August 5 at Chicago-AL, a single off Dallas Keuchel...Joined Geoff Jenkins (1998 off Orel Hershiser) as the only players in Milwaukee franchise history to collect their 1st hit off a former Cy Young Award winner
- Had 3 multi-hit games and 2 multi-RBI games

2019

- Played in 115 games with Triple-A Columbus and hit .269 (111-for-412) with 62 runs, 31 doubles, 2 triples, 12 home runs, 59 RBI, 51 walks and 91 strikeouts
- Finished with the 5th-most doubles in the International League
- Had 33 multi-hit games and 15 multi-RBI games
- Hit .358 (29-for-81) with 11 runs, 7 doubles, 5 home runs, 10 RBI in 20 games in the month of May
- Matched a career-high with 6 RBI on April 19 at Toledo
- Traded by Cleveland to Milwaukee for catcher Andres Melendez on November 20

2018

- Played in 117 games with Double-A Akron and hit .232 (92-for-397) with 65 runs, 25 doubles, 3 triples, 8 home runs, 45 RBI, 59 walks and 94 strikeouts
- Named a MiLB.com Organization All-Star (Cleveland)
- Had 26 multi-hit games and 10 multi-RBI games
- Finished with the 5th-most walks in the Eastern League

Mark Mathias Continued on page 85



Mark Mathias Continued

2017

- Played in 35 games with Double-A Akron and hit .212 (22-for-104) with 17 runs, 5 doubles, 1 triple, 1 home run, 13 RBI, 13 walks and 34 strikeouts
- Had 4 multi-hit games and 2 multi-RBI games
- Missed most of the season with left shoulder injuries after suffering a dislocated shoulder in a Spring Training game...did not play after July 3

2016

- Played in 120 games with Double-A Akron (5) and Advanced-A Lynchburg (115) and hit .267 (118-for-442) with 71 runs, 40 doubles, 1 triple, 5 home runs, 61 RBI, 49 walks and 93 strikeouts
- Named a MiLB.com Organization All-Star (Cleveland)
- Named a Carolina League Post-Season All-Star
- Spent the majority of the season with Lynchburg prior to being promoted to Akron on August 21
- Finished among Carolina League leaders in doubles (3rd, 39) OBP (4th, .359), runs (9th, 70), batting average (10th, .274) and OPS (10th, .764)
- Had 34 multi-hit games and 14 multi-RBI games
- Had a 14-game hitting streak from July 5-22 and hit .473 (26-for-55) with 17 runs, 11 doubles, 2 home runs and 18 RBI

2015

- Played in 67 games with Short-Season Mahoning Valley and hit .282 (69-for-245) with 38 runs, 19 doubles, 3 triples, 2 home runs, 32 RBI, 35 walks and 36 strikeouts
- Had 18 multi-hit games and 5 multi-RBI games
- Had an 11-game hitting streak from July 17-31 and hit .400 (20-for-50) with 8 runs, 3 doubles, 2 triples, 1 home run and 7 RBI

SINGLE-GAME CAREER BESTS

Hits: 4 (3x), Last - 5/14/19 w/ Columbus at Pawtucket RBI: 6 (2x), Last - 4/19/19 w/ Columbus at Toledo Runs: 3 (7x), Last - 6/24/19 w/ Columbus v. Toledo HR: 1 (28x), Last - 9/2/19 w/ Columbus at Toledo GS: 1 - 7/1/18 w/ Akron v. Altoona K: 4 (2x), Last - 5/9/17 w/ Akron v. Trenton

BB: 3 (5x), Last - 8/11/19 w/ Columbus v. Buffalo SB: 2 (2x), Last - 7/18/18 w/ Akron v. Richmond

Hit Streak: 14 Games - 7/5 - 7/22/16 w/ Lynchburg

J.C. MEJIA • RHP



THROWS: Right HEIGHT: 6-5 WEIGHT: 240 **BATS**: Right

BORN: August 26, 1996 in Gaspar Hernandez, DR

RESIDES: Gaspar Hernandez, DR

OPENING DAY AGE: 25 MLB SERVICE: 0.101 ACQUIRED: Signed as a free agent by Milwaukee on

November 22, 2021

PERSONAL

- · Jean Carlos Mejia
- 8th professional season; 1st with Milwaukee
- Originally signed by Cleveland as a non-drafted free Indians in local pickup games agent on November 29, 2013

DID YOU KNOW?

- · Is married and wife's name is Yalimar Rivera
- · Grew up an Indians fan and always chose to be the
- First player from his pueblo (Gaspar Hernandez) to make a 40-man roster

CAREER STATISTICS

YEAR	CLUB	W-L	ERA	G	GS	CG	SH	SV	IP	Η	R	ER	HR	HB	BB	SO	WP
2014	DSL Indians	3-0	2.70	16	0	0	0	1	33.1	22	14	10	0	3	15	29	6
2015	DSL Indians	4-3	1.37	19	0	0	0	1	39.1	30	17	6	1	4	12	25	7
2016	DSL Indians	2-4	3.48	17	1	0	0	5	33.2	33	21	13	0	3	5	22	3
2017	AZL Indians	1-0	3.14	10	0	0	0	6	14.1	13	6	5	0	0	5	19	2
	Mahoning Valley	1-0	0.00	11	0	0	0	3	22.2	6	0	0	0	2	5	31	5
2018	Lake County	4-8	3.13	17	15	0	0	0	92.0	84	41	32	3	3	20	97	7
	Lynchburg	0-1	6.00	1	1	0	0	0	6.0	5	4	4	0	0	1	3	0
2019	Lynchburg	3-1	4.09	8	8	0	0	0	33.0	28	16	15	0	1	9	36	5
2021	Columus	1-3	6.75	10	6	0	0	0	25.1	24	19	19	8	3	16	27	2
	CLEVELAND	1-7	8.25	17	11	0	0	0	52.1	60	48	48	13	3	24	47	2
Major I	League Totals	1-7	8.25	17	11	0	0	0	52.1	60	48	48	13	3	24	47	2
Minor 1	League Totals	19-20	3.12	109	31	0	0	16	299.2	245	138	104	12	19	88	289	37

2021

- Went 1-7 with an 8.25 ERA in 17 games (11 starts) with Cleveland...52.1 IP, 60 H, 48 R, 48 ER, 24 BB,
- Went 1-3 with a 6.75 ERA in 10 games (6 starts) with Triple-A Columbus...25.1 IP, 24 H, 19 R, 19 ER,
- Made Major League debut in relief on May 21 vs. Minnesota (2.1 IP, 1 H, 0 R, 5 K)
- Earned 1st Major League win in next outing on May 24 at Detroit (1.0 IP, 0 H, 0 R, 1 K)
- Made 1st Major League start on June 4 at Baltimore (3.0 IP, 2 H, 0 R, 1 BB, 2 K)
- Lost 5 consecutive starts from July 1-July 24 (4 with Cleveland, 1 with Columbus)
- Allowed a career-high 8 runs (all earned) on August 4 at Toronto (7 H, 1 HR, 4 BB)
 Finished season in bullpen and allowed just 2 ER in 9.1 IP in final 7 appearances (5 with Cleveland, 2 with Columbus)
- Posted a 1.50 ERA (3 ER in 18.0 IP) in 15 outings with Licey in the Dominican Winter League
- Made 1 appearance for Cleveland in spring training (1.0 IP, 2 K)

- Spent the season at Cleveland's Alternate Training Site in Eastlake, Ohio
- Posted a 5.40 ERA in 4 games (1 start) in spring training (5.0 IP, 4 H, 3 R, 3 ER, 3 BB, 7 K)
- Recorded a 1.64 ERA in 4 games (2 starts) for Licey in the Dominican Winter League (11.0 IP, 10 H, 2 ER, 9 K)

- Went 3-1 with a 4.09 ERA in 8 games (8 starts) with Advanced-A Lynchburg...33.0 IP, 28 H, 16 R, 15 ER, 9 BB, 36 K
- Limited due to pelvic and core-muscle injuries which ended his campaign on June 7
- Also spent April 17-May 14 on injured list with hip strain
- Had season-ending surgery in Cleveland on June 24 to repair a sports hernia
- Did not allow a run over his last 2 starts (7.0 IP)
- Went 2-0 with a 2.25 ERA in April (3 GS, 16.0 ÍP, 9 H, 4 ER, 21 K)
- Held righties to a 177 average (14-for-79) with a 441 OPS allowed
- Made 2 appearances with Cleveland in spring training (2.0 IP, 2 H, 2 R, 2 ER, 1 BB, 2 K)

J.C. Mejia Continued on page 87



2018

- Went 4-8 with a 3.13 ERA in 17 games (15 starts) with Single-A Lake County...92.0 IP, 84 H, 41 R, 32 ER,
- Struck out 10 batters in back-to-back starts (July 25 at West Michigan, July 30 vs. Great Lakes)
- Was out with right elbow inflammation from April 19-June 6
- Totaled 7 quality starts with 5 games of 7 or more strikeouts
- Promoted to Advanced-A Lynchburg on September 1 for final regular season start (L, 6.0 IP, 4 ER, 3 K)
- Made 1 Carolina League postseason start on September 6 (L, 4.0 IP, 6 H, 3 ER, 3 K)

2017

- Went 2-0 with a 1.22 ERA in 21 games (no starts) with Short Season-A Mahoning Valley (11) and Rookie-Level AZL Indians (10)...37.0 IP, 9 SV, 19 H, 6 R, 5 ER, 10 BB, 50 K, 0.78 WHIP
- Led the AZL Indians and finished 3rd in the Arizona League with 6 saves (in 6 save opportunities)
- Made 11 scoreless appearances for Mahoning Valley
- Struck out 7 batters over 4.0 innings on June 24 vs. AZL Reds

- Went 2-4 with a 3.48 ERA in 17 games (1 start) with DSL Indians...33.2 IP, 5 SV, 33 H, 21 R, 13 ER, 5 BB, 22 K
- Made first professional start on August 2 (game 2) vs. DSL Pirates (2.1 IP, 2 H, 3 R, 1 ER, 2 K)
- Posted a 1.66 ERA in 10 DSL Indians home games (4 ER in 21.2 IP)

- Went 4-3 with a 1.37 ERA in 19 games (no starts) with DSL Indians...39.1 IP, 1 SV, 30 H, 17 R, 6 ER, 12
- Ended season with 5-straight scoreless appearances (12.2 IP, 6 H, 4 BB, 12 K)

2014

- Went 3-0 with a 2.70 ERA in 16 games (no starts) with DSL Indians...33.1 IP, 22 H, 14 R, 10 ER, 15 BB, 29
- Made professional debut on June 17 vs. DSL Royals (2.0 IP, 3 H, 1 R, 0 ER, 2 BB, 3 K)

SINGLE-GAME CAREER BESTS

Innings: 7.0 (5x), Last – 8/20/18 w/ Lake County vs. West Michigan Strikeouts: 10 (2x), Last – 7/30/18 w/ Lake County vs. Great Lakes 10+ K Games: 2, Last – 7/30/18 w/ Lake County vs. Great Lakes

Walks: 4 (5x), Last - 8/22/21 w/ Columbus at Omaha

Shutouts: None

Complete Games: None

Hits: 12 - 8/25/18 w/ Lake County at Bowling Green

Runs: 8 – 8/4/21 w/ Cleveland at Toronto HR: 4-7/13/21 w/ Columbus at St. Paul

Winning Streak: 4 Games – 7/3/14 – 6/1/15 w/ DSL Indians

Losing Streak: 10 Games – 6/9 – 8/22/21 w/ Cleveland and Columbus

HOBY MILNER • LHP



BATS: Left THROWS: Left **HEIGHT**: 6-3 **WEIGHT**: 175

BORN: January 13, 1991 in Dallas, TX

RESIDES: Forth Worth, TX

OPENING DAY AGE: 30 MLB SERVICE: 2.068 ACQUIRED: Signed as a free agent by Milwaukee on

December 17, 2020

PERSONAL

- · Hoby Trey Milner
- · 11th professional season; 2nd with Milwaukee
- · Originally drafted by Washington in the 44th round of the 2009 MLB Draft but did not sign
- Drafted by Philadelphia in the 7th round of the 2012 MLB Draft
- · Signed by Phillies scout Steve Cohen

DID YOU KNOW?

- · His father, Brian, was drafted by Toronto in the 7th round of the 1978 MLB Draft and became the first catcher to bypass the minor leagues and play in the majors since the first amateur draft was held in 1965... • Went 17-9 with a 2.44 ERA in 84 career appearances his father later coached in the Yankees organization from 1991-95 and was a scout for the Cubs from 1996-07
- His name was inspired by a character named "Hobie" on the television show Baywatch

HIGH SCHOOL/COLLEGE • Graduated from Paschal (TX) High School

- Garnered multiple All-State honors both as a pitcher and outfielder as a senior when he went 9-2 and hit .559 with 6 home runs...also named co-MVP in District 4-5A
- · Named Honorable Mention All-State and Second Team Louisville Slugger High School All-American as a junior when he went 6-1 with a 0.77 ERA
- Named Co-MVP in District 4-5A as a junior and District 4-5A Sophomore of the Year
- · Attended the University of Texas at Austin from
- in his college career
- Named All-Big 12 Second Team as a junior and garnered multiple academic awards throughout his career

CAREER STATISTICS

							01.		1311	<u> </u>							
YEAR	CLUB	W-L	ERA	G	GS	CG	SH	SV	IP	Н	R	ER	HR	HB	BB	SO	WP
2012	Williamsport	1-0	1.59	2	1	0	0	0	5.2	2	1	1	0	2	2	7	0
	Lakewood	6-3	2.59	12	12	0	0	0	62.2	52	21	18	6	1	22	47	4
2013	Clearwater	12-7	3.83	26	25	0	0	0	143.1	147	62	61	11	6	39	108	6
2014	Reading	10-6	4.21	25	25	1	1	0	143.1	146	72	67	25	1	56	86	0
2015	Clearwater	0-0	0.00	1	1	0	0	0	3.0	2	0	0	0	0	0	1	0
	Reading	2-1	3.69	29	2	9	9	9	61.0	61	26	25	6	1	17	40	4
2016	Reading	5-3	1.84	38	0	0	0	5	49.0	41	12	10	3	4	12	54	2
	Lehigh Valley	0-1	4.50	11	0	0	0	1	16.0	16	8	8	2	0	3	22	0
2017	Lehigh Valley	1-2	2.60	22	0	0	0	0	27.2	24	8	8	1	2	4	27	1
	PHIĽADEĽPHIA	0-0	2.01	37	0	0	0	0	31.1	30	7	7	2	4	16	22	0
2018	Lehigh Valley	0-0	2.39	25	0	0	0	0	26.1	21	7	7	2	2	14	28	3
	Durham	1-0	3.77	15	1	0	0	2	14.1	14	9	6	1	3	3	21	0
	TAMPA BAY	0-0	6.75	4	0	0	0	0	2.2	3	4	2	2	0	2	4	0
	PHILADELPHIA	0-0	7.71	10	0	0	0	0	4.2	6	4	4	1	1	3	4	0
2019	Durham	3-3	3.06	50	0	0	0	12	61.2	47	25	21	7	2	13	89	2
	TAMPA BAY	0-0	7.36	4	0	0	0	0	3.2	4	3	3	0	1	1	3	0
2020	LOS ANGELES-AI	L0-0	8.10	19	0	0	0	0	13.1	13	12	12	5	1	6	13	0
2021	Nashville	1-1	1.69	30	0	0	0	5	32.0	19	6	6	2	2	2	48	1
	MILWAUKEE	0-0	5.40	19	0	0	0	0	21.2	30	15	13	8	2	3	30	0
Major :	League Totals	0-0	4.77	93	0	0	0	0	77.1	86	45	41	18	9	31	76	0
Minor	League Totals	42-27	3.32	286	67	1	1	25	646.0	592	257	238	66	26	187	578	23

2021

- Went 0-0 with a 5.40 ERA in 19 games with Milwaukee...21.2 IP, 30 H, 15 R, 13 ER, 3 BB, 30 K
- Went 1-1 with a 1.69 ERA in 30 games with Nashville...32.0 IP, 19 H, 6 R, 6 ER, 2 BB, 48 K
- · Began the season on Nashville's Opening Day roster...was recalled/optioned from Milwaukee several times throughout the season
- Led the team and finished tied for 4th among Triple-A East league leaders with 8 holds
- Converted 5-of-6 save opportunities with Nashville
- Did not allow a run until his 16th appearance of the season on July 17 vs. Louisville (14.1 IP scoreless
- Posted a 1.35 ERA (13.1 IP/2 ER) on the road and a 1.93 ERA (18.2 IP/4 ER) at First Horizon Park
- Limited batters to a .168 (19-for-113) batting average with Nashville
- Finished with a 24.0/1.0 strikeout-to-walk ratio with Nashville

Hoby Milner Continued on page 89



Hoby Milner Continued

2020

- Went 0-0 with an 8.10 ERA in 19 games with Los Angeles-AL...13.1 IP, 13 H, 12 R, 12 ER, 6 BB, 13 K
- Made the Opening Day roster for Los Angeles-AL, the second Major League Opening Day roster in his career
- Missed over a week of action on the injured list from August 26-September 8 with back spasms

2019

- Went 0-0 with a 7.36 ERA in 4 games with Tampa Bay...3.2 IP, 4 H, 3 R, 3 ER, 1 BB, 3 K
- Went 3-3 with a 3.06 ERA in 50 games with Triple-A Durham...61.2 IP, 47 H, 25 R, 21 ER, 13 BB, 89 K
- \bullet Began the season with Durham and pitched in 47 games before his contract was selected by Tampa Bay on August 20
- Went 12-for-15 in save opportunities with Durham...tied for the International League lead
- Missed the majority of the final month of the season after he was played on the injured list on September 11 with a cervical nerve injury

2018

- Went 0-0 with a 7.36 ERA in 14 games with Philadelphia (10) and Tampa Bay (4)...7.1 IP, 9 H, 8 R, 6 ER, 5 BB, 8 K
- Went 1-0 with a 2.88 ERA in 40 games with Triple-A Lehigh Valley (25) and Triple-A Durham (15)...40.2
 IP, 35 H, 16 R, 13 ER, 17 BB, 49 K
- Made Philadelphia's Opening Day roster the 1st in his Major League career
- Pitched for both Philadelphia and Lehigh Valley before he was designated for assignment on July 10
- Traded from Philadelphia to Tampa Bay for cash considerations on July 15
- Pitched for both Tampa Bay and Durham before he was designated for assignment on November 20 and outrighted on November 26

2017

- Went 0-0 with a 2.01 ERA in 37 games with Philadelphia...31.1 IP, 30 H, 7 R, 7 ER, 16 BB, 22 K
- Went 1-2 with a 2.60 ERA in 22 games with Triple-A Lehigh Valley...27.2 IP, 24 H, 8 R, 8 ER, 4 BB, 27 K
- Did not allow his first run with Lehigh Valley until June 1...started the season with 15 consecutive scoreless outings, covering 19.1 innings
- Made 21 consecutive scoreless appearances with Philadelphia from July 29-September 17, covering 16.2 innings

2016

- Went 5-4 with a 2.49 ERA in 49 games with Triple-A Lehigh Valley (11) and Double-A Reading (38)...65.0
 IP, 57 R, 20 R, 18 ER, 15 BB, 76 K
- Named an Eastern League Mid-Season All-Star
- Allowed only 1 run in his first 16 appearances to start the season
- Went 3-0 with a 0.00 ERA in 13 appearances in the month of May

2015

- Went 2-1 with a 3.52 ERA in 30 games (3 starts) with Double-A Reading (29) and Advanced-A Clearwater (1)...64.0 IP, 63 H, 26 R, 25 ER, 17 BB, 41 K
- 2015 marked the 1st year in his career as a reliever

2014

- Went 10-6 with a 4.21 ERA in 25 games (25 starts) with Double-A Reading...143.1 IP, 146 H, 72 R, 67 ER, 56 BB, 86 K
- Named an Eastern League Mid-Season All-Star
- Tossed a complete-game, 3-hit shutout on August 17 vs. Binghamton...9.0 IP, 3 H, 0 R, 0 BB, 5 K

2013

- Went 12-7 with a 3.83 ERA in 26 games (25 starts) with Advanced-A Clearwater...143.1 IP, 147 H, 62 R, 61 ER, 39 BB, 108 K
- Named Florida State League Player of the Week for June 10-16...1-0, 0.00 ERA, 7.2 IP, 1 H, 0 R, 1 BB, 7 K

2012

- Went 7-3 with a 2.50 ERA in 14 games (13 starts) with Single-A Lakewood (12) and Short-Season Williams-port (2)...68.1 IP, 54 H, 22 R, 19 ER, 24 BB, 54 K
- Named South Atlantic League Player of the Week for July 30-August 5...1-0, 0.00 ERA, 7.0 IP, 3 H, 0 R, 0 BB, 7 K

Hoby Milner Continued on page 90


Hoby Milner Continued

SINGLE-GAME CAREER BESTS

Innings: 9.0 - 8/17/14 w/ Reading v. Binghamton
Strikeouts: 8 (2x), Last - 5/2/13 w/ Clearwater at Tampa
10+ K Games: None
Walks: 6 - 5/29/14

10+ K Games: None
Walks: 6 - 5/28/14 w/ Reading v. Trenton
Shutouts: 1 - 8/17/14 w/ Reading v. Binghamton
Complete Games: 1 - 8/17/14 w/ Reading v. Binghamton
Hits: 12 - 7/31/14 w/ Reading v. New Hampshire
Runs: 8 (2x), Last - 6/18/13 w/ Clearwater v. Daytona
HR: 4 - 5/2/14 w/ Reading v. Harrisburg
Winning Streek: 6 (2mps. 4/20. 6/12/13 w/ Clearwater)

Winning Streak: 6 Games - 4/20 - 6/12/13 w/ Clearwater Losing Streak: 3 Games - 6/26 - 7/29/16 w/ Reading





ANDRUW MONASTERIO • INF



BATS: Right THROWS: Right HEIGHT: 6-0 WEIGHT: 193

BORN: May 30, 1997 in Caracas, VZ

RESIDES: Caracas, VZ

OPENING DAY AGE: 24 MLB SERVICE: 0.000 ACQUIRED: Signed as a free agent by Milwaukee on

November 11, 2021

PERSONAL

DID YOU KNOW?

- Andruw Monasterio8th professional season; 1st with Milwaukee
- Originally signed by Chicago-NL as a non-drafted free agent on March 7, 2014
- Played for Caribes de Anzoategui in the Venezuelan Winter League for 2 seasons (2018-19 and 2020-21)
 Was a non-roster invitee to Milwaukee's Major League spring training

CAREER STATISTICS

YEAR CLUB	AVG	G	AB	R	Н	2B	3B	HR	RBI	RR	SO	SB	CS	OBP	SLG
		_					JD	1111					CO		
2014 VSL Cubs	.292	36	137	28	40	5	1	0	9	15	19	14	1	.368	.343
2015 AZL Cubs	.252	42	135	18	34	6	2	1	16	16	20	6	2	.346	.348
2016 Eugene	.324	17	71	12	23	3	1	1	12	4	16	1	0	.355	.437
South Bend	.216	48	176	25	38	5	1	0	11	10	33	7	5	.270	.256
2017 South Bend	.281	58	231	42	65	13	2	1	23	22	38	7	4	.351	.368
Myrtle Beach	.241	26	87	9	21	4	0	0	5	8	14	1	1	.313	.287
2018 Myrtle Beach	.263	109	369	52	97	14	2	3	31	52	64	10	3	.359	.336
Potomac	.308	13	39	6	12	0	1	0	5	7	6	2	3	.404	.359
2019 AZL Indians	.000	2	7	0	0	0	0	0	0	0	1	0	0	.000	.000
Akron	.217	70	249	21	54	6	0	1	11	22	57	5	6	.279	.253
2021 Akron	291	74	265	49	77	14	4	7	51	30	76	6	4	.365	.453
Columbus	.279	33	111	23	31	12	0	1	10	18	37	1	0	.385	.414
Minor League Totals	.262	528	1877	285	492	82	14	15	184	204	381	60	29	.339	.345

2021

- Played in 107 games with Double-A Akron (74) and Triple-A Columbus (33), hitting .287 (108-for-376) with 72 runs, 26 doubles, 4 triples, 8 home runs, 61 RBI, 48 walks, 113 strikeouts, and 7 stolen bases
- Began season with Akron and hit .291 (77-for-265) with 49 runs, 14 doubles, 4 triples, 7 home runs, 51 RBI, 30 walks, 6 stolen bases, and .818 OPS
- Hit .315 (28-for-89) with 24 runs, 3 doubles, 2 triples, 2 home runs, 20 RBI, and 12 walks in 25 July games for the RubberDucks
- Had season's first 4-hit game on August 10 at Reading (2 R, 1 3B, 1 BB)
- Boasted a .365 average (19-for-52) against lefties with Akron (4 2B, 1 3B, 1 HR, 6 RBI, 9 BB)
- Finished with a .311 average (37-for-119) with RISP while with Akron
- Promoted to Columbus on August 16 and made Triple-A debut the next day at Omaha
- Hit .279 (31-for-111) with Columbus, including a .385 on-base percentage and .799 OPS
- Had 14 hits in an 8-game stretch from August 26 to September 5, including a 4-hit game on August 28 at Memphis (1 R, 1 RBI)
- Elected free agency at the end of the season on November 7

2020

- · Spent the season at Cleveland's Alternate Training Site in Eastlake, Ohio
- Played in 4 games in spring training, hitting 1-for-5 with 1 double, and 1 RBI

2019

- Played in 70 games with Double-A Akron and hit .217 (54-for-249) with 21 runs, 6 doubles, 1 home run, 11 RBI, 22 walks, 57 strikeouts, and 5 stolen bases
- Spent April 23-June 17 on injured list with left oblique strain
- Made 2 rehab appearances with AZL Indians Red (0-for-7)
- Hit .333 (19-for-57) with 6 runs, 2 doubles, and 5 walks in 15 April games before injury
- Made 1st spring training appearance with Cleveland (0-for-9, 1 R, 1 BB, 2 K)

2018

- Played in 122 games with Advanced-A Myrtle Beach (109) and Advanced-A Potomac (13), hitting .267 (109-for-408) with 58 runs, 14 doubles, 3 triples, 3 home runs, 36 RBI, 59 walks, 70 strikeouts, and 12 stolen bases
- Began season with Myrtle Beach and hit .263 (97-for-369) with 52 runs, 14 doubles, 2 triples, 3 home runs, 31 RBI, 52 walks, 64 strikeouts, and 10 stolen bases

Andruw Monasterio Continued on page 92



Andruw Monasterio Continued

- Hit safely in 19 of 25 June games, posting a .326 average (29-for-89) with 11 walks in the month
- Traded by Chicago-NL with a Player to Be Named Later to Washington for 2B Daniel Murphy on August
- Closed season with Potomac and hit .308 (12-for-39) with 6 runs, 5 RBI, and 7 walks
- Played in 6 Carolina League postseason games, hitting .318 (7-for-22) with 4 runs and 3 doubles
- Traded by Washington with RHP Jefry Rodriguez to Cleveland for C Yan Gomes on December 17

2017

- Played in 84 games with Single-A South Bend (58) and Advanced-A Myrtle Beach (26), hitting .270 (86-for-318) with 51 runs, 17 doubles, 2 triples, 1 home run, 28 RBI, 30 walks, 52 strikeouts, and 8 stolen bases
- Began season with Myrtle Beach but hit .241 (21-for-87) before being sent to South Bend on June 26
- Posted a .281 average (65-for-231) with 12 doubles, 2 triples, 1 home run, 23 RBI, 22 walks, and 7 stolen bases with South Bend
- Walked 4 times on July 20 at Wisconsin (3 R, 1 SB)
- Hit .433 (13-for-30) with 5 runs and 5 RBI in 8 Saturday games with South Bend

- Played in 65 games with Single-A South Bend (48) and Short Season-A Eugene (17), hitting .247 (61-for-247) with 37 runs, 8 doubles, 2 triples, 1 home run, 23 RBI, 14 walks, 49 strikeouts, and 8 stolen bases
- Named Northwest League Player of the Week from June 19-25 after hitting .394 (13-for-33) with 7 runs, 1 double, 1 triple, 1 home run, and 8 RBI in that span
- Hit .324 (23-for-71) with 12 runs, 3 doubles, 1 triple, 1 home run, 12 RBI, and 4 walks with Eugene
- Promoted to South Bend on July 6 and hit .216 (38-for-176) with 25 runs, 5 doubles, 1 triple, 11 RBI, 10 walks, and 7 stolen bases the rest of the way

- Played in 42 games with Rookie-Level AZL Cubs and hit .252 (34-for-135) with 18 runs, 6 doubles, 2 triples, 1 home run, 16 RBI, 16 walks, 20 strikeouts, and 6 stolen bases
- Set a new career high with 4 hits in a game on August 20 vs. AZL Diamondbacks (1 R, 1 2B, 1 RBI)
- Hit 1st professional home run on August 12 vs. AZL Rangers (2 R, 2 RBI)
- Hit .333 (9-for-27) with 2 doubles and 4 RBI against lefties

2014

- Played in 36 games with Rookie-Level VSL Cubs and hit .292 (40-for-137) with 28 runs, 5 doubles, 1 triple, 9 RBI, 15 walks, 19 strikeouts, and 14 stolen bases
- Made professional debut on June 21 vs. VSL Phillies (1-for-3, 1 R)
- Hit .303 (33-for-109) with 6 RBI and 14 walks against righties

SINGLE-GAME CAREER BESTS
Hits: 4 (3x), Last – 8/28/21 w/ Columbus at Memphis

RBI: 4 (3x), Last - 8/12/21 w/ Akron at Reading Runs: 4 - 8/4/17 w/ South Bend at Lake County

HR: 1 (15x), Last - 8/26/21 w/ Columbus at Memphis

GS: 1 – 7/31/18 w/ Myrtle Beach vs. Down East

K: 3 (12x), Last – 8/29/21 w/ Columbus at Memphis

BB: 4 - 7/20/17 w/ South Bend at Wisconsin

SB: 2 (6x), Last - 4/19/18 w/ Myrtle Beach vs. Down East

Hit Streak: 10 - 6/15 - 6/26 (Game 2) w/ Myrtle Beach



BRIAN NAVARRETO • C



BATS: Right THROWS: Right HEIGHT: 6-0 WEIGHT: 237

HIGH SCHOOL/COLLEGE

catcher in the country according to Perfect Game

· Graduated from Arlington County Day (FL) School Played in the Perfect Game 2012 All-American

Committed to Jacksonville University before signing

BORN: December 29, 1994 in Bayamon, PR

RESIDES: Jacksonville, FL

OPENING DAY AGE: 27 MLB SERVICE: 0.033 ACQUIRED: Signed as a free agent by Milwaukee on

with Minnesota

March 15, 2022

PERSONAL

- Brett Eduardo Navarreto
- · 10th professional season; 1st with Milwaukee
- · Originally selected by Minnesota in the 6th round of Classic and was the No. 47 overall player and No. 6 the First-Year Player Draft
- · Signed by Twins scout Brent Shelton

DID YOU KNOW?

- · Born in the same city as Toronto pitcher and former Minnesota teammate Jose Berrios
- Is a freestyle Spanish rapper and records music in his spare time

CAREER STATISTICS

	CHILDR STITIOTICS															
YEAI	R CLUB	AVG	G	AB	R	Η	2B	3B	HR	RBI	BB	SO	SB	CS	OBP	SLG
2013	GCL Twins	.226	42	137	15	31	10	0	3	16	15	35	3	1	.318	.365
2014	Elizabethton	.194	31	108	16	21	8	1	3	15	7	33	0	0	.241	.370
2015	Cedar Rapids	.214	86	299	28	64	11	1	2	28	14	61	0	0	.253	.278
2016	Fort Myers	.197	72	229	20	45	8	0	2	21	11	51	0	0	.247	.258
2017	Fort Myers	.210	65	219	20	46	11	0	2	18	11	45	1	1	.255	.288
	Chattanooga	.206	29	102	11	21	2	0	2	10	9	18	0	0	.281	.284
2018	Chattanooga	.246	97	357	37	88	19	0	4	28	14	57	0	1	.286	.333
2019	Pensacola	.177	40	130	8	23	5	0	5	16	6	28	0	0	.229	.331
	Trenton	.167	10	30	3	5	0	0	1	4	2	3	0	0	.212	.267
2020	MIAMI	.400	2	5	0	2	0	0	0	0	0	1	0	0	.400	.400
2021	Jupiter	.556	3	9	2	5	2	0	0	4	2	1	0	0	.636	.778
	Pensacola	.176	22	85	8	15	3	0	4	5	1	12	0	0	.195	.353
	Jacksonville	.214	33	98	15	21	3	1	5	17	12	34	0	0	.301	.418
Major	League Totals	.400	2	5	0	2	0	0	0	0	0	1	0	0	.400	.400
Minor	League Totals	.262	488	1726	255	453	90	16	61	249	175	410	37	19	.337	.439

- Played in 58 games with Triple-A Jacksonville (33), Double-A Pensacola (22) and Low-A Jupiter (3), hitting .214 (41-for-192) with 25 runs, 8 doubles, 1 triple, 9 home runs, 26 RBI, 15 walks, and 47 strikeouts
- Spent May 30-June 25 on the injured list
- Hit .267 (12-for-45) with 8 runs, 3 home runs, and 10 RBI before injury with Jacksonville
- Sent down to Pensacola on August 3 after hitting .167 (5-for-30) in 10 games in July
- Posted a .176 average (15-for-85) to close season with Pensacola
- Totaled 55 games (52 starts) at catcher, throwing out 19 of 58 baserunners with 4 past balls
- Elected free agency after the season on November 7
- Played for Carolina in the Puerto Rican Winter League (9-for-65, 7 R, 2 2B, 3 HR, 8 RBI)

- Played in 2 games with Miami and hit .400 (2-for-5) with 1 strikeout
- Made his Major League debut on August 23 at Washington and went 2-for-3 with 2 singles
- Spent most of the season at Miami's Alternate Training Site in Jupiter, Florida
- Played with Mayaguez in the Puerto Rican Winter League after the season (7-for-17, 6 R, 6 2B)

- Played in 50 games with Double-A Pensacola (40) and Double-A Trenton (10), hitting 175 (28-for-160) with 11 runs, 5 doubles, 6 home runs, 20 RBI, 8 walks, and 31 strikeouts
- · Spent May 2-June 6 on the injured list
- Traded by Minnesota to New York-AL on July 24 and spent the rest of the season with Trenton
- Returned to injured list from August 18-September 1
- Threw out 29.3 percent of base runners attempting to steal (12-for-41)
- Elected free agency at the end of the season and signed with Miami on December 18

Brian Navarreto Continued on page 94

Brian Navarreto Continued

2018

- Played in 97 games with Double-A Chattanooga and hit .246 (88-for-357) with 37 runs, 19 doubles, 4 home runs, 28 RBI, 14 walks, and 57 strikeouts
- Led Chattanooga in games caught (96) and ranked 3rd in games played and hits
- Hit .293 (22-for-75) with 5 doubles, 1 home run, and 6 RBI in 20 games in May
- Threw out 57 percent of base runners attempting to steal (34-for-56)
- Played for Licey in the Dominican Winter League going 0-for-15
- Went on to play in 22 games with Carolina in the Puerto Rican Winter League and hit .333 (23-for-69)
- · Was an invite to Minnesota's spring training for the 1st time

2017

- Played in 94 games with Advanced-A Fort Myers (65) and Double-A Chattanooga (29), hitting .209 (67-for-321) with 31 runs, 13 doubles, 4 home runs, 28 RBI, 20 walks, 63 strikeouts, and 1 stolen base
- Named a Florida State League Mid-Season All-Star after hitting .204 (32-for-157) with 13 runs, 7 doubles, 2 home runs, 16 RBI, and 6 walks in the first half of the season
- Promoted to Chattanooga on July 27
- Combined to throw out 54 percent (33-for-64) of base runners attempting to steal

2016

- Played in 72 games with Advanced-A Fort Myers and hit .197 (45-for-229) with 20 runs, 8 doubles, 2 home runs, 21 RBI, 11 walks, and 51 strikeouts
- Spent April 25-May 10 on injured list with a right knee sprain
- Reached base safely in 10-straight games from June 13-July 2
- Missed time from July 18-27 with a concussion
- Caught in 70 games and threw out 52 percent (33-for-64) of base runners attempting to steal

2015

- Played in 86 games with Single-A Cedar Rapids and hit .214 (64-for-299) with 28 runs, 11 doubles, 1 triple, 2 home runs, 28 RBI, 14 walks, and 61 strikeouts
- Missed most of May (May 4-26) with a left wrist sprain
- Hit the walk-off single in the decisive Game 3 of the Midwest League semifinals

2014

- Played in 31 games with Rookie-Level Elizabethton and hit .194 (21-for-108) with 16 runs, 8 doubles, 1 triple, 3 home runs, 15 RBI, 7 walks, and 33 strikeouts
- Threw out 59 percent (11-for-16) of base runners attempting to steal

2013

- Played in 42 games with Rookie-Level GCL Twins and hit .226 (31-for-137) with 15 runs, 10 doubles, 3 home runs, 16 RBI, 15 walks, 35 strikeouts, and 3 stolen bases
- · Led the GCL Twins in doubles
- Threw out 34 percent (10-for-29) of base runners attempting to steal

SINGLE-GAME CAREER BESTS

Hits: 3 (20x), Last – 6/25/21 w/ Jupiter (Game 1) at Bradenton RBI: 5 – 8/6/17 w/ Chattanooga vs. Jackson Runs: 3 – 8/6/17 w/ Chattanooga vs. Jackson HR: 1 (33x), Last – 9/1/21 w/ Pensacola at Montgomery GS: 1 – 7/29/13 w/ GCL Twins vs. GCL Orioles K: 3 (15x), Last – 9/21/21 w/ Jacksonville vs. Memphis BB: 2 (13x), Last – 5/13/21 w/ Jacksonville at Durham SB: 1 (4x), Last – 4/26/17 w/ Fort Myers vs. Bradenton

Hit Streak: 9 - 8/10 - 9/1/21 w/ Pensacola



ANGEL PERDOMO • LHP



BATS: Left THROWS: Left HEIGHT: 6-8 WEIGHT: 258

BORN: May 7, 1994 in San Cristobal, DR

RESIDES: San Cristobal, DR

OPENING DAY AGE: 27 MLB SERVICE: 1.010 ACQUIRED: Signed as a free agent by Milwaukee on

November 12, 2018

PERSONAL

DID YOU KNOW?

· First name is pronounced "AHN-hell"

- · Angel David Perdomo
- 11th professional season; 4th with Milwaukee
- Originally signed as a non-drafted free agent by
- Toronto on November 28, 2011
- Signed by Blue Jays scouts Ismael Cruz, Marino Tejada and Jose Rosario

CAREER STAT	ISTICS
-------------	--------

			_														
YEAR	R CLUB	W-L	ERA	G	GS	CG	SH	SV	IP	Η	R	ER	HR	HB	BB	SO	WP
2012	DSL Blue Jays	0-0	5.40	7	0	0	0	0	11.2	2	7	7	0	4	13	13	6
2013	DSL Blue Jays	0-1	3.04	12	2	0	0	2	26.2	16	12	9	1	6	18	43	8
2014	GCL Blue Jays	3-2	2.54	13	3	0	0	1	46.0	36	13	13	1	2	21	57	5
2015	GCL Blue Jays	4-1	2.63	9	9	0	0	0	48.0	42	20	14	3	2	14	36	2
	Vancouver	2-0	2.53	5	3	0	0	0	21.1	10	6	6	1	1	16	31	1
2016	Lansing	5-7	3.19	27	25	0	0	1	127.0	101	57	45	4	8	54	156	9
2017	Dunedin	5-6	3.70	16	16	0	0	0	75.1	74	38	31	7	2	43	65	2
2018	Dunedin	1-5	3.63	26	12	0	0	1	79.1	68	38	32	5	8	35	100	10
2019	Biloxi	2-0	1.17	7	0	0	0	0	15.1	6	2	2	0	4	8	21	3
	San Antonio	3-2	5.17	40	0	0	0	1	54.0	47	33	31	8	3	38	86	5
2020	MILWAUKEE	0-0	20.25	3	0	0	0	0	2.2	3	7	6	0	1	7	5	0
2021	MILWAUKEE	1-0	6.35	19	0	0	0	0	17.0	12	12	12	4	2	16	28	1
	Nashville	1-0	1.29	14	1	0	0	0	14.0	8	3	2	1	0	4	25	2
Major	League Totals	1-0	8.24	22	0	0	0	0	19.2	15	19	18	4	3	23	33	1
	League Totals	26-24	3.33	176	71	0	0	6	518.2	410	229	192	31	40	264	633	53

2021

- Went 1-0 with a 6.35 ERA in 19 games with Milwaukee...17.0 IP, 12 H, 12 R, 12 ER, 16 BB, 28 K
- Went 1-0 with a 1.29 ERA in 14 games (1 start) with Nashville...14.0 IP, 8 H, 3 R, 2 ER, 4 BB, 25 K
- Began the season at Milwaukee's Alternate Training Site and was recalled for the first time on April 12
 Was placed on the injured list with a lower back strain on May 30 and joined Nashville on a MLB rehab
- assignment on June 20
 Didn't allow a run with Nashville until his 7th appearance (July 4 vs. Louisville)
- Placed on Milwaukee's injured list on August 11 with a lower back injury and missed the rest of the season

2020

- Went 0-0 with a 20.25 ERA in 3 games with Milwaukee...2.2 IP, 3 H, 7 R, 6 ER, 7 BB, 5 K
- Began the season on Milwaukee's injured list (non-injury related)
- Was recalled from Milwaukee's Alternate Training Site on August 13
- Made his Major League debut on August 18 at Minnesota...1.0 IP, 1 H, 1 R, 1 ER, 2 BB, 1 K

2019

- Went 5-2 with a 4.28 ERA in 47 games with Triple-A San Antonio (40) and Double-A Biloxi (7)...69.1 IP, 53 H, 35 R, 33 ER, 46 BB, 107 K
- Began the season with Biloxi and pitched in 7 games prior to being promoted to San Antonio on April 30
- Limited hitters to a .213 batting average
- Averaged 13.89 strikeouts per nine innings
- Was added to the Brewers 40-man roster on November 2

2018

- Went 1-5 with a 3.63 ERA in 26 games (12 starts) with Advanced-A Dunedin...79.1 IP, 68 H, 38 R, 32 ER, 35 BB, 100 K
- Named a Florida State League Mid-Season All-Star
- Limited hitters to a .233 batting average
- Averaged 11.34 strikeouts per nine innings

Angel Perdomo Continued on page 96

Angel Perdomo Continued

2017

- Went 5-6 with a 3.70 ERA in 16 games (16 starts) with Advanced-A Dunedin...75.1 IP, 74 H, 38 R, 31 ER, 43 BB, 65 K
- Logged 4 quality starts including 2 starts of 6 innings and 0 runs allowed

2016

- Went 5-7 with a 3.19 ERA in 27 games (25 starts) with Single-A Lansing...127.0 IP, 101 H, 57 R, 45 ER, 54 BB, 156 K
- Named a MiLB.com Organization All-Star (Toronto)
- Named a Midwest League Mid-Season and Post-Season All-Star
- Played in the Futures Ğame at Petco Park in San Diego
- · Led the Florida State League in strikeouts
- Logged 7 quality starts
- Limited hitters to a .219 batting average

2015

• Went 6-1 with a 2.60 ERA in 14 games (12 starts) with Short-Season Vancouver and Rookie-Level Bluefield...69.1 IP, 52 H, 26 R, 20 ER, 30 BB, 67 K

Logged 3 quality starts

2014

• Went 3-2 with a 2.54 ERA in 13 games (3 starts) with the GCL Blue Jays...46.0 IP, 36 H, 13 R, 13 ER, 21 BB, 57 K

SINGLE-GAME CAREER BESTS

Innings: 7.0 – 5/29/16 w/ Lansing at South Bend

Strikeouts: 12 – 6/27/16 w/ Lansing at Great Lakes

10+ K Games: 3, Last – 6/27/18 w/ Dunedin at Florida (10)

Walks: 5 (3x), Last - 5/21/17 w/ Dunedin at St. Lucie

Shutouts: None

Complete Games: None

Hits: 10 – 8/9/15 w/ Bluefield at Elizabethton

Runs: 7 - 7/6/17 w/ Dunedin at Lakeland

HR: 4 - 4/9/17 w/ Dunedin v. Clearwater

Winning Streak: 3 Games (2x), Last -7/12 - 8/5/19 w/ San Antonio Losing Streak: 3 Games (3x), Last -4/29 - 6/3/18 w/ Dunedin





DUSTIN PETERSON • INF/OF



BATS: Right THROWS: Right HEIGHT: 6-2 WEIGHT: 220

BORN: September 10, 1994 in Phoenix, AZ

RESIDES: Mesa, AZ

OPENING DAY AGE: 27 MLB SERVICE: 0.035 ACQUIRED: Signed as a free agent by Milwaukee on

December 16, 2020

PERSONAL

- Dustin Allen Peterson
- 9th professional season; 2nd with Milwaukee
- · Originally drafted by San Diego in the 2nd round of a senior...along with Cody Bellinger and Alex Verdugo the 2013 First-Year Player Draft
- · Signed by Padres scout Dave Lottsfeldt

DID YOU KNOW?

· His brother, D.J., was selected as the 12th overall pick by Seattle in the 2013 MLB First-Year Player Draft...he played in the Seattle, Cincinnati and Chicago-AL organizations

- HIGH SCHOOL/COLLEGE

 Graduated from Gilbert (AZ) High School
- Named First-Team All-State by AZCentral Sports as
- Was committed to Arizona State University prior to signing with San Diego

CAREER STATISTICS

YEAR CLUB	AVG G	AB	R	Н	2B	3B	HR	RBI	BB	SO	SB	CS	OBP	SLG
2013 AZL Padres	.293 38	157	20	46	8	0	0	18	9	33	3	0	.337	.344
2014 Fort Wayne	.233 12	527	64	123	31	3	10	79	25	137	1	3	.274	.361
2015 Carolina	.251 11	3 446	58	112	15	2	8	62	44	91	6	3	.317	.348
2016 Mississippi	.282 13	2 524	65	148	38	2	12	88	45	100	4	1	.343	.431
2017 Gwinnett	.248 87	314	35	78	17	1	1	30	27	78	1	2	.318	.318
2018 Gwinnett	.268 10	406	46	109	23	0	11	555	30	96	3	0	.324	.406
ATLANTA	.000 2	2	0	0	0	0	0	0	0	1	0	0	.000	.000
2019 Toledo	.286 79	301	31	86	13	0	11	49	14	78	1	1	.317	.439
DETROIT	.227 17	44	3	10	4	0	0	6	2	14	1	0	.277	.318
2021 Nashville	.271 77	291	42	79	15	0	9	56	30	44	0	1	.347	.416
Major League Totals	.217 19	46	3	10	4	0	0	6	2	15	1	0	.265	.304
Minor League Totals	.263 76	3 2966	361	781	160	8	62	437	224	657	19	11	.319	.385
2021														

- Played in 77 games with Nashville and hit 271 (79-for-291) with 42 runs, 15 doubles, 9 home runs, 56 RBI, 30 walks and 44 strikeouts
- Had 19 multi-hit games and 15 multi-RBI games
- Placed on the 7-day injured list on June 4 with a fractured bone in his right hand after getting hit by a pitch...injured the same hand on September 23 and missed the remainder of the season
- Hit .322 (28-for-87) with 12 runs, 7 doubles, 3 home runs, 21 RBI and 10 walks in 23 games in the month
- Clubbed a walk-off 2-run home run in the 9th inning on August 28 vs. Gwinnett
- Of his 9 home runs, 4 were go-ahead blasts and 1 was game-tying
- Hit .367 (33-for-90) with runners in scoring position
- Had a season-high 4 hits and 4 RBI on August 19 at Memphis

- Did not play affiliated baseball in 2020 due to the pandemic
- Played in 28 games with the Sugar Land Lightning Sloths of the Constellation Energy League (Indy)

- Played in 17 games with Detroit and hit .227 (10-for-44) with 3 runs, 4 doubles, 6 RBI, 2 walks and 14 strikeouts
- Played in 79 games with Triple-A Toledo and hit .286 (86-for-301) with 31 runs, 13 doubles, 11 home runs, 49 RBI, 14 walks and 78 strikeouts
- · Made his 1st Major League Opening Day roster
- Collected his 1st Major League hit on April 2 at New York-AL...an RBI double off Aroldis Chapman
- Had 27 multi-hit games and 14 multi-RBI games
- Recorded a career-high 5 hits on May 2 vs. Columbus
 Sent outright to Triple-A Toledo on October 23

Dustin Peterson Continued on page 98

Dustin Peterson Continued

2018

- Played in 2 games with Atlanta and went 0-for-2 with 1 strikeout
- Played in 107 games with Triple-A Gwinnett and hit .268 (109-for-406) with 46 runs, 23 doubles, 11 home runs, 55 RBI, 30 walks and 96 strikeouts
- Named a MiLB.com Organization All-Star (Atlanta)
- Named International League Player of the Week for April 23-29 when he hit .346 (9-for-26) with 4 runs, 3 doubles, 2 home runs and 9 RBI
- Made his Major League debut on May 28 vs. New York-NL
- Spent three weeks on the injured list from May 3-24 with a left wrist sprain and another week from July 28-August 4 with a right thumb contusion
- Had 30 multi-hit games and 12 multi-RBI games
- Hit safely in 23 of 25 games from July 13-August 15 and hit .333 (34-for-102) with 14 runs, 8 doubles, 2 home runs and 14 RBI...had two separate 11-game hitting streaks
- Designated for assignment by Atlanta on September 2 and claimed off waivers by the Tigers on September

2017

- Played in 87 games with Triple-A Gwinnett and hit .248 (78-for-314) with 35 runs, 17 doubles, 1 triple, 1 home run, 30 RBI, 27 walks and 78 strikeouts
- Spent over a month on the injured list from April 6-May 19 with a left wrist hamate bone fracture and a week from August 21-28 with a concussion
- Had 20 multi-hit games and 6 multi-RBI games
- Had an 11-game hitting streak from July 1-16 when he hit .432 (19-for-44) with 10 runs, 2 doubles, 1 home run and 2 RBI

2016

- Played in 132 games with Double-A Mississippi and hit .282 (148-for-524) with 65 runs, 38 doubles, 2 triples, 12 home runs, 88 RBI, 45 walks and 100 strikeouts
- Named the Atlanta Braves Minor League Player of the Year
- Named a MiLB.com Organization All-Star (Atlanta)
- Named a Southern League Mid-Season and Post-Season All-Star
- Named Southern League Player of the Week for June 13-19 when he hit .429 (12-for-28) with 6 runs, 2 doubles, 1 home run and 9 RBI...and July 18-24 when he hit .565 (13-for-23) with 5 runs, 5 doubles, 1 triple and 9 RBI
- Finished among Southern League leaders in doubles (1st), extra-base hits (2nd, 52), total bases (2nd, 226), hits (3rd), RBI (3rd), slugging percentage (4th, .431) and batting average (8th, .282)
- Had 43 multi-hit games and 19 multi-RBI games
- Recorded a career-best 15-game hitting streak from July 8-24 when he hit .413 (26-for-63) with 11 runs, 8 doubles, 1 triple, 1 home run and 14 RBI

2015

- Played in 118 games with Advanced-A Carolina and hit .251 (112-for-446) with 58 runs, 15 doubles, 2 triples, 8 home runs, 62 RBI, 44 walks and 91 strikeouts
- Named a Carolina League Mid-Season All-Star
- Spent nearly 3 weeks on the injured list from May 13-June 2 with a neck strain
- Had 29 multi-hit games and 17 multi-RBI games

2014

- Played in 126 games with Single-A Fort Wayne and hit .233 (123-for-527) with 64 runs, 31 doubles, 3 triples, 10 home runs, 79 RBI, 25 walks and 137 strikeouts
- Ĥad 34 multi-hit games and 16 multi-RBI games
- Acquired by Atlanta in a trade along Max Fried, Jace Peterson and Mallex Smith from San Diego for Justin Upton and Aaron Northcraft on December 19

2013

- Played in 38 games with the AZL Padres and hit .293 (46-for-157) with 20 runs, 8 doubles, 18 RBI, 9 walks and 33 strikeouts
- Had 13 multi-hit games and 5 multi-RBI games

SINGLE-GAME CAREER BESTS

Hits: 5-5/2/19 w/ Toledo v. Columbus RBI: 5 (2x), Last -6/3/19 w/ Toledo at Columbus Runs: 4-5/23/14 w/ Fort Wayne v. Lansing HR: 2-8/14/16 w/ Mississippi at Jacksonville GS: 1 (4x), Last -6/3/19 w/ Toledo at Columbus K: 3 (34x), Last -9/9/21 w/ Nashville vs. Memphis BB: 3 (2x), Last -6/15/17 w/ Gwinnett at Toledo SB: 1 (19x), Last -7/25/19 w/ Toledo at Lehigh Valley Hit Streak: 15 Games -7/8/16-7/24/16 w/ Mississispi



COREY RAY • OF



BATS: Left THROWS: Left **HEIGHT:** 5-10 **WEIGHT:** 193

BORN: September 22, 1994 in Chicago, IL

RESIDES: Chicago, IL

OPENING DAY AGE: 27 MLB SERVICE: 0.004 ACQUIRED: Drafted by Milwaukee in the 1st round (5th

overall) of the 2016 First-Year Player Draft

PERSONAL

- Corev Donte Ray
- · 6th professional season; all with Milwaukee
- Signed by Brewers scout Jeff Simpson

DID YOU KNOW?

- · Played for the USA Baseball Collegiate National Team in the summer of 2015
- · Participated in the Jackie Robinson West Little League and Chicago White Sox Amateur City Elite
- His cousin, Anthony Ray, was an outfielder in the Cardinals organization from 2013-16
- Hosts the ČRay Baseball Camp each January for local Chicago children

<u>HIGH SCHOOL/COLLEGE</u>

- · Graduated from Simeon Career (IL) Academy
- Named Chicago's Most Outstanding Athlete in 2013 and was named All-State
- · Played in the Under Armour All-American Game at Wrigley Field
- Attended the University of Louisville from 2014-16
- Named All-ACC first team selection as a sophomore
- · Earned several All-American honors as a sophomore and junior
- · Was a finalist for the 2016 Golden Spikes Award which is given to the top amateur baseball player in the United States

CAREER STATISTICS

YEAR	RCLUB	AVG	G	AB	R	Н	2B	3B	HR	_ RBI	BB	so	SB	CS	OBP	SLG
2016	Wisconsin	.083	3	12	2	1	0	0	0	0	3	4	1	3	.313	.083
	Brevard County	.247	57	231	24	57	13	2	5	17	20	54	9	5	.307	.385
2017	Carolina	.238	112	449	56	107	29	4	7	48	48	156	24	10	.311	.367
2018	Biloxi	.239	135	532	86	127	32	7	27	74	60	176	37	7	.323	.477
2019	AZL Brewers	.533	5	15	5	8	3	0	1	4	1	3	0	0	.563	.933
	Biloxi	.250	11	40	5	10	3	0	0	0	6	14	3	2	.348	.325
	San Antonio	.188	53	207	23	39	8	0	7	21	20	89	3	1	.261	.329
2021	MILWAUKEE	.000	1	2	1	0	0	0	0	0	1	1	0	0	.333	.000
	Nashville	.274	39	146	18	40	11	2	6	19	10	45	2	0	.325	.500
Major	League Totals	.000	1	2	1	0	0	0	0	0	1	1	0	0	.333	.000
Minor	League Totals	.238	415	1632	219	389	99	15	53	183	168	541	79	26	.313	.415

- Played in 1 game with Milwaukee and hit .000 (0-for-2) with 1 run, 1 walk and 1 strikeout
- Playing in 39 games with Nashville and hit .274 (40-for-146) with 18 runs, 11 doubles, 2 triples, 6 home runs, 19 RBI, 10 walks, 45 strikeouts and 2 stolen bases
- Began his season with Milwaukee and was optioned to Nashville where he was on the Opening Day roster
- Had multiple stints on the injured list...placed on the 7-day on June 4, July 15 and September 22
- Had 9 multi-hit games and 5 multi-RBI games
- Homered in both games of a doubleheader on May 7 at Toledo
- · Hit .313 (15-for-48) with 10 runs, 2 doubles, 1 triple, 3 home runs, 6 RBI and 5 walks in 13 games in the month of August
- Entered the 2021 season as the 29th-best prospect in the organization according to Baseball America and the 24th-best according to MLB Pipeline

2020

- Did not play affiliated baseball in 2020 due to the pandemic
- Spent time at the Milwaukee Brewers Alternate Training Site in Appleton, Wisconsin

2019

- Played in 69 games with Triple-A San Antonio, Double-A Biloxi and the AZL Brewers and hit .218 (57-for-262) with 33 runs, 14 doubles, 8 home runs, 25 RBI, 27 walks and 106 strikeouts • Had 17 multi-hit games and 7 multi-RBI games
- Had multiple stints on San Antonio's injured list (April 17-May 2 and May 23-July 10) due to right middle finger inflammation
- Entered the 2019 season as the 3rd-best prospect in the organization according to Baseball America

Corey Ray Continued on page 100

- Played in 135 games with Double-A Biloxi and hit .239 (127-for-532) with 86 runs, 32 doubles, 7 triples, 27 home runs, 74 RBI, 60 walks and 176 strikeouts
- · Was named the Brewers Minor League Player of the Year and the Southern League Most Valuable Player
- Named a MiLB.com Organization All-Star (Milwaukee)
- Named a Southern League Mid-Season and Post-Season All-Star
- Named MiLB.com Southern League Player of the Month for July when he hit .273 (33-for-121) with 25 runs, 8 doubles, 11 home runs, 27 RBI and 13 stolen bases
- Named Southern League Player of the Week for July 16-22 when he hit .478 (11-for-23) with 8 runs, 4 doubles, 3 home runs and 5 RBI
- Finished among Southern League leaders in at-bats (1st), home runs (1st), extra-base hits (1st, 66), total bases (1st, 254), stolen bases (1st, 37), doubles (T1st, 32), slugging percentage (2nd, 477), runs (2nd), hits (3rd), RBI (4th) and triples (4th)
- · Became the 1st player in Southern League history to lead the league in both home runs and stolen bases
- Had 31 multi-hit games and 18 multi-RBI games
- Went 37-for-44 in stolen base attempts
- Entered the 2018 season as the 7th-best prospect in the organization according to Baseball America

- Played in 112 games with Advanced-A Carolina and hit .238 (107-for-449) with 56 runs, 29 doubles, 4 triples, 7 home runs, 48 RBI, 48 walks and 156 strikeouts
- Named a Carolina League mid-season All-Star
- Played for Team USA in the Futures Game during the MLB All-Star break
- Had 29 multi-hit games and 14 multi-RBI games
- Went 24-for-34 in stolen base attempts
- Entered the 2019 season as the 4th-best prospect in the organization according to Baseball America
- Played for the Salt River Rafters in the Arizona Fall League and was named to the AFL Rising Stars team

 Played in 60 games with Advanced-A Brevard County and Single-A Wisconsin and hit .239 (58-for-243) with 26 runs, 13 doubles, 2 triples, 5 home runs, 17 RBI, 23 walks and 58 strikeouts

• Had 17 multi-hit games

SINGLE-GAME CAREER BESTS

Hits: 4 (2x), Last – 6/10/18 w/ Biloxi at Jacksonville RBI: 5 (2x), Last – 7/9/18 w/ Biloxi v. Jackson

Runs: 3 (5x), Last – 7/22/18 w/ Biloxi v. Tennessee HR: 3 – 7/11/18 w/ Biloxi v. Jackson

GS: 1 - 7/27/18 w/ Biloxi at Jackson

K: 5 – 4/6/19 w/ San Antonio at Oklahoma City BB: 3 (2x), Last – 7/19/19 w/ Biloxi at Mobile

SB: 4 - 7/15/18 w/ Biloxi at Jacksonville

Hit Streak: 9 Games -7/9 - 7/18/16 with Brevard County





JAKSON REETZ • C



BATS: Right THROWS: Right HEIGHT: 6-0 WEIGHT: 205

BORN: January 3, 1996 in Hickman, NE

RESIDES: Elkhorn, NE

OPENING DAY AGE: 26 MLB SERVICE: 0.007 ACQUIRED: Signed as a free agent by Milwaukee on

December 15, 2021

PERSONAL

- · Jakson Dale Reetz
- 8th professional season; 1st with Milwaukee
- · Originally selected by Washington in the 3rd round of the 2014 First Year-Player Draft
- Signed by Nationals scout Ed Gustafson

DID YOU KNOW?

- · Was rated by Baseball America as the top draft prospect from Nebraska in the 2014 draft class
- Won a gold medal representing Team USA in the 2013 18U Baseball World Cup
- Was a non-roster invitee to Milwaukee's Major League spring training

HIGH SCHOOL/COLLEGE • Graduated from Norris (NE) High School

- Named Gatorade Nebraska Baseball Player of the Year after hitting .487 with 8 home runs, 37 RBI, and 34 runs in 2014
- · Committed to play at the University of Nebraska before signing with Washington

CAREER STATISTICS

YEAI	RCLUB	AVG	G	AB	R	Н	2B	3B	HR	RBI	BB	SO	SB	CS	OBP	SLG
2014	GCL Nationals	.274	43	117	20	32	6	1	1	15	26	30	6	3	.429	.368
2015	Auburn	.212	36	113	18	24	4	0	0	5	13	37	3	0	.326	.248
2016	Hagerstown	.230	88	283	41	65	24	0	4	38	38	79	4	1	.346	.357
2017	Hagerstown	.238	37	122	16	29	7	0	2	11	15	41	1	2	.345	.344
	Potomac	.236	26	89	8	21	6	0	2	11	9	32	2	1	.327	.371
2018	Potomac	.224	69	232	25	52	8	0	5	27	35	46	1	4	.342	.323
2019	Potomac	.253	96	324	54	82	18	2	13	55	46	95	3	1	.370	.441
2021	Harrisburg	.190	64	221	31	42	13	0	4	18	24	69	1	1	.298	.303
	Rochester	.184	13	38	4	7	2	0	2	8	3	15	0	0	.289	.395
	WASHINGTON	V.500	2	2	1	1	1	0	0	0	0	0	0	0	.500	1.000
Major	League Totals	.500	2	2	1	1	1	0	0	0	0	0	0	0	.500	1.000
Minor	League Totals	230	472	1539	217	354	88	3	33	188	209	444	21	13	.347	355

2021

- Played in 2 games with Washington and hit .500 (1-for-2) with 1 run and 1 double
- Played in 77 games with Double-A Harrisburg (64) and Triple-A Rochester (13), hitting .189 (49-for-259) with 35 runs, 15 doubles, 6 home runs, 26 RBI, 27 walks, and 84 strikeouts
- Made Major League debut on July 10, entering as a pinch hitter at San Francisco
- · Hit a double in 1st Major League at bat off Giants reliever John Brebbia
- Entered at catcher for the Nationals on July 11 before being optioned and finishing the season with Rochester and Harrisburg
- Spent most of the season with Harrisburg and hit .190 (42-for-221) with 31 runs, 13 doubles, 4 home runs, 18 RBI, 24 walks, and 69 strikeouts
- Finished with just 3 errors and 10 past balls in 645.1 innings behind the plate in the minors
- Threw out 17 of 55 attempted base stealers
- Went 1-for-5 with 1 walk in 4 spring training games with Washington
- Entered the season as Washington's 24th-best prospect according to Baseball America
- · Elected free agency at the end of the season

2020

- Spent the season at Washington's Alternate Training Site in Fredericksburg, Virginia
- Went 3-for-4 with 3 runs, 1 RBI, and 2 walks in 3 spring training games with Washington
- Entered the season as Washington's 28th-best prospect according to Baseball America

- Played in 96 games with Advanced-A Potomac and hit .253 (82-for-324) with 54 runs, 18 doubles, 2 triples, 13 home runs, 55 RBI, 46 walks, 95 strikeouts, and 3 stolen bases
- Named a Carolina League Mid-Season All-Star and a MiLB.com Organization All-Star (Washington)

Jakson Reetz Continued on page 102

Jakson Reetz Continued

- Recipient of the 7th-annual Bob Boone Award, given to the Nationals Minor League player who best demonstrates the professionalism, leadership, loyalty, passion, selflessness, durability, determination, and work ethic required to play the game the "Washington Nationals Way"
- · His totals in hits, runs, RBI, and walks were a single-season career high
- Hit a monthly-best .345 (19-for-55) with 19 runs, 5 doubles, 1 triple, 5 home runs, 15 RBI, and 8 walks in 16 June games
- Finished a triple shy of the cycle on July 27 at Frederick (3 R, 2 RBI) and on July 30 vs. Salem (2 R, 3 RBI)
- Had a pair of multi-home run games on June 20 vs. Carolina (1 3B, 2 HR, 5 RBI) and on July 6 vs. Wilmington (2 R, 2 HR, 5 RBI, 1 BB)
- Hit .333 (26-for-78) with 5 doubles, 1 triple, 3 home runs, 13 RBI and 9 walks when batting in the first 2 innings
- Finished with a .990 fielding percentage and had 6 past balls in 729.1 innings at catcher
- Threw out 34 attempted base stealers with a .590 stolen base percentage allowed
- Went 1-for-6 with 2 walks in 2 Eastern League postseason games with Double-A Harrisburg

2018

- Played in 69 games with Advanced-A Potomac and hit .224 (52-for-232) with 25 runs, 8 doubles, 5 home runs, 27 RBI, 35 walks, and 46 strikeouts
- Had 1st multi-home run game on July 16 vs. Frederick (2 R, 3 H, 3 RBI)
- Hit .310 (18-for-58) with 5 doubles, 1 home run, 8 RBI, and 12 walks against lefties
- Made 8 errors and had 5 past balls in 558.1 innings behind the plate (67 games)
 Went 0-for-7 with 1 RBI in 2 Carolina League postseason games with Potomac
- Entered season as Washington's 24th-best prospect according to Baseball America

2017

- Played in 63 games between Single-A Hagerstown (37) and Advanced-A Potomac (26), hitting .237 (50-for-211) with 24 runs, 50 hits, 13 doubles, 4 home runs, 22 RBI, 24 walks, and 73 strikeouts
- Hit .238 (29-for-122) with 16 runs, 7 doubles, 2 home runs, 11 RBI, and 15 walks with Hagerstown before being promoted to Potomac on July 12
- Hit 236 (21-for-89) with 8 runs, 6 doubles, 2 home runs, 11 RBI, 9 walks, and 2 stolen bases with Potomac
- Hit .410 (16-for-39) with 5 doubles, 2 home runs, 9 RBI, and 10 walks against lefties in Single-A
- Finished with a .986 fielding percentage with 4 errors and 14 past balls in 522.0 innings catching
- Made spring training debut with Washington (0-for-1)
- Entered season as Washington's 27th-best prospect according to Baseball America

2016

- Played in 88 games with Single-A Hagerstown and hit .230 (65-for-283) with 41 runs, 24 doubles, 4 home runs, 38 RBI, 38 walks, 79 strikeouts, and 4 stolen bases
- Ranked 4th among Hagerstown players in doubles
- Had 3 doubles on May 14 vs. Kannapolis (1 R, 2 RBI, 2 BB)
- Entered season as Washington's 14th-best prospect according to Baseball America

2015

- Played in 36 games with Short-Season Auburn and hit .212 (24-for-113) with 18 runs, 4 doubles, 5 RBI, 13 walks, 37 strikeouts, and 3 stolen bases
- Entered season as Washington's 14th-best prospect according to Baseball America

2014

- Played in 43 games with Rookie-Level GCL Nationals and hit .274 (32-for-117) with 20 runs, 6 doubles, 1 triple, 1 home run, 15 RBI, 26 walks, 30 strikeouts, 6 stolen bases, and .429 on-base percentage
- Named a Rookie-League All-Star by Baseball America
- Made professional debut on June 20 at GCL Mets
- Went 3-for-4 with 2 runs, 1 triple, 1 RBI, and 1 walk on July 23 vs. GCL Mets

SINGLE-GAME CAREER BESTS

Hits: 3 (13x), Last – 7/30/19 w/ Potomac vs. Salem RBI: 5 (2x), Last – 7/6/19 w/ Potomac vs. Wilmington Runs: 3 (6x), Last – 7/27/19 w/ Potomac at Frederick HR: 2 (3x) Last – 7/6/19 w/ Potomac vs. Wilmington

HR: 2 (3x), Last – 7/6/19 w/ Potomac vs. Wilmington GS: None

K: 4 (2x), Last – 7/18/21 w/ Rochester at Syracuse BB: 3 (3x), Last – 5/7/21 w/ Harrisburg at Somerset

SB: 1 (21x), Last – 8/15/21 w/ Harrisburg vs. New Hampshire

Hit Streak: 10 - 6/16 - 7/2/19 w/ Potomac



PABLO REYES • INF/OF



BATS: Right THROWS: Right HEIGHT: 5-8 WEIGHT: 175

BORN: September 5, 1993 in Santo Domingo, DR

RESIDES: Santo Domingo, DR

OPENING DAY AGE: 28 MLB SERVICE: 1.062 ACQUIRED: Signed as a free agent by Milwaukee on

January 7, 2021

PERSONAL

DID YOU KNOW?

314 265 382 122 61

Pablo Israel Reyes

• 9th professional season; 1st with Milwaukee

 Originally signed as a non-drafted free agent by Pittsburgh on April 5, 2012

CAREER STATISTICS																
YEAI	RCLUB	AVG	G	AB	R	Н	2B	3B	HR	RBI	BB	SO	SB	CS	OBP	SLG
2012	DSL Pirates	.293	42	123	24	36	11	0	1	15	15	7	15	5	.367	.407
	DSL Pirates	.267	17	60	9	16	7	0	0	8	8	5	3	2	.371	.383
2013	DSL Pirates	.304	52	184	27	56	8	3	3	28	23	21	15	4	.376	.429
2014	Bristol	.272	46	180	30	49	9	1	2	16	25	31	5	5	.367	.367
2015	West Virginia	.268	108	388	61	104	24	3	12	60	45	63	27	10	.345	.438
2016	Bradenton	.265	89	306	41	81	20	1	5	45	37	47	13	8	.341	.386
2017	Altoona	.274	115	420	62	115	21	3	10	50	51	70	21	14	.356	.410
2018	Altoona	.244	12	45	3	11	3	0	0	5	4	5	3	0	.306	.311
	Indianapolis	.289	110	356	52	103	20	4	8	36	28	71	13	7	.341	.435
	PITTSBURGH	.293	18	58	9	17	2	0	3	7	5	11	0	1	.349	.483
2019	West Virginia	.300	3	10	1	3	1	0	0	1	1	1	1	0	.417	.400
	Indianapolis	.286	51	175	22	50	15	0	10	30	13	37	5	3	.342	.543
	PITTSBURGH	.203	71	143	18	29	7	2	2	19	13	36	1	1	.274	.322
2021	MILWAUKEE	.256	53	78	12	20	5	0	1	3	9	15	4	0	.333	.359
	Nashville	.226	34	133	26	30	7	0	4	20	15	24	1	3	.301	.368
Major	League Totals	.237	142	279	39	66	14	2	6	29	27	62	5	2	.306	.366

2021

Minor League Totals

Played in 53 games with Milwaukee and hit .256 (20-for-78) with 12 runs, 5 doubles, 1 home run, 3 RBI, 9 walks, 15 strikeouts and 4 stolen bases

55

- Played in 34 games with Nashville and hit .226 (30-for-133) with 26 runs, 7 doubles, 4 home runs, 20 RBI, 15 walks and 24 strikeouts
- Began his season at Milwaukee's Alternate Training Site before having his contract selected on April 26...
 was optioned to Nashville for the first time on May 22
- Had 11 multi-hit games and 5 multi-RBI games
- Started games at 6 different positions for Nashville, including 2B (12), SS (10), 3B (4), LF (3), DH (2) and RF (1)
- Hit .345 (10-for-29) with runners in scoring position for Nashville
- Clubbed a grand slam in the final game of the season on October 3 at Indianapolis

.275 679 2380 358 654 146 15

2020

• Did not play in 2020 due to being suspended by Major League Baseball for 80 games on February 19 after testing positive for Boldenone, a performance-enhancing substance, in violation of the Joint Drug Prevention and Treatment Program

2019

- Played in 71 games with Pittsburgh and hit .203 (29-for-143) with 18 runs, 7 doubles, 2 triples, 2 home runs, 19 RBI, 13 walks and 36 strikeouts
- Played in 54 games with Triple-A Indianapolis (51) and Short-Season West Virginia (3) and hit .286 (53-for-185) with 23 runs, 16 doubles, 10 home runs, 31 RBI, 14 walks and 38 strikeouts
- · Began the season with Pittsburgh, his 1st Major League Opening Day roster spot
- Had 20 multi-hit games and 12 multi-RBI games
- Had a 10-game hitting streak from July 12-23 and hit .378 (14-for-37) with 5 runs, 1 double, 4 home runs and 9 RBI

Pablo Reyes Continued on page 104

Pablo Reyes Continued

2018

- Played in 18 games with Pittsburgh and hit .293 (17-for-58) with 9 runs, 2 doubles, 3 home runs, 7 RBI, 5 walks and 11 strikeouts
- Played in 122 games with Triple-A Indianapolis (110) and Double-A Altoona (12) and hit .284 (114-for-401) with 55 runs, 23 doubles, 4 triples, 8 home runs, 41 RBI, 32 walks and 76 strikeouts
- Began the season with Altoona and played in 12 games prior to being promoted to Indianapolis
- Made his Major League debut on September 2 at Atlanta...collected his first Major League hit on September 4 v. Cincinnati, a single off Cody Reed
- Had 33 multi-hit games and 10 multi-RBI games
- Had a 10-game hitting streak from August 14-23 and hit .316 (12-for-38) with 6 runs, 5 doubles, 1 triple and 2 RBI
- Went 16-for-23 in stolen base attempts

2017

- Played in 115 games with Double-A Altoona and hit .274 (115-for-420) with 62 runs, 21 doubles, 3 triples, 10 home runs, 50 RBI, 51 walks and 70 strikeouts
- Named a MiLB.com Organization All-Star (Pittsburgh)
- · Had 25 multi-hit games and 9 multi-RBI games
- Had a career-best 11-game hitting streak from May 9-23 and hit .386 (17-for-44) with 7 runs, 3 doubles and 8 RBI
- Went 21-for-35 in stolen base attempts

2016

- Played in 89 games with Advanced-A Bradenton and hit .265 (81-for-306) with 41 runs, 20 doubles, 1 triple, 5 home runs, 45 RBI, 37 walks and 47 strikeouts
- Had 21 multi-hit games and 12 multi-RBI games
- Had a 10-game hitting streak from May 22-June 2 and hit .421 (16-for-38) with 6 runs, 6 doubles and 5 RBI
- Went 13-for-21 in stolen base attempts

2015

- Played in 108 games with Single-A West Virginia and hit .268 (104-for-388) with 61 runs, 24 doubles, 3 triples, 12 home runs, 60 RBI, 45 walks and 63 strikeouts
- Ĥad 21 multi-hit games and 15 multi-RBI games
- Had an 11-game hitting streak from April 23-May 7 and hit .400 (14-for-41) with 6 runs, 4 doubles, 2 home runs and 6 RBI
- Went 27-for-37 in stolen base attempts

2014

- Played in 46 games with Rookie-Level Bristol and hit .272 (49-for-180) with 30 runs, 9 doubles, 1 triple, 2 home runs, 16 RBI, 25 walks and 31 strikeouts
- Had 13 multi-hit games and 3 multi-RBI games

SINGLE-GAME CAREER BESTS

Hits: 4 (5x), Last – 8/3/18 w/ Indianapolis at Toledo RBI: 4 (4x), Last – 10/3/21 w/ Nashville at Indianapolis

Runs: 4 – 8/3/18 w/ Indianapolis at Toledo

HR: 2 (2x), Last – 7/13/19 w/ Indianapolis at Columbus

GS: 1 – 10/3/21 w/ Nashville at Indianapolis

K: 3 (13x), Last – 7/20/21 w/ Nashville at Jacksonville

BB: 4 – 6/25/14 w/ Bristol v. Johnson City SB: 2 (6x), Last – 8/1/17 w/ Altoona v. Erie

Hit Streak: 11 Games (2x), Last – 5/9 – 5/23/17 w/ Altoona



CONNOR SADZECK • RHP



BATS: Right THROWS: Right HEIGHT: 6-7 WEIGHT: 235

BORN: October 1, 1991 in Crystal Lake, IL

RESIDES: Phoenix. AZ

OPENING DAY AGE: 30 MLB SERVICE: 1.031 ACQUIRED: Signed as a free agent by Milwaukee on

August 11, 2021

PERSONAL

- · Connor William Sadzeck
- 9th professional season; 2nd with Milwaukee
- Originally drafted by Pittsburgh in the 45th round of the 2010 First-Year Player Draft but did not sign
- Drafted by Texas in the 11th round of the 2011 First-Year Player Draft
- · Signed by Rangers scout Jay Eddings

HIGH SCHOOL/COLLEGE

- Graduated from Crystal Lake Central (IL) High School
- Attended Howard College (TX) in 2011 and went
 7-3 with a 3.56 ERA (24 ER in 60.2 IP) over 15 appearances as a freshman
- Committed to continue college at the University of Texas at Austin before signing with the Rangers

DID YOU KNOW?

- · Is married to wife Kendra
- Was a non-roster invitee to Milwaukee's Major League spring training

CAREER STATISTICS

			_														
YEAR	CLUB	W-L	ERA	G	GS	CG	SH	SV	IP	Η	R	ER	HR	HB	BB	SO	\mathbf{WP}
2012	Spokane	1-4	4.06	15	15	0	0	0	62.0	44	38	28	2	12	47	58	13
2013	Ĥickory	12-4	2.25	24	24	0	0	0	132.0	102	43	33	4	13	51	78	23
2014	Hickory	DNP	- INJU	RE	D												
2015	High Desert	2-1	3.98	11	8	0	0	0	40.2	32	22	18	4	3	24	48	6
	Frisco	1-1	9.61	7	6	0	0	0	19.2	22	21	21	1	4	17	16	4
2016	Frisco	10-8	4.16	25	23	2	0	0	140.2	127	68	65	18	13	52	133	18
2017	Frisco	4-8	6.25	38	13	0	0	0	93.2	104	67	65	13	9	39	111	6
2018	AZL Rangers	0-0	0.00	3	2	0	0	0	4.1	3	0	0	0	0	1	10	0
	Round Rock	5-3	4.03	32	0	0	0	0	38.0	36	22	17	2	2	16	43	6
	TEXAS	0-0	0.96	13	2	0	0	0	9.1	6	2	1	0	1	11	7	1
2019	SEATTLE	0-1	2.66	20	0	0	0	1	23.2	18	10	7	3	2	15	27	4
2021	Charlotte	2-2	5.86	23	0	0	0	1	27.2	24	18	18	4	7	20	28	7
	Nashville	1-1	3.18	17	0	0	0	0	17.0	15	7	6	1	4	8	21	6
Major	League Totals	0-1	2.18	33	2	0	0	1	33.0	24	12	8	3	3	26	34	5
Minor	League Totals	38-32	4.24	195	91	2	0	1	575.2	509	306	271	49	67	275	546	89

2021

- Went 3-3 with a 4.84 ERA in 40 games (no starts) with Triple-A Charlotte (23) and Triple-A Nashville (17)...44.2 IP, 1 SV, 39 H, 25 R, 24 ER, 11 HB, 28 K, 49 K
- Began season with Charlotte and went 2-2 with a 5.86 ERA (18 ER in 27.2 IP)
- Earned season's only save on July 6 at Jacksonville (1.0 IP, 0 H, 0 R, 1 K)
- Made 8 straight scoreless appearances for Knights from June 17-July 9 (1-0, 8.0 IP, 1 H, 10 K)
- Was released by Chicago-AL on August 2
- Finished season with Nashville, going 1-1 with a 3.18 ERA (6 ER in 17.0 IP)
- Made 6 straight scoreless appearances from August 21 to September 8 (6.0 IP, 4 H, 8 K)
- Picked up 1st win in Milwaukee organization on September 24 vs. Columbus (1.2 IP, 0 H, 0 R, 2 K)
- Posted a 1.17 ERA in 7 games at First Horizon Park with Nashville (7.2 IP, 5 H, 1 ER, 5 BB, 10 K)
- Went 0-2 with a 7.11 ERA (5 ER in 6.1 IP) for Chicago-AL in spring training

2020

· Did not play in affiliated baseball due to pandemic

2019

- Went 0-1 with a 2.66 ERA in 20 games (no starts) with Seattle...23.2 IP, 1 SV, 18 H, 10 R, 7 ER, 15 BB, 27 K
- Recorded first Major League save on April 11 at Kansas City (1.0 IP, 0 H, 0 R, 1 K)
- Held opponents to a .186 average in 9 home games (11.0 IP, 3 ER, 7 BB, 12 K)
- Placed on the injured list with right elbow inflammation on June 3 and missed the rest of the season

Connor Sadzeck Continued on page 106

Connor Sadzeck Continued

- Traded by Texas to Seattle for RHP Grant Anderson on April 2
- Finished with a 7.56 ERA in 8 spring training games with Texas (8.1 IP, 4 H, 7 ER, 8 BB, 11 K)

2018

- Went 0-0 with a 0.96 ERA in 13 games (2 starts) with Texas...9.1 IP, 6 H, 2 R, 1 ER, 11 BB, 7 K
- Went 5-3 with a 4.03 ERA in 32 games (no starts) with Triple-A Round Rock...38.0 IP, 36 H, 22 R, 17 ER, 16 BB, 43 K
- Called up by Texas on August 31 and made Major League debut on September 1 vs. Minnesota, striking out Mitch Garver (0.1 IP, 1 K)
- Did not allow an earned run over his first 12 games with Texas (9.1 IP, 5 H, 1 R, 10 BB, 7 K)
- Made 1st Major League start on September 14 at San Diego (1.0 IP, 1 BB)
- Tied for the 4th-most appearances in the American League in September
- Spent June 21 to July 31 on the injured list with a left oblique strain
- Made 3 rehab appearances with the AZL Rangers (4.1 IP, 3 H, 0 R, 1 BB, 10 K)
- Held righties to a .608 OPS and lefties to a .711 OPS with Round Rock
- Pitched an inning for Texas in spring training (3 H, 4 ER)

2017

- Went 4-8 with a 6.25 ERA in 38 games (13 starts) with Double-A Frisco...93.2 IP, 104 H, 67 R, 65 ER, 39 BB, 111 K
- Was 3-5 with a 5.23 ERA as a starter and moved to the RoughRiders bullpen on June 13
- Finished 1-3 with an 8.40 ERA (28 ER in 30.0 IP) as a reliever
- Held opponents to a .150 average (6-for-40) in his final 11 outings (11.2 IP)

2016

- Went 10-8 with a 4.16 ERA in 25 games (23 starts) with Double-A Frisco...140.2 IP, 127 H, 68 R, 65 ER, 18 HR, 52 BB, 133 K, 1.27 WHIP
- Named a Texas League Mid-Season All-Star after going 6-2 with a 3.51 ERA (32 ER in 82.0 IP) in 14 games (13 starts) in the first half of the season (63 H, 34 R, 27 BB, 72 K, 1.10 WHIP)
- Ranked among Texas League leaders in complete games (T-1st, 2), strikeouts (2nd), wins (3rd), K/9 IP (3rd, 8.54), and opponent average (5th, .240)
- Led Rangers minor league system in strikeouts and T-3rd in wins and 6th in ERA
- Snapped a stretch of 6-straight losses on September 1 vs. Corpus Christi (5.2 IP, 0 R)
 Finished among Texas League leaders in wild pitches (1st, 18), walks (Γ-3rd), and home runs allowed (3rd)
- Earned a pair of 7-inning complete game wins on May 19 at Midland and June 13 vs. Midland

2015

- Went 3-2 with a 5.82 ERA in 18 games (14 starts) with Advanced-A High Desert (11) and Double-A Frisco (7)...60.1 IP, 54 H, 43 R, 39 ER, 41 BB, 64 K
- Began season at extended spring training continuing to rehab from Tommy John surgery
- Arrived at High Desert on May 19 and went 2-1 with a 3.98 ERA (18 ER in 40.2 IP)
- Spent May 19 to 25 and May 29 to June 17 on injured list with right shoulder strain
- Sent to Frisco on August 1 and made Double-A debut on August 6 (0.1 IP, 3 H, 6 ER)
- Picked up first Double-A win on August 20 at Tulsa (6.0 IP, 0 H, 0 R, 2 BB, 2 K)
- Finished season going 0-1 with a 9.90 ERA (11 ER in 10.0 IP) with Surprise in the Arizona Fall League

2014

• Missed the season recovering from Tommy John surgery, performed by Rangers Team Physician Dr. Keith Meister on March 26 after suffering injury in spring training

2013

- Went 12-4 with a 2.25 ERA in 24 games (all starts) with Single-A Hickory...132.0 IP, 102 H, 43 R, 33 ER, 51 BB, 78 K, 1.16 WHIP
- Posted the 9th-lowest ERA among all full season minor league pitchers
- Led the South Atlantic League in ERA and ranked among league leaders in wins (T-2nd) and WHIP (8th, 1.16)
- Held opponents to a .216 average, with righties batting .198
- Spent June 5 to 14 on the injured list with a right shoulder strain
- Earned wins in 7 of 9 straight starts from May 20 to July 13

2012

- \bullet Went 1-4 with a 4.06 ERA in 15 games (all starts) with Short Season Spokane...62.0 IP, 44 H, 38 R, 28 ER, 47 BB, 58 K
- Made professional debut on June 17 vs. Vancouver (ND, 4.0 IP, 1 H, 1 R, 1 ER, 3 BB, 4 K)
- Earned 1st professional win on August 19 vs. Tri-City (6.0 IP, 1 H, 2 R, 0 ER, 4 BB, 4 K)
- Held opponents to a .200 average (44-for-220) which was the 13th-lowest among all Short-Season pitchers



Connor Sadzeck Continued

SINGLE-GAME CAREER BESTS

Innings: 8.0 – 5/19/17 w/ Frisco vs. Corpus Christi Strikeouts: 10 (2x), Last – 4/23/17 w/ Frisco vs. Corpus Christi 10+ K Games: 2, Last – 4/23/17 w/ Frisco vs. Corpus Christi Walks: 5 (5x), Last – 7/20/16 w/ Frisco vs. San Antonio


Shutouts: None

Complete Games: 2, Last – 6/13/16 w/ Frisco vs. Midland (7.0 IP)

Hits: 12 – 5/8/17 w/ Frisco at Midland

Runs: 7 (4x), Last – 5/8/17 w/ Frisco at Midland HR: 2 (8x), Last – 5/31/18 w/ Round Rock vs. Nashville

Winning Streak: 7 Games – 5/20 – 7/13/13 w/ Hickory Losing Streak: 6 Games – 7/20 – 8/26/16 w/ Frisco



MIGUEL SANCHEZ • RHP



BATS: Right THROWS: Right HEIGHT: 6-3 WEIGHT: 190

BORN: December 31, 1993 in Bonao Los Arroces, DR

RESIDES: Bonoa Los Arroces. DR

OPENING DAY AGE: 28 MLB SERVICE: 0.092 ACQUIRED: Signed as a free agent by Milwaukee on

January 26, 2015

PERSONAL

DID YOU KNOW?

- · Miguel Angel Sánchez
- · 6th professional season; all with Milwaukee
- Signed by Brewers scout Julio De La Cruz
- · Worked as a security guard at a bar in Los Arroces before being signed by the Brewers

CAREER STATISTICS

YEAR	CLUB	W-L	ERA	G	GS	CC	SH	SV	IP	Н	R	ER	HR	НВ	BB	SO	WP
2016	AZL Brewers	1-1	3.44	10	0	0	0	1	18.1	19	10	7	0	1	2	20	2
	DSL Brewers	0-0	6.75	2	1	0	0	0	6.2	5	5	5	0	0	5	10	2
	Wisconsin	1-1	2.51	6	0	0	0	1	14.1	12	5	4	0	0	6	17	0
2017	Wisconsin	3-6	4.36	32	1	0	0	2	64.0	57	35	31	7	2	24	69	5
2018	Carolina	1-0	2.53	10	0	0	0	1	21.1	14	6	6	4	0	6	30	2
	Biloxi	1-1	2.63	23	0	0	0	1	41.0	32	13	12	3	1	14	62	3
	Colorado Springs	0-0	0.00	1	0	0	0	0	2.0	1	0	0	0	0	2	3	1
2019	San Antonio	4-5	4.35	40	5	0	0	1	60.0	56	32	29	5	1	23	62	4
2021	Nashville	2-0	3.60	19	0	0	0	0	25.0	22	15	10	3	1	9	24	4
	MILWAUKEE	2-1	4.15	28	0	0	0	0	26.0	27	14	12	4	2	14	23	2
Major	League Totals	2-1	4.15	28	0	0	0	0	26.0	27	14	12	4	2	14	23	2
Minor	League Totals	13-14	3.70	143	37	0	0	7	252.2	218	121	104	22	6	91	297	23

2021

- Went 2-1 with a 4.15 ERA in 28 games with Milwaukee...26.0 IP, 27 H, 14 R, 12 ER, 14 BB, 23 K
- Went 2-0 with a 3.60 ERA in 19 games with Nashville...25.0 IP, 22 H, 15 R, 10 ER, 9 BB, 24 K
 Began the season on Nashville's Opening Day roster and pitched in 16 games prior to Milwaukee selecting his contract on June 22
- Made his Major League debut on June 22 at Arizona...ND, 1.0 IP, 0 H, 0 R, 1 BB, 0 K
- Did not allow any runs with Milwaukee until his 6th career appearance on July 3 at Pittsburgh
- Made 3 appearances with Nashville from August 25-September 2 but otherwise spent the rest of the season with Milwaukee following his Major League debut

• Did not play affiliated baseball in 2020 due to the pandemic

2019

- Went 4-5 with a 4.35 ERA in 40 games (5 starts) with Triple-A San Antonio...60.0 IP, 56 H, 32 R, 29 ER, 23 BB, 62 K
- Went 1-0 with a 1.13 ERA in 8 games in May...16.0 IP, 11 H, 3 R, 2 ER, 7 BB, 14 K
- Went 2-1 with a 2.84 ERA in 8 games in July...12.2 IP, 11 H, 4 R, 4 ER, 6 BB, 12 K
- · Limited hitters to a .242 batting average
- Following the season, pitched for Este in the Dominican Winter League

2018

- Went 2-1 with a 2.52 ERA in 34 games with Triple-A Colorado Springs (1), Double-A Biloxi (23) and Advanced-A Carolina (10)...64.1 IP, 47 H, 19 R, 18 ER, 22 BB, 95 K
- Limited hitters to a .201 batting average
- Pitched for the Peoria Javelinas in the Arizona Fall League

- Went 3-6 with a 4.36 ERA in 32 games (1 start) with Single-A Wisconsin...64.0 IP, 57 H, 35 R, 31 ER, 24 BB, 69 K
- Went 0-1 with a 2.45 ERA in 7 games in July...11.0 IP, 5 H, 4 R, 3 ER, 6 BB, 9 K
- Struck out a career-high 7 batters on August 23 vs. Peoria

• Went 2-2 with a 3.66 ERA in 18 games (1 start) with Single-A Wisconsin (6), the AZL Brewers (10) and the DSL Brewers (2)...39.1 IP, 36 H, 20 R, 16 ER, 13 BB, 47 K

Miguel Sanchez Continued on page 109



Miguel Sanchez Continued

• Played in 2 games with the Dominican Summer League Brewers prior to making his stateside professional debut on June 25 with the AZL Brewers

SINGLE-GAME CAREER BESTS

Innings: 4.1 – 4/27/16 w/ Carolina at Down East Strikeouts: 7 – 8/23/17 w/ Wisconsin v. Peoria

10+ K Games: None

Walks: 3 (4x), Last – 8/19/21 w/ Milwaukee at St. Louis Shutouts: None

Complete Games: None

Hits: 6 (3x), Last – 7/4/19 w/ San Antonio at New Orleans Runs: 6 – 5/28/17 w/ Wisconsin at Clinton

HR: 3 - 4/14/18 w/ Carolina at Winston-Salem

Winning Streak: 2 Games (5x), Last -8/10-9/5/21 w/ Milwaukee Losing Streak: 4 Games -5/28-6/27/17 w/ Wisconsin



JON SINGLETON • INF



BATS: Left THROWS: Left HEIGHT: 6-2 WEIGHT: 230

BORN: September 18, 1991 in Harbor City, CA

RESIDES: Lakewood, CA

OPENING DAY AGE: 30 MLB SERVICE: 0.167 ACQUIRED: Signed as a free agent by Milwaukee on

December 21, 2021

PERSONAL

- · Jonathan Lee Singleton
- 11th professional season; 1st with Milwaukee
- Originally selected by Philadelphia in the 8th round of the 2009 First-Year Player Draft
- Signed by Phillies scout Demerius Pittman

DID YOU KNOW?

- His father Herb Singleton played quarterback at the University of Oregon in 1973 and signed with the Seattle Seahawks for 1 season
- Rated by Baseball America as the No. 6 first base prospect in the 2009 draft class

HIGH SCHOOL/COLLEGE

• Graduated from Robert A. Millikan (CA) High School

• Named a 2009 Rawlings First Team All-American and a California All-Region First Team selection after hitting .318 with 7 home runs, 46 RBI, and a .485 on-base percentage in 53 games as a senior

• Won the Home Run Derby at the 2008 Perfect Game National Showcase at the Metrodome as a

CAREER STATISTICS

				<u>U11</u>	ILL		<u> </u>	110	110	_						
YEAR	RCLUB	AVG	G	AB	R	Н	2B	3B	HR	RBI	BB	SO	SB	CS	OBP	SLG
2009	GCL Phillies	.290	31	100	12	29	9	0	2	12	18	13	1	0	.395	.440
2010	Lakewood	.290	104	376	64	109	25	2	14	77	62	74	9	7	.393	.479
2011	Lancaster	.333	35	129	20	43	9	1	4	16	14	40	0	0	.405	.512
	Clearwater	.284	93	320	48	91	14	0	9	47	56	83	3	3	.387	.413
2012	Corpus Christi	.284	131	461	94	131	27	4	21	79	88	131	7	2	.396	.497
2013	Quad Cities	.286	6	21	6	6	2	0	3	5	4	5	0	0	.400	.810
	Corpus Christi	.263	11	38	5	10	2	1	2	8	9	16	0	0	.396	.526
	Oklahoma City	.220	73	245	31	54	13	0	6	31	46	89	1	0	.340	.347
2014	Oklahoma City	.267	54	195	37	52	10	1	14	43	42	52	1	1	.397	.544
	HOUSTON	.168	95	310	42	52	13	0	13	44	50	134	2	3	.285	.335
2015	Fresno	.254	102	378	72	96	25	2	22	83	64	99	2	1	.359	.505
	HOUSTON	.191	19	47	6	9	2	0	1	6	10	17	1	0	.328	.298
2016	Fresno	.202	124	410	62	83	17	0	20	66	83	124	0	0	.337	.390
2017	Corpus Christi	.205	117	385	55	79	20	0	18	62	107	132	3	0	.376	.397
2018	DNP - SUSPEN	IDED														
2019	DNP															
2021	Mexico	.321	46	137	37	44	6	0	15	36	51	50	4	0	.503	.693
Major	League Totals	.171	114	357	48	61	15	0	14	50	60	151	3	3	.290	.331
Minor	League Totals	.235	881	3058	506	783	173	11	135	529	593	858	27	14	.376	.452

2021

- Played in 46 games with Mexico in the Mexican League and hit .321 (44-for-137) with 37 runs, 6 doubles, 15 home runs, 36 RBI, 51 walks, 50 strikeouts, and 4 stolen bases
- Traded back to Mexico from Oaxaca on May 24 without playing a game for them

2020

- Signed to play with Mexico in the Mexican League on April 2 but did not play due to pandemic
- Traded to Oaxaca from Mexico on November 4

2019

• Did not play any affiliated professional baseball

2018

- Did not play any affiliated professional baseball
- Released by Houston on May 21 while serving a 100-game suspension after testing positive for a drug of abuse

2017

Played in 117 games with Double-A Corpus Christi and hit .205 (79-for-385) with 55 runs, 20 doubles, 18 home runs, 62 RBI, 107 walks, 132 strikeouts, and 3 stolen bases

Jon Singleton Continued on page 111



Jon Singleton Continued

- Named a Texas League Mid-Season All-Star after hitting .235 (38-for-162) with 29 runs, 11 doubles, 10 home runs, 37 RBI, 56 walks, 53 strikeouts, .430 on-base percentage, and .918 OPS in 51 first half games
- Led minor league baseball in walks and ranked among Texas League leaders in home runs (T-3rd) and onbase percentage (5th, .376)
- Finished with a walk percentage of .264
- Hit his 8th professional career grand slam on May 13 vs. Midland (1 R, 2 H, 2 BB)
- Tied a career high with 4 strikeouts on July 1 at Northwest Arkansas
- Hit .190 (4-for-21) with 3 runs, 2 RBI, and 4 walks in spring training with Houston

2016

- Played in 124 games with Triple-A Fresno and hit .202 (83-for-410) with 62 runs, 17 doubles, 20 home runs, 66 RBI, 83 walks, and 124 strikeouts
- Ranked 3rd in the Pacific Coast League in walks and led Fresno in home runs and on-base percentage (.337)
- His 20th home run of the season came on September 4 at Sacramento in the form of a go-ahead 8th inning grand slam
- Outrighted to Fresno off the 40-man roster on November 22
- Hit .151 (8-for-53) with 4 runs, 2 doubles, 3 home runs, and 7 RBI in 22 spring training games

2015

- Played in 19 games with Houston and hit .191 (9-for-47) with 6 runs, 2 doubles, 1 home run, 6 RBI, 10 walks, and 17 strikeouts
- Played in 102 games with Triple-A Fresno and hit .254 (96-for-378) with 72 runs, 25 doubles, 2 triples, 22 home runs, 83 RBI, 64 walks, and 99 strikeouts
- Ranked among Pacific Coast League leaders in walks (T-4th), home runs (T-7th) and RBI (8th)
- Named the Pacific Coast League Player of the Month in May by MiLB.com after hitting .286 (32-for-112) with 22 runs, 7 doubles, 1 triple, 10 home runs, and 37 RBI
- His 37 RBI in May was the most in a single month by a Triple-A player since 2011
- Set a Fresno single-game club record with 10 RBI on May 13 at Albuquerque (2 R, 4 H, 2 HR)
- Hit 3 grand slams and 5 home runs in a span of 5 games from May 11-15 (7 R, 8 H, 5 HR, 23 RBI, 3 BB), earning Pacific Coast League Player of the Week honors from May 11-17
- Recalled by Houston on June 27 and spent a month with the Astros before being optioned back to Fresno on July 31
- Finished with Houston from September 23 to the end of the season

2014

- Played in 95 games with Houston and hit .168 (52-for-310) with 42 runs, 13 doubles, 13 home runs, 44 RBI, 50 walks, and 134 strikeouts
- Played in 54 games with Triple-A Oklahoma City and hit .267 (52-for-195) with 37 runs, 10 doubles, 1 triple, 14 home runs, 43 RBI, 42 walks, and 52 strikeouts
- Made Major League debut on June 3 vs. Los Angeles-AL and hit a solo homer, becoming the 4th player in Astros history to homer in his 1st career game
- Hit the most home runs and RBI for an Astros rookie first baseman since Jeff Bagwell in 1991
- His 50 walks were the most by an Astros rookie since Lance Berkman (56) and Mitch Meluskey (55) in 2000
- Ranked 3rd among Major League rookies in walks and tied for 4th in home runs
- Became the 1st Houston player in franchise history to hit a grand slam within his first 6 career games on June 8 at Minnesota
- Hit an inside-the-park home run on August 2 vs. Toronto
- Led the Pacific Coast League in walks, ranked 4th in home runs, and 7th in RBI at the time of his recall
- Named the Oklahoma City Player of the Month in April after hitting .293 (29-for-99) with 6 doubles, 9 home runs, and 27 RBI in 26 games
- Named the Pacific Coast League Player of the Week from April 3-13 after recording 4 home runs and 15 RBI in a 10-game stretch
- Rated by Baseball America as a top-100 prospect (82nd) entering the season
- Ranked by Baseball Prospectus and MLB.com as the top first base prospect in baseball before being called up to Houston
- Went 4-for-26 in his first big league spring training with Houston

2013

- Played in 90 games with Triple-A Oklahoma City (73), Double-A Corpus Christi (11), and Single-A Quad Cities (6), hitting .230 (70-for-304) with 42 runs, 17 doubles, 1 triple, 11 home runs, 44 RBI, 59 walks, 110 strikeouts, and 1 stolen base
- Homered in each of his 1st 3 games to start the year with Quad Cities
- Hit .400 (4-for-10) with a home run and 3 RBI in 3 Pacific Coast League postseason games
- Played in the Puerto Rican Winter League for Santurce following the season and led the league in home runs (9) and ranked 2nd in slugging (.537) and walks (26)
- Entered the season as the 27th-best prospect according to Baseball America
- Listed as the 2nd-best prospect and the 'Best Hitter for Average' in the Astros system by Baseball America

Jon Singleton Continued on page 112



Jon Singleton Continued

- Ranked by ESPN.com's Keith Law as the 32nd-best prospect in baseball
- Served a 50-game suspension to start the season for testing positive for a drug of abuse

2012

- Played in 131 games with Double-A Corpus Christi and hit .284 (131-for-461) with 94 runs, 27 doubles, 4 triples, 21 home runs, 79 RBI, 88 walks, 131 strikeouts, and 7 stolen bases
- Named a Baseball America Minor League All-Star and a Texas League Mid-Season and Post-Season All-Star
 Finished tied for 1st in the Texas League in runs scored, 2nd in walks, and 4th in OPS (.893) and extra-base bits (52)
- Honored as the Corpus Christi Hooks MVP and a MiLB.com Organization All-Star (Houston)
- Received Texas League Player of the Week honors for the weeks of May 21-29 and July 2-9
- Earned Corpus Christi Offensive Player of the Month honors in May (281, 20 R, 24 KBI) and July (347, 21 R, 14 RBI, 18 BB)
- Represented Houston in the Sirius XM All-Star Futures Game and started at first base, going 3-for-4 with a walk, 1 RBI, and 2 runs
- Played in the Arizona Fall League and hit .226 (21-for-93) with 4 doubles, 2 triples, 3 home runs, 8 RBI, and
 a .345 on-base percentage in 25 games
- Played in the Arizona Fall League Rising Stars Game
- Entered the season as the 2nd-best prospect and the 'Best Hitter for Average' in the Houston system by Baseball America
- Rated as the 34th-best prospect in baseball by Baseball America

201

- Played in 128 games with Advanced-A Clearwater (93) and Advanced-A Lancaster (35), hitting .298 (134-for-449) with 68 runs, 23 doubles, 1 triple, 13 home runs, 63 RBI, 70 walks, 123 strikeouts, and 3 stolen bases Hit .284 (91-for-320) with 48 runs, 14 doubles, 9 home runs, 47 RBI, and 56 walks with Clearwater
- Hit .333 (43-for-129) with 20 runs, 9 doubles, 1 triple, 4 home runs, 16 RBI, and 14 walks with Lancaster
- Named a Baseball America Class-A All-Star and rated as the 'Best Power Prospect'
- Entered the season rated by Baseball America as the No. 2 prospect in the Phillies system and the No. 39 prospect in baseball
- Named Florida State League Player of the Week for the week of June 27-July 3 (8-for-26, 4 R, 5 RBI)
- Traded by Philadelphia with RHP Jarred Cosart, RHP Josh Zeid, and OF Domingo Santana to Houston for OF Hunter Pence on July 29

2010

- Played in 104 games with Single-A Longwood and hit .290 (109-for-376) with 64 runs, 25 doubles, 2 triples, 14 home runs, 77 RBI, 62 walks, 74 strikeouts, and 9 stolen bases
- Ranked tied for 3rd in the South Atlantic League in on-base percentage (.393), 4th in slugging percentage (.479), and 10th in RBI
- Named the South Atlantic League's Most Outstanding Major League Prospect
- Named the Phillies Minor League Player of the Week for the week of May 17-23
- Hit .500 (21-for-42) with 3 home runs and 12 RBI over a 12-game hitting streak from May 16-27
- Ranked by Baseball America as the Phillies 20th-best prospect entering the year

2009

- Played in 31 games with Rookie-Level GCL Phillies and hit .290 (29-for-100) with 12 runs, 9 doubles, 2 home runs, 12 RBI, 18 walks, 13 strikeouts, and 1 stolen base
- Hit .522 (12-for-23) in 1st 8 professional games
- Named by Baseball America as the 7th-best prospect in the Gulf Coast League after the season

SINGLE-GAME CAREER BESTS

Hits: 4 (7x), Last – 4/21/16 w/ Fresno vs. Salt Lake RBI: 10 – 5/13/15 w/ Fresno at Albuquerque

Runs: 4 – 5/8/12 w/ Corpus Christi vs. San Antonio

HR: 2 (12x), Last – 5/23/16 w/ Fresno vs. Oklahoma City GS: 1 (8x), Last – 5/13/17 w/ Corpus Christi vs. Midland

K: 4 (9x), Last – 7/1/17 w/ Corpus Christi at Northwest Arkansas

BB: 4 – 5/20/14 w/ Oklahoma City at New Orleans

SB: 1 (27x), Last – 6/17/17 w/ Corpus Christi at Midland

Hit Streak: 12 (2x), Last – 6/3 – 6/16/15 w/ Fresno



ETHAN SMALL • LHP



BATS: Left THROWS: Left HEIGHT: 6-4 WEIGHT: 215

BORN: February 14, 1997 in Jackson, TN

RESIDES: Spring Hill, TN

OPENING DAY AGE: 25 MLB SERVICE: 0.000 ACQUIRED: Drafted by Milwaukee in the 1st round (28th

overall) of the 2019 First-Year Player Draft

PERSONAL

- Ethan Robert Small
- 3rd professional season; all with Milwaukee
- Originally drafted by Arizona in the 26th round of the 2018 MLB Draft but did not sign
- Signed by Brewers scout Scott Nichols

DID YOU KNOW?

- Enters the 2022 season as the #9 prospect in the organization according to Baseball America and the #7 prospect according to MLB Pipeline
- Chose to attend Mississippi State over offers from Vanderbilt and Austin Peay
- Was a non-roster invitee to Milwaukee's Major League spring training

HIGH SCHOOL/COLLEGE

- Graduated from Lexington (TN) High School
- Named All-American and All-State as a junior and senior
- First-Team Class AA All-State honors were as an infielder as a junior and pitcher as a senior
- Attended Mississippi State University from 2016-19
- Graduated with a bachelor's degree in clinical exercise physiology
- Named National Pitcher of the Year from the College Baseball Foundation and ABCA as a junior
- Became the 7th MSU player to earn unanimous All-American honors
- Named SEC Pitcher of the Year and First-Team All-SEC as a junior
- Was a semifinalist for the Golden Spikes Award and Dick Howser Trophy
- Finished among SEC leaders in starts (1st, 18), strikeouts (2nd, 122) and strikeouts per nine innings (6th, 10,84) as a sophomore
- Named SEC First-Year Academic Honor Roll as a freshman

CAREER STATISTICS

				<u> </u>					1011	<u> </u>							
YE	AR CLUB	W-L	ERA	G	GS	CC	SH	SV	IP	Н	R	ER	HR	НВ	BB	SO	WP
201	9 AZL Brewers	0-0	0.00	2	2	0	0	0	3.0	0	0	0	0	0	0	5	2
	Wisconsin	0-2	1.00	5	5	0	0	0	18.0	11	5	2	0	0	4	31	1
202	21 Biloxi	2-2	1.96	8	8	0	0	0	41.1	26	10	9	1	2	21	67	6
	Nashville	2-0	2.06	9	9	0	0	0	35.0	27	9	8	3	1	21	24	2
	ACL Brewers-G	0-0	0.00	1	1	0	0	0	1.0	2	0	0	0	0	0	1	0
Mii	nor League Totals	4-4	1.74	25	25	0	0	0	98.1	66	24	19	4	3	46	128	9
202	21																

- Went 4-2 with a 1.98 ERA in 18 games (18 starts) with Nashville, Double-A Biloxi and the ACL Brewers-Gold...77.1 IP, 55 H, 19 R, 17 ER, 42 BB, 92 K
- Named a MiLB.com Organization All-Star (Milwaukee)
- Named to the MLB Futures Game and pitched for the NL Futures team
- Named Double-A South Pitcher of the Week for May 31-June 6...0-0, 0.00 ERA, 2 GS, 10.2 IP, 3 H, 0 R, 6 BB. 19 K
- Began the season on Biloxi's Opening Day roster and pitched in 8 games prior to being transferred to Nashville on June 24
- Allowed 3 or less runs in 7 of his 8 starts with Biloxi and didn't allow any runs in 4 of the starts
- Tossed 5.0 no-hit innings on May 15 vs. Mississippi...W, 5.0 IP, 0 H, 0 R, 5 BB, 6 K
- Logged a career-high 7.0 innings on June 18 at Rocket City...W, 7.0 IP, 3 H, 0 R, 1 BB, 9 K
- Notched the first two 10+ strikeout games of his career on June 1 at Montgomery (11) and June 12 vs. Mississippi (12)
- Turned in consecutive scoreless outings with Nashville on June 30 vs. Louisville (6.0 IP, 3 H, 0 R, 2 BB, 4 K) and July 6 at Gwinnett (W, 6.0 IP, 6 H, 0 R, 2 BB, 1 K)
- Placed on Nashville's injured list on July 15 with a left finger injury and missed over a month
- Pitched for Leones del Escogido in the Dominican Winter League

2020

- Spent the season at the Milwaukee Brewers Alternate Training Site in Appleton, Wisconsin
- Entered the 2020 season as the 5th-best prospect in the organization according to Baseball America

Ethan Small Continued on page 114



2019

- Went 0-2 with a 0.86 ERA in 7 games (7 starts) with Single-A Wisconsin and the AZL Brewers...21.0 IP, 11 H, 5 R, 2 ER, 4 BB, 36 K
- Began his professional career with the AZL Brewers and made 2 starts prior to being promoted to Wisconsin on August 1
- · Limited hitters to a .151 batting average
- Averaged 15.43 strikeouts per nine innings
- Did not allow a run until his 5th professional appearance on August 9 at Burlington
- Did not allow any hits or runs in 4 of 7 outings

SINGLE-GAME CAREER BESTS

Innings: 7.0 – 6/18/21 w/ Biloxi at Rocket City Strikeouts: 12 – 6/12/21 w/ Biloxi vs. Mississippi 10+ K Games: 2, Last – 6/12/21 w/ Biloxi vs. Mississippi Walks: 5 (2x), Last – 6/24/21 w/ Nashville vs. Charlotte Shutouts: None

Complete Games:

Hits: 7 – 5/7/21 w/ Biloxi at Birmingham

Runs: 4 (2x), Last – 9/24/21 w/ Nashville vs. Columbus HR: 1 (4x), Last – 9/30/21 w/ Nashville at Indianapolis Winning Streak: 2 Games – 7/6 – 9/30/21 w/ Nashville Losing Streak: 2 Games – 8/16 – 8/30/19 w/ Wisconsin





BRETT SULLIVAN • C/OF



BATS: Left THROWS: Right HEIGHT: 6-1 WEIGHT: 195

BORN: February 22, 1994 in Stockton, CA

RESIDES: Alamo, CA

OPENING DAY AGE: 28 MLB SERVICE: 0.000 ACQUIRED: Signed as a free agent by Milwaukee on

December 21, 2021

PERSONAL

- Brett Charles Sullivan
- 8th professional season; 1st with Milwaukee
- Originally selected by Tampa Bay in the 17th round of the 2015 First-Year Player Draft
- · Signed by Rays scout Alan Hull

DID YOU KNOW?

- Older brother Tyler also played for Pacific (was a year older) and was selected in the 2015 First-Year Player Draft by the White Sox in the 14th round
- His father Mike Sullivan played baseball and football at Sacramento State
- Was a non-roster invitee to Milwaukee's Major League spring training

HIGH SCHOOL/COLLEGE

- Graduated from Stockton Lincoln (CA) High School
- Hit .386 as a senior, earning Offensive Player of the Year, 1st Team All-League, All-Area and Second-Team All-State honors
- Attended University of the Pacific from 2013 to
- 2015 and majored in communication
- Became the 1st player in Pacific program history to hit for the cycle his sophomore year
- Played for the Bourne Braves in the Cape Cod League in the summer of 2014, batting .281 with 8 doubles, 3 triples, 1 home run, and 17 RBI

CAREER STATISTICS

				011			<i>,</i> .	110	110	_						
YEAF	RCLUB	AVG	G	AB	R	Η	2B	3B	HR	RBI	BB	SO	SB	CS	OBP	SLG
2015	Princeton	.260	65	265	47	69	20	3	11	31	10	35	5	0	.296	.483
2016	Bowling Green	.283	118	470	75	133	34	0	13	81	24	70	17	4	.314	.438
2017	Charlotte	.301	83	326	44	98	19	5	8	67	14	29	14	4	.330	.463
	Montgomery	.272	24	92	12	25	5	0	0	7	3	11	4	0	.302	.326
2018	Montgomery	.266	111	421	47	112	19	4	7	65	34	55	17	7	.322	.380
2019	Montgomery	.280	102	364	53	102	25	5	10	51	32	48	21	5	.333	.459
2021	Durham	.223	90	309	48	69	20	0	9	35	31	54	7	4	.302	.375
Minor	League Totals	.271	593	2247	326	608	142	17	58	337	148	302	85	24	.317	.426

2021

- Played in 90 games with Triple-A Durham and hit .223 (69-for-309) with 48 runs, 20 doubles, 9 home runs, 35 RBI, 31 walks, 54 strikeouts, and 7 stolen bases
- Finished with 18 multi-hit games and 8 RBI games
- Recorded a hit in 7-straight games from June 24-July 2 (10-for-26, 2 2B, 2 HR, 6 RBI, 2 BB)
- Had a season-high 3 hits on August 25 at Charlotte (1 R, 1 2B)
- Began season with 6 hits in first 4 games (5 R, 2 2B, 1 RBI, 1 BB)
- Made 61 starts at catcher, logging 529.1 innings behind the dish (4 errors, 6 past balls)
- Threw out 19 of 57 attempted stealers (.667 stolen base percentage)
- Played in a career-best 19 spring training games with Tampa Bay (7-for-27, 7 RBI)
- Elected free agency at the end of the season on November 7

2020

- · Played in 5 games with the Sugar Land Lightning Slots of the Constellation Energy League (Indy)
- Added to Tampa Bay's 60-man player pool on July 28 and was with at Tampa Bay's Alternate Training Site
 the rest of the season
- Was a Tampa Bay non-roster invite to spring training and was still with major league camp at the time of the COVID-19 shutdown
- · Played for the Leones del Escogido in the Dominican Winter League after the season

2019

- Played in 102 games with Double-A Montgomery and hit .280 (102-for-364) with 53 runs, 25 doubles, 5 triples, 10 home runs, 51 RBI, 32 walks, 48 strikeouts, and 21 stolen bases
- Named a MiLB.com Organization All-Star (Tampa Bay)
- Ranked among Southern League leaders in batting average (10th), doubles (T-6th), extra-base hits (10th, 40), and slugging percentage (8th, .459)
- Tied for 8th among Rays minor leaguers in both doubles and extra-base hits
- Hit for the cycle on June 5 vs. Tennessee (4-for-4, 3 R, 2 RBI), becoming the 2nd player to hit for the cycle in Montgomery in franchise history (1st was Elliot Johnson in 2006)

Brett Sullivan Continued on page 116

Brett Sullivan Continued

- · Made 56 starts in left field and 14 starts at catcher
- Made 1st 2 pitching appearances of professional career (2.0 IP, 1 H, 1 R, 1 ER, 1 HB)

2018

- Played in 111 games with Double-A Montgomery and hit .266 (112-for-421) with 47 runs, 19 doubles, 4 triples, 7 home runs, 65 RBI, 34 walks, 55 strikeouts, and 17 stolen bases
- Named a Southern League Midseason All-Star after hitting .277 (56-for-202) with 29 runs, 9 doubles, 3 triples, 4 home runs, 36 RBI, 17 walks, and 12 stolen bases in 53 first half games
- Named Southern League Player of the Week for August 27-September 3 after going (13-for-27) with 4 doubles, 1 triple, 1 home run, and 9 RBI
- Tied for 7th in the Southern League in RBI, which ranked 9th among Rays minor leaguers
- Had a .996 fielding percentage in 76 games at catcher over 665.0 innings

2017

- Played in 107 games with Advanced-A Charlotte (83) and Double-A Montgomery (24), hitting .294 (123-for-418) with 56 runs, 24 doubles, 5 triples, 8 home runs, 74 RBI, 17 walks, 40 strikeouts, and 18 stolen bases
- Named a Florida State League Mid-Season and Post-Season All-Star after hitting .301 (98-for-326) with 44 runs, 19 doubles, 5 triples, 8 home runs, 67 RBI, 14 walks, and 14 stolen bases with Charlotte
- Finished tied for 2nd in RBI in the Florida State League and ranked 2nd in RBI among Rays minor leaguers
- Hit .313 (15-for-48) in 14 games with the Surprise Saguaros in the Arizona Fall League
- Ranked by Baseball America as having the best Strike-Zone Judgement in the Florida State League

2016

- Played in 118 games with Single-A Bowling Green and hit .283 (133-for-470) with 75 runs, 34 doubles, 13 home runs, 81 RBI, 24 walks, 70 strikeouts, and 17 stolen bases
- Named a Midwest League Mid-Season All-Star, hitting .295 (65-for-220) with 45 runs, 13 doubles, 10 home runs, 51 RBI, 15 walks, and 10 stolen bases in 56 first half games
- Named Midwest League Player of the Week from June 13-19 after going 13-for-26 with 11 RBI
- Led Rays minor leaguers in RBI, tied for 1st in doubles, and tied for 3rd in hits
- Tied for 2nd in the Midwest League in RBI and tied for 3rd in runs
- Played in 65 games at catcher in his first season behind the plate

2015

- Played in 65 games with Rookie-Level Princeton and hit .260 (69-for-265) with 47 runs, 20 doubles, 3 triples, 11 home runs, 31 RBI, 10 walks, 35 strikeouts, and 5 stolen bases
- Led the Appalachian League with 34 extra-base hits and tied for 3rd in runs, doubles, and home runs
- Recorded his 1st multi-home run game of his career on August 28 at Johnson City (3 H, 3 R, 2 RBI)

SINGLE-GAME CAREER BESTS

Hits: 4 (4x), Last – 8/7/19 w/ Montgomery at Birmingham RBI: 5 (2x), Last – 6/25/17 w/ Charlotte at St. Lucie Runs: 3 (9x), Last – 9/16/21 w/ Durham at Charlotte HR: 2 – 8/28/15 w/ Princeton at Johnson City GS: 1 (2x), Last – 6/29/17 w/ Charlotte vs. Tampa K: 4 – 4/28/16 w/ Bowling Green vs. Clinton BB: 3 – 5/20/18 w/ Montgomery at Birmingham SB: 3 (2x), Last – 7/24/19 w/ Montgomery at Tennessee Hit Streak: 13 – 5/15-6/1/18 w/ Montgomery



BRICE TURANG • INF



BATS: Left THROWS: Right HEIGHT: 6-0 WEIGHT: 169

BORN: November 21, 1999 in Placentia, CA

RESIDES: Glendale, AZ

OPENING DAY AGE: 22 MLB SERVICE: 0.000 ACQUIRED: Drafted by Milwaukee in the 1st Round (21st

overall) of the 2018 First-Year Player Draft

PERSONAL

- · Brice Craig Turang
- · 4th professional season; all with Milwaukee
- Signed by Brewers scout Wynn Pelzer

DID YOU KNOW?

- His father, Brian, played for the Seattle Mariners in 1993 and 1994
- Mother played for Long Beach State University softball
- · Has four sisters-all of whom played college athletics
- Enters the 2022 season as the #2 prospect in the organization according to Baseball America and the #4 prospect according to MLB Pipeline
- Was a non-roster invitee to Milwaukee's Major League spring training

HIGH SCHOOL/COLLEGE

- Graduated from Santiago (CA) High School
- Was committed to Louisiana State University prior to being drafted by Milwaukee
- Was named National Freshman of the Year by MaxPreps
- Named to the American Family Insurance ALL-USA Baseball First Team by USA TODAY

CAREER STATISTICS

				<u></u>			<u> </u>	<u> </u>	<u> </u>	_							
YEAR	CLUB	AVG	G	AB	R	Н	2B	3B	HR	RBI	BB	SO	SB	CS	OBP	SLG	
2018	AZL Brewers	.319	13	47	11	15	2	0	0	7	9	6	8	1	.421	.362	
	Helena	.268	29	112	26	30	4	1	1	11	22	28	6	1	.385	.348	
2019	Wisconsin	.287	82	303	57	87	13	4	2	31	49	54	21	4	.384	.376	
	Carolina	.200	47	170	25	34	6	2	1	6	34	47	9	1	.338	.276	
2021	Biloxi	.264	73	288	40	76	14	3	5	39	28	48	11	7	.329	.385	
	Nashville	.245	44	143	19	35	7	0	1	14	32	35	9	2	.381	.315	
Minor	League Totals	.261	288	1063	178	277	46	10	10	108	174	218	64	16	.364	.351	

2021

- Played in 117 games with Nashville and Double-A Biloxi and hit .258 (111-for-431) with 59 runs, 21 doubles, 3 triples, 6 home runs, 53 RBI, 60 walks, 83 strikeouts and 20 stolen bases
- Began the season on Biloxi's Opening Day roster and played in 73 games before being transferred to Nashville on August 3
- Had 30 multi-hit games and 13 multi-RBI games
- Had a career-best 15-game hitting streak from May 26-June 11 with Biloxi when he hit .375 (24-for-64) with 12 runs, 4 doubles, 1 triple, 2 home runs, 12 RBI and 4 walks
- Set career-highs with 4 RBI on May 29 vs. Pensacola and August 5 vs. Toledo
- Reached safely in 17 consecutive games from August 27-September 18
- Hit .313 (31-for-99) with 17 runs, 8 doubles, 1 triple, 2 home runs and 16 RBI in 24 games in the month of June with Biloxi

2020

• Spent the season at the Milwaukee Brewers Alternate Training Site in Appleton, Wisconsin

2019

- Played in 129 games with Advanced-A Carolina (47) and Single-A Wisconsin (82) and hit .256 (121-for-473) with 82 runs, 19 doubles, 6 triples, 3 home runs, 37 RBI, 83 walks and 101 strikeouts
- Began the season with Wisconsin and played in 82 games prior to being promoted to Carolina on July 8
- Named a Midwest League Mid-Season All-Star
- Had 32 multi-hit games and 5 multi-RBI games
- Recorded a career-best 14-game hitting streak from April 14-28 when he hit .396 (21-for-53) with 12 runs, 6 doubles, 1 triple and 6 RBI
- Had a 12-game hitting streak from May 13-23 when he hit .404 (19-for-47) with 9 runs, 2 doubles, 1 triple, 1 home run and 7 RBI
- Was among Midwest League leaders in runs (57, 1st), hits (87, 3rd), stolen bases (21, 3rd) and walks (49, 4th) when he was promoted to the Carolina League
- Went 30-for-35 in stolen base attempts

Brice Turang Continued on page 118

Brice Turang Continued

• Entered the 2019 season as the 4th-best prospect in the organization according to Baseball America

2018

- Played in 42 games with Rookie-Level Helena and the AZL Brewers and hit .283 (45-for-159) with 37 runs, 6 doubles, 1 triple, 1 home run, 18 RBI, 31 walks and 34 strikeouts
- Began his professional career with the AZL Brewers and played in 13 games prior to being promoted to Helena
- Had 10 multi-hit games and 5 multi-RBI games
- Went 14-for-16 in stolen base attempts

SINGLE-GAME CAREER BESTS

Hits: 4 (3x), Last – 6/2/19 w/ Wisconsin v. Peoria RBI: 4 (2x), Last – 8/5/21 w/ Nashville v. Toledo Runs: 3 (5x), Last – 6/10/21 w/ Biloxi v. Mississippi HR: 1 (10x), Last – 8/11/21 w/ Nashville at Louisville GS:

GS: K: 3 (4x), Last – 6/20/21 w/ Biloxi at Rocket City BB: 3 (2x), Last – 8/29/21 w/ Nashville v. Gwinnett SB: 2 (7x), Last – 8/25/21 w/ Nashville v. Gwinnett Hit Streak: 15 Games – 5/26 – 6/11/21 w/ Biloxi



ZACH VENNARO • RHP



BATS: Right THROWS: Right HEIGHT: 6-6 WEIGHT: 220

BORN: June 3, 1996 in New Hartford, NY

RESIDES: New Hartford, NY

OPENING DAY AGE: 25 MLB SERVICE: 0.000

ACQUIRED: Signed as a free agent by Milwaukee on June

19, 2019

PERSONAL

- Zachary Nicholas Vennaro
- 3rd professional season; all with Milwaukee
- Signed by Brewers scout Bryan Gale

DID YOU KNOW?

• Pitched for the Ottawa Champions of the Canadian-American Association in 2019 before signing with Milwaukee

HIGH SCHOOL/COLLEGE

- Graduated from New York Mills (NY) High School
- Attended the University of Mount Olive (NC) from 2015-2018 where he was named to the NCBWA First Team and ABCA/Rawlings Second Team in NCAA Division 2
- Played for the Mohawk Valley DiamondDawgs in 3 seasons of the Perfect Game Collegiate Baseball League where he was an All-Star closer

CAREER STATISTICS

YEAR	R CLUB	W-L	ERA	G	GS	CG	SH	SV	IP	Η	R	ER	HF	HB	BB	SO	WP
2019	Ottawa	1-0	3.09	10	0	0	0	2	11.2	7	4	1	0	0	5	16	1
	AZL Brewers-G	0-3	3.86	21	0	0	0	3	28.0	32	19	12	1	2	9	35	3
	Biloxi		7.61														
Minor	League Totals	1-6	5.98	58	0	0	0	5	64.2	79	54	43	9	7	32	85	6

2021

- Went 1-3 with a 7.61 ERA in 37 games (no starts) with Double-A Biloxi...36.2 IP, 2 SV, 47 H, 35 R, 31 ER, 8 HR, 23 BB, 50 K
- Had a 2.00 ERA (9.0 IP/2 ER) through 8 appearances in May (9 H, 5 R, 8 BB, 13 K)
- Finished with 23 scoreless appearances with 20 of them 1.0+ innings pitched
- Held opponents to a .213 average (10-for-47) with 2 outs
- Allowed 3+ runs in 6 outings, including allowing 5 runs on 2 occasions
- Made 3 appearances with Milwaukee in spring training (1.1 IP, 1 H, 1 ER, 4 BB, 1 K)

2020

· Did not play in affiliated baseball due to pandemic

2019

- Went 0-3 with a 3.86 ERA in 21 games (no starts) with Rookie-Level AZL Brewers Gold...28.0 IP, 3 SV, 34 H, 19 R, 12 ER, 9 BB, 35 K
- Tied for the Arizona League lead in appearances
- Pitched 1.0 hitless inning in Brewers organization debut on June 20 at AZL Padres 1 (1 BB, 1 K)
- Tossed a single-game high 3.0 innings on August 2 at AZL Cubs 1 (5 H, 1 ER, 1 BB, 4 K)

SINGLE-GAME CAREER BESTS

Innings: 3.0 – 8/2/19 w/ AZL Brewers Gold at AZL Cubs 1 Strikeouts: 5 – 8/7/19 w/ AZL Brewers Gold at AZL Reds

10+ K Games: None

Walks: 3 - 7/2/21 w/ Biloxi at Pensacola

Shutouts: None

Complete Games: None

Hits: 5 (2x), Last – 6/13/21 w/ Biloxi vs. Mississippi

Runs: 5 (3x), Last – 8/1/21 w/ Biloxi vs. Montgomery

HR: 2 – 7/10/21 w/ Biloxi vs. Birmingham

Winning Streak: 1 Game – 6/6/21 w/ Biloxi

Losing Streak: 3 Games (2x), Last – 7/2/21-present w/ Biloxi

JAMIE WESTBROOK • INF/OF



BATS: Right THROWS: Right HEIGHT: 5-9 WEIGHT: 170

BORN: June 18, 1995 in Springfield, MA

RESIDES: Chandler, AZ

OPENING DAY AGE: 26 MLB SERVICE: 0.000 ACQUIRED: Signed as a free agent by Milwaukee on

October 30, 2020

PERSONAL

HIGH SCHOOL/COLLEGE

- Jamie Vaughn Westbrook 9th professional season; 2nd with Milwaukee
- Drafted by Arizona in the 5th round of the 2013 First-Year Player Draft
- Signed by Diamondbacks scout Doyle Wilson
- Graduated from Basha (AZ) High School where he hit over .500 during a 4-year varsity career
- Hit over .500 during his 4-year varsity career

CAREER STATISTICS

				\mathbf{O}_{I}	III.		<u> </u>	110	110	<u>U</u>						
YEAF	RCLUB	AVG	G	AB	R	Η	^{2}B	3B	HR	RBI	BB	SO	SB	CS	OBP	SLG
2013	AZL D-Backs	.292	40	154	31	45	8	8	1	20	17	21	3	3	.373	.468
	Missoula	.254	17	67	12	17	3	0	1	13	6	20	1	0	.315	.343
2014	South Bend	.259	131	509	69	132	27	4	8	49	38	98	6	3	.314	.375
2015	Visalia	.319	123	480	75	153	33	4	17	72	24	69	14	4	.357	.510
2016	Mobile	.262	122	435	50	114	21	1	5	36	26	60	10	5	.312	.349
2017	AZL D-Backs	.286	2	7	1	2	0	0	1	1	0	0	0	0	.286	.714
	Jackson	.265	104	377	38	100	19	3	8	55	16	43	2	2	.305	.395
2018	Jackson	.287	107	408	65	117	20	5	15	68	24	71	4	3	.336	.471
	Reno	.391	7	23	6	9	1	0	4	6	2	2	0	0	.440	.957
2019	Jackson	.269	98	342	51	92	20	1	13	59	32	68	1	1	.340	.447
	Reno	.321	30	106	25	34	6	0	3	18	16	15	0	1	.413	.462
2021	Nashville	.287	70	251	45	72	15	1	11	47	21	42	2	0	.353	.486
	Biloxi	.261	19	69	12	18	1	1	1	7	9	12	1	0	.354	.348
Minor	League Totals	.280	870	3228	480	905	174	28	88	451	231	521	44	22	.336	.433

- Played in 89 games with Nashville and Double-A Biloxi and hit .281 (90-for-320) with 57 runs, 16 doubles, 2 triples, 12 home runs, 54 RBI, 30 walks and 54 strikeouts
- Played for the United States of America Olympic Baseball Team and won a silver medal in the Olympics
- Began the season on Nashville's Opening Day roster
- Had 23 multi-hit games and 13 multi-RBI games
- Had a 10-game hitting streak from June 8-18 in which he hit .455 (20-for-44) with 9 runs, 6 doubles, 2 home runs, 10 RBI and 1 walk
- Reached safely in a team-best 27 consecutive games from June 8-July 15 in which he hit .376 (38-for-101) with 20 runs, 9 doubles, 6 home runs, 26 RBI and 8 walks
- Matched a single-game franchise record with 4 walks on May 7 at Toledo
- Hit a walk-off RBI single in the bottom of the 9th inning on June 24 vs. Charlotte
- Hit back-to-back home runs with Tim Lopes on June 9 vs. Indianapolis and June 23 vs. Charlotte
- Four of his 11 home runs were go-ahead blasts
- Drilled a pair of home runs on July 6 at Gwinnett
- Hit .342 (27-for-79) with 12 runs, 7 doubles, 3 home runs and 18 RBI in 20 games in the month of June Hit .381 (24-for-63) with runners in scoring position
- Matched a career-high with 4 hits on May 4 at Toledo and June 16 at Gwinnett, and 5 RBI on June 11 vs. Indianapolis
- Had at-bats from every spot in the batting order (1-9) and hit .405 (30-for-74) while batting second

2020

- Was a non-roster invite to San Francisco's Major League spring training prior the pandemic
- Released on June 25
- Played in 27 games with the Sugar Land Lightning Sloths of the Constellation Energy League (Indy)

2019

- Played in 128 games with Triple-A Reno (30) and Double-A Jackson (98) and hit .281 (126-for-448) with 76 runs, 26 doubles, 1 triple, 16 home runs, 77 RBI, 48 walks and 83 strikeouts
- Began the season with Jackson and played in 98 games prior to being promoted to Reno on August 1
- Named a Southern League Mid-Season All-Star

Jamie Westbrook Continued on page 121



Jamie Westbrook Continued

- Had 31 multi-hit games and 21 multi-RBI games
- Had a 14-game hitting streak from April 5-23 and hit .291 (16-for-55) with 9 runs, 1 double, 1 triple, 5 home runs and 10 RBI
- Hit .316 (31-for-98) with 23 runs, 6 doubles, 3 home runs and 16 RBI in 28 games in the month of August
- In his second game with Reno he went 3-for-4 with 5 runs, 5 RBI and his 7th-career 2-homer game

2018

- Played in 114 games with Triple-A Reno (7) and Double-A Jackson (107) and hit .292 (126-for-431) with 71 runs, 21 doubles, 5 triples, 19 home runs, 74 RBI, 26 walks and 73 strikeouts
- Named a Southern League Mid-Season and Post-Season All-Star
- Named Southern League Player of the Week for May 28-June 3 when he hit .346 (9-for-26) with 7 runs, 2 triples, 2 home runs and 5 RBI
- Ĥad 37 multi-hit games and 22 multi-RBI games
- Clubbed three two-homer games...June 9 at Mobile, August 3 v. Colorado Springs and August 7 v. Oklahoma City
- Hit .319 (30-for-94) with 16 runs, 4 doubles, 3 home runs and 14 RBI in 25 games in the month of April

2017

- Played in 106 games with Double-A Jackson (104) and the AZL Diamondbacks (2) and hit .266 (102-for-384) with 39 runs, 19 doubles, 3 triples, 9 home runs, 56 RBI, 16 walks and 43 strikeouts
- Named Southern League Player of the Week for April 24-30 when he hit .481 (13-for-27) with 6 doubles, 1 triple and 9 RBI
- Ĥad 22 multi-hit games and 11 multi-RBI games

2016

- Played in 122 games with Double-A Mobile and hit .262 (114-for-435) with 50 runs, 21 doubles, 1 triple, 5 home runs, 36 RBI, 26 walks and 60 strikeouts
- Named Southern League Player of the Week for May 16-22 when he hit .522 (15-for-27) with 6 runs, 4 doubles, 2 home runs and 10 RBI
- Had 33 multi-hit games and 8 multi-RBI games
- Went 10-for-15 in stolen base attempts

2015

- Played in 123 games with Advanced-A Visalia and hit .319 (153-for-480) with 75 runs, 33 doubles, 4 triples, 17 home runs, 72 RBI, 24 walks and 69 strikeouts
- Named a MiLB.com Organization All-Star (Arizona)
- Named a California League Post-Season All-Star
- · Named a Baseball America High Class A All-Star
- Had 45 multi-hit games and 14 multi-RBI games
- Had a 14-game hitting streak from July 29-August 12 and hit .403 (25-for-62) with 13 runs, 6 doubles, 2 home runs and 11 RBI
- Hit over .300 in May (.326), July (.309) and August (.364)
- Went 14-for-18 in stolen base attempts

2014

- Played in 131 games with Single-A South Bend and hit .259 (132-for-509) with 69 runs, 27 doubles, 4 triples, 8 home runs, 49 RBI, 38 walks and 98 strikeouts
- Had 34 multi-hit games and 8 multi-RBI games
- Had an 11-game hitting streak from April 11-22 and hit .327 (16-for-49) with 12 runs, 6 doubles and 3 RBI

2013

- Played in 57 games with Rookie-Level Missoula (17) and the AZL Diamondbacks (40) and hit .281 (62-for-221) with 43 runs, 11 doubles, 8 triples, 2 home runs, 33 RBI, 23 walks and 41 strikeouts
- Had 13 multi-hit games and 8 multi-RBI games

SINGLE-GAME CAREER BESTS

Hits: 4 (10x), Last -6/16/21 w/ Nashville at Gwinnett RBI: 5 (2x), Last -6/11/21 w/ Nashville v. Indianapolis Runs: 5-8/2/19 w/ Reno v. Omaha HR: 2 (8x), Last -7/6/21 w/ Nashville at Gwinnett GS: 1 (3x), Last -7/12/18 w/ Jackson v. Mobile K: 4 (2x), Last -7/23/15 w/ Visalia v. Modesto BB: 4-5/7/21 w/ Nashville at Toledo

SB: 2 – 7/16/15 w/ Visalia at Lake Elsinore

Hit Streak: 14 Games (2x), Last - 4/5-23 w/ Jackson

TYLER WHITE • INF



BATS: Right THROWS: Right HEIGHT: 5-11 WEIGHT: 225

BORN: October 29, 1990 in Mooresboro, NC

RESIDES: Houston, TX

OPENING DAY AGE: 31 MLB SERVICE: 2.101 ACQUIRED: Signed as a free agent by Milwaukee on

January 20, 2022

PERSONAL

- Brian Tyler White
- 9th professional season; 1st with Milwaukee
- Originally drafted by Houston in the XX Round of the 2013 First-Year Player Draft
- Signed by Astros scout Doyle Wilson

DID YOU KNOW?

- Nickname is "Big Puddin," given to him by former Houston radio host and current Nashville radio host Josh Innes
- Was a non-roster invitee to Milwaukee's Major League spring training

HIGH SCHOOL/COLLEGE

- Graduated from Chase (NC) High School
- Named to the All-State Team during his senior season after hitting .407 and leading Chase to the Southwestern 2A-3A conference championship game
- Played 4 seasons at Western Carolina University from 2010-13 as a first and third baseman
- Batted .325 with 77 multi-hit games during his career, finishing with the 4th-most hits (287) and the 3rd-most doubles (64) in program history
- Named the Southern Conference Player of the Year as a senior in 2013

CAREER STATISTICS

				\mathcal{L}_{L}	IIL.		<u> </u>	110	110	<u>U</u>						
YEAI	RCLUB	AVG	G	AB	R	Н	2B	3B	HR	RBI	BB	SO	SB	CS	OBP	SLG
2013	Greeneville	.344	18	64	10	22	3	0	2	12	7	8	2	0	.406	.456
	GCL Astros	.365	18	63	11	23	9	0	1	15	7	7	0	2	.474	.556
	Tri-City	.286	28	112	19	32	2	0	3	25	13	9	1	0	.362	.384
2014	Quad Cities	.305	71	239	41	73	20	1	7	41	35	40	0	1	.414	.485
	Lancaster	.267	43	150	28	40	13	1	8	23	28	27	0	0	.403	.527
2015	Corpus Christi	.284	59	190	33	54	6	0	7	40	42	35	1	0	.415	.426
	Fresno	.362	57	213	37	77	19	1	7	59	42	38	0	1	.467	.559
2016	Fresno	.241	44	174	28	42	4	1	13	29	16	30	1	1	.305	.500
	HOUSTON	.217	86	249	24	54	16	0	8	28	23	65	1	0	.286	.378
2017	Fresno	.300	111	436	84	131	22	1	25	89	47	101	7	3	.371	.528
	HOUSTON	.279	22	61	7	17	6	0	3	10	4	16	0	1	.328	.525
2018	Fresno	.333	70	255	55	85	18	0	14	53	46	39	1	1	.444	.569
	HOUSTON	.276	66	210	27	58	12	3	12	42	24	49	0	1	.354	.533
2019	HOUSTON	.225	71	218	16	49	14	0	3	21	32	74	0	0	.320	.330
	LOS ANGELES-NI	L.045	12	22	2	1	0	0	0	2	4	4	0	0	.192	.045
2021	Buffalo	.292	105	353	54	103	26	0	13	65	80	73	2	2	.424	.476
Major	League Totals	.236	257	760	76	179	48	3	26	103	87	208	1	2	.315	.409
Minor	League Totals	.303	624	2249	400	682	142	5	100	451	363	407	15	11	.407	.504
	-															

2021

- Played in 105 games with Triple-A Buffalo and hit .292 (103-for-353) with 54 runs, 26 doubles, 13 home runs, 65 RBI, 80 walks, 73 strikeouts, 2 stolen bases, and a .424 on-base percentage
- Named a MiLB.com Organization All-Star (Toronto)
- Led Triple-A East in walks and finished among league leaders in on-base percentage (2nd), batting average (6th), OPS (8th, 900), and RBI (T-9th)
- Ranked among Toronto minor leaguers in on-base percentage (2nd), walks (2nd), OPS (3rd), hits (T-4th), doubles (T-4th), batting average (5th), total bases (5th, 168), RBI (T-5th), home runs (6th), slugging percentage (6th, 476), and extra-base hits (T-6th)
- Named the Triple-A East Offensive Player of the Week from July 20-25 after hitting .364 (8-for-22) with 7 runs, 2 doubles, 4 home runs, 12 RBI, and 6 walks in 6 games
- Opened season with an 8-game hitting streak (11 H, 5 2B, 1 RBI, 3 BB)
- Finished with 30 multi-hit games and 17 multi-RBI games
- Hit .341 (62-for-182) with 15 doubles, 9 home runs, and 44 RBI in 54 Buffalo home games
- Hit .352 (31-for-88) with 11 runs, 10 doubles, 2 home runs, and 20 RBI in 25 games in August
- Played in 21 games with Toronto in spring training (3-for-29, 2 R, 1 HR, 3 RBI, 14 K)

2020

- Played in 9 games with SK Wyverns of the Korean Baseball Organization, hitting .136 (3-for-22) with 3 runs, 1 double, 1 home run, 4 RBI, and 6 walks
- Signed as a free agent by Toronto on December 18

Tyler White Continued on page 123



Tyler White Continued

- Designated for assignment on February 10 and outrighted to Triple-A Oklahoma City with Dodgers organization
- Was released by Los Angeles-NL on July 14 and signed with SK Wyverns on July 15

2019

- Played in 83 games with Houston (71) and Los Angeles-NL (12) and hit .208 (50-for-240) with 18 runs, 14 doubles, 3 home runs, 23 RBI, 36 walks, 78 strikeouts
- Walked 3 times in a game on April 16 at Oakland and on June 17 at Cincinnati
- Pitched in 4 games with Houston, allowing 8 runs and 7 hits over 3.1 innings
- Traded by Houston to Los Angeles-NL for RHP Andre Scrubb on July 25
- Ended his campaign with a Major League career long 20 at-bat hitless streak for the Dodgers
- Placed on the injured list with a right trapezius strain on August 13 and missed the rest of the season

2018

- Played in 66 games with Houston and hit .276 (58-for-210) with 27 runs, 12 doubles, 3 triples, 12 home runs, 42 RBI, 24 walks, and 49 strikeouts
- Played in 70 games with Triple-A Fresno and hit .333 (85-for-255) with 55 runs, 18 doubles, 14 home runs, 53 RBI, 46 walks, 39 strikeouts, and 1 stolen base
- Ranked 10th in OPS (.888) among American League players with at least 200 plate appearances
- Hit .305 (81-for-59) against left-handed pitchers and batted .333 (18-for-54) with 4 home runs and 29 RBI with runners in scoring position
- Set a Major League career long 8-game hitting streak from August 7-19
- Notched his 3rd Major League multi-home run game on August 15 vs. Colorado (4 RBI)
- Recorded his 1st Major League walk-off hit, a home run off Jeurys Familia on August 29 vs. Oakland
- Batted .231 (3-for-13) with 1 double, 3 walks, and a .444 on-base percentage in 8 postseason games
- Hit .335 (77-for-230) with 49 runs, 16 doubles, 13 home runs, 45 RBI, and 41 walks in 63 games before the All-Star break with Fresno
- Went 9-for-47 with 11 runs, 4 doubles, 2 home runs, and 8 RBI in spring training

2017

- Played in 22 games with Houston and hit .279 (17-for-61) with 7 runs, 6 doubles, 3 home runs, 10 RBI, 4 walks, 16 strikeouts
- Played in 111 games with Triple-A Fresno and hit .300 (131-for-436) with 84 runs, 22 doubles, 1 triple, 25 home runs, 89 RBI, 47 walks, 101 strikeouts, and 7 stolen bases
- Named a MiLB.com Organization All-Star (Houston)
- Hit .381 (40-for-105) with 26 runs, 10 doubles, 9 home runs, 28 RBI, and 13 walks in June
- Had 2 stints with Houston from July 23-August 9 and September 2 till the end of the season
- Homered in 3-straight plate appearances on August 4-5 vs. Toronto, becoming the first Astros player to do so since Craig Biggio in 2006
- Tied a career high with 5 hits on June 16 at Albuquerque (5-for-6, 2 R, 2 2B, 1 HR, 6 RBI)
- Hit .326 (76-for-233) with 47 runs, 13 doubles, 1 triple, 14 home runs in 55 road games with Fresno

2016

- Played in 86 games with Houston and hit .217 (54-for-249) with 24 runs, 16 doubles, 8 home runs, 28 RBI, 23 walks, and 65 strikeouts
- Played in 44 games with Triple-A Fresno and hit .241 (42-for-174) with 28 runs, 4 doubles, 1 triple, 13 home runs, 29 RBI, 16 walks, and 30 strikeouts
- Made Houston's Major League roster out of spring training and became the 1st rookie position player in American League history to win the American League Player of the Week award for the 1st week of the season (6 G, 10-for-18, 2 2B, 3 HR, 9 RBI)
- Hit .462 (6-for-13) with 4 doubles, 4 RBI, and 1 walk as a pinch hitter
- Singled in his 1st Major League at-bat against Chasen Shreve on Opening Day
- Homered for the 3rd consecutive game on April 9 at Milwaukee, becoming the 9th American League player since 1913 to homer in 3 of his 1st 5 contests
- Was the 1st Major League player to record 9 or more hits within his 1st 13 at-bats in the Majors since Mike Schemer in 1945, per Elias
- Logged a double and 2 home runs for his 1st Major League multi-homer game on May 17 at Chicago-AL
- Went 18-for-51 with 3 doubles and 3 home runs in his 1st spring training with Houston

2015

- Played in 116 games with Double-A Corpus Christi (59) and Triple-A Fresno (57), hitting .325 (131-for-403) with 70 runs, 25 doubles, 1 triple, 14 home runs, 99 RBI, 84 walks, 73 strikeouts, and .442 on-base percentage
- Named the MiLB.com Fans' Choice for Best Offensive Player, a MiLB.com Organization All-Star (Houston), and a Texas League Midseason All-Star
- Began the season with Corpus Christi and hit .284 (54-for-190) with 13 extra-base hits and 40 RBI

Tyler White Continued on page 124

Tyler White Continued

- · Made his Triple-A debut on July 2 at El Paso and recorded 5 multi-hit efforts to begin his Triple-A career
- Hit .385 (35-for-91) in his 1st month with Fresno and hit .385 (36-for-96) with 32 RBI in August
- Hit a go-ahead, 2-run home run in Game 5 of the Pacific League Championship vs. Round Rock
- Went 2-for-4 with 1 double, 1 RBI, and 1 walk in the Triple-A National Championship vs. Columbus
- Played for Estrellas de Oriente in the Dominican Winter League and was named MVP after leading the league in home runs (7) and OPS (.910) while hitting .297 (47-for158) with 10 doubles and 31 RBI in 44 games

2014

- Played in 114 games with Single-A Quad Cities (71) and Advanced-A Lancaster (43), hitting .290 (113-for-389) with 69 runs, 33 doubles, 2 triples, 15 home runs, 64 RBI, 63 walks, and 67 strikeouts
- Named the Quad Cities Player of the Month in June after batting .324 (22-for-68) with 4 doubles, 1 triple, 5 home runs, and a .632 slugging percentage
- Had 5 hits on May 6 at Cedar Rapids
- Helped lead Lancaster to the California League Championship, batting .259 (7-for-27) with 2 home runs in 8 postseason games

2013

- Played in 64 games with Rookie-Level GCL Astros (18), Rookie-Level Greeneville (18), and Short-Season Tri-City (28), hitting .322 (77-for-239) with 40 runs, 14 doubles, 6 home runs, 52 RBI, 27 walks, 24 strikeouts, and 3 stolen bases
- Had a 3-double effort on July 12 at GCL Yankees 2
- Helped lead Tri-City to the New York-Penn League Championship

SINGLE-GAME CAREER BESTS

Hits: 5 (2x), Last – 6/16/17 w/ Fresno at Albuquerque RBI: 6 (3x), Last – 6/16/17 w/ Fresno at Albuquerque Runs: 4 (2x), Last – 5/9/18 w/ Fresno at Las Vegas HR: 2 (10x), Last – 8/15/18 w/ Houston vs. Colorado GS: 1 (5x), Last – 8/6/21 w/ Buffalo at Lehigh Valley K: 3 (29x), Last – 9/3/21 w/ Buffalo at Scranton/Wilkes-Barre BB: 4 – 8/30/14 w/ Lancaster vs. Inland Empire SB: 1 (15x), Last – 9/4/21 w/ Buffalo at Scranton/Wilkes-Barre Hit Streak: 15 Games – 7/2-7/19/16 w/ Fresno

SOUND BYTES - @ HIM NEXT TIME

Right-handed pitcher Tim Dillard entered the 2019 season as one of Nashville's all-time leaders in several pitching categories from his time with the Sounds from 2007-2014, and built on those number to permanently cement himself as one of the all-time greats in franchise history.

Dillard is now the franchise leader in wins (48), games (242), innings pitched (710.0), strikeouts (437), runs allowed (398), home runs allowed (62) and walks allowed (233). He is second all-time in losses (33) and third in starts (69).



GARRETT WHITLEY • OF



BATS: Right THROWS: Right HEIGHT: 6-0 WEIGHT: 200

BORN: March 13, 1997 in Melrose, MA

RESIDES: Niskayuna, NY

OPENING DAY AGE: 25 MLB SERVICE: 0.000 ACQUIRED: Signed as a free agent by Milwaukee on

December 15, 2021

PERSONAL

- Garrett Alan Whitley
- 7th professional season; 1st with Milwaukee
- Drafted by Tampa Bay in the 1st round (13th overall) of the 2015 First-Year Player Draft
- Signed by Rays scout Tim Alexander

DID YOU KNOW?

 Was the highest high school MLB Draft selection out of New York state since Cleveland drafted Manny Ramirez in 1991

HIGH SCHOOL/COLLEGE

- Graduated from Niskayuna (NY) High School where he hit .351 with 3 home runs, 13 RBI and 15 stolen bases in 20 games as a senior
- Named the 2015 Gatorade Baseball Player of the Year in New York
- Had a 3.84 GPA in High School and was committed to Wake Forest University prior to being drafted and signing with Tampa Bay

CAREER STATISTICS

							,			_						
YEAF	RCLUB	AVG	G	AB	R	Η	2B	3B	HR	RBI	BB	SO	SB	CS	OBP	SLG
2015	GCL Rays	.188	30	96	12	18	4	2	3	13	16	25	5	4	.310	.365
	Hudson Valley	.143	12	42	3	6	0	1	0	4	5	12	3	1	.250	.190
2016	Hudson Valley	.266	65	256	38	68	12	7	1	31	30	75	21	5	.356	.379
2017	Bowling Green	.249	104	358	65	89	18	4	13	61	57	122	21	4	.362	.430
2018	DNP - Injured															
2019	Charlotte	.226	114	371	51	84	25	7	10	40	62	163	16	12	.339	.412
2021	Montgomery	.255	57	200	44	51	14	2	11	24	30	67	9	4	.370	.510
	Durham	.172	31	93	16	16	4	1	2	11	9	36	3	0	.269	.301
Minor	League Totals	.234	413	1416	229	332	77	24	40	184	209	500	78	30	.343	.407

2021

- Played in 88 games with Double-A Montgomery and Triple-A Durham and hit .229 (67-for-293) with 60 runs, 18 doubles, 3 triples, 13 home runs, 35 RBI, 39 walks, 103 strikeouts and 12 stolen bases
- Began the season with Montgomery and played in 57 games before being transferred to Durham on July 27
- Named Double-A South Offensive Player of the Week for June 7-13 when he hit .435 (10-for-23) with 7 runs, 3 doubles, 1 triple, 3 home runs, 5 RBI and 2 walks
- Had 17 multi-hit games and 9 multi-RBI games
- Matched a career-high with 4 hits on June 8 v. Birmingham
- Had his 1st multi-homer game of his career on May 19 at Birmingham

2020

- Did not play affiliated baseball in 2020 due to the pandemic
- On March 2 during the Rays spring training game, he was struck in the face by a foul ball that entered the Rays dugout and was diagnosed with multiple facial fractures
- Played in 12 games with the Rockland Boulders (Independent Leagues)

2019

- Played in 114 games with Advanced-A Charlotte and hit .226 (84-for-371) with 51 runs, 25 doubles, 7 triples, 10 home runs, 40 RBI, 62 walks, 163 strikeouts and 16 stolen bases
- Finished among Florida State League leaders in walks (3rd) and extra-base hits (5th)
- Had 17 multi-hit games and 11 multi-RBI games
- Went 16-for-28 in stolen base attempts

2018

• Missed the entire season after undergoing surgery to repair a torn labrum in his right shoulder on March 30

2017

- Played in 104 games with Single-A Bowling Green and hit .249 (89-for-358) with 65 runs, 18 doubles, 4 triples, 13 home runs, 61 RBI, 57 walks, 122 strikeouts and 21 stolen bases
- Had 19 multi-hit games and 15 multi-RBI games
- Had a career-best 12-game hitting streak from August 3-16 when he hit .333 (15-for-45) with 12 runs, 4 doubles, 2 home runs, 5 RBI and 8 walks

Garrett Whitley Continued on page 126



Garrett Whitley Continued

- · Went 21-for-25 in stolen base attempts
- Ranked by Baseball America as the 9th-best prospect in the Rays system following the season

2016

- Played in 65 games with Short-Season Hudson Valley and hit .266 (68-for-256) with 38 runs, 12 doubles, 7 triples, 1 home run, 31 RBI, 30 walks, 75 strikeouts and 21 stolen bases
- Ĥad 15 multi-hit games and 8 multi-RBI games
- Went 21-for-26 in stolen base attempts
- Had back-to-back 4-hit games on August 28 at Aberdeen and August 29 at Lowell
- Hit .324 (33-for-102) with 14 runs, 9 doubles, 3 triples, 1 home run and 15 RBI in 25 games in August

2015

GS: None

- Played in 42 games with the GCL Rays and Short-Season Hudson Valley and hit .174 (24-for-138) with 15 runs, 4 doubles, 3 triples, 3 home runs, 17 RBI, 21 walks, 37 strikeouts and 8 stolen bases
- Had 3 multi-hit games and 4 multi-RBI games
- Ranked by Baseball America as the Fastest Baserunner and Best Athlete in the Tampa Bay organization following the season

SINGLE-GAME CAREER BESTS

Hits: 4 (4x), Last – 6/8/21 w/ Montgomery v. Birmingham RBI: 4 (4x), Last – 7/2/17 w/ Bowling Green at Lake County Runs: 3 (9x), Last – 9/30/21 w/ Durham at Norfolk HR: 2 – 5/19/21 w/ Montgomery at Birmingham

K: 5 – 4/19/17 w/ Bowling Green at Lake County

BB: 4 – 7/27/19 w/ Charlotte at Clearwater

SB: 2 (10x), Last – 6/27/21 w/ Montgomery at Biloxi Hit Streak: 12 Games – 8/3 – 8/16/17 w/ Bowling Green



WESTON WILSON • INF/OF



BATS: Right THROWS: Right HEIGHT: 6-3 WEIGHT: 195

BORN: September 11, 1994 in High Point, NC

RESIDES: Calabasas, CA

OPENING DAY AGE: 27 MLB SERVICE: 0.000

ACQUIRED: Drafted by Milwaukee in the 17th Round of the

2016 First-Year Player Draft

PERSONAL

- Weston Graham Wilson
- · 6th professional season; all with Milwaukee
- Signed by Brewers scout Steve Smith

DID YOU KNOW?

 His brother, Spencer, overcame a rare tissue cancer twice; his story was featured on an ESPN E:60 segment in December 2014 called "Dedication Game."

HIGH SCHOOL/COLLEGE

- Graduated from Wesleyan Christian (NC) Academy
- Named All-State and All-Conference as a junior and senior...lettered all 4 years
- Attended Clemson University from 2014-16
- Hit .260 with 95 runs, 26 doubles, 4 triples, 14 home runs and 94 RBI in 175 career games
- Named to the ACC Academic Honor Roll

CAREER STATISTICS

YEAR CLUB	AVG G	AB	R	Н	2B	3B	HR	RBI	ВВ	so	SB	CS	OBP	SLG
2016 Helena	.318 62	233	38	74	16	7	4	38	23	33	5	4	.390	.498
2017 Wisconsin	.277 39	141	22	39	9	2	5	26	16	29	1	5	.366	.475
Carolina	.241 73	261	26	63	11	1	3	27	16	80	3	0	.298	.326
2018 Carolina	.274 10	5 383	60	105	23	2	13	62	31	93	7	4	.330	.446
Biloxi	.239 12	46	5	11	1	0	1	3	3	7	1	1	.286	.326
2019 Biloxi	.231 12	7 445	70	103	19	3	19	58	58	111	12	3	.324	.416
2021 Nashville	.267 70	217	34	58	11	1	16	35	28	57	8	2	.354	.548
Minor League Totals	.262 48	8 1726	255	453	90	16	61	249	175	410	37	19	.337	.439

2021

- Played in 70 games with Nashville and hit .267 (58-for-217) with 34 runs, 11 doubles, 1 triple, 16 home runs, 35 RBI, 28 walks, 57 strikeouts and 8 stolen bases
- Named Nashville Team MVP as voted on by the players
- Had 13 multi-hit games and 8 multi-RBI games
- Reached safely in 12 consecutive games from May 27-June 10 in which he hit .297 (11-for-37) with 8 runs, 4 doubles, 4 home runs, 5 RBI, 13 walks and 2 stolen bases
 • Hit a walk-off RBI single in the bottom of the 10th inning on May 15 vs. Memphis
- Drilled a pair of home runs on May 28 at Columbus and July 7 at Gwinnett
- Hit .310 (27-for-87) with 19 runs, 2 doubles, 1 triple, 8 home runs, 21 RBI, 10 walks and 4 stolen bases in 26 games in the month of July
- Matched a career-high with 4 hits on July 21 at Jacksonville and 5 RBI on July 7 at Gwinnett
- Had at-bats in every spot in the batting order except for 1st
- Placed on the 7-day injured list on August 13 and missed the remainder of the season

• Did not play affiliated baseball in 2020 due to the pandemic

- Played in 127 games with Double-A Biloxi and hit .231 (103-for-445) with 70 runs, 19 doubles, 3 triples, 19 home runs, 58 RBI, 58 walks and 111 strikeouts
- Named a MiLB.com Organization All-Star (Milwaukee)
- Named a Southern League Mid-Season All-Star
- Named MiLB.com Southern League Player of the Month for April when he hit .295 (26-for-88) with 20 runs, 6 doubles, 1 triple, 6 home runs and 18 RBI
- Named Southern League Player of the Week for April 12-18 when he hit .308 (8-for-26) with 3 home runs and 9 RBI
- Finished among Southern League leaders in runs (T2nd) and home runs (4th)
- Had 23 multi-hit games and 14 multi-RBI games
- Went 12-for-15 in stolen base attempts

2018

- Played in 117 games with Double-A Biloxi (12) and Advanced-A Carolina (105) and hit .270 (116-for-429) with 65 runs, 24 doubles, 2 triples, 14 home runs, 65 RBI, 34 walks and 100 strikeouts
- Named Carolina League Player of the Week for April 23-29 when he hit .412 (7-for-17) with 6 runs, 3 home runs and 5 RBI

Weston Wilson Continued on page 128

Weston Wilson Continued

- Named Brewers Minor League Player of the Month of July when he hit .476 (41-for-94) with 22 runs, 6 doubles, 1 triple, 5 home runs and 23 RBI
- Had 32 multi-hit games and 17 multi-RBI games
- Recorded a career-best 13-game hitting streak from June 30-July 13 when he hit .447 (21-for-47) with 9 runs, 2 doubles, 1 triple, 2 home runs and 15 RBI
- Played for the Peoria Javelinas in the Arizona Fall League and hit .375 in 13 games

2017

- Played in 112 games with Advanced-A Carolina (73) and Single-A Wisconsin (39) and hit .254 (102-for-402) with 48 runs, 20 doubles, 3 triples, 8 home runs, 53 RBI, 32 walks and 109 strikeouts
- Had 28 multi-hit games and 13 multi-RBI games
- Hit over .300 in June (.302) and July (.305)

2016

- Played in 62 games with Rookie-Level Helena and hit .318 (74-for-233) with 38 runs, 16 doubles, 7 triples, 4 home runs, 38 RBI, 23 walks and 33 strikeouts
- Had 19 multi-hit games and 7 multi-RBI games
- Had a 10-game hitting streak from August 25-September 3 when he hit .436 (17-for-39) with 9 runs, 3 doubles, 1 triple, 1 home run and 7 RBI

SINGLE-GAME CAREER BESTS

Hits: 4 (4x), Last – 7/21/21 w/ Nashville at Jacksonville RBI: 5 (2x), Last – 7/7/21 w/ Nashville at Gwinnett Runs: 4 (2x), Last – 4/20/19 w/ Biloxi v. Jacksonville HR: 2 (5x), Last – 7/7/21 w/ Nashville at Gwinnett GS: 1 (2x), Last – 5/24/18 w/ Carolina v. Down East K: 4 (2x), Last – 4/14/18 w/ Carolina at Winston-Salem BB: 3 (2x), Last – 6/3/21 w/ Nashville at Charlotte SB: 1 (37x), Last – 7/29/21 w/ Nashville vs. Columbus Hit Streak: 13 Games – 6/30 – 7/13/18 w/ Carolina







CHARLOTTE KNIGHTS

Affiliate: Chicago White Sox (Since 1999)



Southeast Division 324 South Mint Street Charlotte, NC 28202 www.charlotteknights.com

Field Staff

Manager	Wes Helms
Pitching Coach	
Hitting Coach	
Athletic Trainer	
Performance Coach	

Front Office

Chief Operating Officer	Dan Rajkowski
General Manager	Rob Egan
Media Contact	
Broadcaster	

Ballpark Information

Truist Field (Opened in 2014)	
Capacity	10,200
DimensionsLF: 330', CF: 400	

Hotel Information

Doubletree by Hilton Charlotte 895 W. Trade Street Charlotte, NC 28202

2022 Chicago White Sox Top Prospects

As ranked by Baseball America

1. Colson Montgomery, SS 6. Andrew Dalquist, RHP

2. Yoelqui Cespedes, OF 7. Jake Burger, 3B

3. Norge Vera, RHP 8. Jared Kelley, RHP

4. Wes Kath, 3B

5. Jose Rodriguez, SS 10. Matthew Thompson, RHP

9. Sean Burke, RHP

2022 vs. Charlotte	
In Nashville	In Charlotte
June 19 - 6:35 p.m.	Sept. 6 - 5:35 p.m.
June 20 - 6:35 p.m.	Sept. 7 - 5:35 p.m.
June 21 - 6:35 p.m.	Sept. 8 - 6:04 p.m.
June 22 - 6:35 p.m.	Sept. 9 - 6:04 p.m.
June 23 - 6:35 p.m.	Sept. 10 - 4:35 p.m.
June 24 - 2:05 p.m.	Sept. 11 - 12:05 p.m.
July 26 - 7:05 p.m.	
July 27 - 7:05 p.m.	
July 28 - 7:05 p.m.	
July 29 - 7:05 p.m.	
July 30 - 7:05 p.m.	
July 31 - 6:05 p.m.	

All Times Listed Central

ALL-TIME SERIES: 7-5 (2021-)

All-time in Nashville: 4-2 All-time in Charlotte: 3-3

YEAR HOME ROAD **TOTALS** 2021 4-2 3_3



COLUMBUS CLIPPERS

Affiliate: Cleveland Guardians (2009)



Midwest Division 330 Huntington Park Lane Columbus, OH 43215 www.clippersbaseball.com

Field Staff

Manager	Andy Tracy
Pitching Coach	Rigo Beltran
Hitting Coach	Jason Esposito
Bench Coach	Kyle Lundquist
Pitching Strategist	
Athletic Trainer	Jeremy Heller
Strength Coach	Trent Kaltenbach

Front Office

President & GM	Ken Schnacke
Media Contact	Joe Santry, Anthony Slosser
Broadcasters	Ryan Mitchell, Scott Leo

Ballpark Information

Huntington Park (O	pened in 2009)	
Capacity	-	10,100
	LF: 325'. CF: 400'	

Hotel Information

Soneta Columbus Downtown 33 East Nationwide Blvd. Columbus, OH 43215

2022 Cleveland Guardians Top Prospects

As ranked by Baseball America

Tyler Freeman, SS
 Daniel Espino, RHP

6. Nolan Jones, 3B 7. Bo Naylor, C

3. Brayan Rocchio, SS4. George Valera, OF5. Gabriel Arias, SS

8. Gavin Williams, RHP 9. Logan Allen, LHP 10. Angel Martinez, SS

2022 vs. Columbus

<u>In Columbus</u> July 4 - 5:05 p.m. July 6 - 6:05 p.m.

July 7 - 6:05 p.m. July 8 - 6:05 p.m.

July 9 - 6:05 p.m. July 10 - 3:05 p.m.

All Times Listed Central

ALL-TIME SERIES: 24-14 (1988-)

All-time in Nashville: 14-8 All-time in Columbus: 10-6

YEAR	HOME	ROAD	TOTALS
2021	8-3	6-0	14-3
1991	1-1	1-2	2-3
1990	2-1	1-1	3-2
1989	2-1	1-2	3-3
1988	1-2	1-1	2-3

DURHAM BULLS



Affiliate: Tampa Bay Rays (1998)

Southeast Division 409 Blackwell Street Durham, NC 27701 www.durhambulls.com

Field Staff

Manager	Brady Williams
Pitching Coach	
Hitting Coach	
Bench Coach	Reinaldo Ruiz
Athletic Trainer	Scott Thurston
Athletic Trainer	
Strength Coach	Carlos Gonzalez
~	

Front Office

Vice President	Mike Birling
Assistant General Manager	Chip Allen
Assistant General Manager	
Media Contact	Michael Ward
Broadcaster	Patrick Kinas

Ballpark Information

Durham Bulls Athletic	Park (Opened in 19	95)
Capacity		10,000
Dimensions	LF: 303', CF: 395',	RF:329'

Hotel Information

345 Blackwell Street Durham, NC 27701

2022 Tampa Bay Rays Top Prospects

As ranked by Baseball America

1. Shane Baz, RHP 2. Josh Lowe, OF 3. Vidal Brujan, 2B/OF 8. Xavier Edwards, 2B 4. Taj Bradley, RHP

5. Curtis Mead, 3B/1B

7. Carson Williams, SS 9. Cole Wilcox, RHP 10. Willy Vasquez, SS

6. Greg Jones, SS

2022 vs. Durham

In Nashville April 5 - 6:35 p.m. April 6 - 6:35 p.m. April 7 - 6:35 p.m. April 8 - 6:35 p.m. April 9 - 6:35 p.m. April 10 - 2:05 p.m.

In Durham May 30 - 4:05 p.m. June 1 - 5:35 p.m. June 2 - 5:35 p.m. June 3 - 5:35 p.m. June 4 - 5:35 p.m. June 5 - 4:05 p.m.

August 23 - 5:35 p.m. August 24 - 5:35 p.m. August 24 - 5:35 p.m. August 25 - 5:35 p.m. August 26 - 5:35 p.m. August 27 - 5:35 p.m. August 28 - 4:05 p.m.

All Times Listed Central

ALL-TIME SERIES: 0-0 (2022-)

All-time in Nashville: 0-0 All-time in Durham: 0-0



GWINNETT STRIPERS

Affiliate: Atlanta Braves (Since 2009)



Southeast Division One Braves Avenue Lawrenceville, GA 30043 www.GoStripers.com

Field Staff

Manager	Matt Tuiasosopo
Pitching Coach	
Hitting Coach	Carlos Mendez
Coach	.Wigberto Nevarez
Coach	Devon Travis
Athletic Trainer	Drew Garner
Athletic Trainer	Dan Gaertner
Strength & Conditioning Coach.	Paul Howey

Front Office

Vice President & General Manager..Erin McCormick Media Contact & Broadcaster......Dave Lezotte

Ballpark Information

Coolray Field (Open	ied in 2009)	
Capacity		10,427
Dimensions		
D1111C1131O113		100 , ICI .555

Hotel Information

Courtyard By Marriott Mall of GA 1405 Mall of Georgia Blvd. Buford, GA 30519

2022 Atlanta Braves Top Prospects

As ranked by Baseball America

113 Talliked by Daseball Tilliellea		
1. Michael Harris, OF	Drew Waters, OF	
2. Shea Langeliers, C	7. Braden Shewmake, SS	
3. Cristian Pache, OF	8. Bryce Elder, RHP	
4. Kyle Muller, LHP	Ryan Cusick, RHP	
5. Spencer Strider, RHP	10. Jesse Franklin, OF	

2022 vs. Gwinnett

In Gwinnett
April 12 - 6:05 p.m.
April 13 - 6:05 p.m.
April 14 - 6:05 p.m.
April 15 - 6:05 p.m.
April 16 - 5:05 p.m.
April 17 - 12:05 p.m.

All Times Listed Central ALL-TIME SERIES: 18-11 (2021-)

All-time in Nashville: 9-3 All-time in Gwinnett: 9-8

August 14 - 6:05 p.m.

YEAR	HOME	ROAD	TOTALS
2021	9-3	9-8	18-11

INDIANAPOLIS INDIANS



Affiliate: Pittsburgh Pirates (Since 2005)

Midwest Division 501 W. Maryland Street Indianapolis, IN 46225 www.indyindians.com

Field Staff

Manager	Miguel Perez
Pitching Coach	Ďan Meyer
Hitting Coach	Eric Munson
Bench Coach	Gary Green
Athletic Trainer	Tyler Brooks
Strength & Conditioning Coach	Alan Burr
Performance Coach	Brady Conlan

Front Office

Chief Executive Office	erBruce Schumacher
President & GM	Randy Lewandowski
	.Cheyne Reiter, Anna Kayser
	Howard Kellman

Ballpark Information

Victory Field (Opened in 1996)	
Capacity	14,230
DimensionsLF: 320', C	

Hotel Information

Fairfield Indianapolis Downtown 501 W. Washington Street Indianapolis, IN 46204

2022 Pittsburgh Pirates Top Prospects

As ranked by Baseball America

- 1. Oneil Cruz, SS
 2. Henry Davis, C
 3. Nick Gonzales, 2B
 6. Quinn Priester, RHP
 7. Endy Rodriguez, C
 8. Michael Burrows, RHP
- 4. Roansy Contreras, RHP9. Jared Jones, RHP
 5. Liover Peguero, SS 10. Carmen Modzinski, RHP

June 28 - 7:05 p.m. June 29 - 7:05 p.m. June 30 - 7:05 p.m. July 1 - 7:05 p.m. July 2 - 7:05 p.m. July 3 - 6:05 p.m.

2022 vs. Indianapolis In Nashville

All Times Listed Central

ALL-TIME SERIES: 144-153 (1985-)

All-time in Nashville: 79-72 All-time in Indianapolis: 65-81

YEAR	HOME	ROAD	TOTALS
2021	3-3	2-2	5-5
1997	6-6	5-7	11-13
1996	6-6	4-8	10-14
1995	3-9	7-5	10-14
1994	5-7	4-8	9-15
1993	11-1	6-5	17-6
1992	6-7	4-7	10-14
1991	3-6	3-6	6-12
1990	5-4	7-2	12-6
1989	3-6	5-4	8-10
1988	8-1	3-6	11-7
1987	3-7	6-4	9-11
1986	8-5	4-9	12-14
1985	9-4	5-8	14-12



JACKSONVILLE JUMBO SHRIMP



Affiliate: Miami Marlins (Since 2017)

Southeast Division 301 A Philip Randolph Blvd Jacksonville, FL 32202 www.jaxshrimp.com

Field Staff

Manager	Daren Brown
Pitching Coach	
Hitting Coach	
Defensive Coach	
Athletic Trainer	Eric Reigelsberger
Strength & Conditioning Coach	

Front Office

Chief Executive Officer	Ken Babby
General Manager	Harold Craw
Assistant General Manager	Matt Goudreau
Media Contact and Broadcaster	Scott Kornberg

Ballpark Information

121 Financial Ballpark	(Openea in	2005)	
Capacity			11.000
Dimensions			
D1111C1131O113	521 , 0	JI. T20,	111.51

Hotel Information

Doubletree Riverfront 1201 Riverplace Blvd. Jacksonville, FL 32207

2022 Miami Marlins Top Prospects

As ranked by Baseball America

1. Eury Perez, RHP
2. Kahlil Watson, SS
3. Sixto Sanchez, RHP
4. Edward Cabrera, RHP
5. Max Meyer, RHP
4. In Lewis, 2B
6. Jake Eder, LHP
7. Peyton Burdick, OF
8. Jose Salas, SS
9. Ian Lewis, 2B
10. JJ Bleday, OF

2022 vs. Jacksonville

In Nashville	In Jacksonville
Sept. 13 - 7:05 p.m.	May 10 - 6:05 p.m.
Sept. 14 - 7:05 p.m.	May 11 - 11:05 a.m.
Sept. 15 - 7:05 p.m.	May 12 - 6:05 p.m.
Sept. 16 - 7:05 p.m.	May 13 - 6:05 p.m.
Sept. 17 - 7:05 p.m.	May 14 - 5:35 p.m.
Sept. 18 - 6:05 p.m.	May 15 - 12:05 p.m.
	August 16 - 6:05 p.m.
	August 17 - 6:05 p.m.

August 21 - 5:35 p.m.

August 18 - 6:05 p.m. August 19 - 6:05 p.m. August 20 - 5:35 p.m.

All Times Listed Central
ALL-TIME SERIES: 1-5 (2021-)

All-time in Nashville: 0-0 All-time in Jacksonville: 1-5

YEAR	HOME	ROAD	TOTALS
2021	0-0	1-5	1-5

LOUISVILLE BATS



Affiliate: Cincinnati Reds (Since 2000)

Midwest Division 401 E. Main Street Louisville, KY 40202 www.batsbaseball.com

Field Staff

Manager	Pat Kelly
Pitching Coach	
Hitting Coach	Alex Pelaez
Bench Coach	
Game Planning/OF Coach	Mike Jacobs
Athletic Trainer	
Strength & Conditioning Coach	Kenny Matanane

Front Office

Senior VP	Greg Galiette
Media Contact	
Broadcaster	Nick Curran

Ballpark Information

Louisville Slugger Fiel	a (Openea in 2000)
Capacity	13,131
	LF: 325', CF: 405', RF:340'

Hotel Information

Omni Louisville 400 S. 2nd Street Louisville, KY 40202

2022 Cincinnati Reds Top Prospects

As ranked by Baseball America

1. Jose Barrero, SS
2. Hunter Greene, RHP
3. Nick Lodolo, LHP
4. Elly De La Cruz, SS/3B
5. Matt McLain, SS
6. Austin Hendrick, OF
7. Jay Allen, OF
8. Rece Hinds, 3B
9. Graham Ashcraft, RHP
10. Bryce Bonnin, RHP

2022 vs. Louisville

JUZZ VS. LIUUISVIIIC	
In Nashville	In Louisville
May 17 - 6:35 p.m.	July 22 - 6:05 p.m.
May 18 - 6:35 p.m.	July 23 - 6:05 p.m.
May 19 - 6:35 p.m.	July 24 - 12:05 p.m.
May 20 - 6:35 p.m.	Sept. 19 - 5:35 p.m.
May 21 - 6:35 p.m.	Sept. 20 - 5:35 p.m.
May 22 - 2:05 p.m.	Sept. 21 - 5:35 p.m.
	Sept. 22 - 5:35 p.m.
	Sept. 23 - 6:05 p.m.
	Sept. 24 - 12:05 p.m.

All Times Listed Central

ALL-TIME SERIES: 110-105 (1988-)

All-time in Nashville: 68-44 All-time in Louisville: 42-61

YEAR	HOME	ROAD	TOTALS
2021	6-6	2-10	8-16
1997	8-7	5-4	13-11
1996	6-6	7-5	13-11
1995	N/A	N/A	N/A
1994	10-2	7-5	17-7
1993	8-4	5-7	13-11
1992	7-5	4-8	11-13
1991	8-2	3-4	11-6
1990	7-2	3-6	10-8
1989	2-7	2-7	4-14
1988	6-3	4-5	10-8



MEMPHIS REDBIRDS

Affiliate: St. Louis Cardinals (Since 1998)



Southeast Division 200 Union Ave. Memphis, TN 38103 www.memphisredbirds.com

Field Staff

Manager	Ben Johnson
Pitching Coach	Dernier Orozco
Hitting Coach	Brandon Allen
Athletic Trainer	
Strength Coach	TBDi
Front Office	

President & General Manager	Craig Unger
Media Contact	TBD
Broadcaster	TBD

Ballpark Information

AutoZone Park (Opened in 2000)	
Capacity		10,000
	LF: 319', CF: 400'	

Hotel Information

Holiday Inn Downtown Memphis 160 Union Avenue Memphis, TN 38103

Phone: 901-525-5491

2022 St. Louis Cardinals Top Prospects

- *As ranked by Baseball America*
- 1. Jordan Walker, 3B 6. Lars Nootbaar, OF
- 2. Nolan Gorman, 3B/2B 7. Joshua Baez, OF 3. Matthew Liberatore, LHP 8. Masyn Winn, SS

- 4. Michael McGreevy, RHP 9. Juan Yepez, 1B 5. Ivan Herrera, C 10. Alec Burleson, OF

2022 vs. Memphis

In Nashville	In Memphis
July 12 - 7:05 p.m.	June 14 - 7:05 p.m.
July 13 - 7:05 p.m.	June 15 - 7:05 p.m.
July 14 - 7:05 p.m.	June 16 - 7:05 p.m.
July 15 - 7:05 p.m.	June 17 - 7:05 p.m.
July 16 - 7:05 p.m.	June 18 - 6:35 p.m.
July 17 - 1:05 p.m.	June 19 - 2:05 p.m.
August 30 - 7:05 p.m.	
August 31 - 7:05 p.m.	
Sept. 1 - 7:05 p.m.	
Sept. 2 - 7:05 p.m.	
Sept. 3 - 7:05 p.m.	
Sept. 4 - 6:05 p.m.	
Sept. 26 - 7:05 p.m.	
Sept. 27 - 7:05 p.m.	
Sept. 28 - 12:05 p.m.	

All Times Listed Central

ALL-TIME SERIES: 195-171 (1998-)

All-time in Nashville: 99-84 All-time in Memphis: 96-87

	1		
YEAR	HOME	ROAD	TOTALS
2021	7-5	2-4	9-9
2019	4-4	5-3	9-7
2018	5-3	4-4	9-7
2017	2-5	4-3	6-8
2016	3-5	5-3	8-8
2015	4-4	4-4	8-8
2014	5-3	3-5	8-8
2013	3-5	4-4	7-9
2012	3-5	6-2	9-7
2011	4-4	2-6	6-10
2010	4-2	5-5	9-7
2009	6-2	4-4	10-6
2008	2-6	4-4	6-10
2007	5-3	6-2	11-5
2006	5-3	5-3	10-6
2005	6-2	2-6	8-8
2004	3-5	4-4	7-9
2003	7-1	2-6	9-7
2002	5-2	6-3	11-5
2001	5-3	5-3	10-6
2000	2-5	5-2	7-7
1999	4-4	4-4	8-8
1998	5-3	5-3	10-6

NORFOLK TIDES

Affiliate: Baltimore Orioles (Since 2007)



Southeast Division 150 Park Avenue Norfolk, VA 23510 www.norfolktides.com

Field Staff

Manager	Ben Johnson
Pitching Coach	Dernier Orozco
Hitting Coach	Brandon Allen
Athletic Trainer	
Strength Coach	

Front Office

President	Ken Young
General Manager	
Media Contact	
Broadcaster	

Ballpark Information

Harbor Park (Opened in 1993)	
Capacity	12,700
DimensionsLF: 333', CF: 410',	

Hotel Information

DoubleTree by Hilton Downtown Memphis 185 Union Ave. Memphis, TN 38103

2022 Baltimore Orioles Top Prospects

As ranked by Baseball America

- Adley Rutschman, C
 Jordan Westburg, SS/3B
 Grayson Rodriguez, RHP 7. Kyle Stowers, OF
- 3. D.L. Hall, LHP 8. Heston Kierstad, OF
- 4. Gunnar Henderson, SS/3B9. Kyle Bradish, RHP
- 5. Colton Cowser, OF 10. Čoby Mayo, 3B

022 vs. Norfolk	
In Nashville	<u>In Norfolk</u>
May 3 - 6:35 p.m.	August 2 - 5:35 p.m.
May 4 - 6:35 p.m.	August 3 - 5:35 p.m.
May 5 - 6:35 p.m.	August 4 - 5:35 p.m.
May 6 - 6:35 p.m.	August 5 - 6:05 p.m.
May 7 - 6:35 p.m.	August 6 - 5:35 p.m.
May 8 - 2:05 p.m.	August 7 - 3:05 p.m.
June 7 - 7:05 p.m.	
June 8 - 7:05 p.m.	
June 9 - 7:05 p.m.	
June 10 - 7:05 p.m.	
June 11 - 7:05 p.m.	
June 12 - 2:05 p.m.	
A 11 PT*	T1 - 10 - 1

All Times Listed Central

ALL-TIME SERIES: 0-0 (2022-)

All-time in Nashville: 0-0 All-time in Norfolk: 0-0



ST. PAUL SAINTS

Affiliate: Minnesota Twins (Since 2021)



Midwest Division 360 Broadway Street St. Paul, MN 55101 www.saintsbaseball.com

Field Staff	
Manager	Toby Gardenhire
Pitching Coach	Cibney Bello
Pitching Coach	Virgil Vasquez
Hitting Coach	Ryan Smith
Defensive Coach	Tyler Smarslok
Athletic Trainer	Ben Myers
Strength Coach	Cody Drouin
Front Office	
President & Co-Owner	Mike Veeck
Executive VP/General Manager.	Derek Sharrer

Hotel Information

Drury Plaza Hotel Downtown St. Paul 175 10th Street E. St. Paul, MN 55101

2022 Minnesota Twins Top Prospects

As ranked by Baseball America

- 1. Austin Martin, OF/SS 6. Josh Winder, RHP 2. Royce Lewis, SS 7. Chase Petty, RHP
- 3. Jordan Balazovic, RHP 8. Simeon Woods Richardson, RHP 4. Joe Ryan, RHP 9. Matt Canterino, RHP
- 5. Jose Miranda, 3B/2B 10. Jhoan Duran, RHP

2022 vs. St. Paul

In St. Paul

April 26 - 6:37 p.m.

April 27 - 1:07 p.m.

April 28 - 6:37 p.m. April 29 - 6:37 p.m.

April 30 - 2:07 p.m.

May 1 - 2:07 p.m.

All Times Listed Central

ALL-TIME SERIES: 0-0 (2022-)

All-time in Nashville: 0-0 All-time in St. Paul: 0-0

TOLEDO MUD HENS



Affiliate: Detroit Tigers (Since 1987)

Midwest Division 406 Washington Street Toldeo, OH 43604 www.mudhens.com

Field Staff

Manager	Lloyd McClendon
	Doug Bochtler
	Adam Melhuse
	Tony Cappucilli
	Jason Schwartzman
	Phil Hartt
ouengur couenmin	

Front Office

President & CEO	TBD
Executive VP & GM	TBD
Broadcaster	TBD

Ballpark Information

Fifth Third Field (Opened in 2002)	
Capacity)
DimensionsLF: 320', CF: 400', RF:320'	

Hotel Information

5. Gage Workman, SS

Renaissance Toledo Downtown 444 N. Summit Street Toledo, OH 43604

2022 Detroit Tigers Top Prospects

As ranked by Baseball America

1. Riley Greene, OF
2. Spencer Torkelson, 1B/3B 7. Ryan Kreidler, SS
3. Jackson Jobe, RHP
4. Dillon Dingler, C
4. Dillon Dingler, C
5. Ty Madden, RHP
6. Ty Madden, RHP
7. Ryan Kreidler, SS
8. Roberto Campos, OF
9. Joey Wentz, LHP

10. Izaac Pacheco, SS

2022 vs. Toledo

May 24 - 5:05 p.m. May 25 - 10:05 a.m.

May 26 - 5:35 p.m. May 27 - 6:05 p.m.

May 28 - 6:05 p.m. May 29 - 5:05 p.m.

All Times Listed Central

ALL-TIME SERIES: 20-12 (1988-)

All-time in Nashville: 12-3 All-time in Toledo: 8-9

YEAR	HOME	ROAD	TOTALS
2021	4-2	4-2	8-4
1991	3-0	1-1	4-1
1990	1-1	1-2	2-3
1989	2-0	0-3	2-3
1988	2-0	2-1	4-1



INTERNATIONAL LEAGUE CLUB DIRECTORY

BUFFALO BISONS

1 James D. Griffin Plaza Buffalo, NY 14203 Phone: 716-846-2000 www.bisons.com

Stadium: Sahlen Field Affiliation: Toronto Blue Jays (2013)

DURHAM BULLS

409 Blackwell Street Durham, NC 27701 Phone: 919-687-6500 www.durhambulls.com

Stadium: Durham Bulls Athletic Park Affiliation: Tampa Bay Rays (1998)

IOWA CUBS

One Line Drive Des Moines, IA 50309 Phone: 515-243-6111 www.iowacubs.com

Stadium: Principal Park Affiliation: Chicago Cubs (1981)

LOUISVILLE BATS

401 E. Main Street Louisville, KY 40202 Phone: 502-515-2287 www.batsbaseball.com

Stadium: Louisville Slugger Field Affiliation: Cincinnati Reds (2000)

NORFOLK TIDES

150 Park Avenue Norfolk, VA 23510 Phone: 757-622-2222 www.norfolktides.com

Stadium: Harbor Park Affiliation: Baltimore Orioles (2007)

SCRANTON/WILKES-BARRE RAILRIDERS

235 Montage Mountain Road Moosic, PA 18507 Phone: 570-969-2255 www.swbrailriders.com Stadium: PNC Field Affiliation: New York Yankees (2007)

CHARLOTTE KNIGHTS

324 South Mint Street Charlotte, NC 28202 Phone: 704-274-8300 www.charlotteknights.com

Stadium: Truist Field Affiliation: Chicago White Sox (1999)

GWINNETT STRIPERS

One Braves Avenue Lawrenceville, GA 30043 Phone: 678-277-0300 www.gostripers.com

Stadium: Coolray Field Affiliation: Atlanta Braves (2009)

JACKSONVILLE JUMBO SHRIMP

301 A. Philip Randolph Blvd Jacksonville, FL 32202 Phone: 904-358-2846 www.jaxshrimp.com

Stadium: 121 Financial Ballpark Affiliation: Miami Marlins (2017)

MEMPHIS REDBIRDS

200 Union Ave. Memphis, TN 38103 Phone: 901-721-6000 www.memphisredbirds.com

Stadium: AutoZone Park Affiliation: St. Louis Cardinals (1998)

OMAHA STORM CHASERS

12356 Ballpark Way Papillion, NE 68406 Phone: 402-738-5100 www.omahastormchasers.com

Stadium: Werner Park Affiliation: Kansas City Royals (1969)

ST. PAUL SAINTS

360 Broadway Street St. Paul, MN 55101 Phone: 651-644-3517 www.saintsbaseball.com

Stadium: CHS Field Affiliation: Minnesota Twins (2021)

COLUMBUS CLIPPERS

330 Huntington Park Lane Columbus, OH 43215 Phone: 614-462-5250 www.clippersbaseball.com

Stadium: Huntington Park Affiliation: Cleveland Guardians (2009)

INDIANAPOLIS INDIANS

501 W. Maryland Street Indianapolis, IN 46225 Phone: 317-269-3542 www.indyindians.com

Stadium: Victory Field Affiliation: Pittsburgh Pirates (2005)

LEHIGH VALLEY IRONPIGS

1050 IronPigs Way Allentown, PA 18109 Phone: 610-841-7447 www.ironpigsbaseball.com

Stadium: Coca-Cola Park Affiliation: Philadelphia Phillies (2008)

NASHVILLE SOUNDS

19 Junior Gilliam Way Nashville, TN 37219 Phone: 615-690-4487 www.nashvillesounds.com

Stadium: First Horizon Park Affiliation: Milwaukee Brewers (2021)

One Morrie Silver Way

One Morrie Silver Way Rochester, NY 14608 Phone: 716-454-1001 www.redwingsbaseball.com

Stadium: Frontier Field Affiliation: Washington Nationals (2021)

SYRACUSE METS

One Tex Simone Drive Syracuse, NY 13208 Phone: 315-474-7833 www.syracusemets.com

Stadium: NBT Bank Stadium Affiliation: New York Mets (2019)

TOLEDO MUD HENS

406 Washington Street Toledo, OH 43604 Phone: 419-725-4367 www.mudhens.com

Stadium: Fifth Third Field Affiliation: Detroit Tigers (1987)

WORCHESTER RED SOX

122 Madison Street Worchester, MA 01610 Phone: 508-500-8888 www.gowoosox.com

Stadium: Polar Park Affiliation: Boston Red Sox (2021)



2021 TRIPLE-A EAST STANDINGS

Southeast Division Durham Bulls Jacksonville Jumbo Shrimp Gwinnett Stripers Nashville Sounds Memphis Redbirds Norfolk Tides Charlotte Knights	W 86 75 71 70 61 52 47	L 44 55 58 58 67 78 81	PCT .662 .577 .550 .547 .477 .400 .367	11.0 14.5 15.0 24.0 34.0 38.0	Home 45-20 36-29 38-26 41-24 36-27 30-35 26-39	Away 41-24 39-26 33-32 29-34 25-40 22-43 21-42	Run Diff. +263 -1 +110 +47 -79 -129 -133
Northeast Division Buffalo Bisons Scranton/Wilkes-Barre RailRider Worcester Red Sox Lehigh Valley IronPigs Syracuse Mets Rochester Red Wings	W 79 rs75 74 53 50 49	L 47 52 54 75 75 77	PCT .627 .591 .578 .414 .400 .389	4.5 6.0 27.0 28.5 30.0	Home 43-22 33-31 35-29 29-36 22-38 25-37	Away 36-25 42-21 39-25 24-39 28-37 24-40	Run Diff. +169 +152 0 -104 -104 -113
Midwest Division Toledo Mud Hens Omaha Storm Chasers St. Paul Saints Indianapolis Indians Columbus Clippers Louisville Bats Iowa Cubs	W 74 73 67 61 59 55 51	L 56 56 63 67 68 73 78	PCT .569 .556 .515 .477 .465 .430 .395	0.5 7.0 12.0 13.5 18.0 22.5	Home 43-22 37-28 37-28 34-30 30-33 31-33 21-43	Away 31-34 36-28 30-35 27-37 29-35 24-40 30-35	Run Diff. +119 +36 +59 -43 -87 -44 -118

2021 TRIPLE-A EAST ALL-STAR TEAM

Catcher - Tomás Telis, St. Paul
First Base - Juan Yepez, Memphis
Second Base - Jake Noll, Rochester
Third Base - Aderlin Rodriguez, Toledo
Shortstop - Kevin Smith, Buffalo
Outfielder - Josh Lowe, Durham
Outfielder - Vidal Bruján, Durham
Outfielder - Khalil Lee, Syracuse
Designated Hitter - Ryan McBroom, Omaha
Left-handed Starter - Matthew Liberatore, Memphis
Right-handed Starter - Jackson Kowar, Omaha
Relief Pitcher - Luke Barker, Nashville

Most Valuable Player - Aderlin Rodriguez, Toledo Pitcher of the Year - Jackson Kowar, Omaha Top MLB Prospect - Bobby Witt Jr., Omaha Co-Manager of the Year - Casey Candaele, Buffalo Brady Williams, Durham

2021 FINAL 1	ΗΙΤ	ΤT	NG	ST	ΉΤ	'IS'	ТТ	CS													
BATTERS	AVG	G	AB	R	Н	2B	3B	HR	RBI	ТВ	вв	IBB	so	SB	CS	OBP	SLG	OPS	SF	SAC	HBP
Alvarez, R.J.	.000	25	1	0	0	0	0	0	0	0	0	0	1	0	0	.000	.000	.000	0	0	0
Ashby, Aaron	.000	14	8	2	0	0	0	0	0	0	1	0	7	0	0	.111	.000	.111	0	0	0
Barker, Luke	.000	34	2	0	0	0	0	0	0	0	0	0	1	0	0	.000	.000	.000	0	0	0
Bettinger, Alec	.083	15	24	2	2	0	0	0	0	2	1	0	14	0	1	.120	.083	.203	0	2	0
Brown, Zack	.000	2	1	0	0	0	0	0	0	0	0	0	1	0	0	.000	.000	.000	0	0	0
Broxton, Keon	.111	15 9	36 29	4	4 7	0	0	0	1	4 8	5	0	22 8	2	1	.238	.111	.349	0	0	1
Cain, Lorenzo	.000	2	29	0	0	0	0	0	0	0	0	0	2	0	0	.000	.000	.566	0	0	0
Castaneda, Victor Castro, Luis	.333	2	6	1	2	1	0	1	3	6	1	0	3	0	0	.500		1.500		0	1
Cozens, Dylan	.177	31	79	17	14	4	1	2	7	26	19	1	43	4	1	.343	.329	.672	0	1	1
Dahl, David	.327	31	110	18	36	12	1	3	15	59	8	0	17	0	0	.375	.536	.911	1	0	1
Derby, Bubba	.200	9	5	1	1	0	0	1	1	4	0	0	4	Ŏ.	Ö	.200	.800	1.000	0	0	0
Diaz, Brent	.250	2	4	0	1	0	0	0	1	1	0	0	1	0	0	.250	.250	.500	0	0	0
Feliciano, Mario	.210	32	105	12	22	2	0	3	19	33	4	0	26	1	0	.246	.314	.560	3	0	2
File, Dylan	.111	6	9	1	1	0	0	0	1	1	1	0	6	0	0	.200	.111	.311	0	0	0
Fisher, Derek	.205	25	78	11	16	5	0	1	8	24	7	0	23	0	0	.271	.308	.579	0	0	0
Forsythe, Logan	.250	17	20	4	5	3	0	0	0	8	8	0	7	0	0	.483	.400	.883	0	0	1
Francis, Bowden	.429	4	7	1	3	0	0	0	1	3	2	0	4	0	0	.556	.429	.985	0	1	0
Fry, David	.288	19 4	52 3	8	15 0	4	1	1	5	24 0	7	0	17	0	0	.383	.462	.845	0	0	1
Godley, Zack Green, Zach	.000	101	3 327	39	70	18	0	15	0 64	133	40	0	1 148	0	1	.000	.000	.000 .717	4	1	0 7
Hager, Jake	.211	18	71	13	15	7	0	2	9	28	8	0	15	1	0	.288	.394	.682	1	0	0
Hardy, Blaine	.000	22	12	0	0	Ó	0	0	0	0	2	0	9	0	0	.143	.000	.143	0	0	0
Henry, Payton	.262	19	61	7	16	3	0	1	9	22	4	0	17	0	0	.338	.361	.699	2	0	4
Hiura, Keston	.256	51	172	22	44	12	0	8	24	80	29	0	69	2	1	.374	.465	.839	1	0	4
Hummel, Cooper	.254	46	126	27	32	8	3	6	15	64	41	1	26	0	0	.435	.508	.943	1	0	0
Jankins, Thomas	.000	17	16	0	0	0	0	0	1	0	0	0	6	0	0	.000	.000	.000	0	2	0
Kelley, Christian	.268	49	127	12	34	7	0	1	22	44	20	2	37	0	1	.369	.346	.715	1	0	1
Kramer, Kevin	.245	23	53	8	13	4	0	0	4	17	11	0	14	0	0	.379	.321	.700	1	0	1
Lauer, Eric	.000	1	1	0	0	0	0	0	0	0	0	0	1	0	0	.000	.000	.000	0	0	0
LeBlanc, Wade	.000	2	2	0	0	0	0	0	0	0	0	0	0	0	0	.000	.000	.000	0	0	0
Lindblom, Josh	.000	14	25	0	0	0	0	0	1	0	1	0	18	0	0	.038	.000	.038	0	3	0
Lipka, Matt Lobstein, Kyle	.285	70 16	242 2	46 0	69 0	10	1	0	32 0	108 0	18 0	0	65 2	24	3	.346	.000	.792 .000	1	1	5
Longo, Mitch	.182	20	55	10	10	1	1	1	4	16	4	0	21	4	0	.237	.291	.528	0	0	0
Lopes, Tim	.226	93	327	52	74	16	4	11	39	131	34	0	92	9	3	.305	.401	.706	4	0	5
Lujano, Jesus	.143	6	7	2	1	0	0	0	0	1	1	0	3	1	0	.250	.143	.393	0	0	0
Maile, Luke	.225	46	129	17	29	9	0	1	15	41	22	1	50	2	0	.351	.318	.669	0	1	3
Milner, Hoby	.000	20	1	0	0	0	0	0	0	0	0	0	1	0	0	.000	.000	.000	0	0	0
Núñez, Renato	.179	21	67	7	12	2	0	1	4	17	6	0	17	0	0	.267	.254	.521	0	0	2
Otero, Andy	.000	4	6	1	0	0	0	0	0	0	1	0	2	0	0	.143	.000	.143	0	0	0
Pérez, Hernán	.357	23	84	8	30	6	0	3	18	45	6	0	16	4	1	.396	.536	.932	1	0	0
Peterson, Dustin	.271	77	291	42	79	15	0	9	56	121	30	0	44	0	1	.347	.416	.763	3	0	5
Peterson, Jace Ray, Corev	.236	17 39	55 146	12 18	13 40	4 11	2	5	19 19	32 73	9 10	0	19 45	1	0	.344	.582	.926 .825	0	0	0
Rea, Colin	.000	6	9	0	0	0	0	0	0	0	1	0	6	0	0	.100	.000	.000	0	0	0
Reves, Pablo	.226	34	133	26	30	7	0	4	20	49	15	0	24	1	3	.301	.368	.669	4	0	1
Robertson, Daniel	.115	28	78	6	9	3	ŏ	0	3	12	10	0	25	0	0	.216	.154	.370	o .	Ŏ.	0
Sanchez, Miguel	.000	12	1	0	0	0	0	0	0	0	0	0	1	0	0	.000	.000	.000	0	0	0
Shaw, Travis	.273	11	33	6	9	1	0	2	8	16	7	0	8	0	0	.415	.485	.900	0	0	1
Small, Ethan	.091	7	11	1	1	0	0	0	0	1	2	0	5	0	0	.231	.091	.322	0	0	0
Sobotka, Chad	.500	32	2	0	1	0	0	0	0	1	0	0	1	0	0	.500	.500	1.000	0	0	0
Spanberger, Chad	.125	4	8	1	1	0	0	1	2	4	0	0	5	0	0	.125	.500	.625	0	0	0
Stokes Jr., Troy	.199	69	136	18	27	5	2	2	9	42	16	0	38	5	2	.297	.309	.606	0	0	3
Strange-Gordon, Dee	.333	10	42 28	10 10	14 14	2	1	1	2 10	21 27	3 5	0	5 4	2	1	.378	.500	.878 1.507	0	0	0
Taylor, Tyrone Tellez, Rowdy	.333	2	6	2	2	0	0	1	3	5	2	0	1	0	0	.500	.833	1.333	0	0	0
Torres-Costa, Quintin		23	2	0	0	0	0	0	0	0	0	0	2	0	0	.000	.000	.000	0	0	0
Turang, Brice	.245	44	143	19	35	7	Ŏ.	1	14	45	32	1	35	9	2	.381	.315	.696	1	0	0
Vogelbach, Daniel	.313	18	48	8	15	0	0	3	8	24	16	0	13	0	0	.477	.500	.977	1	0	0
Weber, Ryan	.000	2	2	0	0	0	0	0	0	0	0	0	2	0	0	.000	.000	.000	0	0	0
Weigel, Patrick	.000	29	4	0	0	0	0	0	0	0	0	0	3	0	0	.000	.000	.000	0	2	0
Westbrook, Jamie	.287	70	251	45	72	15	1	11	47	122	21	1	42	2	0	.353	.486	.839	4	0	7
Wilson, Weston	.267	70	217	34	58	11	1	16	35	119	28	0	57	8	2	.354	.548	.902	0	0	1
Yardley, Eric	.000	30	2	0	0	0	0	0	0	0	0	0	2	0	0	.000	.000	.000	0	0	0
Yelich, Christian Team Total	.000 .241	3 128	5 4174	0 618	100	0 6 221	0 19	0 136	0 580	0 1673	2	0 7	2 1233	0	0 25	.286 .332	.000 .401	.733	0 36	0 14	0 59
ream rotal	.441	128	41/4	019	1000	0 441	19	130	300	10/3	324	/	1433	00	45	.332	.401	./33	30	14	39



2021 FINAL PITCHING STATISTICS

2021 FINAL PITCHING STATISTICS																							
PITCHERS	W	L	ERA	G	GS	CG	SH	GF	HLI	o sv	SVC) IP	Н	R	ER	HR	HB	BB	IBB	SO	AVG	WF	BK
Alvarez, R.J.	0	3	4.08	38	0	0	0	11	4	1	2	35.1	34	19	16	3	7	18	1	44	.246	5	2
Andrews, Clayton	1	1	4.82	7	0	0	0	2	3	0	0	9.1	6	7	5	1	1	6	0	11	.171	1	0
Ashby, Aaron	5	4	4.41	21	12	0	0	0	0	0	2	63.1	55	35	31	4	2	32	0	100	.227	4	0
Barker, Luke	7	5	2.35	53	0	0	0	38	4	13	17	61.1	39	24	16	9	3	10	2	77	.178	5	1
Bettinger, Alec	3	7	4.75	21	18	0	0	1	0	0	0	96.2	104	56	51	15	3	26	0	98	.272	3	0
Brown, Zack	1	0	0.00	3	0	0	0	1	0	0	0	4.2	2	0	0	0	0	4	0	4	.154	0	0
Castaneda, Victor	1	1	2.25	3	2	0	0	0	0	0	0	12.0	9	3	3	0	0	8	0	17	.205	1	0
Castillo, Jesus	0	0	6.75	7	1	0	0	0	1	0	0	10.2	8	9	8	1	0	8	0	11	.195	0	0
Cousins, Jake	1	0	1.86	9	1	0	0	2	3	1	2	9.2	6	3	2	1	0	2	0	16	.171	0	0
Derby, Bubba	3	0	4.70	13	0	0	0	1	1	0	1	23.0	20	12	12	3	1	9	0	24	.230	1	0
File, Dylan	2	4	5.27	9	9	0	0	0	0	0	0	42.2	53	26	25	7	1	12	0	36	.314	0	0
Francis, Bowden	4	2	3.49	7	7	0	0	0	0	0	0	38.2	26	17	15	4	2	12	0	39	.197	0	0
Godley, Zack	2	2	2.40	6	5	0	0	0	0	0	0	30.0	21	9	8	4	0	12	0	34	.198	0	1
Gustave, Jandel	0	1	1.50	6	0	0	0	3	0	0	0	6.0	3	1	1	0	1	0	0	8	.150	0	0
Hardy, Blaine	6	6	2.63	30	8	0	0	1	6	0	1	68.1	57	25	20	10	0	29	1	62	.228	4	1
Jankins, Thomas	2	6	6.11	25	15	0	0	1	1	0	0	84.0	94	61	57	13	5	31	1	62	.287	7	0
Kramer, Kevin	0	0	9.00	1	0	0	0	1	0	0	0	1.0	1	1	1	1	0	0	0	0	.200	0	0
Lauer, Eric	0	0	0.00	1	1	0	0	0	0	0	0	5.0	1	0	0	0	0	2	0	12	.067	0	0
LeBlanc, Wade	1	1	3.78	4	4	0	0	0	0	0	0	16.2	12	7	7	1	0	7	0	14	.197	0	0
Lindblom, Josh	5	4	3.10	22	20	0	0	0	0	0	0	104.2	2 102	38	36	10	2	26	1	117	.250	6	0
Lobstein, Kyle	1	0	4.94	23	0	0	0	2	6	1	4	23.2	30	15	13	3	3	9	0	20	.294	3	0
Milner, Hoby	1	1	1.69	30	0	0	0	9	8	5	6	32.0	19	6	6	2	2	2	0	48	.168	1	0
Otero, Andy	0	2	9.15	7	5	0	0	0	0	0	0	20.2	30	27	21	4	1	9	0	23	.330	1	0
Perdomo, Angel	1	0	1.29	14	1	0	0	5	3	0	0	14.0	8	3	2	1	0	4	0	25	.170	2	0
Rea, Colin	4	2	2.27	7	7	0	0	0	0	0	0	35.2	33	9	9	2	1	4	0	35	.241	1	0
Sadzeck, Connor	1	1	3.18	17	0	0	0	5	3	0	0	17.0	15	7	6	1	4	8	0	21	.231	6	0
Sánchez, Miguel	2	0	3.60	19	0	0	0	4	6	0	0	25.0	22	15	10	3	1	9	0	24	.229	4	1
Small, Ethan	2	0	2.06	9	9	0	0	0	0	0	0	35.0	27	9	8	3	1	21	0	24	.216	2	0
Sobotka, Chad	2	1	4.85	43	0	0	0	10	7	3	6	39.0	32	24	21	2	3	23	0	29	.230	2	0
Strzelecki, Peter	0	0	3.60	4	0	0	0	1	0	0	0	5.0	4	2	2	1	0	1	0	6	.235	0	0
Topa, Justin	1	0	3.00	10	0	0	0	3	2	0	0	9.0	7	3	3	0	0	2	0	9	.206	1	0
Torres-Costa, Quintin	3	1	6.81	35	0	0	0	9	3	0	1	35.2	32	31	27	2	6	38	0	50	.239	1	0
Wahl, Bobby	1	0	7.27	11	0	0	0	3	1	1	1	8.2	7	7	7	1	0	7	0	14	.226	1	0
Weber, Ryan	0	1	6.75	2	2	0	0	0	0	0	0	8.0	13	6	6	1	0	1	0	10	.371	0	0
Weigel, Patrick	2	1	7.27	36	1	0	0	6	5	2	4	43.1	47	40	35	6	3	38	1	48	.275	9	0
Wilson, Weston	0	0	0.00	1	0	0	0	1	0	0	0	1.0	3	0	0	0	0	0	0	0	.600	0	0
Yardley, Eric	4	1	3.22	39	0	0	0	8	7	0	1	36.1	37	14	13	2	6	9	1	30	.257	2	0
TOTALS	70	58	4.07	128	3 128	0	12	128	74	27	48	1112.0	1019	571	503	121	59	439	8	1202	.242	73	6

2021 DAY-BY-DAY RESULTS

	20	21 DA	<u> 14Y-BY</u>	<u>-DAY</u>	<u>RESULTS</u>					
		n. Date	Opp.	W/L	Winning Pitcher	Losing Pitcher	Save	Record	Standings (GB)	Att.
	1	5/4	@ TOL	L, 8-6	Erasmo Ramirez (1-0)	Clayton Andrew (0-1)	Joe Jimenez (1)	0-1	T4th, -1.0	3,510
	2	5/5	@ TOL	L, 9-6	Drew Carlton (1-0)	Luke Barker (0-1)	Robbie Ross Jr. (1)	0-2	T5th, -2.0	2,689
	3	5/7	@ TOL		Quintin Torres-Costa (1-0		-	1-2	T4th, -1.5	_,
	4	5/7	@ TOL	W, 5-4 (7)	Bubba Derby (1-0)	Robbie Ross Jr. (0-1)	Luke Barker (1)	2-2	4th, -2.0	3,033
	5	5/8	@ TOL	W, 6-1	Josh Lindblom (1-0)	Beau Burrows (0-1)	-	3-2	4th, -2.0	3,625
		5/9		PPD (8/4)	3	()		3-2	4th, -1.5	-
		5/10	OFF DAY						,	
	6	5/11	vs. MEM	L, 18-6	Garrett Williams (1-0)	Thomas Jankins (0-1)	-	3-3	4th, -1.5	4,000
	7	5/12	vs. MEM	W, 9-6	Miguel Sánchez (1-0)	Matthew Liberatore (0-2)	-	4-3	4th, -1.5	3,844
	8	5/13	vs. MEM	W, 8-2	Blaine Hardy (1-0)	Angel Rondón (0-2)	-	5-3	4th, -0.5	3,976
	9	5/14	vs. MEM	L, 9-2	Bernardo Flores Jr. (1-0)	Wade LeBlanc (0-1)	Zack Thompson (1)	5-4	4th, -1.5	10,612
	10	5/15	vs. MEM	W, 4-3 (10)	Quintin Torres-Costa (2-		-	6-4	4th, -1.5	10,861
	11	5/16	vs. MEM	L, 4-3	Miles Mikolas (1-1)	Thomas Jankins (1-1)	Jesus Cruz (1)	6-5	4th, -2.5	8,993
		5/17	OFF DAY							
	12	5/18	vs. GWN	W, 9-8	Miguel Sánchez (2-0)	Daysbel Hernandez (0-1)	Patrick Weigel (1)	7-5	4th, -1.5	3,948
	13	5/19			Clayton Andrews (1-0)	Victor Arano (0-1)		8-5	4th, -2.0	3,994
	14	5/20	vs. GWN		Quintin Torres-Costa (3-0)		Patrick Weigel (2)	9-5	2nd, -1.5	6,324
	15	5/21	vs. GWN	W, 3-2	Bubba Derby (2-0)	Kyle Muller (0-1)	Hoby Milner (1)	10-5	2nd, -1.5	7,874
	16	5/22	vs. GWN	W, 2-1	Zack Godley (1-0)	Connor Johnstone (1-2)	R.J. Alvarez (1)	11-5	2nd, -1.5	10,716
	17	5/23	vs. GWN		Aaron Ashby (1-0)	Tucker Davidson (2-1)	Hoby Milner (2)	12-5	2nd, -0.5	7,923
	10	5/24	OFF DAY		W/- 1 - T - D1 (1 - 1)	T T-11- (0.4)		12 5	1 105	2 0 4 2
	18	5/25	@ COL	W, 8-2	Wade LeBlanc (1-1)	Tanner Tully (0-1)	Hoby Mileos (2)	13-5	1st, +0.5	2,842
	19 20	5/26	@ COL	W, 6-5 W, 11-0	Bubba Derby (3-0)	Kevin Herget (0-1) Manuel Alvarez (0-2)	Hoby Milner (3)	14-5 15-5	1st, +0.5	3,051
	21	5/27 5/28	@ COL	W, 11-0 W, 13-9	Zack Godley (2-0) Bobby Wahl (1-0)	Robert Broom (0-1)	Hoby Milner (4)	16-5	1st, +0.5 1st, +0.5	3,553 3,406
	22	5/29	@ COL	W, 8-3	Aaron Ashby (2-0)	Matt Koch (0-1)	1100y William (4)	17-5	1st, +0.5	3,817
	23	5/30	@ COL	W, 9-3	Bowden Francis (1-0)	Scott Moss (1-1)		18-5	1st, +1.5	4,537
	2.5	5/31	OFF DAY		Dowden Francis (1-0)	5000 141033 (1-1)		10-5	130, 11.5	7,557
	24	6/1	@ CLT	W, 6-4	Blaine Hardy (2-0)	Matt Tomshaw (0-2)	Luke Barker (2)	19-5	1st, +2.5	3,873
	25	6/2	@ CLT	W, 7-4	Zack Godley (3-0)	Tanner Banks (2-2)	Jake Cousins (1)	20-5	1st, +2.5	3,911
	26	6/3	@ CLT	W, 15-4	Alec Bettinger (1-0)	Felix Paulino (1-2)	-	21-5	1st, +3.5	4,954
	27	6/4	@ CLT	L, 1-0	Mike Wright (2-1)	Aaron Ashby (2-1)	Nik Turley (2)	21-6	1st, +3.0	6,706
	28	6/5	@ CLT	L, 4-0	Jonathan Stiever (2-1)	Bowden Francis (1-1)	-	21-7	1st, +2.0	6,916
	29	6/6	@ CLT	L, 3-2 (7)	Will Carter (1-0)	Alec Bettinger (1-1)	-	21-8	1st, +1.0	5,025
		6/7	OFF DAY		(/	8 (/			,	
	30	6/8	vs. IND	L, 6-1	James Marvel (1-1)	Zack Godley (3-1)	-	21-9	T1st, -	4,544
	31	6/9	vs. IND	W, 9-4	Aaron Ashby (3-1)	Steven Wright (2-2)	-	22-9	T1st, -	4,213
	32	6/10	vs. IND	W, 6-3	Jake Cousins (1-0)	Austin Davis (0-1)	Luke Barker (3)	23-9	T1st, -	5,928
	33	6/11	vs. IND	W, 14-1	Bowden Francis (2-1)	Cody Ponce (0-2)	-	24-9	T1st, +1.0	9,541
ı	34	6/12	vs. IND	L, 8-1	Max Kranick (1-1)	Alec Bettinger (1-2)	-	24-10	T1st, -	10,139
ı	35	6/13	vs. IND	L, 7-4	James Marvel (2-1)	Aaron Ashby (3-2)	Jandel Gustave	24-11	T1st, -	8,357
ı		6/14	OFF DAY							
ı	36	6/15	@ GWN	L, 2-1	Bryse Wilson (4-1)	Blaine Hardy (2-1)	Jesse Chavez (2)	24-12	T1st, -	2,109
ı	37	6/16	@ GWN	L, 9-3	Chasen Bradford (2-0)	Thomas Jankins (0-3)		24-13	2nd, -1.0	1,969
ı	38	6/17	@ GWN	W, 3-2	Aaron Ashby (4-1)	Jesse Biddle (0-1)	Bobby Wahl (1)	25-13	T1st, -	2,696
ı	39	6/18		L, 8-7 (10)	Yoan López (2-1)	Blaine Hardy (2-2)	-	25-14	2nd, -1.0	4,184
ı	40	6/19		PPD (7/8)		0 11 (15)			0.1.45	0.455
ı	40	6/20	@ GWN	W, 6-2	Josh Lindblom (2-0)	Connor Johnstone (1-5)	-	26-14	2nd, -1.5	3,455
L	41	6/21	OFF DAY		Thomas Ingline (1.2)	Pormaldo I ópon (0.5)		27.14	2nd 15	6.612
	41	6/22	vs. CLT vs. CLT	W, 6-3	Thomas Jankins (1-3)	Reynaldo López (0-5)	-	27-14	2nd, -1.5 2nd, -1.5	6,612
	42	6/23 6/24	vs. CLT	L, 13-6 W, 8-7	Alex McRae (2-2)	Bowden Francis (2-2)	-	27-15	2nd, -1.5 2nd, -0.5	6,147 9,103
	43 44	6/25		W, 5-4 (10)	Luke Barker (1-1) Luke Barker (2-1)	Nik Turley (0-2) Danny Dopico (0-3)		28-15 29-15	2nd, -0.5	11,244
	45	6/26	vs. CLT	L, 4-3	Connor Sadzeck (2-0)	Jandel Gustave (1-1)		29-16	2nd, -1.5	9,827
	46	6/27	vs. CLT	W, 5-4	Angel Perdomo (1-0)	Will Carter (1-1)		30-16	2nd, -0.5	7,613
		6/28	OFF DAY		ringer retuonio (1 0)	win ourter (1 1)		50 10	2110, 010	7,010
	47	6/29	vs. LOU	W, 8-2	Bowden Francis (3-2)	Hunter Greene (1-2)	_	31-16	2nd, -0.5	4,958
	48	6/30		L, 2-1 (10)	Edgar Garcia (1-0)	Chad Sobotka (0-1)	Braden Shipley (1)	31-17	2nd, -0.5	4,734
	49	7/1	vs. LOU	L, 5-2	Riley O'Brien (3-3)	Blaine Hardy (2-3)	Edgar Garcia (1)	31-18	2nd, -1.5	4,537
	50	7/2		W, 4-3 (10)	Luke Barker (3-1)	Carson Fulmer (0-3)	- (/	32-18	2nd, -1.5	9,771
	51	7/3	vs. LOU	L, 7-3	Phillip Diehl (2-0)	Aaron Ashby (4-2)	-	32-19	2nd, -2.5	10,678
	52	7/4	vs. LOU	W, 9-3	Bowden Francis (4-2)	Hunter Greene (1-3)	-	33-19	2nd, -2.5	11,686
		7/5	OFF DAY	ľ						
	53	7/6	@ GWN	W, 8-0	Ethan Small (1-0)	Nolan Kingham (0-2)	-	34-19	2nd, -2.5	2,274
	54	7/7	@ GWN	W, 9-5	Aaron Ashby (5-2)	Trevor Kelley (0-2)	-	35-19	2nd, -2.5	1,969
	55	7/8(1)	@ GWN	L, 7-2	Touki Toussaint (1-1)	Ryan Weber (2-3)	-	35-20	2nd, -2.5	-
	56	7/8(2)	@ GWN	L, 6-0	Kyle Wright (2-3)	Blaine Hardy (2-4)	-	35-21	2nd, -3.5	2,467
	57	7/9	@ GWN	W, 3-1	Josh Lindblom (3-0)	Kyle Muller (2-2)	Luke Barker (4)	36-21	2nd, -2.5	5,454
	58	7/10	@ GWN		Jasseel De La Cruz (1-2)	Thomas Jankins (1-4)	-	36-22	2nd, -3.5	3,879
	59	7/11	@ GWN	W, 7-0	Patrick Weigel (1-0)	Nolan Kingham (0-3)	-	37-22	2nd, -3.5	2,421
		7/12	OFF DAY							
	60	7/13		W, 2-1 (10)		Carson Fulmer (0-4)	-	38-22	2nd, -3.5	6,044
	61	7/14	vs. LOU	W, 5-0	Blaine Hardy (3-4)	Riley O'Brien (4-4)	-	39-22	2nd, -3.5	6,087
	62	7/15		W, 5-4 (11) L, 11-1		Tim Adleman (0-1)	-	40-22	2nd, -2.5	9,743
	63	7/16 7/17	vs. LOU	L, 11-1 L, 12-0	Carson Fulmer (1-4) Hunter Greene (2-3)	Thomas Jankins (1-5) Aaron Ashby (5-3)	-	40-23	2nd, -2.5 2nd, -3.5	10,818 9,227
	64 65	7/18	vs. LOU	L, 12-0 L, 4-2	Michael Mariot (2-2)	Alec Bettinger (1-3)	Phillip Diehl (1)	40-24 40-25	2nd, -3.5 2nd, -4.5	
	UJ	7/18	vs. LOU OFF DAY		1+11C114C1 141411Ot (2-2)	Auce Demiliger (1-3)	1 mmb Diem (1)	40-25	211U, -4.J	6,543
	66	7/19	@ JAX	L, 4-0	Parker Bugg (4-0)	Blaine Hardy (3-5)	_	40-26	2nd, -4.5	3,336
	67	7/21	@ JAX	W, 7-1	Luke Barker (4-1)	Colton Hock (0-1)	-	41-26	2nd, -5.5	3,282
	/	7/22		PPD (7/23)				20	, 0.0	-,
	68	7/23 (1)	@ JAX	L, 3-2 (7)	Tommy Eveld (3-1)	Luke Barker (4-2)	-	41-27	2nd, -6.5	-
		7/23 (2)	@ JAX	L, 6-5 (7)	Colton Hock (1-1)	Eric Yardley (1-1)	-	41-28	2nd, -6.5	6,389



2021 DAY-BY-DAY RESULTS

	<u> </u>	II DI	DILL	RECCEIC					
	. Date	Opp.	W/L	Winning Pitcher	Losing Pitcher			Standing (GB)	Att.
70	7/24	@ JAX	L, 9-3		Quintin Torres-Costa (3-1		41-29	2nd, -7.5	5,804
71	7/25	@ JAX	L, 5-2	Preston Guilmet (2-1)	Hoby Milner (0-1)	Sean Guenther (1)	41-30	2nd, -8.5	4,140
	7/26	OFF DAY		D1: 17 1 (4.5)	0 11 (0.0)	T 1 D 1 (5)	10.00	0 1 7 7	
72	7/27	vs. COL	W, 4-3	Blaine Hardy (4-5)	Scott Moss (0-4)	Luke Barker (5)	42-30	2nd, -7.5	6,157
73	7/28	vs. COL	L, 6-2	Logan Allen (1-3)	Josh Lindblom (3-1)	-	42-31	2nd, -7.0	4,997
74	7/29	vs. COL	W, 6-4	Thomas Jankins (2-5)	Heath Fillmyer (1-4)	-	43-31	2nd, -7.0	6,612
75	7/30	vs. COL	W, 10-5	Alec Bettinger (2-3)	Brad Peacock (0-2)	-	44-31	2nd, -6.0	10,236
76	7/31	vs. COL	L, 6-0	Scott Moss (1-4)	Aaron Ashby (5-4)	W	44-32	2nd, -6.5	8,643
77	8/1	vs. COL	L, 2-0	Zack Godley (4-4)	Dylan File (0-1)	Francisco Perez (1)	44-33	2nd, -7.0	5,192
	8/2	OFF DAY	1111 0 0	77 1 351 (4.4)	TTT*** (0.4)	T 1 D 1 (0)	45.00	2 1 70	4.450
78	8/3	vs. TOL	W, 3-2	Hoby Milner (1-1)	Will Vest (0-1)	Luke Barker (6)	45-33	2nd, -7.0	4,479
79	8/4 (1)	vs. TOL	L, 5-2	Drew Hutchison (8-3)	Thomas Jankins (2-6)	Miguel Del Pozo (2)	45-34	2nd, -7.5	9,109
80	8/4(2)	vs. TOL	W, 11-7	Eric Yardley (2-1)	Drew Carlton (2-2)	-	46-34	2nd, -6.5	
81	8/5	vs. TOL	W, 12-0	Chad Sobotka (1-1)	Angel De Jesus (3-2)	-	47-34	2nd, -5.5	6,326
82	8/6	vs. TOL		Nivaldo Rodriguez (1-0)	R.J. Alvarez (0-1)	Miguel Del Pozo (3)	47-35	2nd, -6.5	9,109
83	8/7	vs. TOL	W, 11-1	Dylan File (1-1)	Mark Leiter Jr. (5-1)	-	48-35	2nd, -6.5	8,264
84	8/8	vs. TOL	W, 4-2	Luke Barker (5-2)	Miguel Del Pozo (1-2)	-	49-35	2nd, -6.5	5,076
	8/9	OFF DAY							
85	8/10	@ LOU	L, 8-1	Reiver Sanmartin (3-1)	Andy Otero (0-1)	-	49-36	2nd, -7.0	4,181
86	8/11	@ LOU	W, 8-5	Eric Yardley (3-1)	Nick Howard (0-1)	Luke Barker (7)	50-36	2nd, -5.5	3,744
87	8/12	@ LOU	L, 13-3	Michael Mariot (3-3)	Alec Bettinger (2-4)	-	50-37	2nd, -5.5	4,179
88	8/13	@ LOU	L, 10-0	Bo Takahashi (3-6)	Dylan File (1-2)	-	50-38	T3rd, -5.5	5,135
89	8/14		., 7-6 (10)	Dauri Moreta (1-0)	Luke Barker (5-3)	-	50-39	T3rd, -6.5	6,587
90	8/15	@ LOU	L, 2-1	Reiver Sanmartin (4-1)	Colin Rea (0-1)	Tejay Antone (1)	50-40	T3rd, -7.5	4,307
	8/16	OFF DAY	,	Terrer cummum (+ 1)	Comince (o 1)	rejuy rimone (1)	50 10	1514, 715	1,507
91	8/17	@ MEM	L, 5-1	Matthew Liberatore (5-7)	Andy Otero (0-2)	T.J. Zeuch (1)	50-41	4th, -7.5	1,720
92	8/18	@ MEM I		Kodi Whitley (3-0)	R.J. Alvarez (0-2)	1.j. Zeden (1)	50-42	4th, -8.5	1,645
93	8/19)Brandon Dickson (1-0)		-	50-42	4th, -9.5	2,064
					R.J. Alvarez (0-3)	Tl Dl (0)			
94	8/20	@ MEM	W, 5-3	Josh Lindblom (4-1)	Johan Oviedo (1-4)	Luke Barker (8)	51-43	4th, -9.5	2,823
95	8/21	@ MEM	L, 4-3	Jake Woodford (1-3)	Colin Rea (0-2)	Kodi Whitley (2)	51-44	4th, -10.5	4,047
96	8/22		W, 13-12	Chad Sobotka (2-1)	Connor Jones (5-5)	-	52-44	4th, -9.5	1,866
	8/23	OFF DAY							
97	8/24	vs. GWN	L, 3-1	Dylan Lee (4-1)	Luke Barker (5-4)	Jacob Webb (6)	52-45	4th, -10.5	3,314
98	8/25	vs. GWN I	L, 5-4 (10)	Sean Newcomb (3-0)	Luke Barker (5-5)	-	52-46	4th, -11.5	3,422
99	8/26	vs. GWN	L, 2-1	Kyle Wright (6-4)	Josh Lindblom (4-2)	Tanner Roark (2)	52-47	4th, -11.5	4,654
100		vs. GWN	W, 3-0	Kyle Lobstein (3-0)	Bryce Elder (1-1)	Chad Sobotka (1)	53-47	4th, -11.5	7,917
101	8/28	vs. GWN	W, 2-1	Luke Barker (6-5)	Jacob Webb (1-2)	-	54-47	4th, -10.5	9,189
102		vs. GWN	W, 3-2	Justin Topa (1-0)	Trevor Kelley (2-3)	Chad Sobotka (2)	55-47	4th, -10.5	4,591
	8/30	OFF DAY	,	Jacon - opa (- o)		J		,	1,07
	8/31	@ LOU I	PD (9/2)				55-47	4th, -11.0	
103		@ LOU	L, 4-2	Hunter Greene (5-6)	Dylan File (1-3)	Dauri Moreta (4)	55-48	4th, -12.0	3,583
									5,565
	9/2(1)	@ LOU	L, 5-2 (7)	Reiver Sanmartin (6-2)	Josh Lindblom (4-3)	Dauri Moreta (5)	55-49	4th, -12.5	4 222
	9/2(2)			Brandon Finnegan (4-1)	Blaine Hardy (4-6)	Cionel Perez (2)	55-50	4th, -12.5	4,333
106	9/3	@ LOU	W, 5-4	Colin Rea (1-2)	Tommy Milone (0-1)	Luke Barker (9)	56-50	4th, -11.5	3,977
107	9/4	@ LOU	L, 7-5	Michael Mariot (5-4)	Patrick Weigel (2-1)	Dauri Moreta (6)	56-51	4th, -12.5	4,464
108	9/5	@ LOU	L, 3-0	Art Warren (1-2)	Alec Bettinger (2-5)	Phillip Diehl (3)	56-52	4th, -12.5	7,012
	9/6	OFF DAY							
109	9/7	vs. MEM	W, 9-7	Dylan File (2-3)	Matthew Liberatore (6-9)	Luke Barker (10)	57-52	4th, -11.5	3,271
110	9/8	vs. MEM	W, 6-4	Josh Lindblom (5-3)	Zack Thompson (2-8)	Chad Sobotka (3)	58-52	4th, -11.5	3,368
111	9/9	vs. MEM	W, 5-0	Colin Rea (2-2)	Johan Oviedo (1-6)	-	59-52	4th, -10.5	4,827
112	9/10	vs. MEM	W, 8-2	Blaine Hardy (5-6)	Connor Thomas (5-4)		60-52	4th, -10.0	6,721
113		vs. MEM	L, 6-5	T.J. Zeuch (4-3)		Jacob Bosiokovic (1)	60-53	4th, -11.0	9,023
114		vs. MEM		Matthew Liberatore (7-9)		Conner Jones (5)	60-54	4th, -12.0	4,344
	9/13	OFF DAY	,,		, (, ,			,	.,
115	9/14	@ GWN	L, 6-5	Kyle Wright (8-5)	Josh Lindblom (5-4)	Brooks Wilson (1)	60-55	4th, -13.0	1,129
115	9/15		Cancelled	Kyle Wilgit (6-5)	Josh Elikabiolii (3-4)	DIOOKS WIISOII (1)	60-55		1,127
117				C-1:- P (2.2)	P E14 (2.2)	Tl Dl (11)		4th, -13.5	1,078
116	9/16	@ GWN	W, 1-0	Colin Rea (3-2)	Bryce Elder (2-2)	Luke Barker (11)	61-55	4th, -13.5	
117	9/17	@ GWN	W, 7-0	Blaine Hardy (6-6)	Jose Rodriguez (6-4)	T 1 D 1 (10)	62-55	4th, -12.5	3,469
118	9/18	@ GWN	W, 6-4	Eric Yardley (6-4)	Kyle Muller (5-3)	Luke Barker (12)	63-55	4th, -12.5	5,059
119	9/19	@ GWN	L, 7-0	Kyle Wright (9-5)	Victor Castaneda (0-1)	-	63-56	4th, -13.5	2,899
	9/20	OFF DAY							
	9/21	OFF DAY							
120	9/22	vs. COL	W, 7-6	Luke Barker (7-5)	Kevin Herget (7-5)	-	64-56	4th, -13.0	3,384
121	9/23	vs. COL	W, 8-1	Colin Rea (4-2)	Adam Scott (0-2)	-	65-56	4th, -13.5	4,142
122	9/24	vs. COL	W, 6-4	Connor Sadzeck (3-2)	James Karinchak (1-1)	Kyle Lobstein (1)	66-56	4th, -13.5	4,721
123	9/25	vs. COL	W, 9-2	Alec Bettinger (3-6)	Kirk McCarty (8-6)	- '/	67-56	4th, -13.5	5,034
124		vs. COL	W, 1-0	Victor Castaneda (1-1)	Cody Morris (2-2)	Luke Barker (13)	68-56	T3rd, -13.5	4,184
-21	9/27	OFF DAY	,		550, 5500 (2.2)	(13)		,	.,
	9/28	OFF DAY							
125			5.4.410\	Blake Waiman (5 0)	Connor Sadasak (2.2)		68-57	4th 14 E	4,586
			L, 5-4 (10)	Blake Weiman (5-0)	Connor Sadzeck (3-3)	-		4th, -14.5	
126		@ IND	W, 8-3	Ethan Small (2-0)	Beau Sulser (7-9)	-	69-57	T3rd, -14.5	5,038
127	10/1	@ IND	L, 7-2	James Marvel (7-7)	Alec Bettinger (3-7)	-	69-58	4th, -15.5	7,411
120	10/2		Cancelled	7 10 40	0 10 11 11 0		70.50	450	4.04.4
128	10/3	@ IND	W, 8-3	Zack Brown (1-0)	Carmen Mlodzinski (0-1)	-	70-58	-15.0	4,314

END OF REGULAR SEASON



2021 TRANSACTIONS

2021 T	'RAI	<u>NSACTIONS</u>	
DATE	NO.	TRANSACTION	ROSTER SIZE
5/4	1	INF Logan Forsythe signed by Milwaukee; added to Nashville	24
5/4 5/4	2 3	C Christian Kelley signed by Milwaukee; added to Nashville LHP Wade LeBlanc signed by Milwaukee; added to Nashville	25 26
5/4	4	RHP Josh Lindblom added on MLB rehab assignment	26 + 1
5/4	5	INF/OF Jace Peterson added on MLB rehab assignment	26 + 2
5/4 5/4	6 7	OF Derek Fisher added on MLB rehab assignment INF Keston Hiura optioned from Milwaukee	26 + 3 27 + 3
5/4	8	OF Tyrone Taylor optioned from Milwaukee	$\frac{27}{28} + 3$
5/4	9	OF Tyrone Taylor recalled by Milwaukee	27 + 3
5/5 5/6	10 11	RHP Ray Black placed on the 7-day injured list	26 + 3 27 + 3
5/7	12	RHP Noah Zavolas transferred from Biloxi to Nashville INF/OF Hernan Perez signed by Milwaukee; added to Nashville	$\frac{27 + 3}{28 + 3}$
5/9	13	RHP Alec Bettinger optioned from Milwaukee	29 + 3
5/11 5/11	14 15	INF/OF Tim Lopes added on MLB rehab assignement	29 + 4 28 + 4
5/11	16	RHP Noah Zavolas transferred from Nashville to Biloxi INF Luis Castro transferred from Nashville to Biloxi	27 + 4
5/11	17	INF Chad Spanberger transferred from Nashville to Biloxi	26 + 4
5/11 5/13	18 19	INF Jamie Westbrook transferred from Nashville to Biloxi	25 + 4 25 + 3
5/13	20	RHP Josh Lindblom reinstated off Milwaukee's injured list RHP Patrick Weigel optioned from Milwaukee	26 + 3
5/13	21	C Luke Maile optioned from Milwaukee	27 + 3
5/13	22	INF Daniel Robertson added on MLB rehab assignment	27 + 4
5/14 5/14	24 25	OF Christian Yelich added on MLB rehab assignment C Brent Diaz transferred to Biloxi	28 + 5 27 + 5
5/14	26	OF Dylan Cozens added to active roster	28 + 5
5/15	27	LHP Hoby Milner selected by Milwaukee	27 + 5
5/15 5/18	28 29	LHP Eric Lauer optioned from Milwaukee OF Christian Yelich returned to Milwaukee	28 + 5 $28 + 4$
5/18	30	OF Derek Fisher returned to Milwaukee	28 + 3
5/18	31	RHP Eric Yardley added on MLB rehab assignment	28 + 4
5/18 5/18	32 33	RHP Bobby Wahl added on MLB rehab assignment LHP Hoby Milner optioned from Milwaukee	28 + 5 29 + 5
5/21	34	INF Daniel Robertson returned to Milwaukee	29 + 4
5/22	35	RHP Alec Bettinger recalled by Milwaukee	28 + 4
5/22 5/22	36 37	INF/OF Pablo Reyes optioned from Milwaukee OF Derek Fisher added on MLB rehab assignment	29 + 4 29 + 5
5/22	38	INF Dee Strange-Gordon released	28 + 5
5/24	39	INF Jace Peterson reinstated by Milwaukee and designated for assignment	28 + 4
5/24 5/24	40 41	INF Keston Hiura recalled by Milwaukee RHP Alec Bettinger optioned from Milwaukee	27 + 4 28 + 4
5/24	42	LHP Clayton Andrews placed on the temporary inactive list	27 + 4
5/24	43	INF Logan Forsythe placed on the temporary inactive list	26 + 4
5/25 5/25	44 45	OF Cooper Hummel added to the roster INF Jake Hager claimed off waivers from NYM; optioned to Nashville	27 + 4 28 + 4
5/25	46	RHP Eric Yardley reinstated by Milwaukee	$\frac{28}{28} + \frac{7}{3}$
5/25	47	OF Tyrone Taylor optioned from Milwaukee	29 + 3
5/26 5/26	48 49	LHP Eric Lauer recalled by Milwaukee INF/OF Jace Peterson outrighted to Nashville	28 + 3 $29 + 3$
5/27	50	LHP Wade LeBlanc released	$\frac{29}{28} + \frac{3}{3}$
5/28	51	RHP Josh Lindblom outrighted to Nashville	29 + 3
5/28 5/29	52 53	RHP Jake Cousins transferred from Biloxi to Nashville RHP Alec Bettinger recalled by Milwaukee	30 + 3 29 + 3
5/29	54	RHP Bowden Francis transferred from Biloxi to Nashville	30 + 3
5/29	55	RHP Alec Bettinger optioned to Nashville	31 + 3
5/30 5/31	56 57	RHP Alec Bettinger recalled by Milwaukee INF/OF Tim Lopes reinstated by Milwaukee, optioned to Nashville	30 + 3 31 + 2
5/31	58	RHP Bobby Wahl reinstated by Milwaukee, optioned to Nashville	32 + 1
6/1	59	OF Tyrone Taylor recalled by Milwaukee	31 + 1
6/1 6/1	60 61	INF/OF Hernan Perez placed on temporary inactive list LHP Clayton Andrews reinstated from TIL, placed on injured list	30 + 1 30 + 1
6/2	62	RHP Alec Bettinger optioned from Milwaukee	31 + 1
6/3	63	LHP Hoby Milner recalled by Milwaukee	30 + 1
6/3 6/4	64 65	RHP Jesus Castillo transferred from Nashville to Biloxi OF Dustin Peterson placed on 7-day injured list	29 + 1 28 + 1
6/4	66	OF Corey Ray placed on 7-day injured list	27 + 1
6/4	67	RHP R.J. Alvarez placed on 7-day injured list	26 + 1
6/4 6/4	68 69	INF Pablo Reyes recalled by Milwaukee INF Jamie Westbrook transferred from Biloxi to Nashville	25 + 1 26 + 1
6/7	70	INF/OF Hernan Perez reinstated from temporary inactive list	27 + 1
6/7	71	INF Logan Forsythe reinstated from temporary inactive list	28 + 1
6/7 6/8	72 73	INF Keston Hiura optioned from Milwaukee INF Jace Peterson contract selected by Milwaukee	29 + 1 28 + 1
6/10	74	KHP Patrick Weigel recalled by Milwaukee	27 + 1
6/12	75 76	INF/OF Tim Lopes recalled by Milwaukee	26 + 1 27 + 1
6/14 6/14	76 77	RHP Patrick Weigel optioned from Milwaukee OF Mitch Longo transferred from Biloxi to Nashville	27 + 1 $28 + 1$
6/14	78	C Mario Feliciano placed on the 7-day injured list (retro to 6/11)	27 + 1
6/16	79 80	RHP Chad Sobotka outrighted to Nashville RHP Ryan Weber claimed off waivers, optioned to Nashville	28 + 1 $29 + 1$
6/16 6/17	81	OF Derek Fisher reinstated by Milwaukee	28 + 1
6/17	82	INF/OF Tim Lopes optioned from Milwaukee	29
6/18 6/18	83 84	RHP Zack Godley selected by Milwaukee RHP Eric Yardley optioned from Milwaukee	28 29
0/10	04	ATT LIKe Tardies optioned from Milwaukee	23



2021 TRANSACTIONS

<u> 2021 T</u>	'RAI	<u>NSACTIONS</u>	
DATE		TRANSACTION	ROSTER SIZE
6/18	85	INF Pablo Reyes optioned from Milwaukee	30 29
6/18 6/18	86 87	INF Jake Hager designated for assignment INF Logan Forsythe released	28
6/20	88	LHP Angel Perdomo added on MLB rehab assignment	28 + 1
6/21 6/22	89 90	RHP Jake Cousins selected by Milwaukee LHP Ethan Small transferred from Biloxi to Nashville	27 + 1 $28 + 1$
6/22	91	OF Jesus Lujano transferred from Wisconsin to Nashville	29 + 1
6/22	92	OF Dylan Cozens released	28 + 1
6/22 6/22	93 94	RHP Miguel Sánchez selected by Milwaukee RHP Ryan Weber recalled by Milwaukee	27 + 1 26 + 1
6/22	95	LHP Hoby Milner optioned from Milwaukee	27 + 1
6/23 6/23	96 97	INF Keston Hiura recalled by Milwaukee C Payton Henry transferred from Biloxi to Nashville	26 + 1 $27 + 1$
6/24	98	RHP Bubba Derby transferred from Nashville to Biloxi	$\frac{27}{26} + 1$
6/25	99	OF Corey Ray reinstated from the 7-day injured list	27 + 1
6/25 6/25	100 101	C Luke Maile placed on the 7-day injured list (retro to 6/24) RHP Jandel Gustave acquired via trade with Pittsburgh	26 + 1 $27 + 1$
6/25	102	OF Troy Stokes Jr. acquired via trade with Pittsburgh	28 + 1
6/28	103	INF Pablo Reyes recalled by Milwaukee	27 + 1
6/28 6/28	104 105	RHP Ryan Weber optioned from Milwaukee OF Derek Fisher sent outright to Nashville	28 + 1 $29 + 1$
6/28	106	OF Matt Lipka acquired via trade with Arizona, assigned to Nashville	30 + 1
6/30	107 108	LHP Aaron Ashby selected by Milwaukee RHP Bobby Wahl designated for assignment	29 + 1 28 + 1
6/30 6/30	109	INF Pablo Reyes optioned from Milwaukee	29 + 1
7/1	110	RHP Alec Bettinger recalled by Milwaukee	28 + 1
7/1 7/1	111 112	LHP Aaron Ashby optioned from Milwaukee LHP Angel Perdomo reinstated by Milwaukee, optioned to Nashville	$\frac{29+1}{30}$
7/2	113	RHP Alec Bettinger optioned from Milwaukee	31
7/2 7/2	114	LHP Hoby Milner recalled by Milwaukee	30
7/2 7/2	115 116	INF Pablo Reyes recalled by Milwaukee OF Jesus Lujano transferred from Nashville to Biloxi	29 28
7/2	117	INF Yeison Coca transferred from Wisconsin to Nashville	29
7/3 7/6	118	INF/OF Hernan Perez released	28 29
7/6	119 120	INF Kevin Kramer acquired via trade with Pittsburgh, assigned to Nashville RHP R.J. Alvarez reinstated from the 7-day injured list	30
7/6	121	RHP Bowden Francis traded to Toronto	29
7/7 7/7	122 123	INF Yeison Coca transferred from Nashville to Biloxi RHP Jandel Gustave selected by Milwaukee	28 27
7/8	124	OF Lorenzo Cain added on MLB rehab assignment	27 + 1
7/8	125	LHP Hoby Milner optioned from Milwaukee	28 + 1 $29 + 1$
7/13 7/13	126 127	OF Dustin Peterson reinstated from the 7-day injured list OF Mitch Longo transferred from Nashville to Biloxi	28 + 1
7/13	128	RHP Ryan Weber designated for assignment	27 + 1
7/13 7/13	129 130	LHP Kyle Lobstein acquired via trade with Washington, assigned to Nashville INF/OF Daniel Robertson outrighted to Nashville	28 + 1 $29 + 1$
7/16	131	C Luke Maile reinstated from the 7-day injured list	30 + 1
7/16	132	INF Jamie Westbrook placed on the temporary inactive list	29 + 1 30 + 1
7/16 7/17	133 134	INF Pablo Reyes optioned from Milwaukee LHP Angel Perdomo recalled by Milwaukee	29 + 1
7/17	135	LHP Ethan Small placed on the 7-day injured list	28 + 1
7/17 7/21	136 137	OF Corey Ray placed on the 7-day injured list LHP Andy Otero transferred from Biloxi to Nashville	27 + 1 $28 + 1$
7/27	138	OF Lorenzo Cain reinstated by Milwaukee	28
7/27	139	INF Travis Shaw added on MLB rehab assignment	28 + 1
7/27 7/27	140 141	RHP Dylan File's MLB rehab assignment transferred to Nashville INF Pablo Reyes recalled by Milwaukee	28 + 2 27 + 2
7/27	142	OF Derek Fisher placed on the 7-day injured list (retro to 7/26)	26 + 2
7/27 7/28	143 144	LHP Angel Perdomo optioned from Milwaukee OF Cooper Hummel traded to Arizona	27 + 2 26 + 2
7/29	145	INF Daniel Vogelbach added on MLB rehab assignment	26 + 3
7/30	146	C Payton Henry traded to Miami	25 + 3
7/30 7/30	147 148	OF Corey Ray reinstated from the 7-day injured list RHP Patrick Weigel designated for assignment	26 + 3 25 + 3
7/30	149	INF Keston Hiura optioned from Milwaukee	26 + 3
7/31	150 151	RHP Justin Topa's MLB rehab assignment transferred to Nashville	26 + 4 27 + 4
8/1	152	LHP Blaine Hardy selected by Milwaukee	$\frac{27}{26} + 4$
8/2 8/2	153	INF Pablo Reyes optioned from Milwaukee	27 + 4
8/3	154 155	RHP Patrick Weigel outrighted to Nashville INF Brice Turang transferred from Biloxi to Nashville	28 + 4 $29 + 4$
8/3 8/3	156	LHP Angel Perdomo recalled by Milwaukee	28 + 4
8/3 8/8	157 158	INF Keston Hiura placed on the injured list (COVID-19) RHP Dylan File reinstated by Milwaukee and optioned to Nashville	27 + 4 $28 + 3$
8/9	158	LHP Blaine Hardy returned to Nashville	29 + 3
8/10	160	LHP Aaron Ashby recalled by Milwaukee	28 + 3
8/11 8/11	161 162	RHP Justin Topa reinstated by Milwaukee RHP Connor Sadzeck signed by Milwaukee, assigned to Nashville	28 + 2 $29 + 2$
8/11	163	LHP Hoby Milner recalled by Milwaukee	28 + 2
8/11 8/12	164 165	LHP Aaron Ashby optioned to Nashville	29 + 2 30 + 2
8/13	166	LHP Hoby Milner optioned from Milwaukee INF Weston Wilson placed on the 7-day injured list (retro to 8/11)	29 + 2
8/13	167	INF Jamie Westbrook reinstated from the temporary inactive list	30 + 2

2021 TRANSACTIONS

2021 T	'RAN	<u>ISACTIONS</u>	
DATE	NO.	TRANSACTION	ROSTER SIZE
8/14	168	LHP Aaron Ashby recalled by Milwaukee	29 + 2
8/14	169	RHP Colin Rea signed by Milwaukee, assigned to Nashville	30 + 2
8/15	170	LHP Aaron Ashby returned to Nashville	31 + 2
8/15	171	RHP Justin Topa optioned from Milwaukee	32 + 2
8/15	172	INF Daniel Vogelbach returned to Milwaukee off MLB rehab assignment	32 + 1
8/15	173	INF Travis Shaw returned to Milwaukee off MLB rehab assignment	32
8/17	174	INF Keston Hiura reinstated from the 7-day injured list (covid)	33
8/17 8/17	175 176	INF Kevin Kramer released LHP Kyle Lobstein designated for assignment	32 31
8/17	177	OF David Dahl signed by Milwaukee, assigned to Nashville	32
8/19	178	LHP Hoby Milner recalled by Milwaukee	31
8/19	179	INF Daniel Vogelbach added on MLB rehab assignment	31 + 1
8/20	180	LHP Kyle Lobstein sent outright to Nashville	32 + 1
8/21	181	RHP Eric Yardley recalled by Milwaukee	31 + 1
8/22	182	LHP Aaron Ashby recalled by Milwaukee	30 + 1
8/22	183	RHP Eric Yardley optioned from Milwaukee	31 + 1
8/22	184	RHP Miguel Sánchez optioned from Milwaukee	32 + 1
8/24	185	INF Pablo Reyes recalled by Milwaukee	31 + 1
8/24	186	INF Yeison Coca transferred from Wisconsin to Nashville	32 + 2 31 + 1
8/24 8/25	187 188	INF Daniel Robertson placed on the 7-day injured list (retro to 8/23) RHP Jandel Gustave added on MLB rehab assignment	31 + 1
8/27	189	LHP Andy Otero transferred from Nashville to Biloxi	30 + 2
8/28	190	LHP Ethan Small reinstated from the 7-day injured list	31 + 2
8/30	191	INF Renato Núñez signed by Milwaukee, assigned to Nashville	32 + 2
8/30	192	LHP Quintin Torres-Costa released	31 + 2
9/1	193	C David Fry transferred from Biloxi to Nashville	32 + 2
9/1	194	RHP Justin Topa recalled by Milwaukee	31 + 2
9/1	195	C Luke Maile recalled by Milwaukee	30 + 2
9/1	196	INF Daniel Vogelbach reinstated by Milwaukee	30 + 1
9/2 9/3	197 198	RHP Alec Bettinger recalled by Milwaukee	29 + 1 30 + 1
9/3	199	RHP Alec Bettinger optioned from Milwaukee	30 + 1
9/4	200	RHP Jandel Gustave reinstated by Milwaukee RHP Miguel Sánchez recalled by Milwaukee	29
9/4	201	LHP Hoby Milner optioned from Milwaukee	30
9/5	202	INF/OF Tim Lopes recalled by Milwaukee	29
9/6	203	INF/OF Tim Lopes optioned from Milwaukee	30
9/10	204	OF Tyrone Taylor added on MLB rehab assignment	30 + 1
9/10	205	C Luke Maile optioned from Milwaukee	31 + 1
9/11	206	OF Keon Broxton transferred from ACL Brewers Gold to Nashville	32 + 1
9/12	207	C Luke Maile recalled by Milwaukee	31 + 1
9/16	208	RHP Peter Strzelecki transferred from Biloxi to Nashville	32 + 1
9/18 9/18	209 210	INF Tim Lopes recalled by Milwaukee	31 + 1 32 + 1
9/19	211	C Luke Maile optioned from Milwaukee RHP Dylan File placed on the 7-day injured list	31 + 1
9/19	212	RHP Victor Castaneda transferred from Wisconsin to Nashville	32 + 1
9/20	213	INF/OF Tim Lopes optioned from Milwaukee	33 + 1
9/21	214	OF Tyrone Taylor reinstated by Milwaukee	33
9/21	215	RHP Miguel Sánchez optioned from Milwaukee	34
9/22	216	INF Pablo Reyes optioned from Milwaukee	35
9/22	217	INF Yeison Coca transferred from Nashville to Wisconsin	34
9/22	218	RHP Zack Brown transferred from Biloxi to Nashville	35
9/22	219	RHP Patrick Weigel placed on the Development List	34
9/25 9/28	220 221	RHP Miguel Sánchez recalled by Milwaukee	33 32
9/20	222	LHP Hoby Milner recalled by Milwaukee INF Rowdy Tellez added on MLB rehab assignment	32 + 1
9/29	223	INF/OF Tim Lopes designated for assignment	31 + 1
9/29	224	RHP Colin Rea selected by Milwaukee	30 + 1
9/30	225	LHP Hoby Milner optioned from Milwaukee	31 + 1
9/30	226	INF Keston Hiura recalled by Milwaukee	30 + 1
10/1	227	RHP Miguel Sánchez optioned from Milwaukee	31 + 1
10/2	229	INF Keston Hiura optioned from Milwaukee	33 + 1
10/2	230	INF Rowdy Tellez returned to Milwaukee	33



2021 SEASON NOTES

The Nashville Sounds finished the 2021 season with a 70-58 record, good for fourth place in the Triple-A East Southeast Division. Nashville finished 15.0 games behind the first place Durham Bulls. The Sounds spent the following number of days in the Triple-A East Southeast Division standings throughout the season: first place – 23, second place – 59, third place – 8, fourth place – 51, fifth place – 2, sixth place – 0, seventh place – 0.

The Nashville Sounds and First Horizon Park led Minor League Baseball in total and per-game attendance in 2021. A total of 436,868 fans passed through the gates of First Horizon Park in 65 home games. The highest attendance of the season was a sellout crowd of 11,686 on July 4 vs. Louisville. It was the sixth-largest crowd in ballpark history. First Horizon Park has been home to 108 sellouts since its opening in 2015.

The Sounds protected their home field to the tune of a 41-24 record at First Horizon Park. The home 41-24 home mark was the fourth-best record in the Triple-A East behind only Durham (45-20), Toledo (43-22) and Buffalo (43-22).

A total of 76 players appeared in at least one game for the Sounds in 2021, including 41 position players and 35 positions. Three players went directly from Nashville to Milwaukee for their Major League debut. This list includes Jake Cousins, Miguel Sanchez and Aaron Ashby.

16 players appeared on Major League rehab assignment with the Sounds. By order of appearance, the list includes: Josh Lindblom, Jace Peterson, Derek Fisher, Tim Lopes, Daniel Robertson, Christian Yelich, Eric Yardley, Bobby Wahl, Angel Perdomo, Lorenzo Cain, Travis Shaw, Dylan File, Daniel Vogelbach, Justin Topa, Jandel Gustave and Tyrone Taylor.

The Sounds finished the season with 230 roster moves. The most roster moves on a single day was May 4 (Opening Day) when the Brewers and Sounds announced nine separate transactions.

Nashville matched a franchise record with 15 consecutive wins from May 18 – June 3. The streak began with a 9-8 win over the Gwinnet Stripers and culminated with a 1-0 loss to the Charlotte Knights on June 4. The 15-game winning streak matched the streaks put together by the 1999 Sounds team and 2018 Sounds club. The Sounds swept Gwinnett in a six-game series at First Horizon Park from May 18-23, swept Columbus in a six-game set on the road from May 25-30 and then won the first three games of a series in Charlotte.

Manager Rick Sweet won his 2,100th career game on Thursday, September 30 with an 8-3 win over the Indianapolis Indians. He finished the season with 2,101 career wins, the 10th most in Minor League Baseball history.

Nashville's hot start to the season was logged into the franchise history book. The team had their best record since the start of its Pacific Coast League debut (1998-present) from games 21-62. After 21 games the team had a 16-5 record. The success continued all the way until game number 62 when the team had a 40-22 record. The club had either its best record or tied for the best record during that entire span.

Tyrone Taylor was named Triple-A East Player of the Week for his play from May 24-30. Taylor played in only four games during that span but hit .533 (8-for-15) with 7 runs, 2 doubles, 3 home runs, 8 RBI and 4 walks.

Aaron Ashby was named Triple-A East Pitcher of the Week for his play from May 31-June 6. Ashby started one game on June 4 at Charlotte and tossed 7.0 innings. He allowed one unearned run on two hits and one walk. He threw 68 of his 95 pitches for strikes and recorded 11 strikeouts.



2021 SEASON NOTES

Luke Barker was named to the Triple-A All-Star Team following a stellar 2021 season. The right-hander garnered the only relief pitcher spot on the postseason list. Barker went 7-5 with a 2.35 ERA (16 ER/61.1 IP) in 53 games. Barker finished second in the Triple-A East with 13 saves. He posted a 0.80 WHIP, limited hitters to a .178 batting average and struck out 77. Barker was the third Sounds reliever since 2003 to garner postseason All-Star honors, joining David Carpenter (2019) and Mark Corey (2003).

The Sounds recorded three series sweeps during the 2021 season. The first sweep was May 18-23 when Nashville won six consecutive games against the Gwinnett Stripers at First Horizon Park. The Sounds followed that sweep with their second six-game sweep of the season from May 25-30 at Columbus. The third and final sweep of the season was at First Horizon Park when the Sounds swept Columbus in a five-game set September 22-26.

Nashville had a winning record against four opponents and a .500 record against two Triple-A East League members. The Sounds went 14-3 against the Columbus Clippers, 18-11 against the Gwinnett Stripers, 8-4 against the Toledo Mud Hens and 7-5 against the Charlotte Knights. The club went 9-9 against the Memphis Redbirds and 5-5 against the Indianapolis Indians.

On June 3 at Charlotte, the Sounds set a franchise record when they drew 14 walks, breaking the previous record of 13 set on June 29, 2002 at Iowa. On May 28 at Columbus, the Sounds matched a franchise record when they hit six home runs. The team hit six home runs on July 30, 1999 at Memphis and August 10, 2019 at Sacramento.

Despite finishing 12 games above .500 at 70-58, the Sounds set a franchise low with a .241 team batting average, shattering the previous franchise record of .251 set in 1988. Due to playing only 128 games in the pandemic-shortened season, the Sounds also had a single-season low 1,006 hits, breaking the previous low of 1,100 set in 1978.

Nashville recorded 10 walk-off wins at First Horizon Park in 2021. The list includes: May 15 vs. Memphis (4-3), May 19 vs. Gwinnett (5-4), June 24 vs. Charlotte (8-7), June 25 vs. Charlotte (5-4), June 27 vs. Charlotte (5-4), July 2 vs. Louisville (4-3), July 13 vs. Louisville (2-1), July 15 vs. Louisville (5-4), August 28 vs. Gwinnett (2-1) and September 22 vs. Columbus (7-6). The lone walk-off home run of the season was hit by Dustin Peterson on August 28 when he clubbed a walk-off two-run homer in the bottom of the ninth to beat the Stripers.

On August 5, 2022, the Sounds used a 10-run bottom of the eighth inning to dispatch the Toledo Mud Hens, 12-0. Nashville sent 14 batters to the plate during their largest single-inning outburst of the season. It was the first time a Sounds team scored 10+ runs in a single inning since July 3, 2019 when they scored 12 runs in the second inning vs. Oklahoma City.

Nashville starting pitchers posted five games of 10+ strikeouts in 2012. In chronological order, the list includes: Eric Lauer – 12 on May 20 vs. Gwinnett, Aaron Ashby – 11 on June 4 at Charlotte, Alec Bettinger – 12 on July 13 vs. Louisville, Aaron Ashby – 11 on August 5 vs. Toledo and Josh Lindblom – 12 on August 20 at Memphis.

Nashville pitchers tossed 12 shutouts during the 2021 season, the second-most in the Triple-A East League behind only Durham's 14.

Nashville starters fared well in the first inning of games, leading the Triple-A East in ERA (3.52) and fewest runs allowed (55).



2021 SEASON NOTES

Starter Josh Lindblom was a stalwart in the Sounds rotation. The right-hander finished second on the Triple-A East with a 3.10 ERA, behind only Gwinnett's Kyle Wright with a 3.02 ERA. Lindblom finished among league leaders in WHIP (4th, 1.22), strikeouts (5th, 117) and batting average against (7th, .250). He also led the Sounds in starts (20), innings pitched (104.2) and quality starts (6).

Matt Lipka swiped 24 bases in 70 games with the Sounds. Prior to the trade from Arizona to Milwaukee on June 28, Lipka had 6 stolen bases with Triple-A Reno. His 30 stolen bases overall were tied for the fourth-most in Triple-A Baseball.

Prior to his trade from Milwaukee to Toronto on July 6, Bowden Francis was one of the best pitchers in the Triple-A East League. From May 29 – July 6, he ranked among Triple-A East League leaders in strikeouts (1st, 39), starts (T-1st, 7), innings pitched (2nd, 38.2) and wins (T-2nd, 4).

Jamie Westbrook had a team-high 27-game on-base streak from June 8 – July 15. During the streak he hit .376 (38-for-101) with 20 runs, 9 doubles, 6 home runs, 26 RBI and 8 walks. Westbrook also had a 10-game hitting streak within his on-base streak. He hit safely in 10 straight games from June 8-18.

Keston Hiura had a team-best 12-game hitting streak from May 18 – June 16 in which he hit .488 (20-for-41) with 9 runs, 3 doubles, 3 home runs, 10 RBI and 8 walks. He also reached base safely in the first 22 games he played with Nashville from May 13 – August 19.

Infielder Zach Green got off to a red-hot start for Nashville in the month of May. He led the Triple-A East in home runs (9) and RBI (25) in 21 games in May.

2021 TEAM HIGHS AND LOWS

2021 TEAM HIGHS AND LOWS	
TEAM MI	SCELLANEOUS
Longest Winning Streak	
Longest Losing Streak.	7 Games, August 12-August 19
	4:15, August 19 at Memphis
Longest Nine-Inning Game, Time	
Shortest Nine-Inning Game, Time	2:09, May 22 vs. Gwinnett
	7,411, October 1 at Indianapolis
	3,271, September 7 vs. Memphis
Smallest Crowd, Prond	1,078, September 16 at Gwinnett
omanest Growd, Houd	1,070,0eptember 10 at 0 wintett
TEAM	M BATTING
Most Triples	
	6, May 28 at Columbus
Most Left On Base	14, July 28 vs. Columbus
	.,,,
	1 PITCHING
Most Runs Allowed	18, May 11 vs. Memphis
Most Runs Allowed, One Inning	9, 3rd Inning, May 28 at Columbus
Most Home Runs Allowed	4 (2x), Last - September 4 at Louisville
Most Walks Allowed	
Most Strikeouts	16, July 13 vs. Louisville
	OUAL BATTING
Most Runs Scored	3 (12x), Last - Matt Lipka, August 22 at Memphis
	4 (5x), Last - Matt Lipka, August 22 at Memphis
	3, David Dahl, August 21 at Memphis
	1 (19x), Last - David Fry, October 1 at Indianapolis
	2 (9x), Last - Keston Hiura, September 17 at Gwinnett
	5 (4x), Last - Keston Hiura, September 17 at Gwinnett
	4 (2x), Last - Dylan Cozens, May 27 at Columbus
	12 Games, Keston Hiura, May 18-June 16
	27 Games, Jamie Westbrook, June 8-July 15
Longest RBI Streak	5 Games (3x), Last - Jamie Westbrook, June 20-25
DIDIVID	HAL DETOLING
	UAL PITCHING 7.0 (3x), Last - Bowden Francis, June 11 vs. Indidanapolis
Most Innings Pitched, Starter	
Most Lite Allowed	12 Thomas Janking May 11 vo May 11
Most Formed Dans Allor J	
Most Stailteoute Starter	
Most Consensive Special Indian	
Longost Winning Street	
	4 Games, Luke Barker, June 24-July 21



2021 SOUNDS RECORD WHEN THEY...

Series (W-L-T)	9-5-8
Series Openers	
Series Finales	
Series Sweeps	3-0
Day Games	
Night Games	
vs. RH Starter	53-45
vs. LH Starter	17-13
May	18-5
June	
July	13-15
August	11-15
September	14-10
Tuesday	10-9
Wednesday	12-10
Thursday	
Friday	
Saturday	8-12
Sunday	11-10
vs. Southeast Division	35-30
vs. Midwest Division	35-28
vs. NL Affiliate	
vs. AL Affiliate	29-12
Lead After 6	
Trail After 6	
Tied After 6	
Lead After 7	
Trail After 7	
Tied After 7	8-4
Lead After 8	
Trail After 8	0-39
Tied After 8	11-5

Scoring First	52-18
Opp. Scoring First	18-39
Scoring 4+ Runs	
Opp. Scoring 4+ Runs	
Scoring 3 or < Runs	
Opp. Scoring 3 or < Runs	
Hit a HR	
Allow a HR	33-42
Hit 2+ HR	29-6
Allow 2+ HR	9-24
Outhit Opponent	48-13
Tie in Hits	
Outhit by Opponent	17-41
Record 10+ Hits	
Allow 10+ Hits	
Commit an Error	29-37
Commit No Errors	41-21
Walk-Off Wins	10
Walk-Off Losses	6
Extra-Innings	8-6
Sounds Starter 6+ IP	16-13
Sounds Starter 7+ IP	2-1
Sounds Starter 8+ IP	0-0



The 2022 season marks the 44th in Nashville Sounds team history, and the first as a member of the International League. It also marks the second consecutive year as the Triple-A affiliate of the Milwaukee Brewers, and 12th overall with Milwaukee after the two organizations spent 10 years together from 2005-14.

Despite the 44th season as the Nashville Sounds, baseball's roots in Nashville go back to the 19th Century. In fact, baseball has been played in Middle Tennessee since at least 1860, when the Republican Banner newspaper published a July 25th report on the game's popularity the previous fall. During the Civil War, Union soldiers temporarily based here helped spread the game in the local community. Home field was a place known as the Sulphur Springs Bottom, a half-mile

north of today's state capitol.



When the original Southern League was organized in 1885, Nashville was a charter city and games were played at Nashville's Athletic Park, as the Sulphur Springs Bottom location came to be known. The city fielded several entries in the league over the next ten years -- the Americans (1885-86), the Blues (1887), the Tigers (1893-94), and the Seraphs (1895) -- but was unable to claim a pennant.

When the Southern Association was formed in 1901, Athletic Park – which was later given the name Sulphur Dell by famed sportswriter Grantland Rice – became the permanent home to the Nashville Volunteers (or Vols, for short), who played there for the next 61 years. Under the guidance of manager Newt Fisher, the Nashville club won the SA's first two pennants. The team, which was not known as the Vols

until a "name the team" contest conducted prior to the 1908 season, continued to build a solid, loyal fan base.

Over the years, Nashville would stake claim to several more pennants, 18 SA batting championships, and the all-time SA home run mark (Bob Lennon blasted 64 longballs in 1954).

The hitters weren't the only players experiencing success, however. Vols hurlers notched 16 SA strikeout titles -- more than any other team -- and Nashville produced several 20-game winners. But year after year, the league's ERA title eluded Nashville pitchers, mainly due to the extremely short 262-foot porch in right field that resulted in countless home runs for left-handed sluggers and caused pitchers to refer to the ballpark as "Sulphur Hell."

Negro League baseball was also part of the Nashville sports landscape in the early 20th century. Nashville's Thomas T. Wilson formed the semi-pro Nashville Standard Giants in 1920 and the team quickly built regional reputation throughout the South. In 1931, Wilson's team gained entry into the Negro National League and was later renamed the Nashville Elite Giants.

Wilson Park, an 8,000-seat stadium, was constructed in early 1929 in the Trimble Bottom section of Nashville, near the old Meharry Medical College and Waldon College, right in the middle of Nashville's largest Negro community. His marketing strategy, however, appealed to fans of all race and the facility was used throughout the following decade by numerous community groups and promoters, both black and white.

Unfortunately, the Negro National League disbanded the following year but Wilson kept his team alive by joining the Southern Negro League in the 1932 season. The NNL was reincarnated in 1933 and the Elite Giants rejoined the league for two additional seasons in 1933-34. Due to a declining economy, Wilson moved the club to Columbus following the 1934 campaign, ending Nashville's involvement in the Negro League scene.

In addition to the professional teams based in Nashville, Sulphur Dell also played host to countless Major League clubs and several Hall of Famers over the years. It was common for teams to stop and play games in Nashville on their route from Florida spring training to their northern homes. In addition, barnstorming teams became popular visitors to the Dell.

Among the famous names to play on this site over the years include Babe Ruth, Lou Gehrig, Hank Aaron (who made his professional debut at Sulphur Dell), Ted Williams, Minnie Minoso, Monte Irvin, Cool Papa Bell, Bob Feller, Rube Waddell, Warren Spahn, Satchel Paige, Roy Campanella, Jackie Robinson, Eddie Mathews, Josh Gibson, and Honus Wagner.

Following the 1961 season, the Southern Association disbanded and Sulphur Dell sat empty for a year. But, in 1963 the South Atlantic League came to town and Nashville had its first Double-A team.

Unfortunately, the Double-A Vols had a disappointing inaugural season and the franchise folded. In 1969, Sulphur Dell was razed and a parking lot was built on the site.

After a fifteen-year hiatus, professional baseball returned to Music City in 1978 as the Southern League expansion franchise team, the Nashville Sounds. Owner and general manager Larry Schmittou, who had been involved in the Nashville baseball scene for several years as the head coach of the Vanderbilt collegiate squad, was instrumental in the re-emergence of pro baseball in Nashville.

Schmittou employed the city's entertainment scene into the nickname and country & western stars such as Larry Gatlin, Jerry Reed, Conway Twitty, and Richard Sterban (bass singer of the Oak Ridge Boys) became Sounds stockholders.

The club played their home games at a new facility, Herschel Greer Stadium, located south of downtown at the foot of St. Cloud Hill in Fort Negley Park. Fans responded to the return of baseball to the city by flocking to the ballpark. Nashville led the Southern League in attendance in each of their seven seasons as a member of the circuit.

As a Cincinnati Reds affiliate in the Double-A Southern League, the Sounds finished 9th during their inaugural campaign in 1978 but easily led the league in attendance, drawing 380,000 fans (more than double the second-place attendance). The club returned with a resurgence the following season, leading the nation in minor league attendance and capturing the Southern League crown behind manager George Scherger. The Sounds beat cross-state rival Memphis for the Western Division title, then defeated Columbus for the SL championship. Pitcher Scott Brown captured the one honor that had eluded Nashville pitchers for years, winning the ERA title with a 2.40 mark.

In 1980, the Sounds switched affiliations, becoming a part of the famed New York Yankees organization, and remained at the top of their game. Skippers Stump Merrill and Johnny



In 1984, Schmittou purchased the Evansville Triplets of the American Association and in 1985 moved the franchise to Nashville. Nashville's Southern League franchise was moved to Huntsville (as the Sounds became a Triple-A franchise for the first time), but the Southern League would later make a unique reappearance at Greer.

The Sounds' initial Triple-A affiliation was with the Detroit Tigers from 1985-86. Although Nashville failed to win any titles during this two-year period, there were several individual accomplishments worth mention. Scotti Madison and Bruce Fields posted back-to-back American Association batting titles, and Bryan Kelly tossed the club's second no-hitter.



Sounds alumni were well-represented at the major-league level in 1985. Don Mattingly of the Yankees (1981 Sounds) picked up the American League's Most Valuable Player Award, while the National League MVP honor went to Willie McGee of the Cardinals, a Sounds player in 1980-81.

In 1987, the Sounds rejoined the Cincinnati farm system, this time as the Reds' Triple-A affiliate. Over the first three seasons (1987-89), Nashville fans enjoyed the opportunity to watch players who eventually made up two-thirds of Cincinnati's 1990 World Series championship roster. The Sounds also experienced success in 1990, winning an Eastern Division championship in a one-game playoff with Buffalo after both clubs finished the regular season in a tie. The extra-inning affair was one of the most exciting games in club history and was ended by Chris Jones' two-run homer in the top of the 18th inning.

Greer Stadium was the site of a rare baseball occurrence in 1988, when Nashville and Indianapolis exchanged no-hitters on back-to-back nights in early August. Jack Armstrong fired a no-no one night after Indianapolis' Randy Johnson registered a no-hitter against the Sounds, although Nashville was able to post a 1-0 victory in the contest due to a handful of Indians errors.

Over the early '90s, Nashville became a solid member of the American Association and set its all-time attendance mark when 605,122 fans came out to Greer Stadium in 1990. The Sounds switched affiliations again in 1993, this time becoming the top farm club of the Chicago White Sox. In their first year with the Sox, the Sounds won an Eastern Division crown and continued to enjoy excellent attendance, drawing over 400,000 fans for the fifth consecutive year.

The 1993 season also brought two additions to the Greer Stadium landscape: the signature, guitar-shaped scoreboard and a second professional team.

Following the '92 campaign, Charlotte moved up to the Triple-A level and when a proposed transfer of the Double-A franchise to New Orleans was blocked shortly before the season began, the Southern League suddenly had a homeless club. Sounds owner Larry Schmittou offered the use of Greer Stadium for the 1993 season. The Nashville Xpress -- a Twins affiliate -- would schedule home games during Sounds road trips, offering pro ball on a daily basis to local fans.

The Double-A Xpress won the first half in the West, but fell to eventual SL champion Birmingham in the playoff opener, while the Sounds went on to the American Association Championship Series before falling to Iowa in extra innings in Game 7. The Xpress were back for one more season in 1994 before relocating to Wilmington, N.C. for the 1995 season. The '94 Southern League campaign brought perhaps the most famous visitor to Greer Stadium -- Birmingham outfielder Michael Jordan, who was the talk of minor league baseball during his one-year retirement from the Chicago Bulls, made several appearances in Nashville.

On the Triple-A front, the Sounds experienced great success during their five-year affiliation with the White Sox, winning a pair of Eastern Division crowns and appearing in the 1994 American Association championship (lost to Indianapolis). Fans were provided the opportunity to watch future major-league stars such as Magglio Ordonez, Ray Durham, and James Baldwin, while many of the players who would go on to make up the 2000 AL West champion White Sox fine-tuned their skills at Greer Stadium.

The American Association disbanded in 1997 and the Sounds joined the Pacific Coast League as a member of the Pittsburgh Pirates organization -- their fifth major league organization. Along with a new big-league affiliate came a new logo, color scheme, and uniform. The Sounds spent seven seasons as a Bucs affiliate, making the playoffs once over that span.



Outfielder Chad Hermansen blasted 92 home runs in his five seasons as a Sound (1998-2002) to become the franchise's all-time leader in that category. Left-handed slugger Ivan Cruz (1999-00) became a crowd favorite with his jaw-dropping home runs. Catcher Craig Wilson burst onto the scene in 2000, falling one short of the club record with 33 homers. The PCL All-Star tied a Sounds record in June of that year by swatting three longballs in one game. And catcher Humberto Cota led the Sounds with 71 RBI in 2001 to earn the Pittsburgh Pirates' Minor League Player of the Year award.

Journeyman right-hander John Wasdin added his name to the record book in dramatic fashion during his first start of the 2003 season. The 30-year-old tossed the Sounds' first perfect game and only the second nine-inning perfect in the 100-year history of the Pacific Coast League. Wasdin's gem against Albuquerque propelled Nashville to a 14-1 start, which they rode to an Eastern Division title (their first in 10 years) and a berth in the PCL Championship Series (where they were swept by Sacramento, 3-0).

Following the 2004 season, the Sounds changed affiliates once again, welcoming the Milwaukee Brewers to town as the sixth different major-league franchise to set up shop in Music City.

In the club's first season as a Brewers affiliate in 2005, the Sounds captured the Pacific Coast League championship -- the club's first-ever Triple-A title and the city of Nashville's first professional championship in 23 years, dating back to the Sounds' Southern League title in 1982.

Greer Stadium began showing its age in the 2000s and Sounds ownership initiated discussions with government officials about the possibility of a new ballpark for the city. Nashville Mayor Karl Dean announced in November 2013 that an agreement had been made for a new home for the Sounds.

In 2015, the Sounds moved into a brand new, state-of-the-art facility at the old Sulphur Dell site. The \$47 million dollar First Tennessee Park opened on April 17, 2015 when the Sounds topped the Colorado Springs Sky Sox, 3-2, in ten innings. Along with the new ballpark, the Sounds enjoyed their first season with a new affiliate - the Oakland Athletics. The Sounds finished in third place in the American Southern Division with a 66-78 record and missed the playoffs for the eighth consecutive season.

The second year with the new affiliate brought a season full of success. The Sounds finished with a record of 83-59 record in the regular season, the best in the Pacific Coast League. The 83 wins were tied for fifth-most in franchise history, and were the most a Nashville team has had since the 2007 team won 89 games. They returned to the playoffs for the first time since that 2007 season and won the franchise's fifth division title since joining the PCL in 1998.

The season ended in heartbreak, however, as Nashville met the Oklahoma City Dodgers in the American Conference Finals where the season came to a dramatic end in game five. After winning game one at Chickasaw Bricktown Ballpark, the Sounds dropped game two the next night. They came back to win game three at home to take a 2-1 series lead, but the Dodgers won game four, 7-1, to set up a deciding game. In a game that featured five lead changes, the Sounds blew a 9-7 lead in the eighth inning and lost game five, 10-9.

In 2017, the Sounds finished 68-71, good for second place in the American Southern Division. Despite the sub-.500 record on the field, fans flocked to First Tennessee Park in record numbers. 22 sellouts were recorded during the season, and the Sounds averaged a PCL-best 8,861 fans per game at home. Prior to the start of the 2018 season, Trevor Hoffman became the first Nashville Sounds player to be inducted into the National Baseball Hall of Fame.

2018 would be Nashville's final season as the Triple-A affiliate of the Oakland Athletics. Manager Fran Riordan led the club to a 72-68 record despite constant roster turnover. On August 3, 2018, the Sounds notched franchise win number 3,000 with a 6-2 win over Fresno. On August 28, 2018, Nashville won its 1,500th game as a member of the Pacific Coast League. The 2018 season was highlighted by Nick Martini's incredible franchise-record, 66-game on-base streak. In four years as the A's Triple-A affiliate, the Sounds finished with a 289-276 record.



Following the 2018 season, a major franchise change occurred for the Sounds. On September 20, 2018, in a press conference at First Tennessee Park, the Sounds and Texas Rangers entered into a four-year Player Development Contract, making the Sounds the new Triple-A affiliate of the Texas Rangers. The offseason of change continued when the Sounds revealed their Remastered identity. The team changed all logos, marks and uniforms in a November 15 presentation at First Tennessee Park.

The new era of Nashville Sounds baseball began when First Tennessee Park hosted the first Major League Baseball exhibition game on March 24, 2019. The Sounds hosted the Texas Rangers in front of a record-breaking crowd of 11,824 on a Sunday afternoon.

Momentum continued into the 2019 season in which the ballpark hosted 23 sellouts as the Sounds finished third in average attendance in all of Minor League Baseball. On the field, Nashville finished in third place in the Pacific Coast League's American Northern Division with a 66-72 mark. The season was highlighted by several team records set by pitcher Tim Dillard and the power display from prolific duo of Matt Davidson (33) and Patrick Wisdom (31) who combined to hit 64 home runs.

Following the 2019 season, the Sounds were named the 2019 Triple-A winner of Baseball America's coveted Freitas Award. The Freitas Awards have been presented by Baseball America annually since 1989 and recognize franchises for their community involvement, long-term business success and consistent operational excellence.

2020 brought a multitude of events to both Nashville and the Sounds. In the late hours of March 2 and early hours of March 3, a tornado ravaged Nashville and the Germantown neighborhood that is home to the ballpark. The iconic guitar scoreboard was severely damanged and a large portion needed to be rebuilt. The roof to the ballpark also suffered significant damage.

During the rebuild phase of the guitar and roof repair, First Tennessee Park officially changed to First Horizon Park. In the first five years of the park, a total of 2,844,713 fans entered the gates and 98 games were sold out.

The tragic tornado was only a sign of things to come. The Covid-19 pandemic hit Minor League Baseball hard. In early July, the entire minor league season was cancelled.

The long-standing agreement between Major League Baseball and Minor League Baseball ended on September 30, 2020 which meant significant changes were ahead. On December 9, 2020, the Sounds received an invitation from the Milwaukee Brewers as part of MLB's new player development structure. The organization officially accepted the invitation and became the new Triple-A affiliate of the Brewers.

The second installment of the Sounds' affiliation with the Milwaukee Brewers began in 2021. Rick Sweet, who managed the club in 2014, returned as skipper and led the Sounds to a 70-58 record. Still recovering from the pandemic, the Sounds and First Horizon Park were limited to 40% capacity for the first three home games. When the capacity restriction was lifted, fans came out with authority. The Sounds led Minor League Baseball in total attendance (436,868) and pergame attendance (6,721).

On the field, Nashville's 70-58 record was good for fourth place in the newly formed Triple-A East League Southeast Division. From May 18 to June 3, the team matched a franchise record by winning 15 consecutive games.

Just prior to the start of the 2022 season, the Sounds joined the International League for the first time in team history.



JOHN WASDIN'S PERFECT GAME

April 7, 2003 is a day that will live forever in the baseball history books. It just happened to be a perfect day for John Wasdin.

The 30-year-old Nashville Sounds starter fired the first perfect game in the team's 26-year history in a 4-0, 100-pitch victory over the visiting Albuquerque Isotopes at Greer Stadium.

The rare achievement was only the second nine-inning perfect game in the 100-year history of the Pacific Coast League. Wasdin struck out Isotopes pinch hitter Rob Stratton on four pitches to

close the game before he was mobbed by his teammates just in front of the mound following his first start of the season.

Wasdin matched a Nashville individual-game record with 15 strikeouts in the contest, including the final two batters he faced, to etch his name in the record books. 72 of his 100 pitches were thrown for strikes.

Nashville manager Trent Jewett addressed the entire Sounds team about the night's significance in the Greer Stadium clubhouse immediately following the game.

"A lot of you have been in baseball a long time, but what you just witnessed, you'll never see anything more magical or more difficult," Jewett said. "Absolutely unbelievable."

Third baseman Mike Gulan provided the biggest defensive plays behind Wasdin, snaring a sharply-hit Matt Treanor line drive back-handed just inside the third-base line to record the first out of the ninth inning and making an outstanding barehand play on a Jesus Medrano bunt in the top of the fourth to nail the Isotope by a step.

Wasdin's perfect game was Nashville's first no-hit effort since Jack Armstrong tossed one against Indianapolis on August 7, 1988, and was the fourth by a Sounds hurler and eighth overall in a game involving the Sounds. Oklahoma City's

Rick Helling fired a perfect game against the Sounds in 1996.

Albuquerque Isotopes at Nashville Sounds

Apr 07, 2003 at Nashville, Tenn. (Greer Stadium)

Albuquerque Isotopes 0 (3-2)

Player	AB	R	H	RB
Jesus Medrano 2b	3	0	0	0
Kevin Hooper ss	3	0	0	0
lason Wood 1b	3	0	0	0
Chad Allen cf	3	0	0	0
Chris Wakeland If	3	0	0	0
Chris Ashby rf	3	0	0	0
Matt Treanor c	3	0	0	.0
Matt Erickson 3b	3	0	.0	0
Jason Secoda p	2	0	0	0
Doug Bochtler p	0	0	0	0
Marc Wilkins p	0	0	0	0
Juan Alvarez p	0	0	0	.0
Robert Stratton ph	1	0	Ö	0
Totals	27	0	0	.0
Score by Innings			RHE	

Nashville Sounds 4 (4-0)

Player	AB	R	H	RBI
Jesus Medrano 2b	3	0	0	0
John Barnes If	3	1	0	0
Adam Hyzdu 1b	3	1	1	2
Carlos Rivera 1b	0	0	0	0
Mike Gulan 3b	4	1	3	0
Dave Doster 2b	3	0	0	1
J.J. Davis rf	3	1	1	0
Humberto Cota c	3	0	0	0
Aaron Holbert ss	3	.0	2	0
John Wasdin p	3	0	1	0
Totals	28	16	8	3

Albuquerque Isotopes 000 000 000 - 0 0 2 Nashville Sounds..... 020 002 00X - 4 8 0

E – Hooper, K; Secoda, J. DP – Albuquerque 2. LOB – Nashville 4. 2B – Gulan, M; Holbert, A. HR – Hyzdu, A. SF - Doster, D. SB - Davis, J; Holbert, A. CS - Hyzdu, A.

Albuquerque Isotopes	IP	H	R	ER	BB	K	NP
Jason Secoda L, 0-1	5.0	5	4	2	3	4	78
Doug Bochtler	1.0	1	0	0	0	1	10
Marc Wilkins	1.0	1	0	0	0	1	13
Juan Alvarez	1.0	1	0	0	0	1	15

Inherited runners/scored: None. Pitches/strikes: Secoda, J 78/50; Bochtler, D 10/7; Wilkins, M 13/10; Alvarez, J 15/11; Wasdin, J 100/72.

Walks - Alvarez, T; Barnes, J; Hyzdu, A.

Umpires - HP: Jimmy Horton 1B: Ryan West 3B: Matt Schaeffer

Time - 2:02 Attend - 1946



RBI

0

0

0

0

Ö

Û

0

O.

000

0

0

0

0

0

0

0

0

0

O.

O.

0

0

0

27

MANNY PARRA'S PERFECT GAME

Sounds left-hander Manny Parra made history on June 25, 2007 at The Dell Diamond in Round Rock, Texas, throwing a perfect game in Nashville's 3-0 victory over the Express in his second career Triple-A start.

The 24-year-old hurler was mobbed near the mound by teammates shortly after 9:43 p.m. as first baseman Brad Nelson gloved a game-ending popup off the bat of pinch hitter Jesse Garcia as Parra etched his name into the record books.

"I don't think I even watched it come down," Parra said. "I was thinking, 'Is this really happening?" It was unbelievable. It's something I never thought I'd do. I've never even seen a no-hitter in person."

Parra's teammates mobbed the Sacramento native at the mound as the remaining opposing fans at The Dell Diamond gave him a standing ovation.

"It's the greatest feeling I've ever had," Parra said.

Albuquerque Isotopes at Nashville Sounds

Parra (1-1), who earned his first career Triple-A victory with the historic effort, set a new career high with 11 strikeouts in the contest. He had previously fanned 10 batters on five occasions.

The southpaw, who threw 107 pitches including 77 strikes, did not face a three-ball count against any batter until the bottom of the seventh inning and worked through three-ball counts only three times all evening.

The rare achievement was only the third nine-inning perfect game in the 104-year history of the Pacific Coast League – and the second by a member of the Nashville Sounds.

Tacoma's John Halama threw the first PCL perfecto on July 8, 2001 before the Sounds' John Wasdin duplicated the feat on April 7, 2003 at Greer Stadium.

It was the sixth no-hit effort by a Sounds hurler (second perfect game) and 11th overall no-hitter in a game involving the Sounds in the club's 30-year history.



Nashville Sounds (4.	5-32)				Round Rock Express (32-45)			
Player	AB	R	H	RBI	Player	AB	R	
Tony Gwynn cf	3	0	0.	0	Mike Rodriguez cf	3	0	
Callix Crabbe 2b	0	1	3	0	Brooks Conrad ss	3	0	
Laynce Nix cf	4	0	0	0	Danny Klassen ss	3	0	
loe Dillon 3b	3	1	1	1	Jason Lane rf	3	0	
Brad Nelson 1b	4	1	1	0	Cody Ransom 3b	3	0	
Mike Rivera c	4	0	2	2	Mark Saccomanno 1b	3	0	
Drew Anderson If	4	0	2	0	Humberto Quintero c	3	0	
Ozzie Chavez ss	4	0	1	0	Josh Anderson If	2	0	
Manny Parra p	4	0	0	0	Barry Wesson ph	1	0	
					Matt Albers p	2	0.	
Totals	34	3	10	3	Paul Estrada p	0	0	

Score by Immigs R H E

Nashville Sounds....... 100 000 002 - 3 10 0 Round Rock Express. 000 000 000 0 0 1

E - Conrad, B. LOB - Nashville 6. 2B - Crabbe, C; Anderson, D; Rivera, M. SB - Crabbe, C. CS - Gwynn, T 2; Anderson, D.

Jesse Garcia ph

Totals

Nashville Sounds	IP	Н	R	ER	ВВ	K	NP
Manny Parra W. 1-1	9.0	0	0	0	0	11	107

Round Rock Express	IP	H	R	ER	BB	K	NP
Matt Albers L, 2-3	7.0	8	1	1	1	6	119
Paul Estrada	2.0	2	2	2	t	2	31

Inherited runners/scored: None. Pitches/strikes: Parra, M 107/77; Albers, M 119/68; Estrada, P 31/20.

Walks - Gwynn, T; Dillon, J.

Umpires HP: Scot Chamberlain 1B: Dan Bellino 3B: Casey Moser Time 2:36 Attend - 8611

24-INNING GAME

The Nashville Sounds were on the short end of a 5-4 loss to the New Orleans Zephyrs as the teams participated in a Pacific Coast League record-tying 24-inning marathon on May 5th & 6th, 2006 at Greer Stadium.

The 24-inning contest, which finished with a game time of eight hours and seven minutes, was the longest in both teams' histories and matched the existing PCL mark originally set on June 8, 1909 in a game between San Francisco and Oakland then equaled on September 10, 1911 in a game between Sacramento and Portland.

Zephyrs catcher Wiki Gonzalez provided the game-winner when he drove in pitcher-turned-rightfielder Chris Schroder with a one-out RBI single up the middle off Mike Meyers that glanced off the glove of Sounds second baseman Jermaine Clark. Schroder had drawn a one-out walk and moved to second on a Josh Labandeira single.

The game-deciding run was the first scored by either team in 15 innings as both teams remained scoreless from the 10th through the 23rd frames. The Sounds and Z's completed the final six innings of the contest on Saturday, May 6th after playing to a 4-4 tie through 18 innings the previous night before the game was halted due to a curfew rule.

New Orleans Zephyr	rs 5 (12-1	(6)		Nashville Sounds 4 (19-9)				
Player	AB	R	Н	RBI	Player	AB	R	H	RB
Brandon Watson cf	9	1	3	0	Dave Krynzel	10	2	2	1
Bill Bray p	1	0	0	0	Jermaine Clark 2b-ss	10	1	1	0
Santiago Ramirez p	1	0	0	0	Brent Abernathy If-2	69	0	2	1
Henry Mateo 2b	9	2	3	0	Corey Hart rf	8	0	2	1
Brendan Harris 3b	9	1	9	1	Mike Rivera c	7	0	0	0
Larry Broadway 1b	8	0	3	1	Brad Nelson 1b	10	0	1	0
Mike Vento rf-cf	10	0	6	1	Chris Barnwell ss-p	11	1	2	0
Tyrell Godwin If	5	0	0	1	Enrique Cruz 3b	3	0	0	0
Micah Bowie p	1	0	0	0	Wilton Chavez p	0	0	0	0
Chris Schroder p-rf	1	1	0	0	Allan Simpson p	0	0	0	0
Josh Labandeira ss	11	0	2	0	a-Tony Gwynn ph	1	0	1	0
Alberto Castillo c	3	0	0	0	Jason Kershner p	0	0	0	0
a-Wiki Gonzalez ph-	c 7	0	2	1	b-Nelson Cruz ph	0	0	0	
Andrew Good p	2	0	0	0	Mike Adams p	0	0	0	0
Kevin Gryboski p	0	0	0	0	c-Mark Johnson ph	1	0	0	0
	1	0	0	0	Mitch Stetter p	1	0	0	0
Travis Hughes p	0	0	0	.0	Brett Evert p	1	0	0	0
c-Brandon Larson pl	11	0	0	0	Mike Meyers p-lf	3	0	0	0
Saul Rivera p	1	0	0	0	Dennis Sarfate	2	0	2	1
Greg Thissen If	5	0	0	0	Vinny Rottino	5	0	0	0
Totals	85	5	22	5	Totals	81	4	13	4

a-popped out for Castillo in the 8th. b-Struck out for Gryboski in the 9th.

a-Singled for Simpson in the 9th. b-Hit by pitch for Kershner in the 11th. c-Grounded out for Hughes in the 11th. c-Grounded out for Adams in the 13th.

Score by Innings

New Orleans Zephyrs... 002 000 011 000 000 000 000 001 - 5 22 1

E - Labandeira, J; Barnwell, C. DP - New Orleans 2, Nashville 3. LOB - New Orleans 22, Nashville 22. 2B - Watson, B; Barnwell, C; Sarfate, D. HR - Krynzel, D. S.- Mateo, H. 2; Broadway, L.; Godwin, T; Schroder, C. SB.- Harris, B; Mateo, H; Hart, C. 2; Abernathy, B; Krynzel, D; Nelson, B. CS.- Harris, B; Labandeira, J; Watson, B; Barnwell, C; Rivera, M.

New Orleans	IP	H	R	ER	BB	K	Nashville	IP	H	R	ER	BB	K
Andrew Good	6.1	8	4	4	1	5	Dennis Sarfate	6.0	4	2	0	2	6
Kevin Gryboski	1.2	1	0	0	0.	1	Wilton Chavez	1.1	3	1	1	0	2
Travis Hughes	2.0	2	0	0	1	2	Allan Simpson	1.2	2	1	1	0	3
Saul Rivera	3.0	1	0	0	4	2	Jason Kershner	2.0	1	0	0	0	1
Micah Bowie	3.0	0	0	0	1	4	Mike Adams	2.0	3	0	0	1	1
Chris Schröder	2.0	0	0	0	3	5	Mitch Stetter	3.0	2	0	0	2	1
Bill Bray	3.0	1	0	0	2	6	Brett Evert	2.0	3	0	0	0	1
Santiago Ramirez	3.0	0	0	0	0	4	Mike Meyers	5.1	4	1	1	3	3
							Chris Barnwell	0.2	0	0	0	0	I

WP: Schroder, C. HBP: Rivera, M 2 (by Good, by Rivera); Cruz, N (by Rivera); Godwin, T (by Simpson). IBB: Krynzel, D (by Rivera); Rivera, M (by Schroder); Vento, M (by Stetter); Harris, B (by Stetter).

Inhented runners/scored: Gryboski, K 1/1; Simpson, A 3/1.

Time - 8:07 Attend - 9124 Weather - 70 degrees, clear Wind 11 mph, out to LF

The Sounds got on the board only two pitches into the game with a leadoff homer courtesy of Dave Krynzel. The Sounds' one run would not be enough as the teams would exchange the lead four times throughout the game. The first exchange would occur in the top of the third inning. The Zephyrs scored two unearned runs off two singles and an error by Sounds shortstop Chris Barnwell.

Barnwell bounced right back with a leadoff double in the bottom of the fourth and later scored from third on a squeeze bunt by pitcher Dennis Sarfate.

Nashville added another run in the seventh on a Brent Abernathy RBI single to extend the lead to 3-1.

The visitors came back with one run in the eighth when Tyrell Godwin was hit by an Allan Simpson pitch with the bases loaded to force home Brendan Harris.

With the Zephyrs down to their final strike in the top of the ninth, Henry Mateo scored from second on a two-out, two-strike single into left field by Harris off Simpson to tie the game up at four runs apiece.

Neither team would strike again until the top of the 24th inning.

PCL RECORDS SET IN GAME Most at-bats, both teams: 166 (previ-

ous mark was 109) Most pitchers used, both teams: 17 (previous mark was 14)

Most strikeouts, both teams: 48 (previous mark was 32)

Most assists, both teams: 53 (previous mark was 45)

Most at-bats, one team: 81, NAS (previous mark was 64) Batting strikeouts, one team: 29, NAS

(previous mark was 20) Batting strikeouts, individual: 7, Brad Nelson - NAS (previous mark was 6)

PCL RECORDS TIED IN GAME

Most players used, both teams: 40 (tied existing mark set in 1947) Most pitchers used, one team: 9, NAS (tied existing mark set in 1964) Most assists, one team: 28, NAS (tied existing mark, 4th time)

NASHVILLE RECORDS SET IN **GAME**

Hits allowed: 22 (previous mark

At-bats: 11, Chris Barnwell (previous mark was 9



FRANCHISE YEAR-BY-YEAR RESULTS

TIMAL	CHISE LEAN	-D1-1LAK KES				
YEAR	PARENT CLUB	LEAGUE	W-L	PCT	FINISH**	MANAGER
1978	Cincinnati	Southern	64-77	.454	4th	Chuck Goggin
1979*	Cincinnati	Southern	83-61	.576	1st	George Scherger
1980	New York (AL)	Southern	97-46	.678	1st	Stump Merrill
1981	New York (AL)	Southern	81-62	.566	1st	Stump Merrill
1982*	New York (AL)	Southern	77-67	.535	2nd	Johnny Oates
1983	New York (AL)	Southern	88-58	.603	2nd	Doug Holmquist
1984	New York (AL)	Southern	74-73	.503	1st	Jim Marshall
1985	Detroit	American Association	71-70	.504	2nd	Lee Walls/Leon Roberts /
						Gordie MacKenzie
1986	Detroit	American Association	68-74	.479	3rd	Leon Roberts
1987	Cincinnati	American Association	64-76	.457	7th	Jack Lind
1988	Cincinnati	American Association	73-69	.514	2nd	***
1989	Cincinnati	American Association	74-72	.507	3rd	Frank Lucchesi
1990	Cincinnati	American Association	86-61	.585	1st	Pete Mackanin
1991	Cincinnati	American Association		.455	3rd	Pete Mackanin
1992	Cincinnati	American Association		.465	4th	Pete Mackanin/ Dave Miley
1993	Chicago (AL)	American Association		.566	1st	Rick Renick
1994	Chicago (AL)	American Association	83-61	.576	2nd	Rick Renick
1995	Chicago (AL)	American Association		.472	6th	Rick Renick
1996	Chicago (AL)	American Association	77-67	.535	3rd	Rick Renick
1997	Chicago (AL)	American Association	74-69	.517	3rd	Tom Spencer
1998	Pittsburgh	Pacific Coast	67-76	.469	4th	Trent Jewett
1999	Pittsburgh	Pacific Coast	80-60	.571	2nd	Trent Jewett
2000	Pittsburgh	Pacific Coast	63-79	.444	4th	Trent Jewett/Richie Hebner
2001	Pittsburgh	Pacific Coast	64-77	.454	3rd	Marty Brown
2002	Pittsburgh	Pacific Coast	72-71	.503	3rd	Marty Brown
2003	Pittsburgh	Pacific Coast	81-62	.566	1st	Trent Jewett
2004	Pittsburgh	Pacific Coast	63-79	.444	4th	Trent Jewett
2005*	Milwaukee	Pacific Coast	75-69	.521	1st	Frank Kremblas
2006	Milwaukee	Pacific Coast	76-68	.528	2nd	Frank Kremblas
2007	Milwaukee	Pacific Coast	89-55	.618	1st	Frank Kremblas
2008	Milwaukee	Pacific Coast	59-81	.421	4th	Frank Kremblas
2009	Milwaukee	Pacific Coast	75-69	.521	2nd	Don Money
2010	Milwaukee	Pacific Coast	77-67	.535	4th	Don Money
2011	Milwaukee	Pacific Coast	71-73	.493	3rd	Don Money
2012	Milwaukee	Pacific Coast	67-77	.465	2nd	Mike Guerrero
2013	Milwaukee	Pacific Coast	57-87	.396	4th	Mike Guerrero/Charlie Greene
2014	Milwaukee	Pacific Coast	77-67	.535	2nd	Rick Sweet
2015	Oakland	Pacific Coast	66-78	.458	3rd	Steve Scarsone
2016	Oakland	Pacific Coast	83-59	.585	1st	Steve Scarsone
2017	Oakland	Pacific Coast	68-71	.489	2nd	Ryan Christenson
2018	Oakland	Pacific Coast	72-68	.514	2nd	Fran Riordan
2019	Texas	Pacific Coast	66-72	.478	3rd	Jason Wood
2020	Season cancelled du	ie to covid-19 pandemio	2			
2021	Milwaukee	Triple-A East	70-58	.547	4th	Rick Sweet

TOTALS

3153-2979 (.514)



^{*} = Won League Championship

^{** =} Finish within division

^{*** =} The Sounds had five different managers in 1988. They include Jack Lind, Wayne Garland, Jim Hoff, George Scherger and Frank Lucchesi.

FRANCHISE YEAR-BY-YEAR ATTENDANCE

YEAR	ATTENDANCE	DATES	AVERAGE	CUMULATIVE TOTAL					
1978	380,159	71	5,354	380,159					
1979	515,488	70	7,364	895,647					
1980	575,676	71	8,108	1,471,323					
1981	567,994	74	7,676	2,039,317					
1982	532,449	75	7,099	2,571,766					
1983	500,048	77	6,494	3,071,814					
1984	376,440	76	4,953	3,448,254					
1985	364,225	72	5,059	3,812,479					
1986	364,614	69	5,284	4,177,093					
1987	378,715	69	5,489	4,555,808					
1988	317,785	70	4,540	4,873,593					
1989	457,854	73	6,272	5,331,447					
1990	605,122	76	7,962	5,936,569					
1991	454,575	72	6,651	6,391,144					
1992	489,991	72	6,805	6,881,135					
1993	438,745	72	6,094	7,319,880					
1994	300,821	72	4,178	7,620,701					
1995	355,133	72	4,932	7,975,834					
1996	303,407	72	4,214	8,279,241					
1997	269,186	72	3,739	8,548,427					
1998	323,068	72	4,487	8,871,495					
1999	335,901	71	4,731	9,207,396					
2000	269,682	69	3,908	9,477,078					
2001	305,385	69	4,426	9,782,463					
2002	322,059	69	4,668	10,104,522					
2003	387,345	67	5,781	10,491,867					
2004	405,536	67	6,053	10,897,403					
2005	419,412	69	6,078	11,316,815					
2006	410,569	69	5,950	11,727,384					
2007	411,959	70	5,885	12,139,343					
2007	354,662	67		12,494,005					
2009		68	5,293 4,492						
	305,434			12,799,439					
2010 2011	319,235	67 69	4,765	13,118,674					
	335,143		4,857	13,453,817					
2012	321,042	67	4,792	13,774,859					
2013	355,003	70	5,071	14,129,862					
2014	323,961	66	4,909	14,453,823					
2015	565,548	71	7,965	15,019,371					
2016	504,060	71	7,099	15,523,431					
2017	593,679	67	8,861	16,117,110					
2018	603,135	69	8,751	16,720,245					
2019	578,291	67	8,631	17,298,536					
2020	Season cancelled due to the covid-19 pandemic								
2021	436,868	65	6,721	17,735,404					
TOTAL	17,735,404	3,022	5,869	_					

FIRST HORIZON PARK SELLOUTS

2015: 19 2016: 14 2017: 22 2018: 20 2019: 23 2020: n/a

2020: n/a **2021:** 10 **Total:** 108



SINGLE-SEASON INDIVIDUAL BATTING RECORDS

RECORD	PLAYER	NUMBER	YEAR
Batting Average	Bruce Fields	.368	1986
Games	Skeeter Barnes	145	1979
	Gene Menees	145	1979
At-Bats	Norberto Martin	580	1993
Runs	Ted Wilborn	106	1981
Hits	Norberto Martin	179	1993
Total Bases	Steve Balboni	288	1980
	Brian Dayett	288	1982
Doubles	Joey Wendle	42	2015
Triples	Jorge Mateo	16	2018
Home Runs	Steve Balboni	34	1980
	Brian Dayett	34	1982
Runs Batted In	Steve Balboni	122	1980
Sacrifice Hits	Alcides Escobar	19	2009
Sacrifice Flies	Nate Chapman	9	1982
	Ivan Cruz	9	1999
	Mendy Lopez	9	2002
	Steve Lombardozzi	9	2018
Hit-By-Pitch	Drew Denson	35	1994
Base on Balls	Otis Nixon	110	1981
Strikeouts	Sheldon Neuse	172	2018
Stolen Bases	Otis Nixon	72	1981

SINGLE-SEASON INDIVIDUAL PITCHING RECORDS

RECORD	PLAYER	NUMBER	YEAR
Wins	Clay Christiansen	16	1982
	Stefan Wever	16	1982
Losses	Zach Kroenke	16	2013
Earned Run Average	Chris Hammond	2.17	1990
Games	Geoff Combe	66	1978
Games Started	Ben Callahan	29	1982
	Clay Christiansen	29	1982
	Stefan Weber	29	1982
	Luis Vasquez	29	1989
	Rodney Imes	29	1990
Complete Games	Jamie Werly	18	1981
Saves	Mark Corey	30	2003
Innings Pitched	Jamie Werly	222.1	1981
Runs	Ben Callahan	109	1982
Earned Runs	Tony McKnight	102	2002
Home Runs Allowed	James Baldwin	27	1995
	Jeff Housman	27	2005
Hit Batsmen	Tim Dillard	16	2010
Base on Balls	Mike Bertotti	105	1997
Strikeouts	Jamie Werly	193	1981
Wild Pitches	Clay Christiansen	18	1982



SINGLE-GAME TEAM & INDIVIDUAL RECORDS

TEAM BATTING

Most Runs Scored, Game 20 - 5/31/81 vs. Knoxville 5/20/00 at Colorado Springs Most Hits, Game 24 - 5/20/00 at Colorado Springs 5/21/00 at Colorado Springs 8/4/11 at Colorado Springs (G1) 8 - 6/2/81 vs. Birmingham Most Doubles, Game

5/22/94 vs. Oklahoma City 5/1/02 at Oklahoma 5/27/03 at Iowa 8/10/11 at Reno 5/27/15 at Sacramento

5/1/87 at Denver Most Triples, Game 6/25/90 at Oklahoma City

6 - 7/30/99 at Memphis Most Home Runs, Game 8/10/19 at Sacramento 5/28/21 at Columbus 7 - 6/22/90 vs. Denver Most Stolen Bases, Game

7/25/09 at Oklahoma City Most Walks, Game 14 - 6/3/21 at Charlotte

Most Strikeouts, Game 29 - 5/5/06 vs. New Orleans -- PCL Record Nine-Inning Game 17 - 5/20/99 vs. Iowa

8/14/05 at Memphis 5/30/06 vs. Iowa 5/3/13 at Round Rock 5/10/13 vs. Fresno

Most Runners LOB, Game 22 - 5/5/06 vs. New Orleans Nine-Inning Game 20 - 4/18/79 at Jacksonville

TEAM PITCHING Most Runs Allowed, Game 20 - 8/19/13 vs. Round Rock

8/25/14 vs. Sacramento 24 - 5/27/12 vs. Round Rock Most Hits Allowed, Game

8/25/14 vs. Sacramento

15 - 4/28/19 at Iowa

20 - 6/26/93 vs. Oklahoma City

INDIVIDUAL BATTING

11 - Chris Barnwell, 5/5/06 vs. New Orleans 5 - Adrian Brown, 5/12/99 at Tucson Erick Almonte, 7/5/11 vs. Memphis Taylor Green, 7/28/11 at Oklahoma City

5 - Multiple times, most recently by Mark Canha, 7/25/17 vs. Las Vegas

4 - Tim Laker, 8/30/98 vs. New Orleans

2 - 13 times, most recently by Jorge Mateo, 7/24/18 at Las Vegas
3 - Steve Balboni, 5/1/80 at Knoxville Dan Pasqua, 9/3/84 vs. Memphis Darnell Coles, 4/10/92 at Denver Craig Wilson, 6/6/00 vs. Tucson Ryan Braun, 4/14/07 at New Orleans Russell Branyan, 5/16/08 vs. New Orleans Matt Chapman, 9/3/16 at New Orleans 8 - Anthony Garcia, 7/17/18 at New Orleans 4 - Otis Nixon, 8/31/81 at Chattanooga

4 - 22 times, most recently by Dylan Cozens, 5/27/21 at Columbus

7 - Brad Nelson, 5/5/06 vs. New Orleans -- PCL Record

4 - 88 times, most recently by Scott Heineman, 6/29/19 vs. OKC City

INDIVIDUAL PITCHING

15 - Jamie Werly, 8/28/81 vs. Charlotte Luis Vasquez, 6/29/89 vs. Columbus John Wasdin, 4/7/03 vs. Albuquerque

10 - Bryan Kelly, 5/4/86 at Buffalo Chris Hammond, 5/26/89 vs. Pawtucket 14 - Jamie Werly, 8/18/81 at Birmingham

16 - Jamie Werly, 8/18/81 at Birmingham

Most RBIs, Game Most Stolen Bases, Game Most Walks, Game Most Strikeouts, Game Nine-Inning Game Most Strikeouts, Game

Most Walks, Game

Most Strikeouts, Game

Most At-Bats, Game Most Runs Scored, Game

Most Hits, Game

Most Doubles, Game

Most Triples, Game Most Home Runs, Game

Most Walks, Game

Most Runs Allowed, Game Most Hits Allowed, Game



SINGLE-SEASON TEAM RECORDS

SIINGLE-SEASOIN IEA	IMI ILL	OKD5		
GENERAL	HIGH	YEAR(S)	LOW	YEAR(S)
Wins	97	1980	57	2013
Losses	87	2013	46	1980
Winning Pct.	.678	1980	.421	2008
Streaks W/L	15	1999, 2018	12	1987
Home Wins	51	1980	28	2000
Home Losses	43	2000	20	1980
Home Winning Pct.	.718	1980	.394	2000
Road Wins	47	2016	23	1986
Road Losses	48	1986, 2013	23	2016
Road Winning Pct.	.671	2016	.324	1986
Extra-Inning Games	17	1980, '88, 2005, '12	5	2014
Extra-Inning Wins	14	1980	1	2013, '14
Extra-Inning Losses	11	1986, 2004, '12	3	1980
	.824	1980	.100	2013
Extra-Inning Winning Pct.				
One-Run Games	52	2011	34	1983
One-Run Wins	32	1980	13	2008
One-Run Losses	31	2006	12	1989, 2019
One-Run Winning Pct.	.707	1989	.342	2008
0 110 11011 11 1111119 1 111				
BATTING	HIGH	YEAR(S)	LOW	VEAD(C)
				YEAR(S)
Batting Average	.289	1999	.241	2021
At-Bats	4,926	1992	4,174	2021
Runs	806	1999	489	1978
Hits	1,383	2011	1,006	2021
Total Bases	2,266	1999	1,458	1978
Doubles	292	1999	172	1991
Triples	60	1979, '80	18	2002
Home Runs	183	1999	36	1978
Runs Batted In	761	1999	421	1978
Sacrifice Hits	92	2009	13	2019
Sacrifice Flies	54	1986, '99	23	1991
Hit By Pitch	73	1998	23	1985, '88
	680			
Bases On Balls		1984	368	1996
Intentional Walks	48	1979	7	2019, '21
Strikeouts	1,233	2021	624	1987
Stolen Bases	205	1981	57	2016
Caught Stealing	86	1980	21	2016
Runners Left On Base	1,156	1984	917	
Ruillers Left Off Dase	1,130	1904	91/	2014
DIFFCULLY	****	T/F 1 B (0)	T OW	T (T) 4 D (O)
PITCHING	HIGH	YEAR(S)	LOW	YEAR(S)
Earned Run Average	5.46	2019	3.13	1980
Complete Games	63	1983	1	2014, '19
Shutouts	14	1989	1	1999
Saves	46	1994	12	1983
	1,295.0	1992		2021
Innings Pitched			1,112.0	
Hits Allowed	1,364	2004	1,019	2021
Runs Allowed	814	2019	520	1978
Earned Runs Allowed	732	2019	421	1978
Home Runs Allowed	175	2019	54	1978
Hit Batsmen	96	2019	15	1979
Bases On Balls Allowed	666	1984	356	2002
	000			
Intentional Walks Allowed	79	1978	3	2018
Strikeouts	1,236	2014	708	1983
Wild Pitches	91	2000	40	2003
Balks	71	1988	2	2006
			-	
FIELDING	HIGH	VEAR(S)	LOW	YEAR(S)
		YEAR(S)		` '
Fielding Percentage	.984	2007	.958	1984
Putouts	3,885	1992	3,336	2021
Assists	1,657	1982	1,096	2021
Errors	240	1984	86*	2007
Double Plays	168	2010	90	1979
	2	2010	0	32 times
Triple Plays				
Passed Balls	30	2013	3	2019



YEAR	AVERAGE		GAMES		AT BATS	
1978	Don Lyle	.287	Don Lyle/George Weicker	128	Don Lyle	432
1979	Duane Walker	.303	Skeeter Barnes/Gene Menees	145	Gene Menees	553
1980	Buck Showalter	.323	Buck Showalter	142	Buck Showalter	550
1981	Willie McGee	.322	Don Mattingly	141	Ted Wilborn	553
1982	Erik Peterson	.301	Brian Dayett	144	Brian Dayett	536
1983	Vic Mata	.303	Keith Smith	141	Scott Bradley	525
1984	Tommy Barrett	.308	Keith Smith	138	Tommy Barrett	510
1985	Scotti Madison	.341	Scottie Earl	125	Mike Laga	430
1986	Bruce Fields	.368	German Rivera	140	German Rivera	506
1987	Jeff Treadway	.315	Jeff Treadway	123	Leo Garcia	437
1988	Van Snider	.290	Marty Brown/Van Snider	135	Van Snider	525
1989	Skeeter Barnes	.303	Keith Lockhart	131	Keith Lockhart	479
1990	Leo Garcia	.287	Skeeter Barnes	144	Skeeter Barnes	548
1991	Terry Lee	.304	Adam Casillas	128	Leo Garcia	450
1992	Geronimo Berroa	.328	Jeff Small	126	Jeff Small	503
1993	Matt Merullo	.332	Norberto Martin	137	Norberto Martin	580
1994	Ray Durham	.296	Drew Denson	138	Ray Durham	527
1995	Chris Snopek	.323	Mike Robertson	139	Kerry Valrie	544
1996	Jeff Abbott	.325	Mike Robertson/Kerry Valrie	138	Kerry Valrie	498
1997	Magglio Ordonez	.329	Craig Wilson	137	Magglio Ordonez	523
1998	Darryl Brinkley	.355	Chad Hermansen	126	Chad Hermansen	458
1999	Aramis Ramirez	.328	Aramis Ramirez	131	Chad Hermansen	496
2000	Craig Wilson	.283	Craig Wilson	124	Tike Redman	506
2001	Reed Secrist	.305	Chad Hermansen	123	Chad Hermansen	447
2002	David Post	.304	Humberto Cota/Chris Pritchett	118	Humberto Cota	404
2003	John Barnes	.323	J.J. Davis/Dave Doster	122	Dave Doster	456
2004	Chris Truby	.300	Chris Truby	130	Chris Truby	466
2005	Corey Hart	.308	Steve Scarborough	128	Dave Krynzel	450
2006	Vinny Rottino	.314	Brent Abernathy	123	Tony Gwynn	447
2007	Joe Dillon	.317	Callix Crabbe	130	Callix Crabbe	457
2008	Brad Nelson	.286	Brad Nelson	132	Brad Nelson	475
2009	Jason Bourgeois	.316	Joe Koshansky	135	Brendan Katin	459
2010	Norris Hopper	.286	Joe Koshansky	131	Luis Cruz	488
2011	Taylor Green	.336	Eric Farris	134	Eric Farris	538
2012	Jordan Brown	.306	Eric Farris	131	Eric Farris	483
2013	Sean Halton	.273	Hunter Morris	134	Hunter Morris	497
2014	Eugenio Velez	.309	Sean Halton	122	Sean Halton	416
2015	Jason Pridie	.310	Joey Wendle	137	Joey Wendle	577
2016	Jaycob Brugman	.295	Matt Olson	131	Renato Nunez	505
2017	Franklin Barreto	.290	Renato Nuñez	126	Joey Wendle	478
2018	BJ Boyd	.271	Sheldon Neuse	135	Sheldon Neuse	499
2019	Andy Ibáñez	.300	Matt Davidson	124	Zack Granite	504
2021	Matt Lipka	.300	Zach Green	101	Matt Lipka	347



YEAR	RUNS		HITS		DOUBLES	
1978	Don Lyle	65	Don Lyle	124	Don Lyle	28
1979	Duane Walker	97	Duane Walker	165	Duane Walker	28
1980	Steve Balboni	101	Buck Showalter	178	Pat Tabler	38
1981	Ted Wilborn	106	Don Mattingly	173	Don Mattingly	35
1982	Brian Dayett	89	Buck Showalter	152	Brian Dayett/Buck Showalter	
1983	Scott Bradley	83	Scott Bradley	142	Scott Bradley	33
1984	Tommy Barrett	82	Tommy Barrett	157	Pete Dalena	28
1985	Scotti Madison	59	Darrell Brown	116	Mike Laga	30
1986	German Rivera	86	German Rivera	151	Bruce Fields	31
1987	Jeff Treadway	66	Jeff Treadway	129	Jeff Treadway	28
1988	Van Snider	72	Van Snider	152	Luis Quinones	28
1989	Keith Lockhart	77	Skeeter Barnes	143	Skeeter Barnes	39
1990	Skeeter Barnes	83	Skeeter Barnes	156	Leo Garcia	33
1991	Terry Lee	70	Terry Lee	133	Keith Lockhart	25
1992	Geronimo Berroa	73	Geronimo Berroa	151	Geronimo Berroa	33
1993	Norberto Martin	87	Norberto Martin	179	Drew Denson	36
1994	Drew Denson	94	Ray Durham	156	Ray Durham	33
1995	Kerry Valrie	75	Kerry Valrie	136	Kerry Valrie	30
1996	Olmedo Saenz	86	Jeff Abbott	143	Olmedo Saenz	29
1997	Jeff Abbott	88	Magglio Ordonez	172	leff Abbott	35
1998	Chad Hermansen	81	Darryl Brinkley	132	Chad Hermansen	26
1999	Emil Brown	97	Aramis Ramirez	151	Darryl Brinkley/Aramis Ramirez	35
2000	Craig Wilson	83	Tike Redman	132	Tim Laker	28
2001	Chad Hermansen	75	Tike Redman	121	Humberto Cota/Chad Hermansen	22
2002	Curtis Pride	71	Chris Pritchett	116	Humberto Cota	27
2003	J.J. Davis/Dave Doster	68	Dave Doster	126	John Barnes/Dave Doster	32
2004	Chris Truby	96	Chris Truby	140	Chris Truby	41
2005	Corey Hart	85	Corey Hart	132	Corey Hart	29
2006	Tony Gwynn	73	Tony Gwynn	134	Vinny Rottino	25
2007	Callix Crabbe	84	Callix Crabbe	131	Drew Anderson/Joe Dillon	28
2008	Brad Nelson	78	Brad Nelson	136	Brad Nelson	36
2009	Alcides Escobar	76	Jason Bourgeois	134	Brendan Katin	33
2010	Joe Koshansky	67	Luis Cruz	137	Luis Cruz	29
2011	Mat Gamel	90	Mat Gamel	153	Taylor Green	36
2012	Logan Schafer	72	Eric Farris	138	Caleb Gindl	27
2013	Josh Prince	68	Hunter Morris	123	Sean Halton	29
2014	Sean Halton	63	Eugenio Velez	125	Sean Halton	29
2015	Jason Pridie	84	Joey Wendle	167	Joey Wendle	42
2016	Joey Wendle	81	Joey Wendle	137	Matt Olson	34
2017	Renato Nuñez	74	Franklin Barreto/Joey Wendle	136	Joey Wendle	29
2018	Anthony Garcia	78	Sheldon Neuse	131	Anthony Garcia	31
2019	Andy Ibáñez	91	Zack Granite	146	Andy Ibáñez	30
2021	Tim Lopes	52	Dustin Peterson	79	Zach Green	18



<u> </u>			<u>LKS</u>			
YEAR	TRIPLES		HOME RUNS		RUNS BATTED IN	
1978	Don Lyle	7	Don Lyle	7	Don Lyle	67
1979	Duane Walker	15	Paul Householder	20	Paul Householder	95
1980	Ted Wilborn	14	Steve Balboni	34	Steve Balboni	122
1981	Ted Wilborn	12	Brian Dayett	18	Don Mattingly	98
1982	Nate Chapman	7	Brian Dayett	34	Brian Dayett	96
1983	Matt Gallegos/Derwin McNealy	6	Mike Pagliarulo	19	Mike Pagliarulo	80
1984	Tommy Barrett	6	Dan Pasqua	33	Dan Pasqua	91
1985	Doug Baker/Scotti Madison	4	Mike Laga	20	Mike Laga	79
1986	Doug Baker	6	German Rivera	14	German Rivera	84
1987	Leo Garcia	8	Terry McGriff	10	Jeff Treadway	59
1988	Van Snider	8	Van Snider	23	Van Snider	73
1989	Van Snider	9	Keith Lockhart	14	Van Snider	64
1990	Leo Garcia	8	Terry Lee	15	Terry Lee	67
1991	Angel Gonzalez	7	Terry Lee	15	Terry Lee	67
1992	4 players with	3	Geronimo Berroa	22	Geronimo Berroa	88
1993	Mike Huff/Norberto Martin	4	Drew Denson	24	Drew Denson	103
1994	Ray Durham/Gary Thurman	12	Drew Denson	30	Drew Denson	103
1995	Doug Brady	6	Mike Robertson	19	Olmedo Saenz	74
1996	Doug Brady	7	Mike Robertson	21	Mike Robertson	74
1997	5 players with	3	Greg Norton	26	Magglio Ordonez	90
1998	Adrian Brown/Chad Hermansen	5	Chad Hermansen	28	Chad Hermansen	78
1999	Emil Brown	5	Chad Hermansen	32	Chad Hermansen	97
2000	Tike Redman	11	Craig Wilson	33	Craig Wilson	86
2001	Tike Redman	10	Reed Secrist	22	Humberto Cota	72
2002	Tike Redman	4	Armando Romero	17	Mendy Lopez	72
2003	Aaron Holbert/Tike Redman	7	J.J. Davis	26	John Barnes	69
2004	Rich Thompson	13	Chris Truby	25	Chris Truby	83
2005	Corey Hart/Rickie Weeks	9	Prince Fielder	28	Prince Fielder	86
2006	Tony Gwynn	5	Nelson Cruz	20	Nelson Cruz	73
2007	Callix Crabbe	9	Laynce Nix	24	Laynce Nix	74
2008	Brendan Katin	4	Laynce Nix	23	Brad Nelson	78
2009	3 players with	6	Brendan Katin/Joe Koshansky	24	Brendan Katin	92
2010	Ray Olmedo	5	Brendan Katin/Joe Koshansky	26	Joe Koshansky	79
2011	Eric Farris/Caleb Gindl	5	Mat Gamel	28	Mat Gamel	96
2012	Logan Schafer	9	Sean Halton	17	Sean Halton	57
2013	Blake Davis/Scooter Gennett	5	Hunter Morris	24	Hunter Morris	73
2014	Hector Gomez/Pete Orr	6	Matt Clark/Jeremy Hermida	16	Jeremy Hermida	67
2015	Joey Wendle	8	Jason Pridie	20	Jason Pridie	89
2016	Joey Wendle	9	Renato Nuñez	23	Renato Nuñez	75
2017	Joey Wendle	8	Renato Nuñez	32	Renato Nuñez	78
2018	Jorge Mateo	16	Anthony Garcia	25	Anthony Garcia	91
2019	Zack Granite	8	Matt Davidson	33	Matt Davidson	101
2021	Tim Lopes	4	Weston Wilson	16	Zach Green	64



ANNUAL DATITING LEADERS							
YEAR	WALKS		STRIKEOUTS		STOLEN BASES		
1978	Don Lyle	56	Tim Doerr	79	Steve Hughes	19	
1979	Duane Walker	89	Duane Walker	67	Duane Walker	46	
1980	Steve Balboni	81	Steve Balboni	162	Nate Chapman	46	
1981	Otis Nixon	110	Otis Nixon	101	Otis Nixon	72	
1982	Brian Dayett	80	Tommie Dodd	99	Otis Nixon	61	
1983	Keith Smith	92	Keith Smith	103	Derwin McNealy	39	
1984	Keith Smith	105	Dan Pasqua	148	Tommy Barrett	53	
1985	Scottie Earl	50	Scottie Earl	98	Darrell Brown	32	
1986	Tim Tolman	67	German Rivera	80	Scottie Earl	30	
1987	Jeff Treadway	52	Orsino Hill	70	Leo Garcia	41	
1988	Ron Roenicke	54	Marty Brown	111	Lenny Harris	45	
1989	Keith Lockhart	61	Van Snider	117	Skeeter Barnes/Marty Brown	15	
1990	Keith Lockhart	51	Chris Jones	86	Skeeter Barnes	34	
1991	Terry Lee	62	Terry Lee	80	Leo Garcia	17	
1992	Nick Capra	51	Geronimo Berroa	69	Nick Capra	31	
1993	Mike Huff	64	Chris Cron	114	Norberto Martin	31	
1994	Drew Denson	56	Domingo Martinez	102	Ray Durham	34	
1995	Mike Robertson	50	Kerry Valrie	107	Doug Brady	32	
1996	Olmedo Saenz	53	Kerry Valrie	94	Doug Brady	20	
1997	Greg Norton	57	Greg Norton	101	Magglio Ordonez	14	
1998	Chad Hermansen	50	Chad Hermansen	152	Adrian Brown	25	
1999	Aramis Ramirez	73	Chad Hermansen	119	Chad Hermansen	19	
2000	John Wehner	56	Craig Wilson	121	Emil Brown	26	
2001	Reed Secrist	48	Chad Hermansen	154	Chad Hermansen	22	
2002	Reed Secrist	52	Humberto Cota	106	Adrian Brown/Curtis Pride	22	
2003	Brad King	42	Mike Gulan	105	Tike Redman	42	
2004	Chris Truby	47	Chris Truby	96	Rich Thompson	41	
2005	Prince Fielder	54	Dave Krynzel	138	Corey Hart	31	
2006	Graham Koonce	51	Dave Krynzel	107	Jermaine Clark	33	
2007	Callix Crabbe	67	Laynce Nix	104	Callix Crabbe	17	
2008	Brad Nelson	73	Brendan Katin	109	Tony Gwynn	20	
2009	Joe Koshansky	64	Joe Koshansky	166	Alcides Escobar	42	
2010	Joe Koshansky	62	Joe Koshansky	152	Norris Hopper	22	
2011	Caleb Gindl	63	Caleb Gindl	93	Eric Farris	21	
2012	Sean Halton	43	Caleb Gindl	98	Eric Farris	35	
2013	Josh Prince	60	Hunter Morris	122	Josh Prince	25	
2014	Jeremy Hermida	62	Sean Halton/Jeremy Hermida	90	Eugenio Velez	27	
2015	Jason Pridie	55	Joey Wendle	114	Craig Gentry	25	
2016	Matt Olson	71	Matt Olson	132	Joey Wendle	14	
2017	Renato Nuñez	47	Renato Nuñez/Franklin Barreto	141	Franklin Barreto/Jaff Decker	15	
2018	Anthony Garcia	65	Sheldon Neuse	172	Jorge Mateo	25	
2019	Andy Ibáñez/Patrick Wisdom	53	Matt Davidson	151	Zack Granite	25	
2021	Cooper Hummel	41	Zach Green	148	Matt Lipka	24	
	*				*		



ANNUAL PITCHING LEADERS

<u> </u>		<u>, 1,127,</u>				
YEAR	WINS		LOSSES		EARNED RUN AVG. (112 I	(P)
1978	Geoff Combe	12	Jay Howell	14	Bruce Berenyi	2.47
1979	Bill Kelly	13	Bill Dawley/Raul Ferreyra	9	Scott Brown	2.40
1980	Andy McGaffigan/Brian Ryder	15	Tom Filer/Brian Ryder	9	Andy McGaffigan	2.38
1981	Jamie Werly	13	Jamie Werly	11	Jamie Werly	2.59
1982	Clay Christiansen/Stefan Wever	16	Ben Callahan	13	Stefan Wever	2.78
1983	Kelly Scott	14	Mike Browning/Kelly Scott	7	Kelly Scott	2.92
1984	Bob Tewksbury	11	Ben Callahan	10	Bob Tewksbury	2.83
1985	Paul Voigt	11	Rich Monteleone	12	Paul Voigt	3.17
1986	Brian Denman/Jeff Robinson	10	Jeff Conner/Brian Denman	10	Jack Lazorko	3.20
1987	Scott Terry	11	Jeff Gray/Hugh Kemp/Scott Terry	10	Scott Terry	3.96
1988	Hugh Kemp	13	Norm Charlton/Hugh Kemp	10	Jack Armstrong	3.00
1989	Jack Armstrong	13	Keith Brown/Luis Vasquez	13	Jack Armstrong	2.91
1990	Chris Hammond	15	Rob Lopez	10	Chris Hammond	2.17
1991	Ross Powell	8	Tim Pugh	11	Tim Pugh	3.81
1992	Keith Brown/Tim Pugh	12	Gino Minutelli	12	Tim Pugh	3.55
1993	Rodney Bolton	10	Steve Schrenk	8	Rodney Bolton	2.88
1994	Scott Ruffcorn	15	Robert Ellis	10	Rodney Bolton	2.56
1995	Rodney Bolton	14	James Baldwin	9	Rodney Bolton	2.88
1996	Scott Ruffcorn	13	Steve Schrenk	10	Tom Fordham	3.45
1997	Nelson Cruz	11	Mike Bertotti	9	Mike Sirotka	3.28
1998	Sean Lawrence	12	Jimmy Anderson/Kris Benson	10	Sean Lawrence	5.02
1999	Jimmy Anderson	11	Bob Milacki	8	Jimmy Anderson	3.84
2000	Bronson Arroyo	8	Travis Baptist	10	Travis Baptist	5.62
2001	Sam McConnell/Don Wengert	7	Sam McConnell	10	Eric Moody	3.45
2002	Tony McKnight	11	Tony McKnight	14	Bronson Arroyo	2.96
2003	Nelson Figueroa/Ryan Vogelsong	12	Ryan Vogelsong	8	Nelson Figueroa	2.97
2004	Nelson Figueroa	12	John Van Benschoten	11	Dave Williams	3.47
2005	Rick Helling	9	Ben Hendrickson/Jeff Housman	12	Rick Helling	4.13
2006	Dennis Sarfate	10	Ben Hendrickson	8	Jared Fernandez	3.27
2007	R.A. Dickey	13	Zach Jackson	10	R.A. Dickey	3.72
2008	Sam Narron	9	Chris Narveson	13	Lindsay Gulin	3.54
2009	Tim Dillard	11	Lindsay Gulin	10	Tim Dillard/Chase Wright	4.51
2010	Sam Narron	9	Chris Waters	10	Chase Wright	5.13
2011	Josh Butler	9	Amaury Rivas	12	Frankie De La Cruz	3.38
2012	Wily Peralta/Claudio Vargas	7	Seth McClung	13	Wily Peralta	4.66
2013	Johnny Hellweg	12	Zach Kroenke	16	Johnny Hellweg	3.15
2014	Jimmy Nelson	10	Donovan Hand/Ariel Pena	8	Ariel Pena	4.56
2015	Barry Zito	8	Brad Mills	12	Barry Zito	3.46
2016	Dillon Overton	13	Angel Castro/Chris Smith	8	Dillon Overton	3.29
2017	Paul Blackburn/Ben Bracewell/Chris Jensen	5	Zach Neal	8	Paul Blackburn	3.05
2018	Dean Kiekhefer	8	Eric Jokisch	11	Eric Jokisch	4.06
2019	Tim Dillard	9	Tim Dillard	9	Tim Dillard	4.75
2021	Luke Barker	7	Alec Bettinger	7	Josh Lindblom	3.10
			~		-	



ANNUAL PITCHING LEADERS

ANNUAL FITCHING LEADERS								
YEAR	YEAR GAMES		SAVES		INNINGS PITCHED			
1978	Geoff Combe	66	Geoff Combe	9	Jay Howell	166.0		
1979	Raul Ferreyra	61	Geoff Combe	27	Bill Kelly	149.0		
1980	Paul Boris	49	Paul Boris	9	Brian Ryder	201.0		
1981	Curt Kaufman	44	Curt Kaufman	12	Jamie Werly	222.1		
1982	Frank Ricci	38	Guy Elston	7	Stefan Wever	214.0		
1983	Mark Silva	37	Mark Silva	6	Kelly Scott	188.0		
1984	Johnny Baldwin	48	Randy Graham	17	Bob Tewksbury	172.0		
1985	Chuck Cary	48	Chuck Cary/Sid Monge	8	Brian Denman	181.2		
1986	John Pacella	43	John Pacella	17	Brian Denman	163.0		
1987	Jeff Gray/Carl Willis	53	Jeff Gray	14	Scott Terry	181.2		
1988	Jeff Gray	42	Rob Dibble	13	Norm Charlton	182.0		
1989	Jeff Gray	44	Mike Roester	10	Jack Armstrong	182.2		
1990	Joey Vierra	49	Bob Sebra	13	Rodney Imes	169.2		
1991	Joey Vierra	62	Keith Brown	16	Tim Pugh	148.2		
1992	Milt Hill	53	Milt Hill	18	Tim Pugh	169.2		
1993	Brian Drahman	54	Brian Drahman	20	Steve Schrenk	122.1		
1994	Michael Mongiello	45	Dane Johnson	24	Steve Schrenk	178.2		
1995	Joey Vierra	56	Dane Johnson	15	Rodney Bolton	131.1		
1996	Rich Sauveur	61	Stacy Jones	12	Scott Ruffcorn	149.0		
1997	Todd Rizzo	54	Jeff Darwin	22	Rich Pratt	149.1		
1998	Steve Mintz	56	Jeff McCurry	23	Kris Benson	156.0		
1999	Jim Dougherty	53	Jim Dougherty	10	Todd Van Poppel	163.2		
2000	Cory Bailey	55	Cory Bailey	12	Travis Baptist	133.0		
2001	Eric Moody	42	Brian Smith	11	Sam McConnell	134.1		
2002	Scott Service	47	Brian Smith	7	Tony McKnight	175.1		
2003	Jim Mann	51	Mark Corey	30	Nelson Figueroa	151.1		
2004	Chris Fussell	51	Mark Corey	16	Nelson Figueroa	152.1		
2005	Jeff Bennett	49	Jeff Bennett	13	Ben Hendrickson	155.2		
2006	Mitch Stetter	51	Alec Zumwalt	15	Ben Hendrickson	139.1		
2007	Dennis Sarfate	45	Luther Hackman	18	Zach Jackson	169.2		
2008	Luis Pena	52	Luis Pena	15	Lindsay Gulin	137.1		
2009	David Johnson	47	Chris Smith	17	Tim Dillard	147.2		
2010	David Johnson	48	Chris Smith	26	Chase Wright	151.0		
2011	Zack Segovia	45	Mike McClendon	8	Sam Narron	160.0		
2012	Amaury Rivas	50	Jim Henderson	15	Wily Peralta	146.2		
2013	Travis Webb	56	Rob Wooten	20	Zach Kroenke	129.2		
2014	Brent Leach	59	Rob Wooten	14	Ariel Pena	128.1		
2015	Brock Huntzinger	43	Angel Castro/Ryan Cook	8	Barry Zito	138.0		
2016	Ryan Brasier	46	Tucker Healy	8	Chris Smith	130.2		
2017	Tucker Healy	35	Raul Alcantara/Simon Castro/Lou Trivino	8	Zach Neal	99.0		
2018	Jeremy Bleich	38	Bobby Wahl	11	Eric Jokisch	148.2		
2019	David Carpenter	39	David Carpenter	21	Tim Dillard	153.1		
2021	Luke Barker	53	Luke Barker	13	Josh Lindblom	104.2		



ANNUAL PITCHING LEADERS

MINIOTH TITCHING LEADERS							
YEAR	R RUNS ALLOWED		BASES ON BALLS		STRIKEOUTS		
1978	Bill Dawley	78	Bruce Berenyi	63	Jay Howell	173	
1979	Bill Dawley	72	Greg Hughes	63	Scott Brown	109	
1980	Tom Filer	94	Tom Filer	86	Brian Ryder	134	
1981	Mike Morgan	97	Jamie Werly	88	Jamie Werly	193	
1982	Ben Callahan	109	Stefan Wever	80	Stefan Wever	191	
1983	Kelly Scott	74	Mark Shiflett	68	Kelly Scott	113	
1984	Ben Callahan	102	Chuck Tomaselli	89	Jim Rasmussen	84	
1985	Brian Denman	93	Bryan Kelly	89	Rich Monteleone	97	
1986	Brian Denman	108	Bryan Kelly	77	Jack Lazorko	119	
1987	Scott Terry	94	Bill Cutshall	85	Jeff Montgomery	121	
1988	Hugh Kemp	89	Hugh Kemp	68	Norm Charlton	161	
1989	Keith Brown	99	Chris Hammond	96	Jack Armstrong	152	
1990	Rodney Imes	82	Rodney Imes	68	Chris Hammond	149	
1991	Rodney Imes	75	Ross Powell	63	Tim Pugh	89	
1992	Gino Minutelli	96	Gino Minutelli	76	Mo Sanford	129	
1993	Larry Thomas	73	Frank Campos	58	Frank Campos	86	
1994	Steve Schrenk	71	James Baldwin	83	James Baldwin	156	
1995	James Baldwin	76	James Baldwin	44	James Baldwin	89	
1996	Scott Ruffcorn	71	Tom Fordham	69	Scott Ruffcorn	129	
1997	Rich Pratt	89	Mike Bertotti	105	Nelson Cruz	93	
1998	Kris Benson	102	Jimmy Anderson	72	Kris Benson	129	
1999	Todd Van Poppel	95	Todd Van Poppel	62	Todd Van Poppel	157	
2000	Travis Baptist	85	Jose Parra	65	Travis Baptist	93	
2001	Sam McConnell	103	Steve Sparks	64	Sam McConnell	98	
2002	Tony McKnight	108	Matt Guerrier	47	Salomon Torres	136	
2003	Ryan Vogelsong	75	Ryan Vogelsong	54	Ryan Vogelsong	146	
2004	Nelson Figueroa	79	John Van Benschoten	49	Nelson Figueroa	129	
2005	Ben Hendrickson	100	Jeff Housman	72	Ben Hendrickson	122	
2006	Jared Fernandez	64	Dennis Sarfate	78	Dennis Sarfate	117	
2007	Zach Jackson	95	Zach Jackson	64	Zach Jackson	123	
2008	Chris Narveson	90	Lindsay Gulin	73	Chris Narveson	125	
2009	Tim Dillard	86	Lindsay Gulin	77	Lindsay Gulin	97	
2010	Chase Wright	93	Chuck Löfgren	75	Chase Wright	93	
2011	Sam Narron	99	Amaury Rivas	81	Frankie De La Cruz	126	
2012	Seth McClung	82	Wily Peralta	78	Wily Peralta	146	
2013	Zach Kroenke	73	Johnny Hellweg	81	Jimmy Nelson	91	
2014	Ariel Pena	69	Ariel Pena	75	Ariel Pena	140	
2015	Brad Mills	74	Barry Zito	60	Aaron Brooks	103	
2016	Chris Smith	64	Chris Smith	45	Chris Smith	121	
2017	Chris Jensen	59	Chris Jensen	29	Daniel Gossett	71	
2018	Eric Jokisch	84	Eric Jokisch	46	Eric Jokisch	121	
2019	Wes Benjamin	96	Wes Benjamin	53	Wes Benjamin	114	
2021	Thomas Jankins	61	Quintin-Torres Costa, Patrick Weigel	38	Josh Lindblom	117	



ALL-TIME SOUNDS LEAGUE LEADERS

BATTING AVERAGE

1985 - Scott Madison (.341) 1986 - Bruce Fields (.368)

1993 - Matt Merullo (.332)

1980 - Buck Showalter (178)

1982 - Buck Showalter (152)

1990 - Skeeter Barnes (156)

1993 - Norberto Martin (179)

2015 - Joey Wendle (167)

1980 - Steve Balboni (101)

1981 - Ted Wilborn (106)

1980 - Steve Balboni (122)

1994 - Drew Denson (103)

TOTAL BASES

1980 - Steve Balboni (288)

1982 - Brian Dayett (285)

1994 - Ray Durham (261)

DOUBLES

1981 - Don Mattingly (35)

1989 - Skeeter Barnes (39)

TRIPLES

1979 - Duane Walker (9)

1980 - Ted Wilborn (14)

1989 - Van Snider (9, 3-way tie)

1994 - Ray Durham & Gary Thurman (12, tie)

2001 - Tike Redman (10, two-way tie)

2004 - Rich Thompson (13)

2018 - Jorge Mateo (16)

HOME RUNS

1980 - Steve Balboni (34)

1988 - Van Snider (23) 1994 - Drew Denson (30)

STOLEN BASES

1988 - Lenny Harris (45)

2004 - Rich Thompson (41)

SLUGGING PCT.

2003 - J.J. Davis (.554)

FEWEST STRIKEOUTS PER PLATE APP.

1999 - Matt Howard (1:18.2 PA)

FIELDING PCT.

1978 - 2B Gene Menees (.977)

1979 - OF Paul Householder (.989)

C Dave Van Gorder (.992)

1980 - 1B Steve Balboni (.990)

1982 - P Clay Christiansen (1.000, two-way tie)

1983 - 3B Mike Pagliarulo (.954)

1994 - 2B Ray Durham (.973)

C Clemente Alvarez (.998) P Steve Schrenk (1.000, 45 TC)

1995 - 1B Mike Robertson (.992)

2B Doug Brady (.975)

3B Olmedo Saenz (.939)

1996 - 1B Mike Robertson (.996) 1997 - OF Jeff Abbott (1.000, 243 TC)

P Rich Pratt (1.000, 42 TC)

1999 - 2B Matt Howard (.982)

2000 - 2B John Wehner (.984)

2001 - OF Ryan Radmanovich (.995)

2002 - P Matt Guerrier (1.000, 46 TC)

FIELDING PCT. (cont'd)

2004 - C Keith McDonald (.997

P Pat Mahomes (1.000, 45 TC)

2007 - C Mike Rivera (997)

2009 - 1B Joe Koshansky (.997)

2B Hernan Iribarren (.990)

2011 - 2B Eric Farris (.983)

2012 - 2B Eric Farris (.988)

2015 - OF Jason Pridie (.993, 284 TC)

2016 - 2B Joey Wendle (.986, 565 TC)

1982 - Clay Christiansen & Stefan Wever (16, tie)

1989 - Jack Armstrong (12, four-way tie)

1990 - Chris Hammond (15)

1992 - Keith Brown & Tim Pugh (12, five-way

1994 - Scott Ruffcorn (15)

1996 - Scott Ruffcorn (13)

2007 - R.A. Dickey (13)

SAVES

1986 - John Pacella (17)

2003 - Mark Corey (30, two-way tie)

2010 - Chris Smith (26)

2019 - David Carpenter (21)

WINNING PCT.

1979 - Greg Hughes (.733, 11-4) 1981 - Pete Filson (.833, 10-2, two-way tie)

1990 - Chris Hammond (.938, 15-1 - 2nd-best all-time in AA - Louisville's Ben Tincup, 1.000, 1921)

1994 - Scott Ruffcorn (.833, 15-3, two-way tie)

1999 - Jimmy Anderson (846, 11-2)

2004 - Dave Williams (.750, 6-2)

2005 - Rick Helling (.750, 9-3)

2013 - Johnny Hellweg (.706, 12-5)

1979 - Scott Brown (2.40)

1980 - Andy McGaffigan (2.38)

1982 - Stefan Wever (2.78)

1990 - Chris Hammond (2.17)

1993 - Rodney Bolton (2.88) 1995 - Rodney Bolton (2.88)

INNINGS PITCHED

1981 - Jamie Werly (222)

1985 - Brian Denman (182, tie)

1987 - Scott Terry (182)

2019 - Tim Dillard (153.1)

COMPLETE GAMES

2006 - Jared Fernandez (4)

2007 - R.A. Dickey (3, two-way tie)

2015 - Zach Neal (2, eight-way tie)

2017 - Corey Walter (2)

SHUTOUTS

1994 - Scott Ruffcorn (2, two-way tie)

2006 - Jared Fernandez (2, four-way tie)

2018 - James Naile (1, eight-way tie)

STRIKEOUTS

1978 - Jay Howell (173)

1981 - Jamie Werly (193)

1982 - Stefan Wever (191)

1986 - Jack Lazorko (119) 1990 - Chris Hammond (149)

1994 - James Baldwin (156)

1999 - Todd Van Poppel (157)

ALL-TIME BATTING LEADERS

	GAMES							
PLAYER	NO.	YEARS						
 Skeeter Barnes 	514	1979, '88-90						
2. Chad Hermansen	468	1998-2002						
Buck Showalter	453	1980-83						
Caleb Gindl	445	2011-14						
Mike Robertson	418	1994-96, '99						
6. Leo Garcia	417	1987-88, '90-91						
Tike Redman	407	2000-03, '09						
8. Eddie Tanner	403	1987-90						
9. Nate Chapman	384	1980-82						
10. Joey Wendle	380	2015-17						
A/T D A/T C								

	AT-BATS	
PLAYER	NO.	YEARS
 Skeeter Barnes 	1848	1979, '88-90
2. Chad Hermansen	1751	1998-02
3. Buck Showalter	1671	1980-83
4. Tike Redman	1630	2000-03, '09
Caleb Gindl	1598	2011-14
6. Joey Wendle	1546	2015-17
7. Nate Chapman	1504	1980-82
8. Leo Garcia	1500	1987-88, '90-91
9. Mike Robertson	1382	1994-96, '99
10. Keith Lockhart	1321	1989-91

DITA	C	C	α	D	DI	1
RUN	3	31	w	'K	ĿТ	,

PLAYER	NO.	YEARS
 Chad Hermansen 	303	1998-2002
Skeeter Barnes	237	1979, '88-90
3. Nate Chapman	233	1980-82
4. Buck Showalter	231	1980-83
5. Joey Wendle	229	2015-17
6. Tike Redman	221	2000-03, '09
Caleb Gindl	211	2011-14
8. Brad Nelson	204	2005-08
Brendan Katin	200	2008-11
10. Leo Garcia	196	1987-88, '90-91

	HITS	
PLAYER	NO.	YEARS
 Skeeter Barnes 	517	1979, '88-90
Buck Showalter	493	1980-83
Tike Redman	457	2000-03, '09
Joey Wendle	440	2015-17
Chad Hermansen	439	1998-2002
Caleb Gindl	435	2011-14
Nate Chapman	425	1980-82
8. Leo Garcia	404	1987-88, '90-91
Mike Robertson	356	1994-96, '99
10. Olmedo Saenz	350	1994-96

STOLEN BASES

PLAYER	NO.	YEARS
1. Otis Nixon	133	1981-82
Tike Redman	103	2000-03, '09
3. Chad Hermansen	79	1998-2002
4. Lenny Harris	75	1987-88
5. Ted Wilborn	74	1980-81, '85
6. Leo Garcia	73	1987-88, '90-91
Nate Chapman	73	1980-82
8. Eric Farris	70	2010-12
9. Scottie Earl	69	1985-86, '88
Skeeter Barnes	69	1979, '88-90

DOUBLES				
PLAYER	NO.	YEARS		
 Joey Wendle 	102	2015-17		
Skeeter Barnes	94	1979, '88-90		
Caleb Gindl	91	2011-14		
4. Chad Hermansen	89	1998-2002		
Brad Nelson	85	2005-08		
Brendan Katin	83	2008-11		
Buck Showalter	78	1980-83		
8. Tim Laker	73	1998-2000		
Mat Gamel	71	2008-11		
Keith Lockhart	71	1989-91		

PLAYER 1. Tike Redman 2. Leo Garcia Ted Wilborn	TRIPLES NO. 32 26 26	YEARS 2000-03, '09 1987-88, '90-91 1980-81, '85
	32	
	26	
Ted Wilborn	26	1980-81, '85
Nate Chapman	26	1980-82
Joey Wendle	25	2015-17
Duane Walker	18	1978-79
Van Snider	17	1988-89
Jorge Mateo	16	2018
Doug Brady	16	1993, '95-97
Buck Showalter	16	1980-83

HOME RUNS

HOME RUNS					
PLAYER	NO.	YEARS			
 Chad Hermansen 	92	1998-2002			
Brendan Katin	80	2008-11			
3. Mike Robertson	57	1994-96, '99			
4. Renato Nuñez	56	2016-17			
Laynce Nix	54	2006-08			
Drew Denson	54	1993-94			
7. Mat Gamel	53	2008-11			
8. Mike Rivera	52	2005-07, '09, '11			
Brian Dayett	52	1980-82			
10. Joe Koshansky	50	2009-10			

RUNS BATTED IN

KUNS DATTED IN				
PLAYER	NO.	YEARS		
1. Chad Hermansen	286	1998-2002		
Brendan Katin	265	2008-11		
3. Skeeter Barnes	232	1979, '88-90		
4. Mat Gamel	216	2008-11		
Nate Chapman	216	1980-82		
6. Drew Denson	206	1993-94		
7. Buck Showalter	203	1980-83		
8. Brad Nelson	199	2005-08		
9. Olmedo Saenz	196	1994-96		
10. Erik Peterson	182	1981-84		



ALL-TIME PITCHING LEADERS

ALL-TIME PI	TCHIN	G LEADERS			
	WINS		INNINO	S PITC	HED
PLAYER	NO.	YEARS	PLAYER	NO.	YEARS
 Tim Dillard 	48	2007-14, '19	1. Tim Dillard	710.0	2007-14, '19
2. Keith Brown	35	1988-92	2. Keith Brown	552.2	1988-92
3. Rodney Bolton	31	1993-95	3. Brian Keyser	493.1	1993-97
4. Brian Keyser	30	1993-97	4. Sam Narron	450.2	2008-11
5. Chris Hammond	26	1989-90	5. Hugh Kemp	444.0	1987-89
6. Hugh Kemp	25 25	1987-89	6. Jamie Werly	417.0 363.0	1980-81, '83 1993-95
Jamie Werly 8. Sam Narron	24	1980-81, '83 2008-11	7. Rodney Bolton 8. Chase Wright	358.1	2009-11
Nelson Figueroa	24	2003-04	9. Charlie Mitchell	351.2	1988-91
10. James Baldwin	23	1993-96	10. Brian Denman	344.2	1985-86
,					
DI AMED	LOSSES	VEADC		ALLOW	
PLAYER 1. Keith Brown	NO.	YEARS	PLAYER	NO.	YEARS
2. Tim Dillard	38 33	1988-92	1. Tim Dillard 2. Sam Narron	398 272	2007-14, '19
3. Hugh Kemp	29	2007-14, '19 1987-89	3. Keith Brown	269	2008-11 1988-92
4. Sam Narron	25	2008-11	4. Hugh Kemp	268	1987-89
5. Ben Callahan	23	1982-84	5. Chase Wright	227	2009-11
6. Chase Wright	22	2009-11	6. Ben Callahan	214	1982-84
Bill Dawley	22	1978-79	7. Zach Jackson	204	2006-08
8. Zach Jackson	21	2006-08	8. Brian Denman	201	1985-86
Gino Minutelli	21	1990-92	9. Jamie Werly	181	1980-81, '83
Luis Vasquez	21	1989-91	10. James Baldwin	173	1993-96
Charlie Mitchell	21	1988-91	2		
	0.13750		HOME RU		
DI ANED	GAMES	VEADC	PLAYER	NO.	YEARS
PLAYER	NO.	YEARS	1. Tim Dillard	62	2007-14, '19
1. Tim Dillard	242 238	2007-14, '19	2. Sam Narron	54 46	2008-11
Joey Vierra Mitch Stetter	183	1990-92, '94-95 2005-08, '10-12	3. James Baldwin	46 43	1993-96 1987-89
4. Donovan Hand	169	2010-14	4. Hugh Kemp 5. Chase Wright	40	2009-11
5. Rich Sauveur	160	1996, '98-99	6. Tom Fordham	36	1996-97, '03
6. Keith Brown	153	1988-92	7. Matt Guerrier	35	2002-03
7. Jeff Gray	139	1987-89	8. Zach Jackson	34	2006-08
8. Milton Hill	138	1990-92	9. Charlie Mitchell	32	1988-91
9. Charlie Mitchell	137	1988-91	10. Nelson Figueroa	31	2003-04
10. Geoff Combe	120	1978-79	8		
	OTA DTO			ON BA	
DI AMED	STARTS	VEADC	PLAYER	NO.	YEARS
PLAYER	NO.	YEARS	1. Tim Dillard	233	2007-14, '19
Hugh Kemp Keith Brown	73 72	1987-89 1988-92	2. Hugh Kemp 3. Keith Brown	207 178	1987-89 1988-92
3. Tim Dillard	69	2007-14, '19	4. Jamie Werly	174	1980-81, '83
4. Sam Narron	68	2008-11	5. Luis Vasquez	172	1989-91
5. Chase Wright	64	2009-11	6. James Baldwin	167	1993-96
6. James Baldwin	56	1993-96	7. Bryan Kelly	166	1985-86
7. Nelson Figueroa	55	2003-04	8. Mike Bertotti	164	1995-97
Jamie Werly	55	1980-81, '83	Chris Hammond	159	1989-90
9. Luis Vasquez	54	1989-91	Lindsay Gulin	153	2007-09
10. Rodney Bolton	53	1993-95	•		
Gino Minutelli	53	1990-92		KEOUT	
	CANTEC		PLAYER	NO.	YEARS
DI ANED	SAVES	VEADC	1. Tim Dillard	437	2007-14, '19
PLAYER	NO.	YEARS	2. Jamie Werly	352	1980-81, '83
Mark Corey Chris Smith	46 43	2003-04 2009-10, '16	Keith Brown Lames Baldwin	333 321	1988-92
3. Rob Wooten	43 41	2012-14	4. James Baldwin 5. Chris Smith	296	1993-96 2009-10, '16-17
4. Dane Johnson	39	1994-95	Jack Armstrong	296	1988-89, '91
5. Geoff Combe	36	1978-79	7. Chris Hammond	291	1989-90
6. Jeff Grav	26	1987-89	8. Hugh Kemp	253	1987-89
7. Rich Sauveur	25	1996, '98-99	9. Nelson Figueroa	250	2003-04
Keith Brown	25	1988-92	10. Sam Narron	243	2008-11
9. Milton Hill	24	1990-92			
10. Jeff McCurry	23	1998			



SINGLE-SEASON BATTING LEADERS

SINGLE-SEA	SUN BA	TIINGL	<u>EADERS</u>		
BAT	TING AVER	AGE		TRIPLES	
PLAYER	AVG.	YEAR	PLAYER	NO.	YEAR
Bruce Fields	.368	1986	1. Jorge Mateo	16	2018
Darryl Brinkley	.355	1998	2. Duane Walker	15	1979
3. Scotti Madison	.341	1985	3. Ted Wilborn	14	1980
4. Taylor Green	.336	2011	4. Rich Thompson	13	2004
5. Matt Merullo	.332	1993	5. Gary Thurman	12	1994
6. Magglio Ordonez	.329	1997	Ray Durham	12	1994
7. Aramis Ramirez	.328	1999	Ted Wilborn	12	1981
Geronimo Berroa	.328	1992	Nate Chapman	12	1980
9. Jeff Abbott	.327	1997	Eddie Milner	12	1979
10. Jeff Abbott	.325	1996	10. Tike Redman	11	2000
	CAMEC			HOME BUN	c
DI ANED	GAMES	VEAD.		HOME RUN	
PLAYER	NO.	YEAR	PLAYER	NO.	YEAR
Skeeter Barnes	145	1979	1. Brian Dayett	34	1982
Gene Menees	145	1979	Steve Balboni	34	1980
Skeeter Barnes	144	1990	Matt Davidson	33	2019
Brian Dayett	144	1982	Craig Wilson	33	2000
Duane Walker	143	1979	Dan Pasqua	33	1984
Buck Showalter	142	1980	Renato Nuñez	32	2017
Paul Householder	142	1979	Chad Hermansen	32	1999
Keith Smith	141	1983	Patrick Wisdom	31	2019
Don Mattingly	141	1981	Drew Denson	30	1994
Steve Balboni	141	1980	10. Mat Gamel	28	2011
			Prince Fielder	28	2005
	AT-BATS		Chad Hermansen	28	1998
PLAYER	NO.	YEAR	oma Herminen	20	1,,,,
Norberto Martin	580	1993	RI.	NS BATTEL	IN
2. Joey Wendle	577	2015	PLAYER	NO.	YEAR
3. Ted Wilborn	553	1981	1. Steve Balboni	122	1980
	553	1979	2. Drew Denson	103	1994
Gene Menees					
5. Buck Showalter	550	1980	Drew Denson	103	1993
6. Skeeter Barnes	548	1990	4. Matt Davidson	101	2019
Don Mattingly	547	1981	Don Mattingly	98	1981
Duane Walker	545	1979	Chad Hermansen	97	1999
Kerry Valrie	544	1995	7. Mat Gamel	96	2011
Eric Farris	538	2011	Brian Dayett	96	1982
			Paul Householder	95	1979
F	UNS SCORE	D	9. Paul Householder 10. Brendan Katin	95 92	1979 2009
PLAYER F	RUNS SCORE NO.	D YEAR			
			10. Brendan Katin		2009
PLAYER	NO.	YEAR	10. Brendan Katin	92	2009
PLAYER 1. Ted Wilborn	NO. 106	YEAR 1981	10. Brendan Katin BA PLAYER	92 ASES ON BAI	2009 LLS
PLAYER 1. Ted Wilborn 2. Steve Balboni 3. Emil Brown	NO. 106 101	YEAR 1981 1980 1999	10. Brendan Katin BA PLAYER 1. Otis Nixon	92 ASES ON BAI NO. 110	2009 LLS YEAR 1981
PLAYER 1. Ted Wilborn 2. Steve Balboni 3. Emil Brown Duane Walker	NO. 106 101 97 97	YEAR 1981 1980 1999 1979	10. Brendan Katin BA PLAYER 1. Otis Nixon 2. Keith Smith	92 ASES ON BAI NO. 110 105	2009 LLS YEAR 1981 1984
PLAYER 1. Ted Wilborn 2. Steve Balboni 3. Emil Brown Duane Walker 5. Chris Truby	NO. 106 101 97 97 96	YEAR 1981 1980 1999 1979 2004	10. Brendan Katin BA PLAYER 1. Otis Nixon 2. Keith Smith 3. Dan Pasqua	92 ASES ON BAI NO. 110 105 95	2009 YEAR 1981 1984 1984
PLAYER 1. Ted Wilborn 2. Steve Balboni 3. Emil Brown Duane Walker 5. Chris Truby 6. Drew Denson	NO. 106 101 97 97 96 94	YEAR 1981 1980 1999 1979 2004 1994	10. Brendan Katin PLAYER 1. Otis Nixon 2. Keith Smith 3. Dan Pasqua 4. Keith Smith	92 ASES ON BAI NO. 110 105 95 92	2009 LLS YEAR 1981 1984 1984 1983
PLAYER 1. Ted Wilborn 2. Steve Balboni 3. Emil Brown Duane Walker 5. Chris Truby 6. Drew Denson Nate Chapman	NO. 106 101 97 97 96 94	YEAR 1981 1980 1999 1979 2004 1994 1980	10. Brendan Katin BA PLAYER 1. Otis Nixon 2. Keith Smith 3. Dan Pasqua 4. Keith Smith 5. Duane Walker	92 ASES ON BAI NO. 110 105 95 92 89	2009 YEAR 1981 1984 1984 1983 1979
PLAYER 1. Ted Wilborn 2. Steve Balboni 3. Emil Brown Duane Walker 5. Chris Truby 6. Drew Denson Nate Chapman 8. Paul Householder	NO. 106 101 97 97 96 94 94 93	YEAR 1981 1980 1999 1979 2004 1994 1980 1979	10. Brendan Katin BA PLAYER 1. Otis Nixon 2. Keith Smith 3. Dan Pasqua 4. Keith Smith 5. Duane Walker 6. Tommy Barrett	92 ASES ON BAI NO. 110 105 95 92 89 86	2009 LLS YEAR 1981 1984 1984 1983 1979 1984
PLAYER 1. Ted Wilborn 2. Steve Balboni 3. Emil Brown Duane Walker 5. Chris Truby 6. Drew Denson Nate Chapman 8. Paul Householder 9. Aramis Ramirez	NO. 106 101 97 97 96 94 94 93	YEAR 1981 1980 1999 1979 2004 1994 1980 1979 1999	10. Brendan Katin BA PLAYER 1. Otis Nixon 2. Keith Smith 3. Dan Pasqua 4. Keith Smith 5. Duane Walker 6. Tommy Barrett 7. Paul Householder	92 ASES ON BAI NO. 110 105 95 92 89 86 84	2009 LLS YEAR 1981 1984 1984 1983 1979 1984 1979
PLAYER 1. Ted Wilborn 2. Steve Balboni 3. Emil Brown Duane Walker 5. Chris Truby 6. Drew Denson Nate Chapman 8. Paul Householder	NO. 106 101 97 97 96 94 94 93	YEAR 1981 1980 1999 1979 2004 1994 1980 1979	10. Brendan Katin BA PLAYER 1. Otis Nixon 2. Keith Smith 3. Dan Pasqua 4. Keith Smith 5. Duane Walker 6. Tommy Barrett 7. Paul Householder 8. Steve Balboni	92 ASES ON BAI NO. 110 105 95 92 89 86 84 82	2009 LLS YEAR 1981 1984 1984 1983 1979 1984 1979 1980
PLAYER 1. Ted Wilborn 2. Steve Balboni 3. Emil Brown Duane Walker 5. Chris Truby 6. Drew Denson Nate Chapman 8. Paul Householder 9. Aramis Ramirez	NO. 106 101 97 97 96 94 94 93 92 91	YEAR 1981 1980 1999 1979 2004 1994 1980 1979 1999	10. Brendan Katin BA PLAYER 1. Otis Nixon 2. Keith Smith 3. Dan Pasqua 4. Keith Smith 5. Duane Walker 6. Tommy Barrett 7. Paul Householder 8. Steve Balboni 9. Brian Dayett	92 ASES ON BAI NO. 110 105 95 92 89 86 84 82 80	2009 **LLS** *YEAR** 1981 1984 1984 1983 1979 1984 1979 1980 1982
PLAYER 1. Ted Wilborn 2. Steve Balboni 3. Emil Brown Duane Walker 5. Chris Truby 6. Drew Denson Nate Chapman 8. Paul Householder 9. Aramis Ramirez 10. Andy Ibáñez	NO. 106 101 97 97 96 94 94 93 92 91	YEAR 1981 1980 1999 1979 2004 1994 1980 1979 1999 2019	10. Brendan Katin BA PLAYER 1. Otis Nixon 2. Keith Smith 3. Dan Pasqua 4. Keith Smith 5. Duane Walker 6. Tommy Barrett 7. Paul Householder 8. Steve Balboni	92 ASES ON BAI NO. 110 105 95 92 89 86 84 82	2009 LLS YEAR 1981 1984 1984 1983 1979 1984 1979 1980
PLAYER 1. Ted Wilborn 2. Steve Balboni 3. Emil Brown Duane Walker 5. Chris Truby 6. Drew Denson Nate Chapman 8. Paul Householder 9. Aramis Ramirez 10. Andy Ibáñez PLAYER	NO. 106 101 97 97 96 94 94 93 92 91 HITS	YEAR 1981 1980 1999 1979 2004 1994 1980 1979 1999 2019 YEAR	10. Brendan Katin PLAYER 1. Otis Nixon 2. Keith Smith 3. Dan Pasqua 4. Keith Smith 5. Duane Walker 6. Tommy Barrett 7. Paul Householder 8. Steve Balboni 9. Brian Dayett 10. Tim Knight	92 ASES ON BAI NO. 110 105 95 92 89 86 84 82 80 74	2009 LLS YEAR 1981 1984 1983 1979 1984 1979 1980 1982 1982
PLAYER 1. Ted Wilborn 2. Steve Balboni 3. Emil Brown Duane Walker 5. Chris Truby 6. Drew Denson Nate Chapman 8. Paul Householder 9. Aramis Ramirez 10. Andy Ibáñez PLAYER 1. Norberto Martin	NO. 106 101 97 97 96 94 94 93 92 91 HITS NO. 179	YEAR 1981 1980 1999 1979 2004 1994 1980 1999 2019 YEAR 1993	10. Brendan Katin BA PLAYER 1. Otis Nixon 2. Keith Smith 3. Dan Pasqua 4. Keith Smith 5. Duane Walker 6. Tommy Barrett 7. Paul Householder 8. Steve Balboni 9. Brian Dayett 10. Tim Knight	92 ASES ON BAI NO. 110 105 95 92 89 86 84 82 80 74 STRIKEOUT	2009 LLS YEAR 1981 1984 1984 1983 1979 1984 1979 1980 1982 1982 S
PLAYER 1. Ted Wilborn 2. Steve Balboni 3. Emil Brown Duane Walker 5. Chris Truby 6. Drew Denson Nate Chapman 8. Paul Householder 9. Aramis Ramirez 10. Andy Ibáñez PLAYER 1. Norberto Martin 2. Buck Showalter	NO. 106 101 97 97 96 94 94 93 92 91 HITS NO. 179 178	YEAR 1981 1980 1999 1979 2004 1994 1980 1979 1979 2019 YEAR 1993 1980	10. Brendan Katin BA PLAYER 1. Oris Nixon 2. Keith Smith 3. Dan Pasqua 4. Keith Smith 5. Duane Walker 6. Tommy Barrett 7. Paul Householder 8. Steve Balboni 9. Brian Dayett 10. Tim Knight	92 ASES ON BAI NO. 110 105 95 92 89 86 84 82 80 74 STRIKEOUT NO.	2009 LLS YEAR 1981 1984 1983 1979 1984 1979 1980 1982 1982 S YEAR
PLAYER 1. Ted Wilborn 2. Steve Balboni 3. Emil Brown Duane Walker 5. Chris Truby 6. Drew Denson Nate Chapman 8. Paul Householder 9. Aramis Ramirez 10. Andy Ibáñez PLAYER 1. Norberto Martin 2. Buck Showalter 3. Don Mattingly	NO. 106 101 97 97 96 94 94 93 92 91 HITS NO. 179 178 173	YEAR 1981 1980 1999 1979 2004 1994 1980 1979 2019 YEAR 1993 1980 1980	10. Brendan Katin BA PLAYER 1. Otis Nixon 2. Keith Smith 3. Dan Pasqua 4. Keith Smith 5. Duane Walker 6. Tommy Barrett 7. Paul Householder 8. Steve Balboni 9. Brian Dayett 10. Tim Knight PLAYER 1. Sheldon Neuse	92 ASES ON BAI NO. 110 105 95 92 89 86 84 82 80 74 STRIKEOUT NO. 172	2009 LLS YEAR 1981 1984 1984 1983 1979 1984 1979 1980 1982 1982 S YEAR 2018
PLAYER 1. Ted Wilborn 2. Steve Balboni 3. Emil Brown Duane Walker 5. Chris Truby 6. Drew Denson Nate Chapman 8. Paul Householder 9. Aramis Ramirez 10. Andy Ibáñez PLAYER 1. Norberto Martin 2. Buck Showalter 3. Don Mattingly 4. Magglio Ordonez	NO. 106 101 97 97 97 96 94 94 93 92 91 HITS NO. 179 178 173 172	YEAR 1981 1980 1999 1979 2004 1994 1980 1999 2019 YEAR 1993 1980 1981	10. Brendan Katin BA PLAYER 1. Otis Nixon 2. Keith Smith 3. Dan Pasqua 4. Keith Smith 5. Duane Walker 6. Tommy Barrett 7. Paul Householder 8. Steve Balboni 9. Brian Dayett 10. Tim Knight PLAYER 1. Sheldon Neuse 2. Joe Koshansky	92 ASES ON BAI NO. 110 105 95 92 89 86 84 82 80 74 STRIKEOUT NO. 172 166	2009 LLS YEAR 1981 1984 1983 1979 1980 1982 1982 S YEAR 2018 2009
PLAYER 1. Ted Wilborn 2. Steve Balboni 3. Emil Brown Duane Walker 5. Chris Truby 6. Drew Denson Nate Chapman 8. Paul Householder 9. Aramis Ramirez 10. Andy Ibáñez PLAYER 1. Norberto Martin 2. Buck Showalter 3. Don Mattingly 4. Magglio Ordonez 5. Joey Wendle	NO. 106 101 97 97 96 94 94 93 92 91 HITS NO. 179 178 173 172 167	YEAR 1981 1980 1999 1979 2004 1994 19980 1979 2019 YEAR 1993 1980 1981 1997 2015	10. Brendan Katin BA PLAYER 1. Otis Nixon 2. Keith Smith 3. Dan Pasqua 4. Keith Smith 5. Duane Walker 6. Tommy Barrett 7. Paul Householder 8. Steve Balboni 9. Brian Dayett 10. Tim Knight PLAYER 1. Sheldon Neuse 2. Joe Koshansky 3. Brendan Katin	92 ASES ON BAI NO. 110 105 95 92 89 86 84 82 80 74 STRIKEOUT NO. 172 166 164	2009 LLS YEAR 1981 1984 1984 1988 1979 1984 1979 1980 1982 1982 S YEAR 2018 2009
PLAYER 1. Ted Wilborn 2. Steve Balboni 3. Emil Brown Duane Walker 5. Chris Truby 6. Drew Denson Nate Chapman 8. Paul Householder 9. Aramis Ramirez 10. Andy Ibáñez PLAYER 1. Norberto Martin 2. Buck Showalter 3. Don Mattingly 4. Magglio Ordonez 5. Joey Wendle 6. Duane Walker	NO. 106 101 97 97 96 94 94 93 92 91 HITS NO. 179 178 173 172 167 165	YEAR 1981 1980 1999 1979 2004 1994 1980 1979 1979 2019 YEAR 1993 1980 1981 1997 2015	10. Brendan Katin PLAYER 1. Otis Nixon 2. Keith Smith 3. Dan Pasqua 4. Keith Smith 5. Duane Walker 6. Tommy Barrett 7. Paul Householder 8. Steve Balboni 9. Brian Dayett 10. Tim Knight PLAYER 1. Sheldon Neuse 2. Joe Koshansky 3. Brendan Katin 4. Steve Balboni	92 ASES ON BAI NO. 110 105 95 92 89 86 84 82 80 74 STRIKEOUT NO. 172 166 164 162	2009 LLS YEAR 1981 1984 1983 1979 1984 1979 1980 1982 S YEAR 2018 2009 2009
PLAYER 1. Ted Wilborn 2. Steve Balboni 3. Emil Brown Duane Walker 5. Chris Truby 6. Drew Denson Nate Chapman 8. Paul Householder 9. Aramis Ramirez 10. Andy Ibáñez PLAYER 1. Norberto Martin 2. Buck Showalter 3. Don Mattingly 4. Magglio Ordonez 5. Joey Wendle 6. Duane Walker 7. Gene Menees	NO. 106 101 97 97 96 94 94 93 92 91 HITS NO. 179 178 173 172 167 165 164	YEAR 1981 1980 1999 1979 2004 1994 1980 1999 2019 YEAR 1993 1980 1981 1997 2015 1979	10. Brendan Katin BA PLAYER 1. Otis Nixon 2. Keith Smith 3. Dan Pasqua 4. Keith Smith 5. Duane Walker 6. Tommy Barrett 7. Paul Householder 8. Steve Balboni 9. Brian Dayett 10. Tim Knight PLAYER 1. Sheldon Neuse 2. Joe Koshansky 3. Brendan Katin 4. Steve Balboni 5. Chad Hermansen	92 ASES ON BAI NO. 110 105 95 92 89 86 84 82 87 74 STRIKEOUT NO. 172 166 164 162 154	2009 LLS YEAR 1981 1984 1984 1989 1989 1980 1982 1982 S YEAR 2018 2009 1980 2001
PLAYER 1. Ted Wilborn 2. Steve Balboni 3. Emil Brown Duane Walker 5. Chris Truby 6. Drew Denson Nate Chapman 8. Paul Householder 9. Aramis Ramirez 10. Andy Ibáñez PLAYER 1. Norberto Martin 2. Buck Showalter 3. Don Mattingly 4. Magglio Ordonez 5. Joey Wendle 6. Duane Walker 7. Gene Menees 8. Ted Wilborn	NO. 106 101 97 97 96 94 94 93 92 91 HITS NO. 179 178 173 172 167 165 164 163	YEAR 1981 1980 1999 1979 2004 1994 19980 1979 2019 YEAR 1993 1980 1981 1997 2015 1979 1979 1979 1979	10. Brendan Katin BA PLAYER 1. Otis Nixon 2. Keith Smith 3. Dan Pasqua 4. Keith Smith 5. Duane Walker 6. Tommy Barrett 7. Paul Householder 8. Steve Balboni 9. Brian Dayett 10. Tim Knight PLAYER 1. Sheldon Neuse 2. Joe Koshansky 3. Brendan Katin 4. Steve Balboni 5. Chad Hermansen 6. Chad Hermansen	92 ASES ON BAI NO. 110 105 95 92 89 86 84 82 80 74 STRIKEOUT NO. 172 166 164 162 154 152	2009 LLS YEAR 1981 1984 1983 1979 1984 1979 1980 1982 S YEAR 2018 2009 1980 2001 1998
PLAYER 1. Ted Wilborn 2. Steve Balboni 3. Emil Brown Duane Walker 5. Chris Truby 6. Drew Denson Nate Chapman 8. Paul Householder 9. Aramis Ramirez 10. Andy Ibáñez PLAYER 1. Norberto Martin 2. Buck Showalter 3. Don Mattingly 4. Magglio Ordonez 5. Joey Wendle 6. Duane Walker 7. Gene Menees 8. Ted Wilborn 9. Tommy Barrett	NO. 106 101 97 97 96 94 94 93 92 91 HITS NO. 179 178 173 172 167 165 164 163 157	YEAR 1981 1980 1999 1979 2004 1994 1980 1999 2019 YEAR 1993 1980 1981 1997 2015 1979	BAPPLAYER 1. Otis Nixon 2. Keith Smith 3. Dan Pasqua 4. Keith Smith 5. Duane Walker 6. Tommy Barrett 7. Paul Householder 8. Steve Balboni 9. Brian Dayett 10. Tim Knight PLAYER 1. Sheldon Neuse 2. Joe Koshansky 3. Brendan Katin 4. Steve Balboni 5. Chad Hermansen 6. Chad Hermansen	92 ASES ON BAI NO. 110 105 95 92 89 86 84 82 80 74 STRIKEOUT NO. 172 166 164 162 154 152 155	2009 LLS YEAR 1981 1984 1984 1984 1989 1979 1980 1982 1982 S YEAR 2018 2009 2009 1980 2001 1998 2010
PLAYER 1. Ted Wilborn 2. Steve Balboni 3. Emil Brown Duane Walker 5. Chris Truby 6. Drew Denson Nate Chapman 8. Paul Householder 9. Aramis Ramirez 10. Andy Ibáñez PLAYER 1. Norberto Martin 2. Buck Showalter 3. Don Mattingly 4. Magglio Ordonez 5. Joey Wendle 6. Duane Walker 7. Gene Menees 8. Ted Wilborn	NO. 106 101 97 97 96 94 94 93 92 91 HITS NO. 179 178 173 172 167 165 164 163	YEAR 1981 1980 1999 1979 2004 1994 19980 1979 2019 YEAR 1993 1980 1981 1997 2015 1979 1979 1979 1979	BAPPLAYER 1. Otis Nixon 2. Keith Smith 3. Dan Pasqua 4. Keith Smith 5. Duane Walker 6. Tommy Barrett 7. Paul Householder 8. Steve Balboni 9. Brian Dayett 10. Tim Knight PLAYER 1. Sheldon Neuse 2. Joe Koshansky 3. Brendan Katin 4. Steve Balboni 5. Chad Hermansen 6. Chad Hermansen	92 ASES ON BAI NO. 110 105 95 92 89 86 84 82 80 74 STRIKEOUT NO. 172 166 164 162 154 152	2009 LLS YEAR 1981 1984 1983 1979 1984 1979 1980 1982 S YEAR 2018 2009 1980 2001 1998
PLAYER 1. Ted Wilborn 2. Steve Balboni 3. Emil Brown Duane Walker 5. Chris Truby 6. Drew Denson Nate Chapman 8. Paul Householder 9. Aramis Ramirez 10. Andy Ibáñez PLAYER 1. Norberto Martin 2. Buck Showalter 3. Don Mattingly 4. Magglio Ordonez 5. Joey Wendle 6. Duane Walker 7. Gene Menees 8. Ted Wilborn 9. Tommy Barrett	NO. 106 101 97 97 96 94 94 93 92 91 HITS NO. 179 178 173 172 167 165 164 163 157 157	YEAR 1981 1980 1999 1979 2004 1994 1980 1979 1979 2019 YEAR 1993 1980 1981 1997 2015 1981 1997 1979 1979 1979	10. Brendan Katin BA PLAYER 1. Otis Nixon 2. Keith Smith 3. Dan Pasqua 4. Keith Smith 5. Duane Walker 6. Tommy Barrett 7. Paul Householder 8. Steve Balboni 9. Brian Dayett 10. Tim Knight PLAYER 1. Sheldon Neuse 2. Joe Koshansky 3. Brendan Katin 4. Steve Balboni 5. Chad Hermansen 6. Chad Hermansen	92 ASES ON BAI NO. 110 105 95 92 89 86 84 82 80 74 STRIKEOUT NO. 172 166 164 162 154 152 155	2009 LLS YEAR 1981 1984 1984 1984 1989 1979 1980 1982 1982 S YEAR 2018 2009 2009 1980 2001 1998 2010
PLAYER 1. Ted Wilborn 2. Steve Balboni 3. Emil Brown Duane Walker 5. Chris Truby 6. Drew Denson Nate Chapman 8. Paul Householder 9. Aramis Ramirez 10. Andy Ibáñez PLAYER 1. Norberto Martin 2. Buck Showalter 3. Don Mattingly 4. Magglio Ordonez 5. Joey Wendle 6. Duane Walker 7. Gene Menees 8. Ted Wilborn 9. Tommy Barrett	NO. 106 101 97 97 96 94 94 93 92 91 HITS NO. 179 178 173 172 167 165 164 163 157	YEAR 1981 1980 1999 1979 2004 1994 1980 1979 1979 2019 YEAR 1993 1980 1981 1997 2015 1981 1997 1979 1979 1979	BAPPLAYER 1. Otis Nixon 2. Keith Smith 3. Dan Pasqua 4. Keith Smith 5. Duane Walker 6. Tommy Barrett 7. Paul Householder 8. Steve Balboni 9. Brian Dayett 10. Tim Knight PLAYER 1. Sheldon Neuse 2. Joe Koshansky 3. Brendan Katin 4. Steve Balboni 5. Chad Hermansen 1. Och Hormansen 1. Och Hormanse	92 ASES ON BAI NO. 110 105 95 92 89 86 84 82 80 74 STRIKEOUT NO. 172 166 164 162 154 152 151	2009 LLS YEAR 1981 1984 1984 1983 1979 1984 1979 1980 1982 S YEAR 2018 2009 1980 2009 1980 2001 1998 2010 2019
PLAYER 1. Ted Wilborn 2. Steve Balboni 3. Emil Brown Duane Walker 5. Chris Truby 6. Drew Denson Nate Chapman 8. Paul Householder 9. Aramis Ramirez 10. Andy Ibáñez PLAYER 1. Norberto Martin 2. Buck Showalter 3. Don Mattingly 4. Magglio Ordonez 5. Joey Wendle 6. Duane Walker 7. Gene Menees 8. Ted Wilborn 9. Tommy Barrett	NO. 106 101 97 97 96 94 94 93 92 91 HITS NO. 179 178 173 172 167 165 164 163 157 157	YEAR 1981 1980 1999 1979 2004 1994 1980 1979 1979 2019 YEAR 1993 1980 1981 1997 2015 1981 1997 1979 1979 1979	10. Brendan Katin PLAYER 1. Oris Nixon 2. Keith Smith 3. Dan Pasqua 4. Keith Smith 5. Duane Walker 6. Tommy Barrett 7. Paul Householder 8. Steve Balboni 9. Brian Dayett 10. Tim Knight PLAYER 1. Sheldon Neuse 2. Joe Koshansky 3. Brendan Katin 4. Steve Balboni 5. Chad Hermansen Joe Koshansky 8. Matt Davidson 9. Dan Pasqua T-9. Zach Green	92 ASES ON BAI NO. 110 105 95 92 89 86 84 82 80 74 STRIKEOUT NO. 172 166 164 162 154 152 151 148 148	2009 LLS YEAR 1981 1984 1988 1979 1980 1982 1982 S YEAR 2018 2009 1980 2000 1998 2010 2019 1984 2021
PLAYER 1. Ted Wilborn 2. Steve Balboni 3. Emil Brown Duane Walker 5. Chris Truby 6. Drew Denson Nate Chapman 8. Paul Householder 9. Aramis Ramirez 10. Andy Ibáñez PLAYER 1. Norberto Martin 2. Buck Showalter 3. Don Mattingly 4. Magglio Ordonez 5. Joey Wendle 6. Duane Walker 7. Gene Menees 8. Ted Wilborn 9. Tommy Barrett Steve Balboni	NO. 106 101 97 97 96 94 94 93 92 91 HITS NO. 179 178 173 172 167 165 164 163 157 157 DOUBLES	YEAR 1981 1980 1999 1979 2004 1994 19980 1979 2019 YEAR 1993 1980 1981 1997 1979 1979 1981 1984 1980 YEAR	10. Brendan Katin PLAYER 1. Oris Nixon 2. Keith Smith 3. Dan Pasqua 4. Keith Smith 5. Duane Walker 6. Tommy Barrett 7. Paul Householder 8. Steve Balboni 9. Brian Dayett 10. Tim Knight PLAYER 1. Sheldon Neuse 2. Joe Koshansky 3. Brendan Katin 4. Steve Balboni 5. Chad Hermansen Joe Koshansky 8. Matt Davidson 9. Dan Pasqua T-9. Zach Green	92 ASES ON BAI NO. 110 105 95 92 89 86 84 82 80 74 STRIKEOUT NO. 172 166 164 162 154 152 151 148 148	2009 LLS YEAR 1981 1984 1988 1979 1980 1982 1982 S YEAR 2018 2009 1980 2000 1998 2010 2019 1984 2021
PLAYER 1. Ted Wilborn 2. Steve Balboni 3. Emil Brown Duane Walker 5. Chris Truby 6. Drew Denson Nate Chapman 8. Paul Householder 9. Aramis Ramirez 10. Andy Ibáñez PLAYER 1. Norberto Martin 2. Buck Showalter 3. Don Mattingly 4. Magglio Ordonez 5. Joey Wendle 6. Duane Walker 7. Gene Menees 8. Ted Wilborn 9. Tommy Barrett Steve Balboni PLAYER 1. Joey Wendle	NO. 106 106 101 97 97 96 94 94 93 92 91 HITS NO. 179 178 173 172 167 165 164 163 157 157 DOUBLES NO. 42	YEAR 1981 1980 1999 1979 2004 1994 1980 1979 2019 YEAR 1993 1980 1981 1981 1997 2015 1979 1979 1979 1979 1979 1979 1979 19	10. Brendan Katin PLAYER 1. Oris Nixon 2. Keith Smith 3. Dan Pasqua 4. Keith Smith 5. Duane Walker 6. Tommy Barrett 7. Paul Householder 8. Steve Balboni 9. Brian Dayett 10. Tim Knight PLAYER 1. Sheldon Neuse 2. Joe Koshansky 3. Brendan Katin 4. Steve Balboni 5. Chad Hermansen Joe Koshansky 8. Matt Davidson 9. Dan Pasqua T-9. Zach Green	92 ASES ON BAI NO. 110 105 95 92 89 86 84 82 80 74 STRIKEOUT NO. 172 166 164 162 154 152 152 151 148 148 TOLEN BAS	2009 LLS YEAR 1981 1984 1983 1979 1980 1982 1982 S YEAR 2018 2009 1980 2001 1998 2010 2019 1984 2021 ES
PLAYER 1. Ted Wilborn 2. Steve Balboni 3. Emil Brown Duane Walker 5. Chris Truby 6. Drew Denson Nate Chapman 8. Paul Householder 9. Aramis Ramirez 10. Andy Ibáñez PLAYER 1. Norberto Martin 2. Buck Showalter 3. Don Mattingly 4. Magglio Ordonez 5. Joey Wendle 6. Duane Walker 7. Gene Menees 8. Ted Wilborn 9. Tommy Barrett Steve Balboni PLAYER 1. Joey Wendle 2. Chris Truby	NO. 106 101 97 97 96 94 94 93 92 91 HITS NO. 179 178 173 172 167 165 164 163 157 DOUBLES NO.	YEAR 1981 1980 1999 1979 2004 1994 1980 1979 1979 1999 2019 YEAR 1993 1980 1981 1997 2015 1979 1979 1981 1984 1980 YEAR 2015 2004	10. Brendan Katin BA PLAYER 1. Otis Nixon 2. Keith Smith 3. Dan Pasqua 4. Keith Smith 5. Duane Walker 6. Tommy Barrett 7. Paul Householder 8. Steve Balboni 9. Brian Dayett 10. Tim Knight PLAYER 1. Sheldon Neuse 2. Joe Koshansky 3. Brendan Katin 4. Steve Balboni 5. Chad Hermansen 6. Chad Hermansen 6. Chad Hermansen Joe Koshansky 8. Matt Davidson 9. Dan Pasqua T-9. Zach Green	92 ASES ON BAI NO. 110 105 95 92 89 86 84 82 80 74 STRIKEOUT NO. 172 166 164 162 154 152 151 148 148	2009 LLS YEAR 1981 1984 1984 1984 1979 1980 1982 S YEAR 2018 2009 2009 1980 2001 1998 2010 2019 1984 2021 ES YEAR
PLAYER 1. Ted Wilborn 2. Steve Balboni 3. Emil Brown Duane Walker 5. Chris Truby 6. Drew Denson Nate Chapman 8. Paul Householder 9. Aramis Ramirez 10. Andy Ibáñez PLAYER 1. Norberto Martin 2. Buck Showalter 3. Don Mattingly 4. Magglio Ordonez 5. Joey Wendle 6. Duane Walker 7. Gene Menees 8. Ted Wilborn 9. Tommy Barrett Steve Balboni PLAYER 1. Joey Wendle 2. Chris Truby 3. Skeeter Barnes	NO. 106 101 97 96 94 94 93 92 91 HITS NO. 179 178 173 172 167 165 164 163 157 DOUBLES NO. 42 41 39	YEAR 1981 1980 1999 1979 2004 1994 19980 1979 2019 YEAR 1993 1980 1981 1997 1979 1979 1979 1979 1979 1979	10. Brendan Katin BA PLAYER 1. Oris Nixon 2. Keith Smith 3. Dan Pasqua 4. Keith Smith 5. Duane Walker 6. Tommy Barrett 7. Paul Householder 8. Steve Balboni 9. Brian Dayett 10. Tim Knight PLAYER 1. Sheldon Neuse 2. Joe Koshansky 3. Brendan Katin 4. Steve Balboni 5. Chad Hermansen Joe Koshansky 8. Matt Davidson 9. Dan Pasqua T-9. Zach Green	92 ASES ON BAI NO. 110 105 95 92 89 86 84 82 80 74 STRIKEOUT NO. 172 166 164 162 154 152 151 148 148 TOLEN BAS. NO. 72	2009 LLS YEAR 1981 1984 1983 1979 1980 1982 S YEAR 2018 2009 1980 2001 1998 2010 2019 1984 2021 ES YEAR 1981
PLAYER 1. Ted Wilborn 2. Steve Balboni 3. Emil Brown Duane Walker 5. Chris Truby 6. Drew Denson Nate Chapman 8. Paul Householder 9. Aramis Ramirez 10. Andy Ibáñez PLAYER 1. Norberto Martin 2. Buck Showalter 3. Don Mattingly 4. Magglio Ordonez 5. Joey Wendle 6. Duane Walker 7. Gene Menees 8. Ted Wilborn 9. Tommy Barrett Steve Balboni PLAYER 1. Joey Wendle 2. Chris Truby 3. Skeeter Barnes 4. Pat Tabler	NO. 106 101 97 97 96 94 94 93 92 91 HITS NO. 179 178 173 172 167 165 164 163 157 157 DOUBLES NO. 42 41 39 38	YEAR 1981 1980 1999 1979 2004 1994 1980 1999 2019 YEAR 1993 1980 1997 2015 1979 1979 1981 1981 1987 1984 1980 YEAR 2015 2004 1988	BAPPLAYER 1. Otis Nixon 2. Keith Smith 3. Dan Pasqua 4. Keith Smith 5. Duane Walker 6. Tommy Barrett 7. Paul Householder 8. Steve Balboni 9. Brian Dayett 10. Tim Knight PLAYER 1. Sheldon Neuse 2. Joe Koshansky 3. Brendan Katin 4. Steve Balboni 5. Chad Hermansen 6. Chad Hermansen 1. Sheldon Neuse 1. Sheldon Neuse 2. Joe Koshansky 3. Brendan Katin 4. Steve Balboni 5. Chad Hermansen 1. Otad Hermansen 1. Otad Hermansen 2. Otad Hermansen 3. Otad Hermansen 4. Steve Balboni 5. Chad Hermansen 6. Chad Hermansen 7. Otad Hermansen 8. Matt Davidson 9. Dan Pasqua 1. Otad Green SYPLAYER 1. Otis Nixon 2. Otis Nixon	92 ASES ON BAI NO. 110 105 95 92 89 86 84 82 80 74 STRIKEOUT NO. 172 166 164 162 154 152 151 148 148 TOLEN BAS NO. 72 61	2009 LLS YEAR 1981 1984 1984 1984 1979 1980 1982 1982 S YEAR 2018 2009 1980 2009 1980 2001 1998 2010 2019 1980 2010 2019 1980 2020 1980 2020 2020 208 208 208 208 208 208 208
PLAYER 1. Ted Wilborn 2. Steve Balboni 3. Emil Brown Duane Walker 5. Chris Truby 6. Drew Denson Nate Chapman 8. Paul Householder 9. Aramis Ramirez 10. Andy Ibáñez PLAYER 1. Norberto Martin 2. Buck Showalter 3. Don Mattingly 4. Magglio Ordonez 5. Joey Wendle 6. Duane Walker 7. Gene Menees 8. Ted Wilborn 9. Tommy Barrett Steve Balboni PLAYER 1. Joey Wendle 2. Chris Truby 3. Skeeter Barnes 4. Pat Tabler 5. Taylor Green	NO. 106 101 97 97 96 94 94 93 92 91 HITS NO. 179 178 173 172 167 165 164 163 157 DOUBLES NO. 42 41 39 38 36	YEAR 1981 1980 1999 1979 2004 1994 1998 1980 1979 2019 YEAR 1993 1980 1981 1997 2015 1979 1981 1984 1980 YEAR 2015 2004 1980 YEAR 2015 2004 1989 1980	10. Brendan Katin BA PLAYER 1. Otis Nixon 2. Keith Smith 3. Dan Pasqua 4. Keith Smith 5. Duane Walker 6. Tommy Barrett 7. Paul Householder 8. Steve Balboni 9. Brian Dayett 10. Tim Knight PLAYER 1. Sheldon Neuse 2. Joe Koshansky 3. Brendan Katin 4. Steve Balboni 5. Chad Hermansen 6. Chad Hermansen 10e Koshansky 8. Matt Davidson 9. Dan Pasqua T-9. Zach Green SPLAYER 1. Otis Nixon 2. Otis Nixon 3. Tommy Barrett	92 ASES ON BAI NO. 110 105 95 92 89 86 84 82 87 74 STRIKEOUT NO. 172 166 164 162 154 152 151 148 148 TOLEN BAS NO. 72 61 53	2009 LLS YEAR 1981 1984 1984 1989 1979 1980 1982 S YEAR 2018 2009 2009 1980 2001 1998 2010 2019 1984 2021 ES YEAR 1981 1984
PLAYER 1. Ted Wilborn 2. Steve Balboni 3. Emil Brown Duane Walker 5. Chris Truby 6. Drew Denson Nate Chapman 8. Paul Householder 9. Aramis Ramirez 10. Andy Ibáñez PLAYER 1. Norberto Martin 2. Buck Showalter 3. Don Mattingly 4. Magglio Ordonez 5. Joey Wendle 6. Duane Walker 7. Gene Menees 8. Ted Wilborn 9. Tommy Barrett Steve Balboni PLAYER 1. Joey Wendle 2. Chris Truby 3. Skeeter Barnes 4. Pat Tabler 5. Taylor Green Brad Nelson	NO. 106 101 97 96 94 94 93 92 91 HITS NO. 179 178 173 172 167 165 164 163 157 DOUBLES NO. 42 41 39 38 36 36 36	YEAR 1981 1980 1999 1979 2004 1994 19980 1979 2019 YEAR 1993 1980 1981 1981 1997 1979 1979 1979 1979 1979	10. Brendan Katin BA PLAYER 1. Otis Nixon 2. Keith Smith 3. Dan Pasqua 4. Keith Smith 5. Duane Walker 6. Tommy Barrett 7. Paul Householder 8. Steve Balboni 9. Brian Dayett 10. Tim Knight PLAYER 1. Sheldon Neuse 2. Joe Koshansky 3. Brendan Katin 4. Steve Balboni 5. Chad Hermansen 1. Chad Hermansen	92 ASES ON BAI NO. 110 105 95 92 89 86 84 82 80 74 STRIKEOUT NO. 172 166 164 162 152 152 151 148 148 TOLEN BAS. NO. 72 2 61 53 46	2009 LLS YEAR 1981 1984 1983 1979 1980 1982 S YEAR 2018 2009 1980 20001 1998 2010 2019 1984 2021 ES YEAR 1983 1984 2021
PLAYER 1. Ted Wilborn 2. Steve Balboni 3. Emil Brown Duane Walker 5. Chris Truby 6. Drew Denson Nate Chapman 8. Paul Householder 9. Aramis Ramirez 10. Andy Ibáñez PLAYER 1. Norberto Martin 2. Buck Showalter 3. Don Mattingly 4. Magglio Ordonez 5. Joey Wendle 6. Duane Walker 7. Gene Menees 8. Ted Wilborn 9. Tommy Barrett Steve Balboni PLAYER 1. Joey Wendle 2. Chris Truby 3. Skeeter Barnes 4. Pat Tabler 5. Taylor Green Brad Nelson Drew Denson	NO. 106 101 97 97 96 94 94 93 92 91 HITS NO. 179 178 165 164 163 157 157 DOUBLES NO. 42 41 39 38 36 36 36 36	YEAR 1981 1980 1999 1979 2004 1994 1980 1999 2019 YEAR 1993 1980 1981 1997 2015 2015 204 YEAR 2015 2004 1984 1980 YEAR 2015 2004 1989 2011 2008 1980 2011 2008	BAPPLAYER 1. Otis Nixon 2. Keith Smith 3. Dan Pasqua 4. Keith Smith 5. Duane Walker 6. Tommy Barrett 7. Paul Householder 8. Steve Balboni 9. Brian Dayett 10. Tim Knight PLAYER 1. Sheldon Neuse 2. Joe Koshansky 3. Brendan Katin 4. Steve Balboni 5. Chad Hermansen 6. Chad Hermansen 1. Sheldon Neuse 2. Joe Koshansky 3. Brendan Katin 4. Steve Balboni 5. Chad Hermansen 7. Chad Hermansen 9. Dan Pasqua 7. Dan Pasqua 7. Zach Green SPLAYER 1. Otis Nixon 2. Otis Nixon 3. Tommy Barrett 4. Nate Chapman Duane Walker	92 ASES ON BAI NO. 110 105 95 92 89 86 84 82 80 74 STRIKEOUT NO. 172 166 164 162 154 152 151 148 148 TOLEN BAS. NO. 72 61 53 46 46	2009 LLS YEAR 1981 1984 1984 1984 1979 1980 1982 S YEAR 2018 2009 2009 1980 2001 1998 2010 2019 1988 2010 2021 ES YEAR 1981 1984 1984
PLAYER 1. Ted Wilborn 2. Steve Balboni 3. Emil Brown Duane Walker 5. Chris Truby 6. Drew Denson Nate Chapman 8. Paul Householder 9. Aramis Ramirez 10. Andy Ibáñez PLAYER 1. Norberto Martin 2. Buck Showalter 3. Don Mattingly 4. Magglio Ordonez 5. Joey Wendle 6. Duane Walker 7. Gene Menees 8. Ted Wilborn 9. Tommy Barrett Steve Balboni PLAYER 1. Joey Wendle 2. Chris Truby 3. Skeeter Barnes 4. Pat Tabler 5. Taylor Green Brad Nelson Drew Denson 8. Aramis Ramirez	NO. 106 101 97 96 94 94 93 92 91 HITS NO. 179 178 173 172 167 165 164 163 157 DOUBLES NO. 42 41 39 38 36 36 36 35 5	YEAR 1981 1980 1999 1979 2004 1994 19980 1979 2019 YEAR 1993 1980 1981 1997 1979 1979 1979 1979 1979 1981 1984 1980 YEAR 2015 2004 1988 1980 2011 2008 1989 1980 2011 2008 1999	10. Brendan Katin BA PLAYER 1. Otis Nixon 2. Keith Smith 3. Dan Pasqua 4. Keith Smith 5. Duane Walker 6. Tommy Barrett 7. Paul Householder 8. Steve Balboni 9. Brian Dayett 10. Tim Knight PLAYER 1. Sheldon Neuse 2. Joe Koshansky 3. Brendan Katin 4. Steve Balboni 5. Chad Hermansen 10e Koshansky 8. Matt Davidson 9. Dan Pasqua T-9. Zach Green SPLAYER 1. Otis Nixon 2. Otis Nixon 2. Otis Nixon 3. Tommy Barrett 4. Nate Chapman Duane Walker 6. Lenny Harris	92 ASES ON BAI NO. 110 105 95 92 89 86 84 82 80 74 STRIKEOUT NO. 172 166 164 162 154 152 151 148 148 TOLEN BAS. NO. 72 61 53 46 46 46 45	2009 LLS YEAR 1981 1984 1984 1983 1979 1984 1979 1980 1982 S YEAR 2018 2009 2009 1980 2001 1998 2010 2019 1984 2021 ES YEAR 1984 1980 1982
PLAYER 1. Ted Wilborn 2. Steve Balboni 3. Emil Brown Duane Walker 5. Chris Truby 6. Drew Denson Nate Chapman 8. Paul Householder 9. Aramis Ramirez 10. Andy Ibáñez PLAYER 1. Norberto Martin 2. Buck Showalter 3. Don Mattingly 4. Magglio Ordonez 5. Joey Wendle 6. Duane Walker 7. Gene Menees 8. Ted Wilborn 9. Tommy Barrett Steve Balboni PLAYER 1. Joey Wendle 2. Chris Truby 3. Skeeter Barnes 4. Pat Tabler 5. Taylor Green Brad Nelson Drew Denson 8. Aramis Ramirez Darryl Brinkley	NO. 106 106 101 97 96 94 94 93 92 91 HITS NO. 179 178 173 172 167 165 164 163 157 157 DOUBLES NO. 42 41 39 38 36 36 36 36 35 35 35	YEAR 1981 1980 1999 1979 2004 1994 19980 1979 2019 YEAR 1993 1980 1981 1987 1979 1979 1979 1979 1979 1979	BAPPLAYER 1. Otis Nixon 2. Keith Smith 3. Dan Pasqua 4. Keith Smith 5. Duane Walker 6. Tommy Barrett 7. Paul Householder 8. Steve Balboni 9. Brian Dayett 10. Tim Knight PLAYER 1. Sheldon Neuse 2. Joe Koshansky 3. Brendan Katin 4. Steve Balboni 5. Chad Hermansen 6. Chad Hermansen Ioe Koshansky 8. Matt Davidson 9. Dan Pasqua T-9. Zach Green SPLAYER 1. Otis Nixon 2. Otis Nixon 3. Tommy Barrett 4. Nate Chapman Duane Walker 6. Lenny Harris 7. Ted Wilborn	92 ASES ON BAI NO. 110 105 95 92 89 86 84 82 80 74 STRIKEOUT NO. 172 166 164 162 152 152 151 148 148 TOLEN BAS NO. 72 261 53 46 46 46 45 43	2009 LLS YEAR 1981 1984 1983 1979 1980 1982 S YEAR 2018 2009 1980 2001 1998 2010 2019 1984 2021 ES YEAR 1981 1982
PLAYER 1. Ted Wilborn 2. Steve Balboni 3. Emil Brown Duane Walker 5. Chris Truby 6. Drew Denson Nate Chapman 8. Paul Householder 9. Aramis Ramirez 10. Andy Ibáñez PLAYER 1. Norberto Martin 2. Buck Showalter 3. Don Mattingly 4. Magglio Ordonez 5. Joey Wendle 6. Duane Walker 7. Gene Menees 8. Ted Wilborn 9. Tommy Barrett Steve Balboni PLAYER 1. Joey Wendle 2. Chris Truby 3. Skeeter Barnes 4. Pat Tabler 5. Taylor Green Brad Nelson Drew Denson 8. Aramis Ramirez Darryl Brinkley Jeff Abbott	NO. 106 101 97 97 96 94 94 93 92 91 HITS NO. 179 178 175 165 164 163 157 157 DOUBLES NO. 42 41 39 38 36 36 35 35 35 35	YEAR 1981 1980 1999 1979 2004 1994 1994 1998 1999 2019 YEAR 1993 1980 1981 1997 1999 1981 1984 1980 YEAR 2015 1979 1981 1984 1980 YEAR 2015 1979 1981 1980 YEAR 2015 1979 1981 1980 1980 1980 1980 1980 1980 1990 199	BAPPLAYER 1. Otis Nixon 2. Keith Smith 3. Dan Pasqua 4. Keith Smith 5. Duane Walker 6. Tommy Barrett 7. Paul Householder 8. Steve Balboni 9. Brian Dayett 10. Tim Knight PLAYER 1. Sheldon Neuse 2. Joe Koshansky 3. Brendan Katin 4. Steve Balboni 5. Chad Hermansen 6. Chad Hermansen 10. Chad Hermansen 10. Coshansky 8. Matt Davidson 9. Dan Pasqua T-9. Zach Green SPLAYER 1. Otis Nixon 2. Otis Nixon 2. Otis Nixon 3. Tommy Barrett 4. Nate Chapman Duane Walker 6. Lenny Harris 7. Ted Wilborn 8. Alcides Escobar	92 ASES ON BAI NO. 110 105 95 92 89 86 84 82 80 74 STRIKEOUT NO. 172 166 164 162 154 152 151 148 148 TOLEN BAS. NO. 72 61 53 46 46 45 43 42	2009 LLS YEAR 1981 1984 1984 1989 1979 1980 1982 S YEAR 2018 2009 2009 1980 2001 1998 2010 2019 1984 2021 ES YEAR 1981 1982 1984 1980 1979 1988 1981
PLAYER 1. Ted Wilborn 2. Steve Balboni 3. Emil Brown Duane Walker 5. Chris Truby 6. Drew Denson Nate Chapman 8. Paul Householder 9. Aramis Ramirez 10. Andy Ibáñez PLAYER 1. Norberto Martin 2. Buck Showalter 3. Don Mattingly 4. Magglio Ordonez 5. Joey Wendle 6. Duane Walker 7. Gene Menees 8. Ted Wilborn 9. Tommy Barrett Steve Balboni PLAYER 1. Joey Wendle 2. Chris Truby 3. Skeeter Barnes 4. Pat Tabler 5. Taylor Green Brad Nelson Drew Denson 8. Aramis Ramirez Darryl Brinkley	NO. 106 106 101 97 96 94 94 93 92 91 HITS NO. 179 178 173 172 167 165 164 163 157 157 DOUBLES NO. 42 41 39 38 36 36 36 36 35 35 35	YEAR 1981 1980 1999 1979 2004 1994 19980 1979 2019 YEAR 1993 1980 1981 1987 1979 1979 1979 1979 1979 1979	BAPPLAYER 1. Otis Nixon 2. Keith Smith 3. Dan Pasqua 4. Keith Smith 5. Duane Walker 6. Tommy Barrett 7. Paul Householder 8. Steve Balboni 9. Brian Dayett 10. Tim Knight PLAYER 1. Sheldon Neuse 2. Joe Koshansky 3. Brendan Katin 4. Steve Balboni 5. Chad Hermansen 10e Koshansky 8. Matt Davidson 9. Dan Pasqua 1-9. Zach Green SPLAYER 1. Otis Nixon 2. Otis Nixon 2. Otis Nixon 3. Tommy Barrett 4. Nate Chapman Duane Walker 6. Lenny Harris 7. Ted Wilborn 8. Alcides Escobar Tike Redman	92 ASES ON BAI NO. 110 1105 95 92 89 86 84 82 80 74 STRIKEOUT NO. 172 166 164 162 154 152 151 148 148 TOLEN BAS. NO. 72 61 53 46 46 46 45 43 42 42	2009 LLS YEAR 1981 1984 1984 1983 1979 1984 1979 1980 1982 S YEAR 2018 2009 2009 1980 2001 1998 2010 2019 1984 2021 ES YEAR 1981 1982 1980 1979 1980 1980 1979 1988
PLAYER 1. Ted Wilborn 2. Steve Balboni 3. Emil Brown Duane Walker 5. Chris Truby 6. Drew Denson Nate Chapman 8. Paul Householder 9. Aramis Ramirez 10. Andy Ibáñez PLAYER 1. Norberto Martin 2. Buck Showalter 3. Don Mattingly 4. Magglio Ordonez 5. Joey Wendle 6. Duane Walker 7. Gene Menees 8. Ted Wilborn 9. Tommy Barrett Steve Balboni PLAYER 1. Joey Wendle 2. Chris Truby 3. Skeeter Barnes 4. Pat Tabler 5. Taylor Green Brad Nelson Drew Denson 8. Aramis Ramirez Darryl Brinkley Jeff Abbott	NO. 106 101 97 97 96 94 94 93 92 91 HITS NO. 179 178 175 165 164 163 157 157 DOUBLES NO. 42 41 39 38 36 36 35 35 35 35	YEAR 1981 1980 1999 1979 2004 1994 1994 1998 1999 2019 YEAR 1993 1980 1981 1997 1999 1981 1984 1980 YEAR 2015 1979 1981 1984 1980 YEAR 2015 1979 1981 1980 YEAR 2015 1979 1981 1980 1980 1980 1980 1980 1990 199	BAPPLAYER 1. Otis Nixon 2. Keith Smith 3. Dan Pasqua 4. Keith Smith 5. Duane Walker 6. Tommy Barrett 7. Paul Householder 8. Steve Balboni 9. Brian Dayett 10. Tim Knight PLAYER 1. Sheldon Neuse 2. Joe Koshansky 3. Brendan Katin 4. Steve Balboni 5. Chad Hermansen 6. Chad Hermansen 1. Sheldon Neuse 1. Sheldon Neuse 2. Joe Koshansky 3. Brendan Katin 4. Steve Balboni 5. Chad Hermansen 7. Chad Hermansen 8. Matt Davidson 9. Dan Pasqua 1. Otis Nixon 9. Dan Pasqua 1. Otis Nixon 2. Otis Nixon 3. Tommy Barrett 4. Nate Chapman Duane Walker 6. Lenny Harris 7. Ted Wilborn 8. Alcides Escobar Tike Redman 10. Rich Thompson	92 ASES ON BAI NO. 110 105 95 92 89 86 84 82 80 74 STRIKEOUT NO. 172 166 164 162 154 152 151 148 148 TOLEN BAS NO. 72 61 53 46 46 46 46 46 43 42 42 41	2009 LLS YEAR 1981 1984 1984 1984 1979 1986 1982 1982 2009 2009 2009 1980 2001 1998 2010 2010 2010 2019 1980 2021 ES YEAR 1981 1982 1984 1980 1979 1988 1981 1982 1984 1980 2001
PLAYER 1. Ted Wilborn 2. Steve Balboni 3. Emil Brown Duane Walker 5. Chris Truby 6. Drew Denson Nate Chapman 8. Paul Householder 9. Aramis Ramirez 10. Andy Ibáñez PLAYER 1. Norberto Martin 2. Buck Showalter 3. Don Mattingly 4. Magglio Ordonez 5. Joey Wendle 6. Duane Walker 7. Gene Menees 8. Ted Wilborn 9. Tommy Barrett Steve Balboni PLAYER 1. Joey Wendle 2. Chris Truby 3. Skeeter Barnes 4. Pat Tabler 5. Taylor Green Brad Nelson Drew Denson 8. Aramis Ramirez Darryl Brinkley Jeff Abbott	NO. 106 101 97 97 96 94 94 93 92 91 HITS NO. 179 178 175 165 164 163 157 157 DOUBLES NO. 42 41 39 38 36 36 35 35 35 35	YEAR 1981 1980 1999 1979 2004 1994 1994 1998 1999 2019 YEAR 1993 1980 1981 1997 1999 1981 1984 1980 YEAR 2015 1979 1981 1984 1980 YEAR 2015 1979 1981 1980 YEAR 2015 1979 1981 1980 1980 1980 1980 1980 1990 199	BAPPLAYER 1. Otis Nixon 2. Keith Smith 3. Dan Pasqua 4. Keith Smith 5. Duane Walker 6. Tommy Barrett 7. Paul Householder 8. Steve Balboni 9. Brian Dayett 10. Tim Knight PLAYER 1. Sheldon Neuse 2. Joe Koshansky 3. Brendan Katin 4. Steve Balboni 5. Chad Hermansen 10e Koshansky 8. Matt Davidson 9. Dan Pasqua 1-9. Zach Green SPLAYER 1. Otis Nixon 2. Otis Nixon 2. Otis Nixon 3. Tommy Barrett 4. Nate Chapman Duane Walker 6. Lenny Harris 7. Ted Wilborn 8. Alcides Escobar Tike Redman	92 ASES ON BAI NO. 110 1105 95 92 89 86 84 82 80 74 STRIKEOUT NO. 172 166 164 162 154 152 151 148 148 TOLEN BAS. NO. 72 61 53 46 46 46 45 43 42 42	2009 LLS YEAR 1981 1984 1984 1983 1979 1984 1979 1980 1982 S YEAR 2018 2009 2009 1980 2001 1998 2010 2019 1984 2021 ES YEAR 1981 1982 1980 1979 1980 1980 1979 1988



SINGLE-SEASON PITCHING LEADERS

SINGLE-SEA	3011111	CITITAL	HIDERO		
	WINS			GAMES	
PLAYER	NO.	YEAR	PLAYER	NO.	YEAR
Clay Christiansen	16	1982	1. Geoff Combe 2. Joey Vierra	66	1978
Stefan Wever 3. Scott Ruffcorn	16 15	1982 1994	3. Rich Sauveur	62 61	1991 1996
Chris Hammond	15	1990	Raul Ferrevra	61	1979
Brian Ryder	15	1980	5. Brent Leach	59	2014
Andy McGaffigan	15	1980	6. Travis Webb	56	2013
7. Rodney Bolton	14	1995	Steve Mintz	56	1998
Steve Schrenk	14	1994	Joey Vierra	56	1995
Kelly Scott	14	1983	Cory Bailey	55	2000
10. Dillon Overton	13	2016	Dustin Molleken	54	2014
R.A. Dickey	13	2007	Todd Rizzo	54	1997
Scott Ruffcorn	13	1996	Brian Drahman Geoff Combe	54 54	1993
Jack Armstrong Hugh Kemp	13 13	1989 1988	Geoff Combe	54	1979
Ben Callahan	13	1982	RIT	NS ALLOW	ED
Iamie Werly	13	1981	PLAYER	NO.	YEAR
Jamie Werly Tom Filer	13	1980	 Ben Callahan 	109	1982
Bill Kelly	13	1979	Tony McKnight	108	2002
*			Brian Denman	108	1986
	LOSSES		4. Sam McConnell	103	2001
PLAYER	NO.	YEAR	5. Kris Benson	102	1998
1. Zach Kroenke	16	2013	Ben Callahan	102	1994
2. Tony McKnight	14 14	2002 1978	7. Clay Christiansen	101 100	1982 2005
Jay Howell 4. Seth McClung	13	2012	8. Ben Hendrickson 9. Sam Narron	99	2003
Chris Narveson	13	2008	Jeff Housman	99	2005
Luis Vasquez	13	1989	Keith Brown	99	1989
Keith Brown	13	1989			
Ben Callahan	13	1982		RUNS ALL	
Bill Dawley	13	1978	PLAYER	NO.	YEAR
10. Brad Mills	12	2015	1. Jeff Housman	27	2005
Amaury Rivas	12	2011	James Baldwin	27	1995
Jeff Housman Ben Hendrickson	12 12	2005 2005	3. Kris Benson 4. Josh Butler	26 24	1998 2011
Matt Guerrier	12	2003	Chuck Lofgren	24	2010
Gino Minutelli	12	1992	6. Chris Narveson	23	2008
Rich Monteleone	12	1985	Todd Van Poppel	23	1999
			8. Tony McKnight	22	2002
EARNED RU		E (min. 112 IP)	8. Tony McKnight Rich Pratt	22 22	2002 1997
PLAYER	ERA	E (min. 112 IP) YEAR	Tony McKnight	22	2002
PLAYER 1. Chris Hammond	ERA 2.17	E (min. 112 IP) YEAR 1990	8. Tony McKnight Rich Pratt Mo Sanford	22 22 22	2002 1997 1992
PLAYER 1. Chris Hammond 2. Andy McGaffigan	ERA 2.17 2.38	E (min. 112 IP) YEAR 1990 1980	8. Tony McKnight Rich Pratt Mo Sanford BA	22 22 22 SES ON BAI	2002 1997 1992 LLS
PLAYER 1. Chris Hammond 2. Andy McGaffigan 3. Scott Brown	ERA 2.17 2.38 2.40	E (min. 112 IP) YEAR 1990 1980 1979	8. Tony McKnight Rich Pratt Mo Sanford BA: PLAYER	22 22 22 SES ON BAI NO.	2002 1997 1992 LLS YEAR
PLAYER 1. Chris Hammond 2. Andy McGaffigan 3. Scott Brown 4. Bruce Berenyi	2.17 2.38 2.40 2.47	E (min. 112 IP) YEAR 1990 1980 1979 1978	8. Tony McKnight Rich Pratt Mo Sanford BA: PLAYER 1. Mike Bertotti	22 22 22 8ES ON BAI NO. 105	2002 1997 1992 LLS YEAR 1997
PLAYER 1. Chris Hammond 2. Andy McGaffigan 3. Scott Brown 4. Bruce Berenyi 5. Bill Kelly	ERA 2.17 2.38 2.40	E (min. 112 IP) YEAR 1990 1980 1979	8. Tony McKnight Rich Pratt Mo Sanford BA: PLAYER	22 22 22 SES ON BAI NO.	2002 1997 1992 LLS YEAR
PLAYER 1. Chris Hammond 2. Andy McGaffigan 3. Scott Brown 4. Bruce Berenyi	2.17 2.38 2.40 2.47 2.51	E (min. 112 IP) YEAR 1990 1980 1979 1978 1978	8. Tony McKnight Rich Pratt Mo Sanford BA! PLAYER 1. Mike Bertotti 2. Chris Hammond	22 22 22 22 SES ON BAI NO. 105 96	2002 1997 1992 LLS YEAR 1997 1989
PLAYER 1. Chris Hammond 2. Andy McGaffigan 3. Scott Brown 4. Bruce Berenyi 5. Bill Kelly 6. Rodney Bolton 7. Jamie Werly 8. Scott Ruffcorn	ERA 2.17 2.38 2.40 2.47 2.51 2.56 2.59 2.72	E (min. 112 IP) YEAR 1990 1980 1979 1978 1978 1978 1994 1981	8. Tony McKnight Rich Pratt Mo Sanford BA! PLAYER 1. Mike Bertotti 2. Chris Hammond 3. Bryan Kelly Chuck Tomaselli 5. Jamie Werly	22 22 22 22 SES ON BAI NO. 105 96 89 89 89 88	2002 1997 1992 LLS YEAR 1997 1989 1985 1984 1981
PLAYER 1. Chris Hammond 2. Andy McGaffigan 3. Scott Brown 4. Bruce Berenyi 5. Bill Kelly 6. Rodney Bolton 7. Jamie Werly 8. Scott Ruffcorn Raul Ferreyra	ERA 2.17 2.38 2.40 2.47 2.51 2.56 2.59 2.72 2.72	E (min. 112 IP) YEAR 1990 1980 1979 1978 1978 1978 1978 1994 1981 1994	8. Tony McKnight Rich Pratt Mo Sanford BA! PLAYER 1. Mike Bertotti 2. Chris Hammond 3. Bryan Kelly Chuck Tomaselli 5. Jamie Werly 6. Rich Monteleone	22 22 22 22 SES ON BAI NO. 105 96 89 89 89 88	2002 1997 1992 LLS YEAR 1997 1989 1985 1984 1981 1985
PLAYER 1. Chris Hammond 2. Andy McGaffigan 3. Scott Brown 4. Bruce Berenyi 5. Bill Kelly 6. Rodney Bolton 7. Jamie Werly 8. Scott Ruffcorn	ERA 2.17 2.38 2.40 2.47 2.51 2.56 2.59 2.72	E (min. 112 IP) YEAR 1990 1980 1979 1978 1978 1978 1994 1981	8. Tony McKnight Rich Pratt Mo Sanford BA: PLAYER 1. Mike Bertotti 2. Chris Hammond 3. Bryan Kelly Chuck Tomaselli 5. Jamie Werly 6. Rich Monteleone 7. Tom Filer	22 22 22 22 8ES ON BAI NO. 105 96 89 89 89 88 87 86	2002 1997 1992 LLS YEAR 1997 1989 1985 1984 1981 1985 1980
PLAYER 1. Chris Hammond 2. Andy McGaffigan 3. Scott Brown 4. Bruce Berenyi 5. Bill Kelly 6. Rodney Bolton 7. Jamie Werly 8. Scott Ruffcorn Raul Ferreyra 10. Stefan Wever	ERA 2.17 2.38 2.40 2.47 2.51 2.56 2.59 2.72 2.72 2.78	E (min. 112 IP) YEAR 1990 1980 1979 1978 1978 1994 1981 1994 1979 1982	8. Tony McKnight Rich Pratt Mo Sanford BA! PLAYER 1. Mike Bertotti 2. Chris Hammond 3. Bryan Kelly Chuck Tomaselli 5. Jamie Werly 6. Rich Monteleone 7. Tom Filer 8. Bill Cutshall	22 22 22 22 22 SES ON BAI NO. 105 96 89 89 88 87 86 85	2002 1997 1992 LLS YEAR 1997 1989 1985 1984 1981 1985 1980 1987
PLAYER 1. Chris Hammond 2. Andy McGaffigan 3. Scott Brown 4. Bruce Berenyi 5. Bill Kelly 6. Rodney Bolton 7. Jamie Werly 8. Scott Ruffcorn Raul Ferreyra 10. Stefan Wever	ERA 2.17 2.38 2.40 2.47 2.51 2.56 2.59 2.72 2.72 2.78 INGS PITCI	E (min. 112 IP) YEAR 1990 1980 1979 1978 1978 1978 1994 1981 1994 1982 HED	8. Tony McKnight Rich Pratt Mo Sanford BA! PLAYER 1. Mike Bertotti 2. Chris Hammond 3. Bryan Kelly Chuck Tomaselli 5. Jamie Werly 6. Rich Monteleone 7. Tom Filer 8. Bill Cutshall Paul Voigt	22 22 22 22 SES ON BAI NO. 105 96 89 89 89 88 87 86 85 85	2002 1997 1992 LLS YEAR 1997 1989 1985 1984 1981 1985 1980 1987 1985
PLAYER 1. Chris Hammond 2. Andy McGaffigan 3. Scott Brown 4. Bruce Berenyi 5. Bill Kelly 6. Rodney Bolton 7. Jamie Werly 8. Scott Ruffcorn Raul Ferreyra 10. Stefan Wever	ERA 2.17 2.38 2.40 2.47 2.51 2.56 2.59 2.72 2.72 2.78	E (min. 112 IP) YEAR 1990 1980 1979 1978 1978 1994 1981 1994 1979 1982	8. Tony McKnight Rich Pratt Mo Sanford BA! PLAYER 1. Mike Bertotti 2. Chris Hammond 3. Bryan Kelly Chuck Tomaselli 5. Jamie Werly 6. Rich Monteleone 7. Tom Filer 8. Bill Cutshall	22 22 22 22 22 SES ON BAI NO. 105 96 89 89 88 87 86 85	2002 1997 1992 LLS YEAR 1997 1989 1985 1984 1981 1985 1980 1987
PLAYER 1. Chris Hammond 2. Andy McGaffigan 3. Scott Brown 4. Bruce Berenyi 5. Bill Kelly 6. Rodney Bolton 7. Jamie Werly 8. Scott Ruffcorn Raul Ferreyra 10. Stefan Wever	ERA 2.17 2.38 2.40 2.47 2.51 2.56 2.59 2.72 2.72 2.78 INGS PITCI NO.	E (min. 112 IP) YEAR 1990 1980 1979 1978 1978 1994 1981 1994 1979 1979 1982 HED YEAR	8. Tony McKnight Rich Pratt Mo Sanford BA! PLAYER 1. Mike Bertotti 2. Chris Hammond 3. Bryan Kelly Chuck Tomaselli 5. Jamie Werly 6. Rich Monteleone 7. Tom Filer 8. Bill Cutshall Paul Voigt 10. Luis Vasquez	22 22 22 22 SES ON BAI NO. 105 96 89 89 89 88 87 86 85 85	2002 1997 1992 LLS YEAR 1997 1989 1985 1984 1981 1985 1980 1987 1985 1989
PLAYER 1. Chris Hammond 2. Andy McGaffigan 3. Scott Brown 4. Bruce Berenyi 5. Bill Kelly 6. Rodney Bolton 7. Jamie Werly 8. Scott Ruffcorn Raul Ferreyra 10. Stefan Wever INN PLAYER 1. Jamie Werly 2. Clay Christiansen 3. Stefan Wever	ERA 2.17 2.38 2.40 2.47 2.51 2.56 2.59 2.72 2.72 2.78 INGS PITCI NO. 222.1 214.1 214.0	E (min. 112 IP) YEAR 1990 1980 1979 1978 1978 1994 1981 1994 1981 1994 1979 1982 HED YEAR 1981 1982	8. Tony McKnight Rich Pratt Mo Sanford BA! PLAYER 1. Mike Bertotti 2. Chris Hammond 3. Bryan Kelly Chuck Tomaselli 5. Jamie Werly 6. Rich Monteleone 7. Tom Filer 8. Bill Cutshall Paul Voigt 10. Luis Vasquez S PLAYER	22 22 22 22 SES ON BAI NO. 105 96 89 89 88 87 86 85 85 85 84 TRIKEOUT NO.	2002 1997 1992 LLS YEAR 1997 1989 1984 1981 1981 1980 1987 1985 1989
PLAYER 1. Chris Hammond 2. Andy McGaffigan 3. Scott Brown 4. Bruce Berenyi 5. Bill Kelly 6. Rodney Bolton 7. Jamie Werly 8. Scott Ruffcorn Raul Ferreyra 10. Stefan Wever INN PLAYER 1. Jamie Werly 2. Clay Christiansen 3. Stefan Wever 4. Brian Ryder	ERA 2.17 2.38 2.40 2.47 2.51 2.56 2.59 2.72 2.72 2.78 INGS PITCI NO. 222.1 214.1 214.0 201.0	E (min. 112 IP) YEAR 1990 1980 1980 1979 1978 1978 1994 1981 1994 1981 1979 1982 HED YEAR 1981 1982 1982	8. Tony McKnight Rich Pratt Mo Sanford BA! PLAYER 1. Mike Bertotti 2. Chris Hammond 3. Bryan Kelly Chuck Tomaselli 5. Jamie Werly 6. Rich Monteleone 7. Tom Filer 8. Bill Cutshall Paul Voigt 10. Luis Vasquez S PLAYER 1. Jamie Werly	22 22 22 22 SES ON BAI NO. 105 96 89 89 88 87 86 85 85 85 84 TRIKEOUT NO. 193	2002 1997 1992 LLS YEAR 1997 1985 1984 1981 1985 1980 1987 1985 1989 YEAR 1981
PLAYER 1. Chris Hammond 2. Andy McGaffigan 3. Scott Brown 4. Bruce Berenyi 5. Bill Kelly 6. Rodney Bolton 7. Jamie Werly 8. Scott Ruffcorn Raul Ferreyra 10. Stefan Wever INN PLAYER 1. Jamie Werly 2. Clay Christiansen 3. Stefan Wever 4. Brian Ryder 5. Kelly Scott	ERA 2.17 2.38 2.40 2.47 2.51 2.56 2.59 2.72 2.72 2.78 INGS PITCI NO. 222.1 214.1 214.0 201.0 188.0	E (min. 112 IP) YEAR 1990 1980 1980 1978 1978 1978 1978 1994 1981 1994 1981 1999 1982 HED YEAR 1981 1982 1982 1982 1980 1983	8. Tony McKnight Rich Pratt Mo Sanford BA! PLAYER 1. Mike Bertotti 2. Chris Hammond 3. Bryan Kelly Chuck Tomaselli 5. Jamie Werly 6. Rich Monteleone 7. Tom Filer 8. Bill Cutshall Paul Voigt 10. Luis Vasquez SPLAYER 1. Jamie Werly 2. Stefan Wever	22 22 22 22 SES ON BAI NO. 105 96 89 89 88 87 86 85 85 84 TRIKEOUT NO. 193 190	2002 1997 1992 LLS YEAR 1997 1985 1984 1981 1985 1980 1987 1989 YEAR 1981
PLAYER 1. Chris Hammond 2. Andy McGaffigan 3. Scott Brown 4. Bruce Berenyi 5. Bill Kelly 6. Rodney Bolton 7. Jamie Werly 8. Scott Ruffcorn Raul Ferreyra 10. Stefan Wever INN PLAYER 1. Jamie Werly 2. Clay Christiansen 3. Stefan Wever 4. Brian Ryder 5. Kelly Scott 6. Tom Filer	ERA 2.17 2.38 2.40 2.47 2.51 2.56 2.59 2.72 2.72 2.78 INGS PITCI NO. 222.1 214.1 214.0 201.0 188.0 187.1	E (min. 112 IP) YEAR 1990 1980 1979 1978 1978 1994 1981 1994 1981 1979 1982 HED YEAR 1981 1982 1980 1980 1983	8. Tony McKnight Rich Pratt Mo Sanford BA! PLAYER 1. Mike Bertotti 2. Chris Hammond 3. Bryan Kelly Chuck Tomaselli 5. Jamie Werly 6. Rich Monteleone 7. Tom Filer 8. Bill Cutshall Paul Voigt 10. Luis Vasquez SPLAYER 1. Jamie Werly 2. Stefan Wever 3. Jay Howell	22 22 22 22 SES ON BAI NO. 105 96 89 89 88 87 86 85 85 85 84 TRIKEOUT NO. 193 190 173	2002 1997 1992 LLS YEAR 1997 1985 1984 1981 1985 1980 1987 1985 1989 TS YEAR 1981 1982
PLAYER 1. Chris Hammond 2. Andy McGaffigan 3. Scott Brown 4. Bruce Berenyi 5. Bill Kelly 6. Rodney Bolton 7. Jamie Werly 8. Scott Ruffcorn Raul Ferreyra 10. Stefan Wever INN PLAYER 1. Jamie Werly 2. Clay Christiansen 3. Stefan Wever 4. Brian Ryder 5. Kelly Scott 6. Tom Filer 7. Jack Armstrong	ERA 2.17 2.38 2.40 2.47 2.51 2.56 2.59 2.72 2.72 2.78 INGS PITCI NO. 222.1 214.1 214.0 201.0 188.0 187.1 182.2	E (min. 112 IP) YEAR 1990 1980 1980 1978 1978 1978 1994 1981 1994 1981 1979 1982 HED YEAR 1981 1982 1982 1982 1983 1980 1983	8. Tony McKnight Rich Pratt Mo Sanford BA! PLAYER 1. Mike Bertotti 2. Chris Hammond 3. Bryan Kelly Chuck Tomaselli 5. Jamie Werly 6. Rich Monteleone 7. Tom Filer 8. Bill Cutshall Paul Voigt 10. Luis Vasquez SPLAYER 1. Jamie Werly 2. Stefan Wever 3. Jay Howell 4. Norm Charlton	22 22 22 22 SES ON BAI NO. 105 96 89 89 88 87 86 85 85 84 TRIKEOUT NO. 193 190 173 161	2002 1997 1992 LLS YEAR 1997 1985 1984 1981 1985 1980 1987 1985 1980 1987 1985 1989 YEAR 1981 1982 1988
PLAYER 1. Chris Hammond 2. Andy McGaffigan 3. Scott Brown 4. Bruce Berenyi 5. Bill Kelly 6. Rodney Bolton 7. Jamie Werly 8. Scott Ruffcorn Raul Ferreyra 10. Stefan Wever INN PLAYER 1. Jamie Werly 2. Clay Christiansen 3. Stefan Wever 4. Brian Ryder 5. Kelly Scott 6. Tom Filer 7. Jack Armstrong 8. Norm Charlton	ERA 2.17 2.38 2.40 2.47 2.51 2.56 2.59 2.72 2.78 INGS PITCI NO. 222.1 214.1 214.0 201.0 188.0 187.1 182.2 182.0	E (min. 112 IP) YEAR 1990 1980 1979 1978 1978 1994 1981 1994 1981 1982 HED YEAR 1981 1982 1982 1980 1983 1980 1989	8. Tony McKnight Rich Pratt Mo Sanford BA! PLAYER 1. Mike Bertotti 2. Chris Hammond 3. Bryan Kelly Chuck Tomaselli 5. Jamie Werly 6. Rich Monteleone 7. Tom Filer 8. Bill Cutshall Paul Voigt 10. Luis Vasquez SPLAYER 1. Jamie Werly 2. Stefan Wever 3. Jay Howell 4. Norm Charlton 5. Todd Van Poppel	22 22 22 22 SES ON BAI NO. 105 96 89 89 88 87 86 85 85 84 TRIKEOUT NO. 193 190 173 161 157	2002 1997 1992 LLS YEAR 1997 1985 1985 1984 1985 1987 1987 1985 1989 1989 1989 1989 1989 1989 1989
PLAYER 1. Chris Hammond 2. Andy McGaffigan 3. Scott Brown 4. Bruce Berenyi 5. Bill Kelly 6. Rodney Bolton 7. Jamie Werly 8. Scott Ruffcorn Raul Ferreyra 10. Stefan Wever INN PLAYER 1. Jamie Werly 2. Clay Christiansen 3. Stefan Wever 4. Brian Ryder 5. Kelly Scott 6. Tom Filer 7. Jack Armstrong 8. Norm Charlton 9. Scott Terry	ERA 2.17 2.38 2.40 2.47 2.51 2.56 2.59 2.72 2.78 INGS PITCI NO. 222.1 214.0 201.0 188.0 187.1 182.2 182.0 181.2	E (min. 112 IP) YEAR 1990 1980 1979 1978 1978 1994 1981 1994 1979 1982 HED YEAR 1981 1982 1982 1980 1983 1980 1989 1989 1989	8. Tony McKnight Rich Pratt Mo Sanford BA! PLAYER 1. Mike Bertotti 2. Chris Hammond 3. Bryan Kelly Chuck Tomaselli 5. Jamie Werly 6. Rich Monteleone 7. Tom Filer 8. Bill Cutshall Paul Voigt 10. Luis Vasquez SPLAYER 1. Jamie Werly 2. Stefan Wever 3. Jay Howell 4. Norm Charlton 5. Todd Van Poppel 6. James Baldwin	22 22 22 22 SES ON BAI NO. 105 96 89 89 88 87 86 85 85 85 87 86 87 86 87 87 86 87 87 86 87 87 86 87 87 86 87 87 87 87 87 87 88 87 87 87 87 87 87	2002 1997 1992 LLS YEAR 1997 1985 1985 1981 1985 1985 1987 1985 1989 'S' YEAR 1981 1982 1988 1988
PLAYER 1. Chris Hammond 2. Andy McGaffigan 3. Scott Brown 4. Bruce Berenyi 5. Bill Kelly 6. Rodney Bolton 7. Jamie Werly 8. Scott Ruffcorn Raul Ferreyra 10. Stefan Wever INN PLAYER 1. Jamie Werly 2. Clay Christiansen 3. Stefan Wever 4. Brian Ryder 5. Kelly Scott 6. Tom Filer 7. Jack Armstrong 8. Norm Charlton	ERA 2.17 2.38 2.40 2.47 2.51 2.56 2.59 2.72 2.78 INGS PITCI NO. 222.1 214.1 214.0 201.0 188.0 187.1 182.2 182.0	E (min. 112 IP) YEAR 1990 1980 1979 1978 1978 1994 1981 1994 1994 1981 1982 HED YEAR 1981 1982 1982 1980 1983 1980 1989	8. Tony McKnight Rich Pratt Mo Sanford BA! PLAYER 1. Mike Bertotti 2. Chris Hammond 3. Bryan Kelly Chuck Tomaselli 5. Jamie Werly 6. Rich Monteleone 7. Tom Filer 8. Bill Cutshall Paul Voigt 10. Luis Vasquez SPLAYER 1. Jamie Werly 2. Stefan Wever 3. Jay Howell 4. Norm Charlton 5. Todd Van Poppel	22 22 22 22 SES ON BAI NO. 105 96 89 89 88 87 86 85 85 84 TRIKEOUT NO. 193 190 173 161 157	2002 1997 1992 LLS YEAR 1997 1985 1985 1984 1985 1987 1987 1985 1989 1989 1989 1989 1989 1989 1989
PLAYER 1. Chris Hammond 2. Andy McGaffigan 3. Scott Brown 4. Bruce Berenyi 5. Bill Kelly 6. Rodney Bolton 7. Jamie Werly 8. Scott Ruffcorn Raul Ferreyra 10. Stefan Wever INN PLAYER 1. Jamie Werly 2. Clay Christiansen 3. Stefan Wever 4. Brian Ryder 5. Kelly Scott 6. Tom Filer 7. Jack Armstrong 8. Norm Charlton 9. Scott Terry	ERA 2.17 2.38 2.40 2.47 2.51 2.56 2.59 2.72 2.78 INGS PITCI NO. 222.1 214.0 201.0 188.0 187.1 182.2 182.0 181.2	E (min. 112 IP) YEAR 1990 1980 1979 1978 1978 1994 1981 1994 1979 1982 HED YEAR 1981 1982 1982 1980 1983 1980 1989 1989 1989	8. Tony McKnight Rich Pratt Mo Sanford BA! PLAYER 1. Mike Bertotti 2. Chris Hammond 3. Bryan Kelly Chuck Tomaselli 5. Jamie Werly 6. Rich Monteleone 7. Tom Filer 8. Bill Cutshall Paul Voigt 10. Luis Vasquez SPLAYER 1. Jamie Werly 2. Stefan Wever 3. Jay Howell 4. Norm Charlton 5. Todd Van Poppel 6. James Baldwin Clay Christiansen 8. Jack Armstrong 9. Chris Hammond	22 22 22 22 SES ON BAI NO. 105 96 89 89 88 87 86 85 85 84 TRIKEOUT NO. 193 190 173 161 157 156	2002 1997 1992 LLS YEAR 1997 1985 1985 1981 1985 1980 1987 1985 1980 1987 1985 1989 1985 1989 1985 1989 1988 1999 1994 1998
PLAYER 1. Chris Hammond 2. Andy McGaffigan 3. Scott Brown 4. Bruce Berenyi 5. Bill Kelly 6. Rodney Bolton 7. Jamie Werly 8. Scott Ruffcorn Raul Ferreyra 10. Stefan Wever INN PLAYER 1. Jamie Werly 2. Clay Christiansen 3. Stefan Wever 4. Brian Ryder 5. Kelly Scott 6. Tom Filer 7. Jack Armstrong 8. Norm Charlton 9. Scott Terry Brian Denman	ERA 2.17 2.38 2.40 2.47 2.51 2.56 2.59 2.72 2.78 INGS PITCI NO. 222.1 214.1 214.0 201.0 188.0 187.1 182.2 182.0 181.2 SAVES NO.	E (min. 112 IP) YEAR 1990 1980 1980 1978 1978 1978 1994 1981 1994 1981 1994 1981 1994 1981 19982 HED YEAR 1981 1982 1982 1982 1982 1982 1988 1987 1988	8. Tony McKnight Rich Pratt Mo Sanford BA! PLAYER 1. Mike Bertotti 2. Chris Hammond 3. Bryan Kelly Chuck Tomaselli 5. Jamie Werly 6. Rich Monteleone 7. Tom Filer 8. Bill Cutshall Paul Voigt 10. Luis Vasquez SPLAYER 1. Jamie Werly 2. Stefan Wever 3. Jay Howell 4. Norm Charlton 5. Todd Van Poppel 6. James Baldwin Clay Christiansen 8. Jack Armstrong 9. Chris Hammond	22 22 22 22 22 SES ON BAI NO. 105 96 89 89 88 87 86 85 85 84 TRIKEOUT NO. 193 190 173 161 157 156 156	2002 1997 1992 LLS YEAR 1997 1985 1985 1984 1985 1987 1987 1985 1989 1989 1989 1989 1989 1981 1982 1988 1988
PLAYER 1. Chris Hammond 2. Andy McGaffigan 3. Scott Brown 4. Bruce Berenyi 5. Bill Kelly 6. Rodney Bolton 7. Jamie Werly 8. Scott Ruffcorn Raul Ferreyra 10. Stefan Wever INN PLAYER 1. Jamie Werly 2. Clay Christiansen 3. Stefan Wever 4. Brian Ryder 5. Kelly Scott 6. Tom Filer 7. Jack Armstrong 8. Norm Charlton 9. Scott Terry Brian Denman PLAYER 1. Mark Corey	ERA 2.17 2.38 2.40 2.47 2.51 2.56 2.59 2.72 2.72 2.78 INGS PITCI NO. 222.1 214.1 214.0 201.0 188.0 187.1 182.2 181.2 181.2 SAVES NO. 30	E (min. 112 IP) YEAR 1990 1980 1979 1978 1978 1994 1981 1994 1981 1982 HED YEAR 1981 1982 1980 1983 1980 1983 1980 1988 1987 1985 YEAR 2003	8. Tony McKnight Rich Pratt Mo Sanford BA! PLAYER 1. Mike Bertotti 2. Chris Hammond 3. Bryan Kelly Chuck Tomaselli 5. Jamie Werly 6. Rich Monteleone 7. Tom Filer 8. Bill Cutshall Paul Voigt 10. Luis Vasquez SPLAYER 1. Jamie Werly 2. Stefan Wever 3. Jay Howell 4. Norm Charlton 5. Todd Van Poppel 6. James Baldwin Clay Christiansen 8. Jack Armstrong	22 22 22 22 22 SES ON BAI NO. 105 96 89 89 88 87 86 85 85 84 TRIKEOUT NO. 193 190 173 161 157 156 156 152 149	2002 1997 1992 LLS YEAR 1997 1985 1984 1985 1986 1987 1985 1988 1988 1989 'S' YEAR 1988 1988 1988 1988 1998 1988 1998
PLAYER 1. Chris Hammond 2. Andy McGaffigan 3. Scott Brown 4. Bruce Berenyi 5. Bill Kelly 6. Rodney Bolton 7. Jamie Werly 8. Scott Ruffcorn Raul Ferreyra 10. Stefan Wever INN PLAYER 1. Jamie Werly 2. Clay Christiansen 3. Stefan Wever 4. Brian Ryder 5. Kelly Scott 6. Tom Filer 7. Jack Armstrong 8. Norm Charlton 9. Scott Terry Brian Denman PLAYER 1. Mark Corey 2. Geoff Combe	ERA 2.17 2.38 2.40 2.47 2.51 2.56 2.59 2.72 2.78 INGS PITCI NO. 222.1 214.1 214.0 201.0 188.0 187.1 182.2 182.0 181.2 181.2 181.2 SAVES NO. 30 27	E (min. 112 IP) YEAR 1990 1980 1980 1979 1978 1978 1994 1981 1994 1979 1982 HED YEAR 1981 1982 1982 1980 1983 1980 1983 1980 1983 1980 1983 1980 1985 YEAR 2003	8. Tony McKnight Rich Pratt Mo Sanford BA! PLAYER 1. Mike Bertotti 2. Chris Hammond 3. Bryan Kelly Chuck Tomaselli 5. Jamie Werly 6. Rich Monteleone 7. Tom Filer 8. Bill Cutshall Paul Voigt 10. Luis Vasquez SPLAYER 1. Jamie Werly 2. Stefan Wever 3. Jay Howell 4. Norm Charlton 5. Todd Van Poppel 6. James Baldwin Clay Christiansen 8. Jack Armstrong 9. Chris Hammond	22 22 22 22 22 SES ON BAI NO. 105 96 89 89 88 87 86 85 85 84 TRIKEOUT NO. 193 190 173 161 157 156 156 152 149	2002 1997 1992 LLS YEAR 1997 1985 1984 1985 1986 1987 1985 1988 1988 1989 'S' YEAR 1988 1988 1988 1988 1998 1988 1998
PLAYER 1. Chris Hammond 2. Andy McGaffigan 3. Scott Brown 4. Bruce Berenyi 5. Bill Kelly 6. Rodney Bolton 7. Jamie Werly 8. Scott Ruffcorn Raul Ferreyra 10. Stefan Wever INN PLAYER 1. Jamie Werly 2. Clay Christiansen 3. Stefan Wever 4. Brian Ryder 5. Kelly Scott 6. Tom Filer 7. Jack Armstrong 8. Norm Charlton 9. Scott Terry Brian Denman PLAYER 1. Mark Corey 2. Geoff Combe 3. Chris Smith	ERA 2.17 2.38 2.40 2.47 2.51 2.56 2.59 2.72 2.78 INGS PITCI NO. 222.1 214.1 214.0 201.0 188.0 187.1 182.2 181.2 181.2 SAVES NO. 30 27 26	E (min. 112 IP) YEAR 1990 1980 1979 1978 1978 1994 1981 1994 1981 1994 1979 1982 HED YEAR 1981 1982 1982 1980 1983 1980 1989 1988 1987 1985 YEAR 2003 1979 2010	8. Tony McKnight Rich Pratt Mo Sanford BA! PLAYER 1. Mike Bertotti 2. Chris Hammond 3. Bryan Kelly Chuck Tomaselli 5. Jamie Werly 6. Rich Monteleone 7. Tom Filer 8. Bill Cutshall Paul Voigt 10. Luis Vasquez SPLAYER 1. Jamie Werly 2. Stefan Wever 3. Jay Howell 4. Norm Charlton 5. Todd Van Poppel 6. James Baldwin Clay Christiansen 8. Jack Armstrong 9. Chris Hammond	22 22 22 22 22 SES ON BAI NO. 105 96 89 89 88 87 86 85 85 84 TRIKEOUT NO. 193 190 173 161 157 156 156 152 149	2002 1997 1992 LLS YEAR 1997 1985 1984 1985 1986 1987 1985 1988 1988 1989 'S' YEAR 1988 1988 1988 1988 1998 1988 1998
PLAYER 1. Chris Hammond 2. Andy McGaffigan 3. Scott Brown 4. Bruce Berenyi 5. Bill Kelly 6. Rodney Bolton 7. Jamie Werly 8. Scott Ruffcorn Raul Ferreyra 10. Stefan Wever INN PLAYER 1. Jamie Werly 2. Clay Christiansen 3. Stefan Wever 4. Brian Ryder 5. Kelly Scott 6. Tom Filer 7. Jack Armstrong 8. Norm Charlton 9. Scott Terry Brian Denman PLAYER 1. Mark Corey 2. Geoff Combe 3. Chris Smith 4. Dane Johnson	ERA 2.17 2.38 2.40 2.47 2.51 2.56 2.59 2.72 2.72 2.78 INGS PITCI NO. 222.1 214.1 214.0 201.0 188.0 187.1 182.2 181.2 181.2 SAVES NO. 30 27 26 24	E (min. 112 IP) YEAR 1990 1980 1979 1978 1978 1994 1981 1994 1981 1994 1979 1982 HED YEAR 1981 1982 1980 1983 1980 1989 1988 1988 1987 1985 YEAR 2003 1979 2010	8. Tony McKnight Rich Pratt Mo Sanford BA! PLAYER 1. Mike Bertotti 2. Chris Hammond 3. Bryan Kelly Chuck Tomaselli 5. Jamie Werly 6. Rich Monteleone 7. Tom Filer 8. Bill Cutshall Paul Voigt 10. Luis Vasquez SPLAYER 1. Jamie Werly 2. Stefan Wever 3. Jay Howell 4. Norm Charlton 5. Todd Van Poppel 6. James Baldwin Clay Christiansen 8. Jack Armstrong 9. Chris Hammond	22 22 22 22 22 SES ON BAI NO. 105 96 89 89 88 87 86 85 85 84 TRIKEOUT NO. 193 190 173 161 157 156 156 152 149	2002 1997 1992 LLS YEAR 1997 1985 1984 1985 1986 1987 1985 1988 1988 1989 'S' YEAR 1988 1988 1988 1988 1998 1988 1998
PLAYER 1. Chris Hammond 2. Andy McGaffigan 3. Scott Brown 4. Bruce Berenyi 5. Bill Kelly 6. Rodney Bolton 7. Jamie Werly 8. Scott Ruffcorn Raul Ferreyra 10. Stefan Wever INN PLAYER 1. Jamie Werly 2. Clay Christiansen 3. Stefan Wever 4. Brian Ryder 5. Kelly Scott 6. Tom Filer 7. Jack Armstrong 8. Norm Charlton 9. Scott Terry Brian Denman PLAYER 1. Mark Corey 2. Geoff Combe 3. Chris Smith	ERA 2.17 2.38 2.40 2.47 2.51 2.56 2.59 2.72 2.78 INGS PITCI NO. 222.1 214.1 214.0 201.0 188.0 187.1 182.2 181.2 181.2 SAVES NO. 30 27 26	E (min. 112 IP) YEAR 1990 1980 1979 1978 1978 1994 1981 1994 1981 1994 1979 1982 HED YEAR 1981 1982 1982 1980 1983 1980 1989 1988 1987 1985 YEAR 2003 1979 2010	8. Tony McKnight Rich Pratt Mo Sanford BA! PLAYER 1. Mike Bertotti 2. Chris Hammond 3. Bryan Kelly Chuck Tomaselli 5. Jamie Werly 6. Rich Monteleone 7. Tom Filer 8. Bill Cutshall Paul Voigt 10. Luis Vasquez SPLAYER 1. Jamie Werly 2. Stefan Wever 3. Jay Howell 4. Norm Charlton 5. Todd Van Poppel 6. James Baldwin Clay Christiansen 8. Jack Armstrong 9. Chris Hammond	22 22 22 22 22 SES ON BAI NO. 105 96 89 89 88 87 86 85 85 84 TRIKEOUT NO. 193 190 173 161 157 156 156 152 149	2002 1997 1992 LLS YEAR 1997 1985 1984 1985 1986 1987 1985 1988 1988 1989 'S' YEAR 1988 1988 1988 1988 1998 1988 1998
PLAYER 1. Chris Hammond 2. Andy McGaffigan 3. Scott Brown 4. Bruce Berenyi 5. Bill Kelly 6. Rodney Bolton 7. Jamie Werly 8. Scott Ruffcorn Raul Ferreyra 10. Stefan Wever INN PLAYER 1. Jamie Werly 2. Clay Christiansen 3. Stefan Wever 4. Brian Ryder 5. Kelly Scott 6. Tom Filer 7. Jack Armstrong 8. Norm Charlton 9. Scott Terry Brian Denman PLAYER 1. Mark Corey 2. Geoff Combe 3. Chris Smith 4. Dane Johnson 5. Jeff McCurry 6. Jeff Darwin 7. David Carpenter	ERA 2:17 2:38 2:40 2:47 2:51 2:56 2:59 2:72 2:72 2:78 INGS PITCI NO. 222.1 2:14.1 2:14.0 2:01.0 1:88.0 1:87.1 1:82.2 1:81.2 1:81.2 SAVES NO. 30 27 26 42 23 22 21	E (min. 112 IP) YEAR 1990 1980 1980 1979 1978 1978 1994 1981 1994 1979 1982 HED YEAR 1981 1982 1982 1980 1983 1980 1983 1980 1983 1980 1985 YEAR 2003 1979 2010 1998 1998	8. Tony McKnight Rich Pratt Mo Sanford BA! PLAYER 1. Mike Bertotti 2. Chris Hammond 3. Bryan Kelly Chuck Tomaselli 5. Jamie Werly 6. Rich Monteleone 7. Tom Filer 8. Bill Cutshall Paul Voigt 10. Luis Vasquez SPLAYER 1. Jamie Werly 2. Stefan Wever 3. Jay Howell 4. Norm Charlton 5. Todd Van Poppel 6. James Baldwin Clay Christiansen 8. Jack Armstrong 9. Chris Hammond	22 22 22 22 22 SES ON BAI NO. 105 96 89 89 88 87 86 85 85 84 TRIKEOUT NO. 193 190 173 161 157 156 156 152 149	2002 1997 1992 LLS YEAR 1997 1985 1984 1985 1986 1987 1985 1988 1988 1989 'S' YEAR 1988 1988 1988 1988 1998 1988 1998
PLAYER 1. Chris Hammond 2. Andy McGaffigan 3. Scott Brown 4. Bruce Berenyi 5. Bill Kelly 6. Rodney Bolton 7. Jamie Werly 8. Scott Ruffcorn Raul Ferreyra 10. Stefan Wever INN PLAYER 1. Jamie Werly 2. Clay Christiansen 3. Stefan Wever 4. Brian Ryder 5. Kelly Scott 6. Tom Filer 7. Jack Armstrong 8. Norm Charlton 9. Scott Terry Brian Denman PLAYER 1. Mark Corey 2. Geoff Combe 3. Chris Smith 4. Dane Johnson 5. Jeff McCurry 6. Jeff Darwin 7. David Carpenter 8. Rob Wooten	ERA 2.17 2.38 2.40 2.47 2.51 2.56 2.59 2.72 2.78 INGS PITCI NO. 222.1 214.1 214.0 201.0 188.0 187.1 182.2 182.0 181.2 SAVES NO. 30 27 26 24 23 22 21 20	E (min. 112 IP) YEAR 1990 1980 1980 1978 1978 1978 1978 1994 1981 1994 1981 1994 1981 1982 HED YEAR 1981 1982 1982 1982 1988 1988 1989 1988 1989 1988 1987 1985 YEAR 2003 1979 2010 1998 1997 2019 2013	8. Tony McKnight Rich Pratt Mo Sanford BA! PLAYER 1. Mike Bertotti 2. Chris Hammond 3. Bryan Kelly Chuck Tomaselli 5. Jamie Werly 6. Rich Monteleone 7. Tom Filer 8. Bill Cutshall Paul Voigt 10. Luis Vasquez SPLAYER 1. Jamie Werly 2. Stefan Wever 3. Jay Howell 4. Norm Charlton 5. Todd Van Poppel 6. James Baldwin Clay Christiansen 8. Jack Armstrong 9. Chris Hammond	22 22 22 22 22 SES ON BAI NO. 105 96 89 89 88 87 86 85 85 84 TRIKEOUT NO. 193 190 173 161 157 156 156 152 149	2002 1997 1992 LLS YEAR 1997 1985 1984 1985 1986 1987 1985 1988 1988 1989 'S' YEAR 1988 1988 1988 1988 1998 1988 1998
PLAYER 1. Chris Hammond 2. Andy McGaffigan 3. Scott Brown 4. Bruce Berenyi 5. Bill Kelly 6. Rodney Bolton 7. Jamie Werly 8. Scott Ruffcorn Raul Ferreyra 10. Stefan Wever INN PLAYER 1. Jamie Werly 2. Clay Christiansen 3. Stefan Wever 4. Brian Ryder 5. Kelly Scott 6. Tom Filer 7. Jack Armstrong 8. Norm Charlton 9. Scott Terry Brian Denman PLAYER 1. Mark Corey 2. Geoff Combe 3. Chris Smith 4. Dane Johnson 5. Jeff McCurry 6. Jeff Darwin 7. David Carpenter 8. Rob Wooten Brian Drahman	ERA 2.17 2.38 2.40 2.47 2.51 2.56 2.59 2.72 2.78 INGS PITCI NO. 222.1 214.1 214.0 201.0 188.0 187.1 182.2 181.2 181.2 SAVES NO. 30 27 26 24 23 22 21 20 20	E (min. 112 IP) YEAR 1990 1980 1979 1978 1978 1994 1981 1994 1994 1979 1982 HED YEAR 1981 1982 1980 1988 1988 1988 1988 1988 1988 1988	8. Tony McKnight Rich Pratt Mo Sanford BA! PLAYER 1. Mike Bertotti 2. Chris Hammond 3. Bryan Kelly Chuck Tomaselli 5. Jamie Werly 6. Rich Monteleone 7. Tom Filer 8. Bill Cutshall Paul Voigt 10. Luis Vasquez SPLAYER 1. Jamie Werly 2. Stefan Wever 3. Jay Howell 4. Norm Charlton 5. Todd Van Poppel 6. James Baldwin Clay Christiansen 8. Jack Armstrong 9. Chris Hammond	22 22 22 22 22 SES ON BAI NO. 105 96 89 89 88 87 86 85 85 84 TRIKEOUT NO. 193 190 173 161 157 156 156 152 149	2002 1997 1992 LLS YEAR 1997 1985 1984 1985 1986 1987 1985 1988 1987 1985 1989 'S' YEAR 1988 1988 1988 1998 1998 1998
PLAYER 1. Chris Hammond 2. Andy McGaffigan 3. Scott Brown 4. Bruce Berenyi 5. Bill Kelly 6. Rodney Bolton 7. Jamie Werly 8. Scott Ruffcorn Raul Ferreyra 10. Stefan Wever INN PLAYER 1. Jamie Werly 2. Clay Christiansen 3. Stefan Wever 4. Brian Ryder 5. Kelly Scott 6. Tom Filer 7. Jack Armstrong 8. Norm Charlton 9. Scott Terry Brian Denman PLAYER 1. Mark Corey 2. Geoff Combe 3. Chris Smith 4. Dane Johnson 5. Jeff McCurry 6. Jeff Darwin 7. David Carpenter 8. Rob Wooten	ERA 2.17 2.38 2.40 2.47 2.51 2.56 2.59 2.72 2.78 INGS PITCI NO. 222.1 214.1 214.0 201.0 188.0 187.1 182.2 182.0 181.2 SAVES NO. 30 27 26 24 23 22 21 20	E (min. 112 IP) YEAR 1990 1980 1980 1978 1978 1978 1978 1994 1981 1994 1981 1979 1982 HED YEAR 1981 1982 1982 1982 1988 1980 1983 1980 1983 1980 1983 1980 1983 1980 1989 1988 1987 1985 YEAR 2003 1979 2010 1994 1998 1997 2013	8. Tony McKnight Rich Pratt Mo Sanford BA! PLAYER 1. Mike Bertotti 2. Chris Hammond 3. Bryan Kelly Chuck Tomaselli 5. Jamie Werly 6. Rich Monteleone 7. Tom Filer 8. Bill Cutshall Paul Voigt 10. Luis Vasquez SPLAYER 1. Jamie Werly 2. Stefan Wever 3. Jay Howell 4. Norm Charlton 5. Todd Van Poppel 6. James Baldwin Clay Christiansen 8. Jack Armstrong 9. Chris Hammond	22 22 22 22 22 SES ON BAI NO. 105 96 89 89 88 87 86 85 85 84 TRIKEOUT NO. 193 190 173 161 157 156 156 152 149	2002 1997 1992 LLS YEAR 1997 1985 1984 1985 1986 1987 1985 1988 1987 1985 1989 'S' YEAR 1988 1988 1988 1998 1998 1998



SOUNDS MONTHLY LEADERS

*Sounds monthly leaders (PCL ER	A)	
I	HITS	
PLAYER	NO.	MONTH
1. Corey Hart	45	June, 2005
2. Eugenio Velez	44	August, 2014
3. Joey Wendle	42	August, 2015
Caleb Gindl	42	August, 2011
Tike Redman	42	August, 2002
6. Jason Bourgeois	41	June, 2009
Tony Gwynn, Jr.	41	May, 2006
Bryant Nelson	41	August, 2001
Aramis Ramirez	41	May, 2000
10. Jason Pridie	40	May, 2015
(3 others tied with 40)		

AVERA	GE (min.	75 PA)
PLAYER	ŃΟ.	MONTH
1. Vinny Rottino	.420	August, 2006
2. Nick Solak	.414	August, 2019
3. Corey Hart	.413	June, 2005
4. Adam Stern	.406	August, 2010
Eugenio Velez	.405	April, 2014
6. Scooter Gennett	.403	April, 2013
Taylor Green	.398	June, 2011
8. Mat Gamel	.392	April, 2009
Scott Heineman	.388	July, 2019
10. Aramis Ramirez	.385	April, 1999

PLAYER	RUNS NO.	MONTH
 Curtis Pride 	30	June, 2002
Andy Ibáñez	29	August, 2019
Aramis Ramirez	29	May, 1999
4. Corey Hart	27	June, 2005
Mat Gamel	26	August, 2011
Trent Oeltjen	26	June, 2010
Alcides Escobar	26	May, 2009
Tony Gwynn, Jr.	26	July, 2008
Joe Dillon	26	July, 2007
Chris Truby	26	August, 2004

	RBI	
PLAYER	NO.	MONTH
 Chad Hermansen 	33	July, 1999
Matt Davidson	30	August, 2019
Taylor Green	29	July, 2011
Joe Dillon	29	June, 2007
Mat Gamel	28	July, 2010
Chad Hermansen	28	May, 1999
Joe Koshansky	27	May, 2009
Prince Fielder	27	May, 2005
Ivan Cruz	27	May, 1999
10. Matt Olson	26	May, 2017
Mat Gamel	26	June, 2011
(3 others tied with 26))	-

PLAYER 1. Matt Olson 2. Mat Gamel Adam Heether Joe Dillon	DOUBLES NO. 13 12 12 12	MONTH May, 2016 August, 2010 August, 2008 July, 2007
Corey Hart 6. Mark Canha Jaycob Brugman Joey Wendle Khris Davis Eric Farris (4 others tied with	12 11 11 11 11 11	June, 2005 July, 2017 June, 2016 August, 2015 August, 2012 August, 2011

STOLEN BASES				
PLAYER	NO.	MONTH		
 Rich Thompson 	13	June, 2004		
2. Jason Bourgeois	12	July, 2009		
Tike Redman	12	April, 2003		
Tike Redman	12	May, 2003		
Alcides Escobar	11	April, 2009		
Jermaine Clark	11	April, 2006		
7. Zack Granite	10	May, 2019		
Eric Farris	10	May, 2012		
Alcides Escobar	10	July, 2009		
Alcides Escobar	10	May, 2009		
(4 others tied with 10)		•		

PLAYER	WINS NO.	MONTH
 Daniel Mengden 	5	August, 2016
Mike Fiers	5	April, 2014
Adam Pettyjohn	5	July, 2007
Jimmy Anderson	5	May, 1999
4. Colin Rea	4	September, 2021
Dean Kiekhefer	4	June, 2018
Ben Bracewell	4	August, 2017
Dillon Overton	4	June, 2016
Ariel Pena	4	July, 2014
Ariel Pena	4	May, 2014
(20 others tied with 4)		**

ERA (min. 30 IP)			
PLAYER	NO.	MONTH	
1. Kevin Tolar	0.56	August, 2002	
2. Mike Fiers	0.68	August, 2011	
3. Mike Fiers	0.80	April, 2014	
4. Don Wengert	0.95	April, 2001	
5. Daniel Mengden	1.12	May, 2016	
6. Brad Mills	1.16	May, 2014	
7. Jimmy Nelson	1.34	May, 2014	
8. John Wasdin	1.42	June, 2003	
9. Daniel Gossett	1.54	May, 2017	
10. Eric Moody	1.67	July, 2001	

PLAYER	SAVES NO.	MONTH
1. Chris Smith	10	April, 2010
Rob Wooten	9	June, 2013
Mark Corey	9	June, 2003
4. Jim Henderson	8	July, 2012
Luther Hackman	8	May, 2007
Mark Corey	8	May, 2003
David Carpenter	7	July, 2019
Rob Wooten	7	August, 2014
Chris Smith	7	May, 2009
Mark Corey	7	May, 2004
Mark Corey	7	July, 2003

ST	RIKEOUT	'S
PLAYER	NO.	MONTH
 Mike Fiers 	47	April, 2014
Mike Fiers	44	August, 2011
Nelson Figeroa	44	July, 2004
4. Ariel Pena	43	July, 2014
Brad Mills	43	May, 2014
Jimmy Nelson	43	August, 2013
7. Taylor Jungmann	42	August, 2014
Wily Peralta	42	July, 2012
Yovani Gallardo	42	May, 2007
Yovani Gallardo	42	April, 2007



SOUNDS PINCH-HIT HOME RUN HISTORY

Date	Player	Opponent	Date	Player	Opponent
6/6/80	Mark Johnston	Chattanooga	6/21/01	Warren Morris	Memphis
4/28/81	Rob Ťeegarden	Memphis	7/2/01	Chris Petersen	at Tucson
5/4/82	Dean Craig	at Memphis	4/17/02	Trace Coquillette	at Fresno (G2)
5/5/82	Pat Callahan	at Memphis	6/27/02	Humberto Cota	at Iowa
8/14/82	Gary Smith	at Memphis	7/7/02	Chris Pritchett	Iowa
5/5/85	Joe Pittman	at Buffalo	6/17/03	Brad King	Iowa
8/11/85	Chris Pittaro	at Buffalo	4/13/04	Luis Figueroa	at Albuquerque
7/5/86	Pedro Chavez	Buffalo	6/19/04	Andy Abad	Albuquerque (G2)
7/8/87	Eddie Tanner	at Louisville	5/26/05	Brad Nelson	at Portland
8/26/87	Orsino Hill	Indianapolis	7/21/06	Ozzie Chavez	at Oklahoma City
8/5/88	Buddy Pryor	Indianapolis	4/6/07	Callix Crabbe	New Orleans
5/2/89	Chris Jones	at Iowa	4/13/07	JD Closser	at New Orleans
6/6/89	Eddie Tanner	at Louisville	9/1/07	Callix Crabbe	at Memphis
9/4/90	Chris Jones	at Iowa	5/28/08	Adam Heether	at Albuquerque
7/22/91	Adam Casillas	Denver	8/27/08	Brendan Katin	Albuquerque
8/10/91	Stanley Jefferson	Indianapolis	7/3/09	Joe Koshansky	at Round Rock
5/16/92	Todd Trafton	Oklahoma City	8/23/09	Joe Koshansky	at Albuquerque
7/19/92	Troy Afenir	at Denver	8/28/09	Erick Almonte	at Round Rock
8/12/94	Javier Ortiz	at Oklahoma City	5/10/10	Joe Koshansky	at Albuquerque
5/8/95	Chris Cron	Iowa	7/1/10	Johnny Raburn	New Orleans
5/29/96	Mike Robertson	Oklahoma City	7/9/10	Adam Stern	Memphis (G2)
6/12/98	Darrell Whitmore	Iowa	8/7/10	Joe Koshansky	at Reno
6/13/98	Chance Sanford	at Tacoma	4/21/11	Mike Rivera	at New Orleans
7/10/98	T.J. Staton	New Orleans	4/30/11	Brendan Katin	Albuquerque
7/24/98	T.J. Staton	at Colo. Springs	6/12/11	Erick Almonte	at Albuquerque
8/14/98	Chad Hermansen	Tucson	6/18/11	Jordan Brown	at Memphis
8/20/98	Darryl Brinkley	at Fresno	7/4/11	Erick Almonte	Memphis
9/2/98	Darrell Whitmore	Memphis	6/20/12	Sean Halton	Oklahoma City
7/25/99	Chad Hermansen	Las Vegas	8/4/12	Sean Halton	at Fresno
8/22/99	Mike Robertson	at Las Vegas	4/18/14	Kevin Mattison	Memphis
4/24/00	Darryl Brinkley	at New Orleans	7/23/14	Pete Orr	Colorado Springs
6/26/00	Brent Brede	Memphis	7/6/16	Max Muncy	at Memphis
8/3/00	Alex Hernandez	Colorado Springs	5/13/21	Bubba Derby	Memphis
4/26/01	Andy Barkett	at Colorado Springs			

SOUNDS TO THROW A NO-HITTER

Jim Deshaies Bryan Kelly Jack Armstrong John Wasdin*

Carlos Villanueva, Mike Meyers, Alec Zumwalt

Manny Parra*

Chris Smith, Sean Doolittle, Tucker Healy, Simon Castro 6/7/17 at Omaha

DATE & OPPONENT

5/4/84 vs. Columbus (GA) (7 Innings)

7/17/85 vs. Oklahoma City 8/7/88 vs. Indianapolis 4/7/03 vs. Albuquerque

7/15/06 vs. Memphis 6/25/07 at Round Rock

NO-HITTERS THROWN AGAINST THE SOUNDS

PLAYER

Jeff Cornell, Jacksonville Bob Veselic, Columbus (GA)

Randy Johnson & Pat Pacilla, Indianapolis

Rick Helling*, Oklahoma City

Chris Gissell & Jesus Sanchez, Colorado Springs

DATE & OPPONENT

5/16/81 in Nashville 8/25/83 in Columbus, GA 8/6/88 in Nashville

8/13/96 in Oklahoma City, Okla.

8/2/03 in Nashville

*Perfect Game

5 Ξ

IT FOR THE CYCLE
DATE & OPPONENT 6/30/01 at Tucson
5/21/04 at Sacramento
7/10/11 at Albuquerque

ORDER OF HITS

Single - 4th Inning Home Run - 6th Inning Double - 7th Inning Triple - 9th Inning Double - 1st Inning Single - 3rd Inning Home Run - 5th Inning Triple - 7th Inning Triple - 2nd Inning Home Run - 3rd Inning Double - 8th Inning Single - 9th Inning



SOUNDS GRAND SLAM HOME RUN HISTORY

<u>soun</u>	<u>DS GRAND SL</u>	AM HOME RUN	<u>HISTO</u>	<u>RY</u>	
Date	Player	Opponent	Date	Player	Opponent
4/24/79	Dave Van Gorder	lacksonville	7/19/01	Andy Barkett	Tacoma
8/19/79		Knoxville	8/28/01	Humberto Cota	at Memphis
7/9/80	Pat Tabler	Savannah	6/2/02	Armando Romero	Oklahoma
	Gary Smith	at Memphis	7/13/02		at Memphis
4/20/81	Erik Peterson	at Orlando	7/17/02		at Tacoma
5/3/81	Erik Peterson	at Charlotte	4/25/03		at Salt Lake
6/29/81		Birmingham	8/22/03		Oklahoma
8/4/81	Brian Poldberg	at Savannah	8/31/03	2	at Albuquerque
8/19/81	Willie McGee	at Birmingham	4/21/04		Albuquerque
5/2/82	Brian Poldberg	Jacksonville	1. 1.	J.R. House	Oklahoma
	Mark Salas	Memphis		J.R. House	at Iowa
6/18/83	Vic Mata	Memphis	7/28/04	Rich Thompson	Salt Lake
	Keith Smith	at Knoxville	9/3/04	Rich Thompson	at Memphis
7/26/83	Derwin McNealy	Memphis	5/28/05	Prince Fielder	New Orleans
8/14/83	Keith Smith	at Knoxville	6/18/05	Corey Hart	Iowa
8/19/83	Erik Peterson	Knoxville	4/30/06	Corey Hart	at New Orleans
6/5/87	Mike Manfre	Iowa	6/3/06	Mike Rivera	Albuquerque
8/31/87	Buddy Pryor	at Louisville	6/12/06	Vinny Rottino	Omaĥa
7/29/88	Luis Quinones	at Indianapolis	6/15/06	Graham Koonce	Omaha
8/12/88	Van Snider	at Louisville	6/2/07	Joe Dillon	Tucson
7/9/89	Tito Landrum	Oklahoma City	6/24/07	Mike Rivera	at Round Rock
6/16/90	Chris Jones	Louisville	6/29/07	Brad Nelson	at Albuquerque
9/9/90	Keith Lockhart	Omaha	4/16/08		Omaha
5/16/91	Reggie Jefferson	Oklahoma City	5/25/08	Brad Nelson	at Memphis
6/6/91	Terry Lee	Rochester	7/25/08		Tacoma
	Darnell Coles	Indianapolis	8/3/08	Chris Woodward	at Fresno
	Gary Green	at Louisville	8/16/08	Adam Heether	at Round Rock
	Jeff Schulz	Denver	6/14/09		Memphis
6/3/92	Russ Morman	Indianapolis	8/29/09		at Round Rock
	Russ Morman	Iowa	5/25/10		at Sacramento
4/8/93	Chris Cron	Iowa		Luis Cruz	Iowa
	Ron Coomer	New Orleans	8/16/10		Salt Lake
8/8/93	Warren Newson	Louisville		Brendan Katin	New Orleans
5/3/94	Dan Howitt	Buffalo	6/5/11	Taylor Green	at New Orleans
	Javier Ortiz	Buffalo	7/11/11	Taylor Green	at Albuquerque
	Fernando Ramsey	New Orleans	4/20/13		Omaha
	Chris Snopek	at Indianapolis	5/30/13		Iowa
	Chris Snopek	at Buffalo	4/18/14		Memphis
5/7/96	Julio Vinas	at Louisville	9/1/14	Jeremy Hermida	at Round Rock
8/2/96	Doug Brady	Indianapolis		Andrew Lambo	at Colo. Springs
4/20/97		Iowa		Renato Nunez	at Iowa
	Manny Martinez	Colo. Springs	6/4/16	Joey Wendle	at Salt Lake
	Mark Smith	at Tucson at Tucson		Joey Wendle	at Omaha Reno
	Chad Hermansen Chance Sanford	at Tucson at Tacoma	8/23/16	Bryan Anderson	at Omaha
7/11/98		New Orleans	6/1/17	Josh Rodriguez Franklin Barreto	at Iowa
7/24/98		at Colo. Springs	7/19/17		at Iowa at Iowa
	Ivan Cruz	Tucson	, ,	Mark Canha	Salt Lake
6/6/99	Dale Sveum	Memphis	6/8/18	Anthony Garcia	Tacoma
	Ray Montgomery	New Orleans	7/17/18	Anthony Garcia	Omaha
	Adam Hyzdu	Oklahoma	8/9/18	BI Boyd	at Colo. Springs
	Ivan Cruz	at Iowa	5/23/19	J - J -	Memphis
6/9/00	Jason Wood	at Colo. Springs	7/31/19		El Paso
	Brent Brede	Memphis	8/13/19	Andy Ibáñez	at Sacramento
	Adam Hyzdu	New Orleans		Zach Green	at Gwinnett
	Warren Morris	Omaha	J, 10/21		O
3/10/01		~			



SOUNDS HONOR ROLL

47 Sounds Named To Postseason All-Star Teams in Team History

YEAR	PLAYERS	YEAR	PLAYERS
1978:	Bruce Berenyi, Gene Menees	1994:	Ray Durham, Drew Denson,
1979:	Geoff Combe, Paul Householder,		Scott Ruffcorn
	Duane Walker	1996:	Jeff Abbott
1980:	Steve Balboni, Andy McGaffigan,	1997:	Jeff Abbott, Magglio Ordonez
	Buck Showalter, Pat Tabler	1999:	Chad Hermansen
1981:	Don Mattingly, Willie McGee,	2000:	Craig Wilson
	Jamie Werly	2003:	John Barnes, Mark Corey
1982:	Brian Dayett, Stefan Wever	2007:	R.A. Dickey, Adam Pettyjohn
1984:	Dan Pasqua, Keith Smith	2009:	Alcides Escobar
1985:	Darrell Brown, Scotti Madison	2011:	Taylor Green
1986:	Bruce Fields, German Rivera	2013:	Johnny Hellweg
1988:	Norm Charlton, Van Snider	2014:	Jimmy Nelson
1989:	Skeeter Barnes	2015:	Joey Wendle
1990:	Chris Hammond	2017:	Renato Nuñez
1991:	Terry Lee	2019:	David Carpenter
1992:	Geronimo Berroa	2021:	Luke Barker
1993:	Norberto Martin, Esteban Beltre		

SOUNDS TO WIN PCL PLAYER OF THE WEEK

DOCTIDO TO WIT	11 CE LETTER OI	TITE WEEK	
Player	Date Range	Player	Date Range
Kris Benson	June 1-7, 1998	Seth McClung	August 6-12, 2007
Kevin Grijak	July 13-19, 1998	Laynce Nix	August 13-19, 2007
Kris Benson (co-winner)	August 10-16, 1998	Lindsay Gulin	May 12-18, 2008
Kevin Pickford (co-winner)	August 10-16, 1998	Lindsay Gulin	August 18-24, 2008
Darryl Brinkley	April 19-25, 1999	Lindsay Gulin	June 1-7, 2009
Ivan Cruz	June 7-13, 1999	Jason Bourgeois	June 8-14, 2009
John Wehner	June 28-July 4, 1999	Tim Dillard	July 20-26, 2009
Ivan Cruz	April 6-16, 2000	Frankie De La Cruz	July 18-24, 2001
Dan Serafini	July 3-9, 2000	Mike Fiers	August 29-Sept. 5, 2011
Don Wengert	April 16-22, 2001	Brooks Conrad	May 21-27, 2012
Reed Secrist	July 16-22, 2001	Wily Peralta	July 2-8, 2012
Ryan Vogelsong	August 13-19, 2001	Caleb Gindl	August 20-26, 2012
Brian Meadows	June 3-9, 2002	Hiram Burgos	August 27-Sept. 3, 2012
Bronson Arroyo	August 5-11, 2002	Mike Fiers	April 28-May 4, 2014
Kevin Tolar	August 19-25, 2002	Matt Clark	August 18-24, 2014
John Wasdin	April 3-13, 2003	Barry Zito	May 25-June 1, 2015
John Barnes	April 14-20, 2003	Ryan Roberts	August 3-10, 2015
Brian Meadows	April 14-20, 2003	Dillon Overton	April 18-24, 2016
Brian Meadows	July 14-20, 2003	Jaycob Brugman	June 6-12, 2016
Nelson Figueroa	August 4-10, 2003	Bruce Maxwell	July 11-17, 2016
Ryan Vogelsong	August 25-Sept. 1, 2003	Jharel Cotton	August 8-14, 2016
J.R. House	May 17-23, 2004	Daniel Gossett	May 22-28, 2017
Nelson Figueroa	July 26-August 1, 2004	Chris Smith	June 5-11, 2017
Prince Fielder	May 23-29, 2005	Ben Bracewell	August 21-27, 2017
Corey Hart	August 1-7, 2005	James Naile	April 5-15, 2018
Jared Fernandez	July 10-16, 2006	Patrick Wisdom	August 5-11, 2019
Yovani Gallardo	May 14-20, 2007	Joe Palumbo	August 12-18, 2019
Manny Parra	June 25-July 1, 2007	Tyrone Taylor	May 24-30, 2021
		Aaron Ashby	May 31-June 6, 2021

SOUNDS OPENING DAY LINEUPS

April 15, 1978 Mickey DuVal, CF Randy Davidson, 2B Tony Moretto, RF George Weicker, 1B Tim Doerr, 3B Don Lyle, DH Duane Walker, LF Steve Hughes, SS Mark Miller, C Bill Dawley, P

Lost 4-2 at Memphis

April 16, 1979 Gary Redus, CF Rafael Santo Domingo, SS Paul Householder, RF Rick Duncan, 1B Gene Menees, 2B Duane Walker, LF Dave Van Gorder, C Skeeter Barnes, 3B Bill Dawley, P Lost 7-1 at Jacksonville

April 11, 1980 Nate Chapman, CF Buck Showalter, DH Ken Baker, RF Steve Balboni, 1B Pat Tabler, 2B Brian Davett, 3B Juan Espino, C Willie McGee, LF Rafael Santana, SS Tom Filer, P Lost 6-4 at Columbus (GA)

April 9, 1981 Otis Nixon, SS Ted Wilborn, LF Don Mattingly, 1B Wes Robbins, DH Rob Teegarden, RF Brian Dayett, 3B Willie McGee, CF Kevin Shannon, C Rafael Villaman, 2B Jamie Werly, P Won 8-7 vs. Birmingham

April 9, 1982 Otis Nixon, SS Huey Gayden, DH Jeff Reynolds, 3B Dean Craig, 1B Tommie Dodd, RF Brian Dayett, LF Scott Bradley, C Tim Knight, CF Rex Hudler, 2B Stefan Wever, P Lost 10-9 (13 inn.) at Columbus (GA) April 8, 1983 ic Mata, 2B Scott Bradley, C Tommie Dodd, DH Rob Teegarden, LF Mike Pagliarulo, 3B Todd Demeter, 1B Derwin McNealy, CF Keith Smith, SS Tim Knight, RF Mark Shiflett, P Lost 5-4 at Orlando April 9, 1984 Tommy Barrett, 2B Bobby Meacham, SS Orestes Destrade, LF Erik Peterson, 1B Dan Pasqua, DH Matt Gallegos, RF Mark Blaser, 3B Tim Knight, CF Pat Dempsey, C Jim Deshaies, P Won 7-3 at Orlando

April 11, 1985 Bobby Mitchell, CF Pedro Chavez,SS Scottie Earl, 2B Mike Laga, 1B Ron Johnson, DH Leon Roberts, RF Mark Smith, LF Bob Melvin, C Tom O'Malley, 3B Randy O'Neal, P Won 3-1 vs. Buffalo

April 11, 1986 Scottie Éarl, 2B Pat Sheridan, CF Tim Tolman, LF German Rivera, 3B Nelson Simmons, RF Matt Nokes, C Brian Harper, 1B Bruce Fields, DH Pedro Chavez, SS Bryan Kelly, P Won 6-3 vs. Indianapolis April 10, 1987 Max Venable, CF Jeff Treadway, 2B Chris Sabo, 3B Ron Henika, 1B Dan Boever, LF Orsino Hill, RF Terry McGriff, C Orlando Gonzalez, SS Lenny Harris, DH Scott Terry, P Won 8-4 vs. Omaha

April 7, 1988 Scottie Earl, 2B Dave Klipstein, CF Van Snider, RF Ron Roenicke, LF Luis Quinones, SS Marty Brown, 3B Greg Monda, 1B Doug Gwosdz, C Norm Charlton, P Won 7-6 vs. Indianapolis

April 5, 1989 Keith Lockhart, 2B Marty Brown, 1B Luis Quinones, 3B Van Snider, CF Rolando Roomes, RF Chris Jones, LF Ieff Richardson, SS Joe Oliver, C Jack Armstrong, P Lost 4-2 at Indianapolis

April 6, 1990 Leo Garcia, CF Paul Noce, SS Skeeter Barnes, RF Darryl Motley, DH Kevin Pearson, 2B Brian Lane, 3B Reggie Jefferson, 1B Chris Jones, LF Donnie Scott, C Rodney Imes, P Lost 8-6 at Omaha April 10, 1991 Billy Bates, 2B Adam Casillas, LF Reggie Jefferson, DH Terry Lee, 1B Denny Gonzalez, 3B Chris Jones, RF Leo Garcia, CF Donnie Scott, C Freddie Benavides, SS Rodney Imes, P Won 2-1 vs. Omaha

April 9, 1992 Nick Capra, CF Jeff Small, 2B Jeff Stone, DH Geronimo Berroa, LF Darnell Coles, 3B Mark Howie, 1B Dan Wilson, C Gary Green, SS Ruben Escalera, RF Gino Minutelli, P Lost 6-2 at Denver

April 8, 1993 Shawn Jeter, CF Esteban Beltre, SS Chris Cron, 3B Drew Denson, 1B Brad Komminsk, RF Scott Cepicky, LF loe Hall, DH Matt Merullo, C Norberto Martin, 2B Larry Thomas, P Won 8-5 vs. Iowa

April 7, 1994 Norberto Martin, SS Gary Thurman, CF Dann Howitt, LF Drew Denson, DH Domingo Martinez, 1B Javier Ortiz, RF Olmedo Saenz, 3B Ray Durham, 2B Clemente Alvarez, C Steve Schrenk, P Won 10-5 at Oklahoma City

April 7, 1995 Fernando Ramsey, CF Mike Robertson, 1B Bob Zupcic, LF Chris Cron, 3B Henry Cotto, DH Kerry Valrie, RF Dave Milstien, SS Junior Ortiz, Ć Doug Brady, 2B Brian Keyser, P Won 6-3 at Buffalo

April 4, 1996 Doug Brady, 2B Fernando Ramsey, CF Jose Munoz, DH Olmedo Saenz, 3B Jeff Abbott, LF Mike Robertson, 1B Kerry Valrie, RF Julio Vinas, C Craig Wilson, SS Luis Andujar, P Lost 8-5 vs. Buffalo

April 4, 1997 Mike Cameron, CF Jeff Abbott, LF Greg Norton, 3B Mario Valdez, 1B Magglio Ordonez, RF Gene Schall, DH Robert Machado, C Frank Menechino, 2B Craig Wilson, SS Tom Fordham, P Lost 4-3 (11 inn.) at Buffalo

April 7, 1998 Manny Martinez, CF Abraham Nunez, SS Darrell Whitmore, LF Ron Wright, 1B Aramis Ramirez, 3B Steve Decker, C Chad Hermansen, 2B Steve Bieser, RF Sean Lawrence, P Lost 7-2 at Iowa

April 8, 1999 Chad Hermansen, CF Emil Brown, RF Aramis Ramirez, 3B Ivan Cruz, 1B Tim Laker, C Doug Strange, 2B Darryl Brinkley, DH Ray Montgomery, LF Kevin Polcovich, SS Bob Milacki, P Won 7-0 vs. Edmonton April 6, 2000 Tike Redman, CF Abraham Nunez, SS Darryl Brinkley, DH Ivan Cruz, 1B Ray Montgomery, LF Emil Brown, RF Jason Wood, 2B Tim Laker, C Jarrod Patterson, 3B Danny Leon, P Won 10-5 at Omaha

April 4, 2001 Tike Redman, CF Warren Morris, 2B Chad Hermansen, LF Craig Wilson, 1B Adam Hyzdu, RF Humberto Cota, C Jason Wood, SS Rob Mackowiak, 3B Sam McConnell, P Lost 3-2 at Memphis



SOUNDS OPENING DAY LINEUPS

April 4, 2002
Tike Redman, CF
Shawn Gilbert, SS
Humberto Cota, C
Ryan Radmanovich, RF
Adam Hyzdu, LF
Curtis Pride, DH
Reed Secrist, 3B
Chris Pritchett, IB
David Post, 2B
Bronson Arroyo, P

Bronson Arroyo, P Lost 12-5 vs. Sacramento April 3, 2003 Tony Alvarez, LF Dave Doster, 2B Mike Gulan, 3B Adam Hyzdu, CF Carlos Rivera, 1B

Humberto Cota, C Aaron Holbert, SS Ryan Vogelsong, P Won 5-4 vs. Iowa

J.J. Davis, RF

April 8, 2004
Tony Alvarez, LF
Terry Shumpert, 2B
Andy Abad, RF
Ruben Mateo, CF
Carlos Rivera, 1B
Chris Truby, 3B
Tomas de la Rosa, SS
Keith McDonald, C
Nelson Figueroa, P
Lost 6-3 vs. Colorado Springs

April 7, 2005 Dave Krynzel, CF Rickie Weeks, 2B Prince Fielder, 1B Corey Hart, RF Brad Nelson, LF Kevin Orie, 3B Pat Borders, C Steve Scarborough, SS Jose Capellan, P Won 7-3 (7 inn.) vs. New Orleans

April 7, 2006
Tony Gwynn, CF
Dave Krynzel, LF
Vinny Rottino, 3B
Nelson Cruz, RF
Brad Nelson, 1B
Brent Abernathy, DH
Jermaine Clark, 2B
Mark Johnson, C
Enrique Cruz, SS
Ben Hendrickson, P
Lost 5-3 at Omaha

April 5, 2007
Callix Crabbe, 2B
JD Closser, C
Drew Anderson, CF
Ryan Braun, 3B
Joe Dillon, LF
Brad Nelson, 1B
Vinny Rottino, RF
Ozzie Chavez, SS
Zach Jackson, P
Lost 4-1 ys. New Orleans

April 3, 2008 Hernan Iribarren, LF Laynce Nix, CF Vinny Rottino, C Eric Munson, 1B Adam Heether, 3B Brendan Katin, RF Ozzie Chavez, SS Abraham Nunez, 2B Zach Jackson, P Lost 5-2 vs. New Orleans

April 9, 2009
Tony Gwynn, Jr., CF
Alcides Escobar, SS
Mat Gamel, 3B
Brendan Katin, RF
Joc Koshansky, 1B
Angel Salome, C
Hernan Iribarren, 2B
Jason Bourgeois, LF
Sam Narron, P
Lost 7-5 vs. New Orleans

April 8, 2010 Norris Hopper, CF Eric Farris, 2B Trent Oelijen, LF Brendan Katin, RF Joe Koshansky, 1B Adam Heether, 3B Angel Salome, C Luis Cruz, SS Kameron Loe, P Won 6-3 at Iowa

April 7, 2011
Eric Farris, 2B
Caleb Gindl, CF
Mat Gamel, 1B
Brett Carroll, RF
Zelous Wheeler, 3B
Brandon Boggs, LF
Martin Maldonado, C
Edwin Maysonet, SS
Amaury Rívas, P
Won 5-1 vs. New Orleans

April 5, 2012 Logan Schafer, CF Eric Farris, 2B Caleb Gindl, RF Taylor Green, 3B Sean Halton, 1B Corey Patterson, LF Martin Maldonado, C Edwin Maysonet, SS Wily Peralta, P Lost 6-2 at New Orleans

April 4, 2013 Josh Prince, CF Scooter Gennett, 2B Hunter Morris, 1B Sean Halton, LF Caleb Gindl, RF Stephen Parker, 3B Blake Lalli, C Blake Davis, SS Tyler Thornburg, P Won 5-4 ws. New Orleans

April 4, 2014 Irving Falu, 3B Elian Herrera, 2B Robinzon Diaz, C Hunter Morris, 1B Sean Halton, DH Caleb Gindl, RF Eugenio Velez, LF Hector Gomez, SS Kevin Mattison, CF Johnny Hellweg, P Won 4-2 at Omaha

April 9, 2015 Alden Carrithers, DH Andy Parrino, SS Max Muncy, 1B Jason Pridie, CF Kent Matthes, RF Bryan Anderson, C Joey Wendle, 2B Niuman Romero, 3B Matt Angle, LF Chris Bassit, P Lost 7-5 in Colorado Springs

April 4, 2016
Tyler Ladendorf, CF
Joey Wendle, 2B
Jake Smolinski, LF
Matt Olson, RF
Chad Pinder, SS
Rangel Ravelo, 1B
Max Muncy, DH
Renato Nunez, 3B
Bruce Maxwell, C
Chris Smith, P
Lost 5-0 vs. Oklahoma City

April 6, 2017
Franklin Barreto, SS
Jaff Decker, CF
Renato Nuñez, DH
Chris Parmelee, RF
Chad Pinder, 2B
Matt Olson, 1B
Matt Chapman, 3B
Bruce Maxwell, C
Andrew Lambo, LF
Daniel Gossett, P
Lost 2-1 (11 inn.) at Round
Rock

April 5, 2018 Jorge Mateo, SS Dustin Fowler, CF Franklin Barretto, 2B Renato Nuñez, 1B Mark Canha, RF Sheldon Neuse, 3B Anthony Garcia, DH Nick Martini, LF Dustin Garneau, C

April 4, 2019
Zack Granite, DH
Willie Calhoun, LF
Matt Davidson, 1B
Patrick Wisdom, 3B
Danny Santana, CF
Jose Trevino, C
Nolan Fontana, 2B
Eli White, SS
Carlos Tocci, RF
Lost 5-4 vs. Iowa

May 4, 2021 Dee Strange-Gordon, SS Derek Fisher, RF Dustin Peterson, 1B Jace Peterson, LF Zach Green, 3B Corey Ray, CF Mario Feliciano, C Jamie Westbrook, 2B Weston Wilson, DH Josh Lindblom, P Lost 8-6 at Toledo

ALL-TIME RECORDS Season Openers: 19-24 Home Openers: 25-18

POSTSEASON HISTORY

POSTSEASON HISTORY				
1979 (SOUTHERN LEAGUE) Manager - George Scherger Defeated Memphis, two games to one in W	DATE September 3 September 4 September 5 Vestern Division Fi	OPPONENT Memphis at Memphis at Memphis nals	W/L W L W	SCORE 10-2 4-3 (10) 5-2
·	DATE September 6 September 7 September 8 September 9	OPPONENT Columbus (GA) Columbus (GA) at Columbus (GA) at Columbus (GA)	W/L L W W	4-3 3-1 14-7 6-2
Defeated Columbus, three games to one to	win Southern Lea	gue Championship		
1980 (SOUTHERN LEAGUE) Manager - Stump Merrill Lost to Memphis, three games to one in W	DATE September 3 September 4 September 5 September 6 estern Division Fire	OPPONENT at Memphis at Memphis Memphis Memphis Memphis	W/L L L W L	SCORE 5-0 8-4 10-9 6-3
1981 (SOUTHERN LEAGUE) Manager - Stump Merrill	DATE September 3 September 4 September 5	OPPONENT at Memphis at Memphis at Memphis	W/L W W	SCORE 9-7 (12) 16-8 9-4
Defeated Memphis, three games to none in	DATE September 11 September 12 September 13 September 14	Finals OPPONENT at Orlando at Orlando Orlando Orlando Orlando	W/L L L W L	SCORE 4-2 7-1 10-2 7-4
Lost to Orlando, three games to one in Sou		mpionship Series		
1982 (SOUTHERN LEAGUE) Manager - Johnny Oates	DATE September 3 September 4 September 5 September 6	OPPONENT at Knoxville at Knoxville Knoxville Knoxville	W/L L W W	SCORE 7-3 5-1 3-0 9-7
Defeated Knoxville, three games to one in	DATE September 7 September 8 September 9 September 10	OPPONENT at Jacksonville at Jacksonville Jacksonville Jacksonville	W/L L W W	SCORE 3-2 4-1 2-0 5-3 (13)
Defeated Jacksonville, three games to one	to win Southern Le	eague Championship		
1983 (SOUTHERN LEAGUE) Manager - Doug Holmquist Lost to Birmingham, three games to two in	DATE September 3 September 4 September 5 September 6 September 7 Western Division	OPPONENT at Birmingham at Birmingham Birmingham Birmingham Birmingham Finals	W/L W L L W L	7-6 4-3 4-2 6-1 7-5
1984 (SOUTHERN LEAGUE) Manager - Jim Marshall	DATE September 5 September 6 September 7 September 8	OPPONENT at Knoxville at Knoxville Knoxville Knoxville	W/L W L L L	SCORE 5-4 6-3 5-3 4-3
Lost to Knoxville, three games to one in Wo	estern Division Fir	nals		
1990 (AMERICAN ASSOCIATION) Manager - Pete Mackanin Loct to Omaha, three games to two in Ame	DATE September 5 September 6 September 7 September 8 September 9 September 9	OPPONENT at Omaha at Omaha Omaha Omaha Omaha	W/L L W L W L	SCORE 1-0 5-3 8-7 (20) 5-4 8-7
Lost to Omaha, three games to two in Ame	TICALI ASSOCIATION	Championship Series		



POSTSEASON HISTORY

POSTSEASON HISTORY				
1993 (AMERICAN ASSOCIATION) Manager - Rick Renick	DATE September 8 September 9 September 10 September 11 September 12	OPPONENT Iowa Iowa Iowa at Iowa at Iowa	W/L W L L L W	SCORE 12-3 3-1 6-3 5-2 9-6
	September 13	at Iowa	W	4-1
Lost to Iowa, four games to three in America	September 14 can Association Ch	at Iowa ampionship Series	L	3-2 (11)
1994 (AMERICAN ASSOCIATION) Manager - Rick Renick	DATE September 7 September 8	OPPONENT at New Orleans at New Orleans	W/L W W	SCORE 4-0 10-4
Defeated New Orleans, three games to non	September 9 e in American Ass DATE	at New Orleans ociation Semifinals OPPONENT	W W/L	7-5 SCORE
	September 11 September 12 September 13 September 14	Indianapolis Indianapolis at Indianapolis at Indianapolis	L W L L	5-3 1-0 6-3 7-5
Lost to Indianapolis, three games to one in	American Associa	tion Championship Series		
2003 (PACIFIC COAST LEAGUE) Manager - Trent Jewett	DATE September 3 September 4 September 5 September 6	OPPONENT Albuquerque Albuquerque at Albuquerque at Albuquerque	W/L W L W	SCORE 6-5 7-5 12-10 (12) 3-1
Defeated Albuquerque, three games to one	DATE	OPPONENT	W/L	SCORE
	September 9 September 10	Sacramento Sacramento	L L	4-2 7-2
Lost to Sacramento, three games to none in	September 11 Pacific Coast Lea	at Sacramento gue Championship Series	L	8-1
2005 (PACIFIC COAST LEAGUE) Manager - Frank Kremblas	DATE September 7 September 8 September 9 September 10 September 11	OPPONENT at Oklahoma at Oklahoma Oklahoma Oklahoma Oklahoma	W/L W L L W W	5-4 7-5 2-1 3-1 7-3
Defeated Oklahoma, three games to two in	American Confere DATE	nce Finals OPPONENT	W/L	SCORE
Defeated Tacoma, three games to none to v	September 13 September 14 September 16	Tacoma Tacoma at Tacoma	W W W	8-6 11-5 5-2 (13)
Deleated Tacollia, tillee games to holle to v	viii i aciiic Coast L	eague Championsinp		
2006 (PACIFIC COAST LEAGUE) Manager - Frank Kremblas	DATE September 6 September 7 September 8 September 9 September 10	OPPONENT Round Rock Round Rock at Round Rock at Round Rock at Round Rock	W/L W L L W L	SCORE 4-0 4-3 6-5 (10) 2-0 8-0
Lost to Round Rock, three games to two in	American Confere	nce Finals		
2007 (PACIFIC COAST LEAGUE) Manager - Frank Kremblas	DATE September 5 September 6 September 7 September 8	at New Orleans at New Orleans At New Orleans New Orleans New Orleans	W/L L L W L	SCORE 3-2 5-1 6-5 (10) 6-0
Lost to New Orleans, three games to one in	minericali Confer	circe Finais		
2016 (PACIFIC COAST LEAGUE) Manager - Steve Scarsone Lost to Oklahoma City, three games to two	DATE September 7 September 8 September 9 September 10 September 11 in American Confe	OPPONENT at Oklahoma City at Oklahoma City Oklahoma City Oklahoma City Oklahoma City erence Finals	W/L W L W L L	10-7 5-2 6-5 7-1 10-9

 $\begin{array}{l} \textbf{League Championship Appearances:}\ 1979,\ 1981,\ 1982,\ 1990,\ 1993,\ 1994,\ 2003,\ 2005 \\ \textbf{League Championships:}\ 1979,\ 1982,\ 2005 \\ \end{array}$



SKEETER BARNES 1979, 1988-1990



William Henry "Skeeter" Barnes III ranks as one of the all-time fan favorites at Greer Stadium and currently stands as the Nashville Sounds career leader in hits (517), doubles (94), at-bats (1,898), and games played (514).

He played two stints with the Sounds, in 1979 (AA-Reds) and again from 1988-90 (AAA-Reds) and ranks among the top three in every major offensive category on the Nashville career leaderboard.

Barnes enjoyed success during both stints as a member of the Sounds. He was a member of Nashville's first Southern League championship-winning squad in 1979, pacing the club with 145 games played in his second year as a pro.



He excelled at the plate in his second go-around in Music City, pacing the Triple-A American Association with 39 doubles in 1989 to earn a spot on the league's postseason All-Star team and led the circuit with 156 hits in 1990, a year in which he also ranked among the league leaders with 83 runs scored and 34 stolen bases in helping guide the Sounds to a berth in the American Association championship series (Nashville lost to Omaha, 3-2).

The 16-year veteran spent time in the Cincinnati, Montreal, Philadelphia, St. Louis, Milwaukee, Pittsburgh, and Detroit organizations during his pro career after being selected by the Reds in the first round (16th overall selection) of the June 1978 draft.

Barnes spent parts of nine major league seasons with the Reds, Expos, Cardinals, and Tigers and accumulated a .259 average over 353 ML games. It was Skeeter's versatility as a utility player that earned him a spot in the big leagues. Barnes played seven different positions at the major-league level, a feat that most cannot list on their resume.

Additional highlights of Barnes' major- and minor-league career include:

- Hit a career-high .368 for the rookie-level Billings Mustangs during his first pro season in 1978 ... and lost the Pioneer League batting race by nearly 100 points to teammate Eddie Milner, whose .462 mark still stands as an unsurpassed standard in any minor league season of 200 or more at-bats.
- Selected as team MVP and Eastern League All-Star in 1982 after a full year with Waterbury (AA-Reds).
- Initiated a triple play for Detroit on July 3, 1992, catching an attempted squeeze bunt by Seattle's Omar Vizquel, tagging Dave Valle and throwing to first baseman Cecil Fielder to force out Harold Reynolds in the fifth inning.

Skeeter Barnes' #00 was retired by the Nashville Sounds in the early 1990s.

CAREER STATISTICS

YEAR	CLUB	AVG	G	AB	R	Н	2B	3B	HR	RBI	BB	so	SB	CS
1979	Nashville (AA)	.266	145	500	54	133	19	4	12	77	27	64	5	3
1988	Nashville (AAA)	.259	101	328	43	85	15	0	4	34	17	40	15	3
1989	Nashville (AAA)	.303	124	472	57	143	39	3	6	55	32	59	15	6
1990	Nashville (AAA)	.285	144	548	83	156	21	2	7	66	47	57	34	11
Nashv	ille Totals	.280	514	1848	237	517	94	9	29	232	123	220	69	23
Minor 1	League Totals	.296	1633	5985	883	1773	337	52	121	900	464	622	278	99
Major I	League Totals	.259	353	614	95	159	30	4	14	83	41	74	20	18



DON MATTINGLY 1981

18

Donald Arthur Mattingly played just one season in Nashville but made quite an impression on Music City while manning first base for the New York Yankees' Double-A affiliate in 1981.

Mattingly batted .316 (173-for-547) with seven homers and 98 RBIs in 141 games with the Sounds that season. He led the team in games played, hits, doubles (35) and RBIs; his 35 doubles were also the tops in the Southern League that year.

He also ranked among team leaders in hitting (2nd), at-bats (2nd), runs scored (4th-74), homers (T-4th), and walks (2nd-64). Mattingly only struck out an impressive 55 times in his 547 at-bats that year.

At the end of the year, he was named the Yankees' Minor League Player of the Year as well as to the TOPPS and Southern League All-Star teams.

"Donnie Baseball" established himself as one of the preeminent major-league stars of the 1980s. He hit for average and power, fielded his position at first base with brilliance and displayed a work ethic and charisma reminiscent of Yankee greats of the past.



He became an everyday major league player in 1984 and hit 23 homers en route to capturing the batting title on the last day of the season with a .343 average that edged teammate Dave Winfield's .340. In doing so, he became the first Yankee left-handed hitter to bat over .340 since Lou Gehrig hit .351 in 1937.

Mattingly established himself as a dominant hitter from 1984 through 1989. In each of those seasons, he hit over .300, collected more than 186 hits, and -- except for 1988 -- drove in 100 or more runs. During that period, no major league player had more RBIs than his 684, and only Wade Boggs (1,269) had more hits than Mattingly's 1,219. Mattingly displayed his power in 1985 when, batting third in the Yankee lineup, he amassed career highs of 35 home runs and a league-leading 145 RBIs en route to being named AL MVP (note: Willie McGee, another former Sound and Mattingly's

teammate on the 1981 Nashville squad, captured the NL MVP award that year while playing for the St. Louis Cardinals).

In 1986, Mattingly set new Yankees marks for doubles (53) and hits (238) in a season, becoming the first Yankee since Lou Gehrig to log three consecutive 200-hit seasons. During the 1987 season, Mattingly set or tied five remarkable major league records. He hit six grand slams to set a new single-season mark (he had never hit one prior to 1987). He tied Dale Long's 1956 record by homering in eight consecutive games from July 8-18. His 10 homers during that period were a major league record for total homers in an eight-game streak, and his concurrent streak of 10 games with at least one extra-base hit broke Babe Ruth's 1921 AL record. The power streak ended on July 20, the night Mattingly tied the major league record of 22 putouts by a first baseman in a nine-inning game.

From 1985 through 1989, he won five consecutive Gold Glove awards at first base. Along with Chick Gandil (1916-1919) of the legendary Chicago "Black Sox," Mattingly (1984-1987) holds the record of leading AL first basemen in fielding percentage for four consecutive years. Upon his retirement in 1997, his .996 lifetime fielding percentage at first base tied him for the all-time lead. His extraordinary fielding skills allowed him to play second base and third base on a few occasions despite throwing left-handed.

Don Mattingly returned to Greer Stadium on August 12, 1999, when his #18 was retired by the Nashville in an on-field ceremony.

CAREER STATISTICS

YEAR CLUB	AVG	G	AB	R	H	^{2}B	3B	HR	RBI	BB	SO	SB	CS
1981 Nashville (AA)	.316	141	547	74	173	35	4	7	98	64	55	4	2
Minor League Totals	.332	500	1482	288	612	112	16	37	346	232	132	17	16
Major League Totals	.307	1785	7003	1007	2153	442	20	222	1099	588	444	14	9

ALL-TIME NASH	<u>IVILLE SOUND</u>	<u>S ROSTER</u>
NAME	YEAR(S)	MLB SERVICE
A (41)	(-)	
Abad, Andy	2004, '07	A's 01, Red Sox 03, Reds 06
Abbott, Jeff	1996-97	White Sox 97-00, Marlins 01
Abernathy, Brent	2006	Devil Rays 01-03, Royals 04, Twins 05
Acevedo, Juan	2004	Rockies 95/00, Mets 97, Cardinals 98-99,
, ,		Brewers 00, Marlins 01, Tigers 02, Yankees 03,
		Blue Jays 03
Adams, Mike	2005-06	Brewers 04-06, Padres 08-11, Rangers 11-12,
		Phillies 13-14
Afenir, Troy	1992	Astros 87, A's 90-91, Reds 92
Ah Yat, Paul	1999-01	
Alcantara, Arismendy	2016	Cubs 14-15, A's 16, Reds 17
Alcantara, Raul	2016-18	A's 16-17
Aldrich, Russell	1979	
Aliotti, Anthony	2015	
Allard, Kolby	2019	Braves 18, Rangers 19-21
Allen, Luke	2004	Dodgers 02, Rockies 03
Allen, Neil	1990	Mets 75-83, Cardinals 83-85, Yankees 85/87-89,
1 111011, 1 (011	1,,,,	White Sox 86-87, Indians 89
Almonte, Erick	2009-12	Yankees 01/03, Brewers 11
Almonte, Hector	2004	Marlins 99, Red Sox 03, Expos 03
Alvarez, Clemente	1993-94	Marinis 77, 1eed 50x 05, Expos 05
Alvarez, Henderson	2016	Blue Jays 11-12, Marlins 13-15
Alvarez, Jose	1991-92	Braves 81-82, 88-89
Alvarez, R.J.	2015-16, '21	Padres 14, A's 15
Alvarez, Tavo	1998	Expos 95-96
Alvarez, Tony	2003-04	Pirates 02/04
Alvarez, Wilson	1993	Rangers 89, White Sox 91-97, Giants 97,
mvarez, whoom	1773	Devil Rays 98-00/02, Dodgers 03-04
Anderson, Brett	2018	A's 09-13/18-19, Rockies 14, Dodgers 15-16, Cubs 17,
miderson, Drett	2010	Blue Jays 17, Brewers 20-21
Anderson Bryan	2015-16	Cardinals 10/12, White Sox 13, A's 14-15
Anderson, Bryan	2006-07, '09-10	Brewers 06
Anderson, Drew	1998-2000	Pirates 99-02, Reds 03, Cubs 04, Red Sox 04
Anderson, Jimmy Anderson, Josh	2010	Astros 07, Braves 08, Tigers 09, Royals 09
	2021	ristios 07, braves 00, rigers 07, Royais 07
Andrews, Clayton		White Sey 05 06 Blue Jeys 06 08
Andujar, Luis Angle, Matt	1996, 2000 2015	White Sox 95-96, Blue Jays 96-98 Orioles 11
	2007	Diamondbacks 04-06, Brewers 07, Orioles 08,
Aquino, Greg	2007	Indians 09
Acreino Ismaal	2018	mulans 09
Aquino, Ismael Arlis, Patrick	2009-11	
		Pade 88 01 Indiana 02 Marlina 03 Panagara 04
Armstrong, Jack	1988-89, '91 1979	Reds 88-91, Indians 92, Marlins 93, Rangers 94
Armstrong, Mike		Padres 80-81, Royals 82-83, Yankees 84-86, Indians 87
Arroyo, Bronson	1999-2002	Pirates 00-02, Red Sox 03-05, Reds 06-13/17,
Ashby Asson	2021	Diamondbacks 14 Brewers 21
Ashby, Aaron	2000	
Aven, Bruce	2000	Indians 97/02, Marlins 99, Pirates 00,
Arriand John	2000 10 417	Dodgers 00-01 Proving 00-13/21 Cardinals 13 Indians 14
Axford, John	2009-10, '17	Brewers 09-13/21, Cardinals 13, Indians 14,
		Pirates 14, Rockies 15, A's 16-17, Blue Jays 18,
Arrana Milro	2000.01	Dodgers 18
Ayers, Mike	2000-01	
D (117)		
B (117)	2000	D-1 C 02 04 C Jin-1- 05 04 Cineta 07 00
Bailey, Cory	2000	Red Sox 93-94, Cardinals 95-96, Giants 97-98,
D.I. D.:	2012	Royals 01-03
Baker, Brian	2012	T' 04 07 T : 00 00
Baker, Doug	1985-86	Tigers 84-87, Twins 88-90
Baker, Kenny	1980	Y 1 04 02 /00 00 P 1 04 00 Y 1
Balboni, Steve	1980	Yankees 81-83/89-90, Royals 84-88, Mariners 88,
D 11 : 1	1002.06	Rangers 93
Baldwin, James	1993-96	White Sox 95-01, Dodgers 01, Mariners 02, Royals 03,
D.11 : 7.1	1001	Twins 03, Mets 04, Orioles 05, Rangers 05
Baldwin, Johnny	1984	F : 04/02 04 P 05 P 05 40/:::5
Balfour, Grant	2007	Twins 01/03-04, Brewers 07, Rays 07-10/14-15,
		A's 11-13



ALL-TIME NASH	<u>VILLE SOUND</u>	OS ROSTER
Bandy, Jett	2019	Angels 15-16, Brewers 18
Banes, David	1982	
Baptist, Travis	2000	Twins 98
Barfield, John	1993	Rangers 89-91
Barker, Luke Barkett, Andy	2021 2001	Pirates 01
Barlow, Joe	2019	Rangers 21
Barnes, John	2003	Twins 00-01
Barnes, Skeeter	1979, '88-90	Reds 83-84/89, Expos 85, Cardinals 87, Tigers 91-94
Barnwell, Chris	2005-07	Brewers 06
Barreto, Franklin	2016-18	A's 18-20, Angels 20
Barrett, Tommy	1984	Phillies 88-89, Red Sox 92
Barthol, Blake	2003	W/l-i+- C 14 A2- 15 21
Bassitt, Chris	2015, '17-18 2008	White Sox 14, A's 15-21
Bateman, Joe Bates, Billy	1990-91	Brewers 89-90, Reds 90
Battle, Allen	1997	Cardinals 95, A's 96
Bawcom, Logan	2017	
Bay, Jason	2004	Padres 03, Pirates 03-08, Red Sox 08-09, Mets 10-12,
		Mariners 13
Bayless, Trevor	2015	
Beattie, Andrew	2006	
Beck, Preston Beeler, Pete	2019 1991	
Bell, Derek	2001	Blue Jays 91-92, Padres 93-94, Astros 95-99, Mets 00,
Den, Derek	2001	Pirates 01
Beltre, Esteban	1993	White Sox 91-92, Rangers 94-95, Red Sox 96
Benavides, Freddie	1989-91	Reds 91-92, Rockies 93, Expos 94
Benjamin, Wes	2019	Rangers 20-21
Bennett, Jeff	2003, '05, '10	Brewers 04, Braves 07-09, Rays 09
Benson, Kris	1998, 2002	Pirates 99-00/02-04, Mets 04-05, Orioles 06,
Berblinger Jeff	2001	Rangers 09, Diamondbacks 10 Cardinals 97
Berblinger, Jeff Bere, Jason	1993, '95-97	White Sox 93-98, Reds 98-99, Brewers 99-00,
Dere, Jason	1775, 75 77	Indians 00/03, Cubs 01-02
Berenyi, Bruce	1978	Reds 80-84, Mets 84-86
Bergman, Dave	1985	Yankees 75,77, Astros 78-81, Giants 81-83, Tigers 84-92
Berroa, Geronimo	1992	Braves 89-90, Reds 92, Marlins 93, A's 94-97, Orioles 97,
D 16.1	1005	Indians 98, Tigers 98, Blue Jays 99, Dodgers 00
Berry, Mark	1987	
Bersano, Mark	1982-83 1995-97	White Sox 95-97
Bertotti, Mike Bettinger, Alec	2021	Brewers 21
Bianchi, Jeff	2012-14	Brewers 12-14, Red Sox 15
Bibbs, Kennard	2006	,
Bibens-Dirkx, Austin	2019	Rangers 17-18
Bieser, Steve	1998-99	Mets 97, Pirates 98
Bird, Kyle	2019	Rangers 19
Birtsas, Tim	1988, '90	A's 85-86, Reds 88-90 A's 17-21
Blackburn, Paul Blair, Carson	2017 2015-16	As 17-21 As 15
Blaser, Mark	1983-84	715 13
Blazek, Michael	2014	Cardinals 13, Brewers 13/15-17, Nationals 19
Bleich, Jeremy	2018	A's 18
Boever, Dan	1987-88	
Boggs, Brandon	2011	Rangers 08-10, Brewers 11
Bolton, Rodney	1993-95	White Sox 93/95
Bolton, Tom	1995, '98	Red Sox 87-92, Reds 92, Tigers 93, Orioles 94
Borders, Pat	2005	Blue Jays 88-94/99, Royals 95, Astros 95, Cardinals 96, Angels 96, Indians 97-99, Mariners 01-04/05, Twins 04
Boris, Paul	1980	Twins 82
Boscan, J.C. Bourgeois, Jason	2006 2009	Braves 10-12 White Sox 08, Brewers 09, Astros 10-12, Royals 12,
Douigeois, Jason	2007	Rays 13, Reds 14-15
Boxberger, Rod	1981	, 0 10, 1000 11 10
Boyd, BJ	2016, '18	
Boyd, Jason	1999, 2004	Pirates 99/04, Phillies 00, Padres 02, Indians 03
Bracewell, Ben	2017-18	



ALL-TIME NASHVILLE SOUNDS ROSTER Braddock, Zach 2010-11 Brewers 10-11 1982-83, '92 Bradley, Scott Yankees 84-85, White Sox 86, Mariners 86-92, Reds 92 Brady, Doug 1993, 95-97 White Sox 95 Brady, Michael 2017 A's 17 2018 Bragg, Sam 1991-92 Reds 92-97, Indians 97-98 Branson, Jeff Brantley, Mickey 1992 Mariners 86-89 Branyan, Russell 2005, '08 Indians 98-02/10, Reds 02-03, Brewers 04-05/08, Devil Rays 06, Padres 06/07, Phillies 07, Cardinals 07, Mariners 09/10, Diamondbacks 11, Angels 11 2015-16 Brasier, Ryan Angels 13, Red Sox 18-21 Braun, Ryan 2007 Brewers 07-20 Brav. Steve 2006-08 Brede, Brent 2000 Twins 96-97, Diamondbacks 98 Breining, Fred 1985-86 Giants 80-83, Expos 84 1998-2000 Brinkley, Darryl 1998 Brito, Luis 2015 Royals 14-15, A's 15/18-19, Orioles 19 Brooks, Aaron Brooks, Frank Pirates 04, Braves 05 2003-04 Brown, Adrian 1998-2000, '02 Pirates 97-02, Red Sox 03, Royals 04, Rangers 06 Brown, Darrell 1985 Tigers 81, A's 82, Twins 83-84 Brown, Emil 1999-2000 Pirates 97-01, Padres 01, Reds 03, Royals 05-07, A's 08, Mets 09 2011-12 Indians 10, Marlins 13 Brown, Jordan Brown, Keith 1988-92 Reds 88-92 Brown, Marty 1988-89 Reds 88-89, Orioles 90 Brown, Randy 1998 Brown, Scott 1978-79 Reds 81 Brown, Zack 2021 1982-83, '85 Browning, Mike Browning, Tom 1987 Reds 84-94, Royals 95 Pirates 15, Brewers 16-18, Mets 19, Orioles 19, Broxton, Keon 2021 Mariners 19 Bruback, Matt 2003 Brugman, Jaycob 2016-17 A's 17 Brumfield, Jacob 1992 Reds 92-94, Pirates 95-96, Blue Jays 96-97/99, Dodgers 99 Bruney, Brian 2010 Diamondbacks 04-05, Yankees 06-09, Nationals 10, White Sox 12 Bruno, Joe 1989 Buchanan, Bob 1992 Reds 85, Royals 89 Buchter, Ryan 2018 Braves 14, Padres 16-17, Royals 17, A's 18-19 Buckner, Billy 2014 Royals 07, Diamondbacks 08-10, Angels 13, Padres 14 Buller, Dayton 2011-13 Burgos, Hiram 2012-14 Brewers 13 Burke, Brock 2019 Rangers 19 Burke, Tim 1983 Expos 85-91, Mets 91-92, Yankees 92 Burnett, Sean 2004 Pirates 04/07-09, Nationals 10-12, Angels 13-14 Burns, Billy 2015-16 A's 14-16, Royals 16-17 Burns, Mike 2009 Reds 06, Red Sox 06, Brewers 09 Bush, Dave 2008 Blue Jays 04-05, Brewers 06-10, Rangers 11 Bushing, Chris 1992-94 Reds 93 Butler, Josh 2009-12 Brewers 09 Butterfield, Brian 1982 C (107) Cahill, Trevor 2018 A's 09-11/18, Diamondbacks 12-14, Braves 15, Cubs 15-16, Padres 17, Royals 17, Angels 19, Giants 20 Pirates 21 Cain, Lorenzo 2008, '10, '21 Brewers 10/18-21, Royals 11-17 Calhoun, Willie 2019 Rangers 17-21 A's 83 Callahan, Ben 1982-84 Callahan, Pat 1980-83 Camacho, Joseph 2017-18 Cameron, Mike 1997, 2008 White Sox 95-98, Reds 99, Mariners 00-03, Mets 04-05, Padres 06-07, Brewers 08-09, Red Sox 10-11, Marlins 11



Royals 04-05, Devil Rays 06-07, Blue Jays 08-11,

2001-03

Camp, Shawn

ALL-TIME NASHV	ILLE SOUNDS	ROSTER
Campos, Frank	1993	
Canale, George	1998	Brewers 89-91
Candaele, Casey	1998	Expos 86-88, Astros 88/90-93, Indians 96-97
Canha, Mark	2017-18	A's 15-21
Capellan, Jose	2005, '07	Braves 04, Brewers 05-07, Tigers 07, Rockies 08
Cappuccio, Carmine	1995-97	
Cappuzello, George	1979, '84	Tigers 81, Astros 82
Capra, Nick	1992	Rangers 82-83/85/91, Royals 88
Capuano, Chris	2010	Diamondbacks 03, Brewers 04-07/10/16, Mets 11,
		Dodgers 12-13, Red Sox 14, Yankees 14-15
Carle, Shane	2019	Rockies 17, Braves 18-19
Carlin, Luke	2015	Padres 08, Diamondbacks 09, Indians 10/12
Carpenter, David	2019	Astros 11-12, Blue Jays 12, Braves 13-14, Yankees 15
F ,		Nationals 15, Rangers 19
Carrithers, Alden	2015	
Carroll, Brett	2011	Marlins 07-10, Brewers 11, Nationals 12
Carson, Matt	2015	A's 09-10, Twins 12, Indians 13
Carter, Chris	2017	A's 10-12, Astros 13-15, Brewers 16, Yankees 17
Carter, Jeff	1993	White Sox 91
Caruso, Gene	1998	
Cary, Chuck	1985-86, '93	Tigers 85-86, Braves 87-88, Yankees 89-91,
37	,	White Sox 93
Casillas, Adam	1990-91	
Castaneda, Victor	2021	
Castillo, Carlos	1997	White Sox 97-99
Castillo, Frank	1999	Cubs 91-97, Rockies 97, Tigers 98, Blue Jays 00,
		Red Sox 01-02/04
Castillo, Jesus	2021	
Castro, Angel	2015-16	A's 15
Castro, Luis	2021	
Castro, Simon	2017-18	White Sox 13, Rockies 15, A's 17
Cate, Troy	2008	Cardinals 07
Caufield, Chuckie	2010	
Cedeno, Blas	2002	
Cepicky, Scott	1993	
Chapman, Matt	2016-17	A's 17-21
Chapman, Nate	1980-82	
Charlton, Norm	1987-88	Reds 88-92/00, Mariners 93/95-97/01-02, Phillies 95,
		Orioles 98, Braves 98, Devil Rays 99
Chavez, Ozzie	2006-08, '13	
Chavez, Pedro	1985-86	
Chavez, Wilton	2006	
Choate, Randy	2008	Yankees 00-03, Diamondbacks 04-07, Rays 09-10,
		Marlins 11-12, Dodgers 12, Cardinals 13-15
Christiansen, Clay	1981-82	Yankees 84
Christiansen, Jason	1999	Pirates 95-00, Cardinals 00-01, Giants 01-05, Angels 05
Chrysler, Clint	2001	
Chulk, Vinnie	2012	Blue Jays 03-06, Giants 06-08, Indians 09, Brewers 12
Cirillo, Jeff	2005	Brewers 94-99/05-06, Rockies 00-01, Mariners 02-03,
		Padres 04, Twins 07, Diamondbacks 07
Clark, Jermaine	2006	Tigers 01, Rangers 03, Reds 04, A's 05
Clark, Matt	2014	Brewers 14
Clemons, Chris	1997	White Sox 97
Cleto, Ambioris	2000	
Clontz, Brad	1999-2000	Braves 95-97, Dodgers 98, Mets 98, Pirates 99-00
Closser, JD	2007	Rockies 04-06
Coca, Yeison	2021	
Cody, Chris	2009	
Coffey, Todd	2010	Reds 05-08, Brewers 08-10, Nationals 11, Dodgers 12
Coffman, Jim	1983	
Coke, Phil	2015	Yankees 08-09/15, Tigers 10-14, Cubs 15, Blue Jays 15,
		Pirates 16
Coker, Calvin	2018	
Cole, Hunter	2019	
Coleman, Ken	1994	N
Coles, Darnell	1992	Mariners 83-85/88-90, Tigers 86-87/90,
		Pirates 87-88, Giants 91, Reds 92, Blue Jays 93-94,
		Cardinals 95, Rockies 97

	ALL-TIME NASHV	<u>'ILLE SOUNDS</u>	<u>ROSTER</u>
	Collins, Dave	1987	Angels 75-76, Mariners 77, Reds 78-81/87-89,
			Yankees 82, Blue Jays 83-84, A's 85, Tigers 86,
			Cardinals 90
	Colome, Jesus	2009	Devil Rays 01-06, Nationals 07-09, Brewers 09,
	Goronie, Jeous	2002	Mariners 10
	Colvard, Benny	1990	
	Combe, Geoff	1978-79	Reds 80-81
	Conner, Jeff	1985-86	
	Conrad, Brooks	2012	A's 08, Braves 09-11, Brewers 12, Rays 12, Padres 14
	Cook, Ryan	2015	Diamondbacks 11, A's 12-15, Red Sox 15
	Coolbaugh, Scott	1992	Rangers 89-90, Padres 91, Cardinals 94
	Coomer, Ron	1993	Twins 95-00, Cubs 01, Yankees 02, Dodgers 03
	Cooper, Don	1980	Twins 81-82, Blue Jays 83, Yankees 85
	Coquillette, Trace	2002	Expos 99-00
	Corbett, Doug	1978	Twins 80-82, Rockies 82-86, Orioles 87
	Cordova, Francisco	1999, 2001	Pirates 96-01
	Corey, Mark	2003-04	Mets 01-02, Rockies 02, Pirates 03-04
	Corporan, Carlos	2008-09	Brewers 09, Astros 11-14, Rangers 15
	Costello, Fred	1995	Dieweis 05, fistios 11 11, italigeis 15
	Cota, Humberto	2001-04	Pirates 01-07
	Cotto, Henry	1995	Cubs 84, Yankees 85-87, Mariners 88-93, Marlins 93
	Cotton, Jharel	2016-17	A's 16-17, Rangers 21
		1997, 2001	715 10-17, Rangers 21
	Cotton, John Coughlin, Kevin		
		1993, '95	Dodgers 14 15 Az 15 19 Twins 20 21
	Coulombe, Daniel	2016, '18 2021	Dodgers 14-15, A's 15-18, Twins 20-21 Brewers 21
	Cousins, Jake	2021	Phillies 18-19
	Cozens, Dylan	2007-08	Padres 08
	Crabbe, Callix		radies 06
	Craig, Dean	1982 2014	Brewers 15-16
	Cravy, Tyler	1998	Phillies 96
	Crawford, Carlos		
	Cron, Chris	1993, '95	Angels 91, White Sox 92 Cardinals 02-03, Brewers 03
	Crudale, Mike	2004	
	Cruz, Enrique	2006 1999-00	Brewers 03, Reds 07
	Cruz, Ivan		Yankees 97, Pirates 99-00, Cardinals 02
	Cruz, Luis	2010	Pirates 08-09, Brewers 10, Dodgers 12-13, Yankees 13
	Cruz, Nelson	1997	White Sox 97, Tigers 99-00, Astros 01-02
	Cruz, Nelson R.	2005-06	Brewers 05, Rangers 06-13, Orioles 14, Mariners 15-18
	Comm. Winter	1005	Twins 19-21, Rays 21
	Cruz, Victor	1985	Blue Jays 78, Indians 79-80, Pirates 81, Rangers 83
	Csefalvay, John	1984	C 1' 1 42
ı	Curtis, Jermaine	2017	Cardinals 13
ı	Curtis, Zac	2019	Diamondbacks 16, Mariners 17, Phillies 17-18,
ı	Consider Design	1007	Rangers 18
ı	Cusack, Rocky	1986	
ı	Cutshall, Bill	1987	
ı	D (76)		
ı	D (76) Dabney, Fred	1993	
ı			Parking 16/19/20 Paragra 21
l	Dahl, David	2021	Rockies 16/18-20, Rangers 21
	Dahl, Greg	1978	Indians 89
	Dalena, Pete	1983-84	THURAIS 69
	Daniels, David	1998	Dissess 11 12/14 DEILIS 15 Days 16 17 Ded Con 17
	d'Arnaud, Chase	2019	Pirates 11-12/14, Phillies 15, Braves 16-17, Red Sox 17
	D : 1.00	1007.07	Padres 17, Giants 18
	Darwin, Jeff	1996-97	Mariners 94, White Sox 96-97
	Davidson, Matt	2019	Diamondbacks 13, White Sox 16-18, Reds 20
	Davidson, Randy	1978	0 1 1 11
	Davis, Blake	2013	Orioles 11
	Davis, Doug	2010	Rangers 99-03, Blue Jays 03, Brewers 03-06/10,
	Danie II-	2015	Diamondbacks 07-09, Cubs 11
	Davis, Ike	2015	Mets 10-14, Pirates 14, A's 15, Yankees 16
	Davis, J.J.	2003-04	Pirates 02-04, Nationals 05
	Davis, John	1985, '95	Royals 87, White Sox 88-89, Padres 90
	Davis, Kane	1999, 2005	Indians 00, Brewers 00/05, Rockies 01, Mets 02,
	Dania Manta 1	2012	Phillies 07
	Davis, Kentrail	2013	D
	Davis, Khris	2012-13	Brewers 13-15, A's 16-20/21, Rangers 21



ALL-TIME NASHVILLE SOUNDS ROSTER			
Dawley, Bill	1978-79	Astros 83-85, White Sox 86, Cardinals 87, Phillies 88, A's 89	
Dayett, Brian	1980-82	Yankees 83-84, Cubs 85-87	
Decker, Jaff	2017	Padres 13, Pirates 14-15, Rays 16, A's 17	
Decker, Steve	1998	Giants 90-92/96, Marlins 93/95, Rockies 96, Angels 99	
DeFrancesco, Tony	1988, '90-91	T' 07 M I' 00 D 1 00 D 14	
De La Cruz, Frankie	2011, '13	Tigers 07, Marlins 08, Padres 09, Brewers 11	
De La Rosa, Eury	2015	Diamondbacks 13-14	
De La Rosa, Anderson De la Rosa, Tomas	2010, '13 2002-04	Expos 00-01, Giants 06	
De La Torre, Jose	2014	Red Sox 13	
De Los Santos, Fautino	2012	A's 11-12	
Del Pozo, Miguel	2019	Angels 19, Pirates 20, Tigers 21	
Demaria, Chris	2006	Royals 05, Brewers 06	
Demeter, Todd	1983		
Dempsey, Pat	1984	D 10 02	
Denman, Brian	1985-86	Red Sox 82	
Denson, Drew Depreta-Johnson, Tyler	1993-94 2019	Braves 89, White Sox 93	
Derby, Bubba	2021		
Deshaies, Jim	1984	Yankees 84, Astros 85-91, Padres 92, Giants 93,	
, , , .		Twins 93-94, Phillies 95	
DeShields, Delino	2019	Rangers 15-19, Indians 20, Reds 21	
Dessens, Elmer	1998, 2007	Pirates 96-98, Reds 00-02, Diamondbacks 03-04,	
		Dodgers 04-06, Royals 06, Brewers 07, Rockies 07,	
D . 1 0 .	4004	Braves 08, Mets 09-10	
Destrade, Orestes	1984	Yankees 87, Pirates 88, Marlins 93-94	
Detwiler, Ross	2016-17	Nationals 07/09-14, Rangers 15, Braves 15, Indians 16, A's 16, Mariners 18, White Sox 19-20, Marlins 21,	
		Padres 21	
Devencenzi, Jordan	2016	Tudico 21	
Dewey, Duane	1984		
Dewey, Mark	2001	Giants 90/95-96, Mets 92, Pirates 93-94	
Diaz, Brent	2021		
Diaz, Kiki	1992	DI I 00 D' 00 00	
Diaz, Robinzon	2014	Blue Jays 08, Pirates 08-09 Rodo 88 03, White Say 05, Province 05	
Dibble, Rob Dickey, R.A.	1987-88 2007	Reds 88-93, White Sox 95, Brewers 95 Rangers 01/03-06, Mariners 08, Twins 09, Mets 10-12,	
Diekey, R.A.	2007	Blue Jays 13-16, Braves 17	
DiFelice, Mark	2007-08, '11	Brewers 08-09/11	
Dillard, Tim	2007-14, '19	Brewers 08-09/11-12	
Dillon, Joe	2007-08	Marlins 05, Brewers 07-08, Rays 09	
Diorio, Mike	2000		
DiSarcina, Glenn	1996	0.11.04	
Dodd, Tommie	1982-83	Orioles 86	
Doerr, Tim	1978 1998		
Doman, Roger Donaldson, Bo	2001		
Doolittle, Ryan	2016		
Doolittle, Sean	2015-16	A's 12-17, Nationals 17-20, Reds 21, Mariners 21	
Doster, Dave	2003	Phillies 96/99	
Doubront, Felix	2017	Red Sox 10-14, Cubs 14, Blue Jays 15, A's 15	
Dougherty, Jim	1999, 2002	Astros 95-96, A's 98, Pirates 99	
Dowdy, Brett	2010	P 10	
Dowdy, Kyle	2019	Rangers 19	
Downs, Brian Drabek, Doug	1997 1984	Yankees 86, Pirates 87-92, Astros 93-96, White Sox 97,	
Diaben, Doug	1,07	Orioles 98	
Drahman, Brian	1993	White Sox 91-93, Marlins 94	
Drummond, Tim	1992	Pirates 87, Twins 89-90	
Duffy, Chris	2009	Pirates 05-07, Brewers 09	
Dull, Ryan	2015, '17-18	A's 15-19, Yankees 19, Blue Jays 19	
Dunbar, Matt	1999	Marlins 95	
Duncan, Rick Durham, Ray	1978-79	White Sey 05 02 A's 02 Cients 03 08 Browner 00	
Durrington, Trent	1994 2005	White Sox 95-02, A's 02, Giants 03-08, Brewers 08 Angels 99-00/03, Brewers 04-05	
Duval, Mickey	1978	ingels // ou/ ou, Diewels or-ou	
,,			



ALL-TIME NASH	<u>VILLE SOUNDS</u>	S ROSTER
E (17)		
Earl, Scottie	1985-86, '88	Tigers 84
Edge, Tim	1998	0
Eibner, Brett	2016	Royals 16, A's 16, Dodgers 17
Ellis, Robert	1994-96	Angels 96, Diamondbacks 01, Dodgers 02,
		Rangers 03
Elston, Guy	1981-82	8
Engle, Dave	1986	Twins 81-85, Tigers 86, Expos 87-88, Brewers 89
Erickson, Matt	2005	Brewers 04
Esasky, Nick	1987	Reds 83-88, Red Sox 89, Braves 90
Escalera, Ruben	1992	1000 05 00, 100 001 07, 210 00 70
Escobar, Alcides	2009	Brewers 08-10, Royals 11-17
Espinal, Yoel	2019	Dieweis 00 10, Royals 11 17
Espino, Juan	1980	Yankees 82-83/85-86
Estrada, Marco	2010, '12-13	Nationals 09, Brewers 10-14, Blue Jays 15-17
Evans, Dave	1998	radonals 67, Diewels 10 11, Dide Jays 15 17
	1997	
Evans, Jason Evaland Dana	2006	Brewers 05-06, Diamondbacks 07, A's 08-09,
Eveland, Dana	2000	
		Blue Jays 10, Pirates 10, Dodgers 11, Orioles 12,
Except Pasts	2005.06	Mets 14, Braves 15, Rays 16
Evert, Brett	2005-06	
E (46)		
F (46)	2010	Panagara 10, Paya 10, 21
Fairbanks, Pete	2019	Rangers 19, Rays 19-21
Fallon, Bob	1986	White Sox 84-85
Falu, Irving	2014	Royals 12-13, Brewers 14, Padres 14
Farris, Eric	2010-12	Brewers 11-12
Faulk, Kelly	1983-84	D 1 44.44.6.1.44.65 + 47.4 + 40.D 1.40
Federowicz, Tim	2019	Dodgers 11-14, Cubs 16, Giants 17, Astros 18, Reds 18
E'ID I	2010	Rangers 19
Feigl, Brady	2019	D 04
Feliciano, Mario	2021	Brewers 21
Ferguson, Mark	1984	D 1 04 02 4 02 04 D 04
Fernandez, Jared	2006	Reds 01-02, Astros 03-04, Brewers 06
Ferreyra, Raul	1979	
Fielder, Prince	2005	Brewers 05-11, Tigers 12-13, Rangers 14-16
Fields, Bruce	1986	Tigers 86, Mariners 88-89
Fields, Josh	2019	Astros 13-16, Dodgers 16-18
Fiers, Mike	2011-14	Brewers 11-15, Astros 15-17, Tigers 18, A's 18-21
Figaro, Alfredo	2013-14	Tigers 09-10, Brewers 13-14
Figueroa, Luis D.	2004	
Figueroa, Luis R.	2000-01, '11	Pirates 01, Blue Jays 06, Giants 07
Figueroa, Nelson	2003-04	Phillies 00-01/10, Brewers 02, Pirates 03-04, Mets 08-09,
		Astros 10-11
File, Dylan	2021	
Filer, Tom	1980	Cubs 82, Blue Jays 85, Brewers 88-90, Mets 92
Filson, Pete	1981	Twins 82-86, White Sox 86, Yankees 87, Royals 90
Finley, Brian	1987-88	
Finnegan, Kyle	2017-18	Nationals 20-21
Fisher, Brian	1992	Yankees 85-86, Pirates 87-89, Astros 90, Mariners 92
Fisher, Derek	2021	Astros 17-19, Blue Jays 19-20, Brewers 21
Flores, Randy	2011	Rangers 02, Rockies 02/09-10, Cardinals 04-08,
		Twins 10
Fogg, Josh	2003	Pirates 02-05, Rockies 06-07/09, Reds 08
Fontana, Nolan	2019	Angels 17-18
Fontenot, Ray	1982	Yankees 83-84, Cubs 85-86, Twins 86
Fordham, Tom	1996-97, 2003	White Sox 97-98
Forsythe, Blake	2015	
Forsythe, Logan	2021	Padres 11-13, Rays 14-16, Dodgers 17-18, Twins 18
, , ,		Rangers 19, Marlins 20
Foster, Steve	1991-92	Reds 91-93
Foulke, Keith	1997	Giants 97, White Sox 97-02, A's 03, Red Sox 04-06
Fowler, Don	1984	, ,
Fowler, Dustin	2018	Yankees 17, A's 18, Pirates 21
Francis, Bowden	2021	
Frankoff, Seth	2015	Cubs 17
Fraraccio, Dan	1995	
Frazier, Parker	2015	



ALL-TIME NASHVILLE SOUNDS ROSTER Freiman, Nate 2015 A's 13-14 Friedrichs, Kyle 2018 Fuller, Jim 2015 Fussell, Chris 2004 Orioles 98, Royals 99-00 G (84) Gagne, Eric 2008 Dodgers 99-06, Rangers 07, Red Sox 07, Brewers 08 Gajkowski, Steve 1995-96 Mariners 98 Gallardo, Yovani 2007-08 Brewers 07-14, Rangers 15, Orioles 16, Mariners 17 Gallegos, Matt 1983-84 Gamel, Mat 2008-11 Brewers 08-12 Garate, Victor 2012 Nationals 09 Garcia, Anthony 2018 Garcia, Freddy A. 1998-99 Pirates 95/97-99, Braves 99 Garcia, Leo 1987-88, 90-91 Reds 87-88 Garcia, Luis Tigers 99 2002 Garcia, Mike 1999-2000 Pirates 99-00 Garcia, Ramon 1993 White Sox 91, Brewers 96, Astros 97 Garcia, Victor 1991 Garciaparra, Michael 2009 Gardewine, Nick 2019 Rangers 17-18 2008 Gardner, Richie Garland, Wayne 1982 Orioles 73-76, Indians 77-81 Garneau, Dustin 2018 Rockies 15-17, A's 17/19, White Sox 18, Angels 19, Astros 20, Tigers 21 Garner, Cole 2013 Rockies 11 Garrett, Reed 2019 Tigers 19 Garner, Kevin 1992 Gayden, Huey 1982 Geisler, Phil 1998 2013 Gennett, Scooter Brewers 13-16, Reds 17-19, Giants 19 2015 Gentry, Craig Rangers 09-13, A's 14-15, Angels 16 Germann, Mark 1989 Giard, Ken 1998-99 Gibaut, Ian 2019 Rays 19, Rangers 19-20, Twins 21 Gibbons, Jay Orioles 01-07, Dodgers 10-11 2008, 12 Gibson, Paul Tigers 88-91, Mets 92-93, Yankees 93-94/96 1986 1993, 2002-03 Gilbert, Shawn Mets 97-98, Cardinals 98, Dodgers 00 Gillespie, Cole 2009 Diamondbacks 10-11, Cubs 13, Mariners 14, Blue Jays 14, Marlins 15-16 Gindl, Caleb 2011-14 Brewers 13-14 Ginter, Matt 2007, '09 White Sox 00-03, Mets 04, Tigers 05, Indians 08 Gleckel, Scott 1980 Glover, Gary 2005 Blue Jays 99, White Sox 01-03, Angels 03, Brewers 04-05, Devil Rays 07-08, Tigers 08 Godley, Zack 2021 Diamondbacks 15-19, Blue Jays 19, Red Sox 20 Brewers 21 Goldby, Cooper 2018 Goldstein, Jason 2018 Gomes, Wayne 2002 Phillies 97-01, Giants 01, Red Sox 02 Gomez, Carlos 2010 Mets 07, Twins 08-09, Brewers 10-15, Astros 15-16, Rangers 16-17 Gomez, Hector 2014 Rockies 11, Brewers 14 Gonzalez, Andy 2011-12 White Sox 07, Indians 08, Marlins 09 Gonzalez, Angel 1991 Gonzalez, Denny 1990-92 Pirates 84-88, Indians 89 Pirates 72-73/77-78, Royals 74, Yankees 74, Gonzalez, Fernando 1984 Padres 78-79 Gonzalez, Mike 2003-04 Pirates 03-06, Braves 07-09, Orioles 10-11, Rangers 11, Nationals 12, Brewers 13 Gonzalez, Orlando 1987-88 Gorzelanny, Tom 2014 Pirates 05-09, Cubs 09-10, Nationals 11-12, Brewers 13-14, Tigers 15, Indians 16 Gossett, Daniel 2016-18 A's 17-18 2003 Pirates 03-09, Cubs 09-11 Grabow, John 1984 Graham, Randy



Twins 17

Blue Jays 14, A's 15-18, Mariners 20-21, Astros 21

Granite, Zack

Graveman, Kendall

2019

2015, '17-18

ALL-TIME NASH	IVILLE SOUNI	OS ROSTER
Gray, Jeff	1987-89	Reds 88, Red Sox 90-91
Gray, Sonny	2017	A's 13-17, Yankees 17-18, Reds 19-21
Grebeck, Craig	1994	White Sox 90-95, Marlins 96, Angels 97, Blue Jays
,8		98-00, Red Sox 01
Green, Gary	1992	Padres 86/89, Rangers 90-91, Reds 92
Green, Nick	2009	, , 8 ,
Green, Scarborough	2001	Rangers 99-00
Green, Sean	2011	Mariners 06-08, Mets 09-10, Brewers 11
Green, Taylor	2011-12, '14	Brewers 11-12
Green, Zach	2021	Giants 19
Greinke, Zack	2011	Royals 04-10, Brewers 11-12, Angels 12, Dodgers
.,		13-15, Diamondbacks 16-19, Astros 19-21
Griffin, A.J.	2015	A's 12-13, Rangers 16-17
Griffin, Joe	1978	, 0
Griffin, Mike	1989	Yankees 79-81, Cubs 81, Padres 82, Orioles 87,
•		Reds 89
Grijak, Kevin	1998	
Gross, Gabe	2007	Blue Jays 04-05, Brewers 06-08, Rays 08
Gross, Kip	1990-91	Reds 90-91, Dodgers 92-93, Red Sox 99, Astros 00
Grubb, John	1986	Padres 72-76, Indians 77-78, Rangers 78-82,
73		Tigers 83-87
Guarnaccia, John	1978	· ·
Guerra, Randy	1981-82	
Guerrier, Matt	2002-03	Twins 04-10/14, Dodgers 11-13, Cubs 13
Guerrieri, Taylor	2019	Blue Jays 18, Rangers 19
Guillen, Jose	1999	Pirates 97-99, Devil Rays 99-01, Diamondbacks 02,
7.3		Reds 02-03, A's 03, Angels 04, Nationals 05-06,
		Mariners 07, Royals 08-10, Giants 10
Gulan, Mike	2003	Cardinals 97, Marlins 01
Gulden, Brad	1980	Dodgers 78, Yankees 79-80, Mariners 81, Expos 82,
		Reds 84, Giants 86
Gulin, Lindsay	2007-09	
Gustave, Jandel	2021	Astros 16-17, Giants 19, Brewers 21
Guy, Brad	2001	
Guzman, Ronald	2019	Rangers 18-21
Gwosdz, Doug	1988-89	ŭ
Gwynn Jr., Tony	2006-09	Brewers 06-08, Padres 09-10, Dodgers 11-12,
		Phillies 14
H (105)		
Haad, Yamid	2001	Pirates 99, Giants 05
Hackman, Luther	2004, '06-07	Rockies 99, Cardinals 00-02, Padres 03
Hager, Jake	2021	Mets 21, Diamondbacks 21
Hahn, Jesse	2016-17	Padres 14, A's 15-17, Royals 19-21
Hall, Bill	2009	Brewers 02-09, Mariners 09, Red Sox 10, Astros 11,
		Giants 11, Orioles 12
Hall, Drew	1991	Cubs 86-88, Rangers 89, Expos 90
Hall, Joe	1993-94	White Sox 94, Tigers 95/97
Hall, Kris	2015	
Hall, Mel	1996	Cubs 81-84, Indians 84-88, Yankees 89-92,
		Giants 96
Halperin, Mike	1998	
Halton, Sean	2012-14	Brewers 13
Hamilton, Bobby	1978-79	
Hammaker, Atlee	1994-95	Royals 81, Giants 82-90, Padres 90-91,
	4000.00	White Sox 94-95
Hammond, Chris	1989-90	Reds 90-92/06, Marlins 93-96/98, Red Sox 97,
11 1.0	2000	Braves 02, Yankees 03, A's 04, Padres 05
Hammond, Steve	2008	D 42
Hand, Donovan	2010-14	Brewers 13
Hanggie, Dan	1980-81	D 1 05 / 1 07 D 07 D 07
Hansell, Greg	1999	Dodgers 95, Twins 96, Brewers 97, Pirates 99
Hardy, J.J.	2009	Brewers 05-09, Twins 10, Orioles 11-17
Harper, Brian	1986	Angels 79/81, Pirates 82-84, Cardinals 85,
II : D : 1	1070	Tigers 86, A's 87/95, Twins 88-93, Brewers 94
Harris, Butch	1978	
Harris, James	2015	Angele 70, 91
Harris, John	1985	Angels 79-81



ALL-TIME NASHV	<u>/ILLE SOUNDS</u>	ROSTER
Harris, Lenny	1987-89	Reds 88-89/94-98, Dodgers 89-93, Mets 98/00-01, Rockies 99, Diamondbacks 99-00, Brewers 02,
**		Cubs 03, Marlins 03-06
Hart, Corey	2005-06, '09, '11	Brewers 04-12, Mariners 14, Pirates 15
Hart, Corey D.	2005	P. 10. 44
Hassan, Alex	2015	Red Sox 14
Hasselhoff, Derek	1997	N. F. 44.44 D. L. 45.47 N. 47.40
Hatcher, Chris	2018	Marlins 11-14, Dodgers 15-17, A's 17-18
Haverbusch, Kevin	2001-02	
Hawkins, John	1984	T : 05 02 C 1 04 05 C: + 05 O : 1 06
Hawkins, LaTroy	2010-11	Twins 95-03, Cubs 04-05, Giants 05, Orioles 06, Rockies 07/14-15 Yankees 08, Astros 08-09, Brewers 10-11, Angels 12, Mets 13, Blue Jays 15
Hayden, Alan	1989	
Haynie, Jason	1998	A2 4 6 47 A4
Healy, Ryon	2016	A's 16-17, Mariners 18-19, Brewers 20
Healy, Tucker	2016-17	D 40.04
Hearn, Taylor	2019	Rangers 19-21
Heathcott, Mike	1997	White Sox 98
Heathcott, Slade	2018	Yankees 15
Heckathorn, Kyle	2013-14	
Heether, Adam	2008-10	Dhillion 06
Heflin, Bronson	2000	Phillies 96
Henry, Payton	2021	Marlins 21 Page 21 20 Page 21
Heineman, Scott	2019	Rangers 19-20, Reds 21
Heinkel, Don	1985-86 2005-06	Tigers 88, Cardinals 89
Helling, Rick	2005-06	Rangers 94-96/97-01, Marlins 96-97/03,
Hellweg, Johnny	2013 14	Diamondbacks 02, Orioles 03, Brewers 05-06 Brewers 13
Hench, Bill	2013-14 1980, '82	Dieweis 13
Henderson, Jim	2011-12, '14	Brewers 12-14, Mets 16
Hendrickson, Ben	2005-06	Brewers 04/06
Hendriks, Liam	2016, '18	Twins 11-13, Royals 14, Blue Jays 14-15, A's 16-20,
		White Sox 21
Henika, Ron	1987	
Henneman, Mike	1986	Tigers 87-95, Astros 95, Rangers 96
Hensley, Clay	2013	Padres 05-08, Marlins 10-11, Giants 12
Heredia, Julian	1998	
Hermansen, Chad	1998-02	Pirates 98-02, Cubs 02, Dodgers 03, Blue Jays 04
Hermida, Jeremy	2014	Marlins 05-09, Red Sox 10, Athletics 10, Reds 11, Padres 11-12
Hernaiz, Jesus	1983	P' + 00.04
Hernandez, Alex	2000-01	Pirates 00-01
Hernandez, Ariel	2019	Reds 17
Hernandez, Cesar	1992	Reds 92-93
Hernandez, Chuck	1983	
Hernandez, Juan	1984 2011	Reds 08-10, Brewers 11, Mets 11
Herrera, Daniel Ray Herrera, Elian	2014	Dodgers 12-13, Brewers 14-15
Herrera, Ronald	2019	Yankees 17
Hill, Bobby	2003	Cubs 02-03, Pirates 03-05
Hill, Milt	1990-92	Reds 91-93, Braves 94, Mariners 94
Hill, Orsino	1987	redo y 1 y 3, Braves y 1, Marinero y 1
Hinton, Robert	2009-11	
Hiura, Keston	2021	Brewers 19-21
Hobbs, Rodney	1986	Dieweig 17 Ei
Hoey, Jim	2013	Orioles 06-07, Twins 11
Hoffman, Trevor	1992, 2009	Marlins 93, Padres 93-08, Brewers 09-10
Holbert, Aaron	2003	Cardinals 96, Reds 05
Holle, Greg	2013	,
Holtz, Mike	2003	Angels 96-01, A's 02, Padres 02, Red Sox 06
Hopf, J.R.	2007-08	
Hopper, Norris	2010	Reds 06-08
House, J.R.	2004	Pirates 03-04, Astros 06/08, Orioles 07
Householder, Paul	1979	Reds 80-84, Cardinals 84, Brewers 85-86, Astros 87
Housman, Jeff	2005	
Houston, Ryan	2009	
Howard, Ben	2008	Padres 02-03, Marlins 04



ALL-TIME NASHVILLE SOUNDS ROSTER Howard, Chris 1993 White Sox 93, Red Sox 94, Rangers 95

Howard, Matt 1999 Yankees 96 Howard, Thomas 2001 Padres 90-92, Indians 92-93, Reds 93-96, Astros 97,

Dodgers 98, Cardinals 99-00

Howard, Tim 1995 Howell, Jay 1978 Reds 80, Cubs 81, Yankees 82-84, A's 85-87, Dodgers 88-92, Braves 93, Rangers 94

Howie, Mark 1992 Howitt, Dann 1994-95

A's 89-92, Mariners 92-93, White Sox 94 Huang, Wei-Chieh 2019 Rangers 19 Hudler, Rex 1982 Yankees 84-85, Orioles 86, Expos 88-90, Cardinals 90-92, Angels 94-96, Phillies 97-98 Huff, Mike 1993 Dodgers 89, Indians 91, White Sox 91-93,

Blue Jays 94-96

Hughes, Greg 1979 Hummel, Cooper 2021 Hughes, Keith 1984 Hughes, Steve 1978-79 Huntington, John 1978 Huntzinger, Brock 2015 Hurlbutt, Dustin 2017

Hurst, Jimmy 1996 Tigers 97 Hynes, Colt 2016 Padres 13, Blue Jays 15

1999, 2001-03 Pirates 00-03, Red Sox 04/05, Padres 05, Rangers 06 Hyzdu, Adam

I (6)

Ibáñez, Andy 2019 Rangers 21 Imes, Rodney 1990-91 Iribarren, Hernan 2008-09 Brewers 08-09

Ishikawa, Travis Giants 06/08-10/14-15, Brewers 12, Orioles 13, 2012

Yankees 13, Pirates 14-15 Izquierdo, Hansel 2004 Marlins 02

Izturis, Cesar 2012

Blue Javs 01, Dodgers 02-06, Cubs 06-07, Pirates 07, Cardinals 08, Orioles 09-11, Brewers 12, Nationals 12,

Reds 13

J (40)

Javier, Stan

Jefferson, Stanley

Jeffress, Jeremy

Jeter, Shawn

Johnson, Barry

Royals 83-87, Reds 88-90, Cubs 91-92, Pirates 92, Jackson, Danny 1990

Phillies 93-94, Cardinals 95-97, Padres 97 Jackson, Edwin 2018

Dodgers 03-05, Rays 06-08, Tigers 09, Diamondbacks 10, White Sox 10-11, Cardinals 11, Nationals 12/17, Cubs 13-15, Braves 15, Marlins 16, Padres 16, Orioles 17

Yankees 87/90, Phillies 87, Orioles 88, Reds 93

A's 18, Blue Javs 19

Jackson, Jav 2014 Padres 15, Brewers 19 Jackson, Zach 2006-08 Brewers 06/08, Indians 08-09 Jakubauskas, Chris 2013 Mariners 09, Pirates 10, Orioles 11

James, Justin 2011 A's 10

Jankins, Thomas 2021 2012 Pirates 09-11 Jaramillo, Jason Jaramillo, Milko 2006

Jarvis, Kevin 2004 Reds 94-97, Twins 97, Tigers 97, A's 99, Rockies 00/04,

Padres 01-03, Mariners 04, Cardinals 05,

Diamondbacks 06, Red Sox 06 1984

White Sox 92

Yankees 84, A's 86-90/94-95, Dodgers 90-92, Phillies 92,

Angels 93, Giants 96-99, Astros 99, Mariners 00-01

Jefferson, Jim 1988 Reds 91, Indians 91-93, Mariners 94, Red Sox 95-99 Mets 86, Padres 87-88, Yankees 89, Orioles 89-90, Jefferson, Reggie 1990-91

1991 Indians 90, Reds 91

Brewers 10/14-18/19, Royals 11-13, Blue Jays 14,

Rangers 16-17, Cubs 20

1980 Jemison, Greg Jensen, Chris 2016-17

1996-97 Johnson, Ben 2010 Johnson, Bobby 1984 Rangers 81-83

2014

1993

Johnson, Dane 1994-95 White Sox 94, Blue Jays 96-97



ALL-TIME NASH	VILLE SOUNDS	ROSTER
Johnson, David	2009-10	
Johnson, Mark	2006	White Sox 98-02, A's 03, Brewers 04, Cardinals 08
Johnson, Ron	1985	Royals 82-83, Expos 84
		Royals 02-03, Expos 04
Johnston, Mark	1980-81	D'
Johnston, Mike	2004	Pirates 04-05
Jokisch, Eric	2018	Cubs 14
Jones, Barry	1993	Pirates 86-88, White Sox 88-90/93, Expos 91, Phillies 92, Mets 92
Jones, Calvin	1995	Mariners 91-92
Jones, Chris	1989-91	Reds 91, Astros 92, Rockies 93-94, Mets 95-96, Padres 97, Diamondbacks 98, Giants 98, Brewers 00
Jones, James	2019	Mariners 14-15
Jones, Mike C.	1988	Royals 80-81, 84-85
Jones, Mike D.	2009-10	Royals 60-61, 64-63
		Ovi-1 01 W/l-it- C 06
Jones, Stacy	1996-97	Orioles 91, White Sox 96
Jones, Tracy	1988	Reds 86-88, Expos 88, Giants 89, Tigers 89-90, Mariners 90-91
Jose, Manny	1991	
Joyce, Matt	2018	Tigers 08, Rays 09-14, Angels 15, Pirates 16, A's 17-18, Braves 19, Marlins 20, Phillies 21
Jungmann, Taylor	2014	Brewers 15-17
Jurado, Ariel	2019	Rangers 18-19, Mets 20
K (38)		
Kapers, Scott	2019	
		White Sex 05 08 Cube 08 00
Karchner, Matt	1994-97	White Sox 95-98, Cubs 98-00
Karl, Scott	2001	Brewers 95-99, Rockies 00, Angels 00
Katin, Brendan	2008-11	
Kaufman, Curt	1980-81	Yankees 82-83, Angels 84
Kelley, Christian	2021	
Kelly, Bill	1978-79	
Kelly, Bryan	1985-86	Tigers 86-87
Kemp, Hugh	1987-89	8
Keough, Matt	1984	A's 77-83, Yankees 83, Cardinals 85, Cubs 86, Astros 86
Kershner, Jason	2006	Padres 02, Blue Jays 02-04
Keyser, Brian	1993-97	White Sox 95-96
Kiekhefer, Dean	2018	Cardinals 16, A's 18
Kiner-Falefa, Isiah	2019	Rangers 18-21
King, Brad	2003	
King, Eric	1986	Tigers 86-88/92, White Sox 89-90, Indians 91
King, Mike	1983-84	
Kintzler, Brandon	2010-12	Brewers 10-15, Twins 16, Nationals 17-18, Cubs 18-19, Marlins 20, Phillies 21
Kline, Chris	2004	
Klingenbeck, Scott	1998	Orioles 94-95, Twins 95-96, Reds 98
Klipstein, Dave	1988	
Kneurer, Frank	1982-83	
Knight, Tim	1982-84	
Knorr, Randy	2000	Blue Jays 91-95, Astros 96-97/99, Marlins 98,
Vnott Ion	2000	Rangers 00, Expos 01
Knott, Jon	2009	Padres 04/06, Orioles 07
Knox, Ryan	2005	
Komminsk, Brad	1993	Braves 83-86, Brewers 87, Indians 89, Giants 90, Orioles 90, A's 91
Konderla, Mike	1987	,
Koonce, Graham	2006	A's 03
Koshansky, Joe	2009-10	Rockies 07-08
Kottaras, George	2011	Red Sox 08-09, Brewers 10-12, A's 12, Royals 13,
· ·		Indians 14, Cardinals 14, Blue Jays 14
Kramer, Kevin	2021	Pirates 18-19
Kroenke, Zach	2013	Diamondbacks 10-11
Krynzel, Dave	2005-06	Brewers 04-05
Kuhn, Larry	1980	
Kuntz, Rusty	1985	White Sox 79-83, Twins 83, Tigers 84-85
Kurcz, Aaron	2015-17	
Kuzia, Joe	2019	
, J ~ -		



	TYTELE COCIA	JO NOCIEN
L (70) Ladendorf, Tyler	2015-16	A's 15-16
Laffey, Aaron	2013	Indians 07-10, Mariners 11, Yankees 11, Blue Jays 12/13,
T 3.63	1005.04	Mets 13
Laga, Mike	1985-86	Tigers 82-86, Cardinals 86-88, Giants 89-90
Lahti, Jeff	1979	Cardinals 82-86
Laker, Tim	1998-00	Expos 92-93/95, Orioles 97, Devil Rays 98,
		Pirates 98-99, Indians 01/03-04/06
Lalli, Blake	2013	Cubs 12, Brewers 13, Braves 16
LaMarre, Ryan	2017	Reds 15, Red Sox 16, A's 17, Twins 18/19, White Sox 18
•		Yankees 21
Lambo, Andrew	2016-17	Pirates 13-15, A's 16
Landaeta, Luis	2002	
Landrum, Bill	1987	Reds 86-87/93, Cubs 88, Pirates 89-91, Expos 92
Landrum, Tito	1989	Cardinals 80-83/84-87, Orioles 83/88, Dodgers 87
Lane, Brian	1990, '92	
Larkin, Barry	1989	Reds 86-04
Lauer, Eric	2021	Padres 18-19, Brewers 20-21
Laureano, Ramon	2018	A's 18-21
Lavarnway, Ryan	2017	Red Sox 11-14, Orioles 15, Braves 15, A's 17, Pirates 18
Lavainway, Kyan	2017	Reds 19, Marlins 20, Indians 21
Laurence Sonn	1008	
Lawrence, Sean	1998	Pirates 98
Layana, Tim	1991	Reds 90-91, Giants 93
Lazor, Joe	1990	D 04.34 : 05.75 04.4 1.07.00
Lazorko, Jack	1986	Brewers 84, Mariners 85, Tigers 86, Angels 87-88
Leach, Brent	2013-14	Dodgers 09
Leach, Terry	1993	Mets 81-89, Royals 89, Twins 90-91, White Sox 92-93
Leal, Werner	2019	
LeBlanc, Wade	2021	Padres 08-11, Marlins 12-13, Astros 13, Angels 14,
		Yankees 14, Mariners 16/18-19, Pirates 16-17,
		Orioles 20-21, Cardinals 21
Led Duke, Dan	1980-81	
Lee, Terry	1989-91	Reds 90-91
Lehr, Justin	2005-06	A's 04, Brewers 05-06, Reds 09
Lein, Chris	1982	,
Leius, Scott	1997	Twins 90-95, Indians 96, Royals 98-99
Lemoine, Jake	2019	,,,,,
Leon, Arcenio	2014	
Leon, Arnold	2015	A's 15
Leon, Danny	2000	Rangers 92
	1994-97	
Levine, Alan	1980-81	White Sox 96-97, Rangers 98, Angels 99-02
Lewis, Tim		Timing 00 00 Pinetes 01 02 Condinate 04 Pada 00 10
Lincoln, Mike	2001-03	Twins 99-00, Pirates 01-03, Cardinals 04, Reds 08-10
Lindblom, Josh	2021	Dodgers 11-12, Phillies 12, Rangers 13, A's 14,
r: 1 D'''	1000 01	Pirates 17, Brewers 20-21
Lindsey, Bill	1983-84	White Sox 87
Lindsey, Doug	1994	Phillies 91/93, White Sox 93
Lipka, Matt	2021	
Littleton, Wes	2009	Rangers 06-08
Lobstein, Kyle	2021	Tigers 14-15, Pirates 16, Nationals 21
Lockhart, Keith	1989-91	Padres 94/03, Royals 95-96, Braves 97-02
Loe, Kameron	2010	Rangers 04-08, Brewers 10-12, Mariners 13, Cubs 13,
		Braves 13
Löfgren, Chuck	2010	
Loiselle, Rich	1998, 2000-01	Pirates 96-01
Lombardo, Rick	1978-79	
Longo, Mitch	2021	
Lopes, Christian	2019	
Lopes, Tim	2021	Mariners 19-20, Brewers 21
Lombardozzi, Chris	1990	Diministra 17 Bo, Diewero Bi
	2018	Nationals 2011-13, Orioles 14, Pirates 15, Marlins 17
Lombardozzi, Steve		
Long, Joey	1999	Padres 97
Long, Nate	2015	E 02.04 P 10 05
Looney, Brian	2002	Expos 93-94, Red Sox 95
Lopez, Felipe	2011	Blue Jays 01-02, Reds 03-06, Nationals 06-08,
		Cardinals 08/10, Diamondbacks 09, Brewers 09/11,
		Red Sox 10, Rays 11



Red Sox 10, Rays 11

ALL-TIME NASHY	VILLE SOUNDS	ROSTER
Lopez, Mendy	2002	Royals 98-99/03, Marlins 00, Astros 01, Pirates 01-02, Royals 04
Lopez, Rob Lorraine, Andrew	1987-91 1995	Angels 94, White Sox 95, As 97, Mariners 98, Cubs 99-00, Indians 00, Brewers 02
Lowe, Johnnie Lowe, Sean	2012-14 2002	Cardinals 97-98, White Sox 99-01, Pirates 02,
Lowrie, Jed	2016	Rockies 02, Royals 03 Red Sox 2009-11, Astros 12/15 A's 13-14/16-17/21, Mets 19
Lowry, Dwight Lucas, Josh Lucroy, Jonathan	1985-86 2018 2010, '12	Tigers 84/86-87, Twins 98 Cardinals 17, A's 18, Orioles 19 Brewers 10-16, Rangers 16-17, Rockies 17, A's 18 Angels 19, Cubs 19, Red Sox 20, Nationals 21, Braves 21
Lujano, Jesus Luzardo, Jesus Lyle, Don Lynch, Dave	2021 2018 1978 1992	A's 19-20, Marlins 21
Lyons, Barry	1995	Mets 86-90, Dodgers 90-91, Angels 91, White Sox 95
M (129) Mabeus, Chris MacDonald, Bob Machado, Anderson	2006 1994 2011	Brewers 06 Phillies 03, Reds 04-05, Rockies 05
Machado, Robert	1995, '97	White Sox 96-98, Expos 99, Mariners 00, Cubs 01-02, Brewers 02, Orioles 03-04
Macias, Jose Mackowiak, Rob Madison, Scotti Magrane, Joe Mahler, Mickey	2007 2001, '03 1985-86, '89 1996 1985	Tigers 00-02, Expos 02-03, Cubs 04-05 Pirates 01-05, White Sox 06-07, Padres 07, Nationals 08 Tigers 85-86, Royals 87-88, Reds 89 Cardinals 87-93, Angels 93-94, White Sox 96 Braves 77-79, Pirates 80, Angels 81-82, Expos 85,
Mahler, Rick Mahomes, Pat	1990 2003-04	Tigers 85, Rangers 86, Blue Jays 86 Braves 79-88/91, Reds 89-90, Expos 91 Twins 91-96, Red Sox 96-97, Mets 99-00, Rangers 01, Cubs 02, Pirates 03
Maile, Luke Maldonado, Martin	2021 2009-12	Rays 15-16, Blue Jays 17-19, Brewers 21 Brewers 11-16, Angels 17-18, Astros 18/19-21, Royals 19, Cubs 19
Manaea, Sean Maness, Seth Manfre, Mike Mann, Brandon	2016-17 2019 1987 2016	A's 16-21 Cardinals 13-16, Royals 17
Mann, Jim Manning, Henry Manzanillo, Josias	2003-04 1994 2000, '02	Mets 00, Astros 01-02, Pirates 03 Red Sox 91, Brewers 93, Mets 93-95/99, Yankees 95, Mariners 97, Pirates 00-02, Reds 03, Marlins 04
Mariano, Bob Marquez, Isidro Marte, Damaso	1981 1994-95 2001	White Sox 95 Mariners 99, Pirates 01/06-08, White Sox 02-05, Yankees 08-10
Martin, Brett Martin, Cody Martin, Greg Martin, Jarret	2019 2015 2004 2018-19	Rangers 19-21 Braves 15, A's 15, Mariners 16-17
Martin, Norberto Martinez, Daniel Martinez, Domingo	1993-94, '96 2018 1994	White Sox 93-97, Angels 98, Blue Jays 99 Blue Jays 92-93
Martinez, Manny Martini, Nick Marzec, Eric	1998 2018 2011, '14	Mariners 96, Phillies 96, Pirates 98, Expos 99 A's 18-19, Padres 19, Cubs 21
Mata, Vic Mateo, Jorge Mateo, Ruben Mathews, Del Matthes, Kent	1983 2018 2004 1998 2015	Yankees 84-85 Padres 20-21, Orioles 21 Rangers 99-01, Reds 02-03, Pirates 04, Royals 04
Mattingly, Don Mattison, Kevin Mattson, Rob	1981 2014 2020	Yankees 82-95 Marlins 12
Maxwell, Bruce	2016-18	A's 16-18



ALL-TIME NASH	<u>VILLE SOUNDS</u>	S ROSTER
May, Lucas	2014	Royals 10
Mayer, Bob	1978-79	·
Maysonet, Edwin	2011-12	Astros 08-09, Brewers 12
McBride, Matt	2016-17	Rockies 12, 14-15, A's 16
McClendon, Lloyd	1987-88	Reds 87-88, Cubs 89-90, Pirates 90-94
McClendon, Mike	2010-12	Brewers 10-12
McClung, Seth	2007, '12	Devil Rays 04-06, Brewers 07-09
McConnell, Sam	2000-01	Braves 04
McCurry, Jeff	1998	Pirates 95/98, Tigers 96, Rockies 97, Astros 99
McDade, Neal	2001	34 - 04
McDaniel, Terry	1992	Mets 91
McDonald, Keith	2004	Cardinals 00-01
McEnaney, Will	1980	Reds 74-76, Expos 77, Pirates 78, Cardinals 79
McGaffigan, Andy	1980	Yankees 81, Giants 82-83, Expos 84-85, Reds 84-85,
MaCaa Willia	1000 01	Tigers 85, Rangers 86, Blue Jays 86
McGee, Willie	1980-81 1987-90	Cardinals 82-90/96-99, A's 90, Giants 91-94, Red Sox 95
McGriff, Terry McIntyre, Aiden	2018	Reds 87-90, Astros 90, Marlins 93, Cardinals 94
McKnight, Tony	2002	Astros 00-01, Pirates 01
McLeary, Big Party Marty	2010	Padres 04, Pirates 06-07
McNealy, Derwin	1983	radies of, rifaces of of
Meacham, Bobby	1984	Yankees 83-88
Meacham, Rusty	1998	Tigers 91, Royals 92-95, Mariners 96, Astros 00,
Treatman, rusty	1770	Devil Rays 01
Meadows, Brian	2002-03	Marlins 98-99, Padres 00, Royals 00-01, Pirates 02-05,
,		Devil Rays 06
Meadows, Daniel	2011-12	
Meares, Pat	1999	Twins 93-98, Pirates 99-01
Melvin, Bob	1985	Tigers 85, Giants 86-88, Orioles 89-91, Royals 92,
		Red Sox 93, Yankees 94, White Sox 94
Mendez, Yohander	2019	Rangers 16-19
Mendoza, Kevin	2019	
Menees, Gene	1978-79	
Menechino, Frank	1997	A's 99-04, Blue Jays 04-05
Menendez, Tony	1992	Reds 92, Pirates 93, Giants 94
Mengden, Daniel	2016-18	A's 16-20
Mercedes, Melvin	2017-18	
Merchant, Mark	1996	
Merigliano, Frank	1993	
Merklinger, Dan	2010	WILL C. 00 /04 02 I II. 04 /FE : 05
Merullo, Matt	1993	White Sox 89/91-93, Indians 94, Twins 95
Meyer, Dan	1985	Tigers 74-76, Mariners 77-81, A's 82-85
Meyers, Mike	2005-06	Ovi-1 99 02 Indiana 02 Parada 04 Maria and 06
Milacki, Bob	1999	Orioles 88-92, Indians 93, Royals 94, Mariners 96
Milburn, Matt	2018	
Miller, Mark Mills, Brad	1978-79 2014-15	Blue Jays 09-11/14, Angels 12, A's 14-15
Milner, Eddie	1979, '88	Reds 80-86/88, Giants 87
Milner, Hoby	2021	Phillies 17-18, Rays 18-19, Angels 20, Brewers 21
Milstien, Dave	1994-95	1 innies 17-10, Rays 10-17, Tringels 20, Diewers 21
Mintz, Steve	1998	Giants 95, Angels 99
Minutelli, Gino	1990-92	Reds 90-91, Giants 93
Miranda, Geovany	1994	1000 70 71, 011110 70
Mitchell, Bobby	1985	Dodgers 80-81, Twins 82-83
Mitchell, Charlie	1988-91	Red Sox 84-85
Moeller, Chad	2006	Twins 00, Diamondbacks 01-03, Brewers 04-06, Reds 07,
		Dodgers 07, Yankees 08/10, Orioles 09
Moll, Sam	2017	A's 17
Molleken, Dustin	2013-14	
Monahan, Shane	2001	Mariners 98
Monda, Greg	1988	
Monge, Sid	1985	Angels 75-77, Indians 77-81, Phillies 82-83,
		Padres 83-84, Tigers 84
Mongiello, Mike	1993-95	
Montas, Frankie	2017-18	White Sox 15, A's 17-21
Monteleone, Rich	1985	Mariners 87, Angels 88-89/95-96, Yankees 90-93,
36 . D.S.I	2010	Giants 94
Montero, Rafael	2019	Mets 14-17, Rangers 19-20, Mariners 21, Astros 21



ALL-TIME NASH	VILLE SOUNDS	ROSTER
Montgomery, Jeff	1987	Reds 87, Royals 88-99
Montgomery, Ray	1999-2000	Astros 96-98
Moody, Eric	2001	Rangers 97
Moore, Adam	2019	Mariners 09-11, Royals 12-13, Padres 14, Indians 15-16
		Rays 18
Moore, Robert	1990	Royals 91
Moorman, Chuck	2019	
Morban, Richard	2018	
Morel, Brent	2015	White Sox 10-13, Pirates 14-15
Moretto, Tony	1978	
Morgan, Mike	1981	A's 78-79, Yankees 82, Blue Jays 83, Mariners 85-87,
		Orioles 88, Dodgers 89-91, Cubs 92-95/98,
		Cardinals 95-96, Reds 96- 97, Twins 98, Rangers 99,
M NI:	2011	Diamondbacks 00-02
Morgan, Nyjer	2011	Pirates 07-09, Nationals 09-10, Brewers 11-12,
Moniontry Milvo	2004	Indians 14
Moriarty, Mike	2004	Orioles 02 White Serves 88 80 Percels 00 01 Marking 04 07
Morman, Russ	1992	White Sox 88-89, Royals 90-91, Marlins 94-97
Morris, Hal Morris, Hunter	1990, '92 2013-14	Yankees 88-89, Reds 90-97/99-00, Royals 98, Tigers 00
Morris, Warren	2001, '05	Pirates 98-01, Twins 02, Tigers 03
Mosquera, Julio	2005	Blue Jays 96-97, Brewers 05
Motley, Darryl	1990	Royals 81-86, Braves 86-87
Mottl, Ryan	2004	110/1110 01 00, 2211 00 00 01
Mouton, Lyle	1995	White Sox 95-97, Orioles 98, Brewers 99-00, Marlins 01
Muncy, Max	2015-16	A's 15-16, Dodgers 18-21
Munoz, Jose	1996	White Sox 96
Munoz, Yairo	2017	Cardinals 18-19, Red Sox 20-21
Munson, Eric	2008	Tigers 00-04, Devil Rays 05, Astros 06-07
Murphy, Sean	2018	A's 19-21
Murray, A.J.	2010	Rangers 07-08
N (27)		
Naile, James	2016, '18	
Narron, Sam	2008-11	Rangers 04
Narveson, Chris	2008-09, '13	Cardinals 06, Brewers 09-13
Navas, Carlos	2016	3
Neal, Zach	2015-17	A's 17
Nelson, Brad	2005-08	Brewers 08-09
Nelson, Bryant	2001	Red Sox 02
Nelson, Doug	1978	
Nelson, Jerome	1990	
Nelson, Jimmy	2013-14	Brewers 13-17/19, Dodgers 21
Neuse, Sheldon	2018	A's 19, Dodgers 21
Newson, Warren	1993	White Sox 91-95, Mariners 95, Rangers 96-98
Nielsen, Scott	1984	Yankees 86/88-89, White Sox 87
Nieves, Wil	2011	Padres 02, Yankees 05-07, Nationals 08-10, Brewers 11
Nix, Laynce	2006-08	Rangers 03-06, Brewers 06-08, Reds 09-10, Nationals 11,
Nivon Otio	1001 02	Phillies 12-13 Vankage 93 Indiana 04 07 Evange 88 00
Nixon, Otis	1981-82	Yankees 83, Indians 94-97, Expos 88-90,
		Braves 91-93/99, Red Sox 94, Rangers 95, Blue Jays 96-97, Twins 98
Noce, Paul	1990	Cubs 87, Reds 90
Nokes, Matt	1986	Giants 85, Tigers 86-90, Yankees 90-94, Orioles 95,
i voices, iviate	1700	Rockies 95
Nolin, Sean	2015	Blue Jays 13-14, A's 15
Noriega, Rey	1995	21de jayo 10 1 1,110 10
Norton, Greg	1996-97	White Sox 96-00, Rockies 01-03, Tigers 04,
		Devil Rays 06-07, Mariners 08, Braves 08-09
Novoa, Rafael	1995	Giants 90, Brewers 93
Nowak, Chris	2011	,
Nunez, Abraham	1998-00, 02, 08	Pirates 97-04, Cardinals 05, Phillies 06-07, Mets 08
Nunez, Franklin	2007	Devil Rays 04-05
Nuñez, Renato	2016-18	A's 16-17, Rangers 18, Orioles 18-20, Tigers 21
Nyman, Chris	1986	White Sox 82-83



ALL-TIME NASHVILLE SOUNDS ROSTER O (29) Obermueller, Wes 2005 Royals 02, Brewers 03-05, Marlins 07 O'Connor, Brian 2000-02 Pirates 00 Odor, Rougned 2019 Rangers 14-20, Yankees 21 2010 Oeltjen, Trent Diamondbacks 09, Dodgers 10-11 Oester, Ron 1988 Reds 78-90 2015 O'Flaherty, Eric Mariners 06-08, Braves 09-13/16-17, A's 14-15, Mets 15 O'Keeffe, Rick 1978-79 Oliver, Joe 1988-89 Reds 89-94/96-97, Brewers 95, Tigers 98, Mariners 98/00, Pirates 99, Yankees 01, Red Sox 01 Oliverio, Steve 1988 Olmedo, Ray 2010 Reds 03-06, Blue Jays 07, White Sox 12 Olmsted, Michael 2013 Olsen, Steve 1994-95 Olson, Matt 2016-17 A's 16-21 Olszta, Eddie 2004 Olwine, Ed 1983 Braves 86-88 O'Malley, Tom 1985 Giants 82-84, White Sox 84, Orioles 85-86, Rangers 87, Expos 88, Mets 89-90 1985-86 Tigers 84-86, Braves 87, Cardinals 87-88, Phillies 89 O'Neal, Randy O'Neill, Paul 1987, '89 Reds 85-92, Yankees 93-01 1997 Ordonez, Magglio White Sox 97-04, Tigers 05-11 Orie, Kevin 2005 Cubs 97-98/02, Marlins 98-99 Orr, Pete 2014 Braves 05-07, Nationals 08-09, Phillies 11-13 1994-95 Astros 90-91 Ortiz, Javier 1995 Pirates 82-83/85-89, Mets 83-84, Twins 90-91, Ortiz, Junior Indians 92-93, Rangers 94 Osik, Keith Pirates 96-02, Brewers 03, Orioles 04, Nationals 05 1999 Osteen, Gavin 2000 Otero, Andy 2021 Otero, Dan 2015 Giants 12, A's 13-15, Indians 16-19 Overton, Dillon A's 16, Mariners 17, Padres 17 2016 2007 Padres 05 Oxspring, Chris P (75) Pacella, John 1985-86 Mets 77/79-80, Yankees 82, Twins 82, Orioles 84, Tigers 86 Pacillo, Pat 1987-88 Reds 87-88 Paciorek, Joey 2013 Pagan, Emilio 2018 Mariners 18, A's 18, Rays 19, Padres 20-21 Pagliarulo, Mike 1983 Yankees 84-89, Padres 89-90, Twins 91-93, Orioles 93, Rangers 95 Pagnozzi, Matt 2014 Cardinals 09-10, Rockies 11, Pirates 11, Astros 13, Brewers 14 White Sox 88-93, Phillies 93, Yankees 94, Cubs 94, Pall, Donn 1995

Palumbo, Joe 2019 Parejo, Freddy 2009 Parker, Jarrod 2015 Parker, Stephen 2013 Parmelee, Chris 2017 Paronto, Chad 2005 Parque, Jim 1997 Parra, Jose 2000

Parra, Manny 2007, '09, '11 Parrino, Andy 2015 Pasqua, Dan 1984 Pastore, Frank 1978 Paterson, Joe 2015 Patterson, Corey 2009, 12 2000 Patterson, Jarrod

Patterson, Scott 1983-84 Patzke, Jeff 1998-99 Pavlas, Dave 2000-01 Payano, Pedro 2019 1997 Pearson, Eddie Pearson, Kevin 1989-91

Marlins 96-98

Diamondbacks 11, A's 12-13

Rangers 19-20

Twins 11-14, Orioles 15, Yankees 16 Orioles 01, Indians 02-03, Braves 06-07, Astros 08-09 White Sox 98-02, Devil Rays 03 Dodgers 95, Twins 96, Pirates 00, Diamondbacks 02, Mets 04 Brewers 07-10/12, Reds 13-14

Padres 11-12, A's 13-15 Yankees 85-87, White Sox 88-94 Reds 79-85, Twins 86 Diamondbacks 11-14 Cubs 00-05, Orioles 06-07/10, Reds 08, Nationals 09,

Brewers 09, Blue Jays 11, Cardinals 11

Tigers 01, Royals 03

Cubs 90-91, Yankees 95-96 Rangers 19

ALL-TIME NASHVILLE SOUNDS ROSTER Pelham, CD 2019 Rangers 18 Pena, Ariel 2014 Pena, Luis 2008 Pena, Richelson 2019 Peralta, Wilv 2011-12 Brewers 12-17, Royals 18-19/21 Perdomo, Angel 2021 Brewers 20-21 Perez, Hernan 2021 Tigers 12-15, Brewers 15-19, Cubs 20, Nationals 21 Perez, Juan 2012 Pirates 06-07, Phillies 11, Brewers 12 Perry, Chan 2003 Indians 00, Royals 02 Peters, Chris 1999-00 Pirates 96-00, Expos 01 Peters, Tanner 2015 Petersen, Chris 2001 Rockies 99 Peterson, Charles 1998 Peterson, Dustin 2021 Braves 18, Tigers 19 Peterson, Erik 1981-84 2021 Padres 14, Braves 15-17, Yankees 18, Orioles 18-19 Peterson, Jace Brewers 20-21 2019 White Sox 13-17, Blue Jays 18, Brewers 19 Petricka, Jake 1983 Pettaway, Ike Pettyjohn, Adam 2007 Tigers 01, Reds 08 Phegley, Josh Phelps, Tommy 2016-18 White Sox 13-14 A's 15-19, Cubs 20 Marlins 03-04, Brewers 05 2005 Phillips, Jason 1998-2000 Pirates 99, Indians 02-03 Phillips, Paul 2012 Royals 04-07, White Sox 08, Rockies 09-10 Pickford, Kevin 1998 Padres 02 Pill, Tyler 2019 Mets 17 2016-17 A's 16-21 Pinder, Chad Tigers 85, Twins 86-87 Pittaro, Chris 1985 Pittman, Joe 1985 Astros 81-82, Padres 82, Giants 84 1999 Polcovich, Kevin Pirates 97-98 Poldberg, Brian 1981-82 1997 Polidor, Wil Pose, Scott 1991 Marlins 93, Yankees 97 Post, David 2002 Powell, Boog 2017-18 Mariners 17, A's 17-18 Powell, Dennis 1994 Dodgers 85-86, Mariners 87-90/92-93, Brewers 90 Powell, Ross 1990-92 Reds 93, Astros 94-95, Pirates 95 Pratt, Andv 2005 Braves 02, Cubs 04 Pratt, Rich 1997 Pride, Curtis 2002 Expos 93/95/01, Tigers 96-97, Red Sox 97/00, Braves 98, Yankees 03, Angels 04-06 Pridie, Jason 2015 Twins 08-09, Mets 11, Phillies 12, Orioles 13, Rockies 14 A's 15 A's 95-98/00, Devil Rays 01 Prieto, Ariel 2003 Prince, Josh 2013 Brewers 13 Pritchett, Chris 2002 Angels 96/98-99, Phillies 00 Profar, Juremi 2019 1987-88 Pryor, Buddy Pugh, Tim 1991-92 Reds 92-96, Royals 96, Tigers 97 Pyka, Garry 1978 Q (2) Ouinones, Luis 1988-89 A's 83, Giants 86, Cubs 87, Reds 89-91, Twins 92 Padres 03-04, Astros 05-11, Royals 12, Phillies 13, Quintero, Humberto 2012 Mariners 13-14 R (81) Raburn, Johnny 2009-10 Radmanovich, Ryan 2001-02 Mariners 98 Raftice, Bob 1983 Raines, Tim 1993 Expos 79-90/01, White Sox 91-95, Yankees 96-98, A's 99, Orioles 01, Marlins 02 1998-2000 Ramirez, Aramis Pirates 98-03/15, Cubs 03-11, Brewers 12-15 Ramirez, Carlos Blue Jays 17-18, A's 18 2018 Ramirez, Erasmo 2008 Rangers 03-05, A's 07, Marlins 07 Ramsey, Fernando 1995-96 Cubs 92



Rockies 98 Cardinals 19-20

1983-85

2015-16

2000

Rasmussen, Jim Rath, Fred

Ravelo, Rangel

ALL-TIME NASHVILLE SOUNDS ROSTER			
Ray, Corey	2021	Brewers 21	
Ray, Kenny	2007	Royals 99, Braves 06	
Rea, Colin	2021	Padres 15-16, Marlins 16, Cubs 20, Brewers 21	
Reboulet, Jeff	2003	Twins 92-96, Orioles 97-99, Royals 00, Dodgers 01-02,	
Reddick, Josh	2016	Pirates 03 Red Sox 09-11, A's 12-16, Dodgers 16, Astros 17-20,	
		Diamondbacks 21	
Reddish, Mike	1983	Director 00 01/02 05 Oriolog 07	
Redman, Tike	2000-03, '09 1979	Pirates 00-01/03-05, Orioles 07 Reds 82-85, Phillies 86, White Sox 87-88, Pirates 88-92,	
Redus, Gary	17/7	Rangers 93-94	
Reed, Jeff	1992	Twins 84-86, Expos 87-88, Reds 88-92, Giants 93-95, Rockies 96-99, Cubs 99-00	
Reed, Jeremy	2011	Mariners 04-08, Mets 09, Blue Jays 10, Brewers 11	
Reid, Justin	2003-04	marriero o 1 00, meto 00, prae jayo 10, prewero 11	
Reuss, Jerry	1987	Cardinals 69-71, Astros 72-73, Pirates 74-78/90,	
		Dodgers 79-87, Reds 87, Angels 87, White Sox 88-89, Brewers 89	
Reyes, Al	2002	Brewers 95-99, Orioles 00, Dodgers 00-01, Pirates 02, Yankees 03, Cardinals 04-05, Devil Rays 07-08	
Reyes, Jose	1998		
Reyes, Pablo	2021	Pirates 18-19, Brewers 21	
Reynolds, Jeff	1982, '89		
Ricci, Frank	1981-82		
Richardson, Jeff	1989	Reds 89, Pirates 91, Red Sox 93	
Rickles, Nick	2015	,	
Righetti, Dave	1995	Yankees 79-90, Giants 91-93, A's 94, Blue Jays 94, White Sox 95	
Rijo, Jose	1983, '90	Yankees 84, A's 85-87, Reds 88-95/01-02	
Rincon, Ricardo	1998	Pirates 97-98, Indians 99-02, A's 02-05, Cardinals 06	
Rios, Armando	2002	Giants 98-01, Pirates 01-02, White Sox 03	
Riske, David	2008, '10	Indians 99/01-05, Red Sox 06, White Sox 06, Royals 07, Brewers 08-10	
Risley, Bill	1991	Expos 92-93, Mariners 94-95, Blue Jays 96-98	
Ritchie, Todd	1999	Twins 97-98, Pirates 99-01, White Sox 02, Brewers 03	
Rivas, Amaury	2011-12		
Rivera, Carlos	2003-04	Pirates 03-04	
Rivera, German	1986	Dodgers 83-84, Astros 85	
Rivera, Mike	2005-07, '09, '11	Tigers 01-02, Padres 03, Brewers 06-09/11, Marlins 10	
Rizzo, Todd	1997	White Sox 98-99	
Roach, Donn	2016	Padres 14, Cubs 15, Mariners 16	
Robbins, Wes	1981	D 1 04	
Roberts, Leon	1985-86	Royals 84	
Roberts, Ryan	2015	Blue Jays 06-07, Rangers 08, Diamondbacks 09-12, Rays 12-13, Red Sox 14	
Roberts, Willis	2004 1980	Tigers 99, Orioles 01-03, Pirates 04 Mets 84-85	
Robertson, Andre Robertson, Daniel	2021	Rays 17-19, Giants 20, Brewers 21	
Robertson, Mike	1994-96, '99	White Sox 96, Phillies 97, Diamondbacks 98	
Robertson, Rich	1999	Pirates 93-94, Twins 95-97, Angels 98	
Robinson, Brian	1987		
Robinson, Jeff M.	1986	Tigers 87-90, Orioles 91, Rangers 92, Pirates 92	
Robinson, Ron	1988-89	Reds 84-90, Brewers 90-92	
Robledo, Nilson	1996		
Rodriguez, Edwin	1982	Yankees 82, Padres 83/85	
Rodriguez, Fernando	2015	Angels 09, Astros 11-12, A's 14-15	
Rodriguez, Francisco	2013	Angels 02-08, Mets 09-11, Brewers 11-13/14, Orioles 13, Tigers 16-17	
Rodriguez, Josh	2016	Pirates 11	
Rodriguez, Rosario	1990	Reds 89-90, Pirates 91	
Roenicke, Ron	1988	Dodgers 81-83, Mariners 83, Padres 84, Giants 85, Phillies 86-87, Reds 88	
Roesler, Mike	1988-89	Reds 89, Pirates 90	
Rogers, Jason	2014	Brewers 14-15, Pirates 16	
Rogers, Mark	2010-12	Brewers 10/12	
Rollin, Franklin	2019		
Romero, Armando	2002	Padres 97-98, Red Sox 98, Rockies 03	
Romero, Niuman	2015	Indians 09, Red Sox 10	



2000

 Roof, Gene
 1986
 Cardinals 81-83, Expos 83

 Roomes, Rolando
 1989
 Cubs 88, Reds 89-90, Expos 90

 Rosado, Luis
 1985

 Rose Jr., Pete
 1998
 Reds 97

 Rothschild, Larry
 1978
 Tigers 81-82

 Rottino, Vinny
 2005-08
 Brewers 06-08, Marlins 11, Mets 12, Indians 12

 Ruffcorn, Scott
 1993-96
 White Sox 93-96, Phillies 97

Ruffin, Johnny 1993 Reds 93-96, Diamondbacks 00, Marlins 01

Ruiz, Norge 2018 Rvan, Jason 2001 Twins 99-00

Ryan, Ken 1999 Red Sox 92-95, Phillies 96-99

Ryan, Matt 1998-99 Ryder, Brian 1980

S (132)

Rosengren, John

 Sabo, Chris
 1987, '89, '92
 Reds 88-93/96, Orioles 94, White Sox 95, Cardinals 95

 Sadzeck, Connor
 2021
 Rangers 18, Mariners 19

 Saenz, Olmedo
 1994-96
 White Sox 94, A's 00-02, Dodgers 04-07

Saito, Takashi 2011 Dodgers 06-08, Red Sox 09, Braves 10, Brewers 11,

Diamondbacks 12

Sak, Jim 2000 Salas, Marino 2007 Pirates

Salas, Mark 1982 Cardinals 84, Twins 85-87, Yankees 87, White Sox 88,

Indians 89, Tigers 90-91

Salome, Angel 2009-10 Brewers 08 Sanchez, Alex 1985 Blue Jays 89

Sanchez, Duaner 2002-03 Diamondbacks 02, Pirates 02-03, Dodgers 04-05,

Mets 06/08, Padres 09 ez, Freddy 2003-04 Red Sox 03, Pirates 04-09, Giants 09-11

 Sanchez, Freddy
 2003-04

 Sanchez, Jake
 2015, '17-18

 Sanchez, Jesus
 2012-13

Sanchez, Juan 2011-12 Sanchez, Miguel 2021

Sanchez, Miguel 2021 Sanders, Tracy 2000 Sandoval Juan 2009

Sandoval, Juan 2009 Sanford, Chance 1998

Sanford, Mo 1991-92

Santana, Danny 2019 Santana, Julio 2005

Santana, Rafael 1980

Santo Domingo, Rafael 1978-79 Santos, Eduard 2016 Sarfate, Dennis 2005-07

Sauerbeck, Scott 2000

Sauveur, Rich 1996, '98-99

Sawyer, Dalton 2017

Scarborough, Steve 2005 Schafer, Logan 2011-12, '14 Schall, Gene 1997

Scherrer, Bill 1986-87

Schmidt, Jason 2001

 Schmitz, Danny
 1980, '82

 Schrenk, Steve
 1993-94, '96

 Schulz, Jeff
 1992

 Schuster, Patrick
 2016-17

 Scott, Dickie
 1984

 Scott, Donnie
 1990-91

 Scott, Kelly
 1982-83

 Scott, Tim
 1999

 Scudder, Scott
 1989-90

 Sebra, Bob
 1989-90

Secrist, Reed 1999, 2001-02 Seddon, Joel 2017 Brewers 21

Pirates 98

Reds 91, Rockies 93, Twins 95

Twins 14-17, Braves 17-18, Rangers 19-20, Red Sox 21 Rangers 97-98, Devil Rays 98-99, Expos 00, Tigers 02, Brewers 05, Phillies 06

Cardinals 83, Mets 84-88, Indians 90

Reds 79

Brewers 06, Astros 07, Orioles 08-09

Pirates 99-03, Red Sox 03, Indians 05-06, A's 06

Pirates 86, Expos 88, Mets 91, Royals 92, White Sox 96,

A's 00

Brewers 11-15, Twins 16

Phillies 95-96

Reds 82-84, Tigers 84-86, Reds 87, Orioles 88,

Phillies 88

Braves 95-96, Pirates 96-01, Giants 01-06,

Dodgers 07/09

Phillies 99-00

A's 16, Phillies 16

Rangers 83-84, Mariners 85, Reds 91

Padres 91-93/97, Expos 93-96, Giants 96, Angels 97

Reds 89-91, Indians 92-93

Rangers 85, Expos 86-87, Phillies 88-89, Reds 89,

Brewers 90



ALL-TIME NASHVILLE SOUNDS ROSTER			
Segovia, Zack	2011	Phillies 07, Nationals 09	
Segura, Jose	1992	White Sox 88-89, Giants 91	
Seidel, R.J.	2013		
Sellers, Jeff	1989	Red Sox 85-88	
Semien, Marcus	2017	White Sox 13-14, A's 15-20, Blue Jays 21	
Serafini, Dan	2000	Twins 96-98, Cubs 99, Padres 00, Pirates 00, Reds 03,	
Scrainii, Dan	2000	Rockies 07	
Some Com	1982	Twins 77-79	
Serum, Gary			
Service, Scott	1992, 2002	Phillies 88, Expos 92, Rockies 93, Reds 93-94/96-97,	
		Giants 95, Royals 97-99, A's 00, Diamondbacks 03/04,	
CL CC D	2002 02	Blue Jays 03	
Shaffar, Ben	2002-03		
Shannon, Kevin	1981	D 10 45 46 (24 D 45 40 (24 D) 1 2 20	
Shaw, Travis	2021	Red Sox 15-16/21, Brewers 17-19/21, Blue Jays 20	
Sheets, Ben	2006	Brewers 01-08, A's 10, Braves 12	
Sheldon, Scott	2004	A's 97, Rangers 98-01	
Sheridan, Pat	1986	Royals 81-85, Tigers 86-89, Giants 89, Yankees 91	
Shiell, Jason	2008	Padres 02, Red Sox 03, Braves 06	
Shiflett, Mark	1983-84		
Shirley, Steve	1985	Dodgers 82	
Showalter, Buck	1980-83		
Shumpert, Terry	2004	Royals 90-94, Red Sox 95, Cubs 96, Padres 97,	
•		Rockies 98-02, Devil Rays 03	
Sierra, Candy	1988	Padres 88, Reds 88	
Silva, Jose	1998-99	Pirates 97-01, Reds 02	
Silva, Mark	1983-84	,	
Simas, Bill	1995	White Sox 95-00	
Simmons, Nelson	1985-86	Tigers 84-85, Orioles 87	
Simon, Randall	2003-04	Braves 97-99, Tigers 01-02, Pirates 03/04, Cubs 03,	
,		Devil Rays 04, Phillies 06	
Simpson, Allan	2006	Rockies 04-05, Reds 05, Brewers 06	
Sirotka, Mike	1995-97	White Sox 95-00	
Skrehot, Shaun	2001, '04	Willie SOX 75-00	
	2001, 04	Expos 00, Pirates 00, Reds 01, Royals 02	
Skrmetta, Matt		Yankees 79	
Slagle, Roger	1980-82	Tallikees / 9	
Small, Ethan	2021		
Small, Jeff	1992	Director 00	
Smith, Brian	2001-02	Pirates 00	
Smith, Chad	2015	Tigers 14, A's 15	
Smith, Chris	2009-10, '16-17	Red Sox 08, Brewers 09-10, A's 16-17	
Smith, Chuck	1996-97	Marlins 00-01	
Smith, Garry	1980, '82	D 1 45 47 W 47 D 10 40	
Smith, Josh	2017	Reds 15-16, A's 17, Red Sox 19	
Smith, Keith	1982-84	Rangers 77, Cardinals 79-80	
Smith, Ken	1981-82		
Smith, Mark C.	1985	A's 83	
Smith, Mark E.	1998	Orioles 94-96, Pirates 97-98, Marlins 00, Expos 01,	
		Brewers 03	
Smolinski, Jake	2015-18	Rangers 14-15, A's 15-18	
Snell, Nate	1988	Orioles 84-86, Tigers 87	
Snider, Van	1988-89	Reds 88-89	
Snopek, Chris	1995-97	White Sox 95-98, Red Sox 98	
Snusz, Chris	2003-04		
Sobotka, Chad	2021	Braves 18-20	
Sohns, Tommy	1978-79		
Solak, Nick	2019	Rangers 19-21	
Sollmann, Steve	2008	Ŭ	
Sorensen, Zach	2006	Indians 03, Angels 05	
Soto, Mario	1987	Reds 77-88	
Spanberger, Chad	2021		
Sparks, Jeff	1999	Devil Rays 99-00	
Sparks, Steve	2001	Pirates 00	
Sportman, JP	2018		
Springer, Gary	1986		
Springs, Jeffrey	2019	Rangers 18-19, Red Sox 20, Rays 21	
Spurling, Chris	2007	Tigers 03/05-06, Brewers 06-07	
-r8,			



ALL-TIME NASHVILLE SOUNDS ROSTER Stairs, Matt 2003 Expos 92-93, Red Sox 95, A's 96-00, Cubs 01, Brewers 02, Pirates 03, Royals 04-06, Rangers 06, Tigers 06, Blue Jays 07-08, Phillies 08-09, Padres 10, Nationals 11 2012-14 Statia, Hainley 1998 Staton, T.J. St. Claire, Randy 1988 Expos 84-88, Reds 88, Twins 89, Braves 91-92, Blue Javs 94 Stein, Blake 2004 A's 98-99, Royals 99-02 Stern, Adam 2009-10 Red Sox 05-06, Orioles 07, Brewers 10 Stetter, Mitch 2005-08, '10-12 Brewers 07-11 Stewart, Cory 2004 1993 Stieb, Dave Blue Jays 78-92, White Sox 93 St. John, Locke 2019 Rangers 19 2008 Stocker, Mel Brewers 07 Stoddard, Bob 1985 Mariners 81-84, Tigers 85, Padres 86, Royals 87 Stokes Jr., Troy 2021 Pirates 21 1992 Stone, Jeff Phillies 83-87, Orioles 88, Rangers 89, Red Sox 89-90 Strange, Doug 1999 Tigers 89, Cubs 91-92, Rangers 93-94, Mariners 95-96, Expos 97, Pirates 98 Strange-Gordon, Dee 2021 Dodgers 11-14, Marlins 15-17, Mariners 18-20 Strzlecki, Peter 2021 Stull, Cody 2016 Sturdevant, Tyler 2017 Rays 16 2009 Suppan, Jeff Red Sox 95-97/03, Diamondbacks 98, Royals 98-02, Pirates 03, Cardinals 04-06/10, Brewers 07-10, Padres 12 2016 Giants 11/13, White Sox 14, Dodgers 15, A's 16 Surkamp, Eric Sutko, Ĝlenn 1991 Reds 90-91 Sveum, Dale 1999 Brewers 86-91, Phillies 92, White Sox 92, A's 93, Mariners 94, Pirates 96-97/99, Yankees 98 Sweet, Jonathan 1998 Swindle, R.J. 2009 Phillies 08, Brewers 09 1982 Tigers 77-78, Cardinals 79-81 Sykes, Bob 1983 Szymczak, Dave T (48) 1998 Tabaka, Jeff Pirates 94/99, Padres 94-95, Astros 95-96, Reds 97, Cardinals 01 Tabler, Pat 1980 Cubs 81-82, Indians 83-88, Royals 88-90, Mets 90, Tanner, Eddie 1987-90 Taylor, Beau 2017-18 A's 18-19, Blue Jays 19, Indians 20 Taylor, Billy 2001 A's 94/96-99, Mets 99, Devil Rays 00, Pirates 01 Taylor, Dwight 1992 Royals 86 Taylor, Jeff 1980-81 Taylor, Steve 1980-81 Taylor, Tyrone 2021 Brewers 19-21 Tedder, Scott 1993 1981, '83 Teegarden, Rob Tellez, Rowdy 2021 Blue Jays 18-21, Brewers 21 2016 Rangers 13-14, Dodgers 16, Twins 17, Blue Jays 17 Tepesch, Nick 1987 Terry, Scott Reds 86, Cardinals 87-91 1983-84 Yankees 86-87, Cubs 87-88, Cardinals 89-94, Rangers 95, Tewksbury, Bob Padres 96, Twins 97 Thatcher, Joe 2007 Padres 07-13, Diamondbacks 13-14, Angels 14, Thigpen, Bobby 1996 White Sox 86-93, Phillies 93, Mariners 94 Thobe, Steve 1998 Thomas, Charles 2007 Braves 04, A's 05 Thomas, Larry 1993, 97 White Sox 95-97 Thompson, Justin 2006 Tigers 96-99, Rangers 05 Thompson, Rich 2003-04 Royals 04, Rays 12 Thompson, Taylor 2015 White Sox 14 Thornburg, Tyler 2012-13 Brewers 12-16, Red Sox 18-19, Reds 20 Thurman, Corey 2006 Blue Jays 02-03 Thurman, Gary 1994 Royals 87-92, Tigers 93, Mariners 95, Mets 97 Tingley, Ron 1994 Padres 82, Indians 88, Angels 89-93, Marlins 94, White Sox 94, Tigers 95



Mets 99-01

Rangers 18

2003

2019

Toca, Jorge

Tocci, Carlos

ALL-TIME NASHVILLE SOUNDS ROSTER Tolar, Kevin 1998, 2002 Tigers 00-01, Red Sox 03 Tolman, Tim 1986 Astros 81-85, Tigers 86-87 Tomaselli, Chuck 1984 2021 Brewers 20-21 Topa, Justin Torres, Melqui 2008 Torres, Salomon 2002-03 Giants 93-95, Mariners 95-96, Expos 97, Pirates 02-07, Brewers 08 2021 Torres-Costa, Quintin Town, Randy 1979 Trafton, Todd 1991-92 Treadway, Jeff 1987 Reds 87-88, Braves 89-92, Indians 93, Dodgers 94-95, Tremie, Chris 1995-96, '99 White Sox 95, Rangers 98, Pirates 99 Trevino, Jose 2019 Rangers 18-21 Triggs, Andrew 2016 A's 16-18, Giants 20, Red Sox 20 Trivino, Lou 2017-18 A's 18-21 Truby, Chris 2004 Astros 00-01, Expos 02, Tigers 02, Devil Rays 03, Royals 05 2021 Turang, Brice 1991 Turek, Joe Turnbow, Derrick 2008 Angels 00/03-04, Brewers 05-08 Tyner, Jason 2009 Mets 00, Devil Rays 00-03, Twins 05-07, Indians 08 U (1) Ungs, Nic 2008 V (29) Valdez, Cesar 2017 Diamondbacks 10, A's 17, Blue Jays 17 Valdez, Mario 1997 White Sox 97, A's 00-01 Valdez, Phillips 2019 Rangers 19 1995-96 Valrie, Kerry 2004 Van Benschoten, John Pirates 04/07-08 1978-79 Van Gorder, Dave Reds 82,84-86, Orioles 87 1999 A's 91/93-96, Tigers 96, Rangers 98/02-03, Pirates 98, Van Poppel, Todd Cubs 00-01, Reds 03-04 Vargas, Claudio 2012 Expos 03-04, Nationals 05, Diamondbacks 05-06, Brewers 07/09-10, Mets 08, Dodgers 09 Vargas, Hedi 1988 Pirates 82/84 Vasquez, Esmerling 2019 Diamondbacks 09-11, Twins 12 Vasquez, Luis 1989-91 Velez, Eugenio 2013-14 Giants 07-10, Dodgers 11 Veliz, Victor 2015 Venable, Max 1987 Giants 79-83, Expos 84, Reds 85-87, Angels 89-91 Venditte, Pat 2015 A's 15, Blue Jays 16, Mariners 16, Dodgers 18, Giants 19 Ventura, Robin 1997 White Sox 89-98, Mets 99-01, Yankees 02-03, Dodgers 03-04 2015 Royals 12 Verdugo, Ryan Vertigan, Brett 2018 Viciedo, Dayan 2015 White Sox 10-14 Viera, Husuan 2019 Vierra, Joey 1990-92, '94-95 Villaman, Rafael 1981-82 Villano, Mike 2000 Villanueva, Carlos 2006-07, '10 Brewers 06-10, Blue Jays 11-12, Cubs 13-14 Villarreal, Luis 2007 Vinas, Julio 1996-97 Vogelbach, Daniel Mariners 16-20, Blue Jays 20, Brewers 20-21 2021 2001, '03 Giants 00-01/11-15, Pirates 01/03-06/16 Vogelsong, Ryan Voigt, Paul 1985

W (70)

 Wahl, Bobby
 2016-18

 Walker, Bernie
 1987, '89, '91

 Walker, Duane
 1978-79

 Wallace, Jeff
 1999-2000

 Walsh, Colin
 2016

 Walter, Corey
 2017

 Ward, Daryle
 2004

A's 17, Mets 18, Brewers 20

Reds 82-85, Rangers 85, Cardinals 88 Pirates 97/99-00, Devil Rays 01 Brewers 16

Astros 98-02, Dodgers 03, Pirates 04-05, Nationals 06, Braves 06, Cubs 07-08



ALL-TIME NASHVILLE SOUNDS ROSTER Ward, Nick 2018 Ward, Turner 1999 Indians 90-91, Blue Jays 91-93, Brewers 94-96, Pirates 97-99, Diamondbacks 99-00, Phillies 01 Wasdin, John 2003 A's 95-96, Red Sox 97-00, Rockies 00-01, Orioles 01, Blue Jays 03, Rangers 04-06, Pirates 07 Waters, Chris 2010 Orioles 08-09 Weaver, Jeff 2008 Tigers 99-02, Yankees 02-03, Dodgers 04-06/09-10, Cardinals 06, Mariners 07 Webb, Travis 2013 Weber, Ryan 2021 Braves 15-16, Mariners 17/21, Rays 18, Red Sox 19-21, Brewers 21 Weeks, Rickie 2005, '07 Brewers 03/05-14, Mariners 15, Diamondbacks 16, Rays 17 Wehner, John 1999-2000 Pirates 91-96/99-01, Marlins 97-98 Weibl, Clint 2005 Weicker, George 1978 Braves 20, Brewers 21 Weigel, Patrick 2021 Weisenburger, Adam 2014 2016, '18 Wendelken, J.B. A's 16/18-21, Diamondbacks 21 2015-17 Wendle, Joey A's 16-17, Rays 18-21 Wengert, Don 2001 A's 95-97, Padres 98, Cubs 98, Royals 99, Braves 00, Pirates 01 Werly, Jamie 1980-81, '83 Werner, Don 1985 Reds 75-80, Rangers 81-82 Werth, Dennis Yankees 79-81, Royals 82 1981 Westbrook, Jamie 2021 Yankees 82 Wever, Stefan 1981-82 Wex, Gary 1984 Wheeler, Zelous 2011 Yankees 14 Whelan, Kevin 2015 Yankees 11, Tigers 14 2019 White, Eli Rangers 20-21 Whitmore, Darrell 1998 Marlins 93-95 1998 Wiegandt, Scott Wilborn, Ted Blue Jays 79, Yankees 80 1980-81, '85 Wilkins, Marc 1998-2001 Pirates 96-01 Willett, Joel 1979 Williams, Adrian 2012 Williams, Dave 2001, '03-04 Pirates 01-02/04-05, Reds 06, Mets 06-07 Williams, Frank 1988 Giants 84-86, Reds 87-88, Tigers 89 Williams, Jeff 1984 Williams, Mike 1998 Phillies 92-96/03, Royals 97, Pirates 98-03, Astros 01 Willis, Carl 1987 Tigers 84, Reds 84-86, White Sox 88, Twins 91-95 Wilson, Brandon 1994-95 Wilson, Craig A. 2000-01 Pirates 01-06, Yankees 06, Braves 07 Wilson, Craig F. 1996-97 White Sox 98-00 1992 Reds 92-93, Mariners 94-05 Wilson, Dan Wilson, Enrique 2000 Indians 97-00, Pirates 00-01, Yankees 01-04, Cubs 05 Wilson, Gary 1998 Pirates 95 Wilson, Happy Jack 2001 Pirates 01-09, Mariners 09-11, Braves 11-12 Wilson, Kenny 2017 Wilson, Steve 1995 Rangers 88, Cubs 89-91, Dodgers 91-93 Wilson, Weston 2021 Wimberly, Larry 2001 Wimmer, Chris 1998 Braves 99, Brewers 06 Winkelsas, Joe 2006 Winters, Matt 1982 Royals 89 Wisdom, Patrick 2019 Cardinals 18, Rangers 19, Cubs 20-21 Wohlford, Jim 1987 Royals 72-76, Brewers 77-79, Giants 80-82, Expos 83-86 Wolak, Jerry 1994-95 Wood, Jason 2000-01 A's 98, Tigers 98-99, Marlins 06-08

HIT-CITY

Brewers 13-15

Yankees 07

Blue Jays 99-04/11, Mets 05-06, Braves 07,

Mariners 09-10, Red Sox 09

Woods, Brian

Worden, Bill

Worrell, Steve

Wright, Chase

Woodward, Chris

Woodworth, Dave Wooten, Rob 1997

2008

1984

1984

1996

2012-14

2009-11

ALL-TIME NASHVILLE SOUNDS ROSTER

Wright, Ron Wrona, Rick	1998 1992-93, '97	Mariners 02 Cubs 88-90, Reds 92, White Sox 93, Brewers 94
Y (2)		
Yardley, Eric	2021	Padres 19, Brewers 20-21
Yelich, Christian	2021	Marlins 13-17, Brewers 18-21
Z (9)	2015	
Zambrano, Jesus	2015	
Zappelli, Mark	1996	
Zarraga, Shawn	2014	
Zito, Barry	2015	A's 00-06/15, Giants 07-13
Zobrist, Ben	2015	Devil Rays 06-07, Rays 08-14, A's 15, Royals 15, Cubs 16-19
Zosky, Eddie	2000	Blue Jays 91-92, Marlins 95, Brewers 99, Astros 00
Zumwalt, Alec	2005-07	
Zuniga, Tony	2005	
Zupcic, Bob	1994-95	Red Sox 91-94, White Sox 94
Zupeic, Dob	1777-73	Neu JOA 71-77, WILLE JOA 77



NASHVILLE VOLS YEAR-BY-YEAR RESULTS YEAR W-L **PCT** PLACE MANAGER ATTENDANCE 1901 78-45 .634 1 Newt Fisher n/a 80-40 .667 Newt Fisher 1902 1 n/a 1903 60-54 .526 Newt Fisher 5 n/a 1904 72-67 .518 5 Newt Fisher n/a 7 1905 47-88 .348 Newt Fisher/Mike Finn n/a 7 1906 47-90 .343 Mike Finn n/a 1907 59-78 .431 8 Johnny Dobbs n/a 1908 75-56 .573 1 Bill Bernhard n/a 1909 82-55 .595 2 Bill Bernhard n/a 5 64-76 Bill Bernhard 1910 .457 n/a 1911 69-64 .519 4 Bill Schwartz n/a 1912 67-70 .489 4 Bill Schwartz n/a 7 62-76 1913 .444 Bill Schwartz n/a 5 1914 77-72 .517 Bill Schwartz n/a 1915 75-78 .490 4 Bill Schwartz 103,399 1 1916 84-54 .609 Roy Ellam 111,418 .513 5 1917 77 - 73Roy Ellam 79,018 1918 7 24,119 30-40 .429 Roy Ellam .399 1919 55-83 8 79,014 Roy Ellam 65-89 1920 .422 7 Roy Ellam 102,529 6 1921 62-90 .409 Hub Purdue 97,057 1922 56-96 368 7 Larry Doyle 87,893 75-77 6 160,302 1923 .493Jimmy Hamilton 1924 78-75 .510 4 Jimmy Hamilton 107,403 3 1925 81-72 .529 Jimmy Hamilton 178,633 1926 83-68 .550 4 Jimmy Hamilton 134,803 1927 84-69 4 Jimmy Hamilton 175,875 .549 1928 * 31-42 .425 6 Jimmy Hamilton 96,396 28-52 .350 8 1929 90-63 .588 2 Clarence Rowland 154,113 1930 66-87 7 .431 Clarence Rowland 95,060 1931 51-102 .330 8 67,338 Joe Klugman 1932 75-78 .490 4 Joe Klugman 99,615 Charlie Dressen .513 5 1933 * 39-37 Charlie Dressen 80,028 36-32 .529 3 1934 * 46-26 .639 1 Charlie Dressen 113,292 41-39 .513 4 Charlie Dressen Lance Richbourg 1935 82-69 .543 4 Frank Brazil 98,781 Lance Richbourg Johnny Butler 2 1936 86-65 .570 Lance Richbourg 141,369 80-73 5 1937 .523 Lance Richbourg 106,392 1938 84-66 .560 2 Charlie Dressen 128,686 3 1939 85-68 .550 Larry Gilbert 124,232 Larry Gilbert 1940 101-47 .682 1 138,602 1941 83-70 .542 2 Larry Gilbert 97,282 2 1942 85-66 .563 Larry Gilbert 96,934 1 1943 ** 49-26 .653 Larry Gilbert 76,570 34-29 .540 3 1944 ** 32-36 .471 5 Larry Gilbert 146,945 47-25 1 .653 7 1945 55-84 .396 Larry Gilbert 83,014 75-78 5 1946 .490 Larry Gilbert 213,284 80-73 1947 .523 3 Larry Gilbert 251,336 95-58 1948 .621 1 Larry Gilbert 269,893 .625 1949 95-57 1 Rollie Hemsley 228,034 1950 86-64 .573 3 Donald Osborn 188,541 1951 78-76 .506 5 Donald Osborn 136,098 1952 73-79 6 .480 Hugh Poland 113,193 1953 # 85-69 149,578 .552 2 Hugh Poland 1954 64-90 .416 Hugh Poland 89,470 1955 77-74 .510 Joe Schultz 116,952 1956 75-79 .487 Ernest White 115,049



NASHVILLE VOLS YEAR-BY-YEAR RESULTS

YEAR	W-L	PCT	PLACE	MANAGER	ATTENDANCE
1957	83-69	.546	3	Richard Sisler	152,203
1958	76-78	.494	5	Richard Sisler	92,199
1959 *	41-24	.631	2	Richard Sisler	129,125
	43-40	.518	5		
1960	71-82	.464	6	James Turner	99,721
1961	69-83	.454	6	Red Robbins	64,460
1962	DID NO	T HAVE T	EAM		
1963 *%	24-47	.338	8	John Fitzpatrick	54,564
	29-39	.426	6		
TOTALS	4569-444	6 .507			5,849,812

^{*} Split Season

ALL-TIME NASHVILLE VOLS TEAM 1920-1963

Selected by late Nashville Banner sportswriters Fred Russell and George Leonard

	Fred Russell	George Leonard
1B	Les Fleming	Les Fleming
2B	Johnny Mihalic	Johnny Mihalic
SS	Lonny Frey	Woddy Williams
3B	Charlie English	Rance Pless
OF	Kiki Cuyler	Babe Barna
	Phil Weintraub	Kiki Cuyler
C	Greek George	Smokey Burgess
	Carl Sawatski	Carl Sawatski
RHP	Tiny Chaplin	Red Lucas
	Red Lucas	Pete Mallory
	Jim Maloney	Jim Maloney
	Boots Poffenberger	Boots Boffenberger
LHP	Jim O'Toole	Jack Harshman
	Bob Schultz	Jim O'Toole
	Boyd Tepler	Bob Schultz
MGR	Larry Gilbert	Larry Gilbert

VOLS STANDOUTS 1901-1919

Selected by late Nashville Banner sportswriter Fred Russell

1B Jake Daubert2B Ed Abbaticchio

SS Kid Butler

3B Art Kores

OF Tod Sloan

Gus Williams

Doc Wiseman C Newt Fisher

Gabby Street

Pug Cavet

Red Fisher Hugh Hill

Hub Perfue

Tom Rogers

War Sanders

Vedder Sitton



^{**} Split Season with Pennant Winner

[#] Won Four-Team Playoff

[%] Nashville was member of the Class AA South Atlantic League



MILWAUKEE BREWERS BASEBALL OPERATIONS



American Family Field One Brewers Way Milwaukee, WI 53214 Phone: 414-902-4400 www.brewers.com

Chairman and Principal Owner	Mark Attanasio
President - Baseball Operations	David Stearns
Senior Vice President and General Manager	Matt Arnold
Special Assistant - President, Baseball Operations	Doug Melvin
Senior Vice President - Player Personnel	Karl Mueller
Vice President - Baseball Projects	Gord Ash
Vice President - Minor League Operations	Tom Flanagan
Vice President - Domestic Scouting	Tod Johnson
Vice President - Baseball Operations	Matt Kleine
Vice President & Special Assistant to the GM/Baseball Operation	sEduardo Brizuela
Special Asst. to the General Manager and President of Baseball Ope	rations.Matt Klentak
Special Assistant to the General Manager/Player Development	Carlos Villanueva
Special Assistant - Baseball Research and Development	Nick Davis
Special Assignment Scout	Scott Campbell
Vice President - Player Development	Jake McKinley
Vice President - Baseball Product and Strategy	Will Hudgins
Director - Baseball Research and Development	Dan Turkenkopf
Senior Manager - Baseball Administration	Mark Mueller

TOM FLANAGAN - VICE PRESIDENT - MINOR LEAGUE OPERATIONS

Tom Flanagan, 49, enters his 33rd season with the Brewers and sixth overseeing the organization's player development department and Minor League operations, including each of the organization's affiliates and the Brewers Baseball Academy in the Dominican Republic.

Flanagan was named to his current role on November 13, 2015, becoming the 10th individual in franchise history tasked with overseeing the team's Minor League operations. After originally joining the organization as a batboy in 1990, he has also held roles as home clubhouse attendant (1993-96), baseball operations assistant (1996-99), assistant director of scouting (2000-05) and senior director of baseball operations (2006-15).

In his six years as assistant director of scouting, the Brewers selected at least one future Major League All-Star, including Corey Hart in 2000, J.J. Hardy in 2001, Prince Fielder in 2002, Rickie Weeks in 2003, Yovani Gallardo and Lorenzo Cain in 2004, and Ryan Braun and Michael Brantley in 2005.

Born in Milwaukee, Flanagan graduated from the University of Wisconsin-Milwaukee with a business administration degree. Tom and his wife, Jennifer, reside in New Berlin, Wisconsin, with their son, Michael, and daughter, Molly.



MILWAUKEE BREWERS MINOR LEAGUE FIELD STAFF

Field Coordinator and Catching Instructor
Infield Coordinator
Director - Pitching Development
Assistant Field Coordinator/Outfield & Baserunning InstructorSpencer Allen
Assistant Pitching CoordinatorBryan Leslie
Hitting CoordinatorBrenton Del Chiaro
Assistant Hitting CoordinatorEric Theisen
Special Assistant to the GM/Player Development
Special Assistant - Baseball Operations/Player DevelopmentQuinton McCracken
Assistant - Baseball Operations & Player DevelopmentPedro Alvarez
Assistant - Player Development
MILWAUKEE BREWERS COMMUNICATIONS
Senior Vice President - Communications and Affiliate OperationsTyler Barnes
Senior Director - Media Relations
Director - Business CommunicationsLeslie Stachowiak
Senior Coordinator - Media Relations

MILWAUKEE BREWERS MINOR LEAGUE AFFILIATES

Biloxi Shuckers (Double-A)

MGM Park 105 Caillavet Street Biloxi, MS 39530 Phone: 228-233-3465 www.biloxishuckers.com @BiloxiShuckers

League: Double-A South General Manager: Hunter Reed Media Contact: Garrett Greene

Manager: Mike Guerrero Pitching Coach: Nick Childs Hitting Coach: Chuckie Caufield Coach: Michael O'Neal Athletic Trainer: Matt Deal

Wisconsin Timber Rattlers (Advanced-A)

Strength & Conditioning: Grant Kastelan

Neuroscience Group Field 2400 N. Casaloma Drive Appleton, WI 54913 Phone: 920-733-4152 www.timberrattlers.com @/TimberRattlers

League: High-A Central General Manager: Rob Zerjav Media Contact: Chris Mehring

Manager: Joe Ayrault
Pitching Coach: Will Schierholz
Hitting Coach: Nick Stanley
Coach: Liu Rodriguez

Athletic Trainer: Andrew Staehling

Strength & Conditioning: Connor McCarthy

Carolina Mudcats (Single-A)

Five County Stadium 1501 NC Highway 39 Zebulon, NC 27597 Phone: 919-269-2287 www.gomudcats.com @CarolinaMudcats

League: Low-A East General Manager: Joe Kremer Media Contact: Greg Young

Manager: Victor Estevez Pitching Coach: Drew Thomas Hitting Coach: Ken Joyce Coach: Jorge Ortega Athletic Trainer: Benny Arroyo

Strength & Conditioning: Jonah Mergen

Arizona Brewers (Rookie)

American Family Fields of Phoenix 3805 North 53rd Avenue Phoenix, AZ 85031 Phone: 623-245-5555 www.brewers.com

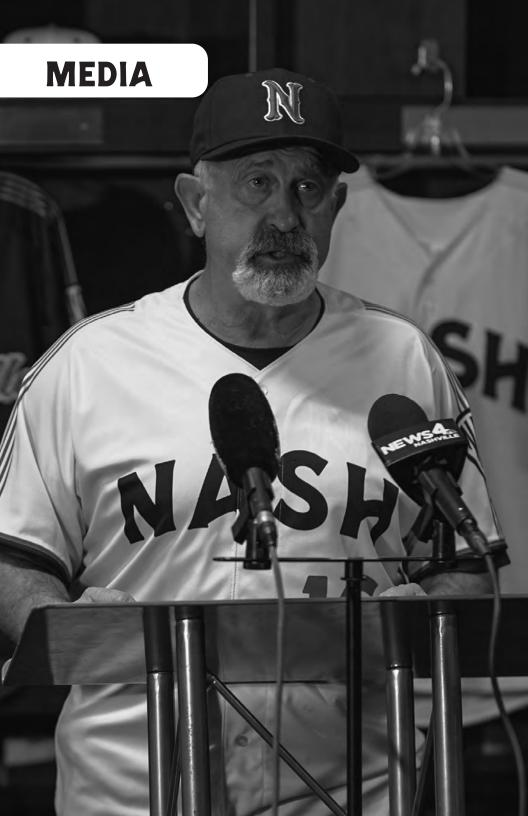
League: Arizona League

Manager: Rafael Neda / David Tufo Pitching Coach: Carson Cross / Paul Moeller Hitting Coach: C.J. Retherford / Mike Habas Coach: Brock Hammit

Athletic Trainer: BI Downie

Strength & Conditioning: Tyron Carrasquillo Strength & Conditioning: Madalyn Carrasco





MEDIA INFORMATION

Chad Seely Director of Communications E-Mail: ChadS@nashvillesounds.com

Phone: 615-515-1107

Collin Perry Communications Assistant E-Mail: CollinP@nashvillesounds.com Phone: 615-515-1152

CREDENTIALS: Credentials are available upon request for legitimate news-gathering organizations. Requests should be made via e-mail and sent to the Sounds' media relations department at ChadS@nash-villesounds.com). Requests must be received at least 24 hours in advance to guarantee timely processing. Credentials are to be picked up at the First Horizon Park will call window.

*Note: No spouses, guests, or children of media members will be issued credentials. Sounds credentials are non-transferable. Credentialed members of the media are prohibited from requesting or accumulating autographs or equipment on the playing field or in the dugout or clubhouse. Any violation of these guidelines may result in immediate revocation of the credential and future access. Only credentials issued by the Nashville Sounds, Milwaukee Brewers, Major League Baseball or Minor League Baseball will be honored. All credentials must be visible at all times.

PHOTOGRAPHERS: Photographers must work out of the camera bays located at the far ends of each dugout. Chairs are available in the dugouts. When exiting the field, please use the gate leading to the stands at the far end of each dugout. If you wish to switch dugouts, please wait until the half-inning is complete and walk along the track behind home plate to the other side. Do not enter the playing field at any time. Photographers must gain permission from Media Relations department to shoot from behind home plate area.

CLUBHOUSE ACCESS: Access to the Sounds clubhouse before and after games will be limited to those organizations that are filing on a nightly deadline. All other media outlets will be asked to conduct interviews on the field prior to batting practice. Clubhouse access will be granted to all media when special situations arise, as determined by the Nashville Sounds. Pre-game access to the clubhouse will be determined by the Sounds field staff. The clubhouse will be open to the media no later than 15 minutes after the conclusion of the game. The clubhouse is not accessible during rain delays and between games of a doubleheader, unless otherwise arranged with the Sounds Media Relations Department. Access to the visiting clubhouse is subject to the visiting team's guidelines. THE TRAINER'S ROOM IS CLOSED TO THE MEDIA AT ALL TIMES.

FIELD ACCESS: All credentialed media members will be given access to the playing field prior to each game. At no time will media members be allowed in fair territory or beyond first or third base. Pre-game interviews must be conducted before or at the conclusion of Sounds batting practice and during the visitor's batting practice. All non-uniformed personnel must clear the field at the conclusion of the visiting team's batting practice unless that individual has credentials for in-game privileges (photo pass). If you plan to interview a player/coach for longer than five minutes, please make arrangements at least 24 hours in advance through the Sounds Media Relations Department (615-515-1107).

GAME NOTES/STATISTICS: All media information is available in the press box three hours prior to game time. Game notes are also available for online viewing at www.nashvillesounds.com.



SOUNDS ON THE AIR



JEFF HEM - PLAY-BY-PLAY BROADCASTER

Jeff Hem continues to serve as the "Voice Of The Sounds" for the 2022 season. He enters his 11th year in Music City and his 18th overall season behind the microphone.

In 2012, Hem arrived in Nashville with eight seasons and over 1,100 games of professional baseball experience under his belt. He spent the previous seven seasons with the Single-A Kane County Cougars of the Midwest League, including 2009 when the Cougars, then an A's affiliate, were managed by former Sounds skipper Steve Scarsone.

Career highlights for the 40-year-old include making his regular season Major League broadcast debut in June 2018 with the Oakland A's for a doubleheader at the Chicago White Sox, being part of the radio broadcast team for the Triple-A All-Star Game in Columbus, Ohio, in July 2018, and calling the inaugural game at First Horizon Park on April 17, 2015. While with the Cougars,

he also enjoyed the opportunity to call two minor league games at Wrigley Field in Chicago and Busch Stadium in St. Louis.

His additional duties for the Sounds include sponsorship and corporate sales and performing public speaking engagements. In the offseason, Hem continues to call the play-by-play action for several college and high school games on television and radio.

A native of Aurora, Illinois and a graduate of the University of Iowa, Hem began his broadcasting career while in college before completing an internship with the Battle Creek Yankees en route to gaining his position with Kane County. He and his wife, Alissa, reside in Hendersonville, Tenn., with their two children.

ESPN 94.9

On March 23, 2021 the Nashville Sounds Baseball Club and ESPN 94.9 announced a multi-year partnership as the team's flagship radio station, including all 150 game broadcasts during the 2022 season.

ESPN 94.9, a sister station of ESPN 102.5 The Game, has a strong broadcast reach throughout Middle Tennessee and is simulcast on 95.1 FM in Rutherford County and worldwide on The Game Nashville streaming app.

Jeff Hem will handle the play-by-play duties for all broadcasts in his ninth season as the "Voice of the Sounds." Hem's broadcasts will begin 15 minutes before the scheduled first pitch with a pre-game show and conclude with a 15-minute post-game show.



In addition to the ESPN 94.9 airwaves, all game broadcasts will be heard on www.nashvillesounds. com, the MiLB First Pitch app and The Game Nashville's streaming app.

In the event of a broadcast conflict with a Nashville SC game, the Sounds will be heard on ESPN 102.5 The Game, which is also simulcast on 97.5 FM in Rutherford County.

MEDIA INFO

PRE-GAME FIELD SCHEDULE

2:05 GAME TIME
Visitor BP & Infield
Sounds BP & Infield
Grounds Crew Prep
Plate Meeting
National Anthem

6:35 GAME TIME Sounds BP & Infield Visitor BP & Infield Grounds Crew Prep Plate Meeting National Anthem

7:05 GAME TIME Sounds BP & Infield Visitor BP & Infield Grounds Crew Prep Plate Meeting National Anthem

ON FIELD 11:15 a.m. 12:15 p.m. 1:15 p.m. 1:57 p.m. 2:00 p.m.

ON FIELD
3:45 p.m.
4:45 p.m.
5:45 p.m.
6:27 p.m.
6:30 p.m.
•
ON FIELD

ON FIELD 4:15 p.m. 5:15 p.m. 6:15 p.m. 6:57 p.m. 7:00 p.m.

OFF FIELD 12:15 p.m. 1:15 p.m. 2:00 p.m.

OFF FIELD
4:45 p.m.
5:45 p.m.
6:30 p.m.
_

OFF FIELD
5:15 p.m.
6:15 p.m.
7:00 p.m.
*



BASEBALL TERMINOLOGY & GUIDELINES

Consecutive-Game Hitting Streak: A consecutive-game hitting streak shall not be terminated if a player's plate appearances (one or more) result in a base on balls, hit by pitch, defensive interference or sacrifice bunt. The streak shall terminate if a player has a sacrifice fly or no hit.

Consecutive-Game Playing Streak: A consecutive-game playing streak shall be extended if the player plays one-half inning on defense or if he completes a time at bat by reaching base or being put out. A pinch-running experience only shall not extend the streak. If a player is ejected from a game by an umpire before he can comply with the requirements of this rule, his streak shall continue.

Day/Night Game: Any game scheduled to start at or after 5:00 p.m. will be considered a night game. If a game is scheduled to start before 5 p.m. and is delayed by rain or for any other reason, it shall be considered a day game. However, both games of a twi-night doubleheader shall be considered night games. When afternoon and night games are played on the same day and separate admissions are charged, they will be counted as one day and one night game and will not be considered a doubleheader.

Determining Games Back in Standings: Determine the games above .500 of team in first place, minus the games above .500 of the team you're trying to figure out. Example: If the team in first is 5 games above .500 and you are trying to figure out how many games back a team is that is one game above .500, then 5-1=4, so the team is 4 games back. Or the number of fewer wins plus the number of extra losses than the leader in the standings, divided by 2.

Magic Number: Determine the number of games yet to be played, add one, then subtract the number of games ahead in the loss column of the standings from the closest opponent.

Qualifying Marks: In order to qualify for a league batting title, a player must have a minimum of 2.7 plate appearances per team game. To qualify for an earned run average title, a pitcher must have accumulated a minimum of 0.8 inning pitched per game.

Quality Start: Defined as a start where a pitcher lasts six or more innings and gives up three or fewer earned runs.

Save Rule: Credit a pitcher with a save when he meets all three of the following conditions: (1) He is the finishing pitcher in a game won by his club; (2) He is not the winning pitcher; and (3) He qualifies under one of the following conditions: (a) He enters the game with a lead of no more than three runs and pitches for at least one inning; or (b) He enters the game, regardless of the count, with the potential tying run on either base, or at bat, or on deck; or (c) He pitches effectively for at least three innings. No more than one save can be credited in each game.

Hold Rule: The hold is not an official statistic, but it was created as a way to credit middle relief pitchers for a successful outing. If a reliever comes into a game to protect a lead, gets at least one out and leaves without giving up that lead, he is credited with a hold. You cannot get a save and a hold in the same game.

Winning Pitcher: The starting pitcher will be credited with the win only if the pitcher has pitched at least five complete innings and his team not only is in the lead when he is replaced, but remains in the lead the remainder of the game. EXCEPTION: The "must-pitch-five-complete-innings" rule in respect to the starting pitcher shall be in effect for all games of six or more innings. In a five-inning game, credit the starting pitcher with a game won only if he has pitched at least four complete innings and his team not only is in the lead when he is replaced, but remains in the lead for the remainder of the game. When the starting pitcher does not meet the preceding criteria and more than one relief pitcher is used, the victory shall be awarded on the following basis:

- 1. When, during the tenure of the starting pitcher, the winning team assumes the lead and maintains it to the finish of the game, credit the victory to the relief pitcher judged by the official scorer to have been the most effective.
- 2. Whenever the score is tied, the game becomes a new contest insofar as the winning and losing pitcher is concerned.
- 3. Once the opposing team assumes the lead, all pitchers who have pitched up to that point are excluded from being credited with the victory, except the current pitcher.
- 4. The winning relief pitcher shall be the one who is the pitcher of record when his team assumes the lead and maintains it to the finish of the game. EXCEPTION: Do not credit a victory to a relief pitcher who is ineffective in a brief appearance, when a succeeding relief pitcher pitches effectively in helping his team maintain the lead. In such cases, credit the succeeding relief pitcher with the victory.

Determining Batting Average: Divide the number of at-bats by the number of hits.

Determining Earned Run Average: Take the number of earned runs, multiply by nine, and divide by innings pitched.

Determining Fielding Percentage: Divide the total number of putouts and assists by the combined total of putouts, assists, and errors.

Determining Slugging Percentage: Divide the total bases of all hits by the total times at bat (at-bats do not include walks, sacrifices, times awarded first base on interference or obstruction, or when hit by pitcher).

Determining On-Base Percentage: Add hits, walks, and hit by pitches, then divide by the combined total of at-bats, walks, hit by pitches, and sacrifice flies (times awarded first base on interference or obstruction are not figured into OBP).

Major League Rookie Status: A player is considered a rookie if he has no more than 130 at-bats or 50 innings pitched in the big leagues. He is not a rookie if he has spent more than 45 days on a major-league roster during the 25-player limit, even if he has fewer than 130 at-bats or 50 innings pitched (service time requirement excludes stints on the DL or in the military).



TRANSACTION TERMINOLOGY

Options: When a player is on the 40-man roster and in the minor leagues, he is on "optional assignment." Players have three option years and can be sent up and down as many times as the club chooses within those seasons but will only be charged with one option per season. When a player is "out of options," he will have to clear irrevocable waivers in order to be removed from the 40-man roster and sent to the minor leagues.

Waivers: If a player placed on major league waivers is not claimed by another team within two business days after waivers have been requested, then the player has "cleared waivers" and the team has secured waivers for the remainder of the waiver period. The team can do one of three things:

- 1. Send the player to the minors via outright assignment; or
- 2. Trade the player to another team, even if the trading deadline has passed; or
- 3. Release the player.

Note: Any trades involving a 40-man roster player (July 31 through the end of the regular season) may only involve players who have cleared major league waivers.

If a player does not clear waivers (claimed by another team or teams), the club requesting waivers may withdraw the waiver request. If the club does not withdraw the waiver request, the player's contract is assigned as follows:

- a. If only one claim is entered, the player's contract is assigned to that claiming club.
- b. If more than one club in the same league makes claims, the club currently lower in the standings gets the player.
- c. If clubs in both leagues claim the player, preference shall always go to the club in the same league as the club requesting waivers.

Designated For Assignment: This transaction allows a club to open a roster spot for up to a 10-day period while waiting for a player to clear waivers, after which he must be released, traded, or assigned to the minor leagues.

Recalled vs. Contract Selected: If a player is on the 40-man roster, he is "recalled." If not, then his "contract is selected" from the minor league team. A player must be added to the 40-man roster when his contract is selected.

Rule 5 Draft: A player not on the 40-man roster is eligible for this yearly December draft if:

- 1. The player was 18 or younger when he first signed a pro contract and this is the fourth Rule 5 draft since he signed; or
- 2. He was 19 or older when he first signed a pro contract and this is the third Rule 5 draft since he signed.

Major League Rehab Assignment: A major league player may be assigned to a minor league affiliate for the purpose of injury rehabilitation for a maximum of 20 days for non-pitchers and 30 days for pitchers. The player continues to receive his major league salary. Any service with the minor league club shall be deemed major league service. Rehabilitation assignments do not count as optional assignments.

International League Roster Limits: Class AAA rosters are limited to 28 active players throughout the entire playing season.

Minor League Injured List: Players placed on the disabled list must remain on the list for a minimum of seven consecutive days. Players on the IL do not count toward a team's roster limit.



BASEBALL MEDICAL GLOSSARY

Consecutive-Game Hitting Streak: A consecutive-game hitting streak shall not be terminated if a player's plate appearances (one or more) result in a base on balls, hit by pitch, defensive interference or sacrifice bunt. The streak shall terminate if a player has a sacrifice fly or no hit.

Consecutive-Game Playing Streak: A consecutive-game playing streak shall be extended if the player plays one-half inning on defense or if he completes a time at bat by reaching base or being put out. A pinch-running experience only shall not extend the streak. If a player is ejected from a game by an umpire before he can comply with the requirements of this rule, his streak shall continue.

Day/Night Game: Any game scheduled to start at or after 5:00 p.m. will be considered a night game. If a game is scheduled to start before 5 p.m. and is delayed by rain or for any other reason, it shall be considered a day game. However, both games of a twi-night doubleheader shall be considered night games. When afternoon and night games are played on the same day and separate admissions are charged, they will be counted as one day and one night game and will not be considered a doubleheader.

Determining Games Back in Standings: Determine the games above .500 of team in first place, minus the games above .500 of the team you're trying to figure out. Example: If the team in first is 5 games above .500 and you are trying to figure out how many games back a team is that is one game above .500, then 5-1=4, so the team is 4 games back. Or the number of fewer wins plus the number of extra losses than the leader in the standings, divided by 2.

Magic Number: Determine the number of games yet to be played, add one, then subtract the number of games ahead in the loss column of the standings from the closest opponent.

Qualifying Marks: In order to qualify for a league batting title, a player must have a minimum of 2.7 plate appearances per team game. To qualify for an earned run average title, a pitcher must have accumulated a minimum of 0.8 inning pitched per game.

Quality Start: Defined as a start where a pitcher lasts six or more innings and gives up three or fewer earned runs.

Save Rule: Credit a pitcher with a save when he meets all three of the following conditions: (1) He is the finishing pitcher in a game won by his club; (2) He is not the winning pitcher, and (3) He qualifies under one of the following conditions: (a) He enters the game with a lead of no more than three runs and pitches for at least one inning; or (b) He enters the game, regardless of the count, with the potential tying run on either base, or at bat, or on deck; or (c) He pitches effectively for at least three innings. No more than one save can be credited in each game.

Hold Rule: The hold is not an official statistic, but it was created as a way to credit middle relief pitchers for a successful outing. If a reliever comes into a game to protect a lead, gets at least one out and leaves without giving up that lead, he is credited with a hold. You cannot get a save and a hold in the same game.

Winning Pitcher: The starting pitcher will be credited with the win only if the pitcher has pitched at least five complete innings and his team not only is in the lead when he is replaced, but remains in the lead the remainder of the game. EXCEPTION: The "must-pitch-five-complete-innings" rule in respect to the starting pitcher shall be in effect for all games of six or more innings. In a five-inning game, credit the starting pitcher with a game won only if he has pitched at least four complete innings and his team not only is in the lead when he is replaced, but remains in the lead for the remainder of the game. When the starting pitcher does not meet the preceding criteria and more than one relief pitcher is used, the victory shall be awarded on the following basis:

- 1. When, during the tenure of the starting pitcher, the winning team assumes the lead and maintains it to the finish of the game, credit the victory to the relief pitcher judged by the official scorer to have been the most effective.
- 2. Whenever the score is tied, the game becomes a new contest insofar as the winning and losing pitcher is concerned.
- 3. Once the opposing team assumes the lead, all pitchers who have pitched up to that point are excluded from being credited with the victory, except the current pitcher.
- 4. The winning relief pitcher shall be the one who is the pitcher of record when his team assumes the lead and maintains it to the finish of the game. EXCEPTION: Do not credit a victory to a relief pitcher who is ineffective in a brief appearance, when a succeeding relief pitcher pitches effectively in helping his team maintain the lead. In such cases, credit the succeeding relief pitcher with the victory.

Determining Batting Average: Divide the number of at-bats by the number of hits.

Determining Earned Run Average: Take the number of earned runs, multiply by nine, and divide by innings pitched.

Determining Fielding Percentage: Divide the total number of putouts and assists by the combined total of putouts, assists, and errors.

Determining Slugging Percentage: Divide the total bases of all hits by the total times at bat (at-bats do not include walks, sacrifices, times awarded first base on interference or obstruction, or when hit by pitcher).

Determining On-Base Percentage: Add hits, walks, and hit by pitches, then divide by the combined total of at-bats, walks, hit by pitches, and sacrifice flies (times awarded first base on interference or obstruction are not figured into OBP).

Major League Rookie Status: Λ player is considered a rookie if he has no more than 130 at-bats or 50 innings pitched in the big leagues. He is not a rookie if he has spent more than 45 days on a major-league roster during the 25-player limit, even if he has fewer than 130 at-bats or 50 innings pitched (service time requirement excludes stints on the DL or in the military).



NASHVILLE, TENNESSEE

Nashville is the capital of Tennessee and the entertainment, cultural, and commercial center of the Mid-South. With a metropolitan population of more than 2 million people, Nashville has the largest population of any metropolitan area in Tennessee, which puts it among the 40 largest in the nation. In the past 15 years, the population of the Nashville area has grown by nearly 30 percent.

During the winter of 1779–1780, James Robertson and John Donelson founded a settlement at Big Salt Lick by the Cumberland River at the present site of the city. They built forts on both sides of the river, naming one of them Fort Nashborough in honor of Francis Nash, a Revolutionary War general. In 1784, the town was named Nashville, and it was incorporated as a city in 1806. The city serves as the final resting place of two U.S. presidents -- Andrew Jackson and James K. Polk.

Nashville is a pleasant mix of big-city entertainment and "down home" friendliness. Nashville's location places it near the nation's population center. Major cities such as St. Louis, Cincinnati, Memphis, Atlanta, & Birmingham can all be reached by car within 3-5 hours.

The city is also the cornerstone of the Mid-South economy. It has become a leader in printing and publishing, music and entertainment, finance and insurance, healthcare management, manufacturing, and tourism.

Internationally-known companies with corporate headquarters in Nashville include:

American General, Bridgestone/Firestone, Caterpillar Financial, CNA Insurance, Cracker Barrel, Dollar General, Gaylord Entertainment, Genesco, HCA, Primus Automotive Financial Services, Shoney's, and Thomas Nelson, Inc.

In addition, BellSouth, Caremark, Dell Computer Corp., Gibson Guitar Corp., Ingram Industries, Lifeway Christian Resources, Nissan, O'Charley's, and Saturn also have significant corporate operations in the city.

When it comes to having a good time, Nashville has many entertainment options, offering a multitude of sporting events, recreational opportunities, the largest movie theatre east of the Mississippi River, restaurants, parks, and shopping malls.

The sports landscape in Nashville includes three major-league teams. The Tennessee Titans have brought the National Football League to Nashville. The Titans play in the 68,000-seat Nissan Stadium, which is located on the east bank of the Cumberland River across from downtown. In addition, the Nashville Predators have introduced the National Hockey League to the mid-state. They play in the state-of-the-art 18,000 seat Bridgestone Arena. Nashville was awarded an MLS franchise that kicked off play as Nashville SC in February 2020. And, of course, the Sounds, a constant in the city since 1978, compete in the Pacific Coast League as the eldest active pro sports franchise in Middle Tennessee.

The city is also home to numerous special events. In the past decade alone, the city has hosted events such as the U.S. Figure Skating Championships, the NCAA men's and women's basketball tournaments, the SEC men's and women's basketball tournaments, numerous AAU national championships, and the U.S. Swimming Championships. Each year, Nashville hosts the highly-popular Country Music Marathon and the Music City Bowl, which pits teams from the Big Ten and SEC against one another each December at Nissan Stadium.

Known as "Music City USA", Nashville is a city who music tastes range from country to rock to gospel. The city has several major concert venues and many big-name concert tours make a stop in Nashville. The city also serves as home to the Grand Ole Opry, the nation's longest-running weekly radio show, and the Country Music Hall of Fame. Nashville also serves as the center of the country music industry and is one of the top recording centers in the nation.

The nightlife in downtown Nashville is always an intriguing scene. Along with the music clubs, where some of today's top country music stars got their start, there is the Hard Rock Café and the Wildhorse Saloon. All of these are located around historic Second Avenue, the focal point of downtown.

Nashville's cultural environment has helped the city earn its other nickname, the "Athens of the South." Nashville is well-known as a major education center. The area's 18 accredited four-year and postgraduate institutions are an integral part of the economic and cultural identity of the area.

The city also offers numerous cultural and artistic venues. It is home to nine performing arts facilities, including the Tennessee Performing Arts Center which is the home to a wide range of events, including Broadway musicals and performances by the Nashville Ballet, Nashville Opera, and the Nashville Symphony, which performs in the state-of-the-art Schermerhorn Center.

The city is also home to seven art galleries, 25 museums (including the Tennessee State Museum), numerous historic sites (like The Hermitage -- home of President Andrew Jackson, an exact replica of the Parthenon, and the Natchez Trace Parkway), and an upgraded public library system that includes a \$50 million downtown library.



D
-
-
0

NOTES	

NASHVILLE SOUNDS BASEBALL

2022 SCHEDULE

HOME



APRIL

SUN	MON	TUE	WED	THU	FRI	SAT
					1	2
3	4	5	6	7	8	9
		DUR	DUR	DUR	DUR	DUR
		6:35	6:35	6:35	6:35	6:35
10		12	13	14	15	16
DUR		GWN	GWN	GWN	GWN	GWN
2:05		6:05	6:05	6:05	6:05	5:05
17	18	19	20	21	22	23
GWN		CLT	CLT	CLT	CLT	CLT
12:05		6:35	6:35	6:35	6:35	6:35
24	25	26	27	28	29	30
CLT		STP	STP	STP	STP	STP
2:05		6:37	1:07	6:37	6:37	2:07

MAY

SUN	MON	TUE	WED	THU	FRI	SAT
STP 2:07	2	NOR 6:35	NOR 6:35	NOR 6:35	NOR 6:35	NOR 6:35
NOR 2:05		JAX 6:05	JAX II:05 AM	12 JAX 6:05	13 JAX 6:05	14 JAX 5:35
15 JAX 12:05	16	LOU 6:35	18 LOU 6:35	19 LOU 6:35	20 LOU 6:35	LOU 6:35
LOU 2:05	23	TOL ²⁴ 5:05	70L 10:05 AM	TOL 5:35	TOL ²⁷ 6:05	70L 6:05
TOL ²⁹ 5:05	DUR 4:05					

JUNE

SUN	MON	TUE	WED	THU	FRI	SAT
			DUR 5:35	DUR 5:35	DUR 5:35	DUR 5:35
DUR 4:05	6	7 NOR 7:05	NOR 7:05	9 NOR 7:05	NOR 7:05	NOR 7:05
NOR 2:05	13	7:05	MEM 7:05	7:05	7:05	18 MEM 6:35
19 MEM 2:05	20	GWN 7:05	GWN 7:05	GWN 7:05	GWN 7:05	25 GWN 7:05
GWN 6:05	27	7:05	IND ²⁹ 7:05	IND ³⁰ 7:05		

JULY

SUN	MON	TUE	WED	THU	FRI	SAT
					IND 1 7:05	IND ² 7:05
IND 6:05	COL 5:05	5	6 COL 6:05	7 COL 6:05	8 COL 6:05	COL 6:05
10 COL 3:05	11	12 MEM 7:05	13 MEM 7:05	14 MEM 7:05	• 15 MEM 7:05	16 MEM 7:05
17 MEM 1:05	18	19	20	21	LOU 6:05	LOU 6:05
24 LOU 12:05		26 CLT 7:05	27 CLT 7:05	28 CLT 7:05	CLT 7:05	30 CLT 7:05
31 CLT 6:05						

AUGUST

Name and Address of the Owner, where						
SUN	MON	TUE	WED	THU	FRI	SAT
	1	2		4	5	6
		NOR 5:35	NOR 5:35	NOR 5:35	NOR 6:05	NOR 5:35
7						
	8	9	10	11	12	13
NOR		GWN	GWN	GWN	GWN	GWN
3:05		7:05	7:05	7:05	7:05	7:05
14	15	16	17	18	19	20
GWN		JAX	JAX	JAX	JAX	JAX
6:05		6:05	6:05	6:05	6:05	5:35
21	22	23	24	25	26	27
JAX		DUR	DUR	DUR	DUR	DUR
5:35		5:35	5:35	5:35	5:35	5:35
28	29	30	31	Trans.		100
DUR		MEM	MEM			
4:05		7:05	7:05			

SEPTEMBER

SUN	MON	TUE	WED	THU	FRI	SAT
				1 MEM 7:05	• 2 MEM 7:05	3 MEM 7:05
4 MEM 6:05	5	6 CLT 5:35	7 CLT 5:35	8 CLT 6:04	9 CLT 6:04	10 CLT 4:35
11 CLT 12:05	12	JAX 7:05	JAX 7:05	15 JAX 7:05	JAX 7:05	JAX 7:05
JAX 6:05	19 LOU 5:35	LOU 5:35	LOU 5:35	LOU 5:35	LOU 6:05	LOU 12:05
25	26 MEM 7:05	27 MEM 7:05	28 MEM 12:05	29	30	