

COLORADO AVALANCHE 2021-22 MEDIA GUIDE





## JAROME IGINLA CLASS OF 2020





PETER McNAB CLASS OF 2021

## TABLE OF CONTENTS

### 2021-22 COLORADO AVALANCHE MEDIA GUIDE



Table of Contents	I
THE COLORADO AVALANCHE  Avalanche Directory  Joe Sakic  Craig Billington / Chris MacFarland	4-5
AVALANCHE COACHING STAFF	
Jared Bednar	7-8
Assistant Coaches	9-10
AVALANCHE PLAYERS	40.40
Andre Burakovsky	
Bowen Byram	
Pavel Francouz	
Samuel Girard	
Darren Helm	
Jonas Johansson	
Erik Johnson	
Tyson Jost	
Nazem Kadri	
Darcy Kuemper	32-33
Gabriel Landeskog	34-37
Kurtis MacDermid	38-39
Jacob MacDonald	
Nathan MacKinnon	
Cale Makar	
Mikhail Maltsev	
Ryan Murray	
Alex Newhook	
Valeri Nichushkin	
Logan O'Connor	
Sampo Ranta	
Devon Toews	
The Last Time It Happened	
The Last time it happened	07
AVALANCHE SYSTEM	
Avalanche Organizational Roster	69-70
System Players	71-91
2020 24 CEACON DECAD	
<b>2020-21 SEASON RECAP</b> Regular Season Notes	02 101
Regular Season Stats	
Season Breakdown	
Team Game-by-Game	
Player Game-by-Game	
Transactions	
Injuries & Coach's Challenges	
Season Highs/Lows	
Playoff Results	
Playoff Player Game-by-Game	
Final Playoff State	12/

FRANCHISE RECORD BOOK	
All-Time Record	
All-Time Attendance	129
All-Time Head Coaches	130
General Managers, Assistant Coaches, Captains	13
Franchise Career Leaders	132
Single Season Leaders	.133-134
Year-by-Year Leaders	.135-136
All-Time Scoring Streaks	
All-Time Hat Tricks	
All-Time Penalty Shots	
Team Records	
All-Time Winning/Losing Records	
Individual Franchise Records	
All-Time Specialty Teams	
Overtime Results	
NHL Awards	
Avalanche in the All-Star Game	
Retired Numbers	
Avalanche Stars of the Week, Month	
Franchise All-Time Roster	
Franchise Sweater Numbers	
Amateur Draft Picks	
Year-by-Year Team Results	
All-Time Record vs. Opponents	
Avalanche in the Olympics	
Avalanche in the Hockey Hall of Fame	
,	
PLAYOFF RECORD BOOK	
All-Time Playoff Record	.188-189
Franchise Playoff Records (Team)	.190-191
Individual Franchise Playoff Records	192
Franchise Playoff Leaders	193
Single Season Playoff Leaders	
Hat Tricks, Save Records, Longest/Shortest Games	
Year-by-Year Playoff Results	

Year-by-Year Playoff Statistics......199-211

#### 2021-22 MEDIA GUIDE CREDITS

The 2021-22 Colorado Avalanche Media Guide was written and compiled by Brendan McNicholas and Danielle Bernstein. Design and layout by Brendan McNicholas and Danielle Bernstein. Cover design by Joey Maestas. Additional writing and editing by Andrew Vernier, Tanner Fricke and Sara Martin. Photographers include Michael Martin, Sylvia Pecota, Harry How, Bruce Bennett Studios, Graig Abel, Brian Bahr, Doug Pensinger, NHL Images, and Getty Images. The book was printed at Ball Arena with assistance from Jeff Segura. Statistics provided by the National Hockey League, Elias Sports Bureau and STATS inc. Special thanks to the entire NHL Stats staff, as well as Benny Ercolani and Dan Diamond. The information contained in this publication was compiled by the Colorado Avalanche Communications Department. Any commercial use of this information in whole or in part is prohibited without the prior written consent of the Colorado Avalanche Hockey Club. All NHL and team logos within are the property of NHL Enterprises and the respective teams and may not be reproduced commercially without the prior written consent of NHL Enterprises.

All information as of Oct. 9, 2021. Copyright © 2021 - All Rights Reserved

## **COLORADO AVALANCHE HOCKEY CLUB**

Ball Arena, 1000 Chopper Circle, Denver, Colorado, 80204 | (303) 405-1100 main | (303) 893-0614 fax | www.ColoradoAvalanche.com

President & Governor, Avalanche & Vice Chairman, Kroenke Sports & Entertainme Executive Vice President/General Manager/Alternate Governor	E. Stanley Kroenke ent, LLC Josh Kroenke Joe Sakic Craig Billington Chris MacFarland Charlotte Grahame Brendan McNicholas
Assistant Coaches Goaltending Coach Assistant Coach, Video	Jared Bednar Ray Bennett, Nolan Pratt Jussi Parkkila Brett Heimlich Shawn Allard
MEDICAL STAFF	PLAYER DEVELOPMENT STAFF
Head Athletic Trainer	Director of Player Development
Director of Rehabilitation	Development Coach
Assistant Athletic Trainer	Development Goalie Coach
EQUIPMENT STAFF	HOCKEY ADMINISTRATION
Head Equipment Manager	Executive Director, Hockey AdministrationSuzanne Borchert
Assistant Equipment Manager	Director of SecurityJohn Burbach
Assistant Equipment Manager Brad Lewkow	TEAM SERVICES / MEDIA RELATIONS
	Director, Team Services & Immigration
STRENGTH & CONDITIONING / MASSAGE STAFF	Senior Manager of Media Relations
Strength & Conditioning Coach	Team Services & Communications Advisor
Massage Therapist	Todaii Oci vices & Ociminanications / avisor
PRO SCOUTING STAFF	COLORADO EAGLES (AHL AFFILIATE)
Director, Reserve List ScoutingBrad Smith	Head Coach
Sr. Pro Scout	Assistant Coaches Tim Branham, Aaron Schneekloth
Pro Scouts	Goaltending CoachRyan Bach
	Director of Business Operations
Pro Scout (Europe)	Head Athletic Trainer Brent Woodside
	Head Equipment Manager Bryce Blinkhorn
AMATEUR SCOUTING STAFF	Assistant Equipment Manager
Director of Amateur ScoutingWade Klippenstein	Strength & Conditioning CoachKevin Gately
Head, European ScoutingJoni Lehto	
Scouts	TEAM INFORMATION
Alexei Gusarov, Scott Halpenny, Jerome Mesonero,	Team ColorsBurgundy, Silver, Blue and Black
Jamie Porter, Neil Shea, Lyle Wingert	Team Founded
	Relocated to Colorado 1995
ANALYTICS STAFF	Home IceBall Arena (17,809) Practice FacilitySouth Suburban Family Sports Center
Director of Analytics	Minor League Affiliates
Director of Video Scouting	Willor League Affiliates
Associate Director of Analytics & Lead Data ScientistDawson Sprigings	Television OutletAltitude Sports & Entertainment Network
Hockey Analyst	RadioAltitude Sports & Entertainment Network RadioAltitude Radio Network (Flagship: Altitude Sports Radio 92.5 FM)
Assistant Video ScoutMitch Sakic	Hadio Hilliado Hadio Notivolis (Hagorip. Altitudo oporto Hadio 32.3 1 19)





## **JOE SAKIC**

# EXECUTIVE VICE PRESIDENT / GENERAL MANAGER / ALTERNATE GOVERNOR

Former Avalanche captain Joe Sakic enters his ninth season as Executive Vice President of Hockey Operations in 2021-22, his 11th year overall in the organization's front office. He was named to his current position on May 10, 2013.

Prior to assuming his present role, Sakic, 52, spent two years as the club's Executive Advisor/Alternate Governor, a position he was hired for on March 25, 2011.

The Avs have qualified for the playoffs in each of the last four seasons, which ranks as the third-longest run of postseason appearances in franchise history. The 2020-21 Avalanche captured the Presidents' Trophy and Honda West Division championship after recording their highest points percentage ever (.732).

Colorado's first overall finish came just four years after finishing last overall in the standings in 2016-17. The Avs became the first NHL team to go from worst to first in four seasons or less since the Bruins in 1970-71.

This past offseason saw Sakic and company lock up captain Gabriel Landeskog to an eight-year contract through the 2028-29 campaign, while also signing defenseman Cale Makar to a six-year deal through 2026-27.

Landeskog, the second overall pick in the 2011 NHL Draft, is entering his 10th season as captain in 2021-22, the second-longest run in franchise history behind only Sakic (17 years, 16 consecutive). Makar, the fourth overall pick in the 2017 NHL Draft, was a finalist for the Norris Trophy and was named to the NHL First All-Star Team in 2020-21.

Mikko Rantanen, another first round pick (10th overall in 2015) who the Avalanche signed to a six-year deal in 2019, was named to the NHL Second All-Star Team this past year. Nathan MacKinnon, the first overall choice in 2013 and the first player selected by Sakic as GM, was a finalist for the Hart Trophy for the third time in the last four seasons.

Makar (2020), MacKinnon (2014) and Landeskog (2012) have all won the Calder Trophy since Sakic joined the front office. No team has had as many rookie-of-the-year winners during that span.

One of the Avalanche's priorities over the past few seasons has been to upgrade their scoring depth. The club has brought in Nazem Kadri and Andre Burakovsky via trade while signing Valeri Nichushkin. Those three players helped Colorado finish as the highest-scoring team in the NHL in 2020-21.

Sakic and company have also greatly improved their blue line. Thanks to defensemen Samuel Girard and Devon Toews, the Avalanche allowed the third-fewest goals against and the fewest shots-against-per-game last season. Girard and Toews, both acquired in separate trades, are in the early stages of a seven-year and four-year contract, respectively.

As Sakic and his staff continue to assemble the current NHL roster, the club is also committed to building for the future as well. The Avalanche organization was tabbed as having the NHL's best farm system by The Hockey News in their 2020 Future Watch issue. Colorado also boasted the NHL's No. 1 prospect, defenseman Bowen Byram, the fourth overall selection in the 2019 NHL Draft. Fellow 2019 first rounder, Alex Newhook (16th overall), was No. 13 on the publication's list, as the Avs and Florida Panthers were the only teams to feature two of the top 13 prospects.

Head coach Jared Bednar, hired by Sakic in August 2016, was a finalist for the Jack Adams Award in 2018 and has the second-most wins ever by an Avalanche head coach.

In Sakic's first season of overseeing all hockey-related decisions, the Avalanche won the 2013-14 Central Division championship and tied a franchise record with 52 wins. Colorado took home three trophies at the 2014 NHL Awards, tying Boston for the most of any team.

The 2017-18 Avalanche, the NHL's youngest team, enjoyed one of the greatest turnaround seasons in NHL history, as Colorado's 47-point increase from 2016-17 equaled the fourth-highest, year-to-year improvement ever.

### AVALANCHE EXECUTIVE STAFF

A month into that 2017-18 campaign, the Avalanche orchestrated a three-team trade that provided an immediate and long-term impact. Colorado acquired Girard, Vladislav Kamenev and a second-round pick in the 2018 NHL Draft from the Nashville Predators, as well as Shane Bowers, Andrew Hammond, a first-round selection in the 2019 NHL Draft (Byram) and a third-round pick in the 2019 NHL Draft (Matthew Stienburg) from the Ottawa Senators. In addition to the first, second and third-round draft picks, the Avalanche added a former first rounder (Bowers) and two former second rounders (Girard, Kamenev).

Sakic announced his retirement from the game of hockey on July 9, 2009, following a career that spanned 20 seasons and 1,378 games with the same organization. He wore the 'C' as team captain for 16 consecutive seasons (17 seasons overall), making him the second-longest serving captain in NHL history. Sakic led the Avalanche to two Stanley Cup titles (1996, 2001), which included the city of Denver's first major professional sports championship in 1996. The Burnaby, B.C., native captured the franchise's first Hart Trophy as league MVP in 2001, won the Conn Smythe Trophy as playoff MVP in 1996, earned the Lester B. Pearson Award (NHLPA MVP) and Lady Byng Trophy (sportsmanship) in 2001 and was named to the NHL's First All-Star Team on three occasions (2001, 2002 and 2004).

Sakic was elected to the Hockey Hall of Fame in 2012, his first year of eligibility. The only player who spent his entire career with the Avalanche organization to achieve that honor, Sakic was officially inducted into the Hockey Hall of Fame on Nov. 12, 2012. He was named one of "The 100 Greatest NHL Players" honoring 100 years of NHL hockey in 2017.

Sakic retired as the eighth-highest scorer in NHL history with 1,641 career points. He ranked seventh all-time in both playoff goals (84) and playoff points (188-tied), and still holds the NHL record with eight postseason overtime goals.

Selected by the Quebec Nordiques in the first round (15th overall) of the 1987 Entry Draft, Sakic is the franchise's all-time leader in nearly every statistical category. With Sakic as team captain, the Avalanche/Nordiques captured an NHL-record nine consecutive division championships from 1995 to 2003. In addition to its two Stanley Cup titles, the Avalanche also won two Presidents' Trophies and made six appearances in the Western Conference Finals during that time span.

Sakic's No. 19 jersey was retired by the Avalanche during a pre-game ceremony on Oct. 1, 2009.

Joe and his wife, Debbie, have three children: Mitchell and twins Chase and Kamryn. The Sakics are active with the Food Bank of the Rockies charity, and Joe previously hosted his own charity golf tournament to benefit the Food Bank every summer in Denver. Sakic was awarded the 2007 NHL Foundation Player Award in recognition of his commitment and service to charities in his community.



## CRAIG BILLINGTON

## ASSISTANT GENERAL MANAGER

Craig Billington begins his 20th year with the Avalanche's front office and his ninth as Assistant General Manager. He also serves as General Manager of the Avalanche's American Hockey League affiliate, the Colorado Eagles.

Billington has played a key role in the Avalanche's partnership with the Eagles, as he oversaw the club's ECHL affiliation agreement in 2016 and then assisted in their successful bid to become an AHL expansion franchise a year later. The Eagles advanced to the Calder Cup Playoffs during their inaugural AHL season in 2018-19.

Billington's duties also include overseeing the team's rookie camp each year. In 2016, the Avalanche hosted the inaugural Rookie Showcase, a three-day tournament that included the Anaheim Ducks and San Jose Sharks at

the Ice Centre at the Promenade in Westminster, Colorado.

Prior to assuming his current role, Billington, 55, most recently held the title of Vice President of Player Development/Minor League Operations. The London, Ontario, native started as the club's goaltending consultant before being named Director of Player Development. He added the title of vice president in the summer of 2008 and was named to his current role on June 24, 2013.

The former netminder enjoyed a 15-year playing career in the NHL, compiling a 110-149-31 record in 332 appearances. He spent three years with the Avalanche from 1996-97 to 1998-99, where he still ranks fourth in franchise history in career goals-against average (2.61) and eighth in save percentage (.910).

New Jersey's second-round pick (23rd overall) in the 1984 NHL Draft, Billington began his NHL career with the Devils before joining the Ottawa Senators, Boston Bruins, Avalanche and Washington Capitals. He was selected to play in the 1993 NHL All-Star Game. Prior to his professional career, Billington backstopped Team Canada to the gold medal at the 1985 IIHF World Junior Championship in Finland.

Craig resides in Denver with his family.



# CHRIS MacFARLAND

## ASSISTANT GENERAL MANAGER

Chris MacFarland was hired by the Colorado Avalanche on May 21, 2015 and begins his seventh season as Assistant General Manager.

MacFarland, 50, works closely with Executive Vice President/General Manager Joe Sakic regarding all hockey-related matters, and has been a pivotal part of Colorado's turnaround from finishing last in the league in 2016-17 to capturing the Presidents' Trophy in 2020-21.

A member of the Columbus Blue Jackets' hockey operations department for 16 years, MacFarland most recently assisted the team in scouting at the professional and amateur level, player contract research and negotiations,

salary cap management and arbitration, collective bargaining agreement administration, budgeting and team scheduling issues. He also served as a liaison to the National Hockey League regarding matters pertaining to the collective bargaining agreement and oversaw the hockey operations efforts of the Blue Jackets' minor-league affiliates.

MacFarland joined Columbus prior to the 1999-00 NHL campaign and seved as the club's manager of hockey operations from 2001-07 before being promoted to assistant to the general manager in July 2007. He moved to the position of assistant general manager a year later in July 2008.

Born on March 28, 1970 in the Bronx, New York, he played college hockey at Pace University where he received a bachelor's degree in business in 1992 and later graduated from the university's law school in 1998.

He began his career on the business side of the sport as an intern in the National Hockey League's New York office from 1993-94 and worked in the NHL Productions office while attending law school.

Chris and his wife, Chandra, have three sons, Jake, Gavin, Sawyer, and a daughter, Cara.



## JARED BEDNAR HEAD COACH

Jared Bednar is entering his sixth season as Colorado's head coach. Hired on Aug. 25, 2016, Bednar is the fifth-longest tendered coach in the NHL behind Tampa Bay's Jon Cooper (March 25, 2013), Winnipeg's Paul Maurice (Jan. 12, 2014), Detroit's Jeff Blashill (June 9, 2015) and Pittsburgh's Mike Sullivan (Dec. 12, 2015). Bednar is the seventh head coach in Avalanche history and the 15th in the history of the franchise.

The Avs have qualified for the playoffs in each of the last four seasons, which ranks as the third-longest run of postseason appearances in franchise history. Bednar owns a 184-149-39 (.547) career record as an NHL head coach, which includes a 162-93-35 (.619) mark since the start of the 2017-18 campaign.

Bednar has guided Colorado to a 24-18-1 record in 43 career postseason games, the second-best playoff winning percentage (.558) among active head coaches behind only Cooper (.603). The Avs have advanced to the second round in each of the past three postseasons.

Bednar, 49, led the Avalanche to the Presidents' Trophy and Honda West Division championship during his fifth season behind the bench in 2020-21. Colorado's first overall finish came just four years after finishing last overall in the standings during Bednar's first season of 2016-17. The Avs became the first NHL team to go from worst to first in four seasons or less since the Bruins in 1970-71.

The 2020-21 Avalanche posted their highest points percentage in franchise history (.732), topping the 2000-01 team (.720), while Bednar's .732 winning percentage was by far the best of any Colorado/Quebec coach in a single season.

Bednar coached his 360th career game on April 22, 2021 at St. Louis, passing Bob Hartley (359) for the most games coached in Avalanche history (since 1995-96). He passed Marc Crawford (165) for the third-most wins in franchise history on March 25, 2021 vs. Vegas and now trails only Michel Bergeron (265) and Hartley (193) on that list.

The 2021-22 campaign will mark Bednar's 20th season of coaching professional hockey, 12 of which have been as a head coach. He posted a .603 winning percentage as a minor league head coach (251-158-23-19), winning championships at both the AHL and ECHL levels. Originally signed to four-year contract with the Avalanche, Bednar agreed to a two-year extension on July 9, 2019.

Since being hired prior to the 2016-17 campaign, Bednar's Avalanche teams have gone from finishing 30th overall in 2016-17 to 17th in both 2017-18 and 2018-19 to third in 2019-20 and first in 2020-21.

Bednar was a finalist for the Jack Adams Award as the NHL's coach of the year during his second season behind the bench in 2017-18. He led the Avs to a berth in the Stanley Cup Playoffs with a 43-30-9 record (95 points), a jump of 47 points from the previous year. Colorado's 47-point turnaround equaled the fourth-highest year-to-year improvement in NHL history.

Bednar joined Harry Sinden as the only coaches in NHL history to record at least 20 more wins in their second season as a head coach than in their first (with the first year being a full season). Sinden led the Boston Bruins to 37 victories in 1967-68 after winning 17 games in 1966-67. Leading what was the NHL's youngest team (25.8 average age), Bednar helped guide the 2017-18 Avs to their first postseason berth since 2013-14. Colorado dressed 11 rookies, tied for second in the league, with that group combining for an NHL-high and team-record 419 games.

Bednar led the Avalanche to a second-place finish in the Western Conference and third place in the NHL with 92 points in 70 games during the shortened 2019-20 campaign. The Avalanche went on to compile a 9-5-1 record during the 2020 postseason in Edmonton, coming within a Game 7 overtime period of advancing to the Conference Final.

Prior to joining the Avalanche organization, Bednar guided the Columbus Blue Jackets' AHL affiliate, the Lake Erie Monsters, to the 2016 Calder Cup championship. The Monsters finished second in the Central Division with a 43-22-6-5 record (97 points) and then proceeded to go 15-2 during the postseason, sweeping both the Western Conference Final and Calder Cup Final.

Bednar served as the head coach of the Blue Jackets' previous AHL affiliate, the Springfield Falcons, in 2014-15 and also spent two seasons as the head coach of the AHL's Peoria Rivermen from 2010-12.

Bednar began his coaching career as an assistant with the South Carolina Stingrays of the ECHL in 2002-03. He took over the Stingrays' head coaching

#### AVALANCHE COACHING STAFF

job in 2007-08 and in his second season led South Carolina to the 2009 Kelly Cup championship. He posted a .654 winning percentage (89-45-9) in two years as an ECHL head coach. The Yorkton, Saskatchewan, native was an assistant coach in the AHL with Abbotsford in 2009-10 and later served two seasons as an assistant with Springfield from 2012-14.

The defenseman played nine seasons of professional hockey, a career that spanned parts of eight seasons in the ECHL with the Huntington Blizzard and South Carolina Stingrays (1993-2002), parts of three seasons in the AHL with the St. John's Maple Leafs and Rochester Americans (1996-2000), and one season in the IHL with the Grand Rapids Griffins in 1998-99. He was part of two Kelly Cup championship teams as a player, 1997 and 2001 with South Carolina. Bednar was inducted into the ECHL Hall of Fame in 2020.

Prior to turning pro, Bednar spent three seasons in the Western Hockey League from 1990-93, competing with the Saskatoon Blades, Spokane Chiefs, Medicine Hat Tigers and Prince Albert Raiders.

Jared and his wife, Susan, have a son, Kruz and a daughter, Savega. Bednar, who lived in Humboldt, Saskatchewan, on two different occasions for a decade during his youth and also played for the Humboldt Broncos, is personally involved in helping the victims and families of the 2018 Humboldt Broncos bus accident, which includes co-hosting a golf tournament each summer.

#### BEDNAR'S NHL COACHING RECORD

							PLA	YOFFS	}					
Year	Team	LGE	GP	W	L	OT	PTS	W%	Div	GP	W	L	T	Playoff Result
2016-17	Colorado	NHL	82	22	56	4	48	.293	7th/Central	-	-	-	-	
2017-18	Colorado	NHL	82	43	30	9	95	.579	4th/Central	6	2	4	-	Lost 1st Round
2018-19	Colorado	NHL	82	38	30	14	90	.549	5th/Central	12	7	5	-	Lost 2nd Round
2019-20	Colorado	NHL	70	42	20	8	92	.657	2nd/Central	15	9	5	1	Lost 2nd Round
2020-21	Colorado	NHL	56	39	13	4	82	.732	1st/West	10	6	4	-	Lost 2nd Round
Totals			372	184	149	39	407	.547		43	24	18	1	

#### **BEDNAR'S MINOR LEAGUE COACHING RECORD**

				REGUI	LAR SEAS	ON						I	PLAY0F	FS
Year	Team	LGE	GP	W	L	0L	SL	PTS	W%	Div	GP	W	L	Playoff Result
2007-08	S. Carolina	ECHL	72	47	22	2	1	97	.674	2nd/South	20	10	10	Lost Conf. Final
2008-09	S. Carolina	ECHL	71	42	23	2	4	90	.634	2nd/South	23	16	7	Won Kelly Cup
2010-11	Peoria	AHL	80	42	30	3	5	92	.575	3rd/West	4	0	4	Lost 1st round
2011-12	Peoria	AHL	76	39	33	2	2	82	.539	4th/Midwest	-	-	-	
2014-15	Springfield	AHL	76	38	28	8	2	86	.566	3rd/NE	-	-	-	
2015-16	Lake Erie	AHL	76	43	22	6	5	97	.638	2nd/Central	17	15	2	Won Calder Cup
Profession	al Totals		451	251	158	23	19	544	.603		64	41	23	.641
<b>AHL Totals</b>			308	162	113	19	14	357	.580		21	15	6	.714
ECHL Total	S		143	89	45	4	5	187	.654		43	26	17	.605

#### **BEDNAR'S CAREER PLAYING STATISTICS**

			REGULAR S		PLAYOFFS								
Season	Team	Lge	GP	G	Α	Pts	PIM	GP	G	Α	Pts	PIM	
1990-91	Saskatoon	WHL	28	1	5	6	30	-	-	-	-	-	
1991-92	Spokane	WHL	62	7	17	24	200	7	2	1	3	9	
1992-93	Spokane	WHL	16	2	14	16	62	-	-	-	-	-	
	Medicine Hat	WHL	9	1	4	5	20	-	-	-	-	-	
	Prince Albert	WHL	37	6	16	22	56	-	-	-	-	-	
1993-94	Huntington	ECHL	66	8	11	19	115	-	-	-	-	-	
1994-95	Huntington	ECHL	64	9	36	45	211	2	0	2	2	4	
1995-96	Huntington	ECHL	25	4	10	14	90	-	-	-	-	-	
	South Carolina	ECHL	39	2	22	24	126	8	0	0	0	26	
1996-97	St. John's	AHL	55	1	2	3	151	-	-	-	-	-	
	South Carolina	ECHL	15	1	2	3	28	15	1	4	5	59	
1997-98	Rochester	AHL	19	0	2	2	49	-	-	-	-	-	
	South Carolina	ECHL	36	4	4	8	126	5	1	2	3	17	
1998-99	Grand Rapids	IHL	74	3	18	21	220	-	-	-	-	-	
1999-00	South Carolina	ECHL	61	4	13	17	214	10	0	2	2	25	
	Rochester	AHL	-	-	-	-	-	1	0	0	0	0	
2000-01	South Carolina	ECHL	57	6	9	15	155	15	0	5	5	24	
2001-02	South Carolina	ECHL	71	5	23	28	145	1	0	0	0	2	



## **RAY BENNETT**

## ASSISTANT COACH

Ray Bennett is in his fifth season with the Avalanche after being named an assistant coach on July 7, 2017.

The Avalanche has ranked in the top 10 in scoring in each of Bennett's first four campaigns and was the league's No. 1 offense in 2020-21, potting 197 goals for an average of 3.52 per game. It was the first time since relocating to Denver that the team has led the league in goals. Colorado's power play ranked eighth in the league last season (22.7%) and has finished in the top 10 in three of Bennett's four seasons.

Bennett, 59, came to the Avalanche after spending 10 seasons as an assistant coach with the St. Louis Blues from 2007-17. Prior to his time with the Blues, the Innisfail, Alberta, native spent seven seasons as an assistant coach

with the Los Angeles Kings (1999-2006).

On the international stage, Bennett served as the manager of high performance/video for the Canadian Hockey Association for two years. He was an assistant coach in charge of video for Canada's silver medal-winning entry at the 1999 IIHF World Junior Championship, the gold medal-winning Canadian National Women's Team at the 1999 IIHF World Championship, as well as Canada's Men's National Team at the 1999 IIHF World Championship. Bennett was also an assistant coach with Canada's silver medal-winning women's team at the 1998 Winter Olympics in Nagano, Japan.

Bennett has also been the head coach at Red Deer College and held positions with the Spokane Chiefs, the World Junior Hockey Championship Association, Hockey Canada, the Moose Jaw Warriors and the Alberta Amateur Hockey Association.

Ray and his wife, Karla, have three children: Kale, Kassie and Max.



## **NOLAN PRATT**

## ASSISTANT COACH

Nolan Pratt is beginning his sixth season with the Avalanche after being named an assistant coach on July 15, 2016.

Pratt's duties with the team include overseeing the defense and penalty kill. Colorado allowed the third-fewest goals against (132) this past season, yielding only 2.36 per night, the fewest goals against per game by an Avalanche team since the 2001-02 season. The Avs also surrendered the fewest shots of any team in the league in 2020-21, allowing just 25.4 shots per game. It was the fewest shots against per game by an Avalalanche team since the 2000-01 campaign.

Colorado's penalty kill ranked eighth in the league (83.1%) in 2020-21 and over the last four seasons has gone 756-928 (81.5%), tied for the fifth-best PK unit in the NHL over that time frame.

The 2016-17 campaign was Pratt's first behind the bench in the NHL after spending five seasons as an assistant coach in the American Hockey League with the Lake Erie Monsters (2015-16) and the Springfield Falcons (2011-15). Pratt, 44, helped guide the Monsters to the 2016 Calder Cup as AHL champions and has coached alongside current Avalanche head coach Jared Bednar since the two served as assistant coaches for Springfield during the 2012-13 campaign.

A native of Fort McMurray, Alberta, Pratt spent 11 seasons in the NHL, playing 592 games with Hartford/Carolina, Colorado, Tampa Bay and Buffalo. He was a member of the Avalanche's 2001 Stanley Cup championship team, and also won a Cup as a member of the Lightning in 2003-04. Selected by the Whalers in the fifth round (115th overall) of the 1993 Entry Draft, Pratt finished with 65 points (nine goals, 56 assists) and 537 penalty minutes during his career, which included three points (one goal, two assists) in 46 games during his lone season with the Avs in 2000-01.

Nolan and his wife. Deborah, have two daughters. Ella and Kira.



## JUSSI PARKKILA

## **GOALTENDING COACH**

Jussi Parkkila begins his fifth season as Colorado's goaltending coach after being named to his position on July 7, 2017.

After ranking 30th in team goals-against average prior to Parkkila's arrival, the Avs have improved from 16th to 15th to sixth to third, where they ranked in team goals-against average (2.34) to close out the 2020-21 campaign. Colorado's team save percentage since Parkkila's first season in 2017-18 (.911) ranks seventh in the league over that time frame.

Prior to joining the Avs, Parkkila, 44, spent 12 seasons coaching goaltenders in Europe, which included a five-year stint in Russia's KHL and two seasons in Finland's top professional league (Liiga). He spent the 2016-17 campaign coaching goalies for the Grazz 99ers in Austria. Prior to that, Parkkila served as goaltending coach in the KHL with Avangard Omsk (2014-15), SKA St. Petersburg (2011-14) and Atlant Mytischi (2010-11).

After three years with the Ilves U-20 team in Finland, Parkkila began his pro coaching career with Yaroslavl Lokomotiv in 2007-08. The Tampere, Finland, native then moved on to coach with Tappara in Finland's top league for two seasons (2008-10).

Jussi resides in his native Finland during the offseason with his wife, Niina, and daughter, Julia.



## **BRETT HEIMLICH**

ASSISTANT COACH, VIDEO

Brett Heimlich enters his seventh season with the Avalanche and first as Assistant Coach, Video after spending the previous three years as the team's video coach.

In his current role, Heimlich presents video breakdowns of game situations to coaches and players, formulates scouting reports on opposing clubs and creates highlight and specialty films for use by the coaches and players. In addition, he provides video reports for postgame individual-player performance reviews as well as statistical analysis for the coaching staff. He is also in charge of video replay.

Heimlich, 35, joined the Avalanche after nine years with the San Jose Sharks. He first joined the Sharks organization in 2004 in event services before working his way up to video assistant, where he directly assisted the coaching staff. He was later promoted to video coordinator, where he communicated on headset with the club's assistant coaches during games while controlling the team's video capture and editing system.

A native of San Jose, Brett resides in Lone Tree with his wife, Amanda, son, Holden and daughter, Hadley.



# **SHAWN ALLARD**


SKILLS COACH

Shawn Allard begins his fourth season with the Avalanche organization and his second as Skills Coach after previously serving as an On-Ice Development Consultant the previous two campaigns.

In his role, Allard works with players on skating technique, on-ice individual skill development and game performance. Allard is a former European Elite League player, head coach and creator of the Perfect Skating Methodology. He previously consulted with 200+ NHL players and several NHL teams during his career prior to arriving in Colorado.

Allard resides in Ottawa in the offseason with his wife Andrea and sons Sutton, Tristan, and Owen and daughter Ashley.





## 95 ANDRE BURAKOVSKY

LEFT WING HEIGHT: 6-3 WEIGHT: 201 LBS. SHOOTS: LEFT BORN: FEBRUARY 9, 1995 (KLAGENFURT, AUSTRIA)

TRANSACTIONS: Washington's first selection (first round, 23rd overall) in the 2013 NHL Draft...Acquired by Colorado in exchange for Scott Kosmachuk, a second-round pick in the 2020 NHL Draft (Tristen Robins) and a third-round selection (previously acquired from Arizona - Jake Boltman) in the 2020 NHL Draft, June 28, 2019.

#### **CAREER HIGHS**

**Goals/Game:** 2 (10x), last: April 22, 2021 at St. Louis **Assists/Game:** 3 (2x), last: Feb. 4, 2020 at Buffalo

Points/Game: 4, Feb. 4, 2020 at Buffalo

**Point Streak:** 8 games (2x), last: May 1-13, 2021 **Goal Streak:** 5 games, Jan. 19–Feb. 6, 2016 **Assist Streak:** 4 games, Jan. 20–Feb. 6, 2020 **Shots/Game:** 10, Feb. 2, 2016 vs. Florida

**Ice Time/Game:** 24:28, Feb. 17, 2020 vs. Tampa Bay **Plus/Minus:** +3 (6x), last: Feb. 4, 2020 at Buffalo **Consec. GP:** 70 games, Dec. 29, 2014–Nov. 27, 2015 **Mult. Pt. Games:** 56 total – 2 pts (51), 3 pts (4), 4 pts (1)

**Career Shootouts:** 0-1 (0.0%) **Career Penalty Shots:** No attempts

#### 2020-21 SEASON

Ranked fourth on the Avalanche in both goals (19) and points (44-tied) in 53 games...Fell one shy of tying his career high in both categories set in 2019-20... 15 of his goals came at even strength, second most on the club...Set a career high with four power-play goals, tied for fifth on the team...Ended the season on an eight-game point streak (5g/7a) from May 1-13, tying his career-long streak set in 2015-16...It was the longest streak by an Avalanche player to end a regular season since Chris Simon had an eight-game run to close out the 1995-96 campaign (March 27-April 14, 1996)... Missed three contests due to an upper-body injury. Jan. 19-22...Played his 400th NHL game on Feb. 26 at Arizona and recorded his 200th NHL point the very next night on Feb. 27 at Arizona...Matched his career high with two goals on April 22 at St. Louis, his second multi-goal game of the year and 10th career...Tallied his third career overtime goal on May 3 at San Jose... Scored his 100th NHL goal on May 10 at Vegas. PLAYOFFS: Registered four points (1g/3a) while playing in all 10 of Colorado's postseason contests...Ranked fifth among Avalanche forwards in average power-play ice time (1:26)...Scored a goal in Game 6 of Colorado's second-round series against Vegas, his 10th career goal in 14 elimination games... Among active players, only Alex Ovechkin (13) has more goals when facing elimination.

#### **CAREER**

2019-20: Reached the 20-goal mark for the first time in his career and also set personal highs in points (45) and assists (25)...Finished third on the Avalanche in goals and points and was fourth in assists...Led the team with a career-high six game-winning goals, tied for 10th in the NHL...Led the club and ranked sixth in the NHL in shooting percentage (19.4%)...Shared the team lead in multi-goal games (4) and ranked second in multi-point efforts (13)...Missed nine of the final 10 games of the season due to injury...Scored his second career OT goal on Oct. 12 vs. Arizona... Missed three games due to an upper-body injury, Nov. 29-Dec. 4... Tallied his 100th career assist on Jan. 18 vs. St. Louis... Recorded a career-high four points (1g/3a) on Feb. 4 at Buffalo. PLAYOFFS: Set postseason career highs in points (17), goals (7) and assists (10)...Ranked fourth on the team in points and tied for third in goals...Recorded a single-game playoff career high with three points (2g/1a) in Game 5 vs. Dallas on Aug. 31...Scored the game-winning goal with 2:53 left in regulation in Colorado's 3-2 victory in Game 2 vs. Arizona (Aug. 14), his second career game-winning goal in the postseason and first since May 6, 2015 vs. NY Rangers...Finished with two points (1g/1a) in Game 7 of Colorado's second-round series versus Dallas and now has four goals and five points in six career Game 7 appearances.

**2018-19:** Appeared in 76 games for the Capitals, tallying 25 points (12g/13a)... Played in his 300th career NHL game on Feb. 7 vs. Colorado. PLAYOFFS: Dressed in all seven games of Washington's first-round series loss to Carolina...Scored a goal in Game 7 against the Hurricanes at home on April 24.

**2017-18:** Ranked third on the Capitals with five game-winning goals...Recorded his 100th career point on Dec. 12 against Colorado...Missed 19 games due to injury (Oct. 26 to Dec. 6). PLAYOFFS: Helped Washington capture its first Stanley Cup championship, returning to the lineup after missing the first two rounds and recording six points (2g/4a) in 13 postseason games...Scored two goals in Game 7 of the Eastern Conference Final at Tampa Bay on May 23...Registered two assists in Game 2 of the Stanley Cup Final at Vegas on May 30, which included a helper on the game-winning goal.

**2016-17:** Recorded a career high in plus/minus (+13)...Missed 15 games due to injury from Feb. 11 to March 16. PLAYOFFS: Tallied six points (3g/3a) in 13 playoff contests for Washington...Scored two goals in Game 6 of the second-round series at Pittsburgh on May 8.

**2015-16:** Set career highs in games played (79) and then career-bests in goals (17) and points (38)...Had an eight-game point streak, Jan. 17 to Feb. 9, which included a five-game goal streak from Jan. 19 to Feb. 6...Burakovsky's eight-game point streak was the longest by a Caps player since Nicklas Backstrom recorded a nine-game scoring streak during the 2012-13 season...Played in his 100th NHL game and scored a goal at New Jersey on Feb. 6, extending his goal streak to five games...Became the eighth player in franchise history to reach 100 contests before his 21st birthday (Bob Carpenter, Scott Stevens, Kevin Hatcher, Gaetan Duchesne, Tom Wilson, Mike Marson, Nicklas Backstrom). PLAYOFFS: Recorded one goal (1g/0a) in 12 postseason contests.

2014-15: Spent most of his first professional season in North America with the Capitals but also saw action with the Hershey Bears (AHL)...Tallied 22 points (9g/13a) in 53 games for the Capitals...For Hershey, he notched seven points (3g/4a) in 13 regular-season outings and one goal in one playoff appearance... Scored 6:43 into the first period in his NHL debut on Oct. 9 vs. Montreal, marking the second-fastest first career goal in franchise history...Jim Hrycuik (5:06) scored the quickest on Oct. 9, 1974-Washington's first game in franchise history...Burakovsky became the 13th player in Capitals history to score his first goal in his first NHL game and just the fourth Capitals player in the past 32 years to do so, following Steve Poapst (April 10, 1996), Alex Ovechkin (Oct. 5, 2005) and Jakub Klepis (Nov. 4, 2005). PLAYOFFS: Recorded three points (2g/1a) in 11 postseason contests for Washington...Made his Stanley Cup Playoff debut in Game 4 of the first round series at the NY Islanders on April 21...Earned his first career playoff point with an assist in Game 3 of the second round series vs. NY Rangers on May 4...Scored two goals, including the game-winning tally, in Game 4 vs. NY Rangers on May 6...Became only the second rookie in the last 75 years

#### ANDRF BURAKOVSKY

to record a multi-goal playoff game while scoring every one of his team's goals, joining Gilbert Dionne, who scored each of Montreal's goals in the Canadiens' 2-0 victory against the Hartford Whalers on April 19, 1992...Burakovsky is the fourth rookie in Capitals playoff history to score his first two playoff goals in the same game and the second to do so that year, joining Evgeny Kuznetsov (April 23 vs. NY Islanders)...In addition, Burakovsky became the fifth rookie in franchise history to score two goals in a playoff game, joining Kuznetsov, Marcus Johansson (April 20, 2011 at NY Rangers), Richard Zednik (May 28, 1998 at Buffalo) and Sergei Gonchar (May 6, 1995 at Pittsburgh).

**2013-14:** Spent the 2013-14 season with the Ontario Hockey League's Erie Otters, finishing third on the team in goals (41) and assists (46) while ranking fourth in points (87)...Ranked ninth in the OHL in goals, sixth in power-play goals (15-tied), third in game-winning tallies (10) and eighth in plus/minus (+46-tied)... Paced the Otters with 10 goals during the playoffs and finished the 2014 post-season with 13 points (10g/3a) in 14 outings...Signed a three-year, entry-level contract with the Capitals prior to the season on Sept. 4, 2013.

**Other:** Spent three seasons with the Malmo Redhawks organization in Sweden from 2010-13, totaling 12 points (4g/8a) in 53 games in Allsvenskan, the second-highest professional league in the Swedish ice hockey system...He accumulated 49 points (20g/29a) in 55 contests in SuperElit, Sweden's top junior league.

#### INTERNATIONAL

Represented Sweden at the 2016 IIHF World Championship, notching one goal (1g/0a) in three contests...Helped his nation capture the silver medal at the 2014 IIHF World Junior Championship, tallying seven points (3g/4a) in seven games.


#### **PFRSONAL**

Andre's father, Robert, was drafted by the New York Rangers (217th overall in 1985) and played nearly 20 seasons of professional hockey, including one year with the Ottawa Senators in 1993-94 (2g/3a in 23 games)...Andre is a Swedish citizen but was born in Austria while his father played for Klagenfurt AC...First player in franchise history to wear #95...Participated in the Future Goals program, a league-wide initiative that teaches kids key STEM (science, technology, engineering and match) concepts through the sport of hockey.

CI	ГΛ٦	пет	rice
a)	м		rics

				REGUL	AR SEAS	ON							Р	LAYOFF:	S	
SEASON	TEAM	LEAGUE	GP	G	Α	PTS	PIM	+/-	PP	SH	GW	GP	G	Α	PTS	PIM
2011-12	Malmo J18	J18 Elit	9	6	8	14	14	-	-	-	-	4	2	4	6	0
	Malmo J20	SuperElit	42	17	25	42	43	-	-	-	-	5	1	4	5	2
	Malmo	Allsvenskan	10	0	1	1	0	-	-	-	-	3	0	0	0	0
2012-13	Malmo J18	J18 Elit	1	2	2	4	0	-	-	-	-	-	-	-	-	-
	Malmo J18	J18 Allsvenskan	2	4	2	6	2	-	-	-	-	4	3	3	6	0
	Malmo J20	SuperElit	13	3	4	7	8	-	-	-	-	3	1	2	3	8
	Malmo	Allsvenskan	43	4	7	11	8	-	-	-	-	-	-	-	-	-
2013-14	Erie	OHL	57	41	46	87	35	-	-	-	-	14	10	3	13	2
	Sweden	WJC	7	3	4	7	0	-	-	-	-	-	-	-	-	
2014-15	Washington	NHL	53	9	13	22	10	+12	2	0	2	11	2	1	3	0
	Hershey	AHL	13	3	4	7	6	0	-	-	-	1	1	0	1	0
2015-16	Washington	NHL	79	17	21	38	12	+4	0	0	1	12	1	0	1	6
	Sweden	WC	3	1	0	1	12	0	-	-	-	-	-	-	-	-
2016-17	Washington	NHL	64	12	23	35	14	+13	2	0	1	13	3	3	6	2
2017-18	Washington	NHL	56	12	13	25	27	+3	2	0	5	13	2	4	6	4
2018-19	Washington	NHL	76	12	13	25	14	+2	1	0	4	7	1	1	2	0
2019-20	Colorado	NHL	58	20	25	45	22	+11	2	0	6	15	7	10	17	4
2020-21	Colorado	NHL	53	19	25	44	10	+4	4	0	3	10	1	3	4	4
NHL TOTA	LS		439	101	133	234	109	+49	13	0	22	81	17	22	39	20

VS. NHL																	
	GP	G	Α	PTS	PIM		GP	G	Α	PTS	PIM		GP	G	Α	PTS	PIM
Anaheim	16	5	3	8	12	Edmonton	8	4	5	9	0	Pittsburgh	20	5	6	11	0
Arizona	19	6	6	12	0	Florida	15	5	6	11	0	San Jose	17	5	7	12	2
Boston	14	3	3	6	2	Los Angeles	14	3	10	13	6	St. Louis	21	8	9	17	8
Buffalo	12	4	4	8	4	Minnesota	19	4	8	12	4	Tampa Bay	15	1	2	3	4
Calgary	11	3	4	7	4	Montreal	13	3	4	7	6	Toronto	15	1	1	2	6
Carolina	16	0	5	5	0	Nashville	7	2	3	5	0	Vancouver	10	1	6	7	4
Chicago	10	3	5	8	0	New Jersey	17	7	2	9	19	Vegas	14	1	1	2	2
Colorado	8	1	2	3	0	NY Islanders	20	5	1	6	6	Washington	2	1	2	3	2
Columbus	18	4	3	7	4	NY Rangers	18	2	5	7	0	Winnipeg	11	1	2	3	2
Dallas	13	5	4	9	2	Ottawa	14	0	5	5	0						
Detroit	14	1	6	7	2	Philadelphia	18	7	3	10	8						



# BOWEN BYRAM

## DEFENSEMAN HEIGHT: 6-1 WEIGHT: 190 LBS. SHOOTS: LEFT BORN: JUNE 13, 2001 (CRANBROOK, BRITISH COLUMBIA)

TRANSACTIONS: Colorado's first selection (first round, fourth overall) in the 2019 NHL Draft

CAREER HIGHS

Goals/Game: ---

**Assists/Game:** 1 (2x), last: Feb. 16, 2021 at Vegas **Points/Game:** 1 (2x), last: Feb. 16, 2021 at Vegas

Point Streak: ---Goal Streak: ---Assist Streak: ---

**Shots/Game:** 4, Jan. 22, 2021 at Anaheim **Ice Time/Game:** 25:03, Feb. 16, 2021 at Vegas **Plus/Minus:** +2, Jan. 22, 2021 at Anaheim **Consec. GP:** 15, Jan. 21 - Feb. 27, 2021

Mult. Point Games: ---

Career Shootouts: --- | Career Penalty Shots: ---

**STATISTICS** 

#### 2020-21 SEASON

Was limited to just 19 games due to separate injuries...Made his NHL debut on Jan. 21 at Los Angeles...Recorded his first NHL point (assist) on Jan. 22 at Anaheim... Logged a career-high 25:03 of ice time on Feb. 16 at Vegas...Played 14:25 in the NHL outdoor game on Feb. 20 in Lake Tahoe against Vegas...Sat out nine games, March 1-16 (upper body) and one contest, March 23 (lower body)...Missed the final 24 games of the season (upper body/COVID protocol related absence)...Prior to the start of the NHL season, he won a silver medal with Canada at the 2021 IIHF World Junior Championship in Edmonton...Ranked first among team defensemen with five points (1g/4a) during the tournament and led Canada in ice time (22:59). **PLAYOFFS:** Was on Colorado's roster for the 2021 Stanley Cup Playoffs but did not appear in any games.

#### **CAREER**

**2019-20:** Was named to the WHL (West) Second All-Star Team, finishing the campaign with 52 points (14g/38a) in 50 games for the Vancouver Giants... Tied for fourth among WHL defensemen in points per game (1.04)...Tied for fifth among league blueliners in goals and ranked seventh in points...Was named the WHL Player of the Month for February after recording 24 points (7g/17a) and a plus-17 rating in 12 games as the Giants went 11-1-0-0 in the calendar month.

**2018-19:** Was named to the WHL (West) First All-Star Team after recording 71 points (26g/45a) in 67 regular-season games for the Vancouver Giants...Led all WHL defensemen in goals and finished third in points...Added 26 points (8g/18a) in 22 playoff games, leading all skaters in assists and points to become the first defenseman to ever lead the WHL in postseason scoring.

#### INTERNATIONAL

Represented his country at the 2020 IIHF World Junior Championship, recording two points (0g/2a) in seven games to help Canada to a gold medal...Competed for Canada at the 2018 IIHF U18 World Championship in Russia, recording one point (0g/1a) in five contests...Tallied four points (1g/3a) in five games to help his nation capture the 2018 Hlinka Gretzky Cup...Also suited up for Team Canada Red at the 2017 World Under-17 Hockey Challenge, registering five points (1g/4a) in six outings.

#### **OTHER**

Signed a three-year entry-level contract with the Avalanche on July 19, 2019... Was rated as the second-best North American skater in NHL Central Scouting's final rankings for the 2019 draft, having moved up from the fourth spot in the mid-term rankings...Was the top-rated defenseman.

				REGUL/	AR SEASO	N							PL	<b>AYOFFS</b>		
SEASON	TEAM	LEAGUE	GP	G	Α	PTS	PIM	+/-	PP	SH	GW	GP	G	Α	PTS	PIM
2016-17	Vancouver	WHL	11	0	0	0	8	-	-	-	-	-	-	-	-	-
	Lethbridge Midget AAA	AMHL	8	3	5	8	6	-	-	-	-	-	-	-	-	-
	Yale Acad. Prep	CSSHL	20	5	24	29	32	-	-	-	-	3	1	3	4	2
2017-18	Vancouver	WHL	60	6	21	27	52	-3	3	0	2	7	3	4	7	6
2018-19	Vancouver	WHL	67	26	45	71	80	+33	7	1	9	22	8	18	26	18
2019-20	Vancouver	WHL	50	14	38	52	76	+19	4	0	1	-	-	-	-	-
	Canada	WJC	7	0	2	2	0	-	-	-	-	-	-	-	-	-
2020-21	Colorado	NHL	19	0	2	2	23	+1	0	0	0	-	-	-	-	-
	Canada	WJC	7	1	4	5	0	+13	-	-	-	-	-	-	-	-
NHL TOTA	LS		19	0	2	2	23	+1	0	0	0	-	-	-	-	

<u>vs. nhl</u>																	
	GP	G	Α	PTS	PIM		GP	G	Α	PTS	PIM		GP	G	Α	PTS	PIM
Anaheim	2	0	1	1	2	Edmonton	-	-	-	-	-	Pittsburgh	-	-	-	-	-
Arizona	3	0	0	0	7	Florida	-	-	-	-	-	San Jose	2	0	0	0	0
Boston	-	-	-	-	-	Los Angeles	1	0	0	0	2	St. Louis	-	-	-	-	-
Buffalo	-	-	-	-	-	Minnesota	6	0	0	0	10	Tampa Bay	-	-	-	-	-
Calgary	-	-	-	-	-	Montreal	-	-	-	-	-	Toronto	-	-	-	-	-
Carolina	-	-	-	-	-	Nashville	-	-	-	-	-	Vancouver	-	-	-	-	-
Chicago	-	-	-	-	-	New Jersey	-	-	-	-	-	Vegas	5	0	1	1	2
Colorado	-	-	-	-	-	NY Islanders	-	-	-	-	-	Washington	-	-	-	-	-
Columbus	-	-	-	-	-	NY Rangers	-	-	-	-	-	Winnipeg	-	-	-	-	-
Dallas	-	-	-	-	-	Ottawa	-	-	-	-	-						
Detroit	-	-	-	-	-	Philadelphia	-	-	-	-	-						



# TOMPHER COMPHER

CENTER HEIGHT: 6-0 WEIGHT: 190 LBS. SHOOTS: RIGHT BORN: APRIL 8, 1995 (NORTHBROOK, ILLINOIS)

TRANSACTIONS: Buffalo's third choice (second round, 35th overall) in the 2013 NHL Draft...Acquired by Colorado, along with Mikhail Grigorenko, Nikita Zadorov and a second-round pick (later traded to San Jose – San Jose selected Jeremy Roy) in the 2015 NHL Draft, in exchange for Jamie McGinn and Ryan O'Reilly, June 26, 2015.

#### **CAREER HIGHS**

Goals/Game: 3, May 12, 2021 vs. Los Angeles Assists/Game: 2 (7x), last: March 8, 2020 at San Jose Points/Game: 3 (3x), last: May 12, 2021 vs. Los Angeles Point Streak: 3 games (4x), last: May 8-12, 2021 Goal Streak: 2 games (4x), last: May 10-12, 2021 Assist Streak: 2 games (8x), last: March 22-25, 2021 Shots/Game: 5 (5x), last: Nov. 27, 2019 vs. Edmonton Ice Time/Game: 25:38, March 11, 2020 vs. NY Rangers Plus/Minus: +3 (5x), last: May 12, 2021 vs. Los Angeles Consec. Games: 65 games, Oct. 16, 2019 - present Mult. Pt. Games: 17 total – 2 pts (14), 3 pts (3)

**Career Shootouts:** 0-1 (0.0%) **Career Penalty Shots:** No attempts

#### 2020-21 SEASON

Collected 18 points (10g/8a) and was a career-best +10 in 48 games...Led all team forwards in blocked shots (38) and finished second among Avalanche forwards in average shorthanded time-on-ice (2:16)...Scored his first career hat trick in Colorado's second-to-last game on May 12 vs. Los Angeles to help the Avs eventually win the Presidents' Trophy and Honda West Division title...Missed six games, March 6-16 (upper-body injury)...Recorded his 100th NHL point on March 31 vs. Arizona. **PLAYOFFS:** Registered two points (1g/1a) in 10 postseason contests...Finished with a +2 plus/minus rating, which ranked sixth on the team and fourth among Avs forwards...Scored a shorthanded goal in Game 3 of Colorado's first-round series against St. Louis, the first shorthanded marker by an Avalanche player in the playoffs since Matt Nieto scored two shorthanded tallies in Colorado's first-round series against Calgary in 2019...Logged an average of 2:00 of shorthanded time on ice per game, second among Avalanche forwards.

#### **CAREER**

**2019-20:** Set a career high with 20 assists and his 31 points fell one shy of his career-best total set in 2018-19...Tied for the league lead with three shorthanded assists, the most by an Avalanche player since 2009-10 (T.J. Galiardi, three)...

Recorded a personal-high +9 plus/minus rating...Missed three games, Oct. 10-14, due to a lower-body injury...Placed on IR (retroactive to Oct. 5) on Oct. 14 and activated on Oct. 16...Tied his career high with three points (1g/2a) on Nov. 29 at Chicago, his second three-point game (his first was also in Chicago in 2018-19)...Matched his career best with two goals on Jan. 7 at NY Rangers (fourth multi-goal effort)...Dressed in his 200th NHL game on Jan. 16 vs. San Jose... Scored his third career overtime goal on March 11 vs. NY Rangers. PLAYOFFS: Finished with eight points (3g/5a) in 15 games...Scored the tying goal with 1:02 left in regulation on Aug. 8 vs. Vegas...Finished first among Avalanche forwards in average shorthanded time on ice (2:20).

2018-19: Finished fifth on the Avalanche with 16 goals and tied for the club lead with three shorthanded tallies...His 16 goals, 16 assists and 32 points all surpassed his rookie season totals from 2017-18...Was one of eight NHL players with at least three shorthanded, power-play and game-winning goals (Sebastian Aho, Cam Atkinson, Patrice Bergeron, Blake Coleman, Leon Draisaitl, Brad Marchand, Brandon Saad)... Was the first Avalanche player with at least three SHG, PPG and GWG in a season since Joe Sakic in 2000-01... Missed 16 games due to a head injury, Oct. 16-Nov. 21... Placed on IR, Oct. 17 (retro to Oct. 13) and activated on Nov. 23...Scored two shorthanded goals on the same penalty kill on Nov. 23 at Arizona, tying the franchise record for shorthanded goals in a game (fourth time) and a period (second time)...He set a new franchise record for the fastest two shorthanded goals (1:25) and also became the first player in franchise history to score two SHG on the same opponent power-play chance...Skated in his 100th NHL game on Nov. 30 vs. St. Louis...Recorded a "Gordie Howe hat trick" on Dec. 14 at St. Louis, the first by an Avalanche player since Steve Downie on Oct. 2, 2013 vs. Anaheim...Recorded his first career three-point game (2g/1a) on Feb. 22 at Chicago. PLAYOFFS: Finished tied for third on the Avalanche with four goals and added two assists in 12 contests...Scored the equalizer with 2:39 left in regulation for his first career playoff goal in Colorado's 3-2 overtime victory at Calgary in Game 2 of the first round series (April 13)...Finished with three points (2g/1a) in five games during the first round, with both goals coming in the third period of overtime victories (Games 2 and 4)...Set a playoff career high with two goals and three points in Game 6 of the second-round series against San Jose, becoming the first Avalanche player to record three or more points in an elimination game since Alex Tanguay in Game 7 of the 2001 Stanley Cup Final.

2017-18: Totaled 23 points (13g/10a) in 69 games during his first full NHL season...Was the first rookie in Avalanche/Nordiques franchise history to score two overtime goals in a season... Was one of four NHL rookies with two or more OT winners in 2017-18, joining Kyle Connor (3), Christian Fischer (2) and Clayton Keller (2)...Tied for second among NHL rookies with two short-handed goals, the first Avalanche rookie with two SHG in a season since Ryan O'Reilly in 2009-10... Finished tied for second on the team with three game-winning goals...Was the first rookie in Avalanche history (since 1995-96) to score two or more PPG. SHG and GWG in the same season...Suffered a hand injury on Oct. 19 vs. St. Louis, forcing him to miss six games...Was placed on IR, Oct. 22 (retroactive to Oct. 19) and activated on Nov. 10... Scored his first career OT goal on Dec. 29 vs. Toronto and notched his second on Feb. 1 at Edmonton...Missed six games due to an upper-body injury, Dec. 31-Jan. 15...Was placed on IR, Jan. 1 (retroactive to Dec. 29) and activated on Jan. 18...Did not dress on Jan. 25 at St. Louis (illness). PLAYOFFS: Recorded three assists (0g/3a) in six postseason games...His three helpers tied for third on the squad... Made his Stanley Cup Playoff debut in Game 1 of the first-round series at Nashville on April 12...Recorded his first career playoff point with an assist in Game 2 at Nashville on April 14... Assisted on the game-winning goal with 1:28 left in regulation in Game 5 at Nashville on April 20.

**2016-17:** Split his first professional season between San Antonio (AHL) and the Avalanche...Was recalled by the Avs on March 1 and appeared in each of Colorado's final 21 games to end the year (3g/2a)...Made his NHL debut on March 2 at Ottawa...Scored his first NHL goal, the game winner, on March 15 vs. Detroit... Picked up his first assist on April 2 at Minnesota.

**2015-16:** Named one of 10 finalists for the Hobey Baker Award after tallying 63 points (16g/47a) in 38 games while captaining the University of Michigan as a junior...Named a Second-Team (West) All-American and earned All-Big Ten First

Team honors...Led the nation in assists and finished second in points behind teammate Kyle Connor (71)...His 47 assists were the most by a Michigan player since Brendan Morrison had 57 in 1996-97...Fnished second in the country in points-per-game (1.66)...Led the conference in plus/minus rating (+35)... Played most of the season on a line with Connor and Tyler Motte ("CCM Line")... Joined the 100-point club on Feb. 19 vs. Ferris State, the first UM junior to reach 100 points since Carl Hagelin in 2010...Named to the NCAA Midwest Regional All-Tournament Team after scoring two goals in the Regional Final against North Dakota on March 26...Ended his college career with 118 points (39g/79a) in 107 games...Signed a three-year, entry-level contract with Colorado after the season on April 25.

**2014-15:** Had 24 points (12g/12a) as a sophomore at Michigan.

**2013-14:** Named the Big Ten Rookie of the Year...Earned spots on the Big Ten Second All-Star Team and All-Rookie Team...Led the Wolverines in points (31), assists (20), plus/minus rating (+13) and short-handed goals (3)...Recipient of the Hal Downes Award as Team MVP.

Other: Prior to enrolling at Michigan, played for the U.S. NTDP.

#### INTERNATIONAL

Represented Team USA at the 2016 and 2017 IIHF World Championship and the 2015 IIHF World Junior Championship...Captained Team USA to a silver medal at the 2013 IIHF U18 World Championship, recording seven points (3g/4a) in seven games...Won a gold medal with the United States at the 2012 IIHF U18 World Championship...Played in the 2013 Five Nations Tournament...Won a silver medal with Team USA at the 2011-12 World Under-17 Hockey Challenge.

#### **PFRSONAL**

Full name is Joseph Taylor Compher...His sister, Jesse, is a forward for the U.S. Women's National Hockey Team and has played in the last three IIHF Women's World Championships...Hosted a 3-on-3 hockey tournament near his hometown in August 2017 to raise money for the Northbrooke Bluehawks Scholarship fund... Helped raise money for prostate cancer research in 2011 when the U.S. Under-17 team played the Chicago Steel (USHL) after his father Bob's successful recovery from treatment...On Nov. 30, 2017, participated in a floor hockey clinic with 200 elementary school children from Playworks Colorado as part of the Avalanche Street/ Floor Hockey program and NHL's Hockey is for Everyone initiative.

#### **STATISTICS**

REGULAR SEASON SEASON TEAM LEAGUE GP G A PTS PIM +/- PP SH GW GP														AYOFFS		
SEASON	TEAM	LEAGUE	GP	G	Α	PTS	PIM	+/-	PP	SH	GW	GP	G	Α	PTS	PIM
2011-12	U.S. Nat'l U-17	NTDP	17	8	15	23	18	-	-	-	-	-	-	-	-	-
	U.S. Nat'l U-17	USHL	32	13	14	27	37	-	-	-	-	-	-	-	-	-
	U.S. Nat'l U-18	NTDP	9	4	3	7	4	-	-	-	-	-	-	-	-	-
2012-13	U.S. Nat'l U-18	NTDP	31	11	15	26	18	-	-	-	-	-	-	-	-	-
	U.S. Nat'l U-18	USHL	21	7	17	24	23	-	-	-	-	-	-	-	-	-
2013-14	Univ. of Michigan	Big Ten	35	11	20	31	22	-	-	-	-	-	-	-	-	-
2014-15	Univ. of Michigan	Big Ten	34	12	12	24	40	-	-	-	-	-	-	-	-	-
	United States	WJC	5	0	0	0	0	-	-	-	-	-	-	-	-	-
2015-16	Univ. of Michigan	Big Ten	38	16	47	63	28	-	-	-	-	-	-	-	-	-
	United States	WC	10	1	2	3	2	-	-	-	-	-	-	-	-	-
2016-17	San Antonio	AHL	41	13	17	30	22	-	-	-	-	-	-	-	-	-
	Colorado	NHL	21	3	2	5	4	0	1	0	1	-	-	-	-	-
	United States	WC	8	2	0	2	0	-	-	-	-	-	-	-	-	-
2017-18	Colorado	NHL	69	13	10	23	20	-29	4	2	3	6	0	3	3	2
2018-19	Colorado	NHL	66	16	16	32	31	-8	4	3	3	12	4	2	6	0
2019-20	Colorado	NHL	67	11	20	31	18	+9	1	0	3	15	3	5	8	4
2020-21	Colorado	NHL	48	10	8	18	19	+10	1	0	2	10	1	1	2	4
NHL TOTA	LS		271	53	56	109	92	-18	11	5	12	43	8	11	19	10

#### VS. NHL

	GP	G	Α	PTS	PIM		GP	G	Α	PTS	PIM		GP	G	Α	PTS	PIM
Anaheim	13	2	3	5	4	Edmonton	9	2	0	2	4	Pittsburgh	6	1	0	1	2
Arizona	13	3	5	8	0	Florida	6	1	4	5	2	San Jose	16	1	5	6	2
Boston	4	1	2	3	0	Los Angeles	14	3	2	5	6	St. Louis	24	4	4	8	9
Buffalo	6	1	2	3	2	Minnesota	19	7	3	10	7	Tampa Bay	5	0	2	2	4
Carolina	5	0	1	1	2	Montreal	5	1	1	2	2	Toronto	6	1	2	3	6
Calgary	9	2	2	4	2	Nashville	9	1	2	3	4	Vancouver	7	1	2	3	0
Chicago	14	5	3	8	2	New Jersey	6	1	1	2	2	Vegas	15	3	5	8	4
Colorado	-	-	-	-	-	NY Islanders	4	1	0	1	2	Washington	5	0	0	0	2
Columbus	5	0	0	0	2	NY Rangers	5	3	1	4	2	Winnipeg	10	1	2	3	4
Dallas	12	3	1	4	4	Ottawa	7	1	0	1	4						
Detroit	8	2	0	2	0	Philadelphia	4	1	1	2	6						





GOALTENDER HEIGHT: 6-0 WEIGHT: 179 LBS. CATCHES: RIGHT BORN: JUNE 3, 1990 (PLZEN, CZECH REPUBLIC)

TRANSACTIONS: Signed by Colorado as a free agent, May 2, 2018.

#### **CAREER HIGHS**

**Most Saves:** 45, Feb. 28, 2020 at Carolina **Win Streak:** 6 games, Feb. 19-29, 2020

Streak w/o Reg. Loss: 9 decisions, Nov. 7-Dec. 23, 2019

Shutout Streak: 87:50, Nov. 9-29, 2019 Consec. Starts: 7 games, Feb. 17-29, 2020 Shootouts: 1-0 record, 3 att, 0 goals (1.00%) Penalty Shots: 2 attempts, 1 goal allowed (.500 Sv%)

#### 2020-21 SEASON

Backed up Philipp Grubauer in Colorado's first two games of the season...Missed the remainder of the season with a lower-body injury. **PLAYOFFS:** Did not appear in any playoff games.

#### **CAREER**

2019-20: Finished the season tied for fifth in the NHL in save percentage (.923) and ranked seventh in goals-against average (2.41)...Was the first Avalanche netminder to finish among the league's top 10 in BOTH categories since David Aebischer in 2003-04...Led the team in wins (21)...Made 31 starts and appeared three times in relief...Stopped 34 shots to earn the victory in his first NHL start on Oct. 12 vs. Arizona... Was the first Avs netminder to win his first NHL start since Vitaly Kolesnik on Dec. 7, 2005 vs. Boston...Joined Sergei Mylnikov (31 years, 162 days on March 17, 1990) as the second goaltender in Avalanche/Nordiques history to record his first win at age 29 or older...Made 44 saves on Oct. 19 at Tampa Bay (6-2 win), which included stopping Nikita Kucherov on a penalty shot...Left the Nov. 12 contest due to injury, forcing him to miss two games (Nov. 14-16)...Posted a 9-0-1 record over 12 appearances from Nov. 7-Dec. 23, the longest streak without a regulation loss by an Avs netminder since Semyon Varlamov (11-0-5) in 2013-14... Agreed to a two-year contract extension on Feb. 21 and recorded his first career NHL shutout that night in Anaheim (1-0)... Registered a career-high six-game win streak, Feb. 19-29, allowing two goals or fewer in each game for a .957 Sv% and 1.32 GAA...Was named the NHL's First Star of the Week for Feb. 17-23 and Third Star for Feb. 24-March 1, becoming the first Avalanche player to ever be named one of the weekly stars in consecutive weeks...Started a career-high seven straight games, Feb. 17-29, which included a pair of back-to-backs, Feb. 21-22 and Feb. 28-29...Made a career-high 45 saves on Feb. 28 at Carolina (3-2 win)...Finished the month of February with a 7-1-1 record, 1.79 GAA and .942 Sv% in nine appearances...His seven wins tied for the NHL lead and were the second-most by an Avalanche/Nordiques goalie in

February, trailing only Patrick Roy's nine in 2003...Pavel's .942 Sv% equaled the highest number in a single February in Avalanche history (Varlamov, 2011-12). PLAYOFFS: Made his Stanley Cup Playoff debut on Aug. 5 vs. Dallas (4-0 win) and stopped all 27 shots he faced, becoming the first goalie in franchise history to record a shutout in his postseason debut...Was the 15th goalie in NHL history to post a shutout in his playoff debut...Started five games in the postseason and appeared once in relief, posting a .892 save percentage and a 3.23 goals-against average...Did not dress in Games 5-7 vs. Dallas (unfit to play).

2018-19: Spent the majority of his first season in North America with the Colorado Eagles (AHL) but also saw his first NHL action with the Avalanche...Posted a 27-17-3 record with a 2.68 goals-against average, .918 save percentage and three shutouts in 49 games for the Eagles...Led the AHL in saves (1403), finished second in games played and minutes (2803), was tied for third in wins and tied for fifth in Sv%...Also made two appearances with the Avalanche, both in relief, posting a 1.97 goals-against average and .943 save percentage... Was first recalled by the Avalanche on Dec. 22 and made his NHL debut that night in relief at Arizona, stopping 21-of-22 shots...Recalled for a second time on Jan. 1 and stopped 12-of-13 shots against San Jose...Was reasigned on Jan. 5...Was selected to represent the Eagles at the 2019 AHL All-Star Classic...Posted an eight-game winning streak from Feb. 26 to March 16...Was named the CCM/AHL Player of the Week for the period ending March 3 (4-0-0, 1.48 GAA, .959 Sv%)... Went on to start all four playoff contests for the Eagles, posting a 1-3 record with a 3.31 GAA. PLAYOFFS: Joined the Avalanche at the conclusion of his AHL season but did not dress in any playoff contests.

**2017-18:** Spent his third season with Traktor Chelyabinsk in Russia where he was named the KHL's top goaltender and selected to the KHL First All-Star Team... Posted a 15-11-5 record with a 1.80 goals-against average and a league-best .946 save percentage in 35 appearances...Added a 6-5 record with a 1.90 GAA and .949 Sv% in 12 postseason outings for Traktor Chelyabinsk...In three seasons with Chelyabinsk, Francouz compiled a 32-27-11 record with a 1.73 goals-against average and a .945 save percentage in 83 career regular-season contests and was 8-9 in 18 career postseason games with a 1.98 GAA and a .943 Sv%.

**2016-17:** Led the KHL with a .953 save percentage to go alongside a 14-9-3 record and a 1.43 goals-against average in 30 contests for Chelyabinsk...Was selected to participate in the KHL All-Star Game.

2015-16: Spent his first season with Traktor Chelyabinsk in the KHL, posting a 2.21 GAA and .924 Sv%.

**2014-15:** In his third and final season with Litvinov, Francouz was named the Czech Extraliga's best goalie during the regular season as well as the playoff MVP after backstopping his team to the league championship...Led the Czech Extraliga in wins (34), shutouts (7) and save percentage (.931) during the regular season, and then went on to also lead the league in playoff goals-against average (1.38) and save percentage (.953).

**Other:** Was also named the Czech Extraliga's top goalie during his first season with Litvinov in 2012-13.

#### INTERNATIONAL

Competed for the Czech Republic at the 2019 IIHF World Championship in Slovakia, the sixth time he has represented his country at the annual event...Appeared in three games during the 2019 tournament, posting shutouts in both of his starts while finishing with a 0.77 GAA and .957 Sv%...Represented the Czech Republic at the 2018 Olympic Winter Games in PyeongChang, South Korea, where he started all six games while posting a 2-2 record with a 2.27 GAA and .905 Sv%... Played for his nation at the 2018 IIHF World Championship in Denmark, fashioning a 3-1 record with a 2.38 GAA, .904 Sv% and one shutout in five outings...Split time with Petr Mrazek at the 2017 IIHF World Championship in Germany/France, going 3-1 with a 1.49 goals-against average and .910 save percentage in four appearances...Competed for his nation at the 2016 IIHF World Championship in Russia, going 3-0 with a 2.45 GAA...Appeared in two games in relief at the 2013 IIHF World Championship in Stockholm and Helsinki...Was named to his country's roster for the 2014 IIHF World Championship but did not see any action during the tournament...Also suited up for the Czech Republic at the 2010 IIHF World Junior Championship in Saskatchewan.

#### **PERSONAL**

Pavel and his wife, Karolina, have a daughter, Claudie...Last name is pronounced FRAN-sohs.

#### STATISTICS

			RE	GULAR	SEASON									PLAY	OFFS		
SEASON	CLUB	LGE	GP	W	L	OT	MIN	GA	S0	GAA	Sv%	GP	W	L	MIN	S0	GAA
2010-11	Slovan Lvi	Czech U20	3	-	-	-	-	-	-	3.02	.917	-	-	-	-	-	-
	Slovan Lvi	Czech 2	15	-	-	-	-	-	-	2.08	.926	10	-	-	-	-	1.79
	Horacka	Czech 2	15	-	-	-	-	-	-	1.77	.952	-	-	-	-	-	-
2011-12	Slovan Lvi	Czech 2	16	-	-	-	-	-	-	1.77	.938	-	-	-	-	-	-
	Trinec	Czech	1	-	-	-	-	-	-	6.00	.800	-	-	-	-	-	-
2012-13	Litvinov	Czech	46	26	20	-	-	-	1	2.59	.920	7	-	-	-	-	2.18
	Czech	WC	2	0	0	-	7	0	0	0.00	1.000	-	-	-	-	-	-
2013-14	Litvinov	Czech	48	24	24	0	-	-	6	2.02	.932	-	-	-	-	-	-
2014-15	Litvinov	Czech	46	34	12	0	-	-	7	2.08	.931	17	-	-	-	-	1.38
2015-16	Chelyabinsk	KHL	18	3	7	3	787	29	0	2.21	.924	-	-	-	-	-	-
	Czech	WC	4	3	0	-	245	10	0	2.45	.896	-	-	-	-	-	-
2016-17	Chelyabinsk	KHL	30	14	9	3	1719	41	5	1.43	.953	6	2	4	335	0	2.15
	Czech	WC	4	3	1	-	241		1	1.49	.910	-	-	-	-	-	-
2017-18	Chelyabinsk	KHL	35	15	11	5	1964	59	5	1.80	.946	12	6	5	696	0	1.90
	Czech	Olympics	6	2	2	-	371	14	0	2.27	.905	-	-	-	-	-	-
	Czech	WC	5	3	1	-	303	12	1	2.38	.904	-	-	-	-	-	-
2018-19	Colorado	AHL	49	27	17	3	2803	125	3	2.68	.918	4	1	3	236	0	3.31
	Colorado	NHL	2	0	2	0	61	2	0	1.97	.943	-	-	-	-	-	-
	Czech	WC	3	2	0	-	-	-	2	0.77	.957	-	-	-	-	-	-
2019-20	Colorado	NHL	34	21	7	4	1915	77	1	2.41	.923	6	2	4	316	1	3.23
2020-21	Colorado	NHL					INJ	IURED - DI	D NOT PL	AY							
NHL TOTA	LS		36	21	9	4	1976	79	1	2.40	.923	6	2	4	316	1	3.23

	GP	MIN	W-L-0	SO	GAA	SV%		GP	MIN	W-L-0	SO	GAA	SV%		GP	MIN	W-L-0	S0	GAA	SV%
Anaheim	3	184	1-1-1	1	2.61	.902	Edmonton	-	-	-	-	-	-	Pittsburgh	1	63	0-0-1	0	3.81	.867
Arizona	3	152	1-2-0	0	2.37	.930	Florida	-	-	-	-	-	-	San Jose	2	92	1-1-0	0	2.61	.895
Boston	1	43	1-0-0	0	0.00	1.00	Los Angeles	3	140	1-2-0	0	2.14	.921	St. Louis	-	-	-	-	-	-
Buffalo	1	60	1-0-0	0	2.00	.939	Minnesota	2	119	1-1-0	0	3.53	.897	Tampa Bay	2	123	1-0-1	0	2.93	.918
Calgary	1	62	0-0-1	0	4.84	.848	Montreal	1	60	1-0-0	0	2.00	.950	Toronto	1	37	0-0-0	0	0.00	1.00
Carolina	1	60	1-0-0	0	2.00	.957	Nashville	2	120	2-0-0	0	3.00	.893	Vancouver	1	60	0-1-0	0	5.00	.792
Chicago	2	120	2-0-0	0	1.50	.956	New Jersey	1	60	1-0-0	0	1.00	.974	Vegas	1	60	1-0-0	0	3.00	.906
Colorado	-	-	-	-	-	-	NY Islanders	2	118	1-1-0	0	1.02	.967	Washington	-	-	-	-	-	-
Columbus	1	60	1-0-0	0	2.00	.951	NY Rangers	1	63	1-0-0	0	1.90	.938	Winnipeg	1	1	0-0-0	0	0.00	-
Dallas	-	-	-	-	-	-	Ottawa	-	-	-	-	-	-							
Detroit	1	60	1-0-0	0	3.00	.880	Philadelphia	1	60	1-0-0	0	1.00	.970							



# JO SAMUEL GIRARD

DEFENSEMAN HEIGHT: 5-10 WEIGHT: 170 LBS. SHOOTS: LEFT BORN: MAY 12, 1998 (ROBERVAL, QUEBEC)

TRANSACTIONS: Nashville's second selection (second round, 47th overall) in the 2016 NHL Draft...Acquired by Colorado, along with Vladislav Kamenev and a second-round pick in the 2018 NHL Draft (later traded to Pittsburgh—Pittsburgh selected Filip Hallander), as well as Shane Bowers, Andrew Hammond, a first-round pick in the 2019 NHL Draft (Bowen Byram) and a third-round pick in the 2019 NHL Draft (Matthew Stienburg) from Ottawa; the Avalanche sent Matt Duchene to Ottawa, and Nashville received Kyle Turris from Ottawa to complete the trade, Nov. 5, 2017.

#### **CAREER HIGHS**

Goals/Game: 1 (17x), last: March 16, 2021 vs. Anaheim

**Assists/Game:** 4, Jan. 2, 2020 vs. St. Louis **Points/Game:** 4, Jan. 2, 2020 vs. St. Louis **Point Streak:** 3 games (8x), last: March 23-27, 2021

Goal Streak: 2 games, March 1-3, 2021

**Assist Streak:** 3 games (7x), last: March 23-27, 2021 **Shots/Game:** 7, Jan. 15, 2021 vs. St. Louis

**Ice Time/Game:** 29:33, March 10, 2021 vs. Arizona **Plus/Minus:** +4, Feb. 20, 2019 vs. Winnipeq

**Consec. Games:** 231 games, Nov. 10, 2017 – Feb. 2, 2021 **Multiple Point Games:** 22 total – 2 pts (21), 4 pts (1)

**Career Shootouts:** No attempts **Career Penalty Shots:** No attempts

#### 2020-21 SEASON

Finished second among Avalanche defensemen in scoring with 32 points (5g/27a) in 48 games...His five goals set a new career high...Ranked third on the club in ice time (23:13) and first in shifts/game (28.5)...Saw his streak of 231 consecutive regular-season games snapped on Feb. 14 (COVID protocol related absence)...His streak was the second longest ever by an Avalanche defenseman (Martin Skoula, 285)...Opened the season with assists in each of his first three games, tying his career long point streak...Had a career-high seven shots on Jan. 15 vs. St. Louis... Scored a goal for the second straight NHL outdoor game on Feb. 20 vs. Vegas in Lake Tahoe...Recorded his 100th NHL point on March 6 vs. Anaheim...Logged a career-high 29:33 of ice time on March 10 vs. Arizona...Left with a lower-body injury on April 30 vs. San Jose, forcing him to miss six games (May 1-10)...Returned for the final two games of the regular season...Earlier in the season, he passed Karlis Skrastins (226) for the second-longest ironman streak by a Colorado rearguard on Jan. 26 vs. San Jose. **PLAYOFFS:** Registered five assists in 10 postseason

contests...Tied for second among Avalanche defensemen in assists...Blocked 14 shots, tied for second on the team...Ranked third on the team in average time on ice through the postseason.

#### CAREER

**2019-20:** One of two Avalanche players to appear in all 70 contests...Extended his ironman streak to 220 consecutive regular-season games, the longest active streak on the team and the third-longest streak ever by an Avs defenseman... He trails only Martin Skoula (285 straight from Jan. 11, 2000 – April 4, 2003) and Karlis Skrastins (226 straight from Oct. 10, 2003 - Feb. 24, 2007)...Led Colorado in average ice time (21:18)...Also paced the club in even-strength ice time (18:49 per game)...Set career highs in points (34) and assists (30) and tied his career best in goals (4)...Finished second among Avalanche blueliners in points and assists and tied for third in goals...Had three straight multi-point games, Dec. 31-Jan. 4 (0g/8a), becoming only the third Avalanche defenseman (fourth time) to accomplish that feat...He joined John-Michael Liles (Dec. 23-29, 2008 and Oct. 10-14, 2005) and Sandis Ozolinsh (Feb. 16-23, 1996)...Recorded a career-high four points (0g/4a) on Jan. 2 vs. St. Louis, which tied the franchise record for assists by a defenseman in a single game...Was the first blueliner in Avalanche/Nordiques history to record nine assists in a five-game span from Dec. 31-Jan. 7... Appeared in his 200th NHL game on Jan. 10 vs. Pittsburgh... Skated in his 200th consecutive game on Feb. 1 at Philadelphia, becoming just the fourth Avalanche defenseman to ever dress in 200 or more straight contests...Scored Colorado's Ione goal at the NHL Stadium Series game against the Kings at Air Force on Feb. 15...Tallied his first career game-winning goal on Feb. 28 at Carolina, the go-ahead score with 2:37 left...Logged a career-high 28:41 of ice time on March 4 vs. Anaheim. PLAYOFFS: Finished second among Avalanche defensemen with 10 points (1g/9a) in 15 postseason games...Was third on the club in ice time (21:42)...Notched his first career playoff goal, the game winner, in Game 5 vs. Arizona on Aug. 19...Became the third defenseman in Avalanche/Nordiques history to score his first postseason goal in a series-clinching game, joining Erik Johnson (Game 7 of 2014 R1 vs. Minnesota) and Dave Pichette (Game 7 of the 1982 DF vs. Boston)...Recorded his first playoff multi-point game on Aug. 5 vs. Dallas.

2018-19: Appeared in all 82 games and extended his ironman streak to 150 consecutive contests, the longest active streak on the team...Finished second among Colorado defensemen with 27 points (4g/23a), surpassing his rookie season total (23) from 2017-18...Finished sixth on the club in average ice time (19:53) and was third in even-strength ice time (17:44)...Posted a +8 plus/minus rating, tied for sixth on the team...Committed only three minor penalties all season, as he and Chicago's Dominik Kahun were the only NHL players to play all 82 games with six or fewer penalty minutes...Girard's 19:53 of ice time was the second-highest average of any player who had six or fewer PIM, as Pittsburgh's Justin Schultz committed only two minors while averaging 20:30...Logged a career-high 26:36 of ice time on Nov. 30 vs. St. Louis... Appeared in his 100th NHL game on Dec. 2 at Detroit...Was a team-best +11 in February, the best plus/minus by an Avalanche player in February since 2002-03 (Peter Forsberg +13, Alex Tanguay +12)...Committed his first penalty of the season in his 57th contest on Feb. 14 at Winnipeg (delay of game)...Posted a career-best +4 rating on Feb. 20 vs. Winnipeg. PLAYOFFS: Dressed in nine playoff contests, notching two assists (0g/2a)... Missed the final three games of the first-round series against Calgary due to an upper-body injury...Recorded his first career playoff point with an assist in Game 3 of the second-round series vs. San Jose on April 30.

**2017-18:** Appeared in all 68 games after being acquired by the Avalanche, tallying 20 points (3g/17a) while averaging 17:42 of ice time...Became just the fourth Avalanche rookie defenseman to reach 20 points since the franchise moved to Denver, joining John-Michael Liles (34 in 2003-04), Kevin Shattenkirk (26 in 2010-11) and Ryan Wilson (21 in 2009-10)...Appeared in 73 games combined between the Avalanche and Predators, tallying 23 points (4g/19a)...Girard's 73 games ranked fourth among NHL rookie defensemen behind Will Butcher (81), Mikhail Sergachev (79) and Vince Dunn (75)...Was acquired by Colorado from Nashville in a three-team trade on Nov. 5...Made his Avalanche debut on Nov. 10 vs. Ottawa in Sweden, picking up an assist...At 19 years, 182 days, he became the youngest defenseman to ever play for the Avalanche, surpassing Martin Skoula (19.342 on Oct. 5, 1999)...Scored late in the first period to give Colorado

19

a 1-0 lead in its playoff-clinching victory over St. Louis in the season finale on April 7 at Pepsi Center...Prior to the trade, notched three points (1g/2a) in five games with the Predators...Picked up an assist in his NHL debut on Oct. 10 vs. Philadelphia...Scored his first NHL goal and added an assist in his second career game, Oct. 12 vs. Detroit. PLAYOFFS: Appeared in three postseason games for the Avalanche...Made his Stanley Cup Playoff debut in Game 1 of the first-round series at Nashville on April 12...Missed three contests due to an upper-body injury, April 14-18.

**2016-17:** Was named to the QMJHL First All-Star Team for the second straight season with Shawinigan...Ranked first among QMJHL defensemen with 75 points (9g/66a) and led the entire league with 66 assists in 68 games...Tied for first on the Cataractes in scoring...Added a team-high nine points (1g/8a) in five playoff games...Joined the Milwaukee Admirals (AHL) at the conclusion of his major junior season and appeared in six regular-season games (1g/0a) and two postseason contests (0g/0a) with the Admirals...Finished his QMJHL career with 192 points (24g/168a) in 190 career games.

**2015-16:** Won the QMJHL's Emile Bouchard Trophy (top defenseman), Frank J. Selke Trophy (most sportsmanlike player) and was named to the QMJHL First All-Star Team...Led all QMJHL defensemen in points (74) and assists (64) in 67 games with Shawinigan...His 64 assists finished third in the league...Partici-

pated in the CHL Top Prospects Game...Went on to record 22 points (2g/20a) in 21 playoff games, tops among league defenders, as Shawinigan advanced to the President Cup Final against Rouyn-Noranda.

**2014-15:** Was named to the QMJHL All-Rookie Team and won the Raymond Lagacé Trophy as the league's defensive rookie of the year in his first season with Shawinigan...Led all QMJHL rookie defensemen with 43 points (5g/38a) in 64 games.

**Other:** Prior to joining Shawinigan, Girard played Midget AAA for Jonquiere Elites in Quebec...In 2013-14, he was named to the QMAAA First All-Star Team selected as the QMAAA Top Defenseman.

#### INTERNATIONAL

Won gold with Team Canada at the 2015 Ivan Hlinka Memorial Tournament in August 2015.

#### **PERSONAL**

Lives in his home province of Quebec during the offseason...Participates in the Avalanche's Break The Ice clinics, which teaches kids how to skate.

#### **STATISTICS**

				RE	GULAR SE	ASON							P	LAYOFFS	;	
<b>SEASON</b>	TEAM	LEAGUE	GP	G	Α	PTS	PIM	+/-	PP	SH	GW	GP	G	Α	PTS	PIM
2014-15	Shawinigan	QMJHL	64	5	38	43	8	-	-	-	-	7	0	2	2	2
2015-16	Shawinigan	QMJHL	67	10	64	74	10	-	-	-	-	21	2	20	22	4
2016-17	Shawinigan	QMJHL	59	9	66	75	29	-	-	-	-	5	1	8	9	4
	Milwaukee	AHL	6	1	0	1	0	-	-	-	-	2	0	0	0	2
2017-18	Nashville	NHL	5	1	2	3	2	-3	0	0	0	-	-	-	-	-
	Colorado	NHL	68	3	17	20	6	-8	1	0	0	3	0	0	0	0
2018-19	Colorado	NHL	82	4	23	27	6	+8	0	0	0	9	0	2	2	0
2019-20	Colorado	NHL	70	4	30	34	17	+1	1	0	1	15	1	9	10	6
2020-21	Colorado	NHL	48	5	27	32	16	+15	0	0	0	10	0	5	5	2
NHL TOTALS	3		273	17	99	116	47	+13	2	0	1	27	1	11	12	6

VS. NHL																	
	GP	G	Α	PTS	PIM		GP	G	Α	PTS	PIM		GP	G	Α	PTS	PIM
Anaheim	16	1	6	7	2	Edmonton	8	2	1	3	2	Pittsburgh	6	1	2	3	0
Arizona	16	0	10	10	0	Florida	6	0	2	2	0	San Jose	14	4	5	9	4
Boston	4	0	2	2	0	Los Angeles	15	1	2	3	2	St. Louis	20	1	9	10	10
Buffalo	6	1	2	3	0	Minnesota	20	0	12	12	6	Tampa Bay	6	0	1	1	0
Calgary	9	0	1	1	0	Montreal	5	0	0	0	0	Toronto	6	0	3	3	0
Carolina	5	1	2	3	0	Nashville	9	0	6	6	0	Vancouver	8	0	2	2	0
Chicago	14	0	5	5	5	New Jersey	5	0	3	3	2	Vegas	12	1	4	5	4
Colorado	-	-	-	-	-	NY Islanders	5	0	2	2	0	Washington	6	0	2	2	2
Columbus	6	2	2	4	2	NY Rangers	5	0	1	1	0	Winnipeg	11	0	3	3	2
Dallas	12	1	4	5	0	Ottawa	6	1	2	3	0						
Detroit	6	0	1	1	0	Philadelphia	6	0	2	2	4						





CENTER HEIGHT: 6-0 WEIGHT: 192 LBS. SHOOTS: LEFT BORN: JANUARY 21, 1987 (ST. ANDREWS, MANITOBA)

TRANSACTIONS: Detroit's fifth selection (fifth round, 132nd overall) in the 2005 NHL Draft... Signed by Colorado as a free agent, July 29, 2021.

#### **CAREER HIGHS**

Goals/Game: 3, March 29, 2014 at Toronto

**Assists/Game:** 2 (10x), last: Feb. 25, 2021 vs. Nashville **Points/Game:** 3 (4x), last: March 27, 2018 vs. Pittsburgh **Point Streak:** 4 games (2x), last: April 5-11, 2015

Goal Streak: 3 games, Nov. 21-24, 2013 Assist Streak: 4 games, Jan. 25-Feb. 4, 2012 Shots/Game: 9, Feb. 12, 2016 vs. Colorado Ice Time/Game: 23:31, April 9, 2015 at Montreal Plus/Minus: +4, Nov. 29, 2013 at NY Islanders

**Consec. Games:** 166 games, Dec. 19, 2009 – Dec. 27, 2011 **Multiple Point Games:** 34 total – 2 pts (30), 3 pts (4)

Career Shootouts: 2-6 (33.3%), 2 GDG Career Penalty Shots: 0-1 (0.0%)

#### 2020-21 SEASON

Skated in 47 contests for Detroit during the shortened 2020-21 season, tallying eight points (3g/5a)...Appeared in his 700th NHL contest on Jan. 30 vs. Florida... Departed the Red Wings with the 17th-most regular season games (744) in the history of the franchise...His 14 years with Detroit are tied for the 10th most seasons in franchise history...Helm's 13 career short-handed goals rank eighth in Red Wings history.

#### **CAREER**

**2019-20:** Appeared in 68 contests for Detroit and ranked among the team leaders with nine goals (T-6th), 16 points (9th), 102 shots (7th) and 88 hits (6th).

**2018-19:** Led the Wings in shorthanded points (4) and was third in takeaways (33)...Missed 21 games due to a shoulder injury, Nov. 21–Dec. 31...Lit the lamp in his 600th NHL game on Feb. 2 at Ottawa...Scored his 100th NHL goal on March 14 vs. Tampa Bay.

**2017-18:** Dressed in 75 games and recorded 13 goals, tied for the second most of his career, and 31 points, the third highest total of his career...Posted his 100th NHL assist on Oct. 12 at Arizona and appeared in 500th NHL game on Oct. 18 at Toronto...Reached the 200-career point mark on Feb. 17 at Nashville.

**2016-17:** Skated in 50 games for the Red Wings while also missing 32 contests due to injury from Nov. 15–Jan. 18 and March 20-26.

**2015-16:** Appeared in 77 games and tallied 13 goals and 13 assists...Finished fourth on the Red Wings in shots (165-tied) and hits (115)...Skated in his 400th NHL game on Dec. 31 vs. Pittsburgh...Set a single-game career high with nine shots on Feb. 12 vs. Colorado. PLAYOFFS: Scored once in five postseason contests for Detroit.

**2014-15:** Set a career high with 15 goals and 33 points in 75 games for Detroit...Ranked sixth on the club in goals, eighth in points and ninth in assists (18)...Finished second on the team in faceoff percentage (52.0), third in hits (132), fourth in plus/minus (+7) and fifth in shots (160)...Played in his 300th NHL game on Oct. 19 at Washington...Ended the season on a four-game point streak, April 5-11, matching his career best. PLAYOFFS: Tallied three assists in Detroit's first-round series loss to the Tampa Bay Lightning.

**2013-14:** Scored 12 goals despite appearing in just 42 games...Recorded his first career hat trick on March 29 at Toronto. PLAYOFFS: Added one assist in five playoff contests.

**2012-13:** Was limited to just one game for Detroit due to a back injury...His lone appearance was Jan. 25 vs. Minnesota. PLAYOFFS: Missed the postseason due to a back injury.

**2011-12:** Skated in 68 games for the Red Wings...Sat out four games due to a lower-body injury (Dec. 30-Jan. 7) and missed the final 10 games of the regular season with a knee injury he suffered on March 17 at San Jose...Appeared in his 200th NHL contest on Nov. 23 vs. Calgary. PLAYOFFS: Returned from his knee injury for Detroit's first-round series against Nashville but played just 3:08 in Game 1 before suffering a season-ending laceration to his right forearm.

**2010-11:** Was one of only two Red Wings to appear in all 82 games (Nicklas Lidstrom)...Set a career high in assists (20), shots (177) and plus/minus rating (+9)...His 32 points were a personal best at the time and are still the second most of his career...Dressed in his 100th NHL game on Oct. 9 at Chicago. PLAY-OFFS: Appeared in all 11 postseason contests, registering a playoff career-high six points (3g/3a).

**2009-10:** Skated in 75 contests and led the Red Wings with a career-high three shorthanded goals...Scored his first career regular-season goal on Oct. 29 at Edmonton...Tied a single-game franchise record with two shorthanded goals on Dec. 31 vs. Colorado. PLAYOFFS: Dressed in all 12 postseason contests for Detroit (1g/0a).

**2008-09:** Began the season with Detroit but wound up spending the majority of the 2008-09 campaign with Grand Rapids (AHL)...Had one assist in 16 games for the Red Wings and notched 37 points (13g/24a) in 55 contests for the Griffins...Registered his first career regular-season point with an assist on Feb. 15 vs. Colorado. PLAYOFFS: Dressed in all 23 playoff games (4g/1a) and led the NHL with 118 hits as the Red Wings lost to Pittsburgh in seven games during the 2009 Stanley Cup Final...Scored the series-clinching goal in overtime in Game 5 of the 2009 Western Conference Final against Chicago to send Detroit to its second straight Final.

**2007-08:** Spent the majority of his first professional year with Grand Rapids before a late season call-up to the Stanley Cup Champion Red Wings...Made his NHL debut on March 13 vs. Dallas and ended up appearing in seven regular-season contests with Detroit (0g/0a). PLAYOFFS: Appeared in 18 of Detroit's 22 playoff contests during its 2008 Stanley Cup championship run, recording four points (2g/2a)...Made his Stanley Cup Playoff debut in Game 5 of the Western Conference Quarterfinal vs. Nashville on April 18...Picked up his first postseason point with an assist in Game 6 at Nashville on April 20...Scored his first career NHL goal in Game 2 of the Western Conference Final vs. Dallas on May 10... Suited up in all six games of the Stanley Cup Final against Pittsburgh.

**2004-05 to 2006-07:** Played three seasons with Medicine Hat, where he was named to the WHL East First All-Star Team in 2005-06 and WHL East Second All-Star Team in 2006-07...Helped the Tigers reach the Memorial Cup tournament during that 2007 playoff run and was named to the Memorial Cup All-Star Team.

#### INTERNATIONAL

Won a gold medal with Team Canada at the 2007 IIHF World Junior Championship.

#### **PERSONAL**

Darren, his wife and their three daughters reside in the Detroit area.

#### STATISTICS

				REGUI	LAR SEAS	ON							P	LAYOFFS		
SEASON	TEAM	LEAGUE	GP	G	Α	PTS	PIM	+/-	PP	SH	GW	GP	G	Α	PTS	PIM
2004-05	Medicine Hat	WHL	72	10	14	24	27	6	0	0	-	13	2	6	8	10
2005-06	Medicine Hat	WHL	70	41	38	79	37	18	11	4	-	13	5	4	9	2
2006-07	Medicine Hat	WHL	59	25	39	64	53	32	8	1	2	23	10	12	22	14
	Canada	WJC	6	2	0	2	10	-	-	-	-	-	-	-	-	-
2007-08	Grand Rapids	AHL	67	16	15	31	30	-13	2	2	-	-	-	-	-	-
	Detroit	NHL	7	0	0	0	2	-2	0	0	0	18	2	2	4	2
2008-09	Detroit	NHL	16	0	1	1	4	-7	0	0	0	23	4	1	5	4
	Grand Rapids	AHL	55	13	24	37	24	-10	4	3	3	-	-	-	-	-
2009-10	Detroit	NHL	75	11	13	24	18	-2	0	3	3	12	1	0	1	4
2010-11	Detroit	NHL	82	12	20	32	16	9	0	2	2	11	3	3	6	8
2011-12	Detroit	NHL	68	9	17	26	12	5	0	0	2	1	0	0	0	0
2012-13	Detroit	NHL	1	0	0	0	2	0	0	0	0	-	-	-	-	-
2013-14	Detroit	NHL	42	12	8	20	14	2	1	2	3	5	0	1	1	0
	Grand Rapids	AHL	2	0	0	0	0	0	0	0	0	-	-	-	-	-
2014-15	Detroit	NHL	75	15	18	33	12	7	3	2	1	7	0	3	3	4
2015-16	Detroit	NHL	77	13	13	26	32	-2	0	0	3	5	1	0	1	6
2016-17	Detroit	NHL	50	8	9	17	20	-6	2	0	1	-	-	-	-	-
2017-18	Detroit	NHL	75	13	18	31	39	3	0	2	0	-	-	-	-	-
2018-19	Detroit	NHL	61	7	10	17	20	-11	0	1	0	-	-	-	-	-
2019-20	Detroit	NHL	68	9	7	16	37	-6	0	1	0	-	-	-	-	-
2020-21	Detroit	NHL	47	3	5	8	10	-3	0	0	0	-	-	-	-	-
NHL TOTA	LS		744	112	139	251	238	-13	6	13	15	82	11	10	21	28

VC.	M	ш	I
VS.	IA	п	ı

	GP	G	Α	PTS	PIM		GP	G	Α	PTS	PIM		GP	G	Α	PTS	PIM
Anaheim	23	4	0	4	4	Edmonton	25	4	7	11	6	Pittsburgh	21	1	8	9	4
Arizona	22	6	7	13	16	Florida	31	2	5	7	16	San Jose	24	3	2	5	4
Boston	25	3	6	9	13	Los Angeles	22	4	6	10	8	St. Louis	26	2	7	9	4
Buffalo	29	9	3	12	14	Minnesota	28	3	1	4	8	Tampa Bay	32	7	4	11	12
Calgary	21	4	5	9	23	Montreal	30	5	5	10	2	Toronto	22	4	4	8	11
Carolina	24	2	8	10	4	Nashville	43	5	7	12	4	Vancouver	25	2	5	7	2
Chicago	31	2	4	6	4	New Jersey	20	3	5	8	6	Vegas	5	0	1	1	0
Colorado	24	4	6	10	6	NY Islanders	20	5	5	10	10	Washington	19	2	2	4	2
Columbus	40	6	7	13	14	NY Rangers	20	4	0	4	6	Winnipeg	16	3	4	7	4
Dallas	28	4	4	8	10	Ottawa	29	6	7	13	12						
Detroit	-	-	-	-	-	Philadelphia	19	3	4	7	8						



# 31 JONAS JOHANSSON

GOALTENDER HEIGHT: 6-5 WEIGHT: 220 LBS. CATCHES: LEFT BORN: SEPTEMBER 19, 1995 (GAVLE, SWEDEN)

TRANSACTIONS: Buffalo's fifth selection (third round, 61st overall) in the 2014 NHL Draft...Signed by Colorado as a free agent, May 2, 2018.

**CAREER HIGHS** 

Most Saves: 40, March 4, 2021 at NY Islanders

Win Streak: None

Streak w/o Reg. Loss: None

**Shutout Streak:** 124:41, April 9-11, 2021 **Consec. Starts:** 2 games, April 9-11, 2021 **Shootouts:** 0-3 record, 7 att, 7 goals (0.0%)

Penalty Shots: No attempts

#### 2020-21 SEASON

Joined the Avalanche via trade with Buffalo on March 20 and in seven starts with Colorado went 5-1-1 with a 1.98 goals-against average, .919 save percentage and one shutout...Got the start in the season finale on May 13 vs. Los Angeles and made 21 saves to help the Avalanche win the Presidents' Trophy and Honda West Division title...Including his one relief appearance with Colorado, Johansson was 5-1-1 with a 2.06 GAA and .913 Sv% in eight games with the Avs...He appeared in seven contests (six starts) for the Sabres (0-5-1, 3.79 GAA)...Made his Avalanche debut on March 23 at Arizona, stopping 28 shots in a 5-4 shootout defeat...Earned his first victory with Colorado on April 2 vs. St. Louis...Started consecutive games, April 9-11 at Anaheim, winning both contests while allowing just one goal on 53 shots...Stopped all 28 shots for his first NHL shutout on April 9 at Anaheim.

**PLAYOFFS:** Did not appear in any playoff games.

#### **CAREER**

**2019-20:** Saw his first NHL action with the Sabres, posting a 1-3-1 record with a 2.94 GAA and .894 save percentage in six games (five starts)...Made his NHL debut in relief on Feb. 4 vs. Colorado...Got his first start on Feb. 6 vs. Detroit, a 4-3 shootout loss...Earned his first NHL win on Feb. 23 vs. Winnipeg, making 25 saves in a 2-1 victory...Finished sixth among AHL netminders in goals-against average (2.28) and was seventh in save percentage (.921) in 22 games for Rochester...Posted a 14-4-3 record with two shutouts and was selected to participate in the AHL All-Star Game.

**2018-19:** Spent most of the season with the Cincinnati Cyclones of the ECHL but also saw action with Rochester...Appeared in 27 games for Cincinnati, posting an 18-5-3 record with a 2.60 GAA, .908 Sv% and three shutouts...Played in five contests for Rochester, going 4-1-0 with a 2.26 GAA and .926 Sv%.

**2017-18:** Spent his first full season in North America...Played the majority of the year with Cincinnati of the ECHL, where he fashioned a 14-11-1 record with a 3.13 GAA and .909 Sv%...Also appeared in seven games for Rochester (AHL), posting a 4-3-0 record...Started all five of Cincinnati's postseason games, finishing with a 1-4 record, 3.31 goals-against average and .921 save percentage.

**2016-17:** Played the majority of the season in Sweden before joining Rochester (AHL)...Had a 3-3-1 record with a 2.85 GAA in seven AHL contests...Spent the bulk of the campaign with Almtuna IS of HockeyAllsvenskan in Sweden, going 17-18-0 in 37 appearances with three shutouts while posting a 2.26 goals-against average and a .912 save percentage...Also appeared in two games with Brynas IF of the Swedish Hockey League.

**2015-16:** Johansson played his first full professional season with Almtuna in 2015-16, logging a 24-17-2 record and a .913 save percentage in 42 games in Sweden's second division.

**Other:** In 2013-14, he was named the J20 SuperElit Best Goaltender with Brynäs IF J20.

#### INTERNATIONAL

Represented his country at the 2013 IIHF Under-18 World Championship in Sochi, Russia, posting a .931 save percentage and 2.23 goals-against average, earning a selection as one of Sweden's top three players in the tournament... Was named to Sweden's silver medal-winning team at the 2014 IIHF World Junior Championship, but didn't appear in any games.

#### **PERSONAL**

Name is pronounced YOH-nuhs yoh-HAHN-suhn

## JONAS JOHANSSON

#### **STATISTICS**

				RE	GULAR S	EASON								PLAY	OFFS		
SEASON	CLUB	LGE	GP	W	L	OT	MIN	GA	S0	GAA	Sv%	GP	W	L	MIN	S0	GAA
2010-11	Brynas U18	SWE-U18	1	-	-	-	37	1	0	1.63	-	-	-	-	-	-	-
2011-12	Brynas U18	SWE-U18	10	-	-	-	-	-	-	1.59	-	-	-	-	-	-	-
	Brynas U18	SWE-U18A	11	6	4	-	637	30	0	2.83	.905	-	-	-	-	-	-
	Brynas Jr.	SWE-Jr.	5	1	3	-	237	13	0	3.29	.890	-	-	-	-	-	-
	Sweden	WHC-17	3	-	-	-	-	-	-	4.63	.862	-	-	-	-	-	-
2012-13	Brynas Jr.	J20 SuperElit	29	14	15	-	1690	82	0	2.91	.899	2	0	2	125	0	1.93
	Brynas U18	SWE-Jr.	1	1	0	-	60	2	0	2.00	.920	-	-	-	-	-	-
	Brynas U18	SWE-U18A	5	4	1	-	305	12	0	2.36	.924	7	6	1	430	0	2.93
	Sweden	WJ-18	4	2	2	-	216	8	1	2.23	.931	-	-	-	-	-	-
2013-14	Brynas Jr.	J20 SuperElit	23	13	9	-	1345	52	1	2.32	.911	7	5	2	433	0	2.36
	Brynas	SHL	4	2	2	-	243	12	0	2.96	-	-	-	-	-	-	-
	Sweden	WJC-20	0	-	-	-	-	-	-	-	-	-	-	-	-	-	-
2014-15	Brynäs IF	SHL	2	0	2	0	105	11	0	6.30	.843	-	-	-	-	-	-
	Brynas Jr.	J20 SuperElit	13	6	6	-	763	46	0	3.62	.886	2	1	1	120	0	3.52
	Almtuna IS	Allsvenskan	9	6	3	-	534	23	0	2.58	.896	-	-	-	-	-	-
2015-16	Almtuna IS	Allsvenskan	42	24	17	2	2556	114	2	2.39	.913	-	-	-	-	-	-
2016-17	Almtuna IS	Allsvenskan	37	17	18	-	2152	81	3	2.26	.913	-	-	-	-	-	-
	Rochester	AHL	7	3	3	1	421	20	0	2.85	.892	-	-	-	-	-	-
	Brynäs IF	SHL	2	1	0	1	120	4	1	2.00	.920	-	-	-	-	-	-
2017-18	Cincinnati	ECHL	27	14	11	1	1514	79	0	3.13	.909	5	1	4	326	0	3.31
	Rochester	AHL	7	4	3	0	355	23	0	3.89	.861	-	-	-	-	-	-
2018-19	Cincinnati	ECHL	27	18	5	3	1617	70	3	2.60	.908	-	-	-	-	-	-
	Rochester	AHL	5	4	1	0	266	10	0	2.26	.926	-	-	-	-	-	-
2019-20	Rochester	AHL	22	14	4	3	1213	46	2	2.28	.921	-	-	-	-	-	-
	Buffalo	NHL	6	1	3	1	326	16	0	2.94	.894	-	-	-	-	-	-
2020-21	Buffalo	NHL	7	0	5	1	380	24	0	3.79	.884	-	-	-	-	-	-
	Colorado	NHL	8	5	1	1	437	15	1	2.06	.913	-	-	-	-	-	-
NHL TOTA	LS		21	6	9	3	1144	55	1	2.89	.896	_	-	-	-	-	-

110		
v	NI	-

	GP	MIN	W-L-0	S0	GAA	SV%		GP	MIN	W-L-0	S0	GAA	SV%		GP	MIN	W-L-0	S0	GAA	SV%
Anaheim	3	178	2-1-0	1	1.35	.951	Edmonton	-	-	-	-	-	-	Pittsburgh	2	117	0-2-0	0	4.10	.862
Arizona	2	122	0-1-1	0	3.93	.871	Florida	-	-	-	-	-	-	San Jose	-	-	-	-	-	-
Boston	-	-	-	-	-	-	Los Angeles	2	120	2-0-0	0	1.50	.925	St. Louis	2	120	1-1-0	0	3.00	.872
Buffalo	-	-	-	-	-	-	Minnesota	1	13	0-0-0	0	4.62	.000	Tampa Bay	-	-	-	-	-	-
Calgary	-	-	-	-	-	-	Montreal	-	-	-	-	-	-	Toronto	-	-	-	-	-	-
Carolina	-	-	-	-	-	-	Nashville	-	-	-	-	-	-	Vancouver	-	-	-	-	-	-
Chicago	-	-	-	-	-	-	New Jersey	1	58	0-1-0	0	3.10	.889	Vegas	-	-	-	-	-	-
Colorado	1	30	0-0-0	0	2.00	.929	NY Islanders	2	119	0-2-0	0	4.54	.878	Washington	-	-	-	-	-	-
Columbus	-	-	-	-	-	-	NY Rangers	-	-	-	-	-	-	Winnipeg	1	60	1-0-0	0	1.00	.962
Dallas	-	-	-	-	-	-	Ottawa	-	-	-	-	-	-							
Detroit	1	63	0-0-1	Λ	2.86	857	Philadelphia	3	1///	0-1-1	Λ	3 33	ann							



## ERIK JOHNSON

DEFENSEMAN HEIGHT: 6-4 WEIGHT: 225 LBS. SHOOTS: RIGHT BORN: MARCH 21, 1988 (BLOOMINGTON, MINNESOTA)

TRANSACTIONS: St. Louis' first choice (first round, first overall) in the 2006 NHL Entry Draft...Acquired by Colorado, along with Jay McClement and a first-round pick (Duncan Siemens) in the 2011 Entry Draft, in exchange for Kevin Shattenkirk, Chris Stewart and a second-round choice (Ty Rattie) in the 2011 Entry Draft, Feb. 18, 2011.

#### **CAREER HIGHS**

Goals/Game: 2, Dec. 13, 2014 vs. St. Louis

**Assists/Game:** 3 (7x), last: Oct. 6, 2018 vs. Philadelphia **Points/Game:** 3 (7x), last: Oct. 6, 2018 vs. Philadelphia **Point Streak:** 5 games (2x), last: Nov. 19-27, 2009

Goal Streak: 4 games, Dec. 20-27, 2014

**Assist Streak:** 4 games (2x), last: Dec. 13-19, 2011 **Shots/Game:** 9, March 24, 2016 vs. Philadelphia **Ice Time/Game:** 30:48, Nov. 19, 2017 at Detroit **Plus/Minus:** +4 (3x), last: Feb. 14, 2019 at Winnipeg **Consec. Games:** 59, April 27, 2013 – Feb. 8, 2014 **Mult. Pt Games:** 51 total – 2 pts (44), 3 pts (7)

**Career Shootouts:** 0-3 (0.0%) **Career Penalty Shots:** No attempts

#### 2020-21 SEASON

Skated in four games for the Avalanche, tallying one point (0g/1a)...Suffered an injury in Colorado's Jan. 30 game at Minnesota and missed the rest of the regular season...Placed on injured reserve on Feb. 12 (retroactive to Jan. 30). **PLAYOFFS:** Did not participate in any playoff games.

#### **CAREER**

**2019-20:** Completed his 12th NHL season and 10th with the Avalanche...Was a career-best +9...Ranked first on the club in shorthanded ice time (3:01) and shifts-per-game (26.1)...Finished third on the team in hits (97) and blocked shots (115)...Appeared in his 524th game as a member of the Avalanche on Oct. 25 at Vegas, passing John-Michael Liles (523) for the second-most games played by a Colorado defenseman since the team relocated in 1995...He trails only Adam Foote (760)...Notched his 200th point with Colorado on Nov. 14 at Edmonton, becoming the sixth Avalanche defenseman to reach 200 points...Suffered a lower-body injury on Nov. 23 at Toronto, forcing him to miss 11 games from Nov. 27—Dec. 18...Placed on IR, Nov. 27 (retro to Nov. 23) and activated on Dec. 19... Passed Peter Forsberg (544) for the eighth-most games in Colorado history (since 1995-96) on Jan. 4 at New Jersey...Recorded his 300th NHL point on Feb. 29 at

Nashville, becoming the first defenseman from the 2006 draft and the 37th U.S.-born defenseman in NHL history to reach that milestone. PLAYOFFS: Finished with two points (0g/2a) in nine games...Recorded a game-high eight shots in the series opener against Arizona on Aug. 12, the most shots by an Avalanche defenseman in the postseason since Rob Blake had nine on May 11, 2006 vs. Anaheim...Missed the last six games of the postseason (unfit to play).

**2018-19:** Tied his career high with 80 games played...Finished second on the Avalanche in average ice time (21:48) and led the club in both even-strength ice time (18:22) and shifts-per-game (27.0)...Ranked second on the team in blocked shots (143) and third in hits (124)...Finished tied for second among Avs defensemen in goals (7) and ranked third in both points (25) and assists (18)...Posted a +8 plus/minus rating, tied for sixth on the team...Matched his career high with three assists on Oct. 6 vs. Philadelphia...Picked up his 200th NHL assist on Dec. 15 vs. Dallas...Tied his career high with a +4 rating on Nov. 28 vs. Pittsburgh and again on Feb. 14 at Winnipeg...Left the Jan. 19th contest in the first period due to injury, forcing him to miss two games (Jan. 21-23)...Appeared in his 700th NHL game on March 1 at San Jose...Became the first defenseman from the 2006 draft class to reach 700 games and the 47th U.S.-born defenseman to hit the 700 mark...Dressed in his 500th game as a member of the Avalanche on March 7 at Dallas, joining Adam Foote (760) and John-Michael Liles (523) as the only defensemen to play 500 games with Colorado...Tallied a goal on his 31st birthday, March 21 at Dallas...Scored his sixth career overtime goal (his third with the Avalanche) on April 4 vs. Winnipeg, clinching a playoff berth for the Avs... Johnson's three OT winners with Colorado rank second among defensemen in franchise history, one behind Tyson Barrie (4). PLAYOFFS: Appeared in all 12 playoff contests, tallying three points (2g/1a)...Had seven shots in Game 2 of the firstround series at Calgary on April 13, the most by an Avalanche defenseman in a playoff game since Rob Blake had nine on May 11, 2006 vs. Anaheim...Recorded his first career playoff multi-point effort (1g/1a) in Game 3 vs. Calgary on April 15.

**2017-18:** Averaged a career-high 25:26 of ice time, tops on the club and seventh in the NHL...Was the highest average time-on-ice by an Avalanche player since 2002-03, when Rob Blake logged 26:21 and Adam Foote 25:42...Led the NHL in shifts-per-game (30.7), the first Colorado player to lead the league in that category since Brett Clark in 2007-08 (31.3)...Finished second in the league in shorthanded time-on-ice per game (3:40), trailing only Ron Hainsey (3:59)... Helped the Avalanche's penalty kill finish fourth in the NHL and set a league record for the fewest power-play goals allowed on home ice with 10...Finished tied for ninth in the NHL in even-strength ice time at 20:00 per game, the highest evenstrength average by a Colorado player since the statistic was first recorded in 1998-99...Matched his career high with three game-winning goals, which tied for second on the team...Ranked second on the club in blocked shots (135)... Began the season by posting a "plus" rating in each of his first five games, joining Cory Sarich (2013-14) as the only players in Avalanche history to open a season with five straight plus outings...Averaged 27:08 of ice time in November, the highest number by an Avs player in a single month since January 2003 (Blake, 27:20)...Logged a career-high 30:48 of ice time on Nov. 19 at Detroit, the most minutes by an Avalanche skater since Scott Hannan played 32:33 on April 7, 2009 at San Jose... Appeared in his 600th NHL game on Dec. 3 against Dallas, becoming the first defenseman from the 2006 draft class to play 600 games... Skated in his 400th game as a member of the Avalanche on Dec. 9 at Florida. joining Foote (760) and John-Michael Liles (523) as the only defensemen to play 400 regular-season contests in an Avs sweater (Tyson Barrie joined this group later in the year)...Served a two-game suspension, Dec. 18-21, for boarding on Dec. 16 vs. Tampa Bay...Scored his fifth career overtime goal on Jan. 2 vs. Winnipeg, his second with Colorado...Left the game on Feb. 18 vs. Edmonton due to an upper-body injury, forcing him to miss 13 contests from Feb. 20-March 16... Was placed on IR, Feb. 19 (retroactive to Feb. 18) and activated on March 18... Missed the final five games of the regular season due to a knee injury, March 30-April 7. PLAYOFFS: Missed the playoffs due to a knee injury he suffered near the end of the regular season.

**2016-17:** Ranked third among Colorado defensemen with 17 points (2g/15a) despite playing just 46 games...Missed 36 games due to a broken leg he suffered after blocking a shot on Dec. 3 vs. Dallas...Was placed on Injured Reserve, Dec.

6, and activated on Feb. 25...Was tied for first among Avalanche defensemen in scoring at the time of the injury with 11 points (1g/10a)...Finished second on the team in blocked shots for the year with 98...Scored his fourth career overtime goal on April 4 vs. Chicago, his first as a member of the Avalanche.

2015-16: Finished second among Colorado defensemen in goals (11) and ranked third in points (27)...Shared the team lead with two short-handed goals, the first Avalanche defenseman to tally two SHG in a season since Karlis Skrastins in 2005-06...Ranked second on the club in blocked shots (197) and ice time (23:26)...Opened the year by scoring in each of the first two games, Oct. 8-10, the first Avs defenseman to score a goal in each of his first two games of a season since Aaron Miller in 1996-97...Recorded his 200th NHL point on Nov. 12 at Boston...Left the Jan. 4th contest due to a lower-body injury, forcing him to miss nine games...Was placed on IR, Jan. 13 (retro to Jan. 4) and activated on Jan. 23...Played in his 500th NHL game on Feb. 2 vs. Chicago, becoming the first defenseman from the 2006 draft class to reach 500 contests...Set a career high with nine shots on March 24 vs. Philadelphia, the most by an Avalanche defenseman in a single game since Rob Blake had nine on March 12, 2004 at Phoenix.

**2014-15:** Missed the final 34 games of the season due to a knee injury...Was selected to his first NHL All-Star Game but did not participate in the contest because of the injury...Johnson was the first Avalanche defenseman to be selected to the All-Star Game since Rob Blake in 2003-04...Set a career high with 12 goals, tied for first among Colorado defensemen...Johnson's 12 goals were tied for first among all NHL blueliners at the time of his injury...Led the Avalanche in average ice time at 24:25 per game...Finished second among team defensemen in scoring with 23 points (12g/11a)...Logged 30:25 of ice time on Nov. 15 at New Jersey, the first Avs skater to play over 30 minutes in a game since Kyle Quincey (30:18) on Jan. 11, 2010 at Calgary (shootout win)...Did not dress on Nov. 26 vs. Chicago due to injury (neck)...Led the team with six goals in December, the most by an Avs defenseman in a single month since Blake had seven in March of 2003...Recorded a career-high four-game goal streak from Dec. 20-27, the first Avs defenseman to score in four consecutive games since Sandis Ozolinsh from Nov 13-20, 1996...Tallied his first career two-goal game on Dec. 13 vs. St. Louis.

**2013-14:** Led all Colorado defensemen with 39 points, tying his career high set in 2009-10 with St. Louis...Also led all Avs defensemen with a career-high 30 assists...Finished third among team blueliners in goals (9)...Led the club in ice

#### **STATISTICS**

				REGUI	LAR SEAS	ON							Pi	LAYOFFS		
SEASON	TEAM	LEAGUE	GP	G	Α	PTS	PIM	+/-	PP	SH	GW	GP	G	Α	PTS	PIM
2012-13	Kimbal Union	USHS	30	16	19	35	-	-	-	-	-	-	-	_	-	-
2003-04	Holy Angels	USHS	31	13	21	34	-	-	-	-	-	-	-	-	-	-
2004-05	U.S. Nat'l U-17	NTPD	26	5	9	14	14	-	-	-	-	-	-	-	-	-
	U.S. Nat'l U-17	NAHL	31	6	6	12	12	-	-	-	-	-	-	-	-	-
2005-06	U.S. Nat'l U-18	NTDP	36	12	22	34	78	-	-	-	-	-	-	-	-	-
	U.S. Nat'l U-18	NAHL	11	4	11	15	10	-	-	-	-	-	-	-	-	-
	United States	WJC	7	1	3	4	18	-	-	-	-	-	-	-	-	-
2006-07	U. of Minnesota	WCHA	41	4	20	24	50	-	-	-	-	-	-	-	-	-
	United States	WJC	7	4	6	10	16	-	-	-	-	-	-	-	-	-
	United States	WC	7	0	2	2	4	-	-	-	-	-	-	-	-	-
2007-08	St. Louis	NHL	69	5	28	33	28	-9	4	0	3	-	-	-	-	-
	Peoria	AHL	1	0	0	0	2	-	-	-	-	-	-	-	-	-
2008-09						NJURED -										
2009-10	St. Louis	NHL	79	10	29	39	79	+1	6	0	2	-	-	-	-	-
	United States	Olympics	6	1	0	1	4	-	-	-	-	-	-	-	-	-
2010-11	St. Louis	NHL	55	5	14	19	37	-8	1	1	2	-	-	-	-	-
	Colorado	NHL	22	3	7	10	19	-5	2	0	0	-	-	-	-	-
2011-12	Colorado	NHL	73	4	22	26	26	-7	1	0	1	-	-	-	-	-
2012-13	Colorado	NHL	31	0	4	4	18	-3	0	0	0	-	-	-	-	-
	United States	WC	10	2	2	4	20	-	-	-	-	-	-	-	-	-
2013-14	Colorado	NHL	80	9	30	39	61	+5	2	0	2	7	1	1	2	2
2014-15	Colorado	NHL	47	12	11	23	33	+2	3	0	2	-	-	-	-	-
2015-16	Colorado	NHL	73	11	16	27	50	-19	3	2	0	-	-	-	-	-
2016-17	Colorado	NHL	46	2	15	17	9	-6	0	0	1	-	-	-	-	-
	United States	W-Cup	2	0	0	0	2	-	-	-	-	-	-	-	-	-
2017-18	Colorado	NHL	62	9	16	25	58	+3	0	0	3	-	-	-	-	-
2018-19	Colorado	NHL	80	7	18	25	38	+8	0	0	1	12	2	1	3	4
2019-20	Colorado	NHL	59	3	13	16	20	+9	0	0	1	9	0	2	2	0
2020-21	Colorado	NHL	4	0	1	1	2	+2	0	0	0	-	-		-	-
NHL TOTA	LS		780	80	224	304	478	-27	22	3	18	28	3	4	7	6

V	S.	N	Н	L

	GP	G	Α	PTS	PIM		GP	G	Α	PTS	PIM		GP	G	Α	PTS	PIM
Anaheim	33	0	11	11	30	Edmonton	36	3	15	18	20	Pittsburgh	15	3	5	8	6
Arizona	32	2	8	10	25	Florida	17	1	1	2	2	San Jose	37	4	11	15	26
Boston	16	0	2	2	8	Los Angeles	32	3	8	11	14	St. Louis	32	5	3	8	19
Buffalo	15	2	8	10	2	Minnesota	45	1	8	9	47	Tampa Bay	15	2	2	4	21
Calgary	32	3	8	11	8	Montreal	13	1	5	6	2	Toronto	16	2	10	12	0
Carolina	17	2	2	4	11	Nashville	41	1	9	10	37	Vancouver	33	6	7	13	20
Chicago	42	5	20	25	22	New Jersey	13	1	3	4	9	Vegas	8	1	0	1	4
Colorado	9	1	3	4	2	NY Islanders	15	3	5	8	8	Washington	17	3	4	7	8
Columbus	33	4	17	21	37	NY Rangers	16	2	4	6	12	Winnipeg	33	4	11	15	14
Dallas	47	7	11	18	42	Ottawa	18	1	6	7	6						
Detroit	37	7	10	17	14	Philadelphia	15	0	7	7	2						

time at 23:00 per game...Was second on the team in blocked shots (130)... Appeared in a career-high 80 games...Left with a back injury on Jan. 14 at Chicago but did not miss any contests...Was suspended two games by the NHL for a slashing penalty on Feb. 8 at NY Islanders...Served the two-game suspension from Feb. 26-28...Tied his career high with three assists on Feb. 1 vs. Buffalo and March 4 at Chicago...Received a match penalty on March 14 vs. Anaheim... Appeared in his 400th career game on March 27 vs. Vancouver, becoming the first defenseman from the 2006 draft class to reach 400 contests (13th player overall). PLAYOFFS: Appeared in all seven postseason games and led Colorado in ice time with an average of 26:01 per contest...Logged a team-high 30:22 of ice time and had an assist in his Stanley Cup Playoff debut on April 17 vs. Minnesota...Scored his first career playoff goal in Game 7 vs. Minnesota on April 30.

**2012-13:** Ranked fourth on the Avalanche in ice time (20:45)...Appeared in his 300th NHL contest on Jan. 22 vs. Los Angeles...Missed 11 games due to a head injury, Feb. 14 to March 6...Placed on IR, Feb. 22 (retroactive to Feb. 11) and activated on March 7...Recorded a career-high eight hits on March 23 at Dallas... Left in the first period on April 11 at Los Angeles due to a wrist injury, forcing him to sit out six games from April 13-26.

**2011-12:** Led all Colorado defensemen in scoring with 26 points (4g/22a) in 73 games...Missed five contests due to a groin injury, Nov. 23 to Dec. 2...Placed on IR, Nov. 26 (retroactive to Nov. 21) and activated on Dec. 4...Had an assist in four straight games, Dec. 13-19, equaling the longest assist streak of his NHL career...Did not dress on Jan. 10 vs. Nashville due to a hand injury...Left in the first period on Feb. 22 vs. Los Angeles due to back spasms but returned the next game...Missed three contests because of a back injury, March 20-24...Recorded his 100th career assist on March 30 at Calgary.

**2010-11:** Was acquired by Colorado on Feb. 18 and went on to appear in 22 games for the Avalanche, collecting 10 points (3g/7a)...Led the Avalanche in ice time in 20 of his 22 games after joining the team, averaging 24:33 per night... Appeared in 77 combined games with Colorado and St. Louis, notching 29 points (8g/21a)...Made his Avalanche debut on Feb. 19 at San Jose...Tied his personal high with three points (0g/3a) on March 24 vs. Toronto...Scored his third career overtime goal on Oct. 23 vs. Pittsburgh...Tallied his first career short-handed goal on Dec. 31 vs. Phoenix.

**2009-10:** Led all Blues defensemen with 39 points, 10 goals, 29 assists, 186 shots, six power-play goals and 79 games played...Johnson's 10 goals and 39 points were the most by a St. Louis defenseman since Chris Pronger in 2003-04 (14 goals, 54 points)...Scored 17 seconds into overtime on Nov. 19 vs. Phoenix, the quickest OT goal by a Blues player since Al MacInnis scored 15 seconds into overtime on Oct. 28, 2000...Matched a career best with points in five straight games from Nov. 19 to Nov. 27...Appeared in his 100th NHL game on Dec. 15 vs. Calgary...Scored his second OT goal of the year on April 5 vs. Columbus.

**2008-09:** Missed the entire season after suffering an off-ice knee injury on Sept. 16...Underwent surgery on Nov. 20.

**2007-08:** Led all Blues defensemen with 33 points (5g/28a) in 69 games during his first NHL season...Ranked second among NHL rookie defensemen in both assists and points (tied)...Represented the Western Conference at the 2008 NHL Young Guns Game...Made his NHL debut on Oct. 4 at Phoenix, recording his first career point (assist)...Scored his first career goal, the game-winner, on Oct. 6 at Los Angeles...Missed 10 games due to injury.

**2006-07:** Was named to the WCHA All-Rookie Team as a freshman at the University of Minnesota...Tallied 24 points (4g/20a) in 41 games, tops among all WHCA rookie blueliners.

**2005-06:** Collected 49 points (16g/33a) and 88 penalty minutes with the U.S. National Under-18 team.

2004-05: Had 26 points (11g/15a) in 57 games for the U.S. National Under-17 team.

#### INTERNATIONAL

Represented Team USA at the 2016 World Cup of Hockey in Toronto, appearing in two games (0g/0a)...Helped the United States capture the silver medal at the 2010 Winter Olympics in Vancouver... Appeared in all six games at the Olympics, tallying one goal with a +3 plus/minus rating...Helped Team USA win the bronze medal at the 2013 IIHF World Championship in Stockholm and Helsinki...Appeared in all 10 games for the Americans, recording two goals and two assists... Appeared in seven games for his country at the 2007 IIHF World Championship in Russia, collecting a pair of assists...Also represented the United States at the 2007 IIHF World Junior Championship in Sweden, where he was named the tournament's "Best Defenseman"...Led Team USA and tied for the tournament lead with 10 points (4g/6a) in seven games as the Americans captured the bronze medal...Was only the second U.S. player in tournament history to win best defenseman honors...Dressed in seven games for Team USA at the 2006 IIHF World Junior Championship, notching four points (1g/3a)...Won a gold medal for the second consecutive year for the U.S. at the 2006 IIHF World Under-18 Championship, collecting 10 points (4g/6a)...Also won gold for Team USA at the 2005 World Under-18 Championship...Represented the United States at the 2005 Four Nations Cup (1g/3a).

#### **PERSONAL**

Is actively involved in horse racing and has ownership in several thoroughbreds... Was just the fifth U.S.-born player to be selected first overall in the NHL Entry Draft (now seven)...He and Bryan Berard (1995) are the only U.S.-born defensemen ever drafted first overall...Erik was the only defenseman in a span of 17 drafts (1997-2013) to be taken No. 1 overall...Was the first player in St. Louis Blues history to be drafted first overall...Nickname is "EJ"...Volunteered his time at a telethon to benefit Hurricane Harvey victims on Aug. 29, 2017 in Denver...Hosted a sled hockey clinic in conjunction with the National Sports Center for the Disabled in February of 2012 at Pepsi Center...Made a visit to Father Woody's homeless shelter during Thanksgiving week of 2011...As a member of the Blues, Erik would donate a suite for every home game to charity or military personnel as part of his "EJ's Juniors" program...Erik's great uncle, Ken Yackel Sr., was an All-American hockey player at the University of Minnesota and played for the United States Olympic Team at the 1952 Winter Olympics.



CENTER HEIGHT: 5-11 WEIGHT: 187 LBS. SHOOTS: LEFT BORN: MARCH 14, 1998 (ST. ALBERT, ALBERTA)

TRANSACTIONS: Colorado's first selection (first round, 10th overall) in the 2016 NHL Draft.

#### **CAREER HIGHS**

Goals/Game: 3, Oct. 19, 2019 at Tampa Bay Assists/Game: 2 (6x), last: March 22, 2021 at Arizona Points/Game: 3 (2x), last: Oct. 19, 2019 at Tampa Bay

Point Streak: 5 games, April 9-22, 2021 Goal Streak: 2 games (5x), last: May 5-7, 2021 Assist Streak: 5 games, April 9-22, 2021 Shots/Game: 7, May 13, 2021 vs. Los Angeles Ice Time/Game: 20:47, Feb. 22, 2020 at Los Angeles

Plus/Minus: +3, Feb. 20, 2019 vs. Winnipeg

Consec. GP: 49 games, Jan. 20, 2018 - Oct. 26, 2018 **Mult. Pt. Games:** 13 total – 2 pts (11), 3 pts (2)

Career Shootouts: 0-1 (0.0%) Career Penalty Shots: No attempts

#### 2020-21 SEASON

Skated in 54 of Colorado's 56 games, recording 17 points (7g/10a) with a career-best +14 plus/minus rating...Ranked fifth on the team in hits (45) and was second in total shorthanded minutes (108:57)...Scored a season-high two goals, including the game winner, in the season finale on May 13 vs. Los Angeles to help the Avalanche win the Presidents' Trophy and Honda West Division title...Missed his only two games of the year, Feb. 14-16 (COVID protocol related absence)...Equaled his career best with two assists on March 22 at Arizona...Posted a career-high, five-game assist/point streak from April 9-22. PLAYOFFS: Recorded four points (2g/2a) while playing in all 10 of Colorado's playoff games...Ranked fourth on the team in total faceoffs (97) and faceoff wins (38).

#### **CAREER**

2019-20: Tied his career high with 15 assists...Finished tied for seventh on the Avalanche in plus/minus rating (+11)...Tallied his first career hat trick on Oct. 19 at Tampa Bay...Missed three games due to an upper-body injury, Nov. 16-21... Had a three-game point streak, Feb. 26-29, tying his career long...Had an assist, a team-high five shots and was +1 in his 200th NHL game on Feb. 26 vs. Buffalo...Skated in a career-high 20:47 on Feb. 22 at Los Angeles. PLAYOFFS: Tallied one point (1g/0a) in 12 postseason outings.

2018-19: Recorded 26 points (11q/15a) in 70 games, surpassing his rookie season point total (22) from 2017-18...Finished tied for fourth on the Avalanche in game-winning goals (3)...Also appeared in eight games for the Colorado Eagles (AHL), tallying five points (4g/1a)...Suffered a head injury on Oct. 26 vs. Ottawa, forcing him to miss four games from Oct. 27-Nov. 7...Placed on IR, Oct. 31 (retroactive to Oct. 26) and activated on Nov. 9... Skated in his 100th NHL game on Dec. 15 vs. Dallas...Matched his career high with two goals on Jan. 2 vs. San Jose...Was reassigned to the Eagles on Jan. 17 and recalled by the Avalanche on Feb. 11...Recorded his first career three-point game (1g/2a) on Feb. 20 vs. Winnipeg. PLAYOFFS: Tallied four points (3g/1a) while appearing in all 12 postseason games for the Avalanche...Scored his first career playoff goal in Game 5 of the second round series at San Jose on May 4...Went on to score in each of the final three games of the Sharks series, his longest career goal streak (regular season or playoffs)...His three goals tied Nathan MacKinnon for the most on the team during the second round.

2017-18: Finished his rookie campaign with 22 points (12g/10a) in 65 games... Scored nine of his 12 goals from Feb. 6 until the end of the year (31 games), the fourth-highest total on the club during that span...Finished seventh among NHL rookies in power-play goals (5)...Began the year with the Avalanche before being reassigned to San Antonio (AHL) on Nov. 16... Was recalled by Colorado on Nov. 26 after appearing in five contests with the Rampage (1g/1a)...Recorded his first NHL assist on Oct. 7 at New Jersey...Missed two games, Oct. 13-14, due to a leg injury he suffered on Oct. 11 vs. Boston...Suffered a lower-body injury on Oct. 19 vs. St. Louis, forcing him to miss eight games from Oct. 24 to Nov. 11...Was placed on IR, Oct. 22 (retroactive to Oct. 19) and activated on Nov. 15...Did not dress on Jan. 18 vs. San Jose due to a leg injury...Finished second on the team with four goals in the month of February...Recorded his first career multi-goal game on April 1 at Anaheim. PLAYOFFS: Skated in all six postseason contests for the Avalanche, tallying one assist (0g/1a)...Made his Stanley Cup Playoff debut in Game 1 of the first-round series at Nashville on April 12...Recorded his first career playoff point with an assist in Game 4 vs. Nashville on April 18.

2016-17: Played his freshman season at the University of North Dakota before joining the Avalanche at the end of the year... Tallied 35 points (16g/19a) in 33 games with North Dakota en route to being named to the NCHC All-Rookie Team...Finished second on the Fighting Hawks in points, goals (tied) and assists, and shared the club lead with five power-play goals...His 35 points ranked third among all NCHC freshmen...Set a UND single-season record by winning 60.1 percent of his faceoffs...At the conclusion of North Dakota's season, Jost signed a three-year, entry-level contract with the Avalanche on March 29...Made his NHL debut on March 31 vs. St. Louis and went on to appear in each of Colorado's final six games...Scored his first NHL goal on April 6 vs. Minnesota.

2015-16: Was named the British Columbia Hockey League Most Valuable Player (Vern Dye Memorial Trophy) after tallying 104 points (42g/62a) in 48 games for the Penticton Vees...His 62 assists led the BCHL, while his 104 points ranked third...Jost's 2.17 points-per-game average was the highest in the league... Named to the BCHL First All-Star Team...Earned the RBC Canadian Junior Hockey League National Player of the Year honor while also picking up CJHL MVP, Top Forward, Top Prospect and West All-Star Team awards...In addition to leading Penticton in assists, Jost finished second on the Vees in points, goals and game-winning tallies (7)...Added 14 points (6g/8a) in 11 playoff games, finishing third on the club in postseason scoring.

2014-15: Helped Penticton capture the Fred Page Cup as BCHL champions... Recorded 45 points (23g/22a) in 46 games during the regular season and added 14 points—including a team-high 10 goals—in 21 postseason contests...Was named to the BCHL All-Rookie Team.

2013-14: Led the British Columbia Major Midget League with 88 points (44g/44a) in 36 games with the Okanagan Rockets...Helped the Rockets win the league championship...His 44 goals set a new BCMML record and he was named to the BCMML All-Star Team...Earned a bronze medal with Okanagan at the TELUS Cup...Won a silver medal and was named to the All-Star Team with Team British Columbia at the Western Canada Challenge Cup...Also appeared in three games for the Penticton Vees.

**Other:** Moved from his home in St. Albert, Alberta, to attend the Pursuit of Excellence school in Kelowna, B.C., at the age of 13...Recorded 86 points (39g/47a) in 43 games during his first year at the school in 2011-12 before registering 109 points (56g/53a) in his second season in 2012-13...Joined Kyle Turris (No. 3 overall, 2007) as the only top 10 NHL draft picks in BCHL history...Was only the second North Dakota forward ever to be drafted in the top 10 (Jonathan Toews, No. 3 overall, 2006).

#### INTERNATIONAL

Won a silver medal with Canada at the 2019 IIHF World Championship in Slova-kia...Also played for his country at the 2018 IIHF World Championship, tallying six points (4g/2a) in nine games, with his four goals finishing tied for third on the squad...Helped Canada to a silver medal at the 2017 IIHF World Junior Championship in Montreal/Toronto...Captained Team Canada at the 2016 IIHF Under-18 World Championship in North Dakota, where he led the entire tournament in scoring with 15 points (6g/9a) in seven games...His 15 points established a Canadian record at that event, surpassing the previous mark set by Connor McDavid (14)

in 2013...Was selected as the tournament's "Best Forward" and named to the All-Star Team...Was the first player to take part in all four of Hockey Canada's major men's events (World Under-17 Hockey Challenge, World Junior A Challenge, RBC Cup, TELUS Cup)...Helped Canada's Under-18 team capture the gold medal at the 2015 Ivan Hlinka tournament...Also won gold as Canada's captain at the 2015 World Junior A Challenge, where he earned MVP honors after leading the WJAC in points (9) and assists (6)...Played for Canada White at the World Under-17 Hockey Challenge and with Canada West at the 2014 WJAC.

#### **PERSONAL**

Last name is pronounced JOH-st...As part of the Avalanche's Hockey Fights Cancer campaign, Tyson co-hosted a clinic for pediatric cancer patients from Rocky Mountain Children's Health Foundation at Pepsi Center on Oct. 20, 2017...Spent an afternoon at Sunrise Elementary school in Aurora as part of the NHL Future Goals program (Oct. 30, 2018).

STATISTICS	S
------------	---

				REGULA	R SEASON	ı							PL	AYOFFS	;	
SEASON	TEAM	LEAGUE	GP	G	Α	PTS	PIM	+/-	PP	SH	GW	GP	G	Α	PTS	PIM
2013-14	Okanagan	BCMML	36	44	44	88	65	-	-	-	-	7	9	9	18	14
	Penticton	BCHL	3	0	0	0	0	-	-	-	-	-	-	-	-	-
2014-15	Penticton	BCHL	46	23	22	45	16	-	-	-	-	21	10	4	14	6
2015-16	Penticton	BCHL	48	42	62	104	43	-	-	-	-	11	6	8	14	4
2016-17	North Dakota	NCHC	33	16	19	35	44	-	-	-	-	-	-	-	-	-
	Colorado	NHL	6	1	0	1	0	-5	0	0	0	-	-	-	-	-
	Canada	WJC	7	1	3	4	6	-	-	-	-	-	-	-	-	-
2017-18	Colorado	NHL	65	12	10	22	26	-10	5	0	1	6	0	1	1	0
	San Antonio	AHL	5	1	1	2	0	-	-	-	-	-	-	-	-	-
	Canada	WC	9	4	2	6	4	-	-	-	-	-	-	-	-	
2018-19	Colorado	NHL	70	11	15	26	14	-2	4	0	3	12	3	1	4	0
	Colorado	AHL	8	4	1	5	2	-	-	-	-	-	-	-	-	-
	Canada	WC	8	0	2	2	0	-	-	-	-	-	-	-	-	-
2019-20	Colorado	NHL	67	8	15	23	22	+11	1	0	0	12	1	0	1	8
2020-21	Colorado	NHL	54	7	10	17	24	+14	0	0	1	10	2	2	4	4
NHL TOTAL	_S		262	39	50	89	86	+8	10	0	5	40	6	4	10	12

V	<u>S.</u>	N	Н	L

	GP	G	Α	PTS	PIM		GP	G	Α	PTS	PIM		GP	G	Α	PTS	PIM	
Anaheim	16	3	6	9	6	Edmonton	8	1	2	3	4	Pittsburgh	6	0	1	1	2	
Arizona	16	3	5	8	10	Florida	6	1	1	2	0	San Jose	15	5	2	7	0	
Boston	5	2	0	2	0	Los Angeles	16	3	2	5	4	St. Louis	23	0	5	5	8	
Buffalo	6	2	1	3	0	Minnesota	18	5	1	6	10	Tampa Bay	6	3	0	3	4	
Calgary	6	0	1	1	0	Montreal	5	0	0	0	0	Toronto	6	0	1	1	0	
Carolina	5	2	0	2	0	Nashville	7	1	2	3	0	Vancouver	5	1	1	2	0	
Chicago	13	2	2	4	8	New Jersey	6	0	1	1	2	Vegas	13	1	1	2	8	
Colorado	-	-	-	-	-	NY Islanders	4	0	0	0	2	Washington	4	1	2	3	2	
Columbus	5	0	3	3	4	NY Rangers	6	1	2	3	4	Winnipeg	11	2	4	6	4	
Dallas	11	0	2	2	2	Ottawa	4	0	1	1	0							
Dotroit	5	0	-1	- 1	2	Dhiladalahia	5	0	Λ	0	0							



## 91 NAZEM KADRI

CENTER HEIGHT: 6-0 WEIGHT: 192 LBS. SHOOTS: LEFT BORN: OCTOBER 6, 1990 (LONDON, ONTARIO)

TRANSACTIONS: Toronto's first selection (first round, seventh overall) in the 2009 NHL Entry Draft...Acquired by Colorado, along with Calle Rosen and a third-round selection in the 2020 NHL Draft, in exchange for Tyson Barrie, Alexander Kerfoot and a sixth-round pick in the 2020 NHL Draft (Joe Miller), July 1, 2019.

#### **CAREER HIGHS**

**Goals/Game:** 3 (5x), last: Jan. 23, 2019 vs. Washington **Assists/Game:** 3 (3x), last: Dec. 18, 2018 at New Jersey

Points/Game: 5, Feb. 14, 2018 vs. Columbus Point Streak: 9 games, Nov. 6-24, 2017 Goal Streak: 4 games, Feb. 28—March 7, 2013 Assist Streak: 4 games (4x), last: Nov. 7-14, 2019 Shots/Game: 12, Feb. 10, 2019 at NY Rangers Ice Time/Game: 24:03, Jan. 19, 2015 vs. Carolina Plus/Minus: +5, Jan. 23, 2019 vs. Washington Consec. GP: 120 games, Oct. 12, 2016 - Dec. 28, 2017

**Mult. Pt. Games:** 93 total – 2 pts (76), 3 pts (12), 4 pts (4), 5 pts (1)

**Career Shootouts:** 5-25 (20.0%), 4 GDG **Career Penalty Shots:** No attempts

Career OT goals: 4, last: Dec. 29, 2016 at Tampa Bay

#### 2020-21 SEASON

Was the only Avalanche player to appear in all 56 games...Ranked sixth on the team in points with 32 (11g/21a)...Led the Avs in faceoff wins (392) and ranked second in faceoff percentage (52.8%)...Ranked first on the team and fourth in the NHL in penalties drawn (27)...Finished third on the club in shots (170)...On Jan. 28 vs. San Jose, Kadri became the first Avalanche player ever to score 2+ goals with 10+ shots and 10+ faceoff wins in a single game...Won 18 faceoffs (18-12) on March 6 vs. Anaheim, the second most wins of his career (20, Oct. 24, 2015 at Montreal)...Had a season-high four points (2g/2a) on March 16 vs. Anaheim, his fifth career game of four or more points (career best is five)...Notched his 400th NHL point on Jan. 31 at Minnesota. **PLAYOFFS:** Tallied an assist in Game 1 of Colorado's first-round series against the St. Louis Blues...missed the final eight games of the Avs' postseason due to a suspension.

#### **CAREER**

**2019-20:** Finished tied for fourth on the Avalanche with 19 goals despite playing just 51 games...Led Colorado and ranked ninth in the NHL in faceoff percentage (56.8%)...Recorded three points (1g/2a) in the first period on Oct. 14 at Wash-

ington, his most points ever in a single period...Was the first Avalanche player to have three points in the opening period of a game since Nov. 14, 2015 (Mikhail Grigorenko at Montreal)...Notched his 200th career assist on Nov. 1 vs. Dallas... Matched his career high with a four-game assist streak, Nov. 7-14...Missed three games due to a lower body injury, Dec. 5-9...Skated in his 600th NHL game on Jan. 4 at New Jersey...Suffered a lower-body injury on Feb. 9 at Minnesota, forcing him to miss the final 16 games of the regular season... Was placed on IR, Feb. 11 (retroactive to Feb. 9)...Ranked second on the team in goals (19) at the time of his injury. PLAYOFFS: Finished first in the NHL in both game-winning goals (5) and power-play markers (6)...Kadri's five game winners were the second-most in Avalanche postseason history (Joe Sakic, 6, 1996)...His six man advantage tallies were tied for second in franchise history for most in a playoff year (7, Michel Goulet, 1985; 6, Joe Sakic, 1996)...Finished tied for first on the team in goals (9) and ranked third in points (18)...Began the postseason with a five-game point streak (2g/4a) and established new playoff career bests in goals (9), assists (9) and points (18)...Scored the winning goal with 0.1 seconds left in regulation in the Avalanche's 2-1 victory over St. Louis in the round robin on Aug. 2, marking just the second go-ahead goal at 19:59 of the third period in postseason history, joining Jussi Jokinen in Game 4 of the 2009 Conference Quarterfinals vs. New Jersey...Jokinen's goal came with 0.2 left and thus unofficially Kadri's marker is the "latest" regulation winner in playoff history...Scored four power-play goals in Colorado's first-round series vs. Arizona, matching the franchise record for most man-advantage tallies in a playoff series...Set a playoff career high with three points (2g/1a) in Game 4 at Arizona, which included his first playoff multi-goal effort...Both of his goals came on the power play in the first period, tying the franchise playoff record for PPG in a single frame...Notched two goals in Games 3 and 4 vs. Arizona, the sixth player in franchise history to register a multi-goal performance in consecutive playoff games.

#### **CAREER**

**2018-19:** Appeared in 73 games during his 10th season with the Maple Leafs, registering 44 points (16g/28a)...Finished tied for fifth on the team in points and tied for third in power-play tallies (4)...Skated in his 500th NHL game on Oct. 29 vs. Calgary...Matched his career high with three assists on Dec. 18 at New Jersey...Tallied his fifth career hat trick and was a personal-best +5 on Jan. 23 vs. Washington...Recorded a career-high 12 shots on Feb. 10 at NY Rangers, the most by a Maple Leaf since Phil Kessel had 12 on Nov. 23, 2009 vs. NY Islanders. PLAYOFFS: Notched two points (1g/1a) in two postseason contests for Toronto... Was suspended for the remainder of the first round for a cross check during Game 2 at Boston on April 13.

2017-18: Scored 32 goals for the second straight season, matching his career high and finishing third on the team...Kadri and Auston Matthews, who also scored 30+ goals in each of those years, were the first Maple Leafs to record back-to-back 30-goal campaigns since Phil Kessel in 2010-11 and 2011-12... Led Toronto with 12 power-play tallies...Established a new career-long point streak of nine games from Nov. 6-24...Scored his fourth career hat trick and set a career high with five points on Feb. 14 vs. Columbus...Recorded his 300th NHL point with an assist on Feb. 22 vs. NY Islanders...Played in his 400th NHL game on March 25 at Buffalo. PLAYOFFS: Had two points (0g/2a) in four posteason contests...Was suspended three contests (Games 2-4) for boarding in Game 1 of the first round series against Boston on April 12.

**2016-17:** Set a career high with 32 goals, second most on the Leafs, and also established a personal best with 61 points, tied for third on the team...Appeared in all 82 games...Led Toronto with 12 power-play goals, tied for eighth in the league...Scored his 100th NHL goal on Jan. 23 vs. Calgary and notched his 100th NHL assist on Dec. 27 at NY Islanders...Named the NHL's Second Star of the Week for the period ending Feb. 19. PLAYOFFS: Registered two points (1g/1a) in six playoff contests.

**2015-16:** Led the Maple Leafs in points (45), assists (28), power-play points (14), shots-on-goal (260) and penalty minutes (73)...Ranked third on the club in goals (17)...Dressed in his 300th NHL game on Feb. 4 vs. New Jersey.

**2014-15:** Finished fourth on the Leafs in goals (18) and points (39)...Played in his 200th NHL game on Nov. 29 vs. Washington...Tallied his first career shorthanded goal on Dec. 4 vs. New Jersey.

**2013-14:** Ranked third on the Maple Leafs in points (50), which included a career-high 30 assists...Surpassed the 20-goal plateau for the first time in his career, placing him fourth on the team...Was third on the club in power-play goals (7)...Played in his 100th NHL game in the season opener on Oct. 1 at Montreal... Picked up his 100th NHL point with an assist on Jan. 30 vs. Florida.

**2012-13:** Appeared in all 48 games during the shortened NHL season...Ranked second on the Maple Leafs in goals (18-tied), assists (26), points (44) and plus/minus (+15)...Named the NHL's Third Star of the Week for the period ending March 25...Prior to the start of the NHL season, Kadri recorded 26 points (8g/18a) in 27 games for the AHL's Toronto Marlies. PLAYOFFS: Skated in all seven postseason games for the Leafs (1g/3a)...Made his Stanley Cup Playoff debut in Game 1 of the Eastern Conference Quarterfinal at Boston on May 1...Picked up his first postseason point in Game 2 (May 3)...Scored his first career playoff goal and added an assist in Game 7 at Boston on May 13.

**2011-12:** Split the season between the Maple Leafs and AHL's Marlies...Was selected to the Western Conference roster for the 2012 AHL All-Star Classic but did not play in the event...Named AHL Player of the Month for November...Skated in 11 Calder Cup Playoff contests for the Marlies, notching 10 points (3g/7a).

**2010-11:** In his first professional season, Kadri totaled 41 points (17g/24a) in 44 AHL games for the Marlies and 12 points (3g/9a) in 29 contests for the Maple Leafs...Paced the Marlies in goals and ranked second in points...Recorded his first NHL point with an assist on Nov. 16 vs. Nashville and scored his first NHL goal on March 19 vs. Boston.

**2009-10:** Was named to the OHL Second All-Star Team after recording 93 points (35g/58a) and 105 penalty minutes in 56 games for the London Knights...Played one game for the Maple Leafs, making his NHL debut on Feb. 8 vs. San Jose... Finished his major junior career with 258 points (92g/166a) in 242 career OHL contests and added 76 points (27g/49a) in 55 postseason outings.

**Other:** Helped the Kitchener Rangers win the J. Ross Robertson Cup as OHL champions in 2007-08.

#### INTERNATIONAL

Represented Canada at the 2010 IIHF World Junior Championship, registering eight points (3g/5a) in six games to help his country win the silver medal...He tallied three points (0g/3a) in eight games for Team Canada at the 2014 IIHF World Championship.

#### **PERSONAL**

Nazem and his wife, Ashley, have a daughter, Naylah...Resides in the Toronto area during the offseason...Name is pronounced NA-zihm KAH-dree.

<b>^</b>		0.71	~~
SI	<b>4</b> I I	ISTI	1:5

				REGULAF	R SEASON									PLAY0FF	s	
SEASON	TEAM	LEAGUE	GP	G	Α	PTS	PIM	+/-	PP	SH	GW	GP	G	Α	PTS	PIM
2007-08	Kitchener	OHL	68	25	40	65	57	-		-	-	20	9	17	26	26
2008-09	London	OHL	56	25	53	78	31	-	-	-	-	14	9	12	21	22
2009-10	London	OHL	56	35	58	93	105	-	-	-	-	12	9	18	27	26
	Toronto	NHL	1	0	0	0	0	-1	0	0	0	-	-	-	-	-
	Canada	WJC	6	3	5	8	14	-	-	-	-	-	-	-	-	-
2010-11	Toronto	AHL	44	17	24	41	62	-	-	-	-	-	-	-	-	-
	Toronto	NHL	29	3	9	12	8	-3	0	0	0	-	-	-	-	-
2011-12	Toronto	NHL	21	5	2	7	8	+2	1	0	1	. <del>-</del>	-	-		-
0010 10	Toronto	AHL	48	18	22	40	39	-	-	-	-	11	3	7	10	6
2012-13	Toronto	AHL	27	8	18	26	26	-	_	-	-	_	-	-	-	-
	Toronto	NHL	48	18	26	44	23	+15	5	0	1	7	1	3	4	10
2013-14	Toronto	NHL	78	20	30	50	67	-11	7	0	2	-	-	-	-	-
0044.45	Canada	WC	7	0	3	3	4	_	-	-	-	-	-	-	-	-
2014-15	Toronto	NHL	73	18	21	39	28	-7	3	1	1	-	-	-	-	-
2015-16	Toronto	NHL	76	17	28	45	73	-15	4	0	2	-	- 7		-	-
2016-17	Toronto	NHL	82	32	29	61	95	-7	12	0	6	6	1	1	2	8
2017-18	Toronto	NHL	80	32	23	55	42	+2	12	0	3	2	U	2	2	19
2018-19	Toronto	NHL	73 51	16 10	28	44	43	-2 . 7	4	0	5	_	ı	ı	10	19
2019-20	Colorado	NHL	51 56	19	17	36 32	97	+7 -7	4 3	0	3	15 2	9 0	9	18	10
2020-21	Colorado	NHL	56	11	21		34			0					<u> </u>	10
NHL TOTAL	.S		668	191	234	425	518	-27	55	1	25	36	12	17	29	76

V	<u>S.</u>	N	Н	L

	GP	G	Α	PTS	PIM		GP	G	Α	PTS	PIM		GP	G	Α	PTS	PIM	
Anaheim	21	8	9	17	10	Edmonton	14	8	6	14	16	Pittsburgh	25	4	5	9	12	
Arizona	22	5	8	13	15	Florida	30	9	17	26	17	San Jose	20	4	8	12	27	
Boston	34	8	11	19	28	Los Angeles	20	3	9	12	10	St. Louis	24	8	4	12	29	
Buffalo	31	8	9	17	35	Minnesota	24	4	7	11	38	Tampa Bay	30	8	12	20	27	
Calgary	13	4	3	7	2	Montreal	34	9	10	19	24	Toronto	2	0	2	2	2	
Carolina	24	4	8	12	16	Nashvile	14	3	6	9	4	Vancouver	12	2	1	3	26	
Chicago	16	5	1	6	4	New Jersey	26	6	10	16	12	Vegas	13	7	2	9	8	
Colorado	12	3	1	4	6	NY Islanders	22	7	14	21	14	Washington	23	8	9	17	18	
Columbus	19	10	7	17	23	NY Rangers	24	4	7	11	17	Winnipeg	18	9	8	17	16	
Dallas	17	7	9	16	30	Ottawa	32	13	9	22	14							
Detroit	28	7	a	16	12	Philadelphia	2/	6	13	10	6							





GOALTENDER HEIGHT: 6-5 WEIGHT: 215 LBS. CATCHES: LEFT BORN: MAY 5, 1990 (SASKATOON, SASKATCHEWAN)

TRANSACTIONS: Minnesota's fifth selection (sixth round, 160th overall) in the 2009 NHL Draft...Signed by Los Angeles as a free agent, July 1, 2017...Acquired by Arizona in exchange for Tobias Rieder and Scott Wedgewood, Feb. 21, 2018...Acquired by Colorado in exchange for Conor Timmins, Colorado's first-round pick in the 2022 NHL Draft and a conditional third-round pick in the 2024 NHL Draft, July 28, 2021.

#### **CAREER HIGHS**

**Most Saves:** 45, Nov. 15, 2018 vs. Nashville **Win Streak:** 7 games, Feb.16-March 2, 2019

**Streak w/o Reg. Loss:** 9 decisions (2x), last: Jan. 4–Feb. 2, 2019 (6-0-3) **Consec. Games w/o Reg. Loss:** 9 games, Jan. 4–Feb. 2, 2019 (6-0-3)

**Shutout Streak:** 193:58, Jan. 24-Feb. 7, 2018 **Consec. Starts:** 22 games, Feb. 19-April 4, 2019 **Shootouts:** 12-10 record, 71 att, 27 goals (.620)

**Penalty Shots:** 1-2 (50.0%)

#### 2020-21 SEASON

Appeared in a team-high 27 games for Arizona and led the Coyotes in wins (10-11-3), goals-against average (2.56) and shutouts (2-tied)...Made his second straight Opening Night start (third career) on Jan. 14 vs. San Jose...Earned his 100th NHL victory on Feb. 8 at St. Louis...Has a .922 combined save percentage over the last three seasons (since 2018-19), third highest in the NHL behind only Robin Lehner (.923) and Andrei Vasilevskiy (.922)...Following the season, Kuemper represented Canada at the 2021 IIHF World Championship, posting a 5-2 record with a 2.17 goals-against average and a .916 save percentage to backstop his country to the gold medal.

#### **CAREER**

**2019-20:** Ranked fourth in the NHL in goals-against average (2.22) and third in save percentage (.928) while appearing in 29 games for Arizona...Was selected to represent the Pacific Division at the NHL All-Star Game but did not participate due to injury...Posted a 16-11-2 record with two shutouts...Finished tied for seventh in the Vezina Trophy voting...Missed 28 games due to a lower-body injury... Allowed two goals or less for the 12th consecutive game dating back to last year to set a new franchise record on Oct. 17 against Nashville...Picked up a shutout in his 200th NHL game on Nov. 16 vs. Calgary...Signed a two-year contract prior to the start of the season on Oct. 2. PLAYOFFS: Stared all nine postseason games for the Coyotes...Made a league-high 152 saves on 163 shots (.933) in the Stanley Cup Qualifying Round against Nashville...Recorded a playoff career-high 49 saves

in the series-clinching, Game 4 win over the Predators on Aug. 7...Matched that with another 49-save effort (on 51 shots) to win Game 3 of the First Round against Colorado on Aug. 15...20 of his 49 saves that day came in the first period, a new franchise record for saves in a postseason period.

**2018-19:** Set career bests in games played (55), wins (27) and shutouts (5), finishing tied for fifth in the Vezina Trophy voting...Ranked sixth in the NHL in goalsagainst average (2.33) and seventh in save percentage (.925)...Made a regular-season career-high 45 saves on Nov. 15 vs. Nashville...Started 22 consecutive games from Feb. 19—April 4, tied for the second-longest streak in franchise history...Went 227:15 without allowing an even strength goal from March 24—April 2, which was the sixth longest streak in franchise history...Won a career-high seven straight games from Feb. 16—March 2...Named the NHL's Third Star of the Week for the period ending March 31.

**2017-18:** Posted a 2.52 GAA and .920 Sv% in 29 combined appearances for the Kings and Coyotes...Signed by Los Angeles in the offseason, Kuemper went 10-1-3 with a 2.10 goals-against average and .932 save percentage in 19 games (15 starts) with the Kings before being traded to the Coyotes on Feb. 21...Was 2-6-2 with a 3.22 GAA in 10 appearances for Arizona...Posted a career-long shutout streak of 193:58 from Jan. 24—Feb. 7.

2016-17: Went 8-5-3 in 18 games (17 starts) with the Wild.

**2015-16:** Set a Wild record by earning at least one point in each of his first eight starts of the season (4-0-4)... Went on to appear in 21 games for Minnesota.

**2014-15:** Opened the season by shutting out the Avalanche in the first (Oct. 9) and second (Oct. 11) games of the year and recorded shutouts in three of his first four appearances to begin the 2014-15 campaign...Finished 14-12-2 in 31 contests for the Wild...Also played five games for lowa (AHL).

**2013-14:** Split the regular season between Minnesota and Iowa (AHL)...Finished second on Minnesota in games (26) and wins (12). PLAYOFFS: Posted a 3-1-0 record with a 2.03 GAA and .913 Sv% in six games (five starts) for the Wild during the 2014 Stanley Cup Playoffs...With Minnesota trailing 0-2 in the first round series against Colorado, Kuemper got the start in Game 3 and stopped all 22 shots in a 1-0 overtime victory at Xcel Energy Center...It was the first playoff shutout in franchise history...He ended up starting the final five games of the series victory over the Avalanche, including Game 7 at Pepsi Center (no decision).

2012-13: Spent the most of the season with Houston (AHL) but also saw action with Orlando (ECHL) and eventually made his NHL debut with the Wild...Appeared in six regular-season games (three starts) for Minnesota, posting a 1-2-0 record with a 2.08 GAA and .916 Sv%...Made his NHL debut on Feb. 12 at Vancouver, a 2-1 loss...Earned his first NHL win in his second appearance on Feb. 17 vs. Detroit. PLAYOFFS: Appeared in two Stanley Cup Playoff games for the Wild in relief...Made his postseason debut in relief of an injured Josh Harding in Game 4 of the opening round series vs. Chicago on May 7.

**2011-12:** Split his first professional season between the Houston Aeros (AHL) and Ontario Reign (ECHL).

**2010-11:** During his final campaign with Red Deer, Kuemper led the WHL in wins (45), shutouts (13), goals-against average (1.86) and save percentage (.933) en route to winning the Del Wilson Trophy as the WHL's top goaltender and the Four Broncos Trophy as the WHL Player of the Year... Was named to the WHL (East) First All-Star Team and was also the Canadian Hockey League's Goaltender of the Year.

2009-10: Was named to the WHL East Second All-Star Team with Red Deer.

#### INTERNATIONAL

Backstopped Canada to the gold medal at the 2021 IIHF World Championship, posting a 5-2 record with a 2.17 goals-against average and a .916 save percentage... Also competed for his nation at the 2018 IIHF World Championship.

#### **PERSONAL**

Darcy and his wife reside in the Phoenix area.

07		-10	
S	ΙΑΙ	TIS I	HUS

				RE	<b>GULAR S</b>	EASON				PLAYOFFS									
SEASON	CLUB	LGE	GP	W	L	OT	MIN	GA	S0	GAA	Sv%	GP	W	L	MIN	S0	GAA		
2008-09	Red Deer	WHL	55	21	25	8	3,167	156	3	2.96	.898	-	-	-	_	_	-		
2009-10	Red Deer	WHL	61	28	23	4	3,234	147	3	2.73	.908	2	0	2	61	0	5.9		
	Houston	AHL	4	2	1	0	199	8	0	2.41	.886	-	-	-	-	-	-		
2010-11	Red Deer	WHL	62	45	12	5	3685	114	13	1.86	.933	7	4	3	403	0	2.83		
2011-12	Houston	AHL	19	6	6	4	1,070	42	1	2.36	.923	-	-	-	-	-	-		
	Ontario	ECHL	8	7	1	0	484	14	0	1.74		-	-	-	-	-	-		
2012-13	Minnesota	NHL	6	1	2	0	288	10	0	2.08	.916	2	0	0	73	0	3.27		
	Houston	AHL	21	13	8	0	1,210	38	4	1.88	.934	2	1	1	119	1	1.51		
	Orlando	ECHL	3	0	2	1	184	8	0	2.61	.929	-	-	-	-	-	-		
2013-14	Minnesota	NHL	26	12	8	4	1,480	60	2	2.43	.915	6	3	1	325	1	2.03		
	lowa	AHL	17	7	10	0	997	41	1	2.47	.929	-	-	-	-	-	-		
2014-15	Minnesota	NHL	31	14	12	2	1,568	68	3	2.6	.905	1	0	0	23	0	0		
	lowa	AHL	5	2	3	0	279	15	1	3.22	.891	-	-	-	-	-	-		
2015-16	Minnesota	NHL	21	6	7	5	1,063	43	2	2.43	.915	-	-	-	-	-	-		
2016-17	Minnesota	NHL	18	8	5	3	1,053	55	0	3.13	.902	-	-	-	-	-	-		
2017-18	Los Angeles	NHL	19	10	1	3	999	35	3	2.10	.932	-	-	-	-	-	-		
	Arizona	NHL	10	2	6	2	596	32	1	3.22	.899	-	-	-	-	-	-		
	Canada	WC	7	3	2	0	-	-	1	2.48	.867	-	-	-	-	-	-		
2018-19	Arizona	NHL	55	27	20	8	3,251	126	5	2.33	.925	-	-	-	-	-	-		
2019-20	Arizona	NHL	29	16	11	2	1,753	65	2	2.22	.928	9	4	5	502	0	3.47		
	Tucson	AHL	1	-	-	-	-	-	-	2.05	.929	-	-	-	-	-	-		
2020-21	Arizona	NHL	27	10	11	3	1,546	66	2	2.56	.907	-	-	-	-	-	-		
	Canada	WC	8	5	2	1	-	-	0	2.17	.916	-	-	-	-	-	-		
NHL TOTALS		242	106	83	32	13601	560	20	2.47	.917	18	7	6	44	1	913			

MO	B.I	111	ı
V.S	N		ı

	GP	MIN	W-L-0	SO	GAA	SV%		GP	MIN	W-L-0	SO	GAA	SV%		GP	MIN	W-L-0	SO	GAA	SV%
Anaheim	12	686	5-6-0	0	2.62	.908	Edmonton	13	797	8-1-4	1	2.11	.927	Pittsburgh	3	183	0-2-1	0	3.28	.886
Arizona	6	363	4-0-2	2	1.16	.955	Florida	6	341	2-3-0	1	2.46	.919	San Jose	16	894	6-4-4	1	2.89	.903
Boston	5	294	0-5-0	0	2.65	.893	Los Angeles	15	846	5-6-3	2	2.27	.923	St. Louis	13	710	7-4-0	1	2.20	.927
Buffalo	3	128	1-1-0	0	3.28	.885	Minnesota	7	412	2-5-0	1	3.20	.891	Tampa Bay	5	260	2-2-0	0	2.31	.915
Calgary	7	394	4-2-1	2	1.83	.942	Montreal	5	265	2-2-0	0	2.49	.902	Toronto	6	273	3-2-0	1	1.98	.927
Carolina	2	97	0-1-0	0	5.57	.824	Nashville	9	502	5-2-1	1	2.39	.920	Vancouver	16	925	9-5-1	1	2.34	.922
Chicago	8	429	4-2-1	1	2.38	.918	New Jersey	6	346	0-4-2	0	2.25	.917	Vegas	12	717	4-4-3	0	2.26	.932
Colorado	9	475	4-1-2	3	1.64	.938	NY Islanders	7	366	1-4-1	0	3.11	.893	Washington	2	119	1-1-0	0	2.02	.939
Columbus	6	360	2-3-1	0	2.17	.932	NY Rangers	5	300	4-1-0	1	2.40	.906	Winnipeg	8	381	5-1-0	0	3.15	.910
Dallas	15	876	8-4-3	1	2.95	.913	Ottawa	5	309	4-1-0	0	2.14	.933							
Detroit	5	258	2-2-1	0	2.56	.904	Philadelphia	5	298	2-2-1	0	3.22	.901							



# GABRIEL LANDESKOG

LEFT WING HEIGHT: 6-1 WEIGHT: 215 LBS. SHOOTS: LEFT BORN: NOVEMBER 23, 1992 (STOCKHOLM, SWEDEN)

TRANSACTIONS: Colorado's first selection (first round, second overall) in the 2011 NHL Entry Draft

#### **CAREER HIGHS**

Goals/Game: 3 (3x), last: Oct. 18, 2018 at New Jersey Assists/Game: 3 (4x), last: March 3, 2021 at San Jose Points/Game: 5, Dec. 16, 2017 vs. Tampa Bay Point Streak: 9 games, Jan. 24–Feb. 8, 2014 Goal Streak: 5 games, Feb. 12-20, 2015 Assist Streak: 7 games, March 14-25, 2021 Shots/Game: 12, Jan. 9, 2019 at Calgary

Ice Time/Game: 26:31, January 9, 2019 at Calgary Plus/Minus: +4 (2x), last: March 15, 2018 at St. Louis Consec. GP: 178 games, Oct. 8, 2013 — Nov. 12, 2015

**Multi Point Games:** 114 total – 2 pts (88), 3 pts (22), 4 pts (3), 5 pts (1)

Career Shootouts: 5-18 (27.8%), 4 GDG Career Penalty Shots: 1-2 (50%)

Career OT goals: 6, last: March 10, 2021 vs. Arizona

#### 2020-21 SEASON

Captained the Avalanche to the Presidents' Trophy and Honda West Division championship in his 10th NHL season and ninth as team captain...Finished second on the club in goals (20-tied) and third in points (52)...It marked his eighth career 20-goal season, third most by an Avalanche player since the franchise relocated behind Milan Hejduk and Joe Sakic (both 11)...Led the club and tied for third in the NHL with eight game-winning goals... Also paced the team in hits (81), power-play goals (9-tied) and faceoff percentage (56.6)...His 56.6 faceoff percentage ranked 10th in the NHL and was the highest of any winger in 2020-21...Scored his 200th NHL goal on Jan. 15 vs. St. Louis, becoming the seventh player in franchise history and fourth in Avalanche history to do so...He joined Nikita Kucherov as the only players from the 2011 Draft to surpass 200 goals...Missed two games, Feb. 14-16 (COVID protocol related absence)...Finished second in the NHL with 24 points (10g/14a) in 17 games during the month of March, his career high for a single month...Scored his 203rd career goal on March 1 at San Jose, passing Peter Forsberg (202) for third most in an Avalanche sweater, and later tallied his 218th goal on May 12 vs. Los Angeles, passing Forsberg (217) for sixth place in Colorado/Quebec franchise history...Tallied his second OT winner of the season and sixth career on March 10 vs. Arizona... Had a career-high seven-game assist streak, March 14-25... Dressed in his 660th career game on March 20 vs. Minnesota, passing Cody McLeod (659)

for the fourth-most appearances in a Colorado sweater...Recorded his 500th NHL point on April 11 at Anaheim, becoming the eighth player in franchise history and fifth since the team relocated to reach 500 points...Was only the second player from the 2011 Draft (Kucherov) and the 29th Swedish player in NHL history to hit the mark. **PLAYOFFS:** Recorded 13 points (4g/9a) in 10 postseason contests, equaling his career best in points (2019-20) and goals (2017-18)...His 1.30 points-pergame were tied for second (Mikko Rantanen) on the team...Led the team in hits (32)...Ranked first on the team in faceoff wins (72) and faceoff win percentage (60%)...Registered three points in Game 1 of Colorado's first-round series vs. St. Louis, matching his career best (also: Round 1, Game 3 vs. Nashville, April 16, 2018)...He also had a Gordie Howe hat trick, the first Avalanche player with one in a playoff game since Mike Ricci on April 16, 1997 vs. Chicago (Game 1 of WCQF) at McNichols Arena...Has totaled 45 points (16g/29a) in 49 career postseason contests, ranked 16th in franchise history in playoff points, tied for 16th in both goals and assists.

#### **CAREER**

2019-20: Completed his ninth NHL season and eighth as the Avalanche's captain...Second-longest serving captain in franchise history behind Joe Sakic (17 seasons overall, 16 consecutive)...Finished second on the team in goals (21)... Ranked fourth on the team in points (44) and fifth in assists (23)...Finished third on the club in game-winning goals (4-tied) and power-play tallies (6)... Was second on Colorado in faceoff percentage (56.4), although he did not have enough draws to qualify among the league leaders... Missed 16 games due to a lower-body injury, Oct. 30-Dec. 4...Placed on IR, Oct. 29 (retroactive to Oct. 26) and activated on Dec. 5... Appeared in his 600th NHL game on Dec. 23 at Vegas, becoming the 10th player in franchise history and fifth in Avalanche history to reach 600...Passed Steven Finn (605) for sole possession of ninth place on the franchise's games played list on Jan. 6 at NY Islanders...NHL's Second Star of the Week for March 2-8 after leading all skaters with nine points (3g/6a) in four games...Ended the season with 198 career goals, two shy of becoming the seventh player in franchise history and fourth in Avalanche history to reach 200 career goals...Sakic (391), Hejduk (375) and Peter Forsberg (202) are the only players to do so since the team relocated to Denver. PLAYOFFS: Finished the postseason with 13 points (2g/11a) in 14 games, setting new career highs in playoff points and assists...Tied for third on the team in assists...Paced the club with 54 hits and recorded a playoff career-high 12 hits in Game 3 of Colorado's second-round series at Dallas (Aug. 26), the most by an Avalanche forward in the playoffs since the stat began tracking in 2005-06...Registered a point in five consecutive games from Aug. 17-26, the longest playoff point streak of his career... Missed Game 7 vs. Dallas due to injury.

2018-19: Set career highs in points (75), goals (34) and assists (41)...Became only the second left wing in Avalanche history to reach the 30-goal mark, joining Valeri Kamensky (38) in 1995-96...Led the team and finished tied for second in the NHL with nine game-winning goals...Ranked first in the league with 20 third-period goals, a single-season Avalanche record...Finished second on the club in goals and was third in points, power-play tallies (10) and plus/minus rating (+17)...His 34 goals tied for eighth among NHL left wingers and his 75 points ranked 10th...Captained the Avalanche to its second straight playoff appearance, the first Colorado team to make back-to-back trips to the postseason in 13 years...Won 52.0% of his faceoffs (361-of-694)...Participated in his first NHL All-Star Game on Jan. 26 in San Jose and finished tied for first on the Central Division with seven points (4g/3a) in the two contests...Set an Avalanche record for goals in the month of October with 10...Led the NHL with four game-winning goals in October, tying the Avalanche record for a single month...He and Mikko Rantanen set a club record for the highest plus/minus rating (+14) in the month of October, the highest by a Colorado player in any month since Rob Blake (+14) in March 2006...Picked up his 200th NHL assist on Oct. 13 vs. Calgary...Tallied his third career hat trick on Oct. 18 at New Jersey, the first hat trick by an Avalanche player on the road since Dec. 28, 2015 (Nathan MacKinnon at San Jose)...Is one of only six players since the Avalanche relocated to tally three career hat tricks, joining Joe Sakic (10), Peter Forsberg (7), Milan Hejduk (5), Kamensky (5) and Claude Lemieux (3)...Was named the NHL's First Star of the Week for Oct. 15-21...Won 10-of-11 faceoffs (90.9%) on Jan. 8 at Winnipeg, the best percentage by an Avs player (min 10 att) since John Mitchell won 92.3% (12/13) on March 11, 2017 vs. Ottawa...Set a single-game franchise record with 12 shots on Jan. 9 at Calgary...Ranked first on the club with 11 points (4g/7a) in February...Tallied his 400th career point with an assist on Feb. 18 against Vegas, joining Nikita Kucherov as the only members of the 2011 NHL Draft to reach 400 points... Missed nine games (March 9-27) due to an upper-body injury he suffered on March 7 at Dallas...Returned from injury and tallied five points (1g/4a) in his first three games back to help the Avs clinch a playoff spot. PLAYOFFS: Finished tied for third on the Avalanche in playoff scoring with eight points (3g/5a) in 12 games...Ranked second on the club in hits (35) and led Colorado in takeaways (11)...Scored his first career playoff overtime goal in Game 6 of the second-round series vs. San Jose (May 6)...He became the fifth different player in franchise history to score an OT goal in an elimination contest and the first since Joe Sakic in Game 5 of the 2004 Western Conference Semifinal at San Jose.

2017-18: Captained the Avalanche to a 47-point turnaround, tied for the fourth highest in NHL history, and a berth in the Stanley Cup Playoffs...Finished second on the club in plus/minus rating (+16) and ranked third in goals (25), points (62) and power-play tallies (8)...Led the Avs in takeaways (54) and ranked second in hits (149)...Recorded the first two hat tricks of his career, the first Avs player to have two in one season since Milan Hejduk in 2006-07...Tallied his first career hat trick on Nov. 16 vs. Washington...His first goal that night came 17 seconds into the first period, the fastest goal to begin a game by an Avs player since Feb. 15, 2009 (0:16, lan Laperriere at Detroit), while his second tally was the first penalty-shot goal of his career...Served a four-game suspension, Nov. 29 to Dec. 5, for cross checking on Nov. 25 vs. Calgary...Recorded a career-high five points, including his second hat trick of the season, and picked up his 300th NHL point on Dec. 16 against Tampa Bay...Notched four of his five points in the third period that night, becoming only the second player in Avalanche history to record four points in a single period (Peter Forsberg had five in the third period

on March 3, 1999 at Florida)...Landeskog's effort marked only the second time that an Avs player tallied five points or more while recording a point on every one of the team's goals (Alex Tanguay had two goals and three assists in a 5-5 tie versus the Canucks on March 3, 2004)...Landeskog was the first Colorado player to have two hat tricks in a span of 31 days or less since Joe Sakic in 1999-2000 (March 7-23)...Scored a pair of power-play goals 109 seconds apart in the second period on Dec. 31 vs. Islanders, the fastest two PPG by a Colorado player since Jan. 17, 2006 (Hejduk, 0:34 vs. Toronto)...Was a career-best +4 on March 2 vs. Minnesota and again on March 15 at St. Louis... Appeared in his 500th NHL game on March 26 at Vegas, becoming the first player from the 2011 draft class to reach 500 contests...Also became just the fifth draft pick in Avalanche history (since 1995-96) to play 500 contests with Colorado, joining Alex Tanguay (598), Matt Duchene (586), Paul Stastny (538) and John-Michael Liles (523)... Had three points (1g/2a) and a career-high 10 hits in the playoff-clinching victory over St. Louis in the season finale on April 7 at Pepsi Center. PLAYOFFS: Led the Avalanche in points (7) and goals (4) during the playoffs...Scored a goal in four straight games, April 14-20, the first Avalanche player to post a four-game goal streak during the playoffs since 2001, when Joe Sakic scored in the last two games of the Western Conference Final and the first two dates of the Stanley Cup Final (May 18-29, 2001)...Set a playoff career high with three points (1g/2a) in Game 3 vs. Nashville on April 16... Netted the tying goal with 4:11 left in regulation in Colorado's Game 5 victory at Nashville on April 20.

**2016-17:** Finished tied for second on the Avalanche in goals (18) and led the team in power-play goals (5)...Led the Avs in takeaways (65)...Scored twice, including his fourth career overtime winner, on Oct. 17 at Pittsburgh...Missed 10 games due to a lower-body injury, Nov 17 to Dec. 8...Was placed on IR, Nov. 30

STATISTI	CS																		
						REGULAF	R SEASO	N									PLAY0	FFS	
SEASON	TEAN	Л	L	EAGUE	GP	G	Α	PTS		PIM	+/-	PP	SH	GW	GP	G	Α	PTS	PIM
2008-09	Djurg	arden U18	S	we-U18	8	5	7	12		41	-	-	-	-	2	0	0	0	0
		arden Jr.		Swe-Jr.	31	7	14	21		63	-	-	-	-	6	1	0	1	8
	Djurg		(	Sweden	3	0	1	1		2	-	-	-	-	-	-	-	-	-
2009-10	Kitche			OHL	61	24	22	46		51	-	-	-	-	20	8	15	23	18
2010-11	Kitche			OHL	53	36	30	66		61	-	-	-	-	7	6	4	10	4
	Swed			WJC	1	1	1	2		0	-	-	-		-	-	-	-	-
2011-12	Colo			NHL	82	22	30	52		51	+20	6	0	5	-	-	-	-	-
0010 10	Swed			WC	8	1	4	5		6	-	-	-	-	-	-	-	-	-
2012-13		ardens	,	Sweden	17	6	8	14		32	-	-	-	_	-	-	-	-	-
	Color			NHL	<b>36</b>	9	8	17		22	-4	0	3	1	-	-	-	-	-
2013-14	Swed Color			WC NHL	10 <b>81</b>	3 <b>26</b>	1 <b>39</b>	4 <b>65</b>		18 <b>71</b>	+21	5	0	4	7	3	1	4	- 0
2013-14	Swed				6	<b>20</b>	<b>39</b>	<b>00</b>		4	+21	<b>5</b>	U	4	,	3		4	8
2014-15	Color		C	Olympics NHL	<b>82</b>	<b>23</b>	36	59		<b>79</b>	<b>-2</b>	8	0	2	-	-	-	-	-
2014-15	Colo			NHL	75	20 20	33	53		69	-2 -5	4	1	2	-	-	-	-	-
2015-10	Colo			NHL	73 72	18	15	33		62	-3 -25	5	i	2			_		_
2010-17	Swed			W-Cup	4	1	0	1		2	-23			-	_	_	_	-	-
	Swed			WC	10	2	3	5		2	_	_	_	_	_	_	_	_	_
2017-18	Colo			NHL	78	25	37	62		37	+16	8	0	1	6	4	3	7	8
2018-19	Colo			NHL	73	34	41	75		51	+17	10	Õ	9	12	3	5	8	10
	Swed			WC	5	2	5	7		0	-	-	-	-	-	-	-	-	-
2019-20	Color			NHL	54	21	23	44		47	-2	6	0	4	14	2	11	13	12
2020-21	Color	rado		NHL	54	20	32	52		34	+14	9	0	8	10	4	9	13	9
NHL TOTA	LS				687	218	294	512		523	+50	61	5	38	49	16	29	45	47
														'					
VS. NHL																			
	GP	G	Α	PTS	PIM			GP	G	Α	PTS	PIM			GP	G	Α	PTS	PIM
Anaheim	34	11	17	28	24	Edm	nonton	25	5	14	19	10		Pittsburgh	15	7	8	15	6
Arizona	33	13	12	25	27	Flori		14	5	4	9	12		San Jose	35	8	20	28	24
Boston	14	4	4	8	25		Angeles	36	9	15	24	12		St. Louis	46	7	22	29	38
Buffalo	13	7	6	13	12		nesota	47	18	19	37	52		Tampa Bay	15	5	10	15	12
Calgary	28	6	15	21	20		ntreal	13	3	6	9	10		Toronto	12	2	3	5	6
Carolina	14	6	5	11	8		hville	30	12	4	16	30		Vancouver	26	9	8	17	14
Chicago	35	11	16	27	21		/ Jersey	14	4	5	9	6		Vegas	13	2	2	4	4
Colorado	-	-	-	-	-		slanders		7	4	11	16		Washington	15	5	11	16	10
Columbus	18	8	4	12	23		Rangers	15	7	5	12	20		Winnipeg	30	9	12	21	27
Dallas	31	14	14	28	17	Otta		15	5	10	15	11		. 5					
Detroit	21	6	12	18	6	Phila	adelphia	15	3	7	10	20							



(retroactive to Nov. 15) and activated on Dec. 10... Appeared in his 400th NHL game on Feb. 14 at New Jersey.

2015-16: Finished second on the Avalanche with 53 points (20g/33a) in 75 games...Scored a goal in each of his first three games, his longest streak to open a season...Recorded his first career four-point game (2g/2a) on Oct. 10 vs. Dallas, the first Avalanche player to tally four points in a game since Paul Stastny on Dec. 16, 2013 vs. Dallas...Recorded his 200th NHL point on Oct. 27 at Florida... Served a two-game suspension, Nov. 14-17, for an "illegal check to the head" on Nov. 12 at Boston...Suspension snapped a streak of 178 consecutive games... Appeared in his 300th NHL game on his 23rd birthday, Nov. 23 at Winnipeg... Missed two games due to a back injury, Dec. 9-12...Scored his third career OT goal on Jan. 6 vs. St. Louis...Recorded two assists in the NHL Stadium Series outdoor game on Feb. 27 vs. Detroit at Coors Field...Served a three-game suspension from March 12-18 for cross checking on March 9 vs. Anaheim...Tallied his 100th NHL goal on April 1 vs. Washington.

**2014-15:** Shared the team scoring lead with 59 points (23g/36a) while appearing in all 82 games...Also led the club in shots (214), power-play goals (8-tied) and PP points (17)...Finished second on the Avs in goals (23), third in assists (36) and fourth in hits (169)...Was one of four NHL players with at least 59 points and 165 hits, joining Alex Ovechkin, Nick Foligno and Andrew Ladd...Set a career high with 79 penalty minutes, second on the club...Finished the season with 28 points (13g/15a) in his final 28 contests...Appeared in his 200th NHL game on Opening Night at Minnesota on Oct. 9...Had a career-high five-game goal streak from Feb. 12-20, the first Avalanche player to score in five straight games since Milan Hejduk from March 4-14, 2007.

**2013-14:** Set career highs and finished second on the Avalanche in points (65), goals (26) and assists (39-tied)...Spent his second season as team captain and helped lead the Avs to a record-tying 52 wins and the franchise's first division

title since 2002-03...Led the club with a +21 plus/minus rating, the highest by an Avalanche player since Paul Stastny was +22 in 2007-08... Was the first Colorado player to score 25 or more goals with a plus/minus of +20 or better since Alex Tanguay in 2003-04...Finished second on the team in hits (176)...Led the team in both even-strength points (55) and even-strength goals (21-tied)... Ranked first on the squad in road scoring with 36 points (15g/21a) in 41 away games...Missed his only game of the season on Oct. 4 vs. Nashville (leg)... Had a career-high nine-game point streak from Jan. 24 to Feb. 8...Also had an eight-game point streak from Dec. 23 to Jan. 8, making him the first Avs player to have two point streaks of at least eight games in the same season since Andrew Brunette in 2006-07...Recorded his 100th NHL point on Jan. 6 vs. Calgary... Tied for the league lead with 10 points (5g/5a) in seven games during the month of February...Scored the tying goal with 4:57 remaining in regulation and potted the game-winner with 32.2 seconds left in overtime on April 1 at Columbus... Became the first player in Avalanche/Nordiques history to score the tying goal in the final five minutes of regulation and then win the game in overtime. PLAYOFFS: Appeared in all seven postseason games, tallying three goals and one assist... His three goals tied him for second on the club...Scored a goal in his Stanley Cup Playoff debut on April 17 vs. Minnesota (Game 1)...Scored twice in the Avalanche's Game 2 victory against the Wild on April 19...At 21 years, 147 days, he became the youngest Avalanche player to score two goals in a postseason game (Alex Tanguay was 21 years, 200 days when he scored twice in Game 7 of the 2001 Stanley Cup Final).

**2012-13:** Named captain of the Avalanche prior to the season on Sept. 4, becoming the youngest captain in NHL history at the time (19 years, 286 days)...Was 11 days younger than Sidney Crosby, who was named captain of the Pittsburgh Penguins at 19 years, 297 days on May 31, 2007...Became just the fourth captain in Avalanche history, joining Joe Sakic, Adam Foote and Milan Hejduk...Is the 11th captain in the history of the Avalanche/Nordiques franchise and only the third European-born, following Hejduk and Peter Stastny...Led Colorado with three

short-handed goals, the most by an Avs player since 2006-07 (Brad Richardson 3)...Landeskog's three short-handed goals tied him for second in the NHL, just one behind Ilya Kovalchuk...Missed 11 games due to injury (head/leg) suffered on Jan. 26 at San Jose...Was placed on IR, Feb. 1 (retro to Jan. 26) and activated on Feb. 22...Tallied a short-handed goal in back-to-back games, March 18-20, the first Avalanche player to score a SHG in consecutive games since Sakic did it from Feb 23-25, 2001...Appeared in his 100th NHL game on March 20 vs. Dallas... Sat out on March 23 at Dallas (torso).

2011-12: Won the Calder Memorial Trophy as the NHL's rookie of the year... Joined Chris Drury (1998-99) as the only players in Avalanche history to win the Calder Trophy and was the fourth player in franchise history to claim the award... Became the third Swedish-born player to win the Calder, following Peter Forsberg (1994-95 with Quebec) and Daniel Alfredsson (1995-96 with Ottawa)...Named to the NHL All-Rookie Team...Finished tied for first among rookies with 52 points (22g/30a) while appearing in all 82 games... Was awarded the rookie scoring title in a tie-breaker over Ryan Nugent-Hopkins (18g/34a) on the basis of more goals...Ranked second among league rookies in goals and was third in assists. making him the only player to finish among the top three rookies in all three categories...Led all first-year players in shots (270) and takeaways (58), while ranking second in plus/minus (+20), game-winning goals (5), power-play goals (6-tied) and hits (219)... Was the second NHL rookie to ever surpass 20 goals and 200 hits in a season, joining Dion Phaneuf with Calgary in 2005-06...Led the Avalanche in games, goals, plus/minus, shots, hits and GWG (tied)...Was the only NHL rookie to lead his respective club in goals...Became the youngest player in franchise history to lead the team in goal scoring, surpassing the previous mark held by Owen Nolan, who was 20 years, 63 days in 1991-92...Landeskog's 270 shots were a franchise rookie record and the second-highest total by a rookie left wing in NHL history (Alex Ovechkin 425 in 2005-06)...Became the first Swedish-born teenager in NHL history to reach either the 20-goal or 50-point milestone...Led all freshmen in road goals (16) and road points (29)...His 219 hits led all rookie forwards, as did his average ice time of 18:36...Made his NHL debut as an 18-year-old in the season opener on Oct. 8 vs. Detroit...Became the youngest Swedish-born player in league history to score a goal when he potted his first career tally on Oct. 12 at Columbus...Represented the Avalanche at the 2012 NHL All-Star Weekend in Ottawa, participating in the All-Star Skills Competition...Was named the NHL's Rookie of the Month for February after leading all first-year players with 13 points (7g/6a) in 12 games...Set a franchise rookie record with nine shots on Feb. 4 vs. Vancouver and equaled that on Feb. 19 at Winnipeg...Compiled a six-game point streak (5g/5a) from Feb. 17-27, the longest streak by an Avalanche player in 2011-12...Recorded his first NHL fight on March 1 vs. Columbus (Jack Johnson)...Scored his first career overtime goal on March 12 vs. Anaheim, becoming the youngest Colorado/Quebec player to score an OT goal (19 years, 110 days).

**2010-11:** Captained the Kitchener Rangers (OHL) in 2010-11, becoming the first European captain in the 48-year history of the Rangers franchise...Was named captain at the age of 17 on Oct. 24, 2010, becoming the youngest player in 30 years to be named captain of the Rangers...Despite an ankle injury shortening his season to 53 games, Gabriel led Kitchener with 36 goals and finished third on the team with 66 points...Suffered the injury during the 2011 IIHF World Junior Championship...Shared the team lead with six goals and ranked second with 10 points in seven games during the OHL playoffs...Was rated by NHL Central Scouting as the No. 2 overall North American skater entering the 2011 Entry Draft...He was the top-ranked skater at the mid-term rankings.

**2009-10:** Named to the OHL All-Rookie Team after tallying 46 points (24g/22a) in 61 games with Kitchener...Ranked third among league rookies in both goals and points...Finished third on the club with 23 points (8g/15a) in 20 playoff games.

**2008-09:** Debuted in the Swedish Elite League at 16 years and 90 days, making him the youngest player in Djurgarden's history.

# INTERNATIONAL

Has represented Sweden at the 2014 Olympics, the 2016 World Cup of Hockey, four IIHF World Championships (2012, 2013, 2017, 2019), the 2011 IIHF World Junior Championship and the 2009 IIHF U18 World Championship...Won a gold medal with Sweden at the 2017 IIHF World Championship in Germany/France... Recorded five points (2g/3a) with a +7 plus/minus rating in 10 games at the tournament...Helped his country to the silver medal at the 2014 Olympic Winter Games in Sochi, Russia as the youngest member of the Swedish Olympic Team (21 years old)...Helped Sweden capture the gold medal at the 2013 IIHF World Championship in Stockholm and Helsinki...Served as an alternate captain for Team Sweden at the 2012 IIHF World Championship...Was also an alternate captain at the 2011 IIHF World Junior Championship in Buffalo, but only played one game before being sidelined with a high ankle sprain...Competed for Sweden at the 2009 IIHF World Under-18 Championship, finishing second on the team with four goals in six games...Was also selected to play in the 2009 Under-20 Four Nations Tournament in Finland...Wore the 'C' as captain for Sweden's under-16, under-17 and under-18 teams.

# **PERSONAL**

Landeskog and his wife, Melissa, have a daughter, Linnea, and a son, Lucas... His dad, Tony, was a defenseman in the Swedish Elite League for Hammarby (1977-85)...Nickname is "Landy"...Has a twin sister...Colorado's nominee for the King Clancy Memorial Trophy in each of the last six seasons (leadership and humanitarian contribution)...Serves as a group ambassador for "Friends," a global anti-bullying effort based in Stockholm, Sweden...Founded in 1997, "Friends" has worked to provide pre-schools, schools and sports clubs with resources to combat bullying...Landeskog purchases suites to Avalanche home games which are donated to different charities on behalf of "Friends"...Became the face of unique initiative when he participated in the You Can Play Project, which featured a video of Landeskog that the Colorado High School Activities Association used as the kickoff for a statewide effort that puts diversity and inclusion messaging in every locker room and student activity in Colorado...Participated in UCHealth's 2018 #HealthySwings Home Run Derby at Coors Field on May 11, 2018 to benefit Gold Crown, a nonprofit youth organization...Landeskog joined the NHL and Avalanche in hosting a sled hockey exhibition match between the Warrior Avs (composed of military veterans) and the 2015 National Champion Colorado Avalanche sled hockey team at Coors Field one day after the Stadium Series on Feb. 28, 2016... Earlier in that month, Gabe joined 15 Colorado Sled Hockey Team members, ages 5-16, for a practice at The Ice Ranch on Feb. 8, 2016...On Dec. 10, 2014, Gabe was the guest speaker at a children's naturalization ceremony at the U.S. Citizenship and Immigration Services in Centennial, Cololorado... He congratulated the kids on becoming U.S. citizens and spoke to them about working hard and believing in yourself no matter where you are from...During Thanksgiving Week in 2013, Landeskog helped serve Thanksgiving meals at the Denver Rescue Mission-The Crossing, while also joining the Avalanche in donating street hockey equipment to the shelter...Developed "#Landeskoging" T-shirts following the 2011-12 season in which proceeds of every shirt sold were donated to the Children's Hospital Colorado Foundation...Joined with CCM to raise money and donate equipment to the Foothills Hockey Association in Colorado...Participates in the Icebreakers charity hockey games in Sweden.



# 56 KURTIS MacDERMID

DEFENSEMAN HEIGHT: 6-5 WEIGHT: 233 LBS. SHOOTS: LEFT BORN: MARCH 25, 1994 (SAUBLE BEACH, ONTARIO)

TRANSACTIONS: Signed by the Kings as an unrestricted free agent on Sept. 12, 2012...Selected by the Seattle Kraken in the 2021 Expansion Draft...Acquired by Colorado in exchange for a fourth-round selection in the 2023 NHL Draft, July 27, 2021.

# **CAREER HIGHS**

**Goals/Game:** 1 (6x), last: March 14, 2021 at Colorado **Assists/Game:** 2, Nov. 30, 2017 at Washington **Points/Game:** 2 (2x), last: Feb. 12, 2020 vs. Calgary

Point Streak: None Goal Streak: None Assist Streak: None

Shots/Game: 4 (2x), last: Jan. 29, 2020 vs. Tampa Bay Ice Time/Game: 17:56, March 1, 2020 at Vegas Plus/Minus: +3, Feb. 12, 2020 vs. Calgary Consec. GP: 10, Feb. 20-March 11, 2020 Multi Point Games: 2 total – 2 pts (2) Career Shootouts: No attempts

Career Penalty Shots: No attempts

Career OT goals: None

# 2020-21 SEASON

Recorded four points (2g/2a) in 28 games with Los Angeles, finishing tied for third among Kings defensemen in goals...Led all Los Angeles blueliners with an average of 7.38 hits per 60 minutes.

# **CAREER**

**2019-20:** Set career highs in games played (45), goals (3), assists (5) and points (8) with the Kings ... Tied his single-game career high with two points and recorded his first Gordie Howe Hat Trick on Feb. 12 vs. Calgary.

**2018-19:** Spent most of the year with Ontario (AHL) but also saw action in 11 games for the Kings (0g/1a)...Dressed in 48 games for the Reign, totaling 15 points (5g/10a) with a team-high 147 penalty minutes...His 147 PIM finished third in the AHL...Ranked second on Ontario with a +8 plus/minus rating.

**2017-18:** Spent the first half of the year with Los Angeles before playing the second half with the Ontario Reign (AHL)...Skated in 34 games for the Kings, tallying four points (1g/3a) and 57 penalty minutes...Made his NHL debut in the season opener on Oct. 5 vs. Philadelphia...Scored his first NHL goal (also his first point) on Oct. 26 at Montreal (Carey Price)...Had six points and 78 PIM in 32 games with Ontario.

**2016-17:** Led Ontario in plus/minus rating (+11) and penalty minutes (135) during his second season in the AHL...Added 20 points (6g/14a).

**2015-16:** In his first professional season, MacDermid led the Ontario Reign in plus/minus rating (+24) and penalty minutes (121)...Finished sixth among AHL rookies in plus/minus and was fifth in PIM...Went on to dress in 13 Calder Cup Playoff contests (2g/1a).

**2011-12 to 2014-15:** Appeared in 201 career contests in the Ontario Hockey League from 2011-15, recording 70 points (16g/54a) for the Owen Sound Attack and Erie Otters...Added 11 points (0g/11a) in 36 OHL postseason games...Led the OHL with 165 penalty minutes between Owen Sound and Erie in 2013-14.

### PERSONAL

Kurtis' father, Paul MacDermid, played 14 years in the NHL, including his final two seasons with the Quebec Nordiques (1993-95)...Paul finished with 116 goals and 258 points in 690 career NHL games.

# **STATISTICS**

				REGI	ULAR SEA	SON							P	LAYOFF	S	
SEASON	TEAM	LEAGUE	GP	G	Α	PTS	PIM	+/-	PP	SH	GW	GP	G	Α	PTS	PIM
2010-11	Owen Sound	OHL	51	6	16	22	124	-	2	1	0	-	-	-	-	-
2011-12	Owen Sound	OHL	20	3	6	9	80	-	2	0	1	-	-	-	-	-
	Owen Sound	OHL	9	0	2	2	7	0	0	0	0	-	-	-	-	-
2012-13	Owen Sound	OHL	65	1	7	8	110	7	0	0	0	12	0	3	3	11
2013-14	Owen Sound	OHL	38	5	12	17	90	2	2	0	2	-	-	-	-	-
	Erie	OHL	28	2	1	3	75	21	0	0	0	12	0	3	3	29
2014-15	Erie	OHL	61	8	32	40	129	20	5	0	0	12	0	5	5	23
2015-16	Ontario	AHL	56	4	12	16	121	24	0	0	0	13	2	1	3	12
2016-17	Ontario	AHL	58	6	14	20	135	11	1	0	3	5	0	0	0	4
2017-18	Los Angeles	NHL	34	1	3	4	57	-4	0	0	0	-	_	_	_	-
	Ontario	AHL	32	1	5	6	78	8	0	1	0	4	0	0	0	0
2018-19	Ontario	AHL	48	5	10	15	147	8	1	0	2	-	_	_	_	_
	Los Angeles	NHL	11	0	1	1	11	-1	0	0	0	-	-	-	-	-
2019-20	Los Angeles	NHL	45	3	5	8	47	-9	0	0	0	-	-	-	-	-
2020-21	Los Angeles	NHL	28	2	2	4	36	-14	Ō	Ō	Ō	-	-	-	-	-
NHL TOTA	LS		118	6	11	17	151	-28	0	0	0		-	-	-	

VS. NHL																	
	GP	G	Α	PTS	PIM		GP	G	Α	PTS	PIM		GP	G	Α	PTS	PIM
Anaheim	13	1	0	1	44	Edmonton	2	0	0	0	2	Pittsburgh	2	0	0	0	0
Arizona	3	0	0	0	4	Florida	3	0	1	1	5	San Jose	13	0	0	0	18
Boston	3	0	0	0	2	Los Angeles	-	-	-	-	-	St. Louis	7	0	0	1	4
Buffalo	-	-	-	-	-	Minnesota	7	1	2	3	12	Tampa Bay	2	0	0	0	2
Calgary	8	1	1	2	16	Montreal	1	1	0	1	0	Toronto	3	0	0	0	0
Carolina	1	0	0	0	0	Nashville	2	0	0	0	9	Vancouver	4	0	1	1	2
Chicago	4	0	1	1	0	New Jersey	2	0	1	1	4	Vegas	10	0	0	0	8
Colorado	7	1	0	1	0	NY Islanders	2	0	0	0	0	Washington	3	0	2	2	2
Columbus	1	0	0	0	2	NY Rangers	3	0	0	0	5	Winnipeg	3	1	0	1	4
Dallas	1	0	0	0	2	Ottawa	4	0	0	0	2						
Detroit	1	0	0	0	2	Philadelphia	3	0	1	1	0						



# 26 JACOB MacDONALD

DEFENSEMAN HEIGHT: 6-0 WEIGHT: 204 LBS. SHOOTS: LEFT BORN: FEBRUARY 26, 1993 (PORTLAND, OREGON)

TRANSACTIONS: Signed by the Florida Panthers as a free agent on July 2, 2018...Acquired by Colorado in exchange for Dominic Toninato, June 29, 2019.

# **CAREER HIGHS**

**Goals/Game:** 1 (2x), last: February 27, 2021 at Arizona **Assists/Game:** 1 (8x), last: May 7, 2021 at Los Angeles **Points/Game:** 1 (10x), last: May 7, 2021 at Los Angeles

Point Streak: 2 games (3x), last: May 5-7, 2021

Goal Streak: None

Assist Streak: 2 games (3x), last: May 5-7, 2021 Shots/Game: 4 (3x), last: April 7, 2021 at Minnesota Ice Time/Game: 20:47, March 5, 2021 vs. Anaheim Plus/Minus: +3, March 22, 2021 at Arizona Consec. GP: 23 games, Feb. 26-April 7, 2021

Multi Point Games: None Career Shootouts: None Career Penalty Shots: None Career OT goals: None

# 2020-21 SEASON

Appeared in 33 games during his first full NHL season, recording nine points (1g/8a) with a +14 plus/minus rating...Wore jersey #34 for most of the season but switched to #26 following the acquisition of Carl Soderberg in April...Made his season debut on Jan. 31 at Minnesota...Scored his second career goal on Feb. 27 at Arizona...Logged over 20 minutes (20:47) for the first time in his NHL career on March 5 vs. Anaheim...Recorded his first NHL assist on March 18 vs. Minnesota... Was a career-best +3 on March 22 at Arizona...Served a two-game suspension, April 9-11...Had dressed in 23 straight contests prior to the suspension...Missed seven games (lower body), April 22–May 3. **PLAYOFFS:** Did not appear in any playoff games.

# **CAREER**

**2019-20:** Named to the AHL Second All-Star Team...Collected 42 points (16g/26a) in 56 games for the Colorado Eagles (AHL)...Ranked first among league defensemen in goals and fourth in points...Tied for first among AHL blueliners with seven power-play goals...Finished second on the Eagles in points.

**2018-19:** Spent most of the 2018-19 campaign with the Springfield Thunderbirds (AHL), where he led all team defensemen with 43 points (14g/29a) in 72 games...Began the season with the Florida Panthers, scoring a goal in his NHL

debut on Opening Night (Oct. 6) at Tampa Bay...Dressed in two games with Florida (1g/Oa) before joining the Thunderbirds.

**2017-18:** Named to the 2017-18 AHL First All-Star Team after pacing all league blueliners with 55 points and 20 goals in 75 games for Binghamton...Was also selected to play in the AHL All-Star Game.

**2016-17:** Split the campaign between Toledo (ECHL) and Albany (AHL), registering 26 points (7g/19a) in 30 games for the Walleye and 24 points (8g/16a) in 34 contests with the Devils...Appeared in two postseason contests with Albany.

**2015-16:** Played his first full professional season with the Elmira Jackals (ECHL), leading all team defensemen with 20 goals and 37 points...Earned a spot on the ECHL All-Rookie Team.

**2014-15:** Ranked second among team defensemen with nine points (2g/7a) in his senior season at Cornell...Was one of three defensemen to play in all 31 games for the Big Red...Signed with the Elmira Jackals (ECHL) at the conclusion of the season and appeared in eight games (1g/2a)

**2013-14:** Finished the season with a +6 plus/minus rating, which was tied for the team lead...Scored his first collegiate goal on Jan. 25 against Clarkson

**2012-13:** Registered three assists in his second season with Cornell, appearing in all but one game for the Big Red.

**2011-12:** Skated in eight games during his freshman campaign, notching a point (0g/1a)...Tallied an assist in his first career game on Nov. 11 at Harvard.

**2010-11:** Collected 30 points (8g/22a) in 58 games for the United States Hockey League's Waterloo Black Hawks...Led all Black Hawks defensemen in goals, assists and points...Tied for ninth among league blueliners in points...Tied for first on the team and second among league defensemen with three game-winning goals...Skated in two playoff games, tallying a goal.

**2009-10:** Played in 29 games for Waterloo, recording 10 points (4g/6a)...Tied for first among Black Hawks rookie defensemen in points per game (.34).

**Personal:** Jacob and his wife, Stefanie, reside in Colorado during the offseason.


# JACOB MacDONALD

SI	ΓAΊ	ГIS	ΤI	CS
J I	MI.	เเง		v

			REGUL	AR SEA	SON								PLA	YOFFS		
SEASON	CLUB	LEAGUE	GP	G	Α	PTS	PIM	+/-	PP	SH	GW	GP	G	Α	PTS	PIM
2009-10	Compuware U18	T1EHL U18	28	4	11	15	14	-	-	-	-	-	-	-	-	-
	Waterloo	USHL	29	4	6	10	8	0	1	0	0	2	0	0	0	0
2010-11	Waterloo	USHL	58	8	22	30	42	0	4	0	3	2	1	0	1	0
2011-12	Cornell University	ECAC	8	0	1	1	2	+3	0	0	0	-	-	-	-	-
2012-13	Cornell University	ECAC	33	0	3	3	39	-1	0	0	0	-	-	-	-	-
2013-14	Cornell University	ECAC	32	2	6	8	4	+6	1	0	1	-	-	-	-	-
2014-15	Cornell University	ECAC	31	2	7	9	8	-7	0	0	1	-	-	-	-	-
	Elmira	ECHL	8	1	2	3	2	-2	0	0	0	-	-	-	-	-
2015-16	Elmira	ECHL	72	17	20	37	34	+11	4	4	2	-	-	-	-	-
	Springfield	AHL	1	0	0	0	0	-1	0	0	0	-	-	-	-	-
2016-17	Toledo	ECHL	30	7	19	26	24	+12	2	0	1	-	-	-	-	-
	Albany	AHL	34	8	16	24	9	-4	3	1	0	2	0	0	0	0
2017-18	Binghamton	AHL	75	20	35	55	35	-26	11	0	3	-	-	-	-	-
2018-19	Florida	NHL	2	1	0	1	0	+1	0	0	0	-	-	-	-	-
	Springfield	AHL	72	14	29	43	27	-2	7	0	3	-	-	-	-	-
2019-20	Colorado	AHL	56	16	26	42	22	+7	7	0	1	-	-	-	-	-
2020-21	Colorado	NHL	33	1	8	9	8	+14	0	0	0	-	-	-	-	-
NHL TOTA	LS		35	2	8	10	8	+15	0	0	0	-	-	-	-	-

VS.	NHL

VO. IVIIL																	
	GP	G	Α	PTS	PIM		GP	G	Α	PTS	PIM		GP	G	Α	PTS	PIM
Anaheim	4	0	0	0	0	Edmonton	-	-	-	-	-	Pittsburgh	-	-	-	-	-
Arizona	8	1	2	3	2	Florida	-	-	-	-	-	San Jose	3	0	1	1	2
Boston	-	-	-	-	-	Los Angeles	4	0	1	1	0	St. Louis	3	0	1	1	0
Buffalo	-	-	-	-	-	Minnesota	6	0	3	3	2	Tampa Bay	1	1	0	1	0
Calgary	-	-	-	-	-	Montreal	-	-	-	-	-	Toronto	-	-	-	-	-
Carolina	-	-	-	-	-	Nashville	-	-	-	-	-	Vancouver	-	-	-	-	-
Chicago	-	-	-	-	-	New Jersey	-	-	-	-	-	Vegas	5	0	0	0	2
Colorado	-	-	-	-	-	NY Islanders	-	-	-	-	-	Washington	-	-	-	-	-
Columbus	1	0	0	0	0	NY Rangers	-	-	-	-	-	Winnipeg	-	-	-	-	-
Dallas	-	-	-	-	-	Ottawa	-	-	-	-	-						
Detroit	-	-	-	-	-	Philadelphia	-	-	-	-	-						



# 29 NATHAN MacKINNON

CENTER HEIGHT: 6-0 WEIGHT: 200 LBS. SHOOTS: RIGHT BORN: SEPTEMBER 1, 1995 (HALIFAX, NOVA SCOTIA)

TRANSACTIONS: Colorado's first choice (first round, first overall) in the 2013 NHL Draft.

# **CAREER HIGHS**

**Goals/Game:** 3 (2x), last: Dec. 28, 2015 at San Jose **Assists/Game:** 4, Nov. 16, 2017 vs. Washington **Points/Game:** 5 (2x), last: March 2, 2018 vs. Minnesota **Point Streak:** 15 games, March 27-April 28, 2021

**Goal Streak:** 6 games, Oct. 4-16, 2018 **Assist Streak:** 8 games, April 5-24, 2021 **Shots/Game:** 12, Nov. 1, 2019 vs. Dallas

Ice Time/Game: 29:04, Feb. 22, 2020 at Los Angeles Plus/Minus: +5, March 2, 2018 vs. Minnesota Consec. Games: 176, Feb.18, 2018 - March 9, 2020

**Mult. Pt. Games:** 152 total – 2 pts (108), 3 pts (35), 4 pts (7), 5 pts (2)

Career Shootouts: 11-28 (39.3%), 4 GDG

**Career Penalty Shots:** 0-3

Career OT goals: 8, last: Nov. 16, 2019 at Vancouver

# 2020-21 SEASON

Named a finalist for the Hart Trophy for the second straight year and third time in the last four seasons...Finished second on the Avalanche and eighth in the NHL with 65 points (20g/45a) in 48 games...Ranked fourth in the league in points-pergame (1.35)—matching his career high set in 2019-20—was fifth in assists (45) and third in shots (206)...Had the highest assist-per-game average (0.94) by an Avalanche player since Peter Forsberg in 2002-03 (1.03)... Was leading the team in points for most of the season before missing four of the final five games due to a lower-body injury...Had 14 points (6g/8a) against the Blues, the most ever by a Colorado/Quebec player against St. Louis and the most by any player since Nicklas Lidstrom had 14 against St. Louis in 1991-92...Also had 14 points (3g/11a) against the Wild, the most ever by one skater against Minnesota in a season... Recorded a career-high 15-game point streak from March 27-April 28, the longest streak in the NHL this season...It was the third-longest streak by an Avalanche player since the franchise relocated and the longest since Paul Stastny's 20-game run in 2006-07...Saw his franchise-record streak of 263 consecutive games with a shot snapped on April 30 vs. San Jose...It was the second-longest active run in the NHL behind Dougie Hamilton (294 straight)...Named the Honda West Division First Star of the Month for April...He factored on more than half of Colorado's goals during the month (21 of 40), topping all players in the division with 21 points

(9g/12a) in 13 games...MacKinnon's 21 points were a franchise record for April, besting Joe Sakic's 17 for Quebec in April 1995...lt marked the fourth time that MacKinnon has been named one of the Stars of the Month...Recorded his 500th NHL point on Jan. 19 at Los Angles...He became the seventh player in franchise history and fourth in Avalanche history to reach 500 points... Was also the first player from the 2013 NHL Draft to hit 500...Tied the NHL outdoor game record with three points (1g/2a) on Feb. 20 vs. Vegas in Lake Tahoe...It was his second career multi-point effort in an outdoor contest after having a goal and one assist in the 2016 Stadium Series at Coors Field...Only two other players have as many multipoint outings in games contested outdoors, Tomas Tatar and Henrik Zetterberg (two each)...Scored his 200th NHL goal on March 23 at Arizona, becoming the eighth player in franchise history and fifth in Avalanche history to reach 200 goals...At 25 years, 203 days, he became the fifth youngest active player to reach 200 behind Steven Stamkos (25.039), Sidney Crosby (23.112), Alex Ovechkin (23.141), John Tavares (25.174)... Had a 17-game road point streak from Feb. 16-May 3, the second-longest in franchise history (Peter Stastny, 23, 1983-84)...Broke Joe Sakic's (227) franchise record for consecutive games with a shot on Jan. 28 vs. San Jose... Did not dress Feb. 2 (lower body), March 5-8 (upper body), May 7-8 and May 12-13 (lower body). PLAYOFFS: Paced the Avalanche with 15 points (8g/7a) in 10 contests...His 1.50 points-per-game average ranked second among all NHL players in the Stanley Cup Playoffs...Tied for first on the team (Mikko Rantanen) with two game-winning goals...His +6 plus/minus rating was second on the club and tops among Avalanche forwards...Played in his 50th career postseason contest in Game 6 at Vegas on June 10 and registered two points (0g/2a) to bring his postseason career total to 69 points (28g/41a), tied for the fifth-most by a player in their first 50 career playoff games...Moved into fifth place in franchise history in points and goals and sixth in assists...MacKinnon's 1.38 points-per-game average in the playoffs ranks first among active players and fourth in NHL history (min. 25 games played)... Recorded nine points (6g/3a) in Colorado's first-round series against St. Louis, the first player in franchise history to produce nine points in a series while playing just four games...Recorded his first career hat trick in the Stanley Cup Playoffs in Game 2 of Colorado's first-round series against St. Louis on May 19, the first Avalanche player with a hat trick in the postseason since Valeri Kamensky on April 24, 1997 vs. Chicago (Game 5 of WCQF)...It was the 10th hat trick in franchise playoff history and the fourth since the team moved to Denver... Tallied seven points (5g/2a) through the Avs' first two contests of the postseason, the first NHL player with five goals AND seven points through his team's first two games of a postseason since Dino Ciccarelli in 1989-90 with the Capitals.

# **CAREER**

2019-20: Won the Lady Byng Memorial Trophy and was a finalist for the Hart Trophy and Ted Lindsay Award for the second time in three seasons...Named to the NHL's Second All-Star Team...Became the third player in franchise history to win the Lady Byng, joining Joe Sakic in 2001 and Ryan O'Reilly in 2014...Led the Avalanche and finished fifth in league scoring with 93 points (35g/58a) in 69 games...Became the first player in franchise history to lead the team in scoring for four straight seasons... Finished 43 points ahead of Colorado's second-leading scorer, Cale Makar (50), the largest gap of any team since the 2007-08 Washington Capitals (Alex Ovechkin 112, Nicklas Backstrom 69)...The 43-point difference was the largest gap between the top-two scorers in Avalanche history and the second largest in franchise history...In 1990-91, Joe Sakic (109) finished 50 points ahead of Mats Sundin (59) with Quebec...Became the first Avalanche player to post three consecutive seasons of 90 or more points since the team relocated to Denver...He and Peter Forsberg (1997-99) were the only ones to do it in two straight campaigns...Set a career high with 29 multi-point games, the most by an Avalanche player since Forsberg had 29 in 2002-03...Nathan tied David Pastrnak for the second most multi-point games this season (Leon Draisaitl 33)...MacKinnon's 58 assists ranked sixth in the league and tied his career high set both last season and the year before...Ranked ninth in the NHL with 35 goals, joining Sakic (2003-07) as the only Colorado players to post three straight 30goal campaigns...Also joined Sakic and Forsberg as the only Colorado skaters to record three straight 50-assist seasons...Led the NHL in shots for the second straight year with 318...Ranked fifth in the league in points-per-game (1.35), the highest average by an Avalanche player (min. 50 points) since Forsberg in 2003-04 (1.41)...Finished fourth in the NHL in power-play points (31) and sixth in power-play goals (12-tied)...His 12 PPG matched a career best...Ranked third in the

# NATHAN Mackinnon

league in even-strength scoring with 62 points (23g/39a)... Captained the Central Division for the 2020 NHL All-Star Game on Jan. 25 in St. Louis, the second straight year he's been voted captain...MacKinnon was the first Avalanche player to be named All-Star captain twice (Sakic wore the 'C' once) and the first Avalanche player to be selected to four consecutive All-Star Games since Forsberg was chosen for six straight from 1996-2001...Was the NHL's First Star of the Week from Nov. 25-Dec. 1 and Dec. 30-Jan. 5 and Second Star from Nov. 11-17...Registered a career-low 12 penalty minutes, the second-fewest among the top-25 scorers...Became just the third player (fourth time) in the last 20 years to register 90 or more points with 12 or fewer penalty minutes, joining Aleksander Barkov (96 points, 8 PIM in 2018-19) and Martin St. Louis (99 points, 12 PIM in 2010-11 and 94 points, 12 PIM in 2009-10)...Recorded points in each of his first 13 games, the longest scoring streak to start a season in Avalanche history and the fourth longest in franchise history...It was the longest by an NHL player to open a season since Henrik Zetterberg (17 straight) in 2007-08...MacKinnon, who opened the 2018-19 campaign with a nine-game point streak, became the fifth player in NHL history to record a season-opening point streak of nine or more games in consecutive seasons, joining Wayne Gretzky (four straight, 1982-83 to 1985-86), Charlie Simmer (1979-80 to 1980-81), Guy Lafleur (1975-76 to 1976-77) and Rod Gilbert (1971-72 to 1972-73)... Collected points in his first eight home games, equaling the longest home scoring streak to start a season in Avalanche history (Alex Tanguay, 2005-06)...Named the NHL's Second Star for the month of November after finishing second in the NHL with 25 points (10g/15a) in 14 games...MacKinnon's 25 points were a career high for any month and set a franchise record for a single November...It was the most points by an Avalanche player in a calendar month since March 2000 (Sakic 26)...This was the third straight November that MacKinnon has been named one of the league's three stars, as he was the NHL's Second Star of the Month last November (2018) and the First Star in November of 2017...He has combined for 68 points (24g/44a) in 40 November games since 2017, the most of any player...Recorded a career-high 12 shots on Nov. 1 vs. Dallas, tying the single-game franchise record set by Gabriel Landeskog on Jan. 9, 2019 at Calgary...Ended up leading all

players with 79 shots in November, which were the most ever by a Colorado player in a calendar month...Reached the 50-point mark in his 32nd contest of the season on Dec. 13, one fewer than when he hit the milestone in 2018-19... Nathan became the second player in Avalanche/Nordiques history to require 33 or fewer games to reach 50 points in consecutive seasons, joining Peter Stastny (1981-82 to 1983-84)...Appeared in his 500th NHL game on Jan. 7 at NY Rangers...His 62 points through 41 games equaled the most by an Avalanche player at the team's halfway point of a season (Mikko Rantanen, 2018-19)...Reached the 70-point mark in his 48th game for the second straight year...The only Avalanche player to do it faster was Rantanen (47th game) last season...Logged a career-high 29:04 of ice time on Feb. 22 at Los Angeles, the most minutes by an Avs forward since Sakic played 29:57 on Feb. 10, 2000 vs. Calgary...Picked up his 300th career assist on March 2 at Detroit...Missed his only game of the year on March 11 vs. NY Rangers (lower body), which turned out to be the season finale. PLAYOFFS: Finished fourth in the league with 25 points (9g/16a), the most by an Avalanche skater in a single playoff year since Peter Forsberg had 27 in 2002...Ranked sixth in the NHL in assists and tied for sixth in goals, both of which were the most by a Colorado skater since 2002 (Forsberg, 9g/18a)...Registered a point in the first 14 games of the postseason, the longest playoff point streak in franchise history and the longest streak in the postseason since 2006, when Eric Staal had a 15-game run with Carolina...MacKinnon's 14-game streak is tied with Mark Messier (14 in 1988) and Bobby Orr (14 in 1970) for the second-longest to begin a postseason in NHL history, trailing only Bryan Trottier's 18-game run to open the 1981 playoffs...MacKinnon, who opened the regular season with points in each of his first 13 games, is the only player in NHL history to begin a regular season and a playoffs in the same campaign with a point streak of 10-plus games...Recorded 25 points through his first 14 postseason contests, the first player to do so since Wayne Gretzky in 1993 (8g/17a in first 14 games)... Recorded eight multi-point games, tied for the third-most by an Avalanche player in a single playoff behind Joe Sakic (10 in 1996) and Peter Forsberg (9 in 2002)... Had a streak of five consecutive multi-point efforts from Aug. 17-26, tying the franchise playoff record set by Peter Stastny in 1982 and equaled by Forsberg in

<u>S</u>	T/	١T	<u> 1S</u>	T	I(	3	S

				REGUL	AR SEAS	ON							PL/	YOFFS		
SEASON	TEAM	LEAGUE	GP	G	Α	PTS	PIM	+/-	PP	SH	GW	GP	G	Α	PTS	PIM
2011-12	Halifax	QMJHL	58	31	47	78	45	-	-	-	-	17	13	15	28	12
2012-13	Halifax	QMJHL	44	32	43	75	45	-	-	-	-	17	11	22	33	12
	Canada	WJC	6	0	1	1	4	-	-	-	-	-	-	-	-	-
2013-14	Colorado	NHL	82	24	39	63	26	+20	8	0	5	7	2	8	10	4
	Canada	WC	8	1	3	4	8	-	-	-	-	-	-	-	-	-
2014-15	Colorado	NHL	64	14	24	38	34	-7	3	0	2	-	-	-	-	-
	Canada	WC	10	4	5	9	6	-	-	-	-	-	-	-	-	-
2015-16	Colorado	NHL	72	21	31	52	20	-4	7	0	6	-	-	-	-	-
2016-17	Colorado	NHL	82	16	37	53	16	-14	2	2	4	-	-	-	-	-
	North America	W-Cup	3	2	1	3	2	-	-	-	-	-	-	-	-	-
	Canada	WC	10	6	9	15	6	-	-	-	-	-	-	-	-	-
2017-18	Colorado	NHL	74	39	58	97	55	+11	12	0	12	6	3	3	6	4
2018-19	Colorado	NHL	82	41	58	99	34	+20	12	0	6	12	6	7	13	2
2019-20	Colorado	NHL	69	35	58	93	12	+13	12	0	4	15	9	16	25	12
2020-21	Colorado	NHL	48	20	45	65	37	+22	8	0	2	10	8	7	15	2
NHL TOTA	LS		573	210	350	560	234	+61	64	2	41	50	28	41	69	24

VS. NHL																	
	GP	G	Α	PTS	PIM		GP	G	Α	PTS	PIM		GP	G	Α	PTS	PIM
Anaheim	24	11	13	24	4	Edmonton	16	3	12	15	8	Pittsburgh	14	4	8	12	6
Arizona	26	6	20	26	58	Florida	14	5	3	8	4	San Jose	26	12	16	28	11
Boston	14	4	7	11	2	Los Angeles	23	6	10	16	6	St. Louis	37	17	23	40	8
Buffalo	12	6	9	15	2	Minnesota	37	14	26	40	16	Tampa Bay	14	9	11	20	0
Calgary	19	9	13	22	10	Montreal	12	5	6	11	2	Toronto	14	6	6	12	4
Carolina	13	2	10	12	2	Nashville	26	9	16	25	6	Vancouver	19	8	13	21	12
Chicago	31	11	18	29	12	New Jersey	13	3	9	12	8	Vegas	16	3	11	14	9
Colorado	-	-	-	-	-	NY Islanders	14	6	8	14	0	Washington	13	6	11	17	6
Columbus	13	4	7	11	2	NY Rangers	13	6	7	13	6	Winnipeg	28	9	13	22	4
Dallas	31	10	20	30	8	Ottawa	14	5	11	16	0						
Detroit	14	9	7	16	7	Philadelphia	13	2	6	8	11						

1997, 1999 and 2002...Led the NHL in points-per-game (1.67), setting a new franchise record for the highest average in a single postseason (min 10 GP)...He topped the previous mark of 1.55 set by Joe Sakic during his run to the Conn Smythe in 1996...MacKinnon's 1.35 career points-per-game average in the postseason is the third highest in Stanley Cup Playoff history (min 40 GP), trailing only Wayne Gretzky (1.84) and Mario Lemieux (1.61)... Tallied four points (2g/2a) in Game 5 vs. Arizona on Aug. 19 to equal his career high for points in a playoff game (April 19, 2014 vs. Minnesota, 1g/3a)...He was the second Avalanche/ Nordiques player with four points in a series-clinching contest, joining Claude Lemieux in Game 6 of the 1997 Conference Quarterfinals (1g/3a at Chicago)... Three of MacKinnon's points in Game 5 came in the second period, tying the franchise playoff record for points in a single frame (14th time, last: Nathan MacKinnon, April 15, 2019 vs. Calgary, first period)...Registered four points (2g/2a) in Game 5 vs. Arizona and three points (2g/1a) in Game 1 vs. Dallas, the second time in his career he has recorded three-plus points in consecutive playoff games (also Game 1 and 2 of the first round vs. Minnesota in 2014)...He joined Peter Stastny (three times) and Michel Goulet (two times) as the third player in franchise history to accomplish the feat in multiple outings...Registered eight shots in Game 2 vs. Dallas on Aug. 24, a postseason career high...Seven of those shots were in the game's opening period, the most by an Avalanche/Nordiques player in a playoff period since the stat began tracking in 1989-90...lt was the most shots in a playoff period by any player since James Neal recorded seven vs. Philadelphia on April 15, 2012 (2nd period) and tied for the second-most in a postseason period (8, Joe Pavelski, May 2, 2010 vs. Detroit, third period).

2018-19: Led the team and finished tied for seventh in league scoring with a career-high 99 points (41g/58a) in 82 games...His 99 points were the most by an Avalanche player since Joe Sakic had 100 in 2006-07...Joined Peter Forsberg (1997-99) as the only players in Avalanche history to record back-to-back seasons of 90+ points...Became the first Colorado skater to lead the team in scoring for three straight seasons since Sakic from 2003-04 to 2006-07...Finished tied for sixth in the NHL with 41 goals, surpassing the 40-goal mark for the first time in his career...Was Colorado's first 40-goal scorer since Milan Hejduk (50) in 2002-03...Joined Hejduk (twice) and Sakic (three times) as the only Avalanche players since the franchise relocated to reach 40 goals in a season... Was the first Avs player to score 30+ goals in back-to-back campaigns since Sakic (three straight) from 2003-07, and only the second Colorado player to score 35+ goals in back-to-back years (Hejduk, 2002-04)...Led the NHL with a franchise-record 365 shots, breaking Sakic's previous record of 339 that had stood since the Avalanche's inaugural season of 1995-96... Was the first Colorado player to lead the league in shots...Finished fourth in the NHL in power-play points (37) and was sixth in PP assists (25)...His 37 man-advantage points were the most by a Colorado player since 2006-07 (Sakic, 43)...Led the team in points, goals, assists, shots, ice time (22:05) and plus/ minus (+20)...Was the only NHL forward to lead his respective team in average ice time and the first forward to lead the Avalanche in ice time since Sakic in 1998-99 (25:35)...Led the team in both home (52) and road (47) points...Served as captain of the Central Division for the 2019 NHL All-Star Game but did not play in the contest due to injury...Was the first Avalanche player to be named All-Star captain since Sakic in 2006-07 and the first to be selected to three straight All-Star Games since Rob Blake from 2002-04...Scored a goal in each of his first six games, Oct. 4-16, establishing a franchise record for the longest goal streak to begin a season...He eclipsed the previous mark of five straight games with a goal set by Mats Sundin to open the 1992-93 campaign with Quebec...Tallied points in each of his first nine games, Oct. 4-22, tying the then-Avalanche record for the longest point streak to start a season (John-Michael Liles, 2010-11, and Mikko Rantanen this year)...Scored 11 seconds into the first period on Oct. 13 vs. Calgary, the fastest goal to begin a game by an Avalanche player since Antti Laaksonen set the club record by scoring eight seconds (:08) into the first period on Feb. 10, 2006 at Columbus...Was named the NHL's Second Star for the month of November after sharing the league lead with 23 points (9g/14a) in 14 games...His 23 points equaled the Avalanche record for the month of November (Forsberg, 1995-96)...Registered his 200th NHL assist on Nov. 7 vs. Nashville and skated in his 400th NHL game on Nov. 30 vs. St. Louis...Tied Sakic's 1995-96 Avalanche record for the fewest team games

(30) to reach 20 goals on Dec. 8 at Tampa Bay...Finished the 2018 calendar year with the third-most points (110) and fourth-most goals (47) of any NHL player... His 40th goal of the season on April 2 vs. Edmonton was also his 400th career point...Became the first player from the 2013 draft class to reach 400 points and at 23 years, 213 days, the second-youngest Colorado/Quebec player to reach 400 points behind Sakic (23 years, 135 days)...Logged a career-high 26:41 of ice time on April 4 vs. Winnipeg. PLAYOFFS: Finished second on the Avalanche with 13 points (6g/7a) in 12 playoff contests...Tied Mikko Rantanen for the team lead in goals, the most by a Colorado skater in the postseason since Joe Sakic had seven in 2004...Led the NHL with three game-winning goals during the 2019 Stanley Cup Playoffs...Ranked first on the club in shots (57)...Had an eight-game point streak from April 13-May 2, the longest by an Avalanche player in the postseason since Peter Forsberg (eight) in 2002...The eight-game streak also tied Vladimir Tarasenko for the longest during the 2019 postseason...MacKinnon had a five-game assist streak from April 15-28, matching David Kreici for the league high...Tallied his second career playoff overtime goal in Game 2 of the first-round series at Calgary on April 13...Scored two power-play goals and had an assist in the first period of Game 3 vs. Calgary (April 15), tying franchise playoff records for points and PPG in a single period...Was the 13th Colorado/Quebec player to have three points in a postseason period, the first since Forsberg on April 17, 2004, and just the third to score two PPG in a period, as Forsberg and Mike Ricci both did it during the 1996 postseason.

2017-18: Named a finalist for the Hart Trophy and Ted Lindsay Award and was selected to the NHL Second All-Star Team...Finished second in Hart voting to Taylor Hall (1,264-1,094) in what was the closest Hart Trophy race since 2012-13, when Alex Ovechkin edged Sidney Crosby, 1,090-1,058... Was also the runner-up for the Ted Lindsay Award...Was the first Avalanche player to be selected to a postseason NHL All-Star Team since Semyon Varlamov (second team) in 2013-14...Finished fifth in league scoring with 97 points (39g/58a) in 74 games, becoming the first Avalanche player to end a season among the NHL's top-five scorers since Joe Sakic (T-2nd) in 2003-04...Ranked second in the NHL in points-per-game (1.31), and tied for the league lead with 12 game-winning goals, matching the Avalanche record set by Sakic in 2000-01...Three of those winners were overtime goals, equaling a single-season franchise record...Tied for the league lead with nine multi-goal games, the most by a Colorado player since 2002-03 (Hejduk, nine)...Notched 13 three-point performances, second in the NHL, and the most by an Avalanche skater since 2002-03 (Forsberg, 14)... MacKinnon was the first Avalanche player with two five-point games in a season since Stastny in 2007-08, and he joined Mathew Barzal (three times) as the only NHL players with multiple five-point games in 2017-18...MacKinnon's 27 multipoint efforts were the most by a Colorado player since 2006-07 (Sakic, 28)... Among the league leaders, MacKinnon finished tied for ninth in goals, tied for 11th in assists, ranked eighth in shots and tied for 14th in power-play goals (12)...Was the first NHL player to record 12-plus game-winning goals and 12plus power-play tallies in the same season since 2011-12 (Steven Stamkos)...He also joined Sakic in 2000-01 as the only Avalanche players to ever reach 12 in both categories...Was the NHL's leading scorer at home with 67 points (27g/40a) in 39 contests, tying the Avalanche record for home points set by Sakic in 2000-01...It was the most points by an NHL player in his own building since 2011-12 (Evgeni Malkin, 67)... Eight of MacKinnon's game winners came at Pepsi Center, a new Avalanche record for GWG at home...Participated in the 2018 NHL All-Star Game in Tampa on Jan. 28, the first Avalanche player to be selected to two straight All-Star Games since Sakic in 2003-04 and 2006-07...Was named one of the NHL Three Stars of the Week on four occasions throughout the year, the first Colorado player to earn four weekly honors in a season since the three stars began in 2006-07...Scored 15% of the Avalanche's goals and had a hand in 38%...Tied Nikita Zadorov for the team lead with three fighting majors...Was named the NHL's First Star of the Month in November, the first Avalanche player to be named First Star of the Month since Craig Anderson in October of 2009... Paced the league in points-per-game (1.67), points (20-tied), assists (15) and plus/minus (+11) in 12 November games, with his 15 assists the most by an Avs player in a single month since 2002-03 (Forsberg, three times)...Registered 20 points (6g/14a) in a 10-game stretch from Oct. 28-Nov. 22, the first Avalanche

# NATHAN Mackinnon

player to record 20 points in a span of 10 team games since Sakic from March 20 to April 9, 2006...MacKinnon had another 20 point in 10-game stretch from Feb. 20-March 10 (8g/12a)...Posted four consecutive multi-point games from Oct. 28-Nov. 5, the first Avalanche player to accomplish that feat since Matt Duchene did it from Dec. 16-21, 2013...Recorded his first career five-point game (1g/4a) on Nov. 16 vs. Washington, the first five-point effort by an Avalanche player since Dec. 9, 2007 (Hejduk six, Stastny five vs. St. Louis)...His four assists were also a personal best and the most by a Colorado player since T.J. Galiardi on Feb. 2, 2010 vs. Columbus...Scored overtime goals on Nov. 19 at Detroit and Nov. 29 vs. Winnipeg, becoming the fourth Colorado skater to score two OT goals in one calendar month (Forsberg, David Jones, Tyson Barrie)...Scored a goal in five straight games, Jan. 6-20, the longest stretch by an Avalanche player since Gabriel Landeskog from Feb. 12-20, 2015 (also five)...Had 52 points at the halfway point of the season (through 41 team games), the most by an Avalanche player since Sakic had 56 in 2000-01...Left the Jan. 30th contest at Vancouver due to an upper-body injury, forcing him to miss eight games...Placed on IR, Feb. 13 (retroactive to Jan. 30) and activated on Feb. 18... Became the third-youngest Avalanche/Nordiques player (22 years, 172 days) to reach 100 career goals with an OT winner on Feb. 20 at Vancouver...Compiled a career-high 14-game point streak from Feb. 24-March 22, the third-longest run by an NHL player in 2017-18 (Taylor Hall 19, Patrik Laine 15)...It was the longest streak by a member of the Avalanche since Stastny had points in 20 straight games in 2006-07...Recorded 30 points (14g/16a) in a 15-game stretch from Feb. 20-March 20...Picked up his second five-point game and was +5 on March 2 vs. Minnesota, the first Avs player to record a +5 rating since Rob Blake on March 19, 2006 at San Jose... Had 11 shots on March 18 vs. Detroit, the most by a Colorado player since Ryan Smyth (11) on Oct. 16, 2007 vs. Calgary...Finished the month of March with 22 points (9g/13a) in 15 games, second on the team (Mikko Rantanen, 23)...Tallied his 300th NHL point on April 1 at Anaheim...Was named the NHL First Star of the Week for Jan. 15-21 and Feb. 26-March 4, was the Second Star of the Week for March 12-18 and the Third Star of the Week for Nov. 13-19. PLAYOFFS: Finished second on the team with six points (3g/3a) in six games during the 2018 Stanley Cup Playoffs...Led the Avs in shots (28) and ranked second in goals...Collected his first career playoff multi-goal game on April 16 vs. Nashville (Game 3).

2016-17: Led the Avalanche in points (53), assists (37), shots (251), game-winning goals (4) and short-handed tallies (2)...Was the only Colorado player to appear in all 82 games...Represented the Avalanche at the 2017 NHL All-Star Game in Los Angeles, his first career All-Star Game selection...Led the NHL with 61 shots in November...MacKinnon's 61 shots were the most by a Colorado player in any month since Joe Sakic (67) in March 2001...Recorded his 100th NHL assist on Nov. 11 vs. Winnipeg...Scored his first career short-handed goal on Nov. 17 at Dallas...Tallied his first career regular-season overtime goal on Dec. 23 at Chicago and added his second on Jan. 6 vs. NY Islanders...Appeared in his 300th NHL game on April 9 at St. Louis.

2015-16: Ranked first on the Avalanche in shots (245) and shared the club lead in game-winning goals (6)...Finished third on the Avs in points (52) and goals (21) and was fourth in assists (31)...Attempted two penalty shots, Feb. 4 vs. Dallas and March 3 vs. Florida (both unsuccessful)...Joined Milan Hejduk (2003-04) as the only Avalanche players to attempt two penalty shots in one season... Scored two goals 0:13 apart on Nov. 14 at Montreal, the fastest two goals by an Avalanche player since Hejduk on Jan. 18, 2001 vs. Vancouver (0:13)...Tallied his second career hat trick, which included a pair of power-play goals, on Dec. 28 at San Jose...Scored two game-tying goals in the final minute of regulation, Jan. 6 and Jan. 22, both against St. Louis at Pepsi Center...Recorded a goal and an assist in the NHL Stadium Series outdoor game against the Red Wings at Coors Field on Feb. 27...Appeared in his 200th NHL game and attempted his first career penalty shot on Feb. 4 vs. Dallas...Missed the final 10 games of the season due to injury (knee).

**2014-15:** Missed the final 18 games of the season due to a fractured foot...Had played in 146 consecutive games (153 including playoffs) to begin his NHL career

prior to the foot injury...Appeared in his 100th NHL game on Nov. 13 at NY Rangers...Recorded his first fighting major on Feb. 5 vs. Detroit (Jonathan Ericsson)... Tallied his first career hat trick on Feb. 22 vs. Tampa Bay, becoming the youngest Avalanche player to ever record a hat trick (19 years, 174 days)...Only one player in franchise history registered a hat trick at a younger age, Joe Sakic, who scored three goals at 19 years, 107 days on Oct. 22, 1988 at NY Islanders and also 19 years, 140 days on Nov. 24, 1988 vs. Montreal...MacKinnon's three-goal game was the first by an Avalanche player since Matt Duchene did it on Nov. 4, 2011 at Dallas and the first on home ice since March 6, 2010 (Chris Stewart vs. St. Louis)...Picked up his 100th NHL point on Feb. 24 at Nashville.

2013-14: Won the Calder Memorial Trophy as the NHL's rookie of the year... MacKinnon, who was 18 years, 224 days on the final day of regular season, became the youngest player to ever win the Calder Trophy...The previous mark was held by Carolina's Jeff Skinner, who was 18 years, 329 days when he won it in 2010-11...MacKinnon received 130 of the 137 first-place votes for the award, with his 1,347 total votes far out-distancing Tampa Bay forwards Ondrej Palat (791) and Tyler Johnson (352)...Became the third player in Avalanche history to win the Calder Trophy, joining Chris Drury (1998-99) and Gabriel Landeskog (2011-12)...Was the fifth player in the 34-year history of the Avalanche/ Nordiques franchise to capture rookie of the year honors, joining Peter Stastny (1980-81), Peter Forsberg (1994-95), Drury and Landeskog...Named to the NHL All-Rookie Team...Led all rookies in points (63), goals (24-tied), assists (39), power-play goals (8), game-winning goals (5-tied), shots (241) and games played (82-tied)...Became the first NHL player to lead all rookies in goals, assists and points since Evgeni Malkin in 2006-07...Was one of only two Avs to appear in every game (Patrick Bordeleau) and one of only three NHL rookies to dress in all 82 contests (Tyler Johnson, Tom Wilson)...Led the Avalanche in shots, ranked second in assists (tied), plus/minus (+20) and PPG, and finished fourth in goals and points... Was the first NHL rookie to surpass 60 points with a plus/ minus rating of +20 or better since 1992-93 (Joe Juneau, Eric Lindros, Shawn McEachern)...Made his NHL debut at the age of 18 years, 31 days on Oct. 2 vs. Anaheim, becoming the youngest player in franchise history...He was over 200 days younger than the previous record holder, Owen Nolan, who was 18 years, 235 days when he debuted for Quebec on Oct. 4, 1990 at Hartford...Notched two assists in that debut to become the youngest player to record two or more points in a game since Jan. 8, 1944, when Ted Kennedy (18 years, 27 days) had four points (1g/3a) for the Maple Leafs in a 12-3 win over the Bruins in Toronto... Had an assist in each of his first three NHL games, becoming the fifth player in franchise history to accomplish that feat...Scored his first NHL goal on Oct. 12 at Washington, becoming the youngest player in franchise history to score a goal (18 years, 41 days)...Equaled a franchise rookie record with nine shots on Nov. 12 at Carolina...Had back-to-back two-goal games, Jan. 4-6, becoming the youngest player in NHL history to record multiple goals in two straight games (18 years, 127 days)...Broke the previous mark set by Dale Hawerchuk (18 years, 204 days) from Oct. 23-25, 1981 with the Winnipeg Jets...Recorded his first career multigoal game on Jan. 4 vs. San Jose, becoming the youngest player in franchise history to score two goals in a game (18 years, 125 days)...He broke the previous mark set by Ryan O'Reilly, who was 18 years, 272 days when he lit the lamp twice on Nov. 6, 2009 vs. Chicago...Led the team and all NHL rookies with nine goals in January, the second-most ever by an Avs rookie in a single month...Led all rookies and tied for the league lead with 10 points (5g/5a) in seven games during the month of February...Compiled a 13-game point streak from Jan. 25 to March 6, the longest streak by an 18-year-old in NHL history...He topped Wayne Gretzky's record of 12 straight games with a point from Dec. 9, 1979 to Jan. 5, 1980...MacKinnon's streak was the second-longest by an NHL rookie over the past 20 seasons, trailing only Paul Stastny's record 20-game stretch in 2006-07...Hit the 50-point mark on March 4 at Chicago, becoming the fifth-youngest player in NHL history to reach 50 points (18 years, 184 days)...Only Bep Guidolin (18 years, 58 days), Ted Kennedy (18 years, 97 days), Sidney Crosby (18 years, 161 days) and Brian Bellows (18 years, 182 days) were younger. PLAYOFFS: Shared the team scoring lead during the playoffs with 10 points (2g/8a) in seven contests...MacKinnon's 10 points were the third-most by an 18-year-old in one

playoff year, behind only Jaromir Jagr (13, 1991) and Ed Olczyk (11, 1985)... Despite playing just seven games, Nathan's eight postseason assists tied for the league lead among rookies...Collected three assists in his playoff debut on April 17 vs. Minnesota, becoming the first rookie to ever record three assists in his postseason debut...At 18 years, 228 days, he was the second-youngest player in NHL history to record three points in his playoff debut (Pierre Turgeon was 18 years, 222 days on April 6, 1988 at Boston)...Had a goal and three assists in Game 2 on April 19, becoming the third 18-year-old in NHL history to record a four-point game in the postseason (Pierre Turgeon, 1988 and Trevor Linden, 1989)...With that four-point effort, Nathan tied the NHL record for most points in the first two playoff games of a career with seven (Odie Cleghorn, Montreal 1918-19 and Barry Pederson, Boston 1981-82)... Was the fourth player in NHL history to record three or more points in each of his first two career postseason games (Newsy Lalonde 1917-18, Cleghorn 1918-19, Bobby Smith 1979-80)...Scored the overtime winner in Game 5 on April 26 at Pepsi Center, becoming the second-youngest player in Stanley Cup Playoff history to score an OT goal (18 years, 237 days)...Don Gallinger was 17 years, 339 days when he did it for Boston on March 21, 1943 against Montreal.

**2012-13:** Helped lead the Halifax Mooseheads to their first-ever Quebec Major Junior Hockey League championship and first-ever Memorial Cup title...Named MVP of the 2013 Memorial Cup after recording a tournament-high 13 points (7g/6a) in four games, which included a hat trick and five points in the final against Portland on May 26...During the 2012-13 regular season, MacKinnon collected 75 points (32g/43a) in 44 contests for Halifax, averaging 1.70 points-per-game...He finished tied for fourth on the Mooseheads in scoring and added a +40 plus/minus rating en route to being named to the QMJHL Second All-Star Team...Went on to tally 33 points (11g/22a) in 17 playoff games as the Mooseheads won the league championship...Nathan's 33 postseason points tied him for second in the QMJHL...Led Halifax in game-winning goals during the regular season (7-tie) and playoffs (4).

**2011-12:** As a rookie with Halifax in 2011-12, MacKinnon led the Mooseheads in goals (31), assists (47) and points (78)...His 78 points finished second among QMJHL rookies...Led Halifax in playoff scoring as well, registering 28 points (13g/15a) in 17 postseason contests...Was selected first overall by the Baie-Comeau Drakkar in the 2011 QMJHL Draft before his rights were traded to Halifax.

**Other:** Helped his bantam team in Cole Harbour win the Atlantic AAA Championship in 2008...He then went on to play for Shattuck-St. Mary's prep school in Minnesota from 2009-11 before joining Halifax.

# INTERNATIONAL

Played for Canada at the 2014, 2015 and 2017 IIHF World Championship, the 2013 IIHF World Junior Championship, and also represented Team North America at the World Cup of Hockey in 2016...Led Team Canada with 15 points (6g/9a) in 10 games at the 2017 IIHF World Championship in Germany/France, helping the Canadians to a silver medal...MacKinnon's 15 points tied him for second among all tournament scorers...Helped Canada capture the gold medal at the 2015 IIHF World Championship in the Czech Republic...Recorded nine points (4g/5a) in 10 games at the tournament, which included a tally in the gold-medal game against Russia on May 17...Had three points (2g/1a) in three games for Team North America at the 2016 World Cup of Hockey.

### **PERSONAL**

Was the first player to be selected first overall by the Avalanche since the franchise moved to Denver in 1995...Was the fourth player in franchise history to be drafted first overall, joining Mats Sundin in 1989, Owen Nolan in 1990 and Eric Lindros in 1991...Was only the third 17-year old to be taken first overall since 1988, joining Sidney Crosby in 2005 and Joe Thornton in 1997...Was the first Halifax Mooseheads player to ever be selected first overall...Born in Halifax, Nova Scotia, Nathan grew up in Cole Harbour, Nova Scotia, the same hometown as Crosby...Nathan and Sidney donated their shares from winning the 2015 IIHF World Championship to the youth hockey organization in Cole Harbour... Crosby and MacKinnon have appeared in Tim Horton's commercials together... Co-hosted a floor hockey clinic with 70 intellectually disabled athletes from Special Olympics Colorado as part of the Avalanche Street/Floor Hockey program and Hockey is for Everyone month on Feb. 20, 2017 at Pepsi Center... As part of the NHL/NHLPA's Industry Growth Fund Grant Program, Nathan joined 120 third to fifth graders for a Playworks Street Hockey clinic on Dec. 10, 2015 at High Tech Early College in Denyer...Playworks is a non-profit aimed at improving the health and well-being of kids by increasing opportunities for physical activity...Hosted a practice for the Avalanche's Pee Wee Team during each of his first two NHL seasons...MacKinnon himself participated in the Quebec Pee Wee Tournament as a youth hockey player...Skated with 50 children battling cancer and their families as part of the Avalanche's Break The Ice program on Nov. 6, 2018.





© CALE MAKAR

DEFENSEMAN HEIGHT: 5-11 WEIGHT: 187 LBS. SHOOTS: RIGHT BORN: OCTOBER 30, 1998 (CALGARY, ALBERTA)

TRANSACTIONS: Colorado's first selection (first round, fourth overall) in the 2017 NHL Entry Draft.

# **CAREER HIGHS**

Goals/Game: 2 (2x), last: Nov. 21, 2019 at Minnesota Assists/Game: 4, Nov. 16, 2019 at Vancouver Points/Game: 4, Nov. 16, 2019 at Vancouver Point Streak: 5 games (3x), last: April 11-24, 2021

Goal Streak: 3 games, Nov. 7-12, 2019

Assist Streak: 5 games (2x), last: April 11-24, 2021 Shots/Game: 7 (3x), last: May 7, 2021 at Los Angeles Ice Time/Game: 28:57, April 30, 2021 vs. San Jose Plus/Minus: +4, March 29, 2021 vs. Anaheim

Consec. Games: 29 games (2x), Oct. 3-Dec. 7, 2019 & March 18, 2021-present

**Mult. Pt. Games:** 21 total – 2 pts (14), 3 pts (6), 4 pts (1)

Career Shootouts: None

Career Penalty Shots: No attempts

Career OT goals: None

# 2020-21 SEASON

Named a finalist for the Norris Trophy and finished second in voting to the NY Rangers' Adam Fox (743-655)...Named to the NHL First All-Star Team, the first Avalanche player to be named a first-team selection since Joe Sakic in 2003-04 and the first defenseman since Ray Bourque in 2000-01... Makar was just the third defenseman in Avalanche/Nordiques history to be named to the NHL First All-Star Team, joining Sandis Ozolinsh in 1996-97 and Ray Bourque in 2000-01...He was the first Colorado player to make the First All-Star Team since Joe Sakic in 2003-04...Only four other defensemen in the last 50 years have made the NHL First All-Star Team before their 23rd birthday (as of the end of the regular season): Erik Karlsson (21 years old in 2011-12), Dion Phaneuf (22 in 2007-08), Ray Bourgue (19 in 1979-80 and 21 in 1981-82) and Denis Potvin (21 in 1974-75 and 22 in 1975-76)...Recorded 44 points (8g/36a) in 44 games, the only NHL defenseman to average a point-per-game in 2020-21...He joined Steve Duchesne (82 points in 82 games with Quebec in 1992-93) as the only blueliners in franchise history to average a point-per-game in a single season (qualifiers)...Makar is the first defenseman to accomplish the feat at age 22 or younger since Brian Leetch in 1990-91 (1.10)...Cale is just the fourth blueliner overall in the last 10 season to average a point-per-contest (min 40 GP), joining Erik Karlsson in 2015-16 (1.00), Brent Burns in 2018-19 (1.01) and John Carlson in 2019-20 (1.09)...Makar's 44 points tied

for fifth among NHL defensemen, while his 36 assists tied for fourth...Became the first blueliner in franchise history to record 40-plus points in each of his first two NHL seasons...Finished 10th among all skaters in power-play points (22-tied) and eighth in power-play assists (18)...Ranked second on the Avalanche in average ice time (24:19), fourth in plus/minus (+17) and hits (49) and was first in average power-play time-on-ice (4:11)...Ended the season with a 0.93 career points-per-game average, the sixth-highest by a defenseman in NHL history...Recorded his 10th assist of the season in his ninth game (Jan. 30 at Minnesota); only one Avalanche/ Nordigues defenseman reached the 10-assist mark in fewer games: John-Michael Liles (eight) in 2010-11...Missed 12 contests due to an upper-body injury (Feb. 14-16 and Feb. 27-March 16)...Placed on IR, March 5 (retroactive to Feb. 26) and activated March 18...Picked up his 50th career assist on Feb. 24 vs. Minnesota, requiring the fifth-fewest games (71) ever by a defenseman to collect 50 helpers... With three helpers on March 29 vs. Anaheim, Makar required the fewest games (79) by a defenseman in NHL history to record five career outings with three-plus assists...Finished second among NHL defenders with 15 points in April (3g/12a), the most-ever by a Colorado/Quebec blueliner during the month of April...Makar on April 24 notched his seventh career three-point game, already the fourth most by a defenseman in franchise history behind Tyson Barrie (17), Sandis Ozolinsh (11), Liles (8)...Logged a career-high 28:57 of ice time on April 30 vs. San Jose...Appeared in his 100th NHL game on May 12 vs. Los Angeles and his 93 career points at the time were the sixth-most all-time by a defenseman through the first 100 regular-season contests. PLAYOFFS: Paced all Colorado defensemen and ranked fourth on the team with 10 points (2g/8a)...Finished second in average time on ice (24:24) and tied for second (Mikko Rantanen) in assists...Six of Makar's eight points came on the power play, tied for first among all Avs' skaters and first among Colorado blueliners in points with the man advantage...Set a postseason career best with four points (1g/3a) in Game 1 of Colorado's second-round series vs. Vegas...It was the first four-point game by an Avalanche defenseman in a playoff game since Rob Blake in Game 1 of the 2001 Western Conference Quarterfinals vs. Vancouver (April 12, 2001)...Makar's 0.89 points-per-game average in the postseason ranks first among all active defensemen (min. 25 GP) and is tied for sixth all-time.

# **CAREER**

**2019-20:** Won the Calder Memorial Trophy, becoming the first defenseman in Avalanche/Nordiques history to win the NHL's rookie of the year...Became the sixth player in franchise history to capture the award and the fourth since the team relocated to Denver, joining Chris Drury (1998-99), Gabriel Landeskog (2011-12) and Nathan MacKinnon (2013-14)...Peter Stastny (1980-81) and Peter Forsberg (1994-95) both won the Calder during the organization's time in Quebec...Is just the 12th defenseman in NHL history to win the Calder and only the second in the last 10 seasons, joining Aaron Ekblad in 2014-15...Named to the NHL All-Rookie Team, the first Avalanche defenseman to be selected to the All-Rookie Team since John Michael Liles in 2003-04...Finished second among NHL rookies in scoring with 50 points (12g/38a) in 57 games...Makar's 0.88 points-per-game average led all rookies and tied for the third-highest single-season total by a rookie defenseman in NHL history (min. 50 GP)...Only Brian Leetch (1.04, New York Rangers, 1988-89) and Larry Murphy (0.95, Los Angeles Kings, 1980-81) averaged more...Led all rookie blueliners with 12 goals and tied for first among all rookies with four game-winning tallies...His 0.21 goals-per-game average was the highest by a first-year defenseman since 2015-16 (Shayne Gostisbehere, 0.27)...Makar's 38 assists ranked second among all rookies...Was first among rookie blueliners in even-strength goals (8) and points (31) as well as power-play goals (4)...Finished second among all rookies in power-play points (19) and assists (15)...Makar and Vancouver's Quinn Hughes, who led all rookies with 53 points in 68 games, became the first defensemen to rank 1-2 in rookie scoring in the NHL's modern era (since 1943-44)...Overall, only 17 rookie defensemen in NHL history have reached the 50-point mark in a season, with Makar and Hughes the first since Vladimir Malakhov (52) in 1992-93 with the NY Islanders...Led all Colorado defensemen in points, goals and assists, all franchise records for a rookie blueliner...His four game-winning tallies were also a franchise mark for a first-year defender...Made his regular-season debut in the season opener vs. Calgary on Oct. 3 and had an assist... Notched points in each of his first five games, Oct. 3-14, becoming the fifth defenseman in NHL history to open his career with points in each of his first five career games...In fact, Makar's five-game streak ended up tied for the second-longest by a blueliner to begin a career

(Marek Zidlicky, six, 2003-04 with Nashville)...Makar's five-game point streak to begin his career equaled the Avalanche record set by Alex Tanguay in 1999-00... Tied for first among rookies in points (10) and assists (nine) in October, with his nine assists an Avalanche record for a rookie defenseman in that month...Tallied his first regular-season goal on Oct. 25 at Vegas...Named the NHL's Rookie of the Month for November, the first Avalanche defenseman to ever be named NHL Rookie of the Month and the first Colorado player since Gabriel Landeskog in February 2012...Makar led all NHL rookies and all NHL defensemen in points (16) and goals (seven) in 14 November games...His 16 points were the third-most ever by a rookie defenseman in November and the most by a rookie defenseman in ANY month since Alexei Zhitnik (19) in March of 1993 with Los Angeles... Makar's seven goals tied the franchise record for a defenseman in a single month and also equaled the third-most ever by an NHL rookie blueliner in one month... He scored three game-winning goals in November, the most by any rookie defenseman within a single calendar month in NHL history...Selected as the NHL's Third Star of the week for Nov. 4-10...Was the first rookie defenseman in franchise history to score a goal in three straight games, Nov. 7-12...In fact, he was just the 11th rookie blueliner to have a three-game goal streak over the last 30 years (since 1989-80)...Recorded three points on Nov. 7 vs. Nashville and followed that up with a pair of goals on Nov. 9 vs. Columbus...He was just the second rookie defensemen in Avalanche/Nordiques history to post consecutive multi-point outings, joining David Pichette (Dec. 7-10, 1980), and the first to score two goals in a game...Potted the game-winning goal in two straight contests, Nov. 9-12, the eighth rookie defenseman in NHL history to score the winning tally in consecutive games...Had four assists on Nov. 16 at Vancouver, setting a franchise rookie record for assists by a defenseman in a single game and matching the record in points (Quebec's Jeff Brown, Oct. 13, 1986 at Vancouver)...Surpassed the 20-point mark in that Nov. 16 victory, becoming just the fourth defenseman in NHL history to record 20 or more points in his first 20 career games...He was only the second to do so in the modern era (since 1943-44) and the first since Larry Murphy nearly 40 years ago...Makar was the fourth defenseman to be the first rookie to surpass 20 points, joining Nicklas Lidstrom (22 GP with Detroit in 1991-92), Bobby Orr (33 GP with Boston in 1966-67) and Hap Day (18 GP with Toronto St. Pats in 1924-25)...It was the most points by any Avalanche defender through the team's first 20 contests...Collected an assist on five consecutive Avalanche goals from Nov. 16-19, becoming the sixth rookie defen-

seman in NHL history to assist on five consecutive team goals...Logged a career-high 27:45 of ice time on Nov. 23 vs. Toronto, the most minutes by a Colorado rookie blueliner since April 26, 2013 (Tyson Barrie 28:48 at Phoenix)... Suffered an upper-body injury on Dec. 7 at Boston, forcing him to miss eight games (Dec. 9-23)...Placed on IR, Dec. 13 (retro to Dec. 7), and activated on Dec. 27...Makar's 29 points on Jan. 1 were the most by a rookie blueliner through New Years Day since Lidstrom (35) in 1991-92...Surpassed the 30-point mark on Jan. 4 at New Jersey, becoming the eighth defenseman in history to record his first 30 career regular-season points in 33 games or fewer, and the first since Lidstrom in 1991-92...Scored his 11th goal of the year on Jan. 18 vs. St. Louis, breaking the single-season franchise record for a rookie defenseman (10) set by John-Michael Liles in 2003-04...With an assist on Feb. 4 in Buffalo, Makar broke the franchise record for the most points by a rookie defenseman in a single season with 38, topping the previous mark of 37 set by Bruce Bell for Quebec in 1984-85...Missed five games due to an upper-body injury, March 2-9...Returned to the lineup for what turned out to be the season finale on March 11 vs. NY Rangers and picked up three assists that night to surpass the 50-point mark. PLAYOFFS: Recorded 15 points (4g/11a) in 15 contests during the 2020 Stanley Cup Playoffs...His 15 points were the second most ever by an NHL rookie defenseman in a single postseason, trailing only Quinn Hughes' 16 points (2g/14a) in 17 contests this year...Led all rookies this postseason in points-per-game (1.00) and plus/minus (+12), while ranking second in assists and third in both points and goals (tied)...Makar is just the fifth rookie ever—and the only defenseman on that list—to average at least a point-per-game during a single postseason (min 15 GP), joining Don Maloney (1979, NY Rangers), Dino Ciccarelli (1981, Minnesota), Marian Stastny (1982, Quebec) and Ville Leino (2010, Philadelphia)...Makar became the first defenseman to record 21 or more points in first 25 career playoff games since Sergei Zubov in 1995...His 15 points (4g/11a) were the most by an Avalanche defender in a postseason since Rob Blake (19) in 2001...It was the second-most points in a single postseason by a rookie in franchise history (Marian Stastny, 17 in 1982) and the fourth-most by an Avalanche/Nordigues defenseman in a single playoff year...Recorded points in five straight games from Aug. 12-19 and again from Aug. 24-Sept. 2, the second rookie in NHL history to record multiple point streaks of five or more games in a single playoff year, joining Don Maloney in 1979 (7 games and 5 games with NY Rangers)...Scored a goal 19 seconds into the third period of Game 4 of Colorado's first-round series against

# **STATISTICS**

				REG	ULAR SEA	SON								PLAY0FF	S	
SEASON	TEAM	LEAGUE	GP	G	Α	PTS	PIM	+/-	PP	SH	GW	GP	G	Α	PTS	PIM
2014-15	Flames Midge	t aaa amhl	34	7	16	23	14	-	-	-	-	2	0	0	0	0
	Brooks	AJHL	3	1	4	5	4	-	-	-	-	20	1	6	7	4
2015-16	Brooks	AJHL	54	10	45	55	28	-	-	-	-	13	3	11	14	0
2016-17	Brooks	AJHL	54	24	51	75	18	-	-	-	-	13	5	13	18	4
2017-18	UMass	Hockey East	34	5	16	21	20	-	-	-	-	-	-	-	-	-
	Canada	WJC	7	3	5	8	0	-	-	-	-	-	-	-	-	-
2018-19	UMass	Hockey East	41	16	33	49	31	-	-	-	-	-	-	-	-	-
	Colorado	NHL	-	-	-	-	-	-	-	-	-	10	1	5	6	0
2019-20	Colorado	NHL	57	12	38	50	12	+12	4	0	4	15	4	11	15	0
2020-21	Colorado	NHL	44	8	36	44	12	+17	4	0	3	10	2	8	10	2
NHL TOTAL	LS		101	20	74	94	24	+29	8	0	7	35	7	24	31	2

VS. NHL																	
	GP	G	Α	PTS	PIM		GP	G	Α	PTS	PIM		GP	G	Α	PTS	PIM
Anaheim	7	0	6	6	2	Edmonton	2	0	0	0	0	Pittsburgh	2	0	1	1	0
Arizona	7	0	6	6	2	Florida	2	0	0	0	0	San Jose	7	2	7	9	0
Boston	2	0	1	1	0	Los Angeles	8	2	4	6	6	St. Louis	11	4	10	14	4
Buffalo	2	0	1	1	0	Minnesota	12	4	10	14	0	Tampa Bay	2	0	2	2	0
Calgary	2	0	2	2	0	Montreal	1	0	1	1	0	Toronto	2	0	1	1	0
Carolina	1	0	1	1	0	Nashville	2	1	3	4	0	Vancouver	1	0	4	4	0
Chicago	2	1	0	1	0	New Jersey	1	0	1	1	0	Vegas	7	2	1	3	4
Colorado	-	-	-	-	-	NY Islanders	2	0	2	2	0	Washington	2	0	1	1	0
Columbus	2	2	1	3	0	NY Rangers	2	0	3	3	2	Winnipeg	2	1	0	1	0
Dallas	4	0	2	2	2	Ottawa	2	1	1	2	2						
Detroit	1	0	2	2	0	Philadelphia	1	0	0	0	0						

Arizona on Aug. 17, the second-fastest goal to begin a period in Avalanche/Nordiques franchise history (Peter Forsberg, 0:17, April 22, 1998 vs. Edmonton, 3rd period)...Notched three assists in Game 3 vs. Dallas on Aug. 26, establishing a new franchise record for assists in a playoff game by a first-year defenseman and matching the franchise mark for most points in a postseason contest by a rookie blueliner (Jeff Brown, April 12, 1987 vs. Hartford, 1g/2a)...Makar's three points were the most ever by an Avalanche rookie defenseman in a postseason contest, and he became the 21st rookie blueliner in NHL history with 3+ points in a playoff game...Recorded a postseason career-high 32:01 of ice time in Game 7 vs. Dallas on Sept. 4, the most minutes ever by an Avalanche rookie in the playoffs.

**2018-19:** Captured the Hobey Baker Award as a sophomore at the University of Massachusetts, becoming the first player in school history to win college hockey's top individual prize...Helped UMass reach its first-ever NCAA Frozen Four (lost to Minnesota Duluth in the championship game), achieve its first No. 1 ranking in school history, set program records in wins and conference wins, and capture the team's first-ever Hockey East regular-season championship...Was voted the Hockey East Player of the Year by unanimous selection and was named an AHCA First Team (East) All-American...Became the first player in school history to win league player of the year...Also received the Leonard Fowle Award as New England Player of the Year...Led Hockey East and ranked first nationally among all NCAA defensemen with 49 points (16g/33a) in 41 games...Was the first defenseman in history to lead Hockey East in overall scoring and broke the UMass single-season school record for points by a defenseman (41) set by Thomas Poeck in 2003-04...Makar's 1.20 points-per-game average ranked eighth among all NCAA skaters...Totaled 30 points (8g/22a) in 24 conference games (1.25 per contest), first among blueliners and second overall in the league...Makar, the Minutemen's alternate captain, was recognized as Hockey East Defensive Player of the Week three times, Player of the Week three times and was the Hockey East Player of the Month in October... Was named the Most Outstanding Player of the NCAA Northeast Regional. PLAYOFFS: Seventy two hours after winning the Hobey Baker Award and 48 hours after playing in the NCAA championship game, Makar scored his first NHL goal on his first shot in the opening period of Colorado's Game 3 victory against Calgary on April 15...He became the first defenseman in history to score his first career goal while making his NHL debut in the Stanley Cup Playoffs...Overall, he was the seventh player in history to make his League debut in the playoffs and score, and the first Colorado/Quebec skater to do so... Despite playing just 10 games, Makar ended up leading all NHL rookie defensemen with six points (1g/5a) during the Stanley Cup Playoffs...His six points tied the franchise rookie record for a blueliner set by Quebec's Jeff Brown in 1987... Only two rookie skaters had more points during the 2019 postseason, Carolina left wing Warren Foegele (9) and Dallas left wing Roope Hintz (8)...Finished the playoffs with a +3 plus/minus rating, tied for fifth on the team, and his six points ranked second among Avalanche rearguards.

**2017-18:** Named a Hockey East Third Team All-Star and was selected to the Hockey East All-Rookie Team as a freshman at the University of Massachusetts... Tallied 21 points (5g/16a) in 34 games, finishing second on the Minutemen in assists and fifth in scoring...His 21 points placed him fourth among Hockey East rookie defensemen...Ranked second on the team in shots (112) and plus/minus rating (+9)...Helped Team Canada win the gold medal at the 2018 IIHF World Junior Championship in Buffalo...Was named to the tournament's all-star team after recording eight points (3g/5a) in seven games, tops among Canadian defensemen and tied for first among all blueliners.

**2016-17:** Named the Canadian Junior Hockey League's Most Valuable Player, Alberta Junior Hockey League Most Valuable Player and the AJHL's Most Outstanding Defenseman...Led all AJHL defensemen in scoring with 75 points (24g/51a) in 54 games...That point total ranked sixth in the league and his 1.47 points-per-game average tied him for fourth...Added 18 points (5g/13a) in 13 playoff contests to help the Brooks Bandits to their second consecutive AJHL championship, earning playoff MVP honors...His 18 playoff points led all league blueliners...Registered eight points (3g/5a) in five games to help Brooks capture the 2017 Western Canada Cup and received CJHL top defenseman honors...Received the Roland Mercier Trophy as MVP of the Royal Bank Cup (Canadian Junior A championship series), becoming the first player in the nearly 50-year history of the award to earn it in back-to-back seasons.

**2015-16:** Named the AJHL Rookie of the Year after totaling 55 points (10g/45a) in 54 games during his first full season for Brooks...His 45 assists were tied for first among league defensemen and ninth among all skaters...Added 14 points (3g/11a) in 13 postseason games...Earned the Roland Mercier Trophy as MVP of the Royal Bank Cup.

**2014-15:** Began the season with the Calgary Flames Midget AAA team of the Alberta Midget Hockey League, where he tallied 23 points (7g/16a) in 34 contests... Joined the Brooks Bandits and recorded five points (1g/4a) in three regular-season contests before adding seven points (1g/6a) in 20 postseason contests.

**Other:** Was the highest-ever draft pick from the Alberta Junior Hockey League, surpassing Joe Colborne (Camrose Kodiaks), who was selected by the Boston Bruins with the 16th overall pick in 2008...Was the top-rated North American defenseman in NHL Central Scouting's final rankings for the 2017 draft...Was the ninth-best skater overall on that list...Selected by the Medicine Hat Tigers in the eighth round of the 2013 WHL Bantam Draft.

# INTERNATIONAL

Helped Canada win the gold medal at the 2018 IHF World Junior Championship in Buffalo...Was named to the tournament's all-star team after recording eight points (3g/5a) in seven games, tops among Canadian defensemen and tied for first among all blueliners...Served as captain of Team Canada West at the 2016 World Junior A Challenge, totaling eight points (4g/4a) in four games, including a single-game record five points by a defenseman.

# **PERSONAL**

Skated with 60 children fighting cancer and their families as part of the Avalanche's Break the Ice program and the NHL's Hockey Fights Cancer initiative... Participated in the Avs' TeamFit program, which encourages and promotes fitness and nutrition basics through interactive sessions for students...Resides in Calgary during the offseason.



# MIKHAIL MALTSEV

LEFT WING HEIGHT: 6' 3" WEIGHT: 198 LBS. SHOOTS: LEFT BORN: MARCH 12, 1998 (ST. PETERSBURG, RUSSIA)

TRANSACTIONS: New Jersey's fifth selection (fourth round, 102nd overall) in the 2016 NHL Entry Draft...Acquired by Colorado in exchange for Ryan Graves and a second-round selection (No. 61 overall, originally NY Islanders - Avalanche selected Sean Behrens) in the 2021 NHL Draft, July 15, 2021.

# **CAREER HIGHS**

**Goals/Game:** 1 (6x), last: April 27, 2021 vs. Philadelphia **Assists/Game:** 1 (3x), last: April 29, 2021 vs. Philadelphia

**Points/Game:** 2, April 18, 2021 vs. NY Rangers **Point Streak:** 2 games, April 27-29, 2021

Goal Streak: None Assist Streak: None

Shots/Game: 6, March 18, 2021 vs. Pittsburgh Ice Time/Game: 17:42, April 15, 2021 at NY Rangers Plus/Minus: +2, Feb. 16, 2021 at NY Rangers Consec. Games: 16 games, Feb. 28-March 26, 2021

Mult. Pt. Games: 1 total - 2 pts (1)

Career Shootouts: None

Career Penalty Shots: No attempts

Career OT goals: None

# 2020-21 SEASON

Completed his rookie season with the Devils in 2020-21, finishing with nine points (6g/3a) in 33 contests...Made his NHL debut on Jan. 31 at Buffalo and recorded his first NHL goal/point in his second career appearance on Feb. 16 at NY Rangers...Was loaned to the KHL's SKA St. Petersburg to begin the 2020-21 campaign, and recorded one point (0g/1a) in four games before eventually joining New Jersey for training camp...Also skated in one game for the Devils' American Hockey League affiliate, the Binghamton Devils, recording one point (1g/0a).

# **CAREER**

**2019-20:** Spent his first season in North America with the Binghamton Devils of the American Hockey League...Tallied 21 points (11g/10a) in 49 games.

**Russia:** Prior to playing professionally in North America, Maltsev was part of the St. Petersburg organization in Russia, totaling eight points (1g/7a) in 35 career KHL contests with SKA St. Petersburg...Also collected 39 points (18g/21a) in 50 career contests for the club's junior team in the MHL and produced 49 points (14g/35a) in 90 outings with the organization's VHL team in Russia's second-tier league.

# INTERNATIONAL

Represented his country at the 2018 IIHF World Junior Championship and served as an alternate captain while recording two points (0g/2a) in five tournament games.

# **PERSONAL**

Resides in his hometown of St. Petersburg, Russia, during the offseason.

# STATISTICS

	REGULAR SEASON													PLAYOFF	S	
SEASON	TEAM	LEAGUE	GP	G	Α	PTS	PIM	+/-	PP	SH	GW	GP	G	Α	PTS	PIM
2016-17	SKA-Neva SBP	VHL	34	2	13	15	21	+13	-	-	-	11	3	2	5	4
	SKA-1946 SPB	MHL	14	5	9	14	2	+11	-	-	-	3	1	1	2	2
2017-18	SKA St. Petersburg	KHL	18	0	5	5	4	+5	-	-	-	-	-	-	-	-
	Russia U20	WJC	5	0	2	2	6	-2	-	-	-	-	-	-	-	-
	SKA-Neva SPB	VHL	25	5	12	17	10	+12	-	-	-	20	3	5	8	14
	SKA-1946 SPB	MHL	7	2	0	2	8	+1	-	-	-	1	1	0	1	16
2018-19	SKA St. Petersburg	KHL	13	1	1	2	0	-1	-	-	-	17	1	2	3	6
	SKA-Neva SPB	VHL	31	7	10	17	16	+12	-	-	-	-	-	-	-	-
2019-20	Binghamton	AHL	49	11	10	21	10	0	-	-	-	-	-	-	-	-
2020-21	SKA St. Petersburg	KHL	4	0	1	1	2	+2	-	-	-	-	-	-	-	-
	Binghamton	AHL	1	1	0	1	0	0	-	-	-	-	-	-	-	-
	New Jersey	NHL	33	6	3	9	4	-4	0	0	0	-	-	-	-	-
NHL TOTA	LS		33	6	3	9	4	-4	0	0	0	-	-	-	-	-

	GP	G	Α	PTS	PIM		GP	G	Α	PTS	PIM		GP	G	Α	PTS	PIM
Anaheim	-	-	-	-	-	Edmonton	-	-	-	-	-	Pittsburgh	5	0	0	0	0
Arizona	-	-	-	-	-	Florida	-	-	-	-	-	San Jose	-	-	-	-	-
Boston	2	0	0	0	2	Los Angeles	-	-	-	-	-	St. Louis	-	-	-	-	-
Buffalo	4	0	1	1	0	Minnesota	-	-	-	-	-	Tampa Bay	-	-	-	-	-
Calgary	-	-	-	-	-	Montreal	-	-	-	-	-	Toronto	-	-	-	-	-
Carolina	-	-	-	-	-	Nashville	-	-	-	-	-	Vancouver	-	-	-	-	-
Chicago	-	-	-	-	-	New Jersey	-	-	-	-	-	Vegas	-	-	-	-	-
Colorado	-	-	-	-	-	NY Islanders	4	1	0	1	2	Washington	7	1	0	1	0
Columbus	-	-	-	-	-	NY Rangers	7	3	1	4	0	Winnipeg	-	-	-	-	-
Dallas	-	-	-	-	-	Ottawa	-	-	-	-	-	15					
Detroit	-	-	-	-	-	Philadelphia	4	1	1	2	0						



# 20 RYAN MURRAY

DEFENSEMAN HEIGHT: 6'1" WEIGHT: 206 LBS. SHOOTS: LEFT BORN: SEPTEMBER 27, 1993 (REGINA, SASKATCHEWAN)

TRANSACTIONS: Columbus's first selection (first round, second overall) in the 2012 NHL Draft...Acquired by the New Jersey Devils in exchange for a fifth-round pick (Columbus selected Nikolai Makarov) in the 2021 NHL Draft, Oct. 8, 2020...Signed by Colorado as a free agent, Aug. 2, 2021.

# **CAREER HIGHS**

**Goals/Game:** 1 (15x), last: Dec. 9, 2019 at Washington **Assists/Game:** 3 (2x), last: April 4, 2021 vs. Washington **Points/Game:** 3 (2x), last: April 4, 2021 vs. Washington

Point Streak: 4 games, Jan. 10-17, 2014

Goal Streak: None

**Assist Streak:** 4 games, Jan. 10-17, 2014 **Shots/Game:** 6, November 24, 2018 at Pittsburgh

Ice Time/Game: 31:49, December 19, 2015 vs. Philadelphia

**Plus/Minus:** +4, November 20, 2015 vs. Nashville **Consec. Games:** 83 games, Oct. 9, 2015-Oct. 13, 2016 **Mult. Pt. Games:** 17 total – 2 pts (15), 3 pts (2)

**Career Shootouts:** No attempts **Career Penalty Shots:** No attempts

Career OT goals: None

# 2020-21 SEASON

Was acquired by the Devils during the offseason and registered 14 points (0g/14a) in 48 contests for New Jersey...Finished second on the team in plus/minus rating (+3), just behind Jesper Bratt (+4)...Earned his 100th NHL assist on March 30 at Boston...Tied his career high with three assists/points on April 4 vs. Washington, his second career three-point game (also: Feb. 16, 2019 at Chicago).

# **CAREER**

**2019-20:** Tallied nine points (2g/7a) in 27 regular-season games during his seventh season with the Blue Jackets...Missed almost three months (34 games, Dec. 16–Feb. 28) because of a lower-body injury...Also sat out six contests due to broken hand, Oct. 30–Nov. 9...Departed Columbus ranking eighth all-time among defensemen in points (110) and tied for sixth in assists (95). PLAYOFFS: Scored one goal while appearing in a postseason career-high nine games...Tallied his first career playoff goal in Game 2 of the Eastern Conference First Round series against Tampa Bay on Oct. 13 in Toronto.

**2018-19:** Set career highs and finished third among Blue Jackets defensemen in points (29) and assists (28) despite playing just 56 contests...Led all team defensemen and finished second overall on the club with a career-best +20 plus/minus rating...Missed the final 24 games of the regular season and the entire 2019 Stanley Cup Playoffs with an upper-body injury...Set a single-game career high with three assists/points on Feb. 16 at Chicago which also allowed him to reach 100 points for his NHL career. PLAYOFFS: Missed the final 24 games of the regular season and the entire 2019 Stanley Cup Playoffs with an upper-body injury.

**2017-18:** Tallied 12 points (1g/11a) in 44 games while missing 35 contests due to injury. PLAYOFFS: Had one assist in six playoff contests against Washington.

2016-17: Skated in 60 contests and recorded 11 points (2g/9a) with Columbus.

**2015-16:** Appeared in all 82 games for the first time in his career and tied for first among Blue Jackets defensemen in scoring with 25 points (4g/21a)...Led Columbus with 171 blocked shots...Recorded a blocked shot in 48 straight games from Dec. 17 to April 8, the longest streak since the Coyotes' Zbynek Michalek finished the 2008-09 campaign with a 77-game streak.

**2014-15:** Missed 68 games with knee and ankle injuries during his second NHL campaign.

2013-14: Totaled 21 points (4g/17a) in 66 games during his rookie season with the Blue Jackets...Finished second on the team in blocked shots (97) and fourth in average ice time (19:52)...Murray's 21 points tied him for 10th among NHL rookie blueliners, while his 19:52 ice time ranked fourth among first-year defenders...Made his NHL debut in the season opener on Oct. 4 vs. Calgary...Notched his first career assist on Oct. 10 at Buffalo...Scored his first NHL goal on Oct. 25 vs. Toronto (Jonathan Bernier). PLAYOFFS: Appeared in all five of the Blue Jackets' playoff contests (0g/1a)...Made his Stanley Cup Playoff debut in Game 1 of the First Round at Pittsburgh on April 16...Logged 30:23 of ice time and notched his first postseason point with an assist in the double-overtime Game 2 victory in Pittsburgh on April 19.

**2008-09–2012-13:** Prior to turning pro, Murray skated in 191 career Western Hockey League games with Everett Silvertips, recording 121 points (22g/99a) and a +51 rating...Earned a spot on the WHL (West) Second All-Star Team in 2010-11 and 2011-12...Served as team captain in his final two seasons and led all Everett defensemen in goals (9), assists (22) and points (31) during the 2011-12 campaign...Had his 2012-13 season cut short when he suffered a season-ending shoulder injury on Nov. 16, 2012 at Victoria.

# **INTERNATIONAL**

Helped Canada win gold at the 2016 IIHF World Championship, recording five points (0g/5a) and a +6 rating in 10 contests...Was part of Canada's bronze medal-winning team at the 2012 IIHF World Junior Championship, where he registered three points (0g/3a) and a +6 rating in six contests...Also represented his country at the World Championship that year (2012), becoming the second-youngest player to ever represent Hockey Canada at the IIHF World Championship (Paul Kariya in 1993)...Captained Team Canada at the 2011 IIHF World Under-18 Championship, ranking second on the team in points (10)...Appeared in three games for Team North America at the World Cup of Hockey in 2016.

# **PERSONAL**


Resides in Saskatchewan during the offseason.

# STATISTICS

				REG	ULAR SEA	SON					P	LAYOFF	S			
SEASON	TEAM	LEAGUE	GP	G	Α	PTS	PIM	+/-	PP	SH	GW	GP	G	Α	PTS	PIM
2008-09	Everett	WHL	-	-	-	-	-	-	-	-	-	5	0	1	1	2
2009-10	Everett	WHL	52	5	22	27	31	+33	3	0	-	7	2	5	7	2
2010-11	Everett	WHL	70	6	40	46	45	+18	3	0	-	4	1	2	3	4
2011-12	Everett	WHL	46	9	22	31	31	0	2	1	-	4	3	2	5	0
	Canada	WJC	6	0	3	3	0	+6	0	0	0	-	-	-	-	-
	Canada	WC	6	0	0	0	0	+1	-	-	-	-	-	-	-	-
2012-13	Everett	WHL	23	2	15	17	14	0	2	0	-	-	-	-	-	-
2013-14	Columbus	NHL	66	4	17	21	10	+4	3	0	0	5	0	1	1	0
2014-15	Columbus	NHL	12	1	2	3	8	+1	1	0	0	-	-	-	-	-
2015-16	Columbus	NHL	82	4	21	25	40	-10	1	0	0	-	-	-	-	-
	Canada	WC	10	0	5	5	0	+6	0	0	0	-	-	-	-	-
2016-17	Columbus	NHL	60	2	9	11	24	+3	0	0	0	-	-	-	-	-
	North America	W-Cup	3	0	0	0	0	-3	-	-	-	-	-	-	-	-
2017-18	Columbus	NHL	44	1	11	12	8	+4	0	0	0	6	0	1	1	2
	Canada	WC	10	0	1	1	4	-1	-	-	-	-	-	-	-	-
	Cleveland	AHL	1	1	0	1	0	0	-	-	-	-	-	-	-	-
2018-19	Columbus	NHL	56	1	28	29	10	+20	0	0	0	-	-	-	-	-
2019-20	Columbus	NHL	27	2	7	9	4	-9	0	0	0	9	1	0	1	2
2020-21	New Jersey	NHL	48	0	14	14	8	+3	0	0	0	-	-	-	-	-
NHL TOTAL	IHL TOTALS			15	109	124	112	+16	5	0	0	20	1	2	3	4

MO	B.I	
VS.	N	н

	GP	G	Λ	PTS	PIM		GP	G	Λ	PTS	PIM		GP	G	Λ	PTS	PIM
		u	Α	FIS	FIIVI			u	Α	FIS	FIIVI			u	Α	FIS	FIIVI
Anaheim	9	0	1	1	0	Edmonton	9	0	3	3	4	Pittsburgh	24	1	4	5	4
Arizona	10	0	2	2	6	Florida	13	0	4	4	4	San Jose	5	1	2	3	2
Boston	18	0	6	6	4	Los Angeles	10	0	2	2	4	St. Louis	11	0	4	4	6
Buffalo	20	0	8	8	1	Minnesota	8	0	2	2	4	Tampa Bay	15	0	4	4	4
Calgary	10	0	4	4	2	Montreal	13	0	0	0	12	Toronto	14	3	3	6	4
Carolina	18	1	7	8	4	Nashville	7	1	1	2	2	Vancouver	10	0	3	3	6
Chicago	9	0	4	4	2	New Jersey	16	0	3	3	2	Vegas	3	0	0	0	0
Colorado	7	1	4	5	4	NY Islanders	22	2	2	4	4	Washington	22	2	8	10	12
Columbus	-	-	-	-	-	NY Rangers	25	1	8	9	2	Winnipeg	9	0	4	4	2
Dallas	7	1	1	2	0	Ottawa	15	0	4	4	4						
Detroit	14	Ω	1	1	2	Philadelphia	22	1	7	8	1						



# ALEX NEWHOOK

CENTER HEIGHT: 5'10" WEIGHT: 190 LBS. SHOOTS: LEFT BORN: JANUARY 28, 2001 (ST. JOHN'S, NEWFOUNDLAND)

TRANSACTIONS: Colorado's second selction (first round, 16th overall) in the 2019 NHL Draft.

CAREER HIGHS
Goals/Game: None

**Assists/Game:** 2, May 10, 2021 at Vegas **Points/Game:** 2, May 10, 2021 at Vegas

Point Streak: None Goal Streak: None Assist Streak: None

**Shots/Game:** 4, May 13, 2021 vs. Los Angeles **Ice Time/Game:** 15:29, May 12, 2021 vs. Los Angeles **Plus/Minus:** +1 (5x), last: May 12, 2021 vs. Los Angeles

**Consec. Games:** 6 games, May 5-13, 2021 **Mult. Pt. Games:** 1 total – 2 pts (1)

Career Shootouts: None

Career Penalty Shots: No attempts

Career OT goals: None

# 2020-21 SEASON

Appeared in Colorado's final six games of the season, recording three assists with a +5 plus/minus rating...Made his NHL debut on May 5 at San Jose...Recorded his first NHL point with an assist on May 7 at Los Angeles...Tallied his first career multi-point game with a pair of assists on May 10 at Vegas...Signed to a threeyear, entry-level contract on March 31...Recorded nine points (5g/4a) in eight games for the Colorado Eagles (AHL)...Made his pro debut on April 13 vs. Bakersfield...Completed his sophomore year at Boston College, where he had 16 points (7g/9a) in 12 games after missing the first half of the season due to quarantine protocols preceding the 2021 IIHF World Junior Championship in Edmonton...Had six points (3g/3a) at the World Juniors, helping Canada win a silver medal. PLAY-OFFS: Made his Stanley Cup Playoffs debut in Game 1 of Colorado's first-round series vs. St. Louis on May 17, finishing with one shot and one hit in 7:07 of ice time... Scored his first NHL goal in Game 3 of the Avs' first-round series vs. St. Louis, the third player in franchise history to score his first NHL goal in the Stanley Cup Playoffs, joining Cale Makar, who did it in Game 3 of the 2019 R1 vs. Calgary (April 15, 2019) and Quebec's Janne Laukkanen in Game 2 of the 1995 CQF vs. NY Rangers (May 8, 1995)... At 20 years and 113 days of age, Newhook was the sixth youngest player in Quebec/Colorado history to score his first career Stanley Cup Playoff goal behind Nathan MacKinnon (18 years, 230 days), Ryan O'Reilly (19 years, 70 days), Randy Moller (19 years, 229 days), Wojtek Wolski (20 years, 57 days) and Bruce Bell (20 years, 67 days)...Finished with two points (1g/1a) in eight contests...Registered his first career postseason assist in Game 5 vs. Vegas in Colorado's second-round series.

# **CAREER**

**2019-20:** Earned the Tim Taylor Award as the NCAA Division I Rookie of the Year, the first player from Boston College to do so...Was named the Hockey East Rookie of the Year, the ninth player in program history to be recognized as the league's top first-year player...Collected 42 points (19g/23a) in 34 games in his freshman campaign, ranking ninth nationally in points per game and 12th in goals per game...Was named a Hockey East Second Team All-Star and was a unanimous selection to the All-Rookie Team...Led all NCAA freshmen in goals (19), game-winning goals (4) and shorthanded goals (3)...Ranked third in the country in plus-minus (+28)...Tied for the team lead in scoring and paced all first-year skaters in the conference...Became just the 12th NCAA player age 19 or younger to record 40 points in the last decade.

**2018-19:** Served as Victoria's team captain and led the British Columbia Hockey League with 102 points (38g/64a) in 53 games en route to winning the Vern Dye Memorial Trophy as league MVP...Earned BCHL First Team All-Star honors...Also paced the BCHL in assists and points-per-game (1.92), while his 38 goals ranked third...Added a league-leading 24 points (11g/13a) in 15 postseason contests for the Grizzlies...Represented Canada at the 2019 IIHF Under-18 Men's World Championship in Sweden, registering 10 points (5g/5a) in seven tournament contests to tie for the team scoring lead.

**2017-18:** Won the Bruce Allison Memorial Trophy as the BCHL's rookie of the year and was named a BCHL First-Team All-Star during his first year with Victoria... Ranked first among league rookies with 66 points (22g/44a) in 45 games...Also led all rookies in assists and was second in goals.

**Other:** Was the 13th-rated North American skater in NHL Central Scouting's final rankings for the 2019 draft, moving up from the No. 16 spot in the mid-term rankings...Is just the third player the franchise has selected that was born in Newfoundland and the first since the team moved to Denver...Suited up for Team Canada Black at the 2017 World Under-17 Hockey Challenge.

Personal: His sister, Abby, plays hockey at Boston College.

# ALEX **NEWHOOK**

# **STATISTICS**

					F	REGULAR S	SEASON					P	LAYOFFS			
SEASON	CLUB	LEAGUE	GP	G	Α	PTS	PIM	+/-	PP	SH	GW	GP	G	Α	PTS	PIM
2017-18	Victoria	BCHL	45	22	44	66	10	-	6	0	3	12	3	6	9	8
2018-19	Victoria	BCHL	53	38	64	102	21	-	5	0	5	15	11	13	24	2
2019-20	Boston College	Hockey East	34	19	23	42	8	+28	4	3	4	-	-	-	-	-
2020-21	Boston College	Hockey East	12	7	9	16	8	-1	4	0	1	-	-	-	-	-
	Canada	WJC	6	3	3	6	2	+8	-	-	-	-	-	-	-	-
	Colorado	AHL	8	5	4	9	4	-2	3	0	1	-	-	-	-	-
	Colorado	NHL	6	0	3	3	2	+5	0	0	0	8	1	1	2	2
NHL TOTA	LS	3	3	2	+5	0	0	0	8	1	1	2	2			

	GP	G	Α	PTS	PIM		GP	G	Α	PTS	PIM		GP	G	Α	PTS	PIM
Anaheim	-	-	-	-	-	Edmonton	-	-	-	-	-	Pittsburgh	-	-	-	-	-
Arizona	-	-	-	-	-	Florida	-	-	-	-	-	San Jose	1	0	0	0	0
Boston	-	-	-	-	-	Los Angeles	4	0	1	1	2	St. Louis	-	-	-	-	-
Buffalo	-	-	-	-	-	Minnesota	-	-	-	-	-	Tampa Bay	-	-	-	-	-
Calgary	-	-	-	-	-	Montreal	-	-	-	-	-	Toronto	-	-	-	-	-
Carolina	-	-	-	-	-	Nashville	-	-	-	-	-	Vancouver	-	-	-	-	-
Chicago	-	-	-	-	-	New Jersey	-	-	-	-	-	Vegas	1	0	2	2	0
Colorado	-	-	-	-	-	NY Islanders	-	-	-	-	-	Washington	-	-	-	-	_
Columbus	-	-	-	-	-	NY Rangers	-	-	-	-	-	Winnipeg	-	-	-	-	-
Dallas	-	-	-	-	-	Ottawa	-	-	-	-	-	1-5					
Detroit	-	-	-	-	-	Philadelphia	-	-	-	-	-						



# 13 VALERI NICHUSHKIN

RIGHT WING HEIGHT: 6-4 WEIGHT: 210 LBS. SHOOTS: LEFT BORN: MARCH 4, 1995 (CHELYABINSK, RUSSIA)

TRANSACTIONS: Dallas' first selection (first round, 10th overall) in the 2013 NHL Draft...Signed by Colorado as a free agent, Aug. 19, 2019.

# **CAREER HIGHS**

Goals/Game: 2 (3x), last: March 5, 2021 vs. Anaheim Assists/Game: 3, Dec. 7, 2013 vs. Philadelphia Points/Game: 4, Dec. 7, 2013 vs. Philadelphia Point Streak: 4 games, Dec. 7-13, 2019 Goal Streak: 2 games (3x), last: Feb. 4-6, 2020 Assist Streak: 3 games (3x), last: Dec. 21-27, 2019 Shots/Game: 7 (2x), last: March 5, 2021 vs. Anaheim Ice Time/Game: 20:41, Feb. 22, 2020 at Los Angeles Plus/Minus: +4 (2x), last: Feb. 4, 2020 at Buffalo Consec. GP: 63 games, Jan. 6, 2020-March 31, 2021 Mult. Pt. Games: 14 total – 2 pts (10), 3 pts (3), 4 pts (1)

Career Shootouts: 0-1 (0.0%)
Career Penalty Shots: 1-4 (25.0%)

# 2020-21 SEASON

Appeared in 55 of 56 games, second-most on the team, and recorded 10 goals and 11 assists for 21 points...Finished third on the team with a career-high four game-winning goals...Was also third on the club in hits (65)...Scored his second career shorthanded tally on Jan. 26 vs. San Jose...Skated in his 300th NHL game on Feb. 14 at Vegas...Tied his career high with two goals, which included his first career overtime tally, on March 5 vs. Anaheim...Missed his only game of the year on April 2 vs. St. Louis (upper body). **PLAYOFFS:** Collected three points (1g/2a) in 10 postseason games, equaling his career best in points from the 2020 Stanley Cup Playoffs and setting a new career best in assists...Ranked second on the team with 30 hits and finished with 13 blocked shots, tied for fourth on the team and first among Avs forwards...Registered a postseason career best six shots in Game 1 of Colorado's first-round series against St. Louis on May 17...Averaged 1:37 of average ice time on the penalty kill, ranked third among Colorado forwards.

# CAREEF

**2019-20:** Finished second on the Avalanche and tied for eighth in the NHL in plus/minus rating (+26)...Only three NHL forwards posted a higher plus/minus rating: Artemi Panarin (+36), Anthony Cirelli and Brayden Point (both +28)... Nikita Kucherov tied Nichushkin at +26...Ranked seventh on the team with 13 goals, one shy of his career high...Had a career best three game-winning goals,

tied for sixth on the club...Scored his first career shorthanded goal on Dec. 4 at Toronto, the game winner in a 3-1 victory...Tallied goals in back-to-back games, Dec. 7-9, only the second time he has done that in his career (Feb. 5-8, 2014)... Had a four-game point streak, Dec. 7-13, longest of his NHL career...Recorded a Gordie Howe hat trick on Dec. 23 at Vegas...Did not dress on Jan. 4 at New Jersey (illness)...Recorded his 100th NHL point on March 2 at Detroit. PLAYOFFS: Registered three points (2g/1a) in 15 playoff outings...Logged a postseason career-high eight hits in Game 2 of Colorado's second-round series against Dallas on Aug. 24...Finished with 53 hits, second-most on the team.

**2018-19:** Returned to the Dallas Stars for his fourth season with the club after spending the previous two years in Russia...Tallied 10 points (0g/10a) in 57 games played...Skated in his 200th career NHL game on Jan. 8 at St. Louis. PLAYOFFS: Appeared in one postseason contest, Game 3 of the first round series vs. Nashville on April 15.

**2017-18:** Recorded 27 points (16g/11a) in 50 regular-season games with CSKA Moscow (KHL)...Led the team in games played...Ranked third on the squad in goals and fifth in points...Tied for first in the KHL in shorthanded goals (3) and overtime goals (2), and ranked second in game-winning tallies (7)...Recorded nine points (3g/6a) in 19 postseason contests, helping CSKA reach the Gagarin Cup Final.

**2016-17:** Registered 24 points (11g/13a) in 36 regular-season games with CSKA Moscow (KHL)...Ranked eighth in the KHL with a team-high +25 plus/minus rating...Added five points (1g/4a) in nine postseason contests.

**2015-16:** Notched 29 points (9g/20a) in 79 regular-season contests with Dallas, matching career highs in assists and games played. PLAYOFFS: Dressed in 10 postseason contests with the Stars, notching one assist.

**2014-15:** Missed 59 games from Nov. 8—March 27 after having hip surgery... Returned to the lineup on April 3 vs. St. Louis...Also missed seven games earlier in the year due to injury from Oct. 14-28...Appeared in five games with the Texas Stars of the American Hockey League (0g/4a).

**2013-14:** Registered 34 points (14g/20a) in 79 games during his first NHL campaign...Finished the season tied for eighth among league rookies in points and tied for ninth in goals...Posted a +20 plus/minus rating, second on the team and tied for fifth among NHL rookies...Was an even-or-plus skater in 62 of his 79 tilts...Made his NHL debut on Oct. 3 vs. Florida, becoming the youngest player in Dallas Stars history and the fifth-youngest in franchise history (18 years, 276 days)...Scored his first NHL goal on Nov. 3 at Ottawa...Registered a career-high +4 rating and posted two assists (0g/2a) for the first multi-point game on Nov. 14 at Calgary...Earned a career-high four points (1g/3a) on Dec. 7 vs. Philadelphia. PLAYOFFS: Made his Stanley Cup Playoff debut, recording two points (1g/1a) in six contests...Recorded an assist in his first career playoff contest in Game 1 of the Western Conference First Round at Anaheim on April 16...Scored his first career postseason goal in Game 3 vs. Anaheim on April 21.

**2012-13:** Won the Aleksei Cherepanov Award as the top rookie in the Kontinental Hockey League (KHL) with Traktor Chelyabinsk.

# INTERNATIONAL

Won a bronze medal with Team Russia at the 2017 IIHF World Championship, recording three assists (0g/3a) in six games...Represented his country at the 2014 Winter Olympic Games in Sochi, Russia, scoring one goal (1g/0a) in five contests...He was the youngest player to compete for Team Russia at the Olympics...Won a bronze medal with his country at the 2013 IIHF World Junior Championship in Ufa, Russia...Also competed for his nation at the 2013 IIHF U18 World Championship in Sochi, finishing tied for fourth on the team with seven points (4g/3a) in six games...Skated for Team Russia at the 2012 IIHF U18 World Championship in the Czech Republic, posting two goals (2g/0) in six contests...Competed at the 2011 World Junior A Challenge, the 2012 World Under-17 Hockey Challenge.

# **PERSONAL**

Resides in Russia with his wife, Svetlana...Last name is pronounced nih-CH00SH-kihn.

# STATISTICS

	REGULAR SEASON													_AYOFFS		
SEASON	TEAM	LEAGUE	GP	G	Α	PTS	PIM	+/-	PP	SH	GW	GP	G	Α	PTS	PIM
2012-13	Chelyabinsk	KHL	18	4	2	6	0	6	-	-	-	25	6	3	9	0
	C. Chelyabinsk	VHL	15	8	2	10	4	-	-	-	-	-	-	-	-	-
	B.M. Chelyabinsk	MHL	9	4	4	8	0	-	-	-	-	-	-	-	-	-
	Russia	WJC	6	1	1	2	25	-	-	-	-	-	-	-	-	-
2013-14	Dallas	NHL	79	14	20	34	8	+20	2	0	2	6	1	1	2	2
	Russia	Olympics	5	1	0	1	0	-	-	-	-	-	-	-	-	-
2014-15	Dallas	NHL	8	0	1	1	2	-5	0	0	0	-	-	-	-	-
	Texas	AHL	5	0	4	4	12	-6	-	-	-	-	-	-	-	-
2015-16	Dallas	NHL	79	9	20	29	12	+2	1	0	1	10	0	1	1	2
2016-17	CSKA Moscow	KHL	36	11	13	24	9	-	-	-	-	9	1	4	5	4
	Russia	WC	6	0	3	3	0	-	-	-	-	-	-	-	-	
2017-18	CSKA Moscow	KHL	50	16	11	27	14	-	-	-	-	19	3	6	9	12
2018-19	Dallas	NHL	57	0	10	10	0	-4	0	0	0	1	0	0	0	0
2019-20	Colorado	NHL	65	13	14	27	14	+26	1	1	3	15	2	1	3	2
2020-21	Colorado	NHL	55	10	11	21	4	+9	0	1	4	10	1	2	3	10
NHL TOTAL	.S		343	46	76	122	40	+48	4	2	10	42	4	5	9	16

V/C	B.I	••	ı
VO.	N	п	L

	GP	G	Α	PTS	PIM		GP	G	Α	PTS	PIM		GP	G	Α	PTS	PIM
Anaheim	21	4	6	10	0	Edmonton	10	0	1	1	0	Pittsburgh	7	0	2	2	0
Arizona	16	3	4	7	0	Florida	7	0	0	0	2	San Jose	18	4	3	7	2
Boston	8	1	2	3	0	Los Angeles	19	1	4	5	0	St. Louis	24	0	3	3	0
Buffalo	7	2	3	5	0	Minnesota	22	2	4	6	4	Tampa Bay	6	1	1	2	2
Calgary	12	1	5	6	4	Montreal	7	1	1	2	2	Toronto	8	4	2	6	0
Carolina	7	1	4	5	0	Nashville	19	1	4	5	6	Vancouver	10	4	2	6	0
Chicago	16	2	2	4	2	New Jersey	5	2	3	5	0	Vegas	12	1	1	2	5
Colorado	11	0	2	2	0	NY Islanders	8	3	1	4	0	Washington	8	0	2	2	5
Columbus	8	0	1	1	0	NY Rangers	8	1	1	2	0	Winnipeg	13	2	4	6	6
Dallas	4	0	0	0	0	Ottawa	8	3	1	4	0						
Detroit	7	1	2	3	0	Philadelphia	7	1	5	6	0						



# 25 LOGAN O'CONNOR

RIGHT WING HEIGHT: 6-0 WEIGHT: 175 LBS. SHOOTS: RIGHT BORN: AUGUST 14, 1996 (MISSOURI CITY, TEXAS)

TRANSACTIONS: Signed by Colorado as a free agent, July 23, 2018.

# **CAREER HIGHS**

Goals/Game: 1 (5x), last: March 6, 2021 vs. Anaheim Assists/Game: 1 (2x), last: March 29, 2021 vs. Anaheim Points/Game: 1 (7x), last: March 29, 2021 vs. Anaheim

Point Streak: None Goal Streak: None Assist Streak: None

Shots/Game: 6, March 18, 2021 vs. Minnesota Ice Time/Game: 16:22, Nov. 29, 2019 at Chicago Plus/Minus: +3, March 25, 2021 vs. Vegas Consec. GP: 11 games, Feb. 27-March 18, 2021

Mult. Pt. Games: None Career Shootouts: None Career Penalty Shots: None

# 2020-21 SEASON

Spent the entire season with the Avalanche, recording five points (3g/2a) with a +6 plus/minus rating in 22 games...Missed the final 21 contests of the season (lower body injury)...Placed on Injured Reserve, April 2 (retroactive to March 31)...Recorded his first NHL assist and was a career-high +3 on March 25 vs. Vegas...Appeared in 15 of Colorado's 17 games in March. **PLAYOFFS:** Entered the lineup on June 8 for Game 5 of the Avalanche's second-round series against Vegas, his first appearance since March 31 due to injury...Finished with a career-best seven hits in that contest.

# **CAREER**

**2019-20:** Spent most of the season with the Colorado Eagles (AHL) but was recalled by the Avalanche on four occasions...Recorded two goals (2g/0a) in 16 appearances with the Avs...Tallied his first NHL goal on Nov. 27 vs. Edmonton... Recorded his first game-winning goal on March 2 at Detroit...Notched 25 points (12g/13a) in 40 games for the Eagles. PLAYOFFS: Made his Stanley Cup Playoff debut in Game 3 of Colorado's second-round series against the Dallas Stars on Aug. 26 and skated in five postseason contests...Recorded his first career playoff point with an assist in Game 5 vs. Dallas on Aug. 31.

**2018-19:** Finished third on the Colorado Eagles in scoring with 42 points (19g/23a) in 64 games during his first professional season...Led the American

Hockey League with five shorthanded goals...Ranked first on the Eagles in games played, tied for second in goals and was fourth in assists...His 19 goals tied for seventh among league rookies...Also appeared in five games for the Avalanche... Was recalled by Colorado on Dec. 30 and made his NHL debut on Dec. 31 vs. Los Angeles...Was reassigned on Jan. 9...Dressed in all four playoff contests for the Eagles (0g/0a)...Signed a two-year, entry-level contract with the Avalanche on July 23, 2018...Was named team captain for the University of Denver entering what would have been his senior season on June 7, 2018.

**2017-18:** Dressed in all 41 games as a junior at the University of Denver, registering 21 points (7g/14a) while leading the Pioneers with two shorthanded goals... Named to the NCHC Academic All-Conference Team for the second straight year...Finished tied for fifth on the team in goals and was seventh in points... Was named to the NCHC Frozen Faceoff All-Tournament Team after helping the Pioneers win their conference tournament...Finished his college career with 43 points (16g/27a) in 108 games.

**2016-17:** Helped DU capture the NCAA championship as a sophomore, appearing in all 44 games while recording 18 points (7g/11a)...Named to the NCHC Academic All-Conference Team...Led the Pioneers with two shorthanded goals in helping DU to the NCHC's best regular-season record.

**Other:** Prior to enrolling at DU, O'Connor tallied 46 points (19g/27a) in 117 career games with Sioux Falls of the United States Hockey League from 2013-15, where he helped the Stampede win the Clark Cup as league champions in 2015.

**Personal:** Logan's father, Myles O'Connor, was drafted by New Jersey in the third round (45th overall) of the 1985 NHL Entry Draft and played 43 career NHL games (3g/4a) with the Devils (1990-93) and Mighty Ducks of Anaheim (1993-94)... Myles was an All-American at the University of Michigan.

# LOGAN O'CONNOR

# STATISTICS

				REGUL/	AR SEASO	N							PL/	AYOFFS		
SEASON	TEAM	LEAGUE	GP	G	Α	PTS	PIM	+/-	PP	SH	GW	GP	G	Α	PTS	PIM
2013-14	Sioux Falls	USHL	59	3	7	10	23	-9	0	0	1	3	0	0	0	12
2014-15	Sioux Falls	USHL	58	16	20	36	42	+6	1	5	2	12	6	4	10	2
2015-16	University of Denver	NCHC	23	2	2	4	9	-	-	-	-	-	-	-	-	-
2016-17	University of Denver	NCHC	44	7	11	18	10	-	-	-	-	-	-	-	-	-
2017-18	University of Denver	NCHC	41	7	14	21	6	-	-	-	-	-	-	-	-	-
2018-19	Colorado	AHL	64	19	23	42	29	-1	3	5	4	4	0	0	0	0
	Colorado	NHL	5	0	0	0	0	-2	0	0	0	-	-	-	-	-
2019-20	Colorado	AHL	40	12	13	25	28	+8	1	2	2	-	-	-	-	-
	Colorado	NHL	16	2	0	2	2	0	0	0	1	5	0	1	1	0
2020-21	Colorado	NHL	22	3	2	5	6	+6	0	0	0	2	0	0	0	0
NHL TOTA	LS		43	5	2	7	8	+4	0	0	1	7	0	1	1	0

# VS. NHL

	GP	G	Α	PTS	PIM		GP	G	Α	PTS	PIM		GP	G	Α	PTS	PIM
Anaheim	5	1	1	2	2	Edmonton	1	1	0	1	0	Pittsburgh	-	-	-	-	-
Arizona	5	0	0	0	0	Florida	-	-	-	-	-	San Jose	4	0	0	0	0
Boston	-	-	-	-	-	Los Angeles	5	0	0	0	2	St. Louis	-	-	-	-	-
Buffalo	1	0	0	0	0	Minnesota	6	2	0	2	4	Tampa Bay	-	-	-	-	-
Calgary	2	0	0	0	0	Montreal	-	-	-	-	-	Toronto	2	0	0	0	0
Carolina	-	-	-	-	-	Nashville	1	0	0	0	0	Vancouver	1	0	0	0	0
Chicago	2	0	0	0	0	New Jersey	-	-	-	-	-	Vegas	4	0	1	1	0
Colorado	-	-	-	-	-	NY Islanders	-	-	-	-	-	Washington	-	-	-	-	-
Columbus	-	-	-	-	-	NY Rangers	2	0	0	0	0	Winnipeg	1	0	0	0	0
Dallas	-	-	-	-	-	Ottawa	-	-	-	-	-	1 0					
Detroit	1	1	0	1	0	Philadelphia	-	-	-	-	-						





LEFT WING HEIGHT: 6-2 WEIGHT: 195 LBS. SHOOTS: LEFT BORN: MAY 31, 2000 (NAANTALI, FINLAND)

TRANSACTIONS: Colorado's third selection (third round, 78th overall) in the 2018 NHL Draft

# CAREER HIGHS Goals/Game: --Assists/Game: --

Points/Game: --Point Streak: --Goal Streak: --Assist Streak: --

Shots/Game: --Ice Time/Game: --Plus/Minus: --

# 2020-21 SEASON

Started the 2020-21 season with the University of Minnesota, recording career bests in points (31), goals (19) and assists (12) in 31 games...His 31 points and 19 goals led all Minnesota skaters, and his 19 goals also ranked second in the nation...Ranked second on the team in power-play goals (3) and was tied for second in game-winning goals (4)...Ranta's +19 plus/minus rating was also tied for second among all Gophers skaters...Helped Minnesota defeat Wisconsin to capture the Big Ten Tournament championship...Earned a spot on the Big Ten All-Tournament Team and was named to the Big Ten First All-Star Team...Named to the NCAA (West) First All-American Team...Joined the Colorado Eagles and made his professional debut on April 10 vs. Texas...Finished with seven points (4g/3a) in 14 games for the Eagles and added two points (1g/1a) in two Calder Cup Playoff contests. **PLAYOFFS:** Made his NHL debut in Game 1 of Colorado's second-round series against the Vegas Golden Knights...Played in two postseason contests, averaging 6:52 of ice time.

# **CAREER**

**2019-20:** Recorded 20 points (12g/8a) while playing in 35 games as a sophomore at the University of Minnesota...Led the Gophers in shots (111) while finishing second in goals.

**2018-19:** Recorded 16 points (6g/10a) in 36 games as a freshman at Minnesota.

**2017-18:** Finished tied for second on the USHL's Sioux City Musketeers in points (37) and ranked third in goals (23).

**International:** Represented his country at the 2020 IIHF World Junior Championship, recording two points (0g/2a) in seven games to help Finland to a fourth-place finish in the tournament....Won a gold medal with Finland at the 2018 IIHF Under-18 World Championship in Russia, notching two points (1g/1a) in seven games.

**Other:** Was rated No. 18 overall among North American skaters in NHL Central Scouting's final rankings for the 2018 NHL Draft.


# **STATISTICS**

Consec. GP: --

				REGULA	AR SEASO	N							PL/	YOFFS		
SEASON	TEAM	LEAGUE	GP	G	Α	PTS	PIM	+/-	PP	SH	GW	GP	G	Α	PTS	PIM
2016-17	Sioux City	USHL	30	6	3	9	4	-	-	-	-	-	-	-	-	-
2017-18	Sioux City	USHL	53	23	14	37	24	-	-	-	-	-	-	-	-	-
2018-19	Univ. of Minnesota	Big Ten	36	6	10	16	29	-1	0	0	1	-	-	-	-	-
2019-20	Univ. of Minnesota	Big Ten	35	12	8	20	10	+9	4	0	1	-	-	-	-	-
	Finland	ŴJC	7	0	2	2	14	-	-	-	-	-	-	-	-	-
2020-21	Univ. of Minnesota	Big Ten	31	19	12	31	10	+19	3	0	4	-	-	-	-	-
	Colorado	ĂHL	14	4	3	7	0	0	1	0	1	2	1	1	2	0
	Colorado	NHL	-	-	-	-	-	-	-	-	-	2	0	0	0	0
NHL TOTA	LS		-	-	-	-	-	-	-	-	-	2	0	0	0	0

# VS. NHL

	GP	G	Α	PTS	PIM		GP	G	Α	PTS	PIM		GP	G	Α	PTS	PIM
Anaheim	-	-	-	-	-	Edmonton	-	-	-	-	-	Pittsburgh	-	-	-	-	-
Arizona	-	-	-	-	-	Florida	-	-	-	-	-	San Jose	-	-	-	-	-
Boston	-	-	-	-	-	Los Angeles	-	-	-	-	-	St. Louis	-	-	-	-	-
Buffalo	-	-	-	-	-	Minnesota	-	-	-	-	-	Tampa Bay	-	-	-	-	-
Calgary	-	-	-	-	-	Montreal	-	-	-	-	-	Toronto	-	-	-	-	-
Carolina	-	-	-	-	-	Nashville	-	-	-	-	-	Vancouver	-	-	-	-	-
Chicago	-	-	-	-	-	New Jersey	-	-	-	-	-	Vegas	-	-	-	-	-
Colorado	-	-	-	-	-	NY Islanders	-	-	-	-	-	Washington	-	-	-	-	-
Columbus	-	-	-	-	-	NY Rangers	-	-	-	-	-	Winnipeg	-	-	-	-	-
Dallas	-	-	-	-	-	Ottawa	-	-	-	-	-						
Detroit	-	-	-	-	-	Philadelphia	-	-	-	-	-						



# MIKKO RANTANEN

RIGHT WING HEIGHT: 6-4 WEIGHT: 215 LBS. SHOOTS: LEFT BORN: OCTOBER 29, 1996 (NOUSIAINEN, FINLAND)

TRANSACTIONS: Colorado's first selection (first round, 10th overall) in the 2015 NHL <u>Draft</u>.

# **CAREER HIGHS**

Goals/Game: 3 (2x), last: Jan. 4, 2020 at New Jersey Assists/Game: 3 (9x), last: May 12, 2021 vs. Los Angeles Points/Game: 4 (9x), last: March 18, 2021 vs. Minnesota Point Streak: 14 games, Nov. 18–Dec. 15, 2018

**Goal Streak:** 6 games, Jan. 15-26, 2021 **Assist Streak:** 8 games, Oct. 4-20, 2018

**Shots/Game:** 7 (2x), last: May 7, 2021 at Los Angeles **Ice Time/Game:** 25:42, Jan. 9, 2019 at Calgary **Plus/Minus:** +4 (2x), last: March 15, 2018 at St. Louis **Consec. Games:** 104, Feb. 8, 2018 - March 21, 2019 **Mult. Pt. Games:** 78 total – 2 pts (50), 3 pts (19), 4 pts (9)

**Career Shootouts:** 3-8 (37.5%), 1 GDG

**Career Penalty Shots:** 0-1

Career OT goals: 2, last: Nov. 18, 2018 at Anaheim

# 2020-21 SEASON

Named to the NHL's Second All-Star Team, his first selection to one of the NHL's regular-season all-star teams...Led the Avalanche and ranked fifth in the NHL in goals (30) and points (66-tied) in 52 games... His goal and point totals both led the Honda West Division...Reached the career 30-goal mark for the second time in his career (31 in 2018-19) and joined Milan Hejduk (five times) as the only right wingers in Avalanche history to have multiple 30-goal seasons...Led the NHL with a +30 plus/minus rating...His 0.58 goals-per-game average ranked fourth in the league and was the highest by an Avalanche player since Hejduk (0.61) in 2002-03...Scored 21 of his 30 goals at even strength, tied for fourth in the NHL, and he also ranked fourth in power-play points (24-tied)...Tied for sixth in the circuit in points-per-game (1.27) and finished 10th in shots (177)... Had nine points against Anaheim (7g/2a), tied for the most points by a Colorado/Quebec player against the Ducks in a single season (Peter Forsberg, 1995-96), while his seven goals were the most...Added 13 points versus Arizona (6g/7a), the most ever by a Colorado/ Quebec player against the Coyotes in a single season...Scored his 100th NHL goal on Jan. 15 vs. St. Louis, which started a career-long, six-game goal streak from Jan. 15-26...He became the fifth Colorado player since the franchise relocated to tally in six or more consecutive games, joining Nathan MacKinnon, Hejduk, Joe Sakic and Forsberg...Later had a five-game goal streak from March 16-23, making him the

first Avs player with two goal streaks of five or more games in a season since Hejduk in 2002-03...Was the first player in franchise history to score in each of the team's first five ROAD games from Jan. 19-30...Had two assists in the NHL outdoor game on Feb. 20 vs. Vegas in Lake Tahoe...Led the NHL in both points (25) and goals (13) during the month of March...His four game-winning goals in March tied a franchise record for a single month...Dressed in his 300th NHL game on March 1 at San Jose...Tied his career high with four points on March 3 at San Jose and March 18 vs. Minnesota...Registered his 300th NHL point on April 12 vs. Arizona...Missed four games, April 22-28 (COVID protocol related absence)... Scored his 30th goal of the season in his 48th game on May 7 at Los Angeles, requiring the second-fewest contests to reach 30 in Avalanche history (Sakic hit the 30 mark in his 44th contest in 1995-96)...Took over the team scoring lead with a pair of assists in the final game of the regular season on May 13 vs. Los Angeles. PLAYOFFS: Produced a point in each of Colorado's first seven games of the playoffs, tied for the third-longest point streak of any player in the postseason...Going back to the 2020 Stanley Cup Playoffs, Rantanen fashioned a 17-game point streak, the longest in franchise playoff history and the longest since Al MacInnis had a point in 19 straight games with Calgary from 1989 to 1990... Recorded a point in each of the team's first four games to begin a postseason in consecutive years (also first four games in 2020), becoming one of four players in franchise history to accomplish the feat (Joe Sakic (1996 & 1997), Peter Forsberg (1998 & 1999) and Peter Stastny (1984 & 1985) are the others)...Collected 13 points (5g/8a) in 10 playoff contests, finishing tied for second on the team in points and assists and finishing third in goals...Tied for third on the team and ranked second among Avalanche forwards with a +5 plus/ minus rating...Rantanen's three power-play goals were a team-best, and his two game-winning tallies were tied for the team lead (Nathan MacKinnon)...Paced all Colorado forwards in time-on-ice per game (21:22)...Has tallied 52 career points (18g/34a) in 43 career Stanley Cup Playoff contests, moving into 11th place (tied, Anton Stastny) in franchise annals...Tied for ninth (Adam Deadmarsh) in franchise history in assists and tied for 12th (Sandis Ozolinsh, Alex Tanguay) in goals... Rantanen's 1.21 points-per-game average in the playoffs ranks second among active players and eighth in NHL history (min. 25 GP).

# **CAREER**

2019-20: Ranked fifth on the Avalanche with 41 points (19g/22a) despite being limited to just 42 games due to injury...Finished second on the team in power-play goals (8) and his 19 goals overall tied him for fourth on the squad... Signed a six-year contract prior to the start of the season on Sept. 28...Left with a lower-body injury on Oct. 21 at St. Louis, forcing him to miss 16 games from Oct. 25-Nov. 29...Was placed on IR, Oct. 25 (retro to Oct. 21) and activated on Nov. 30...Was tied for the club lead in points (12) and goals (5) at the time of his injury...Recorded four points (1g/3a) in his return to the lineup on Nov. 30 vs. Chicago...Notched his second career hat trick on Jan. 4 at New Jersey...Rantanen's second goal that night came eight seconds into the third period, matching the fastest goal to begin a period in Avalanche history (Antti Laaksonen, Feb. 10, 2006 at Columbus, first)...Left with an upper-body injury on Feb. 17 vs. Tampa Bay, forcing him to miss the final 12 games of the regular season...Placed on IR, Feb. 18 (retroactive to Feb. 17)...At the time of that injury, Mikko was tied for first on the club in game-winning goals (5) and tied for second in goals (19) and power-play tallies (8). PLAYOFFS: Finished second on the team with a postseason career-high 21 points in 15 games...His 21 points tied for sixth in the NHL and he was fourth in points-per-game (1.40)...Also established new postseason career highs in goals (7) and assists (14)...Recorded a point in 10 straight games from Aug. 15-Sept. 4, tied for the second-longest postseason point streak in franchise history...Registered eight shots in Game 7 vs. Dallas on Sept. 4, a new playoff career best.

**2018-19:** Finished second on the Avalanche in scoring with a career-high 87 points (31g/56a) in 74 games...Surpassed the 30-goal mark for the first time in his career and joined Chris Drury as the only players in Avalanche history to score 20+ goals in each of their first three NHL seasons (Drury did it his first four campaigns)...Mikko's 56 assists also set a personal best and ranked second on the team...Led the club with 16 power-play goals, tied for sixth in the NHL, and the most by an Avalanche player since Joe Sakic scored 16 in 2006-07...Ranked third on the club in goals and fourth in plus/minus rating (+13)...Rantanen's 87 points ranked fifth among NHL right wingers and were the second most by a

# MIKKO **RANTANEN**

player at that position in Avalanche history (Milan Hejduk, 98 in 2002-03)...No Colorado right wing has ever produced more assists in a season than Rantanen's 56...Was selected to his first career NHL All-Star Game and tallied six points (4g/2a) in the two contests in San Jose...Was the first NHL player to reach the 30, 40 and 50-point marks during the 2018-19 season and reached the 60-point mark just a few hours after Nikita Kucherov on Dec. 27...Held at least a share of the NHL scoring lead for 66 consecutive days from Oct. 23 to Dec. 27...He was the outright scoring leader for 60 of those 66 days, including the last 43 in a row before being passed by Kucherov...Tallied points in each of his first nine games, Oct. 4-22...Recorded an assist in each of his first eight games, Oct. 4-20, the second-longest assist streak to start a season in franchise history behind only John-Michael Liles' mark of nine straight with a helper to open the 2010-11 campaign...Was named the NHL's First Star of the Month for October after pacing the NHL with 21 points and 16 assists in 12 games, tying Sakic's Avalanche records for the month of October in both categories...Rantanen's 16 helpers were the most in a single month by a Colorado player since 2002-03, when Peter Forsberg had three such months...Mikko and Gabriel Landeskog set an Avs October record for plus/minus rating (+14), the highest by a Colorado player in any month since Rob Blake was +14 in March 2006... Was named the NHL's Third Star of the Week for Oct. 22-28...Was the first Avalanche player to lead the NHL in scoring through the end of October since Sakic in 1996-97...Netted his second career overtime goal on Nov. 18 at Anaheim, tied for the second-latest OT winner in franchise history (4:58)...Registered a career-high 14-game point streak, Nov. 18-Dec. 15, tied for the third longest in the NHL in 2018-19...Had a 14-game road point streak from Nov. 11-Jan. 9...Led the NHL in scoring at

U.S. Thanksgiving (34 points)...Picked up his 100th career assist on Nov. 23 at Arizona...Joined Forsberg (1997-98) as the only players in Avalanche/Nordigues franchise history to be the first NHL player to 50 points in a season on Dec. 11 vs. Edmonton...On Dec. 14 at St. Louis, he became the ninth different player in NHL history to record 40 assists in his team's first 32 games of a season, joining Wayne Gretzky (11x), Mario Lemieux (3x), Bobby Orr, Ron Francis, Forsberg, Denis Savard, John Mullen and Evgeni Malkin...Skated in his 200th NHL game on Dec. 19 vs. Montreal...Led the league with 59 points at the holiday break, joining Forsberg (48 in 1997-98) as the only Avalanche players to lead the NHL in points at Christmas...Rantanen's 59 points were the most by anyone at the holidays since Pittsburgh's Sidney Crosby had 60 in 2010-11... Was the fastest to the 60-point mark in Avalanche history (38 team games), three contests quicker than Forsberg (41) in 1995-96...Finished the 2018 calendar year with the second-most points (113) of any NHL player (Connor McDavid 121) and his 79 assists led all players in 2018...Rantanen's 62 points on Jan. 2 set a new record for an Avalanche player at the halfway mark of the season (through 41 team games)...Was the quickest player to reach 70 points in Avalanche history (47 games), two contests faster than Sakic in 1995-96...Became the third different player in franchise history to reach 50 assists in less than 50 team games on Jan. 16, joining Peter Stastny (twice, 1981-82 and 1983-84) and Forsberg (1995-96)...Set an Avalanche record for the most points at the All-Star Break with 74, topping Sakic's 72 in 2000-01...Notched his 200th NHL point Feb. 22 at Chicago...Missed the final eight games of the regular season due to an upper-body injury he suffered on March 21 at Dallas. PLAYOFFS: Led Colorado in playoff scoring with 14 points (6g/8a) in 12 games, the most by an Avalanche player in

STATISTIC	c

				RI	GULAR SE	EASON							PL	AYOFFS		
SEASON	TEAM	LEAGUE	GP	G	Α	PTS	PIM	+/-	PP	SH	GW	GP	G	Α	PTS	PIM
2011-12	TPS U18	Finland U18	22	5	8	13	6	-	-	-	-	-	-	-	-	-
2012-13	TPS U18	Finland U18	5	2	6	8	0	-	-	-	-	1	1	0	1	0
	TPS Jr.	Finland Jr.	35	10	14	24	14	-	-	-	-	9	2	4	6	4
	TPS	Finland	15	2	1	3	4	-	-	-	-	-	-	-	-	-
2013-14	TPS U18	Finland U18	2	0	2	2	0	-	-	-	-	-	-	-	-	-
	TPS Jr.	Finland Jr.	17	5	13	18	8	-	-	-	-	3	2	1	3	0
	TPS	Finland	37	5	4	9	10	-	-	-	-	-	-	-	-	-
2014-15	TPS	Finland	56	9	19	28	22	-	-	-	-	-	-	-	-	-
	TPS Jr.	Finland Jr.	-	-	-	-	-	-	-	-	-	7	6	8	14	2
	Finland	WJC	5	4	0	4	2	-	-	-	-	-	-	-	-	-
2015-16	Colorado	NHL	9	0	0	0	2	-7	0	0	0	-	-	-	-	-
	San Antonio	AHL	52	24	36	60	42	-	-	-	-	-	-	-	-	-
	Finland	WJC	7	2	3	5	2	-	-	-	-	-	-	-	-	-
	Finland	WC	5	0	1	1	2	-	-	-	-	-	-	-	-	-
2016-17	San Antonio	AHL	4	0	2	2	4	-	-	-	-	-	-	-	-	-
	Colorado	NHL	75	20	18	38	22	-25	4	0	2	-	-	-	-	-
	Finland	WC	10	4	6	10	0	-	-	-	-	-	-	-	-	-
2017-18	Colorado	NHL	81	29	55	84	34	0	12	0	3	6	0	4	4	0
	Finland	WC	8	5	6	11	6	-	-	-	-	-	-	-	-	-
2018-19	Colorado	NHL	74	31	56	87	54	+13	16	0	4	12	6	8	14	4
2019-20	Colorado	NHL	42	19	22	41	14	-2	8	0	5	15	7	14	21	6
2020-21	Colorado	NHL	52	30	36	66	34	+30	9	0	7	10	5	8	13	4
NHL TOTA	LS		333	129	187	316	160	+9	49	0	21	43	18	34	52	14

VC	МШ

	GP	G	Α	PTS	PIM		GP	G	Α	PTS	PIM		GP	G	Α	PTS	PIM
Anaheim	18	10	6	16	10	Edmonton	9	4	7	11	6	Pittsburgh	7	1	6	7	4
Arizona	17	9	13	22	16	Florida	6	3	2	5	4	San Jose	15	9	8	17	6
Boston	9	1	5	6	4	Los Angeles	19	8	15	23	2	St. Louis	22	8	9	17	10
Buffalo	7	2	6	8	6	Minnesota	25	11	19	30	14	Tampa Bay	7	2	3	5	4
Calgary	11	4	4	8	2	Montreal	7	4	2	6	6	Toronto	7	3	2	5	2
Carolina	8	2	2	4	6	Nashville	13	2	7	9	2	Vancouver	9	5	8	13	2
Chicago	14	8	9	17	8	New Jersey	8	4	5	9	0	Vegas	13	1	5	6	4
Colorado	-	-	-	-	-	NY Islanders	7	0	1	1	4	Washington	7	5	6	11	2
Columbus	7	1	5	6	4	NY Rangers	7	4	3	7	8	Winnipeg	14	4	7	11	8
Dallas	16	5	5	10	6	Ottawa	8	2	7	9	2						
Detroit	7	1	8	9	6	Philadelphia	9	6	2	8	2						

the postseason since 2002 (Peter Forsberg 27, Joe Sakic 19)...Rantanen's 14 points tied for the league lead through two rounds, and his 1.17 points-per-game average finished as the highest among all NHL players who appeared in at least eight postseason contests...Also led the club in assists and tied Nathan MacKinnon for the team lead in goals...The six goals were the most by a Colorado skater in the postseason since Sakic had seven in 2004...Ranked first on the club with two game-winning tallies...Had four straight multi-point games, April 13-19, the first Avalanche player to do that in the postseason since Forsberg (five games) and Sakic (four) during the 2002 playoffs...Scored his first career playoff goal in Game 3 of the first-round series vs. Calgary on April 15...Notched the tying goal with 2:50 remaining in regulation and scored his first career overtime winner in Game 4 vs. Calgary on April 17...Became the second player in Avalanche history to score a tying goal in the final five minutes a playoff game and net the OT winner, joining Paul Stastny in Game 1 of the 2014 first round vs. Minnesota... Recorded his first career playoff three-point effort (1g/2a) in the series-clinching Game 5 victory at Calgary on April 19.

2017-18: Finished second on the Avalanche in scoring with 84 points (29g/55a) in 81 games...Also ranked second on the club in goals and assists, and led the team in games played, power-play tallies (12-tied) and PP points (35)...Rantanen's 84 points were the most by a Finnish-born player at the time since Teemu Selanne (94 with Anaheim) and Olli Jokinen (91 with Florida) in 2006-07...Tied for the NHL lead with three four-point games...Became only the fourth player in Avalanche history to score 20 goals in each of his first two full NHL seasons, joining Matt Duchene (2009-11), Paul Stastny (2006-08) and Chris Drury (1998-00)...Had a pair of eight-game point streaks, Dec. 12-29 and March 8-22... Posted a seven-game assist streak from March 8-20, the longest by an Avalanche player since 2010-11 (John-Michael Liles, nine)...Paced the Avs with 10 points (3g/7a) in 11 games during the month of October...Skated in his 100th NHL game on Oct. 11 vs. Ottawa in Sweden...Recorded his first career four-point game (1g/3a) on Nov. 16 vs. Washington...Missed his only contest of the year on Feb. 6 vs. San Jose due to a lower-body injury...Led the team with 23 points (8g/15a) in 15 games during the month of March, the most points by an Avalanche player in a single month since Peter Forsberg and Alex Tanguay both had 23 in January 2004... Notched four points (1g/3a), including his 100th NHL point. and was a career-best +4 on March 2 vs. Minnesota...Earned his third four-point effort of the year and was +4 on March 15 at St. Louis (2g/2a). PLAYOFFS: Tied for the team lead with four assists (0g/4a) in six games during the postseason... Had an assist in his Stanley Cup Playoff debut in Game 1 of the first-round series at Nashville on April 12...Recorded his first playoff multi-point game with a pair of assists in Game 3 vs. Nashville (April 16).

**2016-17:** Led the Avalanche with 20 goals during his rookie season...Added 18 assists to tie for third on the team in scoring with 38 points in 75 games...Rantanen's 20 goals tied him for fifth among NHL rookies, while his 38 points placed him 10th...Ranked eighth among NHL first-year players in power-play goals (4tied), sixth in even-strength goals (16-tied) and fourth in shooting percentage (15.0%)...Became the eighth Avalanche rookie to score 20 goals in a season and the first since Nathan MacKinnon in 2013-14...Missed the entire preseason after suffering an ankle injury during the Rookie Showcase on Sept. 17 vs. San Jose... Began the regular season with the San Antonio Rampage (AHL) where he tallied two points (0g/2a) in four games before being recalled by Colorado on Oct. 24... Recorded his first NHL point with an assist on Nov. 5 vs. Minnesota and scored his first NHL goal on Nov. 11 vs. Winnipeg...Led the club with 10 points (3g/7a) in November...Tallied his first career hat trick on Feb. 7 vs. Montreal, becoming the second-youngest Avalanche player to record a hat trick at 20 years, 101 days... Only MacKinnon (19 years, 174 days) was younger...Rantanen became only the third Colorado rookie (fourth time) to record a hat trick, joining Marek Svatos (twice in 2005-06) and Radim Vrbata (2001-02)... Scored his first career overtime goal on Feb. 17 at Carolina, becoming the third-youngest Avalanche player to score an OT winner in the regular season (20 years, 111 days)...It was only the fifth regular-season OT goal by a rookie in Quebec/Colorado franchise history, joining Mike Eagles (1985-86), Andrei Kovalenko (1992-93), Gabriel Landeskog (2011-12) and Tyson Barrie (2012-13)...Ended up ranking first on the club with

six goals and 10 points in February...Missed two games due to injury (lower body), April 4-6...Scored his 20th goal of the year in the season finale on April 9 at St. Louis.

2015-16: Co-winner of the Dudley (Red) Garrett Memorial Award as the AHL's outstanding rookie...Shared the award with Providence Bruins forward Frank Vatrano...Was named to the AHL Second All-Star Team and AHL All-Rookie Team... Led the San Antonio Rampage in scoring with 60 points (24g/36a) in 52 games... Also paced the team in goals, assists and plus/minus rating (+20)...Finished second among AHL rookies and ninth overall in league scoring...His 60 points set a new franchise rookie record and made him just the seventh teenager in AHL history to reach the 60-point mark...Also saw his first NHL action, appearing in nine games for the Avalanche (0g/0a)...Began the year with the Avs, dressing in each of the first six contests before being reassigned on Oct. 22... Made his NHL debut in the season opener on Oct. 8 vs. Minnesota, becoming the fifth 18-year-old to ever play for the Avalanche...Was recalled again by Colorado on March 19 and dressed in three more NHL contests before being reassigned to San Antonio on March 26...Represented the Rampage at the 2016 Toyota AHL All-Star Classic on Feb. 1 in Syracuse, becoming the second-youngest participant in the event's modern history...Won a gold medal as captain of Team Finland at the 2016 IIHF World Junior Championship in Helsinki and following the season won a silver medal for his country at the 2016 IIHF World Championship in Moscow.

**2014-15:** Tallied 28 points (9g/19a) in 56 games while serving as an alternate captain for TPS in the Finnish Elite League (Liiga)...His 28 points ranked second on the team...Also played for the TPS junior club during the 2014-15 playoffs, helping the squad win the league championship with 14 points (6g/8a) in seven contests...Received the Ville Peltonen Award as the league's best postseason player...Represented Finland at the 2015 IIHF World Junior Championship in Toronto/Montreal...Rated the No. 1 international skater in NHL Central Scouting's final rankings for the 2015 NHL Draft...Signed a three-year entry-level contract with the Avalanche on July 13, 2015.

**2013-14:** Played 37 games for TPS Turku, tallying nine points (5g/4a)...Also dressed in 17 games for the TPS junior club notching 18 points (5g/13a)...Added three points (2g/1a) in three postseason matches for the junior team...Represented Finland at the 2014 IIHF Under-18 World Junior Championship...Led Finland with seven points (3g/4a) in four games at the 2013 Ivan Hlinka Memorial Tournament.

**2012-13:** Registered three points (2g/1a) in 15 contests during his first professional stint with TPS...Concluded the season with 24 points (10g/14a) in 35 matches with the TPS junior club...Added six points (2g/4a) in nine postseason games.

**Other:** Served as captain of the TPS Under-16 team in Finland's SM-sarja Q league during the 2011-12 season.

# **INTERNATIONAL**

Has represented his nation at three IIHF World Championships (2016, 2017, 2018), two IIHF World Junior Championships (2015, 2016) and one IIHF Under-18 World Championship (2014)...Competed for Finland at the 2018 IIHF World Championship in Denmark, finishing third on the team with 11 points (5g/6a) in eight games...His five goals during the tournament tied him for second on the squad...Represented Finland at the 2017 IIHF World Championship in Germany/ France, where he led his country with four goals and finished second with 10 points (4g/6a) in 10 games...Won a gold medal as captain of Team Finland at the 2016 IIHF World Junior Championship in Helsinki...Recorded five points (2g/3a) in seven games at the tournament, including a pair of assists in the semifinal win over Sweden and a goal in the gold-medal game against Russia...Won a silver medal for his country at the 2016 IIHF World Championship in Moscow...Appeared in five games during that tournament, recording one assist...Represented Finland at the 2015 IIHF World Junior Championship in Toronto/Montreal, recording four goals in five games...Competed for Finland at the 2014 IIHF Under-18

World Championship where he scored five points (3g/2a) in five games...Led Finland with seven points (3g/4a) in four games at the 2013 Ivan Hlinka Memorial Tournament.

# **PERSONAL**

Is the first player in franchise history to wear #96...Partcipated in the Special Olympics Floor Hockey tournament at Pepsi Center on Jan. 22, 2019...Helped run a practice for the Avalanche's Pee Wee Team, Arvada Pee Wee AA, on Feb. 13, 2018 at the Apex Center in Arvada...On Oct. 31, 2017, Rantanen visited Thunder Ridge Middle School in Aurora as part of the Avalanche Future Goals program...Actively participates in the Avalanche's Break The Ice program, which teaches children learn how to ice skate...As part of the NHL/NHLPA's Industry Growth Fund Grant Program, Mikko helped students from Farrell B. Howell Elementary School learn street hockey for the Playworks Street Hockey Extravaganza (Dec. 2, 2016).





# **TOEWS**

DEFENSEMAN HEIGHT: 6-1 WEIGHT: 191 LBS. SHOOTS: LEFT BORN: FEBRUARY 21, 1994 (ABBOTSFORD, B.C.)

TRANSACTIONS: New York Islanders' fifth selection (fourth round, 108th overall) in the 2014 NHL Draft...Acquired by Colorado from the New York Islanders in exchange for a second-round selection in the 2021 NHL Draft and a second-round pick in the 2022 NHL Draft, Oct. 12, 2020.

# **CAREER HIGHS**

Goals/Game: 2, May 8, 2021 at Los Angeles Assists/Game: 3, March 16, 2021 vs. Anaheim Points/Game: 3 (2x), last: March 16, 2021 vs. Anaheim

Point Streak: 5 games, Feb. 14-23, 2019 Goal Streak: 2 games, Jan. 15-19, 2021 Assist Streak: 5 games, Feb. 14-23, 2019

Shots/Game: 7 (3x), last: March 29, 2021 vs. Anaheim Ice Time/Game: 29:48, April 5, 2021 at Minnesota Plus/Minus: +3 (7x), last: April 5, 2021 at Minnesota Consec. Games: 124 games, Dec. 23, 2018 - Jan. 28, 2021

**Mult. Pt. Games:** 9 total – 2 pts (7), 3 pts (9)

Career Shootouts: 0-1

Career Penalty Shots: No attempts

# 2020-21 SEASON

Led all Colorado defensemen with a career-high nine goals and finished third among team blueliners with a career-best 31 points (9g/22a) in 53 games... His nine goals tied him for seventh among NHL defensemen...Led the Avalanche and ranked 10th in the NHL in average ice time (24:46)...Finished second on the Avs with a +29 plus/minus rating, tied for second in the entire NHL...Also finished second on the club in blocked shots (87) and shared the team lead in takeaways (32)...Scored a power-play goal in two straight games, Jan. 15-19, the first time in his career that he had scored in back-to-back contests...Missed the first games of his NHL career, Jan. 30-Feb. 2 (lower body)...Prior to that, had appeared in every contest since making his NHL debut (124 consecutive games, 154 including playoffs)...Placed on Injured Reserve, Feb. 2 (retroactive to Jan. 28) and activated on Feb. 12...Scored the game-winning goal and had an assist in the NHL outdoor game in Lake Tahoe on Feb. 20... Was the first defenseman to score the winning goal in an NHL outdoor game since Ottawa's Cody Ceci in the 2014 Heritage Classic against Vancouver and just the third blueliner out of 32 total outdoor NHL contests to score the game winner, joining Ceci and Brian Rafalski (2009 Winter Classic with Detroit against Chicago)...Finished a league-best +20 in March, the highest monthly plus/minus by a defenseman in

franchise history...It was the second highest at any position in franchise annals (Michel Goulet, +24, January 1984)... Toews became the first NHL player to finish a month +20 since Brent Sopel (+21) in January 2002 with Vancouver...Had a career-high three assists, which also tied his personal best in points, on March 16 vs. Anaheim...Logged a career-high 29:48 of ice time on April 5 at Minnesota, the most minutes by a Colorado skater in a non-overtime finish since Nov. 15, 2014 (Erik Johnson, 30:25, at New Jersey)...Recorded his first career multi-goal game on May 8 at Los Angeles. **PLAYOFFS:** Ranked first on the team with a +10plus/minus rating, which was tied for fourth among all NHL players in the 2021 postseason...Finished with six points (1g/5a) in 10 Stanley Cup Playoff games, tied for second (Ryan Graves) among Avalanche blueliners... Also paced all Colorado skaters in average ice time (25:25) through the playoffs and ranked second in average shorthanded time on ice (2:15)...Scored 23 seconds into the opening period of Game 6 at Vegas, the fastest goal to start a playoff game in franchise history...The previous record was 29 seconds (Wilf Paiement in Game 2 of the Division Finals at Boston, April 16, 1982)... Recorded two points (0g/2a) in Game 2 of Colorado's first-round series against St. Louis on May 19, equaling his career best in the postseason (May 3, 2019 at Carolina).

# **CAREER**

2019-20: Appeared in all 68 games for the Islanders during his first full NHL season, tallying 28 points (6g/22a)...His six goals and 28 points finished second among New York defenders...Has appeared in every game for the Islanders since making his NHL debut in December 2018...Recorded a career-high three points (1g/2a) on Jan. 18 vs. Washington...Appeared in his 100th NHL contest on Feb. 6 vs. Los Angeles. PLAYOFFS: Skated in all 22 playoff games for the Islanders, where he tied for first among team defensemen with 10 points (2g/8a)...Opened the postseason by picking up an assist in each of his first four games against Florida.

2018-19: Made his NHL debut on Dec. 23 and played every Islanders game for the rest of the year, recording 18 points (5g/13a) in 48 contests...From the night of his debut through the end of the season, Toews co-led all NHL rookie defensemen in goals (5), ranked fifth in assists (13) and fourth in points (18)...His first NHL goal and point was an overtime-winning tally on Jan. 3 vs. Chicago... Was the NHL's only rookie defenseman with an OT goal in 2018-19...Had a five-game assist streak, Feb. 14-23, tied for the Islanders longest assist streak of the season...Earned his first NHL recall on Dec. 19, 2018 and the team went 31-14-3 with Toews in the lineup...Prior to being recalled, Toews had 19 points (5g/14a) in 24 games for Bridgeport (AHL). PLAYOFFS: Dressed in eight playoff contests with the Islanders during the 2019 postseason and led all team defensemen with five points (1g/4a)...Picked up an assist in his Stanley Cup Playoff debut in Game 1 of the First Round vs. Pittsburgh (April 10)...Scored his first career playoff goal in Game 3 of the Second Round series at Carolina on May 1...Recorded two assists for his first career postseason multi-point effort in Game 4 at Carolina.

2017-18: Registered 22 points (8g/14a) in the first 30 games of the season with the Bridgeport Sound Tigers of the American Hockey League before suffering a shoulder injury...The Islanders announced on Jan. 12 that Toews had undergone successful shoulder surgery...Toews had played 106 consecutive games with the Sound Tigers to begin his professional career until the injury kept him out of a Dec. 30th contest against Binghamton.

**2016-17:** Began his professional career with the American Hockey League's Bridgeport Sound Tigers, collecting 45 points (5g/40a) in 76 games en route to being named to the AHL All-Rookie Team...Led all AHL rookies in assists while his 45 points tied for first among rookie defensemen...His 40 helpers also paced the team and he was one of two Sound Tigers to appear in all 76 games...Represented the Sound Tigers at the 2016-17 AHL All-Star Game where he took home the award for fastest skater at the All-Star Challenge.

2015-16: Was named to the ECAC Second All-Star Team following his third and final season at Quinnipiac University...The junior rearguard led all Quinnipiac defensemen in scoring with 30 points (7g/23a) in 40 games...Helped the Bobcats reach the NCAA title game...Played three seasons at Quinnipiac from 2013-16, where he totaled 67 points (12g/55a) in 108 collegiate games.

65

**Other:** Prior to enrolling at Quinnipiac, Toews played two years with the Surrey Eagles of the British Columbia Hockey League...Was selected to the BCHL All-Rookie Team in 2011-12 and followed that up by being named to the BCHL (Coastal) First All-Star Team and garnering BCHL (Coastal) Best Defenseman honors in 2012-13.

# **PERSONAL**

Name is pronounced  $\emph{deh-VAHN TAYVS}...$ He and his wife, Kerry, have a son, Bennett.

# **STATISTICS**

				RE	GULAR SI	EASON							PI	LAYOFFS		
SEASON	TEAM	LEAGUE	GP	G	Α	PTS	PIM	+/-	PP	SH	GW	GP	G	Α	PTS	PIM
2011-12	Surrey	BCHL	54	7	22	29	42	-	-	-	-	12	5	7	12	15
2012-13	Surrey	BCHL	48	10	37	47	55	-	-	-	-	17	0	9	9	10
2013-14	Quinnipiac	NCAA	37	1	16	17	10	-	-	-	-	-	-	-	-	-
2014-15	Quinnipiac	NCAA	31	4	16	20	16	-	-	-	-	-	-	-	-	-
2015-16	Quinnipiac	NCAA	40	7	23	30	26	-	-	-	-	-	-	-	-	-
2016-17	Bridgeport	AHL	76	5	40	45	18	-	-	-	-	-	-	-	-	-
2017-18	Bridgeport	AHL	30	8	14	22	8	-	-	-	-	-	-	-	-	-
2018-19	Bridgeport	AHL	24	5	14	19	16	-	-	-	-	-	-	-	-	-
	NY Islanders	NHL	48	5	13	18	4	+7	1	0	2	8	1	4	5	0
2019-20	NY Islanders	NHL	68	6	22	28	16	+1	1	0	1	22	2	8	10	6
2020-21	Colorado	NHL	53	9	22	31	16	+29	2	0	2	10	1	5	6	2
NHL TOTA	LS		169	20	57	77	36	+37	4	0	5	40	4	17	21	8

WC.	B.I	ш	
Vð.	N	п	L

10: IIII																	
	GP	G	Α	PTS	PIM		GP	G	Α	PTS	PIM		GP	G	Α	PTS	PIM
Anaheim	11	0	7	7	0	Edmonton	3	0	3	3	0	Pittsburgh	3	0	1	1	0
Arizona	11	0	4	4	6	Florida	4	1	2	3	2	San Jose	10	2	3	5	4
Boston	5	0	0	0	0	Los Angeles	11	3	6	9	2	St. Louis	12	2	4	6	2
Buffalo	5	0	1	1	0	Minnesota	8	2	3	5	4	Tampa Bay	5	1	0	1	2
Carolina	4	1	0	1	0	Montreal	4	0	0	0	0	Toronto	5	0	0	0	2
Calgary	2	0	1	1	0	Nashville	2	0	0	0	0	Vancouver	3	0	2	2	0
Chicago	3	1	0	1	0	New Jersey	4	0	1	1	2	Vegas	10	3	2	5	0
Colorado	3	0	1	1	0	NY Islanders	-	-	-	-	-	Washington	7	3	3	6	2
Columbus	6	0	1	1	2	NY Rangers	6	0	1	1	2	Winnipeg	3	0	2	2	0
Dallas	3	0	2	2	0	Ottawa	6	1	4	5	2	1 0					
Detroit	4	0	1	1	2	Philadelphia	6	0	2	2	0						

Regular Season Games Only

# HAT TRICK BY AN AVALANCHE PLAYER

Home: J.T. Compher, May 12, 2021 vs. Los Angeles Road: Mikko Rantanen, Jan. 4, 2020 at New Jersey

# HAT TRICK BY AN OPPONENT

Ryan O'Reilly, April 24, 2021 at St. Louis

# FOUR-GOAL GAME BY AN AVALANCHE PLAYER

Mike Ricci (5 goals), Feb. 17, 1994 at San Jose

# **FOUR-GOAL GAME BY AN OPPONENT**

Anze Kopitar, March 22, 2018 vs. Los Angeles

# **FIVE-GOAL GAME BY AN AVALANCHE PLAYER**

Mike Ricci, Feb. 17, 1994 at San Jose

# **FIVE-GOAL GAME BY AN OPPONENT**

Never

# **NATURAL HAT TRICK BY AVALANCHE PLAYER**

Joe Sakic, March 13, 2003 at Columbus

# HAT TRICK BY AN AVALANCHE DEFENSEMAN

Sandis Ozolinsh, Dec. 6, 1999 vs. Vancouver

# HAT TRICK IN A LOSING GAME

Gabriel Landeskog, Dec. 16, 2017 vs. Tampa Bay

# TWO HAT TRICKS IN ONE GAME

Dec. 14, 1985 vs. New Jersey (M. Goulet, B. Ashton)

# THREE HAT TRICKS IN ONE GAME

Feb. 22, 1981 at Washington

(Anton Stastny, Peter Stastny, Jacques Richard)

# 'GORDIE HOWE' HAT TRICK

Valeri Nichushkin, Dec. 23, 2019 at Vegas

# **AVALANCHE PLAYER WITH 5-POINT GAME**

Nathan MacKinnon, March 2, 2018 vs. Minnesota

# **AVALANCHE DEFENSEMAN WITH 5-POINT GAME**

Tyson Barrie, Feb. 20, 2018 at Vancouver

# **AVALANCHE PLAYER WITH FOUR ASSISTS**

Samuel Girard, Jan. 2, 2020 vs. St. Louis

# AVALANCHE PLAYER SCORING THREE PPG

Andrew Brunette, Dec. 19, 2006 at Edmonton

# **AVALANCHE PLAYER SCORING TWO SHG**

J.T. Compher, Nov. 23, 2018 at Arizona

# **AVALANCHE PLAYER WITH 30 OR MORE PIM**

Cody McLeod (30), Feb. 14, 2015 vs. Dallas

# **50-SAVE GAME BY AVALANCHE GOALIE**

*Home:* Semyon Varlamov, Nov. 2, 2017 vs. Carolina *Road:* Semyon Varlamov, Jan. 6, 2015 at Chicago

# **AVALANCHE SCORED 10+ GOALS**

Home: Dec. 5, 1995 vs. San Jose (12-2) Road: March 26, 1995 at Ottawa (11-4)

# **AVALANCHE ALLOWED 10+ GOALS**

Home: Nov. 10, 1991 vs. Washington (3-10) Road: Dec. 10, 2016 at Montreal (1-10)

# **AVALANCHE HAD 50+ SHOTS**

March 18, 2021 vs. Minnesota (55)

# **AVALANCHE ALLOWED 50+ SHOTS**

Nov. 2, 2017 vs. Carolina (60)

# AVALANCHE GOALTENDER SCORED A GOAL

Never

# OPPONENT GOALTENDER SCORED A GOAL

Never

# **AVALANCHE OVERCAME 4-GOAL DEFICIT TO WIN**

Home: Oct. 16, 2007 vs. Calgary (down 0-4, won 5-4) Road: March 3, 1999 at Florida (down 0-5, won 7-5)

# AVALANCHE SCORE IN FINAL 10 SECONDS OF REGULATION TO FORCE OVERTIME

Nathan MacKinnon, Jan. 17, 2015 at Tampa Bay (score with 0:07 remaining, Avs lost 3-2 in shootout)



FORWARDS (32)	POS	노	M	S	PLACE OF BIRTH	BORN	2020-21 CLUB	Э	5	4	PTS	PIM
AMAN, Nils	O	6-2	179	_	Avesta, Sweden	02/02/00	Leksand (Sweden)	51	2	œ	10	10
AMBROSIO, Colby	O	2-8	170	<u>~</u>	Welland, Ontario	08/07/02	Boston College (H-East)	24	7	œ	15	9
BEAUCAGE, Alex	RW	6-1	192	<u> </u>	Trois-Rivieres, Quebec	07/25/01	Rouyn-Noranda (QMJHL)	1 4	14	9	20	14
							Victoriaville (QMJHL)	8	က	2	00	2
BOWERS, Shane	S	6-2	186	_	Halifax, Nova Scotia	02/30/99	Colorado (AHL)	28	7	2	6	10
BURAKOVSKY, Andre	ΓM	6-3	201	_	Klagenfurt, Austria	02/09/95	COLORADO	53	19	25	44	10
BUYALSKY, Andrei	ပ	6-3	178	_	Karaganda, Kazakhstan	08/18/00	HK Almaty (Kazakhstan)	24	2	<sub>∞</sub>	13	9
							Dubuque (USHL)	36	15	17	32	14
COMPHER, J.T.	C/LW	0-9	190	æ	Northbrook, III.	04/08/95	COLORADO	48	10	∞	18	19
FOUDY, Jean-Luc	S	5-11	177	Ж	Scarborough, Ontario	05/13/02	Mörrums (Sweden)	10	2	_	က	9
							Colorado (AHL)	34	က	=	14	12
HELM, Darren	LW/C	0-9	192	_	St. Andrews, Manitoba	01/21/87	DETROIT	47	က	2	∞	10
HENRY, Nick	RW	5-11	190	Ξ.	Portage, Manitoba	07/04/99	Colorado (AHL)	14	က	-	4	<sub>∞</sub>
							Utah (ECHL)	9	4	က	7	4
JOST, Tyson	ပ	5-11	187	_	St. Albert, Alberta	03/14/98	COLORADO	54	7	10	17	24
KADRI, Nazem	S	0-9	192	_	London, Ontario	10/06/90	COLORADO	99	1	21	32	34
KAMENEV, Vladislav	ပ	6-2	194	_	Orsk, Russia	09/12/96	SKA St. Petersburg (KHL)	21	2	0	2	10
KAUT, Martin	RW	6-2	190	æ	Brno, Czech Republic	10/02/99	COLORADO	2	0	0	0	4
							Colorado (AHL)	20	9	10	16	10
KOVALENKO, Nikolai	RW	5-10	180	_	Raleigh, North Carolina	10/17/99	Lokomotiv Yaroslavl (KHL)	41	9	2	=	12
LANDESKOG, Gabriel	Μ	6-1	215	_	Stockholm, Sweden	11/23/92	COLORADO	54	20	32	52	34
MacKINNON, Nathan	ပ	0-9	200	<u>ح</u>	Halifax, Nova Scotia	09/01/95	COLORADO	48	20	45	65	37
MAKAR, Taylor	ΓM	6-3	190	_	Calgary, Alberta	03/13/01	Brooks (AJHL)	16	2	14	19	63
MALTSEV, Mikhail	C/LW	6-3	198	_	St. Petersburg, Russia	03/12/98	St. Petersburg (KHL)	4	0	-	-	2
							NEW JERSEY	33	9	က	6	4
							Binghamton (AHL)	_	_	0	-	0
MATTEAU, Stefan	ပ	6-2	208	_	Chicago, Illinois	02/23/94	COLUMBUS	18	_	0	_	6
MEGNA, Jayson	ပ	6-1	195	8	Fort Lauderdale, Fla.	02/01/90	COLORADO	7	0	2	2	0
							Colorado (AHL)	13	7	2	6	2
NEWHOOK, Alex	O	5-10	190	_	St. John's, Newfoundland	01/28/01	Boston College (H-East)	12	7	6	16	<sub>∞</sub>
							Colorado (AHL)	8	2	4	6	4
							COLORADO	9	0	က	က	2
NICHUSHKIN, Valeri	RW	6-4	210	_	Chelyabinsk, Russia	03/04/95	COLORADO	22	10	=	21	4
O'CONNOR, Logan	RW	0-9	175	Ж	Missouri City, Texas	08/14/96	COLORADO	22	က	2	2	9
OLAUSSON, Oskar	RW	6-1	180	_	Stockholm, Sweden	11/10/02	HV71 (SHL)	16	က	_	4	2
							HV71 Jr. (Sweden Jr.)	16	14	13	27	10
							Sodertalje (Allsvenskan)	=	က	က	9	0
RANTA, Sampo	M	6-2	195	_	Naantali, Finland	05/31/00	U. of Minn. (Big Ten)	31	19	12	31	10
							Colorado (AHL)	14	4	က	_	0
	ā		,	-	i.		COLORADO	ı (	' (	' (	' (	' 6
KAN JANEN, MIKKO	M :	6-4	S12	، ر	Nousiainen, Finiand	10/29/96	COLORADO	25	30	99 (	99	34
SHEKWOUD, KIETER	T <sub>N</sub>	<b>0-9</b>	194	r	columbus, Unio	03/31/95	CULUKADU	<u></u> 9	) C	n c	γ (	<b>)</b>
							Colorado (AHL)	01	01	9	<u>Q</u>	$\infty$

SIKURA, Dylan	O	2-11	170	_	Aurora, Ontario	06/01/95	Henderson (AHL)	30	_ ~	= 0	22	12
STIENBURG, Matthew WEISS, Tyler	C M	6-1	182	ш _	Halifax, Nova Scotia Raleigh, North Carolina	10/07/00 01/03/00	Cornell (lvy) U. Neb-Omaha (NCHC)	- 26		6	23	36
WINGERLI, Andreas	ΓM	2-8	170	_	Lycksele, Sweden	09/11/97	Skelleftea (SHL)	20	12	16	28	99
<b>DEFENSEMEN (19)</b> Barron, Justin	<b>POS</b>	<b>HT</b> 6-2	<b>WT</b> 195	S CC	<b>PLACE OF BIRTH</b> Halifax, Nova Scotia	<b>BORN</b> 11/15/01	<b>2020-21 CLUB</b> Halifax (QMJHL)	<b>GP</b>	<b>5</b> ∞	<b>A</b> 23	<b>PTS</b>	<b>PIM</b> 40
BEHRENS, Sean	Q	5-10	177	_	Barrington, III.	03/31/03	Colorado (AHL) NTDP	7	- ≻	28 3	35	4 8
BOIKOV, Sergei		6-2	195		Khabarovsk, Russia	01/24/96	Dynamo Moscow (KHL)	38	0	4	4	54
BYRAM, Bowen		6-1	190	_	Cranbrook, B.C.	06/13/01	COLORADO	19	0	2	2	23
CLURMAN, Nate	Q	6-2	205	Œ	Boulder, Colorado	86/80/50	Notre Dame (Big Ten)	27	4	က	7	31
GILBERT, Dennis		6-2	216	_	Buffalo. NY	10/30/96	Colorado (AHL) COLORADO	ത ന	0 0	0 0	0 0	10
	1	I )	)	ı			Colorado (AHL)	17	-	_	- ∞	9 4
GIRARD, Samuel		5-10	170	_	Roberval, Quebec	05/12/98	COLORADO	48	2	27	32	16
GROSS, Jordan		5-10	190	ш	Maple Grove, Minn.	05/09/95	ARIZONA	7	0	က	က	2
HELLESON, Drew		6-3	190	Œ	Farmington, Minn.	03/26/01	Boston College (H-East)	22	4	=	15	∞
JOHNSON, Erik		6-4	225	Œ	Bloomington, Minn.	03/21/88	COLORADO	4	0	_	_	2
LEIVERMANN, Nick		5-11	190	_	Edina, Minn.	09/14/98	Notre Dame (Big Ten)	59	2	12	17	9
MacDERMID, Kurtis		9-2	233	_	Sauble Beach, Ontario	03/25/94	LOS ANGELES	28	2	2	4	36
MacDONALD, Jacob		0-9	204	_	Portland, Oregon	02/26/93	COLORADO	33	_	8	6	∞
MAKAR, Cale		5-11	187	<u>د</u>	Calgary, Alberta	10/30/98	COLORADO	44	∞	36	44	12
McKEOWN, Roland		6-1	195	~	Listowel, Ontario	01/20/96	Skelleftea (SHL)	24	4	2	6	16
MIDDLETON, Keaton		9-9	240	_	Edmonton, Alberta	02/10/98	Colorado (AHL)	22	0	9	9	42
							COLORADO	က	0	0	0	4
MURRAY, Ryan		0-1	206	_	Regina, Saskatchewan	09/27/93	NEW JERSEY	48	0	14	4	∞
TOEWS, Devon	O	6-1	191	_	Abbotsford, B.C.	02/21/94	COLORADO	53	6	22	31	16
ZHURAVLYOV, Danila	Ω	0-9	163	_	Nizhny Novgorod, Russia	04/08/00	Kazan Ak-Bars (KHL)	38	က	10	13	20
GOALTENDERS (7)		토	M	၁	PLACE OF BIRTH	BORN	2020-21 CLUB	GP W	7 /	<b>-</b>	SO GAA	%AS Y
ANNUNEN, Justus		6-4	210	_	Kempele, Finland	03/11/00	Karpat (Liiga)		6	<u>~</u> •		
ERANION 17 Daviel		0-8	170	Ω	Disan Czach Banılılıc	06/03/00	COIOTAGO (AHL)	. 7	- ' 0 '	_ '	0 2.93	900.
IOHANSSON Jonas		ט ק	220	= _	Gavle Sweden	09/19/95	BLIFFAI O		0	-	0 3 79	884
		)	ì	J			COLORADO	. ∞				
							Colorado (AHL)			0		
KUEMPER, Darcy		0-2	215		Saskatoon, Saskatchewan	05/05/90	ARIZONA	_	_	ကေ	2 2.56	
Milyek, Irent		<u>-</u> 0	62	_	Brandon, Manitoba	02/05/01	Vancaliver (MHI)	ο <del>Γ</del>	ς α 2 ×	- <	7 2.86	903 915
MISKA, Hunter		6-1	175	_	North Branch, Minnesota	07/07/95	COLORADO	ت ری	o —	0 0	0 4.16	
							Colorado (AHL)		5 4	0		•
SHMAKOV, Shamil		9-9	194	_	Moscow, Russia	07/29/99	Toros Neftekamsk (VHL)	33	4	က	0 2.48	3 .916

# NILS **AMAN**

CENTER HEIGHT: 6-2 WEIGHT: 179 LBS. SHOOTS: LEFT BORN: FEBRUARY 7, 2000 (AVESTA, SWEDEN)

Colorado's fifth selection (sixth round, 167th overall) in the 2020 NHL Draft

#### **PLAYING RECORD**

				REGU	JLAR S	EASON			P	LAYO	FFS	
SEASON	CLUB	LEAGUE	GP	G	Α	PTS	PIM	GP	G	Α	PTS	PIM
2016-17	Leksands IF J18	J18 Elit	15	5	6	11	8	-	-	-	-	-
	Leksands IF J18	J18 Allsvenskan	15	4	7	11	2	5	0	0	0	0
2017-18	Leksands IF J18	J18 Elit	20	8	9	17	6	-	-	-	-	-
	Leksands IF J18	J18 Allsvenskan	12	6	6	12	4	3	1	1	2	0
	Leksands IF J20	J20 SuperElit	21	1	2	3	4	2	0	0	0	2
2018-19	Leksands IF J20	J20 SuperElit	45	14	27	41	14	2	1	0	1	0
	Leksands IF	HockeyAllsvenskan	3	0	0	0	2	4	0	0	0	0
	Aveska BK	Division 2	1	0	0	0	0	-	-	-	-	-
2019-20	Leksands IF J20	J20 SuperElit	30	14	33	47	12	-	-	-	-	-
	Leksands IF	SHL	8	1	2	3	0	-	-	-	-	-
	Karlskrona	HockeyAllsvenskan	6	1	0	1	0	-	-	-	-	-
	Sweden	WJC <sup>*</sup>	6	0	4	4	4	-	-	-	-	-
2020-21	Leksands IF	SHL	51	2	8	10	10	4	1	0	1	0

#### **CAREER NOTES**

**2020-21:** Finished his first full professional season with Leksands in the Swedish Hockey League...Collected 10 points (2g/8a) in 51 games...Tied for first among rookies in assists on Leksand and ranked third in points.

**2019-20:** Spent most of the 2019-20 campaign with Leksands IF J20 in the J20 SuperElit, Sweden's top junior league, where he tallied 47 points (14g/33a) in 30 games...Made his professional debut and appeared in eight games with Leksands senior team in the SHL...Skated in six games (1g/0a) with Karlskrona in Allsvenskan, Sweden's second-tier professional league.

**2018-19:** Tallied 41 points (14g/27a) in 45 contests with Leksands IF J20 in Sweden's top junior league and also appeared in three games with Leksands in Allsvenskan.

**2017-18:** Skated in 21 contests for Leksands IF J20 (1g/2a) and also appeared in 20 games for the club's Under-18 team, recording 17 points (8g/9a) in 20 games.

# COLBY **AMBROSIO**

CENTER HEIGHT: 5-8 WEIGHT: 170 LBS. SHOOTS: RIGHT BORN: AUGUST 7, 2002 (WELLAND, ONTARIO)

Colorado's third selection (fourth round, 118th overall) in the 2020 NHL Draft.

#### **PLAYING RECORD**

				nEu	JLAN S	EASUN			г	LAIL	IFFO		
SEASON	CLUB	LEAGUE	GP	G	Α	PTS	PIM	GP	G	Α	PTS	PIM	
2018-19	Tri-City Canada White	USHL WHC-17	57 5	12	12	24	36	1	0	0	0	0	
2019-20	Tri-City	USHL	48	26	24	50	54	-	-	-	-	-	
2020-21	Boston College	H-East	24	7	8	15	6	-	-	-	-	-	

DECIII AD CEACON

DI AVOFFO

#### **CAREER NOTES**

**2020-21:** Skated in all 24 of the Eagles' games in his freshman season at Boston College...Ranked second among first-year players at BC in points (15) and goals (7)... Tied for fifth on the team in goals...Started the season with points in eight of his first nine games, including a five-game point streak...Assisted on four game-winning tallies.

**2019-20:** Recorded 50 points (26g/24a) in 48 games for the Tri-City Storm of the United States Hockey League...Ranked first on the team in goals and points...Tied for fifth in the league in goals and tied for second among all skaters with 13 power-play markers.

**2018-19:** Registered 24 points (12g/12a) in 57 contests for the Storm, his first season in the USHL...Represented Canada White at the 2019 Under-17 World Hockey Challenge, tallying three points (0g/3a) in five games.

### JUSTUS **Annunen**

GOALTENDER HEIGHT: 6-4 WEIGHT: 210 LBS. CATCHES: LEFT BORN: MARCH 11, 2000 (KEMPELE, FINLAND)

Colorado's second selection (third round, 64th overall) in the 2018 NHL Draft

#### **PLAYING RECORD**

					REG	UL	AR SEA	SON							PLAY	OFF9	3		
SEASON	CLUB	LGE	GP	W	L	Т	MNS	GA	S0	GAA	SV%	GP	W	L	MNS	GA	S0	GAA	SV%
2016-17	Karpat U18	Fin U18	30	-	-	-	-	-	-	-	.926	5	-	-	-	-	-	-	.922
2017-18	Karpat Jr.	Finland Jr.	26	-	-	-	-	-	-	2.31	.907	12	-	-	-	-	-	1.83	.935
	Karpat	Finland	1	-	-	-	-	-	-	4.00	.892	-	-	-	-	-	-	-	-
2018-19	Karpat Jr.	Finland Jr.	-	-	-	-	-	-	,-	-	-	6	-	-	-	-	-	1.50	.930
	Karpat	Finland	1	0	0	1	61	4	0	4.00	.818	-	-	-	-	-	-	-	-
	Hermes	Finland 2	22	13	8	0	-	-	-	2.77	.891	-	-	-	-	-	-	-	-
2019-20	Karpat	Finland	23	15	5	3	1358	40	6	1.77	.929	-	-	-	-	-	-	-	-
	Finland	WJC	6	2	4	0	362	16	1	2.65	.916	-	-	-	-	-	-	-	-
2020-21	Karpat	Finland	24	7	9	7	1384	56	6	2.43	.884	2	0	2	-	-	0	2.80	.861
	Colorado	AHL	2	0	1	1	123	6	0	2.93	.900	1	0	1	58	3	0	3.08	.909

#### **CAREER NOTES**

**2020-21:** Posted a 7-9-7 record with a 2.43 goals-against average and .884 save percentage in 24 games in his second full season for Karpat in Finland's top professional league (Liiga)...Played in two postseason contests with Karpat...Appeared in two regular-season games with the Colorado Eagles (AHL), registering a 2.93 goals-against average and .900 save percentage...Started one playoff contest for the Eagles.

**2019-20:** Posted a 15-5-3 record in 23 games for Karpat in Finland's top professional league (Liiga), ranking first among all goaltenders in both save percentage (.929) and goals-against average (1.77)...Ranked second in the league with six shutouts and established a new Liiga record for the longest shutout streak during a single season (302 minutes, five seconds) from Sept. 21-Oct. 23...Represented his country at the 2020 IHF World Junior Championship in the Czech Republic, going 2-4-0 in six appearances to help Finland to a fourth-place finish at the tournament.

**2018-19:** Posted a 13-8 record with a 2.77 goals-against average for Hermes, who compete in Finland's second-highest hockey league, Mestis...Also appeared in one contest for Karpat...Joined Karpat Jr. for the playoffs and posted a 1.50 GAA and .930 Sv% in six appearances in helping his team win the Jr. A SM-liiga championship.

2017-18: Was the recipient of the Jorma Valtonen Award as the Jr. A SM-liiga's best goaltender and was named to the league's First All-Star Team...Played 26 regular-season games for Karpat Jr. and added a 1.83 goals-against average and .935 save percentage in 12 postseason contests...Also appeared in one contest for Karpat in Finland's top professional league (Liiga)...Helped Finland capture the gold medal at the 2018 IIHF Under-18 World Championship in Russia, fashioning a 6-0 record with a 2.00 goals-against average and .914 save percentage in six tournament games.

**Other:** Was rated as the fourth-best international goalie on NHL Central Scouting's final rankings for the 2018 NHL Draft...Represented Finland at the Under-17 World Hockey Challenge, recording a 3.05 GAA and .904 Sv% in three contests.

# JUSTIN **Barron**

DEFENSEMAN HEIGHT: 6-2 WEIGHT: 195 LBS. SHOOTS: RIGHT BORN: NOVEMBER 15, 2001 (HALIFAX, NOVA SCOTIA)

Colorado's first selection (first round, 25th overall) in the 2020 NHL Draft.

#### **PLAYING RECORD**

				KEU	JLAK 3	EASUN			- 1	LAT	JEES		
SEASON	CLUB	LEAGUE	GP	G	Α	PTS	PIM	GP	G	Α	PTS	PIM	
2017-18 2018-19	Halifax Halifax	QMJHL QMJHL	51 68	2 9	19 32	21 41	8 34	9 23	0	3 11	3 13	2 10	
2019-20	Halifax	QMJHL	34	4	15	19	6	-	-	-	-	-	
2020-21	Halifax Canada	QMJHL WJC	33 7	0	23 2	31 2	40 0	-	-	-	-	-	
	Colorado	AHL	7	1	3	4	4	2	1	2	3	0	

DECIII AD CEACON

DI AVOEEC

#### **CAREER NOTES**

**2020-21:** Served his first season as captain of the Halifax Mooseheads, collecting 31 points (8g/23a) in 33 games...Led all Halifax defensemen in goals, assists and points...Ranked second on the roster in assists and tied for fifth in points...Signed a three-year, entry-level contract with the Avalanche on April 27 and made his professional debut with the Colorado Eagles (AHL) on April 30...Appeared in seven regular-season games for the Eagles (1g/3a) and also two Calder Cup Playoff contests (1g/2a)...Finished tied for second in points on the club in the postseason.

**2019-20:** Registered 19 points (4g/15a) in 34 games...Led all Halifax defensemen in points despite missing 29 games due to injury...Tied for second on the team in game-winning goals (2).

**2018-19:** Tallied a career-best 41 points (9g/32a) and added 13 points (2g/11a) in 23 postseason contests to help Halifax to the President's Cup Final, where they eventually fell to Rouyn-Noranda in six games.

**2017-18:** Notched 21 points (2g/19a) in 51 contests in his first campaign in the QM-JHL, earning a spot on the league's All-Rookie Team.

International: Represented Canada in the 2021 IIHF World Junior Championship, his first time participating in the tournament...Collected two points (0g/2a) to help his country capture a silver medal...Suited up for Canada at the 2018 Ivan Hlinka Gretzky Cup, tallying five assists in five games to help Canada win a gold medal...Notched one point (0g/1a) in six games for Canada Red at the 2017 Under-17 World Hockey Challenge to help his team earn silver.

### ALEX **Beaucage**

RIGHT WING HEIGHT: 6-1 WEIGHT: 192 LBS. SHOOTS: RIGHT BORN: JULY 25, 2001 (TROIS-RIVIERES, QUEBEC)

Colorado's fifth selection (third round, 78th overall) in the 2019 NHL Draft

#### **PLAYING RECORD**

				KEGI	JLAK S	EASUN				PLAY	JFFS	
SEASON	CLUB	LEAGUE	GP	G	Α	PTS	PIM	GP	G	Α	PTS	PIM
2017-18	Rouyn-Noranda Canada Black	QMJHL WHC-17	56 5	13	24	37	37	7	1	0	1	0
2018-19	Rouyn-Noranda	QMJHL	68	39	40	79	44	16	5	11	16	6
2019-20 2020-21	Rouyn-Noranda Rouvn-Noranda	QMJHL QMJHL	63 14	40 14	30 6	70 20	41 14	-	-	-	-	-
	Victoriaville	QMJHL	8	3	5	8	2	16	10	15	25	4

DECLU AD CEACON

#### **CAREER NOTES**

**2020-21:** Started his fourth campaign in the QMJHL with the Rouyn-Noranda Huskies and tallied 20 points (14g/6a) in 14 games while serving as an alternate captain before being traded to the Victoriaville Tigres on Jan. 25...Registered eight points (3g/5a) in eight contests for Victoriaville to close out the regular season...Led the QMJHL with 25 points (10g/15a) in the President Cup Playoffs...Finished tied for fourth in the league in goals and tied for fifth in assists in the postseason to help Victoriaville capture the President Cup...Signed a three-year, entry level contract with the Avalanche on May 26.

**2019-20:** Tied for third in the QMJHL with 40 goals while playing in 63 games in his third season with the Rouyn-Noranda Huskies...Was first on the team in points (70), goals and power-play tallies (9)...Ranked third on the team in assists (30)...Scored seven game-winning goals, tied for third in the league.

**2018-19:** Registered 79 points (39g/40a) in 68 regular-season games and added 16 points (5g/11a) in 16 playoff contests to help Rouyn-Noranda capture the President's Cup as QMJHL champions and win the Memorial Cup...Had two points (1g/1a) in five contests during the Memorial Cup tournament in Halifax, Nova Scotia...His 79 points ranked third among all Huskies players who spent the entire year with the team...Led the team with 14 power-play goals.

Other: Suited up for Team Canada Black at the 2017 Under-17 World Hockey Challenge and tallied three points (2g/1a) in five games.

# SEAN **BEHRENS**

DEFENSEMAN HEIGHT: 5-10 WEIGHT: 177 LBS. SHOOTS: LEFT BORN: MARCH 31, 2003 (BARRINGTON, ILLINOIS)

Colorado's second selection (second round, 61st overall) in the 2021 NHL Draft.

#### **CAREER NOTES**

Career: Committed to the University of Denver for the 2021-22 season.

**2020-21:** Represented the U.S. National Team Development Program's Under-18 Team registering 35 points (*Tg*/28a) in 46 games...Ranked second on the team in points and was tied for second in goals and assists... His six power-play markers were fourth on the team, and his 0.76 points-per-game average ranked second among players who appeared in more than 10 contests.

**2019-20:** Spent most of the season with the NTDP's Under-17 Team, recording 37 points (6g/31a) in 45 contests...Added 21 points (5g/16a) in 31 USHL outings...Also appeared in six contests with the Under 18 team (1g/2a).

**International:** Served as an alternate captain for Team USA at the 2021 IIHF Under-18 World Championship, recording four points (1g/3a) in five games to rank second among U.S. blueliners in scoring for the tournament.

**Other:** Was the 24th-ranked North American skater in NHL Central Scouting's final rankings for the 2021 NHL Draft.

				RE	GULAR SE	ASON							PL	AY0FFS		
SEASON	TEAM	LEAGUE	GP	G	Α	PTS	PIM	+/-	PP	SH	GW	GP	G	Α	PTS	PIM
2019-20	U.S. Nat'l U-17	USHL	31	5	16	21	8	1	-	-	-	-	-	-	-	-
	U.S. Nat'l U-17	NTDP	45	6	31	37	21	2	0	1	-	-	-	-	-	-
	U.S. Nat'l U-18	NTDP	6	1	2	3	6	-1	-	-	-	-	-	-	-	-
	USA U-17	WHC-17	6	1	7	8	0	-	-	-	-	-	-	-	-	-
2020-21	U.S. Nat'l U-18	NTDP	46	7	28	35	18	4	6	0	1	-	-	-	-	-
	U.S. Nat'l U-18	USHL	23	4	14	18	14	-1	-	-	-	-	-	-	-	-
	USA U-18	WJC-18	5	1	3	4	2	-1	-	-	-	-	-	-	-	-

# SERGEI **BOIKOV**

DEFENSEMAN HEIGHT: 6-2 WEIGHT: 195 LBS. SHOOTS: LEFT BORN: JANUARY 24, 1996 (KHABAROVSK, RUSSIA)

Colorado's sixth selection (sixth round, 161st overall) in the 2015 NHL Draft

#### **PLAYING RECORD**

				REGI	JLAR S	EASON			P	LAYO	FFS	
SEASON	CLUB	LEAGUE	GP	G	Α	PTS	PIM	GP	G	Α	PTS	PIM
2013-14	Drummondville	QMJHL	68	2	10	12	89	11	0	1	1	8
2014-15	Drummondville	QMJHL	64	3	18	21	64	-	-	-	-	-
2015-16	Drummondville	QMJHL	52	6	20	26	73	4	0	0	0	6
	San Antonio	AHL	4	0	0	0	0	-	-	-	-	-
	Russia	WJC	7	0	0	0	6	-	-	-	-	-
2016-17	San Antonio	AHL	63	3	13	16	69	-	-	-	-	-
	Colorado	ECHL	7	1	1	2	2	18	3	7	10	12
2017-18				- [	NJUREI	) -						
2018-19	Colorado	AHL	56	1	10	11	74	4	0	0	0	4
	Utah	ECHL	1	0	0	0	0	-	-	-	-	-
2019-20	Dynamo Moscow	KHL	9	2	0	2	18	-	-	-	-	-
2020-21	Dynamo Moscow	KHL	38	0	4	4	54	5	0	0	0	2

#### **CAREER NOTES**

**2020-21:** Spent the entire season with Dynamo Moskow in the KHL, recording four points (0g/4a) in 38 games...Also appeared in five postseason contests.

**2019-20:** Skated in nine games for the KHL's Dynamo Moscow, tallying two points (2g/0a).

**2018-19:** Skated in 56 regular-season games (1g/10a) and four postseason contests (0g/0a) for the AHL's Colorado Eagles...Also dressed in one game for Utah (ECHL).

**2017-18:** Missed the entire season due to a shoulder injury he suffered during an Avalanche preseason game on Sept. 21 vs. Dallas.

**2016-17:** Spent the majority of his first professional season with the San Antonio Rampage (AHL) while also helping the Colorado Eagles (ECHL) win the 2017 Kelly Cup.

2015-16: Spent his final season with Drummondville (QMJHL) before joining San Antonio as an amateur tryout...Won a silver medal with Russia at the 2016 IIHF World Junior Championship in Finland...Played for Russia at the Super Series vs. Team QMJHL...Signed a three-year, entry-level contract with the Avalanche on May 27.

Other: Competed for Russia at the 2013 Ivan Hlinka Memorial Tournament.

### SHANE **Bowers**

CENTER HEIGHT: 6-2 WEIGHT: 186 LBS. SHOOTS: LEFT BORN: JULY 30, 1999 (HALIFAX, NOVA SCOTIA)

Acquired from Ottawa, with Andrew Hammond, 1st round pick in 2019, 3rd round pick in 2019, as well as Samuel Girard, Vladislav Kamenev, 2nd round pick in 2018 from Nashville. Avs sent Matt Duchene to Ottawa, Nashville received Kyle Turris from Ottawa, Nov. 5, 2017

#### **PLAYING RECORD**

				KEGI	JLAK S	EASUN			P	LAY	JFF5	
SEASON	CLUB	LEAGUE	GP	G	Α	PTS	PIM	GP	G	Α	PTS	PIM
2015-16	Waterloo	USHL	56	15	18	33	16	9	0	2	2	0
2016-17	Waterloo	USHL	60	22	29	51	20	6	2	1	3	2
2017-18	Boston University	Hockey East	40	17	15	32	14	-	-	-	-	-
2018-19	Boston University	Hockey East	37	11	10	21	25	-	-	-	-	-
	Colorado	AHL	4	0	0	0	2	4	0	1	1	0
	Canada	WJC	5	0	2	2	2	-	-	-	-	-
2019-20	Colorado	AHL	48	10	17	27	14	-	-	-	-	-
2020-21	Colorado	AHL	28	7	2	9	10	-	-	-	-	-

DECILI AD CEACON

DI AVOFFO

#### **CAREER NOTES**

**2020-21:** Tallied nine points (7g/2a) in 28 games in his second full professional season with the Colorado Eagles (AHL).

**2019-20:** Spent his first full professional season with the Eagles, recording 27 points (10g/17a) in 48 games.

**2018-19:** Tallied 21 points (11g/10a) in 37 games during his sophomore season at Boston University...Finished fourth on the team in points and ranked third in goals... Competed for Team Canada at the 2019 IIHF World Junior Championship in British Columbia, tallying two points (0g/2a)...Signed a three-year, entry-level contract beginning with the 2019-20 season on March 29 and reported to the Colorado Eagles on an Amateur Tryout Contract (ATO)...Appeared in four regular-season games for the Eagles (0g/0a) and also four Calder Cup Playoff contests (0g/1a)...Finished his college career with 53 points (28g/25a) in 77 NCAA outings.

**2017-18:** Named to the Hockey East All-Rookie Team as a freshman at Boston University...Appeared in all 40 games and finished second on the Terriers in goals (17) and third in points (32)...Had a team-best +16 plus/minus rating and tied for the school lead in game-winning goals (4)...Led all Hockey East freshmen in scoring and was named a Hockey East Honorable Mention All-Star.

**2016-17:** Named to the All-USHL Third Team in his second season with Waterloo... Totaled 51 points (22g/29) in 60 games, tied for 10th among league scorers...Skated in the 2017 USHL/NHL Top Prospects Game...Played for Team Canada at 2016 Ivan Hlinka Memorial Tournament.

**2015-16:** Earned USHL All-Rookie Second Team honors after finishing ninth among league rookies with 33 points (15g/18a) in 56 games for Waterloo.

**Other:** Was selected by Ottawa in the first round (28th overall) of the 2017 NHL Draft...Prior to Waterloo, played for Halifax MacDonald's in the Nova Scotia Major Midget League, earning 2014-15 MVP honors after leading the league in points (52).

### ANDREI **BUYALSKY**

CENTER HEIGHT: 6-3 WEIGHT: 178 LBS. SHOOTS: LEFT BORN: AUGUST 18, 2000 (KARAGANDA, KAZAKHSTAN)

Colorado's third selection (third round, 92nd overall) in the 2021 NHL Draft.

#### **CAREER NOTES**

**2020-21:** Started the season with HK Almaty in Kazakhstan, the top professional hockey league in Kazakhstan and produced 13 points (5g/8a) in 24 games... Joined the Dubuque Fighting Saints of the United States Hockey League, recording 32 points (15g/17a) in 36 games in his first action in North America.

**2019-20:** Appeared in 43 games for Kazakhstan's HK Temirtau tallying 20 points (4g/16a)... Skated in eight games for Saryarka Karaganda in the VHL, Russia's second-tier league... Appeared in one contest for Qyran Karaganda's junior team, recording three points (1g/2a).

**2018-19:** Spent most of the season with HK Temirtau in Kazakhtan, recording 10 points (4g/6a) in 25 games...Also saw time in 19 contests for Saryarka Karaganda in the VHL...Skated in seven postseason contests, as Saryarka captured the VHL championship.

2017-18: Skated in 18 contests for HK Temirtau tallying four points (3g/1a).

Career: Committed to play for the University of Vermont for the 2021-22 season.

**International:** Represented Kazakhstan at the 2019 and 2020 IIHF World Junior Championships and produced three points (2g/1a) in 13 combined games between the two tournaments.

Other: Is the first Kazakhstan-born player drafted by the Quebec/Colorado franchise.

#### **STATISTICS**

				RE	GULAR SE	EASON							PL	AYOFFS		
SEASON	TEAM	LEAGUE	GP	G	Α	PTS	PIM	+/-	PP	SH	GW	GP	G	Α	PTS	PIM
2018-19	Y. Karaganda	Kazakhstan Jr.	4	2	7	9	8	7	-	-	-	-	-	-	-	-
	HK Temirtau	Kazakhstan	25	4	6	10	0	-6	-	-	-	-	-	-	-	-
	Sar. Karaganda	VHL	19	0	0	0	2	-1	-	-	-	7	0	0	0	0
	Kazakhstan	WJC	6	1	1	2	0	-3	-	-	-	-	-	-	-	-
2019-20	Qy. Karaganda	Kazakhstan Jr.	1	1	2	3	0	2	-	-	-	-	-	-	-	-
	HK Temirtau	Kazakhstan	43	4	16	20	10	-7	-	-	-	2	0	0	0	0
	Sar. Karaganda	VHL	8	0	0	0	0	0	-	-	-	-	-	-	-	-
	Kazakhstan	WJC-20	7	1	0	1	2	-3	-	-	-	-	-	-	-	-
2020-21	HK Almaty	Kazakhstan	24	5	8	13	6	-2	-	-	-	-	-	-	-	-
	Dubuque	USHL	36	15	17	32	14	-1	3	0	2	-	-	-	-	-

DI AVOFFO

# NATE **CLURMAN**

DEFENSEMAN HEIGHT: 6-2 WEIGHT: 205 LBS. SHOOTS: RIGHT BORN: MAY 8, 1998 (BOULDER, COLORADO)

Colorado's fifth selection (sixth round, 161st overall) in the 2016 NHL Draft

DECILI AD CEACON

#### **PLAYING RECORD**

				KEGI	JLAK S	EASUN			P	LAY	JFFS	
SEASON	CLUB	LEAGUE	GP	G	Α	PTS	PIM	GP	G	Α	PTS	PIM
2013-14	Culver Acad. U16	USHS	42	1	9	10	18	-	-	-	-	-
2014-15	Culver Acad. U16	USHS	39	2	16	18	12	-	-	-	-	-
2015-16	Culver Academy	USHS	48	9	34	43	49	-	-	-	-	-
2016-17	Culver Academy	USHS	36	8	24	32	6	-	-	-	-	-
	Tri-City	USHL	2	0	0	0	2	-	-	-	-	-
2017-18	Tri City	USHL	23	0	3	3	21	-	-	-	-	-
	Des Moines	USHL	15	1	2	3	2	-	-	-	-	-
	Sioux City	USHL	19	0	7	7	4	-	-	-	-	-
2018-19	Notre Dame	Big Ten	39	0	3	3	8	-	-	-	-	-
2019-20	Notre Dame	Big Ten	37	0	9	9	10	-	-	-	-	-
2020-21	Notre Dame	Big Ten	27	4	3	7	31	-	-	-	-	-
	Colorado	AHL	9	0	0	0	10	-	-	-	-	-

#### **CAREER NOTES**

**2020-21:** Captained Notre Dame in his junior season and registered seven points (4g/3a) in 27 games to help the Irish to their fifth straight NCAA tournament appearance...Signed a two-year, entry-level contract with the Avalanche on April 5...Reported to the Colorado Eagles on an ATO and appeared in nine contests, recording a +3 plus/minus rating.

**2019-20:** Registered nine points (0g/9a) in 37 games in his sophomore season with Notre Dame...Ranked second on the team with a +8 plus/minus rating.

**2018-19:** Appeared in 39 of Notre Dame's 40 games during his freshman year (0g/3a)...Helped the Irish win the Big Ten tournament and advance to the NCAA Northeast Regional Final.

2017-18: Split the season between three teams in the United States Hockey League, the Tri-City Storm, Des Moines Buccaneers and Sioux City Musketeers.

**2016-17:** Registered 32 points (8g/24a) in 36 games as a senior at Culver Academy... Ranked second on the team in assists, while leading all Culver defensemen in points... Finished with a team-high +32 plus/minus rating...Also skated in two games for Tri-City of the USHL.

**Other:** Is the second Colorado-born player to be drafted by the Avalanche (J.D. Corbin 2004)...Played with the Rocky Mountain RoughRiders hockey program prior to his time at Culver.

# JEAN-LUC FOUDY

CENTER HEIGHT: 5-11 WEIGHT: 177 LBS. SHOOTS: RIGHT BORN: MAY 13, 2002 (SCARBOROUGH, ONTARIO)

Colorado's second selection (third round, 75th overall) in the 2020 NHL Draft

#### **PLAYING RECORD**

				KEU	JLAK 3	EASUN			r	LAT	JLL9	
SEASON	CLUB	LEAGUE	GP	G	Α	PTS	PIM	GP	G	Α	PTS	PIM
2018-19	Windsor	OHL	63	8	41	49	16	4	0	1	1	2
	Canada Black	WHC-17	5	1	3	4	2	-	-	-	-	-
2019-20	Windsor	OHL	59	15	28	43	12	-	-	-	-	-
2020-21	Morrums	HockeyEttan	10	2	1	3	6	-	-	-	-	-
	Colorado	AHL	34	3	11	14	12	2	0	1	1	0

DECIII AD CEACON

#### **CAREER NOTES**

**2020-21:** Started the season with the Morrums GolS of Hockey Ettan, Sweden's third-tier hockey league, where he registered three points (2g/1a) in 10 games... Joined the Colorado Eagles (AHL) for the start of the American Hockey League campaign and appeared in 34 contests...Registered 14 points (3g/11a) for the Eagles, ranking fourth on the team in points and second in assists...Added one point (0g/1a) in two postseason contests...Signed a three-year, entry-level contract with the Avalanche on May 25.

**2019-20:** Recorded 43 points (15g/28a) in 59 games in his second season with the Ontario Hockey League's Windsor Spitfires...Ranked second on the team in game-winning goals (4) and paced the club with two overtime goals, which was also tied for second among all OHL skaters.

**2018-19:** Led all OHL rookies in assists (41)...Ranked third on the team in points (49) and first in assists.

International: Represented his country at the 2019 Hlinka Gretzky Cup...tallied four points (2g/2a) in five games to help Canada earn the silver medal...Skated for Canada Black at the 2018 Under-17 World Hockey Challenge, recording four points (1g/3a) in four outinos.

Other: Pronounced "FOOD-ie".

### DENNIS **GILBERT**

DEFENSEMAN HEIGHT: 6-2 WEIGHT: 216 LBS. SHOOTS: LEFT BORN: OCTOBER 30, 1996 (BUFFALO. NEW YORK)

Chicago's second pick (third round, 91st overall) in the 2015 NHL Draft...Acquired from Chicago, along with Brandon Saad, in exchange for Nikita Zadorov and Anton Lindholm, Oct. 10, 2020.

#### **CAREER NOTES**

**2020-21:** Recorded eight points (1g/7a) in 17 appearances with the Colorado Eagles while spending time on the Avalanche's taxi squad...Skated in three games with the Colorado Avalanche...Was out from Feb.20-March 14 with an upper-body injury.

**2019-20:** Split the season between the Chicago Blackhawks and their American Hockey League affiliate, the Rockford IceHogs...Skated in 21 games with Chicago, tallying three points (1g/2a)...Collected seven points (1g/6a) in 30 games for Rockford...Scored his first NHL goal on Dec. 27 vs. NY Islanders.

**2018-19:** Spent most of the season with Rockford...Skated in one game with Chicago, making his NHL debut on April 3, 2019 vs. St. Louis...Appeared in 63 contests with the IceHogs, recording 14 points (5g/9a).

2017-18: Tied for first on the team in short-handed goals (2) during his third and final season at Notre Dame.

**2016-17:** Named Hockey East's Best Defensive Defenseman and was a Hockey East Third Team All-Star in his sophomore season.

**2015-16:** Led the team with 70 blocked shots as a freshman.

**2014-15:** Tallied 27 points (4g/23a) in 59 games for the USHL's Chicago Steel, his first and only USHL campaign...Ranked second among all first-year defensemen in points...Led Steel blueliners with four power-play goals...Named to the USHL All-Rookie Team.

				RE	GULAR SE	ASON							PL	AYOFFS	;	
SEASON	TEAM	LEAGUE	GP	G	Α	PTS	PIM	+/-	PP	SH	GW	GP	G	Α	PTS	PIM
2013-14	Buffalo	OJHL	35	4	13	17	36	-	-	-	-	10	0	3	3	8
2014-15	Chicago	USHL	59	4	23	27	89	+2	4	0	0	-	-	-	-	-
2015-16	Notre Dame	NCAA	37	2	8	10	34	+5	-	-	-	-	-	-	-	-
2016-17	Notre Dame	NCAA	40	0	22	22	22	+27	-	-	-	-	-	-	-	-
2017-18	Notre Dame	NCAA	39	4	6	10	16	+3	-	-	-	-	-	-	-	-
2018-19	Rockford	AHL	63	5	9	14	67	-8	0	0	1	-	-	-	-	-
	Chicago	NHL	1	0	0	0	2	0	0	0	0	-	-	-	-	-
2019-20	Chicago	NHL	21	1	2	3	38	-8	0	0	0	-	-	-	-	-
	Rockford	AHL	30	1	6	7	46	-1	0	0	0	-	-	-	-	-
2020-21	Colorado	AHL	17	1	7	8	4	-1	0	0	0	-	-	-	-	-
	Colorado	NHL	3	0	0	0	5	0	0	0	0	-	-	-	-	-
NHL TOTAL	_S		25	1	2	3	45	-8	0	0	0	-	-	-	-	

# JORDAN GROSS

DEFENSEMAN HEIGHT: 5-10 WEIGHT: 190 LBS. SHOOTS: RIGHT BORN: MAY 9, 1995 (MAPLE GROVE, MINNESOTA)

Signed by Arizona as a free agent, April 12, 2018...Signed by Colorado as a free agent, July 31, 2021.

#### **CAREER NOTES**

**2020-21:** Spent the season with the Arizona Coyotes, where he tallied three points (0g/3a) in seven games...Was part of the Coyotes' taxi squad...Missed the final 14 contests of the season due to a lower-body injury...Picked up all three assists on April 2 at Anaheim, the most helpers by a Coyotes rookie defenseman in a single game since Jan. 19, 2006 (Keith Ballard vs. Florida).

**2019-20:** Spent the majority of the campaign with the Tucson Roadrunners (AHL) but also appeared in his first two NHL games with the Coyotes...Tied for first among Tucson defensemen in goals (10) and finished second in points (27) while appearing in 56 contests...Had an assist in his NHL debut on Dec. 22, 2019 at Detroit.

**2018-19:** Played his first full professional season with Tucson, tallying 25 points (5g/20a) in 61 games...Tied for first among Roadrunner rookies in assists and ranked second in points...Ranked third among team defensemen in points.

2017-18: Served as an alternate captain for the first time in his Irish career...Became the 53rd player in program history to reach over 100 career points...Equaled his career best with 10 goals...Was a Big Ten Defensive Player of the Year Finalist and a First-Team All Big Ten selection...Named to the Big Ten All-Tournament Team...Helped the Fighting Irish reach the 2018 NCAA Frozen Four championship game and was named to the NCAA All-Tournament Team...Signed with Arizona as a free agent on April 12 and made his professional debut with the Tucson Roadrunners against San Diego on April 14.

**2016-17:** Recorded a career-best 32 points and equaled his career high with 22 assists in 40 games...Named a Hockey East Honorable Mention All-Star (March 16) ...Named to the 2017 NCAA Northeast Regional All-Tournament Team.

2015-16: Ranked fourth on the team with 31 points and third with 22 assists...Led Hockey East defensemen in scoring with six goals and 16 assists for 22 points in 22 league games, earning a selection to the Hockey East Second All-Star Team...His 22 points in league play were the most by a Hockey East defenseman since Trevor van Riemsdyk (UNH) also had 22 points in league play in 2012-13...Gross' 31 points ranked fourth nationally among defensemen, while his 22 assists tied for eighth in the country among defensemen...Totaled 113 shots on goal, which ranked second on the team (first among defensemen).

**2014-15:** Played in all 42 games in his freshman season, recording 28 points (7g/21a)... Ranked fifth on the team in points and third in assists...Scored a goal versus RPI in his Notre Dame debut...Had a nine-game point streak from Dec. 5-Jan. 23 (3-8-11).

 $\textbf{Other:} \ Played two-plus seasons with the Green Bay Gamblers of the USHL from 2011-12 to 2013-14, totaling 58 points (11g/47a) in 120 outings.$ 

#### **STATISTICS**

				RE	GULAR SE	ASON							PL	AYOFFS	;	
SEASON	TEAM	LEAGUE	GP	G	Α	PTS	PIM	+/-	PP	SH	GW	GP	G	Α	PTS	PIM
2012-13	Green Bay	USHL	64	7	24	31	12	-7	-	-	-	4	0	1	1	2
2013-14	Green Bay	USHL	50	2	23	25	31	-5	-	-	-	4	0	2	2	6
2014-15	Notre Dame	NCAA	42	7	21	28	14	8	1	0	1	-	-	-	-	-
2015-16	Notre Dame	NCAA	37	9	22	31	30	15	2	1	0	-	-	-	-	-
2016-17	Notre Dame	NCAA	40	10	22	32	12	10	5	0	3	-	-	-	-	-
2017-18	Notre Dame	NCAA	40	10	20	30	26	11	4	1	3	-	-	-	-	-
	Tucson	AHL	1	0	2	2	0	1	0	0	0	-	-	-	-	-
2018-19	Tucson	AHL	61	5	20	25	28	-5	1	0	0	-	-	-	-	-
2019-20	Arizona	NHL	2	0	1	1	0	2	0	0	0	-	-	-	-	-
	Tucson	AHL	56	10	17	27	14	9	2	0	0	-	-	-	-	-
2020-21	Arizona	NHL	7	0	3	3	2	-3	0	0	0	-	-	-	-	-
NHL TOTAL	.S		9	0	4	4	2	-1	0	0	0	-	-	-	-	-

# DREW **HELLESON**

DEFENSEMAN HEIGHT: 6-3 WEIGHT: 190 LBS. SHOOTS: RIGHT BORN: MARCH 26, 2001 (FARMINGTON, MINNESOTA)

Colorado's third selection (second round, 47th overall) in the 2019 NHL Draft

#### **PLAYING RECORD**

				REGU	JLAR S	EASON			P	LAYO	FFS		
SEASON	CLUB	LEAGUE	GP	G	Α	PTS	PIM	GP	G	Α	PTS	PIM	
2017-18	Team USA	USHL	34	2	16	18	14	8	2	5	7	6	
	U.S. Nat'l U-17	NTDP	61	5	35	40	28	-	-	-	-	-	
2018-19	Team USA	USHL	28	4	7	11	18	-	-	-	-	-	
	U.S. Nat'l U-18	NTDP	64	5	18	23	28	-	-	-	-	-	
2019-20	Boston College	Hockey East	28	1	5	6	12	-	-	-	-	-	
2020-21	Boston College	Hockey East	22	4	11	15	8	-	-	-	-	-	
	IISA	WIC	7	2	2	À	2	l _	_	_	_	_	

#### **CAREER NOTES**

**2020-21:** Completed his sophomore season at Boston College, compiling 15 points (4g/11a) in 22 games...Led all Boston College defenseman in points and goals, and ranked second in assists...Tied for seventh among all Boston College skaters in points and tied for fifth in assists...Set career-highs in points, goals and assists.

**2019-20:** Skated in 28 games during his freshman campaign at Boston College, finishing with six points (1g/5a).

**2018-19:** Spent his second season with the U.S. National Team Development Program...Notched 23 points (5g/18a) in 64 contests for the Under-18 team and added 11 points (4g/7a) in 28 games for Team USA during USHL play...Recorded three points (0g/3a) in seven contests at the 2019 IIHF Under-18 Men's World Championship in Sweden to help the United States capture the bronze medal.

2017-18: Paced all USNTDP defensemen with 40 points (5g/35a) in 61 games.

International: Represented team USA in the 2021 IIHF World Junior Championship... Tallied four points (2g/2a) in seven games to help his county capture the gold medal... Led all U.S. defenseman in goals and tied for third in points... Earned a gold medal with Team USA at the 2018 Under-17 World Hockey Challenge, tallying one point (0g/1a) in six outings.

### NICK **HENRY**

RIGHT WING HEIGHT: 5-11 WEIGHT: 190 LBS. SHOOTS: RIGHT BORN: JULY 4, 1999 (PORTAGE, MANITOBA)

Colorado's third selection (fourth round, 94th overall) in the 2017 NHL Draft

#### **PLAYING RECORD**

				REGI	JLAR S	SEASON			P	LAY	OFFS	
SEASON	CLUB	LEAGUE	GP	G	Α	PTS	PIM	GP	G	Α	PTS	PIM
2015-16	Portage	MJHL	50	26	35	61	38	12	8	6	14	12
2016-17	Regina	WHL	72	35	46	81	49	22	4	8	12	12
2017-18	Regina	WHL	53	14	15	29	32	7	3	1	4	6
2018-19	Regina	WHL	25	15	25	40	24	-	-	-	-	-
	Lethbridge	WHL	44	14	40	54	42	7	4	2	6	4
	Colorado	AHL	3	0	0	0	2	2	0	0	0	2
2019-20	Colorado	AHL	42	3	6	9	20	-	-	-	-	-
	Utah	ECHL	2	0	0	0	0	-	-	-	-	-
2020-21	Colorado	AHL	14	3	1	4	8	-	-	-	-	-
	Utah	ECHL	6	4	3	7	4	-	-	-	-	-

#### **CAREER NOTES**

**2020-21:** Registered four points (3g/1a) in 14 contests with the Colorado Eagles (AHL)...Also appeared in six contests with the Utah Grizzles (ECHL), where he tallied seven points (4g/3a).

**2019-20:** Spent his first full professional season with the Colorado Eagles (AHL), tallying nine points (3g/6a) in 42 games...Also dressed in two games for the Utah Grizzlies (ECHL).

2018-19: Split his final WHL season between Regina and Lethbridge...Recorded 40 points (15g/25a) in 25 games for the Pats before being traded to Lethbridge, where he had 54 points (14g/40a) in 44 contests...Henry's 94 combined points finished seventh in the WHL scoring race, while his 65 assists tied for second among all skaters...Added six points (4g/2a) in seven playoff outings for the Hurricanes...Signed a three-year, entry-level contract with the Avalanche on March 1...Reported to the Colorado Eagles on an ATO, where he appeared in three regular-season games and two postseason contests.

2017-18: Missed the start of the campaign with Regina while recovering from offseason shoulder surgery, which forced him to sit out the first 19 games...Participated in the 2018 Memorial Cup for the host Pats, where he tied for the tournament lead with goals and tied for third among all skaters with seven points...Recorded a hat trick in the round-robin finale of the Memorial Cup on May 23 against Swift Current, helping Regina win 6-5.

**2016-17:** Finished second among WHL rookies in scoring with 81 points (35g/46a) in 72 games for the Regina Pats...Was also second among first-year players in goals and assists, and was one of only four WHL rookies to dress in every regular-season game...Led all WHL rookies in plus/minus rating (+32) and power-play goals (13)... Finished tied for third on the Pats in goals, and was fifth in both points and assists... Added 12 points (4g/8a) in 22 postseason games, ranking him fourth among WHL rookies in playoff scoring.

**Other:** Was named the Manitoba Junior Hockey League Rookie of the Year and was selected to the MJHL All-Rookie Team with his hometown Portage Terriers in 2015-16...Recorded 61 points (35g/46a) in 50 regular-season games and added 14 points (8g/6a) in 12 playoff contests to help the Terriers win the MJHL Championship.

### VLADISLAV **Kamenev**

CENTER HEIGHT: 6-2 WEIGHT: 194 LBS. SHOOTS: LEFT BORN: AUGUST 12, 1996 (ORSK, RUSSIA)

Nashville's second selection (second round, 42nd overall) in the 2014 NHL Draft...Acquired by Colorado, along with Samuel Girard and a second-round pick in the 2018 NHL Draft (later traded to Pittsburgh–Pittsburgh selected Filip Hallander), as well as Shane Bowers, Andrew Hammond, a first-round pick in the 2019 NHL Draft (Bowen Byram) and a third-round pick in the 2019 NHL Draft (Matthew Stienburg) from Ottawa; the Avalanche sent Matt Duchene to Ottawa, and Nashville received Kyle Turris from Ottawa to complete the trade, Nov. 5, 2017

#### **PLAYING RECORD**

				REG	ULAR S	EASON			P	LAY	OFFS	
SEASON	CLUB	LEAGUE	GP	G	Α	PTS	PIM	GP	G	Α	PTS	PIM
2012-13	Magnitogorsk Jr.	Rus Jr.	36	9	6	15	22	3	0	0	0	0
2013-14	Magnitogorsk	KHL	16	1	0	1	2	-	-	-	-	-
	Magnitogorsk Jr.	Rus Jr.	15	4	6	10	12	5	1	2	3	4
	Yuzhny Ural Orsk	Rus-2	3	0	1	1	2	1	0	0	0	0
2014-15	Magnitogorsk	KHL	41	6	4	10	10	10	1	0	1	0
	Russia	WJC	7	1	3	4	0	-	-	-	-	-
2015-16	Milwaukee	AHL	57	15	22	37	35	3	1	0	1	0
	Russia	WJC	7	5	1	6	32	-	-	-	-	-
2016-17	Milwaukee	AHL	70	21	30	51	59	3	1	0	1	6
	Nashville	NHL	2	0	0	0	2	-	-	-	-	-
2017-18	Milwaukee	AHL	10	3	5	8	25	-	-	-	-	-
	San Antonio	AHL	7	0	8	8	2	-	-	-	-	-
	Colorado	NHL	3	0	0	0	0	-	-	-	-	-
2018-19	Colorado	AHL	2	0	1	1	2	-	-	-	-	-
	Colorado	NHL	23	2	3	5	10	-	-	-	-	-
2019-20	Colorado	NHL	38	1	7	8	8	-	-	-	-	-
2020-21	SKA St. Petersburg	KHL	21	5	0	5	10	10	1	2	3	4
	Russia	WC	8	0	2	2	2	-	-	-	-	-
NHL TOTAL	LS		66	3	10	13	20	-	-	-	-	-

#### **CAREER NOTES**

**2020-21:** Registered five goals in 21 games with SKA St. Petersburg of the Kontinental Hockey League...Added three points (1g/2a) in 10 playoff games.

**2019-20:** Appeared in a career-high 38 games for the Avalanche, recording eight points (1g/7a)... Scored his first career game-winning goal on Nov. 19 at Calgary...Had points in three straight games, Nov. 5-9, the longest point streak of his career.

2018-19: Left the game with a shoulder injury on Dec. 8 at Tampa Bay, forcing him to miss the final 52 contests of the regular season...Was placed on Injured Reserve, Dec. 10 (retroactive to Dec. 8)...Recorded five points (2g/3a) in 23 NHL contests for Colorado...Ended the preseason on the Avalanche's Injured Reserve list (Oct. 1), was activated on Oct. 4 and reassigned to the Colorado Eagles (AHL)... Skated in the Eagles' first two games to begin the season, tallying one assist...Was recalled by the

Avalanche on Oct. 8...Recorded his first NHL point with an assist on Oct. 27 at Minnesota...Scored his first NHL goal on Nov. 1 at Calgary (shorthanded), the first Avalanche player to score his first career goal shorthanded since Greg Mauldin on Nov. 12, 2010 at Columbus...Recorded his first career multi-point game (1g/1a) on Nov. 21 at Los Angeles, PLAYOFFS: Was on Injured Reserve.

2017-18: Acquired from Nashville in a three-team trade on Nov. 5, Kamenev wound up missing 50 games due to a broken arm he suffered in his Avalanche debut on Nov. 16 vs. Washington...Appeared in three NHL games with the Avalanche (0g/0a) and 17 combined AHL games between San Antonio and Milwaukee (3g/13a)...After being assigned to San Antonio following the trade, Kamenev was recalled by Colorado on Nov. 14...Was placed on Injured Reserve, Nov. 17 (retroactive to Nov. 16) and missed 50 games from Nov. 18—March 8...Was activated from IR and loaned to San Antonio on a conditioning assignment, March 10...Played three games for the Rampage (0g/4a) before being joining Colorado on March 17...Returned to the Avalanche's lineup on March 18, and dressed in two more games during the regular season. PLAYOFFS: Was on the Avalanche's postseason roster but did not appear in any playoff games.

**2016-17:** Spent the season with the Milwaukee Admirals (AHL) while also appearing in his first two NHL games with Nashville...Totaled 51 points (21g/30a) in 70 games for Milwaukee, finishing second on the team in points and third in both goals and assists... Led the Admirals with a +11 plus/minus rating...Was recalled by Nashville on Jan. 6 and made his NHL debut that night in Florida...Appeared in one more NHL game, Jan. 8 at Chicago, before being reassigned to Milwaukee on Jan. 10...Added one goal (1g/0a) in three AHL postseason contests for the Admirals.

**2015-16:** Recorded 37 points (15g/22a) in 57 games during his rookie season with Milwaukee (AHL)...Scored eight power-play goals, tied for second on the team and tied for fourth among AHL rookies...Represented Milwaukee at the 2016 AHL All-Star Game...Went on to tally one goal (1g/0a) in three postseason games.

**2014-15:** Spent his first full season in the KHL with Magnitogorsk, registering 10 points (6g/4a) in 41 contests...Was named the KHL Rookie of the Month for September...Also appeared in 10 playoff contests, scoring one goal (1g/0a).

2013-14: Split the 2013-14 season between Magnitogorsk (KHL), Magnitogorsk Jr. (MHL) and Yuzhny Ural Orsk (VHL).

2012-13: Recorded 15 points (9g/6a) in 36 games for Magnitogorsk Jr. (MHL).

#### INTERNATIONAL

Represented his country at the 2021 IIHF World Championship, tallying two assists in eight games...Captained Russia to a silver medal at the 2016 IIHF World Junior Championship in Finland, leading his country with five goals (5g/1a) in seven games... Logged a tournament-high 32 penalty minutes at that world juniors and was named one of Russia's top three players by the tournament coaches...Also won a silver medal with his country at the 2015 IIHF World Junior Championship in Canada, tallying four points (1g/3a) in seven contests...Served as Russia's captain at the 2014 IIHF World Under-18 Championship, where he shared the team scoring lead with seven points (2g/5a) in five contests...Won a silver medal at the World Junior A Challenge in 2014-15 and also at the Under-17 World Hockey Challenge in 2012-13.

#### PERSONAL

Last name is pronounced *KA-men-ehv.*...Was the first player in Avalanche/Nordiques history to wear #91, which he wore up until the 2019-20 season.



RIGHT WING HEIGHT: 6-2 WEIGHT: 190 LBS. SHOOTS: RIGHT BORN: OCTOBER 2, 1999 (BRNO, CZECH REPUBLIC)

Colorado's first selection (first round, 16th overall) in the 2018 NHL Draft

#### **CAREER NOTES**

**2020-21:** Started the season with HC Dynamo Pardubice of Czech Extraliga, Czech Republic's highest professional league, where he recorded one point (1g/0a) in four games... Also skated in eight games and collected five points (3g/2a) with Modo Hockey of HockeyAllsvenskan, Sweden's second-highest professional league... Joined the Colorado Eagles (AHL) for the start of the AHL campaign and tallied 16 points (6g/10a) in 20 games... Tied for second in points and assists on the Eagles in the regular season... Appeared in two post-season contests, recording one point (0g/1a)... Skated in five games with the Avalanche.

**2019-20**: Recorded 18 points (5g/13a) in 34 games with the Colorado Eagles (AHL)...Skated in nine games with the Avalanche, recording three points (2g/1a)...Recalled by the Avalanche on Feb. 18 and made his NHL debut on Feb. 19 vs. NY Islanders...Scored his first NHL goal, a power-play marker, on Feb. 26 vs. Buffalo...Collected his first NHL point (assist) on Feb. 21 at Anaheim.

**2018-19:** Recorded 26 points (12g/14a) in 63 games with the Colorado Eagles (AHL) during his first season in North America...Finished second on the team in games played and was seventh in points...Represented the Czech Republic at the 2019 IIHF World Junior Championship where he scored a team-high three goals and finished tied for first on the squad with four points in five games...Went on to rank second on the Eagles with two goals (2g/0a) in four games during the Calder Cup Playoffs.

**2017-18:** Spent the season with HC Dynamo Pardubice in the Czech Republic's top professional league...Represented his country at the 2018 IIHF World Junior Championship in Buffalo, N.Y., where he ranked fourth on the team with seven points (2g/5a) in seven games en route to a fourth-place finish at the tournament.

**2016-17:** Split the campaign with Pardubice and its junior team...Represented the Czech Republic at the 2017 IIHF World Under-18 Championship, finishing with two points (1g/1a) in five games...Helped his country win gold for the first time at the Ivan Hlinka Memorial Tournament in 2016, notching four points (1g/3a) in five games.

#### **OTHER**

Was rated as the fourth-best international player in NHL Central Scouting's final rankings for the 2018 Draft...Was the second-highest rated forward on that list...Is the second-highest selection of a Czech-born player in franchise history (Vaclav Nedorost, 14th overall, 2000)... Registered two points (1g/1a) in five games for his country at the 2016 Under-17 World Hockey Challenge.

				REGULA	AR SEASO	N							PL/	YOFFS		
SEASON	TEAM	LEAGUE	GP	G	Α	PTS	PIM	+/-	PP	SH	GW	GP	G	Α	PTS	PIM
2015-16	Pardubice U-18	Czech U-18	13	6	13	19	12	-	-	-	-	6	6	7	13	10
2016-17	Pardubice Jr.	Czech Jr.	22	4	12	16	24	-	-	-	-	-	-	-	-	-
	Pardubice	Czech	26	0	1	1	6	-	-	-	-	-	-	-	-	-
2017-18	Pardubice	Czech	38	9	7	16	14	-	-	-	-	7	3	2	5	4
	Czech Republic	WJC	7	2	5	7	6	-	-	-	-	-	-	-	-	-
2018-19	Colorado	AHL	63	12	14	26	34	-5	2	0	3	4	2	0	2	4
	Czech Republic	WJC	5	3	1	4	14	-	-	-	-	-	-	-	-	-
2019-20	Colorado	AHL	34	5	13	18	33	+10	1	0	1	-	-	-	-	-
	Colorado	NHL	9	2	1	3	2	-1	1	0	0	_	-	-	-	-
2020-21	Paradubice	Czech	4	1	0	1	2	-	-	-	-	-	-	-	-	-
	MODO	Hockey Allsvenskan	8	3	2	5	6	-	-	-	-	-	-	-	-	-
	Colorado	NHL	5	0	0	0	4	-1	0	0	0	_	-	-	-	-
	Colorado	AHL	20	6	10	16	10	-1	3	0	3	2	0	1	1	0
NHL TOTA	LS		14	2	1	3	6	-2	1	0	0	-	-	-	-	-

# NIKOLAI **KOVALENKO**

RIGHT WING HEIGHT: 5-10 WEIGHT: 180 LBS. SHOOTS: LEFT BORN: OCTOBER 17, 1999 (RALEIGH, NORTH CAROLINA)

Colorado's seventh selection (sixth round, 171st overall) in the 2018 NHL Draft

#### PLAYING RECORD

				REGU	JLAR S	EASON			F	PLAYO	FFS	
SEASON	CLUB	LEAGUE	GP	G	Α	PTS	PIM	GP	G	Α	PTS	PIM
2015-16	Loko Yaroslavl Loko Yaroslavl Jr.	Russia Jr. Russia Jr. 2	4 17	4 6	1 12	5 18	0 8	-	-	-	-	-
2016-17	Loko Yaroslavl	Russia Jr.	35	3	11	14	35	3	0	1	1	12
	Loko Yaroslavl Jr.	Russia Jr. 2	2	5	3	8	0	9	1	5	6	6
2017-18	Loko Yaroslavl	Russia Jr.	33	10	21	31	34	13	1	11	12	22
	Yaroslavl	KHL	2	0	0	0	0	4	0	0	0	7
	Loko Yaroslavl Jr.	Russia Jr. 2	2	1	1	2	0	-	-	-	-	-
2018-19	Yaroslavl	KHL	33	5	1	6	14	7	0	2	2	2
	Loko Yaroslavl Jr.	Russia Jr.	-	-	-	-	-	11	3	6	9	8
	Russia	WJC	6	1	2	3	12	-	-	-	-	-
2019-20	Lokomotiv Yaroslavl	KHL	54	10	11	21	26	6	0	0	0	0
2020-21	Lokomotiv Yaroslavl	KHL	41	6	5	11	12	9	0	1	1	4

#### **CAREER NOTES**

**2020-21:** Collected 11 points (6g/5a) in 41 games for Lokomotiv Yaroslavl, and added one point (0g/1a) in nine postseason contests...Finished with a career-best +17 rating, ranking third among forwards and tied for fifth on the roster.

**2019-20:** Registered 21 points (10g/11a) in 54 games for Lokomotiv Yaroslavl, his second full season in the KHL...Dressed in six postseason contests.

**2018-19:** Spent his first full season in the KHL, skating in 33 regular-season games (5g/1a) and seven playoff contests (0g/2a) for Yaroslavl...Also dressed in 11 MHL playoff contests for Loko Yaroslavl...Won a bronze medal with his nation at the 2019 IIHF World Junior Championship in British Columbia, tallying three points (1g/2a) in six games.

2017-18: Collected 31 points (10g/21a) in 33 games for Loko Yaroslavl of Russia's junior league, the MHL...Added 12 points, including a league-high 11 assists, in 13 postseason contests to help Yaroslavl capture the MHL championship...Selected to the MHL All-Star Game...Also made his debut in the KHL for Lokomotiv Yaroslavl, skating in two regular-season games and four playoff contests.

Other: Helped his country to a silver medal at the Under-17 World Hockey Challenge.

**Personal:** Is the son of former Avalanche forward Andrei Kovalenko, who was drafted by the Quebec Nordiques in 1990 and recorded 379 points (173g/206a) in 620 career NHL games with Quebec/Colorado, Montreal, Edmonton, Philadelphia, Carolina and Boston...Andrei was playing for the Hurricanes when his son was born.

### NICK **LEIVERMANN**

DEFENSEMAN HEIGHT: 5-11 WEIGHT: 190 LBS. SHOOTS: LEFT BORN: SEPTEMBER 14, 1998 (EDINA, MINNESOTA)

Colorado's seventh selection (seventh round, 187th overall) in the 2017 NHL Draft

#### **PLAYING RECORD**

				REGI	JLAR S	EASON			P	LAYO	FFS		
SEASON	CLUB	LEAGUE	GP	G	Α	PTS	PIM	GP	G	Α	PTS	PIM	
2014-15	Team Southwest	USHS	2	0	0	0	0	-	-	-	-	-	
	Eden Prairie	USHS	25	6	13	19	24	5	1	1	2	4	
2015-16	Team Northwest	USHS	20	5	3	8	4	-	-	-	-	-	
	Eden Prairie	USHS	25	10	22	32	16	6	3	7	10	4	
	Bloomington	USHL	1	0	0	0	0	-	-	-	-	-	
2016-17	Team Northwest	USHS	19	5	11	16	12	-	-	-	-	-	
	Eden Prairie	USHS	21	10	24	34	16	5	2	4	6	6	
	Bloomington	USHL	8	1	0	1	0	-	-	-	-	-	
2017-18	Penticton	BCHL	43	10	27	37	30	3	0	4	4	0	
2018-19	Notre Dame	Big Ten	23	1	1	2	0	-	-	-	-	-	
2019-20	Notre Dame	Big Ten	32	5	7	12	10	-	-	-	-	-	
2020-21	Notre Dame	Big Ten	29	5	12	17	6	-	-	-	-	-	

#### **CAREER NOTES**

**2020-21:** Finished his junior campaign at Notre Dame, tallying 17 points (5g/12a) in 29 games...Registered career bests in points and assists, while matching his career high in goals from 2019-20...Ranked fourth on the roster in points, while leading all Fighting Irish defensemen in points, goals (tied) and assists...Led Notre Dame with a plus-10 rating.

**2019-20:** Tallied 12 points (5g/7a) in 32 games as a sophomore at Notre Dame...Tied for the team lead in goals among defensemen.

**2018-19:** Dressed in 23 games during his freshman season at Notre Dame, notching two points (1g/1a).

**2017-18:** Tallied 37 points (10g/27a) in 43 games for the Penticton Vees of the British Columbia Hockey League...Led all BCHL rookie defensemen in points while his 0.86 points-per-game average ranked fourth among all rookies...Leivermann's 27 assists tied for fourth among league newcomers...Added four points (0g/4a) in three playoff outings before suffering an injury and missing the remainder of the postseason.

**2016-17:** Served as captain for the Eden Prairie High School Eagles...Also appeared in eight contests with the Bloomington Thunder (USHL)...Played three matches in the Minnesota state tournament (1g/1a)...Skated in 19 games with Team Northwest (USHS) and tallied 16 points (5g/11a)...Named to USHS All-USA Hockey Third Team.

**2015-16:** Recorded 32 points (10g/22a) in 25 games with Eden Prairie High School... Appeared in 20 games with Team Northwest (5g/3a)...Also played one game for the USHL's Bloomington Thunder.

# TAYLOR MAKAR

LEFT WING HEIGHT: 6-3 WEIGHT: 190 LBS. SHOOTS: LEFT BORN: MARCH 13, 2001 (CALGARY, ALBERTA)

Colorado's fourth selection (seventh round, 220th overall) in the 2021 NHL Draft.

#### **CAREER NOTES**

**2020-21:** Served as team captain of the Brooks Bandits of the Alberta Junior Hockey League, his first year in that role...Recorded 19 points (5g/14a) in 16 games.

2019-20: Appeared in 42 games for Brooks, collecting 24 points (8g/16a).

2018-19: Skated in 43 games for Brooks in his first full AJHL season...Totaled 17 points (4g/13a) in 43 contests.

Career: Is committed to the University of Massachusetts for the 2021-22 season.

**Personal:** His brother, Cale, is a current Avalanche defenseman and also played at UMass...The brothers are the only two players the Avalanche have selected from the

#### **STATISTICS**

					PL/	YOFFS										
SEASON	TEAM	LEAGUE	GP	G	Α	PTS	PIM	+/-	PP	SH	GW	GP	G	Α	PTS	PIM
2017-18	Calgary Flames U18	AMHL	34	3	10	13	58	-	-	-	-	8	1	1	2	4
	Brooks	AJHL	3	0	1	1	0	0	-	-	-	-	-	-	-	-
2018-19	Brooks	AJHL	43	4	13	17	63	0	0	0	2	-	-	-	-	-
2019-20	Brooks	AJHL	42	8	16	24	59	0	1	0	2	-	-	-	-	-
2020-21	Brooks	AJHL	16	5	14	19	63	0	2	0	0	-	-	-	-	-

### STEFAN **MATTEAU**

CENTER HEIGHT: 6-2 WEIGHT: 208 LBS. SHOOTS: LEFT BORN: FEBRUARY 23, 1994 (CHICAGO, ILLINOIS)

Signed by Colorado as a free agent, July 29, 2021.

#### **CAREER NOTES**

**2020-21:** Skated in 18 games with the Columbus Blue Jackets, collecting one goal (1g),

**2019-20:** Set NHL career highs in goals and points (tied) with three points (2g/1a) in nine outings with Columbus...Notched a point in his first three contests with the club from Feb. 20-24...Tallied 28 points (12g/16a) in 50 games with the American Hockey League's Cleveland Monsters, tying for the team lead in goals and ranking third in points.

**2018-19:** Produced 13 points (5g/8a) in 55 contests for the AHL's Chicago Wolves...Added eight points (3g/5a) in 21 postseason contests to help the Wolves reach the Calder Cup Final.

**2017-18:** Skated in eight games with the Vegas Golden Knights during the club's inaugural season, collecting one point (1a) ... Produced 27 points (15g/12a) in 60 games Chicago, setting AHL career bests in goals and power-play goals (5).

**2016-17:** Spent the season with AHL's St. John's IceCaps collecting 25 points (12g/13a) in 67 contests...Appeared in four playoff games registering four points (3g/1a).

**2015-16:** Appeared in a career-high 32 NHL games with the Montreal Canadiens and the New Jersey Devils registering one point (1g)...Played in one game for AHL's Albany Devils.

**2014-15:** Skated in seven games for New Jersey Devils tallying one point (1g)  $\dots$  Collected 27 points (12g/15a) in 61 contests with Albany Devils.

**2013-14:** Registered 26 points (13g/13a) in 67 contests with Albany Devils...Collected four points (3g/1a) in the USA U20 World Junior Ice Hockey Championships.

**2012-13:** Made his NHL debut with New Jersey on Jan. 19 at the NY Islanders...Skated in 17 games for the Devils (1g/2a)...Finished the season with the Blainville-Boisbriand Armada in the QMJHL, tallying 28 points (18g/10a) in 35 contests.

**Other:** Played for the U.S. National Team Development Program from 2010-12... Tallied four points (3g/1a) in five games for Team USA at the 2014 IIHF World Junior Championship.

Personal: Is the son of former NHL forward Stephane Matteau.

				REGUL/	AR SEASO	N							PL/	AYOFFS		
SEASON	TEAM	LEAGUE	GP	G	Α	PTS	PIM	+/-	PP	SH	GW	GP	G	Α	PTS	PIM
2012-13	New Jersey	NHL	17	1	2	3	6	-1	0	0	0	-	-	-	-	-
	Blainville-Boisbriand	QMJHL	35	18	10	28	70	19	-	-	-	11	3	6	9	16
2013-14	Albany	AHL	67	13	13	26	66	6	2	0	4	4	1	0	1	4
	USA U20	WJC-20	5	3	1	4	10	4	-	-	-	-	-	-	-	-
2014-15	New Jersey	NHL	7	1	0	1	4	0	0	0	0	-	-	-	-	-
	Albany	AHL	61	12	15	27	40	9	4	0	4	-	-	-	-	-
2015-16	New Jersey	NHL	20	1	0	1	13	-9	0	0	0	-	-	-	-	-
	Albany	AHL	1	0	0	0	4	0	0	0	0	-	-	-	-	-
	Montreal	NHL	12	0	1	1	4	-4	0	0	0	-	-	-	-	-
2016-17	St. John's	AHL	67	12	13	25	122	-3	1	0	1	4	3	1	4	2
2017-18	Vegas	NHL	8	0	1	1	0	0	0	0	0	-	-	-	-	-
	Chicago	AHL	60	15	12	27	57	6	5	0	2	3	0	1	1	4
2018-19	Chicago	AHL	55	5	8	13	78	-9	2	1	2	21	3	5	8	22
2019-20	Columbus	NHL	9	2	1	3	5	0	0	0	0	-	-	-	-	-
	Cleveland	AHL	50	12	16	28	41	-11	2	3	3	-	-	-	-	-
2020-21	Columbus	NHL	18	1	0	1	9	-4	0	0	0	-	-	-	-	-
	NHL TOTALS		91	6	5	11	41	-18	0	0	0	-	-	-	-	-

### ROLAND **McKEOWN**

DEFENSEMAN HEIGHT: 6-1 WEIGHT: 195 LBS. SHOOTS: RIGHT BORN: JANUARY 20, 1996 (LISTOWEL, ONTARIO)

Signed by Colorado as a free agent, July 28, 2021.

#### **CAREER NOTES**

**2020-21:** Spent the season on loan with Skelleftea of the Swedish Hockey League, recording nine points (4g/5a) in 24 games...added four points (1g/3a) in 12 postseason contests.

**2019-20:** Played 61 games with the AHL's Charlotte Checkers, tallying 24 points (4g/20a)... Served as team captain and was one of two players to appear in all 61 games for Charlotte...Ranked fourth among team defensemen in assists.

**2018-19:** Totaled 25 points (4g/21a) in 70 regular season games...Finished first on the team with a +30 plus/minus rating...Ranked third among Checkers blueliners in points...Added three points (0g/3a) in 10 playoff contests to help Charlotte capture the Calder Cup as AHL champions.

**2017-18:** Played 10 games for the Carolina Hurricanes, registering three points (0g/3a)...Also played 65 games for the Checkers and recorded 23 points (7g/16a)... Finished with a +34 plus/minus rating, the second-highest mark in his career...Produced two points (1g/1a) in eight playoff games.

**2016-17:** Completed his rookie season with the Charlotte Checkers...Earned 11 points (1g/10a) in 71 games...Scored his first professional goal vs. lowa on Nov. 27... Ranked tied for fourth on the team and first among defensemen in playoff scoring with three points (0g/3a) in five games.

**2015-16:** Led Kingston defensemen in scoring with 42 points (7g/35a) in 59 games... Ranked tied for eighth among OHL defensemen in assists (35) and tied for 13th in points (42)...Was nominated for OHL Defenseman of the Year and selected to the OHL's Third All-Star Team... Had nine multi-point efforts including eight multi-assist games...Led Kingston defensemen and ranked third overall on the team in scoring during the 2016 OHL playoffs with 12 points (3g/9a) in nine games.

**2014-15:** Ranked second among Frontenacs defensemen in goals (7), assists (25) and points (32)... Joined the Hurricanes' AHL affiliate in Charlotte after the 2015 OHL playoffs and made his professional debut with the Checkers vs. Rockford on April 11.

**2013-14:** Registered 43 points (11g/32a) in 62 games with the Frontenacs...Ranked second among Frontenacs defensemen in scoring... Recorded a +38 plus/minus, the highest mark of his career and highest on the team...Added four points (1g/3a) in seven playoff games.

**2012-13:** Recorded 29 points (7g/22a) in 61 games with the Frontenacs...Made the OHL's First All-Rookie Team.

International: Represented his country at the 2016 IIHF World Junior Championship, skating in five games...Helped Canada win gold at the IIHF Under-18 World Championship in 2013 and bronze in 2014.

				REGULA	AR SEASOI	N							PL/	YOFFS		
SEASON	TEAM	LEAGUE	GP	G	Α	PTS	PIM	+/-	PP	SH	GW	GP	G	Α	PTS	PIM
2012-13	Kingston	OHL	61	7	22	29	33	-24	-	-	-	4	0	0	0	4
	Canada Ontario U17	WHC-17	5	0	3	3	6	-	-	-	-	-	-	-	-	-
	Canada	WJC-18	7	0	1	1	0	+4	-	-	-	-	-	-	-	-
2013-14	Kingston	OHL	62	11	32	43	61	+38	-	-	-	7	1	3	4	8
	Canada	WJC-18	7	0	1	1	0	+4	-	-	-	-	-	-	-	-
2014-15	Kingston	OHL	65	7	25	32	57	+1	-	-	-	4	0	1	1	9
	Charlotte	AHL	4	0	1	1	0	+3	0	0	0	-	-	-	-	-
2015-16	Kingston	OHL	59	7	35	42	49	+21	-	-	-	9	3	9	12	6
	Canada	WJC-20	5	0	0	0	2	+4	-	-	-	-	-	-	-	-
2016-17	Charlotte	AHL	71	1	10	11	16	-10	0	0	0	5	0	3	3	5
2017-18	Carolina	NHL	10	0	3	3	19	+3	0	0	0	-	-	-	-	-
	Charlotte	AHL	65	7	16	23	36	+34	0	1	1	8	1	1	2	4
2018-19	Charlotte	AHL	70	4	21	25	56	+30	0	0	1	10	0	3	3	0
2019-20	Charlotte	AHL	61	4	20	24	50	+4	0	1	0	-	-	-	-	-
2020-21	Skellefteå	SHL	24	4	5	9	16	+3	-	-	-	12	1	3	4	10
	NHL TOTALS		10	0	3	3	19	+3	0	0	0	-	-	-	-	-

# JAYSON **MEGNA**

### CENTER HEIGHT: 6-1 WEIGHT: 195 LBS. SHOOTS: RIGHT BORN: FEBRUARY 1, 1990 (FORT LAUDERDALE, FLORIDA)

#### Signed by Colorado as a free agent, July 1, 2019

#### **CAREER NOTES**

**2020-21:** Skated in seven games with the Avalanche, recording two points (0g/2a) and a plus-2 rating...Was a mainstay on the Avs taxi squad throughout the campaign...Finished the regular season with the Colorado Eagles (AHL), tallying nine points (7g/2a) in 13 contests...Ranked third on the Eagles in goals... Signed a two-year contract with the Avalanche on June 16.

**2019-20:** Produced 34 points (18g/16a) in 43 contests for the Colorado Eagles...Finished second on the Eagles in goals and fifth in points...Appeared in eight regular-season games for the Avalanche.

**2018-19:** Spent the 2018-19 campaign with the Hershey Bears, producing 43 points (20g/23a) in 71 games for the Washington Capitals' AHL affiliate...Finished third on the team in goals and fourth in points...Added a team-high eight points (4g/4a) in nine postseason contests.

2017-18: Signed as a free agent with the Capitals on July 2, 2018... Missed 43 games with Utica during the 2017-18 AHL season due to injury (Dec. 20 to April 5).

**2016-17:** Tallied eight points (4g/4a) in 58 games for the Canucks...Signed with Vancouver on July 1, 2016...Notched his first career multi-goal game on Dec. 8, 2016 at Tampa.

**2015-16:** Signed with the Rangers on July 1, 2015 and spent most of the season with the AHL's Hartford Wolf Pack, finishing second on the team in scoring with 44 points (15g/29a) in 68 games...Appeared in six games with New York, registering two points (1g/1a).

**2014-15:** Split the season between Pittsburgh and Wilkes-Barre/Scranton...Appeared in 12 games with Pittsburgh, registering an assist along with 40 hits and eight blocked shots...Appeared in eight AHL playoff contests, tallying five points (1g/4a).

**2013-14:** Made his NHL debut with the Pittsburgh Penguins, Oct. 25 vs New York Islanders...Scored his first goal and assist in a two-point effort in his second NHL game, Oct. 28 at Carolina...Scored his first game-winning goal, Dec. 5 vs San Jose... Played 25 games in the AHL, scoring 15 points (9g/6a) in 25 games... Appeared in wo Stanley Cup Playoff games during Pittsburgh's first-round series against the Blue Jackets, making his NHL postseason debut on April 21, 2014 at Columbus...Notched three points (1g/2a) in 13 Calder Cup Playoff games.

**2012-13:** Played 56 games in his first season with the Wilkes-Barre/Scranton Penguins (AHL), registering 12 points (5g/7a)...Appeared in 12 playoff games, notching five points (2g/3a).

**2011-12:** Appeared in 38 games for the University of Nebraska-Omaha as a freshman, registering 31 points (13g/18a)...Ranked third on the team in scoring.

**2010-11:** Notched a team-high 30 goals with 28 assists in 60 games for the USHL Cedar Rapids RoughRiders...Served as team captain, and was named to the USHL All-Star Game...Earned USHL First All-Star Team honors.

					R	EGULAR SI	EASON							PLAY	OFFS	
SEASON	CLUB	LEAGUE	GP	G	Α	PTS	PIM	+/-	PP	SH	GW	GP	G	Α	PTS	PIM
2009-10	Cedar Rapids	USHL	56	11	15	26	62	-	5	1	0	5	0	0	0	6
2010-11	Cedar Rapids	USHL	60	30	28	58	45	-	8	0	8	8	4	3	7	4
2011-12	U. of Neb-Omaha	WCHA	38	13	18	31	27	+13	3	2	0	-	-	-	-	-
2012-13	Wilkes-Barre/Scranton	AHL	56	5	7	12	28	-12	1	0	0	12	2	3	5	0
2013-14	Wilkes-Barre/Scranton	AHL	25	9	6	15	4	+13	0	2	2	13	1	2	3	4
	Pittsburgh	NHL	36	5	4	9	6	+1	0	0	2	2	0	0	0	0
2014-15	Wilkes-Barre/Scranton	AHL	63	26	13	39	40	+18	5	1	4	8	1	4	5	2
	Pittsburgh	NHL	12	0	1	1	14	-2	0	0	0	-	-	-	-	-
2015-16	Hartford	AHL	68	15	29	44	22	+7	5	1	2	-	-	-	-	-
	NY Rangers	NHL	6	1	1	2	2	-1	0	0	0	-	-	-	-	-
2016-17	Utica	AHL	4	1	2	3	0	-1	0	0	1	-	-	-	-	-
	Vancouver	NHL	58	4	4	8	6	-4	0	0	0	-	-	-	-	-
2017-18	Utica	AHL	25	4	9	13	6	-8	0	2	0	-	-	-	-	-
	Vancouver	NHL	1	0	0	0	0	0	0	0	0	-	-	-	-	-
2018-19	Hershey	AHL	71	20	23	43	34	-1	8	1	5	9	4	4	8	6
2019-20	Colorado	AHL	43	18	16	34	22	+4	2	3	3	-	-	-	-	-
	Colorado	NHL	8	0	0	0	2	-1	0	0	0	-	-	-	-	-
2020-21	Colorado	AHL	13	7	2	9	2	-5	2	1	1	-	-	-	-	-
	Colorado	NHL	7	0	2	2	0	+2	0	0	0	-	-	-	-	-
NHL TOTA	LS		128	10	12	22	30	-5	0	0	2	2	0	0	0	0

# KEATON **MIDDLETON**

DEFENSEMAN HEIGHT: 6-6 WEIGHT: 240 LBS. SHOOTS: LEFT BORN: FEBRUARY 10, 1998 (EDMONTON, ALBERTA)

Signed by Colorado as a free agent, March 31, 2021.

#### **CAREER NOTES**

**2020-21:** Played three games with Colorado Avalanche and was part of the team's taxi squad...Made his NHL debut on April 9 at Anaheim...Skated in 22 contests for the Colorado Eagles, recording six points (0g/6a)...Produced four points (2g/2a) two AHL nostseason contests

**2019-20:** Tallied 13 points (4g/9a) in 41 games for the Barracuda...Ranked fourth among San Jose defensemen in points and third in plus/minus rating (+6).

**2018-19:** 2018-19: Made his professional debut on Oct. 5 vs. Ontario...finished the season tied for first among Barracuda rookie defensemen in goals and second in assists...Posted a career-best +12 plus/minus rating.

**2017-18:** Served as team captain for the Saginaw Spirit of the OHL, his second year in that role...Set OHL career highs in points (24) and assists (20) in 64 games played... Ranked third among Saginaw blueliners in points and assists.

2016-17: Named Saginaw's team captain...Totaled 18 points (4g/14a) in 64 games.

**2015-16:** Appeared in an OHL career-high 66 games, putting up seven points (1g/6a)...Added one point (0g/1a) in four postseason outings.

**2014-15:** Tallied nine points (2g/7a) in his first season with Saginaw...Also appeared in four postseason contests, talling one point (0g/1a).

#### **STATISTICS**

				REGUL/	AR SEASO	N							PL/	AYOFFS		
SEASON	TEAM	LEAGUE	GP	G	Α	PTS	PIM	+/-	PP	SH	GW	GP	G	Α	PTS	PIM
2012-13	Huron Perth AAA	Alliance U16	2	0	0	0	0	-	-	-	-	-	-	-	-	-
2013-14	Huron Perth AAA	Alliance U16	31	3	20	23	24	-	-	-	-	15	1	7	8	8
	Stratford	GOJHL	3	0	0	0	0	-	-	-	-	-	-	-	-	-
2014-15	Saginaw	OHL	61	2	7	9	58	-12	0	0	0	4	0	1	1	0
	Canada White	WHC-17	5	0	1	1	2	-	-	-	-	-	-	-	-	-
2015-16	Saginaw	OHL	66	1	6	7	66	-24	1	0	0	4	0	1	1	0
2016-17	Saginaw	OHL	64	4	14	18	48	8	0	0	1	-	-	-	-	-
2017-18	Saginaw	OHL	64	4	20	24	45	-2	2	0	2	4	0	0	0	2
2018-19	San Jose	AHL	61	6	7	13	64	+12	0	0	1	4	0	0	0	0
2019-20	San Jose	AHL	41	4	9	13	49	+6	0	0	0	-	-	-	-	-
2020-21	Colorado	AHL	22	0	6	6	42	-11	0	0	0	2	2	2	4	0
	Colorado	NHL	3	0	0	0	4	-1	0	0	0	-	-	-	-	-
NHL TOTA	LS		3	0	0	0	4	-1	0	0	0	-	-	-	-	-

### TRENT **MINER**

GOALTENDER HEIGHT: 6-1 WEIGHT: 185 LBS. CATCHES: LEFT BORN: FEBRUARY 5, 2001 (BRANDON, MANITOBA)

Colorado's eighth selection (seventh round, 202nd overall) in the 2019 NHL Draft

#### **PLAYING RECORD**

					REU	IULA	IN SEAS	OUN						PLATU	ILL9		
SEASON	CLUB	LGE	GP	W	L	Т	MNS	S0	GAA	SV%	GP	W	L	MNS	S0	GAA	SV%
2017-18	Wheat Kings AAA	MMHL	20	-	-	-	-	-	1.64	.941	-	-	-	-	-	-	-
	Vancouver	WHL	9	3	4	0	457	0	4.20	.885	3	1	2	123	0	3.41	.901
2018-19	Vancouver	WHL	32	24	5	2	1876	3	1.98	.924	6	4	2	330	1	2.73	.885
2019-20	Vancouver	WHL	28	14	11	3	1609	1	2.76	.901	-	-	-	-	-	-	-
2020-21	Colorado	AHL	6	2	3	1	336	1	2.86	.903	-	-	-	-	-	-	-
	Vancouver	WHL	15	7	8	0	832	4	2.16	.915	-	-	-	-	-	-	-

#### **CAREER NOTES**

**2020-21:** Started 2020-21 on a ATO with the Colorado Eagles (AHL) and appeared in six games, producing a 2-3-1 record with a 2.86 goals-against average and .903 save percentage...Recorded his first professional shutout on Feb. 27 against Tucson... Returned to the Vancouver Giants for the beginning of the WHL season...Produced 7-8-0 record, 2.16 goals-against average and .915 save percentage in 15 games with the Giants...Signed a three-year, entry-level contract with the Avalanche on May 27.

**2019-20:** Finished the season with a 14-11-3 record in 28 appearances in his second full season with the Vancouver Giants...Posted a .901 save percentage and a 2.76 goals-against average.

**2018-19:** Posted a 24-5-2 record with a 1.98 goals-against average, .924 save percentage and three shutouts in 32 games with the Vancouver Giants...Ranked third among all WHL netminders in both goals-against average and save percentage...Went 4-2 in six postseason appearances.

**2017-18:** Was named to the Manitoba AAA Midget Hockey League First All-Star Team after leading all netminders in GAA (1.64) and Sv% (.941) with the Brandon Wheat Kings Midget AAA team...Also appeared in nine regular-season games and three playoff contests with the Vancouver Giants.

# HUNTER MISKA

GOALTENDER HEIGHT: 6-1 WEIGHT: 175 LBS. CATCHES: LEFT BORN: JULY 7, 1995 (NORTH BRANCH, MINNESOTA)

Signed by Colorado as a free agent, Feb. 10, 2020

#### **CAREER NOTES**

**2020-21:** Started 2020-21 with the Avalanche as a backup and appeared in five games...Made his Avalanche debut on Jan. 21 against the Los Angeles Kings...Earned his first career NHL win on Feb. 26 versus his former team the Arizona Coyotes with a 16-save performance...Registered a 1-1-2 record, 4.15 goals-against average and .838 save percentage with the Avalanche...Finished the season with the Colorado Eagles (AHL) and recorded a 5-4-0 record, 2.91 goals-against average and .909 save percentage in nine appearances.

2019-20: Spent most of the season with the Colorado Eagles (AHL), posting a 16-6-3 record in 26 games...Ranked fifth among AHL goaltenders in save percentage (.924)...Recorded a 2.48 goals-

against average and two shutouts...Joined the Avalanche in Edmonton as a backup during the 2020 Stanley Cup Playoffs but didn't appear in any games...Played three games for the Utah Grizzlies, finishing with a 2-1-0 record, 1.62 goals-against average and .947 save percentage

**2018-19:** Made his NHL debut with the Arizona Coyotes on Nov. 13, 2018 at Detroit... Appeared in 25 games with Tucson, going 10-8-4.

**2017-18:** Compiled a 22-9-0 record, 2.63 goals-against average and a .901 save percentage with the AHL's Tucson Roadrunners in his first professional campaign.

**2016-17:** Finished with a 27-5-5 record in his only season with the University of Minnesota-Duluth, tied for third in program history for wins in a single campaign...Was named to the 2016-17 All-NCHC Second Team...Led the Bulldogs

**2015-16:** Was the recipient of the 2015-16 USA Hockey Dave Peterson Goalie of the Year, which is presented annually to a top U.S. goaltender at the international, professional, collegiate or junior level...Finished with a 32-13-1 record for Dubuque (USHL), setting a club record for victories...Posted a 2.46 goals-against average and a .913 save percentage in 46 regular season games for the Fighting Saints.

2014-15: Posted a 34-9-3 record and five shutouts for the Penticton Vees in the British Columbia Hockey League, topping the BCHL in both goals-against average (1.88) and save percentge (.931)...Recorded a .923 save percentage and 2.29 goals-against average in 21 postseason contests to lead the Vees to the Fred Page Cup as league champions...Earned the BCHL's top goaltender award and was named to the 2014-15 BCHL First All-Star Team.

**Other:** Suited up for the USA Hockey National Team Development Program for two years from 2011-13.

						RE	GULAR SEA	SON						PLAY0F	FS		
SEASON	CLUB	LGE	GP	W	L	0TL	MNS	S0	GAA	SV%	GP	W	L	MNS	S0	GAA	SV%
2011-12	Team USA	USHL	25	9	13	0	-	-	3.59	.854	2	0	2	-	-	6.06	.824
	U.S. Nat'l U-17	NTDP	41	-	-	-	-	-	3.22	.869	-	-	-	-	-	-	-
	USA	WHC-17	4	-	-	-	-	-	2.41	.879	-	-	-	-	-	-	-
2012-13	Team USA	USHL	13	3	7	1	-	-	3.06	.881	-	-	-	-	-	-	-
	U.S. Nat'l U-17	NTDP	8	-	-	-	-	-	3.55	.881	-	-	-	-	-	-	-
	U.S. Nat'l U-18	NTDP	18	-	-	-	-	-	2.86	.857	-	-	-	-	-	-	-
2013-14	Penticton	BCHL	34	19	12	2	1988	2	2.23	.916	6	3	2	284	0	3.38	.866
2014-15	Penticton	BCHL	46	34	9	3	2775	5	1.88	.931	21	15	6	1365	2	2.29	.923
2015-16	Dubuque	USHL	46	32	13	1	2761	1	2.46	.913	12	6	5	750	1	2.24	.921
2016-17	Minn-Duluth	NCHC	39	27	5	5	2320	5	2.20	.920	-	-	-	-	-	-	-
2017-18	Tucson	AHL	36	22	9	0	1941	1	2.63	.901	-	-	-	-	-	-	-
2018-19	Tucson	AHL	25	10	9	4	1307	0	3.08	.895	-	-	-	-	-	-	-
	Arizona	NHL	1	0	0	0	19	0	3.28	.889	-	-	-	-	-	-	-
2019-20	Utah	ECHL	3	2	1	0	186	0	1.62	.947	-	-	-	-	-	-	-
	Colorado	AHL	26	16	6	3	1522	2	2.48	.924	-	-	-	-	-	-	-
2020-21	Colorado	AHL	9	5	4	0	537	0	2.91	.909	-	-	-	-	-	-	-
	Colorado	NHL	5	1	1	2	260	0	4.16	.838	-	-	-	-	-	-	-
NHL TOTA	LS		6	1	1	2	279	0	4.10	.842	-	-	-	-	-	-	-

# OSKAR **OLAUSSON**

RIGHT WING HEIGHT: 6-1 WEIGHT: 180 LBS. SHOOTS: LEFT BORN: NOVEMBER 10, 2002 (STOCKHOLM, SWEDEN)

Colorado's first selection (first round, 28th overall) in the 2021 NHL Draft.

#### **CAREER NOTES**

**2020-21:** Made his debut in the Swedish Hockey League, the top professional hockey league in Sweden, and recorded four points (3g/1a) in 16 games for HV71...Began the year with HV71's team in J20 Nationell, Sweden's junior league, and collected 27 points (14g/13a) in 16 games before joining the senior team...Loaned to Södertälje in Allsvenskan, Sweden's second-tier league to finish the campaign, recording six points (3g/3a) in 11 outings.

**2019-20:** Spent most of the season with HV71's junior team, posting 16 points (7g/9a) in 21 contests.

International: Represented his country at the 2021 IIHF World Junior Championship, appearing in four games in his first time at the tournament...Helped Sweden to a bronze medal at the 2019 Hlinka Gretzky Cup, recording a point (1g/0a) in five tournament contests

**Other:** Was the 13th-ranked European skater in NHL Central Scouting's final rankings for the 2021 NHL Draft.

				REGULA	R SEASOI	N							PL/	YOFFS		
SEASON	TEAM	LEAGUE	GP	G	Α	PTS	PIM	+/-	PP	SH	GW	GP	G	Α	PTS	PIM
2018-19	HV71 J18	J18 Elit	8	6	5	11	2	6	-	-	-	-	-	-	-	-
	HV71 J18	J18 Allsvenskan	11	11	3	14	0	5	-	-	-	3	1	1	2	0
	HV71 Jr.	J20 SuperElit	11	1	3	4	2	3	-	-	-	-	-	-	-	-
2019-20	HV71 J18	J18 Elit	7	6	1	7	10	4	-	-	-	-	-	-	-	-
	HV71 Jr.	J20 SuperElit	21	7	9	16	4	-1	-	-	-	-	-	-	-	-
2020-21	HV71 Jr.	J20 Nationell	16	14	13	27	10	2	-	-	-	-	-	-	-	-
	HV71	SHL	16	3	1	4	2	-4	-	-	-	2	0	0	0	0
	Södertälje SK	HockeyAllsvenskan	11	3	3	6	0	1	-	-	-	2	0	0	0	0
	Sweden	WJC	4	0	0	0	0	0	-	-	-	-	-	-	-	-

# KIEFER **SHERWOOD**

LEFT WING HEIGHT: 6-0 WEIGHT: 194 LBS. SHOOTS: RIGHT BORN: MARCH 31, 1995 (COLUMBUS, OHIO)

Signed by Colorado as a free agent, Oct. 9, 2020

#### **CAREER NOTES**

**2020-21:** Split the season between the Avalanche and Colorado Eagles (AHL)....Appeared in 16 games with the Avs, notching three points (0g/3a)...Finished second on the team in hits per 60 minutes (17:05)...Had a career-high eight hits on April 28 at Vegas, the most by an Avalanche player this season...Led the Colorado Eagles (AHL) with 10 goals and ranked second with 16 points in 10 games...His 1.60 points/game average finished second among all AHL players who appeared in at least 10 contests...Recorded an assist in his Avalanche debut on Jan. 26 vs. San Jose...Made his Stanley Cup Playoffs debut In Game 3 of Colorado's second-round series at Vegas on June 4 and registered his first career postseason point...Recorded eight hits in Game 4 of the Avs' second-round series at Vegas on June 6, the most by an Avalanche player in a single game of the postseason.

**2019-20:** Split the 2019-20 season between the Anaheim Ducks and the club's American Hockey League affiliate, the San Diego Gulls... Tallied a point (0g/1a) in 10 games for the Ducks and 23 points (16g/7a) in 37 contests for San Diego.

**2018-19:** Collected 12 points (6g/6a) in 50 games with Anaheim, his first NHL season...Scored his first career NHL goal on Oct. 13 at Dallas...Tallied his first NHL point, an assist, in his NHL debut on Oct. 3 at San Jose...Registered 18 points (6g/12a) and a +15 rating in 29 games with the San Diego Gulls (AHL).

**2017-18:** Completed his junior season at Miami University, ranking second on the team with 30 points (9g/21a)...Tied for the team lead in assists.

**2016-17:** Ranked second on Miami with 38 points (14g/24a), including a team-high 17 points on the power play...Led the team with 14 multi-point games

**2015-16:** Scored a team-high 11 goals in his freshman campaign, finishing the season with 18 points.

**2014-15:** Produced 56 points (29g/27a) in 60 contests for the USHL's Youngstown Phantoms...Ranked first on the team and fourth in the league in power-play goals (12)...Ranked second on the club in goals and fourth in both assists and points...

**2013-14:** Recorded 32 points (13g/19a) in 55 games for Youngstown in his first full USHL season.

**2012-13:** Skated in six games for the U.S. National Team Development Program before joining the Phantoms...Recorded two points (0g/2a) in nine outings with Youngstown.

						REGULA	R SEASON						PL	<b>AYOFFS</b>		
SEASON	CLUB	LEAGUE	GP	G	Α	PTS	PIM	+/-	PP	SH	GW	GP	G	Α	PTS	PIM
2012-13	Team USA	USHL	2	0	0	0	0	-	-	-	-	-	-	-	-	-
	U.S. Nat'l U-18	NTDP	4	0	0	0	0	-	-	-	-	-	-	-	-	-
	Youngstown	USHL	9	0	2	2	4	-	0	0	0	-	-	-	-	-
2013-14	Youngstown	USHL	55	13	19	32	31	-	9	0	0	-	-	-	-	-
2014-15	Youngstown	USHL	60	29	27	56	26	-	12	0	4	4	1	1	2	14
2015-16	Miami (OH)	NCHC	34	11	7	18	8	-9	1	0	2	-	-	-	-	-
2016-17	Miami (OH)	NCHC	36	14	24	38	20	-3	6	1	2	-	-	-	-	-
2017-18	Miami (OH)	NCHC	36	9	21	30	24	-8	3	0	0	-	-	-	-	-
	San Diego	AHL	11	2	0	2	0	-7	1	0	1	-	-	-	-	-
2018-19	Anaheim	NHL	50	6	6	12	8	+1	0	0	1	-	-	-	-	-
	San Diego	AHL	29	6	12	18	12	+15	0	1	0	16	4	4	8	20
2019-20	San Diego	AHL	37	16	7	23	8	+6	1	3	0	-	-	-	-	-
	Anaheim	NHL	10	0	1	1	6	-1	0	0	0	-	-	-	-	-
2020-21	Colorado	AHL	10	10	6	16	-8	-1	5	0	1	-	-	-	-	-
	Colorado	NHL	16	0	3	3	0	+2	0	0	0	2	0	1	1	0
NHL TOTA	LS		76	6	10	16	14	+2	0	0	1	2	0	1	1	0

# SHAMIL **SHMAKOV**

GOALTENDER HEIGHT: 6-6 WEIGHT: 194 LBS. CATCHES: LEFT BORN: JULY 27, 1999 (MOSCOW, RUSSIA)

Colorado's eighth selection (seventh round, 202nd overall) in the 2018 NHL Draft

#### **PLAYING RECORD**

					REG	ULA	R SEAS	SON						PLAY0	FFS		
SEASON	CLUB	LGE	GP	W	L	Т	MNS	S0	GAA	SV%	GP	W	L	MNS	S0	GAA	SV%
2016-17	Novosibirsk 2	Russia J	r. 15	4	6	3	766	-	2.74	.917	2	-	-	-	-	3.25	.896
2017-18	Novosibirsk 2	Russia J	r. 51	36	11	2	2871	-	2.03	.932	3	-	-	-	-	3.62	.897
2018-19	Novosibirsk 2	Russia J	r. 23	7	11	1	1121	-	2.57	.915	-	-	-	-	-	-	-
2019-20	Cedar Rapids	USHL	7	4	3	0	357	0	3.03	.901	-	-	-	-	-	-	-
2020-21	T. Neftekamsk	VHL	13	5	4	3	-	-	2.48	.916	-	-	-	-	-	-	-

# DYLAN **SIKURA**

CENTER HEIGHT: 5-11 WEIGHT: 170 LBS. SHOOTS: LEFT BORN: JUNE 1, 1995 (AURORA, ONTARIO)

Signed by Colorado as a free agent, July 29, 2021.

#### **CAREER NOTES**

**2020-21:** Spent the season with the Vegas Golden Knights and the club's American Hockey League affiliate, the Henderson Silver Knights...He appeared in six contests for Vegas, recording two points (2g/0a) and tallied 22 points (11g/11a) in 30 games with Henderson...Made his Stanley Cup Playoff debut with the Golden Knights on June 2, 2021 in Game 2 of the second-round series against Colorado and appeared in two total postseason contests...Notched five points (3g/2a) in three playoff games for the Silver Knights, his first playoff action in the AHL.

#### **CAREER NOTES**

**2020-21:** Appeared in 13 games for the VHL's Toros Neftekamsk...Posted a 5-4-3 record with a .916 save percentage and 2.48 goals-against average.

**2019-20:** Appeared in seven games for the USHL's Cedar Rapids RoughRiders, his first season in North America...Posted a 4-3-0 record with a .901 save percentage and 3.03 goals-against average.

**2018-19:** Spent his third season with Sibirskie Snaipery Novosibirsk in Russia's junior league (MHL), posting a 2.57 GAA and .915 Sv% in 23 appearances.

Other: Selected No. 200 overall by the Lincoln Stars in the 2019 USHL Entry Draft.

**2019-20:** Spent most of the season with the Rockford IceHogs, recording 33 points (14g/19a) in 45 games...Skated in nine games with the Chicago Blackhawks, producing three points (1g/2a)...His 33 points ranked second on the IceHogs to his older brother, Tyler (34 points), and the two were tied for second on the team in goals.

**2018-19:** Split the season between Chicago and Rockford...Registered eight points (0g/8a) in 33 games for the Blackhawks while tallying an AHL career-best 35 points (17g/18a) in 46 games for the IceHogs...His 17 goals were also a career best... Ranked first among Rockford rookies in points and goals.

2017-18: Served as an assistant captain in his senior season...Recorded 54 points (22g/32a) in 36 games...Ranked third in the NCAA in points (54), second in points per game (1.54), and led the NCAA in power play goals (14) ...Was tied for sixth in the NCAA in assists (32) and third in assists per game (0.91)...Also tied for 12th in the NCAA in goals (22) and seventh in goals per game (0.63)...Named a Hobey Baker Award Top Ten Finalist...Earned First-Team All-American and Hockey East First Team All-Star honors...Was the fourth player in the NCAA since 2012-13 to record 50+points in consecutive seasons and second Husky (Adam Gaudette) ...Was the 10th player in team history to record 100 points over two seasons.

**2016-17:** Ranked sixth in the country with 57 points and tied for second with 36 assists...His 36 assists were the most in a single season since 1993-94 (Mike Taylor)

2015-16: Played in 39 games and finished sixth on the team with 28 points (10g/18a)

**2014-15:** Tallied seven points (5g/2a) in 25 games as a freshman...Scored his first career goal on the power play on Nov. 7 at UMass-Lowell.

						REGULA	R SEASON						PL	AYOFFS		
SEASON	CLUB	LEAGUE	GP	G	Α	PTS	PIM	+/-	PP	SH	GW	GP	G	Α	PTS	PIM
2016-17	Northeastern Univ.	H-East	38	21	36	57	12	+10	8	0	-	-	-	-	-	-
2017-18	Northeastern Univ.	H-East	35	22	32	54	22	+18	14	1	-	-	-	-	-	-
	Chicago	NHL	5	0	3	3	0	+2	0	0	0	-	-	-	-	-
2018-19	Chicago	NHL	33	0	8	8	0	+2	0	0	0	-	-	-	-	-
	Rockford	AHL	46	17	18	35	12	+7	3	0	9	-	-	-	-	-
2019-20	Chicago	NHL	9	1	2	3	0	+1	0	0	0	-	-	-	-	-
	Rockford	AHL	45	14	19	33	20	+11	3	0	2	-	-	-	-	-
2020-21	Vegas	NHL	6	2	0	2	0	0	0	0	0	2	0	0	0	0
	Henderson	AHL	30	11	11	22	12	+10	6	0	6	3	3	2	5	2
NHL TOTA	LS		53	3	13	16	0	+5	0	0	0	2	0	0	0	0

# MATTHEW **STIENBURG**

CENTER HEIGHT: 6-1 WEIGHT: 182 LBS. SHOOTS: RIGHT BORN: OCTOBER 7, 2000 (HALIFAX, NOVA SCOTIA)

Colorado's fourth selection (third round, 63rd overall) in the 2019 NHL Draft

#### **PLAYING RECORD**

				KEGU	JLAK S	EASUN			P	LAY	JFF5		
SEASON	CLUB	LEAGUE	GP	G	Α	PTS	PIM	GP	G	Α	PTS	PIM	
2018-19	St. Andrew's College	CAHS	48	31	35	66	70	-	-	-	-	-	
	St. Andrew's College	CISAA	8	2	7	9	28	4	4	2	6	12	
	Sioux City	USHL	3	0	1	1	15	-	-	-	-	-	
2019-20	Cornell	ECAC	27	5	5	10	45	-	-	-	-	-	
2020-21	Cornell	ECAC	-	-	-	-	-	-	-	-	-	-	

DECILI AD CEACON

DI AVOFFO

#### **CAREER NOTES**

2020-21: Did not play due to the cancellation of the lvy League season.

**2019-20:** Recorded 10 points (5g/5a) in 27 games in his first season with Cornell... Nine of his 10 points came in the final 17 games of the season...Finished the season with a +12 plus/minus rating, the highest among all freshman forwards in the ECAC... Named ECAC Hockey Rookie of the Week on Feb. 24.

2018-19: Served as team captain of St. Andrew's College, tallying 66 points (31g/35a) in 48 games for the Saints...Finished the regular season tied for third on the team in points...In CISAA (Conference of Independent Schools Athletic Association) play, Stienburg notched nine points (2g/7a) in eight contests and added six points (4g/2a) in four postseason outings to lead St. Andrew's to the league championship for the second straight year...Joined the Sioux City Musketeers of the USHL following the conclusion of his season and registered one point (0g/1a) in three games.

**Other:** Played for St. Andrew's College in 2017-18... Competed for Halifax McDonald's of the NSMMHL in 2015-16 and 2016-17.

**Personal:** His father, Trevor, was a first-round pick (15th overall) by the Quebec Nordiques in the 1984 NHL Entry Draft and recorded 12 points (8g/4a) in 71 career NHL games with Quebec.

# TYLER **WEISS**

LEFT WING HEIGHT: 5-10 WEIGHT: 155 LBS. SHOOTS: LEFT BORN: JANUARY 3, 2000 (RALEIGH, NORTH CAROLINA)

Colorado's fourth selection (fourth round, 109th overall) in the 2018 NHL Draft

#### **PLAYING RECORD**

				REGI	JLAR S	SEASON			F	PLAY	OFFS	
SEASON	CLUB	LEAGUE	GP	G	Α	PTS	PIM	GP	G	Α	PTS	PIM
2016-17	U.S. Nat'l U-17	NTDP	57	8	21	29	36	-	-	-	-	-
	Team USA	USHL	34	7	9	16	22	-	-	-	-	-
2017-18	U.S. Nat'l U-18	NTDP	58	12	19	31	39	-	-	-	-	-
	Team USA	USHL	22	3	8	11	21	-	-	-	-	-
2018-19	U. Neb-Omaha	NCHC	25	3	8	11	37	-	-	-	-	-
2019-20	U. Neb-Omaha	NCHC	35	4	18	22	27	-	-	-	-	-
2020-21	U. Neb-Omaha	NCHC	26	7	16	23	36	-	-	-	-	-

#### **CAREER NOTES**

**2020-21:** Tallied 23 points (7g/16a) in 26 games in his junior campaign with the University of Nebraska-Omaha...Set career bests in points, goals and plus-minus rating (+10)...Led Nebraska-Omaha in points (tied), assists and plus-minus rating, while ranking fifth on the team in goals.

**2019-20:** Registered 22 points (4g/18a) in 35 games in his second season with the University of Nebraska-Omaha...Ranked first on the team in assists and third in points...Had a six-game point streak from Oct. 31-Nov. 16, the longest such stretch on the team.

**2018-19:** Appeared in 25 games as a freshman at the University of Nebraska-Omaha, notching 11 points (3g/8a)... Made his collegiate debut against Arizona State (Nov. 23) after missing the first 10 games with an injury.

**2017-18:** Spent the season with the United States National Team Development Program, tallying 31 points (12g/19a) in 58 total games... Skated in 22 USHL games for Team USA, recording 11 points (3g/8a)...Helped the United States win a silver medal at the 2018 IIHF Under-18 World Championship in Russia, notching four points (2g/2a) in seven games.

**2016-17:** Totaled 29 points (8g/21a) in 57 outings for the U.S. Under-17 Team...Had 16 points (7g/9a) in 34 contests for Team USA in the USHL...Skated in five games at the 2016 Under-17 World Hockey Challenge.

**Other:** Last name is pronounced *WEES*.

### ANDREAS WINGERLI

LEFT WING HEIGHT: 5-8 WEIGHT: 170 LBS. SHOOTS: LEFT BORN: SEPTEMBER 11. 1997 (LYCKSELE, SWEDEN)

Signed by Colorado as a free agent, June 3, 2021

#### **CAREER NOTES**

**2020-21:** Served his second season as alternate captain of Skelleftea in his sixth full season in the Swedish Hockey League, registering 28 points (12g/16a) in 50 games... Went on to add two points (2g/0a) in 12 playoff contests... Signed a one-year contract with the Avalanche on June 3.

**2019-20:** Served as alternate captain for Skelleftea in the SHL and appeared in 51 games...Registered a career high in points (32) and goals (16) while matching his career-best with 16 assists...Finished fourth on the team in points and tied for second in goals.

**2018-19:** Totaled 24 points (14g/10a) in 52 games with the SHL's Skelleftea...Ranked fourth on the roster in points and third in goals...Added one point (1g/0a) in six post-season contests

**2017-18:** Played in all 52 games with Skelleftea (SHL), collecting 13 points (3g/10a)... Appeared in 16 playoff games and produced three points (0g/3a) to help Skelleftea reach the SHL finals.

**International:** Represented Sweden at 2021 IIHF World Championship and recorded three points and a +3 rating in seven games, his first time competing in the tournament...Also represented his country at the 2017 IIHF World Junior Championship, recording one point (0g/1a) in seven games to help Sweden to a fourth-place finish.

#### **STATISTICS**

						REGULAI	R SEASON						PL	AY0FFS		
SEASON	CLUB	LEAGUE	GP	G	Α	PTS	PIM	+/-	PP	SH	GW	GP	G	Α	PTS	PIM
2014-15	Skellefteå U18	J18 Elit	2	0	2	2	4	-1	-	-	-	-	-	-	-	-
	Skellefteå U18	J18 Allsvenskan	11	2	12	14	8	2	-	-	-	3	4	2	6	2
	Skellefteå Jr.	J20 SuperElit	38	4	10	14	18	-3	-	-	-	5	1	0	1	2
	Skellefteå	SHL	1	0	0	0	0	0	-	-	-	-	-	-	-	-
2015-16	Skellefteå Jr.	J20 SuperElit	23	7	24	31	12	5	-	-	-	3	2	3	5	2
	Skellefteå	SHL	38	2	1	3	4	-3	-	-	-	10	0	0	0	0
2016-17	Skellefteå Jr.	J20 SuperElit	3	2	2	4	0	2	-	-	-	-	-	-	-	-
	Skellefteå	SHL	44	1	3	4	16	-7	-	-	-	7	2	1	3	4
	Sweden	WJC	7	0	1	1	0	-2	-	-	-	-	-	-	-	-
2017-18	Skellefteå	SHL	52	3	10	13	18	6	-	-	-	16	0	3	3	10
2018-19	Skellefteå	SHL	52	14	10	24	55	8	-	-	-	6	1	0	1	2
2019-20	Skellefteå	SHL	51	16	16	32	41	-1	-	-	-	-	-	-	-	-
2020-21	Skellefteå	SHL	50	12	16	28	66	7	-	-	-	12	2	0	2	4
	Sweden	WC	7	1	2	3	0	3	-	-	-	-	-	-	-	-

### DANILA **Zhuravlyov**

DEFENSEMAN HEIGHT: 6-0 WEIGHT: 163 LBS. SHOOTS: LEFT BORN: APRIL 8, 2000 (NIZHNY NOVGOROD, RUSSIA)

Colorado's sixth selection (fifth round, 146th overall) in the 2018 NHL Draft

#### **PLAYING RECORD**

				REGU	JLAR S	EASON			P	LAYO	)FFS		
SEASON	CLUB	LEAGUE	GP	G	Α	PTS	PIM	GP	G	Α	PTS	PIM	
2016-17	Irbis Kazan	Russia Jr.	35	2	6	8	6	10	1	0	1	2	
2017-18	Bars Kazan	Russia 2	11	1	1	2	0	-	-	-	-	=	
	Irbis Kazan	Russia Jr.	28	9	9	18	12	5	0	1	1	0	
2018-19	Bars Kazan	Russia 2	40	0	5	5	8	-	-	-	-	-	
	Irbis Kazan	Russia Jr.	4	0	0	0	0	-	-	-	-	-	
	Russia	WJC	7	0	1	1	2	-	-	-	-	-	
2019-20	Ak Bars Kazan	KHL	36	1	7	8	8	-	-	-	-	-	
	Irbis Kazan	Russia 2	-	-	-	-	-	2	0	1	1	0	
	Russia	WJC	7	0	2	2	4	-	-	-	-	-	
2020-21	Ak Bars Kazan	KHL	38	3	10	13	20	10	1	1	2	4	

#### **CAREER NOTES**

**2020-21:** Finished his second full professional campaign with Ak Bars Kazan in the KHL, compiling 13 points (3g/10a) in 38 games...Set career highs in points, goals and assists...Appeared in 10 postseason contests, finishing with two points (1g/1a).

**2019-20:** Recorded eight points (1g/7a) in 36 games for Ak Bars Kazan in the KHL... Skated with Irbis Kazan in Russia's MHL for two postseason contests (0g/1a)...Represented his country at the 2020 IIHF World Junior Championship, tallying two points (0g/2a) in seven outings.

**2018-19:** Spent most of the season with Bars Kazan in Russia's minor league, the VHL, tallying five assists in 40 games...Also saw time with Irbis Kazan of Russia's junior league, the MHL...Had one assist in seven contests in helping Russia to the bronze medal at the 2019 IIHF World Junior Championship in British Columbia.

**2017-18:** Split the season between Irbis Kazan (MHL) and Bars Kazan (VHL)...Served as an alternate captain for his country at the 2018 IIHF Under-18 World Championship, leading all Russian defensemen with five points (0g/5a) in five games.

**Other:** Won a bronze medal with his country at the Under-17 World Hockey Challenge, recording one point (0g/1a) in six games.

**Personal:** Is the first draft pick in Avalanche history who's last name starts with the letter "Z"...The Quebec Nordigues had one such pick, Brad Zavisha in 1990.



#### 2020-21 COLORADO AVALANCHE TEAM NOTES

#### AVS WIN PRESIDENTS' TROPHY, DIVISION TITLE

The Avalanche finished the season 39-13-4 (82 points), winning the Honda West Division and Presidents' Trophy for the best record in the league... Colorado finished with its highest points percentage in franchise history (.732), breaking the previous mark of .720 set in 2000-01...The Avs went 5-0-0 over the final seven days of the season to win the division, which included a comeback victory in Vegas on May 10 and scoring five unanswered goals in the season finale to rally for a 5-1 win over the Kings on May 13...The Avs were the first team to win the Presidents' Trophy in their final game of the season since Vancouver in 2011-12...The Avs claimed their third Presidents' Trophy (1996-97, 2000-01) and 10th division title since moving to Denver (12th in franchise history)...The Avs overcame two COVID-related pauses, the only team to pause twice in 2020-21, and the second-most man-games lost to injury in the league with 313...The Avalanche's 82 points tied Vegas atop the league standings but Colorado had the tiebreaker with five more regulation wins.

#### **SOME LIKE IT HOT**

The Avs ended the season on a five-game win streak and went 8-1-0 in their last nine to secure home ice throughout the playoffs...Colorado was 18-5-0 in its last 23 games, 26-5-2 in its last 33 contests and 30-7-3 in its last 40 games...That's the NHL's best record since March 29 (.783), March 10 (.818) and Feb. 26 (.788), respectively.

#### THIRD PRESIDENTS' TROPHY

The Avalanche claimed their third Presidents' Trophy (1996-97, 2000-01), becoming the fifth franchise to win the award three or more times since its inception in 1985-86, following the Red Wings (six), Bruins (three), Capitals (three) and Rangers (three)...Only Detroit (five) and Washington (three) have won as many times since the Avalanche began play in Denver in 1995-96.

#### AIN'T NO MOUNTAIN HIGH, AIN'T NO VALLEY LOW

Colorado's first overall finish came just four years after finishing last overall in the standings in 2016-17...The Avs are the first NHL team to go from worst to first in four seasons or less since the Bruins in 1970-71...Boston finished last in the league just four years earlier in 1966-67.

#### **PLAYOFF BOUND**

The Avalanche are heading to the Stanley Cup Playoffs for the fourth straight year, the third-longest run in franchise history...Quebec/Colorado made 11 straight trips to the postseason from 1995 to 2006 and the Nordiques made seven straight from 1981 to 1987...This will be the 26th postseason appearance in franchise history and 17th since moving to Denver.

#### TIME'S A WASTING

The Avalanche on April 22 became the second NHL team to clinch this season, one night after Vegas (although Colorado did it in two fewer games)...The Avs completed 79% of their season at the time of clinching (44 of 56 games)...Only the 1992-93 Nordiques completed less of their season at the time of clinching in franchise history (77%, 65/84).

#### **HOME SWEET HOME**

The Avalanche finished 22-4-2 at home (.821), tied with Pittsburgh for the most wins and points (46) in the league...The .821 home points percentage was the club's highest since relocating to Denver, topping the .768 by the 2000-01 squad...The only season in franchise history with a better home mark was 1994-95 (.875 by Quebec)...Colorado finished the season on a nine-game home winning streak and went 16-0-1 in its final 17 at Ball Arena, tying the franchise record for the longest home point streak...It was also the longest home point streak in the league in 2020-21... The Avs out-scored their opponents 110-54 (+56) on home ice.

#### LONGEST HOME POINT STREAKS, FRANCHISE HISTORY

17 Mar. 10-May 13, 2021 (16-0-1)

17 Jan. 20-Apr. 6, 2003 (14-0-2-1)

15 Mar. 1–May 3, 1995 (13-0-2)

#### **2020-21 COLORADO AVALANCHE TEAM NOTES**

#### **HOW THE WEST WAS WON**

Colorado won the season series against all seven Honda West Divison foes.

ANAHEIM	6-1-1	13
ARIZONA	6-1-1	13
LOS ANGELES	7-1-0	14
MINNESOTA	5-2-1	11
SAN JOSE	6-2-0	12
ST. LOUIS	5-3-0	10
VEGAS	4-3-1	9

#### **KEEP YOUR FRIENDS CLOSE BUT YOUR ENEMIES CLOSER**

Colorado's 56-game schedule consisted entirely of divisional games, as the Avs faced fellow Honda West Division foes Anaheim, Arizona, Los Angeles, Minnesota, St. Louis, San Jose and Vegas eight times apiece (four home/away)...This year marked the first time that the Avs played an opponent eight times in a season since 2007-08, when they met each of their Northwest Division foes eight times apiece...Prior to the franchise relocating, the Quebec Nordiques played their Adams Division opponents eight times per season from 1981-82 to 1991-92 and met the expansion Ottawa Senators nine times in 1992-93...Vegas was the first team to ever play the Avalanche/Nordiques four consecutive games during the regular season (Feb. 14-22) and the Avs played four straight ROAD games against the same opponent for the first time from April 14-26 in St. Louis...Colorado's seven wins against Los Angeles (7-1-0)were its most ever against one opponent in a single season since relocating to Denver...The Nordiques had more wins against a team only once, going 8-1-0 against the expansion Senators in 1992-93...The Avs were 4-0-0 at home against both the Kings and Sharks this year, the first time they've gone 4-0-0 or better against an opponent at home since 2007-08 vs. Edmonton (4-0-0)

#### **INJURY BUG**

The Avalanche finished first overall in the league despite losing 313 man-games due to injury, second in the NHL behind only Chicago (335)...The only NHL team with two different COVID-related pauses in 2020-21, the Avs lost 11 players to a COVID protocol related absence at some point.

#### **RECORD RUNS**

The Avalanche posted their best 20-game stretch in franchise history from March 10—April 14 (17-1-2), tied their best 25-game stretch from Feb. 26—April 11 (19-3-3) and matched their best 30-game stretch from Feb. 26—April 26 (22-5-3)...The only other 30-game stretch to yield 47 points was Jan. 30—March 31, 2003 (21-4-2-3) and the only other 25-game stretch with 41 points was Jan. 20—March 13, 2003 (18-2-3-2)....The Avs were the first NHL club to reach 30 wins (April 14) and 60 points (April 11) and the last to suffer its 10th regulation loss (April 24).

#### IN BEDSIE WE TRUST

Jared Bednar led the Avalanche to the Presidents' Trophy and Honda West Division championship during his fifth season behind the bench...The 2020-21 Avalanche posted their highest points percentage in franchise history (.732), topping the 2000-01 team (.720), while Bednar's .732 winning percentage was by far the best of any Colorado/Quebec coach in a single season...He owns a 184-149-39 (.547) career record, which includes a 162-93-35 (.619) mark and four straight playoff appearances since the start of 2017-18...Bednar coached his 360th career game on April 22 at St. Louis, passing Bob Hartley (359) for the most games coached in Avalanche history (since 1995-96)...Passed Marc Crawford (165) for the third-most wins in franchise history on March 25 vs. Vegas, as he now trails only Michel Bergeron (265) and Hartley (193) on that list....Hired on Aug. 25, 2016, Bednar is the fifth-longest tendered coach in the NHL behind Jon Cooper (March 25, 2013), Paul Maurice (Jan. 12, 2014), Jeff Blashill (June 9, 2015), Mike Sullivan (Dec. 12, 2015).

#### **OVERALL FINISH UNDER BEDNAR**

2016-17 30th 2017-18 17th 2018-19 17th 2019-20 3rd 2020-21 1st

#### **2020-21 COLORADO AVALANCHE TEAM NOTES**

#### 25 SEASONS OF AVALANCHE HOCKEY

The Avalanche are celebrating their 25th anniversary season in Denver this year...The Avs arrived in the Mile High City on July 1, 1995 when COMSAT Entertainment Group officially acquired the Nordiques...Six weeks later on August 10, 1995, the team was introduced as the Colorado Avalanche...The Avs played their inaugural game on October 6, 1995, a 3-2 victory over the Detroit Red Wings at McNichols Sports Arena.

#### **GETTING IT DONE AT BOTH ENDS OF THE ICE**

The Avs were the highest-scoring team in the league, potting 197 goals for an average of 3.52 per game...It was the first time since relocating to Denver that the Avalanche led the league in goals...The Nordiques finished first once, 1994-95...Colorado allowed the third-fewest goals against (132), yielding only 2.46 per night...The Avs finished second in the NHL in goal differential at +64, the highest by an Avalanche team since 2000-01 (+78)...Colorado out-scored the opposition by an average of 1.16 goals-per-game, a franchise record...Avalanche netminders posted eight shutouts, second in the NHL and their most in a season 2009-10 (eight)...Colorado was 33-2-3 when scoring three or more goals and 36-5-1 when allowing three or fewer (32-1-0 when allowing two or less).

#### HIT ME WITH YOUR BEST SHOT

Colorado finished second in the NHL in shots-per-game (34.6) and first in shots-against-per-game (25.4)...It marked the first time in franchise history that the Avs allowed the fewest shots against...The Avalanche led all teams with a +514 shot differential, far ahead of the next closest team (Boston, +350)...Colorado out-shot its opponents by an average of 9.18 shots per game, the highest differential since the Red Wings in 2007-08 (10.85)...The Avalanche out-shot their opponents in 45 of their 56 contests this season (most in NHL) and went 33-10-2 when holding an edge in shots, the most wins of any club...The Avs had over 40 shots 10 times, going 10-0-0 in those contests.

#### **BACK-TO-BACK**

The Avalanche went a combined 16-1-3 in their 10 back-to-back games this season, 9-1-0 in the first contest and 7-0-3 in the second...The Avs swept each of their final five back-to-backs, a franchise record for consecutive sweeps.

#### **LET'S GRUUB TONIGHT**

Philipp Grubauer tied for the league lead in shutouts (7), finished second in wins (30) and was third in goals-against average (1.95), all career bests... His seven shutouts equaled the second-most in a single season in franchise history, trailing only Patrick Roy's nine in 2001-02...Grubi was just the sixth different goaltender in franchise history to reach the 30-win plateau, joining Roy (seven times), David Aebischer, Craig Anderson, Peter Budaj and Semyon Varlamov...His 1.95 GAA fell just short of Roy's 1.94 in 2001-02 for the best in franchise annals...Grubauer finished second in the league in win percentage (.763), the second-highest in franchise history to only Jocelyn Thibault's .813 in 1994-95...Grubi appeared in a career high 40 games (39 starts), fifth in the NHL...He set franchise records for consecutive games with a point (12-0-1, March 10-April 5) and consecutive home games with a point (13-0-1, March 1-May 12)...Grubi was the West Division First Star of the Month for March after tying the NHL record for wins in a single month (12).

#### **CLOSE ENCOUNTERS**

The Avs finished 17-3-4 (.708) in one-goal contests this season, the second best record in the NHL behind Washington (.760, 19-1-5).

#### **ALL HAIL CALE**

Cale Makar was named to the NHL First All-Star Team, the first time an Avalanche player has been selected to the NHL's first team since Joe Sakic in 2003-04...He was also named a finalist for the James Norris Memorial Trophy as the NHL's best defenseman...Makar recorded 44 points (8g/36a) in 44 games, the only NHL defenseman to average a point-per-game in 2020-21...He joined Steve Duchesne (82 points in 82 games with Quebec in 1992-93) as the only blueliners in franchise history to average a point-per-game in a single season (qualifiers)...Makar was the first defenseman to accomplish the feat at age 22 or younger since Brian Leetch in 1990-91 (1.10)...Cale is just the fourth blueliner overall in the last 10 seasons to average a point-percontest (min 40 GP), joining Erik Karlsson in 2015-16 (1.00), Brent Burns in 2018-19 (1.01) and John Carlson in 2019-20 (1.09)...Makar's 44 points tied for fifth among NHL defensemen, while his 36 assists tied for fourth...He became the first blueliner in franchise history to record 40-plus points in each of his first two NHL seasons...Makar's 0.93 career points-per-game average is the sixth-highest ever by a defenseman behind Bobby Orr (1.39), Harry Cameron (1.10), Paul Coffey (1.09), Denis Potvin (0.99) and Ray Bourque (0.98).

#### YOU'RE THE FIRST, THE LAST, MY EVERYTHING

The Avalanche scored the first goal of the game in 36 of its 56 contests, tied with Vegas for the most times scoring first in the league...Colorado posted a 29-5-2 mark when scoring first, the second most wins behind Vegas (31).

#### 2020-21 COLORADO AVALANCHE TEAM NOTES

#### **SOMETHING SPECIAL**

Colorado finished eighth in both power play percentage (22.7) and penalty killing (83.1)...lt marked just the second time in the last 15 years that Colorado finished among the top 10 in both categories (2017-18 was the other).

#### **HOW D-LIGHTFUL**

Fifteen different defenseman played for the Avalanche this season, tied with Nashville for the most of any club, and tied for the second-most in franchise history (16 in 2010-11)...That defensive unit combined for 147 points (26g/121a) the most of any team.

#### YOU MADE YOUR POINT

Colorado had a 15-game point streak (13-0-2) from March 10–April 5, just one shy of the franchsie record set in 2000-01...The Avs out-scored the opposition 67-28 (+39) during the streak and out-shot them 591-369 (+222).

#### LONGEST POINT STREAKS, FRANCHISE HISTORY

16 Dec. 27, 2000–Jan. 30, 2001 12-0-3-1
15 March 10–April 5, 2021 13-0-2
14 Jan. 20–Feb. 20, 2003 11-0-2-1

#### TAKING IT ONE MONTH AT A TIME

The Avalanche had a winning record in all five months during the 2020-21 season, going 6-3-1 in January, 5-3-0 in February, 12-2-3 in March, 9-4-0 in April and 7-1-0 in May...The Avalanche have now had 14 consecutive "winning" months going back to February 2019, the longest such streak in franchise history....The previous mark was 10 straight winning months from March 2000 to Oct. 2001...March was the Avalanche's best month in franchise history and they followed that up with their most successful April and a May in which they posted their second-highest points percentage in a single month (.875).

#### **BOUNCING BACK**

The Avs were 13-4-0 following a loss of any kind this season.

#### **WE'RE GOING STREAKING**

Nathan MacKinnon had a career-high, 15-game point streak from March 27–April 28, the longest run in the NHL this season and the longest streak by an Avalanche player since Paul Stastny's 20-game run in 2006-07...MacKinnon had a 17-game road point streak from Feb. 16–May 3, the second-longest streak in franchise history behind Peter Stastny's 23-game stretch for Quebec in 1983-84...MacKinnon finished third in the NHL with 36 away points (9g/27a).

#### LONGEST POINT STREAKS IN 2020-21 SEASON

Nathan MacKinnon (COL)
 Dougie Hamilton (CAR)
 Auston Matthews (TOR)
 Mar. 27–Apr. 28
 Feb. 27–Mar. 27
 Jan. 24–Feb. 20

#### **EVERYBODY'S WORKING FOR THE WEEKEND**

The Avs finished 9-0-0 on Fridays this season and 7-1-2 on Saturdays.

#### **2020-21 COLORADO AVALANCHE TEAM NOTES**

#### IN GRAND FASHION

Colorado's 3-0 victory over San Jose on April 30 was the Avalanche's 1,000th regular-season win since moving to Denver (1007-728-101-142)...Only five other teams have over 1,000 wins during that time span: Detroit (1061), Pittsburgh (1026), Dallas (1025), Washington (1015), St. Louis (1008).

1 – Oct. 6, 1995 vs. Detroit (3-2) 100 – Oct. 9, 1997 vs. San Jose (3-2) 200 – Jan. 11, 2000 vs. Nashville (4-2) 300 – Jan. 21, 2002 vs. Buffalo (3-2) 400 – April 2, 2004 at Columbus (4-2) 500 – Nov. 28, 2007 vs. Edmonton (4-2) 600 – March 6, 2010 vs. St. Louis (7-3) 700 – Oct. 19, 2013 at Buffalo (4-2) 800 – Dec. 17, 2015 vs. NY Islanders (2-1)

900 - Nov. 23, 2018 at Arizona (5-1) 1000 - April 30, 2021 vs. San Jose (3-0)

#### WIN 1,500

The May 7th victory in Los Angeles was the franchise's 1,500th regular season win including their time in Quebec (1504-1327-261-142)... They became the first team among the 1979 WHA expansion clubs to reach 1,500... Edmonton has 1469, Hartford/Carolina 1361, Winnipeg/Arizona 1335.

#### **FIN-ISHING STRONG**

Mikko Rantanen led the Avalanche and ranked fifth in the NHL in goals (30) and points (66-tied) in 52 games, earning a selection to the NHL Second All-Star Team, the first league end-of-season, all-star selection of his career...His goal and point totals both led the Honda West Division...He reached the career 30-goal mark for the second time in his career (31 in 2018-19) and joined Milan Hejduk (five times) as the only right wingers in Avalanche history to have multiple 30-goal seasons...Rantanen scored his 30th in his 48th game on May 7 in Los Angeles, requiring the second-fewest contests to reach 30 in Avalanche history (Sakic hit the 30 mark in his 44th contest in 1995-96)...Rantanen led the NHL with a +30 plus/minus rating, the second straight year that an Avs skater has paced the league in that category (Ryan Graves)...Mikko's 0.58 goals-per-game average ranked fourth in the league and was the highest by an Avalanche player since Hejduk (0.61) in 2002-03...He scored 21 of his 30 goals at even strength, tied for fourth in the NHL...He took over the team scoring lead with a pair of assists in the final game of the regular season on May 13 vs. Los Angeles, becoming the first Colorado player other than Nathan MacKinnon to lead the team in points since 2015-16 (Matt Duchene).

#### **NOW THAT'S A RECORD....PERIOD**

The Avalanche scored a goal in 20 consecutive periods from March 12-23, a new franchise record.

#### CONSECUTIVE PERIODS WITH A GOAL

**Mar. 12-23, 2021**18 Nov. 6-16, 1996
18 Oct. 8-21, 1992
17 Nov. 3-14, 1987
17 Jan. 3-14, 1984

#### **JOONAS DON-SCORE**

Joonas Donskoi on March 31 vs. Arizona recorded the fastest hat trick to start a game in franchise history, lighting the lamp three times in the opening 7:31 of the first period...The previous mark was 15:46 set by Quebec's Alain Cote on April 1, 1982 at Boston...Donskoi's three goals came 3:27 apart, marking the second-fastest hat trick in franchise history...Cote's hat trick was in 2:17 during that April 1, 1982 affair...It was the second career hat trick for Donskoi and he became the first Colorado player to score three goals in a period since Tomas Fleischmann on Dec. 15, 2010 at Chicago (3rd).

#### 2020-21 COLORADO AVALANCHE TEAM NOTES

#### **BRING IT ON HOME TO ME**

The Avs finished 7-1-1 (.833) on their nine-game homestand in March, equaling the second-best homestand of nine or more games in NHL history... After starting the home stay 1-1-1, Colorado finished by winning its final six contests...The nine-game stay was the longest continuous homestand in franchise history, as Colorado had one of equal length in 2001-02 but that was wrapped around the Olympic Break.

#### BEST RECORDS IN HOMESTAND OF NINE+ GAMES, NHL HISTORY

.889	7-0-2	Los Angeles Kings	March 2-23, 1974
.833	7-1-1	Colorado Avalanche	March 5-20, 2021
.833	7-1-1	Edmonton Oilers	Jan. 29 - Feb. 19, 1982
.722	6-2-1	Colorado Avalanche	Feb. 9 – March 9, 2002
.667	5-2-2	Calgary Flames	Nov. 10-28, 1981

#### LONGEST HOMESTANDS, FRANCHISE HISTORY

9 games	March 5-20, 2021	7-1-1
9 games	Feb. 9 – March 9, 2002 (included Olympic Break)	6-2-1
8 games	Nov. 18 – Dec. 4, 2011	5-3-0
8 games	Jan. 16 – Feb. 5, 2009 (included All-Star Break)	3-5-0
7 games	Dec. 29, 2013 - Jan. 10, 2014	4-1-2
7 games	Jan. 18 – Feb. 5, 2011 (included All-Star Break)	2-5-0
7 games	Nov. 16 – Dec. 6, 1996	4-2-1

#### **ANOTHER FINE HOMESTAND**

After finishing 7-1-1 in their nine-game homestand from March 5-20, the Avs followed that up with a 5-0-1 home stay from March 25—April 3...That 5-0-1 mark equaled the best homestand of six or more games in franchise history (5-0-1, Oct. 25—Nov. 8, 2005).

#### **MARCH-ING ORDERS**

Colorado finished 12-2-3 in March, setting franchise records for wins (12) and points (27) in a single month...Colorado's 27 points led all teams and equaled the fifth-most in a single month in NHL history...The Avs averaged a league-high 4.24 goals-per-game during the month and out-shot the opposition by an average of nearly 15 shots a night (14.47, +246).

#### MOST WINS, MONTH, FRANCHISE HISTORY

12 March 2021

11 February 2020

11 March 2007

11 January 2004

#### MOST POINTS, MONTH, FRANCHISE HISTORY

**27 March 2021 12-2-3** 26 January 2004 11-1-2-2 24 January 2001 10-0-3-1

#### POINTS IN MARCH, 2020-21

27 Colorado

25 Pittsburgh

24 Vegas

#### 2020-21 COLORADO AVALANCHE TEAM NOTES

#### YOU'RE A SHINING STAR, NO MATTER WHO YOU ARE

Philipp Grubauer was named the Honda West Division First Star of the Month for March...He tied the NHL record for wins in a month with 12, compiling a 12-2-1 record, 1.56 goals-against average, .933 save percentage and three shutouts in 15 appearances.

#### MOST WINS, MONTH, NHL HISTORY

12	Philipp Grubauer	March 2021
12	Sergei Bobrovsky	Dec. 2016
12	Jimmy Howard	March 2010
12	Ray Emery	March 2006
12	Bernie Parent	March 1974

#### STAR STRUCK

Nathan MacKinnon was named a finalist for the Hart Memorial Trophy as the league's ost valuable player, his second straight season earning a Hart nomination and third overall...He was named the Honda West Division First Star of the Month for April...He factored on more than half of Colorado's goals during the month (21 of 40), topping all players in the division with 21 points (9g/12a) in 13 games...MacKinnon's 21 points were a franchise record for April, besting Joe Sakic's 17 for Quebec in April 1995...This is the second monthly honor for an Avalanche player in 2020-21 (Philipp Grubauer, March) and marks the fourth time that MacKinnon has been named one of the Stars of the Month (First Star in Nov. 2017, Second Star in Nov. 2018 and 2019).

#### MARCH MADNESS

Mikko Rantanen led the league in both points (25) and goals (13) in March, while Gabriel Landeskog finished second in points (24).

#### MARCH GOAL LEADERS

13	Mikko Rantanen	COL
11	Alex Ovechkin	WSH
10	<b>Gabriel Landeskog</b>	COL
10	Max Pacioretty	VGK
10	Carter Verhaeghe	FLA

#### MARCH POINTS LEADERS

25	Mikko Rantanen	COL
24	<b>Gabriel Landeskog</b>	COL
23	Mark Stone	VGK
23	Connor McDavid	EDM

#### POINTS, MONTH, AVALANCHE HISTORY

26	Joe Sakic	March 2000
25	Mikko Rantanen	March 2021
25	Nathan MacKinnon	November 2019
25	Peter Forsberg	February 1996

#### GOALS, MONTH, AVALANCHE HISTORY

15	Joe Sakic	March 2000
13	Mikko Rantanen	March 2021
12	Milan Hejduk	February 2003

#### **THAT'S A PLUS**

Devon Toews was league-best +20 in March, the highest monthly plus/minus by a defenseman in franchise history...It was the second highest by any skater in franchise annals behind only Michel Goulet's +24 in January 1984...Toews was the first NHL player to finish a month +20 since Brent Sopel (+21) in January 2002 with Vancouver.

#### **2020-21 COLORADO AVALANCHE TEAM NOTES**

#### YOU HAD TO BE A BIG SHOT, DIDN'T YOU

The Avalanche enjoyed a record stretch of out-shooting their opponents in February and March...Some notables from that run:

• Had a streak of 18 straight games without allowing 30 shots from Feb. 2—March 18, the longest stretch in franchise history...The last NHL team with a streak of this length was the New Jersey Devils from Feb. 21—March 29, 2013 (also 18).

#### CONSECUTIVE GAMES WITHOUT ALLOWING 30 SHOTS, FRANCHISE HISTORY

 18 games
 Feb. 2–March 18, 2021

 14 games
 Feb. 21 – March 22, 2001

 13 games
 Oct. 26 – Nov. 21, 1998

 12 games
 March 1-24, 2008

 10 games
 Jan. 6-26, 1988

- Out-shot their opponents 266-133 (+133) over six games from March 10-20, the third-largest margin over a six-game stretch in NHL history.
- Out-shot the opposition by a +122 margin (224-102) from March 10-18, the second-largest differential in a five-game span behind only a +124 margin by the NY Rangers in November 1971.
- Had a streak of 13 consecutive periods without allowing double-digits in shots from March 6-14.
- The Avalanche had 55 shots on March 18 vs. Minnesota, the second-most in franchise history.

#### **MOST SHOTS FRANCHISE HISTORY**

57 Mar. 5, 1996 vs. San Jose

55 Mar. 18, 2021 vs Minnesota

53 Oct. 20, 1984 at Toronto

• The +35 shot differential (55-20) on March 18 was a franchise record, topping the previous mark of +32 set just a week earlier on the same homestand.

#### SHOT DIFFERENTIAL FRANCHISE HISTORY

- +35 Mar. 18, 2021 vs Minnesota
- +32 Mar. 10, 2021 vs. Arizona
- +31 Mar. 5, 1996 vs. San Jose
- Had 44 shots through two periods March 18, a franchise record.
- Registered 25 shots in the first period on March 18, equaling the third most in a single frame in franchise history.

#### MOST SHOTS, PERIOD, FRANCHISE HISTORY

- 29 Feb. 11, 1997 vs. LA (1st)
- 26 Nov. 3, 1995 at WPG (2nd)
- 25 Mar. 18, 2021 vs MIN (1st)
- 25 Mar. 5, 1996 vs. SJS (3rd)
- 25 Jan. 30, 1987 at BUF (2nd)
- The +19 shot differential (25-6) in the opening frame March 18 was the highest by the Avalanche in a single period since Feb. 11, 1997 vs. Los Angeles (+21 in 1st period, 29-8).
- Out-shot Arizona/Los Angeles by a 92-32 margin from Mar. 10-12, the first team to out-shoot its opponents by 60 shots in a two-game span since the Bruins from March 21-23, 1991.
- Recorded 46-plus shots in consecutive games for the first time in franchise history, March 10-12.
- Allowed fewer than 20 shots in three straight games for the first time in franchise annals, March 8-12.
- Fewest shots allowed (46) in a three-game span in franchise history, March 8-12.
- Held Arizona to 14 shots in two straight outings, Mar. 8-10, the second-fewest allowed in consecutive games (25, Nov. 24-27, 2001).

#### **2020-21 COLORADO AVALANCHE TEAM NOTES**

#### **TIP OF CAP**

Gabriel Landeskog completed his 10th NHL season and ninth as team captain...Landeskog was the youngest captain in NHL history when he assumed the role at 19 years, 286 days on Sept. 4, 2012, a title he held for four years before Connor McDavid was given the "C" at 19 years, 266 days on Oct. 5, 2016...Landeskog is the second-longest serving captain in franchise history behind only Joe Sakic (17 seasons overall, 16 consecutive)...Only four players have been captain of their current teams longer.

Sidney Crosby (PIT) 14th season (since 2007-08)

 Jonathan Toews (CHI)
 13th (2008-09)

 Alex Ovechkin (WSH)
 12th (2009-10)

 Ryan Getzlaf (ANA)
 11th (2010-11)

 Gabriel Landeskog (COL)
 9th (2012-13)

 Claude Giroux (PHI)
 9th (2012-13)

#### **DAYDREAM BELIEVER**

Colorado finished 4-2-1 in day games this year...The Avs, who went 4-0-0 in afternoon games in 2019-20, are 8-2-1 in day contests over the past two seasons...Colorado was 2-0-1 in home day games this season and is 13-3-2 in home afternoon games since the start of 2017-18.

#### **HONORING PIERRE**

The Avalanche wore 'PL' decals on their helmets throughout the season in honor of former general manager Pierre Lacroix, who passed away on Dec. 13.

#### **ODDS & ENDS**

- The Avs were the only team with two five-goal periods this season
- Colorado led all teams with 79 shots in second period
- The Avalanche and Rangers were the only teams with three 8+ goal games in 2020-21.
- The Avalanche and Maple Leafs were the only teams with three 50-point scorers this year.
- The 8-0 win over the Blues on Jan. 15 tied the franchise record for the largest margin of victory in a shutout...The Nordiques also blanked the Minnesota North Stars 8-0 on March 13, 1985 at the Colisee...The last NHL team to score eight or more goals in a shutout win was the Blue Jackets on Nov. 4, 2016 vs. Montreal (10-0).
- With wins over St. Louis (8-0 on Jan. 15) and San Jose (7-3 on Jan. 26), the Avalanche scored seven-plus goals in consecutive home games for the first time since the franchise relocated
- The Avalanche matched a franchise record with five power-play goals on Jan. 15 vs. St. Louis...It was the sixth time that Colorado/Quebec has scored five times with the man advantage but only the second time since moving to Denver (Feb. 20, 2018 at Vancouver).
- Three of those five power-play goals came in the third period, tying the franchise record for PPG in a single frame (14th time, last: Feb. 20, 2018 at Vancouver 2nd).
- The Avalanche had three different home win streak of five or more games in 2020-21, the first time Colorado has had three different of that length since 2007-08).

### **REGULAR-SEASON STATS**

2020-21 RECORD: 39-13-4				POINTS: 82 GO			GOALS FOR: 197			GOALS AGAINST: 133		
Player	GP	G	Α	Pts	+/-	PIM	PP	SH	GW	S	%	TOI/GP
Mikko Rantanen	52	30	36	66	30	34	9	0	7	177	16.9	19:55
Nathan MacKinnon	48	20	45	65	22	37	8	0	2	206	9.7	20:21
Gabriel Landeskog	54	20	32	52	14	34	9	0	8	155	12.9	19:57
Andre Burakovsky	53	19	25	44	4	10	4	0	3	102	18.6	15:05
Cale Makar	44	8	36	44	17	12	4	0	3	104	7.7	24:18
Nazem Kadri	56	11	21	32	-7	34	3	0	3	170	6.5	16:28
Samuel Girard	48	5	27	32	15	16	0	0	0	79	6.3	23:13
Devon Toews	53	9	22	31	29	16	2	0	2	121	7.4	24:46
Joonas Donskoi	51	17	14	31	14	10	5	0	3	86	19.8	14:32
Brandon Saad	44	15	9	24	1	12	2	0	1	68	22.1	14:05
Valeri Nichushkin	55	10	11	21	9	4	0	1	4	98	10.2	14:04
J.T. Compher	48	10	8	18	10	19	1	0	2	47	21.3	14:13
Tyson Jost	54	7	10	17	14	24	0	0	1	92	7.6	14:07
Carl Soderberg (COL)	11	0	2	2	0	4	0	0	0	20	0.0	12:31
TOT	45	7	10	17	-5	18	4	0	1	61	11.5	14:24
Ryan Graves	54	2	13	15	15	55	0	0	0	101	2.0	19:03
Pierre-Edouard Bellemare	e 53	9	2	11	6	21	0	0	0	60	15.0	11:19
Patrik Nemeth (COL)	13	1	1	2	+6	6	0	0	0	7	14.3	16:51
TOT	52	3	7	10	5	20	0	0	0	53	5.7	18:00
Jacob MacDonald	33	1	8	9	14	8	0	0	0	49	2.0	14:57
Conor Timmins	31	0	7	7	6	8	0	0	0	31	0.0	13:33
Logan O'Connor	22	3	2	5	6	6	0	0	0	37	8.1	10:56
Dan Renouf	18	0	3	3	-1	16	0	0	0	12	0.0	10:09
Matt Calvert	18	0	3	3	-2	6	0	0	0	26	0.0	13:48
Alex Newhook	6	0	3	3	5	2	0	0	0	8	0.0	13:40
Liam O'Brien	12	0	3	3	1	40	0	0	0	6	0.0	6:34
Kiefer Sherwood	16	0	3	3	2	0	0	0	0	18	0.0	8:47
Jayson Megna	7	0	2	2	2	0	0	0	0	12	0.0	10:15
Bowen Byram	19	0	2	2	1	23	0	0	0	21	0.0	17:30
Erik Johnson	4	0	1	1	2	2	0	0	0	5	0.0	13:25
Kyle Burroughs	5	0	1	1	1	5	0	0	0	3	0.0	10:04
Dennis Gilbert	3	0	0	0	0	5	0	0	0	0	0.0	6:43
Martin Kaut	5	0	0	0	-1	4	0	0	0	2	0.0	7:59
Sheldon Dries	3	0	0	0	1	4	0	0	0	1	0.0	7:48
Keaton Middleton	3	0	0	0	-1	4	0	0	0	2	0.0	9:18
Goaltender	GP	W	L	0TL	S0	SA	Sv	SV	0/6	GA	GAA	Min
Philipp Grubauer	40	30	9	1	<del></del>	993	916	.92		77	1.95	2,367
Devan Dubnyk (COL)	40 5	3	2	0	0	140	124	.88		16	3.26	2,307
(TOT)	22	3 6	2 11	2	1	602	539	.00		63	3.20	295 1,182
Jonas Johansson (COL)	8	5		ے 1	1	173	158	.os .91		15	2.06	437
(TOT)	8 15	5 5	1 6	2	1	380	341	.91		39	2.06 2.86	437 817
Hunter Miska	5	1	1	2	0	111	93	.83		18	4.16	260
Haritor milona	J			_	U	1.1.1	50	.00		. 0	1.10	200

### **SEASON BREAKDOWN**

#### **TEAM RECORDS**

Overall record/streak: 39 - 13 - 4 / Win 5 / Undef 5 Home record/streak: 22 - 4 - 2 / Win 9 / Undef 9 Road record/streak: 17 - 9 - 2 / Win 3 / Undef 3

Last 5 Games: 5 - 0 - 0 Last 10 Games: 8 - 2 - 0 1-Goal Games: 17 - 3 - 4 2-Goal Games: 4 - 3 3-Goal Games: 18 - 7 Scoring first: 29 - 5 - 2

Opponent scoring first: 10 - 8 - 2 Leading after 1 period: 20 - 2 - 1 Trailing after 1 period: 6 - 7 - 1

Tied after 1 period: 13 - 4 - 2 Leading after 2 periods: 31 - 1 - 1 Trailing after 2 periods: 1 - 8 - 0

Tied after 2 periods: 7 - 4 - 3

OT Record - This Season: 4 - 4 OT Record - Franchise: 198 - 176 - 204

Shootout Record - This Season: 0 - 1 Shootout Record - Franchise: 73 - 42 Outshooting opponent: 33 - 10 - 2

Outshot by opponent: 6 - 3 - 2 Even shots: 0 - 0 - 0 vs. Atlantic: N/A vs. Metropolitan: N/A

vs. EASTERN CONFERENCE: N/A

vs. Central: N/A vs. Pacific: N/A

vs. WESTERN CONFERENCE: N/A

1.0	IDIVID			
1 1 1 1			1 F A 11	FRK
	שוויושו	UNL	LLAD	FIVO

SITUATIONAL GOALS

Points: M. Rantanen (66), N. MacKinnon (65), G. Landeskog (52) Goals: M. Rantanen (30), G. Landeskog (20), N. MacKinnon (20) Assists: N. MacKinnon (45), M. Rantanen (36), C. Makar (36) PP Goals: G. Landeskog (9), M. Rantanen (9), N. MacKinnon (8)

SH Goals: V. Nichushkin (1)

GW Goals: G. Landeskog (8), M. Rantanen (7), V. Nichushkin (4)

3+ Goals: J. Donskoi(1), J. Compher(1)

PIM: R. Graves (55), L. O'Brien (40), N. MacKinnon (37) Shots: N. MacKinnon (206), M. Rantanen (177), N. Kadri (170) M. Rantanen (+30), D. Toews (+29), N. MacKinnon (+22) +/-:

MONTH-BY-N	IONTH			
	W	L	OT	Points
January:	6	3	1	13
February:	5	3	0	10
March:	12	2	3	27
April:	9	4	0	18
May:	7	1	0	14
TOTALS:	39	13	4	82

UNIH			
W	L	OT	Points
6	3	1	13
5	3	0	10
12	2	3	27
9	4	0	18
7	1	0	14
39	13	4	82
	6 5 12 9 7	W         L           6         3           5         3           12         2           9         4           7         1	W         L         OT           6         3         1           5         3         0           12         2         3           9         4         0           7         1         0

GOALS BY PERIOD	_	_	_	_	_		
	1	2	3	OT	Т	Avg	
Colorado Avalanche:	55	79	59	4	197	(3.5 avg.)	
Opponents:	41	35	53	3	132	(2.7 avg.)	

SHOTS BY PERIOD						
	1	2	3	OT.	Т	Avg
Colorado Avalanche:	645	693	584	15	1937	(34.6 avg.)
Opponents:	481	441	492	9	1423	(25.4 avg.)

#### **POWER PLAY**

	G	Att	Pct.				
Overall:	47	207	22.7 (8th NHL)				
Home:	25	101	24.8 (7th NHL)				
Road:	22	106	20.8 (12th NHL)				
3 SHORT HANDED GOALS ALLOWED (T-7th NHL)							

#### PENALTY KILL

_				
	G	Att	Pct.	
Overall:	30	177	83.1 (8th NHL)	
Home:	11	90	87.8 (4th NHL)	
Road:	19	87	78.2 (23rd NHL)	

1 SHORT HANDED GOAL SCORED (T-29th NHL)

#### **Against** For Against 5 on 5: 131 88 3 on 4: 0 2 5 on 4: 45 3 3 on 5: 0 2 5 on 3: 2 0 4 on 5: 24 4 on 4: 4 1 Empty Net: 9 6 0 0 4 on 3: 0 Penalty Shots: 1 3 on 3: 4 2 Total: 197 132

### **SPECIAL TEAMS SCORING**

Power Play	G	Α	P	Shorthanded
Nathan MacKinnon	8	17	25	Valeri Nichushl
Mikko Rantanen	9	15	24	Carl Soderberg
Cale Makar	4	18	22	
Gabriel Landeskog	9	6	15	
Andre Burakovsky	4	10	14	
Samuel Girard	0	9	9	
Nazem Kadri	3	6	9	
Joonas Donskoi	5	3	8	
Devon Toews	2	4	6	
Carl Soderberg	4	1	5	
Brandon Saad	2	1	3	
J.T. Compher	1	1	2	
Valeri Nichushkin	0	1	1	

Valeri Nichushkin	1	0	1	
Carl Soderberg	0	1	1	

G Α

### SHOOTOUT

	_	_	_		_	_	_
Shooter	G/S	PCT	GDG	Goaltender	Rec.	G/S	PCT.
Joonas Donskoi	1/1	100	0	Devan Dubnyk	0-1	2/3	.333
Nathan MacKinnon	0/1	0.0	0	Jonas Johansson	0-2	5/5	.000

### **TEAM GAME-BY-GAME**

2	020-21 CO	DLORADO AVALANO	HE							* = 0	vertime ** :	= Shootout
#	Date	Team	Results	Record	GF-GA	Scorers	GW Goal	PP	PK	SF-SA	W/L Gltdr	Attend.
1	01/13/2021	St. Louis Blues	L	00-01-00	1-4	95p	25	1-4	2-2	27-32	50 / 31	0
2	01/15/2021	St. Louis Blues	W	01-01-00	8-0	92,95p,92,96p,91p,29p,72,7p	92	5-7	4-4	38-21	31 / 50	0
3	01/19/2021	@ Los Angeles Kings	W	02-01-00	3-2	20,7p,96p	96	2-6	2-3	24-25	31 / 40	0
4	01/21/2021	@ Los Angeles Kings	L	02-02-00	2-4	96,29p	9	1-4	3-5	26-27	32 / 32	0
5	01/22/2021	@ Anaheim Ducks	W*	03-02-00	3-2	72p,96,92	92	1-4	5-5	32-38	31 / 36	0
6	01/24/2021	@ Anaheim Ducks	L	03-03-00	1-3	96	67	0-4	3-3	33-15	36 / 31	0
7	01/26/2021	San Jose Sharks	W	04-03-00	7-3	72,20,96p,13s,49,7,20	13	1-5	5-5	42-30	31 / 31	0
8	01/28/2021	San Jose Sharks	W	05-03-00	3-0	91,95,91p	91	1-4	4-4	38-21	31 / 40	0
9	01/30/2021	@ Minnesota Wild	W	06-03-00	5-1	25,72p,96,20,37p	72	2-7	2-2	33-20	31 / 34	0
10	01/31/2021	@ Minnesota Wild	0*	06-03-01	3-4	72,8,20	25	0-4	3-3	25-33	33 / 32	0
11	02/02/2021	Minnesota Wild	W	07-03-01	2-1	25,13	13	0-3	2-3	31-28	31 / 33	0
12	02/14/2021	@ Vegas Golden Knights	L	07-04-01	0-1		67	0-1	3-3	30-24	29 / 31	0
13	02/16/2021	@ Vegas Golden Knights	W	08-04-01	3-2	29,20,91	91	0-3	1-2	25-29	31 / 29	0
14	02/20/2021	Vegas Golden Knights	W	09-04-01	3-2	49,29,7	7	0-4	4-4	39-29	31 / 29	0
15	02/22/2021	Vegas Golden Knights	L	09-05-01	0-3		89	0-1	2-3	34-28	29 / 31	0
16	02/24/2021	Minnesota Wild	L	09-06-01	2-6	37,91p	17	1-4	2-2	32-25	34 / 31	0
17	02/26/2021	@ Arizona Coyotes	W	10-06-01	3-2	96p,95,91	91	1-3	2-2	29-18	32 / 31	2495
18	02/27/2021	@ Arizona Coyotes	W	11-06-01	6-2	29,34,92p,72,17,41	92	1-3	2-2	41-25	31 / 32	3224
19	03/01/2021	@ San Jose Sharks	L	11-07-01	2-6	49,92p	92	1-4	2-3	35-27	31 / 31	0
20	03/03/2021	@ San Jose Sharks	W	12-07-01	4-0	96,49,92p,96	96	1-4	3-3	38-26	31 / 31	0
21	03/05/2021	Anaheim Ducks	W*	13-07-01	3-2	13,20,13	13	0-3	2-2	34-28	31 / 36	0
22	03/06/2021	Anaheim Ducks	0*	13-07-02	4-5	25,96p,96,20	15	1-3	0-2	33-27	30 / 32	0
23	03/08/2021	Arizona Coyotes	L	13-08-02	2-3	13,95p	22	1-4	1-2	35-14	32 / 31	0
24	03/10/2021	Arizona Coyotes	W*	14-08-02	2-1	20,92	92	0-5	2-2	46-14	31 / 32	0
25	03/12/2021	Los Angeles Kings	W	15-08-02	2-0	96,29	96	0-2	3-3	46-18	31 / 40	0
26	03/14/2021	Los Angeles Kings	W	16-08-02	4-1	91,95,72,29	95	0-1	5-5	41-28	31 / 40	0
27	03/16/2021	Anaheim Ducks	W	17-08-02	8-4	95,91,96,91,29p,49,41,20p	29	2-3	2-2	36-22	31 / 30	0
28	03/18/2021	Minnesota Wild	W	18-08-02	5-1	29,96,92p,72,96	96	1-2	3-4	55-20	31 / 33	0
29	03/20/2021	Minnesota Wild	W	19-08-02	6-0	8p,92,96,17,7,13	8	1-2	4-4	42-31	31 / 34	0
30	03/22/2021	@ Arizona Coyotes	W	20-08-02	5-1	41,96,91,72,72	96	0-3	1-2	35-25	31 / 32	2593
31	03/23/2021	@ Arizona Coyotes	0**	20-08-03	4-5	92p,96,29,13	83	1-4	4-4	39-32	31 / 35	2539
32	03/25/2021	Vegas Golden Knights	W	21-08-03	5-1	72p,37,8,92,41	37	1-4	1-1	32-19	31 / 29	0
33	03/27/2021	Vegas Golden Knights	0*	21-08-04	2-3	72,7	67	0-2	3-4	24-34	29 / 31	0
34	03/29/2021	Anaheim Ducks	W	22-08-04	5-2	96,17,92p,37,13	92	1-6	2-2	48-15	31 / 30	0
35	03/31/2021	Arizona Coyotes	W	23-08-04	9-3	72,95,41,72,72p,92,96p,92,95	72	2-4	5-6	38-31	31 / 31	0
36	04/02/2021	St. Louis Blues	W	24-08-04	3-2	20p,29p,29	29	2-6	4-5	39-27	35 / 50	4039
37	04/03/2021	St. Louis Blues	W	25-08-04	2-1	29,8	8	0-4	3-3	34-28	31 / 35	4035
38	04/05/2021	@ Minnesota Wild	W	26-08-04	5-4	29,95,20,37,92p	92	1-3	4-6	36-25	31 / 33	3000
39	04/07/2021	@ Minnesota Wild	L	26-09-04	3-8	29p,95,96p	38	2-7	1-5	32-19	33 / 31	3000
40	04/09/2021	@ Anaheim Ducks	W	27-09-04	2-0	13,96	13	0-3	2-2	35-28	35 / 36	0
41	04/11/2021	@ Anaheim Ducks	W	28-09-04	4-1	95,92p,27,29	92	1-4	2-2	37-25	35 / 36	0
42	04/12/2021	Arizona Coyotes	W	29-09-04	4-2	20,29p,96,96	96	1-4	3-4	20-37	31 / 50	4042
43	04/14/2021	@ St. Louis Blues	W	30-09-04	4-3	41,37,96р,20	20	1-3	2-4	28-34	40 / 50	0
44	04/22/2021	@ St. Louis Blues	W	31-09-04	4-2	20,95p,95,41	95	1-5	4-5	29-27	40 / 50	0
45	04/24/2021	@ St. Louis Blues	L	31-10-04	3-5	8p,92,29p	68	2-5	3-4	31-30	50 / 40	0
46	04/26/2021	@ St. Louis Blues	L	31-11-04	1-4	29p	10	1-4	1-2	32-20	50 / 35	0
47	04/28/2021	@ Vegas Golden Knights	L	31-12-04	2-5	7,27	61	0-4	3-4	37-26	29 / 40	3950
48	04/30/2021	San Jose Sharks	W	32-12-04	3-0	92p,8p,96	92	2-4	4-4	36-21	31 / 31	4045
49	05/01/2021	San Jose Sharks	W	33-12-04	4-3	29,95,24,96	96	0-4	3-4	44-25	40 / 32	4037
50	05/03/2021	@ San Jose Sharks	W*	34-12-04	5-4	96,13,92,91,95	95	0-3	1-1	31-27	31 / 31	1071
51	05/05/2021	@ San Jose Sharks	L	34-13-04	2-3	17,95	65	0-2	3-4	32-33	32 / 31	1041
52	05/07/2021	@ Los Angeles Kings	W	35-13-04	3-2	96p,17,8	8	1-4	1-1	37-17	31 / 40	2115
53	05/08/2021	@ Los Angeles Kings	W	36-13-04	3-2	7,8p,7	7	1-3	2-2	30-18	35 / 40	2482
54	05/10/2021	@ Vegas Golden Knights	W	37-13-04	2-1	95,37	37	0-2	3-3	21-37	31 / 90	7567
55	05/12/2021	Los Angeles Kings	W	38-13-04	6-0	72p,41,37,37,92,37	72	1-4	2-2	37-18	31 / 40	4042
56	05/13/2021	Los Angeles Kings	W	39-13-04	5-1	17,17,41,72,95	17	0-2	2-2	43-22	35 / 1	4045

### **PLAYER GAME-BY-GAME**

2020	)-21 COLO	RADO AVALANCHE	E	Skaters: Goals	-Assists (GW or GT, S	Shots / (+/-), TOI Goa	ılies: GA/Shots, Decisi	on, Minutes Played
Date	Орр.	RENOUF #2	BYRAM #4	PATERYN #5	JOHNSON #6	TOEWS #7	MAKAR #8	GILBERT #9
Jan 13	Vs STL					0-0,0/0 22:17	0-0,2/0 24:10	
Jan 15	Vs STL					1-1,1/1 20:52	0-3,3/1 19:11	
Jan 19	@ LAK				0-0,0/0 11:47	1-0,1/1 25:40	0-0,0/0 24:34	0-0,0/0 09:54
Jan 21	@ LAK		0-0,1/0 11:19	0-0,2/0 14:54	DNP	0-0,1/-1 19:55	0-1,0/-1 22:53	MIN
Jan 22 Jan 24	@ ANA @ ANA		0-1,4/2 14:28	0-0,0/-1 16:44	DNP DNP	0-1,2/0 25:41	0-1,4/1 23:48	MIN MIN
Jan 26	Vs SJS		0-0,2/-1 18:32 0-0,2/-1 21:14	0-0,1/-1 14:25 MIN	0-1,3/1 19:00	0-0,4/-1 22:56 1-0,3/2 20:50	0-0,2/1 25:09 0-3,2/2 20:18	MIN
Jan 28	Vs SJS		0-0,1/0 18:18	MIN	0-0,1/1 19:34	0-0,2/0 19:22	0-1,2/0 24:05	MIN
Jan 30	@ MIN		0-0,1/1 19:26	MIN	0-0,1/0 03:21	INJ	0-1,5/2 25:27	MIN
Jan 31	@ MIN		0-0,3/0 20:37	MIN	INJ	INJ	1-0,3/2 28:09	MIN
Feb 2	Vs MIN		0-0,1/0 15:51	MIN	INJ	INJ	0-1,1/1 26:23	MIN
Feb 14	@ VGK		0-0,0/0 23:07	MIN	INJ	0-0,4/-1 25:56	INJ	0-0,0/0 08:16
Feb 16	@ VGK		0-1,1/1 25:03	MIN	INJ	0-0,2/-1 26:48	INJ	0-0,0/0 01:59
Feb 20	Vs VGK		0-0,1/0 14:25	MIN	INJ	1-1(W),2/1 22:59	0-0,2/1 24:10	INJ
Feb 22	Vs VGK		0-0,0/-2 16:05	MIN	INJ	0-0,4/0 23:43	0-0,1/-2 25:02	INJ
Feb 24	Vs MIN		0-0,0/-3 15:04	MIN	INJ	0-1,3/0 21:54	0-1,1/-2 26:51	INJ
Feb 26	@ ARI		0-0,0/0 12:36	MIN	INJ	0-0,0/-1 23:32	0-1,1/0 26:54	INJ
Feb 27	@ ARI	0-0,1/0 11:20	0-0,0/0 18:05	MIN	INJ	0-0,2/0 25:00	INJ	INJ
Mar 1	@ SJS	0-0,1/-1 10:41	INJ	MIN	INJ	0-1,0/1 27:02	INJ	INJ
Mar 3	@ SJS	0-0,0/0 10:20	INJ	MIN	INJ	0-0,2/2 26:08	INJ	INJ
Mar 5	Vs ANA	0-1,2/1 12:54	INJ	MIN	INJ	0-1,1/2 28:15	INJ	INJ
Mar 6	Vs ANA	0-0,1/0 13:37	INJ	MIN	INJ	0-1,3/2 26:58	INJ	INJ
Mar 8	Vs ARI	0-0,0/-1 12:37	INJ	0-0,0/0 13:39	INJ	0-0,3/-1 25:28	INJ	INJ
Mar 10	Vs ARI	0-0,0/0 09:14	INJ	0-0,0/-1 10:40	INJ	0-1,4/1 28:24	INJ	INJ
Mar 12	Vs LAK	0-0,0/0 09:03	INJ	0-0,2/0 13:06	INJ	0-1,3/2 26:27	INJ	INJ
Mar 14	Vs LAK	0-2,2/2 14:16	INJ	0-0,1/1 17:22	INJ	0-0,3/1 27:31	INJ	INJ
Mar 16	Vs ANA	0-0,1/-3 13:36	INJ	0-0,3/0 14:03	INJ	0-3,2/3 24:29	INJ	MIN
Mar 18	Vs MIN	MIN	0-0,0/1 15:58	MIN	INJ	0-0,4/1 23:38	0-0,6/1 19:13	MIN
Mar 20	Vs MIN	MIN	0-0,2/1 17:33	MIN	INJ	1-0,1/3 21:47	1-1(W),3/2 21:11	MIN
Mar 22 Mar 23	@ ARI @ ARI	MIN 0-0,1/0 07:07	0-0,1/1 16:08 INJ	MIN MIN	INJ INJ	0-0,1/1 22:56 0-0,7/-2 24:58	0-0,1/1 21:12 0-1,2/-3 26:32	MIN MIN
Mar 25	Vs VGK	MIN	0-0,1/1 18:54	MIN	INJ	0-1,1/2 21:46	1-1,2/2 22:20	MIN
Mar 27	Vs VGK	0-0,0/0 05:22	INJ	MIN	INJ	1-0,2/-1 28:20	0-0,2/-1 25:38	MIN
Mar 29	Vs ANA	0-0,0/0 11:32	INJ	MIN	INJ	0-0,7/0 25:11	0-3,4/4 21:59	MIN
Mar 31	Vs ARI	0-0,1/2 12:38	INJ	MIN	INJ	0-1,0/3 22:02	0-0,3/1 22:25	MIN
Apr 2	Vs STL	0-0,1/0 04:13	INJ	MIN	INJ	0-0,1/-1 27:17	0-1,2/1 24:35	MIN
Apr 3	Vs STL	0-0,0/0 05:18	INJ	MIN	INJ	0-1,1/1 28:44	1-0(W),4/2 26:43	MIN
Apr 5	@ MIN	MIN	INJ	MIN	INJ	0-1,4/3 29:48	0-1,4/2 24:47	MIN
Apr 7	@ MIN	MIN	INJ	MIN	INJ	0-0,2/-2 20:35	0-2,1/-2 25:53	MIN
Apr 9	@ ANA	MIN	INJ	MIN	INJ	0-0,0/1 24:27	0-0,1/0 24:14	MIN
Apr 11	@ ANA	MIN	INJ	MIN	INJ	0-0,3/2 27:48	0-1,1/1 24:47	MIN
Apr 12	Vs ARI	MIN	INJ	MIN	INJ	0-1,3/0 27:05	0-2,1/1 23:26	MIN
Apr 14	@ STL	MIN	INJ	MIN	INJ	0-0,2/0 26:06	0-1,2/1 25:06	MIN
Apr 22	@ STL	MIN	INJ	MIN	INJ	0-0,0/1 24:37	0-1,2/-1 22:38	MIN
Apr 24	@ STL	MIN	INJ		INJ	0-0,2/-1 23:36	1-2,4/-3 26:28	MIN
Apr 26	@ STL	MIN	INJ		INJ	0-0,2/0 20:39	0-0,3/-3 25:10	MIN
Apr 28	@ VGK	MIN	INJ		INJ	1-0,3/-1 22:14	0-0,2/-1 25:08	MIN
Apr 30	Vs SJS	MIN	INJ		INJ	0-0,2/1 25:52	1-1,7/0 28:57	MIN
May 1	Vs SJS	0-0,0/0 10:54	INJ		INJ	0-1,4/1 28:27	0-1,0/0 23:53	MIN
May 3	@ SJS	0-0,1/-1 08:15	INJ		INJ	0-0,6/-1 26:53	0-1,0/1 27:16	MIN
May 5	@ SJS	MIN	INJ		INJ	0-0,1/-2 24:36	0-0,4/-2 23:29	MIN
May 7	@ LAK	MIN	INJ		INJ	0-1,1/0 26:28	1-1(W),7/1 23:03	MIN
May 8	@ LAK	MIN	INJ		INJ	2-0(W),2/2 25:08	1-1,4/2 24:49	MIN
May 10	@ VGK	MIN	INJ		INJ	0-0,1/1 24:57	0-0,2/1 24:11	MIN
May 12	Vs LAK	MIN	INJ		INJ	0-2,3/2 22:41	0-0,0/1 22:00	MIN
May 13	Vs LAK	MIN	INJ		INJ	0-1,3/2 26:11	0-1,1/2 25:27	MIN

### **PLAYER GAME-BY-GAME**

2020	)-21 COLO	RADO AVALANCHE		Skaters: Goals-	Assists (GW or GT, S	Shots / (+/-), TOI	Goalies: GA/Shots, Dec	ision, Minutes Played
Date	Орр.	CALVERT #11	MEGNA #12	NICHUSHKIN #13	DRIES #15	J0ST #17	NEWHOOK #18	SAAD #20
Jan 13	Vs STL	0-0,0/-1 14:58		0-0,0/0 08:42		0-0,0/0 14:08		0-0,0/-4 13:40
Jan 15	Vs STL	0-0,1/0 15:50		0-0,0/1 12:48		0-0,1/0 15:42		0-0,1/0 14:35
Jan 19	@ LAK	0-1,2/1 15:57		0-0,3/-1 12:07		0-0,0/0 14:59		1-0,2/0 15:18
Jan 21	@ LAK	0-0,1/0 13:03		0-0,0/0 14:26		0-0,0/0 12:19		0-0,0/-1 16:49
Jan 22	@ ANA	0-0,2/0 16:52		0-0,1/-2 13:05		0-0,0/0 11:52		0-0,1/-2 13:07
Jan 24	@ ANA	0-0,1/-1 12:01		0-0,0/-1 11:26		0-0,1/0 14:22		0-0,1/-1 10:51
Jan 26	Vs SJS	INJ		1-1(W),1/1 15:10		0-1,2/0 14:49		2-0,3/1 16:04
Jan 28	Vs SJS	INJ		0-0,1/0 14:36		0-0,1/0 13:06		0-2,1/2 13:13
Jan 30	@ MIN	INJ		0-0,1/0 12:07		0-0,2/1 13:49		1-1,2/1 14:17
Jan 31	@ MIN	INJ		0-0,1/0 14:30		0-0,1/0 13:14		1-0,2/-1 15:58
Feb 2	Vs MIN	INJ		1-0(W),2/1 13:51	0-0,1/1 08:20	0-0,2/1 17:11		0-0,2/0 15:27
Feb 14	@ VGK	INJ	0-0,1/0 07:12	0-0,1/-1 13:12	0-0,0/0 07:41	INJ		0-0,1/0 18:21
Feb 16	@ VGK	INJ	0-0,1/0 09:21	0-0,1/0 15:56	0-0,0/0 07:25	INJ		1-1,3/3 16:19
Feb 20	Vs VGK	0-0,4/0 12:32	MIN	0-0,2/0 09:14	MIN	0-0,0/0 12:28		0-0,1/0 13:22
Feb 22	Vs VGK	0-0,1/-1 14:05	MIN	0-0,1/0 11:26	MIN	0-0,2/0 14:02		0-0,1/0 13:46
Feb 24	Vs MIN	0-0,1/-1 16:03	MIN	0-0,2/-1 12:36	MIN	0-0,0/0 10:57		DNP
Feb 26	@ ARI	INJ	MIN	0-0,2/0 12:36	MIN	0-0,1/-1 15:30		0-0,1/-1 15:01
Feb 27	@ ARI	INJ	MIN	0-1,2/1 10:55	MIN	1-0,5/1 14:44		0-0,3/-1 15:04
Mar 1	@ SJS	INJ	MIN	0-0,1/-2 11:40	MIN	0-0,3/-1 12:33		0-0,0/-2 13:12
Mar 3	@ SJS	INJ	MIN	0-0,0/0 11:20	MIN	0-0,2/0 12:16		0-0,2/0 15:11
Mar 5	Vs ANA	INJ	MIN	2-0(W),7/2 15:00	MIN	0-1,2/-1 12:48		1-2,2/2 15:17
Mar 6	Vs ANA	INJ	0-0,2/0 12:05	0-1,3/1 17:27	MIN	0-0,3/0 16:57		1-0,1/0 13:58
Mar 8	Vs ARI	0-0,2/0 11:03	0-0,1/0 11:33	1-0,3/-1 16:12	MIN	0-0,3/0 12:27		0-0,2/0 15:15
Mar 10	Vs ARI	0-0,1/0 11:31	MIN	0-0,4/0 15:12	MIN	0-0,0/-1 10:44		1-0,3/0 15:40
Mar 12	Vs LAK	0-0,0/0 14:25	MIN	0-0,2/0 13:01	MIN	0-0,2/0 11:01		0-0,3/0 14:29
Mar 14	Vs LAK	0-0,1/0 13:39	MIN	0-1,4/1 13:45	MIN	0-0,4/0 18:07		0-1,1/2 11:31
Mar 16	Vs ANA	0-1,0/1 13:44	MIN	0-1,1/0 13:21	MIN	0-0,2/-1 12:20		1-1,2/0 13:07
Mar 18	Vs MIN	0-0,4/0 14:40	MIN	0-0,1/1 11:40	MIN	0-0,2/1 14:35		0-0,1/0 14:16
Mar 20	Vs MIN	0-0,3/0 14:23	MIN	1-0,3/2 12:12	MIN	1-0,5/2 13:20		0-1,4/1 14:03
Mar 22	@ ARI	0-1,1/1 11:11	MIN	0-2,2/2 15:56	MIN	0-2,5/2 13:35		0-0,0/1 13:20
Mar 23	@ ARI	0-0,1/-1 12:38	MIN	1-0,2/1 13:34	MIN	0-0,0/0 14:16		0-0,0/0 12:17
Mar 25	Vs VGK	INJ	MIN	0-0,3/0 14:05	MIN	0-0,0/0 13:24		0-0,0/0 13:55
Mar 27	Vs VGK	INJ	MIN	0-0,1/1 15:16	MIN	0-0,1/1 15:15		0-0,2/0 16:02
Mar 29	Vs ANA	INJ	MIN	1-1,1/2 13:48	MIN	1-0,4/2 12:53		0-0,2/0 15:07
Mar 31	Vs ARI	INJ	MIN	0-1,5/2 15:19	MIN	0-1,1/2 14:25		0-0,0/0 14:59
Apr 2	Vs STL	INJ	MIN	INJ	MIN	0-0,3/0 12:52		1-0,4/-1 13:07
Apr 3	Vs STL	INJ	MIN	0-0,3/0 12:37	MIN	0-0,2/-1 12:51		0-0,1/0 11:15
Apr 5	@ MIN	INJ	MIN	0-0,2/0 15:16	MIN	0-0,1/0 14:02		1-0,2/0 11:16
Apr 7	@ MIN	INJ	MIN	0-0.1/-1 12:13	MIN	0-0,2/-1 12:20		0-0,1/0 15:04
Apr 9	@ ANA	INJ	MIN	1-0(W),3/1 16:05	MIN	0-1,2/1 14:34		0-0,2/0 13:15
Apr 11	@ ANA	INJ	MIN	0-1,1/0 16:35	MIN	0-1,2/1 12:45		0-0,1/0 13:06
Apr 12	Vs ARI	INJ	MIN	0-0,1/0 13:17	MIN	0-1,0/1 14:46		1-0,1/1 12:36
Apr 14	@ STL	INJ	MIN	0-0,3/-1 11:28	MIN	0-1,1/0 11:57		1-0(W),1/0 10:40
Apr 22	@ STL	INJ	MIN	0-0,1/1 17:59	MIN	0-1,1/1 14:42		1-0,2/1 13:02
Apr 24	@ STL	INJ	MIN	0-0,0/0 17:09	MIN	0-0,3/0 14:47		0-0,3/0 13:53
Apr 26	@ STL	INJ	MIN	0-0,2/0 15:02	MIN	0-0,2/0 14:58		INJ
Apr 28	@ VGK	INJ	MIN	0-0,1/-2 18:55	MIN	0-0,2/-2 16:57		INJ
Apr 30	Vs SJS	INJ	MIN	0-0,2/0 17:25	MIN	0-0,2/0 16:46		INJ
May 1	Vs SJS	INJ	MIN	0-0,3/0 12:39	MIN	0-0,1/1 12:38		INJ
May 3	@ SJS	INJ	MIN	1-0,3/0 14:26	MIN	0-0,0/-1 13:54		INJ
			MIN				0.04/4.42-20	INJ
May 5	@ SJS	INJ		0-0,1/1 13:58	MIN	1-0,1/1 14:00	0-0,1/1 13:20	
May 7	@ LAK	INJ	MIN	0-0,2/-1 19:02	MIN	1-0,1/1 18:12	0-1,0/1 13:29	INJ
May 8	@ LAK	INJ	0-0,0/0 09:22	0-0,2/-1 18:09	MIN	0-0,1/0 15:59	0-0,2/1 14:17	INJ
May 10	@ VGK	INJ	DNP	0-0,2/0 15:11	MIN	0-0,0/1 15:30	0-2,0/1 10:33	INJ
May 12	Vs LAK	INJ	0-1,5/1 13:30	0-1,0/2 15:05	MIN	0-0,1/1 15:03	0-0,1/1 15:29	INJ
May 13	Vs LAK	INJ	0-1,2/1 08:43	0-0,1/0 14:26	MIN	2-0(W),7/2 18:57	0-0,4/0 14:56	INJ

2020	0-21 COLO	RADO AVALANCHE		Skaters: Goals	-Assists (GW or GT, S	Shots / (+/-), TOI	Goalies: GA/Shots, Decisi	ion, Minutes Played
Date	Орр.	TIMMINS #22	NEMETH #24	O'CONNOR #25	MacDONALD #26	GRAVES #27	COLE #28	MacKINNON #29
Jan 13	Vs STL	0-0,1/-3 15:47				0-0,2/-2 18:08	0-0,0/-1 14:54	0-0,4/0 19:24
Jan 15	Vs STL	0-0,2/1 14:55				0-1,1/0 22:40	0-0,2/1 14:28	1-2,5/2 15:49
Jan 19	@ LAK	0-0,1/0 10:41				0-0,2/-1 12:52	DNP	0-2,2/0 23:10
Jan 21	@ LAK	0-0,0/0 08:45				0-0,4/0 16:37		1-1,5/-1 23:09
Jan 22	@ ANA	MIN				0-0,0/-2 17:40		0-0,4/1 22:19
Jan 24	@ ANA	0-0,2/0 11:28				DNP		0-1,4/0 22:52
Jan 26	Vs SJS	MIN				0-0,1/1 15:00		0-1,6/2 16:39
Jan 28	Vs SJS	MIN		1 0 0 / 10 10		0-0,2/1 15:46		0-1,6/0 21:44
Jan 30	@ MIN	0-0,2/0 17:56		1-0,2/1 10:10 0-0,2/0 08:46	0.04/0.10-50	0-0,3/0 20:01		0-2,4/1 22:24
Jan 31 Feb 2	@ MIN Vs MIN	0-0,0/0 12:27 0-0,1/1 14:27		1-0,2/1 08:15	0-0,4/0 10:58 0-0,3/0 15:35	0-0,0/-2 18:24 0-0,2/0 17:20		0-2,1/1 15:24 INJ
Feb 14	@ VGK	0-0,1/-1 14.27		0-0,3/0 12:55	0-0,2/0 19:41	0-0,4/0 21:35		0-0,4/0 22:34
Feb 16	@ VGK	0-0,1/1 20:15		0-0,3/0 13:53	0-0,1/1 15:32	0-1,2/2 24:48		1-0,4/1 21:24
Feb 20	Vs VGK	0-0,0/-1 09:52		MIN	MIN	0-0,1/0 20:16		1-2,5/2 20:49
Feb 22	Vs VGK	0-0,1/0 13:23		MIN	MIN	0-0,5/0 18:48		0-0,3/-1 18:21
Feb 24	Vs MIN	0-0,1/-2 07:44		0-0,0/0 09:09	MIN	0-0,1/-1 18:29		0-0,3/-2 22:03
Feb 26	@ ARI	MIN		MIN	0-0,3/1 10:24	0-0,2/1 18:29		0-1,3/-1 24:02
Feb 27	@ ARI	MIN		0-0,1/0 12:11	1-0,3/1 14:25	0-1,3/3 21:49		1-0,7/1 19:59
Mar 1	@ SJS	0-0,1/0 12:29		0-0,1/-1 10:42	0-0,0/0 16:02	0-0,1/-4 20:27		0-1,6/-1 22:28
Mar 3	@ SJS	0-0,0/0 11:30		0-0,1/0 10:29	0-0,3/1 14:07	0-0,4/1 23:55		0-1,2/2 18:05
Mar 5	Vs ANA	0-0,1/-1 09:10		0-0,0/0 10:14	0-0,2/-1 20:47	0-0,3/-1 17:46		INJ
Mar 6	Vs ANA	0-0,0/0 12:38		1-0,2/1 11:47	0-0,3/0 18:22	0-0,2/-1 21:45		INJ
Mar 8	Vs ARI	INJ		0-0,0/0 10:37	0-0,2/0 17:43	0-1,0/1 17:51		INJ
Mar 10	Vs ARI	INJ		0-0,1/0 11:26	0-0,4/0 16:33	0-0,6/0 19:19		0-0,10/0 24:44
Mar 12	Vs LAK	INJ		0-0,2/0 13:19	0-0,1/0 20:46	0-1,0/2 21:23		1-0,3/2 19:21
Mar 14	Vs LAK	INJ		0-0,5/0 15:10	0-0,1/1 15:59	0-0,2/1 19:46		1-0,3/0 16:55
Mar 16	Vs ANA	INJ		0-0,1/0 11:20	0-0,0/1 19:32	0-0,0/2 18:54		1-0(W),5/1 20:19
Mar 18	Vs MIN	INJ		0-0,6/0 13:07	0-1,3/1 17:04	0-1,0/2 19:28		1-2,4/3 16:25
Mar 20	Vs MIN	INJ		MIN	0-0,0/0 17:09	0-2,3/2 20:10		0-3,1/3 16:09
Mar 22	@ ARI	INJ		MIN	0-1,0/3 17:31	0-0,2/1 17:41		0-1,2/1 19:07
Mar 23	@ ARI	MIN		0-0,0/0 12:26	0-0,1/1 18:46	0-1,2/0 18:35		1-2,8/0 22:37
Mar 25	Vs VGK	MIN		0-1,1/3 12:35	0-0,1/0 09:26	0-0,0/1 19:43		0-0,3/0 18:26
Mar 27	Vs VGK	MIN		0-0,1/0 07:58	0-0,1/1 15:07	0-0,2/0 20:11		0-1,1/0 22:39
Mar 29	Vs ANA	MIN		0-1,2/0 09:39	0-0,1/0 14:45	0-1,3/2 17:15		0-2,7/0 20:22
Mar 31	Vs ARI	MIN		0-0,1/1 04:34	0-1,2/1 16:07	0-1,5/2 21:29		0-2,2/1 16:14
Apr 2	Vs STL	MIN		INJ	0-1,0/1 12:40	0-0,1/0 21:09		2-0(W),7/1 19:15
Apr 3	Vs STL	MIN		INJ	0-0,1/0 10:12	0-0,0/-1 21:17		1-0,5/2 21:05
Apr 5	@ MIN	MIN		INJ	0-1,0/0 09:45	0-0,0/-1 21:09		1-1,2/2 19:07
Apr 7	@ MIN	MIN		INJ	0-1,4/0 14:18	0-0,2/-1 16:19		1-1,3/-2 20:47
Apr 9	@ ANA	MIN		INJ	SUS	0-1,6/1 22:47		0-1,6/1 21:24
Apr 11	@ ANA	MIN		INJ	SUS	1-0,4/1 20:53		1-1,7/1 20:59
Apr 12	Vs ARI	MIN		INJ	0-0,0/1 08:35	0-0,0/2 23:47		1-1,1/2 20:15
Apr 14 Apr 22	@ STL @ STL	0-1,1/1 09:09 0-0,1/1 08:01	0-0,0/2 21:06	INJ INJ	0-0,0/1 11:09 INJ	0-0,0/0 21:38 0-0,1/0 17:05		0-1,6/1 21:24 0-3,5/2 19:41
Apr 24	@ STL	0-0,1/0 09:34	0-0,0/0 18:09	INJ	INJ	0-0,0/-1 14:33		1-2,3/-2 19:56
Apr 26	@ STL	0-0,0/0 12:47	0-0,0/0 15:22	INJ	INJ	0-0,1/-1 17:39		1-0,6/-3 20:40
Apr 28	@ VGK	0-0,0/-1 10:07	0-0,0/-1 14:46	INJ	INJ	1-0,4/2 16:43		0-1,6/-1 23:38
Apr 30	Vs SJS	0-0,3/0 16:51	0-0,0/1 19:50	INJ	INJ	0-0,1/0 02:56		0-0,0/0 15:23
May 1	Vs SJS	0-2,0/3 18:27	1-0,4/1 23:34	INJ	INJ	INJ		1-1,9/2 22:40
May 3	@ SJS	0-0,0/2 18:06	0-0,0/-2 13:36	INJ	INJ	0-1,1/2 20:23		0-2,9/0 24:18
May 5	@ SJS	0-1,3/1 16:07	0-1,1/1 15:52	INJ	0-1,0/1 14:58	0-0,2/1 18:38		0-0,2/-2 20:28
May 7	@ LAK	0-0,3/-1 20:42	0-0,0/0 05:43	INJ	0-1,0/0 15:51	0-0,3/0 22:48		INJ
May 8	@ LAK	0-0,2/0 16:13	0-0,0/-2 16:30	INJ	0-0,2/-2 12:27	0-0,1/0 19:32		INJ
May 10	@ VGK	0-1,0/0 16:43	0-0,1/0 17:25	INJ	0-0,1/0 11:06	0-0,2/0 20:42		0-0,2/0 20:32
May 12	Vs LAK	0-0,0/2 15:29	0-0,0/3 18:23	INJ	DNP	0-0,0/1 18:45		INJ
May 13	Vs LAK	0-2,2/3 09:26	0-0,1/3 18:48	INJ	DNP	0-0,2/-1 15:58		INJ

2020	)-21 COLO	RADO AVALANCHE		Skaters: Goals	-Assists (GW or GT, S	hots / (+/-), TOI	Goalies: GA/Shots, Decisi	ion, Minutes Played
Date	Орр.	SODERBERG #34	COMPHER #37	O'BRIEN #38	BELLEMARE #41	SHERWOOD #44	GIRARD #49	KAUT #61
Jan 13	Vs STL		0-1,2/-1 14:20		0-0,0/0 12:56		0-1,3/-2 21:29	
Jan 15	Vs STL		0-0,0/1 15:50		0-0,1/0 14:39		0-2,7/2 22:50	
Jan 19	@ LAK		0-0,0/0 12:55		0-0,1/0 12:42		0-1,0/0 18:03	
Jan 21	@ LAK		0-0,1/0 13:20		0-0,0/0 11:39		0-0,0/1 18:41	0.00/0.05.50
Jan 22 Jan 24	@ ANA @ ANA		0-0,1/0 14:50 0-0,0/-1 15:46		0-0,0/0 11:39 0-0,1/0 10:03		0-1,1/0 19:35 0-0,3/-2 21:21	0-0,0/0 05:50 MIN
Jan 26	Vs SJS		0-0,0/0 17:08		0-0,2/1 11:37	0-1,1/0 09:58	1-0,2/1 19:08	MIN
Jan 28	Vs SJS		0-0,0/0 15:19		0-0,0/0 02:20	0-0,1/0 08:46	0-0,0/2 19:59	MIN
Jan 30	@ MIN		1-0,2/0 15:03		INJ	0-0,0/1 10:12	0-2,0/1 24:58	MIN
Jan 31	@ MIN		0-0,0/-1 17:47		INJ	MIN	0-1,1/-1 26:13	MIN
Feb 2	Vs MIN		0-0,2/0 18:48		INJ	0-1,0/1 08:02	0-0,1/2 25:47	MIN
Feb 14	@ VGK		0-0,2/0 13:10		0-0,1/0 12:12	MIN	INJ	MIN
Feb 16	@ VGK		0-0,0/-1 17:39		0-0,0/0 10:42	MIN	DNP	MIN
Feb 20	Vs VGK		0-0,0/0 13:02		0-0,4/0 12:53	MIN	1-0,3/1 20:48	MIN
Feb 22	Vs VGK		0-0,0/0 11:07		0-0,3/-1 11:36	MIN	0-0,1/0 21:19	MIN
Feb 24	Vs MIN		1-0,4/-1 14:52		0-0,2/0 10:35	MIN	0-1,3/-1 24:44	MIN
Feb 26	@ ARI		0-0,0/-1 15:19		0-0,3/-1 13:56	MIN	0-0,0/-1 24:30	MIN
Feb 27	@ ARI		0-1,1/3 14:30		1-0,2/2 13:07	MIN	0-2,0/2 25:05	MIN
Mar 1 Mar 3	@ SJS @ SJS		0-0,2/0 14:17 0-0,4/0 14:31		0-0,3/-1 11:09 0-0,0/0 10:44	MIN	1-0,1/-3 25:41 1-0,3/2 25:38	MIN MIN
Mar 5	Vs ANA		0-0,4/0 14.31		0-0,1/0 11:01	0-0,2/-1 06:25	0-0,0/0 28:41	MIN
Mar 6	Vs ANA		INJ		0-0,0/0 12:07	0-0,1/0 09:26	0-2,2/-1 24:17	MIN
Mar 8	Vs ARI		INJ		0-0,1/0 10:48	MIN	0-1,4/-1 27:25	MIN
Mar 10	Vs ARI		INJ		0-0,1/0 12:09	MIN	0-1,2/1 29:33	MIN
Mar 12	Vs LAK		INJ		0-0,4/0 13:20	MIN	0-0,4/0 25:43	MIN
Mar 14	Vs LAK		INJ		0-0,1/0 12:53	MIN	0-0,1/0 23:07	MIN
Mar 16	Vs ANA		INJ		1-0,2/1 13:31	MIN	1-1,3/3 24:24	MIN
Mar 18	Vs MIN		DNP		0-0,0/0 14:03	MIN	0-1,5/2 20:31	MIN
Mar 20	Vs MIN		0-0,0/0 11:54		0-0,2/0 14:19	MIN	0-0,0/2 21:32	MIN
Mar 22	@ ARI		0-1,2/1 11:25		1-0,2/1 11:23	MIN	0-0,0/3 20:07	MIN
Mar 23	@ ARI		DNP		0-0,1/-1 11:54	MIN	0-2,2/2 26:13	MIN
Mar 25	Vs VGK		1-1(W),1/3 12:21		1-0,4/3 12:27	MIN	0-1,1/0 22:55	MIN
Mar 27	Vs VGK		0-0,0/0 08:59		0-0,0/0 07:34	MIN	0-1,1/2 25:57	MIN
Mar 29	Vs ANA		1-0,2/1 09:20		0-0,1/0 07:43	MIN	0-0,1/-2 23:58	MIN
Mar 31	Vs ARI		0-1,1/1 13:03	0-0,1/0 07:36	1-1,1/1 10:55	MIN 0-0,0/0 07:14	0-2,1/1 21:21	MIN MIN
Apr 2 Apr 3	Vs STL Vs STL		0-0,0/0 14:00 0-0,0/0 11:23	0-0,1/0 07.30	0-0,3/0 13:21 0-0,1/-1 10:27	MIN	0-0,4/-1 26:01 0-0,0/0 23:03	MIN
Apr 5	@ MIN		1-0,2/1 12:54	0-1,0/1 05:27	0-0,1/1 13:25	MIN	0-2,3/1 26:46	MIN
Apr 7	@ MIN		0-0,0/0 14:01	0-0,0/0 06:16	0-0,0/0 11:10	MIN	0-0,1/-2 19:48	MIN
Apr 9	@ ANA		0-0,0/1 11:13	0-0,0/0 07:21	0-0,0/0 10:39	MIN	0-0,3/1 24:15	MIN
Apr 11	@ ANA		0-0,3/-1 12:04	0-0,1/0 05:44	0-0,0/0 10:24	MIN	0-0,1/0 24:01	MIN
Apr 12	Vs ARI		0-0,1/-1 11:21	0-0,0/-1 08:00	0-0,1/-1 11:24	MIN	0-1,1/1 24:20	MIN
Apr 14	@ STL	0-0,0/0 15:02	1-1,2/2 15:22	0-2,1/2 06:56	1-0,2/1 10:20	MIN	0-0,2/1 24:06	MIN
Apr 22	@ STL	0-0,4/0 15:28	0-0,0/-1 17:54	0-0,1/-1 05:33	1-0,1/0 14:14	MIN	0-0,1/1 20:17	0-0,0/0 07:57
Apr 24	@ STL	0-0,2/-1 13:47	0-0,1/-2 18:15	0-0,0/0 06:55	0-0,0/0 11:15	MIN	0-0,2/0 22:57	0-0,1/0 07:39
Apr 26	@ STL	0-0,2/0 13:30	0-0,0/0 18:59	0-0,1/0 09:02	0-0,3/0 11:15	0-0,4/0 09:33	0-0,0/-2 22:15	0-0,1/0 13:11
Apr 28	@ VGK	0-1,5/0 15:07	0-0,1/1 19:12	0-0,0/0 03:57	0-0,0/0 09:00	0-0,4/1 10:26	0-0,0/-1 22:12	0-0,0/-1 05:22
Apr 30	Vs SJS	0-1,3/1 13:46	0-0,1/0 12:47	DNP	0-0,1/0 11:53	0-0,2/0 06:31	0-0,1/0 21:11	MIN
May 1	Vs SJS	0-0,1/0 15:13	0-1,0/0 10:50	DNP	0-0,0/0 08:38	0-0,1/0 06:58	INJ	MIN
May 3	@ SJS @ S IS	0-0,1/1 11:39	0-0,1/0 12:12	DNP	0-0,0/0 07:40	0-0,0/0 07:29 DNP	INJ	MIN MIN
May 5 May 7	@ SJS @ LAK	0-0,2/0 08:43 0-0,0/-1 09:42	0-0,1/0 11:36 0-0,0/0 13:12	DNP DNP	0-0,0/0 10:17 0-0,0/-1 10:15	0-0,1/-1 11:15	INJ INJ	MIN
May 8	@ LAK	0-0,0/-1 09:42 INJ	0-1,2/1 15:33	DNP	0-0,0/-1 10:15	0-0,1/-1 11:15	INJ	MIN
May 10	@ VGK	0-0,0/0 05:44	1-0(W),1/1 12:59	DNP	0-0,1/0 12:29	DNP	INJ	MIN
May 12	Vs LAK	DNP	3-0,3/3 16:16	DNP	1-0,1/1 13:16	0-1,1/1 11:18	0-1,3/1 19:02	MIN
May 13	Vs LAK	DNP	0-0,0/1 16:00	DNP	1-0,1/1 09:05	0-0,0/0 09:40	0-0,1/-1 23:00	MIN

2020	D-21 COLO	RADO AVALANCHE		Skaters: Goals	-Assists (GW or GT, Sh	ots / (+/-), TOI Goa	alies: GA/Shots, Decisi	on, Minutes Played
Date	Орр.	MIDDLETON #67	DONSKOI #72	BURROUGHS #88	KADRI #91	LANDESKOG #92	BURAKOVSKY #95	RANTANEN #96
Jan 13	Vs STL		0-0,1/0 12:54		0-0,1/-3 16:41	0-0,4/-3 18:55	1-0,2/0 14:48	0-0,5/0 17:49
Jan 15	Vs STL		1-0,1/1 12:34		1-1,3/0 16:20	2-0(W),4/2 14:50	1-1,1/0 11:52	1-1,4/2 15:22
Jan 19	@ LAK		0-1,1/0 15:33		0-0,4/0 17:56	0-1,2/0 21:56	INJ	1-0(W),3/0 19:44
Jan 21	@ LAK		0-0,0/0 10:58		0-0,2/-1 19:16	0-0,3/-1 22:03	INJ	1-1,6/-1 23:32
Jan 22	@ ANA		1-0,1/0 10:52		0-0,3/-2 14:05	1-1(W),6/2 21:02	INJ	1-0,2/1 21:37
Jan 24	@ ANA		0-0,0/0 09:05		0-0,3/-2 16:01	0-0,3/0 22:47	0-0,1/-1 13:16	1-0,4/0 22:41
Jan 26	Vs SJS		1-0,3/0 12:03		0-1,4/1 16:20	0-1,1/1 16:45	0-2,2/1 13:41	1-0,4/1 16:24
Jan 28	Vs SJS		0-1,1/1 14:30		2-1(W),10/2 17:14	0-0,4/0 20:40	1-0,3/1 12:44	0-0,2/0 20:52
Jan 30	@ MIN		1-0(W),1/0 15:19		0-0,1/0 16:04	0-1,3/0 21:07	0-2,0/0 13:37	1-1,3/1 20:42
Jan 31	@ MIN		1-0,2/1 17:53		0-1,1/-1 18:24	0-1,1/0 21:34	0-0,1/-1 14:28	0-0,2/0 20:20
Feb 2	Vs MIN		0-1,1/1 13:29		0-0,1/0 17:32	0-0,1/0 21:56	0-0,3/0 14:48	0-0,5/0 21:57
Feb 14	@ VGK		0-0,0/-1 16:14		0-0,1/-1 15:58	INJ	0-0,2/0 17:30	0-0,3/0 20:59
Feb 16	@ VGK		0-2,1/2 14:57		1-0(W),3/2 17:12	INJ	0-0,0/-1 18:49	0-1,2/0 19:26
Feb 20	Vs VGK		0-0,2/-1 12:35		0-0,6/-1 18:40	0-0,2/0 19:01	0-0,0/1 12:42	0-2,4/1 19:41
Feb 22	Vs VGK		0-0,2/0 13:38		0-0,2/0 17:04	0-0,4/-1 17:29	0-0,2/0 14:34	0-0,1/-2 18:31
Feb 24	Vs MIN		0-0,0/-3 12:07		1-0,2/-5 18:38	0-0,4/-2 22:00	0-0,1/0 12:34	0-1,4/-2 20:48
Feb 26	@ ARI		0-0,0/-1 13:13		1-2(W),4/2 16:27	0-0,2/1 17:19	1-0,5/1 14:27	1-1,2/2 19:52
Feb 27	@ ARI		1-1,2/2 13:01		0-0,1/-2 16:18	1-0(W),3/0 18:21	0-2,2/1 12:32	0-2,3/1 19:50
Mar 1	@ SJS		0-0,2/-1 11:42		0-1,7/-2 17:34	1-0,2/-1 22:13	0-1,0/0 12:36	0-0,4/-1 21:14
Mar 3	@ SJS		0-0,0/0 11:21		0-2,3/1 17:13	1-3,4/3 21:14	0-0,4/0 18:16	2-2(W),4/3 21:42
Mar 5	Vs ANA		0-1,0/2 13:58		0-0,2/0 22:14	0-0,3/0 20:40	0-0,1/-1 19:51	0-0,4/0 21:26
Mar 6	Vs ANA		0-0,0/0 15:12		0-2,1/-1 20:01	0-1,2/0 19:15	0-1,4/-1 18:05	2-0,3/0 20:47
Mar 8	Vs ARI		0-0,0/0 11:32		0-1,6/1 20:51	0-0,2/-2 21:14	1-0,4/0 19:28	0-1,2/-2 22:03
Mar 10	Vs ARI		0-0,0/-1 11:46		0-0,1/1 18:59	1-0(W),7/1 22:57	0-1,0/1 17:14	0-0,2/1 23:03
Mar 12	Vs LAK		0-0,0/0 10:53		0-0,7/0 16:25	0-0,3/2 18:55	0-0,5/0 14:48	1-1(W),5/2 17:57
Mar 14	Vs LAK		1-0,1/1 12:18		1-1,4/3 13:23	0-1,0/0 16:44	1-1(W),3/2 11:22	0-1,4/0 16:02
Mar 16	Vs ANA		0-2,1/1 13:51		2-2,6/3 15:06	0-1,2/1 19:19	1-1,2/1 13:42	1-1,3/1 19:22
Mar 18	Vs MIN		1-0,2/1 12:06		0-0,6/0 17:07	1-2,5/3 16:09	0-0,0/0 13:28	2-2(W),6/3 16:18
Mar 20	Vs MIN		0-2,1/2 15:35		0-0,3/0 13:23	1-2,4/2 17:25	0-0,3/0 13:27	1-0,4/3 16:28
Mar 22	@ ARI		2-0,5/2 14:08		1-0,4/1 18:53	0-1,1/1 18:58	0-1,2/1 15:49	1-0(W),4/1 18:19
Mar 23	@ ARI		0-0,1/0 15:10		0-0,4/0 15:29	1-1,3/-1 23:15	0-0,1/-1 12:58	1-1,3/0 21:38
Mar 25	Vs VGK		1-0,5/0 16:58		0-0,2/0 16:54	1-1,4/0 19:18	0-0,1/0 13:45	0-1,2/0 18:48
Mar 27	Vs VGK		1-0,5/0 17:05		0-0,2/0 13:57	0-0,1/-1 19:35	0-0,2/0 12:41	0-0,0/0 20:18
Mar 29	Vs ANA		0-1,2/2 16:52		0-0,2/0 19:20	1-0(W),4/0 18:50	0-0,0/-1 16:42	1-0,5/0 18:52
Mar 31	Vs ARI		3-1(W),6/3 16:12		0-1,2/1 16:45	2-1,3/1 16:43	2-0,2/1 17:08	1-2,2/1 16:32
Apr 2	Vs STL		0-0,1/0 17:07		0-1,4/-1 15:58	0-2,3/1 20:26	0-1,3/-1 14:08	0-0,1/1 19:47
Apr 3	Vs STL		0-0,4/0 17:15		0-0,4/0 15:45	0-1,0/1 23:14	0-0,2/0 14:57	0-0,5/2 21:51
Apr 5	@ MIN		0-0,0/0 15:13	0-0,1/-1 06:17	0-1,4/-1 12:23	1-0(W),3/1 19:26	1-1,1/0 11:22	0-1,6/1 20:21
Apr 7	@ MIN		0-0,3/-1 16:25	0-1,0/1 14:17	0-0,5/0 15:51	0-0,1/-2 20:08	1-0,2/0 13:30	1-1,4/-2 21:25
Apr 9	@ ANA	0-0,1/0 10:41	0-0,2/0 14:22	0-0,0/1 11:01	0-0,1/0 13:25	0-0,5/1 20:56	0-0,0/0 13:57	1-0,3/1 21:24
Apr 11	@ ANA	0-0,1/0 09:15	0-0,1/0 14:57	0-0,1/0 09:02	0-0,3/1 13:50	1-2(W),2/2 20:00	1-0,2/1 14:50	0-1,3/2 20:44
Apr 12	Vs ARI	0-0,0/-1 07:59	0-0,0/1 17:52	MIN	0-0,0/0 14:13	0-1,1/2 21:15	0-0,2/0 12:47	2-0(W),7/2 21:34
Apr 14	@ STL	MIN	INJ	MIN	0-0,1/0 15:45	0-0,0/0 21:54	0-0,2/0 14:07	1-1,2/1 21:43
Apr 22	@ STL	MIN	INJ	MIN	0-0,4/0 14:08	0-2,2/2 18:44	2-0(W),3/1 17:17	INJ
Apr 24	@ STL	MIN	INJ	MIN	0-0,5/-2 14:54	1-0,2/-2 20:03	0-2,2/-2 20:23	INJ
Apr 26	@ STL	MIN	INJ	MIN	0-0,2/0 15:26	0-1,2/-3 21:38	0-1,1/-3 20:46	INJ
Apr 28	@ VGK	MIN	INJ	MIN	0-0,3/-2 18:35	0-0,3/0 23:25	0-0,3/-2 21:04	INJ
Apr 30	Vs SJS	MIN	0-1,3/0 16:33	MIN	0-0,1/0 14:29	1-1(W),3/1 17:59	0-0,0/0 14:47	1-2,4/1 18:04
May 1	Vs SJS	MIN	0-0,2/-1 16:27	0-0,1/0 09:47	0-0,1/-1 14:38	0-0,8/0 22:22	1-0,3/1 12:19	1-1(W),6/2 22:57
May 3	@ SJS	MIN	0-0,1/1 17:30	MIN	1-0,2/1 15:40	1-1,2/0 23:04	1-1(W),1/0 14:25	1-1,3/0 23:30
May 5	@ SJS	MIN	0-0,2/1 16:38	MIN	0-1,3/1 16:27	0-0,6/-2 20:39	1-0,1/1 14:56	0-0,1/-2 20:03
May 7	@ LAK	MIN	0-0,4/0 16:44	MIN	0-0,3/-1 17:24	0-0,4/1 19:27	0-2,1/1 14:09	1-0,7/1 20:37
May 8	@ LAK	MIN	0-0,1/-1 20:39	MIN	0-0,4/0 18:06	0-0,3/0 17:35	0-2,2/1 16:51	0-1,2/-1 18:09
May 10	@ VGK	MIN	0-0,0/0 11:24	MIN	0-1,3/0 14:52	0-0,1/0 21:43	1-0,3/0 14:52	0-0,1/0 21:07
May 12	Vs LAK	MIN	1-0(W),7/0 16:46	MIN	0-0,2/1 14:31	1-1,4/2 16:37	0-1,3/0 16:52	0-3,3/2 14:57
May 13	Vs LAK	MIN	1-0,5/0 18:04	MIN	0-1,1/0 16:15	0-1,3/1 16:37	1-1,6/2 17:52	0-2,3/3 16:35

2020	)-21 COLO	RADO AVALANCHE		Skaters: Goa	ıls-Assists (GW or GT, SI	hots / (+/-), TOI	Goalies: GA/Shots, Decision, Minutes Played
Date	Орр.	WERNER #30	GRUBAUER #31	MISKA #32	JOHANSSON #35	FRANCOUZ #39	DUBNYK #40
Jan 13	Vs STL		4/32 L 60:00			DND	
Jan 15	Vs STL		0/21 W 58:59	2112		DND	
Jan 19	@ LAK		2/25 W 59:59	DND		INJ	
Jan 21 Jan 22	@ Lak @ Ana		DND 2/38 W 61:26	3/26 L 58:05 DND		INJ INJ	
Jan 24	@ ANA		2/14 L 58:41	DND		INJ	
Jan 26	Vs SJS		3/30 W 59:59	DND		INJ	
Jan 28	Vs SJS		0/21 W 59:52	DND		INJ	
Jan 30	@ MIN		1/20 W 60:00	DND		INJ	
Jan 31	@ MIN		DND	4/33 0 60:06		INJ	
Feb 2	Vs MIN		1/28 W 59:34	DND		INJ	
Feb 14	@ VGK	DND	1/24 L 58:27	INJ		INJ	
Feb 16	@ VGK	DND	2/29 W 60:00	INJ		INJ	
Feb 20	Vs VGK	DND	2/29 W 60:00	MIN		INJ	
Feb 22	Vs VGK	DND	3/28 L 60:00	MIN		INJ	
Feb 24	Vs MIN	DND	5/24 L 58:52	MIN		INJ	
Feb 26	@ ARI	MIN	DND	2/18 W 59:53		INJ	
Feb 27 Mar 1	@ ARI @ SJS	MIN MIN	2/25 W 59:44 5/26 L 59:01	DND DND		INJ INJ	
Mar 3	@ SJS	MIN	0/26 W 60:00	DND		INJ	
Mar 5	Vs ANA	MIN	2/28 W 62:45	DND		INJ	
Mar 6	Vs ANA	MIN	DND	5/27 0 61:44		INJ	
Mar 8	Vs ARI	MIN	3/14 L 58:40	DND		INJ	
Mar 10	Vs ARI	MIN	1/14 W 64:09	DND		INJ	
Mar 12	Vs LAK	MIN	0/18 W 60:00	DND		INJ	
Mar 14	Vs LAK	MIN	1/28 W 60:00	DND		INJ	
Mar 16	Vs ANA	MIN	0/15 W 40:00	4/7 20:00		INJ	
Mar 18	Vs MIN	MIN	1/20 W 59:58	DND		INJ	
Mar 20	Vs MIN	DND	0/31 W 60:00	MIN		INJ	
Mar 22	@ ARI	MIN	1/25 W 60:00	MIN	DND	INJ	
Mar 23	@ ARI	MIN	DND	MIN	4/32 0 64:26	INJ	
Mar 25 Mar 27	Vs VGK Vs VGK	MIN MIN	1/19 W 60:00 3/34 O 61:56	MIN	DND DND	INJ INJ	
Mar 29	Vs ANA	MIN	2/15 W 59:52	MIN MIN	DND	INJ	
Mar 31	Vs ARI	MIN	3/31 W 59:45	MIN	DND	INJ	
Apr 2	Vs STL	MIN	DND	MIN	2/27 W 60:00	INJ	
Apr 3	Vs STL	MIN	1/28 W 60:00	MIN	DND	INJ	
Apr 5	@ MIN	MIN	4/25 W 60:00	MIN	DND	INJ	
Apr 7	@ MIN	MIN	7/18 L 47:14	MIN	1/1 12:42	INJ	
Apr 9	@ ANA	MIN	DND	MIN	0/28 W 60:00	INJ	
Apr 11	@ ANA	MIN	DNP	MIN	1/25 W 59:56	INJ	DND
Apr 12	Vs ARI	MIN	2/37 W 60:00	MIN	MIN	INJ	DND
Apr 14	@ STL	MIN	INJ	MIN	DND	INJ	3/34 W 59:30
Apr 22	@ STL	MIN	INJ	MIN	DND	INJ	2/27 W 60:00
Apr 24	@ STL	MIN	INJ	MIN	DND	INJ	4/29 L 58:10
Apr 26	@ STL	MIN	INJ	MIN	4/20 L 60:00	INJ	DND
Apr 28	@ VGK	MIN	INJ	MIN	DND	INJ	4/25 L 56:58
Apr 30 May 1	Vs SJS Vs SJS	MIN MIN	0/21 W 60:00 DND	MIN MIN	MIN MIN	INJ INJ	DND 3/25 W 60:00
May 3	@ SJS	MIN	4/27 W 60:28	MIN	DND	INJ	INJ
May 5	@ SJS	MIN	3/33 L 57:34	MIN	DND	INJ	INJ
May 7	@ LAK	MIN	2/17 W 59:57	MIN	DND	INJ	INJ
May 8	@ LAK	MIN	DND	MIN	2/18 W 59:53	INJ	INJ
May 10	@ VGK	MIN	1/37 W 60:00	MIN	DND	INJ	INJ
May 12	Vs LAK	MIN	0/18 W 60:00	MIN	DND	INJ	INJ
May 13	Vs LAK	MIN	DND	MIN	1/22 W 60:00	INJ	INJ

## **TRANSACTIONS**

Jan. 8	_	Josh Anderson contract terminated
Jan. 10	-	Kyle Burroughs, Sheldon Dries, Nick Henry, Jacob MacDonald, Jayson Megna, Dan Renouf, Miikka Salomaki, T.J. Tynan, Mike Vecchione, Adam Werner reassigned to Colorado Eagles (AHL)
Jan. 12	_	Shane Bowers, Dennis Gilbert, Martin Kaut, Logan O'Connor, Hunter Miska, Kiefer Sherwood assigned to Taxi Squad.
Jan. 16	-	Shane Bowers, Logan O'Connor reassigned to Colorado Eagles (AHL) from Taxi SquadBowen Byram assigned to Taxi Squad from EaglesConor Timmins assigned to Taxi Squad from Avalanche.
Jan. 18	_	Hunter Miska assigned to Avalanche from Taxi SquadAdam Werner assigned to Taxi Squad from Colorado Eagles (AHL).
Jan. 19	-	Conor Timmins assigned to Avalanche from Taxi SquadGreg Pateryn acquired from the Minnesota Wild for lan Cole Dennis Gilbert assigned to Avalanche from Taxi SquadDennis Gilbert assigned to Taxi Squad from the Avalanche.
Jan. 21	_	Peyton Jones signed to one-year contractBowen Byram assigned to Avalanche from Taxi SquaConor Timmins assigned to Taxi Squad from Avalanche.
Jan. 22	_	Martin Kaut assigned to Avalanche from Taxi SquadMartin Kaut assigned to Taxi Squad from Avalanche.
Jan. 24	_	Conor Timmins assigned to Avalanche from Taxi SquadDennis Gilbert assigned to Colorado Eagles (AHL) from Taxi SquadBowen Byram and Conor Timmins assigned to Taxi Squad from Avalanche.
Jan. 25	_	Greg Pateryn placed on waivers
Jan. 26	_	Greg Pateryn cleared waivers and is assigned to Taxi SquadBowen Byram assigned to Avalanche from Taxi SquadKiefer Sherwood assigned to Avalanche from Taxi Squad.
Jan. 27	_	Logan O'Connor assigned to Taxi Squad from Colorado Eagles (AHL)Martin Kaut assigned from Taxi Squad to the Colorado Eagles (AHL)Pavel Francouz placed on Injured Reserve.
Jan. 29	_	Matt Calvert placed on Injured Reserve (retroactive to Jan. 24) Logan O'Connor to Avalanche from Taxi Squad Shane Bowers, Sheldon Dries, Jacob MacDonald to Taxi Squad from Colorado Eagles (AHL).
Jan. 30	_	Conor Timmins assigned to Avalanche from Taxi Squad.
Jan. 31	_	Jacob MacDonald assigned to Avalanche from Taxi SquadKiefer Sherwood assigned to Taxi Squad from Avalanche.
Feb. 1	_	Shane Bowers, Adam Werner to Avalanche from Taxi SquadJacob MacDonald, Hunter Miska to Taxi Squad from Avalanche.
Feb. 2	_	Jacob MacDonald, Hunter Miska assigned to Avalanche from Taxi SquadShane Bowers, Adam Werner assigned to Taxi Squad from AvalancheSheldon Dries, Kiefer Sherwood assigned to Avalanche from Taxi SquadDevon Toews placed on Injured Reserve (retroactive Jan. 28)Shane Bowers assigned to Colorado Eagles (AHL) from Taxi SquadSheldon Dries, Jacob MacDonald, Kiefer Sherwood to Taxi Squad from Avalanche.
Feb. 11	_	Greg Pateryn reassigned to the Colorado Eagles (AHL) from the Taxi Squad.
Feb. 12	_	Jayson Megna reassigned to the Avalanche from the Colorado Eagles (AHL)Sheldon Dries, Jacob MacDonald assigned to the Avalanche from the Taxi SquadKyle Burroughs, Dennis Gilbert, Dan Renouf, Miikka Salomaki, T.J. Tynan reassigned to the Taxi Squad from the Eagles (AHL)Erik Johnson placed on Injured ReserveDevon Toews activated from Injured Reserve.
Feb. 14	-	Dennis Gilbert, Adam Werner recalled from Taxi SquadDennis Gilbert assigned to Taxi Squad from the Avalanche.
Feb. 15	_	Dan Renouf assigned to the Avalanche from the Taxi SquadPeyton Jones recalled to the Taxi Squad from the Eagles (AHL).
Feb. 16	-	Dan Renouf assigned to the Taxi Squad from the AvalancheDennis Gilbert assigned to the Avalanche from the Taxi Squad.
Feb. 17	-	Hunter Miska reassigned to the Colorado Eagles (AHL) from the AvalancheSheldon Dries, Jacob MacDonald assigned to the Taxi Squad from the AvalancheMiikka Salomaki reassigned to the Colorado Eagles (AHL) from the Taxi Squad.

## TRANSACTIONS (continued)

Feb. 18	-	Jayson Megna assigned to the Taxi Squad from the AvalancheKiefer Sherwood, TJ Tynan assigned to the Colorado Eagles (AHL) from the Taxi SquadMatt Calvert activated off IR.
Feb. 20	-	Logan O'Connor assigned to Taxi Squad from the AvalancheKyle Burroughs reassigned to the Colorado Eagles (AHL) from the Taxi SquadSamuel Girard activated from COVID list.
Feb. 22	-	Hunter Miska assigned to Taxi Squad from the Colorado Eagles (AHL)Peyton Jones reassigned to the Colorado Eagles (AHL) from the Taxi Squad.
Feb. 24	-	Peyton Jones assigned to Taxi Squad from the Colorado Eagles (AHL)Jayson Megna, Hunter Miska reassigned to the Colorado Eagles (AHL) from the Taxi SquadLogan O'Connor assigned to the Avalanche from the Taxi Squad.
Feb. 25	_	Hunter Miska recalled to the Avalanche from the Colorado Eagles (AHL)Logan O'Connor, Conor Timmins, Adam Werner assigned to the Taxi Squad from the AvalancheJacob MacDonald, Kiefer Sherwood recalled to the Taxi Squad from the Colorado Eagles (AHL)Peyton Jones reassigned to the Colorado Eagles (AHL) from the Taxi Squad.
Feb. 27	-	Logan O'Connor, Dan Renouf recalled to the Avalanche from the Taxi SquadLogan O'Connor, Dan Renouf assigned to the Taxi Squad from the Avalanche.
Mar. 1	-	Logan O'Connor, Dan Renouf, Conor Timmins recalled to the Avalanche from the Taxi SquadLogan O'Connor, Conor Timmins assigned to the Taxi Squad from the Avalanche.
Mar. 3	-	Logan O'Connor, Conor Timmins assigned to the Avalanche from the Taxi SquadLogan O'Connor, Dan Renouf, Conor Timmins assigned to the Taxi Squad from the Avalanche.
Mar. 4	_	Sheldon Dries assigned to the Colorado Eagles (AHL) from the Taxi Squad
Mar. 5	-	Adam Werner reassigned to the Colorado Eagles (AHL) from the Taxi SquadPeyton Jones assigned to the Taxi Squad from the Colorado Eagles (AHL)Logan O'Connor, Dan Renouf, Conor Timmins assigned to the Avalanche from the Taxi Squad Kiefer Sherwood assigned to the Avalanche from the Taxi SquadLogan O'Connor, Dan Renouf, Kiefer Sherwood assigned to the Taxi Squad from the AvalancheCale Makar placed on Injured Reserve (retroactive to Feb. 26).
Mar. 6	_	Travis Barron, Nick Henry added to the Taxi Squad from the Colorado Eagles (AHL)Logan O'Connor, Dan Renouf, Kiefer Sherwood assigned to the Avalanche from the Taxi SquadJayson Megna recalled to the Avalanche from the Colorado Eagles (AHL)Bowen Byram placed on Injured Reserve (retroactive to Feb. 27)Erik Johnson placed on Long Term InjuryJayson Megna, Logan O'Connor, Kiefer Sherwood assigned to the Taxi Squad from the Avalanche.
Mar. 7	_	Travis Barron, Nick Henry assigned from the Taxi Squad to the Colorado Eagles (AHL).
Mar. 8	-	Jayson Megna, Logan O'Connor assigned to the Avalanche from the Taxi SquadGreg Pateryn assigned to the Avalanche from the Colorado Eagles (AHL)Ty Lewis assigned to the Taxi Squad from the Colorado Eagles (AHL)Jayson Megna, Logan O'Connor, Greg Pateryn assigned to the Taxi Squad from the AvalancheTy Lewis reassigned to the Colorado Eagles (AHL) from the Taxi Squad.
Mar. 10	-	Logan O'Connor, Greg Pateryn assigned to the Avalanche from the Taxi SquadKyle Burroughs assigned to the Taxi Squad from the Colorado Eagles (AHL)Logan O'Connor, Greg Pateryn assigned to the Taxi Squad from the Avalanche.
Mar. 12	-	Logan O'Connor, Greg Pateryn assigned to the Avalanche from the Taxi SquadLogan O'Connor, Greg Pateryn assigned to the Taxi Squad from the Avalanche.
Mar. 14	-	Logan O'Connor, Greg Pateryn assigned to the Avalanche from the Taxi SquadLogan O'Connor, Greg Pateryn assigned to the Taxi Squad from the Avalanche.
Mar. 15	_	Dennis Gilbert activated from Injured Reserve and reassigned to the Colorado Eagles (AHL).
Mar. 16	-	Logan O'Connor, Greg Pateryn recalled to the Avalanche from the Taxi SquadLogan O'Connor, Greg Pateryn assigned to the Taxi Squad from the Avalanche.
Mar. 17	-	Dan Renouf placed on waivers.

## TRANSACTIONS (continued)

Mar. 18	-	Dan Renouf cleared waivers and reassigned to the Taxi SquadLogan O'Connor assigned to the Avalanche from the Taxi SquadLogan O'Connor assigned to the Taxi Squad from the AvalancheAdam Werner recalled to the Avalanche from the Colorado Eagles (AHL)Hunter Miska reassigned to the Colorado Eagles (AHL) from the AvalancheKyle Burroughs reassigned to the Colorado Eagles (AHL) from the Taxi Squad
Mar. 20	-	Jonas Johansson acquired from the Buffalo Sabres in exchange for a sixth-round selection in the 2021 NHL DraftJohansson assigned to the Colorado Eagles (AHL).
Mar. 21	-	Jonas Johansson recalled by the Avalanche from the Colorado Eagles (AHL)Adam Werner assigned to the Taxi Squad from the Colorado Eagles (AHL)Peyton Jones assigned to the Colorado Eagles (AHL) from the Taxi Squad.
Mar. 23	-	Logan O'Connor, Dan Renouf recalled to the Avalanche from the Taxi SquadConor Timmins assigned to the Taxi Squad from the Avalanche Jayson Megna, Kiefer Sherwood reassigned to the Colorado Eagles (AHL) from the Taxi SquadLogan O'Connor, Dan Renouf assigned to the Taxi Squad from the Avalanche.
Mar. 24	_	Conor Timmins reassigned to the Colorado Eagles (AHL) from the Taxi Squad.
Mar. 25	-	Sheldon Dries, T.J. Tynan recalled to the Taxi Squad from the Colorado Eagles (AHL)Logan O'Connor assigned to the Avalanche from the Taxi SquadLogan O'Connor assigned to the Taxi Squad from the Avalanche.
Mar. 27	-	Logan O'Connor, Dan Renouf assigned to the Avalanche from the Taxi SquadLogan O'Connor, Dan Renouf assigned to the Taxi Squad from the Avalanche.
Mar. 29	-	Logan O'Connor, Dan Renouf assigned to the Avalanche from the Taxi SquadLogan O'Connor, Dan Renouf assigned to the Taxi Squad from the Avalanche.
Mar. 30	_	Keaton Middleton signed to a two-year entry-level contractLiam O'Brien signed to a one-year contract and placed on waivers
Mar. 31	-	Greg Pateryn reassigned to the Colorado Eagles (AHL) from the Taxi SquadKeaton Middleton recalled to the Taxi Squad from the Colorado Eagles (AHL)Liam O'Brien cleared waivers and assigned to the Taxi Squad from the AvalancheLogan O'Connor assigned to the Avalanche from the Taxi SquadAlex Newhook signed to a three-year, entry-level contractGreg Pateryn assigned to the Taxi Squad from the Avalanche.
Apr. 2	-	Logan O'Connor placed on Injured Reserve (retroactive to March 31)Kiefer Sherwood recalled to the Avalanche from the Colorado Eagles (AHL)Liam O'Brien, Dan Renouf assigned to the Avalanche from the Taxi Squad Dan Renouf, Kiefer Sherwood assigned to the Taxi Squad from the Avalanche.
Apr. 3	-	Dan Renouf assigned to the Avalanche from the Taxi SquadSampo Ranta signed to a three-year, entry-level contractLiam O'Brien, Dan Renouf assigned to the Taxi Squad from the Avalanche.
Apr. 4	_	Sheldon Dries, Dan Renouf, T.J. Tynan, Adam Werner reassigned to the Colorado Eagles (AHL) from the Taxi SquadKyle Burroughs, Peyton Jones, Jayson Megna, Greg Pateryn recalled to the Taxi Squad from the Colorado Eagles (AHL)Kiefer Sherwood reassigned to the Colorado Eagles (AHL) from the Avalanche.
Apr. 5	-	Kyle Burroughs, Liam O'Brien assigned to the Avalanche from the Taxi SquadNate Clurman signed to a two-year, entry-level contractKyle Burroughs, Liam O'Brien assigned to the Taxi Squad from the Avalanche.
Apr. 7	-	Kyle Burroughs, Liam O'Brien assigned to the Avalanche from the Taxi SquadKyle Burroughs, Liam O'Brien assigned to the Taxi Squad from the Avalanche.
Apr. 9	-	Kyle Burroughs, Keaton Middleton, Liam O'Brien assigned to the Avalanche from the Taxi SquadPatrik Nemeth acquired from the Detroit Red Wings in exchange for a fourth-round pick in the 2022 NHL DraftKeaton Middleton, Liam O'Brien assigned to the Taxi Squad from the Avalanche.
Apr. 10	-	Kyle Burroughs assigned to the Taxi Squad from the AvalancheDevan Dubnyk acquired from the San Jose Sharks in exchange for Greg Pateryn and a fifth-round selection in the 2021 NHL Draft.
Apr. 11	-	Matt Calvert placed on Injured Reserve (retroactive to March 23)Kyle Burroughs, Keaton Middleton, Liam O'Brien assigned to the Avalanche from the Taxi SquadKyle Burroughs, Jonas Johansson, Keaton Middleton assigned to the Taxi Squad from the Avalanche.

# TRANSACTIONS (continued)

Apr. 12	-	Peyton Jones reassigned to the Utah Grizzlies (ECHL) from the Taxi SquadCarl Soderberg acquired from the
		Chicago Blackhawks in exchange for Ryder Rolston and Josh DickinsonKeaton Middleton assigned to the Avalanche from the Taxi SquadKiefer Sherwood recalled to the Taxi Squad from the Colorado Eagles (AHL) Keaton Middleton reassigned to the Colorado Eagles (AHL) from the Avalanche.
Apr. 13	_	Dan Renouf, Conor Timmins recalled to the Taxi Squad from the Colorado Eagles (AHL).
Apr. 14	-	Jonas Johansson assigned to the Avalanche from the Taxi SquadDan Renouf, Conor Timmins assigned to the Avalanche from the Taxi SquadDan Renouf assigned to the Taxi Squad from the AvalancheJonas Johansson, Conor Timmins assigned to the Taxi Squad from the Avalanche.
Apr. 21	-	Jonas Johansson, Kiefer Sherwood, Conor Timmins assigned to the Avalanche from the Taxi SquadMartin Kaut, Keaton Middleton, Miikka Salomaki, Adam Werner recalled to the Taxi Squad from the Colorado Eagles (AHL) Jayson Megna reassigned to the Colorado Eagles (AHL) from the Taxi Squad.
Apr. 22	_	Martin Kaut assigned to the Avalanche from the Taxi SquadKiefer Sherwood assigned to the Taxi Squad from the Avalanche.
Apr. 26	-	Kiefer Sherwood, Miikka Salomaki assigned to the Avalanche from the Taxi SquadMiikka Salomaki assigned to the Taxi SquadKiefer Sherwood assigned to the Taxi Squad.
Apr. 27	_	Justin Barron signed to a three-year, entry-level contract.
Apr. 28	_	Kiefer Sherwood assigned to the Avalanche from the Taxi SquadMartin Kaut assigned to Taxi Squad from Avalanche.
Apr. 29	-	Jonas Johansson assigned to the Taxi Squad from the AvalancheMartin Kaut, Keaton Middleton, Dan Renouf, Miikka Salomaki, Adam Werner reassigned to the Colorado Eagles (AHL) from the Taxi SquadNick Henry, Mike Vecchione recalled to the Taxi Squad from the Colorado Eagles (AHL)Bowen Byram taken off Non-Roster and placed on Injured Reserve.
May 1	_	Jonas Johansson reassigned to the Colorado Eagles (AHL) from Taxi SquadHunter Miska, Adam Werner recalled to the Taxi Squad from the Colorado Eagles (AHL)Dan Renouf recalled to the Avalanche from the Colorado Eagles (AHL)Kyle Burroughs assigned to the Avalanche from the Taxi SquadDan Renouf assigned to the Taxi Squad from the Avalanche.
May 2	-	Dennis Gilbert, Jonas Johansson, Jayson Megna, Alex Newhook recalled to the Taxi Squad from the Colorado Eagles (AHL)Nick Henry, Hunter Miska, Mike Vecchione, Adam Werner reassigned to the Colorado Eagles (AHL) from the Taxi Squad.
May 3	-	Jonas Johansson, Dan Renouf assigned to the Avalanche from the Taxi SquadKyle Burroughs assigned to Taxi Squad from Avalanche.
May 4	_	Hunter Miska recalled to the Taxi Squad from the Colorado Eagles (AHL).
May 5	-	Dan Renouf assigned to the Taxi Squad from the AvalancheAlex Newhook assigned to the Avalanche from the Taxi Squad.
May 7	_	Kyle Burroughs reassigned to the Colorado Eagles (AHL) from the Taxi Squad.
May 8	-	Jayson Megna assigned to the Avalanche from the Taxi SquadT.J. Tynan recalled to the Taxi Squad from the Colorado Eagles (AHL)
May 9	_	T.J. Tynan recalled to the Taxi Squad from the Colorado Eagles (AHL)
May 14	-	Kyle Burroughs, Hunter Miska, T.J. Tynan assigned to the Eagles (AHL) from the Taxi SquadDan Renouf, Dennis Gilbert assigned to the Avalanche from the Taxi Squad

## **2020-21 AVALANCHE SEASON INJURIES**

#### 2020-21 COLORADO AVALANCHE

Player	Games	Nature and dates
Pierre-Edouard Bellemare	3	lower body (Jan. 30 – Feb. 2)
Andre Burakovsky	3	upper body (Jan. 19-22)
Bowen Byram	34	Bowen Byram – upper body (9 games, March 1-16); lower body (1 game, March 23); upper body/ COVID protocol related absence (24 games, March 27–May 13)
Matt Calvert	38	Matt Calvert – upper body (7, Jan. 26–Feb. 16); upper body (6, Feb. 26–March 6); upper body (25 games, March 25–May 13)
J.T. Compher	6	upper body (March 6-16)
Joonas Donskoi	5	illness/COVID protocol related absence (April 14-28)
Devan Dubnyk	7	COVID protocol related absence (May 3-13)
Pavel Francouz	54	Pavel Francouz – lower body (Jan. 19 – May 13)
Dennis Gilbert	13	Dennis Gilbert – upper body (Feb. 20 – March 14)
Samuel Girard	8	COVID protocol related absence (2 games, Feb. 14-16); lower body (6 games, May 1-10)
Ryan Graves	1	upper body (May 1)
Philipp Grubauer	5	COVID protocol related absence (April 14-28)
Erik Johnson	49	COVID protocol related absence (2 games, Jan. 13-15); upper body (47 games, Jan. 31 - May 13)
Tyson Jost	2	COVID protocol related absence (Feb. 14-16)
Gabriel Landeskog	2	COVID protocol related absence (Feb. 14-16)
Cale Makar	12	upper body (2 games, Feb. 14-16); upper body (10 games, Feb. 27-March 16)
Jacob MacDonald	7	lower body (April 22 – May 3)
Nathan MacKinnon	8	lower body (1 game, Feb. 2); upper body (3 games, March 5-8); lower body (2 games, May 7-8) lower body (2 games, May 12-13)
Hunter Miska	2	COVID protocol related absence (Feb. 14-16)
Patrik Nemeth	3	upper body (April 11-14)
Valeri Nichushkin	1	upper body (April 2)
Logan O'Connor	21	lower body (April 2 – May 13)
Mikko Rantanen	4	COVID protocol related absence (April 22-28)
Brandon Saad	11	lower body (April 26 – May 13)
Kiefer Sherwood	2	COVID protocol related absence (Feb. 14-16)
Carl Soderberg	1	lower body (May 8)
Conor Timmins	8	upper body (March 8-22)
Devon Toews	3	lower body (Jan. 30 – Feb. 4)
Total	313	

# **AVALANCHE COACH'S CHALLENGES (3W, 1L)**

W	March 25 vs. VEGAS	_	call overturned to no goal, Vegas player was offsides
W	April 12 vs. ARIZONA	_	call overturned to no goal, goalie interference on Arizona
W	April 30 vs. SAN JOSE	_	call overturned to no goal, Sharks player was offsides
L	May 1 vs. SAN JOSE	_	call on the ice stands, no goalie interference (Colorado assessed minor penalty)

### 2020-21 TEAM HIGHS AND LOWS

Category	No.	Date
GOALS - GAME	9	March 31 vs. Arizona
GOALS - PERIOD	5 (2x)	May 13 vs. Los Angeles (2nd)
		March 31 vs. Arizona (1st)
GOALS AGAINST - GAME	8	April 7 at Minnesota
GOALS AGAINST - PERIOD	4 (2x)	March 16 vs. Anaheim (1st)
		March 1 at San Jose (3rd)
FEWEST GOALS - GAME	0 (2x)	Feb. 22 vs. Vegas
		Feb. 14 at Vegas
FEWEST GOALS AGAINST - GAME	0 (8x)	last: April 30 vs. San Jose
MOST COMBINED GOALS - GAME	12 (2x)	March 31 vs. Arizona (9-3)
	. ,	March 16 vs. Anaheim (8-4)
POWER PLAY GOALS - GAME	5	Jan. 15 vs. St. Louis *tied franchise record
POWER PLAY GOALS AGAINST - GAME	4	April 7 at Minnesota
POWER PLAY GOALS - PERIOD	3	Jan. 15 vs. St. Louis (3rd) *tied franchise record
MOST POWER-PLAY CHANCES, GAME	7 (3x)	April 7 at Minnesota
	(- )	Jan. 30 at Minnesota
		Jan. 15 vs. St. Louis
FEWEST POWER-PLAY CHANCES, GAME	1 (3x)	March 14 vs. Los Angeles
	. (5.7)	Feb. 22 vs. Vegas
		Feb. 14 at Vegas
SHORT-HANDED GOALS - GAME	1	Jan. 26 vs. San Jose
SHORT-HANDED GOALS AGAINST - GAME	1 (3x)	May 1 vs. San Jose
OHOTH THINDED GOVED HAVINGT GAMME	1 (0/1)	March 16 vs. Anaheim
		Feb. 24 vs. Minnesota
MOST PENALTY KILLS	5 (3x)	March 14 vs. Los Angeles
MOOT LIVILLI NEED	0 (0/1)	Jan. 26 vs. San Jose
		Jan. 22 at Anaheim
CONSECUTIVE PENALTY KILLS	24	Jan. 22 – Feb. 2
SHOTS - GAME	55	March 18 vs. Minnesota
SHOTS AGAINST - GAME	38	Jan. 22 at Anaheim
HIGHEST SHOT DIFFERENTIAL — GAME	+35	March 18 vs. Minnesota
SHOTS - PERIOD	<del>+</del> 55	March 18 vs. Minnesota (1st)
SHOTS AGAINST - PERIOD	18	Jan. 22 at Anaheim (1st)
HIGHEST SHOT DIFFERENTIAL — PERIOD	+20	March 29 vs. Anaheim (2nd, 22-2)
FEWEST SHOTS - GAME	20	April 12 vs. Arizona
FEWEST SHOTS - GAME	14 (2x)	March 10 vs. Arizona
TEWEST SHOTS AGAINST - GAIVIE	14 (21)	March 8 vs. Arizona
FEWEST SHOTS - PERIOD (not including OT)	2	May 3 at San Jose (2nd)
	1	Jan. 24 at Anaheim (3rd)
FEWEST SHOTS AGAINST - PERIOD (not including OT) PENALTY MINUTES - GAME		April 11 at Anaheim
PENALTY MINUTES - GAME PENALTY MINUTES BY OPPONENT - GAME	25	March 29 vs. Anaheim
	31	
COMBINED PENALTY MINUTES - GAME	54	April 11 at Anaheim (25-29)
FEWEST PENALTY MINUTES - GAME	2 (3x)	May 7 at Los Angeles
		May 3 at San Jose
		March 25 vs. Vegas

FEWEST PENALTY MINUTES AGAINST - GAME	2 (2x)	March 14 vs. Los Angeles
FEWEST COMBINED PENALTY MINUTES - GAME	8 (2x)	Feb. 14 at Vegas May 3 at San Jose (2-6)
TEWEOT COMBINED I ENALTI MINOTEC CAMIL	0 (2)/	Feb. 14 at Vegas (2-6)
MOST HITS - GAME	49	May 10 at Vegas
MOST BLOCKED SHOTS - GAME	27	April 22 at St. Louis
MOST TAKEAWAYS - GAME	16	Jan. 15 vs. St. Louis
MOST FACEOFF WINS - GAME	39	Feb. 20 vs. Vegas in Lake Tahoe
BEST FACEOFF WIN PERCENTAGE - GAME	63%	March 27 vs. Vegas (34-20)

WINNING / LOSING STREAKS		
Category	No.	Date
LONGEST WINNING STREAK	7 games	March 10-22
HOME WINNING STREAK	9 games	March 29 – May 13
ROAD WINNING STREAK	4 games	April 9-22
LONGEST WITHOUT REGULATION LOSS	15 games	March 10 – April 5 (13-0-2)
LONGEST LOSING STREAK (regulation)	3 games	April 24-28
LONGEST WINLESS STREAK	3 games	April 24-28 (0-3-0)
HOME LOSING STREAK (regulation)	2 games	Feb. 22-24
ROAD LOSING STREAK (regulation)	3 games	April 24-28
CONSECUTIVE HOME GAMES WITH A POINT	17 games	March 10 - May 13 (16-0-1) *tied franchise record
CONSECUTIVE ROAD GAMES WITH A POINT	4 games (2x)	April 9-22 (4-0-0)
		March 3 – April 5 (3-0-1)
HOME WINLESS STREAK	2 games (2x)	March 6-8 (0-2-0)
		Feb. 22-24 (0-2-0)
ROAD WINLESS STREAK	3 games	April 24-28 (0-3-0)
LARGEST MARGIN OF VICTORY	8 goals	Jan. 15 vs. St. Louis (8-0)
LARGEST MARGIN OF DEFEAT	5 goals	April 7 at Minnesota (3-8)
LARGEST COMEBACK WIN	2 goals (3x)	May 3 at San Jose (trailed 1-3 and 2-4, won 5-4 OT)
		March 16 vs. Anaheim (trailed 2-4, won 8-4)
		March 5 vs. Anaheim (trailed 0-2, won 3-2 in OT)
LARGEST LEAD BLOWN, DEFEAT	2 goals (6x)	May 5 at San Jose (led 2-0, lost 3-2)
		April 24 at St. Louis (led 2-0, lost 5-3)
		March 23 at Arizona (led 4-2. Lost 5-4 in shootout)
		March 6 vs. Anaheim (led 4-2, lost 5-4 in OT)
		March 1 at San Jose (led 2-0, lost 6-2)
		Jan. 21 at Los Angeles (led 2-0, lost 4-2)
LONGEST SHOOTOUT	3 rounds (5 shooters)	March 23 at Arizona

INDIVIDUAL HIGHS		
Category	No.	Date
GOALS - GAME	3 (2x)	J.T. Compher, May 12 vs. Los Angeles
		Joonas Donskoi, March 31 vs. Arizona
ASSISTS - GAME	3 (8x)	Mikko Rantanen, May 12 vs. Los Angeles

POINTS - GAME	4 (5x)	Joonas Donskoi, March 31 vs. Arizona
		Mikko Rantanen, March 18 vs. Minnesota
		Nazem Kadri, March 16 vs. Anaheim
		Landeskog & Rantanen, March 3 at San Jose
POINTS BY A DEFENSEMAN - GAME	3 (5x)	Cale Makar, April 24 at St. Louis
		Cale Makar, March 29 vs. Anaheim
		Devon Toews, March 16 vs. Anaheim
		Cale Makar, Jan. 26 vs. San Jose
		Cale Makar, Jan. 15 vs. St. Louis
SHOTS - GAME	10 (2x)	Nathan MacKinnon, March 10 vs. Arizona
		Nazem Kadri, Jan. 28 vs. San Jose
PENALTY MINUTES - GAME	17	Ryan Graves, May 13 vs. Los Angeles
BEST PLUS/MINUS RATIO - GAME	+4	Cale Makar, March 29 vs. Anaheim
MOST ICE TIME	29:48	Devon Toews, April 5 at Minnesota
BLOCKED SHOTS	6 (3x)	Devon Toews, Feb. 16 at Vegas
		Ryan Graves, Feb. 2 vs. Minnesota
		Devon Toews, Jan. 19 at Los Angeles
HITS	8	Kiefer Sherwood, April 28 at Vegas
FACEOFF WINS	18	Nazem Kadri, March 6 vs. Anaheim
FACEOFF PERCENTAGE (min 15 draws)	69% (2x)	Nazem Kadri, March 1 at San Jose
		Nazem Kadri, Feb. 2 vs. Minnesota (11-5)
POWER-PLAY GOALS - GAME	1 (47x)	last: Joonas Donskoi, May 12 vs. Los Angeles
SHORTHANDED GOALS — GAME	1	Valeri Nichushkin, Jan. 26 vs. San Jose
GOALS - PERIOD	3	Joonas Donskoi, March 31 vs. Arizona (1st)
POINTS - PERIOD	3 (4x)	Joonas Donskoi, March 31 vs. Arizona (1st)
		Landeskog & Rantanen, March 3 at San Jose
		Nazem Kadri, Jan. 28 vs. San Jose (3rd)

INDIVIDUAL HIGHS			
Category	No.	Date	
LONGEST POINT STREAK	15 games	Nathan MacKinnon, March 27 – April 28	_
LONGEST GOAL STREAK	6 games	Mikko Rantanen, Jan. 15-26	
LONGEST ASSIST STREAK	8 games	Nathan MacKinnon, April 5-24	

#### GOALTENDER HIGHS/LOWS, STREAKS Category No. **Date** SAVES - GAME 36 Philipp Grubauer, Jan. 22 at Anaheim Philipp Grubauer, Jan. 22 at Anaheim (1st) SAVES - PERIOD 18 LONGEST WINNING STREAK 8 games Philipp Grubauer, March 10-25 LONGEST STREAK W/O REGULATION LOSS Philipp Grubauer, March 10 – April 5 (12-0-1) 13 decisions CONSECUTIVE GAMES WITH AT LEAST ONE POINT 13 games Philipp Grubauer, March 10 – April 5 (12-0-1) Philipp Grubauer, March 10-14 LONGEST SHUTOUT STREAK 132:24 MOST CONSECUTIVE STARTS 6 games Philipp Grubauer, Feb. 2-24

#### **FASTEST GOALS**

Category	No.	Date
FASTEST GOAL TO START - GAME	1:01	Andre Burakovsky, March 16 vs. Anaheim
FASTEST GOAL AGAINST TO START - GAME	0:10	William Karlsson, April 28 at Vegas
FASTEST GOAL TO START - PERIOD	0:18	Nathan MacKinnon, April 5 at Minnesota (2nd)
FASTEST GOAL AGAINST TO START - PERIOD	0:10	William Karlsson, April 28 at Vegas (1st)
FASTEST TWO GOALS	0:24	Mikko Rantanen 6:03, Brandon Saad 6:27 (3rd),
		March 6 vs. Anaheim
FASTEST TWO GOALS AGAINST		0:38Joel Eriksson Ek 7:18, Kevin Fiala 7:56 (3rd), April 7
		at Minnesota
FASTEST TWO GOALS BY ONE PLAYER	1:27	Joonas Donskoi, March 31 vs. Arizona (6:04, 7:31 1st)
FASTEST TWO GOALS AGAINST BY ONE PLAYER	3:30	Tomas Hertl, May 5 at San Jose (19:47 of 2nd, 2:50 of 3rd)
FASTEST THREE GOALS	1:32	Joonas Donskoi 4:04, Andre Burakovsky 4:31,
		Pierre-Edouard Bellemare 5:36 (1st), March 31 vs.
		Arizona
FASTEST THREE GOALS AGAINST	3:32	Kevin Fiala 4:24, Joel Eriksson Ek 7:18, Kevin Fiala
		7:56 (3rd), April 7at Minnesota
FASTEST THREE GOALS BY ONE PLAYER	3:27	Joonas Donskoi, March 31 vs. Arizona (4:04, 6:04,
		7:31 of 1st)
FASTEST FOUR GOALS	2:00	Joonas Donskoi 4:04, Andre Burakovsky 4:31,
		Pierre-Edouard Bellemare 5:36, Joonas Donskoi 6:04
		(1st), March 31 vs. Arizona
FASTEST FIVE GOALS	3:27	Joonas Donskoi 4:04, Andre Burakovsky 4:31,
		Pierre-Edouard Bellemare 5:36, Joonas Donskoi 6:04,
		Joonas Donskoi 7:31 (1st), March 31 vs. Arizona
FASTEST OVERTIME GOAL	0:41	Andre Burakovsky, May 3 at San Jose
FASTEST OVERTIME GOAL - AGAINST	0:18	Jonas Brodin, Jan. 31 at Minnesota

### **MISCELLANEOUS**

#### HAT TRICKS

AVALANCHE (2): Joonas Donskoi, March 31 vs. Arizona; J.T. Compher, May 12 vs. Los Angeles

OPPONENT (1): Kevin Fiala, April 7 at Minnesota; Ryan O'Reilly, April 24 at St. Louis

#### **PENALTY SHOTS**

AVALANCHE (0-1): Nathan MacKinnon, Jan. 22 at Anaheim (unsuccessful vs. John Gibson)

OPPONENT (1-1): Derek Grant, March 16 vs. Anaheim (successful vs. Hunter Miska)

#### **EMPTY NET GOALS**

AVALANCHE (9): Pierre-Edouard Bellemare, Feb. 27 at Arizona; Nathan MacKinnon, March 12 vs. Los Angeles; Nathan MacKinnon, March 14 vs. Los Angeles; Pierre-Edouard Bellemare, March 16 vs. Anaheim; Joonas Donskoi, March 22 at Arizona; Mikko Rantanen, April 9 at Anaheim; Mikko Rantanen, April 12 vs. Arizona; Pierre-Edouard Bellemare, April 22 at St. Louis; Mikko Rantanen, April 30 vs. St. Louis

OPPONENT (6): Blake Lizotte, Jan. 21 at Los Angeles; Hampus Lindholm, Jan. 24 at Anaheim; Nico Sturm, Feb. 24 vs. Minnesota; Evander Kane, March 1 at San Jose; Ryan O'Reilly, April 24 at St. Louis; Jonathan Marchessault, April 28 at Vegas

#### **PULLED GOALIE GOALS (when trailing in 3rd period)**

AVALANCHE (0 times, Avs record is 0-0-0): None OPPONENT (3 times – Avs record is 3-0-0): Drake Caggiula, Feb. 26 at Arizona; Kevin Fiala, April 5 at Minnesota; Tomas Hertl, May 1 vs. San Jose (made game 4-3 Avs, Avs won 4-3)

#### **OVERTIME GOALS**

AVALANCHE (4): Gabriel Landeskog, Jan. 22 at Anaheim; Valeri Nichushkin, March 5 vs. Anaheim; Gabriel Landeskog, March 10 vs. Arizona; Andre Burakovsky, May 3 at San Jose

OPPONENT (3): Jonas Brodin, Jan. 31 at Minnesota; Ryan Getzlaf, March 6 vs. Anaheim; Max Pacioretty, March 27 vs. Vegas

### **2020-21 AVALANCHE MILESTONES**

#### **TEAM MILESTONES REACHED IN 2020-21**

Team – 1,000th regular-season win since moving to Denver (April 30 vs. San Jose)

Team – 1,500th regular-season victory in franchise history (May 7 at Los Angeles)

#### **INDIVIDUAL MILESTONES REACHED IN 2020-21**

Jared Bednar – 150th coaching victory (Jan. 28 vs. San Jose)

Pierre-Edouard Bellemare – 500th game (May 1 vs. San Jose)

Andre Burakovsky – 400th game (Feb. 26 at Arizona)

Andre Burakovsky – 200th point (Feb. 27 at Arizona)

Andre Burakovsky – 100th goal (May 10 at Vegas)

J.T. Compher – 100th point (March 31 vs. Arizona)

Joonas Donskoi – 100th assist (Feb. 27 at Arizona)

Samuel Girard – 100th point (March 6 vs. Anaheim)

Ryan Graves – 100th game (Jan. 22 at Anaheim)

Philipp Grubauer – 200th game (March 22 at Arizona)

Philipp Grubauer – 100th win (March 29 vs. Anaheim)

Nazem Kadri – 400th point (Jan. 31 at Minnesota)

Gabriel Landeskog – 200th goal (Jan. 15 vs. St. Louis)

Gabriel Landeskog – 500th point (April 11 at Anaheim)

Nathan MacKinnon – 500th point (Jan. 19 at Los Angeles)

Nathan MacKinnon – 200th goal (March 23 at Arizona)

Cale Makar – 100th game (May 12 vs. Los Angeles)

Valeri Nichushkin – 300th NHL game (Feb. 14 at Vegas)

Mikko Rantanen – 100th NHL goal (Jan. 15 vs. St. Louis)

Mikko Rantanen – 300th NHL game (March 1 at San Jose)

Mikko Rantanen – 300th NHL point (April 12 vs. Arizona)

Brandon Saad – 600th NHL game (Feb. 14 at Vegas)

### 2020-21 RECORD BY JERSEY



Burgundy: 15-2-1 (wore them twice on the road Jan. 30-31 in Minnesota)



White: 15-9-1



Blue: 6-1-0



Reverse Retro: 3-1-2

## **PLAYOFF RESULTS**

## HONDA WEST DIVISION FIRST ROUND (1) COLORADO AVALANCHE vs. (4) ST. LOUIS BLUES

SUMMA	RY:	WON	4 - 1	_0ST 0
-------	-----	-----	-------	--------

GAME	DATE	SITE	RESULT	ATT.	GOALTENDERS	<b>GW GOAL</b>
Game 1	Mon., May 17	ST. LOUIS	W, 4-1	7741	Grubauer/Binnington	MacKinnon
Game 2	Wed., May 19	ST. LOUIS	W, 6-3	7739	Grubauer/Binnington	MacKinnon
Game 3	Fri., May 21	at St. Louis	W, 5-1	9000	Grubauer/Binnington	Newhook
Game 4	Sun., May 23	at St. Louis	W, 5-2	9000	Grubauer/Binnington	Rantanen

<b>GOALS BY PERIOD</b> Colorado St. Louis	<b>1ST</b> 3 0	<b>2ND</b> 6 4	<b>3RD</b> 11 3	<b>OT</b> 0 0	<b>TOTAL</b> 20 7
SHOTS BY PERIOD	1ST	2ND	3RD	OT	<b>TOTAL</b>
Colorado	52	49	44	0	145
St. Louis	26	47	37	0	110

 COLORADO POWER PLAY:
 6-12 (50.0%)
 ST. LOUIS POWER PLAY:
 2-9 (22.2%)

 COLORADO PENALTY KILL:
 7-9 (77.8%)
 ST. LOUIS PENALTY KILL:
 6-12 (50.0%)

## HONDA WEST DIVISION SECOND ROUND (1) COLORADO AVALANCHE vs. (2) VEGAS GOLDEN KNIGHTS

59

65

#### **SUMMARY: WON 2 - LOST 4**

Colorado

Vegas

GAME Game 1 Game 2 Game 3 Game 4 Game 5 Game 6	Sun., May 30 Wed., June 2 Fri., June 4 Sun., June 6 Tue., June 8 Thu., June 10		SITE VEGAS VEGAS at Vegas at Vegas VEGAS at Vegas	W, 3-2 (OT) 10491 L, 2-3 17504 L, 1-5 18081 L, 2-3 (OT) 10495		ATT. 10489 10491 17504+ 18081+ 10495 18149	GOALTENDERS Grubauer/Lehner Grubauer/Fleury Fleury/Grubauer Fleury/Grubauer Fleury/Grubauer Fleury/Grubauer	GW GOAL Landeskog Rantanen Pacioretty Pacioretty Stone Pietrangelo
GOALS BY I Colorado Vegas SHOTS BY I		1ST 7 4 1ST	<b>2ND</b> 8 7 <b>2ND</b>	<b>3RD</b> 2 8 <b>3RD</b>	<b>OT</b> 1 1 <b>OT</b>	<b>TOTAL</b> 18 20 <b>TOTAL</b>		•

4

163

192

**COLORADO POWER PLAY:** 6-17 (35.3%) **VEGAS POWER PLAY:** 2-13 (15.4%) **COLORADO PENALTY KILL:** 11-13 (84.6%) **VEGAS PENALTY KILL:** 11-17 (64.7%)

46

70

54

# **PLAYOFF PLAYER GAME-BY-GAME**

#7 TOEWS	#8 MAKAR	#13 NICHUSHKIN	#17 J0ST	#18 NEWHOOK
0-0,3/2 26:19	1-0,3/0 24:01	0-0,6/0 13:41	0-0,4/0 14:08	0-0,1/0 07:07
•				0-0,1/0 06:41
		*		1-0(W),1/1 08:32
				0-0,0/0 01:28
•				0-0,1/0 09:14
· ·		· ·	•	0-0,0/0 06:08
				DNP
				DNP
	·	,		0-1,0/1 06:34
1-0,5/1 26:09	0-1,2/-1 28:10	0-0,4/-1 17:17	0-0,2/-3 15:53	0-0,0/-2 05:29
#20 SAAD	#22 TIMMINS	#24 NEMETH	#25 O'CONNOR	#27 GRAVES
				0-0,3/2 16:30
				0-1,2/2 21:44
	· ·			1-2,4/4 18:42
,	•			0-0,3/1 19:53
				0-1,1/1 16:23
	*			0-1,1/0 15:30
				0-0,0/-2 18:45
	,			0-0,0/-1 20:46
,	,		0-0.3/-1.13:18	0-0,1/-1 21:42
0-1,1/-1 18:53	0-0,1/-1 11:12	0-0,1/-1 11:31	0-0,0/-2 09:41	0-0,0/-1 15:15
#29 MACKINNON	#34 SODERBERG	#37 COMPHER	#41 BELLEMARE	#44 SHERWOOD
2-1(W),6/3 21:14		0-0,1/1 13:50	0-0,1/0 10:03	
3-1(W),4/2 19:44		0-0,1/0 13:04	0-0,0/1 10:57	
0-0,3/-1 20:42	0-1,0/0 08:59	1-0,1/3 15:32	0-1,1/1 11:32	
1-1,3/2 21:31	0-0,1/0 10:00	0-0,2/0 16:27	0-0,0/-1 09:54	
2-1,8/3 20:32	DNP	0-0,2/0 14:29	0-0,2/0 12:21	
0-1,3/0 24:06	DNP	0-0,1/0 15:02	0-0,0/0 09:00	
0-0,4/-1 21:11	1-0,2/0 11:37	0-0,1/-1 14:00	0-1,2/1 11:14	0-1,0/1 10:08
0-0,3/-2 16:43	0-0,0/-1 07:18	0-1,3/1 16:39	0-0,0/-1 11:01	0-0,1/-1 08:04
0-0,2/0 18:58	DNP	0-0,3/-1 18:54	0-0,0/1 07:44	DNP
0-2,2/0 22:48	DNP	0-0,1/-1 19:12	0-1,3/-1 07:59	DNP
#49 GIRARD	#72 DONSKOI	#75 RANTA	#91 KADRI	#92 LANDESKOG
0-1,1/0 22:41	0-0,2/-1 16:25		0-0,2/-1 14:09	1-2,4/3 18:16
0-0,1/0 22:27	2-1,3/1 17:09		0-1,1/0 12:00	0-2,4/2 20:15
0-0,2/1 22:35	0-0,0/-1 15:00		SUS	0-1,2/0 21:22
0-1,2/1 22:50	0-0,3/0 14:40		SUS	1-1,3/1 21:16
0-1,1/2 21:24	0-1,3/1 18:23	0-0,0/-1 07:47	SUS	2-1(W),2/2 20:36
0-2,0/0 22:02	0-0,1/0 18:12	0-0,0/0 05:56	SUS	0-0,2/0 26:12
0-0,1/-1 21:55	0-0,0/0 12:52	DNP	SUS	0-1,0/-1 19:31
0-0,1/-3 20:16	0-0,0/-1 15:01	DNP	SUS	0-0,0/-2 16:58
0-0,3/-1 23:44	1-0,1/1 08:10	DNP	SUS	0-0,1/-2 20:38
0-0,1/-4 23:34	0-0,1/-1 09:42	DNP	SUS	0-1,5/-2 19:36
	0-2,2/2 25:28 0-0,0/1 22:50 0-0,2/1 24:59 0-1,1/2 24:55 0-1,0/0 27:21 0-0,1/-1 27:38 0-0,3/0 23:22 0-1,2/2 25:06 1-0,5/1 26:09  #20 SAAD 0-0,2/0 14:38 1-0,2/0 12:32 1-0,2/1 13:20 1-0,2/0 16:16 1-0,2/2 12:53 1-0,3/0 14:43 0-0,1/-1 15:56 1-0,2/1 13:51 1-0,2/1 13:51 1-0,2/1 19:28 0-1,1/-1 18:53  #29 MACKINNON 2-1(W),6/3 21:14 3-1(W),4/2 19:44 0-0,3/-1 20:42 1-1,3/2 21:31 2-1,8/3 20:32 0-1,3/0 24:06 0-0,4/-1 21:11 0-0,3/-2 16:43 0-0,2/0 18:58 0-2,2/0 22:48  #49 GIRARD 0-1,1/0 22:27 0-0,2/1 22:35 0-1,1/2 21:24 0-2,0/0 22:02 0-0,1/-1 21:55 0-0,1/-3 20:16 0-0,3/-1 23:44	0-2,2/2 25:28 0-0,0/1 22:50 0-0,2/0 22:30 0-0,2/1 24:59 0-1,3/1 24:01 0-1,1/2 24:55 1-3,4/3 21:57 0-1,0/0 27:21 0-1,1/0 28:45 0-0,1/-1 27:38 0-1,2/0 26:34 0-0,3/0 23:22 0-0,1/-2 21:37 0-1,2/2 25:06 1-0,5/1 26:09  #20 SAAD #22 TIMMINS 0-0,2/0 14:38 1-0,2/0 12:32 1-0,2/1 13:20 1-0,2/1 13:20 1-0,2/0 16:16 1-0,2/2 12:53 1-0,3/0 14:43 0-0,1/-1 15:56 1-0,2/1 13:51 1-0,2/1 13:51 1-0,2/1 13:51 0-0,1/-1 18:53 0-0,1/-1 18:53 0-0,1/-1 11:12  #29 MACKINNON 2-1(W),6/3 21:14 3-1(W),4/2 19:44 0-0,3/-1 20:42 1-1,3/2 21:31 0-0,1/0 08:59 0-1,3/0 24:06 0-0,4/-1 21:11 0-0,3/-2 16:43 0-0,2/0 18:58 0-2,2/0 22:48 DNP  #49 GIRARD 0-1,1/0 22:41 0-0,2/1 12:25 0-0,1/0 15:00 0-1,2/1 22:50 0-0,3/0 14:40 0-1,1/0 22:41 0-0,2/1 15:00 0-1,2/1 22:50 0-0,3/0 14:40 0-1,1/0 22:41 0-0,2/1 15:00 0-1,2/1 22:50 0-0,3/0 14:40 0-1,1/2 21:24 0-1,3/1 18:23 0-2,0/0 22:02 0-0,1/0 18:12 0-0,1/-1 21:55 0-0,0/0-1 15:01 0-0,3/-1 23:44 1-0,1/1 08:10	0-2,2/2 25:28	0-2,2/2 25:28 0-1,2/0 21:21 0-0,4/-1 14:42 0-1,1/0 16:08 0-0,2/1 24:59 0-0,2/1 24:59 0-1,3/1 24:01 1-0,2/1 15:35 0-1,0/0 37:34 0-1,1/2 24:55 1-3,4/3 21:57 0-1,4/1 13:52 0-1,2/1 19:11 0-1,0/0 27:21 0-1,1/0 28:45 0-0,3/0 15:09 1-0,2/0 16:45 0-0,3/0 14:32 0-0,3/0 23:22 0-0,1/-2 21:37 0-0,0/-1 17:44 0-0,0/-1 17:50 0-1,2/2 25:06 0-0,3/-1 25:03 0-0,5/-1 19:47 0-0,2/-1 16:29 1-0,5/1 26:09 0-1,2/-1 28:10 0-0,4/-1 17:17 0-0,2/-3 15:53  #20 SAAD #22 TIMMINS #24 NEMETH 0-0,2/1 16:34 1-0,2/0 16:34 1-0,2/0 16:33 1-0,2/0 14:38 0-0,1/-1 08:44 0-0,3/1 18:43 1-0,2/0 16:33 1-0,2/1 13:20 0-0,3/0 11:11 0-0,0/0 16:53 1-0,2/1 13:20 0-0,0/1 10:23 0-0,0/1 10:23 0-0,0/1 18:34 1-0,2/0 16:16 0-0,1/-1 08:44 0-0,3/1 18:43 1-0,2/0 18:16 0-0,0/1 10:23 0-0,0/0 18:43 1-0,2/0 18:16 0-0,0/0 07:56 0-0,0/0 13:38 0-0,1/-1 18:56 0-0,0/0 09:43 0-0,1/-1 18:56 1-0,2/1 19:28 0-0,1/-1 13:30 0-0,1/-1 11:12 0-0,1/-1 11:30 0-0,0/-2 09:41  #29 MACKINNON #34 SODERBERG #37 COMPHER #41 BELLEMARE 2-1(W),6/3 21:14 0-0,3/-1 21:11 0-0,0/0 18:27 0-0,3/-1 11:12 0-0,1/-1 11:30 0-0,0/-2 09:41  #29 MACKINNON #34 SODERBERG #37 COMPHER #41 BELLEMARE 0-0,1/-1 11:30 0-0,0/-2 09:41  #29 MACKINNON #34 SODERBERG #37 COMPHER 0-0,1/-1 11:30 0-0,0/-2 09:41  #429 MACKINNON #34 SODERBERG #37 COMPHER 0-0,1/-1 11:30 0-0,0/-2 09:41  #49 GIRARD 0-0,1/-1 11:10 0-0,1/-1 11:30 0-0,1

# **PLAYOFF PLAYER GAME-BY-GAME**

2021 STANLEY CU	JP PLAYOFFS		Skaters: Goals-Assists (GW or GT, Shots / (+/-), TOI Goalies: GA/Shots, Decision, Minutes Played					
Date Opp	#95 BURAKOVSKY	#96 RANTANEN	#31 GRUBAUER	#35 JOHANSSON	#40 DUBNYK			
May 17: Vs STL	0-0,1/-1 14:08	0-2,6/2 21:23	1/23 W 60:00	DND	DND			
May 19: Vs STL	0-0,2/0 12:50	0-2,2/1 19:54	3/35 W 60:00	DND	DND			
May 21: @ STL	0-1,1/1 13:13	0-1,4/1 21:36	1/32 W 59:58	DND	DND			
May 23: @ STL	0-0,1/0 13:22	1-1(W),3/1 22:23	2/20 W 60:00	DNP	DNP			
May 30: Vs VGK	0-1,0/0 12:05	1-1,4/3 20:55	1/25 W 60:00	DNP	DNP			
June 2: Vs VGK	0-0,2/0 12:22	1-0(W),5/0 25:05	2/41 W 62:07	DNP	DNP			
June 4: @ VGK	0-0,1/-1 14:49	1-0,3/-1 21:39	3/43 L 58:07	DNP	DNP			
June 6: @ VGK	0-1,0/1 14:05	0-0,2/-2 17:59	5/35 L 60:00	DNP	DNP			
June 8: Vs VGK	0-0,0/-1 12:18	0-1,1/0 19:34	3/25 L 60:50	DNP	DNP			
June 10: @ VGK	1-0,2/0 15:33	1-0,2/0 23:14	5/22 L 56:52	DNP	DNP			

## **PLAYOFF RECAP**

FINAL PLAYOFF STA	ATISTIC	S													
PLAYER	POS	GP	G	Α	Р	+/-	PIM	PPG	SHG	GW	ОТ	S	<b>S</b> %	TOI/G	F0%
Nathan MacKinnon	С	10	8	7	15	6	2	2	0	2	0	38	21.1	20:45	49.2
Mikko Rantanen	R	10	5	8	13	5	4	3	0	2	1	32	15.6	21:22	57.1
Gabriel Landeskog	L	10	4	9	13	1	9	1	0	1	0	23	17.4	20:28	60.0
Cale Makar	D	10	2	8	10	0	2	2	0	0	0	23	8.7	24:24	
Brandon Saad	L	10	7	1	8	3	12	1	0	0	0	19	36.8	15:15	37.5
Ryan Graves	D	10	1	5	6	5	10	0	0	0	0	15	6.7	18:31	
Devon Toews	D	10	1	5	6	10	2	0	0	0	0	19	5.3	25:25	
Joonas Donskoi	R	10	3	2	5	-1	0	1	0	0	0	14	21.4	14:33	
Samuel Girard	D	10	0	5	5	-5	2	0	0	0	0	13	0	22:21	
Tyson Jost	С	10	2	2	4	-3	4	1	0	0	0	16	12.5	15:41	39.2
Andre Burakovsky	L	10	1	3	4	-1	4	0	0	0	0	10	10	13:29	33.3
Valeri Nichushkin	R	10	1	2	3	-3	10	1	0	0	0	30	3.3	15:37	0.0
Pierre-Edouard Bellema	are C	10	0	3	3	1	0	0	0	0	0	9	0	10:11	54.6
Carl Soderberg	С	4	1	1	2	-1	2	0	0	0	0	3	33.3	9:29	60.0
J.T. Compher	L	10	1	1	2	2	4	0	1	0	0	16	6.3	15:43	45.6
Alex Newhook	С	8	1	1	2	0	2	0	0	1	0	4	25	6:24	
Nazem Kadri	С	2	0	1	1	-1	10	0	0	0	0	3	0	13:05	58.3
Patrik Nemeth	D	10	0	1	1	1	6	0	0	0	0	9	0	15:46	
Kiefer Sherwood	L	2	0	1	1	0	0	0	0	0	0	1	0	9:06	
Conor Timmins	D	10	0	0	0	-2	0	0	0	0	0	8	0	10:46	
Sampo Ranta	L	2	0	0	0	-1	0	0	0	0	0	0		6:52	
Logan O'Connor	R	2	0	0	0	-3	0	0	0	0	0	3	0	11:30	
<b>PLAYER</b> Philipp Grubauer	<b>GP</b> 10	<b>GS V</b>	<b>V L</b> 6 4	<b>OT</b>	<b>S</b>	<b>A</b>	<b>GA</b> 26	<b>GAA</b> 2.61	<b>SV</b> 275	<b>SV%</b> .914	<b>SO</b>	<b>G</b> 0	<b>A</b> 1	<b>PIM</b> 0	<b>MNS</b> 597:54
i impp drubadoi	10	10 (	5 4	U	30	, ı	20	2.01	210	.014	U	U		U	001.04



# **ALL-TIME RECORD**

YEAR-BY-YEA	R RECORD							
YEAR	GP	W	L	T	OTL.	PTS	FINISHED	<b>PLAYOFFS</b>
1979-80	80	25	44	11	-	61	5th, Adams	None
1980-81	80	30	32	18	-	78	4th, Adams	Lost Prelim. Round
1981-82	80	33	31	16	-	82	4th, Adams	Lost Conf. Championship
1982-83	80	34	34	12	-	80	4th, Adams	Lost Div. Semi-Final
1983-84	80	42	28	10	-	94	3rd, Adams	Lost Div. Final
1984-85	80	41	30	9	-	91	2nd, Adams	Lost Conf. Championship
1985-86	80	43	31	6	-	92	1st, Adams	Lost Div. Semi-Final
1986-87	80	31	39	10	-	72	4th, Adams	Lost Div. Final
1987-88	80	32	43	5	-	69	5th, Adams	None
1988-89	80	27	46	7	-	61	5th, Adams	None
1989-90	80	12	61	7	-	31	5th, Adams	None
1990-91	80	16	50	14	-	46	5th, Adams	None
1991-92	80	20	48	12	-	52	5th, Adams	None
1992-93	84	47	27	10	-	104	2nd, Adams	Lost Div. Semi-Final
1993-94	84	34	42	8	-	76	5th, Northeast	None
1994-95	48	30	13	5	-	65	1st, Northeast	Lost Conf. Quarter-Final
1995-96	82	47	25	10	-	104	1st, Pacific	Won Stanley Cup
1996-97	82	49	24	9	-	107	1st, Pacific	Lost Conf. Final
1997-98	82	39	26	17	-	95	1st, Pacific	Lost Conf. Quarter-Final
1998-99	82	44	28	10	-	98	1st, Northwest	Lost Conf. Final
1999-00	82	42	28	11	1	96	1st, Northwest	Lost Conf. Final
2000-01	82	52	16	10	4	118	1st, Northwest	Won Stanley Cup
2001-02	82	45	28	8	1	99	1st, Northwest	Lost Conf. Final
2002-03	82	42	19	13	8	105	1st, Northwest	Lost Conf. Quarter-Final
2003-04	82	40	22	13	7	100	2nd, Northwest	Lost Conf. Semi-Final
2004-05	-	-	-	-	-	-	-	-
2005-06	82	43	30	-	9	95	2nd, Northwest	Lost Conf. Semi-Final
2006-07	82	44	31	-	7	95	4th, Northwest	None
2007-08	82	44	31	-	7	95	2nd, Northwest	Lost Conf. Semi-Final
2008-09	82	32	45	-	5	69	5th, Northwest	None
2009-10	82	43	30	-	9	95	2nd, Northwest	Lost Conf. Quarter-Final
2010-11	82	30	44	-	8	68	4th, Northwest	None
2011-12	82	41	35	-	6	88	3rd, Northwest	None
2012-13	48	16	25	-	7	39	5th, Northwest	None
2013-14	82	52	22	-	8	112	1st, Central	Lost 1st Round
2014-15	82	39	31	-	12	90	7th, Central	None
2015-16	82	39	39	-	4	82	6th, Central	None
2016-17	82	22	56	-	4	48	7th, Central	None
2017-18	82	43	30	-	9	95	4th, Central	Lost 1st Round
2018-19	82	38	30	-	14	90	5th, Central	Lost 2nd Round
2019-20	70	42	20	-	8	92	2nd, Central	Lost 2nd Round
2020-21	56	39	13	-	4	82	1st, West	Lost 2nd Round
Totals (QUE)	1256	497	599	160	0			
Totals (COL)	1978	1007	728	101	142			
Overall Totals	3234	1504	1327	261	142			

# **ALL-TIME RECORD**

HOME RECO	RD					ROAD RECO	RD				
YEAR	GP	W	L	Т	0TL	YEAR	GP	W	L	Т	0TL
1979-80	40	17	16	7	-	1979-80	40	8	28	4	-
1980-81	40	18	11	11	_	1980-81	40	12	21	7	-
1981-82	40	24	13	3	_	1981-82	40	9	18	13	-
1982-83	40	23	10	7	-	1982-83	40	11	24	5	-
1983-84	40	24	11	5	-	1983-84	40	18	17	5	-
1984-85	40	24	12	4	-	1984-85	40	17	18	5	-
1985-86	40	23	13	4	-	1985-86	40	20	18	2	-
1986-87	40	20	13	7	-	1986-87	40	11	26	3	-
1987-88	40	15	23	2	-	1987-88	40	17	20	3	-
1988-89	40	16	20	4	-	1988-89	40	11	26	3	-
1989-90	40	8	26	6	-	1989-90	40	4	35	1	-
1990-91	40	9	23	8	-	1990-91	40	7	27	6	-
1991-92	40	18	19	3	-	1991-92	40	2	29	9	-
1992-93	42	23	17	2	-	1992-93	42	24	10	8	-
1993-94	42	19	17	6	-	1993-94	42	15	25	2	-
1994-95	24	19	1	4	-	1994-95	24	11	12	1	-
1995-96	41	24	10	7	-	1995-96	41	23	15	3	-
1996-97	41	26	10	5	-	1996-97	41	23	14	4	-
1997-98	41	21	10	10	-	1997-98	41	18	16	7	-
1998-99	41	21	14	6	-	1998-99	41	23	14	4	-
1999-00	41	25	12	4	0	1999-00	41	17	16	7	1
2000-01	41	28	6	5	2	2000-01	41	24	10	5	2
2001-02	41	24	12	4	1	2001-02	41	21	16	4	0
2002-03	41	21	9	8	3	2002-03	41	21	10	5	5
2003-04	41	19	14	6	2	2003-04	41	21	8	7	5
2004-05	-	-	-	-	-	2004-05	-	-	-	-	-
2005-06	41	25	10	-	6	2005-06	41	18	20	-	3
2006-07	41	22	16	-	3	2006-07	41	22	15	-	4
2007-08	41	27	12	-	2	2007-08	41	17	19	-	5
2008-09	41	18	21	-	2	2008-09	41	14	24	-	3
2009-10	41	24	14	-	3	2009-10	41	19	16	-	6
2010-11	41	16	21	-	4	2010-11	41	14	23	-	4
2011-12	41	22	17	-	2	2011-12	41	19	18	-	4
2012-13	24	12	9	-	3	2012-13	24	4	16	-	4
2013-14	41	26	11	-	4	2013-14	41	26	11	-	4
2014-15	41	23	15	-	3	2014-15	41	16	16	-	9
2015-16	41	17	20	-	4	2015-16	41	22	19	-	0
2016-17	41	13	26	-	2	2016-17	41	9	30	-	2
2017-18	41	28	11	-	2	2017-18	41	15	19	-	7
2018-19	41	21	14	-	6	2018-19	41	17	16	-	8
2019-20	33	18	9	-	6	2019-20	37	24	11	-	2
2020-21	28	22	4	-	2	2020-21	28	17	9	_	2
Totals	1615	843	572	138	62	Totals	1619	661	755	123	80
Totals (COL)	987	543	327	55	62	Totals (COL)	991	464	401	46	80
McNichols	164	92	44	28	-						
Ball Arena	819	450	281	27	61						
Coors Field	1	0	1	-	0						
Falcon Stadiu		0	1	-	0						
Globe (Sweden	-	0	0	-	1						
Lake Tahoe	1	1	0	-	0						

## **ALL-TIME RECORD**

#### **RECORD BY MONTH**

Year	October	November	December	January	February	March	April	May
1979-80	3-5-1	4-7-3	8-5-1	4-6-2	3-9-1	3-10-1	0-2-2	
1980-81	1-6-3	4-6-3	5-6-2	2-8-5	10-2-0	8-2-4	0-2-1	
1981-82	7-6-0	7-4-4	5-5-1	6-5-3	4-3-5	2-7-3	2-1-0	
1982-83	6-4-1	6-6-1	5-4-4	7-7-0	4-5-4	4-8-2	2-0-0	
1983-84	7-5-1	6-6-2	7-5-0	8-2-3	7-5-1	7-5-3	-	
1984-85	4-6-1	7-5-0	5-5-5	8-4-1	7-4-1	8-4-1	2-2-0	
1985-86	8-2-1	4-8-0	7-5-1	9-4-1	6-7-1	8-4-1	1-1-1	
1986-87	6-3-2	6-6-2	4-8-2	3-9-1	5-6-1	4-7-2	3-0-0	
1987-88	5-4-1	5-7-0	6-6-1	5-8-1	5-8-1	6-8-1	0-2-0	
1988-89	5-7-0	3-9-2	5-7-2	5-6-2	4-8-0	5-7-1	0-2-0	
1989-90	3-8-1	3-11-1	1-6-4	2-11-0	2-11-0	1-13-1	0-1-0	
1990-91	3-7-3	1-11-2	5-7-2	2-8-2	1-9-2	4-8-3	-	
1991-92	2-9-1	4-8-1	5-5-3	1-10-1	1-9-3	5-7-2	2-0-1	
1992-93	7-3-1	6-5-4	9-4-1	6-4-2	7-4-1	8-4-1	4-3-0	
1993-94	5-6-1	3-6-3	8-5-1	4-8-0	4-8-0	7-6-2	3-3-1	
1994-95				5-0-0	8-4-2	10-4-1	6-5-2	1-0-0
1995-96	7-3-1	8-2-3	7-6-1	4-4-4	9-3-1	8-5-0	4-2-0	
1996-97	8-4-1	8-2-3	7-4-1	8-2-3	7-4-0	8-5-1	3-3-0	
1997-98	7-2-5	6-4-3	8-2-4	5-5-4	5-1-0	6-7-0	2-5-1	
1998-99	2-6-1	6-5-1	8-6-1	9-2-1	5-3-4	9-4-2	5-2-0	
1999-00	5-5-2-1	6-5-1-0	7-5-1-0	7-4-3-0	3-7-3-0	10-2-1-0	4-0-0-0	
2000-01	9-1-2-0	8-3-1-0	8-4-2-0	10-0-3-1	5-4-1-1	10-3-0-2	2-1-1-0	
2001-02	7-6-0-0	6-6-1-0	9-3-3-0	8-3-2-1	4-2-1-0	7-6-0-0	4-2-1-0	
2002-03	4-1-3-2	4-5-5-1	6-3-1-2	6-5-2-0	10-1-0-2	10-3-2-1	2-1-0-0	
2003-04	5-4-0-0	9-3-2-1	4-3-5-0	11-1-2-2	4-4-2-2	6-7-2-1	1-0-0-1	
2004-05								
2005-06	6-4-1	8-5-2	6-8-0	9-2-2	4-2-1	7-5-2	3-4-1	
2006-07	5-4-2	7-7-0	6-7-0	7-3-2	5-8-1	11-1-2	3-1-0	
2007-08	7-4-0	6-6-1	8-5-2	6-5-1	6-6-2	9-5-1	2-0-0	
2008-09	5-5-0	6-7-0	8-5-1	4-9-0	5-8-0	3-9-1	1-2-3	
2009-10	10-2-2	5-6-3	8-5-1	7-5-0	5-2-0	6-8-1	2-2-2	
2010-11	6-4-1	7-5-1	7-4-3	5-6-1	1-11-1	2-10-1	2-4-0	
2011-12	7-4-0	4-9-1	10-5-0	5-6-1	7-3-2	8-6-2	0-2-0	
2012-13				3-4-0	5-4-3	4-10-1	4-7-3	
2013-14	10-1-0	9-5-0	5-5-4	10-3-1	4-3-0	9-4-1	5-1-2	
2014-15	3-4-4	6-6-1	5-5-3	7-3-3	6-7-0	8-4-1	4-2-0	
2015-16	3-6-1	6-8-0	9-3-2	9-5-0	5-6-1	7-6-0	0-5-0	
2016-17	4-3-0	5-8-1	3-12-0	1-9-1	4-9-1	4-12-0	1-3-1	
2017-18	6-5-0	6-4-2	7-7-1	8-2-1	7-6-1	8-4-3	1-2-1	
2018-19	7-3-2	8-3-3	4-7-3	3-7-0	6-4-4	8-5-1	2-1-1	
2019-20	8-2-2	8-6-0	7-5-2	5-2-2	11-3-1	3-2-1		
2020-21				6-3-1	5-3-0	12-2-3	9-4-0	7-1-0
Totals	213-164-51	221-225-65	242-202-73	240-200-68	216-216-58	273-239-62	91-80-26	8-1-0

#### RECORD SELLOUT STREAK

The Avalanche registered 487 consecutive home sellouts from Nov. 9, 1995 to Oct. 14, 2006, the longest recorded streak in NHL history. That run came to an end on Oct. 16, 2006 against Chicago, the team's first non-sellout crowd since Nov. 1, 1995. The Avalanche celebrated its 500th sellout since the franchise moved to Denver with a 3-1 victory over the Detroit Red Wings on Jan. 20, 2007.

## **ALL-TIME ATTENDANCE**

REGULAR SE	ASON H	OME ATTENDA	ANCE		
SEASON	GM	TOTAL	<b>AVERAGE</b>	<b>SELLOUTS</b>	RANK
1979-80	40	429,672	10,742	5	-
1980-81	40	489,096	12,227	18	-
1981-82	40	604,817	15,120	24	-
1982-83	40	602,318	15,058	22	-
1983-84	40	599,420	14,986	22	-
1984-85	40	594,712	14,868	15	-
1985-86	40	591,376	14,784	16	-
1986-87	40	593,289	14,832	17	-
1987-88	40	597,707	14,943	14	-
1988-89	40	581,795	14,545	9	-
1989-90	40	603,193	15,080	8	-
1990-91	40	567,762	14,194	4	-
1991-92	40	558,967	13,974	3	-
1992-93	42	613,479	14,607	17	-
1993-94	42	600,695	14,302	3	-
1994-95	24	299,353	14,261	8	-
1995-96	41	656,708	16,017	38	-
1996-97	41	658,501	16,061	41	-
1997-98	41	658,501	16,061	41	-
1998-99	41	658,501	16,061	41	-
1999-00	41	738,287	18,007	41	-
2000-01	41	738,287	18,007	41	8th
2001-02	41	738,287	18,007	41	10th
2002-03	41	738,287	18,007	41	10th
2003-04	41	738,287	18,007	41	10th
2004-05	-		-	-	-
2005-06	41	738,287	18,007	41	11th
2006-07	41	722,127	17,613	15	13th
2007-08	41	690,552	16,843	13	17th
2008-09	41	632,602	15,429	7	26th
2009-10	41	571,849	13,948	5	27th
2010-11	41	607,650	14,821	5	24th
2011-12	41	635,440	15,499	5	23rd
2012-13	24	370,677	15,445	3	26th
2013-14	41	668,133	16,296	9	22nd
2014-15	41	663,247	16,177	12	23rd
2015-16	41	698,327	17,032	10	19th
2016-17	41	608,252	14,835	2	25th
2017-18	41	639,063	15,587	9	25th
2018-19	41	702,446	17,133	18	22nd
2019-20	33	617,380	18,708	29	8th
2020-21	7	28,285	4,041	754	
TOTAL	1594	24,845,614	15,587	754	
Colorado Tota	164	15,917,963 2 632 211	16,478 16,050	549 161	<u>-</u>
McNichols Ball Arena	799	2,632,211 13,178,687	16,050		-
Coors Field	799 1		16,494 50,095	386	-
Globe (Swed		50,095 13,396	13,396	1 0	-
Falcon Stadi				1	-
Lake Tahoe	uiii i 1	43,574	43,574	-	_
Lake lalive	'	-	-	-	-

 $<sup>^{\</sup>star}$  2020-21 fans were allowed to attend starting April 2 on a limited basis so attendance only includes seven of the 28 games.

AVALANCHI	E PLAYOF	F ATTENDAN	ICE (SINCE 199	95-96)
SEASON	GM	TOTAL	<b>AVERAGE</b>	SELLOUTS
1995-96	11	176,671	16,061	11
1996-97	9	144,549	16,061	9
1997-98	4	64,244	16,061	4
1998-99	9	144,549	16,061	9
1999-00	9	162,063	18,007	9
2000-01	13	234,091	18,007	13
2001-02	11	198,077	18,007	11
2002-03	4	72,028	18,007	4
2003-04	6	108,042	18,007	6
2005-06	4	72,028	18,007	4
2007-08	5	90,035	18,007	5
2009-10	3	54,021	18,007	3
2013-14	4	73,405	18,351	4
2017-18	3	54,261	18,087	3
2018-19	5	90,514	18,103	5
2019-20	-	-	-	-
2020-21	5	46,955	9,391	-
Colorado	105	1,785,533	17,005	100

# **ALL-TIME HEAD COACHES**

#### **ALL-TIME COACHES**

				Regular Season				Playoffs	
	YEARS	GM	W	L	T/OT	Pct.	W	Ĺ	0
Jacques Demers	1979-80	80	25	44	11	.381	0	0	
Totals	1 Season	80	25	44	11	.381	0	0	-
Maurice Filion	1980-81	6	1	3	2	.333	0	0	_
Totals	1 Season	6	1	3	2	.333	0	0	
Michel Bergeron	1980-81	74	29	29	16	.507	2	3	-
Michel Bergeron	1981-82	80	33	31	16	.513	7	9	-
Michel Bergeron	1982-83	80	34	34	12	.500	1	3	-
Michel Bergeron	1983-84	80	42	28	10	.587	5	4	-
Michel Bergeron	1984-85	80	41	30	9	.569	9	9	-
Michel Bergeron	1985-86	80	43	31	6	.575	0	3	-
Michel Bergeron	1986-87	80	31	39	10	.450	7	6	-
Michel Bergeron	1989-90	80	12	61	7	.194	0	0	-
Totals	8 Seasons	634	265	283	86	.486	31	37	-
Andre Savard	1987-88	24	10	13	1	.438	0	0	
Totals	1 Season	24	10	13	1	.438	0	0	-
Ron Lapointe	1987-88	56	22	30	4	.429	0	0	-
Ron Lapointe	1988-89	33	11	20	2	.364	0	0	
Totals	2 Seasons	89	33	50	6	.404	0	0	-
Jean Perron	1988-89	47	16	26	5	.394	0	0	-
Totals	1 Season	47	16	26	5	.394	0	0	
Dave Chambers	1990-91	80	16	50	14	.288	0	0	
		18	3	50 14	14		0	0	-
Dave Chambers	1991-92					.194	0		
Totals	2 Seasons	98	19	64	15	.270	U	0	-
Pierre Page	1991-92	62	17	34	11	.363	0	0	-
Pierre Page	1992-93	84	47	27	10	.619	2	4	-
Pierre Page	1993-94	84	34	42	8	.452	0	0	
Totals	3 Seasons	230	98	103	29	.489	2	4	-
Marc Crawford	1994-95	48	30	13	5	.677	2	4	-
Marc Crawford	1995-96	82	47	25	10	.634	16	6	-
Marc Crawford	1996-97	82	49	24	9	.652	10	7	-
Marc Crawford	1997-98	82	39	26	17	.579	3	4	-
Totals	4 Seasons	294	165	88	41	.631	31	21	-
Bob Hartley	1998-99	82	44	28	10	.598	11	8	_
Bob Hartley	1999-00	82	42	29	11	.579	11	6	-
Bob Hartley	2000-01	82	52	20	10	.695	16	7	-
Bob Hartley	2001-02	82	45	29	8	.598	11	10	-
Bob Hartley	2002-03	31	10	12	9	.468	0	0	-
Totals	5 Seasons	359	193	118	48	.604	49	31	-
Tony Granato	2002-03	51	32	15	4	.667	3	4	_
Tony Granato	2003-04	82	40	29	13	.567	6	5	_
Tony Granato	2008-09	82	32	45	5	.421	0	0	-
Totals	3 Seasons	215	104	89	22	.535	9	9	-
Joel Quenneville	2005-06	82	43	30	9	.579	4	5	
Joel Quenneville	2006-07	82	44	31	7	.579	0	0	_
Joel Quenneville	2007-08	82	44	31	7	.579	4	6	_
Totals	3 Seasons	246	131	92	23	.579	8	11	
Joe Sacco	2009-10	82	43	30	9	.579	2	4	
Joe Sacco	2010-11	82	30	30 44	8	.415	0	0	-
Joe Sacco	2010-11	82	41	35	6	.537	0	0	
Joe Sacco	2012-13	48	16	25	7	.406	0	0	_
Totals	4 Seasons	294	130	134	30	.493	2	4	
Dataiala Davi	0010 14	00	50	00	2	000	2		
Patrick Roy Patrick Roy	2013-14 2014-15	82 82	52 39	22 31	8 12	.683 .549	3	4 0	-
Patrick Roy	2015-16	82	39	39	4	.500	0	0	_
Totals	3 Seasons	246	130	92	24	.577	3	4	
L I D I	0040 17	60	22	50		600	2	2	
Jared Bednar Jared Bednar	2016-17 2017-18	82 82	22 43	56 30	4 9	.293 .579	0 2	0 4	-
ourou Dourial	2017-16	82	38	30	14	.549	7	5	-
Jared Bednar				00	17	.UTU	1		
					8	.657	9		1
Jared Bednar Jared Bednar Jared Bednar	2019-20 2020-21	70 56	42 39	20 13	8 4	.657 .732	9 6	5 4	1

# **GENERAL MANAGERS, ASSISTANT COACHES, CAPTAINS**

#### **GENERAL MANAGERS**

NAME	YEAR
Maurice Filion	1979-80 to 1987-88
Martin Madden/Maurice Filion	1988-89 to 1989-90
Pierre Page	1990-91 to 1993-94
Pierre Lacroix	1994-95 to 2005-06
Francois Giguere	2006-07 to 2008-09
Greg Sherman	2009-10 to 2012-13
Joe Sakic	2013-14 to present

#### **ASSISTANT COACHES**

	YEAR		YEAR
Andre Boudrias	1979-80	Jacques Cloutier, Tony Granato, Paul Jerrard, Rick Tocchet	2002-03
Andre Boudrias, Michel Bergeron	1980-81	Jacques Cloutier, Rick Tocchet	2003-04
Charles Thiffault	1981-82	Jacques Cloutier, Tony Granato	2005-06
Jacques Martin, Don Jackson, Simon Nolet, Charles Thiffault	1982-83	Jacques Cloutier, Tony Granato, Jeff Hackett	2006-08
Simon Nolet, Charles Thiffault	1983-84	Jacques Cloutier, Dave Barr, Jeff Hackett	2008-09
Don Jackson, Andre Savard, Simon Nolet, Guy Lapointe	1984-85	Sylvain Lefebvre, Steve Konowalchuk, Adam Deadmarsh	2009-10
Simon Nolet, Ron Harris	1985-86	Jocelyn Thibault	
Simon Nolet, Charles Thiffault, Guy Lapointe	1986-87	Sylvain Lefebvre, Steve Konowalchuk, Adam Deadmarsh	2010-11
Guy Lapointe, Alain Chainey	1987-88	Kirk McLean	0011 10
Guy Lapointe, Alain Chainey, Serge Aubry	1988-89	Sylvain Lefebvre, Adam Deadmarsh, Tim Army, Kirk McLean	2011-12
Guy Lapointe, Alain Chainey, Serge Aubry, Robbie Ftorek	1989-90	Tim Army, David Quinn, Kirk McLean	2012-13
Jacques Martin, Robbie Ftorek	1990-91	Tim Army, Andre Tourigny, Mario Duhamel, Francois Allaire Adam Foote	2013-14
Jacques Martin, Don Jackson, Andre Savard	1991-92	Tim Army, Andre Tourigny, Mario Duhamel, François Allaire	2014-15
Andre Savard, Clement Jodoin	1992-93	Adam Foote	2014 10
Clement Jodoin, Lucien Deblois	1993-94	Tim Army, Dave Farrish, Francois Allaire	2015-16
Jacques Martin, Joel Quenneville	1994-95	Tim Army, Dave Farrish, Nolan Pratt, Francois Allaire	2016-17
Joel Quenneville, Jacques Cloutier, Jacques Martin	1995-96	Ray Bennett, Nolan Pratt, Jussi Parkkila, Brett Heimlich	2017-20
Joel Quenneville, Jacques Cloutier, Mike Foligno	1996-97	Ray Bennett, Nolan Pratt, Jussi Parkkila, Brett Heimlich	2017-20
Jacques Cloutier, Mike Foligno	1997-98	Ray Bennett, Nolan Pratt, Jussi Parkkila, Brett Heimlich	2020-21
Jacques Cloutier, Bryan Trottier	1998-01	Shawn Allard	
Jacques Cloutier, Eric Lacroix, Bryan Trottier	2001-02		

#### **CAPTAINS**

	YEAR		YEAR
Marc Tardif	1979-80 to 1980-81	Mike Hough	1991-92
Robbie Ftorek, Andre Dupont	1981-82	Joe Sakic	1992-93 to 2008-09
Mario Marois	1982-83 to 1984-85	Adam Foote	2009-10 to 2010-11
Mario Marois, Peter Stastny	1985-86	Milan Hejduk	2011-12
Peter Stastny	1986-87 to 1989-90	Gabriel Landeskog	2012-13 to present
Joe Sakic, Steven Finn	1990-91		

G	DATE (Final Score)	G	DATE (Final Score)
12	Dec. 5, 1995 vs. San Jose (12-2)	10	March 6, 1993 vs. NY Rangers (10-2)
12	Oct. 20, 1984 at Toronto (12-3)	10	March 5, 1992 at Hartford (10-4)
12	Feb. 1, 1983 vs. Hartford (12-3)	10	Feb. 10, 1985 at Hartford (10-4)
11	March 26, 1995 at Ottawa (11-4)	10	Dec. 29, 1984 vs. Pittsburgh (10-2)
11	Oct. 22, 1983 vs. Minnesota North Stars (11-2)	10	March 5, 1983 vs. Hartford (10-3)
11	Feb. 22, 1981 at Washington (11-7)	10	Dec. 7, 1982 vs. Boston (10-5)

# FRANCHISE CAREER LEADERS

GAMES PLAYED		PENALTY MINUT	ES	MULTI-POINT GA	MES
Joe Sakic	1378	Dale Hunter	1562	Joe Sakic	473
Milan Hejduk	1020	Steven Finn	1514	Peter Stastny	313
Adam Foote	967	Cody McLeod	1359	Michel Goulet	256
Michel Goulet	813	Paul Gillis	1354	Peter Forsberg	222
Peter Stastny	737	Adam Foote	1279	Milan Hejduk	198
Alain Cote	696	Randy Moller	1002	Anton Stastny	167
Gabriel Landeskog	687	Mario Marois	778	Nathan MacKinnon	152
Cody McLeod	659	Adam Deadmarsh	723	Alex Tanguay	125
Anton Stastny	650	Peter Stastny	687	Dale Hunter	117
Steven Finn	605	Gord Donnelly	668	Gabriel Landeskog	114
GOALS		POWER-PLAY GO	ALS	GOALS BY DEFENS	EMAN
Joe Sakic	625	Joe Sakic	205	Tyson Barrie	75
Michel Goulet	456	Michel Goulet	147	Sandis Ozolinsh	72
Peter Stastny	380	Milan Hejduk	140	John-Michael Liles	68
Milan Hejduk	375	Peter Stastny	120	Rob Blake	62
Anton Stastny	252	Anton Stastny	80	Erik Johnson	60
Gabriel Landeskog	218	Nathan MacKinnon	64	Adam Foote	56
Peter Forsberg	217	Gabriel Landeskog	61	Jeff Brown	53
Nathan MacKinnon	210	Peter Forsberg	57	Alexei Gusarov	38
Matt Duchene	178	Valeri Kamensky	51	Mario Marois	38
Alex Tanguay	167	Mikko Rantanen	49	Curtis Leschyshyn	34
ASSISTS	107	Owen Nolan	49	ASSISTS BY DEFENS	
Joe Sakic	1016	SHORT-HANDED GO	DALS	Tyson Barrie	232
Peter Stastny	668	Joe Sakic	32	John-Michael Liles	207
Peter Stastily Peter Forsberg	538	Peter Forsberg	15	Adam Foote	203
Michel Goulet	490	Michel Goulet	15	Sandis Ozolinsh	181
Milan Hejduk	430	Alain Cote	10	Mario Marois	162
Anton Stastny	384	Scott Young	10	Erik Johnson	153
Nathan MacKinnon	350	Mike Hough	9	Rob Blake	146
Dale Hunter	322	Dale Hunter	9	Alexei Gusarov	140
	322 321	Mats Sundin	8		119
Alex Tanguay Paul Stastny	321 298	Stephane Yelle	7	Randy Moller Jeff Brown	117
Points	290	·	•	POINTS BY DEFENS	
	1011	GAME-WINNING GO			•
Joe Sakic	1641	Joe Sakic	86	Tyson Barrie	307
Peter Stastny	1048	Milan Hejduk	59	John-Michael Liles	275
Michel Goulet	946	Michel Goulet	47	Adam Foote	259
Milan Hejduk	805	Peter Stastny	43	Sandis Ozolinsh	253
Peter Forsberg	755	Nathan MacKinnon	41	Erik Johnson	213
Anton Stastny	636	Peter Forsberg	38	Rob Blake	208
Nathan MacKinnon	560	Gabriel Landeskog	38	Mario Marois	200
Gabriel Landeskog	512	Anton Stastny	31	Jeff Brown	170
Alex Tanguay	488	Matt Duchene	29	Alexei Gusarov	159
Dale Hunter	464	Alex Tanguay	28	Randy Moller	152

APPEARANCES						
Patrick Roy Semyon Varlamov Peter Budaj Dan Bouchard	478 389 242 226					
Mario Gosselin Stephane Fiset David Aebischer Ron Tugnutt	192 188 174 153					
Clint Malarchuk Philipp Grubauer <b>WINS</b>	139 113					
Patrick Roy Semyon Varlamov Dan Bouchard Peter Budaj David Aebischer Stephane Fiset Mario Gosselin Philipp Grubauer Clint Malarchuk Craig Anderson	262 183 107 101 89 84 79 66 62 51					

Patrick Roy	37
Semyon Varlamov	21
David Aebischer	13
Philipp Grubauer	12
Peter Budaj	9
Craig Anderson	7
Stephane Fiset	6
Mario Gosselin	6
Dan Bouchard	5
Clint Malarchuk	5
<b>GOALS-AGAINST AVERAGE (MIN. 100 GAN</b>	IES)
	1 <b>ES)</b> 2.27
GOALS-AGAINST AVERAGE (MIN. 100 GAN Patrick Roy David Aebischer	
Patrick Roy David Aebischer	2.27
Patrick Roy David Aebischer Philipp Grubauer	2.27 2.35
Patrick Roy David Aebischer Philipp Grubauer Semyon Varlamov	2.27 2.35 2.38
Patrick Roy David Aebischer Philipp Grubauer Semyon Varlamov Peter Budaj	2.27 2.35 2.38 2.72 2.83
Patrick Roy David Aebischer Philipp Grubauer Semyon Varlamov	2.27 2.35 2.38 2.72
Patrick Roy David Aebischer Philipp Grubauer Semyon Varlamov Peter Budaj	2.27 2.35 2.38 2.72 2.83

SHUTOUTS

SAVE PERCENTAGE (MIN	I. 100 GAMES)
Philipp Grubauer Patrick Roy Semyon Varlamov David Aebischer Craig Anderson Peter Budaj	.918 .918 .915 .915 .911
MINUTES	
Patrick Roy Semyon Varlamov Dan Bouchard Peter Budaj Mario Gosselin Stephane Fiset David Aebischer Ron Tugnutt Clint Malarchuk Philipp Grubauer	28317 22255 13370 13313 10525 10384 9992 8356 7984 6445

# **SINGLE-SEASON LEADERS**

	GAMES PLAYED			POWER PLAY GOALS			POINTS BY DEFENSEMAN	
84	Joe Sakic	1993-94	29	Michel Goulet	1987-88	82	Steve Duchesne	1992-93
84 83	Mats Sundin Mike Ricci	1993-94 1993-94	28 20	Michel Goulet Joe Sakic	1985-86 1992-93	68 68	Sandis Ozolinsh Jeff Brown	1996-97 1988-89
os 82	(56) Players Tied	1995-94	20	Peter Stastny	1992-93	59	Tyson Barrie	2018-19
02	, , -		19	Joe Sakic	2000-01	59	Ray Bourque	2000-01
	GOALS		18	Milan Hejduk	2002-03	57	Tyson Barrie	2017-18
57	Michel Goulet	1982-83	18	Valeri Kamensky	1995-96	56	Rob Blake	2001-02
56 55	Michel Goulet Michel Goulet	1983-84 1984-85	17 17	Joe Sakic	1995-96 1991-92	53 52	Tyson Barrie	2014-15
54	Joe Sakic	2000-01	17	Owen Nolan Michel Goulet	1991-92	52	Sandis Ozolinsh Jeff Brown	1999-00 1987-88
53	Michel Goulet	1985-86	17	Michel Goulet	1984-85	02		1307 00
52	Jacques Richard	1980-81		SHORT-HANDED GOALS			GOALS BY ROOKIE	1000 01
51 50	Joe Sakic Milan Hejduk	1995-96 2002-03	6	Joe Sakic	1995-96	39 39	Anton Stastny Peter Stastny	1980-81 1980-81
49	Michel Goulet	1986-87	6	Scott Young	1992-93	35	Marian Stastny	1981-82
48	Joe Sakic	1992-93	6	Michel Goulet	1981-82	32	Marek Svatos	2005-06
48	Joe Sakic	1990-91	5	Joe Sakic	1998-99	28	Paul Stastny	2006-07
48	Michel Goulet	1987-88	4	Peter Forsberg	1996-97	27	Andrei Kovalenko	1992-93
	ASSISTS		4 4	Mats Sundin Michel Goulet	1992-93 1982-83	24 24	Nathan MacKinnon Matt Duchene	2013-14 2009-10
93	Peter Stastny	1981-82	3	(25) Players Tied	1902-03	23	Joe Sakic	1988-89
86	Peter Forsberg	1995-96		GAME-WINNING GOALS		23	Mats Sundin	1990-91
81	Peter Stastny	1985-86	10		1000.04		ASSISTS BY ROOKIE	
77 77	Peter Forsberg Peter Stastny	2002-03 1982-83	16 12	Michel Goulet Nathan MacKinnon	1983-84 2017-18	70	Peter Stastny	1980-81
73	Peter Stastny	1983-84	12	Joe Sakic	2000-01	54	Marian Stastny	1981-82
70	Peter Stastny	1980-81	10	Claude Lemieux	1995-96	50	Paul Stastny	2006-07
69	Joe Sakic	1995-96	10	Mike Ricci	1992-93	46	Anton Stastny	1980-81
68	Peter Stastny	1984-85	9	Gabriel Landeskog	2018-19	44	Dale Hunter	1980-81
67 67	Peter Forsberg Mats Sundin	1998-99 1992-93	9	Marek Svatos Milan Hejduk	2005-06 2000-01	41 39	Andrei Kovalenko Nathan MacKinnon	1992-93 2013-14
01		1992-99	9	Milan Hejduk	1999-00	39	Joe Sakic	1988-89
	POINTS		9	Joe Sakic	1993-94	38	Cale Makar	2019-20
139 124	Peter Stastny Peter Stastny	1981-82 1982-83	9	Mats Sundin	1992-93	36	Mats Sundin	1990-91
122	Peter Stastny	1985-86	9	Peter Stastny	1984-85		POINTS BY ROOKIE	
122	Michel Goulet	1983-84		PLUS / MINUS		109	Peter Stastny	1980-81
120	Joe Sakic	1995-96	+62	Michel Goulet	1983-84	89	Marian Stastny	1981-82
119 118	Peter Stastny Joe Sakic	1983-84 2000-01	+52 +52	Peter Forsberg Milan Hejduk	2002-03 2002-03	85 78	Anton Stastny Paul Stastny	1980-81 2006-07
116	Peter Forsberg	1995-96	+52	Mario Marois	1983-84	68	Andrei Kovalenko	1992-93
114	Mats Sundin	1992-93	+45	Joe Sakic	2000-01	63	Nathan MacKinnon	2013-14
111	Peter Stastny	1987-88	+41	Normand Rochefort	1983-84	63	Dale Hunter	1980-81
	PENALTY MINUTES		+40	Ryan Graves	2019-20	62	Joe Sakic	1988-89
301	Gord Donnelly	1987-88	+35 +35	Dale Hunter Alex Tanguay	1983-84 2000-01	59 55	Mats Sundin Matt Duchene	1990-91 2009-10
272	Dale Hunter	1981-82	+35	Michel Goulet	1981-82		SHOTS BY ROOKIE	2000 10
267	Paul Gillis	1986-87		GOALS BY DEFENSEMAN		070		0044.40
265 259	Dale Hunter Jeff Odgers	1985-86 1998-99	23	Sandis Ozolinsh	1996-97	270 241	Gabriel Landeskog Nathan MacKinnon	2011-12 2013-14
250	Chris Simon	1995-96	21	Jeff Brown	1988-89	232	Peter Stastny	1980-81
235	Steven Finn	1988-89	20	Steve Duchesne	1992-93	185	Paul Stastny	2006-07
234	Paul Gillis	1989-90	17	Rob Blake	2002-03	180	Matt Duchene	2009-10
232 228	Dale Hunter	1983-84 1990-91	16	Rob Blake Sandis Ozolinsh	2001-02 1999-00	178	Milan Hejduk Anton Stastny	1998-99 1980-81
220	Steven Finn	1990-91	16 16	Jeff Brown	1987-88	177 176	Marian Stastny	1981-82
	SHOTS-ON-GOAL		14	Tyson Barrie	2018-19	165	Marek Svatos	2005-06
365	Nathan MacKinnon	2018-19	14	Tyson Barrie	2017-18	165	Wojtek Wolski	2006-07
339 332	Joe Sakic Joe Sakic	1995-96 2000-01	14	John-Michael Liles	2006-07		GW GOALS BY ROOKIE	
318	Nathan MacKinnon	2019-20	14	Rob Blake John-Michael Liles	2005-06 2005-06	9	Marek Svatos	2005-06
315	Claude Lemieux	1995-96				6	Paul Stastny	2006-07
292	Claude Lemieux	1998-99		ASSISTS BY DEFENSEMAN		5	Nathan MacKinnon	2013-14
284 284	Nathan MacKinnon Michel Goulet	2017-18 1987-88	62 52	Steve Duchesne Ray Bourgue	1992-93 2000-01	5 5	Gabriel Landeskog Milan Hejduk	2011-12 1998-99
279	Joe Sakic	1907-00	47	Jeff Brown	1988-89	4	Cale Makar	2019-20
276	Jeff Brown	1988-89	45	Tyson Barrie	2018-19	4	Andrei Kovalenko	1992-93
			45	Sandis Ozolinsh	1996-97	4	Anton Stastny	1980-81
			43	Tyson Barrie Tyson Barrie	2017-18	4	Peter Stastny (0) Players Tied	1980-81
			41	John-Michael Liles	2014-15 2010-11	3	(9) Players Tied	
			40	Rob Blake	2001-02			

## **SINGLE-SEASON/YEAR-BY-YEAR LEADERS**

	APPEARANCES		l	SHUTOUTS		SA	/E PERCENTAGE (QUALIFI	ERS OR 25 GP)
71 65 63 63 63 63 62 62 62 62	Craig Anderson Patrick Roy Semyon Varlamov Patrick Roy Patrick Roy Patrick Roy David Aebischer Patrick Roy Patrick Roy Patrick Roy Patrick Roy Patrick Roy	2009-10 1997-98 2013-14 2002-03 2001-02 1999-00 2003-04 2000-01 1996-97 1998-99	9 7 7 7 5 5 5 4 4 4	Patrick Roy Philipp Grubauer Craig Anderson Patrick Roy Semyon Varlamov Patrick Roy Patrick Roy Semyon Varlamov David Aebischer Patrick Roy Patrick Roy	2001-02 2020-21 2009-10 1996-97 2014-15 2002-03 1998-99 2011-12 2003-04 2000-01 1997-98	.927 .925 .924 .923 .923 .922 .921 .920 .920 .919	Semyon Varlamov Patrick Roy David Aebischer Pavel Francouz Patrick Roy Philipp Grubauer Semyon Varlamov Semyon Varlamov Patrick Roy J.S. Giguere	2013-14 2001-02 2003-04 2019-20 1996-97 2020-21 2014-15 2017-18 2002-03 2011-12
41 40 38 38 35 32 32 32 32 32 31	Semyon Varlamov Patrick Roy Craig Anderson Patrick Roy Patrick Roy David Aebischer Patrick Roy (2) Players Tied	2013-14 2000-01 2009-10 1996-97 2002-03 2003-04 2001-02 1999-00 1998-99	4	Clint Malarchuk  S-AGAINST AVERAGE (QU/ Patrick Roy Philipp Grubauer David Aebischer Patrick Roy Patrick Roy David Aebischer J.S. Giguere Patrick Roy Patrick Roy Patrick Roy Patrick Roy Patrick Roy Patrick Roy	1985-86	4235 3835 3773 3769 3704 3703 3698 3648 3640 3585	Craig Anderson Patrick Roy Patrick Roy Patrick Roy Patrick Roy Patrick Roy David Aebischer Patrick Roy Patrick Roy Patrick Roy Patrick Roy Patrick Roy Semyon Varlamov Patrick Roy	2009-10 1997-98 2001-02 2002-03 1999-00 2003-04 1996-97 1998-99 2013-14 2000-01

#### **YEAR-BY-YEAR LEADERS**

YEAR	GOALS		ASSISTS		POINTS		PIM		PP GOALS	
1979-80	R. Cloutier	42	R. Cloutier	46	R. Cloutier	88	P. Baxter	145	R. Cloutier	13
1980-81	J. Richard	52	Pe. Stastny	70	Pe. Stastny	109	D. Hunter	226	J. Richard	16
1981-82	Pe. Stastny	46	Pe. Stastny	93	Pe. Stastny	139	D. Hunter	272	Pe. Stastny	16
1982-83	M. Goulet	57	Pe. Stastny	77	Pe. Stastny	124	D. Hunter	206	M. Stastny	13
1983-84	M. Goulet	56	Pe. Stastny	73	M. Goulet	122	D. Hunter	232	Goulet/Pe.Stastny	11
1984-85	M. Goulet	55	Pe. Stastny	68	Pe. Stastny	100	D. Hunter	209	M. Goulet	17
1985-86	M. Goulet	53	Pe. Stastny	81	Pe. Stastny	122	D. Hunter	265	M. Goulet	28
1986-87	M. Goulet	49	Pe. Stastny	52	M. Goulet	96	B. McRae	149	M. Goulet	17
1987-88	M. Goulet	48	Pe. Stastny	65	Pe. Stastny	111	G. Donnelly	301	M. Goulet	29
1988-89	W. Poddubny	38	Pe. Stastny	50	Pe. Stastny	85	S. Finn	235	W. Poddubny	14
1989-90	J. Sakic	39	J. Sakic	63	J. Sakic	102	P. Gillis	234	Pe. Stastny	10
1990-91	J. Sakic	48	J. Sakic	61	J. Sakic	109	S. Finn	228	J. Sakic	12
1991-92	O. Nolan	42	J. Sakic	65	J. Sakic	94	S. Finn	194	O. Nolan	17
1992-93	J. Sakic	48	M. Sundin	67	M. Sundin	114	O. Nolan	185	J. Sakic	20
1993-94	M. Sundin	32	J. Sakic	64	J. Sakic	92	S. Finn	159	M. Ricci	13
1994-95	O. Nolan	30	J. Sakic	43	J. Sakic	62	C. Simon	106	O. Nolan	13
1995-96	J. Sakic	51	P. Forsberg	86	J. Sakic	120	C. Simon	250	V. Kamensky	18
1996-97	A. Deadmarsh	33	P. Forsberg	58	P. Forsberg	86	B. Severyn	193	Ozolinsh/Jones	13
1997-98	J. Sakic	27	P. Forsberg	66	P. Forsberg	91	J. Odgers	213	J. Sakic	12
1998-99	J. Sakic	41	P. Forsberg	67	P. Forsberg	97	J. Odgers	259	J. Sakic	12
1999-00	M. Hejduk	36	J. Sakic	53	J. Sakic	81	J. Odgers	162	M. Hejduk	13
2000-01	J. Sakic	54	J. Sakic	64	J. Sakic	118	S. Parker	155	J. Sakic	19
2001-02	J. Sakic	26	J. Sakic	53	J. Sakic	79	S. Parker	154	R. Blake	10
2002-03	M. Hejduk	50	P. Forsberg	77	P. Forsberg	106	A. Foote	88	M. Hejduk	18
2003-04	M. Hejduk	35	Sakic/Tanguay	54	J. Sakic	87	P. Worrell	179	M. Hejduk	16
2004-05		00		01		01		170		10
2005-06	Sakic/Svatos	32	J. Sakic	55	J. Sakic	87	I. Laperriere	116	M. Hejduk	14
2006-07	J. Sakic	36	J. Sakic	64	J. Sakic	100	I. Laperriere	133	J. Sakic	16
2007-08	M. Hejduk	29	Pa. Stastny	47	Pa. Stastny	71	I. Laperriere	140	M. Heiduk	8
2008-09	M. Hejduk	27	R. Smyth	33	Hejduk/Smyth	59	I. Laperriere	163	Hejduk/Smyth	10
2009-10	C. Stewart	28	Pa. Stastny	59	Pa. Stastny	79	C. McLeod	138	M. Duchene	10
2010-11	Duchene/Jones	27	Duchene/Liles	40	M. Duchene	67	C. McLeod	189	M. Hejduk	10
2011-12	G. Landeskog	22	R. O'Reilly	37	R. O'Reilly	55	C. McLeod	164	Pa. Stastny	7
2012-13	P. Parenteau	18	M. Duchene	26	Duchene/Parenteau	43	C. McLeod	83	P. Parenteau	6
2013-14	R. O'Reilly	28	M. Duchene	47	M. Duchene	70	C. McLeod	122	R. O'Reilly	9
2014-15	J. Iginla	29	T. Barrie	41	Iginla/Landeskog	59	C. McLeod	191	lginla/Landeskog	8
2015-16	M. Duchene	30	C. Soderberg	39	M. Duchene	59	C. McLeod	138	J. Iginla	13
2016-17	M. Rantanen	20	N. MacKinnon	37	N. MacKinnon	53	N. Zadorov	73	G. Landeskog	5
2017-18	N. MacKinnon	39	N. MacKinnon	58	N. MacKinnon	97	N. Zadorov	103	MacKinnon/Rantanen	12
2018-19	N. MacKinnon	41	N. MacKinnon	58	N. MacKinnon	99	I. Cole	115	M. Rantanen	16
2019-20	N. MacKinnon	35	N. MacKinnon	58	N. MacKinnon	93	N. Kadri	97	N. MacKinnon	12
2020-21	M. Rantanen	30	N. MacKinnon	45	M. Rantanen	66	R. Graves	55	Landeskog/Rantanen	9
2020 21	ATT HATTAITON	30	71. Magranion	10	.m. nananon	- 50	11. 3.4700	30	zarraconog/Harrianon	9

## **YEAR-BY-YEAR LEADERS**

#### YEAR-BY-YEAR LEADERS

	OU COM C		011 0041 0		DI IIO /MINIIO		OUOTO		TOL/OARAE	
YEAR	SH GOALS		GW GOALS		PLUS/MINUS		SHOTS		TOI/GAME	
1979-80	(4) Players Tied	1	M. Tardif	4	R. Ftorek	6	R. Cloutier	254		
1980-81	(3) Players Tied	2	J. Richard	6	M. Marois	11	M. Goulet	265		
1981-82	M. Goulet	6	R. Cloutier	5	M. Goulet	35	M. Goulet	251		
1982-83	M. Goulet	4	A. Stastny	7	M. Goulet	30	M. Goulet	256		
1983-84	W. Paiement	3	M. Goulet	16	M. Goulet	62	M. Goulet	239		
1984-85	Hunter/McKegney	3	Pe. Stastny	9	B. Bell	30	M. Goulet	257		
1985-86	Anderson/Cote	3	Pe. Stastny	8	D. Shaw	13	M. Goulet	244		
1986-87	(3) Players Tied	2	M. Goulet	6	J. Brown	11	M. Goulet	276		
1987-88	Eagles/Jackson	2	(3) Players Tied	4	G. Duchesne	8	M. Goulet	284		
1988-89	M. Hough	3	P. Stastny	5	R. Moller	2	J. Brown	276		
1989-90	C. Loiselle	3	J. Brown	3	C. Wolanin	2	J. Sakic	234		
1990-91	J. Sakic	3	J. Sakic	7	S. Morin	6	J. Sakic	245		
1991-92	J. Sakic	3	G. Paslawski	4	M. Tatarinov	8	M. Sundin	231		
1992-93	S. Young	6	M. Ricci	10	C. Leschyshyn	25	J. Sakic	264		
1993-94	M. Ricci	3	J. Sakic	9	C. Wolanin	16	J. Sakic	279		
1994-95	S. Young	3	O. Nolan	8	C. Leschyshyn	29	S. Young	167		
1995-96	J. Sakic	6	C. Lemieux	10	C. Leschyshyn	32	J. Sakic	339		
1996-97	P. Forsberg	4	K. Jones	7	P. Forsberg	31	J. Sakic	261		
1997-98	P. Forsberg	3	P. Forsberg	7	U. Krupp	21	C. Lemieux	261		
1998-99	J. Sakic	5	C. Lemieux	8	P. Forsberg	27	C. Lemieux	292		
1999-00	(3) Players Tied	1	M. Hejduk	9	J. Sakic	30	J. Sakic	242	A. Foote	25:52
2000-01	J. Sakic	3	J. Sakic	12	J. Sakic	45	J. Sakic	332	R. Bourgue	26:06
2001-02	(6) Players Tied	1	C. Drury	6	G. deVries	18	J. Sakic	260	R. Blake	27:35
2002-03	R. Blake	2	D. Morris	7	Forsberg/Hejduk	52	R. Blake	269	R. Blake	26:21
2003-04	D. Hinote	2	M. Hejduk	6	A. Tanguay	30	J. Sakic	253	R. Blake	24:23
2004-05		_		O		00		200		21.20
2005-06	(3) Players Tied	2	M. Svatos	9	M. Hejduk	13	R. Blake	264	R. Blake	24:22
2006-07	B. Richardson	3	Hejduk/Stastny	6	K. Klee	18	J. Sakic	258	B. Clark	23:40
2007-08	Finger/Hejduk	1	Svatos/Wolski	6	Pa. Stastny	22	M. Hejduk	205	B. Clark	23:09
2008-09	(4) Players Tied	i	(3) Players Tied	3	B. Guite	2	R. Smyth	257	S. Hannan	22:22
2009-10	Jones/O'Reilly	2	C. Stewart	5	W. Wolski	15	C. Stewart	221	K. Quincey	23:36
2010-11	Mauldin/Winnik	2	D. Jones	4	G. Mauldin	5	M. Duchene	202	J. Liles	22:00
2011-12	(5) Players Tied	1	Jones/Landeskog	5	G. Landeskog	20	G. Landeskog	270	K. Quincey	22:21
2012-13	G. Landeskog	3	M. Duchene	3	C. Kobasew	6	M. Duchene	132	T. Barrie	21:34
2012-13	(3) Players Tied	1	Duchene/O'Reilly	6	G. Landeskog	21	N. MacKinnon	241	E. Johnson	23:00
2013-14	(4) Players Tied	1	Duchene/Tanguay	4	T. Barrie	5	G. Landeskog	214	E. Johnson	24:25
2015-16	Comeau/Johnson	2	Duchene/MacKinnon	6	Z. Redmond	5	N. MacKinnon	245	F. Beauchemin	25:04
2015-10	N. MacKinnon	2	N. MacKinnon	4	S. Henley	1	N. MacKinnon	251	T. Barrie	23:18
2010-17	B. Comeau	3	N. MacKinnon	12	P. Nemeth	27	N. MacKinnon	284	E. Johnson	25:26
2017-18	Compher/Soderberg	3		9	N. MacKinnon	20	N. MacKinnon	284 365	N. MacKinnon	25:26
			G. Landeskog							
2019-20	M. Calvert	3	A. Burakovsky	6	R. Graves	40	N. MacKinnon	318	S. Girard	21:18
2020-21	V. Nichushkin	1	G. Landeskog	8	M. Rantanen	30	N. MacKinnon	206	D. Toews	24:46

#### **RECORDS VS. SINGLE OPPONENT**

BECOT	DOINTO NO	ONE TEAM	OAREER
MUST	PUINTS VS	S. ONE TEAM.	LAKEEK

Peter Stastny 115 vs. Hartford/Carolina Joe Sakic 103 vs. Calgary Joe Sakic 99 vs. Edmonton Michel Goulet 98 vs. Hartford/Carolina Joe Sakic 97 vs. Vancouver

#### MOST GOALS VS. ONE TEAM, CAREER

Michel Goulet60vs. Hartford/CarolinaMichel Goulet50vs. MontrealMichel Goulet42vs. BostonJoe Sakic40vs. Calgary

#### MOST ASSISTS VS. ONE TEAM, CAREER

Peter Stastny 77 vs. Hartford/Carolina
Peter Stastny 69 vs. Boston
Joe Sakic 66 vs. Vancouver
Joe Sakic 63 vs. Calgary

#### MOST POINTS VS. ONE TEAM, SEASON

 Joe Sakic
 20
 2006-07 vs. Calgary

 Peter Stastny
 20
 1987-88 vs. Hartford

 Peter Stastny
 18
 1982-83 vs. Hartford

#### MOST GOALS VS. ONE TEAM, SEASON

Michel Goulet 13 1982-83 vs. Hartford Michel Goulet 11 1981-82 vs. Hartford Michel Goulet 9 1987-88 vs. Montreal Michel Goulet 9 1986-87 vs. Buffalo

#### MOST ASSISTS VS. ONE TEAM, SEASON

 Joe Sakic
 15
 2006-07 vs. Calgary

 Peter Stastny
 14
 1987-88 vs. Hartford

 Peter Stastny
 13
 1981-82 vs. Boston

 Peter Stastny
 13
 1982-83 vs. Hartford

#### ${\bf MOST\ WINS\ VS.\ ONE\ TEAM,\ SEASON}$

Ron Hextall 6 1992-93 vs. Ottawa (9) Times 5

#### MOST SHUTOUTS VS. ONE TEAM, SEASON

Philipp Grubauer 3 2020-21 vs. San Jose Craig Anderson 3 2009-10 vs. Edmonton Patrick Roy 3 1998-99 vs. St. Louis

## **YEAR-BY-YEAR LEADERS**

### YEAR-BY-YEAR GOALTENDING LEADERS

ILAII DI	ILAN GUALILINE	IIIU LLA								
YEAR	GAMES		WINS		SHUTOUTS		GAA		SAVE PCT	
1979-80	M. Dion	50	M. Dion	15	M. Dion	2	M. Dion	3.70		
1980-81	M. Plasse	33	D. Bouchard	19	D. Bouchard	2	D. Bouchard	3.17		
1981-82	D. Bouchard	60	D. Bouchard	27	D. Bouchard	1	D. Bouchard	3.86		
1982-83	D. Bouchard	50	D. Bouchard	20	J. Garrett	3	D. Bouchard	4.01	D. Bouchard	.875
1983-84	D. Bouchard	56	D. Bouchard	29	Bouchard/Gosselin	1	D. Bouchard	3.20	D. Bouchard	.880
1984-85	M. Gosselin	35	M. Gosselin	19	Gosselin/Sevigny	1	M. Gosselin	3.34	M. Gosselin	.877
1985-86	C. Malarchuk	46	C. Malarchuk	26	C. Malarchuk	4	C. Malarchuck	3.21	C. Malarchuk	.895
1986-87	C. Malarchuk	54	C. Malarchuk	18	C. Malarchuk	1	M. Gosselin	3.18	C. Malarchuk	.884
1987-88	M. Gosselin	54	M. Gosselin	20	M. Gosselin	2	M. Brunetta	3.72	M. Brunetta	.874
1988-89	M. Gosselin	39	M. Gosselin	11			R. Tugnutt	3.60	R. Tugnutt	.890
1989-90	R. Tugnutt	35	R. Tugnutt	5			R. Tugnutt	4.61	R. Tugnutt	.856
1990-91	R. Tugnutt	56	R. Tugnutt	12			R. Tugnutt	4.04	R. Tugnutt	.885
1991-92	R. Tugnutt	30	S. Fiset	7	(3) Players Tied	1	J. Cloutier	3.93	J. Cloutier	.876
1992-93	R. Hextall	54	R. Hextall	29			S. Fiset	3.40	R. Hextall	.888
1993-94	S. Fiset	50	S. Fiset	20	S. Fiset	2	J. Thibault	3.31	J. Thibault	.892
1994-95	S. Fiset	32	S. Fiset	17	S. Fiset	2	J. Thibault	2.34	J. Thibault	.917
1995-96	P. Roy	39	P. Roy/S. Fiset	22	P. Roy/S. Fiset	1	P. Roy	2.68	P. Roy	.909
1996-97	P. Roy	62	P. Roy	38	P. Roy	7	P. Roy	2.32	P. Roy	.923
1997-98	P. Roy	65	P. Roy	31	P. Roy	4	P. Roy	2.39	P. Roy	.916
1998-99	P. Roy	61	P. Roy	32	P. Roy	5	P. Roy	2.29	P. Roy	.917
1999-00	P. Roy	63	P. Roy	32	M. Denis	3	P. Roy	2.28	P. Roy	.914
2000-01	P. Roy	62	P. Roy	40	P. Roy	4	P. Roy	2.21	P. Roy	.913
2001-02	P. Roy	63	P. Roy	32	P. Roy	9	P. Roy	1.94	P. Roy	.925
2002-03	P. Roy	63	P. Roy	35	P. Roy	5	P. Roy	2.18	P. Roy	.920
2003-04	D. Aebischer	62	D. Aebischer	32	D. Aebischer	4	D. Aebischer	2.09	D. Aebischer	.924
2004-05										
2005-06	D. Aebischer	43	D. Aebischer	25	D. Aebischer	3	P. Budaj	2.86	P. Budaj	.900
2006-07	P. Budaj	57	P. Budaj	31	P. Budaj	3	P. Budaj	2.68	P. Budaj	.905
2007-08	J. Theodore	53	J. Theodore	28	J. Theodore	3	J. Theodore	2.44	J. Theodore	.910
2008-09	P. Budaj	56	P. Budaj	20	P. Budaj	2	P. Budaj	2.86	P. Budaj	.899
2009-10	C. Anderson	71	C. Anderson	38	C. Anderson	7	C. Anderson	2.64	C. Anderson	.917
2010-11	P. Budaj	45	P. Budaj	15	P. Budaj	1	P. Budaj	3.20	C. Anderson	.897
2011-12	S. Varlamov	53	S. Varlamov	26	S. Varlamov	4	J. Giguere	2.27	J. Giguere	.919
2012-13	S. Varlamov	35	S. Varlamov	11	S. Varlamov	3	J. Giguere	2.84	J. Giguere	.908
2013-14	S. Varlamov	63	S. Varlamov	41	Giguere/Varlamov	2	S. Varlamov	2.41	S. Varlamov	.927
2014-15	S. Varlamov	57	S. Varlamov	28	S. Varlamov	5	S. Varlamov	2.56	S. Varlamov	.921
2015-16	S. Varlamov	57	S. Varlamov	27	S. Varlamov	2	S. Varlamov	2.81	S. Varlamov	.914
2016-17	C. Pickard	50	C. Pickard	15	C. Pickard	2	C. Pickard	2.98	C. Pickard	.904
2017-18	S. Varlamov	51	S. Varlamov	24	Bernier/Varlamov	2	S. Varlamov	2.68	S. Varlamov	.920
2018-19	S. Varlamov	49	S. Varlamov	20	P. Grubauer	3	P. Grubauer	2.64	P. Grubauer	.917
2019-20	P. Grubauer	36	P. Francouz	21	P. Grubauer	2	P. Francouz	2.41	P. Francouz	.923
2020-21	P. Grubauer	40	P. Grubauer	30	P. Grubauer	7	P. Grubauer	1.95	P. Grubauer	.922

NO	NAME	DATE	OPPONENT	NO	NAME	DATE	OPPONENT
70	Ron Tugnutt	March 21, 1991	at Boston	57	Semyon Varlamov	Nov. 2, 2017	Carolina
57	Semyon Varlamov	Nov. 2, 2017	Carolina	54	Semyon Varlamov	Jan. 6, 2015	at Chicago
54	Semyon Varlamov	Jan. 6, 2015	at Chicago	51	Semyon Varlamov	Dec. 11, 2016	at Toronto
51	Semyon Varlamov	Dec. 11, 2016	at Toronto	51	Patrick Roy	Dec. 10, 1997	at Toronto
51	Patrick Roy	Dec. 10, 1997	at Toronto	50	Semyon Varlamov	Feb. 16, 2013	at Edmonton
50	Semyon Varlamov	Feb. 16, 2013	at Edmonton	49	Semyon Varlamov	Oct. 28, 2014	San Jose
49	Semyon Varlamov	Oct. 28, 2014	San Jose	48	Craig Anderson	Oct. 24, 2009	Detroit
49	Jacques Cloutier	Feb. 23, 1991	at Calgary	48	Craig Anderson	March 14, 2010	at Dallas
49	Scott Gordon	Feb. 4, 1990	Boston	48	Patrick Roy	Oct. 15, 1997	at Edmonton

## **ALL-TIME SCORING STREAKS**

#### LONGEST POINT STREAKS

GM	PLAYER	DATES
30	Mats Sundin	Oct. 8 - Dec. 10, 1992 (start of season)
20	*Paul Stastny	Feb. 3 - March 17, 2007
19	Peter Stastny	Nov. 29, 1983 - Jan. 14, 1984
18	Peter Stastny	Jan. 17 - Feb. 23, 1982
16	Alex Tanguay	Feb. 6 - March 7, 2003
16	Peter Stastny	Oct. 8 - Nov. 13, 1987 (start of season)
16	Peter Stastny	Feb. 10 - March 15, 1983
16	*Peter Stastny	Oct. 25 - Nov. 30, 1980
15	Nathan MacKinnon	March 27 - April 28, 2021
15	Steve Duchesne	Nov. 3-30, 1992
15	J.F. Sauve	Nov. 30, 1985 - Jan. 2, 1986
15	Michel Goulet	Feb. 25 - March 25, 1984
14	Mikko Rantanen	Nov. 18 - Dec. 15, 2018
14	Nathan MacKinnon	Feb. 24 - March 22, 2018
14	Joe Sakic	Feb. 29 - March 29, 2000
14	Michel Goulet	Oct. 19 - Nov. 22, 1985

GM	PLAYER	DATES
13	Nathan MacKinnon	Oct. 3 - Nov. 1, 2019 (start of season)
13	*Nathan MacKinnon	Jan. 25 - March 6, 2014
13	Joe Sakic	March 12 - April 9, 2006
13	Milan Hejduk	Feb. 11 - March 7, 2003
13	Milan Hejduk	Dec. 6, 2002 - Jan. 2, 2003
13	Valeri Kamensky	March 2-31, 1993
13	Joe Sakic	Feb. 26 - March 24, 1992
13	Peter Stastny	Dec. 19, 1985 - Jan. 17, 1986
13	*Marian Stastny	Nov. 9 - Dec. 2, 1981
13	Marc Tardif	March 4-31, 1981
13	Michel Goulet	Nov. 24 - Dec. 21, 1980

<sup>\* -</sup> indicates rookie

#### LONGEST GOAL STREAKS

	LUNGLUI	UUAL UTIILANU
GM	PLAYER	DATES
9	Michel Goulet	Dec. 14, 1983 - Jan. 5, 1984
7	Milan Hejduk	Feb. 11-23, 2003
7	Joe Sakic	Feb. 29 - March 14, 2000
7	Joe Sakic	Oct. 7-22, 1997
7	Peter Stastny	March 11-25, 1984
6	Mikko Rantanen	Jan. 15-26, 2021
6	Nathan MacKinnon	Oct. 4-16, 2018
6	Joe Sakic	March 13-24, 2001
6	Peter Forsberg	Dec. 13-27, 1997
6	Peter Forsberg	March 3-14, 1997
6	Joe Sakic	March 22 - April 1, 1990
6	Michel Goulet	Dec. 18-31, 1985
6	Michel Goulet	Oct. 24 - Nov. 5, 1985
6	Michel Goulet	Dec. 20-31, 1984
6	Michel Goulet	Nov. 13-24, 1984
6	Michel Goulet	Jan. 21 - Feb. 1, 1983
6	Real Cloutier	Feb. 23 - March 6, 1982

#### LONGEST ASSIST STREAKS

GM	PLAYER	DATES
12	Joe Sakic	Feb. 27 - March 24, 1992
10	Joe Sakic	Feb. 6-24, 2007
10	Joe Sakic	Dec. 27, 1999 - Jan. 17, 2000
9	John-Michael Liles	Oct. 7-26, 2010
8	Nathan MacKinnon	April 5-24, 2021
8	Mikko Rantanen	Oct. 4-20, 2018
8	Joe Sakic	Oct. 19 - Nov. 5, 2007
8	Andrew Brunette	March 7-25, 2007
8	Alex Tanguay	Feb. 8-21, 2003
8	Alex Tanguay	Nov. 1-16, 2000

#### FRANCHISE ROOKIE GOAL-SCORING STREAKS

GM	PLAYER	DATES
5	Anton Stastny	Dec. 14-23, 1980
4	Paul Stastny	Feb. 6-13, 2007
4	Marek Svatos	Jan. 5-11, 2006
4	Andrei Kovalenko	Feb. 28 - March 6, 1993
4	Joe Sakic	Oct. 8-14, 1988
4	Marian Stastny	Oct. 28 - Nov. 4, 1981
4	Marian Stastny	Feb. 27 - March 6, 1982

#### **LONGEST WINNING STREAKS, GOALTENDER**

PLAYER	GAMES	DATES
Patrick Roy	11 games	Jan. 12 - Feb. 7, 1999
Jonathan Bernier	9 games	Dec. 31, 2017 - Jan. 22, 2018
Stephane Fiset	9 games	Oct. 18 - Nov. 18, 1995
Philipp Grubauer	8 games	March 10-25, 2021
Jocelyn Thibault	8 games	March 6-26, 1995
J.S. Giguere	7 games	Oct. 10 - Dec. 6, 2013
Andrew Raycroft	7 games	Nov. 29, 2008 - Jan. 10, 2009

PLAYER	GAMES	DATES
David Aebischer	7 games	Jan. 3-17, 2006
David Aebischer	7 games	Oct. 21 - Nov. 10, 2005
Patrick Roy	7 games	Jan. 10-30, 2001
Patrick Roy	7 games	Oct. 10-28, 2000
Clint Malarchuk	7 games	Dec. 31, 1985 - Jan. 11, 1986
Dan Bouchard	7 games	Nov. 24 - Dec. 10, 1983

# **ALL-TIME HAT TRICKS**

### HAT TRICKS

1979-80   1.   Real Goutler   Oct. 10, 1979   ATL 5 vs OUE 3   Daniel Bouchard   Goutler   Mar. 20, 1980   NY1 9 vs OUE 6   Glein Resch	
1980-81   4. John Wensink   Dec. 14, 1980   EDM 5 vs QUE 6	
S	
6. Peter Stastry 7. Anton Stastry 7. Anton Stastry 8.* Peter Stastry (4 goals) 8.* Peter Stastry (4 goals) 9. Anton Stastry 10. Jacques Richard 10. Jacques Richard 11. Robbie Ptorek 11. Robbie Ptorek 12. Miroslav Frycer 12. Miroslav Frycer 13. Dale Hunter 14. Real Cloutier 15. Peter Stastry 16. Miroslav Frycer 17. Miroslav Frycer 18. Miroslav Frycer 1981 1981 10. First Stastry 10. Ct. 24, 1981 10. Ut 6 at WSH 3 10. Mike Palmateer 1981 10. Miroslav Frycer 10. Way 28, 1981 10. Ut 7 at 1.4 8 10. Miroslav Frycer 10.	
9. Anton Stastny	
9. Anton Stastry	
11.   Robbie Ftorek   Mar. 18, 1981   QUE 6 at WSH 4   Mike Palmaterer (2)   Dave Parro (1)	
11. Robbie Forek	
1981-82   12.   Miroslav Frycer   Oct. 17, 1981   TOR 4 vs QUE 6   Michel Larocque   (14)   13.   Dale Hunter   Oct. 21, 1981   QUE 6 at WSH 3   Mike Palmateer   (14)   Mise Palmateer   Oct. 24, 1981   QUE 6 at WSH 3   Mike Palmateer   (15. Peter Stastny   Oct. 27, 1981   QUE 7 at LA 8   Mario Lessard   Miroslav Frycer   Nov. 22, 1981   QUE 6 at BOS 1   Marco Baron   Marco Baron   17.   Marc Tardif   Nov. 28, 1981   NYR 4 vs QUE 7   Steve Weeks   QUE 9   Ron Low   19.   Marc Tardif   Dec. 12, 1981   STL 6 vs QUE 4   Mike Liut   QUE Miroslav Frycer   Feb. 2, 1982   CH1 vs QUE 8   Philippe Myre   QUE Miroslav Frycer   Feb. 16, 1982   WPG 3 vs QUE 7   Doug Soetaert   QUE 8   Absolute   QUE 8 at BOS 5   Marco Baron (2)   Marco Baron (2)   QUE 8 at BOS 5   Rogatien Vachon (1)   Rogatien Vachon (1)   Rogatien Vachon (1)   QUE 8   Marco Baron (2)   Rogatien Vachon (1)   Rogatien Vachon (1)   QUE 8   Marco Baron (2)   Rogatien Vachon (1)   Rogatien Vachon (1)   QUE 8   Marco Baron (2)   Rogatien Vachon (1)   Rogatien Vachon (1)   QUE 8   Marco Baron (2)   Rogatien Vachon (1)   Rogatien Vachon (2)   Rogatien Vachon (3)   Real Cloutier   Que 7, 1982   Rog 7   Rog 10   Rogatien Vachon (2)   Rogatien Vachon (3)   Real Cloutier   Que 7, 1982   Rog 7   Rog QUE 8   Rog 7   Rog Millen (2)   Rogatien Vachon (3)   Real Cloutier   Que 7, 1982   Rog 7   Rog QUE 8   Rog 7   Rog QUE 9   Rog 7   Rog Millen (2)   Rogatien Vachon (3)   Rogatien Vachon (4)   Rogatien Vachon (4)   Rogatien Vachon (5)   Rogatien Vachon (6)   Rogatien Vachon	
14. Real Cloutier	
20. Microslav Frycer Feb. 2, 1982 COL 7 x QUE 8 Philippe Myre 22. Miroslav Frycer Feb. 16, 1982 WPG 3 vs QUE 7 23. Wilf Palement Mar. 13, 1982 CHI 3 vs QUE 9 Worze Stastny Apr. 1, 1982 QUE 8 at BOS 5 Marco Baron (2) Peter Stastny Oct. 6, 1982 QUE 8 at BOS 5 Marco Baron (2) Rogatien Vachon  1982-83 26. Peter Stastny Oct. 6, 1982 QUE 6 at BUF 4 (10) 27. Peter Stastny Oct. 9, 1982 BUF 4 vs QUE 6 Marian Stastny Oct. 21, 1982 PIT 4 vs QUE 8 Marian Stastny Oct. 21, 1982 PIT 4 vs QUE 8 Marian Stastny Oct. 26, 1982 PIT 4 vs QUE 8 Marian Stastny Nov. 16, 1982 BOS 7 vs QUE 4 Pete Peters 31. Real Cloutier Dec. 7, 1982 BOS 5 vs QUE 10 Peter Peters (1) Mike Morfat (2)  32. Peter Stastny Dec. 11, 1982 QUE 7 at PIT 4 Denis Herron  33. Real Cloutier Jan. 29, 1983 HFD 3 vs QUE 10  Mar. 6, 1983 QUE 7 at HDF 3 Greg Millen  1983-84 36. Dale Hunter Oct. 4, 1983 NYI 3 vs QUE 7 Roland Melanson	
20. Microslav Frycer Feb. 2, 1982 COL 7 x QUE 8 Philippe Myre 22. Miroslav Frycer Feb. 16, 1982 WPG 3 vs QUE 7 23. Wilf Palement Mar. 13, 1982 CHI 3 vs QUE 9 Worze Stastny Apr. 1, 1982 QUE 8 at BOS 5 Marco Baron (2) Peter Stastny Oct. 6, 1982 QUE 8 at BOS 5 Marco Baron (2) Rogatien Vachon  1982-83 26. Peter Stastny Oct. 6, 1982 QUE 6 at BUF 4 (10) 27. Peter Stastny Oct. 9, 1982 BUF 4 vs QUE 6 Marian Stastny Oct. 21, 1982 PIT 4 vs QUE 8 Marian Stastny Oct. 21, 1982 PIT 4 vs QUE 8 Marian Stastny Oct. 26, 1982 PIT 4 vs QUE 8 Marian Stastny Nov. 16, 1982 BOS 7 vs QUE 4 Pete Peters 31. Real Cloutier Dec. 7, 1982 BOS 5 vs QUE 10 Peter Peters (1) Mike Morfat (2)  32. Peter Stastny Dec. 11, 1982 QUE 7 at PIT 4 Denis Herron  33. Real Cloutier Jan. 29, 1983 HFD 3 vs QUE 10  Mar. 6, 1983 QUE 7 at HDF 3 Greg Millen  1983-84 36. Dale Hunter Oct. 4, 1983 NYI 3 vs QUE 7 Roland Melanson	
20. Microslav Frycer Feb. 2, 1982 COL 7 x QUE 8 Philippe Myre 22. Miroslav Frycer Feb. 16, 1982 WPG 3 vs QUE 7 23. Wilf Palement Mar. 13, 1982 CHI 3 vs QUE 9 Worze Stastny Apr. 1, 1982 QUE 8 at BOS 5 Marco Baron (2) Peter Stastny Oct. 6, 1982 QUE 8 at BOS 5 Marco Baron (2) Rogatien Vachon  1982-83 26. Peter Stastny Oct. 6, 1982 QUE 6 at BUF 4 (10) 27. Peter Stastny Oct. 9, 1982 BUF 4 vs QUE 6 Marian Stastny Oct. 21, 1982 PIT 4 vs QUE 8 Marian Stastny Oct. 21, 1982 PIT 4 vs QUE 8 Marian Stastny Oct. 26, 1982 PIT 4 vs QUE 8 Marian Stastny Nov. 16, 1982 BOS 7 vs QUE 4 Pete Peters 31. Real Cloutier Dec. 7, 1982 BOS 5 vs QUE 10 Peter Peters (1) Mike Morfat (2)  32. Peter Stastny Dec. 11, 1982 QUE 7 at PIT 4 Denis Herron  33. Real Cloutier Jan. 29, 1983 HFD 3 vs QUE 10  Mar. 6, 1983 QUE 7 at HDF 3 Greg Millen  1983-84 36. Dale Hunter Oct. 4, 1983 NYI 3 vs QUE 7 Roland Melanson	
21. Miroslav Frycer   Feb. 2, 1982   COL 7 vs QUE 8   Philippé Myre	
23. Wilf Paiement   Mar. 13, 1982   QUE 8 at BOS 5   Marco Baron (2)	
Rogatien Vachon (1)	
1982-83	
28. Marian Stasfny Oct. 21, 1982 PIT 4 vs QUE 8 Greg Millen 29. Michel Goulet Oct. 26, 1982 TOR 4 vs QUE 9 Michel Larocque 30. Marian Stastny Nov. 16, 1982 BOS 7 vs QUE 4 Pete Peeters 31. Real Cloutier Dec. 7, 1982 BOS 5 vs QUE 10 Pete Peeters (1) Mike Moffat (2) 32. Peter Stastny Dec. 11, 1982 QUE 7 at PIT 4 Denis Herron 33. Real Cloutier Jan. 29, 1983 NJ 4 vs QUE 6 Glenn Resch 34. Michel Goulet Mar. 5, 1983 HFD 3 vs QUE 10 Greg Millen (2) 35. Peter Stastny Mar. 6, 1983 QUE 7 at HDF 3 Greg Millen (2) 36. Dale Hunter Oct. 4, 1983 NJ 3 vs QUE 7 Roland Melanson	
30. Marian Stastny 31. Real Cloutier 32. Peter Stastny 32. Peter Stastny 33. Real Cloutier 33. Real Cloutier 34. Michel Goulet 35. Peter Stastny 36. Dele Hunter 37. Peter Stastny 38. Real Cloutier 39. OUE 7 at PIT 4 39. Denis Herron 39. Denis Herron 39. Michel Goulet 39. Michel Goulet 39. OUE 7 at PID 3 30. OUE 7 at PID 3 30. OUE 7 at HDF 3 30. OUE 7 30. OUE	
Mike Moffat (2)   Sign   Sig	
34. Michel Goulet Mar. 5, 1983 HFD 3 vs QUE 10 Greg Millen (2) Mike Veisor (1)  35. Peter Stastny Mar. 6, 1983 QUE 7 at HDF 3 Greg Millen  1983-84 36. Dale Hunter Oct. 4, 1983 NYI 3 vs QUE 7 Roland Melanson	
35.   Peter Stastny   Mar. 6, 1983   QUE 7 at HDF 3   Greg Millen	
1983-84 36. Dale Hunter Oct. 4, 1983 NYI 3 vs. QUE 7 Roland Melanson	
(4) 37. Anton Stastny Oct. 8, 1983 BUF 2 vs. QUE 9 Robert Sauve 38. Michal Coulat Ign. 17, 1984 DOS vs. QUE 7 Deta Postere	
OO. INIGITE GOULET JAIL 17, 1304 DOS 3 VS QUE / FELE FEELEIS	
39. Michel Goulet Mar. 8, 1984 QUE 8 at PIT 6 Denis Herron  1984-85 40. Tony McKegney Oct. 31, 1984 QUE 5 at HFD 3 Greg Millen	
(7) 41 Marian Stastný Dec. 1 1984 HED 4 vs. OUE 8 Greg Millen	
42. Michel Goulet Dec. 29, 1984 PIT 2 vs QUE 10 Denis Herron 43. Paul Gillis Jan. 31, 1985 QUE 5 at BOS 6 Pete Peeters 44. Brent Ashton Feb. 3, 1985 MIN 1 vs QUE 5 Don Beaupre	
45. Brent Ashton Mar. 5, 1985 BOS 4 vs QUE 6 Pete Peeters 46. Michel Goulet Mar. 18, 1985 QUE 8 at BOS 4 Doug Keans	
1985-86 47. Peter Stastny Nov. 28, 1985 QUE 3 at BOS 0 Doug Keans (6) 48.* Michel Goulet (4 goals) Dec. 14, 1985 NJ 3 vs. QUE 9 Alain Chevrier	
49. Brent Ashton Dec. 14, 1985 NJ 3 vs. QUE9 Alain Chevrier	
50. Michel Goulet Mar. 8, 1986 QUE 6 at HFD 3 Mike Liut 51.* Michel Goulet (4 goals) Mar. 17, 1986 QUE 8 at MTL 6 Patrick Roy 52. Peter Stastny Mar. 29, 1986 QUE 5 at LA 3 Roland Melanson	
1986-87 53. Brent Ashton Oct. 28. 1986 LA 2 vs. QUE 6 Darren Eliot	
(4) 54. Michel Goulet Nov. 21, 1986 QUE 6 at BUF 1 Jacques Cloutier 55. Brent Ashton Dec. 13, 1986 BUF 0 vs. QUE 7 Jacques Cloutier 56. Legisland Section 1986 BUF 0 vs. QUE 7 Jacques Cloutier	
56.         Lane Lambert         Apr. 5, 1987         QUE 6 at BOS 4         Bill Řanford           1987-88         57.         Michel Goulet         Oct. 12, 1987         QUE 5 at MTL 2         Patrick Roy	
(6) 58. Peter Stastny Oct. 24, 1987 CGY 7 vs. QUE 5 Mike Vernon 59. Alan Haworth Nov. 3, 1987 STL 3 vs. QUE 4 Greg Millen 60. Michel Goulet Dec. 27, 1987 HFD 3 vs. QUE 5 Mike Liut	
61. Peter Stastny Jan. 26, 1988 LA 3 VS QUE 5 Glenn Healy	
62. Peter Stastný Feb. 21, 1988 QUE 6 at BUF 5 Tom Barrasso  1988-89 63. Joe Sakic Oct. 22, 1988 QUE 3 at NYI 7 Kelly Hrudey	
(5) 64. Walt Poddubny Nov. 3, 1988 QUE 6 at PIT 2 Steve Guenette 65. Joe Sakic Nov. 24, 1988 MTL 3 vs QUE 5 Brian Hayward	
oo." Peter Stastny (4 goals) Pet. 11, 1989 PHT 1 vs. QUE 8 Wettoell Young (2) Frank Pietrangelo (2)	
67. Peter Stastny Mar. 18, 1989 NYR 3 vs QUE 8 Bob Froese 1989-90 68. Joe Sakic Oct. 8,1989 HFD 9 vs QUE 6 Kay Whitmore	
(2) 69. Peter Stastny Nov. 9,1989 QUE 7 at NYI 5 Mark Fitzpatrick (1) Glenn Healy (2)	
1990-91 70. Mats Sundin Nov. 24.1990 WPG 11 vs. OUF 4 Richard Tabaracci	
(5) 71. Bryan Fogarty Dec. 1,1990 BUF 2 vs. QUE 4 Clint Malarchuk 72. Jeff Jackson Jan. 3, 1991 QUE 7 at STL 8 Vincent Riendeau 73. Mets Curdin	
72. Jeff Jackson Jan. 3, 1991 QUE 7 at STL 8 Vincent Riendeau 73. Mats Sundin Feb. 23, 1991 QUE 8 at CGY 10 Mike Vernon 74. Joe Sakic Mar. 19,1991 EDM 7 vs QUE 6 Bill Ranford	
1991-92 75, Owen Nolan Oct. 12,1991 BUF 5 vs. QUF 4 Daren Puppa (4) 76. Owen Nolan Oct. 29,1991 WPG 2 vs. QUF 7 Bob Essensa 77.* Mats Sundin (5 goals) Mar. 5, 1992 QUF 10 at HFD 4 Peter Sidorkiewicz (3)	
Kay Whitmore (2)	
78.* Joe Sakic (4 goals) Apr. 14,1992 BUF 3 vs QUE 7 Clint Malarchuk (4)  1992-93 79. Owen Nolan Oct.10,1992 OTT 2 vs QUE 9 Steve Weeks (1)	
(5) 80. Andrei Kovalenko Nov. 11,1992 QUE 7 at OTT 3 Steve Weeks	
81. Owen Nolan Nov. 26,1992 QUE 5 at TOR 4 Felix Potvin 82. Mate Sundin Der 5,1992 MM 7 vs. DUE 4 Ion Casev	
83 Scott Young Dec. 12, 1992 QUE 8 at SJ 7 Brian Hayward	

# **ALL-TIME HAT TRICKS**

HAT TRICKS (continued)						
	PLAYER	DATE	SCORE	GOALTENDER		
1993-94 (2)	84. Scott Young 85.* Mike Ricci (5 goals)	Dec. 19, 1993 Feb. 17, 1994	SJ 5 vs QUE 7 QUE 8 at SJ 2	Jimmy Waite Arturs Irbe (3), Jimmy Waite (2)		
1994-95 (6)	86. Wendel Clark 87. Uwe Krupp 88. Owen Nolan	Feb. 9, 1995 Mar. 1, 1995 Mar. 6, 1995	BOS 3 vs QUE 4 TB 2 vs QUE 8 NJ 3 vs QUE 6	Vincent Riendean Daren Puppa Martin Brodeur (2)		
	89. Scott Young	Mar. 26, 1995	OTT 4 vs QUE 11	Chris Terreri (1)  Don Beaupre (2)  Cost Billions (1)		
	90. Owen Nolan	Mar. 30, 1995	NYR 4 vs QUE 5	Craig Billington (1) Mike Richter (2) Glenn Healy (1)		
1005.06	91. Owen Nolan 92. Claude Lemieux	Apr. 2, 1995 Nov. 28, 1995	OTT 5 vs QUE 7 COL 7 at NYI 3	Don Beaupre		
1995-96 (6)	93. Valeri Kamensky	Dec. 5, 1995	SJ 2 vs COL 12	Jamie McLennan Chris Terreri (2) Wade Flaherty (1)		
	94. Claude Lemieux 95. Peter Forsberg 96. Peter Forsberg 97. Valeri Kamensky	Jan. 16, 1996 Feb. 11, 1996 Feb. 19, 1996 Mar. 20, 1996	COL 5 at PIT 2 COL 5 at PHI 3 COL 7 at EDM 5 COL 5 at LA 2	Ken Wregget Ron Hextall Curtis Joseph Kelly Hrudey		
1996-97 (5)	98. Eric Lacroix 99. Scott Young	Oct. 15, 1996 Nov. 9, 1996	EDM 2 vs COL 7 MTL 2 vs COL 5	Curtis Joseph Pat Jablonski		
,	100. Joe Sakic 101. Valeri Kamensky 102. Peter Forsberg	Nov. 9, 1996 Mar. 14, 1997 Mar. 26, 1997 Apr. 2, 1997	PIT 3 vs COL 6 COL 5 at DET 6 COL 5 at CGY 1	Ken Wregget Mike Vermon Trevor Kidd		
1997-98 (2)	103. Claude Lemeiux 104. Valeri Kamensky	Nov. 18, 1997 Jan. 3, 1998	COL 6 at WSH 6 COL 5 at PIT 4	Bill Ranford Peter Skudra		
1998-99	105. Valeri Kamensky 106. Joe Sakic	Nov. 6, 1998 Feb. 19, 1999	COL 5 at FDM 2 COL 4 at NSH 4	Bob Essensa Mike Dunham		
(4)	107. Peter Forsberg 108. Theo Fleury	Mar. 3, 1999 Mar. 28,1999	COL 7 at FLA 5 COL 5 vs LA 2	Sean Burke Jamie Storr (1)		
1999-00	109. Sandis Ozolinsh	Dec. 6, 1999	COL 5 vs VAN 2	Stephane Fiset (2) Kevin Weekes		
(5)	110. Adam Deadmarsh 111. Shion Podein	Jan. 5, 2000 Feb. 18, 2000	COL 4 vs CGY 0 COL 4 at NYR 2	Fred Brathwaite Mike Richter		
	112. Joe Sakic 113. Joe Sakic	Mar. 7, 2000 Mar. 23, 2000	COL 8 at CGY 3 COL 4 at PHO 2	Fred Brathwaite Bob Essensa		
2000-01	114. Joe Sakic 115. Joe Sakic	Dec. 12, 2000 Apr. 4, 2001	COL 5 vs LAK 2 COL 5 vs EDM 3	Jamie Storr Tommy Salo		
2001-02 (2)	116. Radim Vrbata 117. Seven Reinprecht	Feb. 8, 2002 Apr. 3, 2002	COL 6 at MIN 0 COL 6 vs ATL 0	Emmanuel Fernandez Frederic Cassivi		
2002-03 (6)	118. Peter Forsberg 119. Steven Reinprecht	Dec. 29, 2002 Jan. 4, 2003	COL 6 vs LAK 1 COL 6 at SJS 1	Felix Potvin Evgeni Nabokov (1)		
	120. Milan Hejduk 121. Peter Forsberg	Feb. 8, 2003 Feb. 9, 2003	COL 5 vs DET 3 COL 4 vs CGY 2	Miikka Kiprusoff (2) Curtis Joseph Roman Turek		
	122. Joe Sakic 123. Alex Tanguay	Mar. 13, 2003 Mar. 22, 2003	COL 5 at CBJ 1 COL 8 vs CHI 1	Marc Denis Craig Anderson		
2003-04 (5)	124. Peter Forsberg	Oct. 23, 2003	COL 6 vs EDM 1	Ty Conklin (2) Tommy Salo (1)		
(-)	125. Joe Sakic	Dec. 20, 2003	COL 3 at LAK 3	Roman Cechmanek (2) Cristobal Huet (1)		
	126. Alex Tanguay 127. Joe Sakic	Jan. 21, 2004 Mar. 3, 2004	COL 6 at FLA 5 COL 5 vs VAN 5	Roberto Luongo ' Dan Cloutier		
2025.02	128. Milan Hejduk	Mar. 8, 2004	COL 9 at VAN 2	Dan Cloutier (1) Johan Hedberg (2)		
2005-06	129. Marek Svatos 130. Marek Svatos	Oct. 10, 2005 Jan. 9, 2006	COL 7 vs CGY 3 COL 6 vs STL 1	Miikka Kiprusoff Jason Bacashihua		
2006-07 (3)	131. Andrew Brunette 132. Milan Hejduk 133. Milan Hejduk	Dec. 19, 2006 Feb. 15, 2007 Apr. 5, 2007	COL 7 at EDM 6 COL 7 at CGY 5 COL 3 at VAN 1	Dwayne Roloson Miikka Kiprusoff Roberto Luongo		
2007-08	134. Paul Stastny 135. Joe Sakic	Oct. 3, 2007 Oct. 13, 2007	COL 4 vs DAL 3 COL 5 vs CBJ 1	Marty Turco Pascal Leclaire		
(3)	136. Milan Hejduk	Dec. 9, 2007	COL 9 vs STL 5	Hannu Toivonen		
2008-09 2009-10 (1)	None 137. Chris Stewart	March 6, 2010	COL 7 vs STL 3	Chris Mason (2) Ty Conklin (1)		
2010-11 (2)	138. Chris Stewart 139. Tomas Fleischmann	Oct. 28, 2010 Dec. 15, 2010	COL 6 at CGY 5 COL 4 at CHI 3	Henrik Karlsson Corey Crawford		
2011-12 (1)	140. Matt Duchene	Nov. 4, 2011	COL 6 at DAL 7	Kari Lehtonen		
2012-13	None					
2013-14 2014-15	None 141. Nathan MacKinnon	Feb. 22, 2015	COL 5 vs TBL 4	Andrei Vasilevskiy		
(1) 2015-16	142. Nathan MacKinnon	Dec. 28, 2015	COL 6 at SJS 3	Martin Jones (2), empty net (1)		
(1) 2016-17 (2)	143. Joe Colborne 144. Mikko Rantanen	Oct. 15, 2016 Feb. 7, 2017	COL 6 vs DAL 5 COL 4 vs MTL 0	Antti Niemi Carey Price		
2017-18 (3)	145. Matt Nieto 146. Gabriel Landeskog	Oct. 24, 2017 Nov. 16, 2017	COL 5 vs DAL 3 COL 6 vs WSH 2	Ben Bishop (2), empty net (1) Philipp Grubauer		
2018-19	147. Gabriel Landeskog 148. Gabriel Landeskog	Dec. 16, 2017	COL 5 vs TBL 6 COL 5 at NJD 3	Peter Budaj Keith Kinkaid		
(2) 2019-20	146. Gabriel Landeskog 149. Carl Soderberg 150. Tyson Jost	Oct. 18, 2018 Jan. 14, 2019	COL 6 at TOR 3  COL 6 at TBL 2	Frederik Andersen (2), empty net (1)  Andrei Vasilevskiy		
(3)	150. Tysoff Jost 151. Joonas Donskoi 152. Mikko Rantanen	Oct. 19, 2019 Nov. 7, 2019 Jan. 4, 2020	COL 6 at TBL 2 COL 9 vs NSH 4 COL 5 at NJD 2	Pekka Rinne (1), Juuse Saros (2) MacKenzie Blackwood (2), empty net (1)		
2020-21 (2)	153. Joonas Donskoi 154. J.T. Compher	March 31, 2021 May 12, 2021	COL 9 vs ARI 3 COL 6 vs LAK 0	Adin Hill (2), Ivan Prosvetov (1) Calvin Petersen		
	•					

## **ALL-TIME HAT TRICKS**

#### **HAT TRICKS BY PLAYER**

Peter Stastny	Nathan MacKinnon 2	Jeff Jackson1
Joe Sakic	Mikko Rantanen 2	Tyson Jost
Michel Goulet	Steven Reinprecht	Andrei Kovalenko
Owen Nolan	Chris Stewart 2	Uwe Krupp
Peter Forsberg	Marek Svatos	Eric Lacroix
Brent Ashton 5	Alex Tanguay 2	Lane Lambert
Real Cloutier 5	Andrew Brunette	Tony McKegney
Milan Hejduk 5	Wendel Clark	Matt Nieto
Valeri Kamensky5	Joe Colborne	Sandis Ozolinsh
Miroslav Frycer 4	J.T. Compher	Wilf Paiement
Mats Sundin 4	Alain Cote	Walt Poddubny
Marc Tardif 4	Adam Deadmarsh1	Shjon Podein
Scott Young 4	Matt Duchene 1	Mike Ricci
Dale Hunter	Tomas Fleischmann	Jacques Richard 1
Gabriel Landeskog	Theo Fleury	Carl Soderberg
Claude Lemeiux	Bryan Fogarty	Paul Stastny
Anton Stastny	Robbie Ftorek	Radim Vrbata
Marian Stastny	Paul Gillis 1	John Wensink
Joonas Donskoi 2	Alan Haworth	

### YOUNGEST PLAYERS TO SCORE HAT TRICK, FRANCHISE HISTORY

PLAYER	AGE	DATE / OPPONENT
Joe Sakic	19 years, 107 days	Oct. 22, 1988 at NY Islanders
Joe Sakic	19 years, 140 days	Nov. 24, 1988 vs. Montreal
Nathan MacKinnon	19 years, 174 days	Feb. 22, 2015 vs. Tampa Bay

OST (	GOALS SCORED IN A SI	INGLE GAME FRANCHISE HISTORY			IN A SINGLE GAME
ì	PLAYER	DATES			ISE HISTORY
5	Mike Ricci	Feb. 17,1994 at San Jose	P	PLAYER	DATES
5	Mats Sundin	March 5, 1992 at Hartford	8	Anton Stastny	Feb. 22, 1981 at Washington
ļ	Joe Sakic	April 14, 1992 vs. Buffalo	8	Peter Stastny	Feb. 22, 1981 at Washington
ļ	Peter Stastny	Feb. 11, 1989 vs. Pittsburgh	7	Mats Sundin	March 5, 1992 at Hartford
ļ	Michel Goulet	March 17, 1986 at Montreal	7	Peter Stastny	April 1, 1982 at Boston
ļ	Michel Goulet	Dec. 14, 1985 vs. New Jersey	6	Milan Hejduk	Dec. 9, 2007 vs. St. Louis
1	Peter Stastny	Feb. 22, 1981 at Washington	6	Peter Forsberg	Jan. 1, 2003 at Nashville
			6	Peter Forsberg	March 3, 1999 at Florida
			6	Joe Sakic	Oct. 15, 1996 vs. Edmonton
			6	Mike Ricci	Dec. 12, 1992 at San Jose
			6	Owen Nolan	March 5, 1992 at Hartford
	MUST VESIELS	S IN A SINGLE GAME	6	Michel Goulet	March 17, 1986 at Montreal
		IISE HISTORY	6	Brent Ashton	March 5, 1985 vs. Boston
			6	Michel Goulet	Jan. 3, 1984 vs. Montreal
1	PLAYER	DATES	6	Anton Stastny	Feb. 20, 1981 at Vancouver
)	Peter Forsberg	March 22, 2003 vs. Chicago	6	Peter Stastny	Feb. 20, 1981 at Vancouver
)	Peter Forsberg	Jan. 1, 2003 at Nashville			
	Joe Sakic	Oct. 15, 1996 vs. Edmonton			
	Peter Forsberg	Feb. 23, 1996 vs. Los Angeles			
	Mike Ricci	Dec. 12, 1992 at San Jose			
	Owen Nolan	March 5, 1992 at Hartford			
	Michel Goulet	Jan. 3, 1984 vs. Montreal			
	Marian Stastny	April 1, 1982 at Boston			
)	Anton Stastny	Feb. 22, 1981 at Washington			

## **ALL-TIME PENALTY SHOTS**

#### PENALTY SHOTS BY AVALANCHE - REGULAR SEASON

#### 52 Total (25 Made, 27 Missed)

32 I	oz rotal (zo mate, zr misseu)						
	PLAYER	DATE	OPPONENT	GOALTENDER	RESULT		
1.	Peter Stastny	Oct. 14, 1980	at Colorado	Al Smith	No Goal		
2.	Michel Goulet	Feb. 6, 1983	Washington	Pat Riggin	Goal		
3.	Dale Hunter	Dec. 6, 1983	Calgary	Réjean Lemelin	Goal		
4.	Michel Goulet	Jan. 26, 1984	at NY Islanders	Kelly Hrudey	Goal		
5.	Michel Goulet	Dec. 29, 1984	Pittsburgh	Denis Herron	No Goal		
6.	Michel Goulet	Jan. 10, 1987	Montréal	Patrick Roy	Goal		
7.	Michel Goulet	Mar. 12, 1987	Pittsburgh	Pat Riggin	No Goal		
8.	Mike Eagles	Nov. 9, 1987	Boston	Doug Keans	Goal		
9.	Lane Lambert	Mar. 15, 1988	Toronto	Ken Wregget	No Goal		
10.	Michel Goulet	Dec. 29, 1988	Toronto	Allan Bester	No Goal		
11.	Anton Stastny	Mar. 7, 1989	Toronto	Allan Bester	No Goal		
12.	Claude Loiselle	Oct. 28, 1989	Edmonton	Bill Ranford	No Goal		
13.	Joe Sakic	Dec. 9, 1989	Philadelphia	Ken Wregget	Goal		
14.	Scott Pearson	Mar. 16. 1991	at Pittsburgh	Tom Barrasso	Goal		
15.	Mats Sundin		Buffalo	Tom Draper	Goal		
	Mats Sundin	Mar. 3, 1992			No Goal		
16.		Feb. 2, 1993	Los Angeles Buffalo	Kelly Hrudey			
17.	Alexei Gusarov	Mar. 10, 1993		Grant Fuhr	Goal		
18.	Andrei Kovalenko	Dec. 4, 1993	Vancouver	Kirk McLean	Goal		
19.	Joe Sakic	Jan. 14, 1996	Calgary	Trevor Kidd	Goal		
20.	Peter Forsberg	Feb. 1, 1996	Winnipeg	Tim Cheveldae	No Goal		
21.	Valeri Kamensky	Oct. 26, 1996	at Edmonton	Curtis Joseph	Goal		
22.	Peter Forsberg	Dec. 6, 1996	St. Louis	Grant Fuhr	No Goal		
23.	Adam Deadmarsh	Mar. 1, 1997	Chicago	Jeff Hackett	Goal		
24.	Joe Sakic	Nov. 1, 1997	Calgary	Tyler Moss	Goal		
25.	Chris Drury	Mar. 18, 2000	Detroit	Ken Wregget	Goal		
26.	Alex Tanguay	Dec. 1, 2000	Dallas	Ed Belfour	No Goal		
27.	Greg de Vries	Oct. 27, 2001	at Phoenix	Sean Burke	No Goal		
28.	Shjon Podein	Dec. 12, 2001	Columbus	Marc Denis	No Goal		
29.	Chris Drury	Apr. 12, 2002	at Anaheim	J. Giguere	Goal		
30.	Dean McAmmond	Jan. 23, 2003	Columbus	Marc Denis	No Goal		
31.	Milan Hejduk	Jan. 11, 2004	at Chicago	Michael Leighton	Goal		
32.	Milan Hejduk	Jan 19, 2004	at Tampa Bay	Nikolai Khabibulin	Goal - OT		
33.	Paul Kariya	Feb. 28, 2004	at Columbus	Marc Denis	No Goal		
34.	Alex Tanguay	Nov. 12, 2005	at Calgary	Miikka Kiprusoff	Goal		
35.	Brett Clark	Nov. 18, 2005	at Anaheim	Ilya Bryzgalov	No Goal		
36.	Marek Svatos	Dec. 4, 2005	Buffalo	Martin Biron	Goal		
37.	Joe Sakic	Dec. 18, 2005	at NY Rangers	Kevin Weekes	Goal		
38.	Milan Hejduk	Oct. 12, 2008	at Edmonton	Mathieu Garon	Goal		
39.	Jordan Leopold	Dec. 15, 2008	at Detroit	Chris Osgood	Goal		
40.	Chris Stewart	Mar. 6, 2010	St. Louis	Ty Conklin	Goal		
41.	Kevin Porter	Jan. 18, 2011	Vancouver	Roberto Luongo	No Goal		
42.	Nathan MacKinnon	Feb. 4, 2016	Dallas	Antti Niemi	No Goal		
43.	Nathan MacKinnon	Mar. 3, 2016	Florida	Roberto Luongo	No Goal		
44.	Matt Nieto	Jan. 6, 2017	NY Islanders	Thomas Greiss	No Goal		
45.	Mikko Rantanen	Feb. 28, 2017	at Philadelphia	Steve Mason	No Goal		
46.	Gabriel Landeskog	Mar. 15, 2017	Detroit	Jimmy Howard	No Goal		
47.	Matt Nieto	Nov. 10, 2017	Ottawa (in Sweden)	Craig Anderson	No Goal		
48.	Gabriel Landeskog	Nov. 16, 2017	Washington	Philipp Grubauer	Goal		
49.	Matt Nieto	Jan. 21, 2019	Nashville	Pekka Rinne	No Goal		
50.	Valeri Nichushkin	Mar. 9, 2020	at Los Angeles	Jonathan Quick	No Goal		
51.	Matt Nieto	Mar. 11, 2020	NY Rangers	Alexander Georgiev	No Goal		
52.	Nathan MacKinnon	Jan. 22, 2021	at Anaheim	John Gibson	No Goal		
		•					

#### CONSECUTIVE STARTS BY A GOALTENDER, FRANCHISE HISTORY

GS	GOALTENDER	DATES
26	Ron Tugnutt	Nov. 21, 1990 - Jan. 22, 1991
24	Dan Bouchard	Feb. 13 - April 5, 1981
23	Craig Anderson	Jan. 9 - March 14, 2010
22	Semyon Varlamov	Jan. 15 - March 8, 2015
18	Dan Bouchard	Nov. 15 - Dec. 27, 1983
16	Patrick Roy	Jan. 12 - Feb. 21, 1999
15	Craig Anderson	Oct. 1 - Nov. 1, 2009 (start of season)
14	Peter Budaj	March 9 - April 9, 2006

## **ALL-TIME PENALTY SHOTS**

#### PENALTY SHOTS BY OPPONENTS — REGULAR SEASON

#### 46 Total (20 Made, 26 Missed)

	PLAYER	DATE	OPPONENT	GOALTENDER	RESULT
1.	Dave Lumley	Dec. 2, 1981	Edmonton	Daniel Bouchard	Goal
2.	Brent Peterson	Dec. 19, 1982	at Buffalo	Daniel Bouchard	No Goal
3.	Blaine Stoughton	Mar. 5, 1983	Hartford	Clint Malarchuk	No Goal
4.	Jim Peplinski	Oct. 13, 1984	at Calgary	Mario Gosselin	Goal
5.	Mario Lemieux	Dec. 29, 1984	Pittsburgh	Mario Gosselin	Goal
6.	Doug Smail	Oct. 13, 1985	at Winnipeg	Richard Sévigny	No Goal
7.	Ron Francis	Jan. 17, 1986	at Hartford	Clint Malarchuk	Goal
8.	Bobby Smith	Jan. 29, 1986	at Montréal	Mario Gosselin	No Goal
9.	Dave Andreychuk	Nov. 22, 1986	Buffalo	Clint Malarchuk	No Goal
10.	Mike Bullard	Mar. 19, 1988	Calgary	Mario Brunetta	No Goal
11.	Lindy Ruff	Nov. 26, 1989	at NY Rangers	Mario Brunetta	Goal
12.	Theoren Fleury	Feb. 23, 1991	Calgary	Ron Tugnutt	Goal
13.	Dave McLlwain	Oct. 12, 1991	Buffalo	Ron Tugnutt	No Goal
14.	Craig Janney	Jan. 9, 1992	at Boston	Stéphane Fiset	No Goal
15.	Chris Dahlquist	Mar. 21, 1992	Minnesota	Stéphane Fiset	No Goal
16.	Tony Granato	Nov. 25, 1993	Los Angeles	Jocelyn Thibault	No Goal
17.	Martin Straka	Mar. 16, 1995	Pittsburgh	Jocelyn Thibault	No Goal
18.	Kevin Miller	Dec. 5, 1995	San Jose	Stephane Fiset	Goal
19.	Ville Peltonen		San Jose	Patrick Roy	No Goal
		Mar. 5, 1996			
20.	Jamie Baker	Mar. 28, 1996	at San Jose	Patrick Roy	No Goal
21.	Theoren Fleury	Oct. 22, 1996	at Calgary	Patrick Roy	Goal
22.	Tom Chorske	Mar. 7, 1998	at NY Islanders	Patrick Roy	Goal
23.	Andrew Cassels	Nov. 30, 1999	at Vancouver	Patrick Roy	No Goal
24.	Alex Kolanos	Mar. 30, 2002	at Phoenix	Patrick Roy	Goal
25.	Mike Comrie	Mar. 14, 2004	Phoenix	Tommy Salo	No Goal
26.	Jonathan Hedstrom	Mar. 22, 2006	at Anaheim	Peter Budaj	Goal
27.	Matthew Lombardi	Mar. 31, 2006	at Calgary	Peter Budaj	Goal
28.	Alex Ovechkin	Oct. 25, 2006	Washington	Peter Budaj	No Goal
29.	Mike Grier	Dec. 7, 2006	at San Jose	Jose Theodore	No Goal
30.	Tomas Holmstrom	Mar. 4, 2007	at Detroit	Peter Budaj	No Goal
31.	Jay McClement	Dec. 9, 2007	St. Louis	Jose Theodore	Goal
32.	Simon Gagne	Oct. 16, 2008	Philadelphia	Andrew Raycroft	Goal
33.	Taylor Pyatt	Nov. 12, 2008	at Vancouver	Peter Budaj	Goal
34.	Rick Nash	Jan. 2, 2009	Columbus	Peter Budaj	Goal
35.	Pavol Demitra	Mar. 27, 2009	Vancouver	Andrew Raycroft	No Goal
36.	Ray Whitney	Oct. 23, 2009	Carolina	Craig Anderson	No Goal
37.	Teemu Selanne	Mar. 28, 2011	at Anaheim	Brian Elliott	Goal
38.	Oliver Ekman-Larsson	Dec. 29, 2011	Phoenix	Semyon Varlamov	No Goal
39.	Devin Setoguchi	Mar. 6, 2012	Minnesota	Semyon Varlamov	Goal
40.	Jim Slater	Mar. 10, 2014	Winnipeg	Semyon Varlamov	No Goal
41.	Eric Staal	Dec. 20, 2016	at Minnesota	Semyon Varlamov	No Goal
42.	Oskar Sundqvist	Nov. 30, 2018	St. Louis	Semyon Varlamov	No Goal
43.	Jimmy Vesey	Jan. 4, 2019	NY Rangers	Philipp Grubauer	No Goal
44.	Nikita Kucherov	Oct. 19, 2019	at Tampa Bay	Pavel Francouz	No Goal
45.	Austin Wagner	Feb. 22, 2020	at Los Angeles	Pavel Francouz	Goal
46.	Derek Grant	Mar. 16, 2021	Anaheim	Hunter Miska	Goal
		-,			

### OPPONENT RECORDS VS. AVALANCHE/NORDIQUES

MOST CAREER POINTS	MOST POINTS IN A SEASON			MOST GOALS IN A SEASON		
Ray Bourque 132	1988-89	Chris Chelios, Montreal	16	1981-82	Peter McNab, Boston	9
Wayne Gretzky 132	1982-83	Rick Middleton, Boston	15	1982-83	Steve Shutt, Montreal	8
Ron Francis 111	1990-91	Craig Janney, Boston	15	1993-94	Adam Oates, Boston	8
	1981-82	Peter McNab, Boston	15	1992-93	Alexander Mogilny, Buffalo	8
MOST CAREER ASSISTS				1982-83	Rick Middleton, Boston	8
Ray Bourgue 100	MOST ASSISTS IN A SEASON				,	
Wayne Gretzky 94	1988-89	Chris Chelios, Montreal	13			
Ron Francis 74	1993-94	Ray Bourgue, Boston	12			
	1989-90	Ray Bourque, Boston	11			
MOST CAREER GOALS	1991-92	Dale Hawerchuk, Buffalo	11			
Stephane Richer 40	1985-86	Wavne Gretzky, Edmonton	11			
Wayne Gretzky 38		., ,,				
Cam Neely						

### **TEAM RECORDS**

WINS & LOSSES MOST WINS, SEASON 52 2013-14 2000-01 MOST HOME WINS 2017-18 28 2000-01

MOST ROAD WINS 26 2013-14 **FEWEST WINS** 

1989-90 12 **FEWEST HOME WINS** 1989-90

**FEWEST ROAD WINS** 1991-92

MOST WINS VS. ONE OPPONENT, SEASON 1992-93 vs. Ottawa (8-1-0)

**MOST LOSSES** 1989-90 61 MOST HOME LOSSES

26 2016-17 1989-90

MOST ROAD LOSSES 35 1989-90 **FEWEST LOSSES (FULL SEASON)** 

16 2000-01

**FEWEST HOME LOSSES (FULL SEASON)** 2000-01 6

**FEWEST ROAD LOSSES (FULL SEASON)** 2003-04

MOST WINS, SINGLE MONTH March 2021 (12-2-3)

**MOST POINTS, SEASON** 118 2000-01

HIGHEST POINTS PERCENTAGE, SEASON .732 2020-21

MOST POINTS, HOME, SEASON 2000-01 63

MOST POINTS, ROAD, SEASON

2013-14 56 1992-93

MOST POINTS, MONTH

March 2021 (12-2-3) 27 STREAKS

LONGEST WINNING STREAK

Jan. 10 - Feb. 7, 1999 LONGEST HOME WINNING STREAK

Dec. 29, 2017 - Feb. 14, 2018 March 6 - April 16, 1995 Nov. 26, 1983 - Jan. 10, 1984

**LONGEST ROAD WINNING STREAK** 9 Feb. 4 - March 2, 2020

**LONGEST WINNING STREAK TO START SEASON** 1984-85

**LONGEST UNDEFEATED STREAK** 

Jan. 10 - Feb. 7, 1999 (12-0-0) Dec. 23, 1996 - Jan. 20, 1997 (9-0-3) 12

LONGEST HOME UNDEFEATED STREAK

Nov. 19, 1983 - Jan. 21, 1984 (11-0-3)

LONGEST ROAD UNDEFEATED STREAK

Jan. 10 - March 3, 1999 (8-0-2) **CONSECUTIVE GAMES WITH AT LEAST ONE POINT** 

Dec. 27, 2000 - Jan. 30, 2001 (12-0-3-1) 16

CONSECUTIVE HOME GAMES WITH AT LEAST ONE POINT

March 10 - May 13, 2021 (16-0-1) 17 Jan. 20 - April 6, 2003 (14-0-2-1)

CONSECUTIVE ROAD GAMES WITH AT LEAST ONE POINT Dec. 20, 2003 - Feb. 14, 2004 (9-0-4-2)

CONSECUTIVE GAMES WITH A POINT TO START SEASON

Oct. 4-28, 2001 (9-0-2)

LONGEST LOSING STREAK (REGULATION)

14 Oct. 21 - Nov. 19, 1990

**LONGEST HOME LOSING STREAK (REGULATION)** 

Nov. 29 - Dec. 31, 2016 8 Oct. 21 - Nov. 24, 1990

LONGEST ROAD LOSING STREAK (REGULATION)

Jan. 18 - April 1, 1990

**LONGEST WINLESS STREAK** 

Oct. 21 - Nov. 25, 1990 (0-15-2)

LONGEST HOME WINLESS STREAK

11 Nov. 14 - Dec. 26, 1989 (0-7-4)

LONGEST ROAD WINLESS STREAK

33 Oct. 8, 1991 - Feb. 27, 1992 (0-25-8)

**MARGIN OF VICTORY & DEFEAT** 

LARGEST MARGIN OF VICTORY

Dec. 12, 1995 vs. San Jose (12-2) 10

LARGEST MARGIN OF VICTORY IN A SHUTOUT

Jan. 25, 2021 vs. St. Louis (8-0) 8 March 13, 1985 vs. Minnesota (8-0)

LARGEST MARGIN OF DEFEAT

10 Feb. 6, 1990 at Washington (2-12)

**COMEBACK WINS** 

LARGEST DEFICIT OVERCOME, VICTORY

March 3, 1999 at Florida (trailed 0-5, won 7-5) 5

**BEST STRETCHES** 

20-GAME STRETCH, SEASON (POINTS)

March 10 - April 14, 2021 (17-1-2)

25-GAME STRETCH, SEASON (POINTS)

Feb. 26 - April 11, 2021 (19-3-3) Jan. 20 - March 13, 2003 (18-2-3-2) 41

30-GAME STRETCH, SEASON (POINTS)

Feb. 26 - April 26, 2021 (22-5-3) Jan. 30 - March 31, 2003 (21-4-2-3)

**TIES** 

MOST TIES, SEASON

18 1980-81

MOST HOME TIES, SEASON

11 1980-81

MOST ROAD TIES, SEASON

13 1981-82

FEWEST TIES, SEASON (FULL SEASON) 5

1987-88

**FEWEST HOME TIES, SEASON (FULL SEASON)** 

1987-88, 1992-93

FEWEST ROAD TIES, SEASON (FULL SEASON)

1989-90

**OVERTIME** 

MOST OVERTIME GAMES, SEASON

28 2003-04 2002-03

MOST OT WINS, SEASON (NOT INC. SHOOTOUTS)

10 2013-14

MOST OT LOSSES, SEASON (NOT INC. SHOOTOUTS) 12

2018-19

**FEWEST OVERTIME WINS, SEASON** 

0 5x (1983-84, '86-87, '89-90, '91-92, '93-94) **FEWEST OVERTIME LOSSES** 

0 1993-94

**GOALS** 

MOST GOALS, SEASON

360 1983-84

MOST GOALS, HOME, SEASON

203 1982-83

MOST GOALS, ROAD, SEASON

171 1992-93

FEWEST GOALS, SEASON (FULL SEASON)

165 2016-17

FEWEST GOALS, HOME, SEASON (FULL SEASON)

95

FEWEST GOALS, ROAD, SEASON (FULL SEASON)

70 2016-17

**MOST GOALS SCORED BY DEFENSEMEN** 

58 1992-93

MOST GOALS, GAME

Dec. 5, 1995 vs. San Jose (12-2) 12 Oct. 20, 1984 at Toronto (12-3) Feb. 1, 1983 vs. Hartford (12-3)

**MOST GOALS, GAME, HOME** 

Dec. 5, 1995 vs. San Jose (12-2) Feb. 1, 1983 vs. Hartford (12-3)

MOST GOALS, GAME, ROAD

Oct. 20, 1984 at Toronto (12-3)

**MOST GOALS, PERIOD** 

12

11x (last: Nov. 7, 2019 vs. Nashville - 2nd)

MOST GOALS, PERIOD, HOME

Nov. 7, 2019 vs. Nashville (2nd) Jan. 19, 2019 vs. Los Angèles (2nd) Dec. 5, 1995 vs. San Jose (1st)

Nov. 1, 1983 vs. Los Angeles (1st) Feb. 1, 1983 vs. Hartford (1st) Dec. 7, 1982 vs. Boston (2nd)

Feb. 2, 1982 vs. Colorado (3rd)

MOST GOALS, PERIOD, ROAD

March 3, 1999 at Florida (3rd) 6 Feb. 16, 1985 at Pittsburgh (2nd) Oct. 20, 1984 at Toronto (3rd) April 1, 1982 at Boston (1st)

**CONSECUTIVE PERIODS WITH A GOAL** 

March 12-23, 2021

HIGHEST AVERAGE OF OUT-SCORING OPPOSITION

2020-21 (197-132 in 56 GP) 1.16

**MOST GOALS AGAINST, SEASON** 

1989-90

MOST GOALS AGAINST, HOME, SEASON

192 1989-90

MOST GOALS AGAINST, ROAD, SEASON

215 1989-90

7

**MOST GOALS AGAINST, GAME** 

Feb. 6, 1990 at Washington (2-12) 12

MOST GOALS AGAINST, GAME, HOME

Nov. 24, 1990 vs. Winnipeg (4-11) 11 March 8, 1983 vs. Boston (5-11)

MOST GOALS AGAINST, GAME, ROAD

Feb 6, 1990 at Washington (2-12)

**MOST GOALS AGAINST, PERIOD** 

Feb. 27, 1995 vs Pittsburgh (2nd) Feb. 18, 1989 at Los Angeles (3rd) April 4, 1980 at Hartford (2nd)

MOST GOALS AGAINST, HOME, PERIOD

Feb. 27, 1995 vs Pittsburgh (2nd)

MOST GOALS AGAINST, ROAD, PERIOD

Feb. 18, 1989 at Los Angeles (3rd) April 4, 1980 at Hartford (2nd)

### **TEAM RECORDS**

FEWEST GOALS AGAINST, SEASON (FULL SEASON)

169 2001-02

FEWEST GOALS AGAINST, HOME, SEASON (FULL SEASON)

2001-02 80 1999-00

FEWEST GOALS AGAINST, ROAD, SEASON (FULL SEASON)

2001-02 89

COMBINED GOALS

MOST GOALS COMBINED, GAME

18 Feb. 23, 1991 at Calgary (8-10) Feb. 22, 1981 at Washington (11-7)

MOST GOALS, COMBINED, PERIOD

Dec. 7, 1982 vs. Boston (2nd) 10

**SHUTOUTS** 

MOST SHUTOUTS, SEASON

2001-02 11

FEWEST SHUTOUTS. SEASON

4x (last: 1992-93)

MOST TIMES SHUTOUT, SEASON

12 2016-17 2008-09

FEWEST TIMES SHUTOUT, SEASON (FULL SEASON)

0 5x (last: 1992-93)

MOST CONSECUTIVE SHUTOUTS

3 Nov. 14-18, 2001

MOST CONSECUTIVE GAMES BEING SHUTOUT

7x (last: Dec. 20-22, 2016)

LONGEST STREAK (GAMES) WITHOUT BEING SHUTOUT

230 Feb. 10, 1980 - Jan. 12, 1983

SPECIALTY TEAMS

MOST POWER-PLAY GOALS, SEASON

101 1992-93

2

FEWEST POWER-PLAY GOALS, FULL SEASON

30 2016-17

**MOST POWER-PLAY GOALS AGAINST, SEASON** 

98 1990-91 1989-90

FEWEST POWER-PLAY GOALS AGAINST, FULL SEASON

37 2014-15

FEWEST POWER-PLAY OPPORTUNITIES, FULL SEASON

223 2011-12

**MOST POWER-PLAY GOALS, GAME** 

5 Jan. 15, 2021 vs. St. Louis Feb. 20, 2018 at Vancouver Dec. 27, 1992 at Ottawa April 14, 1992 vs. Buffalo Oct. 13, 1986 at Vancouver

Dec. 14, 1985 vs. New Jersey

MOST POWER-PLAY GOALS AGAINST, GAME

Oct. 13, 1993 at NY Rangers 6

**MOST POWER-PLAY GOALS, PERIOD** 

14x (last: Jan. 15, 2021 vs. St. Louis - 3rd) 3

MOST POWER-PLAY GOALS AGAINST, PERIOD

Oct. 10, 1983 vs. Montreal (1st)

MOST SHORT-HANDED GOALS, SEASON

2x (1992-93, 1995-96) 21

FEWEST SHORT-HANDED GOALS, SEASON (FULL)

2007-08 2

MOST SHORT-HANDED GOALS, GAME

Dec. 26, 2005 vs. Phoenix 3 Jan. 17, 1989 vs. New Jersey Oct. 20, 1984 at Toronto

MOST SHORT-HANDED GOALS, PERIOD

2 10x (last: Nov. 23, 2018 at Arizona - 1st) MOST SHORT-HANDED GOALS AGAINST, SEASON

22 1995-96

FEWEST SHORT-HANDED GOALS AGAINST, SEASON

2013-14

MOST POWER-PLAY GOALS, COMBINED, GAME

8 5x (last: Nov. 25, 1993 vs. Los Angeles)

MOST POWER-PLAY GOALS, COMBINED, PERIOD

5 3x (last: Dec. 23, 1989 vs. Buffalo - 2nd)

MOST SHORT-HANDED GOALS, COMBINED, GAME 3x (last: Dec. 3, 1995 vs. Dallas) 4

MOST SHORT-HANDED GOALS, COMBINED, PERIOD

Dec. 3, 1995 vs. Dallas (2nd)

**CONSECUTIVE GAMES WITH A POWER-PLAY GOAL** 

Oct. 8 - Nov. 18, 1987 18

CONSECUTIVE GAMES WITHOUT ALLOWING PPG

11 Feb. 15 - March 6, 2020 Dec. 9-31, 2017

SHOTS-ON-GOAL

MOST SHOTS-ON-GOAL, SEASON

2676 2018-19

FEWEST SHOTS-ON-GOAL, SEASON (FULL SEASON)

2030 1990-91

MOST SHOTS-ON-GOAL, GAME

57 March 5, 1996 vs San Jose

FEWEST SHOTS-ON-GOAL, GAME

9 Jan. 12, 1983 at Buffalo

HIGHEST SHOT DIFFERENTIAL, SEASON

+5142020-21 (1937-1423)

HIGHEST SHOT DIFFERENTIAL PER GAME, SEASON

2020-21 +9.18

LARGEST SHOT DIFFERENTIAL, GAME

+35March 18, 2021 vs. Minnesota (55-20)

MOST SHOTS AGAINST, SEASON

2863 1990-91

FEWEST SHOTS AGAINST, SEASON (FULL SEASON)

2059 2000-01

9

Λ

3

731

MOST SHOTS AGAINST, GAME

March 21, 1991 at Boston 73

MOST SHOTS-ON-GOAL, PERIOD

Feb. 11, 1997 vs. Los Angeles (1st) 29

MOST SHOTS AGAINST, PERIOD

26 Feb. 4, 1990 vs. Boston (1st)

FEWEST SHOTS-ON-GOAL, PERIOD

Λ 3x (last: Oct. 27, 2005 vs. Vancouver - 3rd)

**FEWEST SHOTS AGAINST. GAME** 

Jan. 27, 2001 at Nashville

**FEWEST SHOTS AGAINST, PERIOD** 

Feb. 16, 2015 vs. Arizona (2nd)

CONSECUTIVE GP WITHOUT ALLOWING 30+ SHOTS

Feb. 2 - March 18, 2021

**CONSECUTIVE GP WITHOUT ALLOWING 20+ SHOTS** 

March 10-12, 2021

**PENALTIES** 

MOST PENALTY MINUTES, SEASON

1989-90

FEWEST PENALTY MINUTES, FULL SEASON

2017-18

FEWEST TOTAL PENALTIES, FULL SEASON

306 2014-15

MOST PENALTY MINUTES, GAME

April 15, 1992 at Buffalo

**MOST PENALTY MINUTES AGAINST, GAME** 

Feb. 26, 1987 at Boston 129

MOST PENALTY MINUTES. PERIOD

94 Jan. 11, 1982 vs. Hartford (3rd)

MOST PENALTY MINUTES AGAINST, PERIOD

105 Feb. 26, 1987 at Boston (2nd)

**FEWEST PENALTY MINUTES, GAME** 

Λ 7x (last: April 4, 2015 at Los Angeles)

MOST PENALTY MINUTES, COMBINED, GAME

Feb. 26, 1987 at Boston (Que-102, Bos-129)

FEWEST PENALTY MINUTES, COMBINED, GAME

Nov. 30, 2013 vs. Minnesota April 9, 2000 vs. Detroit

**FASTEST GOALS** 

**FASTEST GOAL TO START A GAME** 

0

Antti Laaksonen, Feb. 10, 2006 at Columbus 0:08

**FASTEST GOAL TO START A GAME, OPPONENT** 

Alex Steen, March 16, 2010 at St. Louis 0:08 Paul Kariya, March 9, 1997 vs. Anaheim

**FASTEST GOAL TO START A PERIOD** 

0:05 Dale Hunter, Oct. 30, 1985 at Hartford (3rd) Marc Tardif, Nov. 2, 1981 vs. Montreal (3rd)

**FASTEST GOAL TO START A PERIOD, OPPONENT** 

F. Olausson, Oct. 29, 1991 vs. Winnipeg (2nd) 0:06

**FASTEST TWO GOALS SCORED** 

Feb. 12, 1993 at Calgary 0:07

(Mats Sundin 4:39, Owen Nolan 4:46 - 2nd)

0:07Oct. 22, 1983 vs. Minnesota

(Marian Stastny 5:22, Michel Goulet 5:29 - 3rd)

**FASTEST THREE GOALS SCORED** 

Jan. 27, 1990 vs. Detroit (Paul Gillis 18:01, 0:26

Claude Loiselle 18:12, Joe Sakic 18:27 - 1st)

**FASTEST FOUR GOALS SCORED** 

Nov. 21, 1992 vs. Hartford (Andrei Kovalenko 4:01, Gino Cavallini 4:48,

Bill Lindsay 5:18, Claude Lapointe 5:34 - 2nd)

**FASTEST FIVE GOALS SCORED** 

Feb. 22, 1981 at Washington 2:42

(Peter Stastny 18:51, Pierre Lacroix 19:41 - 2nd, Anton Stastny 0:34, Jacques Richard 1:07,

Jacques Richard 1:33 - 3rd)

**FASTEST SIX GOALS SCORED** 

Nov. 7, 2019 vs. Nashville 8:00 (Joonas Donskoi 5:26, Ryan Graves 5:46, Andre Burakovsky 6:57, Matt Nieto 7:47, Matt

Calvert 10:01. Joonas Donskoi 13:26 - 2nd)

**FASTEST TWO GOALS AGAINST** 

Oct. 17, 1989 vs. Calgary 0:04

(Doug Gilmour 19:45, Paul Ranheim 19:49 - 3rd)  $\cap \cdot \cap 4$ 

December 29, 1988 vs. Toronto

(Eddie Olczyk 5:24, Gary Leeman 5:28 - 3rd) **FASTEST THREE GOALS AGAINST** 

Oct. 17, 1989 vs. Calgary (Gary Roberts 13:27, 0:27

13:43, Jim Peplinski 13:54 - 3rd)

**FASTEST TWO GOALS BY ONE PLAYER** 0:09 Jon Klemm, Oct. 17, 1997 at Calgary

(12:15 and 12:24 - 1st)

**FASTEST HAT TRICK BY PLAYER TO START GAME** 7:31 Joonas Donskoi, March 31, 2021 vs. Arizona

**FASTEST THREE GOALS BY ONE PLAYER** 

Alain Cote, April 1, 1982 at Boston 2:17 (13:29, 15:31, 15:46 - 1st)

**FASTEST OVERTIME GOAL** 

0:09 Kyle Cumiskey, Feb. 10, 2010 vs. Atlanta

**FASTEST OVERTIME GOAL, OPPONENT** 

# **ALL-TIME WINNING/LOSING RECORDS**

#### LONGEST WINNING STREAK (SINGLE SEASON)

#### **LONGEST LOSING STREAKS (SINGLE SEASON)**

	LONGLOT WINNING OTHERN (OMGLE OLACON)		LUNGLUI LUUING U
GM	DATES	GM	DATES
12	Jan. 10 - Feb. 7, 1999	14	Oct. 21 - Nov. 19, 1990
10	Dec. 29, 2017 - Jan. 22, 2018	11	Jan. 18 - Feb. 10, 1990
9	Oct. 10-28, 2000	8	Jan. 26 - Feb. 14, 2011
8	Dec. 31, 2005 - Jan. 17, 2006	8	Jan. 2-23, 1992
8	March 23 - April 9, 2000	8	March 18 - April 1, 1990
8	Oct. 18 - Nov. 5, 1995	8	Oct. 25 - Nov. 8, 1989
7	March 10-22, 2021	7	March 18-29, 2017
7	Feb. 19 - March 2, 2020	7	Feb. 9-23, 1980
7	Jan. 16-30, 2001		
7	Feb. 4-16, 1995		
7	Dec. 31, 1985 - Jan. 11, 1986		
7	Oct. 10-21, 1985		
7	Nov. 24 - Dec. 10, 1983		

#### LONGEST LINBEATEN STREAKS (SINGLE SEASON)

	LONGEST	UNBEATEN STREAKS (SINGLE SEASON)	LONGEST STREAK WITH AT LEAST ONE POINT					
GM	W-L-T	DATES	GM	W-L-T-OL	PTS	DATES		
12	12-0-0	Jan. 10 - Feb. 7, 1999	16	12-0-3-1	28	Dec. 27, 2000 - Jan. 30, 2001		
12	9-0-3	Dec. 23, 1996 - Jan. 20, 1997	15	13-0-2	28	March 10 - April 5, 2021		
11	9-0-2	Oct. 4-28, 2000 (start season)	14	11-0-2-1	25	Jan. 20 - Feb. 20, 2003		
11	9-0-2	Oct. 23 - Nov. 13, 1996	12	10-0-2	22	Feb. 27 - March 25, 2007		
11	7-0-4	March 10-31, 1981	12	7-0-3-2	19	Jan. 19 - Feb. 14, 2004		
10	10-0-0	Dec. 29, 2017 - Jan. 22, 2018	12	12-0-0	24	Jan. 10 - Feb. 7, 1999		
10	8-0-2	Jan. 20 - Feb. 11, 2003	12	9-0-3	21	Dec. 23, 1996 - Jan. 20, 1997		
10	8-0-2	Nov. 24 - Dec. 12, 2001	11	9-0-2	20	Nov. 11 - Dec. 2, 2018		
10	9-0-1	Jan. 10-30, 2001	11	9-0-2	20	Oct. 4-28, 2000 (start season)		
10	6-0-4	Dec. 23, 1997 - Jan. 3, 1998	11	9-0-2	20	Oct. 23 - Nov. 13, 1996		
10	9-0-1	Oct. 18 - Nov. 11, 1995	11	7-0-4	18	March 10-31, 1981		
			10	10-0-0	20	Dec. 29, 2017 - Jan. 22, 2018		
			10	8-0-2	18	Oct. 10-28, 2009		
			10	8-0-2-0	18	Nov. 24 - Dec. 12, 2001		
			10	8-0-0-2	18	Feb. 19 - March 11, 2001		
			10	9-0-1-0	19	Jan. 10-30, 2001		
			10	6-0-4	16	Dec. 23, 1997 - Jan. 3, 1998		
			10	9-0-1	19	Oct. 18 - Nov. 11, 1995		

#### LE SEASON)

	HOME WINNING STREAK (SINGLE SEASON)		ROAD WINNING STREAK (SINGLE
GM	DATES	GM	DATES
10	Dec. 29, 2017 - Feb. 14, 2018	9	Feb. 4 - March 2, 2020
10	March 6 - April 16, 1995	7	Jan. 10 - Feb. 7, 1999
10	Nov. 26, 1983 - Jan. 10, 1984	6	Nov. 11 - Dec. 2, 2018
9	March 29 - May 13, 2021 (end of season)	6	Oct. 8 - Nov. 1, 2013 (start of season)
8	Nov. 30 - Dec. 23, 2011	6	Oct. 10-22, 2011 (start of season)
7	Jan. 23 - Feb. 25, 2003	6	Jan. 19 - March 11, 2002
7	Dec. 19, 1981 - Jan. 11, 1982	6	March 7 - April 7, 2000
6	March 17 - April 4, 2019 (end of season)	5	Dec. 5-26, 2001
6	Oct. 1 - Nov. 6, 2009 (start of season)	5	Oct. 10-26, 2000
6	Oct. 3 - Nov. 1, 2007 (start of season)	5	Oct. 25 - Nov. 11, 1995
6	March 20 - April 6, 2003	5	Feb. 28 - March 24, 1986
6	Nov. 11 - Dec. 1, 2000		
6	Jan. 5-17, 2000		
6	Feb. 19 - March 3, 1996		
6	Jan. 24 - Feb. 11, 1995 (start of season)		
6	Nov. 21 - Dec. 10, 1991		
6	Nov. 30 - Dec. 19, 1985		
6	Jan. 4 - Feb. 1, 1983		

## INDIVIDUAL FRANCHISE RECORDS

#### **SERVICE TIME**

#### MOST SEASONS, NORDIQUES/AVALANCHE

20 Joe Sakic, 1988-89 to 2008-09

#### CAPTAINS

#### **MOST SEASONS AS CAPTAIN**

Joe Sakic, 1990-91, 1992-93 to 2008-09

#### **MOST CONSECUTIVE SEASONS AS CAPTAIN**

16 Joe Sakic, 1992-93 to 2008-09

#### **GAMES PLAYED**

#### **MOST GAMES PLAYED, CAREER**

1378 Joe Sakic

#### MOST GAMES PLAYED, SEASON

Joe Sakic. 1993-94 Mats Sundin, 1993-94

#### MOST CONSECUTIVE GAMES

312 Dale Hunter, Oct. 9, 1980 - March 13, 1984

#### MOST CONSECUTIVE GAMES, DEFENSEMAN

285 Martin Skoula, Jan. 11, 2000 - April 4, 2003

#### **GOALS**

### **MOST GOALS, CAREER**

625 Joe Sakic

#### MOST GOALS, SEASON

57 Michel Goulet, 1982-83

#### MOST GOALS, SEASON, RIGHT WING

Jacques Richard, 1980-81 52

#### MOST GOALS, SEASON, LEFT WING

#### Michel Goulet, 1982-83 57

MOST GOALS, SEASON, CENTER

#### Joe Sakic, 2000-01 54

#### MOST GOALS, SEASON, DEFENSEMAN

Sandis Ozolinsh, 1996-97

#### MOST GOALS, SEASON, ROOKIE

Anton Stastny, 1980-81 39 Peter Stastny, 1980-81

#### MOST GOALS, SEASON, ROOKIE DEFENSEMAN

12 Cale Makar, 2019-20

#### MOST GOALS, MONTH

Michel Goulet, December 1985 16 Michel Goulet, January 1984

#### MOST GOALS, DEFENSEMAN, MONTH

Cale Makar, November 2019 Rob Blake, March 2003 Ray Bourque, March 2000 Sandis Ozolinsh, December 1999

#### MOST GOALS, ROOKIE, MONTH

Peter Stastny, February 1981

#### MOST GOALS, ROOKIE DEFENSEMAN, MONTH

Cale Makar, November 2019

#### MOST GOALS, GAME

Mike Ricci, Feb. 17, 1994 at San Jose 5 Mats Sundin, March 5, 1992 at Hartford

#### **MOST GOALS, PERIOD**

16x (last: Joonas Donskoi, Mar. 31, 2021 vs. 3 Arizona - 1st)

#### **POWER PLAY GOALS**

#### **MOST POWER-PLAY GOALS, CAREER**

205 Joe Sakic

#### MOST POWER-PLAY GOALS, SEASON

Michel Goulet, 1987-88 29

#### POWER-PLAY GOALS, SEASON, DEFENSEMAN

Sandis Ozolinsh, 1996-97 13 Jeff Brown, 1988-89

#### POWER-PLAY GOALS, SEASON, ROOKIE

13 Marian Stastny, 1981-82

#### POWER-PLAY GOALS, SEASON, ROOKIE DEFENSEMAN

Cale Makar, 2019-20 Pierre Lacroix, 1979-80

#### MOST POWER-PLAY GOALS, GAME

Andrew Brunette, Dec. 19, 2006 at Edmonton Joe Sakic, April 14, 1992 vs. Buffalo Michel Goulet, Dec. 14, 1985 vs. New Jersey

#### **SHORT-HANDED GOALS**

#### **MOST SHORT-HANDED GOALS, CAREER**

Joe Sakic

#### MOST SHORT-HANDED GOALS, SEASON

Joe Sakic, 1995-96 6 Scott Young, 1992-93 Michel Goulet, 1981-82

#### MOST SHORT-HANDED GOALS, GAME

J.T. Compher, Nov. 23, 2018 at Arizona Ryan O'Reilly, Feb. 2, 2010 vs. Columbus Tony McKegney, Oct. 20, 1984 at Toronto Wilf Paiement, March 13, 1982 vs. Chicago

#### MOST SHORT-HANDED GOALS, PERIOD

J.T. Compher, Nov. 23, 2018 at Arizona (1st) Ryan O'Reilly, Feb. 2, 2010 vs. Columbus (3rd)

#### **GAME-WINNING GOALS**

#### MOST GAME-WINNING GOALS, CAREER

Joe Sakic

#### MOST GAME-WINNING GOALS, SEASON

Michel Goulet, 1983-84

#### MOST GAME-WINNING GOALS, SEASON, DEFENSEMAN

Derek Morris, 2002-03

#### MOST GAME-WINNING GOALS, SEASON, ROOKIE

Marek Svatos, 2005-06

#### MOST GWG, SEASON, ROOKIE DEFENSEMAN

4 Cale Makar. 2019-20

#### **GAME-TYING GOALS**

#### MOST GAME-TYING GOALS, CAREER

13 Joe Sakic

### MOST GAME-TYING GOALS, SEASON

5 Michel Goulet, 1981-82 Real Cloutier, 1979-80

#### **OVERTIME GOALS**

#### **MOST OVERTIME GOALS, CAREER**

Milan Hejduk

#### MOST OVERTIME GOALS BY A DEFENSEMAN, CAREER

Tyson Barrie

#### MOST OVERTIME GOALS, SEASON

Nathan MacKinnon, 2017-18 3 Tyson Barrie, 2013-14 David Jones, 2010-11

#### MOST OVERTIME GOALS, ROOKIE, SEASON

J.T. Compher, 2017-18

#### ASSISTS

#### **MOST ASSISTS, CAREER**

1016 Joe Sakic

#### MOST ASSISTS, SEASON

93 Peter Stastny, 1981-82

#### MOST ASSISTS, SEASON, RIGHT WING

Real Cloutier, 1981-82 60

#### MOST ASSISTS, SEASON, LEFT WING

65 Michel Goulet, 1983-84

#### MOST ASSISTS, SEASON, CENTER

93 Peter Stastny, 1981-82

#### MOST ASSISTS, SEASON, DEFENSEMAN

Steve Duchesne, 1992-93 62

#### MOST ASSISTS, SEASON, ROOKIE

70 Peter Stastny, 1980-81

#### MOST ASSISTS, SEASON, ROOKIE DEFENSEMAN

Cale Makar, 2019-20

#### MOST ASSISTS, MONTH

Peter Stastny, October 1983

#### MOST ASSISTS, DEFESEMAN, MONTH

Steve Duchesne, November 1992

#### MOST ASSISTS, ROOKIE, MONTH

Peter Stastny, February 1981

#### MOST ASSISTS. ROOKIE DEFESEMAN. MONTH

Pierre Lacroix, March 1980 11

#### **MOST ASSISTS, GAME**

9x (last: P. Forsberg, March 22, 2003 vs. Chicago) 5

#### **MOST ASSISTS, PERIOD**

Owen Nolan, March 5, 1992 vs. Hartford (2nd) Anton Stastny, April 4, 1987 vs. NJ (2nd) Marian Stastny, April 1, 1982 at Boston (1st)

#### **POINTS**

#### MOST POINTS. CAREER

1641 Joe Sakic

#### MOST POINTS, SEASON

139 Peter Stastny, 1981-82

#### MOST POINTS, SEASON, RIGHT WING

103 Jacques Richard, 1980-81

#### MOST POINTS, SEASON, LEFT WING

122 Michel Goulet, 1983-84

#### MOST POINTS, SEASON, CENTER

139 Peter Stastnv. 1981-82 MOST POINTS, SEASON, DEFENSEMAN

#### 82 Steve Duchesne, 1992-93

MOST POINTS, SEASON, ROOKIE

#### 109 Peter Stastny, 1980-81 MOST POINTS, SEASON, ROOKIE DEFENSEMAN

50 Cale Makar, 2019-20

### **MOST POINTS, MONTH**

Peter Stastny, February, 1981 28

#### MOST POINTS, MONTH, ROOKIE

28 Peter Stastny, February 1981

#### MOST POINTS, MONTH, ROOKIE DEFENSEMAN

Cale Makar, November 2019 16

#### **MOST POINTS, GAME**

8 Anton Stastny, Feb. 22, 1981 at Washington Peter Stastny, Feb. 22, 1981 at Washington

#### **MOST POINTS, GAME, DEFENSEMAN**

Tyson Barrie, Feb. 20, 2018 at Vancouver

#### MOST POINTS, GAME, ROOKIE

Anton Stastny, Feb. 22, 1981 at Washington Peter Stastny, Feb. 22, 1981 at Washington 8

#### **MOST POINTS, PERIOD**

Peter Forsberg, March 3, 1999 at Florida (3rd) 5 Peter Stastny, April 1, 1982 at Boston (1st)

#### MOST MULTIPLE POINT GAMES, SEASON

Peter Stastny, 1981-82

#### **POINTS PER GAME AVERAGES**

#### HIGHEST POINTS/GAME, CAREER (MIN 500 GP)

1.42 Peter Stastny

#### POINTS/GAME, DEFENSEMAN CAREER (MIN 300 GP)

0.76 Sandis Ozolinsh

### **INDIVIDUAL FRANCHISE RECORDS**

HIGHEST POINTS/GAME, SEASON (MIN 50 GP)

1.74 Peter Stastny, 1981-82

POINTS/GAME, DEFENSEMAN, SEASON (MIN 40 GP)

1.00 Cale Makar, 2020-21 Steve Duchesne, 1992-93

POINTS/GAME, ROOKIE, SEASON (MIN 40 GP)

1.42 Peter Stastny, 1980-81

**SCORING PLATEAUS** 

MOST 50-GOAL SEASONS

4 Michel Goulet

**MOST 40-GOAL SEASONS** 

7 Michel Goulet

**MOST 30-GOAL SEASONS** 

9 Joe Sakic

**MOST 20-GOAL SEASONS** 

17 Joe Sakic

**MOST 30-GOAL SEASONS, CONSECUTIVE** 

8 Michel Goulet, 1980-88

MOST 20-GOAL SEASONS. CONSECUTIVE

11 Milan Hejduk, 1999-11 Joe Sakic, 1995-07

**MOST 100-POINT SEASONS** 

7 Peter Stastny

MOST 100-POINT SEASONS, CONSECUTIVE

6 Peter Stastny, 1980-86

**SHOTS ON GOAL** 

MOST SHOTS-ON-GOAL, CAREER

4621 Joe Sakic

MOST SHOTS-ON-GOAL, SEASON

365 Nathan MacKinnon, 2018-19

MOST SHOTS-ON-GOAL, SEASON, DEFENSEMAN

276 Jeff Brown, 1988-89

MOST SHOTS-ON-GOAL, SEASON, ROOKIE

270 Gabriel Landeskog, 2011-12

MOST SHOTS-ON-GOAL, GAME

Nathan MacKinnon, Nov. 1, 2019 vs. Dallas Gabriel Landeskog, Jan. 9, 2019 at Calgary

MOST SHOTS-ON-GOAL, GAME, ROOKIE

9 Nathan MacKinnon, Nov. 12, 2013 at Carolina Gabriel Landeskog, Feb. 19, 2012 at Winnipeg Gabriel Landeskog, Feb. 4, 2012 vs. Vancouver

**MOST SHOTS-ON-GOAL, PERIOD** 

9 Nazem Kadri, Jan. 28, 2021 vs. San Jose (3rd)

MOST CONSECUTIVE GAMES WITH SHOT-ON-GOAL

263 Nathan MacKinnon, Oct. 14, 2017 - April 28, 2021

**PENALTY MINUTES** 

**MOST PENALTY MINUTES, CAREER** 

1562 Dale Hunter

**MOST PENALTY MINUTES, SEASON** 

301 Gord Donnelly, 1987-88

MOST PENALTY MINUTES, SEASON, ROOKIE

226 Dale Hunter, 1980-81

**MOST PENALTY MINUTES, GAME** 

47 Jim Cummins, Dec. 20, 2003 at Los Angeles

MOST PENALTY MINUTES, GAME, ROOKIE

34 Chris Simon, March 23, 1993 at Washington

**MOST PENALTY MINUTES, PERIOD** 

42 Jim Cummins, Dec. 20, 2003 at Los Angeles

**MOST 100-PIM SEASONS, CAREER** 

8 Cody McLeod

**SCORING STREAKS** 

LONGEST POINT STREAK

30 Mats Sundin, Oct. 8-Dec. 10, 1992 (21g/25a)

LONGEST POINT STREAK, ROOKIE

20 Paul Stastny, Feb. 3-March 17, 2007 (11g/18a)

**LONGEST POINT STREAK, DEFENSEMAN** 

15 Steve Duchesne, Nov. 3-30, 1992 (4g/17a)

LONGEST POINT STREAK, ROOKIE DEFENSEMAN

9 Kevin Shattenkirk, Nov. 17-Dec. 4, 2010 (4g/9a)

LONGEST POINT STREAK, START OF A SEASON

30 Mats Sundin, Oct. 8-Dec. 10, 1992 (21g/25a)

POINT STREAK, DEFENSEMAN, START OF SEASON

9 John-Michael Liles, Oct. 7-26, 2010 (0g/11a) LONGEST POINT STREAK, START OF NHL CAREER

12 Joe Sakic, Oct. 6-29, 1988 (10g/7a)

POINT STREAK, DEFENSEMAN, START OF NHL CAREER

5 Cale Makar, Oct. 3-14, 2019 (0g/6a)

LONGEST GOAL-SCORING STREAK

9 Michel Goulet, Dec. 14, 1983-Jan. 5, 1984 (10g)

LONGEST GOAL-SCORING STREAK, DEFENSEMAN

4 Erik Johnson, Dec. 20-27, 2014 (4g) Sandis Ozolinsh, Nov 13-20, 1996 (6g)

LONGEST GOAL-SCORING STREAK, ROOKIE

5 Anton Stastny, Dec. 14-23, 1980 (7g)

LONGEST GOAL STREAK, START OF A SEASON

6 Nathan MacKinnon, Oct. 4-16, 2018 (7g)

LONGEST ASSIST STREAK

12 Joe Sakic, Feb. 27-March 24, 1992 (15a)

LONGEST ASSIST STREAK, ROOKIE

9 Miroslav Frycer, Jan. 31-Feb. 19, 1982

LONGEST ASSIST STREAK, DEFENSEMAN

9 John-Michael Liles, Oct. 7-26, 2010 (11a)

LONGEST ASSIST STREAK, START OF A SEASON

9 John-Michael Liles, Oct. 7-26, 2010 (11a)

**CONSECUTIVE MULTI-POINT GAMES** 

8 Peter Stastny, Dec. 2-19, 1981

**PLUS / MINUS** 

HIGHEST PLUS/MINUS RATING, CAREER

+210 Peter Forsberg

HIGHEST PLUS/MINUS RATING, SEASON

+62 Michel Goulet, 1983-84

HIGHEST PLUS/MINUS RATING, DEFENSEMAN, SEASON

+49 Mario Marois, 1983-84

HIGHEST PLUS/MINUS RATING, SEASON, ROOKIE

+30 Bruce Bell, 1984-85

HIGHEST PLUS/MINUS RATING, MONTH

+24 Michel Goulet, January 1984

PLUS/MINUS RATING, DEFENSEMAN, MONTH

+20 Devon Toews, March 2021

TIME-ON-ICE (since 1999-00)

HIGHEST AVERAGE ICE TIME, SEASON

27:35 Rob Blake, 2001-02

MOST MINUTES, GAME

34:36 Adam Foote, Dec. 21, 2001 vs. Calgary

FACEOFFS (since 2005-06)

HIGHEST FACEOFF PERCENTAGE, SEASON (QUALIFIER)

62.56 Matt Duchene, 2016-17 (687-411)

HIGHEST FACEOFF PERCENTAGE, GAME (MIN 20 FO)

83.33 M. Duchene, Feb. 4, 2017 vs. Winnipeg (20-4)

MOST FACEOFFS TAKEN, SEASON

1703 Paul Stastny, 2009-10

MOST FACEOFFS TAKEN, GAME

36 Paul Stastny, Dec. 2, 2009 at Florida

**MOST FACEOFF WINS, SEASON** 

876 Joe Sakic, 2005-06

MOST FACEOFF WINS, GAME

24 Matt Duchene, March 27, 2013 at Calgary

HITS (since 2005-06)

MOST HITS, SEASON

278 Nikita Zadorov, 2017-18

**MOST HITS, GAME** 

15 Nikita Zadorov, March 22, 2018 vs. Los Angeles

**BLOCKED SHOTS (since 2005-06)** 

MOST BLOCKED SHOTS, SEASON

256 Francois Beauchemin, 2015-16

MOST BLOCKED SHOTS, GAME

12 Brett Clark, Nov. 6, 2009 vs. Chicago

MOST BLOCKED SHOTS, FORWARD, SEASON

92 Ian Laperriere, 2005-06

MOST BLOCKED SHOTS, FORWARD, GAME

Nathan MacKinnon, Oct. 16, 2015 at Anaheim Ben Guite, Feb. 22, 2008 at Phoenix Ben Guite, April 5, 2007 at Vancouver

TAKEAWAYS (since 2005-06)

MOST TAKEAWAYS, SEASON

101 Rvan O'Reilly, 2011-12

MOST TAKEAWAYS, GAME

Alex Tanguay, Feb. 7, 2006 vs. Edmonton

**APPEARANCES BY GOALTENDER** 

MOST GAMES, GOALTENDER, CAREER

478 Patrick Roy

MOST GAMES, GOALTENDER, SEASON

71 Craig Anderson, 2009-10

MOST GAMES, ROOKIE GOALTENDER, SEASON

35 Mario Gosselin, 1984-85

STARTS BY GOALTENDER

MOST GAMES STARTED, GOALTENDER, CAREER

471 Detrick Day

471 Patrick Roy

MOST GAMES STARTED, GOALTENDER, SEASON

71 Craig Anderson, 2009-10

MOST STARTS, ROOKIE GOALTENDER, SEASON

31 Mario Gosselin, 1984-85

MOST GAMES STARTED, CONSECUTIVE, ONE SEASON

Ron Tugnutt, Nov. 21, 1990-Jan. 22, 1991

MINUTES

MOST MINUTES, GOALTENDER, CAREER

28317 Patrick Roy

**MOST MINUTES, GOALTENDER, SEASON** 

4235 Craig Anderson, 2009-10

WINS BY GOALTENDER

MOST WINS, CAREER

262 Patrick Roy

MOST WINS, SEASON

41 Semyon Varlamov, 2013-14

MOST WINS, ROOKIE, SEASON
19 Mario Gosselin, 1984-85

MOST WINS, HOME, SEASON

24 Semyon Varlamov, 2013-14 Patrick Roy, 2000-01

18 David Aebischer, 2003-04

MOST WINS, ROAD, SEASON

### **INDIVIDUAL FRANCHISE RECORDS**

#### MOST WINS, MONTH

12 Philipp Grubauer, March 2021

#### LONGEST WINNING STREAK

11 Patrick Roy, Jan. 12 - Feb. 7, 1999

#### LONGEST WINNING STREAK, ROOKIE

5 Philippe Sauve, Dec. 27, 2003 - Jan. 24, 2004

#### LONGEST HOME WINNING STREAK

10 Jonathan Bernier, Dec. 31, 2017 - April 7, 2018

#### LONGEST ROAD WINNING STREAK

7 Patrick Roy, Oct. 23 - Dec. 11, 1996

#### **UNBEATEN / POINT STREAKS**

#### **LONGEST UNBEATEN STREAK**

12 Patrick Roy, Oct. 23 - Nov. 22, 1996 (10-0-2)

#### CONSECUTIVE DECISIONS WITH A POINT

16 S. Varlamov, Dec. 12, 2013-Jan. 18, 2014 (11-0-5) Peter Budaj, Feb. 24 - April 5, 2007 (13-0-3)

#### CONSECUTIVE GAMES WITH AT LEAST ONE POINT

13 Philipp Grubauer, Mar. 10 - Apr. 5, 2021 (12-0-1)

#### CONSEC. HOME GAMES WITH AT LEAST ONE POINT

14 Philipp Grubauer, Mar. 10 - May 12, 2021 (13-0-1)

#### **MOST LOSSES**

#### **MOST LOSSES, CAREER**

140 Patrick Roy

MOST LOSSES, SEASON

31 Calvin Pickard, 2016-17

#### **GOALS-AGAINST AVERAGE**

#### **LOWEST GAA, CAREER (MIN 50 GP)**

2.27 Patrick Roy

#### **LOWEST GAA, SEASON (MIN 25 GP)**

1.94 Patrick Roy, 2001-02

#### SAVE PERCENTAGE

#### HIGHEST SAVE PERCENTAGE, CAREER (MIN 50 GP)

.918 Patrick Roy

#### HIGHEST SAVE PERCENTAGE, SEASON (MIN 25 GP)

.927 Semyon Varlamov, 2013-14

#### HIGHEST SAVE PERCENTAGE, MONTH (MIN 7 GP)

.957 Peter Budaj, December 2009

#### **SHUTOUTS**

#### MOST SHUTOUTS, CAREER

37 Patrick Roy

9

#### MOST SHUTOUTS, SEASON

Patrick Roy, 2001-02

#### MOST SHUTOUTS, HOME, SEASON

6 Philipp Grubauer, 2020-21

#### MOST SHUTOUTS, ROAD, SEASON

Semyon Varlamov, 2011-12 Patrick Roy, 2001-02

#### MOST SHUTOUTS, MONTH

4 Patrick Roy, November 2001

#### MOST SHUTOUTS, CONSECUTIVE

3 Patrick Roy, Nov. 14-18, 2001

#### LONGEST SCORELESS STREAK, ONE SEASON (MIN.)

192:39 Patrick Roy, Nov. 10-20, 2001

#### **MOST SAVES**

#### **MOST SAVES, CAREER**

11924 Patrick Roy

#### MOST SAVES, SEASON

2047 Craig Anderson, 2009-10

#### **MOST SAVES, GAME**

70 Ron Tugnutt, March 21, 1991 at Boston

#### MOST SAVES, HOME GAME

57 Semyon Varlamov, Nov. 2, 2017 vs. Carolina

#### MOST SAVES. ROAD GAME

70 Ron Tugnutt, March 21, 1991 at Boston

#### **MOST SAVES IN A SHUTOUT**

54 Semyon Varlamov, Jan. 6, 2015 at Chicago

#### MOST SAVES, PERIOD

25 Scott Gordon, Feb. 4, 1990 vs. Boston

#### **SHOTS FACED**

#### MOST SHOTS FACED, CAREER

12994 Patrick Roy

#### MOST SHOTS FACED, SEASON

2233 Craig Anderson, 2009-10

#### MOST SHOTS FACED, GAME

73 Ron Tugnutt, March 21, 1991 at Boston

#### MOST SHOTS FACED, PERIOD

26 Scott Gordon, Feb. 4, 1990 vs. Boston (1st)

#### **GOALS ALLOWED**

#### **MOST GOALS ALLOWED, CAREER**

1070 Patrick Roy

#### MOST GOALS ALLOWED. SEASON

230 Daniel Bouchard, 1981-82

#### MOST GOALS ALLOWED, GAME

2 Scott Gordon, Feb. 6, 1990 at Washington

#### **POINTS BY A GOALTENDER**

#### MOST POINTS BY A GOALTENDER, SEASON

5 Patrick Roy, 2000-01 (0g/5a)

#### MOST POINTS BY A GOALTENDER, GAME

Patrick Roy, Dec. 29, 2000 vs. Nashville Dan Bouchard, Jan. 21, 1983 at Washington

#### YOUNGEST PLAYERS

#### YOUNGEST PLAYER TO APPEAR IN A GAME

18.031 Nathan MacKinnon, Oct. 2, 2013 vs. Anaheim

#### YOUNGEST GOALTENDER TO APPEAR IN A GAME

18.270 Jocelyn Thibault, Oct. 9, 1993 at Boston

#### YOUNGEST PLAYER TO SCORE A GOAL

18.041 Nathan MacKinnon, Oct. 12, 2013 at Washington

#### YOUNGEST DEFENSEMAN TO SCORE A GOAL

19.049 Randy Moller, Oct. 11, 1982 vs. Montreal

#### YOUNGEST GOALTENDER TO EARN A VICTORY

18.271 Jocelyn Thibault, Oct. 10, 1993 vs. Pittsburgh

#### YOUNGEST GOALTENDER TO POST A SHUTOUT

20.023 Jocelyn Thibault, Feb. 4, 1995 vs. New Jersey

# **ALL-TIME SPECIALTY TEAMS**

	POWER PLAY						PENALTY KILL							
YEAR	GM	ADV	PPG	PCT	RK	SHGA	YEAR	GM	TSH	PPGA	PCT	RK	SHGF	
1979-80	80	298	63	21.1	13th	9	1979-80	80	266	71	73.3	20th	4	
1980-81 1981-82	80 80	339 314	81 83	23.9 26.4	8th 4th	10 9	1980-81 1981-82	80 80	335 331	79 71	76.4 78.5	12th 7th	7 17	
1982-83	80	294	ია 61	20.4	401 19th	6	1982-83	80	348	92	76.3 73.6	7 (1) 16th	6	
1983-84	80	316	69	21.8	10th	10	1983-84	80	361	70	80.6	5th	11	
1984-85	80	306	64	20.9	17th	12	1984-85	80	306	66	78.4	10th	11	
1985-86	80	424	99	23.3	7th	20	1985-86	80	379	71	81.3	2nd	11	
1986-87 1987-88	80	354	76	21.5	8th	12	1986-87 1987-88	80	311	52	83.3	2nd	8	
1987-88	80 80	456 392	99 85	21.7 21.7	8th 6th	17 13	1987-88	80 80	410 385	96 82	76.6 78.7	19th 13th	8 12	
1989-90	80	371	70	18.9	16th	15	1989-90	80	382	98	74.3	21st	8	
1990-91	80	328	51	15.5	21st	11	1990-91	80	368	98	73.4	21st	10	
1991-92	80	385	66	17.1	20th	14	1991-92	80	421	87	79.3	16th	11	
1992-93	84	464	101	21.8	5th	16	1992-93	84	438	85	80.6	15th	21	
1993-94 1994-95	84 48	430 186	67 45	15.6 24.2	22nd 3rd	18 3	1993-94 1994-95	84 48	426 203	87 38	79.6 81.3	22nd 15th	10 9	
1994-95	82	404	86	21.3	2nd	22	1994-95	82	439	71	80.8	7th	21	
1996-97	82	403	83	20.6	3rd	12	1996-97	82	339	42	87.6	2nd	14	
1997-98	82	426	74	17.4	7th	12	1997-98	82	409	53	87.1	3rd	8	
1998-99	82	375	71	18.9	5th	12	1998-99	82	386	63	83.7	17th	7	
1999-00 2000-01	82 82	302 363	59 80	19.5 22.0	4th 3rd	7 11	1999-00 2000-01	82 82	335 342	52 59	84.5 82.7	14th 19th	3 11	
2000-01	82	344	62	18.0	5th	7	2000-01	82	315	41	87.0	2nd	7	
2002-03	82	363	68	18.7	6th	6	2002-03	82	359	63	82.5	21st	5 7	
2003-04	82	363	74	20.4	3rd	14	2003-04	82	357	58	83.8	16th		
2004-05		470					2004-05							
2005-06 2006-07	82 82	473 374	89 79	18.8 21.1	9th 4th	12	2005-06 2006-07	82 82	447 353	69 70	84.6 80.2	6th 24th	11 7	
2000-07	82	335	79 49	14.6	28th	9 5	2007-08	82	301	56	81.4	2401 21st	2	
2008-09	82	318	50	15.7	T-25th	8	2008-09	82	318	64	79.9	21st	4	
2009-10	82	310	56	18.1	15th	9	2009-10	82	303	60	80.2	21st	8	
2010-11	82	265	49	18.5	11th	11	2010-11	82	314	75	76.1	30th	8 8 5 3	
2011-12 2012-13	82 48	223 140	41 21	18.4 15.0	T-9th 24th	4 3	2011-12 2012-13	82 48	277 183	47 36	83.0 80.3	12th T-20th	5	
2012-13	82	252	50	19.8	7-5th	1	2012-13	82	249	48	80.7	T-23rd	3 3	
2014-15	82	247	37	15.0	29th	2	2014-15	82	241	37	84.6	5th	4	
2015-16	82	266	48	18.0	19th	9	2015-16	82	258	51	80.2	23rd	7	
2016-17	82	239	30	12.6	30th	2	2016-17	82	274	64	76.6	29th	5	
2017-18 2018-19	82 82	296 286	65 63	22.0 22.0	8th 7th	13 5	2017-18 2018-19	82 82	269 272	45 58	83.3 78.7	4th 25th	7 9	
2010-19	70	241	46	19.1	19th	6	2019-20	70	212	39	81.4	13th	8	
2020-21	56	207	47	22.7	8th	3	2020-21	56	177	30	83.0	8th	1	
							1							

PLAYER	SEASON	G	PLAYER	SEASON	G	PLAYER	SEASON	G
Real Cloutier	1979-80	42	Peter Stastny	1985-86	41	Adam Deadmarsh	1996-97	33
Marc Tardif	1979-80	33	Anton Stastny	1985-86	31	Joe Sakic	1998-99	41
Jacques Richard	1980-81	52	Michel Goulet	1986-87	49	Peter Forsberg	1998-99	30
Anton Stastny	1980-81	39	Michel Goulet	1987-88	48	Milan Hejduk	1999-00	36
Peter Stastny	1980-81	39	Peter Stastny	1987-88	46	Joe Sakic	2000-01	54
Michel Goulet	1980-81	32	Walt Poddubny	1988-89	38	Milan Hejduk	2000-01	41
Peter Stastny	1981-82	46	Peter Stastny	1988-89	35	Milan Hejduk	2002-03	50
Michel Goulet	1981-82	42	Joe Sakic	1989-90	39	Milan Hejduk	2003-04	35
Marc Tardif	1981-82	39	Joe Sakic	1990-91	48	Joe Sakic	2003-04	33
Real Cloutier	1981-82	37	Owen Nolan	1991-92	42	Joe Sakic	2005-06	32
Marian Stastny	1981-82	35	Mats Sundin	1991-92	33	Marek Svatos	2005-06	32
Michel Goulet	1982-83	57	Joe Sakic	1992-93	48	Joe Sakic	2006-07	36
Peter Stastny	1982-83	47	Mats Sundin	1992-93	47	Milan Hejduk	2006-07	35
Marian Stastny	1982-83	36	Owen Nolan	1992-93	36	Matt Duchene	2015-16	30
Anton Stastny	1982-83	32	Scott Young	1992-93	30	Nathan MacKinnon	2017-18	39
Michel Goulet	1983-84	56	Mats Sundin	1993-94	32	Nathan MacKinnon	2018-19	4
Peter Stastny	1983-84	46	Mike Ricci	1993-94	30	Gabriel Landeskog	2018-19	34
Wilf Paiement	1983-84	39	Owen Nolan	1994-95	30	Mikko Rantanen	2018-19	3.
Michel Goulet	1984-85	55	Joe Sakic	1995-96	51	Nathan MacKinnon	2019-20	3
Anton Stastny	1984-85	38	Claude Lemieux	1995-96	39	Mikko Rantanen	2020-21	30
Peter Stastný	1984-85	32	Valeri Kamensky	1995-96	38			
Michel Goulet	1985-86	53	Peter Forsberg	1995-96	30			

	1983-84 (0-5-	0)	1987-88 (	(2-2-5)		1991-92 (	<u>0-5-12)</u>	
	, Opponent Res		Date, Opponent	Result	OT Goal	Date, Opponent	Result	OT Goal
	13, 1983 at Hartford T, 4 29, 1983 at Detroit L, 3		Oct. 10, 1987 vs. Boston Oct. 16, 1987 at Buffalo	W, 6-5 T, 2-2	Moller 2:56	Oct. 13, 1991 vs. NY Islanders Oct. 23, 1991 at Montreal	I, 1-1 L, 2-3	- Svoboda 3:22
	5, 1983 vs. NY Rangers T, 4		Oct. 31, 1987 vs. Pittsburgh	L, 4-5	Simpson 4:05	Nov. 27, 1991 at Buffalo	L, 2-3 T, 4-4	- 3v0b0ua 3.22
Nov.	19, 1983 vs. Hartford T, 4	-4 -	Nov. 23, 1987 vs. Montreal	W, 4-3	A. Stastny 1:44	Dec. 5, 1991 at Boston	T, 2-2	-
	20, 1983 at NY Rangers L, 5		Dec. 11, 1987 at Winnipeg	T, 3-3	-	Dec. 19, 1991 at Calgary	T, 5-5 T, 6-6	-
	14, 1984 vs. Philadelphia T, 3 21, 1984 vs. Chicago T, 4		Jan. 19, 1988 vs. Edmonton Feb. 7, 1988 vs. Chicago	T, 4-4 T, 5-5	-	Dec. 22, 1991 at Vancouver Jan. 31, 1992 at Winnipeg	T, 4-4	-
Jan.	29, 1984 at Hartford T, 5	-5 -	March 19, 1988 vs. Calgary	L, 4-5	Loob 2:43	Feb. 15, 1992 at Montreal	T, 4-4	-
	25, 1984 vs. St. Louis T, 3		March 31, 1988 at Philadelphi	aT, 4-4	-	Feb. 20, 1992 at Pittsburgh	T, 4-4 T, 3-3	-
	ch 4, 1984 at Buffalo					Feb. 23, 1992 at Montreal March 3, 1992 vs. Buffalo	T, 4-4	-
Marc	ch 13, 1984 vs. Edmonton L, 5	-6 Coffey 4:35	1988-89			March 7, 1992 vs. Detroit	T, 4-4	-
	th 18, 1984 at Minnesota T, 5		Date, Opponent	Result	OT Goal	March 14, 1992 vs. Boston	L, 4-5 L, 3-4	Carpenter 1:27
	ch 24, 1984 vs. Hartford L, 2 ch 25, 1984 at Hartford T, 6		Oct. 29, 1988 vs. NY Islanders Nov. 13, 1988 at Chicago	T, 5-5	AIDEIIII 2:33	March 17, 1992 at Toronto March 26, 1992 vs. Chicago	L, 3-4 L, 4-5	Anderson 2:08 Goulet 4:25
	.,,		Nov. 15, 1988 vs. Boston	T, 5-5	-	March 31, 1992 vs. Boston	L, 4-5	Hughes 4:24
	1984-85 (3-2-	9)	Dec. 17, 1988 at Boston	T, 2-2	-	April 12, 1992 at Boston	T, 1-1	-
Date	, Opponent Res	ılt OT Goal	Dec. 28, 1988 vs. Hartford Jan. 10, 1989 vs. Washington	T, 4-4 T, 4-4	-			
	26, 1984 vs. Toronto T, 2		Jan. 14, 1989 vs. Buffalo	T, 1-1	-	1992-93 (	<u>4-1-10)</u>	
	13, 1984 vs. Los Angeles L, 4 20, 1984 vs. Chicago W, 3		Jan. 28, 1989 at Hartford		Fortier 0:32	Date, Opponent	Result	OT Goal
	25, 1984 at NY Rangers W, 3		March 16, 1989 at Boston March 30, 1989 at St. Louis	T, 2-2 L, 3-4	- Paslawski 1:39	Oct. 21, 1992 at St. Louis Nov. 3, 1992 at Hartford	T, 5-5 T, 3-3	-
Dec.	3, 1984 vs. Boston T, 3	-3 -	Maron oo, 1000 at ot. Louio	L, 0 1	T dolaword 1.00	Nov. 8, 1992 vs. Calgary	T, 5-5	-
	6, 1984 at Philadelphia T, 1 9, 1984 at Buffalo T, 4		1989-90	(0-1-7)		Nov. 12, 1992 at Pittsburgh	T, 4-4	-
	13, 1984 at Boston T, 5		Date, Opponent	Result	OT Goal	Nov. 25, 1992 at Buffalo Nov. 26, 1992 at Toronto	T, 1-1 W 5-4	- Nolan 0:23
		3-2 Gillis, 3:33	Oct. 17, 1989 vs. Calgary	T, 8-8	-	Dec. 3, 1992 at Philadelphia	L, 2-3	Boivin 2:03
	31, 1984 at Montreal T, 4 22, 1985 vs. Toronto T, 2	-4 - -2 -	Nov. 21, 1989 vs. Calgary	T, 4-4	-	Dec. 12, 1992 at San Jose		Young 4:19
	9, 1985 vs. New Jersey T, 2		Dec. 5, 1989 vs. Boston Dec. 9, 1989 vs. Philadelphia	T, 3-3 T, 6-6	-	Dec. 13, 1992 at Vancouver Jan. 7, 1993 at Boston	T, 3-3 W 3-2	- Kovalenko 1:35
	ch 9, 1985 at Calgary T, 2		Dec. 17, 1989 at Vancouver	T, 2-2	-	Jan. 26, 1993 vs. Boston	T, 4-4	-
Marc	ch 15, 1985 vs. Winnipeg L, 2	-3 MacLean 4:41	Dec. 16, 1989 vs. Hartford	T, 3-3	-	Jan. 29, 1993 at Washington	T, 3-3	-
	1985-86 (4-1-	e)	March 3, 1990 vs. Buffalo March 24, 1990 vs. Toronto	T, 3-3 L, 3-4	- Osborne 0:49	Feb. 12, 1993 at Calgary Feb. 14, 1993 at Edmonton	T, 4-4 W 3-2	- Sundin 2:28
Doto	, Opponent Res	-	Water 24, 1000 vs. 1010110	L, U T	0300110 0.40	March 4, 1993 at Chicago	T, 3-3	-
	, Opponent Res 26, 1985 at Pittsburgh T, 4		1990-91 (	1-3-14)				
Dec	12, 1985 at Boston T, 1	-1 -	Date, Opponent	Result	OT Goal	1993-94	0-0-8)	
		5-4 Gillis 4:57 3-2 Ashton 3:59	Oct. 4, 1990 at Hartford	T, 3-3	-	Date, Opponent	Result	OT Goal
	27, 1986 vs. NY Rangers T, 6		Oct. 13, 1990 vs. Buffalo	T, 4-4	-	Oct. 6, 1993 at Ottawa	T, 5-5	-
	1, 1986 vs. Philadelphia T, 2		Oct. 16, 1990 vs. Hartford Nov. 11, 1990 at Montreal	T, 1-1 L, 4-5	- Lefebvre 4:07	Nov. 20, 1993 vs. Winnipeg Nov. 23, 1993 vs. New Jersey	T, 5-5 T 1-1	-
	9, 1986 at Boston W, 4 20, 1986 at New Jersey L, 3	1-3 P. Stastny 4:49 -4 Preston 4:56	Nov. 21, 1990 at Hartford	T, 4-4	-	Nov. 27, 1993 vs. Buffalo	T, 2-2	-
		5-4 Eagles 3:28	Nov. 25, 1990 vs. Los Angeles		-	Dec. 7, 1993 vs. Calgary	T, 4-4	-
	11, 1986 vs. Vancouver T, 1	-1 -	Dec. 2, 1990 vs. Calgary Dec. 10, 1990 at Vancouver	T, 5-5 W 3-2	- Sakic 4:05	March 7, 1994 at New Jersey March 10, 1994 vs. Montreal		-
Apr.	5, 1986 vs. Boston T, 2	-2 -	Dec. 19, 1990 at Montreal	T, 1-1		April 5, 1994 vs. Florida	T, 3-3	-
	1986-87 (0-4-	١٥)	Jan. 12, 1991 vs. St. Louis	T, 4-4	-			
Doto	•	-	Jan. 22, 1991 vs. Toronto Feb. 12, 1991 vs. Buffalo	T, 4-4 T, 4-4	-	1994-95	<u>(1-0-5)</u>	
	, Opponent Resi 11, 1986 vs. Minnesota T, 4		Feb. 14, 1991 at Chicago	L, 1-2	Roenick 1:26	Date, Opponent	Result	OT Goal
	21, 1986 vs. Washington T, 4		Feb. 18, 1991 at Vancouver	T, 3-3	-	Feb. 23, 1995 vs. Philadelphia		-
	1, 1986 at Hartford T, 2		March 2, 1991 vs. Hartford March 19, 1991 vs. Edmonton	T, 3-3	- Messier 4:34	Feb. 25, 1995 vs. Boston March 4, 1995 vs. Buffalo	T, 1-1 T, 1-1	-
	2, 1986 vs. Hartford T, 3 18, 1986 vs. NY Islanders L, 3		March 21, 1991 at Boston	T, 3-3	-	March 20, 1995 vs. Florida	W, 5-4	Nolan 2:33
Dec.	21, 1986 at Winnipeg T, 4	-4 -	March 28, 1991 at Buffalo	T, 4-4	-	April 8, 1995 at Ottawa	T, 2-2	-
	27, 1986 vs. New Jersey T, 2					April 26, 1995 vs. Montreal	T, 1-1	-
	8, 1987 at New Jersey T, 4 24, 1987 vs. NY Islanders L, 1							
Feb.	17, 1987 vs. Winnipeg T, 3	-3 -						
	21, 1987 at St. Louis L, 3							
	7, 1987 vs. Buffalo T, 5 21, 1987 vs. Philadelphia T, 2							
	ch 26, 1987 at Philadelphia L, 2							

1995-96 (2	<del>2-3-10)</del>	
Date, Opponent Oct. 9, 1995 vs. Pittsburgh Nov. 9, 1995 vs. Dallas Nov. 20, 1995 at Edmonton Nov. 25, 1995 at Montreal Nov. 29, 1995 at New Jersey Dec. 23, 1995 at Los Angeles Jan. 4, 1996 vs. Philadelphia Jan. 10, 1996 vs. Florida Jan. 14, 1996 vs. Calgary Jan. 25, 1996 vs. Vancouver Jan. 27, 1996 at San Jose Feb. 7, 1996 vs. Tampa Bay Feb. 9, 1996 vs. Hartford Feb. 16, 1996 at Florida April 14, 1996 vs. Los Angeles	Result T, 6-6 T, 1-1 T, 3-3 T, 2-2 L, 3-4 T, 2-2 T, 4-4 T, 4-4 T, 2-2 W, 4-3 T, 4-4 L, 2-3 W, 5-4	OT Goal Richer 0:57

1998-99 (2	<u>2-0-10)                                  </u>	
1998-99 (2) Date, Opponent Oct. 18, 1998 at Los Angeles Nov. 10, 1998 at Phoenix Dec. 14, 1998 vs. St. Louis Jan. 6, 1999 vs. Florida	Result T, 5-5 T, 1-1 T, 0-0 T. 2-2	OT Goal - - -
Jan. 10, 1999 at Chicago Feb. 14, 1999 vs. Philadelphia Feb. 19, 1999 at Nashville	W, 3-2 T, 4-4 T, 4-4	Lemieux 3:31 -
Feb. 21, 1999 at Dallas Feb. 23, 1999 vs. Vancouver March 9, 1999 at Washington	T, 1-1 T, 4-4 W, 3-2	- - Ozolinsh 0:19
March 20, 1999 vs. Chicago March 30, 1999 vs. Calgary	T, 5-5 T, 3-3	-
* - Denotes shootout Note: OT losses counted as a p	oint starti	ng in 1999-00

Date, Opponent	Result	OT Goal
Nov. 6, 2001 at Montreal	T, 1-1	-
Dec. 1, 2001 at Calgary	T, 2-2	-
Dec. 10, 2001 vs. Anaheim	T, 1-1	-
Dec. 16, 2001 at Minnesota	W, 3-2	Sakic 4:09
Dec. 21, 2001 vs. Calgary	T, 2-2	-
Jan. 1, 2002 at Nashville	T, 4-4	-
Jan. 3, 2002 vs. NY Rangers	W, 3-2	Blake 1:41
Jan. 12, 2002 at Edmonton	T, 2-2	-
Jan. 15, 2002 vs. San Jose	L, 0-1	Selanne 4:57
Jan. 17, 2002 vs. Phoenix	W, 3-2	Nieminen 4:58
Feb. 26, 2002 vs. Calgary	T, 2-2	-
Feb. 28, 2002 vs. Phoenix	W, 2-1	Drury 3:15
April 14, 2002 vs. Dallas	T, 2-2	-

2001-02 (4-1-8)

#### 1996-97 (3-3-9)

Date, Opponent Oct. 10, 1996 vs. Anaheim Nov. 2, 1996 vs. Buffalo Nov. 3, 1996 at Anaheim Nov. 16, 1996 vs. Hartford Dec 18, 1996 at Edmonton Jan. 4, 1997 at Edmonton Jan 6, 1997 at NY Rangers Jan. 8, 1997 at New Jersey Jan. 21, 1997 at Tampa Bay Jan. 23, 1997 at Pittsburgh Feb. 18, 1997 at Colorado Feb. 21, 1997 at Edmonton	Result T, 6-6 T, 0-0 T, 1-1 T, 4-4 T, 4-4 T, 2-2 T, 1-1 L, 2-3 W, 4-3 W, 3-2 W, 4-3	OT Goal Houlder 2:02 Kamensky 3:55 Lemieux 4:56 Ricci 2:26
March 9, 1997 vs. Anaheim March 26, 1997 at Detroit April 4, 1997 at San Jose	T, 2-2 L, 5-6 L, 6-7	McCarty 0:39 Guolla 0:35

#### 1999-00 (5-1-11)

	,	
Date, Opponent Oct. 8, 1999 at Pittsburgh Oct. 11, 1999 at Boston Oct. 23, 1999 at Atlanta Oct. 28, 1999 at Philadelphia Nov. 15, 1999 at Vancouver Nov. 22, 1999 at Dallas 0:34	Result T, 3-3 T, 3-3 W, 3-2 L, 4-5 T, 2-2 W, 3-2	OT Goal Sakic 0:40 Zelepukin 4:51 - Deadmarsh
Dec. 12, 1999 at Vancouver Dec. 18, 1999 at Nashville Jan 3, 2000 vs. Edmonton Jan. 19, 2000 vs. San Jose Jan. 21, 2000 at Anaheim Feb. 3, 2000 vs. San Jose Feb. 17, 2000 at New Jersey Feb. 27, 2000 at Dallas March 16, 2000 vs. Nashville March 26, 2000 at Dallas April 2, 2000 vs. Dallas	W, 3-2 T, 2-2 T, 2-2 T, 0-0 T, 3-3 T, 3-3 T, 5-5 T, 1-1 T, 2-2 W, 2-1 W, 3-2	Hejduk 1:36

#### 2002-03 (7-8-13)

2002-03 (1	-0-13)	
Date, Opponent Oct. 9, 2002 vs. Dallas Oct. 20, 2002 at Anaheim Oct. 22, 2002 vs. Edmonton Oct. 27, 2002 vs. Edmonton Oct. 27, 2002 vs. Minnesota Oct. 29, 2002 at Minnesota Nov. 2, 2002 at Minnesota Nov. 2, 2002 at Calgary Nov. 8, 2002 vs. Anaheim Nov. 17, 2002 at Phoenix Nov. 21, 2002 vs. Nashville Nov. 27, 2002 vs. St. Louis Nov. 29, 2002 at Minnesota Dec. 6, 2002 vs. Montreal Dec. 13, 2002 at Edmonton Dec. 16, 2002 vs. Washington Dec. 27, 2002 vs. Philadelphia Jan. 12, 2003 at Carolina Jan. 20, 2003 vs. Dallas Jan. 28, 2003 at Columbus Jan. 30, 2003 at NY Rangers Feb. 4, 2003 at Soston Feb. 13, 2003 at Vancouver Feb. 27, 2003 vs. Atlanta March 2003 at Philadelphia March 10, 2003 vs. Phoenix March 24, 2003 at Buffalo March 25, 2003 at Ottawa	Result T, 1-1 L, 2-3 T, 3-3 T, 3-3 L, 2-3 T, 4-4 L, 2-3 T, 4-4 T, 2-2 W, 7-6 L, 0-1 T, 2-2 W, 3-2 T, 1-1 T, 2-2 W, 3-2 U, 3-2 U, 3-4 W, 3-2 L, 1-2 L, 3-4 W, 3-2 L, 3-4 T, 2-2 L, 3-4 T, 2-2 L, 3-4 T, 2-2 L, 3-4 T, 2-2	OT Goal - McDonald 4:49 - Sekeras 3:43 - Havelid 0:20 Vrbata 1:52 Chimera 3:21 - Desjardins 1:38 Hejduk 2:04 - de Vries 2:29 de Vries 4:17 Morrison 1:58 Savard 1:12 Tanguay 3:38 Forsberg 0:26 - Hecht 4:15 -
April 4, 2003 at Anaheim	W, 4-3	Hejduk 4:50

#### 1997-98 (2-3-17)

1997-90 (2-3-17)			
Date, Opponent	Result	OT Goal	
Oct. 1, 1997 at Dallas	T, 2-2	-	
Oct. 11, 1997 vs. Phoenix	T, 3-3	-	
Oct. 17, 1997 at Calgary	L, 5-6	Nylander 4:40	
Oct. 19, 1997 at Vancouver	T, 4-4	-	
Oct. 23, 1997 vs. Los Angeles	L, 1-2	Robitaille 2:43	
Oct. 24, 1997 vs. Carolina	T, 3-3	-	
Oct. 30, 1997 at St. Louis	T, 2-2	-	
Nov. 1, 1997 vs. Calgary	T, 3-3	-	
Nov. 18, 1997 at Washington	T, 6-6	-	
Nov. 26, 1997 at Tampa Bay	T, 3-3	-	
Dec. 10, 1997 at Toronto	T, 2-2	-	
Dec. 17, 1997 vs. Detroit	T, 2-2	-	
Dec. 19, 1997 vs. Pittsburgh	T, 3-3	-	
Dec. 29, 1997 vs. Montreal	T, 1-1	-	
Jan. 2, 1998 at Buffalo	T, 2-2	-	
Jan. 3, 1998 at Pittsburgh	W, 5-4	Kamensky 3:04	
Jan. 8, 1998 vs. Vancouver	T, 4-4	-	
Jan. 10, 1998 vs. Ottawa	T, 3-3	-	
Jan. 15, 1998 vs. San Jose	T, 2-2	-	
Jan. 26, 1998 vs. Edmonton	W, 2-1	Lacroix 1:49	
March 2, 1998 vs. Edmonton	L, 4-5	Fraser 0:11	
April 13, 1998 at Anaheim	T, 2-2	-	

2000-01	(6-4-10)

2000-01 (0	<del>)-4-10)</del>	
Date, Opponent	Result	OT Goal
Oct. 4, 2000 at Dallas	T, 2-2	-
Oct. 7, 2000 at Edmonton	T, 1-1	_
Oct. 17, 2000 at Washington	W, 4-3	Forsberg 2:37
Oct. 25, 2000 vs. Nashville	W, 2-1	Forsberg 3:58
Nov. 9, 2000 vs. St. Louis	T, 3-3	-
Nov. 13, 2000 vs. Pittsburgh	W, 3-2	Sakic 3:56
Nov. 25, 2000 vs. Calgary	W, 3-2	Hejduk 0:39
Dec. 11, 2000 vs. Tampa Bay	T, 2-2	-
Dec. 13, 2000 vs. Philadelphia	T, 3-3	-
Dec. 23, 2000 vs. Vancouver	W, 3-2	Hejduk 3:59
Jan. 4, 2001 vs. San Jose	T, 2-2	-
Jan. 6, 2001 at Carolina	T, 2-2	-
Jan. 7, 2001 at Detroit	L, 3-4	Yzerman 1:08
Jan. 14, 2001 at Chicago	T, 2-2	-
Feb. 10, 2001 vs. St. Louis	L, 3-4	Corso 0:50
Feb. 13, 2001 at Montreal	W, 3-2	Sakic 2:21
Feb. 17, 2001 at Toronto	T, 5-5	-
March 3, 2001 vs. Buffalo	L, 2-3	Barnes 2:08
March 10, 2001 at Dallas	L, 2-3	Lukowich 1:47
April 4, 2001 vs. Anaheim	T, 1-1	-

2003-04 (	8-7-13)	
Date, Opponent Nov. 2, 2003 at NY Rangers Nov. 4, 2003 vs. Minnesota Nov. 9, 2003 at Chicago Nov. 13, 2003 at Phoenix Nov. 18, 2003 at Phoenix Nov. 27, 2003 at Calgary Nov. 30, 2003 vs. New Jersey Dec. 4, 2003 at San Jose Dec. 11, 2003 at Vancouver Dec. 13, 2003 at Calgary Dec. 20, 2003 at Los Angeles Dec. 26, 2003 at St. Louis Dec. 27, 2003 vs. Philadelphia Jan. 8, 2004 at Nashville Jan. 11, 2004 at Tampa Bay Jan. 22, 2004 at Atlanta Jan. 29, 2004 at Atlanta Jan. 29, 2004 vs. Detroit Feb. 10, 2004 vs. NY Islanders Feb. 26, 2004 vs. St. Louis Feb. 28, 2004 at Columbus March 3, 2004 vs. Vancouver March 10, 2004 at Minnesota April 4, 2004 vs. Nashville March 23, 2004 vs. Chicago	L, 3-4 W, 5-4 W, 5-4 T, 1-1 T, 3-3 L, 3-4 L, 2-3	OT Goal Skrastins 1:14 - Konowalchuk 4:54 Radivojevic 1:57 Selanne 3:11 Morris 2:24 Hejduk 1:42 York 1:12 Tanguay 3:42 Hejduk 0:59 - Havelid 3:39 Hull 0:57 - Spacek 3:24 - Foote 2:37 Chouinard 0:53 Legwand 0:32

#### 2005-06 (6-9)

3-3 in overtime, 3-6 in shootou	ts	
Date, Opponent	Result	OT Goal
Oct. 14, 2005 vs. Chicago	L, 2-3*	-
Oct. 29, 2005 vs. Vancouver	W, 4-3	Laperriere 1:55
Nov. 5, 2005 vs. Dallas	L, 2-3*	-
Nov. 21, 2005 vs. Calgary	L, 2-3*	-
Dec. 9, 2005 at New Jersey	W, 4-3*	-
Jan. 7, 2006 vs. Columbus	W, 3-2*	-
Jan. 14, 2006 at Philadelphia	W, 4-3	Tanguay 4:14
Jan. 26, 2006 vs. Dallas	L, 2-3*	-
Jan. 28, 2006 vs. Vancouver	L, 3-4*	-
Feb. 2, 2006 at Nashville	L, 3-4	Sullivan 2:09
March 7, 2006 at St. Louis	W, 2-1*	-
March 22, 2006 at Anaheim	L, 4-5	Hedstrom 3:22
March 25, 2006 at St. Louis	W, 3-2	Sakic 0:57
March 26, 2006 vs. Edmonton	L, 3-4*	-
April 15, 2006 at Vancouver	L, 3-4	Morrison 4:23

#### 2006-07 (8-7)

3-3 in overtime, 5-4 in shootou	ıts	
Date, Opponent	Result	OT Goal
Oct. 4, 2006 vs. Dallas	L, 2-3	Sydor 2:07
Oct. 5, 2006 at Dallas	L, 2-3	White 1:03
Nov. 18, 2006 at Minnesota	W, 2-1*	-
Nov. 22, 2006 vs. Anaheim	W, 3-2*	-
Jan. 6, 2007 at Minnesota	W, 2-1*	-
Jan. 9, 2007 vs. Detroit	L, 3-4*	-
Jan. 13, 2007 vs. Anaheim	W, 3-2*	-
Jan. 26, 2007 vs. Phoenix	L, 4-5*	-
Feb. 6, 2007 vs. Florida	W, 5-4	Sakic 0:25
Feb. 24, 2007 at Los Angeles	L, 5-6*	-
March 4, 2007 at Detroit	W, 4-3	Richardson 2:
March 11, 2007 at Minnesota	L, 2-3	Burns 4:41
March 18, 2007 vs. San Jose	W, 4-3	Hejduk 0:19
March 23, 2007 at Edmonton	L, 3-4*	-
March 25, 2007 at Vancouver	W, 5-4*	-

#### 2007-08 (11-7)

4-4 in overtime, 7-3 in shootou	ts	
Date, Opponent	Result	OT Goal
Oct. 16, 2007 vs. Calgary	W, 5-4*	-
Oct. 26, 2007 at Calgary	W, 3-2	Smyth 0:23
Nov. 7, 2007 vs. Edmonton	W, 4-3*	-
Nov. 9, 2007 at Vancouver	L, 1-2	H. Sedin 1:22
Dec. 19, 2007 at Anaheim	L, 1-2	Schneider 3:3
Dec. 21, 2007 vs. NY Rangers	W, 4-3	Wolski 1:16
Dec. 31, 2007 at Phoenix	L, 3-4*	-
Jan. 5, 2008 vs. NY Islanders	W, 2-1	Svatos 2:05
Jan. 13, 2008 at Florida	W, 4-3*	-
Jan. 18, 2008 vs. Chicago	L, 1-2*	-
Feb. 4, 2008 vs. Phoenix	L, 3-4	Vrbata 3:23
Feb. 20, 2008 at Anaheim	L, 2-3*	-
Feb. 22, 2008 at Phoenix	W, 3-2*	-
Feb. 26, 2008 at Calgary	W, 3-2	Stastny 3:02
Feb. 27, 2008 at Vancouver	W, 3-2*	-
March 28, 2008 vs. Edmonton	W, 5-4*	-
March 30, 2008 at Minnesota	L, 2-3	Gaborik 3:10
April 6, 2008 vs. Minnesota	W, 4-3*	-

#### 2008-09 (12-5)

3-1 in overtime, 9-4 in shootou	ıts	
Date, Opponent	Result	OT Goal
Oct. 25, 2008 vs. Buffalo	W, 2-1*	-
Nov. 12, 2008 at Vancouver	W, 2-1*	-
Nov. 15, 2008 at Edmonton	W, 3-2*	-
Nov. 22, 2008 at Los Angeles	W, 4-3*	-
Dec. 5, 2008 at Dallas	L, 1-2*	-
Dec. 7, 2008 vs. Vancouver	W, 5-4*	
Dec. 18, 2008 at Tampa Bay	W, 2-1*	-
Dec. 23, 2008 vs. Phoenix	W, 5-4	Clark 1:48
Dec. 27, 2008 vs. Detroit	W, 4-3*	-
Feb. 15, 2009 at Detroit	W, 6-5*	
Feb. 17, 2009 vs. Ottawa	, -	Wolski 1:20
March 12, 2009 vs. Minnesota	,	-
March 14, 2009 at Edmonton	, -	Liles 0:42
March 17, 2009 at Minnesota	L, 2-3*	-
April 7, 2009 at San Jose	L, 0-1*	-
April 9, 2009 vs. Dallas	L, 2-3*	-
April 11, 2009 vs. Vancouver	L, 0-1	H.Sedin 0:40

#### 2009-10 (9-9)

2-4 in overtime, 7-5 in shootou	ts	
Date, Opponent	Result	OT Goal
Oct. 10, 2009 at Chicago	L, 3-4*	-
Oct. 17, 2009 at Detroit	W, 4-3*	-
Oct. 21, 2009 at Minnesota	L, 2-3*	-
Nov. 6, 2009 vs. Chicago	W, 4-3*	-
Nov. 11, 2009 at Chicago	L, 2-3*	-
Nov. 25, 2009 vs. Nashville	L, 3-4	Legwand 3:07
Nov. 28, 2009 vs. Minnesota	L, 2-3*	-
Dec. 2, 2009 at Florida	L, 5-6*	-
Dec. 11, 2009 vs. Tampa Bay	W, 2-1*	-
Jan. 9, 2010 at Buffalo	W, 4-3*	-
Jan. 11, 2010 at Calgary	W, 3-2*	-
Feb. 10, 2010 vs. Atlanta	W, 4-3	Cumiskey 0:09
March 22, 2010 at Los Angeles	L, 3-4	Doughty 3:40
March 24, 2010 vs. Los Angeles	W, 4-3*	-
April 4, 2010 vs. San Jose	W, 5-4	Liles 2:59
April 6, 2010 at Vancouver	W, 4-3*	-
April 7, 2010 at Edmonton	L, 4-5	R. Whitney 3:50
April 11, 2010 vs. Los Angeles	L, 1-2	D. Brown 1:31

#### 2010-11 (12-8)

6-7 in overtime, 6-1 in shootout	S	
Date, Opponent	Result	OT Goal
Oct. 7, 2010 vs. Chicago	W, 4-3	Stastny 3:40
Oct. 12, 2010 at Detroit	W, 5-4*	-
Oct. 26, 2010 at Vancouver	L, 3-4	Raymond 0:28
Nov. 17, 2010 vs. San Jose	W, 4-3	Porter 2:07
Nov. 20, 2010 at Dallas	W, 4-3*	-
Nov. 30, 2010 vs. Atlanta	L, 2-3	Stewart 1:49
Dec. 3, 2010 at Carolina	L, 1-2	Sutter 1:16
	L, 3-4	Weiss 0:43
Dec. 17, 2010 vs. Ottawa	W, 6-5	Duchene 2:36
Dec. 27, 2010 vs. Detroit	L, 3-4	Kronwall 3:42
,	W, 4-3*	-
	W, 4-3	Jones 4:17
,	L, 3-4	Tavares 3:52
	W, 4-3	Jones 2:52
	L, 2-3	Kennedy 4:10
	L, 1-2*	-
	W, 3-2*	-
,	W, 5-4*	-
	W, 4-3*	-
April 10, 2011 vs. Edmonton	W, 4-3	Jones 3:57

#### 2011-12 (16-6)

7-4 in overtime, 9-2 in shooto	outs	
Date, Opponent	Result	OT Goal
Oct. 12, 2011 at Columbus	W, 3-2*	-
Oct. 15, 2011 at Montreal	W, 6-5*	-
Oct. 17, 2011 at Toronto	W, 3-2	Jones 1:11
Oct. 22, 2011 at Chicago	W, 5-4*	-
Nov. 4, 2011 at Dallas	L, 6-7	Eriksson 3:55
Nov. 10, 2011 vs. NY Islanders	W, 4-3	Quincey 2:39
Dec. 2, 2011 vs. St. Louis	W, 3-2*	-
Dec. 13, 2011 vs. San Jose	W, 4-3*	-
Dec. 19, 2011 vs. Philadelphia	W, 3-2*	-
Dec. 23, 2011 vs. Tampa Bay	W, 2-1	Duchene 3:38
Jan. 2, 2012 at Los Angeles	W, 2-1*	-
Jan. 12, 2012 at Nashville	L, 2-3	Legwand 0:34
Jan. 18, 2012 vs. Florida	W, 4-3	O'Reilly 3:55
Feb. 4, 2012 vs. Vancouver	L, 2-3*	-
Feb. 10, 2012 vs. Carolina	W, 4-3	O'Reilly 4:58
Feb. 11, 2012 at St. Louis	L, 2-3	Colaiacovo 3:18
March 10, 2012 vs. Edmonton	W, 3-2*	-
March 12, 2012 vs. Anaheim	W, 3-2	Landeskog 1:52
March 14, 2012 at Buffalo	W, 5-4*	-
March 15, 2012 at New Jersey		-
March 20, 2012 vs. Calgary	W, 2-1	Jones 3:51
March 24, 2012 vs. Vancouver	L, 2-3	Higgins 1:40

#### 2012-13 (5-7)

3-5 in overtime, 2-2 in shootou	ıts	
Date, Opponent	Result	OT Goal
Feb. 11, 2013 vs. Phoenix	L, 2-3	Doan 4:01
Feb. 14, 2013 at Minnesota	W, 4-3*	-
Feb. 20, 2013 vs. St. Louis	W, 1-0	Jones 4:43
Feb. 24, 2013 at Anaheim	L, 3-4	Perry 4:14
Feb. 26, 2013 at San Jose	L, 2-3*	-
March 3, 2013 at Columbus	L, 1-2	Anisimov 2:26
March 10, 2013 vs. San Jose	W, 3-2	Duchene 4:59
March 30, 2013 vs. Nashville	W, 1-0	Barrie 0:50
April 5, 2013 vs. Detroit	L, 2-3	Datsyuk 4:44
April 11, 2013 at Los Angeles	L, 2-3*	-
April 15, 2013 vs. Columbus	L, 3-4	Foligno 4:31
April 26, 2013 at Phoenix	W, 5-4*	-

#### 2013-14 (15-8)

10-4 in overtime, 5-4 in shooto	outs	
Date, Opponent	Result	OT Goal
Nov. 1, 2013 at Dallas	W, 3-2	Stastny 3:36
Nov. 21, 2013 at Phoenix	W, 4-3	O'Reilly 4:18
Nov. 23, 2013 at Los Angeles	W, 1-0	McGinn 2:32
Nov. 30, 2013 vs. Minnesota	W, 3-2*	_
Dec. 12, 2013 at Winnipeg	W, 4-3*	-
Dec. 14, 2013 vs. Minnesota	L, 1-2*	-
Dec. 21, 2013 at Los Angeles	L, 2-3*	-
Dec. 23, 2013 at San Jose	L, 4-5*	-
Dec. 29, 2013 vs. Winnipeg	L, 1-2	Wheeler 4:58
Jan. 8, 2014 vs. Ottawa	W, 4-3	Barrie 0:33
Jan. 10, 2014 vs. NY Islanders	L, 1-2	Grabner 1:46
Jan. 14, 2014 vs. Chicago	W, 3-2	Barrie 4:09
Jan. 16, 2014 vs. New Jersey	W, 2-1*	-
Feb. 3, 2014 at New Jersey	W, 2-1	O'Reilly 0:28
March 6, 2014 at Detroit	W, 3-2	Benoit 4:28
March 10, 2014 vs. Winnipeg	W, 3-2	Duchene 2:33
March 19, 2014 at Winnipeg	L, 4-5	Wheeler 1:42
March 25, 2014 at Nashville	W, 5-4*	-
March 27, 2014 vs. Vancouver	W, 3-2	Barrie 0:55
April 1, 2014 at Columbus	W, 3-2	Landeskog 4:27
April 3, 2014 vs. NY Rangers	W, 3-2*	-
April 6, 2014 vs. Pittsburgh	L, 2-3*	-
April 13, 2014 at Anaheim	L, 2-3	Bonino 1:33

### 2014-15 (12-12)

2-8 in overtime, 10-4 in shoots	outs	
Date, Opponent	Result	OT Goal
Oct. 14, 2014 at Toronto	L, 2-3	Kessel 0:34
Oct. 21, 2014 vs. Florida	L, 3-4	Boyes 2:23
Oct. 26, 2014 at Winnipeg	L, 1-2	Little 4:35
Oct. 28, 2014 vs. San Jose	L, 2-3*	-
Nov. 1, 2014 at St. Louis	L, 2-3*	-
Nov. 6, 2014 vs. Toronto	W, 4-3*	-
Nov. 13, 2014 at NY Rangers	W. 4-3*	-
Nov. 25, 2014 at Arizona	W, 4-3	Briere 3:16
Dec. 4, 2014 at Calgary	L, 3-4	Monahan 1:47
Dec. 11, 2014 vs. Winnipeg	W, 4-3*	-
Dec. 13, 2014 vs. St. Louis	L, 2-3	Oshie 1:03
Dec. 18, 2014 at Pittsburgh	L, 0-1	Comeau 2:24
Dec. 21, 2014 at Detroit	W, 2-1*	-
Dec. 31, 2014 vs. Philadelphia	W, 4-3	O'Reilly 4:40
Jan. 2, 2015 vs. Edmonton	W, 2-1*	-
Jan. 13, 2015 at Carolina	L, 2-3*	-
Jan. 17, 2015 at Tampa Bay	L, 2-3*	-
Jan. 21, 2015 vs. Boston	W, 3-2*	-
Jan. 27, 2015 at Nashville	L, 3-4	Smith 2:46
Feb. 3, 2015 at Dallas	W, 3-2*	-
Feb. 27, 2015 at Dallas	W, 5-4*	-
March 12, 2015 vs. New Jersey	W, 2-1*	-
March 20, 2015 at Anaheim	L, 2-3	Perry 1:25
April 9, 2015 vs. Winnipeg	W, 1-0*	-

#### 2015-16 (6-4)

Date, Opponent	Resu
Oct. 21, 2015 vs. Carolina	L, 0-
Dec. 7, 2015 vs. Minnesota	W, 2-
Dec. 27, 2015 vs Arizona	L, 1-

2-4 in overtime, 4-0 in shootouts

Dec. 31, 2015 vs. Chicago Jan. 6, 2016 vs. St. Louis Jan. 22, 2016 vs. St. Louis Feb. 4, 2016 vs. Dallas Feb. 12, 2016 vs. Detroit Feb. 24, 2016 vs. San Jose

March 18, 2016 vs. Calgary

OT Goal Rask 1:49 Mitchell 3:35 Boedker 4:17 Toews 3:29 L, 3-4 W, 4-3 Landeskog 4:43 W, 2-1\* L, 3-4 Klingberg 0:35 W, 3-2\* -

W, 4-3\* -

W, 4-3\* -

2016-17 (8-4)

OT Goal

Landeskog 0:22 R. Bourque 1:23

Duchene 1:49

MacKinnon 0:25

MacKinnon 4:43

Schlemko 1:18

Rantanen 4:23

Drouin 2:27

7-2 in overtime, 1-2 in shootouts Date, Opponent Result Oct. 17, 2016 at Pittsburgh W, 4-3 Nov. 11, 2016 vs. Winnipeg W. 3-2 Nov. 21, 2016 at Columbus W, 3-2 Nov. 26, 2016 vs. Vancouver L, 2-3\* Dec. 23, 2016 at Chicago W. 2-1 Jan. 6, 2017 vs. NY Islanders W, 2-1 Jan. 21, 2017 at San Jose Feb. 17, 2017 at Carolina L, 2-3 W, 2-1 Feb. 19, 2017 vs. Tampa Bay L, 2-3 March 31, 2017 vs. St. Louis W, 2-1\* April 4, 2017 vs. Chicago W, 4-3 Johnson 1:57 April 8, 2017 at Dallas L, 3-4\*

### 2017-18 (8-9)

2017-10 (0-9)									
6-8 in overtime, 2-1 in shootouts									
Date, Opponent	Result	OT Goal							
Nov. 4, 2017 at Philadelphia	W, 5-4*	-							
Nov. 10, 2017 vs. Ottawa (Sweden)	L, 3-4	Stone 0:59							
Nov. 19, 2017 at Detroit	W, 4-3	MacKinnon 2:55							
Nov. 24, 2017 at Minnesota	L, 2-3*	-							
Nov. 29, 2017 vs. Winnipeg	W, 3-2	MacKinnon 0:59							
Dec. 21, 2017 at Los Angeles	L, 1-2	Brown 0:44							
Dec. 29, 2017 vs. Toronto	W, 4-3	Compher 3:25							
Jan. 2, 2018 vs. Winnipeg	W, 3-2	Johnson 4:50							
Jan. 30, 2018 at Vancouver	L, 3-4	Baertschi 1:07							
Feb. 1, 2018 at Edmonton	W, 4-3	Compher 2:28							
Feb. 20, 2018 at Vancouver	W, 5-4	MacKinnon 3:36							
Feb. 22, 2018 at Edmonton	L, 2-3	McDavid 2:19							
March 4, 2018 vs. Nashville	L, 3-4	Forsberg 1:07							
March 6, 2018 at Chicago	L, 1-2	Toews 0:09							
March 8, 2018 at Columbus	L, 4-5	Jones 0:59							
March 24, 2018 vs. Vegas	W, 2-1*	-							
April 1, 2018 at Anaheim	L, 3-4	Kase 1:34							

#### 2018-19 (5-14)

2010 10 (0 14)									
3-12 in overtime, 2-2 in shootouts									
Date, Opponent	Result	OT Goal							
Oct. 13, 2018 vs. Calgary	L, 2-3	Gaudreau 0:46							
Oct. 16, 2018 at NY Rangers	L, 2-3*	-							
Nov. 2, 2018 at Vancouver	L, 6-7	Pouliot 4:38							
Nov. 16, 2018 vs. Washington	L, 2-3	Backstrom 0:22							
Nov. 18, 2018 at Anaheim	W, 4-3	Rantanen 4:58							
Nov. 30, 2018 vs. St. Louis	L, 2-3	Parayko 1:34							
Dec. 14, 2018 at St. Louis	L, 3-4	O'Reilly 2:05							
Dec. 29, 2018 vs. Chicago	L, 2-3	Kane 0:41							
Dec. 31, 2018 vs. Los Angeles	L, 2-3	Brown 0:54							
Feb. 7, 2019 at Washington	L, 3-4	Kuznetsov 4:12							
Feb. 9, 2019 at NY Islanders	L, 3-4	Pulock 2:23							
Feb. 10, 2019 at Boston	L, 1-2	Marchand 4:03							
Feb. 25, 2019 vs. Florida	L, 3-4	Ekblad 0:26							
Feb. 27, 2019 vs. Vancouver	W, 3-2*	-							
March 5, 2019 vs. Detroit	W, 4-3	MacKinnon 2:29							
March 24, 2019 at Chicago	L, 1-2	Keith 1:23							
March 29, 2019 vs. Arizona	W, 3-2*	-							
April 1, 2019 at St. Louis	L, 2-3*	-							
April 4, 2019 vs. Winnipeg	W, 3-2	Johnson 1:49							

#### 2019-20 (5-8)

4-7 in overtime, 1-1 in shootou	ıts	
Date, Opponent	Result	OT Goal
Oct. 12, 2019 vs. Arizona	W, 3-2	Burakovsky 3:29
Oct. 16, 2019 at Pittsburgh	L, 2-3	Tanev 3:57
Oct. 18, 2019 at Florida	W, 5-4	MacKinnon 3:03
Oct. 30, 2019 vs. Florida	L, 3-4	Huberdeau 0:29
Nov. 16, 2019 at Vancouver	W, 5-4	MacKinnon 0:27
Dec. 9, 2019 vs. Calgary	L, 4-5	Monahan 2:09
Dec. 28, 2019 at Dallas	L, 2-3*	-
Jan. 10, 2020 vs. Pittsburgh	L, 3-4	McCann 3:19
Jan. 14, 2020 vs. Dallas	L, 2-3	Lindell 1:54
Feb. 17, 2020 vs. Tampa Bay	L, 3-4	Kucherov 3:03
Feb. 22, 2020 at Los Angeles	W, 2-1*	-
Mar. 4, 2020 vs. Anaheim	L, 3-4	Rakell 4:58
Mar. 11, 2020 vs. NY Rangers	W, 3-2	Compher 2:50

#### 2020-21 (4-4)

4-3 in overtime, 0-1 in shooto	outs	
Date, Opponent	Result	OT Goal
Jan. 22, 2021 at Anaheim	W, 3-2	Landeskog 1:38
Jan. 31, 2021 at Minnesota	L, 3-4	Brodin 0:18
Mar. 5, 2021 vs. Anaheim	W, 3-3	Nichushkin 2:45
Mar. 6, 2021 vs. Anaheim	L, 4-5	Getzlaf 1:59
Mar. 10, 2021 vs. Arizona	W, 2-1	Landeskog 4:22
Mar. 23, 2021 at Arizona	L, 4-5*	-
Mar. 27, 2021 vs. Vegas	L, 2-3	Pacioretty 1:56
May 3, 2021 at San Jose	W,. 5-4	Burakovsky 0:41

\* - Denotes shootout Note: OT losses counted as a point starting in 1999-00

### **NHL AWARDS**



Peter Forsberg 2003 Hart & Art Ross Trophies



Nathan MacKinnon 2014 Calder Trophy



Milan Hejduk 2003 Maurice "Rocket" Richard Trophy

#### **INDIVIDUAL AWARDS**

#### **HART TROPHY**

Joe Sakic, 2000-01 Peter Forsberg, 2002-03

#### **CONN SMYTHE TROPHY**

Joe Sakic, 1995-96 Patrick Roy, 2000-01

#### **ART ROSS TROPHY**

Peter Forsberg, 2003

#### **CALDER MEMORIAL TROPHY**

Peter Stastny, 1980-81 Peter Forsberg, 1994-95 Chris Drury, 1998-99 Gabriel Landeskog, 2011-12 Nathan MacKinnon, 2013-14 Cale Makar, 2019-20

#### **JACK ADAMS AWARD**

Marc Crawford, 1994-95 Patrick Roy, 2013-14

#### **LADY BYNG MEMORIAL TROPHY**

Joe Sakic, 2000-01 Ryan O'Reilly, 2013-14 Nathan MacKinnon, 2019-20

#### MAURICE "ROCKET" RICHARD TROPHY

Milan Hejduk, 2002-03

#### **WILLIAM JENNINGS TROPHY**

Patrick Roy, 2001-02

#### KING CLANCY MEMORIAL TROPHY

Shjon Podein, 2000-01

#### NHL FOUNDATION PLAYER AWARD

Joe Sakic, 2006-07

#### **LESTER B. PEARSON AWARD**

Joe Sakic, 2000-01

#### **BUD LIGHT PLUS/MINUS AWARD**

Joe Sakic, 2000-01 Peter Forsberg & Milan Hejduk, 2002-03

#### NHL/SHERATON ROAD PERFORMER AWARD

Joe Sakic, 2003-04

#### **NHL ALL-STAR TEAM**

#### 1982-83

Michel Goulet (second team)

#### 1983-84

Michel Goulet (first team) 1985-86

### Michel Goulet (first team)

1986-87 Michel Goulet (first team)

### 1987-88

Michel Goulet (second team)

#### 1996-97

Sandis Ozolinsh (first team)

#### 1997-98

Peter Forsberg (first team)

#### 1998-99

Peter Forsberg (first team)

#### 2000-01

Ray Bourque (first team) Joe Sakic (first team) Rob Blake (second team)

#### 2001-02

Patrick Roy (first team) Joe Sakic (first team) Rob Blake (second team)

#### 2002-03

Peter Forsberg (first team) Milan Heiduk (second team)

#### 2003-04

Joe Sakic (first team)

#### 2013-14

Semyon Varlamov (second team)

### 2017-18

Nathan MacKinnon (second team) 2019-20

Nathan MacKinnon (second team)

#### 2020-21

Cale Makar (first team) Mikko Rantanen (second team)

#### **NHL ALL-ROOKIE TEAM**

1984-85

Bruce Bell

1994-95

Peter Forsberg

1998-99

Chris Drury Milan Hejduk

2003-04

John-Michael Liles

2006-07

Paul Stastny

2009-10

Matt Duchene

2011-12

Gabriel Landeskog

2013-14

Nathan MacKinnon

2019-20

Cale Makar

### **AVALANCHE IN THE ALL-STAR GAME**

#### 1979-80 (February 5, 1980 in Detroit)

Real Cloutier (1+1=2)

#### 1980-81 (February 10, 1981 in Los Angeles)

Peter Stastny (0+0=0)

#### 1981-82 (February 9, 1982 in Washington)

Peter Stastny (0+1=1) Marc Tardif (1+0=1)

#### 1982-83 (February 8, 1983 in Uniondale, NY)

Peter Stastny (0+1=1) Marian Stastny (0+0=0)Michel Goulet (1+0=1)

#### 1983-84 (January 31, 1984 in New Jersey)

Michel Goulet (0+0=0) Peter Stastny (0+1=0)

#### 1984-85 (February 12, 1985 in Calgary)

Michel Goulet (0+1=1)

#### 1985-86 (February 4, 1986 in Hartford)

\*Mario Gosselin (31:03, GA 1) \*Michel Goulet (0+0=0) Peter Stastny (0+0=0)

#### 1986-87 (Rendezvous '87, Feb. 11-13, 1987 in Quebec City)

\*Michel Goulet \*Clint Malarchuk Normand Rochefort

#### 1987-88 (February 9, 1988 in St. Louis)

\*Michel Goulet (0+0=0)Peter Stastny (1+0=1)

#### 1988-89 (February 7, 1989 in Edmonton)

Walt Poddubny (2+0=2)

#### 1989-90 (January 21, 1990 in Pittsburgh)

Joe Sakic (0+2=2)

#### 1990-91 (January 19, 1991 in Chicago)

\*Joe Sakic (0+1=1)

#### 1991-92 (January 18, 1992 in Philadelphia)

Joe Sakic (0+2=2)Owen Nolan (1+1=2)

#### 1992-93 (February 6, 1993 in Montreal)

Joe Sakic (0+3=3) Steve Duchesne (0+0=0)

#### 1993-94 (January 22, 1994 in New York)

Joe Sakic (1+2=3)

#### 1995-96 (January 20, 1996 in Boston)

Joe Sakic (0+0=0)Peter Forsberg (0+0=0)

#### 1996-97 (January 18, 1997 in San Jose)

Patrick Roy (20:00, GA 4) \*Sandis Ozolinsh (0+3=3) +Peter Forsberg (injured - DND) \*+Joe Sakic (injured - DND)

#### 1997-98 (January 18, 1998 in Vancouver)

\*Peter Forsberg (0+1=1)Valeri Kamensky (0+0=0) Jari Kurri (1+0=1) \*Sandis Ozolinsh (0+0=0) \*Patrick Roy (20:00, 3 GA) Joe Sakic (0+2=2)

#### 1998-99 (January 24,1999 in Tampa Bay)

\*Peter Forsberg (0+0=0)

#### 1999-00 (February 6, 2000 in Toronto)

+Peter Forsberg (injured - DND) Milan Hejduk (0+1=1) Joe Sakic (1+0=1)\*Sandis Ozolinsh (0+0=0)

#### 2000-01 (February 4, 2001 in Denver)

\*Joe Sakic (1+0=1) \*Peter Forsberg (1+2=3) \*Ray Bourgue (0+0=0)\*\*Milan Hejduk (1+0=0) \*Patrick Roy (20:00, 3 GA)

#### 2001-02 (February 2, 2002 in Los Angeles) Joe Sakic (0+0)

\*Rob Blake (0+1) \*Patrick Roy (20:00, 2 GA)

#### 2002-03 (February 2, 2003 in Florida)

\*Rob Blake (0+0) Peter Forsberg (1+0) \*Patrick Roy (20:00, 2 GA)

#### 2003-04 (February 8, 2004 in Minnesota)

\*Rob Blake (0+0=0) Joe Sakic (3+0=3) MVP Alex Tanguay (0+0=0)

#### 2006-07 (January 24, 2007 in Dallas)

\*Joe Sakic, team captain (0+4=4)

#### 2007-08 (January 27, 2008 in Atlanta)

+Paul Stastny (injured - DND)

#### 2008-09 (January 25, 2009 in Montreal)

Milan Hejduk (1+2=3)

#### 2010-11 (January 30, 2011 in Carolina)

Matt Duchene (1+0=1)Paul Stastny (1+1=2)

#### 2014-15 (January 25, 2015 in Columbus)

+Erik Johnson (injured - DND)

#### 2015-16 (January 31, 2016 in Nashville)

Matt Duchene (1 game of 3-on-3 format, 0+2=2)

#### 2016-17 (January 29, 2017 in Los Angeles)

Nathan MacKinnon (1 game of 3-on-3 format, 0+0=0)

#### 2017-18 (January 28, 2018 in Tampa)

Nathan MacKinnon (1 game of 3-on-3 format, 1+1=2)

#### 2018-19 (January 26, 2019 in San Jose)

Gabriel Landeskog (2 games of 3-on-3 format, 4+3=7)

Nathan MacKinnon, team captain (injured, was assistant coach)

Mikko Rantanen (2 games of 3-on-3 format, 4+2=6)

#### 2019-20 (January 25, 2020 in St. Louis)

Nathan MacKinnon, team captain (1 game 3-on-3 format, 0+1=1)

- \* Voted a starter \*\* Named as a replacement starter
- + Did not participate due to injury
- Rendezvous 87. The NHL did not play an All-Star Game in 1986-87 and instead held a two-game exhibition tournament featuring the NHL All-Stars against the Soviet National Team.
- No All-Star Game in 1994-95, 2004-05 or 2012-13 due to lockout
- No All-Star Game in 2005-06, 2009-10, 2013-14 due to Olympics
- No All-Star Game in 2020-21 due to pandemic shortened
- No Avalanche players selected in 2011-12

#### AVALANCHE IN THE NHL YOUNG STARS GAME / NHL SUPERSKILLS

#### 2003

David Aebischer (29:38, 7 GA)

#### 2004

Phil Sauve (30:00, 3 GA)

Peter Budaj (29:12, 9 GA, 1 assist) Wojtek Wolski (0+2=2)

#### 2011 (rookies participated in SuperSkills)

Kevin Shattenkirk

#### 2012 (rookies participated in SuperSkills)

Gabriel Landeskog

### RETIRED NUMBERS



#### 3 | J.C. TREMBLAY

#### TREMBLAY'S #3 WAS RETIRED BY THE QUEBEC NORDIQUES IN 1979

- Tremblay's #3 jersey was retired by the Nordiques just before the franchise's move into the National Hockey League in 1979
- Has the distinction of being one of only three players to have a number retired by an NHL team without ever actually playing for it (the others being Johnny McKenzie by the Hartford Whalers and Frank Finnigan by the modern-day Ottawa Senators)
- Was the only player to play for the Nordiques all seven seasons of the World Hockey Association from 1972-79
- Named the WHA's top defenseman in 1973 and 1975
- Named to the WHA's First All-Star Team in 1973, 1975, 1976 and Second All-Star Team in 1974
- Led the WHA in assists in 1973 and 1976
- Second in WHA history in career assists (358)
- Led his team to the 1977 AVCO World Trophy championship
- Played 13 seasons with the Montreal Canadiens, winning five Stanley Cups



#### **8** | MARC TARDIF

#### TARDIF'S #8 WAS RETIRED BY THE QUEBEC NORDIQUES IN 1983

- Was the Quebec Nordiques' first captain when the franchise joined the NHL in 1979
- Played six seasons with the Nordiques in the World Hockey Association (1974-79) and then four more after Quebec joined the NHL (1979-83)
- WHA's all-time leading goal scorer with 316 goals
- Ranks second in WHA history in points (666) and third in assists (350)
- Two-time winner of the Gordie Howe Trophy as WHA player of the year (1976, '78)
- Two-time winner of the Bill Hunter Trophy as WHA scoring champion (1976, '78)
- WHA First All-Star Team (1976, '77, '78) and Second All-Star Team (1975)



#### 16 | MICHEL GOULET

#### GOULET'S #16 WAS RETIRED BY THE QUEBEC NORDIQUES ON MARCH 16, 1995

- . Inducted into the Hockey Hall of Fame in 1998
- Five-time NHL All-Star
- First Team (1983-84, 1985-86, 1986-87)
- Second Team (1982-83, 1987-88)
- Amassed 548 goals, 604 assists and 1,152 points in 1,089 career NHL games
- Ranked 11th on the all-time goal-scoring list at the time of his retirement in 1995
- Compiled eight 30-goal seasons, seven 40-goal seasons and four 50-goal campaigns
- Owns the top three goal-scoring seasons in franchise history, including a record 57 in 1982-83
- Still ranks second in franchise history with 456 goals
- Selected to five All-Star Games



#### 26 | PETER STASTNY

#### STASTNY'S #26 WAS RETIRED BY THE QUEBEC NORDIQUES IN FEBRUARY OF 1996

- Inducted into the Hockey Hall of Fame in 1998
- Inducted into the International Ice Hockey Federation's Hall of Fame in 2000
- Retired as the 17th highest scorer in NHL history with 1,239 career points (450 goals, 789 assists)
- His 1.268 career points-per-game average still ranks seventh all time
- After Wayne Gretzky, Stastny was the most prolific scorer in the NHL during the decade of the 1980s (986 points in 675 games)
- Captured the Calder Trophy in 1980-81 after setting an NHL rookie record with 109 points
- Was the leading scorer in Quebec Nordiques history with 1,048 points. Only Joe Sakic is above him on the franchise scoring list
- His 668 assists in a Nordiques sweater is also No. 1 all-time, second to only Sakic in franchise annals
- Played in six NHL All-Star Games
- Represented Czechoslovakia in the 1980 Olympic Games... He also represented Canada in the 1984 Canada Cup and skated for his native Slovakia at the 1994 Olympics

### **RETIRED NUMBERS - COLORADO AVALANCHE**



#### 77 | RAY BOUROUE

#### BOURQUE'S #77 WAS RETIRED BY THE COLORADO AVALANCHE ON NOVEMBER 24, 2001

- Inducted into the Hockey Hall of Fame in 2004
- · NHL's all-time leading scorer among defensemen with 1,579 career points
- · Ranks first among defensemen in all three scoring categories: goals (410), assists (1,169) and points
- 19-time NHL All-Star, most-ever by a defenseman
- Only Gordie Howe (21) was named to more All-Star teams in league history
- NHL-record 13 First-Team All-Star selections
- Five-time Norris Trophy winner (1987, '88, '90, '91,'94)
- Calder Memorial Trophy (1980)
- King Clancy Award (1992)
- NHL-record 19 consecutive All-Star Game selections
- · Captured Stanley Cup in his 22nd and final season in the NHL, 2000-01 with Colorado



#### 33 | PATRICK ROY

#### ROY'S #33 WAS RETIRED BY THE COLORADO AVALANCHE ON OCTOBER 28, 2003

- Inducted into the Hockev Hall of Fame in 2006
- · Retired as the winningest goaltender in NHL history with 551 victories...Currently ranks second in that category.
- Is still the winningest playoff goaltender in NHL history with 151 postseason victories.
- Only goaltender in NHL history to win 200 or more games with two different teams
- Four-time Stanley Cup Champion -- two with Montreal (1986, '93) and two with Colorado (1996, '01)
- · Only player in NHL history to win three Conn Smythe Trophies as playoff MVP (1986, '93, 2001)

- Three Vezina Trophies (1989, '90, '92)
- Five William Jennings Trophies (1987, '88, '89, '92, '02)
- Selected to NHL All-Star Team on six occasions
- First Team (1988-89, 1989-90, 1991-92, 2001-02)
- Second Team (1987-88, 1990-91)
- · Participated in 11 All-Star Games
- NHL All-Rookie Team (1985-86)
- First NHL goalie to play in 1,000 games
- Spent parts of 11 seasons with the Montreal Canadiens... Traded to Colorado in December of 1995 and spent parts of eight seasons with the Avalanche



#### 19 | JOE SAKIC

#### SAKIC'S #19 WAS RETIRED BY THE COLORADO AVALANCHE ON OCTOBER 1, 2009

- Inducted into the Hockey Hall of Fame in 2012
- Won two Stanley Cups (1996, 2001)
- 20 NHL seasons, all with the Colorado Avalanche/Quebec
- Team captain for 16 consecutive seasons (17 seasons overall), the second-longest serving captain in NHL history
- 2001 Hart Trophy (league MVP), Lester B. Pearson Award (NHLPA MVP) and Lady Byng Trophy (sportsmanship)
- 1996 Conn Smythe Trophy (playoff MVP)
- NHL First Team All-Star: 2001, 2002, 2004
- · Retired as the eighth-highest scorer in NHL history with 1,641 career points
- Ranked 14th all-time in goals (625) and 11th in assists (1,016) at the time of his retirement

- · Ranked seventh all-time in both playoff goals (84) and playoff points (188-tied)
- · Holds NHL record with eight postseason overtime goals
- Tied for third all-time in playoff game-winning goals (19)
- Franchise leader (regular season and playoffs) in games, goals, assists, points, power-play goals, short-handed goals and game-winning goals
- Selected to 13 NHL All-Star Games, making 12 appearances...MVP of the 2004 All-Star Game
- Holds All-Star Game record for career assists with 16
- Three-time Olympian with Canada (1998, 2002, 2006)... MVP of the 2002 Olympics after lifting Canada to gold medal
- 2007 NHL Foundation Player Award for community service



#### 21 | PETER FORSBERG

#### FORSBERG'S #21 WAS RETIRED BY THE COLORADO AVALANCHE ON OCTOBER 8, 2011

- Inducted into the Hockey Hall of Fame in 2014
- Won two Stanley Cups (1996, 2001)
- 2003 Hart Trophy (league MVP)
- 2003 Art Ross Trophy (NHL scoring champion)
- Named to NHL First All-Star Team on three occasions: 1998, 1999, 2003
- 1995 Calder Trophy (NHL rookie of the year)
- 1995 NHL All-Rookie Team
- Selected to seven NHL All-Star Games and participated in five (1996, 1998, 1999, 2001, 2003)
- Ranks 8th all-time in points-per-game (1.25)
- Ranks fourth all-time in assists-per-game (.898).

- 14 NHL seasons, 12 with the Avalanche franchise
- Retired as the fourth-highest scorer in franchise history with 755 points (217g/538a) in 591 games
- · Ranks second in franchise playoff history with 159 points (58g/101a) in 140 postseason contests
- · Represented Sweden at four Olympics, five World Championships, two World Cups of Hockey and two World Junior Championships
- Helped Sweden capture two Olympic gold medals, 1994 and 2006
- Also won gold at the 1992 and 1998 World Championships

### **RETIRED NUMBERS - COLORADO AVALANCHE**



#### 52 | ADAM FOOTE

#### FOOTE'S #52 WAS RETIRED BY THE COLORADO AVALANCHE ON NOVEMBER 2, 2013

- Won two Stanley Cups (1996, 2001)
- Played 19 seasons in the NHL, 17 of those with the Avalanche/Nordiques franchise
- Appeared in more regular season games (967) and playoff contests (170) than any other defenseman in franchise history
- Is the second-highest scoring defenseman in Avalanche/ Nordiques history with 259 points (56g/203a) in 967 games
- Spent two seasons as Colorado's team captain (2009-11)
- Helped the franchise capture an NHL-record nine consecutive division titles from 1995 to 2003
- Was a combined +99 throughout his career...Was +129 in an Avs sweater, the second-highest plus/minus rating in franchise annals behind only Peter Forsberg (+210)
- Selected by Quebec in the second round (22nd overall) of the 1989 Entry Draft
- Represented Canada in three Olympics: 1998, 2002 and 2006
- Helped Canada win the gold medal at the 2002 Winter Olympic Games in Salt Lake City
- Foote also won a gold medal and was named to the All-Tournament Team at the 2004 World Cup of Hockey



#### 23 | MILAN HEJDUK

#### HEJDUK'S #23 WAS RETIRED BY THE COLORADO AVALANCHE ON JANUARY 6, 2018

- Played all 14 of his NHL seasons with the Avalanche
- Member of the 2001 Stanley Cup championship team
- Served as team captain during the 2011-12 season
- Captured the franchise's first-ever Maurice "Rocket" Richard Trophy as the NHL's leading goal scorer in 2002-03
- Calder Trophy finalist and a member of the NHL All-Rookie Team in 1998-99
- Named to the NHL's Second All-Star Team in 2002-03
- $\bullet$  Competed in three NHL All-Star Games: 2000, 2001 and 2009
- Was the first player in Colorado Avalanche history to play 1,000 career regular season games in an Avs sweater
- Ranks fourth on the franchise's all-time list in both goals and points, and sits fifth in assists.
- Only Joe Sakic (391) scored more goals with the Avalanche after the team relocated from Quebec

- Is the franchise's all-time leader in regular season overtime goals with nine
- His 59 career game-winning tallies rank second in franchise annals
- Reached the 20-goal mark in 11 consecutive seasons from 1999-00 to 2010-11, tying the franchise record for consecutive years of 20 or more goals
- In NHL history, only two Czech-born players registered more points and goals than Hejduk: Jaromir Jagr and Patrik Elias
- Is Pepsi Center's all-time leader with 188 goals and 397 points in 466 games at the Avalanche's home rink
- A three-time Olympian, Hejduk captured a gold medal with the Czech Republic at the 1998 Winter Games in Nagano, Japan, and a bronze medal at the 2006 Olympics in Torino, Italy

### **AVALANCHE STARS OF THE WEEK, MONTH (SINCE 1995-96)**

#### **NHL THREE STARS OF THE MONTH**

Peter Budaj (First Star)
Craig Anderson (First Star)
Chris Stewart (Third Star)
Matt Duchene (Third Star)
Nathan MacKinnon (First Star)
Jonathan Bernier (Third Star)
Mikko Rantanen (First Star)
Nathan MacKinnon (Second Star)
Nathan MacKinnon (Second Star)
Philipp Grubauer (First Star - West Division)
Nathan MacKinnon (First Star - West Division)

#### **NHL PLAYER OF THE MONTH**

Peter Forsberg Patrick Roy Joe Sakic Peter Forsberg

#### **NHL THREE STARS OF THE WEEK**

Joe Sakic (Third Star) Peter Budaj (Third Star) Joe Sakic (Second Star) Joe Sakic (Second Star) Paul Stastny (First Star) Milan Hejduk (First Star) Peter Budaj (Second Star) Wojtek Wolski (First Star) Craig Anderson (Second Star) Craig Anderson (Second Star) Matt Duchene (Third Star) Craig Anderson (Second Star) Chris Stewart (First Star) John-Michael Liles (Second Star) Matt Duchene (First Star) Tomas Fleischmann (Second Star) Ryan O'Reilly (Second Star) J.S. Giguere (Third Star) Giguere/Varlamov (Second Star) Matt Duchene (Third Star) Semyon Varlamov (Second Star) Semyon Varlamov (Second Star) Semyon Varlamov (Second Star) Ryan O'Reilly (Third Star) Matt Duchene (First Star) Semyon Varlamov (First Star) Tyson Barrie (Third Star) Semyon Varlamov (First Star) Nathan MacKinnon (Third Star) Jonathan Bernier (Second Star) Nathan MacKinnon (First Star) Nathan MacKinnon (First Star) Nathan MacKinnon (Second Star) Gabriel Landeskog (First Star) Mikko Rantanen (Third Star) Semyon Varlamov (First Star) Philipp Grubauer (Third Star) Cale Makar (Third Star) Nathan Mackinnon (Second Star) Nathan MacKinnon (First Star) Nathan MacKinnon (First Star) Pavel Francouz (First Star)\* Pavel Francouz (Third Star)\* Gabriel Landeskog (Second Star)

March, 2007 October, 2009 October, 2010 November, 2015 November, 2017 January, 2018 October, 2018 November, 2018 November, 2019 March, 2021 April, 2021

February, 1996 January, 1999 March, 2000 February, 2003

Feb. 12-18, 2007 Feb. 26 - March 4, 2007 March 12-18, 2007 April 2-8, 2007 Oct. 3-7, 2007 Dec. 3-9, 2007 Oct. 20-26, 2008 Jan. 5-11, 2009 Oct. 1-4, 2009 Oct. 12-18, 2009 Nov. 30 - Dec. 6, 2009 Jan. 18-24, 2010 March 1-7, 2010 Nov. 15-21, 2010 Dec. 13-19, 2010 Dec. 13-19, 2010 Nov. 28 - Dec. 4, 2011 Dec. 19-25, 2011 Oct. 7-13. 2013 Dec. 16-22, 2013 March 31 - April 6, 2014 Jan. 5-11, 2015 March 2-8, 2015 March 23-29, 2015 Nov. 9-15, 2015 Dec. 14-20, 2015 Jan. 4-10, 2016 Jan. 18-24, 2016 Nov. 13-19, 2017 Jan. 1-7, 2018 Jan. 15-21, 2018 Feb. 26 - March 4, 2018 March 12-18, 2018 Oct. 15-21, 2018 Oct. 22-28, 2018 Feb. 18-24, 2019 March 18-24, 2019 Nov. 4-10, 2019 Nov. 11-17, 2019 Nov. 25 - Dec. 1, 2019 Dec. 30, 2019 - Jan. 5, 2020 Feb. 17-23, 2020

Feb. 24 - March 1, 2020 March 2-8, 2020

March 8-14, 2021

#### **NHL ROOKIE OF THE MONTH**

Radim Vrbata Wojtek Wolski Paul Stastny Matt Duchene Gabriel Landeskog Cale Makar

Joe Sakic

### **NHL PLAYER OF THE WEEK**Peter Forsberg

Patrick Rov Patrick Roy Claude Lemieux Joe Sakic Peter Forsberg Patrick Roy Peter Forsberg Patrick Roy Alex Tanguay Peter Forsberg Joe Sakic Joe Sakic Patrick Rov Joe Sakic Joe Sakic Patrick Rov\* Patrick Roy' Milan Hejduk (co) Milan Hejduk (offensive) Joe Sakić (offensive) D. Aebischer (co-defensive)

\* -- consecutive

February, 2002 December, 2006 February, 2007 December, 2009 February, 2012 November, 2019

Dec. 4-10, 1995 Oct. 14-20, 1996 Jan. 6-12, 1997 Oct. 1-5, 1997 Nov. 17-23, 1997 Jan. 18-24, 1999 March 1-7, 1999 March 22-28, 1999 Jan. 10-16, 2000 Oct. 4-15, 2000 Jan. 15-21, 2001 Feb. 19-25, 2001 March 19-25, 2001 April 2-8, 2001 Nov. 12-18, 2001 Dec. 3-9, 2001 Oct. 28 - Nov. 3, 2002 Jan. 20-26, 2003 Feb. 3-9, 2003 March 31 - April 6, 2003 Jan. 19-25, 2004 March 8-14, 2004

Jan. 2-8, 2006

Philipp Grubauer (First Star)

<sup>\* --</sup> consecutive

### FRANCHISE ALL-TIME ROSTER

Δ (17)

ADAMS, GREG C. AEBISCHER, DAVID AGOZZINO, ANDREW AITTOKALLIO, SAMI ALBELIN, TOMMY ALT. MARK ANDERSON, CRAIG ANDERSON, JOHN ANDERSON, SHAWN ANDERSSON, NIKLAS ANDERSSON, PETER ANDREYCHUK, DAVE ANDRIGHETTÓ, SVEN ARNASON, TYLER ASHTON, BRENT AUBIN, SERGE AUBRY, PIERRE

BABENKO, YURI BABYCH, WAYNE BAILLARGEON, JOEL BAKER, JAMIE BARBER, DON BARBERÍO, MARK BARNABY, MATTHEW BARRIE, TYSON BASSEN, BOB BATTAGLIA, BATES BAXTER, PAUL BEAUCHEMIN, FRANCOIS BELAK, WADE BELL, BRUCE BELLÉ, SHAWN BELLEMARE, PIERRE-EDOUARD BENOIT, ANDRE BERGLÚND, BO BERNIER, JONATHAN BERNIER, SERGE BERRA, RETO BERRY, RICK BIBEAU, ANTOINE BIGRAS, CHRIS BILLINGTON, CRAIG BILODEAU, GILLES BLAKE, ROB BODNÁRCHUK, ANDREW BOEDKER, MIKKEL BOLDUC, MICHEL BONVIE, DENNIS BORDELEAU, PATRICK BOUCHARD, DANIEL BOUGHNER, BOB BOURQUE, GABRIEL BOURQUE, RAYMOND BOURQUE, RENE BOYCHUK, JOHNNY BRACKENBURY, CURT BRASSARD, DÉRICK BRENNAN, RICHARD BRIERE, DANIEL BRIGLEY, TRAVIS BRISEBOIS, PATRICE BROPHEY, EVAN BROTEN, AARON BROUSSEAU, PAUL BROWN, JEFF

BRULE, STEVE
BRUNETTA, MARIO
BRUNETTE, ANDREW
BUCHANAN, JEFF
BUDAJ, PETER
BURAKOVSKY, ANDRE
BURROUGHS, KYLE
BUTCHER, GARTH
BYRAM. BOWEN

C (28)

CALVERT, MATT CAREY, PAUL CARKNER, TERRY CARON, JORDAN CAVALLÍNI, GINO CHARBONNEAU, STEPHANE CHIPPERFIELD, RON CIRELLA, JOE CLACKSON, KIM CLARK, BRETT CLARK, WENDEL CLICHE, MARC-ANDRE CLOUTIER, JACQUES CLOUTIER, REAL CLOUTIER, ROLAND COHEN, COLBY COLBORNE, JOE COLE, IAN COMEAU, BLAKE COMPHER, J.T. CONNAUTON, KEVIN CONNOLLY, MIKE CORBET, RENE COTE, ALAIN COTE, ALAIN G CROWLEY, TED CUMISKEY, Kyle CUMMINS, JÍM

#### D (31)

DANO, MARKO DAVID. RICHARD DAW, JEFF DEADMARSH, ADAM Deblois, Lucien Delorme, Gilbert DENIS, MARC DERLAGO, BILL DE VRIES, GREG DINGMAN, CHRIS DION, MICHEL DOBSON, JIM DOLLAS, BOBBY DONNELLY, GORD DONOVAN, SHEAN DONSKOI, JOONAS DORE, ANDRE DORE, DANIEL DOWD, JIM DOWNIE, STEVE DOYON, MARIO DRIES, SHELDON DRURY, CHRIS DUCHENE, MATT DUCHESNE, GAETAN DUCHESNE, STEVE DUBNYK, DEVAN DUFOUR, LUC DUPONT, ANDRE DUPUIS, PHILIPPE DURNO, CHRIS

E (6)

EAGLES, MIKE ELDEBRINK, ANDERS ELLIOTT, BRIAN ELLIOTT, STEFAN ESAU, LEN EVERBERG, DENNIS

#### F (18)

FAIRCHILD, KELLY
FARRISH, DAVE
FINGER, JEFF
FINN, STEVEN
FISET, STEPHANE
FITCHNER, BOB
FITZGERALD, TOM
FLEISCHMANN, TOMAS
FLEURY, THEOREN
FOGARTY, BRYAN
FOOTE, ADAM
FORD, BRIAN
FORSBERG, PETER
FORTIER, MARC
FRANCOUZ, PAVEL
FRASER, IAIN
FRYCER, MIROSLAV
FTOREK, ROBBIE

#### G (31)

GALIARDI, T.J. GARRETT, JOHN GAUL, MIKE GAULI, MIRE
GAULIN, JEAN-MARC
GAUNCE, CAMERON
GELINAS, ERIC
GELINAS, MARTIN
GIGUERE, JEAN-SEBASTIEN
GILBERT, DENNIS GILL, TODD GILLIS, JERE GILLIS, PAUL GIRARD, SAMUEL GOLOUBEF, CODY GORDON, SCOTT GORMLEY, BRANDON GOSSELIN, MARIO GOULET, MICHEL GRAHAME, RON GRATTON, CHRIS GRAVES, RYAN GREER, A.J. GRIGORENKO, MIKHAIL GRIMALDI, ROCCO GRONSTRAND, JARI GROULX, WAYNE GRUBAUER, PHILIPP GUENIN, NATE GUERARD, STEPHANE GUITE, BEN GUSAROV, ALEXEI

H (39)

HAGGLUND, ROGER HAHL, RIKU HAMEL, JEAN HAMILTON, FREDDIE HAMMOND, ANDREW HANNAN, DAVE HANNAN, SCOTT HART, GERRY HAWORTH, ALAN HAYDAR, DARREN HEALEY, PAUL HEJDA, JAN HEJDUK, MILAN HELENIÚS, SAMI HENDRICKS, MATT HENDRICKSON, DARBY HENLEY, SAMUEL HENSICK, T.J. HEROUX, YVES HEXTALL, RON HICKEY, PAT HINOTE, DAN HISHON, JOEY HISLOP, JAMIE HLINKA, JAROSLAV HOGANSON, DALE HOGOSTA, GORAN HOLDEN, NICK HOLOS, JONAS HOPKINS, DEAN HOUGH, MIKE HRKAC, TONY HUARD, BILL HUFFMAN, KERRY HUNTER, DALE HUNTER, TIM HUNWICK, MATT HURLBUT, MIKE HUTCHINSON, MICHAEL

#### <u>l (1)</u>

IGINLA, JAROME

#### J (9)

JACKSON, JEFF JARVI, IIRO JOHANSSON, JONAS JOHNSON, ERIK JOHNSON, TERRY JONES, DAVID JONES, KEITH JOST, TYSON JULIEN, CLAUDE

### FRANCHISE ALL-TIME ROSTER

MacDERMID, PAUL

K (25

KADRI, NAZEM KAMENEV, VLADISLAV KAMENSKY, VALERI KAMINSKI, KEVIN KARIYA, PAUL KARPA, DAVID KASPARAITIS, DARIUS KAUT, MARTIN KEANE, MIKE KERFOOT, ALEXANDER KIMBLE, DARIN KLEE. KEN KLEMM, JON KOBASEW, CHUCK KOCI, DAVID KOLÉSNIK, VITALY KONOWALCHUK, STEVE KORDIC, JOHN KOVALENKO, ANDREI KRESTANOVICH, JORDAN KRUPP, UWE KULAK, STU KULESHOV. MIKHAIL KUMPEL, MARK KURRI, JARI

#### L (36)

LAAKSONEN, ANTTI LACOMBE, FRANÇOIS LACROIX, ERIC LACROIX, PIERRE LAFLEUR, GUY LAFRENIÉRE, JASON LAMBERT, DAN LAMBERT, LANE LANDESKOG, GABRIEL LAPERRIERE, IAN LAPOINTE, CLAUDE LAPOINTE, RICK LARIVIERE, GARRY LARSEN, BRAD LATTA. DAVID LAUKKANEN, JANNE LAWTON, BRIAN LEDIN, PÉR LEDUC, RICHARD LEE, ED LEFEBVRE, SYLVAIN LEGGE, BARRY LEMIEÚX, ALAIN LEMIEUX, CLAUDE LEOPOLD, JORDAN LEROUX, FRANCOIS LESCHYSHYN, CURTIS LIFFITON, DAVID LILES, JOHN-MICHAEL LINDBERG, CHRIS LINDHOLM, ANTON LINDSAY, BILL LINDSTROM, JOAKIM LOISELLE, CLAUDE LOOB, PETER LOW. RON

M (57)

MacDONALD, JACOB MACIAS, RAY MacKENZIE, AARON MacKINNON, NATHAN MAILHOT, JÁCQUES MAJOR, BRUCE MAKAR, CALE MALARCHUK, CLINT MALONE, BRAD MALONE, GREG MANN, JIMMY MARCHMENT, BRYAN MARCINYSHYN, DAVID MARHA, JOSEF MAROIS, MARIO MARTIN, SPENCER MARTIN, TERRY MARTINSEN, ANDREAS MASON, BOB MATTE, CHRISTIAN MATTHÍAS, SHAWN MAULDIN, GREG MAXWELL, BRAD MAY, BRAD McALLISTER, CHRIS McAMMOND, DEAN McCLEMENT, JAY McCORMICK, CODY McGINN, JAMIE McKEE, MIKE McKEGNEY, TONY McLEAN, BRETT McLEOD, CODY McNEILL, MIKE McRAE, BASIL McRAE, KEN MEGNÁ, JAYSON MERCIER, JUSTIN MESSIER, ERIC MIDDENDORF, MAX MIDDLETON, KEATON MILLEN, GREG MILLER, AARON MILLER, KIP MIRONOV, ANDREI MISKA, HUNTER MITCHELL, JOHN MOLLER, RANDY MOORE, STEVE MORIN, STEPHANE MORRIS, DEREK MUELLER, PETER MUIR, BRYAN MURRAY, TROY MYLNIKÓV, SERGEI MYRVOLD, ANDERS

#### N (13)

NAMESTNIKOV, VLADISLAV NATYSHAK, MIKE NEDOROST, VACLAV NEMETH, PATRIK NEWHOOK, ALEX NICHUSHKIN, VALERI NIEMINEN, VILLE NIETO, MATT NIKOLISHIN, ANDREI NOLAN, OWEN NORRIS, DWAYNE NORWOOD, LEE NYCHOLAT, LAWRENCE 0 (11)

OBSUT, JAROSLAV O'BRIEN, LIAM O'BRIEN, SHANE O'BYRNE, RYAN O'CONNOR, LOGAN ODGERS, JEFF OGRODNICK, JOHN OLVER, MARK O'NEILL, WES O'REILLY, RYAN OZOLINSH, SANDIS

#### P (26

PADDOCK, JOHN PAIEMENT, WILF PALUSHAJ, AARON PARENTEAU, PA PARKER, SCOTT PARROS, GEORGE PASLAWSKI, GREG PATERYN, GREG PATRICK, STEVE PAUL, JÉFF PEARSON, SCOTT PELTIER, DEREK PETIT, MICHEL PICARD, ROBERT PICKARD, CALVIN PICHETTÉ, DAVE PLANTE, PIERRE PLASSE, MICHEL PODDUBNY, WALT PODEIN, SHJON PORTER, KEVIN POUDRIÉR. DANIEL PRATT, NOLAN PREISSING, TOM PRICE, PAT PRPIC, JOEL

#### Q (2)

QUINCEY, KYLE QUINNEY, KEN

#### R (23)

RAGLAN. HERB RANTANÉN, MIKKO RAYCROFT, ANDREW REDMOND, ZACH REID, DAVE REINPRECHT, STEVEN RENDULIC, BORNA RENOUF, DAN RICCI, MIKE RICHARD, JACQUES RICHARD, JEAN-MARC RICHARDSON, BRAD ROBERGE, SERGE ROCHEFORT, NORMAND ROLSTON, BRIAN ROSEN, CALLE ROUTHIER, JEAN-MARC ROY. PATRICK RUCINSKY, MARTIN RUSSELL, CAM RYCHEL, WARREN RYCROFT, MARK RYMSHA, ANDY

S (65)

SAAD, BRANDON SAKIC, JOE SALEI, RUSLAN SALO, TOMMY SANIPASS, EVERETT SARAULT, YVES SARICH, CORY SAUER, KURT SAUNDERS, BERNIE SAUVE, JEAN-FRANCOIS SAUVE, PHILIPPE SAVAGE, REGINALD SAVARD, ANDRE SCHULTE, PAXTON SELANNE, TEEMU SEVCIK, JAROSLAV SEVERYN, BRENT SEVIGNY, RICHARD SGARBOSSA, MICHAEL SHANTZ, JEFF SHATTENKIRK, KEVIN SHAUNESSY, SCOTT SHAW. DAVID SHEARER, ROB SHEDDEN, DOUG SHERWOOD, KIEFER SIEMENS, DUNCAN SILTANEN, RISTO SIMON, CHRIS SJODIN, TOMMY SKILLE, JACK SKOULA, MARTIN SKRASTÍNS, KARLIS SLANEY, JOHN SLEIGHÉR, LOUIS SMAIL, DOUG SMITH, BEN SMITH, COLIN SMITH, DAN SMITH, D.J. SMITH, JEREMY SMITH, WYATT SMRKE, JOHN SMYTH, GREG SMYTH, RYAN SNOW, GARTH SOBCHUK, DENNIS SODERBERG, CARL STASTNY, ANTON STASTNY, MARIAN STASTNY, PAUL STASTNY, PETER STEPHENS, CHARLIE STEWART, BLAIR STEWART, CHRIS STEWART, J.C. STEWART, PAUL STIENBURG, TREVOR STOA, RYAN STOLLERY, KARL STREET, BEN STUART, BRAD SUNDIN, MATS SUTTER, RON

SVATOS, MAREK

### FRANCHISE ALL-TIME ROSTER

T (25)

TABARACCI, RICK TALBOT, MAXIME TANGUAY, ALEX TANGUAY, CHRISTIAN TANNER, JOHN TARDIF, MARC TATARINOV, MIKHAIL TEBBUTT, GREG THEODORE, JOSE THERRIEN, GASTON THIBAULT, JOCELYN THOMAS, REGGIE TIMMINS, CONOR TJARNOVIST, DANIEL TOEWS, DEVON TONELLI, JOHN TONINATO, DOMINIC TOOKEY, TÍM TREPANIER, PASCAL TUCKER, DARCY TUGNUTT, RON TURGEON, PIERRE TWIST, TONY TYNAN, T.J. TYUTIN, FEDOR

U (0)

V (12)

VAANANEN, OSSI VAN BOXMEER, JOHN VAN DER GULIK, DAVID VAN DORP, WAYNE VARLAMOV, SEMYON VAUTOUR, YVON VELISCHEK, RANDY VERMETTE, MARK VERNACE, MIKE VINCELETTE, DANIEL VINCOUR, TOMAS

VRBATA, RADIM

W (20)

WAGNER, CHRIS WARD, ED WARSOFSKY, DAVID WEIMAN, TYLER WEIR, WALLY WENSINK, JOHN WERENKA, BRAD WERNER, ADAM WESLEY, BLAKE WHITE, BRIAN WIERCÍOCH, PATRICK WILL, ROMAN WILLSIE, BRIAN WILSON, COLIN WILSON, LANDON WILSON, RYAN WINNIK, DANIEL WOLANIN, CRAIG WOLSKI, WOJTEK WORRELL, PETER

X (0)

YAKUPOV, NAIL YELLE, STEPHANE YIP, BRANDON YOUNG, SCOTT

Z (3)

ZADOROV, NIKITA ZANON, GREG ZEMLAK, RICHARD

### FRANCHISE SWEATER NUMBERS

1

Michel Plasse, 1980-82 John Garrett, 1982-83 Richard Sevigny, 1984-87 Bob Mason, 1988-89 Ron Tugnutt, 1989-92 Ron Hextall, 1992-93 Garth Snow, 1994-95 Craig Billington, 1996-99 David Aebischer, 2000-06 Andrew Raycroft, 2008-09 Semyon Varlamov, 2011-19

2

Wally Weir, 1979-84
Daniel Poudrier, 1986-88
Bobby Dollas, 1988-89
Joe Cirella, 1989-90
Greg Smyth, 1990-92
Kerry Huffman, 1992-94
Tommy Sjodin, 1993-94
Sylvain Lefebvre, 1995-99
Bryan Muir, 2001-03
Ken Klee, 2006-07
Wes O'Neill, 2009-10
Nick Holden, 2013-16
Dan Renouf, 2020-21

3

Aaron Miller, 1996-2001 Pascal Trepanier, 2001-02 Karlis Skrastins, 2003-08 Lawrence Nycholat, 2008-09 Ryan O'Byrne, 2010-13 Karl Stollery, 2013-15 Chris Bigras, 2015-18

4

Paul Baxter, 1979-80 Kim Clackson, 1980-81 Michel Bolduc, 1982-83 Jean Hamel, 1983-84 John Van Boxmeer, 1983-84 Brad Maxwell, 1984-85 David Shaw, 1985-87 Terry Carkner, 1987-88 Greg Smyth, 1988-90 Mikhail Tatarinov, 1991-93 Mike Hurlbut, 1993-94 Uwe Krupp, 1995-98 Cam Russell, 1998-99 Rob Blake, 2001-06 John-Michael Liles, 2006-11 Greg Zanon, 2012-13 Tyson Barrie, 2013-19 Bowen Byram, 2020-21

5

Garry Lariviere, 1979-81 Normand Rochefort, 1981-88 Jari Gronstrand, 1988-89 Brent Severyn, 1989-90 Wayne Van Dorp, 1990-91 Mikhail Tatarinov, 1991 Alexei Gusarov, 1991-2000 Todd Gill, 2001-02 Brett Clark, 2003-10 David Liffiton, 2010-11 Shawn Belle, 2010-11 Shane O'Brien, 2011-13 Nate Guenin, 2013-16 David Warsofsky, 2017-18 Greg Pateryn, 2020-21 6

Gerry Hart, 1979-81
Rick Lapointe, 1982-84
Bruce Bell, 1984-85
Gilbert Delorme, 1985-86
Scott Shaunessy, 1986-87
Stephane Guerard, 1987-89
Craig Wolanin, 1989-96
Wade Belak, 1996-98
Chris Dingman, 1998-99
Rick Berry, 2001-02
D.J. Smith, 2002-03
Bob Boughner, 2004-06
Jeff Finger, 2007-08
Derek Peltier, 2009-10
Jonas Holos, 2010-11
Erik Johnson, 2010-21

7

Robbie Ftorek, 1979-80 Ron Chipperfield, 1980-81 David Shaw, 1982-83 Pat Price, 1983-84 Lane Lambert, 1986-89 Curtis Leschyshyn, 1989-96 Pascal Trepanier, 1997-98 Greg de Vries, 1998-2003 Darby Hendrickson, 2004 Johnny Boychuk, 2008 T.J. Hensick, 2009-10 David Van Der Gulik, 2010-12 John Mitchell, 2012-17 Mark Alt. 2017-19 Kevin Connauton, 2019-20 Devon Toews, 2020-21

8

Marc Tardif, 1979-83 Sandis Ozolinsh, 1995-2000 Teemu Selanne, 2003-04 Wojtek Wolski, 2005-10 Kevin Shattenkirk, 2010-11 Jan Hejda, 2011-15 Jack Skille, 2015-16 Joe Colborne, 2016-17 Cale Makar, 2019-21

9

Real Cloutier, 1979-83 Tony McKegney, 1983-85 Brent Ashton, 1984-87 Doug Shedden, 1987 Marc Fortier, 1987-92 Mike Ricci, 1992-98 Brad Larsen, 2000-03 Paul Kariya, 2003-04 Matt Duchene, 2009-18 Dennis Gilbert, 2020-21

10

Richard Leduc, 1979-81 Gaston Therrien, 1982-83 Anders Eldebrink, 1982-83 Jimmy Mann, 1983-86 Max Middendorf, 1986-87 Jil Derlago, 1986-87 Jason Lafreniere, 1987-88 Mark Vermette, 1988-89 Guy Lafleur, 1989-91 Troy Murrary, 1995-96 Josef Marha, 1996-98 Warren Rychel, 1997-98 Ville Nieminen, 2001-02 Serge Aubin, 2002-03 Brad May, 2005-07 Wyatt Smith, 2007-08 Kyle Cumiskey, 2009-11 Ben Street, 2014-16 Sven Andrighetto, 2016-19

11

Jamie Hislop, 1979-81
Basil McRae, 1981-83
Andre Savard, 1984-85
Mike Eagles, 1985-88
liro Jarvi, 1988-90
Owen Nolan, 1990-95
Keith Jones, 1996-98
Chris Dingman, 1999-2001
Darius Kasparaitis, 2002
Jeff Shantz, 2002-03
Andrei Nikolishin, 2003-04
Cody McCormick, 2005-09
Philippe Dupuis, 2009-11
Jamie McGinn, 2011-15
Matt Calvert, 2018-21

12

Bob Fitchner, 1979-80 John Paddock, 1980-81 Jere Gillis, 1981-82 Louis Sleigher, 1981-84 Wayne Groulx, 1984 Claude Julien, 1984-85 Risto Siltanen, 1985-87 Max Middendorf, 1987-88 Ken Quinney, 1987-88 Ken McRae, 1988-92 Chris Simon, 1992-96 Shean Donovan, 1997-99 Mike Keane, 2002-03 Brad Richardson, 2005-08 Darren Haydar, 2009-10 Kevin Porter, 2010-12 Chuck Kobasew, 2012-13 Jarome Iginla, 2014-17 Patrik Nemeth, 2017-19 Jayson Megna, 2019-21

13

Mats Sundin 1990-94 Valeri Kamensky, 1995-99 Dan Hinote, 2000-06 Freddie Hamilton, 2014-15 Alexander Kerfoot, 2017-19 Valeri Nichushkin, 2019-21

14

Pierre Plante, 1979-80 Bob Fitchner, 1980-81 Pierre Aubry, 1981-84 Luc Dufour, 1984-85 Alain Lemieux, 1984-85 Trevor Stienburg, 1985-87 John Anderson, 1985-86 Jean-François Sauve, 1986-87 Gaetan Duchesne, 1987-89 Jean-Marc Routhier, 1989 Tony McKegney, 1989-90 Herb Raglan, 1990-92 Dwayne Norris, 1993-95 Landon Wilson, 1995-96 Dave Hannan, 1996 Christian Matte, 1997-98 Tom Fitzgerald, 1997-98 Theoren Fleury, 1999 Dave Reid, 1999-2001 lan Laperriere, 2005-09

Tomas Fleischmann, 2010-11 David Van Der Gulik, 2012-14 Blake Comeau, 2015-18

1

Curt Brackenbury, 1979-80 Miroslav Frycer, 1981-82 Richard David, 1982-83 Jean-François Sauve, 1983-86 Jason Lafreniere, 1986-87 Alan Haworth, 1987-88 Dean Hopkins, 1988-89 Darin Kimble, 1989-90 Tony Twist, 1990-94 Bill Huard, 1994-95 Josef Marha, 1995-96 Yves Sarault, 1996-98 Ted Crowley, 1998-99 Mike Gaul, 1998-99 Brian Rolston, 1999-2000 Brad Larsen, 2003-04 Andrew Brunette, 2005-08 Matt Hendricks, 2009-10 PA Parenteau, 2012-14 Duncan Siemens, 2016-18 Sheldon Dries, 2018-21

16

Michel Goulet, 1979-90 Warren Rychel, 1995-96 Jeff Odgers, 1997-98 Warren Rychel, 1998-99 Darcy Tucker, 2008-10 Jay McClement, 2010-12 Cory Sarich, 2013-14 Duncan Siemens, 2014-15 Nikita Zadorov, 2015-20

17

Blair Stewart, 1979-80 Pierre Aubry, 1980-81 Pat Hickey, 1981-82 Christian Tanguay, 1981-82 Tim Tookey, 1982-83 Bo Berglund, 1983-84 Mark Kumpel, 1984-86 Basil McRae, 1986-87 Stu Kulak, 1987-88 Trevor Stienburg, 1988-89 Daniel Vincelette, 1989-90 Kevin Kaminski, 1989-90 Brian Lawton, 1989-90 Valeri Kamensky, 1991-93 Chris Lindberg, 1993-94 Wendel Clark, 1994-95 Landon Wilson, 1996-97 Jari Kurri, 1997-98 Christian Matte, 1998-2000 Radim Vrbata, 2001-03 Jim Cummins, 2003-04 Jaroslav Hlinka, 2007-08 Chuck Kobasew, 2011-12 Aaron Palushaj, 2012-13 Steve Downie, 2013-14 Brad Stuart, 2014-16 Rene Bourque, 2016-17 Tyson Jost, 2017-21

### FRANCHISE SWEATER NUMBERS

18

John Smrke, 1979-80 John Wensink, 1980-81 Marian Stastny, 1981-85 Wayne Babych, 1985-86 Greg Malone, 1985-86 Mike Natyshak, 1986 Scott Shaunessy, 1986 Mike Hough, 1986-93 Adam Deadmarsh, 1995-2001 Chris Drury, 2001-02 Alex Tanguay, 2003-06 Brian Willsie, 2008-10 Stephane Yelle, 2009-10 Brandon Yip, 2010-12 Mike Connolly, 2011-12 Shawn Matthias, 2015-16 Cody Goloubef, 2016-17 Derick Brassard, 2018-19 Alex Newhook, 2020-21

#### 19 - RETIRED

Alain Cote, 1979-89 Joe Sakic, 1989-2009

#### 20

Terry Martin, 1979-80
Anton Stastny, 1980-89
Claude Loiselle, 1989-91
Mike McNeill, 1991-92
Valeri Kamensky, 1991-92
Bill Lindsay, 1992-93
Rene Corbet, 1995-99
Kelly Fairchild, 2001-02
Bryan Marchment, 2002-03
Cody McCormick, 2003-04
Vitaly Kolesnik, 2005-06
Mark Rycroft, 2006-07
Tom Preissing, 2009-10
Greg Mauldin, 2010-11
Reto Berra, 2013-16
Ben Smith, 2016-17
Rocco Grimaldi, 2017-18
Conor Timmins, 2019-20
Brandon Saad, 2020-21

#### 21 - RETIRED

Serge Bernier, 1979-81 Louis Sleigher, 1981-82 Randy Moller, 1982-89 Michel Petit, 1989-90 Jamie Baker, 1989-90 Everett Sanipass, 1990-91 Stephane Charbonneau, 1991-92 John Tonelli, 1991-92 Peter Forsberg, 1995-04, 2008, 2011

#### 22

Reggie Thomas, 1979-80 François Lacombe, 1979-80 John C. Stewart, 1979-80 Bernie Saunders, 1979-80 Gaston Therrien, 1980 Mario Marois, 1980-85 Jeff Brown, 1986-89 Stephane Morin, 1989-90 Shawn Anderson, 1990-91 Scott Pearson, 1991-93 Martin Gelinas, 1993-94 Ron Sutter, 1993-94 Janne Laukkanen, 1994-95 Claude Lemieux, 1995-99 Vaclav Nedorost, 2001-03 Steve Konowalchuk, 2003-06 Scott Hannan, 2007-11 Matt Hunwick, 2011-14 Zach Redmond, 2014-16 Rocco Grimaldi, 2016-17 Colin Wilson, 2017-20 Conor Timmins, 2020-21

#### 23 - RETIRED

Roland Cloutier, 1979-80 Dave Farrish, 1979-80 Jacques Richard, 1979-83 Paul Gillis, 1983-91 Greg Paslawski, 1991-92 Paul MacDermid, 1993-95 Brent Severyn, 1996-97 Milan Hejduk, 1998-2013

#### 24

Ron Chipperfield, 1979-80
Gilles Bilodeau, 1979-80
Terry Johnson, 1980-83
Andre Dore, 1983-84
Jean-Marc Gaulin, 1982-85
Robert Picard, 1985-89
Michel Petit, 1989-91
Wayne Van Dorp, 1991-92
Paxton Schulte, 1993-94
Jon Klemm, 1995-2001
Chris McAllister, 2003-04
Chris Gratton, 2003-04
Antti Laaksonen, 2005-07
Ruslan Salei, 2007-10
Tomas Vincour, 2012-13
Marc-Andre Cliche, 2013-15
A.J. Greer, 2017-19
Patrik Nemeth, 2020-21

#### 25

Barry Legge, 1979-80
Bernie Saunders, 1979-80
Pierre Lacroix, 1980-83
Blake Wesley, 1983-85
Steve Patrick, 1985-86
John Ogrodnick, 1986-87
Richard Zemlak, 1986-87
Jeff Jackson, 1987-90
Stephane Morin, 1990-92
Martin Rucinsky, 1992-95
Mike Keane, 1995-97
Shjon Podein, 1998-2002
Chris Stewart, 2009-11
Maxime Talbot, 2013-15
Mikhail Grigorenko, 2015-17
Logan O'Connor, 2018-21

#### 26

Pierre Lacroix, 1979-80 Peter Stastny, 1980-90 Stephane Yelle, 1995-2002 John-Michael Liles, 2003-06 Paul Stastny, 2006-14 Andrew Agozzino, 2018-19 Jacob MacDonald, 2020-21

#### 27

Paul Stewart, 1979-80 Richard David, 1980-82 Wilfrid Paiement, 1982-86 David Latta, 1986-89 Mark Vermette, 1989-90 Jaroslav Sevcik, 1989-90 Randy Velischek, 1990-92 Ron Hextall, 1992-93 Brad Werenka, 1993-94 Christian Matte, 1996-97 Francois Leroux, 1997-98 Scott Parker, 1998-2003 Ossi Vaananen, 2004-07 Scott Parker, 2007-08 Kyle Quincey, 2009-12 Steve Downie, 2011-13 Andreas Martinsen, 2015-17 Tyson Jost, 2016-17 Ryan Graves, 2018-21

#### 28

Greg Tebbutt, 1979-80 Louis Sleigher, 1979-80 Terry Johnson, 1979-80 Andre Dupont, 1980-83 Gord Donnelly, 1983-84 Ed Lee, 1984-85 Yvon Vautour, 1984-85 Alain Lemieux, 1984-86 Jeff Brown, 1985-86 Tommy Albelin, 1987-89 Jacques Mailhot, 1988-89 Tony Hrkac, 1989-90 Mario Doyon, 1989-90 Aaron Broten, 1990 Jamie Baker, 1990-92 Steve Duchesne, 1992-93 Bob Bassen, 1993-95 Eric Lacroix, 1996-98 Steven Reinprecht, 2001-03 Peter Worrell, 2003-04 Ben Guite, 2006-09 David Koci, 2009-11 Joakim Lindstrom, 2011-12 Paul Carev. 2013-15 Andrew Agozzino, 2015-16 Patrick Wiercioch, 2016-17 lan Cole, 2018-21

#### 29

Goran Hogosta, 1979-80
Dave Pichette, 1980-84
Jim Dobson, 1983-84
Roger Hagglund, 1984-85
Peter Andersson, 1985-86
Yves Heroux, 1986-87
Steven Finn, 1986-95
Eric Messier, 1996-2003
Scott Parker, 2006-07
Daniel Tjarnqvist, 2008-09
Ryan Stoa, 2009-11
Nathan MacKinnon, 2013-21

#### 30

Michel Dion, 1979-81 Clint Malarchuk, 1981-87 Mario Brunetta, 1987-89 Stephane Fiset, 1989-90 Scott Gordon, 1990-91 Marc Denis, 1996-2000 Philippe Sauve, 2003-04 Brian Elliott, 2010-11 Sami Aittokallio, 2012-14 Spencer Martin, 2016-17 Adam Werner, 2019-20

#### 31

Normand Rochefort, 1980-81 Michel Bolduc, 1981-83 Jean-Marc Gaulin, 1985-86 Peter Loob, 1984-85 Mike Hough, 1986-87 Greg Malone, 1986-87 Greg Millen, 1989-90 John Tanner, 1989-90 Stephane Fiset, 1989-92 Valeri Kamensky, 1993-94 Aaron Miller, 1995-96 Peter Budaj, 2005-11 Calvin Pickard, 2014-17 Philipp Grubauer, 2018-21

#### 32

Lucien Deblois, 1988-90 Jeff Jackson, 1990-91 Jacques Cloutier, 1991-94 Richard Brennan, 1996-97 Jeff Buchanan, 1998-99 Dale Hunter, 1998-99 Riku Hahl, 2002-04 Kevin Porter, 2009-10 Andrew Agozzino, 2014-15 Francois Beauchemin, 2015-17 Hunter Miska. 2020-21

#### 33 - RETIRED

Dale Hoganson, 1979-82 Dennis Sobchuk, 1982-83 Paul Gillis, 1982-83 Mario Gosselin, 1983-89 Daniel Dore, 1989-91 Reginald Savage, 1993-94 Patrick Roy, 1995-2003

#### 34

Lee Norwood, 1980-82 Brian Ford, 1983-84 Claude Julien, 1984-85 Gord Donnelly, 1985-89 Sergei Mylnikov, 1989-90 John Tanner, 1990-92 Kurt Sauer, 2004-08 Aaron MacKenzie, 2009 Daniel Winnik, 2010-12 Carl Soderberg, 2015-19, 2020-21 Jacob MacDonald, 2020-21

#### 35

Ron Grahame, 1980-81 Daniel Bouchard, 1981-85 Andy Rymsha, 1991-92 Stephane Fiset, 1992-96 Rick Tabaracci, 1999-2000 Tommy Salo, 2003-04 Tyler Weiman, 2007-08 J.S. Giguere, 2011-14 Roman Will, 2015-16 Antoine Bibeau, 2019-20 Michael Hutchinson, 2019-20 Jonas Johansson, 2020-21

#### 36

Ken Quinney, 1990-91 Jeff Odgers, 1998-2000 Steve Moore, 2002-04 Colby Cohen, 2010-11 Jonas Holos, 2010-11 T.J. Tynan, 2019-20

#### 37

Richard Zemlak, 1986-87 John Kordic, 1991-92 Martin Rucinsky, 1991-92 Chris Drury, 1998-2001 Jordan Krestanovich, 2002-04 Dean McAmmond, 2002-03 Dennis Bonvie, 2003-04 T.J. Hensick, 2007-09 Ryan O'Reilly, 2009-12 Colin Smith, 2014-15 J.T. Compher, 2016-21

### FRANCHISE SWEATER NUMBERS

Robbie Ftorek, 1980-82 Joël Baillargeon, 1988-89 David Latta, 1990-91 David Marcinyshyn, 1991-92 lain Fraser, 1993-94 Paul Brousseau, 1995-96 Dan Hinote, 1999-2000 Dave Andreychuk, 1999-2000 Charlie Stephens, 2002-03 Matthew Barnaby, 2004 Jim Dowd, 2005-06 Joey Hishon, 2014-15 Liam O'Brien, 2020-21

Ken McRae, 1987-88 Serge Roberge, 1990-91 Ville Nieminen, 1999-2001 Jeff Paul, 2002-03 Tyler Arnason, 2006-09 T.J. Galiardi, 2009-12 Pavel Francouz, 2018-20

Ron Tugnutt, 1987-89 Tony Hrkac, 1990-91 Kevin Kaminski, 1991-92 Brad Larsen, 1997-98 Alex Tanguay, 1999-2003 Marek Svatos, 2003-10 Mark Olver, 2010-13 Alex Tanguay, 2013-16 Jeremy Smith, 2016-17 Devan Dubnyk, 2020-21

Jean-Marc Richard, 1987-90 Doug Smail, 1991-92 Jocelyn Thibault, 1993-95 Martin Skoula, 2000-04 Mike Vernace, 2008-09 Craig Anderson, 2009-11 Tyson Barrie, 2011-13 Andrew Bodnarchuk, 2015-16 Pierre-Edouard Bellemare, 2019-21

Bruce Major, 1990-91 Jon Klemm, 1992-94 Chris Stewart, 2008-09 Ray Macias, 2010-11 Brad Malone, 2011-14 Samuel Henley, 2016-17

Bryan Fogarty, 1989-92 Len Esau, 1992-93 Dan Smith, 1998-2000 Jaroslav Obsut, 2001-02 Mikhail Kuleshov, 2003-04 T.J. Galiardi, 2008-09 Justin Mercier, 2009-10 Cameron Gaunce, 2010-11 Michael Sgarbossa, 2012-13, 2014-15

Ken Quinney, 1986-88 Mario Marois, 1988-90 John Kordic, 1991-92 Gino Cavallini, 1992-93 Aaron Miller, 1993-94 Serge Aubin, 1998-99 Sami Helenius, 1999-2000

Rob Shearer, 2000-01 Nolan Pratt, 2000-01 Bates Battaglia, 2003-04 Jordan Leopold, 2006-09 Ryan Wilson, 2009-15 Eric Gelinas, 2015-17 Mark Barberio, 2017-20 Kiefer Sherwood, 2020-21

45

Mark Vermette, 1990-92 Mike McKee, 1993-94 Rick Berry, 2000-01 Jeff Daw, 2001-02 Steve Brule, 2002-03 Chris Durno, 2008-10 Dennis Everberg, 2014-16 Mark Barberio, 2016-17 Jonathan Bernier, 2017-18

Curtis Leschyshyn, 1988-89 Niklas Andersson, 1992-93 Yuri Babenko, 2000-01 Stefan Elliott, 2011-15 Brandon Gormley, 2015-16 A.J. Greer, 2016-17

Claude Lapointe, 1990-95 Ray Macias, 2008-09 Evan Brophey, 2011-12 Dominic Toninato, 2017-19

Max Middendorf, 1987-90 Scott Young, 1992-97 Kyle Cumiskey, 2006-09 Matt Hunwick, 2010-11 Daniel Briere, 2014-15 Calle Rosen, 2019-20

Kip Miller, 1991-92 Serge Aubin, 1999-2000 Samuel Girard, 2017-21

Dan Lambert, 1990-92 Brian Willsie, 2000-2003 Derek Peltier, 2008-09

Andrei Kovalenko, 1992-95 Fedor Tyutin, 2016-17

52 - RETIRED

Adam Foote, 1991-2004, 2008-11

Jamie Baker, 1989-90 Bill Lindsay, 1992-93 Derek Morris, 2002-04 Brett McLean, 2005-07 Matt Hendricks, 2008-09

54

Ed Ward, 1993-94 David Jones, 2007-13 Anton Lindholm, 2016-20

Rene Corbet, 1993-94 Garth Butcher, 1993-94 Anders Myrvold, 1995-96 Martin Skoula, 1999-2000 Cody McLeod, 2007-17

Marko Dano, 2018-19

George Parros, 2006-07 Gabriel Bourgue, 2016-19

Mario Doyon, 1990-91 Patrick Bordeleau, 2012-15

59

Dave Karpa, 1992-95 Brian White, 1998-99 Philippe Dupuis, 2008-09 Brandon Yip, 2009-10

Andy Rymsha, 1991-92 Don Barber, 1991-92 Travis Brigley, 2003-04 Jose Theodore, 2005-08

Andre Benoit, 2013-14 Martin Kaut, 2019-21

Paul Stastny, 2006-07 Wes O'Neill, 2008-09 Chris Wagner, 2015-16

Joel Prpic, 2000-01

Nail Yakupov, 2017-18

65

Tim Hunter, 1992-93

67

Keaton Middleton, 2020-21

Patrice Brisebois, 2005-07 Borna Rendulic, 2014-16

Joonas Donskoi, 2019-21

73

Alain Cote, 1993-94

Walt Poddubny, 1988-89

77 - RETIRED

Raymond Bourque, 2000-01

Tomas Vincour, 2014-15 Vladislav Kamenev, 2019-20

Matt Nieto, 2016-20

Pierre Turgeon, 2005-07

Joe Sakic, 1988-89 Owen Nolan, 1990-91 Peter Mueller, 2009-12 Kyle Burroughs, 2020-21

Mikkel Boedker, 2015-16 Ryan O'Reilly, 2012-15 Vladislav Namestnikov, 2019-20 Vladislav Kamenev, 2017-19 Nazem Kadri, 2019-21 92 Gabriel Landeskog, 2011-21 Ryan Smyth, 2007-09

Andre Burakovsky, 2019-21

Andrei Mironov, 2017-18

96

Mikko Rantanen, 2015-21

Per Ledin, 2008-09

# **AMATEUR DRAFT PICKS**

Rd	. Player	Pick	Team	Rd. Pla	aver	Pick	Team	Rd	. Player	Pick	Team
<b>19</b> 7		20		1985	•	15	Kitchener (OHL)	<b>19</b> 9			Cornwall (OHL)
2 3 4 5 6	Dale Hunter, C Lee Norwood, D Anton Stastny, LW Pierre Lacroix, D Scott McGeown, D	41 62 83 104 125	Birmingham (WHA) Sudbury (OHL) Oshawa (OHL) Slovan Bratislava (CZECH) Trois Rivieres (QMJHL) Toronto (OHL)	2 Jas 3 Ma 4 Pe 4 Da 5 Bru	avid Latta, LW uson Lafreniere, C ax Middendorf, RW eter Massey, LW ave Espe, D uce Major, C ndy Akervik, C	36 57 65 78 99 120	Hamilton (OHL) Hamilton (OHL) Sudbury (OHL) New Hampton (USHS) White Bear Lake (USHS) Richmond (BCJHL) Eau Claire Mem. (USHS)	2 3 6 7 8	Ryan Hughes, C Bradley Zavisha, LW Jeff Parrott, D Dwayne Norris, RW Andrei Kovalenko, RW A. Karpovtsev, D	1 22 43 106 127 148 158	Cornwall (CFLC) Cornell (ECAC) Seattle (WHL) Minn. Duluth (WCHA) Michigan State (CCHA) CSKA Moscow (RUSSIA) Dynamo Moscow (RUSSIA)
198 2 4 5 6 7 8 9 10 1 3 4 5 6	Normand Rochefort, D Jay Miller, LW Basil McRae, LW Mark Kumpel, RW Gaston Therrien, D Michel Bolduc, D Christian Tanguay, RW William Robinson, D	192 11	Quebec (QMJHL) Univ. of New Hamp. (H.E.) London (OHL) U. of Mass Lowell (H.E.) Quebec (QMJHL) Chicoutimi (QMJHL) Trois Rivieres (QMJHL) Boxborough (USHS)  Lethbridge (WHL) Sorel (QMJHL) Portland (WHL) Princeton Univ. (ECAC) Kitchener (OHL)	7 Mill 8 Ma 9 Bri 10 Tor 11 Ga 12 Jea 12 Jea 14 Ro 5 Ge 6 Scr 6 Mc 15 Ma 15 Ma 16 Mc	ike Oliverio, C ario Brunetta, G it Peer, RW m Sasso, C ary Murphy, D an Bois, LW en McRae, C M. Routhier, RW ephane Guerard, D on Tugnutt, G erald Bzdel, D cott White, D	141 162 183 204 225 246 18 39 41 81 102 117 123 134	Sault Ste-Marie (OHL) Quebec (QMJHL) Sault Ste-Marie (OHL) Babson College (IND.) Arlington (USHS) Trois Rivieres (QMJHL)  Sudbury (OHL) Hull (QMJHL) Shawinigan (QMJHL) Peterborough (OHL) Regina (WHL) Mich. Tech Univ. (WCHA) Boden (SWEDEN) Lake Superior St. (CCHA)	9 10 11 12 <b>199</b> 1 2 3 4 5 5 7 8 8 9	Pat Mazzoli, G Scott Davis, D Mika Stromberg, D Wade Klippenstein, LW	169 190 211	Humboldt (SJHL) Univ. of Manitoba (CIAU) Jokerit (FINLAND) Alaska Fairbanks (CCHA)  Oshawa (OHL) Drummondville (QMJHL) Tabor Academy (USHS) Ferris State (CCHA) St-Jean (QMJHL) Tri-City (WHL) Djurgardens (SWEDEN) Reipas (FINLAND) Ferris State (CCHA) Niagara (NAHL)
8 9 10	Andre Cote, RW Marc Brisebois, RW Karri Takko, G	158 179 200	Quebec (QMJHL) Sorel (QMJHL) Assat (FINLAND)	7 Jea 8 Kei 9 Pie 10 Ch	an-Francois Nault, C eith Miller, LW erre Millier, D nris Lappin, D artin Latreille, D	144 165 186 207 228	Granby (QMJHL) Guelph (OHL) Chicoutimi (QMJHL) Canterbury (USHS) Laval Titans (QMJHL)	9 10 11	Adam Barten, D Paul Koch, D Poug Friedman, LW Eric Meloche, RW	188 200 222 244	Western Michigan (CCHA) Omaha (USHL) Boston University (H.E.) Drummondville (QMJHL)
	David Shaw, D Paul Gillis, C Mario Gosselin, G Jiri Lala, RW Phil Stanger, LW Daniel Poudrier, D Mike Hough, LW Vincent Luka, LW Andre Martin, D Jozef Lukac, C Jan Jasko, LW	13 34 55 76 97 131 181 202 223 244 248	Kitchener (OHL) Niagara Falls (OHL) Shawinigan (QMJHL) Dukla Jihlava (CZECH) Seattle (WHL) Shawinigan (QMJHL) Kitchener (OHL) Dukla Jihlava (CZECH) Montreal (QMJHL) Kosice (CZECH) Slovan Bratislava (CZECH)	1987  1 Bry 1 Joe 3 Jin 4 Kip 5 Ro 6 Ga 7 Tin 8 Jal 9 Jai	ean Boudreault, F  yan Fogarty, D  ye Sakic, C  m Sprott, D  p Miller, C  you Mendel, D  arth Snow, G  m Hanus, LW  yelder, Tool, C	249 9 15 51 72 93 114 135 156 177	Mount St. Charles (USHS)  Kingston (OHL) Swift Current (WHL) London (OHL) Michigan State (CCHA) Univ. of Wisc. (WCHA) Mount St. Charles (USHS) Minnetonka (USHS) Northfield Prep (USHS) Zetor Brno (CZECH)	199 1 2 2 3 4 5 6 7 8 9 10 11	Todd Warriner, LW Paul Brousseau, RW Tuomas Gronman, D E. Fernandez, G Ian McIntyre, C Charlie Wasley, D Paxton Schulte, LW Martin Lepage, D Mike Jickling, C Steve Passmore, G Anson Carter, C	4 28 29 52 76 100 124 148 172 196 220	Windsor (OHL) Hull (QMJHL) Tacoma (WHL) Laval (QMJHL) St. Paul (USHL) Spokane (WHL) Hull (QMJHL) Spokane (WHL) Victoria (WHL) Wexford (MetJHL) Culver Accad (USHS)
198 2 3 5 6 7 8 9	Yves Heroux, RW Bruce Bell, D liro Jarvi, RW Luc Guenette, G Brad Walcott, D Craig Mack, D Tommy Albelin, D Wayne Groulx, C	32 52 54 92 112 132 152 172 192	Chicoutimi (QMJHL) Windsor (OHL) IFK Helsinki (FINLAND) Quebec (QMJHL) Kingston (OHL) E. Grand Forks (USHS) Djurgardens (SWEDEN) Sault Ste-Marie (OHL) St. John's Prep (USHS)	10 Da 11 Mil 1988 1 Cu 1 Da 2 Ste 3 Pe	udislav Tresl, C arren Nauss, RW ike Williams, G urtis Leschyshyn, D aniel Dore, RW ephane Fiset, G stri Aaltonen, C arin Kimble, RW	183 198 219 3 5 24 45 66	Zetor Brno (CZECH) North Battleford (USHS) Ferris State (CCHA)  Saskatoon (WHL) Drummondville (QMJHL) Victoriaville (QMJHL) IFK Helsinki (FINLAND) Prince Albert (WHL)	11 199 1 1 2 3 4 5 6	., .	10 14 49 75 101 127 137	Culver Acad. (USHS)  Sherbrooke (QMJHL) Portland (WHL) Swift Current (WHL) Lawrence Acad. (USHS) Niagara Falls (OHL) Farjestad Karl. (SWEDEN) Bloom. Jefferson (USHS)
	Bo Berglund, RW Jindrich Kokrment, C	232 239 15 36 57 78	Guelph (OHL) Sudbury (OHL) Laval (QMJHL) Portland (WHL)	5 Ste 6 Ed 7 Val 8 Sal 9 Da 11 Ale	ephane Venne, D I Ward, RW Ileri Kamensky, LW Ikari Lindfors, G In Wiebe, LW exei Gusarov, D aude Lapointe, C	87 108 129 150 171 213 234	Univ. of Vermont (ECAC) Northern Mich. (WCHA) CSKA Moscow (RUSSIA) IFK Helsinki (FINLAND) Univ. of Alberta (CIAU) CSKA Moscow (RUSSIA) Laval (QMJHL)	6 7 8 9 10 11	Christian Matte, RW David Ling, RW Petr Franek, G Vincent Auger, C Mark Pivetz, D John Hillman, C	153 179 205 231 257 283	Granby (QMJHL) Kingston (OHL) Litvinov (RUSSIA) Hawkesbury (CJHL) Saskatoon (SJHL) St. Paul (USHL)
6 7 8 9 10 12	Darren Cota, RW Henrik Cedergren, RW Jyrki Maki, D Guy Ouellette, C Ken Quinney, RW Peter Loob, D	120 141 162 183 203 244	Kelowna (WHL) Brynas (SWEDEN) St. Paul Simley (USHS) Quebec (QMJHL) Calgary (WHL) Sodertalje (SWEDEN)	2 Ad 3 Ste 3 Jol 4 Nik 4 Eri 5 Ke 6 Da 7 Se 8 Pa 9 Via 10 An 11 By	ats Sundin, RW dam Foote, D ephane Morin, C hn Tanner, G klas Andersson, LW ic Dubois, D evin Kaiser, LW an Lambert, D ergei Mylnikov, G aul Krake, G acheslav Bykov, C ndrei Khomutov, RW vron Witkowski, LW bel Rahn, C	1 22 43 54 68 76 85 106 127 148 169 190 211 232	Nacka (SWEDEN) Sault Ste-Marie (OHL) Chicoutimi (QMJHL) Peterborough (OHL) Frolunda (SWEDEN) Laval (QMJHL) Minn. Duluth (WCHA) Swift Current (WHL) Traktor Chel. (RUSSIA) Alaska-Anchorage (WCHA) CSKA Moscow (RUSSIA) Nipawin (SJHL) Edina (USHS)	1 1 2 3 3 4 5 6 7 8 9 10	Wade Belak, D Jeffrey Kealty, D Josef Marha, C Sebastien Bety, D Chris Drury, C Milan Hedjuk, RW Tony Tuzzolino, RW Nicholas Windsor, D Calvin Elfring, D Jay Bertsch, RW Tim Thomas, G Chris Pittman, LW	12 22 35 61 72 87 113 139 165 191 217 243 285	Saskatoon (WHL) Catholic Memorial (USHS) Dukla Jihlava (CZECH) Drummondville (QMJHL) Fairfield Prep (USHS) Pardubice (CZECH) Michigan State (CCHA) Cornwall (CJHL) Powell River (BCJHL) Spokane (WHL) Univ. of Vermont (ECAC) Kitchener (OHL) Sherbrooke (QMJHL)

# **AMATEUR DRAFT PICKS**

ayer	Pick	Team			Pick	Team			Pick	Team
hn Cirjak, RŴ an Smith, D	25 51 77 81 129 155 181	Chicoutimi (QMJHL) Detroit (OHL) Oshawa (OHL) Kiekko-67 (FINLAND) Owen Sound (OHL) Spokane (WHL) British Columbia (CIAU)	1 2 2 2 3 3 4	Vaclav Nedorost, C Jared Aulin, C Sergei Soin, C Argis Saviels, D Kurt Sauer, D Sergei Klyazmin, LW Brian Fahey, D	14 47 50 63 88 92 119	Budejovice (CZECH) Kamloops (WHL) Krylja Sovetov (RUSSIA) Owen Sound (OHL) Spokane (WHL) Tver (RUSSIA) Wisconsin (WCHA) Michigan State (CCHA)	1 2 2 3 4 7	Chris Stewart, RW Nigel Williams, D Codey Burki, C Michael Carman, C Kevin Montgomery, D Billy Sauer, G	18 51 59 81 110 201	Kingston (OHL) U.S. Nat'l U-18 (USA) Brandon (WHL) U.S. Nat'l U-18 (USA) U.S. Nat'l U-18 (USA) Univ. of Michigan (CCHA)
oter Ratchuk, D ri Babenko, C ri Babenko, C ri Rark Parrish, LW ri Storey, D rindy Petruk, G rike Curtin, LW rian Willsie, RW ri Fischer, G ri Flanton, C ri Ratchuk, D ri	228 25 51 79 98 107 134 146 160 167 176 188	Sarnia (OHL)  Shattuck (USHS) Krylja Sovetov (RUSSIA) St. Cloud State (WCHA) Harvard Univ. (ECAC) Kamloops (WHL) Kelowna (WHL) Guelph (OHL) Dusseldorf (GERMANY) Army (IND) MoDo (SWEDEN) Litvinov (CZECH) Hotchkiss (USHS) Univ. of Mich. (CCHA)	6 7 8 9	Chris Bahen, D Aaron Molnar, G Darryl Bootland, RW Sean Kotary, C Blake Ward, G Danny Bois, RW Colt King, LW Frantisek Skladany, LW Cody McCormick, C Mikko Viitanen, D	189 221 252 266 285 63 97 130 /143 144 149	Toronto St. Michael's (OHL) Northwood Prep (USHS) Tri-City (WHL)  Toronto St. Michael's (OHL) Northwood Prep (USHS) Tri-City (WHL)  Toronto St. Michael's (OHL) London (OHL) Guelph (OHL) Boston Univ. (H-East) Belleville (OHL) Ahmat (Fin. D.1) Drummondville (QMJHL) Mass-Amherst (H-East) Guelph (OHL) Kootenay (WHL)	1 2 2 2 4 4 5 6 6 7 <b>200</b> 2 2 4 5 6 6 6	Kevin Shattenkirk, D Colby Cohen, D Trevor Cann, G T.J. Galiardi, LW Brad Malone, C Kent Patterson, G Paul Carey, C Jens Hellgren, D Johan Alcen, W D8 Cameron Gaunce, D Peter Delmas, G Kelsey Tessier, C Mark Olver, C Joel Chouinard, D	14 45 49 55 105 113 135 155 195 50 61 110 140 167	U.S. Nat'l U-18 (USA) Lincoln (USHL) Peterborough (OHL) Dartmouth (ECAC) Sioux Falls (USHL) Cedar Rapids (USHL) Salisbury CT High (USHS) Frolunda Jr. (SWEDEN) Brynas (SWEDEN)  Miss. St. Michael's (OHL) Lewiston (QMJHL) Quebec (QMJHL) Northern Mich. U. (CCHA) Victoriaville (QMJHL) Sarpsborg (NORWAY)
evin Grimes, D aham Belak, D ck Berry, D le Nieminen, RW ad Larsen, LW uron Miskovich, RW avid Aebischer, G bug Schmidt, D ele Kidney, LW ephen Lafleur, D	26 53 55 78 87 133 161 217 243 245	Kingston (OHL) Edmonton (WHL) Seattle (WHL) Tappara Tampere (FIN.) Swift Current (WHL) Green Bay (USHL) Fribourg (SWITZERLAND) Waterloo (USHL) Salisbury (USHS) Belleville (OHL)	1 2 3 4 4 5 6 7 8	Jonas Johansson, W Johnny Boychuk, D Eric Lundberg, D Mikko Kalteva, D Tom Gilbert, D Tyler Weiman, G Taylor Christie, D Ryan Steeves, C/W Sergei Shemetov, W	61 94 107 129 164 195 227 258	HV71 (SWEDEN) Calgary (WHL) Providence (H-East) Jokerit Jr. (FINLAND) Chicago (USHL) Tri-City (WHL) Bowling Green (CCHA) Yale University (ECAC) Yaroslavl (RUSSIA) New Hamnshire (H-Fast)	200 1 2 2 3 5 6 7	Matt Duchene, C Ryan O'Reilly, C Stefan Elliott, D Tyson Barrie, D Kieran Millan, G Brandon Maxwell, G Gus Young, D	3 33 49 64 124 154 184	Wausau (USHS)  Brampton (OHL) Erie (OHL) Saskatoon (WHL) Kelowna (WHL) Boston University (H.E) U.S. Nat'l U-18 (USA) Nobles (USHS)
artin Skoula, D obyn Regehr, D cott Parker, RW amzi Abid, LW nilippe Sauve, G eve Moore, C	12 17 19 20 28 38 53 79 141 167	Halifax (QMJHL) Barrie (OHL) Kamloops (WHL) Kelowna (WHL) Chicoutimi (QMJHL) Rimouski (QMJHL) Harvard (ECAC) Kitchener Jr. B (OJHL) Tri City (WHL) Victoriaville (QMJHL)	200 2 4 5 5 7 7 8 9	David Liffiton, D David Svagrovsky, RW Mark McCutcheon, C Brad Richardson, C Linus Videll, LW Brett Hemingway, LW Darryl Yacboski, D David Jones, RW	63 131 146 163 204	Plymouth (OHL) Seattle (WHL) New England (EJHL) Owen Sound (OHL) Sodertalje Jr. (SWEDEN) Coquitlam (BCHL) Regina (WHL) Coquitlam (BCHL)	1 2 3 4 4 5 5 7 <b>20</b> °1	Joey Hishon, C Calvin Pickard, G Michael Bournival, LW Stephen Silas, D Sami Aittokallio, G Troy Rutkowski, D Luke Walker, RW Luke Moffatt, C	95 107 137 139 197	Owen Sound (OHL) Seattle (WHL) Shawinigan (QMJHL) Belleville (OHL) Ilves Jr. (FINLAND) Portland (WHL) Portland (WHL) U.S. Nat'l U-18 (USA)  Kitchener (OHL)
artin Grenier, D Radivojevic, RW Inny Lindstrom, D istian Kovac, RW illiam Magnuson, D Krestanovich, LW Iders Lovdahl, C ku Hahl, C	45 93 112 122	Cherepovets (RUSSIA) Quebec (QMJHL) Belleville (OHL) Huddinge (SWEDEN) Kosice (SLOVAKIA) Lake Superior (CCHA) Calgary (WHL) HV 71 (SWEDEN) Hameenlinna (FINLAND) Hull (QMJHL) Green Bay (USHL)	1 2 3 5 6 7 8 8 9	Wojtek Wolski, LW Victor Oreskovich, RW Denis Parshin, RW R. Demen-Willaume, D Derek Peltier, D Ian Keserich, G Brandon Yip, RW J.D. Corbin, LW Stephen McClellan, D	72 154 184 215 239 249	Brampton (OHL) Green Bay (USHL) CSKA 2 (RUSSIA) Frolunda Jr. (SWEDEN) Cedar Rapids (USHL) Cleveland (NAHL) Coquitlam (BCHL) Denver (WCHA) Catholic Memorial (USHS)  U.S. Nat'l U-18 (USA) Univ. of Denver (WCHA) Ohio State Univ. (CCHA) Seattle (WHL) Univ. of Michigan (CCHA) Kamloops (WHL) Spokane (WHL) U.S. Nat'l U-18 (USA) Kelowna (WHL)	4 5 6 7 <b>20</b> 2 3 5 6 7	Joachim Nermark, C Garrett Meurs, C Gabriel Beaupre, D Dillon Donnelly, D 12 Mitchell Heard, C Troy Bourke, LW Michael Clarke, C Joseph Blandisi, C/RW Colin Smith, C 13 Nathan MacKinnon, C Chris Bigras, D Spencer Martin, G Mason Geertsen, D Will Butcher, D Ben Storm, D	93 123 153 183 41 72 132 162 192 1 32 63 93 123 153	Saskatoon (WHL) Linkoping Jr. (SWEDEN) Plymouth (OHL) Val-d'Or (QMJHL) Shawinigan (QMJHL)  Plymouth (OHL) Prince George (WHL) Windsor (OHL) Owen Sound (OHL) Kamloops (WHL)  Halifax (QMJHL) Owen Sound (OHL) Mississauga (OHL) Vancouver (WHL) U.S. Nat'l U-18 (USA) Muskegon (USHL) Farjestad (SWEDEN)
achreham engligianoes eschaphamien especial	arc Denis, G Beaudoin, LW nn Tripp, RW ni Kallio, LW ent Johnson, G nn Cirjak, RW n Smith, D mi Hirvonen, C ris George, RW  ter Ratchuk, D ri Babenko, C urk Parrish, LW n Storey, D ndy Petruk, G ke Curtin, LW an Willsie, RW in Hinote, RW muel Pahlsson, C man Pylner, C ttthew Scorsune, D stin Clark, RW  vin Grimes, D aham Belak, D kk Berry, D e Nieminen, RW ad Larsen, LW ron Miskovich, RW vid Aebischer, G ug Schmidt, D e Kidney, LW ephen Lafleur, D ex Tanguay, C urtin Skoula, D bott Parker, RW milippe Sauve, G eve Moore, C geny Lazarev, LW chail Kuleshov, LW wrin Grenier, D Radivojevic, RW nny Lindstrom, D stan Kovac, RW liam Magnuson, D krestanovich, LW ders Lovdahl, C au Hahl, C dim Vrbata, RW	rc Denis, G 25     Beaudoin, LW 51     m Tripp, RW 77     mi Kallio, LW 81     ent Johnson, G 129     nn Cirjak, RW 155     n Smith, D 181     mi Hirvonen, C 207     ris George, RW 228  ter Ratchuk, D 25     it Babenko, C 51     rix Parrish, LW 79     n Storey, D 98     ndy Petruk, G 107     ke Curtin, LW 134     an Willsie, RW 146     in Hinote, RW 167     muel Pahlsson, C 176     man Pylner, C 188     itthew Scorsune, D 214     stin Clark, RW 240  vin Grimes, D 26     aham Belak, D 53     ik Berry, D 55     e Nieminen, RW 87     ron Miskovich, RW 133     vid Aebischer, G 161     ug Schmidt, D 217     e Kidney, LW 243     exphen Lafleur, D 245     ext Tanguay, C 12     rtrin Skoula, D 17     byn Regehr, D 19     ott Parker, RW 20     mzi Abid, LW 28     ilippe Sauve, G 38     exe Moore, C 53     geny Lazarev, LW 79     chail Kuleshov, LW 25     crimmons, LW 141     Ryazantsev, D 167     skhail Kuleshov, LW 25     immons, LW 141     Ryazantsev, D 167     skhail Kuleshov, LW 25     immons, LW 141     Ryazantsev, D 167     skhail Kuleshov, LW 25     immons, LW 141     Ryazantsev, D 167     skhail Kuleshov, LW 25     immons, LW 141     Ryazantsev, D 167     skhail Kuleshov, LW 25     immons, LW 141     skyazantsev, D 167     skhail Kuleshov, LW 25     immons, LW 152     ders Lovdahl, C 158     immons, LW 152     skyazantsev, D 158     immons, LW 152     immons, LW 153     immons, LW 152     immons, LW 153     immons, LW 154     immons, LW 155     immons, LW 155     immons, LW 152     immons, LW 152     immons, LW 153     immons, LW 154     immons, LW 152     immons, LW 153     immons, LW 154     immons, LW 154     immons, LW 155     immons, LW 152     immons, LW 153     immons, LW 154     immons, LW 155     immons, LW 152     immons, LW 154     immons, LW 155     immons,	rc Denis, G re Beaudoin, LW rn Tripp, RW rn Sound (OHL) ris George, RW rn Storey, D ris George, RW rn Storey, D ris Babenko, C rn Storey, D rn Hinote, RW rn Hinote, C rn Rattchuk, C rn Hinote, C rn Rattchuk, C rn Hinote, RW rn Hinote, RW rn H	ror Denis, G Beaudoin, LW Tric Denis, G Beaudoin, LW Tripp, RW Tri	ruc Denis, G 25 Chiccutimi (OMJHL) betroit (OHL) on Tripp, RW 71 Oshawa (OHL) mi Kallio, LW 81 mi Kallio, LW 82 mi Kallio, LW 82 mi Kallio, LW 84 mi Kallio, LW 84 mi Kallio, LW 85 mi Kallio, LW 86 mi Kallio, LW 87 mi Kitchener Jr. B (OHL) stan Kovac, RW 92 mi Kallio, LW 87 mi Kallio, LW 87 mi Kitchener Jr. B (OHL) stan Kallio, LW 87 mi Kitchener Jr. B (OHL) stan Kallio, LW 87 mi Kitchener Jr. B (OHL) stan Kovac, RW 93 mi Kitchener Jr. B (OHL) stan Kovac, RW 93 mi Kitchener Jr. B (OHL) stan Kovac, RW 93 mi Kitchener Jr. B (OHL) stan Kovac, RW 93 mi Kitchener Jr. B (OHL) stan Kovac, RW 93 mi Kitchener Jr. B (OHL) stan Kovac, RW 93 mi Kitchener Jr. B (OHL) stan Kovac, RW 93 mi Kitchener Jr. B (OHL) stan Kovac, RW 94 mi Kitchener Jr. B (OHL) stan Kovac, RW 94 mi Kitchener Jr. B (OHL) stan Kovac, RW 95 mi Laffeur, D 94 mi Kitchener Jr. B (OHL) stan Kovac, RW 95 mi Laffeur, D 94 mi Kitchener Jr. B (OHL) stan Kovac, RW 95 mi Laffeur, D 94 mi Kitchener Jr. B (OHL) stan Kovac, RW 92 mi Laffeur, D 94 mi Kitchener Jr. B (OHL) stan Kovac, RW 92 mi Laffeur, D 94 mi Kitchener Jr. B (OHL) stan Kovac, RW 92 mi Laffeur, D 94 mi Kitchener Jr. B (OHL) stan Kovac, RW 92 mi Laffeur, D 94 mi Laffeur	ror Denis, G	2000   1	2000   1   Vacalav Nedorost, C   14   Sudeljovice (CZECH)   2   Vacalav Nedorost, C   Vacalav Nedo	2000	2006

# **AMATEUR DRAFT PICKS**

	d. Player 014	Pick	Team	Rd 20	. Player 17	Pick	Team		l. Player 19	Pick	Team
1 3 4 4 5 6 7	Conner Bleackley, C Kyle Wood, D Nicholas Magyar, RW Alexis Pepin, LW Anton Lindholm, D Maximilian Pajpach, G Julien Nantel, LW/C	114 144	Red Deer (WHL) North Bay (OHL) Kitchener (OHL) Gatineau (QMJHL) Skelleftea (SWEDEN) Slovakia U18 (SLOVAKIA) Rouyn-Noranda (QMJHL)	1 2 4 4 5 6 7	Cale Makar, D Conor Timmins, D Nick Henry, RW Petr Kvaca, G Igor Shvyrev, C Denis Smirnov, LW Nick Leivermann, D	4 32 94 114 125 156 187	Brooks (AJHL) Sault Ste. Marie (OHL) Regina (WHL) Ceske Budejovice (Czech-2) Magnitogorsk 2 (Russia Jr.) Penn State (Big Ten) Eden Prairie (USHS)	1 1 2 3 5 6 7	Bowen Byram, D Alex Newhook, C Drew Helleson, D Matthew Stienburg, C Alex Beaucage, RW Sasha Mutala, RW Luka Burzan, RW Trent Miner, G	4 16 47 63 78 140 171 202	Vancouver (WHL) Victoria (BCHL) USA U-18 (USNTDP) St. Andrew's Col. (HIGH-ON) Rouyn-Noranda (QMJHL) Tri-City (WHL) Brandon (WHL) Vancouver (WHL)
20	)15	10	TDC /FINIL AND)	20		10	Davidukiaa (O-aak)		, ,		()
1 2 2 3 4 6 7	Mikko Rantanen, RW A.J. Greer, LW Nicolas Meloche, D J.C. Beaudin, C Andrei Mironov, D Sergei Boikov, D Gustav Olhaver, C	10 39 40 71 101 161 191	TPS (FINLAND) Boston Univ. (H.E.) Baie-Comeau (QMJHL) Rouyn-Noranda (QMJHL) Dynamo Moscow (RUSSIA) Drummondville (QMJHL) Rogle Jr. (SWEDEN)	1 3 3 4 5 6 7	Martin Kaut, RW Justus Annunen, G Sampo Ranta, LW Tyler Weiss, LW Brandon Saigeon, C Danila Zhuravlyov, D Nikolai Kovalenko, RV Shamil Shmakov, G	16 64 78 109 140 146 V171 202	Pardubice (Czech) Karpat (Finland) Sioux City (USHL) U.S. Nat'l U-18 (USA) Hamilton (OHL) Irbis Kazan (Russia Jr.) Loko Yaroslavi (Russia Jr.) Sib. Novosibirsk (Rus. Jr.)	20 1 3 4 5 6	Justin Barron, D Jean-Luc Foudy, C Colby Ambrosio, C Ryder Rolston, RW Nils Aman, C	25 75 118 139 167	Halifax (QMJHL) Windsor (OHL) Tri-City (USHL) Waterloo (USHL) Leksand (Sweden)
20 1 2 3 5 6 7	Tyson Jost, C Cameron Morrison, LW Josh Anderson, D Adam Werner, G Nathan Clurman, D Travis Barron, LW	10 V 40 71 131 161 191	Penticton (BCHL) Youngstown (USHL) Prince George (WHL) Farjestad Jr. (SWEDEN) Culver Academy (USHS) Ottawa (OHL)	•	Shamil Official of		Sist No construct (vide di)	1 2 3 7	Oskar Olausson, RW Sean Behrens, D Andrei Buyalsky, C Taylor Makar, C	28 61 92 220	HV71 (Sweden) USA U-18 (NTDP) Dubuque (USHL) Brooks (AJHL)

### **QUEBEC NORDIQUES**



**QUEBEC NORDIQUES** 

1980-1981



**QUEBEC NORDIQUES** 

33-31-16, 82 points, 4th Adams Div.

1981-1982



25-44-11, 61 points, 5th Adams Div.

20-		points, our	Auaiiis L	JIV.	
GM	DATE	OPP.	SCORE	W/L	REC.
1	Oct. 10	Atl.	3-5	L	0-1-0
2	Oct. 13	at Mtl.	1-3	L	0-2-0
4	Oct. 18	at Colo.	5-2 3-6	W	1-2-0
	Oct. 19 Oct. 21	at Edm. at Chi.	3-0 3-0	L W	1-3-0 2-3-0
5 6	Oct. 24	Hart.	2-2	Ť	2-3-0
7	Oct. 27	Buff.	0-3	Ĺ	2-4-1
8	Oct. 28	Mtl.	5-4	W	3-4-1
9	Oct. 31	Winn.	2-5	L	3-5-1
10	Nov. 2	at Atl.	4-4	T.	3-5-2
11	Nov. 4	Det.	5-1	W	4-5-2
12 13	Nov. 7 Nov. 10	Phila. at NYR	3-4 4-5	L L	4-6-2 4-7-2
14	Nov. 10	St. L	4-1	W	5-7-2
15	Nov. 14	at Minn.	2-7	Ľ	5-8-2
16	Nov. 16	at Winn.	3-2	W	6-8-2
17	Nov. 18 Nov. 20	Tor.	4-2	W	7-8-2
18 19	Nov. 20 Nov. 22	Bos. at Bos.	3-5 4-7	L L	7-9-2 7-10-2
20	Nov. 24	at Hart.	4-4	Ť	7-10-2
21	Nov. 25	Wash.	2-2	Τ̈́	7-10-4
22	Nov. 27	at St. L	2-4	L	7-11-4
23	Nov. 28	at Pitt.	2-7	L	7-12-4
24	Dec. 1	at Wash.	2-7	L	7-13-4
25	Dec. 2	Van.	3-1	W	8-13-4 8-14-4
26 27	Dec. 4 Dec. 6	Colo. St. L	1-3 5-2	L W	9-14-4 9-14-4
28	Dec. 9	LA	3-2	W	10-14-4
29	Dec. 12	Winn.	5-0	W	11-14-4
30	Dec. 13	at Phila	4-6	L T	11-15-4
31	Dec. 15	at Det.	4-4		11-15-5
32 33	Dec. 16 Dec. 19	Pitt.	4-1 6-3	W	12-15-5
34	Dec. 19 Dec. 23	Colo. at Buff.	0-3 3-1	W	13-15-5 14-15-5
35	Dec. 27	at LA	0-3	Ĺ	14-16-5
36	Dec. 29	at Van.	2-6	Ī	14-17-5
37	Dec. 30	at Edm.	2-1 3-3	W	15-17-5
38	Jan. 2	NYR	3-3	T.	15-17-6
39	Jan. 5	at Tor.	7-3	W	16-17-6
40 41	Jan. 9 Jan. 11	Edm. at Atl.	3-2 3-4	L VV	17-17-6 17-18-6
42	Jan. 12	at St. L	2-8	Ĺ	17-10-6
43	Jan. 16	Bos.	1-3	Ē	17-20-6
44	Jan. 19	at NYI	1-3	L	17-21-6
45	Jan. 20	Wash.	3-2	W	18-21-6
46	Jan. 23	Minn.	6-4 1-1	W	19-21-6
47 48	Jan. 26 Jan. 27	at Wash. Det.	6-7	T L	19-21-7 19-22-7
49	Jan. 30	Atl.	1-4	Ĺ	19-23-7
50	Feb. 2	at Bos.	2-7	L	19-24-7
51	Feb. 3	NYR	5-4	W	20-24-7
52	Feb. 6	Chi.	3-3	Ţ	20-24-8
53 54	Feb. 9 Feb. 10	at NYI at NYR	0-5 1-3	L	20-25-8 20-26-8
55	Feb. 14	at Mtl	1-5	Ĺ	20-27-8
56	Feb. 17	at Winn.	5-6	Ī	20-28-8
57	Feb. 18	at Minn.	2-6 1-3	L	20-29-8
58	Feb. 19	Buff.	1-3	Ļ	20-30-8
59	Feb. 23	at Pitt.	1-2	L W	20-31-8
60 61	Feb. 24 Feb. 26	Pitt. Hart.	2-0 9-5	W	21-31-8 22-31-8
62	Feb. 27	NYI	3-5	Ľ	
63	Mar. 2	LA	3-4	Ē	22-32-8 22-33-8
64	Mar. 5	Minn.	3-3	T	22-33-9
65	Mar. 8	at Tor.	2-3	L,	22-34-9
66	Mar. 9	Tor.	5-4	W	23-34-9
67 68	Mar. 12 Mar. 16	Edm. Van.	3-6 2-3	L L	23-35-9 23-36-9
69	Mar. 19	at Chi.	2-5	Ĺ	23-37-9
70	Mar. 20	at Colo.	6-2	W	24-37-9
71	Mar. 22	at LA	1-4	L	24-38-9
72	Mar. 23	at Van.	6-2	W	25-38-9
73	Mar. 26	Chi.	2-7	L	25-39-9
74 75	Mar. 27 Mar. 29	at Phila. at Det.	2-5 7-9	L L	25-40-9 25-41-9
76	Mar. 30	NYI	6-9	Ĺ	25-41-9
77	Apr. 1	Phila.	3-3	Ť	25-42-10
78	Apr. 3	at Buff.	3-8	L	25-43-10
79	Apr. 4	at Hart.	2-9	Ļ	25-44-10
80	Apr. 6	Mtl	4-4	T	25-44-11

30-	32-18, 78	points, 4t	h Adams	Div.	
GM	DATE	OPP.	SCORE	W/L	REC.
1	Oct. 9	at Cgy.	5-5	Т	0-0-1
2	Oct. 10	at Edm.	7-4	W	1-0-1
3 4	Oct. 12 Oct. 14	at Van. at Colo.	2-8 1-4	L	1-1-1 1-2-1
5	Oct. 14	at LA	4-6	Ĺ	1-3-1
6	Oct. 19	at Winn.	4-4	Ţ	1-3-2
7 8	Oct. 22 Oct. 25	at Minn. at Hart.	2-4 2-4	L L	1-4-2 1-5-2
9	Oct. 26	at Chi.	4-7	Ĺ	1-6-2
10	Oct. 29	Van.	3-3	Ţ	1-6-3
11 12	Nov. 1 Nov. 2	Phila. Colo.	3-3 4-5	T L	1-6-4 1-7-4
13	Nov. 4	at Mtl	4-5	L	1-8-4
14 15	Nov. 9 Nov. 11	at Phila. Chi.	1-3 6-6	L T	1-9-4 1-9-5
16	Nov. 12	Winn.	5-1	w	2-9-5
17	Nov. 16	at Buff.	1-8	L	2-10-5
18 19	Nov. 18 Nov. 19	Wash. Det.	6-2 2-1	W	3-10-5 4-10-5
20	Nov. 22	Cgy.	3-3	Ţ	4-10-6
21 22	Nov. 24 Nov. 26	LA Minn.	3-4 5-2	L W	4-11-6 5 11 6
23	Nov. 20	NYI	3-7	L	5-11-6 5-12-6
24	Dec. 1	at St. L	2-5	L	5-13-6
25 26	Dec. 4 Dec. 6	at Det. at Tor.	4-1 2-5	W L	6-13-6 6-14-6
27	Dec. 7	Tor.	4-4	Ť	6-14-7
28 29	Dec. 10	Bos. at Bos.	4-6	L W	6-15-7
30	Dec. 12 Dec. 14	at bos. Edm.	5-3 6-5	W	7-15-7 8-15-7
31	Dec. 17	St. L	4-1	W	9-15-7
32 33	Dec. 20 Dec. 21	at NYI Hart.	2-5 6-5	L W	9-16-7 10-16-7
34	Dec. 23	Mtl.	2-2	Ť	10-16-8
35	Dec. 27	at Pitt.	4-6	Ļ	10-17-8
36 37	Dec. 30 Jan. 3	NYR Buff.	3-6 3-3	L T	10-18-8 10-18-9
38	Jan. 4	at NYR	2-2	T	10-18-10
39 40	Jan. 6 Jan. 7	at St. L at Buff.	3-6 1-5	L	10-19-10 10-20-10
41	Jan. 10	at Mtl.	5-5	Ť	10-20-10
42	Jan. 11	Edm.	3-6	Ļ	10-21-11
43 44	Jan. 13 Jan. 15	Winn. at Phila.	3-3 4-1	T W	10-21-12 11-21-12
45	Jan. 17	at Minn.	1-7	Ļ	11-22-12
46 47	Jan. 18 Jan. 21	at Chi. Buff.	2-7 5-6	L L	11-23-12 11-24-12
48	Jan. 24	at NYI	4-7	Ĺ	11-25-12
49	Jan. 26	LA	5-7	Ļ	11-26-12
50 51	Jan. 28 Jan. 31	Det. NYI	2-2 5-1	T W	11-26-13 12-26-13
52	Feb. 2	Hart.	4-2	W	13-26-13
53 54	Feb. 4 Feb. 7	Minn. Phila.	6-2 5-3	W	14-26-13 15-26-13
55	Feb. 8	at Bos.	4-3	W	16-26-13
56	Feb. 12	at Cgy.	3-5	L	16-27-13
57 58	Feb. 13 Feb. 15	at Edm. at Winn.	4-2 3-4	W L	17-27-13 17-28-13
59	Feb. 17	at Colo.	6-3	W	18-28-13
60 61	Feb. 18	at LA at Van.	4-2 9-3	W	19-28-13 20-28-13
62	Feb. 20 Feb. 22	at Wash.	9-3 11-7	W	21-28-13
63	Feb. 25	Bos.	5-3	W	22-28-13
64 65	Mar. 2 Mar. 4	Pitt. Wash.	4-5 7-4	L W	22-29-13 23-29-13
66	Mar. 8	Chi.	2-3	L	23-30-13
67	Mar. 10	NYR	6-4	W	24-30-13
68 69	Mar. 11 Mar. 14	St. L at Pitt.	5-5 3-3	T T	24-30-14 24-30-15
70	Mar. 15	Colo.	3-0	W	25-30-15
71 72	Mar. 17	at Det.	4-3	W	26-30-15
72 73	Mar. 18 Mar. 22	at Wash. at NYR	6-4 7-7	W T	27-30-15 27-30-16
74	Mar. 23	Van.	3-3	T	27-30-17
75 76	Mar. 25 Mar. 29	Cgy.	4-2 4-0	W	28-30-17
76 77	Mar. 31	Mtl. Pitt.	4-0 5-1	W	29-30-17 30-30-17
78	Apr. 1	at Hart.	4-5	L	30-30-17 30-31-17
79 80	Apr. 4 Apr. 5	at Tor. Tor.	5-5 2-4	T L	30-31-18 30-32-18
00	ημι. υ	101.	∠ →	L	JU JZ-10

33-31-16, 82 points, 4th Adams Div.					
GM	DATE	OPP.	SCORE	W/L	REC.
1	Oct. 6	Hart.	6-5	W	1-0-0
2 3 4	Oct. 8	at Bos.	7-5	W	2-0-0
3	Oct. 10 Oct. 12	at Pitt. Minn.	1-2 2-4	L L	2-1-0 2-2-0
	Oct. 12	at Buff.	2-4	Ĺ	2-2-0
5 6	Oct. 17	Tor.	6-4	W	3-3-0
7	Oct. 19	Van.	6-3	W	3-3-0 4-3-0
8	Oct. 21	at Wash.	6-3	W	5-3-0
9 10	Oct. 22	at Phila.	2-3	L W	5-4-0
11	Oct. 24 Oct. 27	Det. at LA	8-3 7-8	L VV	6-4-0 6-5-0
12	Oct. 28	at Colo.	3-1	W	7-5-0
13	Oct. 31	at Edm.	4-11	L	7-6-0
14	Nov. 2	Mtl.	5-4	W	8-6-0
15 16	Nov. 4 Nov. 7	St. L Bos.	6-2 1-10	W L	9-6-0 9-7-0
17	Nov. 9	Det.	5-3	W	10-7-0
18	Nov. 11	at Van.	5-6	L	10-8-0
19	Nov. 12	at Cgy.	2-3	L	10-9-0
20	Nov. 14	at Minn.	5-5	T	10-9-1
21 22	Nov. 17 Nov. 19	NYI at Mtl	7-2 1-1	W T	11-9-1 11-9-2
23	Nov. 21	Hart.	7-3	w	12-9-2
24	Nov. 22	at Bos.	6-1	W	13-9-2
25	Nov. 24	Pitt.	1-7	Ļ	13-10-2
26 27	Nov. 25	at Hart. NYR	3-3 7-4	T W	13-10-3 14-10-3
28	Nov. 28 Nov. 29	at NYR	7-4 4-4	T	14-10-3
29	Dec. 2	Edm.	9-8	W	15-10-4
30	Dec. 5	Bos.	3-5	L	15-11-4
31 32	Dec. 8	Cgy	4-7	Ļ	15-12-4
32	Dec. 12 Dec. 13	St. L at Buff.	4-6 4-4	L T	15-13-4 15-13-5
34	Dec. 15	at NYI	7-10	Ĺ	15-13-5
35	Dec. 17	at Det.	3-2	W	16-14-5
36	Dec. 19 Dec. 22	Buff.	7-3	W	17-14-5
37	Dec. 22	Mtl	5-2	W	18-14-5
38 39	Dec. 27 Dec. 29	at Mtl Chi.	3-6 8-1	L W	18-15-5 19-15-5
40	Jan. 2	Buff.	6-3	W	20-15-5
41	Jan. 5	Wash.	3-0	W	21-15-5
42	Jan. 9	Bos.	6-1	W	22-15-5
43 44	Jan. 11 Jan. 13	Hart. at St. L	6-2 4-2	W	23-15-5 24-15-5
45	Jan. 16	at Minn.	4-2 1-4	L	24-15-5
46	Jan. 17	at Winn.	7-5	W	25-16-5
47	Jan. 19	Phila.	2-2	Ţ	25-16-6
48	Jan. 20	at Hart.	2-4	Ļ	25-17-6
49 50	Jan. 22 Jan. 23	at Buff. Buff.	3-5 2-3	L L	25-18-6 25-19-6
51	Jan. 26	Mtl.	3-8	Ĺ	25-20-6
52	Jan. 30	at Tor.	2-2	T	25-20-7
53	Jan. 31	at Hart.	4-4	Ţ	25-20-8
54 55	Feb. 2 Feb. 6	Colo. Phila.	8-7 4-3	W	26-20-8 27-20-8
56	Feb. 7	at Wash.	4-3 5-5	T	27-20-8
57	Feb. 11	at LA	4-4	T	27-20-10
58	Feb. 12	at Colo.	2-9	L	27-21-10
59	Feb. 14	at NYR	2-5	L	27-22-10
60 61	Feb. 16 Feb. 19	Winn. at Winn.	7-3 4-4	W T	28-22-10 28-22-11
62	Feb. 21	at Chi.	3-5	Ĺ	28-23-11
63	Feb. 23	Mtl.	4-3	W	29-23-11
64	Feb. 25	at Mtl.	4-4	Ţ	29-23-12
65 66	Feb. 27	at NYI	5-5	Ţ	29-23-13
66 67	Mar. 1 Mar. 3	LA Edm.	5-5 6-4	T W	29-23-14 30-23-14
68	Mar. 6	Pitt.	4-6	Ľ	30-24-14
69	Mar. 9	Cgy.	4-9	L	30-25-14
70	Mar. 13	Chi.	9-3	W	31-25-14
71 72	Mar. 16 Mar. 17	Hart.	5-7	L	31-26-14
72 73	Mar. 20	at Tor. Van.	3-6 3-3	L T	31-27-14 31-27-15
74	Mar. 22	at Bos.	4-5	L	31-28-15
75	Mar. 24	at Hart.	3-3	T	31-28-16
76	Mar. 27	at Mtl.	2-4	L	31-29-16
77 78	Mar. 30 Apr. 1	Buff. at Bos.	4-6 8-5	L W	31-30-16 32-30-16
79	Apr. 3	Bos.	4-5	Ľ	32-31-16
80	Apr. 4	at Buff.	7-4	W	33-31-16

#### 1982-1983 **QUEBEC NORDIQUES**

GM DATE



SCORE W/L REC.

34-34-12, 80 points, 4th Adams Div. OPP.

GIVI	DAIL	UPP.	SCURE	W/L W	REU.
1 2	Oct. 6 Oct. 7	at Buff. at Phila.	6-4 5-9 6-4	L W	1-0-0 1-1-0
2 3 4	Oct. 9 Oct. 11	Buff. Mtl.	3-4	L	2-1-0 2-2-0
5	Oct. 14	LA	4-4	T	2-2-1
6	Oct. 16	Phila.	3-4	L	2-3-1
7	Oct. 20	at Det.	5-3	W	3-3-1
8	Oct. 21	Pitt.	8-4		4-3-1
9	Oct. 23	at Mtl.	5-9	L	4-4-1
10	Oct. 26	Tor.	9-4	W	5-4-1
11	Oct. 30	NYR	5-4		6-4-1
12	Nov. 2	Van.	2-5	L	6-5-1
13	Nov. 6	Minn.	4-1	W	7-5-1
14 15	Nov. 8 Nov. 10	Edm.	5-5 5-7	T	7-5-2 7-6-2
16	Nov. 11	at Hart. at Bos.	3-2	W	8-6-2
17	Nov. 13	NJ	7-2	W	9-6-2
18	Nov. 16	Bos.	4-7	L	9-7-2
19	Nov. 18	at Mtl.	4-7	L	9-8-2
20	Nov. 21	at Edm.	9-7	W	10-8-2
21 22	Nov. 23	at Van.	2-5 3-2	L W	10-9-2
23	Nov. 25 Nov. 27	at Cgy. Chi.	1-3	L	11-9-2 11-10-2
24	Nov. 30	Winn.	8-6	W	12-10-2
25	Dec. 2	at Bos.	3-3	T	12-10-3
26	Dec. 4	Buff.	3-2	W	13-10-3
27	Dec. 7	Bos.	10-5		14-10-3
28	Dec. 9	at Phila.	1-4 7-4	Ľ W	14-11-3
29 30	Dec. 11 Dec. 12	at Pitt. at Chi.	3-7	L	15-11-3 15-12-3
31	Dec. 14	Tor.	4-4	T	15-12-4
32	Dec. 18	Buff.	4-5	L	15-13-4
33	Dec. 19	at Buff.	1-3	L	15-14-4
34	Dec. 21	NYI	3-3	T	15-14-5
35	Dec. 23	Mtl.	6-3	W	16-14-5
36	Dec. 26	at Mtl.	4-4	T	16-14-6
37	Dec. 28	Hart.	4-1	W	17-14-6
38	Jan. 2	Wash.	4-7	L	17-15-6
39	Jan. 4	Mtl.	3-1	W	18-15-6
40	Jan. 7	at NYR	1-5	L	18-16-6
41	Jan. 8	at NYI	1-6	L	18-17-6
42	Jan. 10	at NJ	2-6	L	18-18-6
43	Jan. 12	at Buff.	1-2	L	18-19-6
44	Jan. 13	at Bos.	0-2	L	18-20-6
45	Jan. 15	Cgy.	7-2	W	19-20-6
46	Jan. 18	St. L	3-1		20-20-6
47	Jan. 21	at Wash.	5-4	W	21-20-6
48	Jan. 22	at Pitt.	7-3		22-20-6
49	Jan. 25	Winn.	6-3	W	23-20-6
50	Jan. 27	at Hart.	2-5	L	23-21-6
51	Jan. 29	NJ	6-4	W	24-21-6
52	Feb. 1	Hart.	12-3	W	25-21-6
53	Feb. 3	at Bos.	3-5	L	25-22-6
54	Feb. 5	Buff.	0-0	T	25-22-7
55	Feb. 6	Wash.	4-4	T	25-22-8
56	Feb. 10	at Cgy	3-3	Τ	25-22-9
57	Feb. 11	at Edm.	3-7	L	25-23-9
58	Feb. 13	at Chi.	5-4	W	26-23-9
59	Feb. 15	NYI	4-1	W	27-23-9
60	Feb. 17	at Minn.	3-6	L	27-24-9
61	Feb. 19	at St. L	4-4	T	27-24-10
62	Feb. 22	at Mtl.	1-6	L	27-25-10
63 64	Feb. 24	Mtl.	3-6 6-3	Ĺ W	27-26-10
65	Feb. 26 Mar. 1	NYR Det.	5-5	T	28-26-10 28-26-11
66	Mar. 3	at Det.	3-5	L	28-27-11
67	Mar. 5	Hart.	10-3	W	29-27-11
68	Mar. 6	at Hart.	7-3	W	30-27-11
69	Mar. 8	Bos.	5-11	L	30-28-11
70	Mar. 12	Minn.	6-3	W	31-28-11
71	Mar. 15	at St. L	3-5	L	31-29-11
72	Mar. 17	at LA	3-4	L	31-30-11
73	Mar. 18	at Van.	3-7	L	31-31-11
74	Mar. 20	at Winn.	2-3	L	31-32-11
75	Mar. 24	LA	7-3	W	32-32-11
76	Mar. 26	at Tor.	1-2		32-33-11
77	Mar. 27	at Buff.	6-6	Τ	32-33-12
78	Mar. 29	Bos.	3-4	W	32-34-12
79	Apr. 2	at Hart.	5-4		33-34-12
80	Apr. 3	Hart.	6-5	W	34-34-12

#### 1983-1984 **QUEBEC NORDIQUES**



42-28-10, 94 points, 3rd Adams Div.

42-	28-10, 94	points, 3rd	d Adams I	Div.	
GM	DATE	OPP.	SCORE	W/L	REC.
1 2	Oct. 4 Oct. 6	NYI at Bos.	7-3 3-9	W L	1-0-0 1-1-0
2	Oct. 8	Buff.	9-2	W	2-1-0
4 5	Oct. 10 Oct. 13	Mtl. at Hart.	4-6 4-4	L T	2-2-0 2-2-1
6	Oct. 14	at NJ	6-4	W	3-2-1
7 8	Oct. 16 Oct. 18	at Wash. Bos.	4-2 5-3	W	4-2-1 5-2-1
9	Oct. 19	at Tor.	8-1	W	6-2-1
10 11	Oct. 22 Oct. 25	Minn. Phila.	11-2 2-4	W L	7-2-1 7-3-1
12 13	Oct. 27	at Phila.	3-4 3-4*	L L	7-4-1 7-5-1
14	Oct. 29 Nov. 1	at Det. LA	8-4	W	8-5-1
15 16	Nov. 3 Nov. 5	at Mtl. NYR	2-3 4-4	L T	8-6-1 8-6-2
17	Nov. 6	at Buff.	7-1	W	9-6-2
18 19	Nov. 8 Nov. 12	Edm. Bos.	4-7 4-6	L L	9-7-2 9-8-2
20	Nov. 15	Det.	1-3	L	9-9-2
21 22	Nov. 17 Nov. 19	at Hart. Hart.	4-2 4-4	W T	10-9-2 10-9-3
23 24	Nov. 20 Nov. 22	at NYR	5-6* 2-3	L L	10-10-3 10-11-3
25	Nov. 22 Nov. 24	at NYI at Bos.	2-3 6-3	W	11-11-3
26 27	Nov. 26 Nov. 29	Buff. Wash.	3-2	W	12-11-3 13-11-3
28	Dec. 1	at Mtl.	6-3 6-3	W	14-11-3
29 30	Dec. 3 Dec. 6	Chi. Cgy	3-2 8-1	W	15-11-3 16-11-3
31	Dec. 10	at LA	6-4	W	17-11-3
32 33	Dec. 13 Dec. 14	at Van. at Cgy.	2-6 2-4	L L	17-12-3 17-13-3
34	Dec. 17	at Edm.	1-8	L	17-14-3
35 36	Dec. 20 Dec. 22	Van. Mtl.	6-4 4-1	W	18-14-3 19-14-3
37 38	Dec. 27 Dec. 29	Hart. at Buff.	7-3 5-8	W L	20-14-3 20-15-3
39	Dec. 31	at Mtl.	2-4	L	20-16-3
40 41	Jan. 3 Jan. 5	Mtl. at Bos.	9-5 8-3	W	21-16-3 22-16-3
42	Jan. 7	Tor.	4-2	W	23-16-3
43 44	Jan. 10 Jan. 12	Pitt. at NJ	7-1 4-1	W	24-16-3 25-16-3
45	Jan. 14	Phila.	3-3	T	25-16-4
46 47	Jan. 17 Jan. 19	Bos. at Bos.	7-3 3-4	W L	26-16-4 26-17-4
48 49	Jan. 21	Chi.	4-4 3-5	T L	26-17-5
50	Jan. 24 Jan. 26	Winn. at NYI	3-5 5-1	W	26-18-5 27-18-5
51 52	Jan. 28 Jan. 29	Hart. at Hart.	3-0 5-5	W T	28-18-5\ 28-18-6
53	Feb. 4	NJ	3-5	L	28-19-6
54 55	Feb. 5 Feb. 7	at Buff. Van.	2-1 2-4	W L	29-19-6 29-20-6
56	Feb. 11	at Tor.	2-5	L	29-21-6
57 58	Feb. 13 Feb. 15	Pitt. at Chi.	6-1 2-5	W L	30-21-6 30-22-6
59	Feb. 17	at Winn.	6-3	W	31-22-6
60 61	Feb. 18 Feb. 21	at Minn. Mtl.	7-2 3-2	W	32-22-6 33-22-6
62 63	Feb. 23 Feb. 25	at NYR St. L	2-4 3-3	L T	33-23-6 33-23-7
64	Feb. 26	St. L	5-0	W	34-23-7
65 66	Feb. 28 Mar. 3	Det. Buff.	6-2 4-2	W	35-23-7 36-23-7
67	Mar. 4	at Buff.	1-1	T	36-23-8
68 69	Mar. 6 Mar. 8	Cgy at Pitt.	4-3 8-6	W	37-23-8 38-23-8
70	Mar. 9	at Wash.	3-5	L	38-24-8
71 72	Mar. 11 Mar. 13	at Winn. Edm.	5-6* 5-6*	L L	38-25-8 38-26-8
73 74	Mar. 13 Mar. 17 Mar. 18	at St. L	6-4 5-5	W	39-26-8
75	Mar. 18 Mar. 20	at Minn. at LA	3-1	W	39-26-9 40-26-9
76 77	Mar. 24 Mar. 25	Hart. at Hart.	2-3* 6-6	L T	40-27-9 40-27-10
78	Mar. 27	Bos.	4-6	L	40-28-10
79 80	Mar. 29 Mar. 31	at Mtl. Buff.	5-2 4-1	W	41-28-10 42-28-10
	-				

<sup>1984-1985</sup> **QUEBEC NORDIQUES** 



41-30-9, 91 points, 2nd Adams Div.

41-30-9, 91		points, 2nd	i Adams L	JIV.	
GM	DATE	OPP.	SCORE	W/L	REC.
<b>GM</b> 1 2 3 4 5 6 7 8 9 10 11 2 13 14 15 16 17 18 19 20 12 22 32 42 52 62 78 29 30 31 32 33 33 34 54 54 55 55 55 55 55 55 55 56 66 66 66 67 68 69 70 17 27 37 47 57 67 78 79 80 12 22 24 25 25 25 25 25 25 25 25 25 25 25 25 25	DATE Oct. 13 Oct. 14 Oct. 17 Oct. 19 Oct. 20 Oct. 23 Oct. 26 Oct. 27 Oct. 29 Oct. 31 Nov. 18 Nov. 18 Nov. 18 Nov. 18 Nov. 27 Dec. 1 Dec. 6 Dec. 8 Dec. 91 Dec. 13 Dec. 15 Dec. 15 Dec. 22 Dec. 21 Dec. 22 Dec. 21 Dec. 22 Dec. 21 Dec. 22 Dec. 29 Dec. 31 Dec. 15 Dec. 15 Dec. 15 Dec. 17 Dec. 17 Dec. 17 Dec. 17 Dec. 18 Dec. 29 Dec. 29 Dec. 29 Dec. 29 Dec. 29 Dec. 30 Dec. 19 Dec. 30 Dec. 10 Dec. 30 Dec.	at Van. at Cay. at Edm. Buff. at Hart. At St. L at Chi. NYR at St. L at Chi. NYR at St. L at Chi. NYR at MII. Tor. At St. L at St. L at Chi. NYR at MII. At St. L at Chi. NYR at MII. At St. L at Chi. NYR at MII. At St. L at Chi. NYR at Mart. Bos. at NJ at Bot. NJ at Buff. at Phila. Buff. at Cay. Minn. At Pitt. at MII. At St. L at Chi. NYR At NJ at Buff. at Cay. Minn. at Pitt. at MII. At Cay. Det. MII. At Cay. Det. MII. NJ at Buff. at Det. MII. At Cay. Det. MIII. At Cay. Det. MIII. At Cay. Det. MIII. At Cay. Det. MIII. At Cay. Minn. At LA At Evan. at LA Cay. Minn. At Bos. at MII. NJ at Phila. Bos. at MIII. At Cay. Minn. Mi	SCORE 5-27-9-1-5-3-1-5-3-1-5-5-3-1-5-3-2-3-2-9-4-3-1-3-4-4-4-3-3-3-1-4-5-3-3-4-4-2-3-3-3-1-5-2-2-3-3-1-5-3-3-2-2-3-3-3-3-3-3-3-4-5-3-3-3-3-3-3-4-5-3-3-3-3	W/L   Wilder	REC. 1-0-0 1-1-2-0 2-2-0 2-3-3-0 3-4-0 1-2-0 3-3-0 3-4-0 3-4-1 3-6-1 4-7-1 6-8-1 7-9-1 10-10-1 11-11-1 12-11-1 12-11-1 12-11-1 12-11-1 13-11-3 13-12-5 13-15-5 16-16-6 18-16-6 19-16-6 18-16-6 19-16-6 18-16-6 19-16-6 18-16-6 19-17-6 21-17-6

\*Overtime Decision

\*Overtime Decision

### **QUEBEC NORDIQUES**



1986-1987 **QUEBEC NORDIQUES** 



**QUEBEC NORDIQUES** 

1987-1988



43-31-6, 92 points, 1st Adams Div.

GM	DATE	OPP.	SCORE	W/L	REC.
1	Oct. 10	Chi.	6-2	W	1-0-0
2	Oct. 12	at Tor.	4-0	W	2-0-0
3 4	Oct. 13 Oct. 15	at Winn. Hart.	5-2 4-1	W	3-0-0 4-0-0
5	Oct. 17	at Phila.	2-1	W	5-0-0
6	Oct. 19	Pitt.	4-3	W	6-0-0
7 8	Oct. 21 Oct. 24	at Mtl. at NYI	3-2 5-6	W L	7-0-0 7-1-0
9	Oct. 26	at Pitt.	4-4	Τ	7-1-1
10 11	Oct. 29	Mtl.	6-4 4-6	W	8-1-1
12	Oct. 30 Nov. 2	at Hart. Phila.	3-5	L L	8-2-1 8-3-1
13	Nov. 5	Bos.	7-5	W	9-3-1
14 15	Nov. 9 Nov. 13	Hart. at Chi.	3-4 4-5	L L	9-4-1 9-5-1
16	Nov. 14	at St. L	3-5	L	9-6-1
17 18	Nov. 16 Nov. 19	Buff. Edm.	3-1 4-5	W L	10-6-1 10-7-1
19	Nov. 22	at Buff.	5-7	Ĺ	10-8-1
20 21	Nov. 23 Nov. 26	at Wash. Cgy.	0-3 1-3	L L	10-9-1 10-10-1
22	Nov. 28	at Bos.	3-0	W	11-10-1
23	Nov. 30	Bos.	2-0	W	12-10-1
24 25	Dec. 4 Dec. 6	Van. NYI	5-4 7-3	W	13-10-1 14-10-1
26	Dec. 7	at NYI	4-1	W	15-10-1
27 28	Dec. 10 Dec. 12	Buff. at Bos.	7-3 1-1	W T	16-10-1 16-10-2
29	Dec. 14	NJ	9-3	W	17-10-2
30 31	Dec. 15 Dec. 18	at Buff. at Mtl.	2-6 2-3	L L	17-11-2 17-12-2
32	Dec. 19	Mtl.	5-4*	W	18-12-2
33	Dec. 22	Wash.	5-7	Ļ	18-13-2
34 35	Dec. 26 Dec. 28	at Wash. Det.	3-4 4-5	L L	18-14-2 18-15-2
36	Dec. 31 Jan. 2	Hart.	5-1	W	19-15-2
37 38	Jan. 2 Jan. 4	at Hart. at Det.	3-2 7-2	W	20-15-2 21-15-2
39	Jan. 5	at NYR	5-4	W	22-15-2
40 41	Jan. 7 Jan. 10	St. L Edm.	7-4 5-3	W	23-15-2 24-15-2
42	Jan. 11	at Tor.	5-1	W	25-15-2
43 44	Jan. 14 Jan. 17	Winn. at Hartf.	4-5 6-11	L L	25-16-2 25-17-2
45	Jan. 18	Hart.	2-5	Ĺ	25-17-2
46	Jan. 20	Mtl.	3-2* 4-0	W	26-18-2
47 48	Jan. 23 Jan. 25	at NYR Buff.	4-0 4-3	W	27-18-2 28-18-2
49	Jan. 27	NYR	6-6	T	28-18-3
50 51	Jan. 29 Feb. 1	at Mtl. Phila.	3-5 2-2	L T	28-19-3 28-19-4
52	Feb. 2	at Buff.	3-5	L	28-20-4
53 54	Feb. 5 Feb. 8	Mtl. Chi.	3-2 8-5	W	29-20-4 30-20-4
55	Feb. 9	at Bos.	4-3*	W	31-20-4
56 57	Feb. 12 Feb. 14	at LA at Edm.	5-2 2-8	W	32-20-4 32-21-4
58	Feb. 16	at Cgy.	6-3	L W	33-21-4
59	Feb. 18	LA	4-5	Ļ	33-22-4
60 61	Feb. 20 Feb. 21	at NJ at Minn.	3-4* 2-5	L L	33-23-4 33-24-4
62	Feb. 23	at Winn.	2-5 2-4	L	33-25-4
63 64	Feb. 25 Feb. 28	Bos. at Buff.	4-7 6-2	L W	33-26-4 34-26-4
65	Mar. 1	Buff.	4-8	L	34-27-4
66 67	Mar. 4	St. L	3-6 5-4*	L W	34-28-4 35-28-4
67 68	Mar. 6 Mar. 8	at Bos. at Hart.	6-3	W	36-28-4
69	Mar. 11	Van.	1-1	T	36-28-5
70 71	Mar. 14 Mar. 15	Cgy. Minn.	6-2 3-2	W	37-28-5 38-28-5
72	Mar. 15 Mar. 17	at Mtl.	8-6	W	39-28-5
73 74	Mar. 19 Mar. 22	Tor. Pitt.	5-2 4-7	W L	40-28-5 40-29-5
75	Mar. 24	at Minn.	1-0	W	41-29-5
76 77	Mar. 26 Mar. 29	at Van. at LA	6-7 5-3	L W	41-30-5 42-30-5
78	Apr. 1	Det.	4-0	W	43-30-5
79	Apr. 2	at NJ	5-6	L T	43-31-5
80	Apr. 5	Bos.	2-2	1	43-31-6

31-	39-10, 72	2 points, 4t	h Adams	Div.	
GM	DATE	OPP.	SCORE	W/L	REC.
1	Oct. 9	Det. Minn.	6-1 4-4	W T	1-0-0 1-0-1
2	Oct. 11 Oct. 13	at Van.	7-1	W	2-0-1
4 5	Oct. 15	at Edm.	2-5 4-2	L W	2-1-1
6	Oct. 16 Oct. 18	at Cgy. at St. L	3-4	1	3-1-1 3-2-1
7	Oct. 21	Wash.	4-4	T	3-2-2
8	Oct. 22	at Tor.	7-1	W	4-2-2
9	Oct. 25	Tor.	4-3	W	5-2-2
10	Oct. 28	LA	6-2	W	6-2-2
11	Oct. 30	at Phila.	3-6	L	6-3-2
12	Nov. 1	at Hart.	2-2	Τ	6-3-3 6-3-4
13	Nov. 2	Hart.	3-3	T	6-4-4
14	Nov. 4	Winn.	3-6	L	
15	Nov. 8	Bos.	1-5	L	6-5-4
16	Nov. 9	NYR	6-5	W	7-5-4
17	Nov. 12	at Mtl.	3-4	L	7-6-4
18	Nov. 14	at Wash.	4-1	W	8-6-4
19	Nov. 15	at Pitt.	2-5	L	8-7-4
20	Nov. 18	NYI	3-4*	L W	8-8-4
21	Nov. 21	at Buff.	6-1	W	9-8-4
22	Nov. 22	Buff.	3-1		10-8-4
23	Nov. 25	Mtl.	2-1	W	11-8-4
24	Nov. 26	at NYR	2-4	L	11-9-4
25	Nov. 29	Wash.	4-3	W	12-9-4
26	Dec. 1	Hart.	4-1	W	13-9-4
27	Dec. 3	at Hart.	1-2	L	13-10-4
28	Dec. 4	at Bos.	2-3	L	13-11-4
29	Dec. 6	Cgy.	2-3	L	13-12-4
30	Dec. 9	St. L	1-4	L	13-13-4
31	Dec. 13	Buff.	7-0	W	14-13-4
32	Dec. 14	Bos.	2-6	L	14-14-4
32 33 34	Dec. 17 Dec. 18	at Edm. at Cgy.	3-5 2-6	L L	14-15-4 14-16-4
35	Dec. 20	at Minn.	4-1	W	15-16-4
36	Dec. 21	at Winn.	4-4	T	15-16-5
37	Dec. 27	NJ	2-2	T	15-16-6
37 38 39	Dec. 30	Mtl. at Mtl.	6-3 1-4	W	16-16-6
40	Dec. 31 Jan. 3	NYR	2-5	L	16-17-6 16-18-6
41	Jan. 4	at Buff.	2-7	L	16-19-6
42	Jan. 6	Van.	3-2	W	17-19-6
43	Jan. 8	at NJ	4-4	Τ	17-19-7
44	Jan. 10	at Mtl.	2-5	L	17-20-7
45	Jan. 15	Edm.	1-4	L	17-21-7
46	Jan. 17	at Det.	2-3	L	17-22-7
47	Jan. 18	at Chi.	5-3	W	18-22-7
48	Jan. 18 Jan. 20	Bos.	3-5	L	18-23-7
49	Jan. 23	at Hart.	2-3	L	18-24-7
50	Jan. 24	NYI	1-2*	L	18-25-7
51	Jan. 27	Hart.	4-2	W	19-25-7
52		at Buff.	1-3	L	19-26-7
53	Jan. 30 Feb. 1	LA	3-2	W	20-26-7
54	Feb. 3	Mtl.	4-1	W	21-26-7
55	Feb. 4	at Mtl.	3-4	L	21-27-7
56	Feb. 7	Buff.	5-2	W	22-27-7
57	Feb. 8	at Bos.	2-1	W	23-27-7
58	Feb. 15	at Chi.	4-6	L	23-28-7
59	Feb. 17	Winn.	3-3	I	23-28-8
60	Feb. 20	at Det.	3-6	L	23-29-8
61	Feb. 21	at St. L	3-4*	L	23-30-8
62	Feb. 24	Minn.	5-4	W	24-30-8
63	Feb. 26	at Bos.	2-6	L	24-31-8
64	Feb. 28	at Hart.	1-2	L	24-32-8
65	Mar. 3	Pitt.	1-8	L	24-33-8
66	Mar. 7	Buff.	5-5	T	24-33-9
67	Mar. 8	at Buff.	1-5	L	24-34-9
68	Mar. 10	Hart.	6-4	W	25-34-9
69	Mar. 12	at Pitt.	3-6	L	25-35-9
70	Mar. 14	at LA	6-3	W	26-35-9
71	Mar. 17	at Van.	2-4	L	26-36-9
72	Mar. 20	Tor.	5-4	W	27-36-9
73	Mar. 21	Phila.	2-2	T	27-36-10
74	Mar. 24	Mtl.	3-4	L	27-37-10
75	Mar. 26	at Phila.	2-3*	L	27-38-10
76	Mar. 28	Chi.	5-4	W	28-38-10
77	Mar. 31	Bos.	3-4	L	28-39-10
78	Apr. 2	at NYI	4-1	W	29-39-10
79	Apr. 4	NJ	8-4	W	30-39-10
80	Apr. 5	at Bos.	6-4	W	31-39-10

32-43-5, 69 points, 5th Adams Div.					
GM	DATE	OPP.	SCORE	W/L	REC.
1	Oct. 8 Oct. 10	at Hart. Bos.	5-1 6-5*	W	1-0-0 2-0-0
2	Oct. 12	at Mtl.	5-2	W	3-0-0
4	Oct. 16	at Buff.	2-2	T	3-0-1
5	Oct. 17	Buff.	3-6	L	3-1-1
6	Oct. 22	Minn.	3-5	L	3-2-1
7	Oct. 24	Cgy.	5-7	L	3-3-1
8	Oct. 27	Edm.	5-0	W	4-3-1
9	Oct. 29	at Bos.	4-2	W	5-3-1
10	Oct. 31	Pitt.	4-5*	L	5-4-1
11	Nov. 1	Hart.	1-5	L	5-5-1
12	Nov. 3	St. L	4-3	W	6-5-1
13	Nov. 6	at Wash.	4-1		7-5-1
14	Nov. 7	at Hart.	5-3	W	8-5-1
15	Nov. 9	Bos.	6-4	W	9-5-1
16	Nov. 13	at Van.	4-6	L	9-6-1
17	Nov. 14	at LA	7-8	Ļ	9-7-1
18	Nov. 18	at Edm.	1-4	L	9-8-1
19	Nov. 19	at Cgy.	1-9	L	9-9-1
20	Nov. 23	Mtl.	4-3*	W	10-9-1
21	Nov. 25	at Pitt.	4-6	L	10-10-1
22	Nov. 28	Phila.	3-6	L	10-11-1
23	Dec. 1	Van.	1-3	L	10-12-1
24	Dec. 3	at Buff.	3-6	L	10-13-1
25	Dec. 5	NJ	3-2	W	11-13-1
26	Dec. 8	Hart.	4-5	L	11-14-1
27	Dec. 11	at Winn.	3-3	T	11-14-2
28	Dec. 12	at Minn.	5-0	W	12-14-2
29	Dec. 16	at Mtl.	4-5	L	12-15-2
30	Dec. 20	Det.	4-2	W	13-15-2
31	Dec. 22	Wash.	1-2	L	13-16-2
32	Dec. 26	at Hart.	4-2	W	14-16-2
33	Dec. 27	Hart.	5-3	W	15-16-2
34	Dec. 29	Buff.	5-1	W	16-16-2
35	Dec. 31	at NYR	1-6	L	16-17-2
36	Jan. 2	at Bos.	1-5	L	16-18-2
37	Jan. 3	at Buff.	1-2	L	16-19-2
38	Jan. 6	at Chi.	6-1	W	17-19-2
39	Jan. 9	Van.	2-4	L	17-20-2
40	Jan. 13	at NJ	5-3	W	18-20-2
41	Jan. 14	at NYI	5-8	L	18-21-2
42	Jan. 16	Chi.	4-1	W	19-21-2
43	Jan. 19	Edm.	4-4	T	19-21-3
44	Jan. 21	at Tor.	5-4	W	20-21-3
45	Jan. 23	St. L	3-5	L	20-22-3
46	Jan. 24	Mtl.	3-5	L	20-23-3
47	Jan. 26	LA	5-3	W	21-23-3
48	Jan. 28	at Bos.	0-3	L	21-24-3
49	Jan. 30	at St. L	2-5	L	21-25-3
50	Feb. 2	Buff.	1-5	L	21-26-3
51	Feb. 4	NYR	3-2	W	22-26-3
52	Feb. 6	Bos.	0-3	L	22-27-3
53	Feb. 7	Chi.	5-5	T	22-27-4
54	Feb. 11	at LA	3-5	Ĺ	22-28-4
55	Feb. 13	at Minn.	7-3	W	23-28-4
56	Feb. 14	at Winn.	2-3	L	23-29-4
57	Feb. 16	Winn.	3-7	L	23-30-4
58	Feb. 20	at Mtl.	3-5	L	23-31-4
59	Feb. 21	at Buff.	6-5	W	24-31-4
60	Feb. 23	Mtl.	1-3	L W	24-32-4
61	Feb. 26	at Det.	3-2	W	25-32-4
62	Feb. 27	Det.	5-4		26-32-4
63	Feb. 29	Mtl.	1-2	L	26-33-4
64	Mar. 2	at Tor.	4-3	W	27-33-4
65	Mar. 4	at Wash.	2-6	Ë	27-34-4
66	Mar. 6	NYI	0-2	L	27-35-4
67	Mar. 8	Hart.	6-4	W	28-35-4
68	Mar. 10 Mar. 12	at NYI	4-3	W	29-35-4
69	Mar. 13	Bos.	3-4	L	29-36-4
70		at Hart.	4-1	W	30-36-4
71	Mar. 15	Tor.	3-2	W	31-36-4
72	Mar. 17	at NJ	4-3		32-36-4
73	Mar. 19 Mar. 23	Cgy.	4-5*	L	32-37-4
74	Mar. 23	at Mtl.	1-4	L	32-38-4
75	Mar. 26	at Bos.	2-6	L	32-39-4
76	Mar. 27 Mar. 29	Pitt.	3-6 1-3	L	32-40-4
77 78	Mar. 31	Buff. at Phila.	4-4	L Ţ	32-41-4 32-41-5
79	Apr. 2	Phila.	4-7	L	32-42-5
80	Apr. 3	at NYR	0-3	L	32-43-5
	, φ σ	GC.4111		-	32 10 U

\*Overtime Decision \*Overtime Decision \*Overtime Decision

#### 1988-1989 **QUEBEC NORDIQUES**

GM

2 3 4

5 6 7

8 9 10

12 13

14

15 16 17

18

19

45 46 47

69

78 79

80

Oct. 6

Oct 8

Oct. 9

Oct. 12

Oct. 14

Oct. 16

Oct. 20

Oct. 22

Oct. 23

Oct. 25

Oct. 27

Oct. 29

Nov. 1

Nov. 3

Nov. 5

Nov. 8

Nov. 10

Nov. 12

Nov. 13

Nov. 15

Nov. 19

Nov. 23

Nov. 24

Nov. 26

Nov. 28

Nov. 30

Dec. 1

Dec. 3

Dec. 6

Dec. 9

Dec. 13 Dec. 15

Dec. 17

Dec. 18

Dec. 21

Dec. 23

Dec. 28

Dec. 29

Dec. 31

Jan. 4

Jan. 8 Jan. 10

Jan. 12

Jan. 14

Jan. 17

Jan. 19

Jan. 21

Jan. 23

Jan. 26

Jan. 28

Jan. 30

Feb. 2

Feb. 4

Feb. 5

Feb. 9

Feb. 11 Feb. 13

Feb. 16

Feb 18

Feb. 21

Feb. 23

Feb. 25

Feb. 28

Mar. 2

Mar. 4

Mar. 5

Mar. 7

Mar. 9

Mar. 14

Mar. 16

Mar. 18 Mar. 22

Mar. 23 Mar. 25

Mar. 29

Mar. 30

Apr. 1

Apr. 2

27-46-7, 61 points, 5th Adams Div.

at Hart.

N.I

Minn at Mtl.

Buff.

at Buff

at Phila.

at NYI

at NYR Chi.

at Bos.

at Pitt.

Winn

at Wash.

at St. L

at Chi.

Bos.

Phila

Mtl

Hart.

Edm.

at Buff.

at Det.

at Cgy. at Edm.

at Van. Wash.

at Bos.

Bos. at Mtl.

Hart.

at Cgy.

at Edm. Bos.

Wash.

Buff.

at NJ

Cgy.

Hart.

at Minn.

at Hart.

at Det.

Minn.

at Pitt. Pitt.

at Mtl.

at Van.

at I A Winn.

at Hart.

NYR

Van.

Buff. at Buff

Tor.

Mtl.

NYR

Hart. Buff.

at Chi.

at St. L

at Buff.

Bos.

at Mtl.

LA at Bos.

at Bos.

Mtl.

NYI

NJ

at Phila.

Tor. at Tor.

at Winn

Mtl.

Det

at Hart.

NYI

IΑ

**SCORE** 

5-2 3-5

4-5 5-3

2-5 3-7

2-8 4-7

2-6

3-2<sup>3</sup>

6-2

2-5 4-8 1-4

3-4 5-5

5-5 6-5

5-3 2-4

4-7

2-6 3-7 6-4

4-2 1-4

2-2 4-2

4-6

5-4 4-4 5-6

1-6

2-4 2-4

4-4

2-7 1-1

5-4 4-3

0-5

4-3

1-6

6-3 2-3 2-5 8-1

3-2

2-3 3-11

4-3

2-4 2-7 2-3

6-2 8-2

4-6

2-5 0-4 2-2

0-8

6-3 4-1

3-4\*

4-5

2-4



REC.

1-0-0

1-1-0

2-1-0 3-1-0

3-2-0 4-2-0

4-4-0

4-5-0

4-6-0

5-7-0

5-8-0

6-8-0

6-9-0

6-10-0 6-11-0

6-12-0

6-12-1

6-12-2

7-12-2

7-12-2 7-13-2 8-13-2 8-14-2

8-15-2

8-16-2 8-17-2 9-17-2

9-18-2

9-19-2

10-19-2 10-20-2

11-20-2

11-20-3

12-20-3 12-21-3

13-21-3 13-21-4 13-22-4

13-23-4

13-24-4 13-25-4 13-26-4

13-26-5

13-27-5

13-27-6

14-27-6

15-27-6

16-27-6 16-28-6 16-29-6

17-29-6

18-29-6

18-30-6

19-30-6

19-31-6

19-32-6 20-32-6

21-32-6

21-32-6 21-33-6 21-34-6 22-34-6 22-35-6 22-36-6 22-37-6 22-38-6 23-38-6 24-38-6

24-39-6

24-40-6 24-41-6 24-41-7

25-41-7

25-42-7

26-42-7 27-42-7

27-43-7 27-44-7

27-45-7

27-46-7

W/L

W

W

W

L W

W

W

W

W

W

W

W

W

W

W

W

W

W

W

W

L W

W

W

W W

W

W

Ŵ

L

Ĺ

1989-1990 **QUEBEC NORDIQUES** 



QUEBEC NORDIQUES

1990-1991

16-50-14, 46 points, 5th Adams Div.



REC.

0-0-1

0 - 1 - 1

0-2-1

1-2-1

2-2-1

3-3-3

3-4-3

3-6-3

3-7-3

3-8-3

3-10-3 3-11-3

3-12-3

3-13-3

3-14-3 3-15-3

3-16-3

3-17-3 3-17-4

3-18-4

4-18-5

5-18-5

5-18-6

6-19-6 7-19-6

7-20-6

7-21-6

8-21-6 8-21-7

8-23-7

8-24-7

9-24-7

9-26-7 9-27-7

10-27-7

10-28-7

10-28-8

10-29-8

10-30-8

10-30-9 10-31-9 10-32-9

10-33-9

11-33-9

11-34-9

11-35-9

11-35-9 12-35-9 12-36-9 12-36-10 12-37-10 12-38-11 12-39-11

12-40-11 12-41-11 12-42-11

12-42-12

12-43-12 13-43-12

13-44-12 14-44-12 14-45-12

14-46-12

14-47-12

14-48-12

14-48-13

15-48-13

15-49-13

15-49-14 15-50-14

16-50-14

12-61-7, 31 points, 5th Adams Div.

12-0	o1-7, 31 pc	Jilio, Juli P	iuaiiis Div	١.		10-3	50-14, 46	טטווונא, אנוו	Adams D	IV.
GM	DATE	OPP.	SCORE	W/L	REC.	GM	DATE	OPP.	SCORE	W/L
1	Oct. 5	at Buff.	3-4	L	0-1-0	1	Oct. 4	at Hart.	3-3	T (
2	Oct. 7	Bos.	4-1	W	1-1-0	2	Oct. 6	at Bos.	1-7	L
3	Oct. 8	Hart.	6-9	L	1-2-0	3	Oct. 7	Bos.	2-5	L
4	Oct. 12	at Phila.	2-4	L	1-3-0	4	Oct. 10	at Tor.	8-5	W
5	Oct. 14	at Minn.	2-3	L	1-4-0	5	Oct. 12	at Buff.	4-2	W :
6	Oct. 17	Cgy.	8-8	T.	1-4-1	6	Oct. 13	Buff.	4-4	Ţ :
7	Oct. 19	at Chi.	5-3	W	2-4-1	7	Oct. 16	Hart.	1-1	T :
8 9	Oct. 21 Oct. 25	Minn. at Hart.	7-2 0-2	W L	3-4-1 3-5-1	8 9	Oct. 18 Oct. 20	at Phila. Det.	4-5 5-3	L :
10	Oct. 26	at Bos.	2-4	Ĺ	3-6-1	10	Oct. 21	Van.	2-3	L ;
11	Oct. 28	Edm.	3-6	Ĺ	3-7-1	11	Oct. 25	at Pitt.	3-6	Ĺ :
12	Oct. 31	Chi.	3-5	Ĺ	3-8-1	12	Oct. 27	NYR	1-4	Ĺ :
13	Nov. 2	at NYR	1-6	Ĺ	3-9-1	13	Oct. 29	at NYR	0-5	L :
14	Nov. 4	St. L	2-5	L	3-10-1	14	Nov. 1	at Chi.	2-6	L ;
15	Nov. 5	Wash.	0-3	Ļ	3-11-1	15	Nov. 3	Minn.	0-2	L ;
16	Nov. 8	at NJ	3-6	L	3-12-1	16	Nov. 6	Wash.	1-4	L ;
17 18	Nov. 9 Nov. 11	at NYI Van.	7-5 3-2	W W	4-12-1 5-12-1	17 18	Nov. 8 Nov. 10	at Minn. Phila.	2-3 2-5	L ;
19	Nov. 14	Winn.	3-5	Ľ	5-13-1	19	Nov. 10	at Mtl.	4-5*	į ;
20	Nov. 16	at Pitt.	2-8	Ĺ	5-14-1	20	Nov. 13	at St. L	2-4	į į
21	Nov. 18	Det.	1-8	Ĺ	5-15-1	21	Nov. 15	at Bos.	0-6	Ī :
22	Nov. 21	Cgy.	4-4	T	5-15-2	22	Nov. 17	Chi.	2-7	L ;
23	Nov. 22	at Hart.	4-2	W	6-15-2	23	Nov. 19	Mtl.	2-5	L :
24	Nov. 25	Buff.	2-3	Ļ	6-16-2	24	Nov. 21	at Hart.	4-4	
25	Nov. 26	at NYR	1-3	L	6-17-2	25	Nov. 24	Winn.	4-11	L T
26 27	Nov. 29 Nov. 30	at Mtl. Mtl.	2-5 2-6	L L	6-18-2 6-19-2	26 27	Nov. 25 Nov. 28	LA at Hart.	4-4 4-3	W
28	Dec. 2	Pitt.	4-7	Ĺ	6-20-2	28	Dec. 1	Buff.	4-2	W
29	Dec. 5	Bos.	3-3	Ť	6-20-3	29	Dec. 2	Cgy.	5-5	Ť
30	Dec. 9	Phila.	6-6	Ť	6-20-4	30	Dec. 5	at Edm.	2-3	Ĺ
31	Dec. 10	LA	4-8	L	6-21-4	31	Dec. 7	at Cgy.	5-3	W
32	Dec. 13	at Edm.	1-5	L	6-22-4	32	Dec. 10	at Van.	3-2*	W
33	Dec. 14	at Cgy.	2-8	Ļ	6-23-4	33	Dec. 13	at Det.	2-5	Ļ j
34	Dec. 17	at Van.	2-2	T	6-23-5	34	Dec. 15	NYI	2-7	L
35 36	Dec. 21	at LA	1-6 5-6	L L	6-24-5 6-25-5	35 36	Dec. 18	Mtl. at Mtl.	6-4 1-1	W T
37	Dec. 23 Dec. 26	Buff. Hart.	3-3	Ť	6-25-6	37	Dec. 19 Dec. 22	NJ	1-4	Ė
38	Dec. 30	NYI	6-3	w	7-25-6	38	Dec. 23	at Buff.	3-10	Ĺ :
39	Jan. 3	at Tor.	4-5	Ë	7-26-6	39	Dec. 26	Hart.	1-4	Ī.
40	Jan. 4	at Det.	1-4	L	7-27-6	40	Dec. 29	Wash.	4-3	W s
41	Jan. 6	at NYI	2-5 5-2	L	7-28-6	41	Dec. 31	at NYI	3-6	L !
42	Jan. 9	Mtl.	5-2	W	8-28-6	42	Jan. 3	at St. L	7-8	L S
43	Jan. 11 Jan. 13	at Bos.	1-3 4-5	L	8-29-6	43 44	Jan. 5	at Mtl.	0-3 4-2	L !
44 45	Jan. 16	NJ at Winn.	8-6	L W	8-30-6 9-30-6	45	Jan. 8 Jan. 10	Bos. at Bos.	3-5	
46	Jan. 18	at Minn.	4-7	Ľ	9-31-6	46	Jan. 12	St. L	4-4	L T
47	Jan. 23	Bos.	2-9	Ĺ	9-32-6	47	Jan. 13	NYI	3-4	Ĺ
48	Jan. 24	at Mtl.	3-7	L	9-33-6	48	Jan. 17	at Phila.	1-5	L L T
49	Jan. 27	Det.	6-8	L	9-34-6	49	Jan. 22	Tor.	4-4	
50	Jan. 30	Buff.	2-5	Ļ	9-35-6	50	Jan. 24	at NJ	1-6	Ļ :
51 52	Jan. 31 Feb. 3	at Buff. Hart.	3-6 1-5	L L	9-36-6 9-37-6	51 52	Jan. 26 Jan. 29	Pitt. Winn.	5-6 2-5	L :
53	Feb. 4	Bos.	2-3	Ĺ	9-38-6	53	Jan. 31	at Buff.	4-1	W
54	Feb. 6	at Wash.	2-12	Ĺ	9-39-6	54	Feb. 2	Minn.	4-6	Ľ.
55	Feb. 8	at Bos.	1-5	L	9-40-6	55	Feb. 7	Mtl.	1-5	L
56	Feb. 10	at Mtl.	2-7	L	9-41-6	56	Feb. 9	NJ	3-1	W
57	Feb. 13	Van.	5-3	W	10-41-6	57	Feb. 10	Bos.	4-7	Ē.
58	Feb. 15	at St. L	2-9	L	10-42-6	58	Feb. 12	Buff.	4-4 1-2*	T
59 60	Feb. 17 Feb. 21	at LA at Hart.	1-7 2-3	L	10-43-6 10-44-6	59 60	Feb. 14 Feb. 17	at Chi.		L
		at Hait. Mtl	2-3 5-6	Ĺ	10-44-6	61	Feb. 18	at Winn. at Van.	3-3	Ť.
62	Feb. 22 Feb. 24	St. L	1-6	Ĺ	10-46-6	62	Feb. 20	at LA	1-6	Ĺ
63	Feb. 26	Pitt.	3-2	W	11-46-6	63	Feb. 23	at Cgy.	8-10	Ĺ.
64	Feb. 28	at Tor.	4-5	L	11-47-6	64	Feb. 24	at Eďm.	3-6	L
65	Mar. 3	Buff.	3-3	Ţ	11-47-7	65	Feb. 28	Buff.	1-5	L T
66	Mar. 4	at Buff.	3-5	Ļ	11-48-7	66	Mar. 2	Hart.	3-3	
67	Mar. 7	at Winn.	3-6	L	11-49-7	67	Mar. 5	at Det.	3-6	L W
68 69	Mar. 9 Mar. 10	at Wash. at NJ	3-4 3-9	L L	11-50-7 11-51-7	68 69	Mar. 7 Mar. 9	NYR LA	4-2 0-3	L .
70	Mar. 13	Edm.	1-4	Ĺ	11-52-7	70	Mar. 10	at Hart.	2-1	W
71	Mar. 15	Chi.	3-6	Ĺ	11-53-7	71	Mar. 12	Tor.	3-4	Ľ
72	Mar. 17	Phila.	6-3	W	12-53-7	72	Mar. 14	at Wash.	3-5	L
73	Mar. 18	at Mtl.	3-8	L	12-54-7	73	Mar. 16	at Pitt.	3-6	L
74	Mar. 21	at Hart.	1-4	L	12-55-7	74	Mar. 19	Edm.	6-7*	Ļ :
75 76	Mar. 22	at Bos.	3-7	L	12-56-7	75 76	Mar. 21	at Bos.	3-3	T :
76 77	Mar. 24 Mar. 27	Tor. NYR	3-4* 4-7	L L	12-57-7 12-58-7	76 77	Mar. 23 Mar. 26	Hart. Bos.	7-3 4-7	W L
78	Mar. 29	Mtl.	2-5	Ĺ	12-56-7	78	Mar. 28	at Buff.	4-7	Ť.
79	Mar. 31	Hart.	2-3	Ĺ	12-60-7	79	Mar. 30	at Mtl.	3-4	Ė
80	Apr. 1	at Buff.	2-5	L	12-61-7	80	Mar. 31	Mtl.	4-1	W

\*Overtime Decision

\*Overtime Decision

\*Overtime Decision

#### 1991-1992 **QUEBEC NORDIQUES**



20-48-12, 52 points, 5th Adams Div.

20		points, ou			
GM	DATE	OPP.	SCORE	W/L	REC.
1	Oct. 5	Hart.	4-2	W	1-0-0
2	Oct. 8	at NJ	5-6	Ļ	1-1-0
3 4	Oct. 10 Oct. 12	at Minn. Buff.	2-3 4-5	L L	1-2-0 1-3-0
5	Oct. 12	NYI	4-5 1-1	Ť	1-3-0
6	Oct. 17	at Phila.	3-5	Ĺ	1-4-1
7	Oct. 19	Det.	1-6	Ĺ	1-5-1
8	Oct. 23	at Mtl.	2-3*	Ē	1-6-1
9	Oct. 24	Mtl.	0-5	L	1-7-1
10	Oct. 26	NYR	3-5	L.	1-8-1
11	Oct. 29	Winn.	7-2	W	2-8-1
12 13	Oct. 31 Nov. 2	at NYR SJ	4-5 6-3	L W	2-9-1 3-9-1
14	Nov. 7	at Chi.	2-4	Ľ	3-10-1
15	Nov. 10	Wash.	3-10	Ĺ	3-11-1
16	Nov. 12	at Hart.	4-5	Ē	3-12-1
17	Nov. 14	at Bos.	2-5	L	3-13-1
18	Nov. 16	Edm.	2-6	Ļ	3-14-1
19	Nov. 18	Pitt.	3-7	L	3-15-1
20 21	Nov. 21 Nov. 23	Mtl. at Mtl.	5-2 3-5	W	4-15-1 4-16-1
22	Nov. 25	Hart.	5-3 5-2	L W	5-16-1
23	Nov. 27	at Buff.	4-4	Ť	5-16-2
24	Nov. 28	at St. L	2-5	Ĺ	5-17-2
25	Nov. 30	Buff.	4-3	W	6-17-2
26	Dec. 3	Van.	3-0	W	7-17-2
27	Dec. 5	at Bos.	2-2	T	7-17-3
28 29	Dec. 7 Dec. 10	LA Bos.	7-5 5-2	W W	8-17-3 9-17-3
30	Dec. 10 Dec. 12	at Det.	1-4	L	9-17-3
31	Dec. 12	St. L	2-4	Ĺ	9-19-3
32	Dec. 17	at Wash.	1-3		9-20-3
33	Dec. 19	at Cgy.	5-5	L T	9-20-4
34	Dec. 21	at SJ	1-4	L	9-21-4
35	Dec. 22	at Van.	6-6	Ţ	9-21-5
36 37	Dec. 26	Mtl. Hart.	1-4 4-1	L W	9-22-5 10-22-5
38	Dec. 28 Dec. 30	Tor.	5-2	W	11-22-5
39	Jan. 2	at Hart.	1-4	Ľ	11-23-5
40	Jan. 4	at NYI	2-5	Ē	11-24-5
41	Jan. 8	at Buff.	2-4	L	11-25-5
42	Jan. 9	at Bos.	4-5	Ļ	11-26-5
43	Jan. 11	NYR	2-7	Ļ	11-27-5
44 45	Jan. 14 Jan. 21	Cgy. Van.	3-5 3-5	L L	11-28-5 11-29-5
46	Jan. 23	at Chi.	2-4	Ĺ	11-29-5
47	Jan. 25	Winn.	2-1	W	12-30-5
48	Jan. 28	Bos.	2-4	Ĺ	12-31-5
49	Jan. 29	at Tor.	2-5	L	12-31-5 12-32-5
50	Jan. 31	at Winn.	4-4	Ţ	12-32-6
51	Feb. 2	at Edm.	2-8	Ļ	12-33-6
52 53	Feb. 5 Feb. 8	at Cgy. Phila.	3-5 0-3	L L	12-34-6
54	Feb. 9	NJ	1-2	Ĺ	12-35-6 12-36-6
55	Feb. 11	Wash.	3-4	Ĺ	12-37-6
56	Feb. 13	at Phila.	2-3	Ĺ	12-38-6
57	Feb. 15	at Mtl.	4-4	T	12-38-7
58	Feb. 18	Minn.	4-0	W	13-38-7 13-38-8
59	Feb. 20	at Pitt.	4-4	Ţ	13-38-8
60	Feb. 22	at Hart.	0-4	Ļ	13-39-8 13-39-9
61 62	Feb. 23 Feb. 26	at Mtl. at SJ	3-3 4-7	T L	13-39-9
63	Feb. 27	at LA	2-4	i i	13-41-9
64	Mar. 3	Buff.	4-4	L T	13-41-10
65	Mar. 5	at Hart.	10-4	W	14-41-10
66	Mar. 7	Det.	4-4	T	14-41-11
67	Mar. 9	Hart.	2-0	W	15-41-11
68	Mar. 11	Mtl.	5-4	W	16-41-11
69 70	Mar. 14 Mar. 15	Bos. at Buff.	4-5* 4-6	L L	16-42-11 16-43-11
71	Mar. 17	at Tor.	3-4*	Ĺ	16-44-11
72	Mar. 19	at Pitt.	3-6	L	16-45-11
73	Mar. 21	Minn.	4-2	W	17-45-11
74	Mar. 24	NYI	5-2	W	18-45-11
75	Mar. 26	Chi.	4-5*	Ļ	18-46-11
76 77	Mar. 28	at NJ	2-5	L	18-47-11
77 78	Mar. 31 Apr. 12	Bos. at Bos.	4-5* 1-1	L T	18-48-11 18-48-12
79	Apr. 12 Apr. 14	Buff.	7-3	w	19-48-12
80	Apr. 15	at Buff.	4-3	W	20-48-12

\*Overtime Decision

**QUEBEC NORDIQUES** 



47-27-10, 104 points, 2nd Adams Div.							
47-	27-10, 10	14 points, 2					
GM	DATE	OPP.	SCORE	W/L	REC.		
1	Oct. 8 Oct. 10	at Buff. Ott.	5-4 9-2	W	1-0-0 2-0-0		
2	Oct. 13	Phila.	6-3	W	3-0-0		
4 5	Oct. 15 Oct. 17	at Det. St. L	4-2 5-6	W L	4-0-0 4-1-0		
6	Oct. 21	at St. L	5-5	Ť	4-1-1		
7 8	Oct. 22 Oct. 24	at Minn. at TB	2-5 2-3	L L	4-2-1 4-3-1		
9	Oct. 27	TB	4-3	W	5-3-1		
10 11	Oct. 29 Oct. 31	at NYR Winn.	6-3 3-2	W	6-3-1 7-3-1		
12	Nov. 3	at Hart.	3-3	Τ	7-3-2		
13 14	Nov. 5 Nov. 7	at Bos. Chi.	4-6 4-7	L L	7-4-2 7-5-2		
15	Nov. 8	Cgy.	5-5	T	7-5-3		
16 17	Nov. 11 Nov. 12	at Ott. at Pitt.	7-3 4-4	W T	8-5-3 8-5-4		
18	Nov. 14	NYR	6-3	W	9-5-4		
19 20	Nov. 17 Nov. 19	at Tor. Mtl.	3-1 4-3	W	10-5-4 11-5-4		
21	Nov. 21	Hart.	8-2	W	12-5-4		
22 23	Nov. 22 Nov. 25	Wash. at Buff.	4-6 1-1	Ľ T	12-6-4 12-6-5		
24	Nov. 26	at Tor.	5-4*	W	13-6-5		
25 26	Nov. 28 Nov. 30	NJ Bos.	3-6 3-4	L L	13-7-5 13-8-5		
27	Dec. 3	at Phila.	2-3*	Ĺ	13-9-5		
28 29	Dec. 5 Dec. 7	Minn. Buff.	4-7 4-3	L W	13-10-5 14-10-5		
30	Dec. 10	at LA	5-4	W	15-10-5		
31 32	Dec. 12 Dec. 13	at SJ at Van.	8-7* 3-3	W T	16-10-5 16-10-6		
33	Dec. 16	at Mtl.	5-1	W	17-10-6		
34 35	Dec. 17 Dec. 20	Mtl. NYI	3-8 5-3	L W	17-11-6 18-11-6		
36	Dec. 21	at Pitt.	4-7	L	18-12-6		
37 38	Dec. 26 Dec. 27	Ott. at Ott.	4-2 6-1	W	19-12-6 20-12-6		
39	Dec. 29	NJ	4-1	W	21-12-6		
40 41	Dec. 31 Jan. 2	at Hart. Det.	6-2 2-6	W L	22-12-6 22-13-6		
42	Jan. 5	at NYI	2-1	W	23-13-6		
43 44	Jan. 7 Jan. 9	at Bos. at Hart.	3-2* 2-4	W L	24-13-6 24-14-6		
45	Jan. 14	Mtl	3-5	L	24-15-6		
46 47	Jan. 16 Jan. 19	SJ at Ott.	4-1 5-2	W	25-15-6 26-15-6		
48	Jan. 22	at Buff.	2-6	L	26-16-6		
49 50	Jan. 23 Jan. 26	Buff. Bos.	4-3 4-4	W T	27-16-6 27-16-7		
51	Jan. 28	at Phila.	6-3	W	28-16-7		
52 53	Jan. 29 Feb. 2	at Wash. LA	3-3 3-2	T W	28-16-8 29-16-8		
54	Feb. 3	Bos.	1-4	L	29-17-8		
55 56	Feb. 9 Feb. 12	Van. at Cgy	1-5 4-4	L T	29-18-8 29-18-9		
57	Feb. 14	at Edm.	3-2*	W	30-18-9		
58 59	Feb. 17 Feb. 20	Ott. at TB	6-4 5-2	W	31-18-9 32-18-9		
60	Feb. 21	at NJ	5-2	W	33-18-9		
61 62	Feb. 23 Feb. 25	Edm. NYI	6-3 6-4	W	34-18-9 35-18-9		
63	Feb. 27	Hart.	3-5	L	35-19-9		
64 65	Feb. 28 Mar. 2	at Ott. at Winn.	4-6 7-4	L W	35-20-9 36-20-9		
66	Mar. 4	at Chi.	3-3	T	36-20-10		
67 68	Mar. 6 Mar. 8	NYR Hart.	10-2 2-4	W L	37-20-10 37-21-10		
69	Mar. 10	Buff.	4-7	L	37-22-10		
70 71	Mar. 13 Mar. 15	at Mtl Tor.	5-2 4-2	W	38-22-10 39-22-10		
72	Mar. 18	Mtl	2-5	L	39-23-10		
73 74	Mar. 20 Mar. 23	at NJ at Wash.	5-1 1-5	W L	40-23-10 40-24-10		
75	Mar. 27	Phila.	8-3	W	41-24-10		
76 77	Mar. 28 Mar. 31	at NYR at Mtl	3-2 6-2	W	42-24-10 43-24-10		
78	Apr. 1	at Ott.	4-2	W	44-24-10		
79 80	Apr. 3 Apr. 6	Pitt. Bos.	3-5 1-7	L L	44-25-10 44-26-10		
81	Apr. 8	at Bos.	2-6	L	44-27-10		
82 83	Apr. 10 Apr. 11	Hart. at Buff.	6-3 3-1	W	45-27-10 46-27-10		
84	Apr. 13	Ott.	6-2	W	47-27-10		
^Uve	rtime Decisio	n			2021-22 (		

#### 1993-1994 **QUEBEC NORDIQUES**



34-42-8, 76 points, 5th Northeast Div.

34-42-8, 76 points, 5th Northeast Div.	
GM DATE OPP. SCORE W/L	REC.
1 Oct. 6 at Ott. 5-5 T	0-0-1
2 Oct. 9 at Bos. 3-7 L 3 Oct. 10 Pitt. 7-4 W	0-1-1 1-1-1
4 Oct. 13 at NYR 4-6 L	1-2-1
5 Oct. 16 at Mtl. 5-2 W 6 Oct. 18 Mtl. 2-4 L	2-2-1 2-3-1
7 Oct. 20 at Hart. 5-2 W	3-3-1
8 Oct. 21 at Chi. 2-3 L 9 Oct. 23 Dall. 3-2 W	3-4-1 4-4-1
10 Oct. 26 Phila. 2-4 L	4-5-1
11 Oct. 28 at Pitt. 7-3 W	5-5-1
12 Oct. 30 Det. 3-5 L 13 Nov. 2 TB 8-2 W	5-6-1 6-6-1
14 Nov. 4 at Phila. 1-4 L	6-7-1
15 Nov. 6 NYR 2-4 L 16 Nov. 7 Fla. 1-3 L	6-8-1 6-9-1
17 Nov. 9 at Wash. 1-2 L	6-10-1
18 Nov. 14 at TB 3-4 L 19 Nov. 19 at Fla. 5-2 W	6-11-1 7-11-1
20 Nov. 20 Winn. 5-5 T	7-11-2
21 Nov. 23 NJ 1-1 T 22 Nov. 25 LA 8-6 W	7-11-3 8-11-3
23 Nov 27 Buff 2-2 T	8-11-4
24 Nov. 30 Bos. 2-5 L	8-12-4
25 Dec. 3 at NYI 3-2 W 26 Dec. 4 Van. 3-1 W	9-12-4 10-12-4
27 Dec. 7 Cgy. 4-4 T	10-12-5
28 Dec. 9 at NJ 3-2 W 29 Dec. 11 Ott. 5-2 W	11-12-5 12-12-5
30 Dec. 13 Wash. 5-3 W	13-12-5
31 Dec. 16 at Phila. 2-3 L 32 Dec. 18 NJ 2-6 L	13-13-5 13-14-5
33 Dec. 19 SJ 7-5 W	14-14-5
34 Dec. 21 at Ott. 1-2 L	14-15-5 14-16-5
35 Dec. 23 at Winn. 2-5 L 36 Dec. 28 TB 1-4 L	14-16-5 14-17-5
37 Dec. 29 NYI 5-3 W	15-17-5
38 Dec. 31 at Pitt. 5-4 W 39 Jan. 2 at Dall. 6-4 W	16-17-5 17-17-5
40 Jan. 4 at LA 1-5 L	17-18-5
41 Jan. 5 Mtl. 0-4 L 42 Jan. 7 at Edm. 4-6 L	17-19-5 17-20-5
43 Jan. 11 at Cgy 0-1 L	17-21-5
44 Jan. 12 at Van. 3-4 L 45 Jan. 15 Wash. 0-4 L	17-22-5 17-23-5
46 Jan. 18 Pitt. 6-3 W	18-23-5
47 Jan. 25 Phila. 6-4 W 48 Jan. 27 at Pitt. 0-3 L	19-23-5 19-24-5
48 Jan. 27 at Pitt. 0-3 L 49 Jan. 29 at Hart. 3-2 W	20-24-5
50 Jan. 31 at Bos. 3-4 L	20-25-5
51 Feb. 1 Hart. 1-2 L 52 Feb. 3 at St. L 4-3 W	20-26-5 21-26-5
53 Feb. 5 NYI 2-3 L	21-27-5
54 Feb. 8 Bos. 1-6 L 55 Feb. 12 at Mtl. 2-5 L	21-28-5 21-29-5
56 Feb. 14 NYR 2-4 L	21-30-5
57 Feb. 17 at SJ 8-2 W 58 Feb. 18 at Ana. 1-0 W	22-30-5 23-30-5
59 Feb. 21 at Buff. 1-2 L	23-31-5
60 Feb. 24 St. L 6-0 W 61 Feb. 26 Ana. 3-6 L	24-31-5 24-32-5
61 Feb. 26 Ana. 3-6 L 62 Feb. 27 at NYI 2-5 L	24-32-3
63 Mar. 2 at NYR 2-5 L	24-33-5 24-34-5
64 Mar. 5 Tor. 4-1 W 65 Mar. 7 at NJ 2-2 T	25-34-5 25-34-6
66 Mar. 8 Ott. 5-2 W	26-34-6
67 Mar. 10 Mtl. 4-4 T 68 Mar. 12 at Wash. 4-3 W	26-34-7 27-34-7
69 Mar. 14 Chi. 5-1 W	28-34-7
70 Mar. 17 Hart. 4-1 W 71 Mar. 19 at Mtl. 2-5 L	29-34-7 29-35-7
	29-36-7
73 Mar. 22 Bos. 5-3 W	30-36-7
75 Mar. 27 at NJ 2-5 L	30-37-7 30-38-7
76 Mar. 30 at Ott. 4-6 L	30-39-7
77 Mar. 31 at Det. 4-2 W 78 Apr. 2 Buff. 2-6 L	31-39-7 31-40-7
79 Apr. 4 Buff. 6-4 W	32-40-7
80 Apr. 5 Fla. 3-3 T 81 Apr. 7 Hart. 5-2 W	32-40-8 33-40-8
82 Apr. 10 at Buff. 1-4 L	33-41-8
83 Apr. 12 at Fla. 5-2 W 84 Apr. 14 at TB 2-5 L	34-41-8 34-42-8
*Overtime Decision	U+-4Z-0

#### 1994-1995 QUEBEC NORDIQUES



30-13-5, 65 points, 1st Northeast Div.

GM	DATE	OPP.	SCORE	W/L	REC.
GM 1 2 3 4 5 6 7 8 9 10 11 12 13 14	DATE Jan. 21 Jan. 24 Jan. 27 Jan. 28 Jan. 31 Feb. 2 Feb. 4 Feb. 5 Feb. 8 Feb. 9 Feb. 11 Feb. 14 Feb. 16 Feb. 16 Feb. 18	OPP. at Phila. Wash. at Buff. NYR Phila. at NJ NJ Hart. at Hart. at Bos. Ott. at NYI at Phila. at Wash.	SCORE 3-1 7-3 2-0 5-2 4-5 2-0 3-1 3-2 4-3 5-2 3-2 4-2 2-4	<b>W/L</b> W W W W W U W W W W W W W W W W W W W	REC. 1-0-0 2-0-0 3-0-0 4-0-0 5-0-0 5-1-0 6-1-0 8-1-0 9-1-0 10-1-0 11-1-0 12-1-0 12-2-0
15 16 17 18 19 20 21 22 23 24 25 26 27 28 29 30 31 32 33 34 35 36 37 38 39 40 41 42	Feb. 19 Feb. 21 Feb. 23 Feb. 25 Feb. 27 Mar. 1 Mar. 6 Mar. 7 Mar. 16 Mar. 16 Mar. 18 Mar. 20 Mar. 22 Mar. 25 Mar. 25 Mar. 28 Mar. 30 Mar. 30 Mar. 31 Apr. 2 Apr. 5 Apr. 6 Apr. 12 Apr. 14 Apr. 16 Apr. 18	at Fla. at Pitt. Phila. Bos. Pitt. TB Buff. NJ at Pitt. at Hart. NYI Pitt. at Mtl. Fla. Bos. NYR at Ott. at Buff. at NYR at Wash. Ott. at Mtl. Mtl. At Mtl. Bos. Buff. at Ott. at Mtl. At Hos. Buff. At NYR	-4-1 4-5 6-1-1 5-7 8-2 1-1 6-3 4-5 6-1 1-2 3-2 5-4 4-5 6-2 2-1 3-5 4-5 5-4 4-5 5-2 2-1 5-4 5-4 5-4 5-4 5-4 5-4 5-4 5-4 5-4 5-4	W L T T L W T W W L W W W L W L W L W L	13-2-0 13-3-1 13-3-2 13-4-2 14-4-3 15-4-3 16-4-3 17-5-3 18-5-3 18-6-3 20-6-3 21-6-3 22-6-3 22-7-3 23-7-3 24-9-3 25-9-3 24-9-4 28-9-4 28-10-4
43 44 45 46 47 48	Apr. 20 Apr. 22 Apr. 26 Apr. 29 Apr. 30 May 3	at TB at Fla. Mtl. TB at NJ Hart.	2-5 2-4 1-1 4-1 2-4 4-1	L T W L W	28-11-4 28-12-4 28-12-5 29-12-5 29-13-5 30-13-5

<sup>\*</sup>Overtime Decision

#### 1995-1996 COLORADO AVALANCHE



47-25-10, 104 points, 1st Pacific Div.

47-	25-10, 10	4 points, 1	points, 1st Pacific Div.				
GM	DATE	OPP.	SCORE	W/L	REC.		
1	Oct. 6 Oct. 7	Det. at LA	3-2 2-4	W L	1-0-0 1-1-0		
2	Oct. 9	Pitt.	6-6	T	1-1-1		
4 5	Oct. 11 Oct. 13	Bos. at Wash.	3-1 1-3	W L	2-1-1 2-2-1		
6	Oct. 14	at St. L	1-4	L	2-3-1		
7 8	Oct. 18 Oct. 23	Wash. Ana.	4-2 3-1	W	3-3-1 4-3-1		
9	Oct. 25	at Cgy.	3-2	W	5-3-1		
10 11	Oct. 27 Oct. 30	Buff. at Dall.	5-4 6-1	W	6-3-1 7-3-1		
12	Nov. 1	Cgy.	6-1	W	8-3-1		
13 14	Nov. 3 Nov. 5	at Winn. at Chi.	5-2 7-3	W	9-3-1 10-3-1		
15 16	Nov. 9 Nov. 11	Dall. at Van.	1-1 8-4	T W	10-3-2 11-3-2		
17	Nov. 15	at Ana.	3-7	L	11-4-2		
18 19	Nov. 17 Nov. 18	at Cgy. Cgy.	5-3 5-2	W	12-4-2 13-4-2		
20 21	Nov. 20	at Edm.	3-3	T W	13-4-3		
22	Nov. 22 Nov. 25	Chi. at Mtl	6-2 2-2	T	14-4-3 14-4-4		
23 24	Nov. 28 Nov. 29	at NYI at NJ	7-3 3-4*	W L	15-4-4 15-5-4		
25	Dec. 1	at NYR	3-5	L	15-6-4		
26 27	Dec. 3 Dec. 5	Dal. SJ	6-7 12-2	L W	15-7-4 16-7-4		
28	Dec. 7	Edm.	3-5	L	16-8-4		
29 30	Dec. 9 Dec. 11	at Ott. at Tor.	7-3 5-1	W	17-8-4 18-8-4		
31	Dec. 13	at Buff.	3-4	L	18-9-4		
32 33	Dec. 15 Dec. 18	at Hart. Van.	2-4 2-4	L L	18-10-4 18-11-4		
34 35	Dec. 20 Dec. 22	at Edm. St. L	4-1 2-1	W	19-11-4 20-11-4		
36	Dec. 23	at LA	2-2	T	20-11-5		
37 38	Dec. 26 Dec. 29	at SJ Tor.	5-1 3-2	W	21-11-5 22-11-5		
39	Jan. 3	NJ	0-1	L	22-12-5		
40 41	Jan. 4 Jan. 6	Phila. at Tor.	2-2 2-5	T L	22-12-6 22-13-6		
42 43	Jan. 9	at Bos.	3-0 4-4	W T	23-13-6		
44	Jan. 10 Jan. 14	Fla. Cgy.	4-4	T	23-13-7 23-13-8		
45 46	Jan. 16 Jan. 17	at Pitt. at Det.	5-2 2-3	W L	24-13-8 24-14-8		
47	Jan. 22	NYI	4-3	W	25-14-8		
48 49	Jan. 25 Jan. 27	Van. at SJ	2-2 4-3*	T W	25-14-9 26-14-9		
50	Jan. 31	at Ana.	1-2	L	26-15-9		
51 52	Feb. 1 Feb. 3	Winn. NYR	6-4 7-1	W	27-15-9 28-15-9		
53 54	Feb. 5	Mtl.	4-2 4-4	W T	29-15-9		
55	Feb. 7 Feb. 9	TB Hart.	4-4 2-3*	Ĺ	29-15-10 29-16-10		
56 57	Feb. 11 Feb. 15	at Phila. at TB	5-3 2-4	W L	30-16-10 30-17-10		
58	Feb. 16	at Fla.	5-4*	W	31-17-10		
59 60	Feb. 19 Feb. 23	Edm. LA	7-5 6-2	W	32-17-10 33-17-10		
61	Feb. 25	Ott.	4-2	W	34-17-10		
62 63	Feb. 26 Feb. 29	Ana. at Chi.	3-2 3-4	W L	35-17-10 35-18-10		
64 65	Mar. 1 Mar. 3	Chi.	5-3 4-0	W	36-18-10 37-18-10		
66	Mar. 5	Tor. SJ	3-5	L	37-19-10		
67 68	Mar. 8 Mar. 9	Det. at Van.	2-4 7-5	L W	37-20-10 38-20-10		
69	Mar. 13	at Ana.	0-4	L	38-21-10		
70 71	Mar. 17 Mar. 19	Edm. at Van.	8-1 4-3	W	39-21-10 40-21-10		
72	Mar. 20	at LA	5-2	W	41-21-10		
73 74	Mar. 22 Mar. 24	at Det. at Winn.	0-7 5-2	L W	41-22-10 42-22-10		
75 76	Mar. 27 Mar. 28	Winn. at SJ	1-3 8-3	L W	42-23-10 43-23-10		
77	Apr. 3	St. L	3-6	L	43-24-10		
78 79	Apr. 6 Apr. 7	SJ at Dal.	5-1 4-1	W	44-24-10 45-24-10		
80	Apr. 10	Ana.	7-3	W	46-24-10		
81 82	Apr. 11 Apr. 14	at St. L LA	3-2 4-5*	W L	47-24-10 47-25-10		
	•						

#### 1996-1997 COLORADO AVALANCHE



49-24-9, 107 points, 1st Pacific Div.

49-	24-9, 107	pomis,	ist Pacific L	IIV.	
GM	DATE	OPP.	SCORE	W/L	REC.
1	Oct. 4	at St. L	2-4	Ļ	0-1-0
2	Oct. 5 Oct. 8	at Dal. SJ	1-4 6-0	L W	0-2-0 1-2-0
4	Oct. 10	Ana.	6-6	Τ	1-2-1
5	Oct. 11	at Chi.	2-0	W	2-2-1
6 7	Oct. 15 Oct. 17	Edm. Fla.	7-2 1-2	W L	3-2-1 3-3-1
8	Oct. 19	Van.	9-2	W	4-3-1
9	Oct. 22	at Cgy.	1-5	L	4-4-1
10 11	Oct. 23 Oct. 26	at Van. at Edm.	4-1 4-2	W	5-4-1 6-4-1
12	Oct. 28	Wash.	1-0	W	7-4-1
13	Oct. 30	St. L	6-3	W	8-4-1
14 15	Nov. 2 Nov. 3	Buff. at Ana.	0-0 1-1	T T	8-4-2 8-4-3
16	Nov. 6	at SJ	4-1	W	9-4-3
17 18	Nov. 8 Nov. 9	at Phx. Mtl.	4-1 5-2	W	10-4-3 11-4-3
19	Nov. 11	at NYI	6-2	W	12-4-3
20	Nov. 13	at Det.	4-1	W	13-4-3
21 22	Nov. 14 Nov. 16	at Buff. Hart.	4-5 4-4	L T	13-5-3 13-5-4
23	Nov. 20	Phx.	6-0	W	14-5-4
24	Nov. 22	NYI	3-2 2-5	W	15-5-4
25 26	Nov. 27 Nov. 30	NYR NJ	2-5 2-1	L W	15-6-4 16-6-4
27	Dec. 4	Edm.	2-0	W	17-6-4
28 29	Dec. 6 Dec. 7	St. L at LA	3-4 2-4	Ĺ	17-7-4 17-8-4
30	Dec. 11	at Van.	6-1	W	18-8-4
31 32	Dec. 14	at Cgy.	1-4	L	18-9-4
32 33	Dec. 17 Dec. 18	Det. at Edm.	4-3 4-4	W T	19-9-4 19-9-5
34	Dec. 21	Tor.	2-6	Ĺ	19-10-5
35	Dec. 23	Cgy.	4-3	W	20-10-5
36 37	Dec. 28 Dec. 29	at LA Dal.	5-2 3-2	W	21-10-5 22-10-5
38	Dec. 31	at Chi.	4-1	W	23-10-5
39 40	Jan. 2 Jan. 4	Cgy. Phila.	3-2 4-4	W T	24-10-5 24-10-6
41	Jan. 6	at NYR	2-2	†	24-10-0
42	Jan. 8	at NJ	1-1	Τ	24-10-8
43 44	Jan. 9 Jan. 11	at Ott. at Tor.	2-0 3-2	W	25-10-8 26-10-8
45	Jan. 15	TB	4-2	W	27-10-8
46	Jan. 20	at Fla.	4-2	W	28-10-8
47 48	Jan. 21 Jan. 23	at TB at Pitt.	2-3* 4-3*	L W	28-11-8 29-11-8
49	Jan. 25	at Bos.	1-4	L	29-12-8
50	Jan. 27	at Tor.	5-2	W	30-12-8
51 52	Jan. 29 Feb. 1	LA at SJ	6-3 1-2	L	31-12-8 31-13-8
53	Feb. 2	at Ana.	5-2	W	32-13-8
54 55	Feb. 8 Feb. 11	Chi. LA	2-4 3-1	Ľ W	32-14-8 33-14-8
56	Feb. 13	at Phx.	3-2	W	34-14-8
57	Feb. 15	at St. L	5-2	W	35-14-8
58 59	Feb. 18 Feb. 21	Bos. at Edm.	3-2* 4-3*	W	36-14-8 37-14-8
60	Feb. 23	Ott.	4-3	W	38-14-8
61 62	Feb. 25 Feb. 27	at LA	1-3 2-6	L	38-15-8 38-16-8
63	Mar. 1	Dal. Chi.	2-1	L W	39-16-8
64	Mar. 3	Van.	5-1	W	40-16-8
65 66	Mar. 5 Mar. 6	at Mtl. at Wash	7-3 . 3-6	W	41-16-8 41-17-8
67	Mar. 9	Ana.	2-2	L T	41-17-9
68	Mar. 12	Cgy.	2-3	L W	41-18-9
69 70	Mar. 14 Mar. 16	Pitt. Det.	6-3 4-2	W	42-18-9 43-18-9
71	Mar. 18 Mar. 21	Van.	4-2	W	44-18-9
72		Ana.	4-3	W	45-18-9
73 74	Mar. 23 Mar. 25	at Phila. at Hart.	0-2 4-0	L W	45-19-9 46-19-9
75	Mar. 26	at Det.	5-6*	L	46-20-9
76 77	Mar. 29 Apr. 2	Tor. at Cgy.	2-3 5-1	L W	46-21-9 47-21-9
77 78	Apr. 2 Apr. 4	at SJ	5-1 6-7*	L	47-21-9
79	Apr. 6	Phx.	2-1	W	48-22-9
80 81	Apr. 9 Apr. 11	SJ at Dal.	1-4 2-1	L W	48-23-9 49-23-9
82	Apr. 13	LA	2-4	L	49-24-9

#### 1997-1998 **COLORADO AVALANCHE**



1998-1999 **COLORADO AVALANCHE** 



**COLORADO AVALANCHE** 

1999-2000



39-2	26-17,	95	points,	1st	Pacific	Div.

39-	20-17, 95	points, is	l Pacilic D	IV.	
GM	DATE	OPP.	SCORE	W/L	REC.
1	Oct. 1	Dal.	2-2	T.	0-0-1
2 3 4	Oct. 3	at Cgy.	4-1 3-0	W	1-0-1
3 4	Oct. 5 Oct. 7	at Edm. Bos.	3-0 3-2	W	2-0-1 3-0-1
	Oct. 9	SJ	3-2	W	4-0-1
5 6	Oct. 11	Phx.	3-3	T	4-0-2
7	Oct. 15	at Edm.	6-2	W	5-0-2
8 9	Oct. 17	at Cgy.	5-6* 4-4	L T	5-1-2
10	Oct. 19 Oct. 22	at Van. Wash.	4-4	W	5-1-3 6-1-3
11	Oct. 24	Car.	3-3	Ť	6-1-4
12	Oct. 25	at Dal.	1-3	L	6-2-4
13	Oct. 28	Buff.	3-2	W	7-2-4
14 15	Oct. 30 Nov. 1	at St. L Cgy.	2-2 3-3	T T	7-2-5 7-2-6
16	Nov. 5	NYR	2-4	Ĺ	7-3-6
17	Nov. 8	St. L	4-1	W	8-3-6
18	Nov. 11	at Det.	2-0	W	9-3-6
19 20	Nov. 13 Nov. 14	at Phila. at NJ	2-1 1-4	W L	10-3-6 10-4-6
	Nov. 16	at NYR	1-4	Ĺ	10-5-6
21 22	Nov. 18	at Wash.	6-6	L T	10-5-7
23	Nov. 21	Tor.	3-1	W	11-5-7
24 25	Nov. 23 Nov. 26	LA at TB	1-2* 3-3	L T	11-6-7 11-6-8
26	Nov. 28	at Fla.	3-3 3-2	w	12-6-8
27	Nov. 29	at Car.	3-2	W	13-6-8
28	Dec. 2	Edm.	4-2	W	14-6-8
29	Dec. 4	at Chi.	2-1	W	15-6-8 16-6-8
30 31	Dec. 6 Dec. 8	Van. at Mtl.	6-4 2-4		16-7-8
31 32	Dec. 10	at Tor.	2-2	L T	16-7-9
33	Dec. 12	at Cgy.	1-3	L	16-8-9
34	Dec. 13	at Van.	5-2	W	17-8-9
35 36	Dec. 15 Dec. 17	Tor. Det.	3-2 2-2	W T	18-8-9 18-8-10
37	Dec. 19	Pitt.	3-3	Τ̈́	18-8-11
38	Dec. 23	LA	5-1	W	19-8-11
39	Dec. 27	at Edm.	5-1	W	20-8-11
40 41	Dec. 29 Dec. 31	Mtl. NYI	1-1 3-1	T W	20-8-12 21-8-12
42	Jan. 2	at Buff.	2-2	T	21-8-13
43	Jan. 3	at Pitt.	5-4*	W	22-8-13
44	Jan. 6	Cgy.	1-3	Ē	22-9-13
45 46	Jan. 8 Jan. 10	Van. Ott.	4-4	T T	22-9-14 22-9-15
47	Jan. 12	Fla.	3-3 3-1	w	23-9-15
48	Jan. 14	at Ana.	2-0	W	24-9-15
49	Jan. 15	SJ	2-2	Ţ	24-9-16
50 51	Jan. 21 Jan. 22	at Dal. Ana.	2-3 3-4	L L	24-10-16 24-11-16
52	Jan. 24	Dal.	2-3	Ĺ	24-11-16
53	Jan. 26	Edm.	2-1*	W	25-12-16
54	Jan. 28	Van.	6-1	W	26-12-16
55 56	Jan. 31 Feb. 2	at SJ at Van.	2-5 2-1	L W	26-13-16 27-13-16
57	Feb. 5	Chi.	4-2	W	28-13-16
58	Feb. 7	Phila.	3-2	W	29-13-16
59	Feb. 25	at Phx.	4-2	W	30-13-16
60 61	Feb. 26 Feb. 28	Phx. Chi.	3-0 0-4	W L	31-13-16 31-14-16
62	Mar. 2	Edm.	4-5*	Ĺ	31-15-16
63	Mar. 4	at Tor.	5-3	W	32-15-16
64	Mar. 5	at Ott.	2-4	L	32-16-16
65 66	Mar. 7	at NYI	4-2 1-2	W	33-16-16 33-17-16
66 67	Mar. 9 Mar. 11	TB St. L	3-2	L W	34-17-16
68	Mar. 14	at LA	2-5	L	34-18-16
69	Mar. 15	at Ana.	3-5	L	34-19-16
70	Mar. 19	at Phx.	4-3	W	35-19-16
71 72	Mar. 21 Mar. 26	at SJ NJ	2-0 0-2	W L	36-19-16 36-20-16
73	Mar. 28	Ana.	5-3	W	37-20-16
74	Mar. 30	at Bos.	1-4	L	37-21-16
75	Apr. 1	at Det.	0-2	L	37-22-16
76 77	Apr. 2 Apr. 4	at Chi. at St. L	1-2 1-4	L L	37-23-16 37-24-16
77 78	Apr. 4 Apr. 6	al St. L LA	1-4	Ĺ	37-24-16
79	Apr. 11	at LA	3-4	L	37-26-16
80	Apr. 13	at Ana.	2-2	T	37-26-17
81 82	Apr. 16 Apr. 18	SJ Det.	4-1 4-3	W	38-26-17 39-26-17
UZ	ημι. 10	DUI.	7 0	v v	00-20-11

44-	28-10, 98	pts, 1st N	lorthwest	Div.	
GM	DATE	OPP.	SCORE	W/L	REC.
$\frac{1}{2},\frac{3}{4},\frac{4}{5},\frac{6}{7},\frac{8}{9},\frac{9}{10},\frac{11}{12},\frac{13}{14},\frac{15}{16},\frac{17}{18},\frac{19}{20},\frac{22}{22},\frac{22}{22},\frac{22}{22},\frac{23}$	Oct. 10 Oct. 12 Oct. 15 Oct. 18 Oct. 18 Oct. 29 Nov. 20 Nov. 17 Nov. 19 Nov. 17 Nov. 19 Nov. 18 Nov. 17 Nov. 28 Dec. 21 Dec. 22 Dec. 31 Dec. 21 Dec. 22 Dec. 31 Dec. 22 Dec. 31 Dec. 25 Dec. 31 Dec. 31 Dec. 32 Dec. 35 Dec. 35 Dec. 36 Dec. 37 Dec. 37 Dec. 37 Dec. 37 Dec. 37 Dec. 37 Dec. 38 Dec. 39 Dec. 31 Dec. 35 Dec. 37 Dec. 38 Dec. 38 Dec. 39 Dec. 31 Dec. 30 Dec. 31 Dec. 31 Dec. 31 Dec. 35 Dec. 35 Dec. 36 Dec. 37 Dec. 3	Ott. Buff. Bufs. at Phx. at LA Edm. Phx. SJ at Nash. at Car. at Tor. at Edm. NYI Van. at Phx. NJ Det. St. L at NyR At NJ St. Van. at Edm. NJ Det. St. L at NYR At NJ St. Van. at SJ at NYR At LA Dal. at Cyy. at Phx. At Chi. at Chi. at Chi. at Dal. at Chi. at Dal. at Cyy. At Dal. At Cyy. At Chi.	3-4-3-3-3-5-5-4-5-2-3-2-3-1-1-1-2-5-2-3-3-2-2-1-1-2-5-2-3-2-2-2-3-4-2-3-3-2-5-4-4-4-1-4-2-3-3-7-1-3-3-5-3-3-2-5-4-2-1-2-5-1-2-3-2-2-3-3-2-2-1-1-2-5-3-3-2-2-1-1-2-5-3-3-2-2-1-1-2-5-3-3-2-2-1-1-4-4-1-4-2-3-3-7-1-3-3-5-3-7-3-3-5-3-3-3-3	$ \\ \\ \\ \\ \\ \\ \\ \\ \\ \\ \\ \\ \\ \\ \\ \\ \\ \\ \\$	0-1-0 0-2-0 0-3-0 0-4-0 0-4-1 1-5-1 2-5-1 3-7-1 4-8-1 2-5-1 3-7-1 4-8-2 7-8-2 7-8-2 7-8-2 8-10-2 8-10-2 8-11-2 13-11-2

42-	42-28-11-1, 98 points, 1st Northwest Div.								
GM	DATE	OPP.	SCORE	W/L	REC.				
<b>GM</b> 1 2 3 4 5 6 7 8 9 10 11 12 13 14 15 16 17 18 19 12 12 12 12 12 12 12 12 12 12 12 12 12	Oct. 5 Oct. 6 Oct. 6 Oct. 8 Oct. 10 Oct. 11 Oct. 13 Oct. 16 Oct. 20 Oct. 27 Oct. 28 Oct. 27 Oct. 28 Nov. 3 Nov. 5 Nov. 15 Nov. 15 Nov. 17 Nov. 19 Nov. 22 Nov. 23 Nov. 26 Nov. 27 Nov. 30 Dec. 12 Dec. 16 Dec. 12 Dec. 15 Dec. 17 Dec. 18 Dec. 20 Dec. 23 Dec. 27 Dec. 29 Jan. 3 Jan. 5 Jan. 7 Jan. 9 Jan. 11 Jan. 13 Jan. 13 Jan. 13 Jan. 15	at Nash. at Tor. at Pitt. at NYI at Bos. Bos. Ott. at Mtl. at Ott. at Atl. at Det. at Phia. Phix. St. L NYR at Cgy. at Van. Fla. NYI at Dal. LA At Phix. Cgy. at Van. at Edm. Car. Van. at SJ at Ana. at Van. Ana. at Det. at Nash. at Car. at Buff. St. L LA Edm. Cgy. Mtl. St. L LA Pitt. Cgy. Mtl. St. L LA Pitt. Chi. Nash. Pitt.	\$\frac{3}{2} \cdot 2 \	W/L WLTLTWWWLWLOLWWLWTLLWWLWWLWWLLTWLWWTWWWW	REC. 1-0-0 1-1-0 1-1-1 1-2-1 1-2-2 2-2-2 4-3-2 4-3-2 4-3-2 5-5-6-2 5-6-6-2 7-7-2 8-7-3 8-9-3 9-10-3 9-11-3 10-11-3 11-112-3 12-12-3 13-12-3 13-12-3 13-13-3 15-15-4 16-16-4 17-16-4 18-16-5 20-16-5 21-17-5 22-17-5 22-17-5				
46 47	Jan. 17	Phx.	2-0	W	24-17-5 24-17-6				

45 46 47 48 49 50 51 52 53 54 55 56 57 58 59 3-3 2-3 4-3 at LA at SJ at Chi. 24-18-7 25-18-7 25-19-7 25-20-7 26-20-8 26-21-8 27-21-8 27-22-8 27-23-8 27-23-9 28-23-9 28-25-9 W Jan. 25 Jan. 27 4-6 at St. L L W 2-1 3-3 Feb. 1 Van. Feb. 3 SJ 0-2 3-2 3-4 1-2 Buff. Feb. 8 Cgy. Det. W Feb. 10 Feb. 13 Feb. 15 Feb. 17 at Wash. at NJ 60 61 4-2 1-2 3-4 2-4 1-1 1-3 Feb. 18 at NYR W Feb. 20 Dal 62 63 64 65 Feb. 22 Atl. 28-26-9 28-26-10 28-27-10 Feb. 25 at St. L Feb. 27 Feb. 29 at Dal. Edm. 66 67 68 Mar. 2 5-0 30-27-10 31-27-10 32-27-10 Mar. 4 TB 4-1 W at Cgy. at Edm. Mar 7 8-3 69 Mar. 10 4-2 W W T 33-27-10 34-27-10 34-27-11 70 71 72 73 74 75 76 77 Mar. 12 Phila. 3-1 Mar. 14 Mar. 16 Ana. Nash. 4-2 2-2 3-4 2-3 4-2 2-1\* Mar. 18 Det. 34-28-11 34-29-11 35-29-11 36-29-11 Ľ W W Mar. 20 Van. Mar. 23 Mar. 26 at Phx. at Dal. Mar. 27 Chi. 37-29-11 3-2 3-2\* 3-2 3-1 78 79 38-29-11 39-29-11 W Mar. 29 Edm. Apr. 2 Dal. Apr. 5 Apr. 7 80 at Edm. 40-29-11 at Cgy. 41-29-11 82 Apr. 9 Det. 42-29-11

0-0

W W T T

24-17-6 24-17-7

\*Overtime Decision

\*Overtime Decision

\*Overtime Decision

Jan. 19

Jan. 21

Jan. 23

at Ana.

#### 2000-2001 **COLORADO AVALANCHE**

GM DATE

2 3 4

5 6 7

8 9 10

12 13

14

15 16 17

18 19

Oct. 4

Oct. 7

Oct. 10

Oct. 12

Oct. 14 Oct. 17

Oct. 18

Oct. 20

Oct. 25

Oct. 26

Oct. 28

Oct. 30

Nov. 1

Nov. 3

Nov. 7

Nov. 9

Nov. 11

Nov. 13

Nov. 15

Nov. 16

Nov 18

Nov. 22 Nov. 25

Nov. 29

Dec. 1 Dec. 3

Dec. 5

Dec. 8

Dec. 9

Dec. 11

Dec. 13 Dec. 15

Dec. 19

Dec. 21

Dec. 23

Dec. 26

Dec. 27

Dec. 29

Jan. 2

Jan. 4

Jan. 6

Jan. 7 Jan. 10

Jan. 12

Jan. 14

Jan. 16

Jan. 18

Jan. 20

Jan. 21

Jan. 26

Jan. 27

Feb. 1 Feb. 7

Feb. 9

Feb. 10

Feb. 13

Feb. 15 Feb. 17

Feb. 19

Feb. 21

Feb. 23

Feb. 25

Mar. 3

Mar. 4

Mar. 6

Mar. 8

Mar 10

Mar. 11

Mar. 13 Mar. 17

Mar. 18

Mar. 20

Mar. 22

Mar. 24

Mar 28

Mar. 29

Mar. 31

Apr. 2

Apr. 4

52-16-10-4, 118 pts, 1st Northwest Div.

**SCORE** 

2-2

1-1

3-1 5-2

3-1 4-3°

5-1 5-1 2-1' 2-0

4-2

0-4 3-4 5-3

2-0 3-3 3-1

3-0

3-6 4-6

5-2 3-2 2-1

4-2

1-6 2-0

2-2 3-3 3-5

0-3 5-2 3-2 2-5 3-2 3-1 6-2

2-2 2-2 3-4 4-2

5-0 2-2 4-1

7-3 2-1

4-2 5-2 5-1 3-1 3-5 1-3

3-5 3-4\* 3-2\*

1-4

5-1 8-2

4-1

5-2 2-3° 5-0

4-2

5-2 2-3' 3-2

3-6 5-3 4-3

3-1

4-2 1-4

i-0

0-4 5-3

1-1

4-2

OPP.

at Dal.

at Edm.

at Cov.

at Van.

Cbj. at Wash.

at Cbj.

Nash

at Chi.

Edm.

at Van.

Phx.

Car.

Minn.

St. L

Ana.

Pitt.

at Ana.

at Phx.

at LA

Cbj.

Cgy. Phx.

Dal.

at NYR

at NJ

at TB

at Fla.

TB

Van

Edm.

Nash

LA SJ

at Car at Det. at Cbj.

at Minn.

at Chi.

NYI

Van.

at SJ

Chi.

at Ana.

at Nash.

at SJ

at Van

Wash.

Cgy. St. L

at Mtl

at Ott.

at Tor.

at Pitt.

Bos

Atl. Buff.

at Phx.

at Atl.

at St. L

at Dal

Dal.

NJ

Det

SJ

Minn.

at St. L

at Bos.

at Fdm at Cgy. at LA

Edm.

Ana.

at Det.

at Minn

Minn.

at Nash.

Phila Det. Cgy.



REC.

0-0-1-0 0-0-2-0 1-0-2-0

2-0-2-0 3-0-2-0 4-0-2-0

5-0-2-0

6-0-2-0 7-0-2-0

8-0-2-0

9-0-2-0

9-1-2-0 9-2-2-0

10-2-2-0

10-2-2-0 11-2-3-0 11-2-3-0 12-2-3-0 13-2-3-0 14-2-3-0 14-3-3-0

15-4-3-0 16-4-3-0 17-4-3-0

18-4-3-0

19-4-3-0

19-5-3-0 20-5-3-0

21-5-3-0

21-5-3-0 21-5-4-0 21-5-5-0 21-6-5-0 21-7-5-0 22-7-5-0 23-7-5-0

24-8-5-0 25-8-5-0 26-8-5-0

26-8-6-0

26-8-7-0 26-8-7-1 27-8-7-1

28-8-7-1

28-8-8-1

29-8-8-1

30-8-8-1

31-8-8-1

32-8-8-1 33-8-8-1

34-8-8-1

35-8-8-1

35-9-8-1

35-10-8-1

35-11-8-1

35-11-8-2 36-11-8-2

36-12-8-2

36-12-9-2

37-12-9-2 38-12-9-2

39-12-9-2

40-12-9-2

40-12-9-3

41-12-9-3

42-12-9-3

43-12-9-3

43-12-9-4

44-12-9-4

44-13-9-4

45-13-9-4

46-13-9-4

47-13-9-4

48-13-9-4

49-13-9-4 49-14-9-4

50-14-9-4

50-15-9-4

51-15-9-4

51-15-10-4

51-16-10-4

52-16-10-4

W/L

Ŵ

W

W

Ŵ

W

W W

W

W

W

W

W

W

W

W

W

W

L W

Ŵ

W

W

W

W Ŵ

T

OL W

W

W

W

W

W

W

Ŵ

W

OL W

W W

Ŵ

W

OL W

W

W OL

W

L W

Ŵ

W

W

W

L W

W

2001-2002 **COLORADO AVALANCHE** 



2002-2003

COLORADO AVALANCHE

42-19-13-8, 105 points, 1st Northwest Div.

45-28-8-1, 99 points, 1st Northwest Div.

45-	45-28-8-1, 99 points, 1st Northwest Div.					42-	19-13-8,	105 points	, 1st Nort	hwest I	Jiv.
GM	DATE	OPP.	SCORE	W/L	REC.	GM	DATE	OPP.	SCORE	W/L	REC.
1	Oct. 3 Oct. 9	at Pitt. Van.	3-1 5-4	W	1-0-0-0 2-0-0-0	1 2	Oct. 9 Oct. 14	Dal. Bos.	1-1 1-2	T L	0-0-1-0 0-1-1-0
2	Oct. 11	at Edm.	3-5	L	2-1-0-0	3	Oct. 14 Oct. 17	at LA	4-1	W	1-1-1-0
4	Oct. 13	at Van.	0-4	L	2-2-0-0	4	Oct. 19	at SJ	3-1	W	2-1-1-0
5	Oct. 16 Oct. 18	TB Edm	2-1 1-4	W	3-2-0-0 3-3-0-0	5 6	Oct. 20 Oct. 22	at Ana.	2-3* 3-3	OL T	2-1-1-1 2-1-2-1
6 7	Oct. 20	Edm. at Cbj.	5-0	L W	4-3-0-0	7	Oct. 22	Edm. at Phx	3-3 3-2	W	3-1-2-1
8	Oct. 21	at Chi.	2-4	Ĺ	4-4-0-0	8	Oct. 27	Minn.	3-3	T	3-1-3-1
9 10	Oct. 23 Oct. 25	Car. Van.	5-1 4-1	W	5-4-0-0 6-4-0-0	9	Oct. 29 Oct. 31	at Minn. at Van.	2-3* 5-1	OL W	3-1-3-2 4-1-3-2
11	Oct. 27	at Phx.	0-1	L	6-5-0-0	11	Nov. 2	at Cgy.	4-4	T	4-1-3-2 4-1-4-2
12	Oct. 28	at Ana.	3-2	W	7-5-0-0	12	Nov. 4	Van.	2-4	Ļ	4-2-4-2
13 14	Oct. 31 Nov. 2	St. L. at Minn.	0-1 2-4	L L	7-6-0-0 7-7-0-0	13 14	Nov. 6 Nov. 8	Ott. Ana.	2-5 2-3*	L OL	4-3-4-2 4-3-4-3
15	Nov. 3	at Tor.	1-4	Ē T	7-8-0-0	15	Nov. 10	Nash.	3-4	L	4-4-4-3
16 17	Nov. 6 Nov. 8	at Mtl. at Ott.	1-1 0-1	I L	7-8-1-0 7-9-1-0	16 17	Nov. 12 Nov. 14	Cbj. at Nash.	5-4 3-1	W	5-4-4-3 6-4-4-3
18	Nov. 10	at Cgy.	0-2	L	7-10-1-0	18	Nov. 15	at Dal.	2-4	L	6-5-4-3
19 20	Nov. 14 Nov. 16	Minn. NYI	1-0 1-0	W	8-10-1-0 9-10-1-0	19 20	Nov. 17	at Phx. Nash.	4-4 1-1	T T	6-5-5-3 6-5-6-3
21	Nov. 18	at NJ	2-0	W	10-10-1-0	21	Nov. 21 Nov. 23	at St. L	3-1	W	7-5-6-3
22	Nov. 20	at NYR	3-5	Ļ	10-11-1-0	22	Nov. 25	Chi.	1-0	W	8-5-6-3
23 24	Nov. 21 Nov. 24	at NYI Edm.	4-5 2-0	L W	10-12-1-0 11-12-1-0	23 24	Nov. 27 Nov. 29	St. L at Minn.	4-4 2-2	T T	8-5-7-3 8-5-8-3
25	Nov. 27	Fla.	4-1	W	12-12-1-0	25	Nov. 30	at Edm.	0-1	L	8-6-8-3
26 27	Nov. 30 Dec. 1	at Van.	5-2 2-2	W T	13-12-1-0	26 27	Dec. 3	Cgy. Mtl.	1-2 7-6*	L W	8-7-8-3 9-7-8-3
28	Dec. 1 Dec. 3	at Cgy. Ott.	4-2	w	13-12-2-0 14-12-2-0	28	Dec. 6 Dec. 11	at Van.	1-3	L	9-7-6-3
29	Dec. 5	at Det.	4-1	W	15-12-2-0	29	Dec. 13	at Edm.	3-4*	OL	9-8-8-4
30 31	Dec. 7 Dec. 8	at Buff. at Cbj.	4-1 2-0	W	16-12-2-0 17-12-2-0	30 31	Dec. 14 Dec. 16	at Cgy. Wash.	3-1 2-2	W T	10-8-8-4 10-8-9-4
32	Dec. 10	Ana.	1-1	T	17-12-3-0	32	Dec. 19	Edm.	2-1	W	11-8-9-4
33 34	Dec. 12 Dec. 14	Cbj. SJ	5-1 0-3	W L	18-12-3-0 18-13-3-0	33 34	Dec. 21 Dec. 23	Minn. Van.	4-2 5-3	W	12-8-9-4 13-8-9-4
35	Dec. 14 Dec. 16	at Minn.	3-2*	W	19-13-3-0	35	Dec. 26	at St. L	2-3	L	13-9-9-4
36	Dec. 19	Ana.	2-1	W	20-13-3-0	36	Dec. 27	Phila.	1-2*	OL	13-9-9-5
37 38	Dec. 21 Dec. 23	Cgy. Minn.	2-2 6-3	T W	20-13-4-0 21-13-4-0	37 38	Dec. 29 Jan. 1	LA at Nash.	6-1 7-3	W	14-9-9-5 15-9-9-5
39	Dec. 26	at Dal.	2-0	W	22-13-4-0	39	Jan. 2	Fla.	1-4	L	15-10-9-5
40 41	Dec. 27 Dec. 29	at Chi. Phila.	1-3 2-5	L L	22-14-4-0 22-15-4-0	40 41	Jan. 4 Jan. 7	at SJ Cgy.	6-1 2-4	W L	16-10-9-5 16-11-9-5
42	Jan. 1	at Nash.	4-4	T	22-15-5-0	42	Jan. 9	Ana.	3-5	L	16-12-9-5
43 44	Jan. 3 Jan. 5	NYR at Det.	3-2* 1-3	W L	23-15-5-0 23-16-5-0	43 44	Jan. 11 Jan. 12	at Dal. at Car.	3-6 3-2*	L W	16-13-9-5 17-13-9-5
45	Jan. 9	Chi.	7-3	W	24-16-5-0	45	Jan. 12	Det.	2-4	L	17-13-9-5
46	Jan. 12	at Edm.	2-2	T	24-16-6-0	46	Jan. 20	Dal.	1-1	T	17-14-10-5
47 48	Jan. 15 Jan. 17	SJ Phx.	0-1* 3-2*	OL W	24-16-6-1 25-16-6-1	47 48	Jan. 23 Jan. 25	Cbj. at Tor.	5-0 3-0	W	18-14-10-5 19-14-10-5
49	Jan. 19	at SJ	3-1	W	26-16-6-1	49	Jan. 28	at Cbj.	2-2	Τ	19-14-11-5
50 51	Jan. 21 Jan. 23	Buff. at Edm.	3-2 4-2	W	27-16-6-1 28-16-6-1	50 51	Jan. 30 Feb. 4	at NYR at Bos.	4-3* 3-2*	W W	20-14-11-5 21-14-11-5
52	Jan. 24	at Cgy.	2-0	W	29-16-6-1	52	Feb. 6	at Dos.	1-0	W	22-14-11-5
53	Jan. 26	at LA	4-2 4-6	W	30-16-6-1	53	Feb. 8	Det.	5-3 4-2	W	23-14-11-5
54 55	Jan. 28 Jan. 30	LA Nash.	2-5	L L	30-17-6-1 30-18-6-1	54 55	Feb. 9 Feb. 11	Cgy. NJ	4-2 3-1	W	24-14-11-5 25-14-11-5
56	Feb. 4	Det.	1-3	L	30-19-6-1	56	Feb. 13	at Van.	1-2*	OL	25-14-11-6
57 58	Feb. 8 Feb. 9	at Minn. Chi.	6-0 2-3	W L	31-19-6-1 31-20-6-1	57 58	Feb. 15 Feb. 17	Minn. at Chi.	3-2 5-4	W	26-14-11-6 27-14-11-6
59	Feb. 11	Bos.	5-2	W	32-20-6-1	59	Feb. 20	at Pitt.	5-2	W	28-14-11-6
60 61	Feb. 13 Feb. 26	St. L	3-1 2-2	W T	33-20-6-1 33-20-7-1	60 61	Feb. 21 Feb. 23	at NYI NYR	1-4 4-1	L W	28-15-11-6 29-15-11-6
62	Feb. 28	Cgy. Phx.	2-1*	w	34-20-7-1	62	Feb. 25	Edm.	4-2	W	30-15-11-6
63	Mar. 2	Dal.	1-2	L	34-21-7-1	63	Feb. 27	Atl.	3-4*	OL	30-15-11-7
64 65	Mar. 4 Mar. 6	NJ Cbj.	2-0 4-1	W	35-21-7-1 36-21-7-1	64 65	Mar. 1 Mar. 2	Pitt. at Chi.	4-1 3-2*	W	31-15-11-7 32-15-11-7
66	Mar. 9	LA	4-3	W	37-21-7-1	66	Mar. 5	at Fla.	3-1	W	33-15-11-7
67 68	Mar. 11 Mar. 14	at St. L at Atl.	3-2 0-2	W L	38-21-7-1 38-22-7-1	67 68	Mar. 7 Mar. 8	at TB at Phila.	3-4 2-1*	L W	33-16-11-7 34-16-11-7
69	Mar. 16	at Phila.	2-1	W	39-22-7-1	69	Mar. 10	Phx.	2-2	Ť	34-16-12-7
70	Mar. 17	at Nash.	5-4	W	40-22-7-1	70	Mar. 13	at Cbj.	5-1	W	35-16-12-7
71 72	Mar. 19 Mar. 21	Wash. at LA	0-3 1-3	L L	40-23-7-1 40-24-7-1	71 72	Mar. 15 Mar. 16	at Det. at Wash.	3-5 1-2	L L	35-17-12-7 35-18-12-7
73	Mar. 23	Det.	0-2	L	40-25-7-1	73	Mar. 20	SJ	2-0	W	36-18-12-7
74 75	Mar. 28	at SJ	3-2	W	41-25-7-1 41-26-7-1	74 75	Mar. 22	Chi.	8-1 2.4*	W	37-18-12-7
75 76	Mar. 30 Apr. 1	at Phx. Nash.	3-5 5-1	L W	41-26-7-1 42-26-7-1	75 76	Mar. 24 Mar. 25	at Buff. at Ott.	3-4* 2-2	OL T	37-18-12-8 37-18-13-8
77	Apr. 3	Atl.	6-0	W	43-26-7-1	77	Mar. 27	LA	3-0	W	38-18-13-8 39-18-13-8
78 79	Apr. 5 Apr. 7	at Dal. at St. L	1-3 4-2	L W	43-27-7-1 44-27-7-1	78 79	Mar. 29 Mar. 31	Phx. SJ	6-1 3-1	W	39-18-13-8 40-18-13-8
80	Apr. 9	Van.	1-2	L	44-28-7-1	80	Apr. 2	at LA	3-5	L	40-19-13-8
81 82	Apr. 12	at Ana.	3-1	W T	45-28-7-1	81	Apr. 4	at Ana.	4-3* 5-2	W	41-19-13-8
82	Apr. 14	Dal.	2-2	ı	45-28-8-1	82	Apr. 6	St. L	5-2	٧V	42-19-13-8

Apr. 7 Apr. 8 \*Overtime Decision

\*Overtime Decision

\*Overtime Decision

80

82

### **COLORADO AVALANCHE**



40-22-13-7, 100 points, 2nd Northwest Div.

40-	40-22-13-7, 100 points, 2nd Northwest Div.							
GM	DATE	OPP.	SCORE		REC.			
				thwest <b>W/L</b> WLWLLWWLWLWWTTWWTTLLTTWLWWWWWLWWTWWTOWOTWWLLLWLTOLTWLWWWWWLLLTLLWOW				
82	Apr. 4	Nsh	1-2*	OL	40-22-13-7			

\*Overtime Decision

### **COLORADO AVALANCHE**



### **COLORADO AVALANCHE**



44-	31-7, 95	t Div.			
GM	DATE	OPP.	SCORE	W/L	REC.
1	Oct. 4	Dal	2-3	0*	00-00-01
	Oct. 5	at Minn	2-3	0*	00-00-02
2 3 4	Oct. 8	Van Edm	3-2 3-4	W L	01-00-02 01-01-02
5	Oct. 14 Oct. 16	Chi	3-5	L	01-02-02
6	Oct. 18	at Tor	4-1	W	02-02-02
7	Oct. 19	at Ott	2-1	W	03-02-02
8 9	Oct. 21 Oct. 23	at Mtl	5-8	L W	03-03-02
10	Oct. 25	LA Wash	6-1 3-5	L	04-03-02 04-04-02
11	Oct. 29	Minn	4-1	W	05-04-02
12	Nov. 1	at Cbj	5-3	W	06-04-02
13	Nov. 2	at St. L	1-4	Ľ	06-05-02
14	Nov. 4	Van	3-2	W	07-05-02
15	Nov. 7	LA	5-6	L	07-06-02
16	Nov. 11	at Nash	0-1	L	07-07-02
17	Nov. 13	Edm	1-2	L	07-08-02
18	Nov. 15	SJ	3-4	L	07-09-02
19	Nov. 17	at Cbj	3-0	W	08-09-02
20	Nov. 18	at Minn	2-1	W**	09-09-02
21	Nov. 20	at Dal	4-5	L	09-10-02
22	Nov. 22	Ana	3-2	W**	10-10-02
23	Nov. 25	Van	4-1	W	11-10-02
24	Nov. 28	at Cgy	2-5	L	11-11-02
25	Nov. 30	at Edm	7-3	W	12-11-02
26	Dec. 2	at Van	1-2	L	12-12-02
27	Dec. 5	Cbj	0-3	L	12-13-02
28	Dec. 7	at SJ	5-2	W	13-13-02
29	Dec. 9	at LA	4-5	L	13-14-02
30 31	Dec. 11 Dec. 13	Car St. L	5-2 4-1	W	14-14-02
32	Dec. 15	Edm	4-1	W	15-14-02 16-14-02
33	Dec. 17	at Chi	1-2	L	16-15-02
34	Dec. 19	at Edm	7-6	W	17-15-02
35	Dec. 23	Chi	3-2	W	18-15-02
36	Dec. 27	Dal	4-5	L	18-16-02
37	Dec. 29	St. L	2-4	L	18-17-02
38	Dec. 30	at St. L	0-2	L	18-18-02
39	Jan. 1	at Nash	5-3	W	19-18-02
40	Jan. 5	TB	4-2	W	20-18-02
41	Jan. 6	at Minn	2-1	W**	21-18-02
42	Jan. 9	Det	3-4	0**	21-18-03
43	Jan. 11	Cgy	3-7	W**	21-19-03
44	Jan. 13	at Ana	3-2		22-19-03
45	Jan. 15	at SJ	1-3	L	22-20-03
46	Jan. 17	Phx	4-3	W	23-20-03
47	Jan. 20	Det	3-1	W	24-20-03
48	Jan. 26	Phx	4-5	0**	24-20-04
49	Jan. 28	at Det	1-3	L	24-21-04
50	Jan. 30	Nash	4-3	W	25-21-04
51	Feb. 1	Minn	3-5	L	25-22-04
52	Feb. 3	Edm	2-3	L	25-23-04
53	Feb. 6	Fla	5-4	W*	26-23-04
54	Feb. 8	Atl	3-6	L	26-24-04
55	Feb. 11	at Dal	5-7	L	26-25-04
56	Feb. 13	Ana	2-0	W	27-25-04
57	Feb. 15	at Cgy	7-5	W	28-25-04
58	Feb. 17	at Cgy	2-5	L	28-26-04
59	Feb. 18	at Van	4-5	L	28-27-04
60	Feb. 20	Cgy	4-3	W	29-27-04
61	Feb. 22	Minn	3-4	L	29-28-04
62	Feb. 24	at LA	5-6	0**	29-28-05
63	Feb. 25	at Ana	3-5	L	29-29-05
64 65	Feb. 27	Cbj	3-2 6-1	W	30-29-05 31-29-05
66	Mar. 1 Mar. 4	at Chi at Det	4-3	W*	32-29-05
67	Mar. 6	at Bos	2-0	W	33-29-05
68	Mar. 7	at Buff	3-2		34-29-05
69	Mar. 11	at Minn	2-3	0*	34-29-06
70	Mar. 14	Cgy	3-2	W	35-29-06
71	Mar. 17	at Phx	6-3	W	36-29-06
72	Mar. 18	SJ	4-3	W*	37-29-06
73	Mar. 21	at Edm	5-1	W	38-29-06
74	Mar. 23	at Edm	3-4	0**	38-29-07
75	Mar. 25	at Van	5-4	W**	39-29-07
76	Mar. 27	Van	0-3	L	39-30-07
77 78	Mar. 29 Mar. 31 Apr. 3	at Phx Minn	4-3 2-1	W	40-30-07 41-30-07
79	Apr. 3	at Cgy	4-3	W	42-30-07
80	Apr. 5	at Van	3-1		43-30-07
81	Apr. 7	Nash	2-4	Ľ	43-31-07
82	Apr. 8	Cgy	6-3	٧V	44-31-07

\*Overtime Decision \*\*Shootout Result

\*Overtime Decision \*\*Shootout Result

#### 2007-2008 **COLORADO AVALANCHE**



44-31-7, 95 points, 2nd Northwest Div.

GM	DATE	OPP.	SCORE	W/L	REC.
1	Oct. 3	Dal	4-3	W	01-00-00
2	Oct. 4	at Nsh	0-4	L	01-01-00
3	Oct. 7	SJ	6-2	W	02-01-00
4	Oct. 12	at St. L	1-4	L	02-02-00
5	Oct. 13	Cbj	5-1	W	03-02-00
6	Oct. 16	Cgy	5-4	W**	04-02-00
7	Oct. 19	at Chi	3-5	L	04-03-00
8	Oct. 21	at Min	2-3	L	04-04-00
9	Oct. 23	at Edm	4-2	W	05-04-00
10	Oct. 26	at Cgy	3-2	W*	06-04-00
11	Oct. 28	Min	3-1	W	07-04-00
12	Nov. 1	Pit	3-2	W	08-04-00
13	Nov. 3	Van	3-4	L	08-05-00
14	Nov. 5	Cgy	4-1	W	09-05-00
15	Nov. 7	Edm	4-3	W**	10-05-00
16	Nov. 9	at Van	1-2	0*	10-05-01
17	Nov. 11	Min	4-2	W	11-05-01
18	Nov. 16	at Dal	1-6		11-06-01
19	Nov. 18	at Min	1-4	L	11-07-01
20	Nov. 20	at Cgy	1-4	L	11-08-01
21	Nov. 22	at Edm	3-2	W	12-08-01
22	Nov. 24	Cgy	2-5	L	12-09-01
23	Nov. 28	Edm	4-2	W	13-09-01
24	Nov. 30	at SJ	2-3	L	13-10-01
25	Dec. 1	at LA	5-2	W	14-10-01
26	Dec. 3	SJ	2-3 4-5	Ľ	14-11-01
27 28	Dec. 5 Dec. 7	at Cbj Phi	2-1	W	14-12-01 15-12-01
29	Dec. 9	St. L	9-5	W	16-12-01
30	Dec. 12	at Cbj	1-4	L	16-13-01
31	Dec. 13	at Nsh	2-1	W	17-13-01
32	Dec. 15	Nsh	3-1	W	18-13-01
33	Dec. 17	at LA	4-2	W	19-13-01
34		at Ana	1-2	O*	19-13-02
35	Dec. 19 Dec. 21	NYR	4-3	W*	20-13-02
36	Dec. 23	Van	3-1	W	21-13-02
37	Dec. 27	Det	2-4	L	21-14-02
38	Dec. 29	LA	1-3	L	21-15-02
39	Dec. 31	at Phx	3-4	0**	21-15-03
40	Jan. 2	Phx	2-5	L	21-16-03
41	Jan. 5	NYI		W*	22-16-03
42	Jan. 8	at Det	2-1 0-1	L	22-17-03
43	Jan. 9	at Wash	1-2	L	22-18-03
44	Jan. 12	at Car	5-4	W	23-18-03
45	Jan. 13	at Fla	4-3	W**	24-18-03
46	Jan. 15	at TB	3-0	W	25-18-03
47	Jan. 18	Chi	1-2	0**	25-18-04
48	Jan. 20	Cbi	3-1	W	26-18-04
49	Jan. 22	Nsh	0-4	L	26-19-04
50	Jan. 24	Min	2-3	L	26-20-04
51	Jan. 30	Chi	6-3	W	27-20-04
52	Feb. 1	at Det	0-2	L	27-21-04
53	Feb. 2	at St. L	6-4	W	28-21-04
54	Feb. 4	Phx	3-4	0*	28-21-05
55	Feb. 6	at SJ	3-1	W	29-21-05
56	Feb. 9	at Van	6-2	W	30-21-05
57	Feb. 12	Ana	1-2	Ļ	30-22-05
58	Feb. 14	St. L	1-4	Ļ	30-23-05
59	Feb. 17	at Chi	1-2	L	30-24-05
60	Feb. 18	Det	0-4	L	30-25-05
61	Feb. 20	at Ana	2-3	0**	30-25-06
62	Feb. 22	at Phx	3-2	W**	31-25-06
63	Feb. 24	at Edm	2-3	L	31-26-06
64	Feb. 26	at Cgy	3-2	W*	32-26-06
65	Feb. 27	at Van	3-2	W**	33-26-06
66	Mar. 1	LA	5-2	W	34-26-06
67	Mar. 4	Van	2-1	W	35-26-06
68	Mar. 6	Ana	1-0	W	36-26-06
69	Mar. 8	Dal	3-1	W	37-26-06
70	Mar. 9	at Dal	0-3	L	37-27-06
71	Mar. 11	at Atl	5-2	W	38-27-06
72	Mar. 13	Edm	5-1		39-27-06
73	Mar. 15	NJ	2-4	L	39-28-06
74	Mar. 17	at Min	1-3	L	39-29-06
75	Mar. 20	at Cgy	1-2	L	39-30-06
76	Mar. 22	at Edm	5-7	L	
77 78	Mar. 24	Cgy	2-0 6-3	W	39-31-06 40-31-06 41-31-06
79	Mar. 26 Mar. 28	Van Edm	5-4	W**	42-31-06
80	Mar. 30	at Min	2-3	0*	42-31-07
81	Apr. 1	at Van	4-2	W	43-31-07
82	Apr. 6	Min	4-3	W**	44-31-07

**COLORADO AVALANCHE** 



32-	45-5, 69 p	oints, 5th	Northwest	Div.	
<b>GM</b> 1 2 3 4 5 6 7 8 9 10 11 2 13 14 15 16 17 18 19 20 12 22 32 42 52 62 72 82 93 03 13 22 33 33 34 45 55 55 55 55 55 55 55 55 55 55 55 55	DATE Oct. 9 Oct. 19 Oct. 12 Oct. 16 Oct. 16 Oct. 18 Oct. 20 Oct. 23 Oct. 23 Oct. 25 Oct. 28 Oct. 30 Nov. 2 Nov. 15 Nov. 18 Nov. 15 Nov. 15 Nov. 20 Nov. 22 Nov. 24 Nov. 25 Nov. 26 Nov. 27 Nov. 27 Nov. 29 Dec. 17 Dec. 18 Dec. 21 Dec. 18 Dec. 21 Dec. 18 Dec. 21 Dec. 18 Dec. 21 Dec. 19 Dec. 20 Dec. 19 Dec. 21 Dec. 19 Dec. 21 Dec. 19 Dec. 21 Dec. 19 Dec. 21 Dec. 21 Dec. 21 Dec. 22 Dec. 23 Dec. 27 Dec. 29 Dec. 31 Dec. 21 Dec. 21 Dec. 21 Dec. 21 Dec. 22 Dec. 31 Dec. 23 Dec. 27 Dec. 29 Dec. 31 Dec. 27 Dec. 29 Dec. 31 Dec. 27 Dec. 31 Dec	OPP. Bos at Cgy Phil at Dal At Cgy Phil at Dal At Cgy Cbj SJ Chi Min Nsh At Cgy At Ana At Phx TB at Min at Edm At Phx TB at Nsh At Dal Van At Phx At Phx At TB At	SCORE 4.53 4.53 5.54 4.53 5.54 4.53 5.54 4.53 5.54 5.54	<b>W/L</b> LLLWWWWW** LLLLWWWWLOW** LWWWWLLLWWWWLLLWWWWLLLWWWWLLLWWWLLLLWW** LO***	REC. 00-01-03-00 00-03-00 00-03-00 01-03-00 01-03-00 02-03-00 03-03-00 05-03-00 05-03-00 05-03-00 05-05-00 05-0

\*Overtime Decision \*\*Shootout Result

#### 2009-2010 **COLORADO AVALANCHE**



43-30-9, 95 points, 2nd Northwest Div.

43-30-9, 95 points, 2nd Northwest Div.					
GM	DATE Oat 1	OPP.	SCORE	W/L W	<b>REC.</b> 01-00-00
1 2	Oct. 1 Oct. 3	SJ Van	5-2 3-0	W	02-00-00
2 3 4	Oct. 8	at Nsh at Chi	2-3	L 0**	02-01-00 02-01-01
5	Oct. 10 Oct. 12	at Bos	3-4 4-3	w	03-01-01
6	Oct. 13	at Tor	4-1	W	04-01-01
7 8	Oct. 15 Oct. 17	at Mtl at Det	3-2 4-3	W W**	05-01-01 06-01-01
9	Oct. 21	at Min	2-3	0**	06-01-02
10 11	Oct. 23	Car	5-4 3-1	W	07-01-02
12	Oct. 24 Oct. 27	Det at Edm	3-0	W	08-01-02 09-01-02
13	Oct. 28	at Cgy	3-2	W	10-01-02
14 15	Oct. 30 Nov. 1	at SJ at Van	1-3 0-3	L L	10-02-02 10-03-02
16	Nov. 4	Phx	4-1	W	11-03-02
17 18	Nov. 6 Nov. 8	Chi Edm	4-3 3-5	W** L	12-03-02 12-04-02
19	Nov. 11	at Chi	2-3	0**	12-04-03
20 21	Nov. 14 Nov. 17	Van at Cgy	2-8 3-2	L W	12-05-03 13-05-03
22	Nov. 18	at Edm	4-6	L	13-06-03
23 24	Nov. 20 Nov. 23	at Van Phi	2-5 5-4	L W	13-07-03 14-07-03
25	Nov. 25	Nsh	3-4	0*	14-07-04
26 27	Nov. 27 Nov. 28	at Min Min	3-5 2-3	L 0**	14-08-04 14-08-05
28	Nov. 30	at TB	3-0	W	15-08-05
29 30	Dec. 2 Dec. 3	at Fla at Pit	5-6 1-4	0** L	15-08-06 15-09-06
31	Dec. 5	at Cbj	3-2	W	16-09-06
32 33	Dec. 7 Dec. 9	at StL Min	4-0 0-1	W	17-09-06 17-10-06
34	Dec. 11	TB	2-1	W**	18-10-06
35 36	Dec. 13 Dec. 15	Cgy Wsh	3-2 1-6	W L	19-10-06 19-11-06
37	Dec. 13 Dec. 19	Cbj	5-2	W	20-11-06
38 39	Dec. 21 Dec. 22	at Min Ana	4-3 2-4	W L	21-11-06 21-12-06
40	Dec. 26	Dal	4-1	W	22-12-06
41	Dec. 30 Dec. 31	at Ott	4-3	W	23-12-06
42 43	Jan. 2	at Det at Cbj	2-4 3-2	L W	23-13-06 24-13-06
44	Jan. 6	NYI	2-3	L	24-14-06
45 46	Jan. 8 Jan. 9	at Car at Buf	1-2 4-3	L W**	24-15-06 25-15-06
47	Jan. 11	at Cgy	4-3 3-2	W**	26-15-06
48 49	Jan. 16 Jan. 18	NJ Edm	3-1 6-0	W	27-15-06 28-15-06
50	Jan. 22	Nsh	2-1	W	29-15-06
51 52	Jan. 24 Jan. 28	Dal Min	4-0 0-1	W L	30-15-06 30-16-06
53	Jan. 29	at Dal	2-3	L	30-17-06
54 55	Jan. 31 Feb. 2	NYR Cbi	1-3 5-1	L W	30-18-06 31-18-06
56	Feb. 4	at Nsh	3-5	L	31-19-06
57 58	Feb. 6 Feb. 8	Edm StL	3-0 5-2	W	32-19-06 33-19-06
59	Feb. 10	Atl	4-3	W*	34-19-06
60 61	Feb. 12 Feb. 13	Phx at LA	2-1 0-3	W L	35-19-06 35-20-06
62	Mar. 1	Det	0-3 2-3	L	35-21-06
63 64	Mar. 3 Mar. 4	at Ana at Phx	4-3 1-3	W L	36-21-06 36-22-06
65	Mar. 6	StL	7-3	W	37-22-06
66 67	Mar. 9 Mar. 11	Van Fla	4-6 3-0	L W	37-23-06 38-23-06
68	Mar. 14	at Dal	5-3	W	39-23-06
69 70	Mar. 16 Mar. 17	at StL	5-3	W	40-23-06
71	Mar. 21	Cgy at Ana	2-3 2-5	L L	40-24-06 40-25-06
72	Mar. 22	at LA	3-4	O* W**	40-25-07
73 74	Mar. 24 Mar. 27	LA at Phx	4-3 2-6	L	41-25-07 41-26-07
75	Mar. 28	at SJ	3-4	L	41-27-07
76 77	Mar. 31 Apr. 2	Ana Cgy	2-5 1-2	L L	41-28-07 41-29-07
78	Apr. 4	SĴ	5-4	W*	42-29-07
79 80	Apr. 6 Apr. 7	at Van at Edm	4-3 4-5	W** O*	43-29-07 43-29-08
81	Apr. 9	Chi	2-5	L	43-30-08
82	Apr. 11	LA	1-2	0*	43-30-09

\*Overtime Decision \*\*Shootout Result

\*Overtime Decision \*\*Shootout Result

### **COLORADO AVALANCHE**

GM DATE



SCORE W/L

30-44-8, 68 points, 4th Northwest Div. OPP.

1 Oct. 7 Chi 4-3 W* 01-00-00 2 Oct. 11 at Phi 2-4 W** 02-01-00 4 Oct. 15 at Nu 3-2 W 03-01-00 5 Oct. 16 at NYI 2-5 L 03-02-00 6 Oct. 18 at NYR 3-1 W 04-02-00 8 Oct. 23 LA 4-6 L 04-04-00 9 Oct. 26 at Van 3-4 O* 04-04-01 11 Oct. 23 LA 4-6 L 04-04-00 11 Oct. 28 at Cay 6-5 W 05-04-01 11 Oct. 28 at Cay 6-5 -1 W 06-04-01 12 Nov. 4 Van 1-3 L 06-05-01 13 Nov. 6 Dal 5-0 W 07-05-01 14 Nov. 9 Cay 2-4 L 07-06-01 15 Nov. 12 at Cbj 5-1 W 06-04-01 16 Nov. 13 at Det 1-3 L 08-06-01 17 Nov. 15 Stl 6-3 W 09-07-01 18 Nov. 17 SJ 4-3 W* 10-07-01 18 Nov. 17 SJ 4-3 W* 10-07-01 19 Nov. 20 at Dal 4-3 W* 10-07-01 22 Nov. 25 at Edm 2-3 L 12-09-01 23 Nov. 27 Min 7-4 W 13-09-02 24 Nov. 27 Min 7-4 W 13-09-02 25 Dec. 3 at Car 1-2 O* 13-09-03 26 Dec. 4 at TB 5-6 L 13-10-04 28 Dec. 11 at Wish 3-2 W 15-10-04 30 Dec. 13 Chi 7-5 W 15-10-04 31 Dec. 15 at Chi 3-2 W 15-10-04 32 Dec. 10 at Atl 4-2 W 14-10-04 33 Dec. 19 Mtl 3-2 W 15-10-04 34 Dec. 21 LA 0-5 L 19-11-04 35 Dec. 23 Min 1-3 L 19-11-04 36 Dec. 21 LA 0-5 L 19-11-04 37 Dec. 23 Min 1-3 L 19-11-04 38 Dec. 10 at Atl 4-2 W 15-10-04 39 Dec. 11 at Wish 3-2 U 15-10-04 30 Dec. 13 Chi 7-5 W 15-10-04 31 Dec. 15 at Chi 3-2 W 15-10-04 32 Dec. 10 at Atl 4-2 W 15-10-04 34 Dec. 21 LA 0-5 L 19-11-04 35 Dec. 23 Min 1-3 L 19-11-04 36 Dec. 21 LA 0-5 L 19-11-04 37 Dec. 30 at Edm 4-3 W* 21-14-05 40 Jan. 4 Buf 4-3 W* 22-15-06 41 Jan. 18 Wan 4-3 W* 22-15-06 42 Jan. 18 Wan 4-3 W* 22-15-06 43 Jan. 10 Det 5-4 W 22-15-06 44 Jan. 12 at Chi 0-4 L 25-20-06 45 Jan. 14 at Min 4-1 W 23-16-06 46 Mar. 15 Edm 1-5 L 26-30-08 47 Mar. 14 At Min 2-5 L 25-20-06 48 Mar. 15 at Shi 0-3 W 22-15-06 49 Jan. 24 Kl. 4-3 W* 22-15-06 40 Mar. 14 at Min 2-5 L 25-20-06 40 Mar. 15 At Pix At Atl 18	GIVI	DAIE	OPP.	SCORE	W/L	REG.
5 Oct. 16 at NYI 2-5 L 03-02-00   7 Oct. 21 SJ 2-4 L 04-03-00   8 Oct. 23 LA 4-6 L 04-04-00   9 Oct. 26 at Van 3-4 O* 04-02-01   10 Oct. 28 at Cgy 6-5 W 05-04-01   11 Oct. 30 Cbj 5-1 W 06-04-01   12 Nov. 4 Van 1-3 L 06-05-01   13 Nov. 6 Dal 5-0 W 07-05-01   14 Nov. 9 Cgy 2-4 L 07-06-01   15 Nov. 12 at Cbj 5-1 W 08-06-01   16 Nov. 13 at Det 1-3 L 08-07-01   17 Nov. 15 StL 6-3 W 09-07-01   18 Nov. 17 SJ 4-3 W* 10-07-01   19 Nov. 19 NYR 5-1 W 08-06-01   19 Nov. 20 at Dal 4-3 W* 12-07-01   21 Nov. 24 at Van 2-4 L 12-08-01   22 Nov. 27 Min 7-4 W 13-09-01   23 Nov. 27 Min 7-4 W 13-09-01   24 Nov. 30 Atl 2-3 C 13-09-02   25 Dec. 3 at Car 1-2 O* 13-09-03   26 Dec. 4 at TB 5-6 L 13-10-03   26 Dec. 4 at TB 5-6 L 13-10-03   27 Dec. 7 at Fla 3-4 U 15-10-04   30 Dec. 11 at Wh 3-2 W 15-10-04   31 Dec. 15 at Chi 7-5 W 16-10-04   32 Dec. 17 Ott 6-5 W 15-10-04   33 Dec. 19 Mil 3-2 W 19-10-04   34 Dec. 21 LA 0-5 L 19-11-04   35 Dec. 27 Det 3-4 W 19-10-04   36 Dec. 27 Det 3-4 W 19-10-04   37 Dec. 30 at Edm 4-3 W 2-11-04   38 Dec. 21 LA 0-5 L 19-11-04   39 Dec. 11 at Wh 3-2 W 15-10-04   31 Dec. 15 at Chi 7-5 W 16-10-04   31 Dec. 15 at Chi 7-5 W 16-10-04   32 Dec. 17 Ott 6-5 W 15-10-04   33 Dec. 21 LA 0-5 L 19-11-04   34 Dec. 21 LA 0-5 L 19-11-04   35 Dec. 23 Dec. 3 at Edm 4-3 W 2-11-05   39 Jan. 2 Van 4-3 W 2-11-06   44 Jan. 12 at Chi 0-4 W 2-15-06   49 Jan. 8 NYl 3-4 W 2-15-06   49 Jan. 18 L 19-10-06   40 Jan. 4 Buf 4-3 W 2-11-06   41 Jan. 6 Phx 0-2 L 2-11-5-06   42 Jan. 8 NYl 0-3 L 25-20-06   43 Jan. 10 Det 5-4 W 22-15-06   44 Jan. 12 at Chi 0-4 L 22-16-06   47 Jan. 20 Nsh 1-5 L 25-10-06   48 Jan. 22 St. 24-06   49 Jan. 24 StL 4-3 W 25-18-06   49 Jan. 24 StL 4-3 W 25-18-06   40 Jan. 25 St. 26-07   40 Jan. 26 Phx 0-2 L 2-11-5-06   40 Jan. 26 Phx 0-2 L 2-11-5-06   40 Jan. 27 At Na 0-3 L 25-20-06   40 Jan. 28 St. 4 Ana 0-3 L 25-20-06   40 Jan. 20 Nsh 1-5 L 26-30-08   40 Jan. 20 Nsh 1-5 L 26-30-08   40 Jan. 20 St. 2		Oct. 11	at Phi	2-4	L	01-01-00
6 Oct. 18 at NYR 3-1 W 04-02-00 R Oct. 21 SJ 24 L 04-03-00 9 Oct. 26 at Van 3-4 O* 04-04-01 10 Oct. 28 at Cgy 6-5 W 05-04-01 11 Oct. 30 Cbj 5-1 W 06-04-01 12 Nov. 4 Van 1-3 L 06-05-01 13 Nov. 6 Dal 5-0 W 07-05-01 14 Nov. 9 Cgy 2-4 L 07-06-01 14 Nov. 9 Cgy 2-4 L 07-06-01 15 Nov. 12 at Cbj 5-1 W 08-06-01 16 Nov. 13 at Det 1-3 L 08-07-01 17 Nov. 15 StL 6-3 W 09-07-01 18 Nov. 17 SJ 4-3 W* 10-07-01 19 Nov. 19 NYR 5-1 W 11-07-01 19 Nov. 19 NYR 5-1 W 11-07-01 19 Nov. 24 at Van 2-4 L 12-08-01 12 Nov. 25 at Edm 2-3 L 12-09-01 22 Nov. 25 at Edm 2-3 L 12-09-01 25 Dec. 3 at Car 1-2 O* 13-09-03 26 Dec. 4 at TB 5-6 L 13-10-04 27 Dec. 13 Chi 7-5 W 16-10-04 30 Dec. 13 Chi 7-5 W 16-10-04 30 Dec. 13 Chi 7-5 W 16-10-04 31 Dec. 15 at Chi 4-3 W 17-10-04 32 Dec. 17 Ott 6-5 W* 18-10-04 33 Dec. 19 Mtl 3-2 W 19-10-04 34 Dec. 21 LA 0-5 L 19-11-04 35 Dec. 23 At Car 1-2 Co 13-09-03 38 Dec. 27 Det 3-4 W 12-05-05 38 Dec. 23 Min 1-3 L 19-12-04 35 Dec. 23 At Car 1-2 Co 13-05 38 Dec. 21 LA 0-5 L 19-11-04 35 Dec. 23 Min 1-3 L 19-12-05 38 Dec. 21 LA 0-5 L 19-11-04 35 Dec. 21 LA 0-5 L 19-11-04 35 Dec. 23 Min 1-3 L 19-12-05 38 Dec. 21 LA 0-5 L 19-11-04 35 Dec. 21 LA 0-5 L 19-11-06 34 Dec. 21 LA 0-5 L 19-11-04 35 Dec. 21 LA 0-5 L 19-11-06 34 Dec. 21 LA		Oct. 15	at NJ	3-2	W	03-01-00
8 Oct. 23 LA 4-6 L 04-04-01 10 Oct. 28 at Van 3-4 O* 04-04-01 11 Oct. 30 Cbj 5-1 W 06-04-01 12 Nov. 4 Van 1-3 L 06-05-01 13 Nov. 6 Dal 5-0 W 07-05-01 14 Nov. 9 Cgy 2-4 L 07-06-01 15 Nov. 12 at Cbj 5-1 W 08-06-01 16 Nov. 13 at Det 1-3 L 08-07-01 17 Nov. 15 StL 6-3 W 09-07-01 18 Nov. 17 SJ 4-3 W* 10-07-01 19 Nov. 19 NYR 5-1 W 11-07-01 20 Nov. 20 at Dal 4-3 W* 12-07-01 21 Nov. 24 at Van 2-4 L 12-08-01 22 Nov. 25 at Edm 2-3 L 12-09-01 23 Nov. 27 Min 7-4 W 13-09-02 24 Nov. 30 Atl 2-3 O* 13-09-02 25 Dec. 3 at Car 1-2 O* 13-09-03 26 Dec. 4 at TB 5-6 L 13-10-04 29 Dec. 11 at Wsh 3-2 W 15-10-04 30 Dec. 13 Chi 7-5 W 16-10-04 31 Dec. 15 at Chi 4-3 W 17-10-04 32 Dec. 17 Ott 6-5 W* 18-10-04 33 Dec. 19 Mtl 3-2 W 15-10-04 34 Dec. 27 Det 3-4 Chi 4-3 W 17-10-04 35 Dec. 23 Min 1-3 L 19-12-04 36 Dec. 27 Det 3-4 Chi 4-3 W 17-10-04 37 Dec. 27 Det 3-4 Chi 3-2 W 15-10-04 38 Dec. 19 Mtl 3-2 W 15-10-04 39 Dec. 15 at Chi 4-3 W 17-10-04 30 Dec. 15 at Chi 4-3 W 17-10-04 31 Dec. 15 at Chi 4-3 W 17-10-04 32 Dec. 17 Ott 6-5 W* 18-10-04 34 Dec. 27 Det 3-4 Cy 2-3 L 20-13-05 39 Jan. 2 Van 1-2 L 20-14-05 40 Jan. 4 Buf 4-3 W* 21-14-05 41 Jan. 6 Phx 0-2 L 21-15-06 43 Jan. 10 Det 5-4 W 22-15-06 44 Jan. 18 Van 4-3 W 22-15-06 45 Jan. 18 Van 4-3 W 22-15-06 46 Jan. 18 Van 4-3 W 22-15-06 47 Jan. 20 Nsh 1-5 L 22-16-06 48 Jan. 24 StL 4-3 W 22-15-06 49 Jan. 24 StL 4-3 W 22-15-06 50 Feb. 27 at StL 4-3 W 22-15-06 51 Feb. 3 Min 3-4 L 25-20-06 52 Feb. 5 Ana 0-3 L 25-21-06 53 Feb. 7 at Na 2-3 L 25-20-06 54 Feb. 9 at Min 2-3 L 25-20-06 55 Feb. 11 at Cbj 1-3 L 25-20-06 66 Mar. 31 Nsh 2-3 L 25-20-06 67 Feb. 27 at Ana 2-3 L 26-30-07 68 Mar. 12 at StJ 0-4 L 25-20-06 69 Mar. 13 At Ana 2-4 L 26-33-08 70 Mar. 12 at StJ 0-4 L 25-20-06 71 Mar. 12 at Chi 0-4 L 25-20-06 72 Feb. 26 at LA 1-4 L 28-39-08 73 Mar. 22 Cbj 3-4 Cbj 3-4 Cbj 3-4 Cbj 3-4 Cbj 3-7 74 Mar. 19 at Edm 3-2 W 3-2 Cbj 3-4 Cbj 3-00 75 Mar. 26 at LA 1-4 L 28-39-08 76 Mar. 11 Ana 2-6 L 26-33-08 77 Mar. 12 at Nsh 2-3 L 25-20-06 8 Mar. 13 at Chj 2-4 L 29-33-08 8 Apr. 3 Cgy 1-2 L 29-34-08 8 Apr. 3 Cgy 1-2 L 29-34-	6	Oct. 16 Oct. 18				04-02-00
9 Oct. 26 at Van 3-4 O* 04-04-01 10 Oct. 28 at Cgy 6-5 W 05-04-01 11 Oct. 30 Cbj 5-1 W 06-04-01 12 Nov. 4 Van 1-3 L 06-05-01 13 Nov. 6 Dal 5-0 W 07-05-01 14 Nov. 9 Cgy 2-4 L 07-06-01 15 Nov. 12 at Cbj 5-1 W 08-06-01 16 Nov. 13 at Det 1-3 L 08-07-01 17 Nov. 15 StL 6-3 W 09-07-01 18 Nov. 75 SJL 6-3 W 09-07-01 19 Nov. 20 at Dal 4-3 W* 11-07-01 20 Nov. 20 at Dal 4-3 W* 12-07-01 21 Nov. 24 at Van 2-4 L 12-08-01 22 Nov. 25 at Edm 2-3 L 12-09-01 23 Nov. 27 Min 7-4 W 13-09-02 24 Nov. 30 Atl 2-3 U 13-09-02 25 Dec. 3 at Car 1-2 O* 13-09-03 26 Dec. 4 at TB 5-6 L 13-10-03 26 Dec. 4 at TB 5-6 L 13-10-03 27 Dec. 7 at Fla 3-4 O* 13-10-04 28 Dec. 10 at Atl 4-2 W 14-10-04 29 Dec. 11 at Wsh 3-2 W 15-10-04 30 Dec. 15 at Chi 7-5 W 16-10-04 31 Dec. 15 at Chi 7-5 W 16-10-04 34 Dec. 21 LA 0-5 L 19-11-04 35 Dec. 27 Det 3-4 W* 20-12-05 37 Dec. 30 at Edm 4-3 W** 20-12-05 37 Dec. 30 at Edm 4-3 W** 12-04-05 44 Jan. 12 Buf 4-3 W 12-10-04 45 Dec. 21 LA 0-5 L 19-11-04 46 Jan. 18 Wan 4-3 W 2-11-4-05 47 Jan. 8 NYI 3-4 W 22-15-06 48 Jan. 12 at Chi 0-4 L 22-16-06 45 Jan. 14 at Min 4-1 W 23-16-06 45 Jan. 14 at Min 4-1 W 23-16-06 46 Jan. 18 Van 4-3 W 22-15-06 47 Jan. 20 Nsh 1-5 L 22-17-06 48 Jan. 22 Bos 2-6 L 24-18-06 56 Feb. 12 at Nsh 3-5 L 25-20-06 57 Feb. 14 at Nsh 3-5 L 25-20-06 58 Feb. 5 Ana 0-3 L 25-20-06 59 Feb. 19 at SJ 0-4 L 25-27-07 64 Mar. 1 at SJ 1-2 U 2-3-08 76 Mar. 24 Tor 3-4 Tor 3-4 U 2-5 L 22-17-06 77 Mar. 24 Tor 3-4 Tor 3-4 U 2-5 L 22-17-06 78 Feb. 19 at SJ 0-4 L 25-27-07 79 Apr. 5 at Shi 2-4 L 28-30-08 70 Mar. 17 at Cgy 2-5 L 26-30-08 71 Mar. 22 Cbj 5-4 W* 22-33-08 72 Mar. 24 Tor 3-4 Cbj 1-3 L 25-20-06 73 Mar. 24 Tor 3-4 Cbj 1-3 L 25-20-06 74 Mar. 1 at SJ 1-2 U 2-3-08 75 Mar. 28 at Ana 2-5 L 28-30-08 76 Mar. 31 Nsh 2-3 L 25-20-06 77 Mar. 12 at Chi 3-4 U 2-4 L 25-27-07 79 Mar. 29 at SJ 0-4 L 28-30-08 70 Mar. 14 At Min 2-3 L 25-20-06 71 Mar. 12 At Nsh 2-3 L 25-20-06 72 Mar. 24 Tor 3-4 Cbj 1-3 L 25-20-06 73 Mar. 24 Tor 3-4 Cbj 1-3 L 25-20-07 74 Mar. 26 At LA 1-4 L 28-30-08 77 Apr. 5 at Slb 1-4 Cbj 2-4 L 29-30-08 79 Apr. 5 at Slb 1-4	7	Oct. 21 Oct. 23			L	
11 Oct. 30 Cbj 5-1 W 06-04-01 12 Nov. 4 Van 1-3 L 06-05-01 13 Nov. 6 Dal 5-0 W 07-05-01 14 Nov. 9 Cgy 2-4 L 07-06-01 15 Nov. 12 at Cbj 5-1 W 08-06-01 16 Nov. 13 at Det 1-3 L 08-07-01 17 Nov. 15 StL 6-3 W 09-07-01 18 Nov. 17 SJ 4-3 W* 10-07-01 19 Nov. 19 NYR 5-1 W 11-07-01 20 Nov. 20 at Dal 4-3 W** 12-07-01 21 Nov. 25 at Edm 2-3 L 12-09-01 22 Nov. 25 at Edm 2-3 L 12-09-01 23 Nov. 27 Min 7-4 W 13-09-01 24 Nov. 30 Ati 2-3 O* 13-09-02 25 Dec. 3 at Car 1-2 O* 13-09-03 26 Dec. 4 at TB 5-6 L 13-10-04 27 Dec. 7 at Fla 3-4 O* 13-10-04 28 Dec. 10 at Atl 4-2 W 14-10-04 30 Dec. 11 at Wsh 3-2 W 15-10-04 31 Dec. 15 at Chi 7-5 W 16-10-04 32 Dec. 17 Ott 6-5 W* 18-10-04 33 Dec. 19 Mtl 3-2 W 19-10-04 34 Dec. 21 LA 0-5 L 19-11-04 35 Dec. 27 Det 3-4 W** 20-12-05 37 Dec. 20 at Edm 4-3 W** 20-12-05 39 Jan. 2 Van 4-3 W** 21-15-06 44 Jan. 12 at Chi 0-4 L 22-16-06 45 Jan. 14 at Min 4-1 W 23-16-06 46 Jan. 14 at Min 4-1 W 23-16-06 47 Jan. 20 Nsh 1-5 L 20-13-05 55 Feb. 1 at Chi 0-4 L 22-16-06 48 Jan. 12 at Chi 0-4 L 22-16-06 49 Jan. 24 StL 4-3 W 22-15-06 50 Feb. 23 Edm 1-5 L 25-20-06 51 Feb. 3 Min 2-3 L 25-20-06 53 Feb. 7 at Pix 2-5 L 25-90-06 54 Feb. 9 at Min 2-3 L 25-20-06 55 Feb. 10 at Stl 4-3 W 25-18-06 56 Feb. 12 at Nsh 2-5 L 25-20-06 57 Feb. 1 at Chi 2-3 C 2-4 L 25-20-06 58 Feb. 16 Pit 2-3 O** 25-26-07 59 Feb. 19 at SJL 0-4 L 25-20-06 50 Mar. 11 Ana 2-6 L 26-33-08 66 Mar. 24 Tibh 2-3 L 26-30-07 67 Mar. 11 Ana 2-6 L 26-33-08 68 Mar. 12 at Nsh 2-4 L 26-34-08 70 Mar. 24 Tibh 2-3 L 26-30-07 64 Mar. 1 at SJ 1-2 O** 26-30-08 77 Mar. 24 Tibh 2-3 L 26-30-07 78 Mar. 24 Tibh 2-3 L 26-30-07 79 Mar. 24 Tibh 2-3 L 26-30-07 70 Mar. 17 At Mar. 2-4 L 26-33-08 71 Mar. 24 Tibh 2-3 L 29-41-08 72 Mar. 24 Tibh 2-3 L 29-41-08 73 Mar. 24 Tibh 2-3 L 29-41-08 74 Mar. 25 Cbj 5-4 W** 28-36-08 75 Mar. 24 Tibh 2-3 L 29-42-08 76 Mar. 31 Nsh 2-3 L 28-39-08 77 Mar. 14 Tibh 2-4 L 28-39-08 78 Apr. 3 Cgy 1-2 L 29-41-08 79 Apr. 5 at Stl 1-3 L 29-42-08 79 Apr. 5 at Stl 1-3 L	9	Oct. 26	at Van	3-4		04-04-01
13 Nov. 6 Dal 5-0 W 07-05-01 14 Nov. 9 Cgy 2-4 L 07-06-01 15 Nov. 12 at Cbj 5-1 W 08-06-01 16 Nov. 13 at Det 1-3 L 08-07-01 17 Nov. 15 StL 6-3 W 9-07-01 18 Nov. 17 SJ 4-3 W* 10-07-01 19 Nov. 19 NYR 5-1 W 11-07-01 20 Nov. 20 at Dal 4-3 W** 12-07-01 21 Nov. 25 at Edm 2-3 L 12-08-01 22 Nov. 25 at Edm 2-3 L 12-09-01 23 Nov. 27 Min 7-4 W 13-09-02 25 Dec. 3 at Car 1-2 O* 13-09-03 26 Dec. 4 at TB 5-6 L 13-10-03 27 Dec. 7 at Fla 3-4 O* 13-10-04 28 Dec. 10 at Atl 4-2 W 14-10-04 30 Dec. 13 Chi 7-5 W 16-10-04 31 Dec. 15 at Chi 4-3 W 15-10-04 32 Dec. 17 Ott 6-5 W* 18-10-04 33 Dec. 17 Ott 6-5 W 18-10-04 34 Dec. 21 LA 0-5 L 19-11-04 35 Dec. 23 Min 1-3 L 19-12-04 36 Dec. 27 Det 3-4 O* 19-11-04 37 Dec. 23 Min 1-3 L 19-12-04 38 Dec. 21 LA 0-5 L 19-11-04 39 Jan. 2 Van 1-2 L 20-13-05 39 Jan. 2 Van 1-2 L 20-13-05 40 Jan. 8 NY 4-3 W* 21-14-05 41 Jan. 6 Phx 0-2 L 21-15-05 44 Jan. 12 at Chi 0-4 L 22-16-06 44 Jan. 12 at Chi 0-4 L 22-16-06 45 Jan. 14 at Min 4-1 W 22-16-06 46 Jan. 18 Van 4-3 W 22-15-06 47 Jan. 20 Nsh 1-5 L 24-18-06 48 Jan. 20 Nsh 1-5 L 24-18-06 50 Feb. 22 at StL 4-3 W 25-18-06 51 Feb. 3 Min 3-4 L 25-20-06 51 Feb. 5 Ana 0-3 L 25-20-06 52 Feb. 1 at Nsh 3-5 L 25-20-06 53 Feb. 7 at Pix 0-3 L 25-20-06 54 Feb. 9 at Min 2-3 L 25-20-06 55 Feb. 11 at Cbj 1-3 L 25-20-06 56 Mar. 1 at SJ 1-2 U 2-3 Cbj 3-08 57 Mar. 24 Thin Ana 2-4 L 26-30-08 57 Mar. 25 Edm 1-5 L 26-30-08 58 Feb. 10 Pit 2-3 Cbj 3-4 U 2-3 Cbj 3-08 59 Feb. 21 at Nsh 3-5 L 25-20-06 50 Feb. 22 at StL 4-3 W 25-18-06 50 Mar. 1 at SJ 1-2 U 2-3 Cbj 3-4 U 2-3 50 Mar. 24 Thin Ana 2-6 L 26-30-08 56 Feb. 12 at Nsh 3-5 L 25-20-06 57 Feb. 26 at LA 3-4 L 26-33-08 58 Feb. 17 at Pix 0-3 L 25-20-06 59 Feb. 20 at StL 4-3 W 25-18-06 50 Mar. 1 at SJ 1-2 U 2-3 Cbj 3-4 U 2-	11	Oct. 30	Cbj	5-1	W	06-04-01
15 Nov. 12 at Cbj 5-1 W 08-06-01 16 Nov. 13 at Det 1-3 L 08-07-01 17 Nov. 15 StL 6-3 W 09-07-01 18 Nov. 17 SJ 4-3 W* 10-07-01 19 Nov. 19 NYR 5-1 W 11-07-01 20 Nov. 20 at Dal 4-3 W** 12-07-01 21 Nov. 24 at Van 2-4 L 12-08-01 22 Nov. 25 at Edm 2-3 L 12-09-01 24 Nov. 30 Atl 2-3 O* 13-09-02 25 Dec. 3 at Car 1-2 O* 13-09-02 26 Dec. 4 at TB 5-6 L 13-10-03 27 Dec. 7 at Fla 3-4 O* 13-10-04 28 Dec. 10 at Atl 4-2 W 14-10-04 29 Dec. 11 at Wsh 3-2 W 15-10-04 30 Dec. 13 Chi 7-5 W 16-10-04 31 Dec. 15 at Chi 4-3 W 17-10-04 32 Dec. 17 Ott 6-5 W* 18-10-04 33 Dec. 19 Mtl 3-2 W 19-10-04 34 Dec. 21 LA 0-5 L 19-10-04 35 Dec. 23 Mlin 1-3 L 19-12-04 36 Dec. 27 Det 3-4 O* 19-12-05 37 Dec. 23 Mlin 1-3 L 19-12-04 38 Dec. 21 LA 0-5 L 19-110-04 39 Dec. 21 LA 0-5 L 19-110-04 31 Dec. 15 at Chi 4-3 W 2-12-05 32 Dec. 30 at Edm 4-3 W** 20-12-05 33 Dec. 21 LA 0-5 L 19-110-04 34 Dec. 21 LA 0-5 L 19-110-04 35 Dec. 23 Mlin 1-3 L 19-12-04 36 Dec. 27 Det 3-4 O* 19-12-05 37 Dec. 30 at Edm 4-3 W** 20-12-05 38 Dec. 31 at Cgy 2-3 L 20-13-05 40 Jan. 4 Buf 4-3 W** 20-12-05 41 Jan. 6 Phx 0-2 L 21-15-06 42 Jan. 8 NYI 3-4 O* 21-15-06 44 Jan. 12 at Chi 0-4 L 22-16-06 45 Jan. 14 at Min 4-1 W 23-16-06 45 Jan. 14 at Min 4-1 W 23-16-06 46 Jan. 18 Van 4-3 W* 21-15-06 47 Jan. 20 Nsh 1-5 L 24-17-06 48 Jan. 22 Bos 2-6 L 24-18-06 49 Jan. 24 StL 4-3 W 25-20-06 51 Feb. 5 Ana 0-3 L 25-20-06 52 Feb. 11 at Cbj 1-3 L 25-20-06 54 Feb. 5 Ana 0-3 L 25-20-06 55 Feb. 11 at Cbj 1-3 L 25-20-06 66 Mar. 8 at Min 2-3 L 25-20-06 67 Feb. 22 at StL 4-3 W 26-27-07 60 Feb. 22 at StL 4-3 W 26-27-07 61 Feb. 23 Edm 1-5 L 26-30-08 66 Mar. 1 at SJ 1-2 O** 26-30-08 67 Mar. 11 Ana 2-6 L 26-30-08 68 Mar. 12 at Nsh 2-3 L 26-30-08 79 Apr. 5 at StL 1-3 L 29-41-08 70 Mar. 17 at Cgy 2-5 L 26-30-08 71 Mar. 24 Tor 3-4 L 28-30-08 72 Mar. 22 Cbj 5-4 W** 28-36-08 73 Mar. 24 Tor 3-4 L 28-39-08 74 Mar. 14 At Phx 4-3 W** 29-40-08 75 Mar. 24 L 26-34-08 76 Mar. 31 Nsh 2-3 L 26-30-08 77 Apr. 5 at StL 1-3 L 29-43-08	13	Nov. 6	Dal	5-0	W	
16         Nov. 13         at Det         1.3         L         08-07-01           17         Nov. 17         SJ         4-3         W*         10-07-01           18         Nov. 17         SJ         4-3         W*         10-07-01           19         Nov. 19         NYR         5-1         W         11-07-01           20         Nov. 20         at Dal         4-3         W**         12-07-01           21         Nov. 27         Min         7-4         W         13-09-01           23         Nov. 27         Min         7-4         W         13-09-02           24         Nov. 30         Atl         2-3         0*         13-09-03           25         Dec. 3         at Car         1-2         0*         13-09-03           26         Dec. 4         at TB         5-6         L         13-10-03           26         Dec. 30         at Car         1-2         0*         13-09-03           27         Dec. 31         at Car         1-2         0*         13-09-03           28         Dec. 10         at Atl         4-2         W         14-10-04           29         Dec. 13			Cgy at Cbi			
18 Nov. 17 SJ 4-3 W* 10-07-01 19 Nov. 19 NYR 5-1 W 11-07-01 20 Nov. 20 at Dal 4-3 W** 12-07-01 21 Nov. 24 at Van 2-4 L 12-08-01 22 Nov. 25 at Edm 2-3 L 12-09-01 24 Nov. 30 Atl 2-3 O* 13-09-02 25 Dec. 3 at Car 1-2 O* 13-09-02 26 Dec. 4 at TB 5-6 L 13-10-03 27 Dec. 7 at Fla 3-4 O* 13-10-04 28 Dec. 10 at Atl 4-2 W 14-10-04 29 Dec. 11 at Wsh 3-2 W 15-10-04 30 Dec. 13 Chi 7-5 W 16-10-04 31 Dec. 15 at Chi 4-3 W 17-10-04 32 Dec. 17 Ott 6-5 W* 18-10-04 33 Dec. 19 Mtl 3-2 W 19-10-04 34 Dec. 21 LA 0-5 L 19-11-04 35 Dec. 23 Min 1-3 L 19-12-05 37 Dec. 30 at Edm 4-3 W** 20-12-05 38 Dec. 27 Det 3-4 O* 19-12-05 39 Jan. 2 Van 1-2 L 20-13-05 39 Jan. 2 Van 1-2 L 20-13-05 40 Jan. 4 Buf 4-3 W* 21-14-05 41 Jan. 6 Phx 0-2 L 21-15-06 42 Jan. 8 NYI 3-4 O* 21-15-06 43 Jan. 10 Det 5-4 W 22-15-06 44 Jan. 12 at Chi 0-4 L 22-16-06 45 Jan. 18 Van 4-3 W 25-18-06 46 Jan. 18 Van 4-3 W 25-18-06 47 Jan. 20 Nsh 1-5 L 24-17-06 48 Jan. 20 Nsh 1-5 L 24-17-06 51 Feb. 3 Min 3-4 L 25-20-06 52 Feb. 5 Ana 0-3 L 25-21-06 53 Feb. 7 at Phx 0-3 L 25-20-06 54 Feb. 9 at Min 2-3 L 25-20-06 55 Feb. 11 at Cbj 1-3 L 25-20-06 56 Feb. 12 at Nsh 3-5 L 25-20-06 57 Feb. 22 at Stl. 4-3 W 25-18-06 58 Feb. 19 at SJ 0-4 L 25-20-07 59 Feb. 19 at SJ 0-4 L 25-20-07 50 Feb. 22 at Stl. 4-3 W 25-18-06 50 Mar. 5 Edm 1-5 L 26-38-07 51 Mar. 1 Ana 2-6 L 26-39-07 52 Feb. 26 at LA 3-4 L 26-29-07 54 Feb. 27 at Ana 2-3 L 25-21-06 56 Feb. 12 at Nsh 2-3 L 25-20-06 57 Feb. 19 at SJ 0-4 L 25-27-07 58 Feb. 19 at SJ 0-4 L 25-20-06 59 Feb. 19 at SJ 0-4 L 25-27-07 50 Feb. 22 at Stl. 4-3 W 25-18-06 50 Mar. 1 Ana 2-4 L 26-34-08 51 Mar. 1 Ana 2-6 L 26-33-08 52 Feb. 3 Ana 1-5 L 26-34-08 53 Mar. 1 Ana 2-6 L 26-33-08 54 Feb. 27 at Ana 2-3 L 26-30-07 54 Mar. 26 at LA 3-4 L 26-39-07 55 Feb. 17 at Cyy 2-5 L 26-30-08 56 Mar. 1 Ana 2-6 L 26-33-08 57 Mar. 28 at Ana 4-5 L 26-34-08 58 Mar. 1 Ana 2-6 L 26-33-08 59 Mar. 1 Ara 2-7 at Ana 2-3 L 26-30-07 50 Mar. 1 Ara 2-4 L 26-34-08 51 Mar. 24 Tor 3-4 L 26-34-08 52 Mar. 24 Tor 3-4 L 26-34-08 53 Mar. 24 Tor 3-4 L 26-34-08 54 Mar. 1 Ara 2-4 L 26-34-08 55 Mar. 29 -4	16	Nov. 13	at Det	1-3 6-3	L	08-07-01
20 Nov. 20 at Dal 4-3 W** 12-07-01 21 Nov. 24 at Van 2-4 L 12-08-01 22 Nov. 25 at Edm 2-3 L 12-09-01 24 Nov. 30 Atl 2-3 O* 13-09-02 25 Dec. 3 at Car 1-2 O* 13-09-03 26 Dec. 4 at TB 5-6 L 13-10-03 27 Dec. 7 at Fla 3-4 O* 13-10-04 29 Dec. 10 at Atl 4-2 W 14-10-04 29 Dec. 11 at Wsh 3-2 W 15-10-04 30 Dec. 13 Chi 7-5 W 16-10-04 31 Dec. 15 at Chi 4-3 W 17-10-04 31 Dec. 15 at Chi 4-3 W 17-10-04 32 Dec. 17 Ott 6-5 W* 18-10-04 32 Dec. 17 Ott 6-5 W* 18-10-04 33 Dec. 19 Mtl 3-2 W 19-10-04 34 Dec. 21 LA 0-5 L 19-11-04 35 Dec. 27 Det 3-4 O* 19-12-05 37 Dec. 30 at Edm 4-3 W** 20-12-05 39 Jan. 2 Van 1-2 L 20-13-05 39 Jan. 2 Van 1-2 L 20-13-05 41 Jan. 6 Phx 0-2 L 21-15-06 42 Jan. 8 NYl 3-4 O* 21-15-06 44 Jan. 12 at Chi 0-4 L 22-16-06 44 Jan. 12 at Chi 0-4 L 22-16-06 44 Jan. 12 at Chi 0-4 L 22-16-06 49 Jan. 20 Nsh 1-5 L 24-17-06 49 Jan. 20 Nsh 1-5 L 24-17-06 49 Jan. 20 Nsh 1-5 L 24-18-06 51 Feb. 3 Min 3-4 L 25-20-06 Feb. 22 at Stl. 4-3 W 25-18-06 Feb. 12 at Nsh 3-5 L 25-20-06 Feb. 22 at Stl. 4-3 W 25-18-06 Mar. 5 Feb. 27 at Ana 2-3 L 25-20-06 Feb. 22 at Stl. 4-3 W 26-27-07 61 Feb. 23 Edm 1-5 L 26-30-07 72 Mar. 14 at Nsh 3-5 L 25-20-06 Feb. 26 at LA 3-4 L 26-30-07 72 Mar. 15 L 26-30-08 Mar. 14 at Nsh 2-3 L 25-20-06 Mar. 15 Edm 1-5 L 26-30-07 Mar. 11 Ana 2-6 L 26-33-08 Mar. 12 at Chi 1-5 L 26-30-07 Mar. 14 at Nsh 2-3 L 25-20-06 Mar. 15 Edm 1-5 L 26-30-07 Mar. 14 at Nsh 3-5 L 25-20-06 Mar. 15 Edm 1-5 L 26-30-07 Mar. 11 Ana 2-6 L 26-30-07 Mar. 12 At Chi 3-4 L 28-30-08 Mar. 12 at Chi 3-4 L 26-30-07 Mar. 14 Ana 2-6 L 26-30-07 Mar. 17 at Cgy 2-5 L 26-30-08 Mar. 12 at Chi 3-2 Apr. 3 at Shan 2-4 L 26-30-07 Mar. 14 Ana 2-6 L 26-30-07 Mar. 14 Ana 2-6 L 26-30-07 Mar. 14 Ana 2-6 L 26-30-08 Mar. 15 Apr. 20 Apr. 5 at Shl. 2-3 L 28-40-08 Mar. 16 at LA	18	Nov. 17	SJ	4-3	W*	10-07-01
22 Nov. 25	20	Nov. 20	at Dal	4-3	W**	12-07-01
24 Nov. 30 Atl 2-3 O* 13-09-02 25 Dec. 3 at Car 1-2 O* 13-09-03 26 Dec. 4 at TB 5-6 L 13-10-03 27 Dec. 7 at Fla 3-4 O* 13-10-04 28 Dec. 10 at Atl 4-2 W 14-10-04 39 Dec. 11 at Wsh 3-2 W 15-10-04 30 Dec. 13 Chi 7-5 W 16-10-04 31 Dec. 15 at Chi 4-3 W 17-10-04 32 Dec. 17 Ott 6-5 W* 18-10-04 33 Dec. 19 Mtl 3-2 W 19-10-04 34 Dec. 21 LA 0-5 L 19-11-04 35 Dec. 23 Min 1-3 L 19-12-05 36 Dec. 27 Det 3-4 O* 19-12-05 37 Dec. 30 at Edm 4-3 W** 20-12-05 38 Dec. 31 at Cgy 2-3 L 20-13-05 40 Jan. 4 Buf 4-3 W* 21-14-05 41 Jan. 6 Phx 0-2 L 21-15-06 42 Jan. 8 NYI 3-4 O* 21-15-06 44 Jan. 12 at Chi 0-4 L 22-16-06 45 Jan. 14 at Min 4-1 W 23-16-06 46 Jan. 18 Van 4-3 W* 24-16-06 47 Jan. 20 Nsh 1-5 L 24-17-06 48 Jan. 22 Bos 2-6 L 24-18-06 50 Jan. 24 Stl. 4-3 W 25-18-06 51 Feb. 3 Min 3-4 L 25-20-06 52 Feb. 5 Ana 0-3 L 25-21-06 54 Feb. 9 at Min 2-3 L 25-21-06 55 Feb. 11 at Cgy 1-9 L 25-26-06 56 Feb. 12 at Nsh 3-5 L 25-20-06 57 Feb. 14 Cgy 1-9 L 25-26-06 58 Feb. 10 at Syl. 24-14 L 26-34-08 59 Mar. 15 Edm 1-5 L 26-31-08 60 Mar. 1 at SJ 1-2 O** 25-26-07 61 Feb. 23 Edm 1-5 L 26-31-08 63 Mar. 12 at SJ 1-2 O** 25-26-07 64 Mar. 1 at SJ 1-2 O** 25-26-07 65 Feb. 22 at Stl. 4-3 W 26-27-07 66 Mar. 8 at Min 2-5 L 26-31-08 67 Mar. 1 at SJ 1-2 O** 26-33-08 68 Mar. 12 at SJ 1-2 O** 26-33-08 69 Mar. 14 Ana 2-4 L 26-34-08 60 Mar. 14 Ana 2-4 L 26-34-08 61 Mar. 15 Edm 1-5 L 26-31-08 62 Feb. 26 at LA 3-4 L 26-39-07 63 Feb. 27 at Ana 2-3 L 26-31-08 64 Mar. 1 at SJ 1-2 O** 26-30-08 65 Mar. 5 Edm 1-5 L 26-31-08 66 Mar. 8 at Min 2-5 L 26-31-08 67 Mar. 17 at Cgy 2-5 L 26-31-08 68 Mar. 12 at SJ 1-2 O** 26-30-08 69 Mar. 14 Ana 2-4 L 26-33-08 60 Mar. 15 Ana 2-4 L 26-34-08 61 Mar. 16 at Van 2-4 L 26-34-08 62 Apr. 7 at Dal 2-4 L 28-38-08 63 Apr. 7 at Dal 2-4 L 29-41-08 64 Mar. 1 at SJ 1-2 O** 26-30-08 65 Mar. 29 Edm 1-5 L 26-31-08 66 Mar. 31 Nsh 2-3 L 26-24-06 67 Mar. 31 Nsh 2-3 L 26-24-06 68 Mar. 41 Ana 4-5 L 28-39-08 69 Mar. 14 Ana 4-5 L 28-39-08 60 Mar. 15 Ana 2-4 L 26-34-08 61 Mar. 29 Apr. 5 at Stl. 1-3 L 29-42-08 61 Apr. 7 at Dal 2-4 L 29-41-08 61 Apr. 9 Apr. 5 at	22			2-4 2-3	L L	
25 Dec. 3 at Car 1-2 O* 13-09-03 26 Dec. 4 at TB 5-6 L 13-10-03 27 Dec. 7 at Fla 3-4 O* 13-10-04 28 Dec. 10 at At1 4-2 W 14-10-04 29 Dec. 11 at Wsh 3-2 W 15-10-04 30 Dec. 13 Chi 7-5 W 16-10-04 31 Dec. 15 at Chi 4-3 W 17-10-04 32 Dec. 17 Ott 6-5 W* 18-10-04 32 Dec. 17 Ott 6-5 W* 18-10-04 34 Dec. 21 LA 0-5 L 19-11-04 35 Dec. 23 Min 1-3 L 19-12-05 36 Dec. 23 Min 1-3 L 19-12-05 37 Dec. 30 at Edm 4-3 W** 20-12-05 38 Dec. 31 at Cgy 2-3 L 20-13-05 38 Dec. 31 at Cgy 2-3 L 20-13-05 39 Jan. 2 Van 1-2 L 20-14-05 42 Jan. 8 NYI 3-4 O* 21-15-06 44 Jan. 12 at Chi 0-4 L 22-16-06 44 Jan. 12 at Chi 0-4 L 22-16-06 45 Jan. 14 at Min 4-1 W 23-16-06 46 Jan. 18 Van 4-3 W* 24-16-06 49 Jan. 24 StL 4-3 W 25-18-06 51 Feb. 3 Min 3-4 L 25-20-06 51 Feb. 3 Min 3-4 L 25-20-06 51 Feb. 3 Min 3-4 L 25-20-06 51 Feb. 1 at Cbj 1-3 L 25-21-06 51 Feb. 3 Min 3-4 L 25-20-06 51 Feb. 1 at Cbj 1-3 L 25-22-06 62 Feb. 5 Ana 0-3 L 25-21-06 56 Feb. 11 at Cbj 1-3 L 25-22-06 56 Feb. 12 at Nsh 3-5 L 25-23-06 56 Feb. 12 at Nsh 3-5 L 25-23-06 62 Feb. 26 at LA 3-4 L 26-29-07 56 Feb. 12 at Nsh 2-5 L 26-30-08 Mar. 14 Ana 2-6 L 26-31-08 Mar. 15 L 26-31-08 Mar. 15 L 26-31-08 Mar. 16 at Van 2-4 L 26-33-08 Mar. 17 at Cgy 2-5 L 26-30-08 Mar. 22 W** 27-36-08 Mar. 24 L 26-33-08 Mar. 24 L 26-33-08 Mar. 24 L 26-33-08 Mar. 24 L 26-33-08 Mar.		Nov. 27 Nov. 30				
27         Dec. 7         at Fla         3-4         0*         13-10-04           28         Dec. 10         at Atl         4-2         W         14-10-04           30         Dec. 13         Chi         7-5         W         16-10-04           31         Dec. 15         at Chi         4-3         W         17-10-04           32         Dec. 17         Ott         6-5         W*         18-10-04           33         Dec. 19         Mtl         3-2         W         19-10-04           34         Dec. 21         LA         0-5         L         19-11-04           35         Dec. 27         Det         3-4         0*         19-12-05           36         Dec. 27         Det         3-4         0*         19-12-05           37         Dec. 30         at Edm         4-3         W**         20-12-05           38         Dec. 31         at Cgy         2-3         L         20-13-05           39         Jan. 2         Van         1-2         L         20-14-05           40         Jan. 4         Buf         4-3         W*         21-14-05           41         Jan. 20         <	25	Dec. 3	at Car	1-2	0*	13-09-03
29 Dec. 11 at Wsh 3-2 W 15-10-04 31 Dec. 15 at Chi 7-5 W 16-10-04 32 Dec. 17 Ott 6-5 W* 18-10-04 33 Dec. 19 Mtl 3-2 W 19-10-04 34 Dec. 21 LA 0-5 L 19-11-04 35 Dec. 23 Min 1-3 L 19-12-04 36 Dec. 23 Min 1-3 L 19-12-04 37 Dec. 30 at Edm 4-3 W** 20-12-05 38 Dec. 30 at Edm 4-3 W** 20-12-05 39 Jan. 2 Van 1-2 L 20-13-05 39 Jan. 2 Van 1-2 L 20-13-05 40 Jan. 4 Buf 4-3 W* 21-14-05 41 Jan. 6 Phx 0-2 L 21-15-06 42 Jan. 8 NYI 3-4 0* 21-15-06 43 Jan. 10 Det 5-4 W 22-15-06 44 Jan. 12 at Chi 0-4 L 22-16-06 45 Jan. 14 at Min 4-1 W 23-16-06 46 Jan. 18 Van 4-3 W* 24-16-06 47 Jan. 20 Nsh 1-5 L 24-17-06 48 Jan. 22 Bos 2-6 L 24-18-06 49 Jan. 24 StL 4-3 W 25-18-06 50 Jan. 26 Phx 2-5 L 25-19-06 51 Feb. 3 Min 3-4 L 25-20-06 52 Feb. 5 Ana 0-3 L 25-21-06 53 Feb. 7 at Phx 0-3 L 25-23-06 54 Feb. 9 at Min 2-3 L 25-23-06 55 Feb. 11 at Cbj 1-3 L 25-22-06 56 Feb. 12 at Nsh 3-5 L 25-25-06 57 Feb. 14 Cgy 1-9 L 25-26-07 58 Feb. 16 Pit 2-3 O* 25-26-07 59 Feb. 19 at SJ 0-4 L 26-28-07 60 Feb. 22 at StL 4-3 W 25-26-07 61 Feb. 23 Edm 1-5 L 26-30-08 68 Mar. 12 at SJ 1-2 O* 25-26-07 69 Feb. 27 at Ana 2-3 L 26-20-08 60 Mar. 5 Edm 1-5 L 26-30-08 61 Feb. 22 Edm 1-5 L 26-30-08 62 Feb. 27 at Ana 2-3 L 26-30-08 63 Mar. 14 at SJ 1-2 O* 26-30-08 64 Mar. 1 at SJ 1-2 O* 26-30-08 65 Mar. 5 Edm 1-5 L 26-31-08 66 Mar. 8 at Min 2-5 L 26-30-08 67 Mar. 11 Ana 2-6 L 26-33-08 68 Mar. 12 at Nsh 2-4 L 26-34-08 69 Mar. 16 at Van 2-4 L 26-34-08 60 Mar. 17 at Cgy 2-5 L 26-30-08 61 Mar. 20 At Nsh 2-3 L 26-30-07 62 Feb. 27 at Ana 2-3 L 26-30-07 63 Feb. 27 at Ana 2-3 L 26-30-07 64 Mar. 1 at SJ 1-2 O* 26-30-08 65 Mar. 5 Edm 1-5 L 26-31-08 66 Mar. 8 at Min 2-5 L 26-30-08 67 Mar. 11 Ana 2-6 L 26-33-08 68 Mar. 12 at Nsh 2-4 L 26-34-08 79 Mar. 26 at LA 1-4 L 28-38-08 70 Mar. 17 at Cgy 2-5 L 26-30-08 71 Mar. 19 at Edm 3-2 W* 27-36-08 72 Mar. 22 Cbj 5-4 W* 28-36-08 73 Mar. 24 Tor 3-4 L 28-38-08 74 Mar. 26 at LA 1-4 L 28-38-08 75 Mar. 27 Apr. 5 at SL 1-3 80 Apr. 7 at Dal 2-4 L 29-41-08 80 Apr. 7 at Dal 2-4 L 29-41-08 80 Apr. 7 at Dal 2-4 L 29-43-08	27	Dec. 7	at Fla	3-4	0*	13-10-04
31 Dec. 15 at Chi 4-3 W 17-10-04 32 Dec. 17 Ott 6-5 W* 18-10-04 33 Dec. 19 Mtl 3-2 W 19-10-04 34 Dec. 21 LA 0-5 L 19-11-04 35 Dec. 23 Min 1-3 L 19-12-05 36 Dec. 27 Det 3-4 O* 19-12-05 37 Dec. 30 at Edm 4-3 W** 20-12-05 38 Dec. 31 at Cgy 2-3 L 20-13-05 39 Jan. 2 Van 1-2 L 20-14-05 40 Jan. 4 Buf 4-3 W* 21-15-05 41 Jan. 6 Phx 0-2 L 21-15-05 42 Jan. 8 NYI 3-4 O* 21-15-05 43 Jan. 10 Det 5-4 W 21-15-06 44 Jan. 12 at Chi 0-4 L 22-16-06 45 Jan. 14 at Min 4-1 W 23-16-06 46 Jan. 18 Van 4-3 W* 24-16-06 47 Jan. 20 Nsh 1-5 L 24-17-06 48 Jan. 22 Bos 2-6 L 24-18-06 49 Jan. 24 StL 4-3 W 25-18-06 50 Jan. 26 Phx 2-5 L 25-19-06 51 Feb. 3 Min 3-4 L 25-20-06 52 Feb. 5 Ana 0-3 L 25-21-06 53 Feb. 7 at Phx 0-3 L 25-21-06 54 Feb. 9 at Min 2-3 L 25-23-06 55 Feb. 11 at Cbj 1-3 L 25-23-06 56 Feb. 12 at Nsh 3-5 L 25-23-06 57 Feb. 14 Cgy 1-9 L 25-26-06 58 Feb. 16 Pit 2-3 O* 25-26-07 59 Feb. 19 at SJ 0-4 L 25-27-07 60 Feb. 22 at StL 4-3 W 26-27-07 61 Feb. 23 Edm 1-5 L 26-31-08 68 Mar. 12 at Nsh 2-4 L 26-31-08 69 Mar. 1 at SJ 1-2 O** 26-30-08 60 Mar. 5 Edm 1-5 L 26-31-08 61 Mar. 1 at SJ 1-2 O** 26-30-08 62 Mar. 1 at SJ 1-2 O** 26-30-08 63 Mar. 24 Tor 3-4 L 26-31-08 64 Mar. 1 at SJ 1-2 O** 26-30-08 65 Mar. 5 Edm 1-5 L 26-31-08 66 Mar. 8 at Min 2-5 L 26-31-08 67 Mar. 1 at Cyj 2-5 L 26-31-08 68 Mar. 12 at Nsh 2-4 L 26-33-08 69 Mar. 14 Ana 2-6 L 26-33-08 60 Mar. 15 Edm 1-5 L 26-31-08 61 Mar. 17 at Cgy 2-5 L 26-31-08 62 Feb. 27 at Ana 2-3 L 26-30-08 63 Mar. 12 at Nsh 2-4 L 26-33-08 64 Mar. 1 at SJ 1-2 O** 26-30-08 65 Mar. 5 Edm 1-5 L 26-31-08 67 Mar. 10 Ana 2-4 L 26-33-08 68 Mar. 12 at Nsh 2-4 L 26-33-08 69 Mar. 14 Ana 2-6 L 26-33-08 60 Mar. 17 at Cgy 2-5 L 26-36-08 71 Mar. 19 at Edm 3-2 W** 27-36-08 72 Mar. 22 Cbj 5-4-06 73 Apr. 5 at StL 1-3 L 29-42-08 74 Mar. 26 at LA 1-4 L 28-38-08 75 Mar. 27 Apr. 5 at StL 1-3 76 Apr. 7 at Dal 2-4 L 29-41-08 77 Apr. 5 at StL 1-3 78 Apr. 7 at Dal 2-4 L 29-42-08 79 Apr. 7 at Dal 2-4 L 29-43-08						
33 Dec. 19 Mtl 3-2 W 19-10-04 34 Dec. 21 LA 0-5 L 19-11-04 35 Dec. 23 Min 1-3 L 19-12-04 36 Dec. 27 Det 3-4 0* 19-12-05 37 Dec. 30 at Edm 4-3 W** 20-12-05 38 Dec. 31 at Cgy 2-3 L 20-13-05 39 Jan. 2 Van 1-2 L 20-14-05 40 Jan. 4 Buf 4-3 W* 21-14-05 41 Jan. 6 Phx 0-2 L 21-15-06 42 Jan. 8 NYI 3-4 0* 21-15-06 43 Jan. 10 Det 5-4 W 22-15-06 44 Jan. 12 at Chi 0-4 L 22-16-06 45 Jan. 14 at Min 4-1 W 23-16-06 46 Jan. 18 Van 4-3 W* 24-16-06 47 Jan. 20 Nsh 1-5 L 24-17-06 48 Jan. 22 Bos 2-6 L 24-18-06 49 Jan. 24 StL 4-3 W 25-18-06 50 Jan. 26 Phx 2-5 L 25-19-06 51 Feb. 3 Min 3-4 L 25-20-06 52 Feb. 5 Ana 0-3 L 25-21-06 53 Feb. 7 at Phx 0-3 L 25-22-06 54 Feb. 9 at Min 2-3 L 25-22-06 55 Feb. 11 at Cbj 1-3 L 25-23-06 56 Feb. 12 at Nsh 3-5 L 25-23-06 57 Feb. 14 Cgy 1-9 L 25-26-07 59 Feb. 19 at SJ 0-4 L 25-26-07 60 Feb. 22 at StL 4-3 W 26-27-07 61 Feb. 23 Edm 1-5 L 26-30-07 62 Feb. 26 at LA 3-4 L 26-29-07 63 Feb. 27 at Ana 2-3 L 26-20-07 64 Mar. 1 at SJ 1-2 0** 25-26-07 65 Feb. 19 at SJ 0-4 L 26-28-07 66 Mar. 8 at Min 2-5 L 26-30-08 67 Mar. 1 Ana 2-6 L 26-33-08 68 Mar. 12 at Nsh 2-4 L 26-34-08 68 Mar. 12 at Nsh 2-4 L 26-34-08 69 Mar. 16 at Van 2-4 L 26-34-08 60 Mar. 12 at Nsh 2-4 L 26-33-08 61 Mar. 29 Apr. 5 at SL 1-3 62 Phx 2-3 L 28-39-08 63 Mar. 29 Apr. 5 at SL 1-3 64 Mar. 31 Nsh 2-3 L 28-30-08 65 Mar. 28 at Ana 4-5 L 28-39-08 67 Mar. 31 Nsh 2-3 L 28-30-08 68 Mar. 29 Apr. 5 at SL 1-3 69 Apr. 7 at Dal		Dec. 13 Dec. 15		4-3	W	
34 Dec. 21 LA 0-5 L 19-11-04 35 Dec. 23 Min 1-3 L 19-12-05 36 Dec. 27 Det 3-4 O* 19-12-05 37 Dec. 30 at Edm 4-3 W** 20-12-05 38 Dec. 31 at Cgy 2-3 L 20-13-05 39 Jan. 2 Van 1-2 L 20-14-05 40 Jan. 4 Buf 4-3 W* 21-14-05 41 Jan. 6 Phx 0-2 L 21-15-06 42 Jan. 8 NYI 3-4 O* 21-15-06 43 Jan. 10 Det 5-4 W 22-15-06 44 Jan. 12 at Chi 0-4 L 22-16-06 45 Jan. 14 at Min 4-1 W 23-16-06 46 Jan. 18 Van 4-3 W* 24-16-06 47 Jan. 20 Nsh 1-5 L 24-17-06 48 Jan. 22 Bos 2-6 L 24-18-06 49 Jan. 24 StL 4-3 W 25-18-06 51 Feb. 3 Min 3-4 L 25-20-06 51 Feb. 3 Min 3-4 L 25-20-06 51 Feb. 3 Min 3-4 L 25-20-06 53 Feb. 7 at Phx 0-3 L 25-21-06 54 Feb. 9 at Min 2-3 L 25-21-06 55 Feb. 11 at Cbj 1-3 L 25-21-06 56 Feb. 12 at Nsh 3-5 L 25-20-06 57 Feb. 14 Cgy 1-9 L 25-26-06 58 Feb. 10 pt 1-3 L 25-26-06 59 Feb. 22 at StL 4-3 W 25-28-06 60 Feb. 22 at StL 4-3 W 25-28-06 61 Feb. 23 Edm 1-5 L 25-20-06 62 Feb. 26 at LA 3-4 L 25-20-06 63 Feb. 27 at Ana 2-3 L 25-21-07 64 Mar. 1 at SJ 1-2 O** 25-26-07 65 Feb. 12 at Nsh 3-5 L 25-26-06 66 Mar. 8 at Min 2-5 L 26-31-08 67 Mar. 1 at SJ 1-2 O** 26-30-08 68 Mar. 12 at Nsh 2-4 L 26-33-08 69 Mar. 14 Ana 2-6 L 26-33-08 60 Mar. 15 Ana 2-6 L 26-33-08 61 Mar. 28 at Ana 4-5 L 28-39-08 62 Mar. 28 at Ana 4-5 L 28-39-08 77 Mar. 29 Apr. 5 at StL 1-3 L 29-42-08 78 Apr. 7 at Dal	32	Dec. 17	Ott	6-5	W*	18-10-04
36         Dec. 27         Det         3-4         0*         19-12-05           37         Dec. 30         at Edm         4-3         W**         20-12-05           38         Dec. 31         at Cgy         2-3         L         20-13-05           39         Jan. 2         Van         1-2         L         20-14-05           40         Jan. 4         Buf         4-3         W*         21-15-06           41         Jan. 6         Phx         0-2         L         21-15-06           42         Jan. 8         NYI         3-4         0*         21-15-06           43         Jan. 10         Det         5-4         W         22-15-06           44         Jan. 12         at Chi         0-4         L         22-16-06           45         Jan. 14         at Min         4-1         W         23-16-06           45         Jan. 18         Van         4-3         W*         24-16-06           47         Jan. 20         Nsh         1-5         L         24-17-06           48         Jan. 22         Bos         2-6         L         24-18-06           49         Jan. 24         S	34	Dec. 21	LA	0-5		19-11-04
38	36	Dec. 27	Det	3-4	0*	19-12-05
39 Jan. 2 Van 1-2 L 20-14-05 40 Jan. 4 Buf 4-3 W* 21-14-05 41 Jan. 6 Phx 0-2 L 21-15-06 42 Jan. 8 NYI 3-4 0* 21-15-06 43 Jan. 10 Det 5-4 W 22-15-06 44 Jan. 12 at Chi 0-4 L 22-16-06 45 Jan. 14 at Min 4-1 W 23-16-06 46 Jan. 18 Van 4-3 W* 24-16-06 47 Jan. 20 Nsh 1-5 L 24-17-06 48 Jan. 22 Bos 2-6 L 24-18-06 49 Jan. 24 StL 4-3 W 25-18-06 50 Jan. 26 Phx 2-5 L 25-19-06 51 Feb. 3 Min 3-4 L 25-20-06 51 Feb. 3 Min 3-4 L 25-20-06 52 Feb. 5 Ana 0-3 L 25-21-06 53 Feb. 7 at Phx 0-3 L 25-21-06 54 Feb. 9 at Min 2-3 L 25-23-06 55 Feb. 11 at Cbj 1-3 L 25-23-06 56 Feb. 12 at Nsh 3-5 L 25-26-06 57 Feb. 14 Cgy 1-9 L 25-26-07 59 Feb. 19 at SJ 0-4 L 25-26-07 59 Feb. 19 at SJ 0-4 L 25-27-07 61 Feb. 23 Edm 1-5 L 26-30-08 62 Feb. 26 at LA 3-4 L 26-29-07 63 Feb. 27 at Ana 2-3 L 26-20-06 64 Mar. 5 Edm 1-5 L 26-30-08 66 Mar. 5 Edm 1-5 L 26-30-08 67 Mar. 11 Ana 2-6 L 26-31-08 68 Mar. 12 at Nsh 2-4 L 26-30-08 68 Mar. 12 at Nsh 2-4 L 26-30-08 69 Mar. 16 at Van 2-4 L 26-30-08 60 Mar. 17 at Cgy 1-5 L 26-30-08 61 Mar. 10 Ana 2-6 L 26-33-08 62 Mar. 17 at Cgy 2-5 L 26-30-08 63 Mar. 12 at Nsh 2-4 L 26-30-07 64 Mar. 1 at SJ 1-2 0** 26-30-08 65 Mar. 5 Edm 1-5 L 26-31-08 66 Mar. 8 at Min 2-5 L 26-30-08 67 Mar. 11 Ana 2-6 L 26-33-08 68 Mar. 12 at Nsh 2-4 L 26-34-08 69 Mar. 16 at Van 2-4 L 26-34-08 70 Mar. 17 at Cgy 1-5 L 26-36-08 71 Mar. 19 at Edm 3-2 W** 27-36-08 72 Mar. 22 Cbj 5-4 W** 28-36-08 73 Mar. 24 Tor 3-4 L 28-38-08 74 Mar. 26 at LA 1-4 L 28-38-08 75 Mar. 28 at Ana 4-5 L 28-39-08 76 Mar. 31 Nsh 2-3 L 28-40-08 77 Apr. 1 at Phx 4-3 W** 29-40-08 78 Apr. 3 at Dal 2-4 L 29-41-08 80 Apr. 7 at Dal 2-4 L 29-41-08 80 Apr. 7 at Dal 2-4 L 29-41-08 80 Apr. 7 at Dal 2-4 L 29-41-08		Dec. 30 Dec. 31	at Edm at Cgy	4-3 2-3	W** L	
41         Jan. 6         Phx         0-2         L         21-15-05           42         Jan. 8         NYI         3-4         0*         21-15-06           43         Jan. 10         Det         5-4         W         22-16-06           44         Jan. 12         at Chi         0-4         L         22-16-06           45         Jan. 14         at Min         4-1         W         23-16-06           47         Jan. 20         Nsh         1-5         L         24-17-06           48         Jan. 22         Bos         2-6         L         24-18-06           49         Jan. 24         StL         4-3         W         25-18-06           50         Jan. 26         Phx         2-5         L         25-19-06           51         Feb. 3         Min         3-4         L         25-20-06           52         Feb. 5         Ana         0-3         L         25-21-06           52         Feb. 5         Ana         0-3         L         25-21-06           54         Feb. 9         at Min         2-3         L         25-23-06           55         Feb. 11         at Cbj		Jan. 2	Van		L \//*	
43 Jan. 10 Det 5-4 W 22-15-06 44 Jan. 12 at Chi 0-4 L 22-16-06 45 Jan. 14 at Min 4-1 W 23-16-06 46 Jan. 18 Van 4-3 W* 24-16-06 47 Jan. 20 Nsh 1-5 L 24-17-06 48 Jan. 22 Bos 2-6 L 24-18-06 49 Jan. 24 StL 4-3 W 25-18-06 50 Jan. 26 Phx 2-5 L 25-19-06 51 Feb. 3 Min 3-4 L 25-20-06 52 Feb. 5 Ana 0-3 L 25-21-06 53 Feb. 7 at Phx 0-3 L 25-22-06 54 Feb. 9 at Min 2-3 L 25-22-06 55 Feb. 11 at Cbj 1-3 L 25-23-06 56 Feb. 12 at Nsh 3-5 L 25-25-06 57 Feb. 14 Cgy 1-9 L 25-26-06 58 Feb. 16 Pit 2-3 0* 25-26-07 59 Feb. 19 at SJ 0-4 L 25-27-07 60 Feb. 22 at StL 4-3 W 26-27-07 61 Feb. 23 Edm 1-5 L 26-30-07 62 Feb. 23 Edm 1-5 L 26-30-07 63 Feb. 27 at Ana 2-3 L 26-29-07 64 Mar. 1 at SJ 1-2 0** 26-30-07 65 Mar. 5 Edm 1-5 L 26-31-08 66 Mar. 8 at Min 2-5 L 26-31-08 67 Mar. 11 Ana 2-6 L 26-33-08 68 Mar. 12 at Nsh 2-4 L 26-34-08 69 Mar. 10 at Cdy 2-5 L 26-36-08 71 Mar. 19 at Edm 3-2 W** 27-36-08 72 Mar. 22 Cbj 5-4 W** 28-36-08 73 Mar. 24 Tor 3-4 L 28-38-08 74 Mar. 26 at LA 1-4 L 28-38-08 75 Mar. 28 at Ana 4-5 L 28-39-08 76 Mar. 31 Nsh 2-3 L 28-40-08 77 Apr. 1 at Phx 4-3 W** 29-40-08 78 Apr. 3 Cgy 1-2 L 29-41-08 79 Apr. 5 at StL 1-3 L 29-42-08 80 Apr. 7 at Dal	41	Jan. 6	Phx	0-2	L	21-15-05
45 Jan. 14 at Min 4-1 W 23-16-06 46 Jan. 18 Van 4-3 W* 24-16-06 47 Jan. 20 Nsh 1-5 L 24-17-06 48 Jan. 22 Bos 2-6 L 24-18-06 49 Jan. 24 StL 4-3 W 25-18-06 50 Jan. 26 Phx 2-5 L 25-19-06 51 Feb. 3 Min 3-4 L 25-20-06 52 Feb. 5 Ana 0-3 L 25-21-06 53 Feb. 7 at Phx 0-3 L 25-21-06 54 Feb. 9 at Min 2-3 L 25-22-06 55 Feb. 11 at Cbj 1-3 L 25-22-06 56 Feb. 12 at Nsh 3-5 L 25-23-06 57 Feb. 14 Cgy 1-9 L 25-26-07 58 Feb. 16 Pit 2-3 O* 25-26-07 59 Feb. 19 at SJ 0-4 L 25-27-07 60 Feb. 22 at StL 4-3 W 26-27-07 61 Feb. 23 Edm 1-5 L 26-30-08 62 Feb. 26 at LA 3-4 L 26-29-07 63 Feb. 27 at Ana 2-3 L 26-30-08 64 Mar. 1 at SJ 1-2 0** 26-30-08 65 Mar. 5 Edm 1-5 L 26-31-08 66 Mar. 8 at Min 2-5 L 26-31-08 67 Mar. 11 Ana 2-6 L 26-33-08 68 Mar. 12 at Nsh 2-4 L 26-33-08 69 Mar. 16 at Van 2-4 L 26-33-08 60 Mar. 17 at Cgy 2-5 L 26-36-08 71 Mar. 19 at Edm 3-2 W** 27-36-08 72 Mar. 22 Cbj 5-4 W** 28-36-08 73 Mar. 28 at Ana 4-5 L 28-39-08 74 Mar. 28 at Ana 4-5 L 28-39-08 75 Mar. 28 at Ana 4-5 L 28-39-08 76 Mar. 31 Nsh 2-3 L 28-40-08 77 Apr. 1 at Phx 4-3 W** 29-40-08 78 Apr. 3 Cgy 1-2 L 29-41-08 79 Apr. 5 at StL 1-3 L 29-42-08 80 Apr. 7 at Dal	43	Jan. 10	Det	5-4	W	22-15-06
47         Jan. 20         Nsh         1-5         L         24-17-06           48         Jan. 22         Bos         2-6         L         24-18-06           49         Jan. 24         StL         4-3         W         25-18-06           50         Jan. 26         Phx         2-5         L         25-19-06           51         Feb. 3         Min         3-4         L         25-20-06           52         Feb. 5         Ana         0-3         L         25-21-06           53         Feb. 7         at Phx         0-3         L         25-22-06           54         Feb. 9         at Min         2-3         L         25-22-06           55         Feb. 11         at Cbj         1-3         L         25-24-06           56         Feb. 12         at Nsh         3-5         L         25-24-06           57         Feb. 14         Cgy         1-9         L         25-26-06           57         Feb. 16         Pit         2-3         0*         25-26-06           58         Feb. 19         at SJ         0-4         L         25-27-07           60         Feb. 23         Edm<				4-1	W	
48 Jan. 22 Bos 2-6 L 24-18-06 49 Jan. 24 StL 4-3 W 25-18-06 50 Jan. 26 Phx 2-5 L 25-19-06 51 Feb. 3 Min 3-4 L 25-20-06 52 Feb. 5 Ana 0-3 L 25-21-06 53 Feb. 7 at Phx 0-3 L 25-22-06 54 Feb. 9 at Min 2-3 L 25-23-06 55 Feb. 11 at Cbj 1-3 L 25-24-06 56 Feb. 12 at Nsh 3-5 L 25-26-06 57 Feb. 14 Cgy 1-9 L 25-26-06 58 Feb. 16 Pit 2-3 0* 25-26-07 69 Feb. 22 at StL 4-3 W 26-27-07 60 Feb. 22 at StL 4-3 W 26-27-07 61 Feb. 23 Edm 1-5 L 26-28-07 62 Feb. 26 at LA 3-4 L 26-29-07 63 Feb. 27 at Ana 2-3 L 26-30-08 64 Mar. 1 at SJ 1-2 0** 26-30-08 65 Mar. 5 Edm 1-5 L 26-31-08 66 Mar. 8 at Min 2-5 L 26-31-08 67 Mar. 11 Ana 2-6 L 26-33-08 68 Mar. 12 at Nsh 2-4 L 26-33-08 69 Mar. 16 at Van 2-4 L 26-35-08 70 Mar. 17 at Cgy 2-5 L 26-36-08 71 Mar. 19 at Edm 3-2 W** 27-36-08 72 Mar. 22 Cbj 5-4 W** 28-36-08 73 Mar. 24 Tor 3-4 L 28-38-08 74 Mar. 28 at Ana 4-5 L 28-39-08 75 Mar. 28 at Ana 4-5 L 28-39-08 76 Mar. 31 Nsh 2-3 L 28-30-08 77 Apr. 1 at Phx 4-3 W** 29-40-08 78 Apr. 3 Cgy 1-2 L 29-41-08 79 Apr. 5 at StL 1-3 L 29-42-08 80 Apr. 7 at Dal				4-3 1-5		
50         Jan. 26         Phx         2-5         L         25-19-06           51         Feb. 3         Min         3-4         L         25-20-06           52         Feb. 5         Ana         0-3         L         25-21-06           53         Feb. 7         at Phx         0-3         L         25-22-06           54         Feb. 9         at Min         2-3         L         25-22-06           55         Feb. 11         at Cbj         1-3         L         25-24-06           56         Feb. 12         at Nsh         3-5         L         25-25-06           57         Feb. 14         Cgy         1-9         L         25-26-06           58         Feb. 16         Pit         2-3         0*         25-26-07           68         Feb. 19         at SJ         0-4         L         25-27-07           60         Feb. 22         at SL         4-3         W         26-27-07           61         Feb. 23         Edm         1-5         L         26-28-07           62         Feb. 23         Edm         1-5         L         26-30-00           63         Feb. 27         at		Jan. 22		2-6	L W	
52         Feb. 5         Ana         0-3         L         25-21-06           53         Feb. 7         at Phx         0-3         L         25-22-06           54         Feb. 9         at Min         2-3         L         25-22-06           55         Feb. 11         at Cbj         1-3         L         25-24-06           56         Feb. 12         at Nsh         3-5         L         25-25-06           57         Feb. 14         Cgy         1-9         L         25-26-07           59         Feb. 19         at SJ         O-4         L         25-27-07           60         Feb. 22         at StL         4-3         W         26-27-07           61         Feb. 23         Edm         1-5         L         26-28-07           62         Feb. 26         at LA         3-4         L         26-29-07           63         Feb. 27         at Ana         2-3         L         26-30-07           64         Mar. 1         at SJ         1-2         0***         26-30-08           65         Mar. 5         Edm         1-5         L         26-31-08           66         Mar. 5	50	Jan. 26	Phx	2-5	L	25-19-06
54         Feb. 9         at Min         2-3         L         25-23-06           55         Feb. 11         at Cbj         1-3         L         25-24-06           56         Feb. 12         at Nsh         3-5         L         25-26-06           57         Feb. 14         Cgy         1-9         L         25-26-06           58         Feb. 16         Pit         2-3         0*         25-26-07           69         Feb. 19         at SJ         0-4         L         25-27-07           60         Feb. 22         at StL         4-3         W         26-27-07           61         Feb. 23         Edm         1-5         L         26-28-07           62         Feb. 26         at LA         3-4         L         26-29-07           63         Feb. 27         at Ana         2-3         L         26-30-08           65         Mar. 5         Edm         1-5         L         26-30-08           66         Mar. 5         Edm         1-5         L         26-30-08           67         Mar. 11         Ana         2-6         L         26-30-08           68         Mar. 12 <t< td=""><td>52</td><td>Feb. 5</td><td>Ana</td><td>0-3</td><td>L</td><td>25-21-06</td></t<>	52	Feb. 5	Ana	0-3	L	25-21-06
56         Feb. 12         at Nsh         3-5         L         25-25-06           57         Feb. 14         Cgy         1-9         L         25-26-07           58         Feb. 16         Pit         2-3         0*         25-26-07           59         Feb. 19         at SJ         0-4         L         25-27-07           60         Feb. 22         at StL         4-3         W         26-27-07           61         Feb. 23         Edm         1-5         L         26-28-07           62         Feb. 26         at LA         3-4         L         26-29-07           63         Feb. 27         at Ana         2-3         L         26-30-08           64         Mar. 1         at SJ         1-2         0**         26-30-08           65         Mar. 5         Edm         1-5         L         26-30-08           67         Mar. 8         at Min         2-5         L         26-32-08           68         Mar. 11         Ana         2-6         L         26-33-08           69         Mar. 12         at Nsh         2-4         L         26-34-08           69         Mar. 17		Feb. 9				
57         Feb. 14         Cgy         1-9         L         25-26-06           58         Feb. 16         Pit         2-3         0*         25-26-07           59         Feb. 19         at SJ         0-4         L         25-27-07           60         Feb. 22         at StL         4-3         W         26-27-07           61         Feb. 23         Edm         1-5         L         26-28-07           62         Feb. 26         at LA         3-4         L         26-29-07           63         Feb. 27         at Ana         2-3         L         26-30-07           64         Mar. 1         at SJ         1-2         0***         26-30-07           64         Mar. 1         at SJ         1-2         0***         26-30-08           66         Mar. 5         Edm         1-5         L         26-31-08           67         Mar. 11         Ana         2-6         L         26-32-08           68         Mar. 12         at Nsh         2-4         L         26-34-08           69         Mar. 16         at Van         2-4         L         26-35-08           70         Mar. 17				3-5	L	
59         Feb. 19         at SJ         0-4         L         25-27-07           60         Feb. 22         at StL         4-3         W         26-27-07           61         Feb. 23         Edm         1-5         L         26-28-07           62         Feb. 26         at LA         3-4         L         26-29-07           63         Feb. 27         at Ana         2-3         L         26-30-08           64         Mar. 1         at SJ         1-2         0**         26-30-08           65         Mar. 5         Edm         1-5         L         26-31-08           66         Mar. 8         at Min         2-5         L         26-32-08           67         Mar. 11         Ana         2-6         L         26-32-08           68         Mar. 12         at Nsh         2-4         L         26-33-08           69         Mar. 16         at Van         2-4         L         26-34-08           70         Mar. 17         at Cgy         2-5         L         26-36-08           70         Mar. 19         at Edm         3-2         W**         27-36-08           72         Mar. 22	57	Feb. 14	Cgy	1-9	L	25-26-06
61 Feb. 23 Edm 1-5 L 26-28-07 62 Feb. 26 at LA 3-4 L 26-29-07 63 Feb. 27 at Ana 2-3 L 26-30-08 64 Mar. 1 at SJ 1-2 0** 26-30-08 66 Mar. 5 Edm 1-5 L 26-31-08 66 Mar. 8 at Min 2-5 L 26-32-08 67 Mar. 11 Ana 2-6 L 26-33-08 68 Mar. 12 at Nsh 2-4 L 26-34-08 69 Mar. 16 at Van 2-4 L 26-35-08 70 Mar. 17 at Cgy 2-5 L 26-36-08 71 Mar. 19 at Edm 3-2 W** 27-36-08 72 Mar. 22 Cbj 5-4 W** 28-36-08 73 Mar. 24 Tor 3-4 L 28-38-08 74 Mar. 26 at LA 1-4 L 28-38-08 75 Mar. 28 at Ana 4-5 L 28-39-08 76 Mar. 31 Nsh 2-3 L 28-40-08 77 Apr. 1 at Phx 4-3 W** 29-40-08 78 Apr. 3 Cgy 1-2 L 29-41-08 80 Apr. 7 at Dal	59	Feb. 19	at SJ	0-4	L	25-27-07
63 Feb. 27 at Ana 2-3 L 26-30-07 64 Mar. 1 at SJ 1-2 0** 26-30-08 65 Mar. 5 Edm 1-5 L 26-31-08 66 Mar. 8 at Min 2-5 L 26-32-08 67 Mar. 11 Ana 2-6 L 26-33-08 68 Mar. 12 at Nsh 2-4 L 26-34-08 69 Mar. 16 at Van 2-4 L 26-34-08 69 Mar. 17 at Cgy 2-5 L 26-36-08 71 Mar. 19 at Edm 3-2 W** 27-36-08 72 Mar. 22 Cbj 5-4 W** 28-36-08 73 Mar. 24 Tor 3-4 L 28-37-08 74 Mar. 26 at LA 1-4 L 28-38-08 75 Mar. 28 at Ana 4-5 L 28-39-08 76 Mar. 31 Nsh 2-3 L 28-40-08 77 Apr. 1 at Phx 4-3 W** 29-40-08 79 Apr. 5 at StL 1-3 L 29-42-08 80 Apr. 7 at Dal	61	Feb. 23	Edm	1-5	L	26-28-07
64 Mar. 1 at SJ 1-2 0** 26-30-08 65 Mar. 5 Edm 1-5 L 26-31-08 66 Mar. 8 at Min 2-5 L 26-32-08 67 Mar. 11 Ana 2-6 L 26-33-08 68 Mar. 12 at Nsh 2-4 L 26-34-08 69 Mar. 16 at Van 2-4 L 26-35-08 70 Mar. 17 at Cgy 2-5 L 26-36-08 71 Mar. 19 at Edm 3-2 W** 27-36-08 72 Mar. 22 Cbj 5-4 W** 28-36-08 73 Mar. 24 Tor 3-4 L 28-37-08 74 Mar. 26 at LA 1-4 L 28-38-08 75 Mar. 28 at Ana 4-5 L 28-39-08 76 Mar. 31 Nsh 2-3 L 28-40-08 77 Apr. 1 at Phx 4-3 W** 29-40-08 78 Apr. 3 Cgy 1-2 L 29-41-08 79 Apr. 5 at StL 1-3 L 29-42-08 80 Apr. 7 at Dal		Feb. 26 Feb. 27	at Ana		L	26-29-07 26-30-07
66 Mar. 8 at Min 2-5 L 26-32-08 67 Mar. 11 Ana 2-6 L 26-33-08 68 Mar. 12 at Nsh 2-4 L 26-34-08 69 Mar. 16 at Van 2-4 L 26-35-08 70 Mar. 17 at Cgy 2-5 L 26-36-08 71 Mar. 19 at Edim 3-2 W** 27-36-08 72 Mar. 22 Cbj 5-4 W** 28-36-08 73 Mar. 24 Tor 3-4 L 28-37-08 74 Mar. 26 at LA 1-4 L 28-38-08 75 Mar. 28 at Ana 4-5 L 28-39-08 76 Mar. 31 Nsh 2-3 L 28-40-08 77 Apr. 1 at Phx 4-3 W** 29-40-08 78 Apr. 3 Cgy 1-2 L 29-41-08 79 Apr. 5 at StL 1-3 L 29-42-08 80 Apr. 7 at Dal		Mar. 1	at SJ			26-30-08
68 Mar. 12 at Nsh 2-4 L 26-34-08 69 Mar. 16 at Van 2-4 L 26-35-08 70 Mar. 17 at Cgy 2-5 L 26-36-08 71 Mar. 19 at Edm 3-2 W** 27-36-08 72 Mar. 22 Cbj 5-4 W** 28-36-08 73 Mar. 24 Tor 3-4 L 28-37-08 74 Mar. 26 at LA 1-4 L 28-38-08 75 Mar. 28 at Ana 4-5 L 28-39-08 76 Mar. 31 Nsh 2-3 L 28-40-08 77 Apr. 1 at Phx 4-3 W** 29-40-08 78 Apr. 3 Cgy 1-2 L 29-41-08 79 Apr. 5 at StL 1-3 L 29-42-08 80 Apr. 7 at Dal 2-4 L 29-43-08	66	Mar. 8	at Min	2-5	L	
70 Mar. 17 at Cgy 2-5 L 26-36-08 71 Mar. 19 at Edm 3-2 W** 27-36-08 72 Mar. 22 Cbj 5-4 W** 28-36-08 73 Mar. 24 Tor 3-4 L 28-37-08 75 Mar. 28 at Ana 4-5 L 28-39-08 76 Mar. 31 Nsh 2-3 L 28-40-08 77 Apr. 1 at Phx 4-3 W** 29-40-08 78 Apr. 3 Cgy 1-2 L 29-41-08 79 Apr. 5 at StL 1-3 L 29-42-08 80 Apr. 7 at Dal 2-4 L 29-4-3-08	68	Mar. 12	at Nsh	2-4	L	26-34-08
71 Mar. 19 at Edm 3-2 W** 27-36-08 72 Mar. 22 Cbj 5-4 W** 28-36-08 73 Mar. 24 Tor 3-4 L 28-37-08 74 Mar. 26 at LA 1-4 L 28-38-08 75 Mar. 28 at Ana 4-5 L 28-39-08 76 Mar. 31 Nsh 2-3 L 28-40-08 77 Apr. 1 at Phx 4-3 W** 29-40-08 78 Apr. 3 Cgy 1-2 L 29-41-08 79 Apr. 5 at StL 1-3 L 29-42-08 80 Apr. 7 at Dal 2-4 L 29-43-08		Mar. 17			1	26-36-08
73 Mar. 24 Tor 3-4 L 28-37-08 74 Mar. 26 at LA 1-4 L 28-38-08 75 Mar. 28 at Ana 4-5 L 28-39-08 76 Mar. 31 Nsh 2-3 L 28-40-08 77 Apr. 1 at Phx 4-3 W** 29-40-08 78 Apr. 3 Cgy 1-2 L 29-41-08 79 Apr. 5 at StL 1-3 L 29-42-08 80 Apr. 7 at Dal 2-4 L 29-43-08	71 72	Mar. 19 Mar. 22	at Edm	3-2 5-4	W** W**	27-36-08 28-36-08
75 Mar. 28 at Ana 4-5 L 28-39-08 76 Mar. 31 Nsh 2-3 L 28-40-08 77 Apr. 1 at Phx 4-3 W** 29-40-08 78 Apr. 3 Cgy 1-2 L 29-41-08 79 Apr. 5 at StL 1-3 L 29-42-08 80 Apr. 7 at Dal 2-4 L 29-43-08	73	Mar. 24	Tor	3-4	Ļ	28-37-08
77 Apr. 1 at Phx 4-3 W** 29-40-08 78 Apr. 3 Cgy 1-2 L 29-41-08 79 Apr. 5 at StL 1-3 L 29-42-08 80 Apr. 7 at Dal 2-4 L 29-43-08	75	Mar. 28	at Ana	4-5	Ļ	28-39-08
78 Apr. 3 Cgy 1-2 L 29-41-08 79 Apr. 5 at StL 1-3 L 29-42-08 80 Apr. 7 at Dal 2-4 L 29-43-08	77	Apr. 1	at Phx	2-3 4-3	W**	29-40-08
80 Apr. 7 at Dal 2-4 L 29-43-08		Apr. 3 Apr. 5	Cgy at StL	1-2		
82 Apr. 10 Edm 4-3 W* 30-44-08	80	Apr. 7	at Dal	2-4	L	29-43-08
				4-3	W*	

## **COLORADO AVALANCHE**



41-3	35-6, 88 p	oints, 3rd	Northwes	t Div.	
GM	DATE	OPP.	SCORE	W/L	REC.
1 2 3 4 5 6 7 8 9 10 11 12 13 14 15 16 17 18 19 20 12 22 32 42 5 26 7 7 8 9 10 11 12 13 14 15 16 17 18 19 20 12 22 32 42 5 26 27 28 29 30 13 22 33 34 55 36 37 38 39 40 14 42 43 44 45 46 47 48 49 50 15 25 35 45 55 56 57 58 59 60 16 26 36 46 56 66 67 77 77 77 77 77 77 77 77 77 77 77	Oct. 8 Oct. 10 Oct. 12 Oct. 13 Oct. 13 Oct. 15 Oct. 17 Oct. 22 Oct. 26 Oct. 28 Oct. 28 Oct. 28 Oct. 30 Nov. 2 Nov. 4 Nov. 6 Nov. 10 Nov. 12 Nov. 15 Nov. 17 Nov. 18 Nov. 20 Nov. 23 Nov. 20 Nov. 21 Dec. 2 Dec. 2 Dec. 2 Dec. 2 Dec. 31 Dec. 21 Dec. 25 Dec. 17 Dec. 21 Dec. 21 Dec. 21 Dec. 25 Dec. 17 Dec. 21 Dec. 27 Dec. 27 Dec. 29 Dec. 27 Dec. 29 Dec. 21 Dec. 21 Dec. 21 Dec. 25 Dec. 27 Dec. 29 Dec. 27 Dec. 29 Dec. 21 Dec. 21 Dec. 21 Dec. 25 Dec. 27 Dec. 29 Dec. 27 Dec. 29 Dec. 21 Dec. 21 Dec. 21 Dec. 25 Dec. 27 Dec. 26 Dec. 27 Dec. 27 Dec. 29 Dec. 31 Dec. 26 Dec. 27 Dec. 27 Dec. 29 Dec. 31 Dec. 26 Dec. 27 Dec. 27 Dec. 29 Dec. 31 Dec. 26 Dec. 27 Dec. 27 Dec. 29 Dec. 31 Dec. 26 Dec. 27 Dec. 27 Dec. 29 Dec. 31 Dec. 26 Dec. 27 Dec. 29 Dec. 31 Dec. 26 Dec. 27 Dec. 29 Dec. 31 Dec. 3	Defr.  Det Bos at Ott tat Control of the Control of	0-10 3-7-15 3-3-4 4-7 2-5-3-4-6 3-2-3-1-0-1-2-3-3-5-1-1-3-3-2-1-5-3-3-1-5-1-3-3-3-1-3-1	W/L L W W W W W W W L L W L W L W W W W W	00-01-00 01-01-00 02-01-00 03-01-00 03-01-00 04-01-00 05-01-00 05-02-00 06-02-00 06-03-00 06-04-00 07-05-01 07-05-01 07-07-01 08-09-01 08-10-01 09-11-01 09-11-01 09-11-01 10-13-01 11-13-01 12-13-01 13-13-

## **COLORADO AVALANCHE**



16-25-7, 39 points, 5th Northwest Div.

10-20-7, 39 points, 3th Northwest Div.						
GM	DATE	OPP.	SCORE	W/L	REC.	
1 2 3 4 5 6 7 8 9 10 11 2 3 14 5 16 7 8 10 10 10 10 10 10 10 10 10 10 10 10 10	Jan. 19 Jan. 22 Jan. 24 Jan. 26 Jan. 28 Jan. 28 Jan. 30 Jan. 31 Feb. 2 Feb. 6 Feb. 11 Feb. 16 Feb. 18 Feb. 20 Feb. 23 Feb. 24 Feb. 26 Feb. 28 Mar. 3 Mar. 5 Mar. 10 Mar. 11 Mar. 16 Mar. 12 Mar. 12 Mar. 12 Mar. 24 Mar. 27 Mar. 28 Mar. 3 Mar. 20 Mar. 20 Mar. 21 Apr. 5 Apr. 1 Apr. 23 Apr. 26 Apr. 27	at Min LA Cbj at Edm at Van at Edm Ana Phx at Edm Ana Phx at Edm Ana Ana Ana Ana Ana Ana Ana At Ana At Cbj at Chi SJ Edm Min Chi SJ Ed Min Chi SJ Ed Min Chi at Dal At Cgy at Cbj at Chi SJ Ed Min St LA Van St LA Min	2-4 3-1-0 1-4 3-1-0 3-1-3 2-3 4-6-5 1-1-1-2-3 1-2-3 3-1-4 1-2-3 3-1-4 1-3-3 3-4-4 1-3-3 3-4-4 1-3-3 3-4-4 3-1-3 3-4-4 3-1-3 3-	LWWLLLWWLL0*** W*** W*** LUWWLL***	00-01-00 01-01-00 02-01-00 02-02-00 02-03-00 03-04-00 04-04-00 04-05-00 04-06-01 05-06-01 07-08-02 07-08-03 08-08-04 08-10-04 10-10-04 10-11-04 10-11-04 10-11-04 11-14-04 11-15-04 11-16-04 11-18-	

<sup>\*</sup>Overtime Decision \*\*Shootout Result

## **COLORADO AVALANCHE**

GM DATE



SCORE W/L REC.

52-22-8, 112 points, 1st Central Div. OPP.

1 2 3 4	Oct. 2 Oct. 4 Oct. 8	Ana Nsh at Tor	6-1 3-1 2-1	W W W	01-00-00 02-00-00 03-00-00
4 5 6 7	Oct. 10 Oct. 12 Oct. 15 Oct. 17	at Bos at Wsh Dal Det	2-0 5-1 3-2 2-4	W W W	04-00-00 05-00-00 06-00-00 06-01-00
8 9 10	Oct. 19 Oct. 21 Oct. 25	at Buf at Pit Car	4-2 1-0 4-2	W W W	07-01-00 07-01-00 08-01-00 09-01-00
11	Oct. 27	Wpg	3-2	W	10-01-00
12	Nov. 1	at Dal	3-2	W*	11-01-00
13	Nov. 2	Mtl	4-1	W	12-01-00
14	Nov. 6	Nsh	4-6	L	12-02-00
15	Nov. 8	Cgy	4-2	W	13-02-00
16	Nov. 10	Wsh	4-1	W	14-02-00
17	Nov. 12	at Car	1-2	L	14-03-00
18 19 20 21	Nov. 14 Nov. 16 Nov. 19 Nov. 21	at St.L Fla Chi at Phx	3-7 1-4 5-1 4-3	L W W*	14-04-00 14-05-00 15-05-00 16-05-00
22	Nov. 23	at LA	1-0	W*	17-05-00
23	Nov. 27	St.L	1-4	L	17-06-00
24	Nov. 29	at Min	3-1	W	18-06-00
25	Nov. 30	Min	3-2	W**	19-06-00
26	Dec. 5	at Edm	2-8	L	19-07-00
27	Dec. 6	at Cgy	3-2	W	20-07-00
28	Dec. 8	at Van	1-3	L	20-08-00
29 30 31	Dec. 10 Dec. 12 Dec. 14	Phx at Wpg Min	1-3 1-3 4-3 1-2 6-2	L W** O** W	20-09-00 21-09-00 21-09-01
32 33 34 35	Dec. 16 Dec. 17 Dec. 19 Dec. 21	Dal at Dal Edm at LA	2-3 4-2 2-3	L W O**	22-09-01 22-10-01 23-10-01 23-10-02
36	Dec. 23	at SJ	4-5	0**	23-10-03
37	Dec. 27	at Chi	2-7	L	23-11-03
38	Dec. 29	Wpg	1-2	0*	23-11-04
39	Dec. 31	Cbj	5-3	W	24-11-04
40	Jan. 2	Phi	2-1	W	25-11-04
41	Jan. 4	SJ	4-3	W	26-11-04
42	Jan. 6	Cgy	3-4	L	26-12-04
43	Jan. 8	Ott	4-3	W*	27-12-04
44	Jan. 10	NYI	1-2	0*	27-12-05
45	Jan. 11	at Min	4-2	W	28-12-05
46	Jan. 14	at Chi	3-2	W*	29-12-05
47	Jan. 16	NJ	2-1	W**	30-12-05
48	Jan. 18	at Nsh	5-4	W	31-12-05
49	Jan. 21	Tor	2-5	L	31-13-05
50	Jan. 24	at Fla	3-2	W	32-13-05
51	Jan. 25	at TB	2-5	L	32-14-05
52	Jan. 27	at Dal	4-3	W	33-14-05
53	Jan. 30	Min	5-4	W	34-14-05
54 55 56 57	Feb. 1 Feb. 3 Feb. 4 Feb. 6	Buf at NJ at NYR at Phi	7-1 2-1 1-5 1-3	W W* L	35-14-05 36-14-05 36-15-05 36-16-05
58 59 60	Feb. 8 Feb. 26 Feb. 28	at NYI LA Phx	5-2 4-6 4-2 6-3	W L W	37-16-05 37-17-05 38-17-05
61	Mar. 2	TB	6-3	W	39-17-05
62	Mar. 4	at Chi	4-2	W	40-17-05
63	Mar. 6	at Det	3-2	W*	41-17-05
64	Mar. 8	St.L	1-2	L	41-18-05
65	Mar. 10	Wpg	3-2	W*	42-18-05
66	Mar. 12	Chi	3-2	W	43-18-05
67	Mar. 14	Ana	4-6	L	43-19-05
68	Mar. 16	at Ott	3-1	W	44-19-05
69	Mar. 18	at Mtl	3-6	L	44-20-05
70	Mar. 19	at Wpg	4-5	O*	44-20-06
71	Mar. 21	Bos	0-2	L	44-21-06
72 73 74	Mar. 25 Mar. 27 Mar. 29	at Nsh Van SJ	5-4 3-2 3-2	W** W* W W*	45-21-06 46-21-06 47-21-06
75 76 77 78	Apr. 1 Apr. 3 Apr. 5 Apr. 6	at Cbj NYR at St.L Pit_	3-2 3-2 4-0 2-3	W** W O**	48-21-06 49-21-06 50-21-06 50-21-07
79	Apr. 8	at Edm	4-1	W	51-21-07
80	Apr. 10	at Van	4-2	W	52-21-07
81	Apr. 11	at SJ	1-5	L	52-22-07
82	Apr. 13	at Ana	2-3	O*	52-22-08

2014-2015 **COLORADO AVALANCHE** 



UUL	.טעאטט	AVALA	ANUNE		
39-3	31-12, 90	points,	7th Central D	)iv.	
GM	DATE	OPP.	SCORE	W/L	REC.
1	Oct. 9	at Min	0-5	L	00-01-00
	Oct. 11	Min	0-3	L W	00-02-00
2 3 4	Oct. 13	at Bos	2-1 2-3		01-02-00
5	Oct. 14 Oct. 16	at Tor at Ott	2-3 3-5	0* L	01-02-01 01-03-01
6	Oct. 18	at Mtl	2-3	Ĺ	01-04-01
7	Oct. 21	Fla	3-4	0*	01-04-02
8	Oct. 24	Van	7-3	W	02-04-02
9 10	Oct. 26 Oct. 28	at Wpg SJ	1-2 2-3	0* 0**	02-04-03 02-04-04
11	Oct. 30	NYI	5-0	W	03-04-04
12	Nov. 1	at St.L	2-3	0**	03-04-05
13	Nov. 2	Ana	2-3	Ļ	03-05-05
14 15	Nov. 4 Nov. 6	Van Tor	2-5 4-3	W**	03-06-05 04-06-05
16	Nov. 8	at Phi	3-4	Ľ.	04-07-05
17	Nov. 11	at NYI	0-6	L	04-08-05
18 19	Nov. 13	at NYR at NJ	4-3 3-2	W** W	05-08-05
20	Nov. 15 Nov. 20	Wsh	2-3	L	06-08-05 06-09-05
21	Nov. 22	Car	4-3	W	07-09-05
22 23	Nov. 25	at Ari	4-3	W*	08-09-05
23 24	Nov. 26 Nov. 29	Chi Dal	2-3 5-2	L W	08-10-05 09-10-05
25	Dec. 1	Mtl	3-4	L	09-11-05
26	Dec. 4	at Cgy	3-4	0*	09-11-06
27	Dec. 5	at Wpg	2-6	Ļ	09-12-06
28 29	Dec. 9 Dec. 11	Nsh Wpg	0-3 4-3	L W**	09-13-06 10-13-06
30	Dec. 13	St.L	2-3	0*	10-13-07
31	Dec. 18	at Pit	0-1	0*	10-13-08
32	Dec. 20	at Buf	5-1	W	11-13-08
33 34	Dec. 21 Dec. 23	at Det St.L	2-1 5-0	W** W	12-13-08 13-13-08
35	Dec. 27	Chi	2-5	L	13-14-08
36	Dec. 29	at St.L	0-3	L	13-15-08
37	Dec. 31	Phi	4-3	W*	14-15-08
38 39	Jan. 2 Jan. 4	Edm Cbj	2-1 3-4	W** L	15-15-08 15-16-08
40	Jan. 6	at Chi	2-0	W	16-16-08
41	Jan. 8	Ott	5-2	W	17-16-08
42	Jan. 10	Dal	4-3	W	18-16-08
43 44	Jan. 12 Jan. 13	at Wsh at Car	1-2 2-3	L 0**	18-17-08 18-17-09
45	Jan. 15	at Fla	4-2	W	19-17-09
46	Jan. 17	at TB	2-3	0**	19-17-10
47	Jan. 19	at St.L	1-3	L \\\/**	19-18-10
48 49	Jan. 21 Jan. 27	Bos at Nsh	3-2 3-4	W** 0*	20-18-10 20-18-11
50	Jan. 30	Nsh	3-0	W	21-18-11
51	Feb. 3	at Dal	3-2	W**	22-18-11
52 53	Feb. 5 Feb. 7	Det at Min	0-3 0-1	L	22-19-11 22-20-11
54	Feb. 8	at Wpg	3-5	Ĺ	22-21-11
55	Feb. 12	NYR	3-6	L	22-22-11
56	Feb. 14	Dal	4-1	W	23-22-11
57 58	Feb. 16 Feb. 18	Ari LA	5-2 1-4	W L	24-22-11 24-23-11
59	Feb. 20	at Chi	4-1	W	25-23-11
60	Feb. 22	TB	5-4	W	26-23-11
61	Feb. 24	at Nsh	2-5	L W**	26-24-11
62 63	Feb. 27 Feb. 28	at Dal Min	5-4 1-3	L VV	27-24-11 27-25-11
64	Mar. 4	Pit	3-1	W	28-25-11
65	Mar. 7	at Cbj	4-0	W	29-25-11
66 67	Mar. 8	at Min LA	3-2	W	30-25-11
67 68	Mar. 10 Mar. 12	NJ	2-5 2-1	L W**	30-26-11 31-26-11
69	Mar. 14	Cgy	3-2	W	32-26-11
70	Mar. 19	at Ari	5-2	W	33-26-11
71	Mar. 20	at Ana	2-3	0*	33-26-12
72 73	Mar. 23 Mar. 25	at Cgy at Edm	2-3 3-4	L L	33-27-12 33-28-12
74	Mar. 26	at Van	4-1	W	34-28-12
75	Mar. 28	Buf	5-3	W	35-28-12
76 77	Mar. 30	Edm	1-4	L	35-29-12
77 78	Apr. 1 Apr. 3	at SJ at Ana	1-5 4-2	L W	35-30-12 36-30-12
79	Apr. 4	at LA	1-3	Ľ	36-31-12
80	Apr. 7	Nsh	3-2	W	37-31-12
81	Apr. 9	Wpg	1-0	W**	38-31-12
82	Apr. 11	Chi	3-2	W	39-31-12

\*Overtime Decision \*\*Shootout Result

2015-2016 **COLORADO AVALANCHE** 



39-39-4, 82 points, 6th Central Div.

	00 4, 02	points, our	Central D		
GM	DATE	OPP.	SCORE		REC.
				<b>W/L</b> LWLWLOLLWLLWLWLWLWLWLWWWWWWLOWWWWLWWWWWW	REC. 00-01-00 01-01-00 01-01-00 01-02-00 02-02-00 02-03-01 02-03-01 02-04-01 03-05-01 03-06-01 03-06-01 03-06-01 04-07-01 04-09-01 07-10-01 07-11-01 07-12-01 07-12-01 07-12-01 10-14-01 11-15-01 11-14-01 11-15-01 11-16-01 11-16-01 11-16-01 11-17-02 18-17-03 18-18-03 21-18-03 21-18-03 21-19-03 21-19-03 21-21-03 22-21-03 22-21-03 22-21-03 22-21-03 22-21-03 22-21-03 23-21-03 24-21-03 25-21-03

\*Overtime Decision \*\*Shootout Result

\*Overtime Decision \*\*Shootout Result

## **COLORADO AVALANCHE**



2017-18 **COLORADO AVALANCHE** 



**COLORADO AVALANCHE** 

2018-19



22-56-4, 48 points, 7th Central Div.

22-	56-4, 48	points, /th	Central D	IV.	
GM	DATE	OPP.	SCORE	W/L	REC.
1	Oct. 15 Oct. 17	Dal @ Pit	6-5 4-3	W W*	01-00-00 02-00-00
2	Oct. 17	@ Wsh	0-3	Ľ	02-00-00
4	Oct. 20	@ TB	4-0	W	03-01-00
5	Oct. 22	@ Fla	2-5	Ļ	03-02-00
6 7	Oct. 28 Oct. 29	Wpg @ Ari	0-1 3-2	L W	03-03-00 04-03-00
8	Nov. 01	Nsh	1-5	Ľ	04-04-00
9	Nov. 03	@ Chi	0-4	L	04-05-00
10 11	Nov. 05 Nov. 06	Min @ StL	1-0 1-5	W L	05-05-00 05-06-00
12	Nov. 08	Ari	2-4	Ĺ	05-07-00
13	Nov. 11	Wpg	3-2	W*	06-07-00
14 15	Nov. 13 Nov. 15	Bos LA	0-2 4-1	L W	06-08-00 07-08-00
16	Nov. 17	@ Dal	2-3	Ľ	07-00-00
17	Nov. 19	@ Min	3-2	W	08-09-00
18 19	Nov. 21 Nov. 23	@ Cbj Edm	3-2 3-6	W* L	09-09-00 09-10-00
20	Nov. 26	Van	2-3	0**	09-10-01
21	Nov. 29	Nsh Cbj	3-5	L L	09-11-01
22 23	Dec. 01 Dec. 03	Dal	2-3 0-3	Ĺ	09-12-01 09-13-01
24	Dec. 06	@ Nsh	3-4	L	09-14-01
25	Dec. 08	@ Bos	4-2 1-10	W	10-14-01
26 27	Dec. 10 Dec. 11	@ Mtl @ Tor	3-1	L W	10-15-01 11-15-01
28	Dec. 14	Phi	3-4	L	11-16-01
29	Dec. 16	Fla @ Woo	1-3 1-4	L L	11-17-01
30 31	Dec. 18 Dec. 20	@ Wpg @ Min	0-2	Ĺ	11-18-01 11-19-01
32	Dec. 22	Tor	0-6	L	11-20-01
33 34	Dec. 23 Dec. 27	@ Chi	2-1 3-6	W* L	12-20-01 12-21-01
35	Dec. 29	Cgy @ Dal	2-4	Ĺ	12-21-01
36	Dec. 31	NYR	2-6	Ļ	12-23-01
37 38	Jan. 02 Jan. 04	@ Van @ Cgy	2-3 1-4	L	12-24-01 12-25-01
39	Jan. 06	NYI	2-1	W*	13-25-01
40	Jan. 12	Ana	1-4	Ļ	13-26-01
41 42	Jan. 14 Jan. 17	Nsh Chi	2-3 4-6	L L	13-27-01 13-28-01
43	Jan. 19	@ Ana	1-2	L	13-29-01
44	Jan. 21	@ SJ	2-3	0*	13-29-02
45 46	Jan. 23 Jan. 25	SJ Van	2-5 2-3	L L	13-30-02 13-31-02
47	Jan. 31	@ Ana	1-5	L	13-32-02
48	Feb. 01	@ LA	0-5	L W	13-33-02 14-33-02
49 50	Feb. 04 Feb. 07	Wpg Mtl	5-2 4-0	W	15-33-02
51	Feb. 09	Pit	1-4	L	15-34-02
52 53	Feb. 11 Feb. 12	@ NYR @ NYI	2-4 1-5	L L	15-35-02 15-36-02
54	Feb. 14	@ NJ	2-3	Ĺ	15-37-02
55	Feb. 16	@ Buf	0-2	L	15-38-02
56 57	Feb. 17 Feb. 19	@ Car TB	2-1 2-3	W* O*	16-38-02 16-38-03
58	Feb. 21	ĹÄ	1-2	Ľ	16-39-03
59	Feb. 23	@ Nsh	2-4	L	16-40-03
60 61	Feb. 25 Feb. 28	Buf @ Phi	5-3 0-4	W L	17-40-03 17-41-03
62	Mar. 02	@ Ott	1-2	Ĺ	17-42-03
63	Mar. 04	@ Wpg	1-6	Ļ	17-43-03
64 65	Mar. 05 Mar. 07	StL Car	0-3 3-1	L W	17-44-03 18-44-03
66	Mar. 09	NJ	3-2	W	19-44-03
67	Mar. 11	Ott	2-4	Ļ	19-45-03
68 69	Mar. 13 Mar. 15	@ Ari Det	0-1 3-1	L W	19-46-03 20-46-03
70	Mar. 18	@ Det	1-5	L	20-47-03
71 72	Mar. 19	@ Chi	3-6	Ļ	20-48-03
72 73	Mar. 21 Mar. 23	StL Edm	2-4 4-7	L L	20-49-03 20-50-03
74	Mar. 25	@ Edm	1-4	L	20-51-03
75 76	Mar. 27	@ Cgy	2-4 3-5	Ļ	20-52-03
76 77	Mar. 29 Mar. 31	Wsh StL	3-5 2-1	L W**	20-53-03 21-53-03
78	Apr. 02	@ Min	2-5	L	21-54-03
79 80	Apr. 04	Chi Minn	4-3 3-4	W*	22-54-03
80 81	Apr. 06 Apr. 08	Minn @ Dal	3-4 3-4	L 0**	22-55-03 22-55-04
82	Apr. 00	@ Stl	2-3	ĭ	22-56-04

, p,	43-30-9,	95	points,	4th	Central	Div.	
------	----------	----	---------	-----	---------	------	--

43-	30-9, 95	points, 4th	Centra	l Div.	
GM	DATE	OPP.	W/L	REC.	SCORE
1	Oct. 5	@ NYR	W	01-00-00	4-2
2	Oct. 7	@ NJ	L	01-01-00	1-4
3	Oct. 9 Oct. 11	@ Bos Bos	W W	02-01-00 03-01-00	4-0 6-3
5	Oct. 13	Ana	W	04-01-00	3-1
6	Oct. 14	@ Dal	Ë	04-02-00	1-3
7 8	Oct. 17 Oct. 19	@ Nsh StL	L L	04-03-00 04-04-00	1-4 3-4
9	Oct. 19	Dal	W	05-04-00	5-4 5-3
10	Oct. 27	@ Vgk	L	05-05-00	0-7
11 12	Oct. 28 Nov. 2	Chi Car	W	06-05-00 07-05-00	6-3 5-3
13	Nov. 4	@ Phi	W**	08-05-00	5-4
14	Nov. 5	@ NYI	L	08-06-00	4-6
15 16	Nov. 10 Nov. 11	Ott @ Ott	0* L	08-06-01 08-07-01	3-4 3-4
17	Nov. 16	Wsh	W	09-07-01	6-2
18 19	Nov. 18	@ Nsh	L W*	09-08-01	2-5
20	Nov. 19 Nov. 22	@ Det Dal	W	10-08-01 11-08-01	4-3 3-0
21	Nov. 24	@ Min	0**	11-08-02	2-3
22 23	Nov. 25 Nov. 29	Cgy Wpg	L W*	11-09-02 12-09-02	2-3 3-2
24	Dec. 1	NJ NJ	Ľ	12-10-02	1-2
25	Dec. 3	Dal	Ļ	12-11-02	2-7
26 27	Dec. 5 Dec. 7	Buf @ TB	Ē L	12-12-02 12-13-02	2-4 2-5
28	Dec. 9	@ Fla	W	13-13-02	7-3
29	Dec. 11	@ Pit	W	14-13-02	2-1
30 31	Dec. 12 Dec. 14	@ Wsh Fla	L W	14-14-02 15-14-02	2-5 2-1
32	Dec. 16	TB	L	15-15-02	5-6
33	Dec. 18	Pit @ LA	W 0*	16-15-02 16-15-03	4-2
34 35	Dec. 21 Dec. 23	@ LA @ Ari	W	17-15-03	1-2 6-2
36	Dec. 27	Ari	L	17-16-03	1-3
37 38	Dec. 29 Dec. 31	Tor NYI	W* W	18-16-03 19-16-03	4-3 6-1
39	Jan. 2	Wpg	W*	20-16-03	3-2
40	Jan. 4	Cbj	W	21-16-03	2-0
41 42	Jan. 6 Jan. 13	Min @ Dal	W	22-16-03 23-16-03	7-2 4-1
43	Jan. 15	Ana	Ŵ	24-16-03	3-1
44	Jan. 18	SJ	W	25-16-03	5-3
45 46	Jan. 20 Jan. 22	NYR @ Tor	W	26-16-03 27-16-03	3-1 4-2
47	Jan. 23	@ Mtl	L	27-17-03	2-4
48 49	Jan. 25 Jan. 30	@ StL @ Van	L 0*	27-18-03 27-18-04	1-3 3-4
50	Feb. 1	@ Edm	W*	28-18-04	4-3
51	Feb. 3	@ Wpg	L	28-19-04	0-3
52 53	Feb. 6 Feb. 8	SJ @ StL	W L	29-19-04 29-20-04	3-1 1-6
54	Feb. 10	@ Car	L	29-21-04	1-3
55	Feb. 11	@ Buf	W	30-21-04	5-4
56 57	Feb. 14 Feb. 16	Mtl @ Wpg	W L	31-21-04 31-22-04	2-0 1-6
58	Feb. 18	Edm	L	31-23-04	2-4
59	Feb. 20	@ Van	W*	32-23-04	5-4
60 61	Feb. 22 Feb. 24	@ Edm @ Cgy	0* L	32-23-05 32-24-05	2-3 1-5
62	Feb. 26	Van	W	33-24-05	3-1
63 64	Feb. 28 Mar. 2	Cgy Min	W W	34-24-05 35-24-05	5-2 7-1
65	Mar. 4	Nsh	0*	35-24-06	3-4
66	Mar. 6	@ Chi	0*	35-24-07	1-2
67 68	Mar. 8 Mar. 10	@ Cbj Ari	0* W	35-24-08 36-24-08	4-5 5-2
69	Mar. 13	@ Min	W	37-24-08	5-2 5-1
70	Mar. 15	@ StL	W	38-24-08	4-1
71 72	Mar. 16 Mar. 18	Nsh Det	L W	38-25-08 39-25-08	2-4 5-1
72 73	Mar. 18 Mar. 20	@ Chi	W	39-25-08 40-25-08	5-1 5-1
74	Mar. 22	LA	L	40-26-08	1-7
75 76	Mar. 24 Mar. 26	Vgk @ Vgk	W** L	41-26-08 41-27-08	2-1 1-4
77	Mar. 28	₩ vyk Phi	L W	41-28-08	1-4
78	Mar. 30	Chi		42-28-08	5-0
79 80	Apr. 1 Apr. 2	@ Ana @ LA	0* L	42-28-09 42-29-09	3-4 1-3
81	Apr. 5	@ SJ	L	42-30-09	2-4
82	Apr. 7	StL	W	43-30-09	5-2

38-	30-14, 90	) points, 5	th Cent	ral Div.	
38- <b>GM</b> 1 2 3 4 5 6 7 8 9 1011 1213 14 15 16 17 18 19 20 12 22 23 24 25 26 27 28 29 30 31 32 33 34 35 36 37 38 39 44 14 24 34 44 45 66 16 17 18 19 20 12 22 22 24 25 26 27 28 29 30 13 22 33 34 45 16 17 18 19 20 12 22 23 24 25 26 27 28 29 30 13 22 33 34 45 16 17 18 19 20 12 22 23 24 25 26 27 28 29 30 13 22 33 34 45 16 17 18 19 20 12 22 23 24 25 26 27 28 29 30 13 22 33 34 45 16 17 18 19 20 12 22 23 24 25 26 27 28 29 30 13 22 33 34 45 16 17 18 19 20 12 22 23 24 25 26 27 28 29 30 13 22 33 34 45 16 17 18 19 20 12 22 23 24 25 26 27 28 29 30 13 22 33 34 45 16 17 18 19 20 12 22 23 24 25 26 27 28 29 30 13 22 33 34 45 16 17 18 19 20 12 22 23 24 25 26 27 28 29 30 13 22 33 34 45 16 17 18 19 20 12 22 23 24 25 26 27 28 29 30 13 22 33 34 45 16 17 18 19 20 12 22 23 24 25 26 27 28 29 30 13 22 33 34 45 16 17 18 19 20 12 22 23 24 25 26 27 28 29 30 13 22 33 34 45 16 17 18 19 20 12 22 23 24 25 26 27 28 29 30 13 22 33 34 45 16 17 18 19 20 12 22 23 24 25 26 27 28 29 30 13 22 33 34 45 16 17 18 19 20 12 22 23 24 25 26 27 28 29 30 13 22 33 34 45 16 17 18 19 20 12 22 23 24 25 26 27 28 29 30 13 22 23 24 25 26 27 28 29 30 13 22 23 24 25 26 27 28 29 30 13 22 23 24 25 26 27 28 29 30 13 22 23 24 25 26 27 28 29 30 13 22 23 24 25 26 27 28 29 20 20 20 20 20 20 20 20 20 20 20 20 20	30-14, 90  DATE Oct. 46, 91 Oct. 60, 91 Oct. 13 Oct. 16 Oct. 120 Oct. 18 Oct. 18 Oct. 22 Oct. 24 Oct. 27 Nov. 1 Nov. 16 Nov. 18 Nov. 27 Nov. 21 Nov. 23 Nov. 23 Nov. 24 Nov. 23 Nov. 24 Nov. 23 Nov. 24 Nov. 25 Dec. 21 Dec. 22 Dec. 27 Dec. 29 Dec. 21 Dec. 21 Dec. 21 Dec. 22 Dec. 27 Dec. 29 Dec. 20 Dec. 2	O points, 5  OPP.  MINI @ BUF CON NYRD  GRANN GR	th Centi	REC. 01-00-00 02-01-00 02-01-00 03-01-01 03-01-01 03-01-02 04-01-02 05-01-02 06-01-02 06-01-02 07-04-02 07-04-02 07-04-03 07-06-03 08-06-03 09-06-04 10-06-04 12-06-04 12-06-04 15-06-05 17-07-05 17-08-05 17-09-06 18-09-06 19-10-06 19-11-06 19-13-06 19-13-06 19-13-06 19-13-06 19-13-08 20-17-0	SCORE 4-12-2-3-3-4-1-1-3-3-6-7-4-5-1-3-3-3-3-1-2-2-3-3-3-1-2-2-3-3-3-1-2-2-3-3-3-1-1-3-3-3-3

\*Overtime Decision \*\*Shootout Result

@ StL

2-3

Ĺ

22-56-04

82 Apr. 09

\*Overtime Decision \*\*Shootout Result

\*Overtime Decision \*\*Shootout Result

## **COLORADO AVALANCHE**



42-20-8, 92 points, 2nd Central Div.

GM	DATE	OPP.	G-GA	W/L	REC.
1	Oct. 3 Oct. 5	CGY MIN	5-3 4-2 4-2	W	01-00-00 02-00-00
2 3 4	Oct. 10	BOS	4-2	W	03-00-00
4 5	Octo. 12 Oct. 14	ARI @ WSH	3-2 6-3	W* W	04-00-00 05-00-00
5 6 7	Oct. 14 Oct. 16	@ PIT @ FI. A	6-3 2-3 5-4	0* W*	05-00-01 06-00-01
8	Oct. 18 Oct. 19	@ TBL	6-2 1-3	W	07-00-01
9 10	Oct. 21 Oct. 25	@ STL @ VGK	1-3 6-1	L W	07-01-01 08-01-01
11	Oct. 26	ANA	2-5	L 0*	08-02-01
12 13	Oct. 30 Nov. 1	FLA DAL	3-4 1-2	L	08-02-02 08-03-02
14 15	Nov. 2 Nov. 5	@ ARI @ DAL	0-3 1-4	L	08-04-02 08-05-02
16	Nov. 7	NSH	9-4	L W	09-05-02
17 18	Nov. 9 Nov. 12	CBJ @ WPG	4-2 4-0	W W	10-05-02 11-05-02
19	Novo 14	@ EDM @ VAN	2-6	L W*	11-06-02
20 21 22 23	Nove. 14 Nov. 16 Nov. 19 Nov. 21 Nov. 23 Nov. 27	@ CGY	5-4 3-2 2-3	W	12-06-02 13-06-02 13-07-02
22 23	Nov. 21 Nov. 23	@ MIN TOR	2-3 3-5	L	13-07-02 13-08-02
24	Nov. 27	EDM	4-1	W	14-08-02
25 26	Nov. 29 Nov. 30	@ CHI CHI	5-2 7-3	W	15-08-02 16-08-02
27 28	Dec. 4 Dec. 5	@ TOR @ MTL	3-1 3-2	W	17-08-02 18-08-02
29	Dec. 7,	@ B0S	4-1	W	19-08-02
30 31	Dec. 9, Dec. 11	CGY PHI	4-5 3-1	0* W	19-08-03 20-08-03
32 33 34	Dec 13	NJD	3-1 3-1 2-5	W L	21-08-03 21-09-03
34	Dec. 16 Dec. 18 Dec. 19	@ STL @ CHI	4-1	W	22-09-03
35 36 37 38 39	Dec. 19 Dece. 21	CAR CHI	1-3 3-5 7-3	L	22-10-03 22-11-03
37	Dec. 23	@ VGK	7-3 4-6	L W	23-11-03
39	Dece. 21 Dec. 23 Dec. 27 Dec. 28	MIN @ DAL	2-3	L 0**	23-12-03 23-12-04
40 41	Dec. 31 Jan. 2	WPG STL	4-7 7-3	L W	23-13-04 24-13-04
42	Jan. 4	@ NJD	5-2	W	25-13-04
43 44	Jan. 6 Jan. 7	@ NYI @ NYR	0-1 3-5	L L	25-14-04 25-15-04
45 46	Jan. 10 Jan. 14	PIT DAL	3-4 2-3	0* 0*	25-15-05 25-15-06
47	Jan. 16	SJS	4-0	W	26-15-06
48 49	Jan. 18 Jan. 20	STL DET	5-3 6-3	W	27-15-06 28-15-06
50	Feb. 1 Feb. 4	@ PHI @ BUF	3-6 6-1	L W	28-16-06
51 52 53	Feb. 6	@ 0TT	4-1	W	29-16-06 30-16-06
53 54	Feb. 8 Feb. 9	@ CBJ @ MIN	2-1 3-2	W	31-16-06 32-16-06
55	Feb. 11	OTT	3-0	W	33-16-06
56 57	Feb. 13 Feb. 15	WSH LAK	2-3 1-3	L L	33-17-06 33-18-06
58 59	Feb. 17 Feb. 19	TBL NYI	3-4 3-1	0* W	33-18-07 34-18-07
60	Feb. 21	@ ANA	1-0	W	35-18-07
61 62 63	Feb. 22 Feb. 26	@ LAK BUF	2-1 3-2	W** W	36-18-07 37-18-07
63 64	Feb. 28 Feb. 29	@ CAR @ NSH	2-1 3-2 3-2 3-2	W	38-18-07 39-18-07
65	Mar. 2	@ DET	2-1	W	40-18-07
65 66 67	Mar. 4 Mar. 6	ANA @ VAN	3-4 3-6	0* L	40-18-08 40-19-08
68 69	Mar. 8	@ SJS @ LAK	4-3 1-3	L W L	41-19-08 41-20-08
70	Mar. 9 Mar. 11	NYR	3-2	W*	42-20-08

<sup>\*</sup>Overtime Decision \*\*Shootout Result

### 2020-2021 **COLORADO AVALANCHE**



39-13-4, 82 points, 1st West Division

GM	DATE	OPP.	RES.	G-GA	REC.
1 2 3 4 5 6 7 8 9 101 112 13 14 15 16 17 18 19 20 1 22 23 24 25 26 27 28 29 30 31 32 33 33 34 44 44 45 46 47 8 49 50 15 25 35 35 55 56	Jan. 13 Jan. 15 Jan. 15 Jan. 19 Jan. 21 Jan. 22 Jan. 22 Jan. 24 Jan. 26 Jan. 30 Jan. 31 Feb. 14 Feb. 16 Feb. 22 Feb. 24 Feb. 20 Feb. 22 Feb. 24 Feb. 20 Mar. 3 Mar. 1 Mar. 1 Mar. 1 Mar. 1 Mar. 1 Mar. 12 Mar. 20 Mar. 22 Mar. 27 Mar. 28 Mar. 29 Mar. 31 Apr. 2 Apr. 3 Apr. 4 Apr. 2 Apr. 11 Apr. 12 Apr. 12 Apr. 12 Apr. 24 Apr. 26 Apr. 28 Apr. 30 May 1 May 3 May 7 May 8 May 10 May 13 May 13	STIL AKAAA ANA SIS SIS ANA ARI LAKAANA ANA ARI LAKAAAAA ARI LAKAAAAAAAAAAAAAAAAAAAAAAAAAAAAAAAAAAA	L W W L W W W W W W W W W W W W W W W W	1 8-0 3-2 4-2 3 3 3 0 2-6 2 2 6 6 0 2 2 5 3 1 2 0 1 4 8-1 5 6 2 5 3 2 2 1 4 8 2 1 2 5 3 2 2 1 4 4 3 2 2 5 4 3 3 3 2 1 4 4 4 3 2 5 4 5 2 3 2 2 6 5 1 4 5 2 3 2 2 6 5 1 5 3 2 2 1 4 5 2 3 2 2 6 5 1 5 3 2 2 2 1 5 3 2 2 2 1 5 3 2 2 2 1 5 3 2 2 2 1 5 3 2 2 2 1 5 3 2 2 2 2 2 2 2 2 2 2 2 2 2 2 2 2 2 2	00-01-00 01-01-00 02-01-00 02-02-00 03-02-00 03-03-00 05-03-00 06-03-01 07-03-01 07-03-01 07-04-01 08-04-01 109-05-01 109-06-01 11-06-01 11-07-01 12-07-01 13-07-02 14-08-02 15-08-02 15-08-02 15-08-02 17-08-02 16-08-02 17-08-02 10-08-02 17-08-02 10-08-02 10-08-02 10-08-02 10-08-02 10-08-03 10-08-04 10-08-04 10-08-04 10-08-04 11-08-04 11-08-04 11-08-04 11-08-04 11-08-04 11-08-04 11-08-04 11-08-04 11-08-04 11-08-04 11-08-04 11-08-04 11-09-04 11-09-04 11-10-04 11-1

<sup>\*</sup>Overtime Decision \*\*Shootout Result

# **ALL-TIME RECORDS VS. OPPONENTS**

ANAHEIM I	DUCKS				COLUMBU	S BLUE J	IACKETS		
	GP	W	L	0		GP	W	L	0
All-Time	102	48	35	19	All-Time	61	40	16	5
Home	51	25	19	7	Home	31	21	9	1
Away	51	23	16	12	Away	30	19	7	4
Since '95	100	47	34	19	2411400				
Home	50	25	18	7	DALLAS S				
Away	50	22	16	12		GP	W	L	0
					All-Time	145	69	53	23
arizona C	OYOTES	/ WINNIPI	EG JETS		Home	73	42	18	13
	GP	W	L	0	Away	72	27	35	10
All-Time	140	70	51	19	Since '95	100	46	35	19
Home	70	37	24	9	Home	50	26	13	11
Away	70	33	27	10	Away	50	20	22	8
Since '95	95	53	31	11					
Home	47	27	14	6	DETROIT F	RED WING	GS		
Away	48	26	17	5		GP	W	L	0
,					All-Time	127	56	61	10
BOSTON B	RUINS				Home	64	29	27	8
	GP	W	L	0	Away	63	27	34	2
All-Time	148	60	72	16	Since '95	82	35	41	6
Home	76	29	41	6	Home	41	17	19	5
Away	72	31	31	10	Away	41	18	22	1
Since '95	36	24	10	2	rway		10		
Home	19	11	8	0	EDMONTO	N OILERS	S		
Away	17	13	2	2		GP	W	L	0
,uj	••		_	_	All-Time	166	78	75	13
<b>BUFFALO S</b>	SABRES				Home	84	43	36	5
	GP	W	L	0	Away	82	35	39	8
All-Time	147	65	60	22	Since '95	122	66	45	11
Home	74	39	23	12	Home	62	36	23	3
Away	73	26	37	10	Away	60	30	22	8
Since '95	35	21	10	4	Avvay	00	30	22	Ü
Home	18	11	5	2	FLORIDA F	ANTHER	S		
Away	17	10	5	2		GP	W	L	0
Avvay	17	10	J	۷	All-Time	43	25	10	8
CAROLINA	HURRIC	ANES / HA	RTFORD V	VHALERS	Home	21	9	6	6
	GP	W	L	0	Away	22	16	4	2
All-Time	148	76	48	24	Since '95	36	21	8	7
Home	75	46	19	10	Home	18	8	5	5
Away	73	30	29	14	Away	18	13	3	2
Since '95	36	21	9	6	Avvay	10	13	3	۷
Home	18	12	3	3	LOS ANGE	LES KING	GS		
Away	18	9	3 6	3		GP	W	L	0
Away	10	9	U	3	All-Time	145	64	66	15
CALGARY I	FI AMES				Home	71	37	29	5
	GP	W	L	0	Away	74	27	37	10
All-Time	167	68	75	24	Since '95	101	46	44	11
		37							
Home	84		33	14	Home	49 50	27	20	2
Away	83	31	42	10	Away	52	19	24	9
Since '95	122	57	53	12	MINNESOT	α wii n			
Home	62	30	24	8	MINITEDO		147		•
Away	60	27	29	4	A II. T:	GP	W	L	0
CHICAGO E	SI VCKHV	MKG			All-Time	114	55	45	14
UIIIUAUU L				•	Home	57	30	23	4
A II - T'	GP	W	L	0	Away	57	25	22	10
All-Time	143	71	55	17	MONTREA	I CANAD	IFNS		
Home	71	38	23	10	IVIUITINEA				_
Away	72	33	32	7	A.I. T.	GP	W	L	0
Since '95	98	55	32	11	All-Time	146	59	72	15
Home	49	29	14	6	Home	72	39	28	5
Away	49	26	18	5	Away	74	20	44	10
					Since '95	33	20	10	3
					Home	15	12	2	1
					Away	18	8	8	2

# **ALL-TIME RECORDS VS. OPPONENTS**

NASHVILL	E PREDA	TORS			SAN JOSE	E SHARKS	3		
	GP	W	L	0		GP	W	L	(
All-Time	84	35	37	12	All-Time	106	54	40	12
Home	43	19	19	5	Home	52	32	14	(
Away	41	16	18	7	Away	54	22	26	(
NEW IEDO	EV DEVI	LS / COLOI		VIEC	Since '95	99	49	38	12
NEW JENS					Home	49	29	14	(
A II - T'	GP	W	L	0	Away	50	20	24	(
All-Time	92	46	37	9	ST. LOUIS	DITIES			
Home	45	26	15	4	31. LUUI3		147		
Away Since '95	47 38	20	22 14	<u>5</u>	All-Time	<b>GP</b> 152	<b>W</b> 68	<b>L</b>	1
Since 95 Home	38 19	20 12	6	1	All-Time Home	77	43	66 24	1 1
Away	19	8	8	3		77 75	43 25	42	I
Hway	19	0	0	3	Away Since '95	108	54	42	1
NEW YORK	( ISLAND	DERS			Home	55	33	15	ı
	GP	W	L	0	Away	53	21	26	
All-Time	87	41	39	7	Avvay	55	۷1	20	
Home	45	27	13	5	TAMPA B	AY LIGHT	NING		
Away	42	14	26	2		GP	W	L	(
Since '95	36	18	14	4	All-Time	47	23	18	
Home	19	13	3	3	Home	24	14	6	
Away	17	5	11	1	Away	23	9	12	,
		-		-	Since '95	37	18	13	(
NEW YORK	K RANGE	RS			Home	19	10	5	4
	GP	W	L	0	Away	18	8	8	4
All-Time	90	42	40	8	-				
Home	45	25	17	3	TORONTO	MAPLE I	LEAFS		
Away	45	17	23	5		GP	W	L	(
Since '95	38	22	14	2	All-Time	84	43	31	1(
Home	18	11	7	0	Home	39	20	14	į
Away	20	11	7	2	Away	45	23	17	į
OTTAWA S	ENATOD	c			Since '95	38	20	15	(
UI IAWA 3				•	Home	16	7	9	(
A II. T:	GP	W	L	0	Away	22	13	6	3
All-Time	53	31	17	5 2	VANCOUV	ER CANII	uke		
Home	25	18	5 12		VANOOUV	GP	W		
Away	28	13 18	14	3	All-Time	166	76	<b>L</b> 64	20
Since '95 Home	35 17	10	5	2	Home	82	76 39	30	26 13
Away	18	8	9	1		84	39 37	34	13
Avvay	10	O	9	ı	Away Since '95	121	60	43	18
PHILADEL	PHIA FLY	/ERS			Home	59	30	20	(
	GP	W	L	0	Away	62	30	23	(
All-Time	90	34	40	16	Away	02	50	20	,
Home	46	20	13	13	VEGAS GO	OLDEN KN	IIGHTS		
Away	44	14	27	3		GP	W	L	(
Since '95	37	20	11	6	All-Time	16	9	6	
Home	20	11	4	5	Home	7	5	1	
Away	17	9	7	1	Away	9	4	5	(
					-				
PITTSBUR		GUINS			WASHING		ITALS		
	GP	W	L	0		GP	W	L	(
All-Time	90	42	36	12	All-Time	87	33	43	1
Home	43	22	16	5	Home	44	18	20	(
Away	47	20	20	7	Away	43	15	23	Į
Since '95	37	20	9	8	Since '95	35	14	17	4
Home	18	9	4	5	Home	18	8	8	4
Away	19	11	5	3	Away	17	6	9	2
					WINNIPE		ATLANTA T		
						GP	W	L	(
					All-Time	48	23	19	6
					Home	24	14	7	3
					Away	24	9	12	3

## **AVALANCHE IN THE OLYMPICS**

### 1998 NAGANO, JAPAN

#### **CANADA**

Joe Sakic Adam Foote Patrick Roy Marc Crawford (coach)

#### **CZECH REPUBLIC**

Milan Hejduk - gold medal

### **FINLAND**

Jari Kurri - bronze medal

#### **GERMANY**

Uwe Krupp

#### **RUSSIA**

Alexi Gusarov - silver medal Valeri Kamensky - silver medal

#### **SWEDEN**

Peter Forsberg

#### USA

Adam Deadmarsh

### 2002 SALT LAKE CITY, UTAH

#### **CANADA**

Rob Blake - gold medal Adam Foote - gold medal Joe Sakic - gold medal

### **CZECH REPUBLIC**

Milan Hejduk Martin Skoula

#### **FINLAND**

Ville Nieminen

### **SWITZERLAND**

David Aebischer

#### **SWEDEN**

Peter Forsberg (injured)

#### USA

Chris Drury - silver medal

### 2006 TORINO, ITALY

### **CANADA**

Rob Blake Joe Sakic (captain)

### **CZECH REPUBLIC**

Milan Hejduk - bronze medal

#### **FINLAND**

Antti Laaksonen - silver medal Ossi Vaananen (injured)

### **KAZAKHSTAN**

Vitaly Kolesnik

#### LATVIA

Karlis Skrastins

#### **SLOVAKIA**

Peter Budaj Marek Svatos

### **SWITZERLAND**

David Aebischer

#### USA

John-Michael Liles

### 2010 VANCOUVER, B.C.

#### **BELARUS**

Ruslan Salei

#### **NORWAY**

Jonas Holos

#### **SLOVAKIA**

Peter Budaj

### USA

Paul Stastny - silver medal

### 2014 SOCHI, RUSSIA

### **CANADA**

Matt Duchene - gold medal

### RUSSIA

Semyon Varlamov

#### **SWEDEN**

Gabriel Landeskog - silver medal

### USA

Paul Stastny

## **AVALANCHE IN THE HOCKEY HALL OF FAME**

2001 2014

Jari Kurri Rob Blake
Peter Forsberg

2004

Ray Bourque **2017**Dave Andreychuk

**2006** Paul Kariya Patrick Roy Teemu Selanne

**2012**Joe Sakic

Jarome Iginla



## ALL-TIME PLAYOFF RECORDS & SERIES RESULTS

STANLEY CUP P	LAYOFF RE	CORDS	VS. NHL 1	EAMS (19	82-2021)							
TEAM	SERIES	W	L	GP	W	L	0TL	GF	GA	LAST MTG.	ROUND	RESULT
ANAHEIM	1	0	1	4	0	4	-	4	16	2006	CSF	L, 0-4
ARIZONA/PHOEN	IX 2	2	0	10	8	2	-	39	18	2020	R1	W, 4-1
BOSTON	2	1	1	11	5	6	-	36	37	1983	DSF	L, 1-3
BUFFALO	2	2	0	8	6	2	-	35	27	1985	DSF	W, 3-2
CALGARY	1	1	0	5	4	1	-	17	11	2019	FR	W, 4-1
CHICAGO	2	2	0	12	8	4	-	49	28	1997	CQF	W, 4-2
DALLAS*	5	2	3	32	18	14	-	99	90	2020	R2	L, 3-4
DETROIT	6	3	3	34	17	17	-	88	97	2008	CSF	L, 0-4
EDMONTON	2	1	1	12	7	5	-	35	30	1998	CQF	L, 3-4
FLORIDA	1	1	0	4	4	0	-	15	4	1996	F	W, 4-0
HARTFORD	2	1	1	9	4	5	-	34	35	1987	DSF	W, 4-2
LOS ANGELES	2	2	0	14	8	6	-	33	23	2002	CQF	W, 4-3
MINNESOTA	3	1	2	20	10	10	-	54	50	2014	FR	L, 3-4
MONTREAL	5	2	3	31	14	17	-	85	105	1993	DSF	L, 2-4
NASHVILLE	1	0	1	6	2	4	-	15	22	2018	FR	L, 2-4
NEW JERSEY	1	1	0	7	4	3	-	19	11	2001	F	W, 4-3
NY ISLANDERS	1	0	1	4	0	4	-	9	18	1982	ECF	L, 0-4
NY RANGERS	1	0	1	6	2	4	-	19	25	1995	CQF	L, 2-4
PHILADELPHIA	2	0	2	11	4	7	-	29	39	1985	ECF	L, 2-4
ST. LOUIS*	2	2	0	10	9	1	-	39	19	2021	R1	W, 4-0
SAN JOSE	5	2	3	32	15	17	-	80	91	2019	R2	L, 3-4
VANCOUVER	2	2	0	10	8	2	-	40	26	2001	CQF	W, 4-0
VEGAS*	1	0	1	7	2	4	1	21	24	2021	R2	L, 2-4
TOTALS	52	28	24	299	159	139	1	894	846			

<sup>\*</sup>Stats include one game from the Stanley Cup Playoffs Qualifying Round in 2020

### **PLAYOFF SERIES RESULTS VS. OPPONENTS**

#### **ANAHEIM**

2006 - CSF - Anaheim won series 4-0, outscoring Colorado 16-4 ARIZONA / PHOENIX

2020 - R1 - Colorado won series 4-1, outscoring Arizona 22-8 2000- CQF - Colorado won series 4-1, outscoring Phoenix 17-10

### BOSTON

1982 - DF - Quebec won series 4-3, outscoring Boston 28-26 1983 - DSF - Boston won series 3-1, outscoring Quebec 11-8

1984 - DSF - Quebec won series 3-0, outscoring Buffalo 13-5 1985 - DSF - Quebec won series 3-2, each team scoring 22 goals

#### CALGARY

2019 - R1 - Colorado won series 4-1, outscoring Calgary 17-11

#### **CHICAGO**

1996 - CSF - Colorado won series 4-2, outscoring Chicago 21-14

1997 - CQF - Colorado won series 4-2, outscoring Chicago 28-14

#### DALLAS

1999 - WCF - Dallas won series 4-3, outscoring Colorado 23-16 2000 - WCF - Dallas won series 4-3, outscoring Colorado 14-13

2004 - CQF - Colorado won series 4-1, outscoring Dallas 19-10 2006 - CQF - Colorado won series 4-1, outscoring Dallas 18-15

2020 - QF - Colorado won round-robin game 4-0 2020 - R2 - Dallas won series 4-3, Colorado outscoring Dallas 29-28

1996 - WCF - Colorado won series 4-2, outscoring Detroit 20-16 1997 - WCF - Detroit won series 4-2, outscoring Colorado 16-12 1999 - CSF - Colorado won series 4-2, outscoring Detroit 21-14 2000 - CSF - Colorado won series 4-1, outscoring Detroit 13-8

2002 - WCF - Detroit won series 4-3, outscoring Colorado 22-13 2008 - CSF - Detroit won series 4-0, outscoring Colorado 21-9

#### **EDMONTON**

1997 - CSF - Colorado won series 4-1, outscoring Edmonton 19-11 1998 - CQF - Edmonton won series 4-3, outscoring Colorado 16-19

#### FLORIDA

1996 - F - Colorado won series 4-0, outscoring Florida 15-4

#### HARTFORD

1986 - DSF - Hartford won series 3-0, outscoring Quebec 16-7 1987 - DSF - Quebec won series 4-2, outscoring Hartford 27-19

#### LOS ANGELES

2001 - CSF - Colorado won series 4-3, outscoring Los Angeles 17-10 2002 - CQF -Colorado won series 4-3, outscoring Los Angeles 16-13

#### MINNESOTA WILD

2003 - CQF - Minnesota won series 4-3, outscored by Colorado 17-16 2008 - CQF - Colorado won series 4-2, outscoring Minnesota 17-12 2014 - R1 - Minnesota won series 4-3, outscoring Colorado 22-20

#### MONTREAL

1982 - DSF - Quebec won series 3-2, Montreal outscoring Quebec 16-11 1984 - DF - Montreal won series 4-2, outscoring Quebec 20-13

1985 - DF - Quebec won series 4-3, each team scoring 24 goals 1987 - DF - Montreal won series 4-3, outscoring Quebec 26-21

1993 - DSF - Montreal won series 4-2, outscoring Quebec 19-16

#### NASHVILLE

2018 - R1 - Nashville won series 4-2, outscoring Colorado 22-15 NEW JERSEY

#### 2001 - F - Colorado won series 4-3, outscoring New Jersey 19-11

#### **NEW YORK ISLANDERS**

1982 - ECF - NY Islanders won series 4-0, outscoring Quebec 18-9

#### **NEW YORK RANGERS**

1995 - CQF - NY Rangers won series 4-2, outscoring Quebec 25-19

#### **PHILADELPHIA**

1981 - PR - Philadelphia won series 2-3, outscoring Quebec 22-17 1985 - ECF - Philadelphia won series 4-2, outscoring Quebec 17-12

#### ST. LOUIS

2001 - CF - Colorado won series 4-1, outscoring St. Louis 17-11

2020 - OR - Colorado won round-robin game 2-1

2021 - R1 - Colorado won series 4-0, outscoring St. Louis 20-7

#### **SAN JOSE**

1999 - CQF - Colorado won series 4-2, outscoring San Jose19-17 2002 - CSF - Colorado won series 4-3, outscoring San Jose 25-21 2004 - CSF - San Jose won series 4-2, outscoring Colorado 14-7 2010 - CQF - San Jose won series 4-2, outscoring Colorado 19-11

2019 - R2 - San Jose won series 4-3, outscoring Colorado 20-18

### VANCOUVER

1996 - CQF - Colorado won series 4-2, outscoring Vancouver 24-17 2001 - CQF - Colorado won series 4-0, outscoring Vancouver 16-9

2020 - QR - Vegas won round-robin game 4-3 in overtime

2021 - R2 - Vegas won series 4-2, outscoring Colorado 20-18

QR - Qualifying Round

R1 - First Round

R2 - Second Round

PR - Preliminary Round

DSF - Division Semifinals

DF - Division Finals

COF - Conference Quarterfinal

CSF - Conference Semifinal

FCF - Fastern Conference Final

WCF - Western Conference Final

F - Stanley Cup Final

## **ALL-TIME PLAYOFF RECORDS**

PLAY01	FF RECO	RD									
YEAR	GP	W	L	0	FINISHED	YEAR	GP	W	L	0	FINISHED
1981	5	2	3	-	Lost Prelim. Round	2002	21	11	10	-	Lost Conf. Final
1982	16	7	9	-	Lost Conf. Championship	2003	7	3	4	-	Lost Conf. Quarter-Final
1983	4	1	3	-	Lost Div. Semi-Final	2004	11	6	5	-	Lost Conf. Semi-Final
1984	9	5	4	-	Lost Div. Final	2006	9	4	5	-	Lost Conf. Semi-Final
1985	18	9	9	-	Lost Conf. Championship	2008	10	4	6	-	Lost Conf. Semi-Final
1986	3	0	3	-	Lost Div. Semi-Final	2010	6	2	4	-	Lost Conf. Quarter-Final
1987	13	7	6	-	Lost Div. Final	2014	7	3	4	-	Lost 1st Round
1993	6	2	4	-	Lost Div. Semi-Final	2018	6	2	4	-	Lost 1st Round
1995	6	2	4	-	Lost Conf. Quarter-Final	2019	12	7	5	-	Lost 2nd Round
1996	22	16	6	-	Won Stanley Cup	2020	15	9	5	1	Lost 2nd Round
1997	17	10	7	-	Lost Conf. Final	2021	10	6	4	-	Lost 2nd Round
1998	7	3	4	-	Lost Conf. Quarter-Final						
1999	19	11	8	-	Lost Conf. Final	QUE	80	35	45	-	
2000	17	11	6	-	Lost Conf. Final	COL	209	118	90	1	
2001	23	16	7	-	Won Stanley Cup					<del>-                                    </del>	
					,	Total	289	153	135	1	

# PLAYOFF TRENDS

52 playoff series in franchise history, 28-24 series record 37 playoff series since moving to Denver, 22-15 series record

46 best-of-seven playoff series in franchise history, 25-21 record 37 best-of-seven playoff series since moving to Denver, 22-15 series record

When winning the first game of a playoff series	
When winning the first game of a playoff series (best-of-seven only)	1 (17-6 as Avalanche) 0 (5-9 as Avalanche)
When winning the first two games of a playoff series	9 (1-5 as Avalanche)
When winning the first two games of a playoff series (best-of-seven only)	3 (1-5 as Avalanche)
When winning the first three games of a playoff series	5 (0-3 as Avalanche) 3 (13-6 as Avalanche)
When winning the first three games of a playoff series (best-of-seven only)	4 (0-3 as Avalanche) 3 (13-6 as Avalanche)
When splitting the first four games of a playoff series	11 (8-7 as Avalanche) 2 (10-2 as Avalanche) 5 (0-4 as Avalanche) 0 (4-8 as Avalanche)

PLAYOFF OVERTIME: The Avalanche/Nordiques are 41-32 all-time in playoff overtime, including a 31-23 record since moving to Denver.

## FRANCHISE PLAYOFF RECORDS

#### **TEAM RECORDS**

TEAM RECORDS

STANLEY CUP CHAMPIONSHIPS

2 1996, 2001

APPEARED IN FINALS

2 1996, 2001

CONFERENCE FINALS

8 '82, '85, '96, '97, '99, '00, '01, '02

**APPEARED IN PLAYOFFS** 

26 (last: 2021)

**TOTAL GAMES PLAYED** 

299

**TOTAL GAMES WON** 

159

**TOTAL GAMES LOST** 

139

**MOST WINS, PLAYOFF YEAR** 

16 2001 1996

**FEWEST WINS, PLAYOFF YEAR** 

0 1986 (0-3)

**FEWEST WINS, SERIES** 

0 2008 vs. Detroit 2006 vs. Anaheim 1986 vs Hartford 1982 vs NY Islanders

LARGEST MARGIN OF VICTORY, GAME

7 April 24, 1997 vs Chicago (7-0) June 6, 1996 vs Florida (8-1)

LARGEST MARGIN OF DEFEAT GAME

7 May 31, 2002 at Detroit (0-7)

**MOST LOSSES, PLAYOFF YEAR** 

10 2002 (11-10)

**FEWEST LOSSES, PLAYOFF YEAR** 

3 1981 (2-3), 1983 (1-3)

**FEWEST LOSSES, SERIES** 

0 2021 vs St. Louis 2001 vs Vancouver 1996 vs Florida 1984 vs Buffalo

**MOST GAMES PLAYED** 

23 2001

**MOST GAMES PLAYED, SERIES** 

7 2020 vs. Dallas
2019 vs. San Jose
2014 vs. Minnesota
2003 vs. Minnesota
2002 vs. Detroit
2002 vs. San Jose
2002 vs. Los Angeles
2001 vs. New Jersey
2001 vs. Los Angeles
2000 vs. Dallas
1999 vs. Dallas

1998 vs. Edmonton

1987 vs. Montreal 1985 vs. Montreal 1982 vs. Boston

FEWEST GAMES PLAYED

3 1986

**FEWEST GAMES PLAYED, SERIES** 

1986 vs Hartford 1984 vs Buffalo

**MOST OVERTIME GAMES** 

7 1996

**MOST OVERTIME GAMES, SERIES** 

2014 vs. Minnesota 1996 vs. Chicago

**MOST OVERTIME WINS - SERIES** 

3 2006 vs. Dallas 1985 vs. Montreal

**SHORTEST PLAYOFF OVERTIME GAME** 

0:22 April 13, 1982 vs Montreal

LONGEST PLAYOFF OVERTIME GAME

44:33 May 8, 1996 vs Chicago

SCORING

MOST GOALS, PLAYOFF YEAR

80 1996

**MOST GOALS, SERIES** 

29 2020 vs Dallas (7 games)

**MOST GOALS, GAME** 

8 May 4, 2002 vs San Jose (8-2) June 6, 1996 vs Florida (8-1)

MOST GOALS, PERIOD

5 Aug. 31, 2020 vs Dallas (1st)

**MOST GOALS AGAINST, YEAR** 

63 1985

**MOST GOALS AGAINST, SERIES** 

28 2020 vs Dallas (7 games)

MOST GOALS AGAINST. GAME

9 April 12, 1986 at Hartford (4-9)

**MOST GOALS AGAINST, PERIOD** 

5 2x (last: April 20,1984 at Mtl)

**MOST GOALS BOTH TEAMS, SERIES** 

57 2020 vs. Dallas (29-28)

MOST GOALS BOTH TEAMS, GAME

13 3x (last: April 12, 1986 at Hartford, 4-9)

**MOST GOALS BOTH TEAMS, PERIOD** 

2x (last: April 20, 1985 - 3rd)

**FEWEST GOALS, PLAYOFF YEAR** 

1983 (4 games)

**FEWEST GOALS, SERIES** 

7

4 2006 vs. Anaheim

**FEWEST GOALS, GAME** 

0 19x (last: April 11, 2019 vs. Calgary)

FEWEST GOALS AGAINST, YEAR

11 1983 (4 games)

**FEWEST GOALS AGAINST, SERIES** 

1996 vs Florida (4 games)

**FEWEST GOALS AGAINST, GAME** 

0 24x (last: Aug. 12, 2020 vs. Arizona)

**MOST POWER PLAY GOALS, YEAR** 

24 1996

**MOST POWER-PLAY GOALS, SERIES** 

12 1987 vs Hartford (6 games) 1997 vs Chicago (6 games)

**MOST POWER-PLAY GOALS, GAME** 

5 April 24, 1997 vs Chicago April 14, 1987 vs Hartford

MOST POWER-PLAY GOALS AGAINST, YEAR

19 1999

**MOST PPG AGAINST, SERIES** 

9 2020 vs. Dallas (7 games)

MOST PPG AGAINST, GAME

4 April 12, 1986 at Hartford

MOST SHORT-HANDED GOALS, YEAR

2 9x (last: 2019 - 12 games)

MOST SHORT-HANDED GOALS, SERIES

2 7x (last: 2019 vs. Calgary)

MOST SHORT-HANDED GOALS, GAME

2 April 28, 1993 at Montreal

**MOST SHG AGAINST, YEAR** 

4 2008, 1997

**MOST SHG AGAINST, SERIES** 

3 1982 vs Montreal (5 games)

MOST SHG AGAINST, GAME

2 2x (last: 1999 vs San Jose)

SHOTS

MOST SHOTS

665 1996

**MOST SHOTS, SERIES** 

249 2020 R2 vs. Dallas

**MOST SHOTS, GAME** 

57 May 8, 1996 vs Chicago

**MOST SHOTS, PERIOD** 

23 Aug. 31, 2020 vs. Dallas (1st)

MOST SHOTS, AGAINST

657 1999

**MOST SHOTS AGAINST, SERIES** 

45 2010 CQF vs. San Jose (6 games)

**MOST SHOTS AGAINST, GAME** 

63 June 10, 1996 at Florida

## FRANCHISE PLAYOFF RECORDS

#### **TEAM RECORDS**

**MOST SHOTS AGAINST, PERIOD** 

22 April 21, 2014 at Minnesota (1st) April 26, 2008 at Detroit (2nd)

MOST SHOTS, BOTH TEAMS, GAME

119 June 10, 1996 at Florida (56-63)

**FEWEST SHOTS** 

106 1983 (4 games)

**FEWEST SHOTS, SERIES** 

73 1984 DSF vs Buffalo (3 games)

**FEWEST SHOTS, GAME** 

12 April 24, 2014 at Minnesota June 2, 2001 at New Jersey

**FEWEST SHOTS, PERIOD** 

1 2x (last: May 24, 1999 at Dallas - 3rd)

**FEWEST SHOTS AGAINST, SERIES** 

83 1984 DSF vs Buffalo (3 games)

**FEWEST SHOTS AGAINST, GAME** 

14 Aug. 12, 2020 vs. Arizona

**FEWEST SHOTS AGAINST, PERIOD** 

1 April 22, 2002 at Los Angeles (3rd)

MOST SHOTS, REGULATION GAME (60 MIN)

56 April 15, 2019 vs. Calgary

### **PENALTY MINUTES**

**MOST PENALTY MINUTES** 

535 1985

**MOST PENALTY MINUTES, SERIES** 

294 1987 DSF vs Hartford (6 games)

**MOST PENALTY MINUTES, GAME** 

134 April 20, 1984 vs Montreal

**MOST PIM AGAINST** 

561 1985

**MOST PIM AGAINST, SERIES** 

317 1987 DSF vs Hartford (6 games)

**MOST PIM AGAINST, GAME** 

123 2x (last: April 20, 1984 vs. Montreal)

**MOST PIM BOTH TEAMS, SERIES** 

611 1987 (294-317, 6 games)

**MOST PIM BOTH TEAMS, GAME** 

257 April 20, 1984 vs Montreal (134-123)

#### **SHUTOUTS**

**MOST SHUTOUTS, PLAYOFF YEAR** 

4 2001 (23 games)

**MOST SHUTOUTS, SERIES** 

2 2002 vs Los Angeles (7 games)
 2001 vs. Los Angeles (7 games)
 2001 vs. New Jersey (7 games)
 1997 vs Chicago (6 games)

#### **FASTEST GOALS**

**FASTEST TWO GOALS** 

:07 Adam Foote 19:44, Adam Deadmarsh 19:51, May 23, 1996 (2nd), CF Game 3 vs. Detroit

**FASTEST THREE GOALS** 

:38 Peter Forsberg 9:11, Joe Sakic 9:28, Eric Messier 9:49, April 18, 2001 (3rd), CQF Game 4 vs. Vancouver

**FASTEST FOUR GOALS** 

2:36 Andre Burakovsky 11:51, Nathan MacKinnon 12:32, Nazem Kadri 13:43, Mikko Rantanen 14:27, Aug. 31, 2020 (1st), R2 Game 5 vs. Dallas

## FRANCHISE PLAYOFF RECORDS

#### **INDIVIDUAL RECORDS**

**POINTS** 

**MOST POINTS, CAREER** 

188 Joe Sakic

MOST POINTS. PLAYOFF YEAR

Joe Sakic, 1996 34

**MOST POINTS, SERIES** 

Nathan MacKinnon, 2020 R2 vs. Dal (7 gm) Peter Forsberg, 2002 CSF vs SJ (7 gm) Peter Stastny, 1982 DF vs Bos (7 gm) Joe Sakic 1997 CQF vs. Chi (6 gm) Joe Sakic 1999 CQF vs. SJ (6 gm)

**MOST POINTS, GAME** 

Peter Forsberg, April 24,1998 5 vs. Edmonton (2g/3a) Risto Siltanen, April 14,1987 at Hartford (5a)

**MOST POINTS, PERIOD** 

16x (last: Nathan MacKinnon, May 30, 2021 vs. Vegas - 2nd)

**GOALS** 

**MOST GOALS, CAREER** 

Joe Sakic

**MOST GOALS, PLAYOFF YEAR** 

Joe Sakic, 1996 18

**MOST GOALS, SERIES** 

J. Sakic, 1996 CQF vs. Van (6 gm) R. Cloutier, 1982 DF vs. Bos (7 gm)

**MOST GOALS, GAME** 

10x (last: Nathan MacKinnon, May 19, 2021 vs. St. Louis)

**MOST GOALS - PERIOD** 

Peter Forsberg, June 6, 1996 vs. Fla

MOST POWER-PLAY GOALS, CAREER

Joe Sakic

**MOST PPG, PLAYOFF YEAR** 

Michel Goulet, 1985 7

**MOST POWER-PLAY GOALS, SERIES** 

N. Kadri, 2020 R1 vs. Arizona V. Kamensky, 1997 CQF vs. Chi

**MOST POWER-PLAY GOALS, GAME** 

V. Kamensky, April 24, 1997 vs. Chi

**MOST POWER-PLAY GOALS, PERIOD** 

4x (last: Nazem Kadri, Aug. 17, 2020 at Arizona - 1st)

MOST SHG, PLAYOFF YEAR

Matt Nieto, 2019 2 Andre Savard, 1984 Michel Goulet, 1982

**MOST SHORTHANDED GOALS, SERIES** 

Matt Nieto, 2019 R1 vs. Calgary Andre Savard, 1984 DSF vs. Buffalo

MOST GAME-WINNING GOALS. CAREER

19 Joe Sakic GOALS (cont.)

MOST GWG, PLAYOFF YEAR

6 Joe Sakic, 1996

MOST GAME-WINNING GOALS, SERIES

Peter Forsberg, 2002 CSF vs. SJ Peter Forsberg, 2000 CSF vs. Det

**MOST OVERTIME GOALS, CAREER** 

Joe Sakic

MOST OVERTIME GOALS, PLAYOFF YEAR

Joe Sakic, 2004 Peter Forsberg, 2002 Milan Hejduk, 1999 Joe Sakic, 1996 Peter Stastny, 1985

MOST OVERTIME GOALS, SERIES

Joe Sakic, 2004 vs. SJ 2 Milan Hejduk, 1999 vs. SJ

**ASSISTS** 

**MOST ASSISTS, CAREER** 

Joe Sakic 104

MOST ASSISTS, PLAYOFF YEAR

19 Peter Stastny, 1985

MOST ASSISTS, SERIES

Peter Stastny, 1985 DSF vs. Buffalo (5 games)

MOST ASSISTS. GAME

Risto Siltanen, April 14, 1987 at Hart.

**SHOTS** 

MOST SHOTS-ON-GOAL, YEAR

Joe Sakic, 1996

MOST SHOTS-ON-GOAL, SERIES

Joe Sakic, 1996 CQF vs Van

MOST SHOTS-ON-GOAL, GAME

C. Lemieux, May 9, 1997 at Edm C. Lemieux, May 8, 1996 at Chi

**PENALTY MINUTES** 

MOST PENALTY MINUTES, CAREER

357 Dale Hunter

MOST PENALTY MINUTES, YEAR

Basil McRae, 1987

MOST PENALTY MINUTES, SERIES

50 B. McRae, 1987 vs. Hart. (6 gm)

MOST PENALTY MINUTES, GAME

Kim Clackson, April 8, 1981 at Phi

**HAT TRICKS** 

MOST HAT TRICKS, PLAYOFF YEAR

1987 (P. Stastny, M. Goulet, J. Ogrodnick)

**MOST HAT TRICKS, SERIES** 

1987 DSF vs Hartford (P. Stastny, M. Goulet, J. Ogrodnick)

MOST HAT TRICKS, GAME

10x (last: Nathan MacKinnon, May 19, 2021 vs. St. Louis)

**FASTEST GOALS** 

**FASTEST GOAL FROM START OF GAME** 

0:23 D. Toews, June 10, 2021 at Vgk

**FASTEST GOAL BY OPPPONENT, START OF GAME** 

Terry Murray, April 12, 1981 vs. Phi

**FASTEST GOAL FROM START OF PERIOD** 

Peter Forsberg, April 22, 1998 vs. Edm (3rd)

FASTEST GOAL BY OPPONENT FROM START **OF PERIOD** 

0:07 Terry Murray, April 12, 1981 vs. Phi

**FASTEST TWO GOALS, ONE PLAYER** 

1:12 Dale Hunter, April 10, 1982 vs Mtl

**FASTEST TWO GOALS BY OPPONENT** J. Lehtinen, April 24, 2006 at Dal

**FASTEST THREE GOALS. ONE PLAYER** 

10:54 Peter Forsberg, June 6, 1996 vs Fla

**FASTEST THREE GOALS BY OPPONENT** 

12:37 D. Andreychuk, April 14, 1985 at Buf

SHUTOUTS

**MOST SHUTOUTS, CAREER** 

18 Patrick Roy

MOST SHUTOUTS, PLAYOFF YEAR

Patrick Roy, 2001

**MOST SHUTOUTS, SERIES** 

Patrick Roy, 2002 CSF vs. SJ (7 gm) Patrick Roy, 2001 F vs. NJ (7 gm) Patrick Roy, 2001 CSF vs. LA (7 gm) Patrick Roy, 2000 CF vs. Dal (7 gm) Patrick Roy, 1997 CQF vs Chi (6 gm)

**SAVES** 

**MOST SAVES, PLAYOFF YEAR** 

Patrick Roy, 1999 Patrick Roy, 1996

**MOST SAVES, SERIES** 

Craig Anderson, 2010 CQF vs. SJS

**MOST SAVES, GAME** 

Patrick Roy, June 10, 1996 at Fla

MOST SAVES, GAME (REGULATION ONLY)

Patrick Roy, May 11, 1999 at Det Andrew Hammond, April 20, 2018 at Nsh

**MOST SAVES. PERIOD** 

Semyon Varlamov, April 21, 2014 at Min (1st)

# FRANCHISE PLAYOFF LEADERS

SKATERS					
GAMES PLAYED		POINTS		SHORT-HANDED G	0ALS
Joe Sakic	172	Joe Sakic	188	Joe Sakic	4
Adam Foote	170	Peter Forsberg	159	Brent Ashton	2 2 2 2 2
Peter Forsberg	140	Peter Stastny	81	Peter Forsberg	2
Stephane Yelle	117 112	Milan Hejduk Nathan MacKinnon	76 69	Michel Goulet Matt Nieto	2
Milan Hejduk Jon Klemm	94	Sandis Ozolinsh	65	Andre Savard	2
Adam Deadmarsh	88	Michel Goulet	64	Dale Hunter	2
Dale Hunter	86	Valeri Kamensky	60		
Alex Tanguay	83	Adam Deadmarsh	56	GAME-WINNING G	
Sandis Ozolinsh	82	Claude Lemieux	55	Joe Sakic	19
GOALS		Anton Stastny	52	Peter Forsberg	12
	0.4	Mikko Rantanen	52	Chris Drury	11
Joe Sakic Peter Forsberg	84 58	PENALTY MINUT	FS	Nathan MacKinnon Alex Tanguay	7 6
Michel Goulet	36 34	Dale Hunter	357	Milan Hejduk	
Milan Hejduk	34	Adam Foote	298	Dale Hunter	5 5 5
Nathan MacKinnon	28	Paul Gillis	154	Nazem Kadri	5
Chris Drury	26	Peter Forsberg	145	Valeri Kamensky	5
Valeri Kamensky	25	Randy Moller	140	Claude Lemieux	5 5
Claude Lemieux	24	Basil McRae	133	Sandis Ozolinsh	4
Peter Stastny	24	Claude Lemieux	121	Peter Stastny	4
Adam Deadmarsh	22	Wilf Paiement	114	OVERTIME GOA	10
Anton Stastny	20	POWER-PLAY GO	ΔΙς		
ASSISTS		Joe Sakic	27	Joe Sakic	8 3
Joe Sakic	104	Peter Forsberg	27 15	Chris Drury Peter Forsberg	ა ვ
Peter Forsberg	104	Michel Goulet	14	Dale Hunter	3
Peter Stastny	57	Milan Hejduk	14	Peter Stastny	3
Sandis Ozolinsh	47	Peter Stastny	11	Milan Hejduk	3 2 2 2
Milan Hejduk	42	Valeri Kamensky	10	Nathan MacKinnon	2
Nathan MacKinnon	41	Sandis Ozolinsh	10	Mikko Rantanen	2
Adam Foote	35	Claude Lemieux	9		
Valeri Kamensky	35	Adam Deadmarsh	7		
Adam Deadmarsh	34	Anton Stastny	7		
Mikko Rantanen	34	Nathan MacKinnon	7		
		Mikko Rantanen	7		
GOALTENDERS					
APPEARANCES		MINUTES		GOALS-AGAINST AVERAGI	(MIN. 10GP)
Patrick Roy	133	Patrick Roy	8245	David Aebischer	2.07
Dan Bouchard	30	Dan Bouchard	1808	Patrick Roy	2.18
Mario Gosselin	29	Mario Gosselin	1753	Philipp Grubauer	2.31
Philipp Grubauer	29	Philipp Grubauer	1715	Jose Theodore	3.09
Jose Theodore	19	Jose Theodore	1087	Mario Gosselin	3.29
David Aebischer	13	David Aebischer	697	Dan Bouchard	3.32
Semyon Varlamov	7	Semyon Varlamov	432	SAVE PERCENTAGE (M	IN 10CD)
Craig Anderson	6	Ron Hextall	372		
Stephane Fiset	6	Craig Anderson	366	Patrick Roy	.922 .922
Pavel Francouz	6	John Garrett	323	David Aebischer Philipp Grubauer	.922 .920
Ron Hextall	6	Pavel Francouz	315	Jose Theodore	.904
Clint Malarchuk	6	SHUTOUTS		Mario Gosselin	.881
WINS		Patrick Roy	18	Warte account	.001
Patrick Roy	81	Philipp Grubauer	2		
Philipp Grubauer	18	David Aebischer	1		
Mario Gosselin	16	Craig Anderson	1		
Dan Bouchard	12	Dan Bouchard	1		
Jose Theodore	8	Pavel Francouz	1		
David Aebischer	6				
John Garrett	3				
John Garrett Semyon Varlamov	3 3				
John Garrett Semyon Varlamov Craig Anderson	3 3 2				
John Garrett Semyon Varlamov Craig Anderson Pavel Francouz	3 3 2 2				
John Garrett Semyon Varlamov Craig Anderson	3 3 2		2021-22 G	OLORADO AVALANCHE MEDIA	A GUIDE 193

# **SINGLE-SEASON PLAYOFF LEADERS**

ev.	TERC		_		_	_		
SK	ATERS							
	GAMES PLAYED			POINTS			SHORT-HANDED GOALS	;
23	Rob Blake	2001	34	Joe Sakic	1996	2	Matt Nieto	2019
23	Greg deVries	2001	27	Peter Forsberg	2002	2	Andre Savard	1984
23	Chris Drury	2001	26	Joe Sakic	2001	2	Michel Goulet	1982
23	Adam Foote	2001	25	Nathan MacKinnon	2020		GAME-WINNING GOALS	;
23	Milan Hejduk	2001	25	Joe Sakic	1997	6	Joe Sakic	1996
23 23	Dan Hinote Eric Messier	2001 2001	24 23	Peter Forsberg Milan Hejduk	1999 2001	5	Nazem Kadri	2020
23	Ville Nieminen	2001	23	Claude Lemieux	1997	4	Peter Forsberg	2002
23	Shjon Podein	2001	23	Peter Stastny	1985	4	Peter Forsberg	2000
23	Martin Skoula	2001	22	Valeri Kamensky	1997	4	Chris Drury	1999
23	Alex Tanguay	2001	22	Valeri Kamensky	1996	4	Claude Lemieux	1997
23	Stephane Yelle	2001		PENALTY MINUTES		3	(4) Players Tied	
	GOALS		99	Basil McRae	1987		OVERTIME GOALS	
18	Joe Sakic	1996	97	Dale Hunter	1985	2	Joe Sakic	2004
13	Joe Sakic	2001	73	Paul Gillis	1985	2	Peter Forsberg	2002
13	Claude Lemieux	1997	65	Paul Gillis	1987	2	Milan Hejduk	1999
11	Chris Drury	2001	62	Adam Foote	1997	2	Joe Sakic	1996
11	Michel Goulet	1985	58	Wilf Paiement	1985	2	Peter Stastny	1985
10	Peter Forsberg	1996	56	Dale Hunter	1987		POINTS BY DEFENSEMA	N
10	Valeri Kamensky	1996	55	Claude Lemieux	1996	19	Rob Blake	2001
9	Nazem Kadri	2020	53	Gord Donnelly	1987	19	Sandis Ozolinsh	1996
9	Nathan MacKinnon	2020 2002	52	Dale Hunter	1982	17	Sandis Ozolinsh	1997
9 9	Peter Forsberg Joe Sakic	2002		POWER-PLAY GOALS		16	Uwe Krupp	1996
9	Michel Goulet	1987	7	Michel Goulet	1985	15	Cale Makar	2020
9	John Ogrodnick	1987	6	Nazem Kadri	2020	13	Greg de Vries	2002
Ü	•	.00.	6	Joe Sakic	1996	12	Rob Blake	2002
	ASSISTS	1005	5	Valeri Kamensky	1997	12 12	Sandis Ozolinsh Robert Picard	1999 1987
19	Peter Stastny	1985	5 4	Joe Sakic	2001	12		1307
18 17	Peter Forsberg Joe Sakic	2002 1997	4	S. Konowalchuk Joe Sakic	2004 2002		POINTS BY ROOKIE	
16	Nathan MacKinnon	2020	4	Milan Hejduk	2002	17	Marian Stastny	1982
16	Milan Hejduk	2001	4	Claude Lemieux	1997	15	Cale Makar	2020
16	Peter Forsberg	1999	4	Michel Goulet	1987	12	Milan Hejduk	1999
16	Joe Sakic	1996	4	Peter Stastny	1982	10 10	Nathan MacKinnon Ville Nieminen	2014 2001
15	Alex Tanguay	2001				10	Peter Stastny	1981
14	Mikko Rantanen	2020				8	Chris Drury	1999
14	Valeri Kamensky	1997				7	Mark Kumpel	1985
14 14	Sandis Ozolinsh Marian Stastny	1996 1982				7	Anton Stastny	1981
	<u> </u>	1902					·	
GO	ALTENDERS							
	APPEARANCES		_	MINUTES			GOALS-AGAINST AVERA	GE
23	Patrick Roy	2001	1454	Patrick Roy	1996		Minimum 2 series or 10 Ga	ımes
22	Patrick Roy	1996	1451		2001	1.70		2001
21	Patrick Roy	2002	1241	Patrick Roy	2002	1.79	Patrick Roy	2000
19	Patrick Roy	1999	1173	Patrick Roy	1999	2.08	David Aebischer	2004
17	Patrick Roy	2000	1059		1985	2.10	Patrick Roy	1996
17 17	Patrick Roy Mario Gosselin	1997 1985	1039 1034	Patrick Roy Patrick Roy	2000 1997	2.21 2.30	Patrick Roy Philipp Grubauer	1997 2019
12	Philipp Grubauer	2019	732	Philipp Grubauer	2019	2.51	Patrick Roy	2019
11	David Aebischer	2004	677		1982	2.62		2021
11	Mario Gosselin	1987	662		2004	2.66	Patrick Roy	1999
11	Dan Bouchard	1982				3.04	Jose Theodore	2006
	WINS			SHUTOUTS	0001	3.06	Mario Gosselin	1985
16	Patrick Roy	2001	4		2001		SAVE PERCENTAGE	
16 16	Patrick Roy	1996	3	Patrick Roy Patrick Roy	2002 2000		Minimum 2 series or 10 Ga	mes
11	Patrick Roy	2002	3	Patrick Roy	1997	.934		2001
11	Patrick Roy	2000	3		1996	.932	Patrick Roy	1997
11	Patrick Roy	1999	1	Pavel Francouz	2020	.928	Patrick Roy	2000
10	Patrick Roy	1997	1	Philipp Grubauer	2020	.925	Philipp Grubauer	2019
9	Mario Gosselin	1985	1	Philipp Grubauer	2019	.922	David Aebischer	2004
7	Philipp Grubauer	2019	1	Craig Anderson	2010	.921	Patrick Roy	1996
7	Mario Gosselin	1987	1	David Aebischer	2004	.920	Patrick Roy	1999
6	Philipp Grubauer	2021	]	Patrick Roy	2003	.914	Philipp Grubauer	2021
6	David Aebischer	2004	1		1999 1981	.909 .906	Patrick Roy Jose Theodore	2002 2008
			ı	Dan Dodonard	1001	.500	5550 111000010	2000

## HAT TRICKS, SAVE RECORDS, LONGEST/SHORTEST GAMES

### HAT TRICKS, FRANCHISE PLAYOFF HISTORY (10)

Player Peter Stastny Michel Goulet Peter Stastny Michel Goulet John Ogrodnick Joe Sakic Joe Sakic Peter Forsberg Valeri Kamensky	Date April 5, 1983 April 23, 1985 April 11, 1987 April 12, 1987 April 14, 1987 May 6, 1995 April 25, 1996 June 6, 1996 April 24, 1997	Opponent at Boston vs. MONTREAL vs. HARTFORD vs. HARTFORD at Hartford vs. NY RANGERS vs. VANCOUVER vs. FLORIDA vs. CHICAGO
Valeri Kamensky	April 24, 1997	vs. CHICAGO
Nathan MacKinnon	May 19, 2021	vs. ST. LOUIS

### LONGEST PLAYOFF OVERTIME GAMES, FRANCHISE HISTORY

Time	OT	Date	Opponent	Round	<b>Goal Scorer</b>	Result
44:33	3 OT	May 8, 1996	at Chicago	Game 4 - WCF	Joe Sakic	W, 3-2
44:31	3 OT	June 10, 1996	at Florida	Game 4 - F	Uwe Krupp	W, 1-0
31:03	2 OT	April 20, 1997	at Chicago	Game 3 - CQF	Sergei Krivokrasov	L, 3-4
30:27	2 OT	May 16, 2001	at St. Louis	Game 3 - WCF	Scott Young	L, 3-4
25:21	2 OT	April 14, 2004	at Dallas	Game 4 - CQF	Marek Svatos	W, 3-2
25:18	2 OT	May 13, 1996	at Chicago	Game 6 - CSF	Sandis Ozolinsh	W, 4-3

### SHORTEST PLAYOFF OVERTIME GAMES, FRANCHISE HISTORY

Time	Date	Opponent	Round	<b>Goal Scorer</b>	Result
0:22	April 13, 1982	at Montreal	Game 5 - DSF	Dale Hunter	W, 3-2
0:24	May 21, 2001	vs. ST. LOUIS	Game 5 - WCF	Joe Sakic	W, 2-1
0:37	April 12, 1981	vs. PHILADELPHIA	Game 4 - PR	Dale Hunter	W, 4-3
0:50	June 8, 2021	vs. VEGAS	Game 5 - R2	Mark Stone	L, 2-3
0:51	April 18, 2010	vs. SAN JOSE	Game 3 - CQF	Ryan O'Reilly	W, 1-0
0:51	April 25, 1996	vs. VANCOUVER	Game 5 - CQF	Joe Sakic	W, 5-4

### MOST SAVES, FRANCHISE PLAYOFF HISTORY

Sv	Goaltender	Date	Opponent	Result
63	Patrick Roy	June 10, 1996	at Florida	W, 1-0 30T
56	Patrick Roy	May 16, 2001	at St. Louis	L, 3-4 20T
53	Patrick Roy	April 20, 1997	at Chicago	L, 3-4 20T
51	Craig Anderson	April 18, 2010	vs. SAN JOSE	W, 1-0 OT
50	Jose Theodore	April 30, 2006	at Dallas	W, 3-2 OT

### MOST SAVES IN A 60-MINUTE GAME (NON-OT), FRANCHISE PLAYOFF HISTORY

Sv	Goaltender	Date	Opponent	Result
44	Andrew Hammond	April 20, 2018	at Nashville	W, 2-1
44	Patrick Roy	May 11, 1999	at Detroit	W, 5-3
42	Patrick Roy	May 4, 1997	vs. EDMONTON	W, 4-1
42	Patrick Roy	April 24, 1999	at San Jose	W, 3-1
41	Patrick Rov	May 24, 1999	at Dallas	L. 2-4

# **YEAR-BY-YEAR PLAYOFF RESULTS**

	1981				1985			1993
PRELIMINARY	ROUND			DIVISION S	EMIFINALS			DIVISION SEMIFINALS
4/8 @	PHILADELPHIA	4-6	L	4/10	BUFFALO	5-2	W	4/18 MONTREAL 3-2* W
4/9 @	PHILADELPHIA	5-8	L	4/11	BUFFALO	3-2	W	4/20 MONTREAL 4-1 W
4/11	PHILADELPHIA	2-0	W	4/13 @	BUFFALO	4-6	L	4/22 @ MONTREAL 1-2* L
4/12	PHILADELPHIA	4-3*	W	4/14 @	BUFFALO	4-7	L	4/24 @ MONTREAL 2-3 L
4/14 @	PHILADELPHIA	2-5	L	4/16	BUFFALO	6-5	W	4/26 MONTREAL 4-5* L
PHILADELPHIA	WON BEST-OF-FIVE	SERIES 3	3-2	QUEBEC WC	N BEST-OF-FIVE SER	RIES 3-2		4/28 @ MONTREAL 2-6 L
	1982			DIVISION F	INALS			MONTREAL WON BEST-OF-SEVEN SERIES 4-2
DIVISION SEM				4/18 @	MONTREAL	2-1*	W	1995
4/7 @	MONTREAL	1-5	L	4/21 @	MONTREAL	6-4	L	CONFERENCE QUARTERFINALS
4/8 @	MONTREAL	3-2	W	4/23	MONTREAL	7-6*	W	5/6 NY RANGERS 5-4 W
4/10	MONTREAL	2-1	W	4/25	MONTREAL	1-3	L	5/8 NY RANGERS 3-8 L
4/11	MONTREAL	2-6	L	4/27 @	MONTREAL MONTREAL	5-1	W	5/10 @ NY RANGERS 3-4 L
4/13 @	MONTREAL	3-2*	W	4/30	MONTREAL	2-5	L	5/12 @ NY RANGERS 2-3* L
QUEBEC WON I	BEST-OF-FIVE SERIE	S 3-2		5/2 @	MONTREAL MONTREAL	3-2*	W	5/14 NY RANGERS 4-2 W
				QUEBEC WC	N BEST-OF-SEVEN S	SERIES 4-3		5/16 @ NY RANGERS 2-4 L
DIVISION FINA		0.4		WALES COI	NFERENCE FINALS			NEW YORK WON BEST-OF-SEVEN SERIES 4-2
4/15 @ 4/16 @	BOSTON BOSTON	3-4 4-8	L L	5/5	PHILADELPHIA	2-1*	W	1996
4/10 @	BOSTON	3-2*	W	5/7	PHILADELPHIA	2-4	L	
4/19	BOSTON	7-2	W	5/9 @	PHILADELPHIA	2-4	L	CONFERENCE QUARTERFINALS
4/21 @	BOSTON	4-3	W	5/12 @	PHILADELPHIA	5-3	W	4/16 VANCOUVER 5-2 W
4/23	BOSTON	5-6*	L	5/14	PHILADELPHIA	1-2	L	4/18 VANCOUVER 4-5 L
4/25 @	BOSTON	2-1	W	5/16 @	PHILADELPHIA	0-3	L	4/20 @ VANCOUVER 4-0 W
	BEST-OF-SEVEN SEF		**	PHILADELPH	IIA WON BEST-OF-SE	VEN 4-2		4/22 @ VANCOUVER 3-4 L
		11120 1 0			1986			4/25 VANCOUVER 5-4* W
	ERENCE FINALS			DIVISION S				_ 4/27 @ VANCOUVER 3-2 W COLORADO WON BEST-OF-SEVEN SERIES 4-2
4/27 @	NY ISLANDERS	1-4	L	4/9	HARTFORD	2-3*	L	OCCUPADO WON BEOT OF SEVEN SENIES 4 2
4/29 @	NY ISLANDERS	2-5	L	4/10	HARTFORD	1-4	L	CONFERENCE SEMIFINALS
5/1	NY ISLANDERS	4-5*	L	4/12 <b>©</b>		4-9	L	5/2 CHICAGO 2-3* L
5/4	NY ISLANDERS	2-4	L		WON BEST-OF-FIVE S		_	5/4 CHICAGO 5-1 W
NEW YORK WO	N BEST-OF-SEVEN	SERIES 4-	U	TWILLIT ONE	WON BEOT OF THE C	DETHIED O O		5/6 @ CHICAGO 3-4* L
	1983			•	4007			5/8 @ CHICAGO 3-2* W
DIVISION SEM	IIFINALS				1987			<b>-</b> 5/11 CHICAGO 4-1 W
4/5 @	BOSTON	3-4*	L	DIVISION S	EMIFINALS			5/13 @ CHICAGO 4-3* W
4/7 @	BOSTON	2-4	L	4/8 @		2-3*	L	COLORADO WON BEST-OF-SEVEN SERIES 4-2
4/9	BOSTON	2-1	W	4/9 @	MARTFORD HARTFORD	4-5	L	
4/10	BOSTON	1-2	L	4/11	HARTFORD	5-1	W	WESTERN CONFERENCE FINALS
BOSTON WON	BEST-OF-FIVE SERIE	ES 3-1		4/12	HARTFORD	4-1	W	5/19 @ DETROIT 3-2* W
	1984				HARTFORD	7-5	W	5/21 @ DETROIT 3-0 W
	1904			. 4/16	HARTFORD	5-4*	W	5/23 DETROIT 4-6 L
DIVISION SEM	IIFINALS			QUEBEC WC	N BEST-OF-SEVEN S	SERIES 4-2		5/25 DETROIT 4-2 W
4/4 @	BUFFALO	3-2	W	DIVISION F	INALS			5/27 @ DETROIT 2-5 L
4/5 @	BUFFALO	6-2	W	4/20 @	MONTREAL	7-5	W	5/29 DETROIT 4-1 W
4/7	BUFFALO	4-1	W	4/22		2-1	W	COLORADO WON BEST-OF-SEVEN SERIES 4-2
QUEBEC WON I	BEST-OF-FIVE SERIE	ES 3-0		4/24	MONTREAL	2-7	L	STANLEY CUP CHAMPIONSHIP
DIVISION FINA	u e			4/26	MONTREAL	2-3*	L	6/4 FLORIDA 3-1 W
4/12	MONTREAL	10	\//	4/28 @	MONTREAL	2-3	L	6/6 FLORIDA 8-1 W
4/12	MONTREAL	4-2 1 1	W	4/30	MONTREAL	3-2	W	6/8 @ FLORIDA 3-2 W
4/13 4/15 @	MONTREAL	1-4 1-2	L	5/2 @	MONTREAL	3-5	L	6/10 @ FLORIDA 3-2 W
4/15 @ 4/16 @	MONTREAL	1-2 4-3*	L W	MONTREAL	WON BEST-OF-SEVE	N SERIES 4-	-3	COLORADO WON BEST-OF-SEVEN SERIES 4-0
4/16 @ 4/18	MONTREAL							SOLUTIADO WON DEST-OF-SEVEN SENIES 4-0
4/18 4/20 @	MONTREAL	0-4 3-5	L L					
	IVIUNTAL NI DECT OE CEVEN							

MONTREAL WON BEST-OF-SEVEN SERIES 4-2

# YEAR-BY-YEAR PLAYOFF RESULTS

COLORADO WON BEST-OF-SEVEN SERIES 4-2

1997	WESTERN CONFERENCE FINALS	WESTERN CONFERENCE FINALS			
CONFERENCE QUARTERFINALS	5/22 @ DALLAS 2-1 W	5/12 ST. LOUIS 4-1 W			
4/16 CHICAGO 6-0 W	5/24 @ DALLAS 2-4 L	5/14 ST. LOUIS 4-2 W			
4/18 CHICAGO 3-1 W	5/26 DALLAS 0-3 L	5/16 @ ST. LOUIS 3-4* L			
4/20 @ CHICAGO 3-4* L	5/28 DALLAS 3-2* W	5/18 @ ST. LOUIS 4-3* W			
4/22 @ CHICAGO 3-6 L	5/30 @ DALLAS 7-5 W	5/21 ST. LOUIS 2-1* W			
4/24 CHICAGO 7-0 W	6/1 DALLAS 1-4 L	COLORADO WON BEST-OF-SEVEN SERIES 4-1			
4/26 @ CHICAGO 6-3 W	6/3 @ DALLAS 1-4 L	STANLEY CUP CHAMPIONSHIP			
COLORADO WON BEST-OF-SEVEN SERIES 4-2	DALLAS WON BEST-OF-SEVEN SERIES 4-3	5/26 NEW JERSEY 4-0 W			
CONFERENCE SEMIFINALS	2000	. 5/29 NEW JERSEY 1-2 L			
5/2 EDMONTON 5-1 W	CONFERENCE QUARTERFINALS	5/31 @ NEW JERSEY 3-1 W			
5/4 EDMONTON 4-1 W	4/13 PHOENIX 6-3 W	6/2 @ NEW JERSEY 2-3 L			
5/7 @ EDMONTON 3-4 L	4/15 PHOENIX 3-1 W	6/4 NEW JERSEY 1-4 L			
5/9 @ EDMONTON 3-2* W	4/17 @ PHOENIX 4-2 W	6/7 @ NEW JERSEY 4-0 W			
5/11 EDMONTON 4-3 W	4/19 @ PHOENIX 2-3 L	6/9 NEW JERSEY 3-1 W			
COLORADO WON BEST-OF-SEVEN SERIES 4-1	4/21 PHOENIX 2-1 W	COLORADO WON BEST-OF-SEVEN SERIES 4-3			
WESTERN CONFERENCE FINALS	COLORADO WON BEST-OF-SEVEN SERIES 4-1	2002			
5/15 DETROIT 2-1 W	CONFERENCE SEMIFINALS	CONFERENCE QUARTERFINALS			
5/17 DETROIT 2-4 L	4/27 DETROIT 2-0 W	4/18 LOS ANGELES 4-3 W			
5/19 @ DETROIT 1-2 L	4/27 DETROIT 2-0 W 4/29 DETROIT 3-1 W	4/10 LOS ANGELES 4-3 W 4/20 LOS ANGELES 5-3 W			
5/22 @ DETROIT 0-6 L	5/1 @ DETROIT 1-3 L	4/22 @ LOS ANGELES 1-3 L			
5/24 DETROIT 6-0 W	5/3 @ DETROIT 3-2* W	4/23 @ LOS ANGELES 1-0 W			
5/26 @ DETROIT 1-3 L	5/5 DETROIT 4-2 W	4/25 LOS ANGELES 0-1* L			
DETROIT WON BEST-OF-SEVEN SERIES 4-2	COLORADO WON BEST-OF-SEVEN SERIES 4-1	4/27 @ LOS ANGELES 1-3 L			
		4/29 LOS ANGELES 4-0 W			
1998	WESTERN CONFERENCE FINALS	COLORADO WON BEST-OF-SEVEN SERIES 4-3			
CONFERENCE QUARTERFINALS	5/13 @ DALLAS 2-0 W				
4/22 EDMONTON 2-3 L	5/15 @ DALLAS 2-3 L	CONFERENCE SEMIFINALS			
4/24 EDMONTON 5-2 W	5/19 DALLAS 2-0 W	5/1 SAN JOSE 3-6 L			
4/26 @ EDMONTON 5-4* W	5/21 DALLAS 1-4 L	5/4 SAN JOSE 8-2 W			
4/28 @ EDMONTON 3-1 W	5/23 @ DALLAS 2-3* L	5/6 @ SAN JOSE 4-6 L			
4/30 EDMONTON 1-3 L	5/25 DALLAS 2-1 W	5/8 @ SAN JOSE 4-1 W			
5/2 @ EDMONTON 0-2 L	5/27 @ DALLAS 2-3 L	5/11 SAN JOSE 3-5 L			
5/4 EDMONTON 0-4 L EDMONTON WON BEST-OF-SEVEN SERIES 4-3	DALLAS WON BEST-OF-SEVEN SERIES 4-3	5/13 @ SAN JOSE 2-1* W			
	2001	5/15 SAN JOSE 1-0 W COLORADO WON BEST-OF-SEVEN SERIES 4-3			
1999	CONFERENCE QUARTERFINALS	COLONADO WON DEST-OF-SEVEN SENIES 4-3			
CONFERENCE QUARTERFINALS	4/12 VANCOUVER 5-4 W	WESTERN CONFERENCE FINALS			
4/24 @ SAN JOSE 3-1 W	4/14 VANCOUVER 2-1 W	5/18 @ DETROIT 3-5 L			
4/26 @ SAN JOSE 2-1* W	4/16 @ VANCOUVER 4-3* W	5/20 @ DETROIT 4-3* W			
4/28 SAN JOSE 2-4 L	4/18 @ VANCOUVER 5-1 W	5/22 DETROIT 1-2* L			
4/30 SAN JOSE 3-7 L	COLORADO WON BEST-OF-SEVEN SERIES 4-0	5/25 DETROIT 3-2 W			
5/1 SAN JOSE 6-2 W	CONFERENCE SEMIFINALS	5/27 @ DETROIT 2-1* W			
5/3 @ SAN JOSE 3-2* W		5/29 DETROIT 0-2 L			
COLORADO WON BEST-OF-SEVEN SERIES 4-2	4/26 LOS ANGELES 3-4* L 4/28 LOS ANGELES 2-0 W	5/31 @ DETROIT 0-7 L			
CONFEDENCE CEMICINAL C	4/30 @ LOS ANGELES	DETROIT WON BEST-OF-SEVEN SERIES 4-3			
CONFERENCE SEMIFINALS	5/2 @ LOS ANGELES 4-5 W				
5/7 DETROIT 2-3* L	5/4 LOS ANGELES 0-1 L				
5/9 DETROIT 0-4 L	5/6 @ LOS ANGELES 0-1* L				
5/11 @ DETROIT 5-3 W	5/9 LOS ANGELES 5-1 W				
5/13 @ DETROIT 6-2 W	COLORADO WON BEST-OF-SEVEN SERIES 4-3				
5/16 DETROIT 3-0 W 5/18 @ DETROIT 5-2 W	SSESTINGS WORK DEST OF DEVEN SETTLES TO				
5/18 @ DETROIT 5-2 W					

## **YEAR-BY-YEAR PLAYOFF RESULTS**

200	U.S.	2010		2020*	·*
CONFERENCE QUARTERFIN		CONFERENCE QUARTERFINALS	<u> </u>	QUALIFYING ROUND	
4/10 MINNESOTA		4/14 @ SAN JOSE	2-1 W	8/2 ST. LOUIS	2-1 W
4/12 MINNESOTA		4/16 @ SAN JOSE	5-6* L	8/4 @ DALLAS	4-0 W
4/14 @ MINNESOTA		4/18 SAN JOSE	1-0* W	8/6 VEGAS	3-4* 0
4/16 @ MINNESOTA	4 3-1 W	4/20 SAN JOSE	1-2* L	COLORADO SECURED NO. 2 SE	ED IN WESTERN CONF
4/19 MINNESOTA	2-3 L	4/22 @ SAN JOSE	0-5 L		
4/21 @ MINNESOTA	4 2-3* L	4/24 SAN JOSE	2-5 L	FIRST ROUND	
4/22 MINNESOTA	2-3* L	SAN JOSE WON BEST-OF-SEVEN	I SERIES 4-2	8/12 ARIZONA	3-0 W
MINNESOTA WON BEST-OF-S	SEVEN SERIES 4-3	2014		8/14 ARIZONA	3-2 W
200	<b>04</b>	FIRST ROUND		- 8/15 @ ARIZONA	2-4 L
CONFERENCE QUARTERFIN		4/17 MINNESOTA	5-4* W	8/17 @ ARIZONA 8/19 ARIZONA	7-1 W 7-1 W
4/7 DALLAS	3-1 W	4/19 MINNESOTA	4-2 W	8/19 ARIZONA COLORADO WON BEST-OF-SEV	
4/9 DALLAS	5-2 W	4/21 @ MINNESOTA	0-1* L	COLORADO WON BEST-OF-SEV	EN SENIES 4-1
4/12 @ DALLAS	3-4* L	4/24 @ MINNESOTA	1-2 L	SECOND ROUND	
4/14 @ DALLAS	3-2* W	4/26 MINNESOTA	4-3* W	8/22 DALLAS	3-5 L
4/17 DALLAS	5-1 W	4/28 @ MINNESOTA	2-5 L	8/24 DALLAS	2-5 L
COLORADO WON BEST-OF-S	SEVEN SERIES 4-1	4/30 MINNESOTA	4-5* L	8/26 @ DALLAS	6-4 W
		MINNESOTA WON BEST-OF-SEVI	EN SERIES 4-3	8/30 @ DALLAS	4-5 L
CONFERENCE SEMIFINALS		2018		8/31 DALLAS	6-3 W
4/22 @ SAN JOSE	2-5 L	FIRST ROUND		9/2 @ DALLAS	4-1 W
4/24 @ SAN JOSE	1-4 L	4/12 @ NASHVILLE	2-5 L	9/4 DALLAS	4-5* L
4/26 SAN JOSE	0-1 L	4/12 @ NASHVILLE	2-5 L 4-5 L	DALLAS WON BEST-OF-SEVEN	SERIES 4-3
4/28 SAN JOSE	1-0* W	4/14 W NASHVILLE	5-3 W	** - ALL GAMES PLAYED AT RO	GERS PLACE IN
5/1 @ SAN JOSE 5/4 SAN JOSE	2-1* W 1-3 L	4/18 NASHVILLE	2-3 L	EDMONTON	
5/4 SAN JOSE SAN JOSE WON BEST-OF-SE		4/20 @ NASHVILLE	2-1 W	2021	
		4/22 NASHVILLE	0-5 L	FIRST ROUND	
200	06	NASHVILLE WON BEST-OF-SEVE		5/17 ST. LOUIS	4-1 W
CONFERENCE QUARTERFIN	IALS	0010		5/19 ST. LOUIS	6-3 W
4/22 @ DALLAS	5-2 W	2019		5/21 @ ST. LOUIS	5-1 W
4/24 @ DALLAS	5-4* W	FIRST ROUND	0.4	5/23 @ ST. LOUIS	5-2 W
4/26 DALLAS	4-3* W	4/11 @ CALGARY	0-4 L	COLORADO WON BEST-OF-SEV	EN SERIES 4-0
4/28 DALLAS	1-4 L	4/13 @ CALGARY 4/15 CALGARY	3-2* W 6-2 W		
4/30 @ DALLAS	3-2* W	4/17 CALGARY	3-2* W	SECOND ROUND	
COLORADO WON BEST-OF-S	SEVEN SERIES 4-1	4/17 CALGARY	5-2 W 5-1 W	5/30 VEGAS	7-1 W
CONFERENCE SEMIFINALS		COLORADO WON BEST-OF-SEVE		6/2 VEGAS	3-2* W
5/5 @ ANAHEIM	0-5 L	OCCURADO WON DEST OF SEVE	IN OLITICO T	6/4 @ VEGAS	2-3 L
5/7 @ ANAHEIM	0-3 L	SECOND ROUND		6/6 @ VEGAS	1-5 L
5/9 ANAHEIM	3-4* L	4/26 @ SAN JOSE	2-5 L	6/8 VEGAS	2-3* L
5/11 ANAHEIM	1-4 L	4/28 @ SAN JOSE	4-3 W	6/10 @ VEGAS	3-6 L
ANAHEIM WON BEST-OF-SEV	VEN SERIES 4-0	4/30 SAN JOSE	2-4 L	VEGAS WON BEST-OF-SEVEN S	ERIES 4-2
200	00	5/2 SAN JOSE	3-0 W		
200		- 5/4 @ SAN JOSE	1-2 L		
CONFERENCE QUARTERFIN		5/6 SAN JOSE	4-3* W		
4/9 @ MINNESOTA		5/8 @ SAN JOSE	2-3 L		
4/11 @ MINNESOTA		SAN JOSE WON BEST-OF-SEVEN	SERIES 4-3	* DENOTES OVERTIME CA	ME
4/14 MINNESOTA				* - DENOTES OVERTIME GA	IVIE
4/15 MINNESOTA					
4/17 @ MINNESOTA					
4/19 MINNESOTA COLORADO WON BEST-OF-S					
CONFERENCE SEMIFINALS					
4/24 @ DETROIT	3-4 L				
4/26 @ DETROIT	1-5 L				
4/29 DETROIT	3-4 L				
5/1 DETROIT	2-8 L				
DETROIT WON REST-DE-SEV	EN CEDIEC 4 O				

DETROIT WON BEST-OF-SEVEN SERIES 4-0

1981											
PLAYER	GP	G	Α	PTS	+/-	PIM	PPG	SHG	GWG	s	S%
Peter Stastny	5	2	8	10	-	7	1	0	0	-	-
Michel Goulet	4	3	4	7	-	7	0	0	1	-	
Anton Stastny	5	4	3	7	-	2	2	0	0	-	
Dale Hunter	5	4	2	6	-	34	0	0	1	-	_
Jacques Richard	5	2	4	6	-	14	1	0	0	-	-
Marc Tardif	5	1	3	4	-	2	0	0	0	-	-
Robbie Ftorek	5	1	2	3	-	17	1	0	0	-	-
Dale Hoganson	5	0	3	3	-	10	0	0	0	-	-
Pierre Lacroix	5	0	2	2	-	10	0	0	0	-	-
Mario Marois	5	0	1	1	-	6	0	0	0	-	-
Serge Bernier	1	0	0	0	-	0	0	0	0	-	-
Kim Clackson	5	0	0	0	-	33	0	0	0	-	_
Real Cloutier	3	0	0	0	-	10	0	0	0	-	_
Alain Cote	4	0	0	0	-	6	0	0	0	-	
Andre Dupont	1	0	0	0	-	0	0	0	0	-	
Bob Fitchner	3	0	0	0	-	10	0	0	0	-	
Terry Johnson	2	0	0	0	-	0	0	0	0	-	
Lee Norwood	3	0	0	0	-	2	0	0	0	-	
John Paddock	2	0	0	0	-	0	0	0	0	-	-
Dave Pichette	1	0	0	0	-	14	0	0	0	-	
Normand Rochefort	5	0	0	0	-	4	0	0	0	-	
Wally Weir	3	0	0	0	-	15	0	0	0	-	
John Wensink	3	0	0	0	-	0	0	0	0	-	-
Goaltender	GP	W L	S0	SA	SV	SV%	GA	GAA	MIN	PIM	EN
Dan Bouchard	5	2 3	1	-	-	-	19	3.99	286	14	1
Michel Plasse	1	0 0	0	-	-	-	1	4.00	15	0	1

1982											
PLAYER	GP	G	Α	PTS	+/-	PIM	PPG	SHG	GWG	S	<b>S</b> %
Peter Stastny	12	7	11	18	-	10	4	0	1	-	-
Marian Stastny	16	3	14	17	-	5	1	0	0	-	
Anton Stastny	16	5	10	15	-	10	3	0	0	-	-
Michel Goulet	16	8	5	13	-	6	2	2	0	-	
Real Cloutier	16	7	5	12	-	10	1	0	1	-	
Wilf Paiement	14	6	6	12	-	28	1	0	1	-	-
Dale Hunter	16	3	7	10	-	52	1	0	2	-	-
Dave Pichette	16	2	4	6	-	22	1	0	1	-	-
Pat Hickey	15	1	3	4	-	21	1	0	0	-	-
Alain Cote	16	1	2	3	-	8	0	0	0	-	-
Andre Dupont	16	0	3	3	-	18	0	0	0	-	-
Mario Marois	13	1	2	3	-	44	0	0	0	-	_
Marc Tardif	13	1	2	3	-	16	0	0	0	-	-
Pierre Aubry	15	1	1	2	-	30	0	0	1	-	-
Normand Rochefort	16	0	2	2	-	10	0	0	0	-	-
Basil McRae	9	1	0	1	-	34	0	0	0	-	-
Jacques Richard	10	1	0	1	-	9	0	0	0	-	-
Gaston Therrien	9	0	1	1	-	4	0	0	0	-	-
Richard David	1	0	0	0	-	0	0	0	0	-	-
Jean Hamel	5	0	0	0	-	16	0	0	0	-	-
Dale Hoganson	6	0	0	0	-	2	0	0	0	-	-
Pierre Lacroix	3	0	0	0	-	0	0	0	0	-	-
Randy Moller	1	0	0	0	-	2	0	0	0	-	-
Wally Weir	15	0	0	0	-	45	0	0	0	-	-
Goaltender	GP	W L	S0	SA	SV	SV%	GA	GAA	MIN	PIM	EN
Dan Bouchard	11	4 7	0	-	-	-	38	3.37	677	4	1
John Garrett	5	3 2	0	-	-	-	21	3.90	323	0	0

1983											
PLAYER	GP	G	Α	PTS	+/-	PIM	PPG	SHG	GWG	S	<b>S</b> %
Peter Stastny	4	3	2	5	2	10	1	0	0	9	33.3
Anton Stastny	4	2	2	4	2	0	0	0	0	12	16.7
Alain Cote	4	0	3	3	0	0	0	0	0	6	0
Dale Hunter	4	2	1	3	0	24	0	0	0	7	28.6
Randy Moller	4	1	0	1	-3	4	1	0	1	10	10
Wilf Paiement	4	0	1	1	0	4	0	0	0	9	0
Dave Pichette	2	0	1	1	1	0	0	0	0	0	0
Wally Weir	4	0	1	1	0	19	0	0	0	1	0
Pierre Aubry	2	0	0	0	0	0	0	0	0	1	0
Real Cloutier	4	0	0	0	-4	0	0	0	0	8	0
Andre Dupont	4	0	0	0	-3	8	0	0	0	0	0
Anders Eldebrink	1	0	0	0	0	0	0	0	0	1	0
Michel Goulet	4	0	0	0	-2	6	0	0	0	10	0
Jean Hamel	4	0	0	0	-4	2	0	0	0	1	0
Pat Price	4	0	0	0	-1	14	0	0	0	12	0
Jacques Richard	4	0	0	0	0	2	0	0	0	0	0
Normand Rochefort	1	0	0	0	1	2	0	0	0	0	0
Marian Stastny	2	0	0	0	0	0	0	0	0	1	0
Marc Tardif	4	0	0	0	-2	2	0	0	0	4	0
Blake Wesley	4	0	0	0	3	2	0	0	0	5	0
Goaltender	GP	W L	S0	SA	SV	SV%	GA	GAA	MIN	PIM	EN
Dan Bouchard	4	1 3	0	-	-	-	11	2.73	242	0	0

1984											
PLAYER	GP	G	Α	PTS	+/-	PIM	PPG	SHG	GWG	s	S%
Peter Stastny	9	2	7	9	3	31	2	0	0	18	11.1
Jean-Francois Sauve	9	2	5	7	-2	2	2	0	1	11	18.2
Anton Stastny	9	2	5	7	2	7	0	0	0	16	12.5
Michel Goulet	9	2	4	6	1	17	0	0	0	17	11.8
Dale Hunter	9	2	3	5	-2	41	0	0	0	9	22.2
Mario Marois	9	1	4	5	7	6	0	0	0	20	5
Marian Stastny	9	2	3	5	1	2	0	0	1	15	13.3
Wilf Paiement	9	3	1	4	-4	24	0	0	0	17	17.6
Andre Savard	9	3	0	3	-2	2	0	2	1	22	13.6
Blake Wesley	9	1	2	3	-5	20	0	0	1	10	10.0
Bo Berglund	7	2	0	2	1	4	0	0	1	10	20.0
Alain Cote	9	0	2	2	0	17	0	0	0	11	0
Louis Sleigher	7	1	1	2	2	42	0	0	0	3	33.3
Randy Moller	9	1	0	1	-2	45	0	0	0	9	11.1
Pat Price	9	1	0	1	-2	10	0	0	0	13	7.7
Normand Rochefort	6	1	0	1	6	6	0	0	0	7	14.3
Andre Dore	9	0	0	0	-4	8	0	0	0	8	0
Paul Gillis	1	0	0	0	0	2	0	0	0	0	0
Rick LaPointe	3	0	0	0	0	0	0	0	0	4	0
Jimmy Mann	3	0	0	0	0	22	0	0	0	0	0
Tony McKegney	7	0	0	0	-5	0	0	0	0	9	0
Wally Weir	1	0	0	0	0	17	0	0	0	0	0
Goaltender	GP	W L	S0	SA	SV	SV%	GA	GAA	MIN	PIM	EN
Dan Bouchard	9	5 4	0	224	199	.888	25	2.76	543	2	0

1985											
PLAYER	GP	G	Α	PTS	+/-	PIM	PPG	SHG	GWG	s	S%
Peter Stastny	18	4	19	23	1	24	1	0	2	27	14.8
Michel Goulet	17	11	10	21	3	17	7	0	0	51	21.6
Brad Maxwell	18	2	9	11	5	35	1	0	0	37	5.4
Brent Ashton	18	6	4	10	-6	13	1	1	1	28	21.4
Alain Cote	18	5	5	10	5	11	0	0	1	32	15.6
Dale Hunter	17	4	6	10	0	97	0	1	2	21	19.0
Jean-Francois Sauve	18	5	5	10	-6	8	2	0	0	30	16.7
Paul Gillis	18	1	7	8	1	73	0	0	0	25	4.0
Mario Marois	18	0	8	8	-9	12	0	0	0	42	0
Mark Kumpel	18	3	4	7	4	4	0	0	1	25	12.0
Alain Lemieux	14	3	3	6	2	0	2	0	0	12	25.0
Wilf Paiement	18	4	2	6	-4	58	0	0	0	40	10.0
Anton Stastny	16	3	3	6	-3	6	1	0	1	28	10.7
Bruce Bell	16	2	2	4	-2	21	1	0	0	11	18.2
Randy Moller	18	2	2	4	3	40	1	0	0	32	6.3
Pat Price	17	0	4	4	4	51	0	0	0	30	0
Normand Rochefort	18	2	1	3	2	8	0	0	1	29	6.9
Blake Wesley	6	1	0	1	-1	8	0	0	0	5	20.0
Jean-Marc Gaulin	1	0	0	0	0	0	0	0	0	0	0
Jimmy Mann	13	0	0	0	1	41	0	0	0	3	0
Marian Stastny	2	0	0	0	-1	0	0	0	0	1	0
Goaltender	GP	W L	S0	SA	SV	SV%	GA	GAA	MIN	PIM	EN
Mario Gosselin	17	9 8	0	473	417	.882	54	3.06	1059	2	2
Dan Bouchard	1	0 1	0	24	17	.708	7	7.00	60	4	0

1986											
PLAYER	GP	G	А	PTS	+/-	PIM	PPG	SHG	GWG	S	S%
Brent Ashton	3	2	1	3	-1	9	0	1	0	11	18.2
Michel Goulet	3	1	2	3	-2	10	1	0	0	12	8.3
Alain Lemieux	1	1	2	3	-1	0	1	0	0	2	50.0
Paul Gillis	3	0	2	2	0	14	0	0	0	6	0
Robert Picard	3	0	2	2	-4	2	0	0	0	7	0
Anton Stastny	3	1	1	2	-5	0	1	0	0	5	20.0
Peter Andersson	2	0	1	1	-1	0	0	0	0	0	0
Alain Cote	3	1	0	1	-2	0	0	0	0	8	12.5
Mark Kumpel	2	1	0	1	-1	0	0	0	0	3	33.3
Pat Price	3	0	1	1	0	4	0	0	0	4	0
Risto Siltanen	3	0	1	1	-3	2	0	0	0	9	0
Peter Stastny	3	0	1	1	-5	2	0	0	0	10	0
Jeff Brown	1	0	0	0	0	0	0	0	0	0	0
Gilbert DeLorme	2	0	0	0	-2	5	0	0	0	3	0
Gord Donnelly	1	0	0	0	-2	0	0	0	0	1	0
Mike Eagles	3	0	0	0	-1	2	0	0	0	4	0
Dale Hunter	3	0	0	0	-1	15	0	0	0	9	0
Greg Malone	1	0	0	0	-1	0	0	0	0	0	0
Jimmy Mann	2	0	0	0	0	19	0	0	0	0	0
Randy Moller	3	0	0	0	-1	26	0	0	0	4	0
Steve Patrick	3	0	0	0	-1	6	0	0	0	1	0
Jean-Francois Sauve	2	0	0	0	0	0	0	0	0	0	0
Trevor Stienburg	1	0	0	0	-1	0	0	0	0	0	0
Goaltender	GP	W L	S0	SA	SV	SV%	GA	GAA	MIN	PIM	EN
Clint Malarchuk	3	0 2	0	81	70	.864	11	4.62	143	0	0
Mario Gosselin	1	0 1	0	22	17	.773	5	7.50	40	0	0

1987											
PLAYER	GP	G	Α	PTS	+/-	PIM	PPG	SHG	GWG	s	<b>S</b> %
Peter Stastny	13	6	9	15	3	12	2	1	1	24	25.0
Michel Goulet	13	9	5	14	-2	35	4	0	2	40	22.5
John Ogrodnick	13	9	4	13	0	6	3	0	2	41	22.0
Robert Picard	13	2	10	12	3	10	1	0	0	31	6.5
Anton Stastny	13	3	8	11	0	6	0	0	0	21	14.3
Risto Siltanen	13	1	9	10	-4	8	1	0	0	26	3.8
Dale Hunter	13	1	7	8	-5	56	1	0	0	15	6.7
Jeff Brown	13	3	3	6	-3	2	2	0	0	24	12.5
Paul Gillis	13	2	4	6	3	65	0	0	0	13	15.4
Jason Lafreniere	12	1	5	6	-1	2	1	0	0	12	8.3
Lane Lambert	13	2	4	6	2	30	0	0	0	21	9.5
Alain Cote	13	2	3	5	0	2	0	0	0	26	7.7
Randy Moller	13	1	4	5	5	23	0	0	0	15	6.7
Basil McRae	13	3	1	4	-1	99	0	0	1	13	23.1
Mike Hough	9	0	3	3	-1	26	0	0	0	6	0
Normand Rochefort	13	2	1	3	-3	26	0	0	1	16	12.5
Steven Finn	13	0	2	2	1	29	0	0	0	16	0
Mike Eagles	4	1	0	1	-1	10	0	0	0	4	25.0
Gord Donnelly	13	0	0	0	-2	53	0	0	0	9	0
Greg Malone	1	0	0	0	0	0	0	0	0	0	0
Goaltender	GP	W L	S0	SA	SV	SV%	GA	GAA	MIN	PIM	EN
Mario Gosselin	11	7 4	0	326	289	.887	37	3.39	654	2	0
Clint Malarchuk	3	0 2	0	56	48	.857	8	3.43	140	0	0

1993											
PLAYER	GP	G	Α	PTS	+/-	PIM	PPG	SHG	GWG	s	S%
Claude Lapointe	6	2	4	6	4	8	0	0	0	9	22.2
Mike Ricci	6	0	6	6	5	8	0	0	0	7	0
Joe Sakic	6	3	3	6	-3	2	1	0	0	24	12.5
Steve Duchesne	6	0	5	5	0	6	0	0	0	14	0
Scott Young	6	4	1	5	5	0	0	0	2	23	17.4
Mats Sundin	6	3	1	4	-4	6	1	0	0	19	15.8
Curtis Leschyshyn	6	1	1	2	3	6	1	0	0	5	20.0
Martin Rucinsky	6	1	1	2	-3	4	1	0	0	10	10
Steven Finn	6	0	1	1	-3	8	0	0	0	10	0
Adam Foote	6	0	1	1	-3	2	0	0	0	6	0
Alexei Gusarov	5	0	1	1	-3	0	0	0	0	7	0
Mike Hough	6	0	1	1	0	2	0	0	0	18	0
Valeri Kamensky	6	0	1	1	-1	6	0	0	0	21	0
Andrei Kovalenko	4	1	0	1	-5	2	0	0	0	8	12.5
Owen Nolan	5	1	0	1	-2	2	0	0	0	12	8.3
Gino Cavallini	4	0	0	0	-1	0	0	0	0	2	0
Kerry Huffman	3	0	0	0	-2	0	0	0	0	4	0
David Karpa	3	0	0	0	0	0	0	0	0	3	0
Scott Pearson	3	0	0	0	0	0	0	0	0	1	0
Chris Simon	5	0	0	0	-2	26	0	0	0	8	0
Craig Wolanin	4	0	0	0	1	4	0	0	0	2	0
Goaltender	GP	W L	S0	SA	SV	SV%	GA	GAA	MIN	PIM	EN
Ron Hextall	6	2 4	0	211	193	.915	18	2.90	372	0	0
Stephane Fiset	1	0 0	0	12	11	.917	1	2.86	21	0	0

1995											
PLAYER	GP	G	Α	PTS	+/-	PIM	PPG	SHG	GWG	s	S%
Bob Bassen	5	2	4	6	2	0	0	0	0	10	20.0
Peter Forsberg	6	2	4	6	2	4	1	0	0	13	15.4
Scott Young	6	3	3	6	3	2	0	1	0	12	25.0
Owen Nolan	6	2	3	5	2	6	0	0	0	12	16.7
Joe Sakic	6	4	1	5	-4	0	1	1	1	15	26.7
Mike Ricci	6	1	3	4	4	8	0	0	0	9	11.1
Wendel Clark	6	1	2	3	-6	6	0	0	0	18	5.6
Uwe Krupp	5	0	2	2	-2	2	0	0	0	13	0
Sylvain Lefebvre	6	0	2	2	5	2	0	0	0	7	0
Chris Simon	6	1	1	2	-1	19	0	0	1	9	11.1
Craig Wolanin	6	1	1	2	5	4	0	0	0	8	12.5
Rene Corbet	2	0	1	1	1	0	0	0	0	0	0
Adam Deadmarsh	6	0	1	1	-3	0	0	0	0	6	0
Steven Finn	4	0	1	1	-4	2	0	0	0	2	0
Adam Foote	6	0	1	1	-3	14	0	0	0	6	0
Valeri Kamensky	2	1	0	1	0	0	0	0	0	2	50.0
Andrei Kovalenko	6	0	1	1	-3	2	0	0	0	6	0
Janne Laukkanen	6	1	0	1	-2	2	0	0	0	11	9.1
Curtis Leschyshyn	3	0	1	1	-1	4	0	0	0	3	0
Bill Huard	1	0	0	0	-1	0	0	0	0	0	0
Claude Lapointe	5	0	0	0	-1	8	0	0	0	0	0
Paul MacDermid	3	0	0	0	0	2	0	0	0	1	0
Goaltender	GP	W L	S0	SA	SV	SV%	GA	GAA	MIN	PIM	EN
Stephane Fiset	4	1 2	0	115	99	.861	16	4.55	211	0	0
Jocelyn Thibault	3	1 2	0	76	68	.895	8	3.24	148	0	0
Garth Snow	1	0 0	0	3	2	.667	1	6.67	9	0	0

1996											
1000	_	_	_	_	_		_	_	_	_	_
PLAYER	GP	G	Α	PTS	+/-	PIM	PPG	SHG	GWG	S	S%
Joe Sakic	22	18	16	34	10	14	6	0	6	98	18.4
Valeri Kamensky	22	10	12	22	11	28	3	0	2	56	17.9
Peter Forsberg	22	10	11	21	10	18	3	0	1	50	20.0
Sandis Ozolinsh	22	5	14	19	5	16	2	0	1	52	9.6
Adam Deadmarsh	22	5	12	17	8	25	1	0	0	40	12.5
Mike Ricci	22	6	11	17	-1	18	3	0	1	31	19.4
Uwe Krupp	22	4	12	16	5	33	1	0	2	38	10.5
Scott Young	22	3	12	15	6	10	0	0	0	61	4.9
Claude Lemieux	19	5	7	12	5	55	3	0	0	81	6.2
Alexei Gusarov	21	0	9	9	13	12	0	0	0	15	0
Rene Corbet	8	3	2	5	3	2	1	0	1	9	33.3
Mike Keane	22	3	2	5	1	16	0	0	1	22	13.6
Sylvain Lefebvre	22	0	5	5	6	12	0	0	0	22	0
Stephane Yelle	22	1	4	5	2	8	0	1	0	24	4.2
Adam Foote	22	1	3	4	11	36	0	0	0	20	5.0
Jon Klemm	15	2	1	3	6	0	1	0	0	11	18.2
Curtis Leschyshyn	17	1	2	3	4	8	0	0	0	9	11.1
Chris Simon	12	1	2	3	-2	11	0	0	0	9	11.1
Dave Hannan	13	0	2	2	3	2	0	0	0	2	0
Warren Rychel	12	1	0	1	4	23	0	0	0	4	25.0
Craig Wolanin	7	1	0	1	2	8	0	0	1	5	20.0
Troy Murray	8	0	0	0	-4	19	0	0	0	6	0
Goaltender	GP	W L	S0	SA	SV	SV%	GA	GAA	MIN	PIM	EN
Patrick Roy	22	16 6	3	649	598	.921	51	2.10	1454	0	0
Stephane Fiset	1	0 0	0	0	0	0	0	0	1	0	0

1997											
PLAYER	GP	G	А	PTS	+/-	PIM	PPG	SHG	GWG	S	S%
Joe Sakic	17	8	17	25	5	14	3	0	0	50	16.0
Claude Lemieux	17	13	10	23	7	32	4	0	4	73	17.8
Valeri Kamensky	17	8	14	22	-1	16	5	0	2	49	16.3
Peter Forsberg	14	5	12	17	-6	10	3	0	0	35	14.3
Sandis Ozolinsh	17	4	13	17	-1	24	2	0	1	39	10.3
Adam Deadmarsh	17	3	6	9	-6	24	1	0	1	39	7.7
Stephane Yelle	12	1	6	7	5	2	0	0	0	19	5.3
Keith Jones	6	3	3	6	2	4	1	0	0	16	18.8
Mike Ricci	17	2	4	6	1	17	0	0	1	21	9.5
Scott Young	17	4	2	6	-1	14	2	0	0	21	19.0
Eric Lacroix	17	1	4	5	2	19	0	0	0	15	6.7
Rene Corbet	17	2	2	4	0	27	0	0	0	31	6.5
Adam Foote	17	0	4	4	3	62	0	0	0	17	0
Mike Keane	17	3	1	4	2	24	0	0	1	17	17.6
Alexei Gusarov	17	0	3	3	3	14	0	0	0	9	0
Aaron Miller	17	1	2	3	3	10	0	0	0	8	12.5
Jon Klemm	17	1	1	2	-1	6	0	0	0	20	5.0
Sylvain Lefebvre	17	0	0	0	-1	25	0	0	0	15	0
Eric Messier	6	0	0	0	0	4	0	0	0	1	0
Yves Sarault	5	0	0	0	0	2	0	0	0	2	0
Brent Severyn	8	0	0	0	1	12	0	0	0	3	0
Goaltender	GP	W L	S0	SA	SV	SV%	GA	GAA	MIN	PIM	EN
Patrick Roy	17	10 7	3	559	521	.932	38	2.21	1034	12	2
Craig Billington	1	0 0	0	13	12	.923	1	3.00	20	0	0

1000											
1998											
PLAYER	GP	G	Α	PTS	+/-	PIM	PPG	SHG	GWG	S	<b>S</b> %
Peter Forsberg	7	6	5	11	3	12	2	0	0	18	33.3
Sandis Ozolinsh	7	0	7	7	-3	14	0	0	0	19	0
Claude Lemieux	7	3	3	6	2	8	1	0	1	29	10.3
Valeri Kamensky	7	2	3	5	1	18	1	0	0	17	11.8
Joe Sakic	6	2	3	5	0	6	0	1	2	24	8.3
Adam Deadmarsh	7	2	0	2	-1	4	1	0	0	14	14.3
Tom Fitzgerald	7	0	1	1	-2	20	0	0	0	8	0
Alexei Gusarov	7	0	1	1	1	6	0	0	0	3	0
Uwe Krupp	7	0	1	1	2	4	0	0	0	18	0
Stephane Yelle	7	1	0	1	-3	12	0	0	0	7	14.3
Rene Corbet	2	0	0	0	0	2	0	0	0	5	0
Adam Foote	7	0	0	0	-1	23	0	0	0	12	0
Keith Jones	7	0	0	0	-1	13	0	0	0	12	0
Jon Klemm	4	0	0	0	1	0	0	0	0	1	0
Jari Kurri	4	0	0	0	-1	0	0	0	0	2	0
Eric Lacroix	7	0	0	0	-2	6	0	0	0	5	0
Sylvain Lefebvre	7	0	0	0	-1	4	0	0	0	4	0
Aaron Miller	7	0	0	0	0	8	0	0	0	6	0
Jeff Odgers	6	0	0	0	-1	25	0	0	0	4	0
Warren Rychel	6	0	0	0	-2	24	0	0	0	4	0
Goaltender	GP	W L	S0	SA	sv	SV%	GA	GAA	MIN	PIM	EN
Patrick Roy	7	3 4	0	191	173	.906	18	2.51	430	0	1
Craig Billington	1	0 0	0	0	0	0	0	0	1	0	0

1999											
PLAYER	GP	G	Α	PTS	+/-	PIM	PPG	SHG	GWG	s	S%
Peter Forsberg	19	8	16	24	7	31	1	1	0	54	14.8
Joe Sakic	19	6	13	19	-2	8	1	1	1	56	10.7
Theo Fleury	18	5	12	17	-2	20	2	0	0	56	8.9
Claude Lemieux	19	3	11	14	5	26	1	0	0	69	4.3
Adam Deadmarsh	19	8	4	12	2	20	3	0	0	44	18.2
Milan Hejduk	16	6	6	12	3	4	1	0	3	38	15.8
Sandis Ozolinsh	19	4	8	12	-5	22	3	0	1	56	7.1
Valeri Kamensky	10	4	5	9	5	4	1	0	1	18	22.2
Chris Drury	19	6	2	8	2	4	0	0	4	40	15.0
Aaron Miller	19	1	5	6	8	10	0	0	0	22	4.5
Adam Foote	19	2	3	5	3	24	1	0	0	28	7.1
Dale Hunter	19	1	3	4	0	38	0	0	0	10	10.0
Shjon Podein	19	1	1	2	-1	12	0	0	0	33	3.0
Greg de Vries	19	0	2	2	3	22	0	0	0	7	0
Jon Klemm	19	0	1	1	1	10	0	0	0	11	0
Sylvain Lefebvre	19	0	1	1	6	12	0	0	0	16	0
Jeff Odgers	15	1	0	1	0	14	0	0	1	3	33.3
Warren Rychel	12	0	1	1	-1	14	0	0	0	6	0
Stephane Yelle	10	0	1	1	-1	6	0	0	0	18	0
Shean Donovan	5	0	0	0	0	2	0	0	0	1	0
Alexei Gusarov	5	0	0	0	1	2	0	0	0	2	0
Eric Messier	3	0	0	0	-1	0	0	0	0	1	0
Goaltender	GP	W L	S0	SA	SV	SV%	GA	GAA	MIN	PIM	EN
Patrick Roy	17	10 7	3	559	521	.932	38	2.21	1034	12	2
Craig Billington	1	0 0	0	13	12	.923	1	3.00	20	0	0

2000											
PLAYER	GP	G	А	PTS	+/-	PIM	PPG	SHG	GWG	s	S%
Adam Deadmarsh	17	4	11	15	7	21	1	0	1	41	9.8
Peter Forsberg	16	7	8	15	9	12	2	1	4	54	13.0
Chris Drury	17	4	10	14	7	4	1	0	2	44	9.1
Sandis Ozolinsh	17	5	5	10	1	20	3	0	1	42	11.9
Ray Bourque	13	1	8	9	4	8	0	0	0	28	3.6
Milan Hejduk	17	5	4	9	-7	6	3	0	1	50	10.0
Joe Sakic	17	2	7	9	-5	8	2	0	0	48	4.2
Adam Foote	16	0	7	7	6	28	0	0	0	15	0
Dave Andreychuk	17	3	2	5	-3	18	2	0	0	38	7.9
Shjon Podein	17	5	0	5	4	8	0	0	1	26	19.2
Dave Reid	17	1	3	4	4	0	0	0	0	24	4.2
Jon Klemm	17	2	1	3	4	9	0	0	0	16	12.5
Alex Tanguay	17	2	1	3	-2	2	1	0	1	13	15.4
Stephane Yelle	17	1	2	3	3	4	0	0	0	25	4.0
Aaron Miller	17	1	1	2	4	6	0	0	0	10	10.0
Martin Skoula	17	0	2	2	-3	4	0	0	0	14	0
Serge Aubin	17	0	1	1	1	6	0	0	0	8	0
Eric Messier	14	0	1	1	1	4	0	0	0	3	0
Jeff Odgers	4	0	0	0	0	0	0	0	0	0	0
Greg de Vries	5	0	0	0	2	4	0	0	0	1	0
Goaltender	GP	W L	S0	SA	SV	SV%	GA	GAA	MIN	PIM	EN
Patrick Roy	17	11 6	3	431	400	.928	31	1.79	1039	4	1

2001											
PLAYER	GP	G	Α	PTS	+/-	PIM	PPG	SHG	GWG	s	S%
Joe Sakic	21	13	13	26	6	6	5	0	3	79	16.5
Milan Hejduk	23	7	16	23	8	6	4	0	1	51	13.7
Alex Tanguay	23	6	15	21	13	8	1	0	2	37	16.2
Rob Blake	23	6	13	19	6	16	3	0	0	83	7.2
Chris Drury	23	11	5	16	5	4	2	0	2	62	17.7
Peter Forsberg	11	4	10	14	5	6	1	0	2	23	17.4
Ray Bourque	21	4	6	10	9	12	3	0	1	49	8.2
Ville Nieminen	23	4	6	10	-1	20	3	0	1	39	10.3
Adam Foote	23	3	4	7	5	47	1	0	1	28	10.7
Dan Hinote	23	2	4	6	4	21	0	0	0	16	12.5
Shjon Podein	23	2	3	5	3	14	0	0	1	16	12.5
Steven Reinprecht	22	2	3	5	0	2	0	0	0	14	14.3
Martin Skoula	23	1	4	5	1	8	0	0	0	14	7.1
Chris Dingman	16	0	4	4	3	14	0	0	0	8	0
Eric Messier	23	2	2	4	0	14	0	0	0	20	10.0
Dave Reid	18	0	4	4	2	6	0	0	0	8	0
Jon Klemm	22	1	2	3	7	16	0	0	1	14	7.1
Stephane Yelle	23	1	2	3	2	8	0	0	1	23	4.3
Greg de Vries	23	0	1	1	5	20	0	0	0	20	0
Bryan Muir	3	0	0	0	0	0	0	0	0	0	0
Scott Parker	4	0	0	0	0	2	0	0	0	0	0
Goaltender	GP	W L	S0	SA	SV	SV%	GA	GAA	MIN	PIM	EN
Patrick Roy	23	16 7	4	622	581	.934	41	1.70	1451	0	0
David Aebischer	1	0 0	0	0	0	0	0	0	1	0	0

2002											
2002	_		_							_	_
PLAYER	GP	G	Α	PTS	+/-	PIM	PPG	SHG	GWG	S	<b>S</b> %
Peter Forsberg	20	9	18	27	8	20	0	0	4	35	25.7
Joe Sakic	21	9	10	19	-2	4	4	0	1	76	11.8
Alex Tanguay	19	5	8	13	-8	0	3	0	0	20	25.0
Greg de Vries	21	4	9	13	1	2	0	0	1	41	9.8
Rob Blake	20	6	6	12	-1	16	1	0	0	67	9.0
Chris Drury	21	5	7	12	4	10	1	0	3	56	8.9
Steven Reinprecht	21	7	5	12	7	8	0	0	2	29	24.1
Adam Foote	21	1	6	7	-2	28	0	0	0	26	3.8
Milan Hejduk	16	3	3	6	-4	4	1	0	0	45	6.7
Martin Skoula	21	0	6	6	-5	2	0	0	0	13	0
Mike Keane	18	1	4	5	0	8	0	0	0	24	4.2
Riku Hahl	21	1	2	3	-3	0	0	0	0	17	5.9
Dan Hinote	19	1	2	3	-3	9	0	0	0	16	6.3
Darius Kasparaitis	21	0	3	3	10	18	0	0	0	18	0
Eric Messier	21	1	2	3	-4	0	0	0	0	18	5.6
Brad Larsen	21	1	1	2	-4	13	0	0	0	8	12.5
Stephane Yelle	20	0	2	2	-3	14	0	0	0	21	0
Brian Willsie	4	0	1	1	0	2	0	0	0	4	0
Bryan Muir	21	0	0	0	-3	2	0	0	0	8	0
Pascal Trepanier	2	0	0	0	-1	0	0	0	0	0	0
Radim Vrbata	9	0	0	0	-5	0	0	0	0	19	0
Goaltender	GP	W L	S0	SA	SV	SV%	GA	GAA	MIN	PIM	EN
Patrick Roy	21	11 10	3	572	520	.909	52	2.51	1241	0	3
David Aebischer	1	0 0	0	14	13	.929	1	1.76	34	2	0

2003											
PLAYER	GP	G	Α	PTS	+/-	PIM	PPG	SHG	GWG	S	S%
Joe Sakic	7	6	3	9	1	2	2	0	1	26	23.1
Peter Forsberg	7	2	6	8	3	6	1	0	0	23	8.7
Milan Hejduk	7	2	2	4	4	2	1	0	0	21	9.5
Rob Blake	7	1	2	3	2	8	0	0	0	27	3.7
Dan Hinote	7	1	2	3	0	2	0	0	0	9	11.1
Derek Morris	7	0	3	3	2	6	0	0	0	12	0
Steven Reinprecht	7	1	2	3	1	0	0	0	0	9	11.1
Alex Tanguay	7	1	2	3	-2	4	0	0	1	10	10.0
Bates Battaglia	7	0	2	2	1	4	0	0	0	14	0
Riku Hahl	6	0	2	2	2	2	0	0	0	11	0
Greg de Vries	7	2	0	2	2	0	0	0	0	12	16.7
Adam Foote	6	0	1	1	2	8	0	0	0	3	0
Martin Skoula	7	0	1	1	-1	4	0	0	0	4	0
Brian Willsie	6	1	0	1	1	2	0	0	1	7	14.3
Serge Aubin	5	0	0	0	1	4	0	0	0	4	0
Mike Keane	6	0	0	0	0	2	0	0	0	1	0
Bryan Marchment	7	0	0	0	1	4	0	0	0	3	0
Chris McAllister	1	0	0	0	0	0	0	0	0	0	0
Eric Messier	5	0	0	0	0	0	0	0	0	2	0
Scott Parker	1	0	0	0	0	2	0	0	0	0	0
Jeff Shantz	6	0	0	0	1	4	0	0	0	7	0
Goaltender	GP	W L	S0	SA	SV	SV%	GA	GAA	MIN	PIM	EN
Patrick Roy	7	3 4	1	177	161	.910	16	2.27	423	0	0

2004											
2004	_	_	_	_	_	_	_	_	_	_	_
PLAYER	GP	G	Α	PTS	+/-	PIM	PPG	SHG	GWG	s	<b>S</b> %
Joe Sakic	11	7	5	12	0	8	1	1	2	35	20.0
Peter Forsberg	11	4	7	11	6	12	1	0	1	16	25.0
Milan Hejduk	11	5	2	7	6	0	2	0	0	30	16.7
Marek Svatos	11	1	5	6	3	2	0	0	1	25	4
Rob Blake	9	0	5	5	0	6	0	0	0	17	C
Bob Boughner	11	0	4	4	5	6	0	0	0	13	0
Adam Foote	11	0	4	4	-2	10	0	0	0	6	0
Steve Konowalchuk	11	4	0	4	-4	12	4	0	1	25	16
Alex Tanguay	8	2	2	4	1	2	1	0	1	6	33.3
Teemu Selanne	10	0	3	3	-2	2	0	0	0	9	0
Matthew Barnaby	11	0	2	2	-3	27	0	0	0	10	0
Andrei Nikolishin	11	0	2	2	-3	4	0	0	0	7	0
Karlis Skrastins	11	0	2	2	-2	2	0	0	0	14	0
Riku Hahl	7	1	0	1	0	2	0	0	0	12	8.3
Darby Hendrickson	6	1	0	1	-1	2	0	0	0	5	20.0
Dan Hinote	11	1	0	1	2	0	0	1	0	15	6.7
Paul Kariya	1	0	1	1	-1	0	0	0	0	2	0
John-Michael Liles	11	0	1	1	1	4	0	0	0	21	0
Ossi Vaananen	11	0	1	1	3	18	0	0	0	4	0
Chris Gratton	11	0	0	0	-1	27	0	0	0	12	0
Kurt Sauer	3	0	0	0	0	0	0	0	0	1	0
Goaltender	GP	W L	S0	SA	SV	SV%	GA	GAA	MIN	PIM	EN
David Aebischer	11	6 5	1	295	272	.922	23	2.08	662	2	1
Tommy Salo	1	0 0	0	7	7	1	0	0	26	2	0

2006											
PLAYER	GP	G	Α	PTS	+/-	PIM	PPG	SHG	GWG	s	S%
Andrew Brunette	9	3	6	9	-2	8	1	0	1	15	20.0
Joe Sakic	9	4	5	9	-1	6	1	0	1	21	19.0
Milan Hejduk	9	2	6	8	3	2	0	0	0	24	8.3
Alex Tanguay	9	2	4	6	1	12	0	0	1	20	10.0
Jim Dowd	9	2	3	5	3	20	0	1	0	6	33.3
Rob Blake	9	3	1	4	1	8	2	0	1	42	7.1
Brett Clark	9	2	2	4	-2	2	0	1	0	19	10.5
Wojtek Wolski	8	1	3	4	-3	2	0	0	0	9	11.1
John-Michael Liles	9	1	2	3	-1	6	1	0	0	15	6.7
Dan Hinote	9	1	1	2	-2	31	0	0	0	10	10.0
Antti Laaksonen	9	0	2	2	-3	2	0	0	0	16	0
Pierre Turgeon	5	0	2	2	-3	6	0	0	0	9	0
Patrice Brisebois	9	0	1	1	-7	4	0	0	0	10	0
lan Laperriere	9	0	1	1	-6	27	0	0	0	9	0
Brett McLean	8	0	1	1	-5	4	0	0	0	8	0
Brad Richardson	9	1	0	1	-3	6	0	0	0	7	14.3
Karlis Skrastins	9	0	1	1	-3	10	0	0	0	9	0
Steve Konowalchuk	2	0	0	0	-1	4	0	0	0	1	0
Brad May	3	0	0	0	-3	0	0	0	0	5	0
Kurt Sauer	9	0	0	0	-3	4	0	0	0	1	0
Ossi Vaananen	1	0	0	0	0	0	0	0	0	1	0
Goaltender	GP	W L	S0	SA	SV	SV%	GA	GAA	MIN	PIM	EN
Jose Theodore	9	4 5	0	296	267	.902	29	3.04	573	0	2

2008											
PLAYER	GP	G	А	PTS	+/-	PIM	PPG	SHG	GWG	s	S%
Joe Sakic	10	2	8	10	-7	0	0	0	1	30	6.7
Andrew Brunette	10	5	3	8	-5	2	3	0	0	18	27.8
Milan Hejduk	10	3	3	6	-6	4	2	0	0	18	16.7
Tyler Arnason	10	2	3	5	-2	2	1	0	0	27	7.4
Peter Forsberg	7	1	4	5	3	14	0	0	0	13	7.7
John-Michael Liles	10	2	3	5	-1	2	1	0	0	21	9.5
Ruslan Salei	10	1	4	5	0	4	1	0	0	10	10
Ryan Smyth	8	2	3	5	-1	2	1	0	1	22	9.1
Wojtek Wolski	7	2	3	5	-1	2	1	0	1	12	16.7
Jordan Leopold	7	0	3	3	0	0	0	0	0	5	0
Paul Stastny	9	2	1	3	-1	6	0	0	1	16	12.5
Jeff Finger	5	0	2	2	-2	4	0	0	0	7	0
lan Laperriere	10	1	1	2	0	19	0	0	0	12	8.3
Cody McLeod	10	1	1	2	-3	26	0	0	0	16	6.3
Ben Guite	10	1	0	1	1	14	0	1	0	9	11.1
Scott Hannan	9	0	1	1	0	4	0	0	0	10	0
T.J. Hensick	2	0	1	1	1	0	0	0	0	4	0
David Jones	10	0	1	1	0	6	0	0	0	18	0
Cody McCormick	4	0	1	1	-2	7	0	0	0	5	0
Kurt Sauer	10	1	0	1	-3	8	0	0	0	5	20.0
Adam Foote	10	0	0	0	-6	6	0	0	0	5	0
Jaroslav Hlinka	1	0	0	0	-1	0	0	0	0	2	0
Wyatt Smith	1	0	0	0	0	0	0	0	0	1	0
Goaltender	GP	W L	S0	SA	SV	SV%	GA	GAA	MIN	PIM	EN
Jose Theodore	10	4 6	0	286	259	.906	27	3.15	514	0	0
Peter Budaj	3	0 0	0	65	59	.908	6	3.33	108	0	0

2010											
PLAYER	GP	G	Α	PTS	+/-	PIM	PPG	SHG	GWG	s	S%
Paul Stastny	6	1	4	5	-2	4	1	0	0	13	7.7
Brandon Yip	6	2	2	4	-3	6	0	0	0	13	15.4
Matt Duchene	6	0	3	3	-2	0	0	0	0	9	0
Chris Stewart	6	3	0	3	-1	4	0	0	1	20	15.0
Kyle Cumiskey	6	1	1	2	-7	2	0	0	0	3	33.3
T.J. Galiardi	6	0	2	2	-1	6	0	0	0	8	0
John-Michael Liles	6	1	1	2	-2	4	1	0	0	14	7.1
Adam Foote	6	0	1	1	-4	10	0	0	0	6	0
Milan Hejduk	3	1	0	1	0	0	0	0	0	4	25.0
Ryan O'Reilly	6	1	0	1	0	2	0	0	1	7	14.3
Marek Svatos	3	1	0	1	-1	2	0	0	0	10	10.0
Ryan Wilson	4	0	1	1	-1	0	0	0	0	2	0
Brett Clark	1	0	0	0	0	0	0	0	0	3	0
Chris Durno	1	0	0	0	0	0	0	0	0	0	0
Scott Hannan	6	0	0	0	3	4	0	0	0	3	0
Matt Hendricks	6	0	0	0	-2	0	0	0	0	5	0
Cody McLeod	6	0	0	0	-2	5	0	0	0	4	0
Kevin Porter	4	0	0	0	-2	0	0	0	0	2	0
Kyle Quincey	6	0	0	0	2	8	0	0	0	14	0
Ruslan Salei	1	0	0	0	0	0	0	0	0	0	0
Ryan Stoa	1	0	0	0	0	2	0	0	0	1	0
Darcy Tucker	6	0	0	0	-1	2	0	0	0	4	0
Stephane Yelle	6	0	0	0	-1	2	0	0	0	4	0
Goaltender	GP	W L	S0	SA	SV	SV%	GA	GAA	MIN	PIM	EN
Craig Anderson	6	2 4	1	239	223	.933	16	2.62	366	0	2
Peter Budaj	1	0 0	0	4	3	.750	1	6.67	9	0	0

2014											
PLAYER	GP	G	Α	PTS	+/-	PIM	PPG	SHG	GWG	s	S%
Paul Stastny	7	5	5	10	-1	4	1	1	1	13	38.5
Nathan MacKinnon	7	2	8	10	2	4	0	0	1	18	11.1
Ryan O'Reilly	7	2	4	6	3	0	0	0	0	14	14.3
Jamie McGinn	7	2	3	5	-1	2	0	0	0	19	10.5
Nick Holden	7	3	1	4	2	8	2	0	0	12	25.0
Gabriel Landeskog	7	3	1	4	-2	8	0	0	1	21	14.3
PA Parenteau	7	1	2	3	0	2	0	0	0	17	5.9
Matt Duchene	2	0	3	3	-1	2	0	0	0	0	0
Erik Johnson	7	1	1	2	-6	2	0	0	0	13	7.7
Ryan Wilson	4	0	2	2	-1	2	0	0	0	1	0
Tyson Barrie	3	0	2	2	3	0	0	0	0	2	0
Nate Guenin	7	0	1	1	1	4	0	0	0	3	0
Andre Benoit	7	0	1	1	3	6	0	0	0	6	0
Cody McLeod	7	1	0	1	-1	22	0	1	0	11	9.1
Joey Hishon	3	0	1	1	0	2	0	0	0	1	0
Max Talbot	7	0	0	0	-3	4	0	0	0	9	0
Jan Hejda	7	0	0	0	-6	6	0	0	0	6	0
Patrick Bordeleau	7	0	0	0	-1	10	0	0	0	2	0
Marc-Andre Cliche	7	0	0	0	-3	2	0	0	0	2	0
Paul Carey	3	0	0	0	-1	0	0	0	0	0	0
Brad Malone	6	0	0	0	-1	2	0	0	0	4	0
Goaltender	GP	W L	S0	SA	SV	SV%	GA	GAA	MIN	PIM	EN
Semyon Varlamov	7	3 4	0	231	211	.913	20	2.78	432	0	2

2018											
PLAYER	GP	G	Α	PTS	+/-	PIM	PPG	SHG	GWG	S	<b>S</b> %
Gabriel Landeskog	6	4	3	7	-4	8	2	0	0	17	23.5
Nathan MacKinnon	6	3	3	6	-2	4	0	0	1	28	10.7
Tyson Barrie	6	0	4	4	-3	2	0	0	0	12	0
Mikko Rantanen	6	0	4	4	-1	0	0	0	0	10	0
Matt Nieto	6	0	3	3	-1	2	0	0	0	5	0
J.T. Compher	6	0	3	3	-2	2	0	0	0	4	0
Nikita Zadorov	6	1	2	3	1	32	0	0	0	9	11.1
Carl Soderberg	6	0	2	2	-3	2	0	0	0	8	0
Alexander Kerfoot	6	2	0	2	-1	2	0	0	0	7	28.6
Blake Comeau	6	2	0	2	-3	2	0	0	0	9	22.2
Gabriel Bourque	6	2	0	2	1	0	0	0	0	6	33.3
Colin Wilson	6	0	1	1	-2	0	0	0	0	8	0
Mark Barberio	6	0	1	1	-1	6	0	0	0	11	0
Sven Andrighetto	6	1	0	1	1	6	0	0	1	12	8.3
Tyson Jost	6	0	1	1	-2	0	0	0	0	9	0
Patrik Nemeth	6	0	1	1	-2	4	0	0	0	8	0
David Warsofsky	4	0	0	0	1	2	0	0	0	2	0
Samuel Girard	3	0	0	0	-3	0	0	0	0	6	0
Duncan Siemens	5	0	0	0	-4	0	0	0	0	1	0
Goaltender	GP	W L	S0	SA	SV	SV%	GA	GAA	MIN	PIM	
Andrew Hammond	3	1 1	0	90	84	.933	6	2.63	137:29	0	
Jonathan Bernier	4	1 3	0	120	106	.883	14	3.87	217:04	0	

2019											
2010	_	_	_	_	_			_	_	_	
PLAYER	GP	G	Α	PTS	+/-	PIM	PPG	SHG	GWG	S	<b>S</b> %
Mikko Rantanen	12	6	8	14	-1	4	2	0	2	34	17.6
Nathan MacKinnon	12	6	7	13	-4	2	2	0	3	57	10.5
Colin Wilson	12	4	4	8	0	2	3	0	0	25	16.0
Gabriel Landeskog	12	3	5	8	-2	10	0	0	1	39	7.7
Tyson Barrie	12	1	7	8	1	4	0	0	0	32	3.1
Matt Nieto	12	4	3	7	6	2	0	2	0	18	22.2
J.T. Compher	12	4	2	6	1	0	0	0	0	18	22.2
Cale Makar	10	1	5	6	3	0	0	0	1	14	7.1
lan Cole	12	0	5	5	6	16	0	0	0	11	0
Tyson Jost	12	3	1	4	3	0	0	0	0	21	14.3
Matt Calvert	8	0	4	4	3	18	0	0	0	11	0
Erik Johnson	12	2	1	3	-1	4	0	0	0	25	8.0
Alexander Kerfoot	12	0	3	3	-1	6	0	0	0	17	0
Carl Soderberg	12	0	2	2	4	8	0	0	0	25	0
Samuel Girard	9	0	2	2	3	0	0	0	0	6	0
Gabriel Bourque	12	1	0	1	0	2	0	0	0	7	14.3
Derick Brassard	9	0	1	1	-2	8	0	0	0	11	0
Nikita Zadorov	12	0	0	0	-5	24	0	0	0	11	0
Patrik Nemeth	7	0	0	0	4	4	0	0	0	8	0
Sven Andrighetto	5	0	0	0	-2	2	0	0	0	7	0
Goaltender	GP	W L	S0	SA	SV	SV%	GA	GAA	MIN	PIM	
Philipp Grubauer	12	7 5	1	373	345	.925	28	2.30	732	0	

2020											
PLAYER	GP	G	А	PTS	+/-	PIM	PPG	SHG	GWG	s	S%
Nathan MacKinnon	15	9	16	25	13	12	3	0	0	65	13.9
Mikko Rantanen	15	7	14	21	11	6	2	0	0	55	12.7
Nazem Kadri	15	9	9	18	3	10	6	0	5	56	16.1
Andre Burakovsky	15	7	10	17	7	4	1	0	1	24	29.2
Cale Makar	15	4	11	15	12	0	2	0	2	36	11.1
Gabriel Landeskog	14	2	11	13	7	12	0	0	0	35	5.7
Samuel Girard	15	1	9	10	4	6	1	0	1	20	5.0
J.T. Compher	15	3	5	8	7	4	0	0	0	27	11.1
Joonas Donskoi	9	3	3	6	1	2	0	0	0	9	33.3
Vladislav Namestnikov	12	4	1	5	1	4	0	0	0	17	23.5
Nikita Zadorov	15	3	2	5	5	18	0	0	0	16	18.8
Valeri Nichushkin	15	2	1	3	0	2	0	0	0	18	11.1
Pierre-Edouard Bellemare	15	2	1	3	0	6	0	0	0	21	9.5
Matt Calvert	8	1	2	3	1	4	0	0	0	19	5.3
Matt Nieto	14	1	2	3	1	4	0	0	0	18	5.6
Ryan Graves	15	1	2	3	9	6	0	0	0	33	3.0
lan Cole	15	0	2	2	2	10	0	0	0	21	0
Erik Johnson	9	0	2	2	3	0	0	0	0	25	0
Tyson Jost	12	1	0	1	-1	8	0	0	0	19	5.3
Logan O'Connor	5	0	1	1	0	0	0	0	0	5	0
Kevin Connauton	4	0	1	1	-2	6	0	0	0	6	0
Conor Timmins	2	0	0	0	1	4	0	0	0	0	
Sheldon Dries	1	0	0	0	0	0	0	0	0	2	0
Goaltender	GP	W	L OT	S0	SA	SV SV%	GA GA	GAA	MIN	PIM	
Philipp Grubauer	7	5	0 1	1		41 .922		1.87	385:20	0	
Michael Hutchinson	4	2	1 0	0		91 .910		2.75	196:11	0	
Pavel Francouz	6	2	4 0	1	157 1	40 .892	! 17	3.23	315:45	0	

2021											
PLAYER	GP	G	А	PTS	+/-	PIM	PPG	SHG	GWG	s	S%
Nathan MacKinnon	10	8	7	15	6	2	2	0	2	38	21.1
Mikko Rantanen	10	5	8	13	5	4	3	0	2	32	15.6
Gabriel Landeskog	10	4	9	13	1	9	1	0	1	23	17.4
Cale Makar	10	2	8	10	0	2	2	0	0	23	8.7
Brandon Saad	10	7	1	8	3	12	1	0	0	19	36.8
Ryan Graves	10	1	5	6	5	10	0	0	0	15	6.7
Devon Toews	10	1	5	6	10	2	0	0	0	19	5.3
Joonas Donskoi	10	3	2	5	-1	0	1	0	0	14	21.4
Samuel Girard	10	0	5	5	-5	2	0	0	0	13	0
Tyson Jost	10	2	2	4	-3	4	1	0	0	16	12.5
Andre Burakovsky	10	1	3	4	-1	4	0	0	0	10	10.0
Valeri Nichushkin	10	1	2	3	-3	10	1	0	0	30	3.3
Pierre-Edouard Bellemare	10	0	3	3	1	0	0	0	0	9	0
Carl Soderberg	4	1	1	2	-1	2	0	0	0	3	33.3
J.T. Compher	10	1	1	2	2	4	0	1	0	16	6.3
Alex Newhook	8	1	1	2	0	2	0	0	1	4	25.0
Nazem Kadri	2	0	1	1	-1	10	0	0	0	3	0
Patrik Nemeth	10	0	1	1	1	6	0	0	0	9	0
Kiefer Sherwood	2	0	1	1	0	0	0	0	0	1	0
Conor Timmins	10	0	0	0	-2	0	0	0	0	8	0
Sampo Ranta	2	0	0	0	-1	0	0	0	0	0	
Logan O'Connor	2	0	0	0	-3	0	0	0	0	3	0
Goaltender	GP	w	L OT	S0	SA	SV SV%	6 GA	GAA	MIN	PIM	
Philipp Grubauer	10	6	4 0	0	301 2	275 .914	1 26	2.61	597:54	0	