

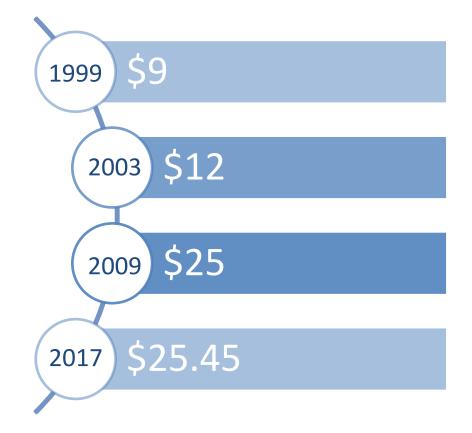
CALIFORNIA STATE UNIVERSITY FULLERTON™

Consolidated Course Fee An Overview of History and Use October 25, 2019



History

- Headcount fee
- Established in 1999 to consolidate many different individual course/material fees that were charged to students at that time
- As of 16-17 fee is adjusted annually for inflation based on the Higher Education Price Index (HEPI)
- 19-20 fee is at \$27.31





Approved Use of Funds

Consolidated Course Fee revenues are used by the colleges to fund instructional supplies and services and other value added educational experiences not provided as part of the basic requirement for a course/lab.

Examples:

Guest speakers/life models, specialized training, software, equipment, maintenance, upgrades, and other materials.









Prohibited Purchases

If an expense is associated with the basic course description, it is covered by the standard OE & E allocation funded by tuition fees.

Examples of prohibited purchases:

White boards, markers, copy paper, projector bulbs, basic chairs, desks, pointers, podiums, etc.

Note: Salaries are prohibited except for individuals specifically hired to design or develop a value added instructional activity or to provide specialized training.



Distribution of Funds

- Initial distribution of funds based on course mix and documented need
- Monitored throughout the year providing an opportunity for reallocation to colleges where there's a need





Oversight



- Permitted uses reviewed annually at department coordinator and college budget analyst training sessions
- Training is provided to all new deans/department chairs/budget staff
- Balances are monitored throughout the year
- "Is this eligible" questions are answered by Provost's Office
- Summary of expenses reported to the Chancellor's Office annually





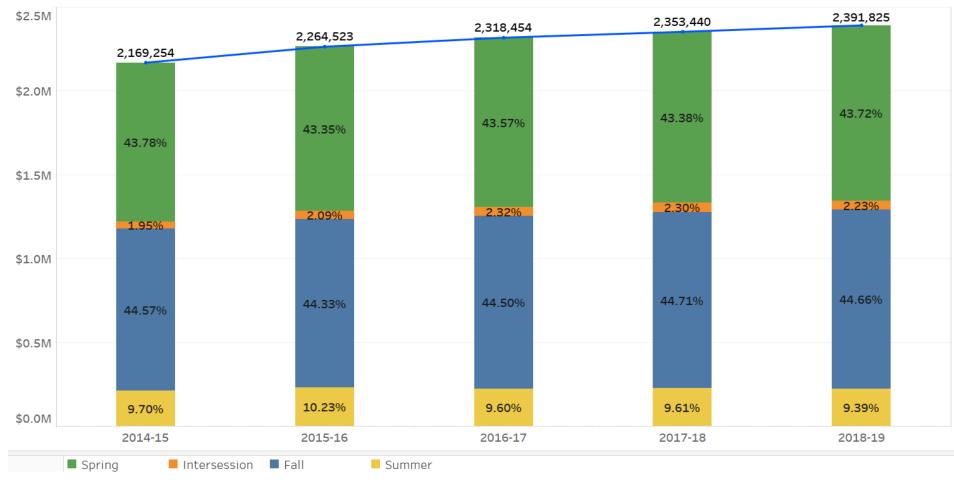
Benefits

- Access to leading-edge technologies for improved learning opportunities
- Hands-on learning using software and equipment currently used by corporations preparing students for the work force
- Ensures that all students have access to quality instruction without being burdened with high materials and supplies fees
- Provides opportunities for more in-class demonstrations and projects



Annual Receipts

Fee Collection by Term FY 2014-15 thru FY 2018-19



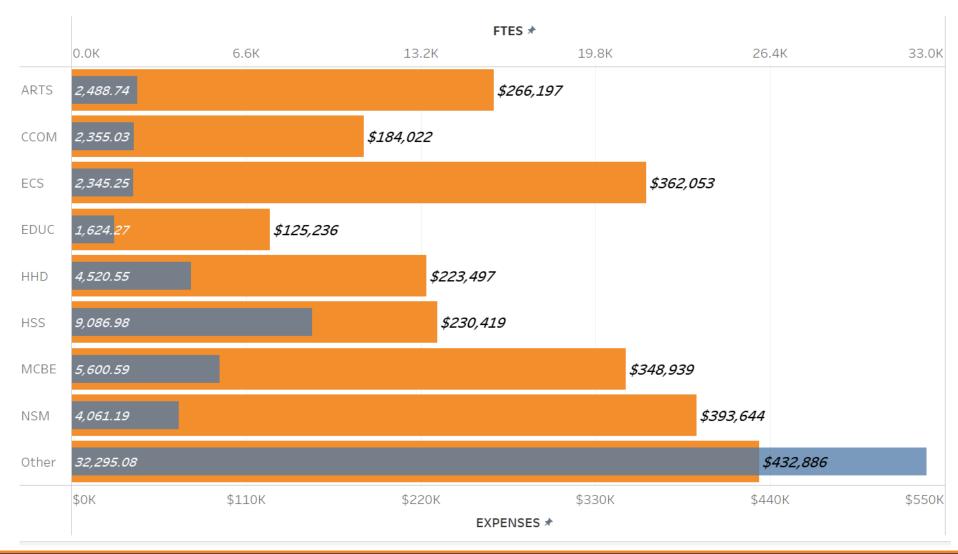


Use of Funds Summary

Category	2014-15	2015-16	2016-17	2017-18	2018-19
Equipment/Furniture	21.19%	14.80%	12.93%	8.56%	17.51%
Events	0.77%	0.88%	0.96%	0.80%	0.77%
Instructional Support	3.32%	4.18%	3.23%	3.40%	8.57%
Materials/Supplies	36.28%	33.52%	30.83%	38.29%	27.88%
Misc	0.46%	0.43%	0.52%	1.45%	0.92%
Repairs/Maintenance	0.06%	2.68%	2.03%	1.44%	2.86%
Subscriptions	9.86%	4.61%	3.98%	0.24%	0.67%
Technology	26.82%	35.84%	43.26%	43.65%	40.38%
Travel	1.24%	3.05%	2.26%	2.18%	0.44%
Grand Total	100.00%	100.00%	100.00%	100.00%	100.00%



2018-19 FTES and Expenses by College







Equipment upgrades in a computer lab





New sound and lighting gear





Illustration software



Questions?



