Con Edison, Inc.

Solid, Steady, Straightforward

Merrill Lynch Global Power and Gas Leaders Conference New York, NY – September 28, 2005







## Solid, Steady, Straightforward

## Merrill Lynch Global Power and Gas Leaders Conference

New York, NY September 28, 2005

#### **Kevin Burke**

President and Chief Executive Officer





## **Forward-Looking Statements**

This presentation contains certain forward-looking statements of future expectations and financial measures not determined in accordance with Generally Accepted Accounting Principles (non-GAAP) financial measures. Actual results might differ materially from those projected in the forward-looking statements because of factors such as those identified in reports the company has filed with the Securities and Exchange Commission.





## **The Con Edison Story**

Productive regulatory relationships

Transmission and distribution

Understand what customers and shareholders want

**Technology** 

Strong underlying economy

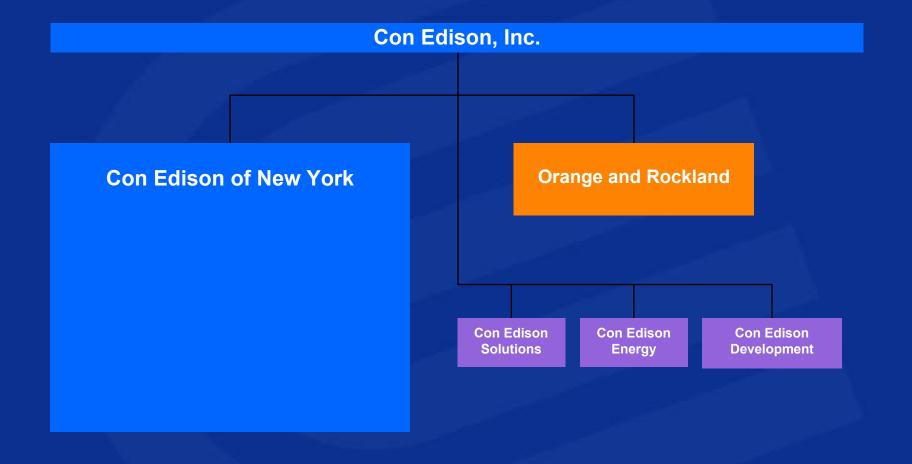
Steady, predictable earnings


Balance sheet stability





## Solid, Steady, Straightforward







### **Regulated Business Service Area**

- 3.2 million electric customers
- 1.1 million gas customers
- 1,800 steam customers
- 690 MW of regulated generation
- 35,900 miles of overhead transmission and distribution lines
- 93,000 miles of underground transmission and distribution lines
- 4,300 miles of gas mains
- 87 miles of steam mains







## **New York Metropolitan Area Continues to Show Economic Growth**



White Plains, NY



The New York Times Building Times Square



**Atlantic Terminal** Brooklyn

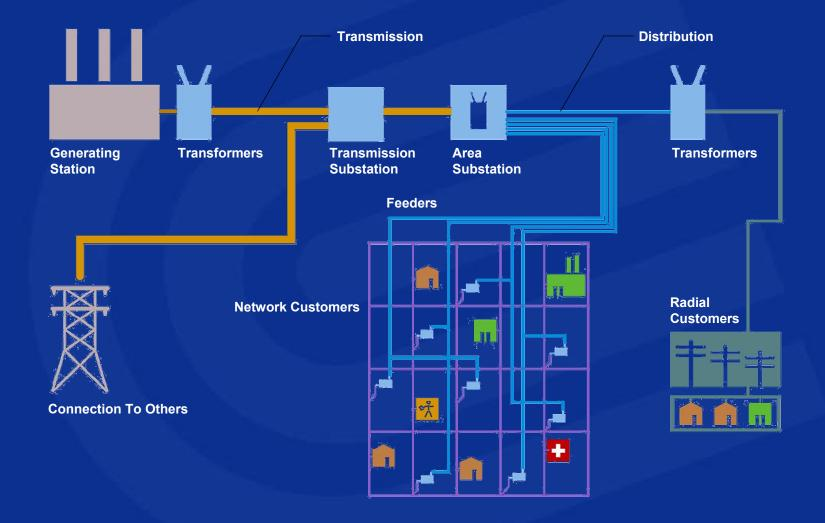
## **New York City Housing Permits**







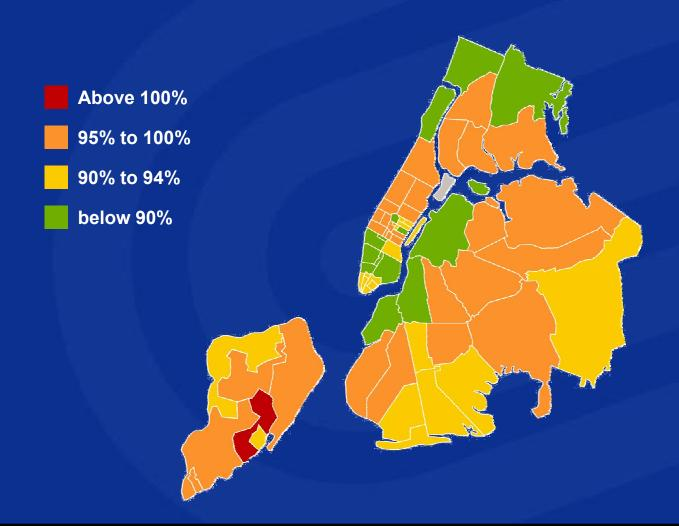
## **The Electrical System**







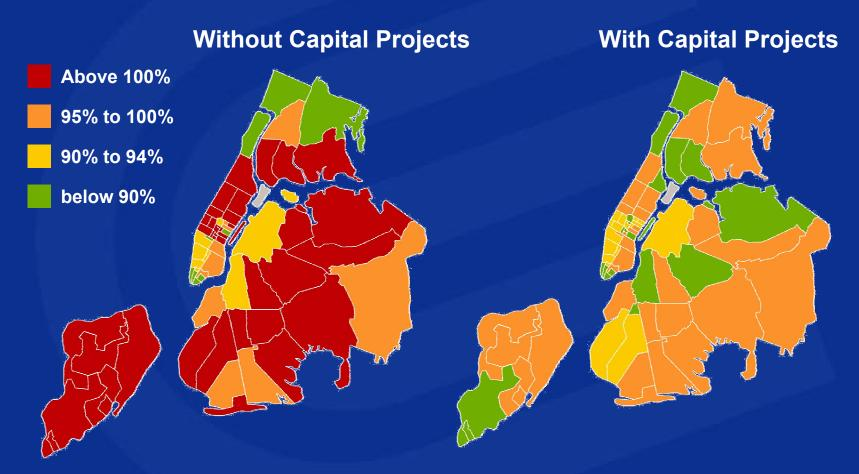
# Meeting Customers' Needs New York City Area Substation Capacity – 2005







## Meeting Customers' Needs New York City Area Substation Capacity – 2010







## Major Substation Construction Program 2005 – 2015

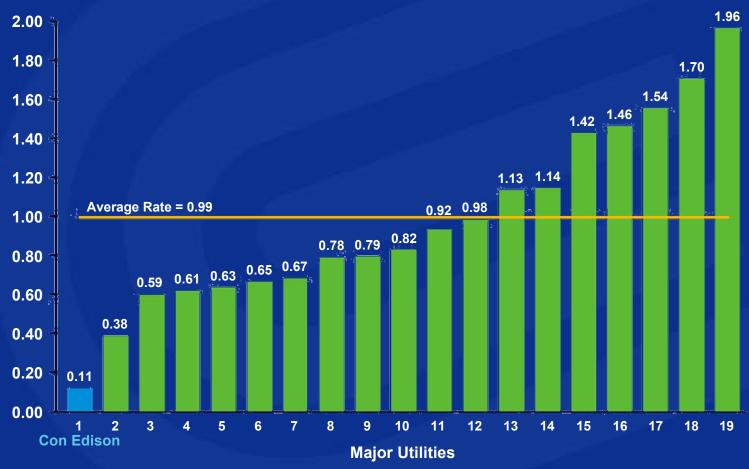


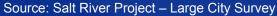




## **System Reliability**

#### **2004 Customer Interruption Rate**

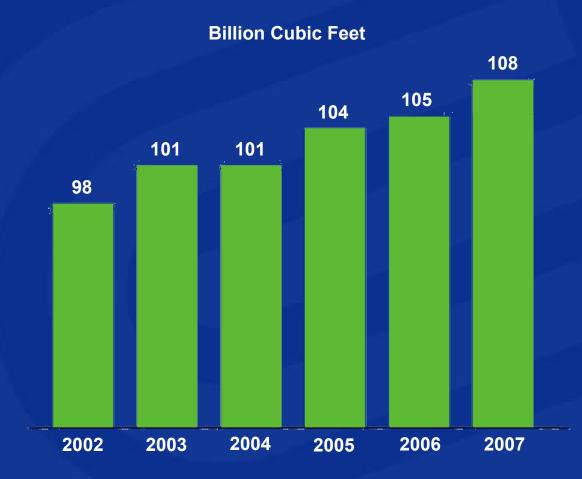








## Firm Gas Delivery Volumes Forecast



2002 - 2004 volumes are weather normalized





### **Our Steam Business**

- Started in 1882
- Largest steam system in the U.S.
- Delivers 25 billion pounds of steam annually
- All customers are south of 96th Street in Manhattan
- 2005 accomplishments
  - April East River Repowering plant placed in service
  - April Waterside plant retired
  - March/May closed sale of 1<sup>st</sup> Avenue properties
    - Net proceeds of \$530 million





## **East River Repowering**





Placed in service in April 2005
Rate base addition of \$685 million





#### **Orange and Rockland**

## Regulated Business Service Area

- 290,000 electric customers
- 124,000 gas customers
- 4,600 miles of overhead transmission and distribution lines
- 2,700 miles of underground distribution lines
- 1,800 miles of gas mains









### Orange and Rockland

## **Building Substations to Meet Growing Demand**



**Darlington Substation** 



**Matamoras Substation** 



**Chester Substation** 

## Forecast of Peak Electric Usage by Customers



Figures for 2002–2005 are weather adjusted peak loads.





### Service Area Historic Record - Peak Usage

#### Con Edison of New York

- Eight of top ten peaks in customer usage occurred in 2005
- August set monthly electricity sendout record of 6,648,182 MW hours
- Six of top ten winter peaks in customer usage occurred during 2004/2005 winter season

#### **Orange and Rockland**

- Top ten peaks in customer usage occurred in 2005
- August set monthly electricity sendout record of 687,340 MW hours
- Seven of top ten winter peaks in customer usage occurred during 2004/2005 winter season





## The Con Edison Financial Story

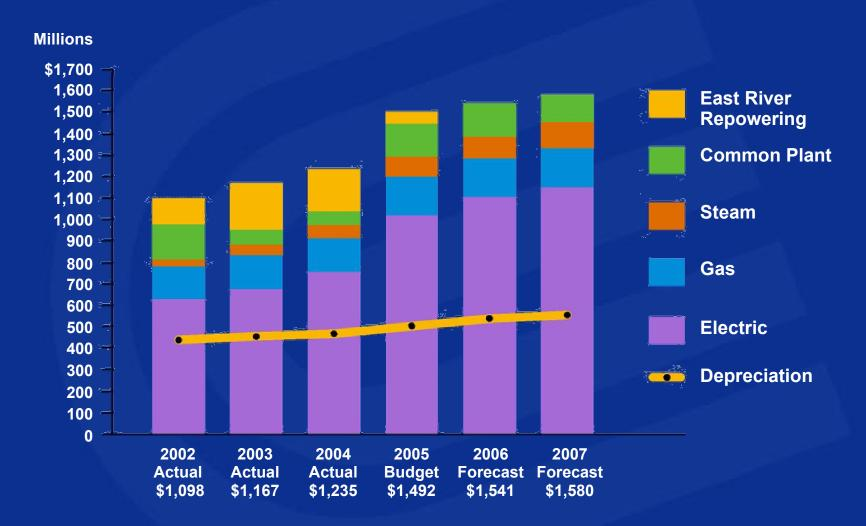
- Solid track record in regulatory relations
  - Recently concluded rate plans
  - Current recovery of all energy costs
  - Reconciliation of major uncontrollable costs
  - Gas weather normalization
- Balance sheet stability
- Steady, predictable earnings
- Modest growth consistent with conservative, low-risk business model
- Solid total return







## **Infrastructure Investment**







## Orange and Rockland Infrastructure Investment

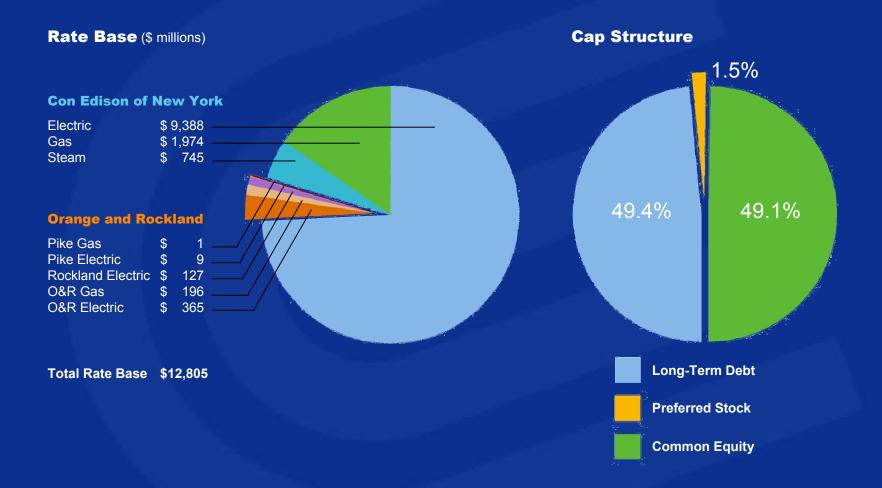






### **Growing Rate Base and Solid Balance Sheet**

(as of June 30, 2005)

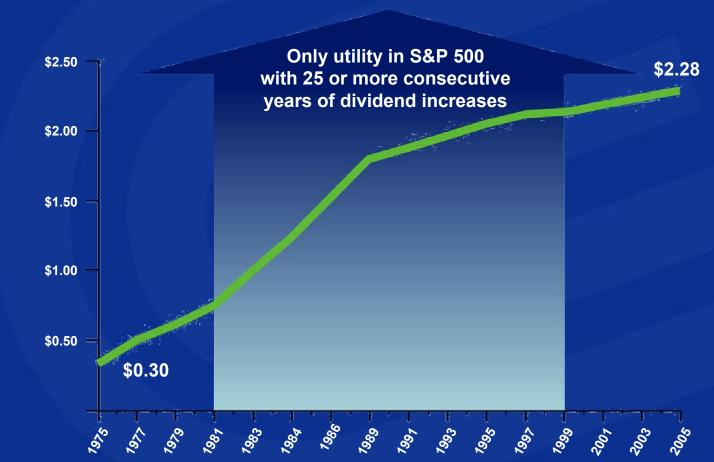






## A Compelling Dividend Record: 31 Consecutive Years of Dividend Increases

Annualized Dividend 1975 - 2005







## **Total Average Annual Return to Shareholders**

Period Ended June 30, 2005 (%)





Source: Bloomberg



### **Con Edison's Investment Thesis**

- Low-risk T&D model
- Strong balance sheet
- Solid credit rating
- **Deep management**
- Superior dividend track record





27



