F 💮 🞯 DOWNLOAD THE KHET APP TODAY! IPHONE, IPAD, ANDROID, FACEBOOK



EYE OF HORUS BEAM SPLITTER EXPANSION PACK

You've had fun with the Laser Game: Khet 2.0 using one laser beam, now can you up the ante and handle three? Each Eye of Horus game piece splits one laser beam into two! Half of the beam hitting the Eye of Horus reflects, and the other half passes through, for twice the strategy and excitement.

With both game pieces in play, the beam can be split twice, blasting three lasers around the field!

Innovention Toys LLC Copyright © 2005-2012. All rights reserved.

RULES OF PLAY

Khet 2.0 is fun and easy to learn because all the pieces move in the same way. The object of the game is to illuminate your opponent's Pharaoh by bouncing your laser beam off the mirrored pieces and around the playing field. You can learn to play in minutes!




Set up the pieces in one of the three starting positions given on the back of the instruction booklet. Start with the CLASSIC configuration. As you become more familiar with the game, you can invent your own starting configurations to create new possibilities and challenges.

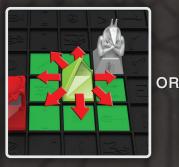
Silver moves first. Players alternate turns, with each player moving only his/her own pieces. All the pieces, including Pharaohs, can be moved.

Each player has a Sphinx which contains a laser. It is not a playing piece and cannot be eliminated from play. It is located in its special corner space. One a player's turn the Sphinx can be rotated to point the laser down either the first column or the first row. This optional rotation of the Sphinx is done INSTEAD of moving a piece according to the rules which follow: if a player chooses to rotate the Sphinx as his/her turn, it must be rotated before the head is pushed and the laser is fired.





If the player decides NOT to rotate his or her Sphinx, then: a turn consists of moving any one piece one square in any direction (including diagonally) or of rotating a piece a quarter turn (90 degrees) in either direction without changing squares. A piece cannot be moved and rotated on the same turn or rotated more than a quarter twist on one turn.





No red piece, including a Scarab, can move into any square containing a silver Ankh. No silver piece, including a Scarab, can move into any square containing a red Eye of Horus. These squares are located along portions of the edges of the board.

Except for the Scarab, no piece can move into a square occupied by another piece of either color.

A Scarab can move into an adjacent square occupied by a Pyramid or an Anubis of either color; the Pyramid or Anubis then goes to the square from which the Scarab started. In other words, the Scarab can swap places with an adjacent Pyramid or Anubis, but not with a Pharaoh or another Scarab piece. Neither piece rotates during the swap.





When a player has moved, by either rotating the Sphinx or moving a piece, he/she presses the head of the Sphinx sending a laser beam around the field. Once the player removes his/her hand from the piece moved during a turn, the move cannot be taken back and the laser must be fired. Players may not test where the beam will go by firing the laser before completing their moves! (When the laser beam hits one of the mirrors, it will always make a left or right hand turn of 90 degrees, as shown in the diagrams. The beam always travels along the rows and columns; as long as the pieces are properly positioned in their squares, the laser beam will never go off at weird angles).






If the laser beam stops on a non-mirrored surface of a Pyramid that piece is removed from the board.





10

If the laser beam stops on the front side of an Anubis piece, the Anubis is not removed from the board and the turn is over-this piece is impervious to a hit on its front. If the laser beam strikes a side or back of an Anubis, that piece is removed from the board.







The laser is fired only once at the end of a player's turn. The turn is over whether or not a piece is hit.

The game ends when a beam illuminates a Pharaoh. The winner is the player whose Pharaoh wasn't hit. A player who illuminates his or her own Pharaoh is out of luck.



B If the same board arrangement appears for a third time in the same game, i.e., the same pieces of the same colors occupy the same squares in the same orientations, the player making the next move can declare a draw.


Innovention Toys LLC Copyright © 2005-2012. All rights reserved.

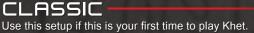


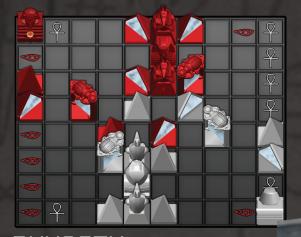
Unlike chess or checkers, The Laser Game: Khet 2.0 begins with the pieces spread over the board. Many different starting configurations will give interesting and enjoyable games. The three configurations shown have been tested extensively. They offer plenty of oppurtunities for skillful strategic maneuvers (and are not as complicated as they look). We recommend that you start with the *CLASSIC* setup. Then, as you become more experienced, try *DYNASTY* and *IMHOTEP* for new strategic possibilities. As you become more expert, use your own creativity to design new starting positions!



A variation on the *CLASSIC* setup that opens up new defensive possibilities.







A setup with an immediate balance of offense and defense that develops guickly.

How To Install/Change Sphinx Piece Batteries

Khet is powered using two standard model: CR2032 coin batteries. There is one battery placed directly under the removable bottom cover of the Sphinx piece. To insert/change the batteries turn the sphinx over and remove the screw followed by the plastic cover. A flat head screw driver helps to easily remove the battery as shown.







Battery Care Warnings Use only the recommended batteries or equivalent (volts and size). Install battery with the + terminal facing the removable cover. Remove exhausted batteries from the product. Do not she

Innovention Toys LLC Covington, LA 70433 www.khet.com

Keep packaging as it contains important information.

Copyright © 2005-2012. All rights reserved. MADE IN CHINA DESIGNED IN THE USA Check the latest news and tournament info at *KHET.COM*



and follow us on **facebook**

